

THE SAS MILLION - 100,000 SQ FT TRAINING FACILITY

DINING

- Full-Time Chef
- 15-Seat Gatorade/ Nutrition Bar
- Full Kitchen

PLAYERS' LOUNGE

- Eight 80-Inch TVs
- Ping-Pong, Pool Table & Shuffleboard
- PlayStations

WEIGHT ROOM

- 14,000 Square Feet
- Indoor Turf Training
- Sliding Doors Open to Outside Practice Fields







IFE









T TELEVICE TELEVICE

KENTUCKY



are t

CATS ACADEMIC CENTER

- Individual Tutoring Rooms
- Academic Advisor Offices
- Computer Lab

LOCKER ROOM

- Ventilated Lockers with Power Outlets
- TVs & Audio System

RECOVERY SPA

- 70-Foot Recovery Pool
- Shoe and Glove Drying Room
- Barber Chair

THIS IS **KENTUCKY**



This is Kentucky

This is Kentucky	4-5
Nike Swag	6
Housing	7
Academic Excellence	8-9
Kentucky Football in the NFL	10-11
Player Development	12-13
The University of Kentucky	14-15
Lexington	16
Commonwealth of Kentucky	17
SEC Dominates	18

2016 Preview

Depth Chart	20-21
Outlook	22-24
Alphabetical Roster	25-26
Numerical Roster	27-28
Quick Facts	29
Positional Breakdown	30

Coaches & Staff

Mark Stoops	32-35
Jimmy Brumbaugh	36
Steve Clinkscale	37
D.J. Eliot	
Eddie Gran	
Darin Hinshaw	40

<u>Credits</u>

The 2016 University of Kentucky Football Media Guide © is published by the University of Kentucky Athletics Department.

Written, compiled and edited by: Susan Lax, Tony Neely, Evan Crane, UK News and Public Relations.

Principal photography by: UK Athletics/ Chet White, Britney Howard, Barry Westerman, Aaron Borton, Elliott Hess

Additional Photography by: David Coyle/Team Coyle Photography, UK News and Public Relations, UK Archives, National Football League

Layout and Design: Brandon Kolditz

Printing: Welch Printing

The University of Kentucky is an Equal Opportunity Employer.

KENTUCKY.

ŦŁ.

Matt House	41
Vince Marrow	42
John Schlarman	43
Lamar Thomas	44
Support Staff	45-50

2016 Wildcats

Cats Represent America	52
Returning Player Biographies	53-95
Newcomer Biographies	96-102

2015 Review

2015 Highlights	104-106
2015 Final Statistics	107-108
2015 Game-By-Game Statistics .	109-111
2015 Game-By-Game Starters	112
2015 Team Game Highs	113-114
2015 Game Recaps	115-120

History & Tradition

Kentucky Football History	122-124
Wildcat Traditions & Legends	124-128
Pioneers of Integration in the SEC.	
All-Americans	
All-SEC Selections	
Academic Honors	.133-134
College Football Hall of Fame	.135-136
Miscellaneous Honors/Awards	137-143
National Good Works Team	144
Retired Jerseys: Ring of Honor	145-148
Kentucky Bowl History	.149-159
Kentucky in the Polls	
Kentucky vs. Ranked Teams	161-162
UK Players in the NFL/AFL Draft	163-164
UK Players in the Pros	.165-166
UK Players in the Super Bowl	167-168

Kentucky Records

Mentaeky Meebras	
Individual Records1	70-173
Team Records1	74-176
Career Leaders1	77-181
Longest Plays	182
300-Yard Passers	183
100-Yard Receivers1	83-184
100-Yard Rushers1	84-185
Commonwealth Stadium1	86-187
List of Games at Commonwealth	188
Commonwealth Stadium Records	189
300-Tackle Club	
Year-by-Year Records	191
Annual Kentucky Statistics	192
Annual Opponent Statistics	193
All-Time Coaching Records	194
All-Time Assistant Coaches1	95-196
Kentucky vs. All Opponents	197
All-Time Series Scores1	98-199
All-Time vs. 2016 Opponents2	200-201
All-Time Lettermen	202-208
All-Time Results	209-216

The University

Dr. Eli Capilouto, President	218
Mitch Barnhart, Director of Athlet	ics 219
Athletics Staff	220-223
Covering Kentucky Football	224-226
SEC Network/UK on the Air	227
Covering the Cats	228-229
2016 Opponent Information	230
2016 SEC Schedule	231
Compliance Message for UK Fans	232



2016 FOOTBALL MEDIA GUIDE



英人大家



THIS IS KENTUCKY



THIS IS KENNUCKY

WILDCAT FAMILY

"Tennessee was the place that raised me. KENTUCKY was the place that MADE ME." — Randall Cobb, Green Bay Packers and UK Class of 2016



......

KENTUCKY

THE KENTUCKY EXPERIENCE

11211

Kentucky is preparing athletes to pursue their dreams beyond football



PLAYER DEVELOPMENT

"Along with everything else Kentucky gives us, two of the things I like the most are the leadership development programs and the nutrition programs they provide. They help me be the best player I can be on and off the field." -C.J. Conrad, Tight End

STUDENT-ATHLETE

"My number one priority for each player that enters our program is to leave with a college degree."

— Head Coach Mark Stoops



COMMUNITY

Many Kentucky players choose to take part in serving the community in a variety of projects, including mentoring, hospital visits, speaking engagements and food drives. Also, each May, a select number of UK football players and athletics staff participate in a unique educational/service trip to Ethiopia.

"Getting the opportunity to visit Ethiopia was life-changing. It's an experience I wake up every morning thinking about. It truly was an opportunity of a lifetime." — Landon Foster, Class of 2016

KENTUCKY

Thanks to Nike's extensive research and product development, the Kentucky Wildcats stay on the cutting edge of quality and style with all of their gear.

All 22 sports use Nike shoes and equipment and over the course of a newly signed eight-year contract, one of the lengthiest contracts in collegiate sports, the Wildcats will receive MILLIONS of DOLLARS worth of clothing and equipment.

Recently, Nike unveiled three new football uniform combinations, including an all-blue, all-white and all-black combination. New matte-black and matte-blue helmets were also introduced. Each uniform features a blue collar which signifies Kentucky's working-class background.

"We've got a state that is all about hard work and effort, and we want people to understand that that's what it takes. If you put that jersey on, that's part of what it means at the University of Kentucky to represent the Commonwealth." — UK Athletics Director, Mitch Barnhart





-7



KENTUCK



HOUSSING The University of Kentucky has nearly \$2 billion in

BILLION DOLLAR CAMPUS RENOVATION AND EXPANSION (2012-FUTURE)

\$500 MILLION CAMPUS HOUSING PROJECT

10 NEW DORMS

9,000+ NEW BEDS



The University of Kentucky has nearly \$2 billion in campus construction, much of it paid for with private dollars or in partnership, focused on student living and learning spaces, research that tackles Kentucky's most pressing challenges, high-tech teaching space among the most innovative in the country, and a continued expansion of hospital facilities for an academic medical center that is among the fastest growing in the country.











Under Mark Stoops, 90% of players have graduated after completing their eligibility

PURSUIT OF A CAN BUD EXCELLENCE



Last season, senior punter Landon Foster was named a first-team Academic All-American, while senior offensive tackle Jordan Swindle was tabbed second team by the College Sports Information Directors of America.



BUD DUPREE Class of 2015

KEN





& Elgibility





JON ROSS Academic Counselor

Academic

Counselor



MIKE PIRRMAN Academic Counselor



ATHLETES GRADUATING IN DECEMBER

ATHLETES SET TO GRADUATE **IN MAY OF 2017**

MELVIN

LEWIS

CATS

Kentucky was the first school in the nation to open an academic center dedicated exclusively to student-athletes. The mission of the Center for Academic and Tutorial Services is to create an environment where all student-athletes have the opportunity to maximize their academic, personal and social growth to improve their post-college quality of life.

A new CATS area will now be located in the football practice facility. It will provide around-the-clock access for student-athletes in addition to spacious study areas and tutoring rooms with more than 7,500 square feet. Among the many features of CATS are a computer lab with 30 state-of-the-art computer stations with universal access to software, another 10 laptop computer stations, a study area that accommodates 30 seats, nine private tutor rooms housing computers with Internet access, and a group tutoring room for special projects.

CATS has one of the largest advising staffs in the country, consisting of nine full-time counselors and over 10 part-time peer advisors. In addition, the center annually maintains a corps of more than 100 tutors who average over 2,000 hours of tutoring and mentoring each week of the academic year.




C

TIM MASTHAY



RANDALL COBB





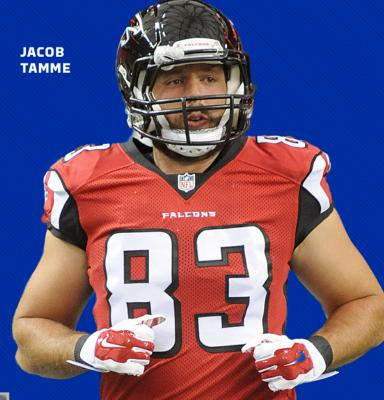


At the time of this printing, Kentucky had 21 players in the NFL. More than 150 different players have gone on to appear on an active roster in the either the National Football League (1920-present), the American Football League (1960-69) or the All-American Football Conference (1946-49).

Randall Cobb Bud Dupree Josh Forrest Winston Guy Farrington Huguenin Stevie Johnson Cory Johnson Melvin Lewis **Ricky Lumpkin** Tim Masthay **Chris Matthews Corey Peters Ronnie Shields** Za'Darius Smith A.J. Stamps Jordan Swindle Jacob Tamme Danny Trevathan Larry Warford Avery Williamson Wesley Woodyard

Green Bay Packers Pittsburgh Steelers Los Angeles Rams Indianapolis Colts Miami Dolphins San Diego Chargers Atlanta Falcons New York Giants Indianapolis Colts **Green Bay Packers Baltimore Ravens** Arizona Cardinals Seattle Seahawks **Baltimore Ravens Cleveland Browns** Los Angeles Rams Atlanta Falcons **Chicago Bears Detroit Lions Tennessee Titans** Tennessee Titans

Wide Receiver Linebacker Linebacker Free Safety **Defensive End** Wide Receiver **Defensive Tackle** Defensive Tackle **Defensive Tackle** Punter Wide Receiver **Defensive Tackle Tight End** Linebacker **Defensive Back** Offensive Tackle **Tight End** Linebacker Guard Linebacker Linebacker



開



UK Athletics' Impact Leadership Program is headed by Lt. Col. Jason Cummins, a former Army officer and instructor at West Point, whose mission is to build champions of character, competence, and consequence for the field of play and the game of life.



"Having the opportunity to learn leadership skills from someone like Jason Cummins is such a blessing. I'm learning so much about what it takes to be an effective leader and I know these skills will not only help me be a better player but a better person."

- Junior linebacker Courtney Love

JASON CUMMINS IMPACT LEADERSHIP



- We work very closely with the entire coaching staff to help SELECT the right teammates, DEVELOP them to be their best, so that we WIN better.
- Leadership Development is not an event. It is a deliberate, systematic process that involves and impacts everyone in the organization. It is a continuous effort. Just as we coach the technical skills of football, we must be equally as precise when coaching a player's character and leadership skills.
- Better people make better players. At Kentucky, we are focused on the whole person the physical, mental, technical, tactical, and behavioral.
- Coach Stoops has defined a demanding culture based on a set of shared beliefs. Our job is to teach, communicate, reinforce, and hold each other accountable. Ultimately, beliefs drive behavior and behavior produces results.

PLAYER DEVELOPMENT produces results. DEVELOPMENT OF PRODUCTION OF THE PRODUCT OF



MONICA FOWLER REGISTERED DIETITIAN

- My goal for our athletes is to teach them that what they do off the field directly translates to their performance on the field. When you have the skills to prepare your own food, you put your performance in your own hands. You don't have to depend on someone else to give you the fuel you need to perform at a high level.
- We want our athletes' plates to be half full of fruits and vegetables. Fruits and veggies are like the linemen of the team, they protect your body. Your plate of food should be colorful as each color provides different vitamins and minerals.

Outside the weight room, development doesn't stop. In fact, that's where some of the most important work happens. Registered Dietitian Monica Fowler and graduate assistant Ethan Mattingly are part of the High Performance staff and they craft diets that ensure student-athletes get the nutrition they need to fuel the workout and recovery process.



"Being away from home, you have to be able to cook for yourself. Ms. Monica has helped teach me how to make foods that are important to my success - the 'prepare' food, 'repair' food and 'build' food. I definitely have a more balanced diet and I feel like my body is the best it's ever been because of all I've learned in our nutrition program."

— Senior running back Jojo Kemp

EVERY COLLEGE FOOTBALL PROGRAM puts a premium on developing student-athletes, but the Performance program is unique to Kentucky. From strength and conditioning to practice plans to nutrition to sleep patterns, the program brings all aspects of performance under one umbrella.

The Performance program uses the latest in athlete-tracking technology to help student-athletes reach and even enhance their potential. UK football players are educated in the principles of sports psychology and learn to apply them to help manage in-game stress and decision-making processes.

The Performance program devotes considerable resources to the restoration process to make sure student-athletes are prepared for tomorrow and minimize injury risk. It has already proven to reduce the occurrence soft-tissue injuries, but UK's award-winning sports medicine staff is on call at all times to provide state-of-the-art care.



COREY EDMOND DIRECTOR OF PERFORMANCE



- Our main goal is the overall development of the student-athlete. We are hands-on and purposeful in our training. We individualize each player's development for his specific position, integrating the psychological, the nutritional, and the strength training all in one.
- When a student-athlete walks through the door at Kentucky, he is going to be continually developed through all aspects of life. We educate our athletes to lead others, and not just in the weight room.

MARK HILL DIRECTOR OF PERFORMANCE HEAD STRENGTH AND CONDITIONING COACH



- We take an individual approach to the personal and athletic development of each student-athlete by developing an interpersonal relationship and applying the latest in scientific and training methods.
- The weight room will be a place where each student-athlete will truly understand the long-term benefits of the work he does. By utilizing the structure of our performance program, it will ensure the student-athlete has a great opportunity for success in his athletic career.



DUSTIN LEWIS LIFE SKILLS COORDINATOR

- Our main goal is for our athletes to leave UK with a career plan. That plan goes beyond sports. We have a lot of athletes who will turn professional in their respective sports but they still need to have a career plan as backup. We get to know them and try to expose them to different career options based on what they are interested in doing. We also want to expose them to different scholarships or graduate schools if that's the path they want to take.
- Another important area of our program is teaching our athletes the value of community service. We want to give back to the community that supports us. The goal is for our studentathletes to grow as servant leaders --- they can truly make a difference in the lives of others, whether it be visiting a fan in the hospital, mentoring at-risk youth or by devoting time to a charity.

Dustin assists student-athletes with all facets of their career development, including major selection, resume/cover letter assistance and identifying internship and full-time employment opportunities. In addition, he works with the UK coaching staff to provide a variety of personal development programs including alcohol education, bystander intervention, financial responsibility and programming mandated by the Southeastern Conference. Dustin also directs CATS community service projects involving all UK student-athletes including the weekly UK Athletics/God's Pantry Back Pack Program, Cats Cultivating Character and the CATS Awards and Scholarships program each year.



"Having Dustin as a resource I can use to help guide me in the right direction with my major and all the volunteer hours I want to do is crucial. I want to work with children after football and Dustin tells me about every advantage I need to impact and interact with the community."



THE UNIVERSITY OF KENTURY (C.K.Y

- More than 30,000 students on campus
- Record retention and graduation rates and bold goals for continued growth in our strategic plan
- Diverse, inclusive campus community with students from all 120 Kentucky counties, all 50 states and more than 100 countries
- Top 10 public institution for students who are National Merit, National Achievement and National Hispanic Finalists
- Nearly \$2 billion in campus construction, much of it paid with private dollars or in partnership, focused on student living and learning spaces; innovative, high-tech teaching and research space; and expansion of one of the fastest growing academic medical centers in the country
- One of eight institutions in the country with the full range of undergraduate, professional, health care and medical colleges and programs on a contiguous campus
- One of 22 institutions in the country with the trifecta of research designations for excellence in cancer, aging and translational science
- Nearly 100 national rankings for excellence in teaching, research and service
- Twenty-eight Top 10 ranked programs












- One of the world's leading research library systems UK Libriaries boasting one of the largest book endowments in the United States
- UK HealthCare and UK Chandler Medical Center is one of the nation's finest academic medical centers with its state-of-the-art patient care facility and emergency rooms, advanced research and network of affiliate health care agencies to serve the Commonwealth and region
- UK is a cultural hub for arts engagement in the Commonwealth; through performances, exhibitions and educational programs, thousands are exposed to fine arts across the Commonwealth, region and world
- UK alumni see success too. A shining example of that success is Matt Cutts (A&S and Engineering 1995), a native of Morehead, Ky., who is one of Google's first 100 employees ever and was on the ground floor of what is today the world's largest search engine







LEXINGTON

- Lexington is within a day's drive of 75% of the U.S. population
- Lexington is also accessible by air with approximately 100 direct and nonstop flights. Nestled among world famous Thoroughbred horse farms, Blue Grass Airport (LEX) welcomes travelers with one of the most beautiful air approaches in the nation. It is a just a 10-minute drive to campus from the airport
- One of the main attractions of Lexington is the horse industry. More than 80 percent of the world's racehorses are born here, and \$4 billion from the horse industry benefits the Kentucky economy annually. The rolling hills of bluegrass in your UK backyard have been the setting for several Hollywood films liked *Seabiscuit, Dreamer* and *Secretariat*, and in 2010 Lexington hosted the World Equestrian Games. In 2015, Lexington was home to the prestigious Breeder's Cup
- Lexington's main horse attractions are located at the Red Mile Race Track, Kentucky Horse Park and Keeneland
- Along with UK, there are 14 other universities/ colleges in Lexington and the region
- Lexington is the home of major corporations such as Jif Peanut Butter, Lexmark International, Long Johns Silver's, Toyota Motor Manufacturing, The Valvoline Company and Xerox



LEXINGTON IS LEGIT

- A survey released in 2012 by *Parenting* magazine ranked Lexington as one of the 10 safest cities in the United States
- Lexington is a six-time winner of America's Promise Alliance 100 Best Communities for Young People Award
- According to *The Daily Beast*, Lexington is the sixth best city for college graduates
- In 2015, Lexington was ranked in the top 20 for college towns in small metro cities





COMMONWEALTH OF KENTUCKY

- In Kentucky, hang onto your senses because they will be blown away. Within its borders, you'll find the Horse Capital of the World, Bourbon Capital of the World and Houseboat Capital of the World, along with beloved figures who have stamped their legacies on American history, music, food, sports and more
- Here is where Abraham Lincoln once played, Muhammad Ali perfected his lightning-fast reflexes and Bill Monroe founded a musical genre. This is where Rosemary Clooney invited audiences to "Come On-A My House" and Loretta Lynn watched her daddy head to work in a Kentucky coal mine
- Frankfort became the state capital of Kentucky in 1792 after pledging more manpower toward the construction of a statehouse than any other city. During the Civil War, Frankfort was the only Union capital occupied by Confederate troops
- Famous Kentuckians born or raised, or both, in the Bluegrass State include explorers and legendary pioneers (Daniel Boone); some of the world's most athletic and influential sports stars (Muhammad Ali), actors (George Clooney), musicians (The Judds), and even some of America's most significant political figures (Abraham Lincoln)
- State flower is the goldenrod
- State tree is the Kentucky Coffee Tree
- State song is "My Old Kentucky Home"



MY OLD KENTUCKY HOME

- Kentucky is one of only four states in the nation designated as a commonwealth
- Kentucky has more miles of running water than any other state except Alaska
- Kentucky has the world's longest cave system – Mammoth Cave – with over 300 miles of mapped passageways
- Central Kentucky is internationally known as the Horse Capital of the World





SEC DOMINATES



THE SEC NETWORK BRINGS IN REVENUE AND EXPOSURE NATIONALLY



THE SEC HEISMAN IS HOME TO WINNERS **5 OUT OF THE LAST 9 WINNERS**





10 NATIONAL CHAMPIONSHIPS

THE SEC HAS PLAYED IN THE NATIONAL CHAMPIONSHIP **GAME FOR 9 OF THE PAST 10** SEASONS


SINCE 2006

SEC LEADS NATION IN BOWL WINS AND BOWL APPEARANCS SINCE 2006



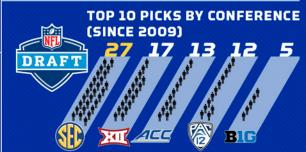
BOWL WINS BOWL APPEARANCES

-45

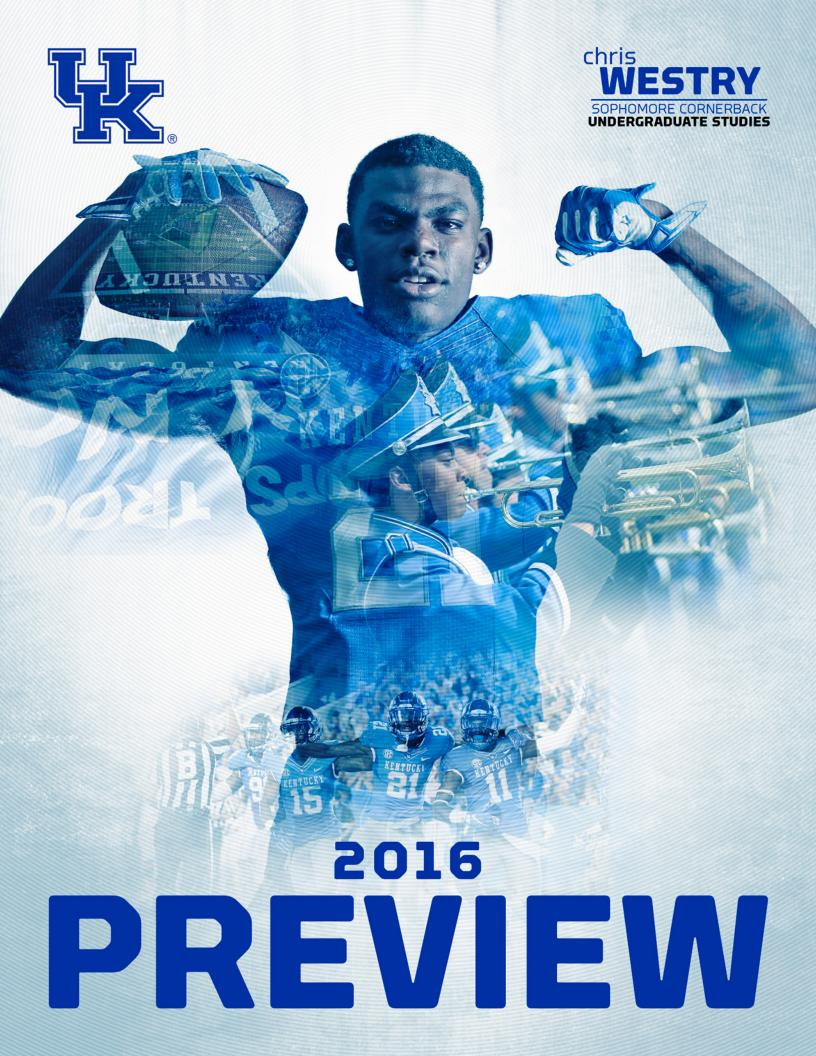




THE SEC HAS LED THE NATION IN NFL DRAFT PICKS SINCE 2007



THE SEC HAD 3 TOP TEN PICKS IN THE 2015 NFL DRAFT





OFFENSIVE DEPTH CHART

(Subject to extensive change: 2015 primary starters are in bold face)

Lei	ft Tackle	2015 Notes	Tic	ght End
74	Cole Mosier, 6-6, 335, Jr-2L	Started one game	15	C.J. Conra
75	Tate Leavitt, 6-6, 310, Jr-JC	Enrolled in January	85	Greg Hart
67	Landon Young, 6-7, 305, Fr-HS			
			86	Darryl Lon
Let	ft Guard	2015 Notes	83	Justin Rigg
68	Nick Haynes, 6-3, 316, Jr-2L	Returning starter		
71	Logan Stenberg, 6-6, 318, Fr-RS		Wi	de Recei
79	Luke Fortner, 6-6, 305, Fr-HS		13	Jeff Badet
			11	Tavin Rich
Ce	nter	2015 Notes	6	Blake Bon
72	Jon Toth, 6-5, 310, Sr-3L	Three-year starter	19	Kayaune R
65	Jervontius Stallings, 6-3, 318, So-Sq	i		
52	Drake Jackson, 6-2, 302, Fr-HS	Enrolled in January	Wi	de Recei
63	Wells Purdom, 6-2, 294, Fr-HS	·	1	Ryan Timr
			88	Charles W
Ric	ght Guard	2015 Notes	31	David Bou
69	Ramsey Meyers, 6-4, 305, Jr-2L	Two-year starter	20	Ryan Kend
64	George Asafo-Adjei, 6-5, 315, So-1L	Started three games at right tackle		
57	Zach Myers, 6-3, 305, Sr-2L		Wi	de Recei
62	Dylan Greenberg, 6-2, 302, Jr-Sq		9	Garrett Jo
				D. T.
	ght Tackle	2015 Notes	$\frac{1}{2}$	Ryan Timr
73	Kyle Meadows, 6-5, 300 Jr-2L	Returning starter	84	Charles M
77	Mason Wolfe, 6-6, 305, Fr-RS		89	Zy'Aire Hu
55	David Baumer, 6-5, 309, So-Sq			



ŦŁ

Senior center Jon Toth is a three-year starter at center.

KENTUCKY.

		2015 Notes
15	C.J. Conrad, 6-5, 245, So-1L	15 receptions for 149 yards, 1 TD
85	Greg Hart, 6-5, 245, Jr-Tr	Sat out last season after transferring
		from Nebraska
86	Darryl Long, 6-4, 246, So-1L	
83	Justin Rigg, 6-6, 251, Fr-HS	
Wi	de Receiver	2015 Notes
13	Jeff Badet, 6-0, 180, Jr-2L	29 receptions for 430 yards, 2 TDs
11	Tavin Richardson, 6-3, 216, Fr-RS	
6	Blake Bone, 6-5, 213, Jr-2L	20 receptions for 210 yards, 1 TD
19	Kayaune Ross, 6-6, 225, So-JC	Played at Phoenix College
Wi	de Receiver	2015 Notes
1	Ryan Timmons, 5-10, 198, Sr-3L	12 receptions for 114 yards, 1 TD
88	Charles Walker, 5-11, 203, Jr-2L	5 receptions for 61 yards
31	David Bouvier, 5-9, 171, So-Sq	
20	Ryan Kendall, 5-10, 193, So-Sq	
Wi	de Receiver	2015 Notes
9	Garrett Johnson, 5-11, 175, Jr-2L	46 receptions for 694 yards,
		2 TDe

2015 Notes

9	Garrett Johnson, 5-11, 175, Jr-2L	46 receptions for 694 yards,
		2 TDs
1	Ryan Timmons, 5-10, 198, Sr-3L	12 receptions for 114 yards, 1 TD
84	Charles Moushey, 6-0, 180, Jr-Sq	
89	Zy'Aire Hughes, 6-1, 190, Fr-HS	

Wide Receiver

Wio	de Receiver	2015 Notes
2	Dorian Baker, 6-3, 208, Jr-2L	55 receptions for 608 yards, 3 TDs
8	Jabari Greenwood, 6-3, 195, Fr-RS	
81	Dakota Holtzclaw, 6-7, 216, Fr-HS	Enrolled in January
42	Kynan Smith, 6-2, 188, Fr-RS	

Quarterback 2015 Notes Drew Barker, 6-3, 225, So-1L Comp. 35 of 70 for 364 yards and 7 1 TD Stephen Johnson, 6-2, 183, Jr-JC Enrolled in January 15 Gunnar Hoak, 6-4, 200, Fr-HS 12 Luke Wright, 6-4, 206, So-Tr Transfer from Cincinnati 14 or 16 Davis Mattingly, 6-4, 217, Fr-RS

Ru	nning Back	2015 Notes
18	Stanley "Boom" Williams, 5-9, 196, Jr-2L	Rushed 121 for 855 yards, 6 TDs
3	Jojo Kemp, 5-10, 200, Sr-3L	Rushed 98 for 555, 6 TDs
4	Mikel Horton, 6-1, 230, Jr-2L	Rushed 82 for 318 yards, 3 TDs
22	Sihiem King, 5-9, 172, So-1L	Rushed 11 for 127 and 1 TD
10	Asim "A.J." Rose, 6-1, 200, Fr-HS	
26	Benjamin Snell Jr., 5-11, 220, Fr-HS	
32	William Mahone, 5-9, 200, Jr-Sq	
30	Ditalian Tobler, 5-9, 200, Fr-RS	

Fullback

Ful	lback	2015 Notes	
48	Will Tom Collins, 5-11, 241, Sr-1L		
49	Tanner Fink, 6-2, 251, Sr-Sq		
-			

Kicker 2015 Notes Austin MacGinnis, 5-10, 180, Jr-2L 13 of 17 FGs, long of 48, 22 of 23 99 PATs 4 of 4 FGs, long of 46, 11 of 12 PATs Miles Butler, 5-9, 171, So-1L 95 Punter 2015 Notes

		2013 Notes
93	Bryan Kirshe, 6-0, 150, So-Sq	
00	Creat Mallingian C 1 210 En UC	

80 Grant McKinniss, 6-1, 210, Fr-HS

2016 FOOTBALL MEDIA GUIDE

61

Tristen Salyer, 6-5, 306, Fr-RS



DEFENSIVE DEPTH CHART

(Subject to extensive change: 2015 primary starters are in bold face)

<u>Stro</u>	ongside Linebacker	2015 Notes
41	Josh Allen, 6-5, 230, So-1L	4 tackles, 1.5 TFL, 0.5 sacks
8	Kobie Walker, 6-3, 215, So-Sq	
31	Jamar "Boogie" Watson, 6-3, 234, Fr	-HS
39	Elijah Barnett, 6-3, 230, Fr-RS	
37	Spencer Foy, 6-4, 226, So-TR	Sat out last season after transferring
		from Louisville
Def	ensive Tackle	2015 Notes
96	Regie Meant, 6-4, 302, Jr-2L	31 tackles, 1.5 TFL, 1.0 sacks
99	Adrian Middleton, 6-3, 303, So-1L	8 tackles
or 98	Tymere Dubose, 6-5, 320, So-1L	o taolifeo
59	Kordell Looney, 6-3, 285, Fr-HS	
78	Zane Williams, 6-4, 290, Sr-Sq	
60	Calvin Taylor Jr., 6-9, 295, Fr-RS	
Nos	e Guard	2015 Notes
69	Matt Elam, 6-7, 360, Jr-2L	23 tackles, 0.5 TFL
98	Tymere Dubose, 6-5, 320, So-1L	
or 36	Jacob Hyde, 6-2, 320, Jr-Sq	
77	Naquez Pringle, 6-3, 320, Jr-JC	Enrolled in January
93	Ja'Quize Cross, 6-3, 312, Fr-HS	
Dof	ensive End	2015 Notos
<u>94</u>	Courtney Miggins, 6-5, 285, Sr-1L	2015 Notes 12 tackles, 0.5 TFL
92	Alvonte Bell, 6-5, 260, Jr-JC	12 tackies, 0.5 TTL
20	Kengera Daniel, 6-5, 260, So-1L	Played in three games, 1 tackle
<u>20</u> 90	T.J. Carter, 6-4, 275, Fr-HS	
50	1.5. Carter, 6 1, 275, 11 115	
Defe	ensive End/ Outside Linel	backer
35	Denzil Ware, 6-2, 255, So-1L	39 tackles, 5.5 TFL, 1.0 sacks
44	De'Niro Laster, 6-4, 241, Jr-Tr	Sat out last season after transferring
		from Minnesota
47	Jordan Bonner, 6-5, 220, So-JC	Played last season at Northeastern Oklahoma A&M
45	Jaylin Bannerman, 6-5, 220, Fr-HS	
43	Logan Blue, 6-4, 240, So-Sq	

Nic	kelback	2015 Notes
24	Blake McClain, 5-11, 200, Sr-3L	31 tackles, 1.0 TFL, 5 PBU, 1 FF
5	Kendall Randolph, 6-0, 182, Jr-2L	11 tackles, 0.5 TFL, 1 PBU



Senior defensive tackle Regie Meant will look to fill the void of departing seniors Cory Johnson, Jabari Johnson and Melvin Lewis.

Mide	dle Linebacker	2015 Notes
51	Courtney Love, 6-2, 242, Jr-Tr	Sat out last season after transferring
		from Nebraska
40	Nico Firios, 6-2, 242, So-Sq	
or 56	Kash Daniel, 6-1, 241, Fr-HS	Enrolled in January
38	Alex Brownell, 6-2, 215, Fr-RS	
Wea	ıkside Linebacker	2015 Notes
34	Jordan Jones, 6-2, 220, So-1L	10 tackles
32	Eli Brown, 6-2, 215, Fr-RS	
33	Roland Walder, 6-3, 215, Fr-HS	
Corr	nerback	2015 Notes
29	Derrick Baity, 6-3, 182, So-1L	19 tackles, 1.0 TFL, 2 PBU
5	Kendall Randolph, 6-0, 182, Jr-2L	11 tackles, 0.5 TFL, 1 PBU
23	Jared Tucker, 5-11, 175, So-Sq	
3	Jordan Griffin, 6-0, 177, Fr-HS	
Stro	ong Safety	2015 Notes
27	Mike Edwards, 6-0, 200, So-1L	39 tackles, 2.0 TFL, 2.0 sacks, 1 INT
		for 20 yards, 2 PBU
15	Marcus McWilson, 6-0, 210, Sr-3L	66 tackles, 1.5 TFL, 1.0 sacks, 2 PBU
		1 QBH, 1 FF
17	Tobias Gilliam, 5-11, 193, Fr-HS	
30	Isaiah Brown, 6-0, 180, Fr-RS	
Free	e Safety	2015 Notes
24	Blake McClain, 5-11, 200, Sr-3L	31 tackles, 1.0 TFL, 5 PBU, 1 FF
or 25	Darius West, 6-0, 210, So-1L	17 tackles
4	Marcus Walker, 6-1, 202, Fr-RS	
Corr	nerback	2015 Notes
21	Chris Westry, 6-4, 195, So-1L	36 tackles, 1.5 TFL, 1.0 sacks, 2 INT
		for 3 yards, 8 PBU, 1 QBH
	J.D. Harmon, 6-2, 200, Sr-3L	28 tackles, 3 INTs for 25 yards, 2
11	J.D. Harmon, 0 2, 200, 51 5E	
11 	Kei Beckham, 5-11, 175, Fr-RS	PBU, 1 QBH, 1 FF

9 Davonte Robinson, 6-2, 187, Fr-HS



Sophomore cornerback Chris Westry started in all 12 games as a true freshman last season.

H.

KENTUCKY.

21



2016 OUTLOOK



UK Assistant Head Coach Offense/Offensive Coordinator/Running Backs Coach Eddie Gran bring his multiple pro-style offense to Kentucky after three seasons at Cincinnati.

OFFENSIVE PREVIEW

- Year Four of the Mark Stoops era began with major changes in the offensive coaching staff, including the additions of new offensive coordinator Eddie Gran, co-offensive coordinator and quarterbacks coach Darin Hinshaw and wide receivers coach Lamar Thomas.
- Gran will inherit 22 returning letterwinners on offense from the 2015 season, including nine primary starters.

Quarterbacks

2015 Starters Returning/Lost: 0/1 2015 Letterwinners Returning/Lost: 1/2

 Sophomore Drew Barker was named as the team's No. 1 quarterback coming out of spring practice. He played in five games last season, earning a starting nod in the final two contests for the Wildcats (35 of 70 passes for 364 yards and 1 TD). Continuing to push Barker for the starting spot are junior college transfer Stephen Johnson and freshman Gunnar Hoak.

Running Backs / Fullbacks

22

2015 Starters Returning/Lost: 1/0 2015 Letterwinners Returning/Lost: 5/0

- Kentucky is blessed to be able to go four deep on the running back depth chart, including senior Jojo Kemp, juniors Stanley "Boom" Williams and Mikel Horton and sophomore Sihiem King.
- Williams has 1,341 yards on 195 carries in his career, adding 11 TDs. He set a single-season school record by averaging 7.1 yards per carry last season.

KENTUCKY.

ŦŁ

- Kemp has carried it 268 times for 1,360 yards, including 13 TDs. Horton, a physical bruiser, has five touchdowns on 141 career carries and 624 yards.
- An explosive talent, King played in all 12 games last season as a freshman, notching 11 carries for 127 yards and a touchdown.
- In 2015, UK's running backs combined for 1,855 yards on 312 carries, an average of 5.9 yards per carry.
- Williams and Kemp are already over the 1,000-yard mark in their careers. The last time UK entered a season with two 1,000-yard career rushers on the roster was 1999 with Anthony White and Derek Homer.
- Senior Will Tom Collins saw the majority of action last season when UK used a two-back set. Senior Tanner Fink also is available.

Wide Receivers / Tight Ends

2015 Starters Returning/Lost: 4/0 2015 Letterwinners Returning/Lost: 9/2

- New wide receivers coach Lamar Thomas will have depth of talent at the wide receiver position, including returning starters Jeff Badet (29 catches for 430 yards and two TDs), Dorian Baker (55 catches for 608 yards and three TDs) and Garrett "Juice" Johnson (46 catches for 694 yards and two TDs).
- UK has four other receivers with significant game experience, including senior Ryan Timmons and juniors Blake Bone, Alexander Montgomery and Charles Walker.

- Kentucky had 14 different players catch passes last season and 12 of them return in 2016, including eight wideouts.
- Tight end C.J. Conrad, a Freshman All-American in 2015, caught 15 passes for 149 yards and one TD last season and was a fierce run blocker.
- Junior Greg Hart is now available at tight end after sitting out last season as a transfer from Nebraska. Sophomore Darryl Long and freshman Justin Rigg give the team additional flexibility at the position.

Offensive Line

2015 Starters Returning/Lost: 4/1 2015 Letterwinners Returning/Lost: 7/2

- The offensive line is one of the most experienced positions as it returns 83 career starts, including 46 from 2015.
- Senior center Jon Toth headlines the O-line as he has started in 35 consecutive games and is considered one of the top centers in college football. Toth was a nominee for the Rimington Trophy last season, given to the nation's top center. Sophomore Jervontius "Bunchy" Stallings came out of spring practice as the backup.
- Junior Kyle Meadows, who started the final nine games last season, returns at right tackle.
- Junior Cole Mosier had a strong spring and juniorcollege transfer Tate Leavitt are having a spirited competition at left tackle.
- Returning starters at the left and right guard positions are juniors Nick Haynes and Ramsey Meyers. Sophomore George Asafo-Adjei can play guard or tackle and gives the coaching staff a talented option in the line.

2016 **PREVIEW**



Special Teams

- Junior kicker Austin MacGinnis returns as the kickoff specialist and placekicker. In just two seasons, MacGinnins has already recorded 165 points, which ranks him 10th on UK's career scoring list. Despite battling injuries last season, he hit 13 of 17 field goals and 22 of 23 PATS.
- Sophomore Miles Butler can also step in at placekicker. He hit 4 of 4 field goals last season with a long kick of 46 yards and was 11 of 12 in PATs.
- With the graduation of four-year starting punter Landon Foster, that position is up for grabs.
 Sophomore Bryan Kirshe punted in one game last season and freshman signee Grant McKinniss, rated the nation's No. 4 punter in high school last year, looks to compete for the starting role as well.
- Four-year long snapper Kelly Mason graduated and UK has three options to replace him in sophomores Logan Blue and Tristan Yeomans.
 Freshman walk-on Colton Piatt will also battle for the starting nod.

DEFENSIVE PREVIEW

- Defensive coordinator, D.J. Eliot, welcomes back 17 returning letterwinners, including six starters.
- Two new assistant coaches join the defensive staff in Steve Clinkscale, defensive backs, and Matt House, inside linebackers/special teams coordinator.
- Seven of the top eight tacklers from last season have departed.
- There is significant experience in the defensive backfield but much of the defensive line and linebackers must be replaced.
- Kentucky started 17 different players on defense last season, with only three (DE Farrington Huguenin, CB Chris Westry and MLB Josh Forrest) starting in all 12 games. Of the 17 starters last season, six received their first career start in 2015 (DE Denzil Ware, CB Chris Westry, S Mike Edwards, CB Derrick Baity, DT Regie Meant and DT Cory Johnson) and only one was a senior (Johnson).

Linebackers

2015 Starters Returning/Lost: 0/3 2015 Letterwinners Returning/Lost: 2/6

- Most of the experience and production must be replaced from this group after the departure of Josh Forrest, the team's leading tackler the last two seasons, along with three other major contributors.
- Courtney Love, a transfer from Nebraska, is expected to anchor the defense at middle linebacker.
- Weakside linebacker Jordan Jones and strongside linebacker Josh Allen each showed flashes of explosive potential last season as freshmen. Jordan made 10 tackles last season and Allen made four stops.
- Sophomores Kobie Walker and Nico Firios, redshirt freshman Eli Brown and mid-year enrollee Kash Daniel bring talented depth but need to add game experience.

Defensive Line

2015 Starters Returning/Lost: 2/2 2015 Letterwinners Returning/Lost: 7/3

- New talent will emerge in the defensive line after the departure of end Farrington Huguenin, tackle Cory Johnson and noseguard Melvin Lewis.
- Junior tackle Regie Meant and junior noseguard Matt Elam were part-time starters last season and are counted on for leadership of this year's line. Meant made 31 tackles last season and Elam had 23 stops.
- At end, senior Courtney Miggins made 12 tackles last season and junior college transfer Alvonte Bell is a talented newcomer.
- The hybrid end/linebacker position is held by sophomore Denzil Ware, who made 39 tackles last season, including 5.5 tackles for loss. De'Niro Laster, a transfer from Minnesota, and juniorcollege transfer Jordan Bonner bring more experience.
- Four additional young linemen (Kengera Daniel, Tymere Dubose, Jacob Hyde and Adrian Middleton) return in the fall after earning playing time in 2015. Junior college transfer Naquez Pringle participated in spring practice and also is in the mix.

Cornerbacks

2015 Starters Returning/Lost: 2/0 2015 Letterwinners Returning/Lost: 4/1

- Kentucky has five cornerbacks with extensive experience, including Freshman All-American and Freshman All-SEC cornerback Chris Westry (36 tackles, 1.5 TFL, 1 sack, 2 interceptions, 8 pass breakups).
 Sophomore Derrick Baity started the last four games of his freshman season, totaling 19 tackles and two pass breakups.
- Senior J.D. Harmon has five interceptions and six pass breakups during his career.
- Junior Kendall Randolph can play corner or the nickelback position as needed. Randolph has contributed 27 tackles and two PBU.

Safeties

2015 Starters Returning/Lost: 1/1 2015 Letterwinners Returning/Lost: 4/3

- Sophomore Mike Edwards (39 tackles, 2 TFL, 1 interception, 2 PBU, 1 FF) emerged as a starter last season at strong safety.
- Versatile Blake McClain can play any position in the defensive backfield and came out of the spring as the starting free safety. He has totaled 118 tackles and 17 pass breakups in his career.
- Senior Marcus McWilson (66 tackles, 1.5 TFL, 1.0 sacks, 2 PBU, 1 QBH, 1 FF) brings an experienced option at safety and sophomore Darius West picked up 17 tackles last season in his first game action.

SCHEDULE NOTES

- The 2016 Kentucky football schedule will feature seven home games and five road tilts.
- Kentucky will face a challenging schedule in 2016, including home conference games with South Carolina, Vanderbilt, Georgia and Mississippi State. UK will travel to Florida, Alabama, Tennessee and Missouri in league play.
- UK will open its schedule with the 2016 lidlifter vs. Southern Miss on Sept. 3 at Commonwealth Stadium. The Wildcats will then travel to Florida on Sept. 10 to open its league slate, before breaking from SEC play to host New Mexico State on Sept. 17.
- The Wildcats will then face seven-straight SEC foes, hosting South Carolina (Sept. 24) and Vanderbilt (Oct. 8), and traveling to Tuscaloosa to face Alabama (Oct. 1). UK will break for an open date on Oct. 15, before hosting Mississippi State on Oct. 22 and traveling to face Missouri on Oct. 29.
- Kentucky will play host to Georgia on Nov. 5 and travel to Tennessee on Nov. 12, before concluding its home schedule with Austin Peay on Nov. 19. Kentucky and Louisville will conclude the regular

season on Nov. 26 at Papa John's Cardinal Stadium. It marks the second consecutive season UK will finish the year with two straight non-conference games. • The South Carolina weekend will have

Stanley "Boom" Williams Junior Running Back

KENTUCKY

23

2016 FOOTBALL MEDIA GUIDE



a pair of special events. Unveiling of the new UK football statue, featuring the pioneers of integration of SEC football, will be on Thursday, Sept. 22. The new class of the UK Athletics Hall of Fame will be introduced at the game on Saturday, Sept. 24.

- The annual Homecoming game will be on Oct. 8 vs. Vanderbilt.
- UK's 1976 team, SEC co-champion and winner of the Peach Bowl, will have a 40th anniversary reunion at the Mississippi State game on Oct. 22.
- For the 25th consecutive year, the 2016 regular season will culminate with the SEC Championship Game on Saturday, December 3 at the Georgia Dome in Atlanta.

COACHING CHANGES

- Eddie Gran was named assistant head coach of the offense/offensive coordinator as well as running backs coach on Dec. 29, 2015.
- Darin Hinshaw was named the co-offensive coordinator/quarterbacks coach on Dec. 29, 2015.
- Lamar Thomas was named the wide receivers coach on Feb. 2, 2016.
- UK co-defensive coordinator and defensive backs coach, Derrick Ansley, was hired to be the defensive backs coach at Alabama on Feb. 3, 2016.
 Former Cincinnati co-defensive coordinator, Steve Clinkscale, was hired in late February to replace Ansley.
- Outside linebackers coach Andy Buh left to be the defensive coordinator at Maryland and Matt House, formerly the defensive coordinator at Florida International, was hired in May to take his place. House will coach the inside linebackers and serve as the special teams coordinator. Defensive coordinator D.J. Eliot will now coach the outside linebackers.

MID-YEAR ENROLLEES

 Kentucky welcomed seven mid-year enrollees to the program in January. Three are junior college transfers and four are true freshmen.

Kash Daniel, Linebacker
6-1, 235, FrHS
Paintsville, Ky. (Paintsville)
Gunnar Hoak, Quarterback
6-4, 190, FrHS
Dublin, Ohio (Dublin Coffman)
Dakota Holtzclaw, Wide Receiver
6-7, 215, FrHS
Columbus, Ohio (Worthington Kilbourne)
Drake Jackson, Center
6-2, 302, FrHS
Versailles, Ky. (Woodford County)
Tate Leavitt, Offensive Tackle
6-6, 310, JrJC
Thornville, Ohio
(Sheridan/Hutchinson Community College)
Naquez Pringle, Defensive Line
6-2, 330, JrJC
Georgetown, S.C. (Carvers Bay/Itawamba CC)
Stephen Johnson II, Quarterback
6-3, 190, JrJC
Rancho Cucamonga, Calif.
(Los Osos/Grambling/College of the Desert)
• In 2015, UK added six mid-year enrollees, including
high school graduates offensive lineman George

KENTUCKY

24



In two seasons as a Wildcat, junior kicker Austin MacGinnis already ranks in the top 10 on UK's all-time scoring list.

Asafo-Adjei, tight end C.J. Conrad, defensive end Kengera Daniel and linebacker Jordan Jones, and two Nebraska transfers, tight end Greg Hart and linebacker Courtney Love.

• The four freshmen all made an immediate impact on the team in their debut season. Asafo-Adjei played in 11 of 12 games with three starts. Conrad played in all 12 games with nine starts and ranked fifth on the team in receptions with 15 catches for 149 yards and a touchdown. He was named thirdteam Freshman All-America. Daniel saw action in seven games and Jordan Jones charted 10 tackles in nine games played.

BOOM MAKING NOISE, MOVING UP CAREER CHARTS

- Stanley "Boom" Williams totaled 855 rushing yards in 2015, the most for a Wildcat in a season in five years, since Derrick Locke had 887 yards in 2010. He amassed that total despite missing two games and most of two others because of injury.
- Williams averaged a school record 7.1 yards per carry in 2015, leading the SEC and ranking fourth in the nation. Williams is the third UK player in school history to have five 100-yard rushing games in his sophomore season (Sonny Collins, 1973 and Rafael Little, 2005).
- Williams is the first UK player with three 100-yard rushing games against SEC opponents in a single season since Derrick Locke in 2009.
- Williams now has 1,341 rushing yards for his career and ranks 23rd on the UK career rushing list.

MacGINNIS AMONG TOP 10 SCORERS

- Junior kicker Austin MacGinnis is among the top-10 scorers in Kentucky history. He has already recorded 165 points which ranks 10th on the career list. He needs one more point to move up to No. 9 with George Adams (1981-84) and two to jump to No. 8 with Doug Pelfrey (1990-92).
- MacGinnis has made 34 of 44 field goals in his career, 77.3 percent. He set six school records as a freshman in 2014, earning first-team Freshman All-America and first-team All-SEC honors.

NEW \$45 MILLION PRACTICE FACILITY TO OPEN IN JULY

 Two major football construction projects have been in progress over the last two seasons, totaling \$170 million. A \$125 million "reimagining" of Commonwealth Stadium opened in September of 2015 and a new \$45 million practice/support complex is currently being built on the south side of the existing Nutter Field House. The comprehensive complex features state-of-the-art practice, office and support facilities for the players and coaches. Completion is planned for July of 2016.

DID YOU KNOW?

- This fall will be the 126th season of intercollegiate football for the UK football program.
- Kentucky is entering its fourth season under head coach Mark Stoops, who has energized the UK fan base with record-setting recruiting classes, facility upgrades and an influx in talent.
- The Kentucky cheerleaders have won an unprecedented 21 national cheerleading championships, including 17 of the last 21, at the annual Universal Cheerleaders Association championships.
- Kentucky is one of only 10 schools that have won an NCAA men's basketball championship while also having a claim on a national championship in football.
- UK is one of only seven universities in the U.S. that have programs in agriculture, engineering, law, medicine and pharmacy on a single campus.
- Kentucky linebacker Josh Forrest was chosen by the Los Angeles Rams in the sixth round of the 2016 National Football League Draft. Five other Wildcats signed free agents contracts: Farrington Huguenin (Miami Dolphins), Cory Johnson (Atlanta Falcons), Melvin Lewis (New York Giants), A.J. Stamps (Cleveland Browns) and Jordan Swindle (Los Angeles Rams).

KENTUCKY.

25



2016 ALPHABETICAL ROSTER

14 Oth Allem LB 6-5 320 So-11 Montclair, N.J., Montclair) 13 Leif Badet WR 6-0 130 I/-7.1. Orlando, R.J., Freedom) 13 Leif Badet WR 6-0 130 I/-7.1. Orlando, R.J., Freedom) 14 Leif Badet WR 6-0 120. Cleveland redghts, Chen (Cleveland redghts) 15 David Insamman 0.0 6-3 220. Free5 Thorougn, Ohi (Dredund redghts) 16 Bahr Basnett 0.0 6-3 220. Free5 Thorougn, Ohi (Dredund Madison) 17 Braydin Barrett 0.0 6-5 200. So-9. Cincuman, Chin (Leider) 18 Braydin Bercenvitz WR 5-9 1125 Freidin Bercenvitz WR 5-9 120. 14 David Beovie WR 5-9 121. So-10 Leine Robits	No.	Name	Pos.	Ht.	Wt.	Cl-Exp.	Hometown (High School/Previous College)
13 Jeff Sadet WR 6-0 180 <i>In-L</i> Orland, End, (Freedom) 2 Dorrin Saler WR 6-3 182 So-11. Tamp, Ta, (H, B) Rah) 2 Dorrin Saler WR 6-3 122 So-11. Bergin Sanomernan LB 5-12 Coveland Heights, Oho (Cleveland Heights) 3 Bigin Sanomernan LB 6-3 223 So-11. Burlington, Kr, (Lenny Clav) 3 Bigin Sanomernan CB 6-3 235 Fr-15 Lesington, Kr, (Henry Clav) 24 Avorth Beil DE 6-5 200 Jr-16 Mirrano, The, (Levershord) 35 Brayden Bercaowitz WR 5-9 158 Fr-15 Lesington, Kr, (Henry Clav) 36 Brayden Bercaowitz WR 5-9 124 Woortfunct, Chaveshord Yee Community College) 37 Brayden Bercaowitz WR 5-9 124 Koortfunct, Chaveshord Yee Community College) 38 Brayden Bercaowitz KR 5-9 124	41	Josh Allen	LB	6-5	230	So-1L	Montclair, N.J. (Montclair)
29 Derrick Baily CB 6.3 128 So 11 Tampa, Fa, H&, Fanj 45 Jaylin Bannerman 18 6.5 220 FrH5 Pickerington, Ohio (Pickerington Critral) 45 Jaylin Bannerman 18 6.5 225 So 11. Builington, Xr, (Connel 1 39 Eijah Barnett 18 6.3 225 So 11. Builington, Xr, (Connel 1 35 Buick Inumer CG 6.3 235 So Chington, Tamora, Tai, (Free Sole) (Pastone Adation) 36 Manne Isleasontz Dre K So Song, Connand, Chin (Castone) (Pastone Adation) 37 Manne Isleasontz Dre K So Song, Connand, Tain (Free Sole) (Pastone Adation) 38 Bask Best 15 6.1 246 Free Sole, Doversborn, Kr, (Owensborn) 38 Bask Bene WR 5.9 171 So Sol Coversborn, Kr, (Owensborn) 39 Draid Bowier UR 6.5 213 Free Sole Longton Sole 317 Dre Matheman 18 6.5 215 <t< td=""><td>64</td><td>George Asafo-Adjei</td><td>ОТ</td><td>6-5</td><td>315</td><td>So-1L</td><td>West Chester, Ohio (Lakota West)</td></t<>	64	George Asafo-Adjei	ОТ	6-5	315	So-1L	West Chester, Ohio (Lakota West)
2 Dorinn Baker WR 6-3 208 IF-L2 Cleveland Heights, Ohio Cleveland Heights) 7 Dewe Barker QB 6-3 220 So-11 Builington, Ky, (Conner) 8 Flight Barnett LB 6-3 220 Frists Lexington, Ky, (Leringry Carly) 55 David Baumet CG 6-5 200 Frists Encington, Ky, (Henry Clay) 64 Kei Beckham CG 6-5 200 Frists Lexington, Ky, (Henry Clay) 72 Alvonte Iell DF 6-5 220 Frists Lexington, Ky, (Henry Clay) 80° Bryan Berstowniz WR 5-9 123 Frists Lexington, Ky, (Henry Clay) 81 Baye Berstowniz WR 5-9 121 So-50 Lowing Green, XY, (Warne Davi) 81 David Bowier WR 5-9 121 So-52 Lexington, Ky, (Lorington Carltolic) 82* Usid Bowing Creen, XY, Warne Davi Light Bowing Creen, XY, Warne Davi Light Bowing Creen, XY, Warne Davi <td< td=""><td></td><td></td><td>WR</td><td>6-0</td><td></td><td>Jr-2L</td><td></td></td<>			WR	6-0		Jr-2L	
45 Jaylin Bannerman I.B. 6-5 220 FrHS Pickerington, Qhio (Pickerington Central) 39 Eigh Barnett I.B. 6-3 225 Sort II. Millington, YL Conner) 39 Eigh Barnett I.B. 6-3 225 Cinnand, Chini (Lashel) 28 Kei Beckham C.B. 5-11 175 FrHS Totwood, Millington, YL Conner, II. 28 Mortin beal D.B. 6-5 260 Inc. Minana, Fia (Kregdac/Paarl Kiver Community College) 29 Barke Beerl D.B. 154 FrHS Lewington, Kr. (Kenny Coll 30 Barke Bone WR 5-9 172.1 Woordinf, S.C. (Woordinf) 47 Jordan Bonner I.B. 6-5 210 So-1C Lyndhurs, G.L. (Woordinf) 31 David Bouwer WR 5-9 Total So-9 Overshorn, Kr. (Worreshorn) 32 Islan Borner I.B. 6-5 210 So-12 Lyndhurs, Conference Calcellan 33 Jarcka Bouner		· · · · · · · · · · · · · · · · · · ·					
7 Drew Barker QB 6-3 225 Sp-L1 Burlington, Ky, (Iconner) 55 David Baumer QG 6-5 309 So Sq Cncinnat, Onto (LaSulle) 25 David Baumer QG 6-5 309 So Sq Cncinnat, Onto (LaSulle) 20 Akonte Bell DE 6-5 260 Ir-IC Mirama, F.R. (Vergliddez)/Park (Wood Mudison) 21 Braydin Berzouvitz WR 5-9 158 Fr+H5 Lexington, Ky, (Henry Clay) 23 Blake Best L5 6-1 246 Fr+H5 Lexington, Ky, (Henry Clay) 24 Braydin Brown LB 6-5 240 So-4 Dowing Town, Ky, (Noveme Davi) 217 Dowing Bouwier WR 5-9 111 So-4 Dowing Town, Ky, (Noveme Davi) 22 El Brown LB 6-2 215 Fr+B5 Mirating Gave, Ay, (Marene East) 26 Hals Bouter K 5-9 112 So-14 Marting Gave, Ay, (Marene East) 27							
19 Eljah Barnett 1.8 6-3 200 Fr:RS Lexington, Ky, (Henry, Clay) 28 Kei Beckham CB 5-11 175 Fr:RS Trotwood, Ohio (Trotwood-Adation) 28 Kei Beckham CB 5-11 175 Fr:RS Trotwood, Ohio (Trotwood-Adation) 23 Brayden Berczowitz WR 5-9 155 Fr:HS Lexington, Ky, (Henry, Clay) 24 Biake Berz L5 6-1 246 Fr:RS Duith, Ga, (Peachtree Ridge) 31 Biake Bone WR 6-9 220 So-C. Quershors, Ky, (Wernshoro) 32 Fill Brown L8 6-5 220 So-C. Quershors, Ky, (Warren Last) 33 Biake Bone WR 5-9 171 So-GS Lexington, Ky, (Lexington-Catholi) 34 El Brown L8 6-2 215 Fr-RS Martin, Ga, (Augusta Drinshon) 35 Miles Butler K 50 115 Se-11 Augusta Drinshon) 36 Kabo							
55 David Baumer OG 6.5 329 So Sq. Cincinnal, Dinic (LaSale). 28 Keis Bechkam DE 6.5 200 <i>IF-IC</i> Miramar, Fa. (Everglack/Pearl River Community College) 23 Brayan Berezovitz WR 5.9 1155 FF-H5 Lexington, Ky. (Henry Clay) 36' Brake Best 1.5 6.1 246 FriefS Duith, Sa. (Reachtree Ridge) 31 Inzel Bials Bone WR 5.9 1171 So-Sq. Overshors, Ky. (Overshors) 32 Inzel Bound Bouvier 1.8 6.5 2210 So-G. Lyndburtz, Ohio (Brush), Northeastern Oklahoma A&M 32 India Bouner 1.8 6.5 210 So-G. Lyndburtz, Ohio (Brush), Mirange G. Alloca So. 33 Jack Brown 1.8 6.2 215 Fri-H5 Boultag Green, Ky. (Waren Est) Alloca So. 34 Bake Brown 1.8 6.2 215 Fri-H5 Boulcash, Ky. (Rightman) 35 1.1 245 <							
18 Kei Beckham CB 5-11 175 Fr:RS Totwood, Ohio (Trotwood Andson) 23 Avonte Bell DE 6-5 200 //:C. Immar, Fra. Exceptades/Pearl River Community College) 23 Baya Berzzovitz WR 5-9 155 Fr:H5 Lexington, Ky, (Henry Clay) 53 Blake Berz LS 6-1 246 Fr:H5 Duluth, Ga, (Peachtree Midge) 64 Blake Bone WR 6-5 220 So-C. Owensborz, Ky, (Owensborz) 67 David Bouvier WR 6-5 220 So-C. Usonity, Ky, (Loxington Catholic) 81 David Bouvier WR 5-3 171 So-5 Exington, Ky, (Loxington Catholic) 82 Filts Bown LB 6-2 215 Frids Martinez, Ga, (Augusta Drivistan) 83 Ake Erownell LB 6-2 215 Frids Martinez, Ga, (Augusta Drivistan) 84 WII Thomas Callins FB 5-11 241 Sri11 Jacksna, Ky, (Breathit Catholin)							
92 Alvonte Bell DE 6-53 260 In-IC Miranae, Fla. (Everglade/Seaf Netro Colv) 36* Brayan Berczowitz WR 5-3 155 Fr-H5 Lexington, Ky, (Henry Clay) 36* Biake Berts LS 6-1 246 Fr-H5 Duith, Ga, (Reward, Free Mdge) 36 Biake Bone WR 6-5 213 Lr2L Overshore, Ky, (Gwenshoro) 47 Jordan Bonner LB 6-5 220 So-G Lyndbruck Chang, KY, (Warren Estern Oklahoma A&M) 31* David Bourier WR 5-9 171 So-Sq Dewingtore, KY, (Warren Estern Oklahoma A&M) 32* El Brown LB 6-2 215 Fr-H5 Boving Green, KY, (Warren Estern Oklahoma A&M) 34 Alek Brownell LB 6-2 215 Fr-H5 Marine, Ga, Alugusta Christian 36* Mile Bodier K So-1 Laforange, Chino (Keytone) Devestore 37 Tarter DE G-4 215 Fr-H5 Malabiton, Ga, (Waleshof Azaderny)							
121 Brayden Berzowitz WR 5-9 158 Fr-HS Lexington, Kr, (Henry Clay) 53 Blake Best L5 6-1 246 Fr-RS Duduh, Gu, (Peac/hree Ridge) 53 Blake Bone WR 6-5 220 So-1C. Uponfulf, SC. (Woodruft) 64 Blake Bone WR 6-5 220 So-1C. Uponfulf, SC. (Woodruft) 11 David Bouvier WR 6-9 171 So-5a Lexington, Ky, (Uexington ARM) 12* Eli Brown LB 6-2 215 Fr-RS Bowling Green, Ky, (Warren Eat) 30* Isaleh Brown CB 6-0 180 Fr-HS Matinez, Ga. (Augusta Christian) 33* Alex Brownell LB 6-2 225 Fr-HS Matinez, Ga. (Augusta Christian) 34 Alex Brownell LB 6-2 So-11 Jackace (Netherny) Jackace (Netherny) 48 Will Thomas Collins FB So-11 Z41 Fr-HS Matinez, Ala, (Buckhorn) 56 </td <td></td> <td></td> <td></td> <td></td> <td></td> <td></td> <td></td>							
Bright Berzenvitz WR 5-9 165 Fr-HS Lexington, Ky, (Henry Clay) 33 Biake Best L5 6-1 246 Fr-RS Duluth, G., Oleachtree Ridge) 43 Logan Blue LB/LS 6-4 240 So-S1 Overshorn, Ky, (Overshorn) 47 Jardan Bonner LB 6-5 220 So-LC Lyndhurst, Ohio (Brushy/Anthesstern Oklahoma A&M) 31 David Bouvier WR S-9 171 So-S4 Ewington, Ky, (Werner Dath 32* Eli Brown LB 6-2 215 Fr-R5 Maining Green, Ky, (Warner Dath 33 Alex Brownell LB 6-2 215 Fr-R5 Maining Green, Ky, (Warner Dath 34 Alox Brownell LB 6-1 241 Sr-L1 Jackaon, Ky, (Right Cademy) 35* Mice Brans DF 5-11 241 Sr-L1 Jackaon, Ky, (Right Cademy) 36* Currad TE 6-5 245 So-11 Lackaon, Ky, (Right Cademy) 37* D							
53 Biake Best LS 6-1 246 SpS Dutlin, Ga, (PeachTreer Righe) 6 Biake Bone WR 6-5 223 Sp.12. Woodruff, SC, (Woodruff) 71 Jordan Bonner UB 6-5 223 Sp.12. Woodruff, SC, (Woodruff) 311 David Bouvier WR 5-9 171 Sp.5a Levington, Ky, (Levington Cholle) 312 FLB Rown LB 6-2 215 Fr-65 Martinez, Ga, (Augusta Cholle) 303 Isaiah Brown CB 6-0 180 Fr-65 Martinez, Ga, (Augusta Cholle) 314 Des Rownell LB 6-2 225 Fr-65 Martinez, Ga, (Augusta Cholle) 315 Alles Rownell LB 6-2 257 Fr-15 Malekon, Ga, (WhiteRield Academy) 314 Will Thomas Collins FB 5-11 241 Sp-11 Backon, Ky, (Breathtt: Canthrey, Canthrey	-						
13 Logan Blue LBA/S 6-4 240 So-50 Oversboro, by, (Oversboro) 67 Jardan Bonner LB 6-5 220 So-3C Lewington, Ky, (Demstoro) 11 David Bouvier WB 6-5 220 So-3C Lewington, Ky, (Demstora Catholic) 12 David Bouvier WB FS-9 217 So-50 Lewington, Ky, (Nerhen Sat) 12 David Bouvier WB So-92 Lewington, Ky, (Nerhen Sat) So-10 13 Advis Brownell LB 6-2 215 Fr-RS Union, Ky, (Ryle) 14 With Thomas Collins FB 5-11 211 So-11 Jackons, (W, (Dershitt County/Pikevile) 15 Kish Daniel LB 6-1 241 Sr-11 Jackons, (W, (Chill Socia) 16 Kash Daniel LB 6-1 241 Sr-11 Jackons, (W, (Chill Socia) 16 Kash Daniel LB 6-3 320 So-11 LaGrange, Ohio (Keytonn) 10 Namer Dabolos		^					
6 Biske Bone WR 6-5 213 Jr.2L Woodruff, S.C. (Woodruff) 11 David Bouvier WR 5-9 171 Sp.5q Lexington, Ky, (Lexington Catholic) 212 Eli Brown B 6-2 215 Fr.F8 Bouvider Catholic) 20 Isalah Brown CB 6-0 180 Fr.F8 Martinez, Ga, (Agutata Christan) 31 Alex Krownell IB 6-2 215 Fr.F8 Martinez, Ga, (Agutata Christan) 34 Alex Krownell IB 6-2 215 Fr.F8 Martinez, Ga, (Agutata Christan) 35 Alex Krownell IB 6-2 215 Fr.F8 Martinez, Ga, (Muther) 36 Chr. Chrond FB 5-11 241 Sr-11 Jackson, Quinter, (Backwarn) 37 Gradina Christan DE 6-5 200 So-11 Woodruff, Wr, (Darhinston) 38 Ymere Dubose DT 6-5 200 So-11 Kongrad, Christan) 39 Timere Dubose							
11 David Bouvier WR 5-9 171 So-Sq. Lexington, Ky. (Lexington Catholic) 22 Fill Rowm EB 6-2 215 Fr-RS Bowling Green, Ky. (Warren Esst) 30 Hark Brownell IB 6-2 215 Fr-RS Martinez, Ga. (Augusta Christan) 31 Alex Brownell IB 6-2 215 Fr-RS Martinez, Ga. (Augusta Christan) 35 Mark Brownell IB 6-2 215 Fr-HS Markinez, Ga. (Mintellic) 48 Will Thoras Collins FB 5-11 LaGrange, Ohio (Kry, Greathiet County/Newlile) 57 Kagera Daniel IB 6-1 241 Fr-HS New Marker, Ala. (Buckhorn) 56 Kash Daniel IB 6-1 241 Fr-HS New Marker, Ala. (Buckhorn) 57 Kash Daniel IB 6-1 241 Fr-HS New Marker, Ala. (Buckhorn) 58 Kash Daniel IB 6-1 241 Fr-HS New Marker, Ala. (Buckhorn) 59 Markit Ba	6	U	· · ·			· · ·	
121 Eli Brown LB 6-2 215 Fr-RS Bowling Green, Ky, (Waren East) 138 Alex Brownell LB 6-2 215 Fr-RS Multione, Ga, (Augusta Christian) 139 Miels Butler K 5-9 171 Social, Ry, (Tighman) 90 TJ, Carter DE 6-4 275 Fr-HS Multion, Ky, (Rivel) 140 Mile Thomas Collins FB 5-11 244.00.00.00.00.00.00.00.00.00.00.00.00.0	47	Jordan Bonner	LB	6-5	220	So-JC	Lyndhurst, Ohio (Brush/Northeastern Oklahoma A&M)
190* Isaiah Brown CB 6-0 180 Fr-RS Martinez, Ga, Augusta Christian) 193 Alex Korwnell LB 6-2 215 Fr-RS Union, Ky, (Kyle) 195 Miles Butler K 5-9 171 So-11. Paducah, Ky, (Tilkman) 148 Will Thomas Collins FB S-11 241 Sr-11. Jackson, Ky, (Breathitt County/Pikeville) 148 Will Thomas Collins FB S-11 241 Sr-11. Jackson, Ky, (Breathitt County/Pikeville) 156 Kash Dariel LB 6-1 241 Fr-HS New Market, Aia (Buckhorn) 156 Kash Dariel LB 6-1 241 Fr-HS Volugitown, Ohr (Youngstown Christian) 157 Tymere Dubose DT 6-5 320 So-11. Roleinati, Ohio (Winton Woods) 169 Tamer Fink TE/FB 6-2 242 So-5a Louisville, Ky, (Korth Oldham) 40 Nice Frither OT 6-6 305 Fr-HS Sydian, Ohio (Sytemia Northeiew)<	31*	David Bouvier	WR	5-9	171	So-Sq	Lexington, Ky. (Lexington Catholic)
Bits Alex Brownell LB 6-2 215 Fr-RS Union, Ky, (Kye) 95 Miles Butler K 5-9 171 So-11. Paducah, Ky, (Tighman) 90 TJ, Carter DE 6-4 275 Fr-HS Mableton, Ga, (Winffield Academy) 48 Will Thomas Collins FB S-11 241 Sr-11. Jackson, Ky, (Breathit County/Pikeville) 93* Ja'Quize Cross DL 6-3 312 Fr-HS New Market, Ala, (Buckhorn) 56 Kash Daniel LB 6-1 241 Fr-HS Paintexille, Ky, (Paintswille) 20* Kengera Daniel DE 6-5 260 So-11. Clinicinnati, Oho (Winton Woods) 21* Tiszkertawa S 6-0 200 So-11. Clinicinnati, Oho (Winton Woods) 24* Tanner Fink TF/FB 6-2 251 Sr-So-1 Louisville, Ky, (Narin Morthview) 37 Spener Foy LB 6-4 226 So-17 Louisville, Ky, (Narin Morthview) <tr< td=""><td>32*</td><td>Eli Brown</td><td>LB</td><td>6-2</td><td>215</td><td>Fr-RS</td><td>Bowling Green, Ky. (Warren East)</td></tr<>	32*	Eli Brown	LB	6-2	215	Fr-RS	Bowling Green, Ky. (Warren East)
95 Miles Butler K 5-9 171 So-1L Paduch, Kr. (Tiphman) 48 Will Thomas Collins FB S-11 241 Sr-1L Jackson, Ky. (Breathitt County/Pikeville) 48 Will Thomas Collins FB S-11 241 Sr-1L Jackson, Ky. (Breathitt County/Pikeville) 74 C.J. Conrad TE 6-5 245 So-1L LaGrange, Ohio (Keystone) 56 Kash Daniel LB 6-1 241 Fr-HS New Market, Ala: (Buckhorn) 56 Kash Daniel LB 6-1 241 Fr-HS New Market, Ala: (Buckhorn) 57 Wile Setwards S 6-0 200 So-1L Cincinnsti, Ohio (Winton Woods) 69* Matt Elam NG 6-7 360 Jr-2L Elizabetthown, Ky (North Oldham) 40 Nico Firios LB 6-2 242 So-5q Longwood, Fla. (Lyman) 79 Luke Fortner OT 6-6 305 Fr-HS Sylvania, Northi (Syvania Northiview)							Martinez, Ga. (Augusta Christian)
0 L. Carter DE 6-4 275 Fr-HS Mableton, 62, (Whitefield Academy) 48 Will Thomas Collins FB 5-11 244 Sr-11 LaGrange, Ohio (Reystone) 93* Ja'Quize Cross DL 6-3 312 Fr-HS New Market, Ala (Buckhorn) 56 Kash Daniel LB 6-1 241 Fr-HS New Market, Ala (Buckhorn) 20* Kengera Daniel DE 6-5 260 So-11 Noungstown, Ohio (Youngstown Christian) 27 Mike Edwards S 6-0 200 So-14 Congredon, Hardin) 49 Tymere Dubose DT 6-5 260 So-14 Congredon, Hardin) 49 Tanner Fink TE/FB 6-2 251 So-54 Louisville, Ky, (Darth Oldham) 40 Nice Tirks TE/FB 6-2 242 So-57 Louisville, Ky, (Darth Oldham) 79 Dertrins LB 6-4 226 So-77 Louisville, Ky, (Darthousville) 77 <t< td=""><td></td><td></td><td></td><td></td><td></td><td></td><td></td></t<>							
48 Will Thomas Collins FB 5-11 241 Sr.11 Jackson, Ky (prearbitt County/Pikeville) 93* JaQuize Cross DL 6-3 312 Fr-HS New Market, Ala, (Buckhorn) 56 Kash Daniel LB 6-1 241 Fr-HS New Market, Ala, (Buckhorn) 56 Kash Daniel LB 6-1 241 Fr-HS New Market, Ala, (Buckhorn) 57 Kash Daniel LB 6-1 241 Fr-HS New Market, Ala, (Buckhorn) 98 Tymere Dubose DT 6-5 320 So-11 Youngstown, Ohio (Youngstown Christian) 69* Matt Elam NG 6-7 360 Jr-21 Eitrabenthown, Ky, (John Hardin) 49 Tanner Fink T/FB 6-2 251 Sr-Sq Louisville, Ky, (North Oldham) 7 Uake Fortner OT 6-6 305 Fr-HS Dayton, Ohio (Kyanaia Northview) 7 Spencer Foy LB 6-4 226 So-Tr Louisville, Ky, (St. Xavier/Louisville, Ky, (St. Xavier							
87 J. C.J. Conrad TE 6-5 245 So-11 LaGrange, Dhio (Keystone) 93* J. Zuize Cross DL 6-3 312 FrH5 New Market, Ala, Buckhorn) 56 Kash Daniel LB 6-1 241 Fr+H5 Paintsville, Ky, (Paintsville) 20* Kengera Daniel DE 6-5 320 So-11 Ralegh, N.C. (Milbrook) 21* Mike Edwards S 6-0 200 So-11 Cincinard, Dio (Winton Woods) 69* Matt Elam NG 6-7 360 Jr.22 Elizabethrown, Ky, (North Oldham) 69* Tanner Fink TE/FB 6-2 242 So-5q Louisville, Ky, (S. Xavier,Louisville) 70 Nick Firks LB 6-2 242 So-5q Louisville, Ky, (S. Xavier,Louisville) 71 Tobias Gillam DB 511 193 FrHS Sylvania, Ohio (Wayne) 62 Dylan Greenberg RG 6-2 302 Jr-Sq Tucson, Ariz, (Salpointe Catholic/Youngstown State) 71* Jordan Griffin DB 6-11 193 FrHS </td <td></td> <td></td> <td></td> <td></td> <td></td> <td></td> <td></td>							
93* Ja'Quize Cross DL 6-3 312 Fr-HS New Market, Ala. (Buckhorm) 20* Kengera Daniel DE 6-5 260 So-1L Raleigh, N.C. (Millbrook) 20* Kengera Daniel DE 6-5 260 So-1L Raleigh, N.C. (Millbrook) 28 Tymere Dubose DT 6-5 260 So-1L Cincinnati, Ohio (Winton Woods) 69* Matt Elam NG 6-7 360 Jr-2L Elizabethrow, Nr. (John Hardin) 40 Nico Firios LB 6-2 221 So-Sq. Longwood, Fia. (Lyman) 79 Luke Fortner OT 6-6 305 Fr-HS Snykana Northview) 37 Spencer Foy LB 6-4 226 So-Tr Louisville, Ky. (Northoldham) 40 Nico Firios LB 6-2 302 Jr Sq Locison, Artz. (Salpointe Catholic/Youngstown State) 87 Jabari Greenwood WR 6-3 315 Jr Sq Nicoshon, Artz. (Nicoshon) 84							
56 Kash Daniel LB 6-1 241 FrHS Paintsville, Ky, (Paintsville) 20* Kengera Daniel DE 6-5 260 So-1L Youngstown Christian) 27 Mike Edwards S 6-0 200 So-1L Youngstown Christian) 27 Mike Edwards S 6-0 200 So-1L Cincinant, Uohn Hardin) 28 Tymere Dubose DT 6-5 320 So-1L Cincinant, Uohn Hardin) 27 Mike Edwards S 6-0 2251 Sr-Sq. Louisville, Ky, (North Oldham) 49 Tanner Fink TE/FB 6-2 242 So-Sq. Longwood, Fla. (Wman) 70 Spencer Foy LB 6-4 226 So-Tr. Louisville, Ky, (St. Xavier/Louisville) 17* Tobias Gillarm DB S-11 193 FrHS Sylvania, Ohol (Xvane) 62 Dylan Greenberg RG 6-2 200 Sr-3L Baduarh, Ky, (Tightman) 74* Lobas forterenood </td <td>-</td> <td></td> <td></td> <td></td> <td></td> <td></td> <td></td>	-						
20* Kengera Daniel DE 6-5 260 So-1L Ralegin, N.C. (Millbrook) 98 Tymere Dubose DT 6-5 320 So-1L Youngstown, Ohio (Wungstown Christian) 27 Mike Edwards S 6-0 200 So-1L Cincinnati, Ohio (Winton Woods) 69* Matt Elam NG 6-7 360 Jr-2L Elizabettown, Ky, (John Hardin) 40 Tanner Fink TE/FB 6-2 251 Sr-5q Louisville, KY, (North Olfham) 40 Nico Firios LB 6-2 242 So-Sq Louisville, KY, (St. Xaier/Louisville) 7 Spencer Foy LB 6-4 226 So-Tr Louisville, KY, (St. Xaier/Louisville) 17* Tobias Gilliam DB 5-11 193 Fr+HS Dayton, Ohio (Wayne) 62 Dylan Greenberg RG 6-2 302 Fr-RS Washingon, D.C. (Gonzaga) 8* Jabari Greenberg RG 6-2 200 Sr-3L Paducah, KY, (Tighman)							
98 Tymere Dubose DT 6-5 320 So-1L Youngstown, Ohio (Youngstown Christian) 27 Mike Edwards S 6-0 200 So-1L Cincinnati, Ohio (Winton Woods) 69* Matt Elam NG 6-7 360 Jr-2L Elizabethtown, Ky, (John Hardin) 49 Tanner Fink TE/FB 6-2 224 So-Sq Longwood, Fla. (Lyman) 79 Luke Fortner OT 6-6 305 Fr-HS Sylvania, Ohio (Sylvania Northview) 37 Spencer Foy LB 6-4 226 So-Sq Longwood, Fla. (Lyman) 62 Dylan Greenberg RG 6-2 302 Jr-Sq Tucson, Ariz. (Salpointe Catholic/Youngstown State) 84* Jordan Griffin DB 6-0 177 Fr-HS Jonesboro, Ga. (Jonesboro) 11* J.D. Harmon CB 6-2 200 Sr-3L Paducah, Ky, (Tighman) 68 Greg Hart TE 6-5 245 Jr-TC Dayton, Ohio (Archishop Aiter/Nebraska)							
17 Mike Edwards S 6-0 200 So-1L Cinitizati, Ohio (Winton Woods) 69* Matt Elam NG 6-7 360 Jr-2L Elizabethtown, Ky. (John Hardin) 49 Taner Fink TE/FB 6-2 251 Sr-5q Louisville, Ky. (North Oldham) 40 Nico Firios LB 6-2 242 So-5q Louisville, Ky. (North Oldham) 41 Spencer Foy LB 6-4 226 So-7r Louisville, Ky. (St. Xavier/Louisville) 17* Tobias Gilliam DB 5-11 193 Fr-HS Dayton, Ohio (Wayne) 62 Dylan Greenberg RG 6-2 302 Jr-5q Tucson, Ariz. (Salpointe Catholic/Youngstown State) 8* Jabari Greenwood WR 6-3 195 Fr-HS Janesboro, Ga. (Jonesboro) 11* J.D. Harmon CB 6-2 200 Sr-3L Paducah, Ky. (Tighman) 8 Greg Hart TE 6-5 245 Jr-7L Dayton, Ohio (Archishop Alter/NevReska)		-					
69* Matt Elam NG 6-7 360 Jr-2L Elizabethtown, Ky, (John Hardin) 49 Tanner Fink TE/FB 6-2 251 Sr-Sq Louisville, Ky, (North Oldham) 40 Nico Firios LB 6-2 242 So-Sq Longwood, Fla. Lyman 79 Luke Fortner OT 6-6 305 Fr-HS Sylvina, Ohio (Sylvania Northview) 37 Spencer Foy LB 6-4 226 So-Tr Louisville, Ky, (St. Xavier/Louisville) 62 Dylan Greenberg RG 6-2 302 Jr-Sq Tucson, Ariz. (Salpointe Catholic/Youngstown State) 8* Jabaff Greenwood WR 6-3 195 Fr-RS Washington, D.C. (Sonzaga) 11* J.D. Harmon CB 6-2 200 Sr-3L Paducah, Ky, (Tighman) 85 Greg Hart TE 6-5 245 Jr-Tr Dayton, Ohio (Archbishop Alter/Nebraska) 12 Gunar Hoak QB 6-4 200 Fr-HS Doulino, Ohio (Lakota West)		i					
49 Tanner Fink TE/FB 6-2 251 Sr-Sq Louisville, Ky. (North Oldham) 40 Nico Firios LB 6-2 242 So-Sq Longwood, Fla. (Lyman) 79 Luke Fortner OT 6-6 305 Fr-HS Sylvaria, Ohio (Sylvaria Northview) 37 Spencer Foy LB 6-4 226 So-Tr Louisville, Ky. (St. Xavier/Louisville) 17* Tobias Gilliam DB 5-11 193 Fr-HS Dayton, Ohio (Wayne) 62 Dylan Greenberg RG 6-2 302 Jr-Sq Tucson, Ariz. (Salpointe Catholic/Youngstown State) 8* Jabari Greenwood WR 6-3 195 Fr-RS Mashington, D.C. (Gonzaga) 3* Jordan Griffin DB 6-0 177 Fr-HS Jonesboro, Ga. (Jonesboro) 11* J.D. Harmon CB 6-2 200 Sr-3L Paducah, Ky. (Tighman) 85 Greg Hart TE 6-5 245 Jr-Tr Dayton, Ohio (Morthiothohan)	-						
40 Nico Firios LB 6-2 242 So-Sq Longwood, Fia. (Lyman) 79 Luke Fortner OT 6-6 305 Fr-HS Sylvania, Ohio (Sylvania, Ohio, (Sylvania, Ohio (Sylvania, Ohio, (Sylvania, Ohio, Sylvania, Ohio, (Sylvania, O							
79 Luke Fortner OT 6-6 305 Fr-HS Sylvania, Ohio (Sylvania Northview) 37 Spencer Foy LB 6-4 226 So-Tr Louisville, Ky, (St. Xavier/Louisville) 17* Tobias Gilliam DB B<5-11							
37 Spencer Foy LB 6-4 226 So-Tr Louisville, Ky, (St. Xavier/Louisville) 17* Tobias Gilliam DB S-11 193 Fr-HS Dayton, Ohio (Wayne) 62 Dylan Greenberg RG 6-2 302 Jr-Sq Tucson, Ariz, (Salpointe Catholic/Youngstown State) 8* Jabari Greenwood WR 6-3 195 Fr-HS Jonesboro, Ga. (Jonesboro) 11* J.D. Harmon CB 6-2 200 Sr-3L Paducah, Ky, (Tiighman) 85 Greg Hart TE 6-5 245 Jr-Tr Dayton, Ohio (Archbishop Alter/Nebraska) 68 Nick Haynes OG 6-3 316 Jr-2L Niceville, Fla. (Niceville) 12 Gunnar Hoak QB 6-4 230 Jr-1E Niceville, Ky, (Morthington Kilbourne) 4* Mikel Horton RB 6-1 230 Jr-2L West Chester, Ohio (Worthington Kilbourne) 4* Mikel Horton RB 6-1 230 Jr-2L West Chester, Ohio (Morthingt	79	Luke Fortner	ОТ	6-6	305	Fr-HS	
62 Dylan Greenberg RG 6-2 302 Jr-Sq Tucson, Ariz. (Salpointe Catholic/Youngstown State) 8* Jabari Greenwood WR 6-3 195 Fr-RS Washington, D.C. (Gonzaga) 3* Jordan Griffin DB 6-0 177 Fr-HS Jonesboro, Ga. (Jonesboro) 11* J.D. Harmon CB 6-2 200 Sr-3L Paducah, Ky. (Tilghman) 85 Greg Hart TE 6-5 245 JT. Diverville, Fla. (Niceville) 12 Gunnar Hoak QB 6-4 200 Fr-HS Dublin, Ohio (Archbishop Alter/Nebraska) 81 Dakota Holtzdaw WR 6-7 216 Fr-HS Dublin, Ohio (Worthington Kilbourne) 44* Mikel Horton RB 6-1 190 Fr-HS Paducah, Ky. (McCracken County) 52 Drake Jackson C 6-2 302 Jr-Sq Manchester, Ky. (Clay County) 54* Jacob Hyde NG/FB 6-2 302 Jr-SL Winter Garden, Fla. (Wost Orange)		Spencer Foy	LB	6-4	226	So-Tr	Louisville, Ky. (St. Xavier/Louisville)
8* Jabari Greenwood WR 6-3 195 Fr-RS Washington, D.C. (Gonzaga) 3* Jordan Griffin DB 6-0 177 Fr-HS Jonesboro, Ga. (Jonesboro) 11* J.D. Harmon CB 6-2 200 Sr-3L Paducah, Ky. (Tilghman) 85 Greg Hart TE 6-5 245 Jr-Tr Dayton, Ohio (Archbishop Alter/Nebraska) 68 Nick Haynes OG 6-3 316 Jr-ZL Niceville, Fla. (Niceville) 12 Gunnar Hoak QB 6-4 200 Fr-HS Dublin, Ohio (Dublin Coffman) 81 Dakota Holtzclaw WR 6-7 216 Fr-HS Columbus, Ohio (Worthington Kilbourne) 4* Mikel Horton RB 6-1 230 Jr-2L West Chaster, Ky. (Clay County) 36* Jacob Hyde NG/FB 6-2 302 Fr-HS Versailles, Ky. (Woodford County) 9 Garrett Johnson WR 5-11 175 Jr-2L Rancho Cucamonga, Calif. (Los Oss/Grambling/College of th	17*	Tobias Gilliam	DB	5-11	193	Fr-HS	Dayton, Ohio (Wayne)
3* Jordan Griffin DB 6-0 177 Fr-HS Jonesboro, Ga. (Jonesboro) 11* J.D. Harmon CB 6-2 200 Sr-3L Paducah, Ky. (Tilghman) 85 Greg Hart TE 6-5 245 Jr-Tr Dayton, Ohio (Archbishop Alter/Nebraska) 68 Nick Haynes OG 6-3 316 Jr-2L Niceville, Fla. (Niceville) 12 Gunnar Hoak QB 6-4 200 Fr-HS Dublin, Ohio (Dublin Coffman) 81 Dakota Holtzclaw WR 6-7 216 Fr-HS Columbus, Ohio (Worthington Kilbourne) 4* Mikel Horton RB 6-1 230 Jr-2L West Chester, Ohio (Lakota West) 89 Zy/Aire Hughes ATH 6-1 190 Fr-HS Paducah, Ky. (McGracken County) 36* Jacob Hyde NG/FB 6-2 320 Jr-SQ Manchester, Ky. (Clay County) 52 Drake Jackson C 6-2 302 Fr-HS Versailles, Ky. (Woodford County)		Dylan Greenberg				Jr-Sq	Tucson, Ariz. (Salpointe Catholic/Youngstown State)
11* J.D. Harmon CB 6-2 200 Sr-3L Paducah, Ky. (Tilghman) 85 Greg Hart TE 6-5 245 Jr-Tr Dayton, Ohio (Archbishop Alter/Nebraska) 68 Nick Haynes OG 6-3 316 Jr-2L Niceville, Fla. (Niceville) 11 Gunnar Hoak QB 6-4 200 Fr-HS Dublin, Ohio (Dublin Coffman) 81 Dakota Holtzclaw WR 6-7 216 Fr-HS Columbus, Ohio (Worthington Kilbourne) 4* Mikel Horton RB 6-1 230 Jr-2L West Chester, Ohio (Lakota West) 89 Zy/Aire Hughes ATH 6-1 190 Fr-HS Vest Chester, Sky. (Mocoff County) 36* Jacob Hyde NG/FB 6-2 302 Jr-Sq Manchester, Ky. (Clay County) 52 Drake Jackson C 6-2 302 Fr-HS Versailles, Ky. (Woodford County) 9* Garrett Johnson QB 6-2 183 Jr-CL Rancho Cucamonga, Calif. (Los Oso/Grambling/Coll							
85 Greg Hart TE 6-5 245 Jr-Tr Dayton, Ohio (Archbishop Alter/Nebraska) 68 Nick Haynes OG 6-3 316 Jr-2L Niceville, Fla. (Niceville) 12 Gunnar Hoak QB 6-4 200 Fr-HS Dublin, Ohio (Dublin Coffman) 12 Gunnar Hoak QB 6-7 216 Fr-HS Dublin, Ohio (Dublin Coffman) 14 Mikel Horton RB 6-1 230 Jr-2L West Chester, Ohio (Lakota West) 89 Zy/Aire Hughes ATH 6-1 190 Fr-HS Paducah, Ky. (McCracken County) 36* Jacob Hyde NG/FB 6-2 320 Jr-Sq Manchester, Ky. (Clay County) 52 Drake Jackson C 6-2 302 Fr-HS Versailles, Ky. (Woodford County) 9* Garrett Johnson QB 6-2 183 Jr-JC Rancho Cucamonga, Calif. (Los Osos/Grambling/College of the Desc 24* Zach Johnson RB 5-10 193 So-14 Youngstown, Ohio (Card							
68 Nick Haynes OG 6-3 316 Jr-2L Niceville, Fla. (Niceville) 12 Gunnar Hoak QB 6-4 200 Fr-HS Dublin, Ohio (Dublin Coffman) 81 Dakota Holtzclaw WR 6-7 216 Fr-HS Columbus, Ohio (Worthington Kilbourne) 4* Mikel Horton RB 6-1 230 Jr-2L West Chester, Ohio (Lakota West) 89 Zy'Aire Hughes ATH 6-1 190 Fr-HS Paducah, Ky. (McCracken County) 36* Jacob Hyde NG/FB 6-2 320 Jr-Sq Manchester, Ky. (Clay County) 52 Drake Jackson C 6-2 302 Fr-HS Versailles, Ky. (Woodford County) 9* Garrett Johnson WR 5-11 175 Jr-2L Winter Garden, Fla. (West Orange) 15* Stephen Johnson QB 6-2 183 Jr-1C Rancho Cucamonga, Calif. (Los Osos/Grambling/College of the Desc 24* Zach Johnson RB 5-10 193 Fr-HS Colunit							
12 Gunnar Hoak QB 6-4 200 Fr-HS Dublin, Ohio (Dublin Coffman) 81 Dakota Holtzclaw WR 6-7 216 Fr-HS Columbus, Ohio (Worthington Kilbourne) 4* Mikel Horton RB 6-1 230 Jr-2L West Chester, Ohio (Lakota West) 89 Zy/Aire Hughes ATH 6-1 190 Fr-HS Paducah, Ky. (McCracken County) 36* Jacob Hyde NG/FB 6-2 320 Jr-Sq Manchester, Ky. (Clay County) 52 Drake Jackson C 6-2 302 Fr-HS Paducah, Ky. (Moodford County) 9* Garrett Johnson WR 5-11 175 Jr-2L Winter Garden, Fla. (West Orange) 15* Stephen Johnson QB 6-2 183 Jr-JC Rancho Cucamonga, Calif. (Los Osos/Grambling/College of the Desc 24* Zach Johnson RB 5-10 193 Fr-HS Columbus, Noin (Cardinal Mooney) 34 Jordan Jones LB 6-2 200 So-1L Colq		-					
81 Dakota Holtzclaw WR 6-7 216 Fr-HS Columbus, Ohio (Worthington Kilbourne) 4* Mikel Horton RB 6-1 230 Jr-2L West Chester, Ohio (Lakota West) 89 Zy'Aire Hughes ATH 6-1 190 Fr-HS Paducah, Ky. (McCracken County) 36* Jacob Hyde NG/FB 6-2 320 Jr-Sq Manchester, Ky. (Clay County) 52 Drake Jackson C 6-2 302 Fr-HS Versailles, Ky. (Woodford County) 9* Garrett Johnson WR 5-11 175 Jr-2L Winter Garden, Fla. (West Orange) 15* Stephen Johnson QB 6-2 183 Jr-JC Rancho Cucamonga, Calif. (Los Osos/Grambling/College of the Dese 24* Zach Johnson RB 5-10 193 Fr-HS Cincinnati, Ohio (Colerain) 34 Jordan Jones LB 6-2 200 So-1L Youngstown, Ohio (Cardinal Mooney) 20* Ryan Kendall WR 5-10 193 So-Sq <t< td=""><td></td><td>-</td><td></td><td></td><td></td><td></td><td></td></t<>		-					
4* Mikel Horton RB 6-1 230 Jr-2L West Chester, Ohio (Lakota West) 89 Zy/Aire Hughes ATH 6-1 190 Fr-HS Paducah, Ky. (McCracken County) 36* Jacob Hyde NG/FB 6-2 320 Jr-Sq Manchester, Ky. (Clay County) 52 Drake Jackson C 6-2 302 Fr-HS Versailles, Ky. (Woodford County) 9* Garrett Johnson WR 5-11 175 Jr-2L Winter Garden, Fla. (West Orange) 15* Stephen Johnson QB 6-2 183 Jr-JC Rancho Cucamonga, Calif. (Los Osos/Grambling/College of the Descentration of the							
89Zy'Aire HughesATH6-1190Fr-HSPaducah, Ky. (McCracken County)36*Jacob HydeNG/FB6-2320Jr-SqManchester, Ky. (Clay County)52Drake JacksonC6-2302Fr-HSVersailles, Ky. (Woodford County)9*Garrett JohnsonWR5-11175Jr-2LWinter Garden, Fla. (West Orange)15*Stephen JohnsonQB6-2183Jr-JCRancho Cucamonga, Calif. (Los Osos/Grambling/College of the Desc24*Zach JohnsonRB5-10193Fr-HSCincinnati, Ohio (Colerain)34Jordan JonesLB6-2220So-1LYoungstown, Ohio (Cardinal Mooney)3*Jojo KempRB5-10200Sr-3LDeLand, Fla. (DeLand)20*Ryan KendallWR5-10193So-SqCharlotte, N.C. (Cuthbertson)22Sihiem KingRB5-9172So-1LColquitt, Ga. (Colquitt County)91*Kevin KirbyDL6-6270Fr-HSLouisville, Ky. (Waggener)93*Bryan KirsheP6-0150So-SqSarasota, Fla. (Out of Door Academy)44De'Niro LasterLB6-4241Jr-TrCleveland Heights, Ohio (Cleveland Heights/Minnesota)75Tate LeavittOT6-6310Jr-JCThornville, Ohio (Sheridan/Hutchinson Community College)86Darryl LongTE6-4244Jr-TrYoungstown, Ohio (Cardinal Mooney/Nebraska) </td <td></td> <td></td> <td></td> <td></td> <td></td> <td></td> <td></td>							
36*Jacob HydeNG/FB6-2320Jr-SqManchester, Ky. (Clay County)52Drake JacksonC6-2302Fr-HSVersailles, Ky. (Woodford County)9*Garrett JohnsonWR5-11175Jr-2LWinter Garden, Fla. (West Orange)15*Stephen JohnsonQB6-2183Jr-JCRancho Cucamonga, Calif. (Los Osos/Grambling/College of the Dese24*Zach JohnsonRB5-10193Fr-HSCincinnati, Ohio (Colerain)34Jordan JonesLB6-2220So-1LYoungstown, Ohio (Cardinal Mooney)3*Jojo KempRB5-10200Sr-3LDeLand, Fla. (DeLand)20*Ryan KendallWR5-10193So-SqCharlotte, N.C. (Cuthbertson)22Sihiem KingRB5-9172So-1LColquitt County)91*Kevin KirbyDL6-6270Fr-HSLouisville, Ky. (Waggener)93*Bryan KirsheP6-0150So-SqSarasota, Fla. (Out of Door Academy)44De'Niro LasterLB6-4241Jr-TrCleveland Heights, Ohio (Cleveland Heights/Minnesota)75Tate LeavittOT6-6310Jr-JCThornville, Ohio (Sorth)59Kordell LooneyDT6-3285Fr-HSSpringfield, Ohio (Sorth)51Courtney LoveLB6-2242Jr-TrYoungstown, Ohio (Cardinal Mooney/Nebraska)54Bryan KirsheP <td></td> <td></td> <td></td> <td></td> <td></td> <td></td> <td></td>							
52Drake JacksonC6-2302Fr-HSVersailles, Ky. (Woodford County)9*Garrett JohnsonWR5-11175Jr-2LWinter Garden, Fla. (West Orange)15*Stephen JohnsonQB6-2183Jr-JCRancho Cucamonga, Calif. (Los Osos/Grambling/College of the Dese24*Zach JohnsonRB5-10193Fr-HSCincinnati, Ohio (Colerain)34Jordan JonesLB6-2220So-1LYoungstown, Ohio (Cardinal Mooney)3*Jojo KempRB5-10193So-SqCharlotte, N.C. (Cuthbertson)20*Ryan KendallWR5-10193So-SqCharlotte, N.C. (Cuthbertson)22Sihiem KingRB5-9172So-1LColquitt, Ga. (Colquitt County)91*Kevin KirbyDL6-6270Fr-HSLouisville, Ky. (Waggener)93*Bryan KirsheP6-0150So-SqSarasota, Fla. (Out of Door Academy)44De/Niro LasterLB6-4241Jr-TrCleveland Heights, Ohio (Cleveland Heights/Minnesota)75Tate LeavittOT6-6310Jr-JCThornville, Ohio (Soringfield)59Kordell LooneyDT6-3285Fr-HSSpringfield, Ohio (Soringfield)51Courtney LoveLB6-2242Jr-TrYoungstown, Ohio (Cardinal Mooney/Nebraska)99*Austin MacGinnisK5-10180Jr-2LWedowee, Ala. (Prattville)3							
9*Garrett JohnsonWR5-11175Jr-2LWinter Garden, Fla. (West Orange)15*Stephen JohnsonQB6-2183Jr-JCRancho Cucamonga, Calif. (Los Osos/Grambling/College of the Dese24*Zach JohnsonRB5-10193Fr-HSCincinnati, Ohio (Colerain)34Jordan JonesLB6-2220So-1LYoungstown, Ohio (Cardinal Mooney)3*Jojo KempRB5-10200Sr-3LDeLand, Fla. (DeLand)20*Ryan KendallWR5-10193So-SqCharlotte, N.C. (Cuthbertson)22Sihiem KingRB5-9172So-1LColquitt, Ga. (Colquitt County)91*Kevin KirbyDL6-6270Fr-HSLouisville, Ky. (Waggener)93*Bryan KirsheP6-0150So-SqSarasota, Fla. (Out of Door Academy)44De'Niro LasterLB6-4241Jr-TrCleveland Heights, Ohio (Cleveland Heights/Minnesota)75Tate LeavittOT6-6310Jr-JCThornville, Ohio (South)59Kordell LooneyDT6-3285Fr-HSSpringfield, Ohio (Springfield)51Courtney LoveLB6-2242Jr-TrYoungstown, Ohio (Cardinal Mooney/Nebraska)99*Austin MacGinnisK5-10180Jr-2LWedowee, Ala. (Prattville)32*William MahoneRB5-9200Jr-SqCincinnati, Ohio (Lakota East)			· · · · · · · · · · · · · · · · · · ·				
15*Stephen JohnsonQB6-2183Jr-JCRancho Cucamonga, Calif. (Los Osos/Grambling/College of the Dese24*Zach JohnsonRB5-10193Fr-HSCincinnati, Ohio (Colerain)34Jordan JonesLB6-2220So-1LYoungstown, Ohio (Cardinal Mooney)3*Jojo KempRB5-10200Sr-3LDeLand, Fla. (DeLand)20*Ryan KendallWR5-10193So-SqCharlotte, N.C. (Cuthbertson)22Sihiem KingRB5-9172So-1LColquitt, Ga. (Colquitt County)91*Kevin KirbyDL6-6270Fr-HSLouisville, Ky. (Waggener)93*Bryan KirsheP6-0150So-SqSarasota, Fla. (Out of Door Academy)44De'Niro LasterLB6-4241Jr-TrCleveland Heights, Ohio (Cleveland Heights/Minnesota)75Tate LeavittOT6-6310Jr-JCThornville, Ohio (South)86Darryl LongTE6-4246So-1LWesterville, Ohio (South)59Kordell LooneyDT6-3285Fr-HSSpringfield, Ohio (Springfield)51Courtney LoveLB6-2242Jr-TrYoungstown, Ohio (Cardinal Mooney/Nebraska)99*Austin MacGinnisK5-10180Jr-2LWedowee, Ala. (Prattville)32*William MahoneRB5-9200Jr-SqCincinnati, Ohio (Lakota East)							
24*Zach JohnsonRB5-10193Fr-HSCincinnati, Ohio (Colerain)34Jordan JonesLB6-2220So-1LYoungstown, Ohio (Cardinal Mooney)3*Jojo KempRB5-10200Sr-3LDeLand, Fla. (DeLand)20*Ryan KendallWR5-10193So-SqCharlotte, N.C. (Cuthbertson)22Sihiem KingRB5-9172So-1LColquitt, Ga. (Colquitt County)91*Kevin KirbyDL6-6270Fr-HSLouisville, Ky. (Waggener)93*Bryan KirsheP6-0150So-SqSarasota, Fla. (Out of Door Academy)44De'Niro LasterLB6-4241Jr-TrCleveland Heights, Ohio (Cleveland Heights/Minnesota)75Tate LeavittOT6-6310Jr-JCThornville, Ohio (South)86Darryl LongTE6-4246So-1LWesterville, Ohio (South)59Kordell LooneyDT6-3285Fr-HSSpringfield, Ohio (Springfield)51Courtney LoveLB6-2242Jr-TrYoungstown, Ohio (Cardinal Mooney/Nebraska)99*Austin MacGinnisK5-10180Jr-2LWedowee, Ala. (Prattville)32*William MahoneRB5-9200Jr-SqCincinnati, Ohio (Lakota East)							
34Jordan JonesLB6-2220So-1LYoungstown, Ohio (Cardinal Mooney)3*Jojo KempRB5-10200Sr-3LDeLand, Fla. (DeLand)20*Ryan KendallWR5-10193So-SqCharlotte, N.C. (Cuthbertson)22Sihiem KingRB5-9172So-1LColquitt, Ga. (Colquitt County)91*Kevin KirbyDL6-6270Fr-HSLouisville, Ky. (Waggener)93*Bryan KirsheP6-0150So-SqSarasota, Fla. (Out of Door Academy)44De'Niro LasterLB6-4241Jr-TrCleveland Heights, Ohio (Cleveland Heights/Minnesota)75Tate LeavittOT6-6310Jr-JCThornville, Ohio (Sheridan/Hutchinson Community College)86Darryl LongTE6-4246So-1LWesterville, Ohio (South)59Kordell LooneyDT6-3285Fr-HSSpringfield, Ohio (Springfield)51Courtney LoveLB6-2242Jr-TrYoungstown, Ohio (Cardinal Mooney/Nebraska)99*Austin MacGinnisK5-10180Jr-2LWedowee, Ala. (Prattville)32*William MahoneRB5-9200Jr-SqCincinnati, Ohio (Lakota East)							
3*Jojo KempRB5-10200Sr-3LDeLand, Fla. (DeLand)20*Ryan KendallWR5-10193So-SqCharlotte, N.C. (Cuthbertson)22Sihiem KingRB5-9172So-1LColquitt, Ga. (Colquitt County)91*Kevin KirbyDL6-6270Fr-HSLouisville, Ky. (Waggener)93*Bryan KirsheP6-0150So-SqSarasota, Fla. (Out of Door Academy)44De'Niro LasterLB6-4241Jr-TrCleveland Heights, Ohio (Cleveland Heights/Minnesota)75Tate LeavittOT6-6310Jr-JCThornville, Ohio (Sheridan/Hutchinson Community College)86Darryl LongTE6-4246So-1LWesterville, Ohio (South)59Kordell LooneyDT6-3285Fr-HSSpringfield, Ohio (Springfield)51Courtney LoveLB6-2242Jr-TrYoungstown, Ohio (Cardinal Mooney/Nebraska)99*Austin MacGinnisK5-10180Jr-2LWedowee, Ala. (Prattville)32*William MahoneRB5-9200Jr-SqCincinnati, Ohio (Lakota East)							
22Sihiem KingRB5-9172So-1LColquitt, Ga. (Colquitt County)91*Kevin KirbyDL6-6270Fr-HSLouisville, Ky. (Waggener)93*Bryan KirsheP6-0150So-SqSarasota, Fla. (Out of Door Academy)44De'Niro LasterLB6-4241Jr-TrCleveland Heights, Ohio (Cleveland Heights/Minnesota)75Tate LeavittOT6-6310Jr-JCThornville, Ohio (Sheridan/Hutchinson Community College)86Darryl LongTE6-4246So-1LWesterville, Ohio (South)59Kordell LooneyDT6-3285Fr-HSSpringfield, Ohio (Springfield)51Courtney LoveLB6-2242Jr-TrYoungstown, Ohio (Cardinal Mooney/Nebraska)99*Austin MacGinnisK5-10180Jr-2LWedowee, Ala. (Prattville)32*William MahoneRB5-9200Jr-SqCincinnati, Ohio (Lakota East)							
91*Kevin KirbyDL6-6270Fr-HSLouisville, Ky. (Waggener)93*Bryan KirsheP6-0150So-SqSarasota, Fla. (Out of Door Academy)44De'Niro LasterLB6-4241Jr-TrCleveland Heights, Ohio (Cleveland Heights/Minnesota)75Tate LeavittOT6-6310Jr-JCThornville, Ohio (Sheridan/Hutchinson Community College)86Darryl LongTE6-4246So-1LWesterville, Ohio (South)59Kordell LooneyDT6-3285Fr-HSSpringfield, Ohio (Springfield)51Courtney LoveLB6-2242Jr-TrYoungstown, Ohio (Cardinal Mooney/Nebraska)99*Austin MacGinnisK5-10180Jr-2LWedowee, Ala. (Prattville)32*William MahoneRB5-9200Jr-SqCincinnati, Ohio (Lakota East)	20*	Ryan Kendall	WR	5-10	193	So-Sq	Charlotte, N.C. (Cuthbertson)
93*Bryan KirsheP6-0150So-SqSarasota, Fla. (Out of Door Academy)44De'Niro LasterLB6-4241Jr-TrCleveland Heights, Ohio (Cleveland Heights/Minnesota)75Tate LeavittOT6-6310Jr-JCThornville, Ohio (Sheridan/Hutchinson Community College)86Darryl LongTE6-4246So-1LWesterville, Ohio (South)59Kordell LooneyDT6-3285Fr-HSSpringfield, Ohio (Springfield)51Courtney LoveLB6-2242Jr-TrYoungstown, Ohio (Cardinal Mooney/Nebraska)99*Austin MacGinnisK5-10180Jr-2LWedowee, Ala. (Prattville)32*William MahoneRB5-9200Jr-SqCincinnati, Ohio (Lakota East)		Sihiem King	RB		172	So-1L	
44De'Niro LasterLB6-4241Jr-TrCleveland Heights, Ohio (Cleveland Heights/Minnesota)75Tate LeavittOT6-6310Jr-JCThornville, Ohio (Sheridan/Hutchinson Community College)86Darryl LongTE6-4246So-1LWesterville, Ohio (South)59Kordell LooneyDT6-3285Fr-HSSpringfield, Ohio (Springfield)51Courtney LoveLB6-2242Jr-TrYoungstown, Ohio (Cardinal Mooney/Nebraska)99*Austin MacGinnisK5-10180Jr-2LWedowee, Ala. (Prattville)32*William MahoneRB5-9200Jr-SqCincinnati, Ohio (Lakota East)		Kevin Kirby	DL	6-6	270		
75Tate LeavittOT6-6310Jr-JCThornville, Ohio (Sheridan/Hutchinson Community College)86Darryl LongTE6-4246So-1LWesterville, Ohio (South)59Kordell LooneyDT6-3285Fr-HSSpringfield, Ohio (Springfield)51Courtney LoveLB6-2242Jr-TrYoungstown, Ohio (Cardinal Mooney/Nebraska)99*Austin MacGinnisK5-10180Jr-2LWedowee, Ala. (Prattville)32*William MahoneRB5-9200Jr-SqCincinnati, Ohio (Lakota East)		· · · ·					
86Darryl LongTE6-4246So-1LWesterville, Ohio (South)59Kordell LooneyDT6-3285Fr-HSSpringfield, Ohio (Springfield)51Courtney LoveLB6-2242Jr-TrYoungstown, Ohio (Cardinal Mooney/Nebraska)99*Austin MacGinnisK5-10180Jr-2LWedowee, Ala. (Prattville)32*William MahoneRB5-9200Jr-SqCincinnati, Ohio (Lakota East)							
59Kordell LooneyDT6-3285Fr-HSSpringfield, Ohio (Springfield)51Courtney LoveLB6-2242Jr-TrYoungstown, Ohio (Cardinal Mooney/Nebraska)99*Austin MacGinnisK5-10180Jr-2LWedowee, Ala. (Prattville)32*William MahoneRB5-9200Jr-SqCincinnati, Ohio (Lakota East)							
51Courtney LoveLB6-2242Jr-TrYoungstown, Ohio (Cardinal Mooney/Nebraska)99*Austin MacGinnisK5-10180Jr-2LWedowee, Ala. (Prattville)32*William MahoneRB5-9200Jr-SqCincinnati, Ohio (Lakota East)							
99* Austin MacGinnis K 5-10 180 Jr-2L Wedowee, Ala. (Prattville) 32* William Mahone RB 5-9 200 Jr-Sq Cincinnati, Ohio (Lakota East)		· · ·					
32* William Mahone RB 5-9 200 Jr-Sq Cincinnati, Ohio (Lakota East)	-	•					
10 Davis iniallingiy QD 0-4 217 FI-KS LOUISVIIIE, KY. (Male)							
	10		ν. VD	0-4	21/	11-42	בסמוסיחוכ, ועי נויומוכן



2016 **PREVIEW**

No.	Name	Pos.	Ht.	Wt.	Cl-Exp.	Hometown (High School/Previous College)
24*	Blake McClain	DB	5-11	200	Sr-3L	Winter Park, Fla. (Winter Park)
80*	Grant McKinniss	Р	6-1	210	Fr-HS	Findlay, Ohio (Findlay)
15*	Marcus McWilson	S	6-0	210	Sr-3L	Youngstown, Ohio (Cardinal Mooney)
73	Kyle Meadows	OT	6-5	300	Jr-2L	West Chester, Ohio (Lakota West)
96	Regie Meant	DT	6-4	302	Jr-2L	Cape Coral, Fla. (Baker)
69*	Ramsey Meyers	OG	6-4	305	Jr-2L	Orange Park, Fla. (Ridgeview)
99*	Adrian Middleton	DT	6-3	303	So-1L	Bowling Green, Ky. (South Warren)
94	Courtney Miggins	DT	6-5	285	Sr-1L	Lithonia, Ga. (Miller Grove/Pearl River Community College)
17*	Alexander Montgomery	WR	6-2	210	Jr-2L	Weston, Fla. (Cypress Bay)
74	Cole Mosier	OT	6-6	335	Jr-2L	Walton, Ky. (Walton-Verona)
84	Charles Moushey	WR	6-0	180	Jr-Sq	Westerville, Ohio (Westerville Central)
57	Zach Myers	С	6-3	305	Sr-2L	Miamisburg, Ohio (Miamisburg)
91*	Tyler Pack	К	6-4	220	Fr-HS	Paintsville, Ky. (Johnson Central)
54	Colton Piatt	LS	6-3	221	Fr-HS	Nashville, Tenn. (Lipscomb Academy)
77*	Naguez Pringle	DT	6-3	320	Jr-JC	Georgetown, S.C. (Carvers Bay/Itawamba Community College)
63	Wells Purdom	OL	6-2	294	Fr-HS	Paducah, Ky. (McCracken County)
5	Kendall Randolph	CB	6-0	182	Jr-2L	Tallahassee, Fla. (Lincoln)
11*	Tavin Richardson	WR	6-3	216	Fr-RS	Greer, S.C. (Byrnes)
83	Justin Rigg	TE	6-6	251	Fr-HS	Springboro, Ohio (Springboro)
9*	Davonte Robinson	CB	6-2	187	Fr-HS	Lexington, Ky. (Henry Clay)
80*	Marvin Robinson	WR	6-4	175	Fr-HS	Fort Lauderdale, Fla. (Stranahan)
10	Asim "A.J." Rose	RB	6-1	200	Fr-HS	Cleveland, Ohio (Garfield Heights)
19	Kayaune Ross	WR	6-6	225	So-JC	West Chester, Ohio (Lakota West/Phoenix College)
61	Tristen Salyer	OT	6-5	306	Fr-RS	Oil Springs, Ky. (Johnson Central)
46	Drew Schlegel	LB	5-11	202	Fr-HS	Parker, Colo. (Regis Jesuit)
42	Kynan Smith	WR	6-2	188	Fr-RS	Taylorsville, Ky. (Spencer County)
26	Benjamin Snell Jr.	RB	5-11	220	Fr-HS	Westerville, Ohio (Westerville Central)
65	Jervontius Stallings	С	6-3	318	So-Sq	McComb, Miss. (Spain Park)
71	Logan Stenberg	OG	6-6	318	Fr-RS	Madison, Ala. (James Clemens)
60	Calvin Taylor Jr.	DE	6-9	295	Fr-RS	Augusta, Ga. (Augusta Christian)
1	Ryan Timmons	WR	5-10	198	Sr-3L	Frankfort, Ky. (Franklin County)
30*	Ditalian Tobler	RB	5-9	200	Fr-RS	Jacksonville, Fla. (Sandalwood)
72	Jon Toth	С	6-5	310	Sr-3L	Indianapolis, Ind. (Brebeuf Jesuit)
23*	Jared Tucker	СВ	5-11	175	So-Sq	Stone Mountain, Ga. (Stephenson)
25*	Harold Turks	RB	5-10	175	Fr-HS	Nashville, Tenn. (Montgomery Bell Academy)
33	Roland Walder	LB	6-3	215	Fr-HS	Dayton, Ohio (Trotwood-Madison)
88	Charles Walker	WR	5-11	203	Jr-2L	Louisville, Ky. (St. Xavier)
8*	Kobie Walker	LB	6-3	215	So-Sq	Baltimore, Md. (Our Lady of Good Counsel)
4*	Marcus Walker	S	6-1	202	Fr-RS	Lake Wales, Fla. (Lake Wales)
35	Denzil Ware	DE/LB	6-2	255	So-1L	Opp, Ala. (Senior)
31*	Jamar "Boogie" Watson	LB	6-3	234	Fr-HS	Forestville, Md. (Bishop McNamara)
25*	Darius West	S	6-0	210	So-1L	Lima, Ohio (Central Catholic)
21	Chris Westry	СВ	6-4	195	So-1L	Orange Park, Fla. (Oakleaf)
18	Stanley "Boom" Williams	RB	5-9	196	Jr-2L	Monroe, Ga. (George Walton Academy)
78	Zane Williams	DT	6-4	290	Sr-Sq	Lexington, Ky. (Dunbar)
77*	Mason Wolfe	OT	6-6	305	Fr-RS	Henderson, Ky. (Henderson County)
14	Luke Wright	QB	6-4	206	So-Tr	Atlanta, Ga. (Holy Innocents' Episcopal/Cincinnati)
58	Tristan Yeomans	LS	6-2	190	So-JC	Waycross, Ga. (Ware County/New Mexico Military Institute)
67	Landon Young	OL	6-7	305	Fr-HS	Lexington, Ky. (Lafayette)
	0					

NOTES: * denotes duplicate numbers ... Class is eligibility for 2016 season ... #L = number of letters earned ... Tr = transfer from a four-year school ... JC = junior college ... Sq = squad member who has not earned a varsity letter ... RS = redshirt ... HS = high school

KENTUCKY PRONUNCIATION GUIDE

George Asafo-Adjei:	ah-SAH-fo ad-JAY
Jeff Badet:	bah-DETT
Derrick Baity:	same as "batey"
Kei Beckham:	same as "key"
Bryan and Brayden Berez	zowitz: BREZ-o-wits
Alvonte Bell:	al-VON-tay
David Bouvier:	BOO-vee-ay (long "a" sound)
Kengera Daniel:	ken-JAIR-uh
Tymere Dubose:	du-BOSE

KENTUCKY.

ŦŁ.

Nico Firios:	NEE-ko FEER-ee-ose
Jabari Greenwood:	jah-BAR-ee
Mikel Horton:	my-KELL
Zy'Aire Hughes:	ZY-air
Sihiem King:	sah-HEEM
Bryan Kirshe:	KER-she
William Mahone:	Ma-HONE (no long "e" sound)
Regie Meant:	same as "Reggie"
Cole Mosier:	MO-zher

Charles Moushey:	Moo-SHAY
Tavin Richardson:	TAY-vin
Kayaune Ross:	KAY-juan
Jervontius Stallings:	jer-VON-tee-us
Jon Toth:	TOETH (long "o" sound)
Tristan Yeomans:	YO-mans
Denzil Ware:	den-ZEL

KENTUCKY.

27



2016 NUMERICAL ROSTER

No.	Name	Pos.	Ht.	Wt.	CI-Exp.	Hometown (High School/Previous College)
1	Ryan Timmons	WR	5-10	198	Sr-3L	Frankfort, Ky. (Franklin County)
2	Dorian Baker	WR	6-3	208	Jr-2L	Cleveland Heights, Ohio (Cleveland Heights)
3*	Jordan Griffin	DB	6-0	177	Fr-HS	Jonesboro, Ga. (Jonesboro)
3*	Јојо Кетр	RB	5-10	200	Sr-3L	DeLand, Fla. (DeLand)
4*	Mikel Horton	RB	6-1	230	Jr-2L	West Chester, Ohio (Lakota West)
4*	Marcus Walker	S	6-1	202	Fr-RS	Lake Wales, Fla. (Lake Wales)
5	Kendall Randolph	CB	6-0	182	Jr-2L	Tallahassee, Fla. (Lincoln)
6	Blake Bone	WR	6-5	213	Jr-2L	Woodruff, S.C. (Woodruff)
7 8*	Drew Barker Jabari Greenwood	QB WR	6-3 6-3	225 195	So-1L Fr-RS	Burlington, Ky. (Conner) Washington, D.C. (Gonzaga)
<u> </u>	Kobie Walker	LB	6-3	215	So-Sq	Baltimore, Md. (Our Lady of Good Counsel)
9*	Garrett Johnson	WR	5-11	175	Jr-2L	Winter Garden, Fla. (West Orange)
9*	Davonte Robinson	CB	6-2	187	Fr-HS	Lexington, Ky. (Henry Clay)
10	Asim "A.J." Rose	RB	6-1	200	Fr-HS	Cleveland, Ohio (Garfield Heights)
11*	J.D. Harmon	СВ	6-2	200	Sr-3L	Paducah, Ky. (Tilghman)
11*	Tavin Richardson	WR	6-3	216	Fr-RS	Greer, S.C. (Byrnes)
12	Gunnar Hoak	QB	6-4	200	Fr-HS	Dublin, Ohio (Dublin Coffman)
13	Jeff Badet	WR	6-0	180	Jr-2L	Orlando, Fla. (Freedom)
14	Luke Wright	QB	6-4	206	So-Tr	Atlanta, Ga. (Holy Innocents' Episcopal/Cincinnati)
15*	Stephen Johnson	QB	6-2	183	Jr-JC	Rancho Cucamonga, Calif. (Los Osos/Grambling/College of the Desert)
15*	Marcus McWilson	S	6-0	210	Sr-3L	Youngstown, Ohio (Cardinal Mooney)
16	Davis Mattingly	QB	6-4	217	Fr-RS	Louisville, Ky. (Male)
17*	Tobias Gilliam	DB	5-11	193	Fr-HS	Dayton, Ohio (Wayne)
17*	Alexander Montgomery Stanley "Boom" Williams	WR	6-2	210	Jr-2L	Weston, Fla. (Cypress Bay)
18 19	Kayaune Ross	RBWR	5-9 6-6	<u>196</u> 225	Jr-2L So-JC	Monroe, Ga. (George Walton Academy) West Chester, Ohio (Lakota West/Phoenix College)
20*	Kengera Daniel	DE	6-5	225	So-1C	Raleigh, N.C. (Millbrook)
20*	Ryan Kendall	WR	5-10	193	So-Sq	Charlotte, N.C. (Cuthbertson)
21	Chris Westry	CB	6-4	195	So-1L	Orange Park, Fla. (Oakleaf)
22	Sihiem King	RB	5-9	172	So-1L	Colquitt, Ga. (Colquitt County)
23*	Brayden Berezowitz	WR	5-9	158	Fr-HS	Lexington, Ky. (Henry Clay)
23*	Jared Tucker	СВ	5-11	175	So-Sq	Stone Mountain, Ga. (Stephenson)
24*	Zach Johnson	RB	5-10	193	Fr-HS	Cincinnati, Ohio (Colerain)
24*	Blake McClain	DB	5-11	200	Sr-3L	Winter Park, Fla. (Winter Park)
25*	Harold Turks	RB	5-10	175	Fr-HS	Nashville, Tenn. (Montgomery Bell Academy)
25*	Darius West	S	6-0	210	So-1L	Lima, Ohio (Central Catholic)
26	Benjamin Snell Jr.	RB	5-11	220	Fr-HS	Westerville, Ohio (Westerville Central)
27	Mike Edwards	S	6-0	200	So-1L	Cincinnati, Ohio (Winton Woods)
28	Kei Beckham	CB	5-11	175	Fr-RS	Trotwood, Ohio (Trotwood-Madison)
29	Derrick Baity	CB	6-3	182	So-1L	Tampa, Fla. (H.B. Plant)
30*	Isaiah Brown	CB	6-0	180	Fr-RS	Martinez, Ga. (Augusta Christian)
30* 31*	Ditalian Tobler David Bouvier	RB WR	5-9 5-9	200	Fr-RS So-Sq	Jacksonville, Fla. (Sandalwood) Lexington, Ky. (Lexington Catholic)
31*	Jamar "Boogie" Watson	LB	6-3	234	Fr-HS	Forestville, Md. (Bishop McNamara)
32*	Eli Brown	LB	<u> </u>	215	Fr-RS	Bowling Green, Ky. (Warren East)
32*	William Mahone	RB	5-9	200	Jr-Sq	Cincinnati, Ohio (Lakota East)
33	Roland Walder	LB	6-3	215	Fr-HS	Davton, Ohio (Trotwood-Madison)
34	Jordan Jones	LB	6-2	220	So-1L	Youngstown, Ohio (Cardinal Mooney)
35	Denzil Ware	DE/LB	6-2	255	So-1L	Opp, Ala. (Senior)
36*	Bryan Berezowitz	WR	5-9	165	Fr-HS	Lexington, Ky. (Henry Clay)
36*	Jacob Hyde	NG/FB	6-2	320	Jr-Sq	Manchester, Ky. (Clay County)
37	Spencer Foy	LB	6-4	226	So-Tr	Louisville, Ky. (St. Xavier/Louisville)
38	Alex Brownell	LB	6-2	215	Fr-RS	Union, Ky. (Ryle)
39	Elijah Barnett	LB	6-3	230	Fr-RS	Lexington, Ky. (Henry Clay)
40	Nico Firios	LB	6-2	242	So-Sq	Longwood, Fla. (Lyman)
41	Josh Allen	LB	6-5	230	So-1L	Montclair, N.J. (Montclair)
42	Kynan Smith	WR	6-2	188	Fr-RS	Taylorsville, Ky. (Spencer County)
43	Logan Blue	LB/LS	6-4	240	So-Sq	Owensboro, Ky. (Owensboro)
44 45	De'Niro Laster	LB	6-4	241	Jr-Tr	Cleveland Heights, Ohio (Cleveland Heights/Minnesota)
45	Jaylin Bannerman Drew Schlegel	LB LB	6-5 5-11	220	Fr-HS Fr-HS	Pickerington, Ohio (Pickerington Central) Parker, Colo. (Regis Jesuit)
40	Jordan Bonner	LB	6-5	202	So-JC	Lyndhurst, Ohio (Brush/Northeastern Oklahoma A&M)
47	Will Thomas Collins	FB	5-11	220		Jackson, Ky. (Breathitt County/Pikeville)
49	Tanner Fink	TE/FB	6-2	251	Sr-Sq	Louisville, Ky. (North Oldham)
51	Courtney Love	LB	6-2	242	Jr-Tr	Youngstown, Ohio (Cardinal Mooney/Nebraska)
			-			• · · · · · · · · · · · · · · · · · · ·



2016 **PREVIEW**

No.	Name	Pos.	Ht.	Wt.	Cl-Exp.	Hometown (High School/Previous College)
52	Drake Jackson	С	6-2	302	Fr-HS	Versailles, Ky. (Woodford County)
53	Blake Best	LS	6-1	246	Fr-RS	Duluth, Ga. (Peachtree Ridge)
54	Colton Piatt	LS	6-3	221	Fr-HS	Nashville, Tenn. (Lipscomb Academy)
55	David Baumer	OG	6-5	309	So-Sq	Cincinnati, Ohio (LaSalle)
56	Kash Daniel	LB	6-1	241	Fr-HS	Paintsville, Ky. (Paintsville)
57	Zach Myers	C	6-3	305	Sr-2L	Miamisburg, Ohio (Miamisburg)
58	Tristan Yeomans	LS	6-2	190	So-JC	Waycross, Ga. (Ware County/New Mexico Military Institute)
59	Kordell Looney	DT	6-3	285	Fr-HS	Springfield, Ohio (Springfield)
60	Calvin Taylor Jr.	DE	6-9	295	Fr-RS	Augusta, Ga. (Augusta Christian)
61	Tristen Salyer	OT	6-5	306	Fr-RS	Oil Springs, Ky. (Johnson Central)
62	Dylan Greenberg	RG	6-2	302	Jr-Sq	Tucson, Ariz. (Salpointe Catholic/Youngstown State)
63	Wells Purdom	OL	6-2	294	Fr-HS	Paducah, Ky. (McCracken County)
64	George Asafo-Adjei	OT	6-5	315	So-1L	West Chester, Ohio (Lakota West)
65	Jervontius Stallings	C	6-3	318	So-Sq	McComb, Miss. (Spain Park)
67	Landon Young	OL	6-7	305	Fr-HS	Lexington, Ky. (Lafayette)
68	Nick Haynes	0	6-3	316		Niceville, Fla. (Niceville)
69*	Matt Elam	NG	6-7	360	Jr-2L	Elizabethtown, Ky. (John Hardin)
69*	Ramsey Meyers	OG	6-4	305	Jr-2L	Orange Park, Fla. (Ridgeview)
71	Logan Stenberg	0G	6-6	318	Fr-RS	Madison, Ala. (James Clemens)
72	Jon Toth	C	6-5	310	Sr-3L	Indianapolis, Ind. (Brebeuf Jesuit)
73	Kyle Meadows	OT	6-5	300	Jr-2L	West Chester, Ohio (Lakota West)
74	Cole Mosier	OT	6-6	335		Walton, Ky. (Walton-Verona)
75	Tate Leavitt	OT	6-6	310	Jr-JC	Thornville, Ohio (Sheridan/Hutchinson Community College)
77*	Naquez Pringle	DT	6-3	320	Jr-JC	Georgetown, S.C. (Carvers Bay/Itawamba Community College)
77*	Mason Wolfe	OT	6-6	305	Fr-RS	Henderson, Ky. (Henderson County)
78	Zane Williams	DT	6-4	290	Sr-Sq	Lexington, Ky. (Dunbar)
79	Luke Fortner	OT	6-6	305	Fr-HS	Sylvania, Ohio (Sylvania Northview)
80*	Grant McKinniss	Р	6-1	210	Fr-HS	Findlay, Ohio (Findlay)
80*	Marvin Robinson	WR	6-4	175	Fr-HS	Fort Lauderdale, Fla. (Stranahan)
81	Dakota Holtzclaw	WR	6-7	216	Fr-HS	Columbus, Ohio (Worthington Kilbourne)
83	Justin Rigg	TE	6-6	251	Fr-HS	Springboro, Ohio (Springboro)
84	Charles Moushey	WR	6-0	180	Jr-Sq	Westerville, Ohio (Westerville Central)
85	Greg Hart	TE	6-5	245	Jr-Tr	Dayton, Ohio (Archbishop Alter/Nebraska)
86	Darryl Long	TE	6-4	246	So-1L	Westerville, Ohio (South)
87	C.J. Conrad	TE	6-5	245	So-1L	LaGrange, Ohio (Keystone)
88	Charles Walker	WR	5-11	203	Jr-2L	Louisville, Ky. (St. Xavier)
89	Zy'Aire Hughes	ATH	6-1	190	Fr-HS	Paducah, Ky. (McCracken County)
90	T.J. Carter	DE	6-4	275	Fr-HS	Mableton, Ga. (Whitefield Academy)
91*	Kevin Kirby	DL	6-6	270	Fr-HS	Louisville, Ky. (Waggener)
91*	Tyler Pack	К	6-4	220	Fr-HS	Paintsville, Ky. (Johnson Central)
92	Alvonte Bell	DE	6-5	260	Jr-JC	Miramar, Fla. (Everglades/Pearl River Community College)
93*	Ja'Quize Cross	DL	6-3	312	Fr-HS	New Market, Ala. (Buckhorn)
93*	Bryan Kirshe	Р	6-0	150	So-Sq	Sarasota, Fla. (Out of Door Academy)
94	Courtney Miggins	DT	6-5	285	Sr-1L	Lithonia, Ga. (Miller Grove/Pearl River Community College)
95	Miles Butler	К	5-9	171	So-1L	Paducah, Ky. (Tilghman)
96	Regie Meant	DT	6-4	302	Jr-2L	Cape Coral, Fla. (Baker)
98	Tymere Dubose	DT	6-5	320	So-1L	Youngstown, Ohio (Youngstown Christian)
99*	Austin MacGinnis	К	5-10	180	Jr-2L	Wedowee, Ala. (Prattville)
99*	Adrian Middleton	DT	6-3	303	So-1L	Bowling Green, Ky. (South Warren)

NOTES: * denotes duplicate numbers ... Class is eligibility for 2016 season ... #L = number of letters earned ... Tr = transfer from a four-year school ... JC = junior college ... Sq = squad member who has not earned a varsity letter ... RS = redshirt ... HS = high school

KENTUCKY PRONUNCIATION GUIDE

George Asafo-Adjei:	ah-SAH-fo ad-JAY
Jeff Badet:	bah-DETT
Derrick Baity:	same as "batey"
Kei Beckham:	same as "key"
Bryan and Brayden Berez	zowitz: BREZ-o-wits
Alvonte Bell:	al-VON-tay
David Bouvier:	BOO-vee-ay (long "a" sound)
Kengera Daniel:	ken-JAIR-uh
Tymere Dubose:	du-BOSE

KENTUCKY.

ŦŁ.

Nico Firios:	NEE-ko FEER-ee-ose
Jabari Greenwood:	jah-BAR-ee
Mikel Horton:	my-KELL
Zy'Aire Hughes:	ZY-air
Sihiem King:	sah-HEEM
Bryan Kirshe:	KER-she
William Mahone:	Ma-HONE (no long "e" sound)
Regie Meant:	same as "Reggie"
Cole Mosier:	MO-zher

Charles Moushey:	Moo-SHAY
Tavin Richardson:	TAY-vin
Kayaune Ross:	KAY-juan
Jervontius Stallings:	jer-VON-tee-us
Jon Toth:	TOETH (long "o" sound)
Tristan Yeomans:	YO-mans
Denzil Ware:	den-ZEL



QUICK FACTS

General Information

Location	Lexington, Ky.
Founded	
Enrollment	
Nickname	Wildcats
Colors	Blue (PMS 286) and White
Conference	.Southeastern (Eastern Division)
President	Dr. Eli Capilouto
Athletics Director	Mitch Barnhart
Faculty Representativ	/e Joseph L. Fink III
Website	UKathletics.com

Commonwealth Stadium

Capacity	approx. 61,000
CWS opene	d Sept. 15, 1973
	(UK 31, Virginia Tech 26)
	Expanded in 1999 and remodeled in 2015
Surface	UBU Speed Series synthetic turf
Record at C	WS 147-127-4 (53.6)
	(11-11 under Stoops)

History

First year of football	
All-time record	592-606-44 (.497)
	125 seasons
All-time SEC record	160-371-12 (.301)
	(4-20 under Stoops)
National Championships	1 (1950)
SEC Championships	2 (1950, 1976t)
Bowl appearances	15 (last in 2010)
Bowl record	8-7 (.553)

Coaching Staff

Head Coach Mark Stoops (4th season)

Assistant Coaches

Jimmy Brumbaugh	Defensive Line
Steve Clinkscale	Defensive Backs
D.J. Eliot Defensive Coor	d./Outside Linebackers
Eddie Gran Assistant H	ead Coach Offense/RBs
Darin HinshawCo-Offe	ensive Coordinator/QBs
Matt House Inside LB	s/Special Teams Coord.
Vince Marrow Tight	Ends/Recruiting Coord.
John Schlarman	Offensive Line
Lamar Thomas	Wide Receivers

Graduate Assistant Coaches

Jonathan Cooley	Graduate Assistant/Defense
Michael Colosimo	Graduate Assistant/Offense
Mark Pelini	Graduate Assistant/Offense
Dillon Sanders	Graduate Assistant/Defense

Quality Control

Quality Control
Quality Control
Quality Control

Football Support Staff

roothuii Support Starr				
Director of PerformanceCorey Edmond				
Director of Perfomance/Head Strength and				
Conditioning CoachMark Hill				
Assistant Director of Performance/Integration				
Deonte Mack				
Registered Dietitian Monica Fowler				
Performance DietitianEthan Mattingly				
Director of Football Operations Frank Buffano				
Director of Recruiting Operations Dan Berezowitz				
Asst. Dir. of Recruiting Operations Josh Estes-Waugh				
Director of Player Development Josh Pruitt				
Head Athletic TrainerJim Madaleno				
Senior Asst. Athletic TrainerGabe Amponsah				
Asst. Athletic Trainer Taylor Eavenson				
Graduate Assistant Athletic Trainers Dylan Koesling				
and Jonathan McMurtrie				
Equipment ManagerTom Kalinowski				
Director of Equipment Operations Jon Denio				
Video DirectorShane Fannin				
Video Productions CoordinatorGreg Gorham				
Coaching Video Coordinator Christian Fiero				
Dir. of SEC Network Production Operations				
Michael Cappetto				
Recruiting Graduate Assistants lan Kalinowski				
Brittany Mullins				
Administrative StaffSandy Griffin				

Team Information

2015 Record	5-7 overall,
2-6 (fifth place) in the SEC Ea	stern Division
Basic Offense	Spread
Basic Defense	3-4, 4-3

Players Returning

Lettermen Returning
(22 offense, 17 defense, two special teams)
Starters Returning16
(nine offense, six defense, one special team)
Offensive Starters Returning (9)
WR Jeff Badet, WR Dorian Baker, TE C.J. Conrad,
LG Nick Haynes, WR Garrett Johnson,
RT Kyle Meadows, RG Ramsey Meyers, C Jon Toth,
RB Stanley "Boom" Williams
Defensive Starters Returning (6)
CB Derrick Baity, DL Regie Meant,
NB Blake McClain, S Marcus McWilson,
DE/LB Denzil Ware, CB Chris Westry
Specialist Starters Returning (3)

KOR Sihiem King, K Austin MacGinnis, PR Ryan Timmons

Players Lost

Lettermen Lost 23
(six offense, 14 defense, three special teams)
Starters Lost9
(two offense, five defense, two special teams)
Offensive Starters Lost (2)
LT Jordan Swindle, QB Patrick Towles
Defensive Starters Lost (5)
LB Ryan Flannigan, LB Josh Forrest,
DE Farrington Huguenin, DT Cory Johnson,
S A.J. Stamps
Specialist Starters Lost (2)
P Landon Foster, SNAP Kelly Mason

Follow Kentucky Football on Social Media

Y	@UKFootball @UKCoachStoops @UKStoopsTroops @CoachEliot @CoachGran @CoachHinshaw	@LamarCoachT @CoachBrumbaugh @vincemarrow @CoachSchlarman @CoachClink @CoachMHouse
f	Kentucky Football	Kentucky Wildcats
6	@UKFootball	@UKStoopsTroops
A	UKStoopsTroops	

UK Athletics Communications

Assistant AD/Media Relations/Stoops Contact Tony Neely - 859-257-3838 tneely@uky.edu

Assoc. Media Relations Dir./Football Contact Susan Lax - 859-257-8420 slax0@uky.edu

Assoc. Media Relations Director Eric Lindsey - 859-257-8429 eric.lindsey@uky.edu

Senior Assistant Media Relations Director Deb Moore - 859-257-8506 deb.moore@email.uky.edu

Asst. Media Relations Director/Asst. Football Contact Evan Crane - 859-257-8431 wesley.crane@uky.edu

Assistant Media Relations Director Jake Most - 859-257-3838 jake.most@email.uky.edu

Assistant Media Relations Director Chris Shoals - 859-257-3652 christopher.shoals@email.uky.edu

- Media Relations Assistant Chloe Smith - 859-257-3838 chloe.smith@uky.edu
- Media Relations Assistant Steve Sommer - 859-257-3838 steve.sommer@uky.edu

Office Coordinator Stephanie Guy - 859-257-3838 stephanie.guy@uky.edu

KENTUCKY

29

¥k.



2016 **PREVIEW**

POSITIONAL BREAKDOWN

RETURNING LETTERMEN (41)

OFFENSE (22)

Quarterbacks (1) Drew Barker

Running Backs (4)

Stanley "Boom" Williams Mikel Horton Jojo Kemp Sihiem King

Fullbacks (1)

Will Tom Collins

Wide Receivers (7)

Jeff Badet Dorian Baker Blake Bone Garrett Johnson Alexander Montgomery Ryan Timmons Charles Walker

Tight Ends (2)

C.J. Conrad Darryl Long

Offensive Linemen (7)

George Asafo-Adjei Nick Haynes Kyle Meadows Cole Mosier Ramsey Meyers Zach Myers Jon Toth

Specialists (2)

Austin MacGinnis (K) Miles Butler (K)

DEFENSE (17)

Defensive Linemen (7)

Kengera Daniel Tymere Dubose Matt Elam Regie Meant Adrian Middleton Courtney Miggins Denzil Ware

Linebackers (2)

Josh Allen Jordan Jones

Defensive Backs (8)

KENTUCKY.

Derrick Baity Mike Edwards J.D. Harmon Blake McClain

30

Marcus McWilson Kendall Randolph Darius West Chris Westry

LOST LETTERMEN (23)

Offense (6)

Joey Herrick (WR) Patrick Towles (QB) Reese Phillips (QB) Jordan Swindle (LT) Zach West (LG) T.V. Williams (WR)

Defense (14)

Daron Blaylock (LB) Zach Blaylock (S) Glenn Faulkner (S) Ryan Flannigan (LB) Josh Forrest (LB) Jason Hatcher (LB) Khalid Henderson (LB) Farrington Huguenin (DE) Cory Johnson (DT) Jabari Johnson (LB) Melvin Lewis (DT) Cody Quinn (CB) A.J. Stamps (S) Fred Tiller (CB)

Specialists (3)

Landon Foster (P) Kelly Mason (SNAP) Max Strong (K)

RETURNING STARTERS (16)

Offense (9)

Jeff Badet (WR) Dorian Baker (WR) C.J. Conrad (TE) Nick Haynes (LG) Garrett Johnson (WR) Kyle Meadows (RT) Ramsey Meyers (RG) Jon Toth (C) Stanley "Boom" Williams (RB)

Defense (6)

Derrick Baity (CB) Regie Meant (DL) Blake McClain (NB) Marcus McWilson (S) Denzil Ware (DE/LB) Chris Westry (CB)

Specialists (1)

Ŧ

Austin MacGinnis (K)

LOST STARTERS (9)

Offense (2)

Jordan Swindle (LT) Patrick Towles (QB)

<u>Defense (5)</u>

Ryan Flannigan (LB) Josh Forrest (LB) Farrington Huguenin (DE) Cory Johnson (DT) A.J. Stamps (S)

Specialists (2) Landon Foster (P)

Kelly Mason (SNAP)

NEWCOMERS (37)

OFFENSE (21)

Quarterbacks (2) Gunnar Hoak Stephen Johnson

Running Backs (4)

Zach Johnson Asim "A.J." Rose Benjamin Snell Jr. Harold Turks

Wide Receivers (5)

Brayden Berezowitz Bryan Berezowitz Dakota Holtzclaw Marvin Robinson Kayaune Ross

Tight Ends (1)

Justin Rigg

Offensive Linemen (5)

Luke Fortner Drake Jackson Tate Leavitt Wells Purdom Landon Young

Specialists (3)

Grant McKinniss (K) Tyler Pack (K) Colton Piatt (LS)

Athlete (1)

Zy'Aire Hughes

DEFENSE (16)

Defensive Linemen (5)

T.J. Carter Ja'Quize Cross Kevin Kirby Kordell Looney Naquez Pringle

Linebackers (8)

Jaylin Bannerman Jordan Bonner Kash Daniel De'Niro Laster Courtney Love Drew Schlegel Roland Walder Jamar "Boogie" Watson

Defensive Backs (3)

Tobias Gilliam Jordan Griffin Devonte Robinson



Head coach Mark Stoops returns 41 letterwinners from last season, including 22 on offense, 17 defense and two specialists.

2016 FOOTBALL MEDIA GUIDE





COACHES and staff



MARK STOOPS **HEAD COACH** FOURTH SEASON • IOWA, 1989



32

During Kentucky head football coach Mark Stoops' first three years on the job, a construction hard hat has been just as important as helmets are for his players.

Since his arrival at Kentucky, Stoops has methodically built Wildcat football on and off the field. He helped plan and raise funds for the \$125 million renovation of Commonwealth Stadium and the new \$45 million football complex that opened in July.

The re-imagining of Commonwealth Stadium in 2015 opened to rave reviews from fans. players and recruits. The new complex will be a showcase for Kentucky football as well as the hub where the Cats and their coaches focus their energies.

Stoops' building also has been evident in recruiting as he steadily improves the Wildcats' talent base. Stoops' first four recruiting classes have been rated higher in the Rivals.com rankings than any previous classes in the history of the recruiting evaluator.

On the field, after inheriting a program that had produced a 2-10 record the season before his arrival, Stoops has markedly improved the team's performance. In 2014, UK won five games - more than the previous two seasons combined. The squad also won five games last season, including a victory at South Carolina, UK's first SEC road win since 2009, and a win over Missouri, UK's first triumph against a ranked opponent since 2010.

That's progress, certainly, but only part of the way toward his goal of fielding championship teams at UK. Part of the acclaimed Stoops coaching family, he has a history of championship performance as an assistant coach and dramatic improvements during his years as a defensive coordinator at Florida State and Arizona.

Stoops was defensive coordinator at FSU from 2010-12, inheriting a unit ranked 108th in the NCAA in total defense and turning it into one of the nation's best. In the 2012 season, the Seminoles were second in the nation in total defense, allowing 254.1 yards per game, and sixth nationally in scoring defense at 14.7 points per game. Playing well against the run and the pass, FSU was third in the country in rushing defense and led the nation in pass defense. FSU led the ACC in seven defensive categories. Stoops also coached the defensive backs under head coach Jimbo Fisher.

COACHES & STAFF



Eight Seminoles on defense earned 2012 All-ACC honors, including four first-team selections, highlighted by one of the nation's top defensive end duos in Bjoern Werner and Cornellius Carradine, who combined for 24 sacks and 31 tackles for loss. Werner was a finalist for the 2012 Bronko Nagurski Award as the National Defensive Player of the Year and was among the national leaders in sacks with 13. Stoops also coached cornerback Ronald Darby to ACC Defensive Rookie of the Year.

The Seminoles' prowess was a continuation of the 2011 season, when Stoops' defenders led the nation in fewest yards allowed per carry (2.3), ranked fourth in the nation in total defense (275 yards per game), second in rushing defense (82.7 ypg), fourth in scoring defense (15.1 points per game), and eighth in tackles for loss (8.6 per game) and quarterback sacks (3.1 per game). FSU led the ACC in eight defensive categories.

Stoops overhauled the Florida State defense in 2010, his first season as defensive coordinator. The Seminoles gave up 19.6 points per game, third-best in the ACC and 20th nationally. FSU ranked 42nd nationally in total defense that season; in contrast, the team was 108th nationally in total defense and 94th in scoring defense in 2009, the year before Stoops' arrival. FSU improved its overall defense by more than 80 yards per game, primarily by limiting opponents to 75 fewer rushing yards per game. The Seminoles ranked third in the nation in quarterback sacks and were 21st in tackles for loss. In the secondary, Stoops coached Xavier Rhodes to ACC Defensive Rookie of the Year honors and National Defensive Freshman of the Year accolades.

During Stoops' three seasons, FSU went 10-4, 9-4 and 12-2, including wins over South Carolina in the 2010 Chick-fil-A

EXP

26 SEASONS OF COACHING EXPERIENCE IOWA - USF - WYOMING - HOUSTON -ARIZONA - MIAMI - FLORIDA ST - KENTUCKY







BCS NATIONAL CHAMPION 2001



PLAYING CAREER STARTING SAFETY UNIVERSITY OF IOWA

삯

KENTUCKY

33

COACHES & STAFF



Bowl, Notre Dame in the 2011 Champs Sports Bowl and Northern Illinois in the 2013 Orange Bowl.

Stoops was defensive coordinator and DBs coach at Arizona from 2004-09, working for his brother, Mike, who was head coach of the Wildcats. During Mark's time there, Arizona's records improved steadily, going 3-8, 3-8, 6-6, 5-7, 8-5 and 8-5. The Wildcats advanced to the Las Vegas Bowl and Holiday Bowl during the last two years. Mark and Mike are also brothers of Oklahoma head coach Bob Stoops, with Mark being the youngest of the three. Mike is currently the defensive coordinator on Bob's staff at Oklahoma.

Stoops inherited an Arizona unit that was 109th in the nation in total defense and 107th in scoring defense in 2003, the year before he arrived. By the end of his term at Arizona, the Wildcats ranked in the nation's top 25 in total defense his final two seasons and ranked as high as 33rd in scoring defense.

Prior to Arizona, Stoops coached the defensive backs three years at Miami (Fla.). The 2001

KENTUCKY

34

national champion Hurricanes led the nation in pass efficiency defense, scoring defense and turnover margin. That team also established a school record with 27 interceptions and 45 total takeaways.

Stoops' 2002 secondary led the nation in pass defense and pass efficiency defense. Despite having to replace all four starters in the defensive backfield, the 2003 team led the nation in pass defense. In his three seasons, Miami went 35-3, including the 12-0 Rose Bowl title campaign, plus appearances in the Fiesta and Orange bowls. Ten Miami defensive backs who played at least one season under Stoops were eventually selected in the National Football League draft – seven in the first round.

Stoops got his first experience in leading a defense as co-defensive coordinator at Houston in the 2000 season. He coached the secondary at Wyoming from 1997-99 and the Cowboys notched three straight winning seasons. A highlight of his time there was a school-record 24 interceptions in the '97 season. His first full-time coaching job was in 1996 at South Florida,

helping USF in the start-up of its program before the Bulls had their first kickoff in '97.

Stoops has recruited and developed numerous outstanding defensive backs, many of whom went on to National Football League careers. Among the notables are Antoine Cason and Michael Johnson at Arizona, Miami's Philip Buchanon, Kelly Jennings, Brandon Meriweather, Ed Reed, Antrel Rolle, Mike Rumph and Sean Taylor and Wyoming's Brian Lee.

Stoops was raised in Youngstown, Ohio. Like his brothers, Mark played in the secondary at the University of Iowa for Hall of Fame coach Hayden Fry. He participated in four bowl games as a player. Fry hired Stoops as a graduate assistant coach at Iowa in the 1990 and '91 seasons. The Hawkeyes won the 1990 Big Ten title and played in the Rose Bowl, duplicating feats Stoops also achieved as a player. Stoops went on to coach four years in high school before entering the collegiate ranks.

Stoops and his wife, Chantel, have two sons, Will and Zack.

COACHES & STAFF **ACHIEVING THE** bud DUPREE **TE DREAM** UĽ Ι COACH STOOPS HAS DEVELOPED **5T ROUND** KS **SINCE 2001** kelly JENNINGS phillip BUCHANON mike RUMPH antrel ROLLE ed REED sean TAYLOR 2002 27th overall 2001 31st overall 2002 8th overall 2002 17th overall 2002 24th overall 2004 5th overall brandon MERIWEATHER antoine CASON bjoern WERNER xavier RHODES bud DUPREE 2007 24th overall 2008 27th overall 2013 24th overall 2013 25th overall 2015 27th overall

THE M	ARK STOOPS	5 COACHING FILE		
Year	School	Position	W-L	Postseason
1990	Iowa	Graduate Assistant	8-4	Rose
1991	lowa	Graduate Assistant	10-1-1	Holiday
1992-95	Nordonia HS	Defensive Backs		
1996	South Florida	Defensive Backs	0-0	
1997	Wyoming	Defensive Backs	7-6	
1998	Wyoming	Defensive Backs	8-3	
1999	Wyoming	Defensive Backs	7-4	
2000	Houston	Co-Defensive Coord., Safeties	3-8	
2001	Miami (Fla.)	Defensive Backs	12-0	Rose
2002	Miami (Fla.)	Defensive Backs	12-1	Fiesta
2003	Miami (Fla.)	Defensive Backs	11-2	Orange
2004	Arizona	Defensive Coordinator, DBs	3-8	
2005	Arizona	Defensive Coordinator, DBs	3-8	
2006	Arizona	Defensive Coordinator, DBs	6-6	
2007	Arizona	Defensive Coordinator, DBs	5-7	
2008	Arizona	Defensive Coordinator, DBs	8-5	Las Vegas
2009	Arizona	Defensive Coordinator, DBs	8-5	Holiday
2010	Florida State	Defensive Coordinator, DBs	10-4	Chick-fil-A
2011	Florida State	Defensive Coordinator, DBs	9-4	Champs Sports
2012	Florida State	Defensive Coordinator, DBs	12-2	Orange
2013	Kentucky	Head Coach	2-10	
2014	Kentucky	Head Coach	5-7	
2015	Kentucky	Head Coach	5-7	

STOOPS' IMPROVEMENTS AS DEFENSIVE COORDINATOR

* indicates the season before Stoops arrived

	ARIZO	NA - N/	ATIONA	LRANK	INGS
	Total Defense	Scoring Defense	Rush Defense	Pass Defense	Pass Efficiency Def.
2003*	109	107	84	112	112
2004	61	55	30	101	83
2005	86	64	93	72	66
2006	49	35	42	69	62
2007	53	59	47	71	33
2008	24	33	39	23	14
2009	25	53	29	33	37

FLORIDA STATE - NATIONAL RANKINGS					
	Total Defense	Scoring Defense	Rush Defense	Pass Defense	Pass Efficiency Def.
2009*	108	94	108	77	110
2010	42	20	29	71	37
2011	4	4	2	20	25
2012	2	7	4	6	4

KENTUCKY.

ĦŁ.



JIMMY BRUMBAUGH DEFENSIVE LINE FOURTH SEASON • AUBURN, 2003

Former All-SEC defensive lineman Jimmy Brumbaugh enters his fourth season as the defensive line coach at Kentucky.

The 2015 National Football League Draft was an exciting time for Brumbaugh, who saw two of his proteges selected. End/OLB Alvin "Bud" Dupree was taken in the first round by Pittsburgh Steelers. End Za'Darius Smith was tabbed in Round 4 by the Baltimore Ravens.

Dupree had earned All-Southeastern Conference honors the last two years, including first-team honors as a senior, and finished his career No. 2 on the UK career sack list.

Brumbaugh has had four players earn the honor during his three years at Kentucky as Smith and tackle Donte Rumph were chosen in 2013 and C.J. Johnson earned second team honors in 2015.

> As a former professional football player, a protege of legendary defensive line coach Pete Jenkins, and a member of the LSU staff when the Tigers won the 2007 national championship, Brumbaugh has a pedigree of success.

> > Prior to UK, Brumbaugh's most recent major-college stop was a two-year stint at Syracuse, where he coached

defensive tackles in 2011 and the defensive line in 2010. Brumbaugh helped guide the team to an 8-5 record his first season and a victory over Kansas State in the 2010 New Era Pinstripe Bowl.

SU showed drastic improvements in national defensive rankings in 2010 under Brumbaugh, moving from 81st in scoring defense to 17th and 37th in total defense to seventh. One of the reasons for the defensive improvements was two-time All-Big East defensive end Chandler Jones, who was drafted 21st overall by the New England Patriots in the 2012 NFL Draft.

THE JIMMY BRUMBAUGH COACHING FILE

KENTUCKY.

36

Year	School	Position, Postseason
2004	Jacksonville State	Student Assistant / Defensive Line; Division I-AA playoffs
2005	Tennessee-Chattanooga	Defensive Line
2006-07	LSU	Assistant Strength & Conditioning Coordinator; two bowl games, one national champ.
2008-09	Louisiana Tech	Defensive Line, one bowl game
2010	Syracuse	Defensive Line, one bowl game
2011	Syracuse	Defensive Tackles
2012	East Mississippi CC	Defensive Line, Strength and Conditioning Coordinator; junior college state playoffs
2013-present	Kentucky	Defensive Line

ŦŁ

Prior to Syracuse, Brumbaugh coached the defensive line at Louisiana Tech in 2008 and 2009, helping the Bulldogs to an 8-5 record, including a win in the 2008 Independence Bowl over Northern Illinois. Brumbaugh took over a defensive front that ranked 46th nationally against the rush in 2007 and moved that ranking to 13th at the conclusion of 2008.

Brumbaugh's line was led by D'Anthony Smith, who was a two-time first-team All-Western Athletic Conference performer. Louisiana Tech earned 27 sacks in 2008, which was the most by a Bulldog team in nearly a decade. Tech also recorded its first shutout since 1996, spanning 148 games.

In addition to coaching, the native of Keystone Heights, Fla., also has experience in strength and conditioning. Brumbaugh served two seasons as an assistant strength and conditioning coordinator at LSU in 2006 and 2007, helping the Tigers to the 2007 national championship. While with LSU, Brumbaugh helped produce 12 NFL draft selections, including five first-round picks.

Brumbaugh got his first coaching role at Jacksonville State as a student assistant as the Gamecocks won the 2004 Ohio Valley Conference championship and a 9-2 record. He spent the 2005 season at Tennessee-Chattanooga as the defensive line coach.

In 2012, Brumbaugh was at East Mississippi Community College, where he was in charge of the defensive line and the strength and conditioning coordinator. Brumbaugh helped lead the Lions to a top-10 national ranking with an 8-2 record and the Mississippi North Division championship. Brumbaugh's defensive line combined for 224 tackles, including 44.5 tackles for loss, 21.5 sacks and seven fumbles forced. For the season, the EMCC defense allowed just 74.5 rushing yards per game and only 15.3 points per game.

In just one season, Brumbaugh developed six defensive linemen who signed Division I scholarships, including end Za'Darius Smith at Kentucky. Smith was rated as the nation's No. 1 junior college strongside defensive end prospect by JCGridiron.com.

During his playing days at Auburn, Brumbaugh started 44 of his 48 career games, gathering 291 tackles and 15 sacks as a nose tackle and defensive tackle. Brumbaugh was named Freshman All-SEC in 1995, second-team All-SEC in 1996 and first-team All-SEC in 1997. He helped the Tigers earn the 1997 SEC Western Division championship and play in three bowl games, winning two.

After his collegiate career ended, Brumbaugh signed a free-agent deal with the San Francisco 49ers in 2000 although most of his professional playing career was spent in the XFL with the Birmingham Bolts and in arena football with the Georgia Force and Birmingham Steel Dogs.

Brumbaugh graduated from Auburn with a degree in health and human performance. He is married to the former Kelly Jones. They have two sons, Legend and Nash.



STEVE CLINKSCALE DEFENSIVE BACKS FIRST SEASON • ASHLAND, 2000

Steve Clinkscale is in his first season as Kentucky's defensive backs coach.

Clinkscale joined the Kentucky coaching staff after serving three seasons with Cincinnati as secondary coach, including the 2015 campaign as co-defensive coordinator.

A native of Youngstown, Ohio, Clinkscale previously spent a year as the cornerbacks coach at Illinois (2012), after a three-year run with Toledo. He also served as an assistant with Western Carolina in 2008, after opening his coaching career at his alma mater Ashland University (2001-07) in Ohio.

In his three seasons at Cincinnati, Clinkscale helped the Bearcats advance to three straight bowl games – Belk Bowl (2013), Military Bowl (2014) and Hawai'i Bowl (2015). As the main defensive play-caller in 2015, his defense ranked third in the American Athletic Conference, allowing only 217 passing yards per game. Junior UC linebacker Eric Wilson blossomed under Clinkscale's guidance as he charted a 106-tackle season, while safety Zach Edwards starred with 94 tackles and three interceptions.

Edwards excelled under Clinkscale's tutelage in 2014, amassing 121 tackles, two interceptions and six pass break-ups. During UC's nine-win season in 2013, Edwards shined as a freshman with 73 tackles and a pair of interceptions.

Before joining the UC staff, Clinkscale spent a season on the staff at Illinois as the cornerbacks coach, helping the Fighting Illini rank in the Top-20 nationally in pass defense, surrendering under 200 yards passing per game.

He joined the Illini staff after spending three seasons at Toledo, including the final two as the cornerbacks coach and special teams coordinator. Under his leadership, Toledo's cornerbacks played a key role in the Rockets' defensive resurgence, while special teams were a strong suit as well. The kickoff return team ranked 11th in the nation in 2010 and the punt return unit ranked 17th in 2011.

In 2011, Clinkscale helped the Rockets become a national leader in takeaways, as Toledo ranked 16th in turnovers gained. UT also ranked third in the nation in turnover margin and 29th in third-down defense in 2011. Clinkscale guided the Rockets to a No. 17 finish in punt return average in 2011, which helped Toledo to a 9-4 campaign and a victory in the Military Bowl.

Clinkscale also helped develop Toledo's Eric Page into one of the most electrifying return men in college football, as Page was named a third-team All-American by Phil Steele and a finalist for the Paul Hornung Award, given annually to the nation's most versatile player. Page also was named first-team All-Mid-American Conference as a receiver, kickoff returner and punt returner.

Toledo went from allowing 37.7 points per game in 2009 to 28.5 in 2010. The Rocket defense also increased its turnovers from 21 to 34, the fifth-highest takeaway total in the nation in 2010, and tied for eighth-most interceptions in the country with 20. Toledo also finished 11th in the nation in kickoff return average, helping propel Toledo to an 8-5 season and its first bowl appearance in five years.

With the Rockets in 2010, Clinkscale helped guide junior Desmond Marrow as he returned to the lineup after nearly a two-year absence. Marrow responded with an outstanding season, with 72 tackles, three interceptions and six pass breakups. On special teams, Clinkscale helped coach Page, who averaged 31.1 yards per return, earn numerous first-team All-America honors. He was the only player in the FBS to return three kickoffs for touchdowns.

Clinkscale went to Toledo with eight years of college coaching experience: one year at Western Carolina (2008) and seven seasons at Ashland University (2001-07). In his only season at Western Carolina, he worked with the Catamount defensive backs in addition to serving as Western's academic liaison.

During his seven seasons at Ash-

land, Clinkscale served mostly as a secondary coach, spending his final season as the linebackers coach. He also served as the academic liaison at AU, where the football team routinely posted combined GPAs of 3.0 or better.

Clinkscale mentored two All-Americans (Devin Conwell and Toure Carter) and two Cactus Bowl (NCAA Division II all-star game) participants at Ashland. Conwell was named the 2005 GLIAC Defensive Back of the Year.

> Clinkscale was a four-year starter and a team captain at Ashland. He played in the 2000 Snow Bowl, the Division II all-star game that was the predecessor to the Catcus Bowl. He earned his bachelor's degree in sports science, with a concentration in therapeutic recreation in 2000.

> Clinkscale and his wife, Jasena, have four sons: Isaiah, Elijah, and twins, Zion and Zivon.

THE STEVE CLINKSCALE COACHING FILE

Year	School	Position, Postseason
2001-07	Ashland	Defensive Backs
2008	Western Carolina	Defensive Backs
2009-11	Toledo	Special Teams Coordinator, Cornerbacks; two bowl games
2012	Illinois	Cornerbacks
2013-14	Cincinnati	Defensive Backs
2015	Cincinnati	Co-defensive Coordinator, Defensive Backs; three bowl games
2016-present	Kentucky	Defensive Backs

H.

KENTUCKY



D.J.ELIOT DEFENSIVE COORDINATOR/OUTSIDE LINEBACKERS FOURTH SEASON • WYOMING, 1999

D.J. Eliot is in his fourth year as the defensive coordinator. He will also serve as the outside linebackers coach. Last season, the Wildcats ranked in the top half of

the Southeastern Conference in passing yards allowed and touchdown passes allowed, while Kentucky's 2014 defense created 23 turnovers, including a school-record six returned for TDs. The Wildcats finished second in the SEC in turnover margin and made significant improvements in yards allowed per play. UK jumped 45 places in the rankings from 2013 to 2014, finishing in the top half of the nation in that statistic. The Cats also improved to sixth in the SEC in quarterback sacks.

In his first three years with UK, Eliot has seen eight of his defensive players earn All-SEC recognition and four have become NFL draft choices. In 2016, linebacker Josh Forrest was drafted in the sixth round by the Los Angeles Rams, while Alvin "Bud" Dupree was taken in the first round by Pittsburgh and Za'Darius Smith was a fourth-round pick by Baltimore in the 2015 draft. Eliot's top linebackers, Avery Williamson in 2013

and Forrest in 2014, each totaled more than 100 tackles, finished among the SEC's top-five tacklers and earned All-SEC honors. Prior to UK, Eliot

helped Mark Stoops orchestrate a magnificent revival of the defense at Florida State, where Eliot coached defensive ends from 2010-12. In 2012, he helped lead FSU to one of the best defensive campaigns in school history en route to a 12-2 record, the Atlantic Coast Conference championship and a 2013 Orange Rowl victory

The year before Eliot and Stoops arrived in Tallahassee, the Seminoles ranked 108th in total defense and rushing defense. But in 2012, FSU ranked second nationally in total defense (254.1 yards per game) and sixth in scoring defense (14.7 points per game). FSU also allowed only 3.86 yards per play, leading the nation in that category. In each of Eliot's first two years on the job, FSU ranked among the nation's top-10 teams in sacks and the top 25 in tackles for loss. Eliot's players also had outstanding individual achievements.

- Bjoern Werner had 13 sacks in 2012, leading the ACC and tying for third nationally in sacks. He was first-team All-America and the ACC Defensive Player of the Year. He was a first-round pick in the 2013 NFL Draft.
- Brandon Jenkins earned All-ACC honors in 2010 and '11 before sustaining a season-ending injury in the 2012 opener. Despite not playing the remainder of the year, he was still a fifth-round selection in the NFL Draft.
- After Jenkins' injury, Cornellius Carradine went from FSU backup to joining Werner as first-team All-ACC. He had 11 sacks, second in the ACC behind his teammate, and 15th nationally. He went in the second round of the NFL Draft.
- Under Eliot's guidance, Markus White had a breakout season in 2010 and played three seasons in the NFL.

Werner and Carradine formed the top defensive end tandem in the nation in 2012 with a combined 24 sacks and 31 total tackles for loss. In 2011, FSU limited opponents to just 2.35 yards per carry, which led the nation in that category. In Eliot's first season at FSU, the 'Noles tied for the national lead for most sacks with 48.

Eliot and Stoops first became acquainted at Wyoming, where Stoops coached the defensive backs while Eliot played linebacker. The two coached together at Wyoming as Eliot was a graduate assistant in 1999.

The two continued to work together in 2000 when Stoops joined the staff at the University of Houston as the co-defensive coordinator/safeties coach and Eliot was a graduate assistant. Eliot remained at Houston through 2001 before rejoining Stoops in 2002 at Miami (Fla.) as a grad assistant. The two helped lead the Canes to a 12-1 record and a berth in the Fiesta Bowl.

Eliot earned his first full-time coaching position in 2003 at Texas State. The Bobcats went from a 4-8 record to 5-6 to 11-3 in the 2005 season, which featured a Southland Conference championship and a berth in the semifinals of the Division I-AA playoffs.

Eliot helped lead a defensive turnaround at Texas State. In his first season, TSU gave up 34.8 points per game, 394.6 yards per game and 191.3 rushing yards per game. Two years later, the Bobcats gave up only 20.3 points per game, 313.9 yards per game and 136.2 rushing yards per game.

Eliot moved from Texas State to Tulsa, helping lead the Golden Hurricane to an 8-5 record and an appearance in the 2006 Armed Forces Bowl. As linebackers coach, Eliot developed Nick Bunting into the Conference USA Defensive Player of the Year and all three of his LBs, Bunting, Nelson Coleman and Chris Chamberlain, earned All-CUSA honors. Chamberlain played several years in the NFL.

After Tulsa, Eliot coached three seasons (2007-2009) at Rice as the recruiting coordinator and defensive line coach. His best year was in 2008 when the Owls went 10-3 and won the Texas Bowl. It was a historic season, serving as the Owls' first 10-win season since 1949 and first bowl victory since 1950.

Two of the players Eliot recruited and developed were defensive ends Scott Solomon and Cheta Ozougwu, who led Conference USA linemen in 2009 with 124 combined tackles along with 21 tackles for loss and 11 sacks. Both Solomon and Ozougwu became All-CUSA selections and are in the NFL.

A native of Edmond, Okla., Eliot graduated from Wyoming with a degree in natural science. He earned a master's degree in education at Houston. He and his wife, Miekel, have one son, Dawson, and three daughters, Drue, Page and Reace.

THE D.J. ELIOT COACHING FILE

KENTUCKY

38

Year	School	Position, Postseason
1999	Wyoming	Graduate Assistant
2000-01	Houston	Graduate Assistant
2002	Miami (Fla.)	Graduate Assistant, one bowl game
2003	Texas State	Defensive Backs
2004-05	Texas State	Linebackers, Division I-AA playoffs
2006	Tulsa	Linebackers, one bowl game
2007-09	Rice	Recruiting Coordinator, Defensive Line; one bowl game
2010-12	Florida State	Defensive Ends; three bowl games
2013-present	Kentucky	Defensive Coordinator, Linebackers

ŦŁ

EDDIE GRAN ASST. HEAD COACH OFFENSE/OFFENSIVE COORD. AND RB COACH FIRST SEASON • CAL LUTHERAN, 1987

A 28-year collegiate coaching veteran, Eddie Gran enters his first season at Kentucky as the assistant head coach of the offense/offensive coordinator as well as running backs coach.

Gran joins the Kentucky staff after a three-year run as the offensive coordinator at Cincinnati and is reunited with Stoops after serving as the associate head coach, running backs coach and special teams coordinator at Florida State from 2010-12.

A veteran offensive mind with coaching stops including Miami (Fla.), Ole Miss, Auburn, Tennessee and Florida State, Gran boasts a reputation for mentoring running backs. He has helped develop dynamic running backs at nearly every coaching stop during his decorated career, including former Auburn stars Carnell Williams, Ronnie Brown, Rudi Johnson, Ben Tate, Brandon Jacobs, Heath Evans and Kenny Irons, and Ole Miss greats Deuce McAllister and John Avery. While at Tennessee, he guided Montario Hardesty to a 1,000-yard season.

Gran also boasts an impressive record on the recruiting trail, succeeding throughout his career in Florida. He helped Florida State obtain the nation's top-ranked class in 2011 and was named by ESPN.com as one of the top 25 recruiters of the year in 2011, helping secure a bevy of talent that helped the Seminoles to the national championship in the 2013 season.

While teaming with Stoops on the Florida State coaching staff, Gran served as associate head coach, running backs coach and special teams coordinator, helping lead the Seminoles to their first Atlantic Coast Conference Championship since 2005, first 11-win season since 2000 and ninth Orange Bowl appearance in 2012.

He had an immediate impact at Cincinnati, guiding a record-setting offense in 2013, as the Bearcats led the American Athletic Conference in total offense (472.1) and rushing offense (168.3) with the offense totaling a school-record 6,137 yards. In 2015, those marks were eclipsed. Cincinnati ranked sixth in the nation in total offense at 537.8 yards per game, having accumulated a staggering 6,992 total yards. UC was also sixth in the nation in passing offense with 359.9 yards per game and rushed for 177.9 yards per game.

Gran's coaching career began at his alma mater Cal Lutheran, where he played four seasons as a wide receiver. He spent 14 seasons as a running backs coach and special team coordinator in the Southeastern Conference, including 10 years at Auburn, followed by a stop at Tennessee.

While guiding the special teams unit for FSU in 2012, kicker Dustin Hopkins set the NCAA career record for scoring by a kicker and was a finalist for the Lou Groza Award for the second-straight year in addition to All-America honors and First Team All-ACC accolades. Hopkins set the NCAA career scoring record for kickers (466 points), as well as establishing NCAA, ACC and FSU records with 88 career field goals.

The Seminoles' punt return and kickoff return units were arguably the most dynamic in the country, as each ranked second in the ACC and No. 7 and No. 17 in nation, respectively. Rashad Greene scored two touchdowns on punt returns and ranked second in the country with a 15.35 punt return average, while Tyler Hunter also had a punt return score. On kickoff returns, Lamarcus Joyner and Karlos Williams combined to average 24.6 yards per return.

Under Gran's direction, FSU's stable of running backs also had one of the most prolific seasons in the country and in school history, averaging 203 rushing yards per game and tallying 2,639 yards and an FSU-record 37 touchdowns on the ground in 2012.

The Seminoles rushed for over 200 yards seven times, including a 385-yard performance versus Wake Forest, and had three different running backs rush for over 500 yards in Chris Thompson (687 yards, five touchdowns), Devonta Freeman (630 yards, eight touchdowns) and James Wilder, Jr. (583 yards, 13 touchdowns). Thompson, who played in eight games before suffering a season-ending knee injury, was named Second Team All-ACC and captured the ACC's Brian Piccolo Award given to the conference's "most courageous" player.

Florida State boasted the nation's second-best special teams unit in 2011 based on the Football Outsiders Efficiency Ratings. Shawn Powell became FSU's first consensus All-America punter and the school's all-time leader in multiple punting categories as a three-year starter. Powell led the Football Bowl Subdivision with a 47-yard overall average and the Seminoles ranked second nationally in net punting (41.3). Hopkins was named one of three finalists for the Lou Groza Award and Gran's return game featured some of the most electrifying players in Greg Reid, Joyner and Williams. Reid was one of the nation's most dangerous punt return specialists in the ACC, averaging 10.7 yards per return and scoring two touchdowns during the 2010 and 2011 seasons.

In 2011 for FSU, Gran's running back corps played behind a banged-up offensive line, bringing down the group's production from the 2010 season. However, Gran still produced one of the top freshman running backs in FSU history as Freeman ran for 579 yards - the fifth-best single season total by an FSU freshman. Freeman also led the team with eight rushing touchdowns.

Gran helped develop Florida State's running game into one of the strongest in the ACC in his first season in Tallahassee in 2010. The Seminoles averaged nearly 5.0 yards per carry and ranked third in the league in rushing touchdowns with 27. The Seminoles ranked fourth in the league in scoring as compared to sixth the year before Gran's arrival. In 2010, three Seminole running backs gained more than 400 yards rushing on the ground led by FSU's leading rusher Thompson, who gained 845 yards. It was only the sixth time in FSU history that a trio gained more than 400 yards in a season. FSU ran for more than 200 yards five times as a team including a 298yard performance against in-state rival Miami, which capped off a string of four consecutive 200-yard rushing games - BYU (278), Wake Forest (201), Virginia (256) and Miami (298). FSU ran for 218 yards in the Chick-fil-A bowl win over SEC East Champion South Carolina. Gran has a strong record for developing backfield talent.

Tennessee's Hardesty (1,345 yards) added his name to the lengthy list of 1,000-yard rushers Gran has worked with over the course of his career in '09. Hardesty, who did not fumble on 282 carries from scrimmage in 2009, was a second-round draft pick of the Cleveland Browns in 2010. He

THE EDDIE GRAN COACHING FILE

School Year Position. Postseason 1987-88 Cal Lutheran Wide Receivers 1989 Southeast Missouri State **Running Backs** 1989 East Carolina Graduate Assistant 1990-91 Miami (Fla.) Graduate Assistant, one bowl 1992-93 Cincinnati Wide Receivers 1994 Idaho State Wide Receivers 1995-98 Ole Miss Special Teams Coordinator, Running Backs, two bowls 1999-2008 Auburn Special Teams Coordinator, Running Backs, eight bowls 2009 Special Teams Coordinator, Running Backs, one bowl Tennessee Associate Head Coach, Offensive Coordinator, Running Backs; 2010-12 Florida State three bowls 2013-15 Cincinnati Offensive Coordinator, Running Backs, three bowls Head Coach of the Offense, Offensive Coordinator, Running Backs 2016-present Kentucky

HK.

was selected one slot after Auburn's Tate (Houston Texans), whom Gran coached in 2008.

Gran's tenure as a special teams coach included oversight of Auburn kicker John Vaughn, who was the SEC Special Teams Player of the Year in 2006.

Gran has four daughters, Bently, Dillan, Sydney and Lucy Grace.

He is deeply involved in the community for a cause that has changed his life and continues to impact others. The Sydney Gran Foundation is a charity designed to support children's hospitals and other families whose children are facing serious illness. Sydney, the third of the Gran's four daughters, was born with the rare disease called Holoprosnecephaly. She passed away just shy of her sixth birthday in 2005. Additional information is available at www.sydneygranfoundation.org.



KENTUCKY



DARIN HINSHAW co-offensive coordinator/quarterbacks first season • UCF, 1993

Darin Hinshaw, who helped guide some of the best offenses in University of Cincinnati history, is in his first season as Kentucky's co-offensive coordinator and quarterbacks coach.

Hinshaw, a former record-setting quarterback at UCF, joins the Kentucky staff after serving on the Cincinnati coaching staff since 2013. Before his time with the Bearcats, Hinshaw coached three seasons with Tennessee, including functioning as the recruiting coordinator in 2012, with Rivals.com ranking him as one of the top 10 recruiters in college football in 2011.

> In each year, Hinshaw has helped guide the Bearcats to a bowl game, with UC collecting 25 wins. In 2013, UC led the American Athletic Conference in total offense (472.1) and rushing offense (168.3) with the offense totaling a school-record 6,137 yards. Those marks were erased in 2015. Cincinnati amassed 6,992 offensive vards. 537.8 vards per game, including 359.9 passing yards per contest and 177.9 rushing yards per game. The Bearcats ranked sixth in the nation in passing offense and total offense.

Hinshaw is no stranger to record-setting offenses, helping direct Tennessee to 5,711 yards in 2012, the second-most in school history. His star wide receiver, Cordarrelle Patterson, a First-Team All-SEC selection, set UT's single-season record with 1,858 all-purpose yards. Included in that total were 46 receptions for 778 yards and five TDs. Justin Hunter, who earned Second-Team All-SEC honors, grabbed 73 balls for 1,083 yards and nine TDs, the second-best single-season mark for receptions.

Hinshaw guided QB Tyler Bray to a record-setting start to the 2011 season as the signal caller set a school record for completion percentage in a game. He also started the year with the most passing yards in a three-game span in UT's storied history.

In 2010, Hinshaw's impact was immediate as Tennessee's quarterbacks coach. The former signalcaller helped a pair of UT quarterbacks debut in leading the Vols' offense to a bowl game and a third-place finish in the SEC's Eastern Division.

Hinshaw's quarterback duo of Matt Simms and Bray combined for 3,309 yards passing and 26 touchdowns in 2010. Bray assumed the starter's role in November and guided the team to a 4-0 finish to claim bowl eligibility.

Hinshaw, a Punta Gorda, Fla., native, was at Memphis from 2007-09 as the wide receivers coach. He joined the Tigers' staff after serving one season as offensive coordinator and quarterbacks coach at Georgia Southern. In 2006, Georgia Southern ranked 27th nationally in total offense, averaging 359.9 yards per game.

Prior to that, Hinshaw worked at Middle Tennessee for five seasons. He was the running backs coach his first two seasons before being elevated to co-offensive coordinator in February 2003.

Under Hinshaw's guidance, the MTSU offense consistently led the Sun Belt Conference and was among the nation's statistical leaders. A highlight was in 2003, when the Blue Raiders' offense was the highest scoring unit in the league at 27.7 points a contest. Hinshaw made his way to Middle Tennessee from Central Florida, his alma mater. Hinshaw spent 1999 as a graduate assistant before taking over the quarterback coaching duties in 2000.

As a player, Hinshaw set numerous school records for the Knights, finishing as the career leader in every major passing category, including yards (9,000) and TDs (82). During his time under center, UCF had a combined 28-16 record, including a 9-3 mark in 1993 that resulted in a berth in the Division I-AA playoffs. Hinshaw was named to UCF's 25th Anniversary Team in 2004.

Following his playing days at UCF, Hinshaw began a career in pro football. After a brief stint with the Cleveland Browns, he spent two years with the Orlando Predators of the Arena Football League.

Hinshaw earned his bachelor's degree in finance in 1993 and a master's in business administration from UCF in 1996.

Hinshaw and his wife, Pam, have four children: daughters Sydney, Hayley and Carley; and son Darin Jr.

THE DARIN HINSHAW COACHING FILE

KENTUCKY.

40

	I IIII SIAW COACIII	
Year	School	Position, Postseason
1999	Central Florida	Graduate Assistant
2000	Central Florida	Quarterbacks
2001-02	Middle Tennessee State	Running Backs
2003-05	Middle Tennessee State	Co-offensive Coordinator
2006	Georgia Southern	Offensive Coordinator, Quarterbacks
2007-09	Memphis	Wide Receivers; two bowls
2010-11	Tennessee	Quarterbacks; one bowl
2012	Tennessee	Wide Receivers
2013-15	Cincinnati	Passing Game Coordinator, Quarterbacks; three bowls
2016-present	Kentucky	Co-offensive Coordinator, Quarterbacks

ŦŁ

MATT HOUSE INSIDE LINEBACKERS/SPECIAL TEAMS COORDINATOR FIRST SEASON • MICHIGAN STATE, 2000

Matt House, a former defensive coordinator at Florida International and Pittsburgh who has spent the better part of two decades coaching in Division I football or the National Football League, is in his first season as the inside linebackers coach and special teams coordinator.

House joins the Wildcat coaching staff after spending the past three seasons as a defensive coordinator in the college ranks, helping Pittsburgh to two bowl games before becoming the defensive coordinator at FIU last season. Since beginning his coaching career as a graduate assistant in 2001, House has had success at stops in Division I and the NFL.

In his lone season with FIU, as defensive coordinator and linebackers coach, House helped guide the Panthers to five wins, despite injuries at key positions, and limited four opponents to 14 points or less. FIU ended the season ranked 16th nationally in redzone defense, 45th nationally in fumbles recovered, 44th nationally in defensive touchdowns and 33rd in fourth-down conversion percentage defense. He also helped coach the kickoff return, kickoff coverage and punt units on special teams.

Under House's guidance, senior defensive end Michael Wakefield tied the school record for tackles for loss and sacks in a game, earning Conference USA Defensive Player of the Week honors. After the season, five defensive players earned all-conference honors, while four signed NFL free-agent contracts.

House spent three years at Pitt before heading to FIU, coaching the secondary his first season in 2012 before being promoted to defensive coordinator/ linebackers coach for two seasons. During those two years, House helped guide the Panthers to the 2013 Little Caesars Pizza Bowl and the 2015 Armed Forces Bowl. Under House, Pittsburgh defensive tackle Aaron Donald was drafted 13th overall by the Rams in the 2014 NFL Draft and eventually was selected for the Pro Bowl.

In 2013, House helped Pitt rank 34th nationally in total defense, allowing 367.5 yards of total offense per game. House's defense really performed well in the Little Caesars Pizza Bowl that season, limiting Mid-American Conference Champion Bowling Green, who was averaging 472 yards and 35 points per game, to just 27 points and 289 yards in the Panthers' 30-27 victory.

As the Pitt secondary coach in 2012, House's unit helped the Panthers rank 20th nationally in pass defense, 21st nationally in pass efficiency defense and 26th nationally in interceptions. At various times at Pitt, he worked with the kickoff, kickoff return and punt return teams.

Before his recent collegiate success, House spent four seasons in the NFL. He served as a defensive quality control coach and assistant linebackers coach for the St. Louis Rams from 2009 to 2011 after a stop with the Carolina Panthers in 2008 as a special teams assistant and strength and conditioning assistant. While with Carolina, the Panthers went 12-4 and claimed the NFC South Division title and the franchise's fourth-ever playoff berth.

House started his coaching career in 2001 as a graduate assistant at Michigan State, where he helped guide the Spartans to the 2001 Silicon Valley Classic helping coaching the team's secondary and special teams. Following his time with MSU, House spent two seasons as a defensive assistant at North Carolina, helping the Tar Heels to the 2004 Continental Tire Bowl. In 2005, House was the defensive line coach at Gardner-Webb.

In 2006 and 2007, House was defensive backs coach and recruiting coordinator under Turner Gill at the University of Buffalo, leading the Bulls to a share of the MAC East Division title his final season. While at Buffalo, House helped develop All-MAC safety Davonte Shannon, who finished as the Bulls' all-time leading tackler and signed an NFL free agent deal. House. a native of Harrison. Mich., earned his bachelor's degree from Michigan State in 2000. He and his wife, Jessi, have a daughter, Avery, and three

sons, Jackson,

Jacob and Trent.

THE MATT HOUSE COACHING FILE

Year	School	Position, Postseason
2001-02	Michigan State	Graduate Assistant, Secondary; one bowl
2003-04	North Carolina	Defensive Assistant, one bowl
2005	Gardner-Webb	Defensive Line
2006-07	Buffalo	Defensive Backs, Recruiting Coordinator
2008	Carolina Panthers	Special Teams Assistant, Strength & Conditioning Assistant; NFC Playoffs
2009-11	St. Louis Rams	Quality Control Coach, Defense Assistant Linebackers Coach
2012	Pittsburgh	Secondary Coach
2013-14	Pittsburgh	Defensive Coordinator; two bowl games
2015	Florida International	Defensive Coordinator, Linebackers
2016-present	Kentucky	Inside Linebackers, Special Teams Coordinator

H.

KENTUCKY



VINCE MARROW TIGHT ENDS, RECRUITING COORDINATOR FOURTH SEASON • TOLEDO, 1992

In addition to his contributions as tight ends coach at Kentucky, Vince Marrow is also the recruiting coordinator for the Wildcats.

When bringing Marrow to Kentucky, head coach Mark Stoops spoke prophetically -- "His diverse experiences as a coach and NFL player will be invaluable to our players and our program. He also is a great recruiter, especially with his outstanding connections in Ohio."

Kentucky's four recruiting classes under the current staff are UK's four highest-rated groups in the history of the Rivals.com evaluation. Marrow has played a key role in those efforts, spearheaded with numerous signees who hail from the Buckeye State.

Stoops and Marrow, both from Youngstown, Ohio, knew each other as children before playing football together at Cardinal Mooney High School. Marrow went on to have a successful playing career collegiately and professionally as a tight end before entering the coaching ranks.

Marrow (pronounced the same as in the term "bone marrow") came to UK from Nebraska, where he coached the Cornhuskers' tight ends for two years. In 2012, Marrow helped guide NU's tight ends to a combined 48 catches for 651 yards and five touchdowns, while their blocking ability helped NU rank eighth in the country in rushing offense. Two of Marrow's tight ends, Ben Cotton and Kyler Reed, who ranked fourth and sixth on the team respectively in receiving, earned honorable-mention All-Big Ten honors. The Huskers went 10-4 and played in the Capital One Bowl.

Marrow's knowledge and coaching had an impact on the Nebraska offense as the Cornhuskers ranked 26th in total offense and 28th in scoring offense nationally, an improvement from 44th in total offense and 39th in scoring offense the year before he arrived.

Marrow showed an impact on the Huskers' offense in his first season, helping Nebraska average nearly 30 points per game in 2011, scoring at least two touchdowns in every game throughout the season, a feat that an NU team had accomplished only twice in the past 10 seasons. The Cornhuskers went 9-4, including a trip to the Capital One Bowl.

Although Marrow's title was graduate assistant in his term at Nebraska, he had an expanded role in the spring of 2012, getting to hit the recruiting trail after Nebraska was granted a waiver from the NCAA to allow Marrow to recruit off campus while associate head coach Barney Cotton was unable to recruit because of surgery. Marrow made an immediate impact on NU's recruiting in Ohio.

Prior to his stint at Nebraska, Marrow spent six years in the coaching ranks, mostly in professional football with NFL Europe and the United Football League. The year before joining the staff at NU, Marrow was tight ends coach with the Omaha Nighthawks of the UFL.

Before serving as the head coach of Holland High School in Springfield, Ohio in 2009, Marrow earned

KENTUCKY

42

ŦŁ

his first collegiate coaching position at his alma mater, Toledo, in 2008. Marrow coached the Rockets' tight ends, helping John Allen and Tom Burzine to finish third and fifth on the team in receiving, respectively.

Marrow began his coaching career in NFL Europe, coaching tackles and tight ends with the Rhein Fire (Düsseldorf, Germany) from 2006-07 before holding the same position with the Berlin Thunder from 2005-06.

Marrow had a professional playing career as a member of NFL rosters on five teams, including Buffalo, Carolina, New York Jets, Chicago and San Francisco. After his NFL days ended, Marrow played for the Frankfurt Galaxy of NFL Europe in 1998, earning all-league honors with 32 receptions for 345 yards. He also played for the Orlando Rage in the XFL in 2001.

Marrow began his collegiate playing career at Youngstown State before transferring to Toledo. Marrow played two seasons at Toledo, earning second-team All-Mid-American Conference honors in 1991 before being drafted by the Bills in 1992.

Marrow graduated from Toledo with a degree in criminal justice. He and his wife, Dr. Monique Marrow, have five children, Mike, Phylica, Merrisa, Victoria and Aryanna.

THE VINCE MARROW COACHING FILE

Year	School	Position, Postseason
2005-06	Berlin (NFL Europe)	Tackles, Tight Ends
2006-07	Rhein (NFL Europe)	Tackles, Tight Ends
2008	Toledo	Tight Ends
2009	Holland HS	Head Coach
2010	Omaha (United Football League)	Tight Ends
2011-12	Nebraska	Graduate Assistant/Tight Ends; two bowl games
2013	Kentucky	Tight Ends
2014-present	Kentucky	Tight Ends, Recruiting Coordinator

THE VINCE MARROW NFL PLAYING FILE		
Year	School	Position, Postseason
1992-95	Buffalo Bills	Tight End; two Super Bowls
1995	Carolina Panthers	Tight End
1996	New York Jets	Tight End
1997-98	Chicago Bears	Tight End
1998-99	San Franciso 49ers	Tight End; one playoff appearance

2016 FOOTBALL MEDIA GUIDE





JOHN SCHLARMAN OFFENSIVE LINE FOURTH SEASON • KENTUCKY, 1997

John Schlarman, a former All-Southeastern Conference offensive guard at the University of Kentucky, is in his fourth year as offensive line coach, in his current term, at his alma mater.

Schlarman has turned in a solid performance while rebuilding the Wildcat forward wall. Last season, his offensive line paved the way for 25 points, 209 passing and 163 yards rushing yards per game. The line helped sophomore running back Stanley "Boom" Williams set a new single-season school record by averaging 7.1 yards per carry.

In 2014, UK improved its offensive output by more than 11 points per game and more than 69 yards of total offense per game over the 2012 season, the year before Schlarman arrived.

For the 2016 season, the offensive line is one of the most experienced positions as it returns 86 career starts, including 47 from 2015. Senior center Jon Toth, a nominee for the Rimington Trophy for the nation's top center, headlines the O-line. Zach Myers, Kyle Meadows, George Asafo-Adjei, Nick Haynes and Ramsey Meyers also return.

Schlarman came to UK from Troy University, where he coached the offensive line from 2007-12, adding the duty of running game coordinator in 2010. He helped Troy win or share four Sun Belt Conference championships and advance to three bowl games.

Troy had one of the nation's most productive offenses during Schlarman's term, ranking among the nation's top 26 in total offense in five of his six seasons at the school. The Trojans hit a No. 3 ranking in total offense in 2009 with 485.7 yards per game. Troy averaged 498.8 yards per game in 2012, ranking 13th nationally. Featuring pass-oriented offenses, the Trojans rated as high as No. 4 in the nation in passing yardage, accomplished in 2009 at 336.5 yards per game. Troy was eighth nationally in passing in 2012 with 331.5 yards per game.

Troy also had complementary running games with Schlarman, averaging at least 149 yards per game in five of his six seasons, featuring a high mark of 182.6 yards per contest in 2007. All the yardage also has resulted in point production as the team averaged at least 30 points per game in five of his six years.

Individually, Schlarman coached eight firstteam All-Sun Belt selections, including at least one first-teamer each season. Two of his linemen, Dion Small and Tyler Clark, were two-time first-team All-SBC. Another All-SBC lineman, James Brown, went on to the National Football League and played for the Chicago Bears.

Schlarman originally came to the University from Highlands High School in Ft. Thomas, Ky., where he was an all-state offensive lineman. He was a four-year starter at Kentucky from 1994-97, earning first-team All-SEC honors as a senior. He also was a member of the SEC All-Freshman Team in 1994 and was chosen the team's most outstanding offensive lineman in 1995 and '96. Following his junior season, he was chosen for the "Unsung Hero All-America Team" by the *College Football Chronicle*.

Also an outstanding student, Schlarman was a three-year member of the SEC Academic Honor Roll and was a finalist for Academic All-America in 1997 after earning a place on the Academic All-District Team. He graduated with a degree in mathematics and later earned his master's in sports management.

Schlarman entered coaching at Bourbon County High School, coaching the defensive line in 1998 and '99, helping guide the team to the state playoffs both seasons. He returned to UK as a graduate assistant coach from 2000-02, helping with the offensive line all three seasons. He also had sole responsibility of the tight ends in the '02 campaign when the Wildcats compiled a 7-5 record.

Schlarman re-entered the high-school ranks in 2003 as head coach at Campbell County for two seasons. He moved to Newport HS in 2004-05 and had a two-year record of 19-6, including two state playoff appearances and a district title. The best season was 2005, when Newport went 11-2 and reached the state playoff quarterfinals before losing to the eventual state champion. He was named District Coach of the Year in 2005 by the Kentucky Football Coaches Association.

Schlarman is married to the former Lee Anne Federspiel, daughter of former UK linebacker Joe Federspiel. They have three sons, Joseph, Benjamin and Matthew.

KENTUCKY

THE JOHN SCHLARMAN COACHING FILE

Year	School	Position, Postseason	
1998-99	Bourbon County HS	Defensive Line	
2000-01	Kentucky	Graduate Assistant / Offensive Line	
2002	Kentucky	Graduate Assistant / Tight Ends, Offensive Line	
2003-04	Campbell County HS	Head Coach	
2005-06	Newport HS	Head Coach	
2007-09	Troy	Offensive Line, two bowl games	
2010-12	Troy	Offensive Line, Running Game Coordinator; one bowl game	
2013-present	Kentucky	Offensive Line	



LAMAR THOMAS WIDE RECEIVERS FIRST SEASON • MIAMI, 2008

Lamar Thomas, former Miami three-sport great and eight-year veteran of the NFL, is in his first season as Kentucky's wide receivers coach.

Thomas, one of the most productive wide receivers in college football history, joins the Kentucky coaching staff after two seasons at Louisville, a season with Western Kentucky and two years at Hampton.

During the last two seasons, Thomas guided a productive wide receiving corps for Louisville's offensive attack. During his first season, he mentored DeVante Parker, who was the Cards' first ever top-15 NFL draft selection. Parker was picked by Miami with the 14th overall selection after leading the team in receiving with 855 yards on 43 receptions and five scores in just six games. Another of Thomas' wide receivers, Eli Rogers was a free-agent signee by Pittsburgh and earned a spot on the Steelers' reserve squad. In 2015, Thomas helped

junior James Quick to a 39-catch season with 624 yards and a teamhigh five TDs despite missing two games with injury. In addition, Jamari Staples caught 37 passes for a team-high 638 vards and three touchdowns. In his two years

at Louisville, the Cardinals went 17-9 and made two bowl appearances.

In his season at WKU, Thomas' wide receivers were key components in the Hilltoppers setting single-season school records for passing yardage and total offense. Wide receivers Willie McNeal and Joel German enjoyed career seasons, catching 46 and 26 passes, respectively. McNeal eclipsed the 100-catch mark for his career in 2013 as well as the 1,000-yard mark.

Also at WKU, Thomas developed a pair of freshmen, Taywan Taylor and Nicholas Norris, into dynamic receivers. The duo combined for 57 catches and 701 yards, while Norris tallied four touchdowns on the season and caught at least one pass in all 12 games. The Hilltoppers went 8-4 that season.

Prior to his year at Western Kentucky, Thomas spent two seasons coaching the wide receivers at Hampton. In 2011, four of his wide receivers caught at least 33 passes each as the Pirates went 7-4.

Before beginning his collegiate coaching career, Thomas served as passing game coordinator for three seasons at Boynton Beach Community High in Boynton Beach, Fla. During his tenure, the Tigers qualified for the Florida High School Athletic Association playoffs for the first time in school history. He also coached varsity basketball and track.

Thomas was a standout wide receiver at Miami (Fla.) from 1988-92, where he earned his bachelor's degree in liberal arts, while lettering in football, basketball, and track. His impressive career earned him induction into the Miami Hall of Fame in 2013. Thomas was a two-time All-Big East consensus firstteam selection as a receiver. He also played basketball in 1990 for Leonard Hamilton, and he competed in track, winning the 1992 BIG EAST outdoor high jump title with a jump of 6-7.5.

While at Miami, Thomas won two national championships (1989, 1991) and holds the school record for the most career receptions (144). When he graduated, he ranked second in both receiving yards (2,271) and touchdowns (23), behind only NFL Hall of Fame wide receiver Michael Irvin.

After his collegiate career, Thomas was selected in the third round of the NFL Draft by Tampa Bay, where he played three seasons (1993-95), before finishing his career with Miami (1996-2000). His career totals featured 106 catches for 1,558 yards and 10 touchdowns.

Scholastically, Thomas was a four-sport letterman at F.W. Buchholz High in Gainesville, Fla., where he was a first team all-state selection in football and basketball his senior year.

Thomas has four sons, Chandler, Jamar, Miles and Trey, and he and wife Erin have one daughter, Parker.

THE LAMAR THOMAS COACHING FILE

Year	School	Position, Postseason
2008-10	Boynton Beach High School	Passing Game Coordinator; FHSAA playoffs
2011-12	Hampton	Wide Receivers
2013	Western Kentucky	Wide Receivers
2014-15	Louisville	Wide Receivers; two bowls
2016-present	Kentucky	Wide Receivers
2016-present	Kentucky	Wide Receivers

THE LAMAR THOMAS NFL PLAYING FILE

KENTUCKY

 Year
 School

 1993-95
 Tampa Bay Buccaneers

 1996-2000
 Miami Dolphins

44

Position, Postseason eers Wide Receiver Wide Receiver; four playoff appearances



SUPPORT STAFF

DAN

BEREZOWITZ

DIRECTOR OF

FOOTBALL RECRUITING

OPERATIONS

FOURTH SEASON



GABE AMPONSAH

HEAD ATHLETIC TRAINER/FOOTBALL

EIGHTH SEASON

- Promoted to head athletic trainer for football in 2015 after serving previously with the football team as senior athletic trainer
- Was a graduate assistant with the Kentucky athletic training staff in 2006 and 2007
- Spent the 2008 season at Florida State, working with the Seminoles' football team, before returning to Kentucky
- Graduated from Duquesne University in 2006 with a degree in athletic training and earned a master's degree from UK in the same discipline in May 2008
- Served as an athletic training intern for the NFL's Pittsburgh Steelers in the 2005-06 season
- Certified by the National Athletic Trainers Association and in the state of Kentucky



ALLEN "TINK" BELCHER

ASSISTANT EQUIPMENT MANAGER

FOURTH SEASON

- Enters his fourth season as the assistant equipment manager for football
- Charged with managing all equipment needs for the Wildcats, including overseeing the student managers and coordinating the cleaning of uniforms and helmets
- Also is the head equipment manager for the swimming and diving program
- Prior to working primarily with football, he served as the head equipment manager for baseball for four years and was a graduate assistant in 2012 for the UK softball team
- Earned a bachelor's degree in business administration with an emphasis in marketing in 2009 and a master's degree in sport leadership in 2012, both from UK
- During his undergraduate time, worked as a student equipment manager with the football program, helping the program to a school-record five consecutive bowl games
- Married to former UK softball star Molly Johnson-Belcher, one of the top performers in program history and the couple have one daughter, Charlie
- Originally from Danville, Ky.



- Has 22 years of experience in college athletics and has been a part of seven bowl games
- Manages all aspects of recruiting administration for the football program, including managing the recruiting staff, coordinating recruit visits and handling all aspects of on-campus recruiting
- Helped Kentucky's 2014 recruiting class rank in the top 20 by multiple recruiting publications and considered one of the best recruiting classes in UK football history
- Spent six seasons at Arizona with Mike Stoops, including the last four as the recruiting coordinator
- Played a key role in helping Arizona garner consecutive Top-20 recruiting classes in 2005 and 2006
- Was the recruiting coordinator at the University of Minnesota, where he helped the Gophers bring in the nation's 14th-best recruiting class in 2008
- Also worked under head coach Mack Brown at both North Carolina and Texas, serving as the Tar Heels' director of video operations and football center director from 1994-97 and the director of football operations at Texas from 1998-99
- Coached at UW-Whitewater as an assistant from 1992-94
- Four-year letterman at quarterback for the University of Wisconsin-Whitewater, where he earned a degree in athletic administration in 1994
- Berezowitz and his wife, Jane, have four sons, twins Bryan and Brayden, Zachary, Jordan and a daughter, Alexa Grace
- Originally from Whitewater, Wisc.



- Assists Coach Stoops in all daily football operations and administrative duties
- Prior to UK, Buffano served as an assistant coach at Youngstown State, coaching linebackers in 2012 and 2011 after serving as the secondary coach in 2010
- Spent five seasons with Stoops at Arizona, serving as a defensive graduate assistant coach his last two seasons after three years of working as a video graduate assistant with the Wildcats

- Attended Youngstown State in the early 1990s while helping coach at Cardinal Mooney from 1990-96
- Was in private business in Ohio and Florida before joining the Arizona program
- Graduated with a bachelor's degree in geography and regional development from Arizona in 2006
- A native of Youngstown, Ohio, and a graduate of Cardinal Mooney High School along with Stoops and tight ends coach Vince Marrow
- Member of Cardinal Mooney's state championship team in 1987
- Frank and his wife, Kelley, have three daughters, Isabella, Gabriella and Olivia



MICHAEL CAPPETTO

DIRECTOR OF SEC NETWORK PRODUCTION OPERATIONS

SECOND SEASON

- Enters his second season at Kentucky as the director of SEC Network production operations
- Job responsibilities include producing all SEC Network Plus events as well as teaching and training large student-based crew
- Prior to Kentucky, spent four years as the associate director of the Blue Devil Network at Duke University
- Graduated from Duke in 2011 with a degree in Education, English and Film
- Member of the football team as a quarterback for two years (2007 and 2008) before becoming an undergraduate assistant for the Blue Devils
- Threw for 3,084 yards and 39 touchdowns, while rushing for 420 yards and 14 scores as a standout quarterback at Brother Rice High School in Bloomfield Hills, Mich.
- Helped Brother Rice win the 2005 state championship title
- Native of Troy, Mich.



MICHAEL COLOSIMO

OFFENSE

FIRST SEASON

45

- Enters his first season at Kentucky, working closely with Coach Vince Marrow and the tight ends
- Came to Kentucky after serving one season as a volunteer assistant with the quarterbacks at Pitt under offensive coordinator Jim Chaney and head coach Pat Narduzzi

KENTUCKY

2016 FOOTBALL MEDIA GUIDE



- Was a walk-on quarterback during the 2013 and 2014 seasons at Cincinnati for Coach Tommy Tuberville
- Helped the Bearcats finish 9-4 and advance to the Military Bowl vs. Virginia Tech in 2014
- Saw significant playing time in the Military Bowl after the injury to starting quarterback, Gunner Kiel, rushing for a team-high 54 yards on four carries and completing 3-of-10 passes for 70 yards and touchdown
- Earned a degree in marketing from Cincinnati in 2015
- Currently working on a master's degree in sport leadership from UK
- Threw for 1,885 yards and 18 touchdowns at Beechwood High School in Ft. Mitchell, Ky.
- Was a three-year letter winner in football and two year letterman in baseball
- Father, Dr. Angelo Colosimo, was a two-time first team Academic All-American running back at Colgate University
- Native of Villa Hills, Ky.



JONATHAN

GRADUATE ASSISTANT/ DEFENSE

SECOND SEASON

- Came to Kentucky from his alma mater, John Carroll University (Cleveland, Ohio), where he spent two seasons as a graduate assistant coach in charge of the secondary
- The Blue Streaks' defense finished in the top five nationally both seasons, including a No. 1 ranking in 2013
- Coached safeties and was the equipment manager for Bluffton University (Bluffton, Ohio) in 2012
- Was the defensive backs coach and assistant special teams coordinator at Millikin University (Decatur, Ill.) in 2011
- Was a four-year letterwinner and three-year starter at Millikin, finishing in the top 10 all time in career pass breakups
- Elected as a Unity Council Member all four years of his collegiate career
- Earned his bachelor's degree in finance from John Carroll in 2011 and a master's in business administration in 2014
- Is working on a second master's degree in sport leadership at UK
- Native of Columbus, Ohio



JON DENIO

DIRECTOR OF EQUIPMENT OPERATIONS

SIXTH SEASON

- Handles the management of UK's Nike account, working directly with each coaching staff in UK's 22-sport intercollegiate athletics program. He also oversees the department's inventory control software system as well as contract purchasing any athletic equipment needed by the athletic department
- Came to the Bluegrass after serving seven years as an assistant director of equipment at the University of Oklahoma
- Worked two seasons as an assistant equipment manager for the Washington Redskins, in charge of on-field setup and maintenance, and player footwear
- Spent four years as a student equipment manager working with the football team at his alma mater, the University of Missouri
- Spent the 1999 and 2000 summers as a college intern with the New York Jets equipment department
- Earned a degree from Missouri in economics, personal finance and sociology in 2002
- Married to the former Brooke Holt of Fremont, Neb., and the couple have one son, Kason
- Native of Mexico, Mo.



TAYLOR EAVENSON

ASSISTANT ATHLETIC TRAINER

THIRD SEASON

- Works primarily with the Wildcat football team and also oversees the graduate assistant covering men's and women's tennis and cheerleading
- Came to Kentucky after serving as a graduate assistant athletic trainer at LSU for two seasons
- Worked with the nationally renowned football program and served as the athletic trainer for the swimming and diving teams at LSU, while also serving as a teaching assistant for the kinesiology department
- Began her athletic training career as an undergraduate student at West Virginia, working various sports, including with baseball, men's soccer, women's tennis and football
- Graduated from WVU in 2012 with a degree in athletic training
- Earned a master's of science in kinesiology with an emphasis in sports pedagogy and psychosocial science from LSU in 2014

- Certified by the National Athletic Trainers Association and is a licensed athletic trainer by the Kentucky State Board of Medical Examiners
- Is a performance enhancement specialist through American College of Sports Medicine, is a certified Graston manual therapy technician and is CPR/AED professional rescuer and healthcare provider for the American Red Cross
- Originally from Scott Depot, W. Va.



COREY EDMOND

DIRECTOR OF PERFORMANCE

FOURTH SEASON

- Has over 23 years of experience in college football
- Worked eight years at Arizona, starting as an assistant strength and conditioning coach in 2004 before being promoted to director of performance enhancement in 2005
- Named associate athletics director at Arizona in 2010
- Has a great pedigree and outstanding credentials on improving player development, having served directly in player development for the last 18 years
- Assistant director of performance enhancement at Oklahoma from 1999-2004
- Helped the Sooners win a national championship in 2000 and finish as the national runners-up in 2003
- Spent one season at his alma mater, North Carolina State, as the head strength and conditioning coach
- Named a semifinalist for strength and conditioning coach of the year in 2009 by footballscoop.com, while the Wildcats went to three bowl games during his tenure with 19 players selected in the NFL Draft
- Started coaching in 1994 and was the outside linebacker/defensive end coach at UT Chattanooga for three seasons
- Named head strength coach at UTC from 1996-99
- Had a successful playing career at N.C. State from 1987-90, playing in multiple bowl games
- Signed a free-agent deal with the Houston Oilers in 1991, staying with the organization for two seasons before returning to N.C. State to finish his degree in 1993
- Edmond and his wife, Laurie, have a daughter, Leah, and a son, Darren
- Leah is a freshman volleyball player at Kentucky
- Native of Sussex, Va.

KENTUCKY. 🧏





JOSH ESTES-WAUGH

ASSISTANT DIRECTOR OF RECRUITING OPERATIONS

EIGHTH SEASON

- Is entering his eighth overall season with the Kentucky football program, his third as the assistant director of recruiting
- Assists director of football recruiting operations Dan Berezowitz in all areas of recruiting
- Spent three years as a student manager for the Wildcats from 2009-11
- Along with managerial duties, he served as student assistant coach for the wide receivers and provided game preparation and film breakdown for the defensive coaches
- Moved into a graduate assistant/video analyst role for special teams in 2012, helping develop game plans and scouting reports for the Wildcats
- Was named the offensive analyst under offensive coordinator Neal Brown in 2013
- Earned a bachelor's degree from Kentucky in economics in 2012 and is currently working on a master's degree in sport leadership
- Attended Paris High School where he was a threesport standout in football, baseball and basketball
- Native of Paris, Ky.



SHANE **FANNIN**

DIRECTOR OF SPORTS VIDEO

NINTH SEASON

- Prior to joining the UK team in 2007, Fannin owned and operated Digital Blue, a video production business
- Also spent time as a member of WKYT-TV in Lexington
- Graduated from Morehead State University with a major in communications and a minor in marketing/ public relations.
- Married to Ganan Fannin and the couple have three children, Clay, Cali and Ciah
- Son, Clay, is a sophomore at UK and was awarded the Presidential Scholarship
- Native of Morehead, Ky.



CHRISTIAN

FIERO

FOOTBALL COACHING VIDEO COORDINATOR

THIRD SEASON

- Came to the Bluegrass in 2014 with over seven years of experience, four of which came in the sports video department at Florida State
- Served as the assistant director of video operations and football video coordinator at FSU
- Was voted the Atlantic Coast Conference Co-Video Coordinator of the Year by his peers in 2013
- Before being promoted to assistant director, he was the coaches video assistant at FSU from 2010-11
- Prior to moving to Tallahassee, Fla., he was the sports video graduate assistant at Marshall University in Huntington, W. Va., for two seasons
- Received his bachelor's degree in broadcasting and electronic media in 2008 from Eastern Kentucky and was a student football video coordinator for Colonels during the 2007-08 season
- Active member of the Collegiate Sports Video
 Association
- Native of Midway, Ky.
- Newly married to the former Brittany Bigham of Louisville, Ky.



MONICA FOWLER

REGISTERED DIETITIAN

FIFTH SEASON

- Responsible for the nutritional aspects of all 22 athletic teams at UK, which includes nutritional counseling and assessments, meal planning and maintaining nutritional supplements
- Prior to working with the development of Nutrition Department at UK, she served as a clinical dietitian from 2010-12 for RD Associates of Kentucky
- In 2009, Fowler developed a color coding program called "Connect the Dots" which helps local elementary students chose balanced, nutritious meals. This system has now been implemented in every elementary school in Fayette County
- The "Dots" program which consists of dairy/ milk (blue), breads/grains (orange), meat/protein alternative (purple), vegetables (green) and fruits (red), relies on the USDA's MyPlate model, which color-codes the food groups and illustrates proper portion sizes
- Students continue to have the freedom to make their own selections; the "offer vs. serve" provision in Fayette County Public Schools allows young customers to choose a helping from three, four or all five food groups

 Volunteered numerous hours to the Lexington community since arriving in 1980

- Earned her bachelor's degree in dietetics in 2010 and a master's degree in hospitality and dietetics administration from UK in 2012
- Became a certified specialist in sports dietetics in 2013
- Member of several professional organizations, including Academy of Nutrition and Dietetics, Bluegrass Academy of Nutrition and Dietetics, Kentucky Academy of Nutrition and Dietetics, Sports, Cardiovascular and Wellness Nutrition and School Nutrition Association
- She and her husband, Shane, have two children, a son Satchel and a daughter, Rebecca
- Originally from Leitchfield, Ky.



GREG

SPORTS VIDEO PRODUCTION COORDINATOR

SIXTH SEASON

- Prior to joining UK in 2011, Gorham was the founder/owner of KSN Media, a video production business, located in Lexington, Ky.
- Also produced projects for PGA of America, CBS Sports, Lexmark and co-produced the awardwinning "Inside Kentucky Basketball: All-Access" before the 2008-09 season for the Big Blue Sports Network
- Lived in Washington, D.C. from 2004-08 where he served as a feature editor for the nationally syndicated "George Michael Sports Machine" while also editing "The Joe Gibbs Show"
- Spent three years as a sports photographer/ producer at WKYT-TV and 10 years in the same position at WLEX-TV in Lexington prior to moving to Washington
- Attended Father Ryan High School in his native town of Nashville, Tenn.
- Married to the former Chelsea Wells and they have two daughters, Harper and Iris



Ţ

MARC HILL

EXECUTIVE ASSOCIATE DIRECTOR OF ATHLETICS

18TH SEASON

- Is entering his 18th year at Kentucky, his sixth year in his current role as executive associate director of athletics
- Serves as the primary sport administrator for the UK football program, overseeing day-to-day operations and budget, assisting the coaching and support staff and functioning as the liaison between the program and the UK Athletics Department

KENTUCKY

- Also oversees the internal operations of UK Athletics, including business and accounting, human resources, event and facility operations, capital projects, sports turf, sport equipment operations and strength and conditioning programs
- Spent two years as the sport administrator for UK baseball, including the 2012 campaign that was the most successful season in the history of the team.
- Spent 11 years as director of strength and conditioning for all of UK's 22 sports, including direct supervision of football
- Came to UK from the University of Arizona, where he worked from 1995-99 as the strength coach for the men's basketball and baseball teams and assistant strength coach in football
- Was a graduate assistant coach in the 1994-95 school year and has completed his master's degree
- Went on to Iowa Wesleyan College, where he was a four-year starter at linebacker from 1990-93
- Hill and his wife, Jenny, have sons Dalton and Cogan and a daughter, Brooke.
- Jenny, a former athlete at the University of Arizona, was the 1996 national player of the year in college softball
- Originally of Mt. Pleasant, Iowa



MARK HILL

DIR. OF PERFORMANCE/ HEAD STRENGTH AND CONDITIONING COACH

FIRST SEASON

- Came to Kentucky after five seasons as the head strength and conditioning coach at Indiana
- Spent four years as the head strength and conditioning director at Minnesota where 19 of his student-athletes earned All-Big Ten recognition
- Was the associate director of performance enhancement at Arizona from 2004-06 where he coached three Freshman All-Americans and nine NFL Draft selections
- Was the assistant strength and conditioning director at Oklahoma from 2000-03 where he coached 13 All-Americans, 28 NFL draft picks (including six first-round choices), and recipients of the Butkus, Heisman, Lombardi, Nagurski, O'Brien and Thorpe awards
- Three-year starting wide receiver for UT-Chattanooga, leading the Mocs and finishing second in the league in receiving while also earning 1998 first team All-Southern Conference honors
- Had 53 receptions for 683 yards and two scores in 1998 and also returned 12 kickoffs for 279 yards
- Finished his career with 100 catches for 1,329 yards
- Graduated from Chattanooga with a degree in sport administration in 1999
- Hill and his wife, Alesha, have a son, Markieus, and a daughter, Makiyah

KENTUCKY.

ŦŁ

Native of Lanett, Ala.

48



IAN KALINOWSKI

GRADUATE ASSISTANT/ RECRUITING

SIXTH SEASON

- Enters his sixth overall season at UK and second in his current position as a graduate assistant in recruiting
- Helps in day-to-day recruiting operations, primarily coordinating all game-day visits and all official and unofficial visits
- Assists the UK coaching staff with recruiting material and helps organize recruiting film
- Worked as a student recruiting assistant all four years at Kentucky
- Graduated with a bachelor's degree in business management in 2015 and is currently working on a master's degree in sport leadership
- A native of Lexington, Ian is the oldest son of longtime football equipment manager Tom Kalinowski

TOM KALINOWSKI

EQUIPMENT MANAGER

39TH SEASON

- Enters his 39th year as equipment manager for the Kentucky football program
- Received his undergraduate degree from Kentucky in 1978 and was named the head football equipment manager
- Served as a student manager at UK, beginning in 1974 until his graduation
- Is a Certified Equipment Manager as designated by the American Equipment Managers Association
- Has served on advisory boards for two equipment manufacturing companies, Shutt and Bike
- Graduated from Xavier High School in Middletown in 1974 where he was the student manager there for the football, baseball and basketball programs
- Kalinowski and his wife, Vicki, have two sons, lan and Cody
- Originally from Middletown, Conn.



MACK ASSISTANT DIRECTOR OF PERFORMANCE/ INTEGRATION

DEONTE

FIRST SEASON

• Enters his first season at Kentucky as an the assistant director of performance/integration

- Came to Kentucky after spending four seasons as the assistant strength and conditioning coach for the Indiana football program
- Certified strength and conditioning specialist by the National Strength and Conditioning Association, along with a First Aid/AED/CPR certification and a USWA certification as a Sports Performance Coach
- Four-year letterwinner on IU's defensive line from 2007-10
- Played in 36 career games with nine starts
- Recorded 45 tackles, two sacks, 3.5 tackles for loss and one fumble recovery
- Appeared in 12 games and posted 18 tackles and one tackle for loss as Indiana went 7-6 and played in the 2007 Insight Bowl
- A native of Elkhart, Ind., played defensive tackle for head coach Mark Hummell at Elkhart (Ind.) Central High School
- Mack and his wife, Haley, have two sons, K.J. and Desmond



JIM MADALENO

DIRECTOR OF SPORTS MEDICINE

20TH SEASON

- Enters his 12th year as director of sports medicine at Kentucky, his 20th year overall with the Wildcats' athletic training staff
- Came to UK from Valdosta State University, where he was head athletic trainer from 1989-97 and also served as assistant athletics director for sports medicine
- Worked as the undergraduate curriculum director for an athletic training education program that has been accredited nationally.
- Began his athletic training career as a student athletic trainer at Michigan State University, where he graduated in 1980
- Served as a graduate assistant athletic trainer at Florida State in 1980-81 and earned a master's in the department of movement science
- Was Valdosta State's first full-time athletics trainer Valdosta State in 1982 with the inception of the school's football program
- Was an assistant athletics trainer with the New York Giants in 1985 and was with the team when the Giants defeated Denver in the 1987 Super Bowl
- Joined the renowned Hughston Sports Medicine Clinic in Columbus, Ga., in 1988 and then returned to Valdosta State in 1989
- Has mentored hundreds of students in their pursuit of athletic training
- Four of his former Kentucky assistants are now head athletic trainers for football in the Southeastern Conference - Jeff Allen at Alabama, Paul Silvestri at Florida, Owen Stanley at Texas A&M and Matt Summers at Arkansas
- Is certified by the National Athletic Trainers Association and in the state of Kentucky
- Jim and his wife, Paddy, have two children, Kiley Ann and Ryan James
- Originally from Dearborn, Mich.

2016 FOOTBALL MEDIA GUIDE





ETHAN MATTINGLY

GRADUATE ASSISTANT/ PERFORMANCE DIETITIAN

FIRST SEASON

- Enters his first season at Kentucky, working closely with head UK Athletics nutritionist, Monica Fowler, on all nutrition planning for the football team
- Primarily focuses on nutrition counseling and assessments, meal planning and managing the nutrition room in the Nutter Training Facility
- With a 'foods first approach,' he helps studentathletes make appropriate food choices to meet their performance goals, while teaching balanced eating habits
- Prior to UK, worked as a summer nutrition coach at IMG Academy in Bradenton, Fla.
- Earned a bachelor's degree in dietetics from Western Kentucky and is currently pursuing a master's degree at UK in kinesiology and health promotion
- Is a registered dietitian
- Member of the Collegiate and Professional Sports
 Dietitians Association
- Native of Payneville, Ky.



BRITTANY MULLINS

GRADUATE ASSISTANT/ RECRUITING

FIFTH SEASON



- Is in her fifth season working in the Kentucky football recruiting office, her second as a graduate assistant
- Helps manage all recruiting mailings and UK's inhouse football social media platforms
- Oversees student workers in the recruiting office and assists in the coordination of registration for recruiting visits
- Started in the football office as an operations intern in 2012 and 2013, serving as an assistant to the entire UK coaching and support staff
- Was a recruiting assistant from 2013-14
- Earned a bachelor of science degree in sports management from Eastern Kentucky University in 2012 with a minor in business
- Currently is working on her master's degree in sport leadership
- Is a native of Lewisburg, Ohio



MARK PELINI

GRADUATE ASSISTANT/ OFFENSE

SECOND SEASON

- Former Nebraska standout who played in 30 career games at center with 13 starting assignments from 2011-14
- As a senior, he started the first 11 games before suffering a season-ending ankle injury
- Started his collegiate career as a walk-on before earning a scholarship during his junior season
- Was on the 2014 Rimington Trophy and Campbell Trophy Watch Lists because of his stellar play in the middle
- Excelled in the classroom and in the community at Nebraska as he was a four-time Academic All-Big Ten selection and was named to the Nebraska Scholar-Athlete Honor Roll eight times during his career
- Named to the Brook Berringer Citizenship Team and Tom Osborne Citizenship Team in 2014 because of his involvement in the community
- Went on to earn degrees in history and mathematics from Nebraska in December of 2014
- Currently working on a master's degree in sport leadership at UK
- Native of Youngstown, Ohio and was was a key cog of the offensive line at Cardinal Mooney High School, where his play helped Mooney to a perfect 15-0 record and Ohio Division III state title in 2009



JOSH PRUITT

DEVELOPMENT FOURTH SEASON

DIRECTOR OF PLAYER

- Enters his fourth season on the UK coaching staff, his second as the director of player development
- Prior to being promoted to his current position, he served as a graduate assistant for the offense
- Came to Kentucky from Kilgore Junior College where he was the assistant head coach
- Under Pruitt's tutelage, Kilgore went 8-3 in 2012 and earned an invitation to the inaugural Brazos Valley Bowl at Kyle Field in College Station, Texas
- Played for two seasons at Garden City (Kan.) Community College before transferring to Troy
- Was a member of the 2006 Sun Belt championship and the 2006 New Orleans Bowl championship team
- After his playing days, served as a graduate assistant at Troy for three seasons, helping the Trojans win three straight Sun Belt Conference championship titles (2007, 2008 and 2009)

- College in Scooba, Miss.
 Received his undergraduate degree in criminal justice and a master's degree in criminal law, both from Troy
 - Also earned a master's degree in sports administration from Kentucky

 Also had coaching stints at Catholic University in Washington D.C. and East Mississippi Junior

Originally from Ellsworth, Kan.



DILLON SANDERS

GRADUATE ASSISTANT/ DEFENSE

FIRST SEASON

- Enters his first season at Kentucky as a graduate assistant for defense, working closely with defensive coordinator D.J. Eliot and the linebackers
- Come to Kentucky after three seasons as a graduate assistant at Utah State, primarily working with the outside linebackers and defensive coordinator/linebackers coach Kevin Clune
- During his stint at Utah State, Sanders coached five players (Kyler Fackrell, Nick Vigil, Maurice Alexander, Brian Suite and Torrey Green) who went on to play in the NFL, four of whom are still on an NFL roster
- Received a master's degree in physical and sport education from Utah State in 2015 and is currently working on a second master's degree at UK in kinesiology/sport leadership
- Before Utah State, spent five years (2008-12) as the offensive coordinator and recruiting coordinator for the Colorado Ice of the Indoor Football League (IFL), helping the Ice win the Mountain West Division Championship in 2011
- Began his coaching career in 2008 as a defensive backs coach at Golden (Colo.) High School
- Was a standout quarterback/safety at Centaurus High School in his hometown of Lafayette, Colo.
- Out of high school, played one season at Black Hills State in Spearfish, S.D., before transferring to Colorado School of Mines in Golden, Colo.
- After one season at CSM, transferred to Northern Colorado and served as an undergraduate assistant coach for two seasons
- Earned a business finance degree from Northern Colorado in 2010

KENTUCKY









EVAN BROWNE







BEN

GULLEY



CODY JAMES

BRIAN

LANDIS

DAN

PETERS

Statistics Director

JONATHAN

McMURTRIE



TOMMY MANGINO

Student Recruiting Assistant

Student Recruiting

Student Recruiting Assistant Assistant

JOHNNY

FRENCH

LUKE

Student Recruiting

Assistant

Staff Support Associate

Recruiting Assistant

Recruiting Assistant

GAMEDAY STAFF

Quality Control Quality Control



Quality Control



Student Recruiting

Assistant

LOUIE MATSAKIS

RAVEN TIMMONS WALERIUS

DONNIE ADKINS

Public Address

Spotter

FANNIN

MIKE

Scoreboard Spotter

NATHE

CARL

Public Address Announcer

Scoreboard Operator

MIKE

ROGERS

MEDICAL SUPPOR1



W. SCOTT BLACK. M.D.

Team Physician

Univ. Health Service



HOSEY. M.D.

Head Team Physician

Professor/Chief of Orthopaedic Surgery





DYLAN KOESLING



LATTERMANN. M.D.

Asst Professor of Orthopaedic Surgery MAIR. M.D. Asst Professor of

SCOTT

Graduate Asst Athletic Trainer Orthopaedic Surgery

Associate Head Team Physician



KYLE SMOOT, M.D.

KENTUCKY ŦŁ

2016 FOOTBALL MEDIA GUIDE

50

DARREN **KIMBERLY** KAISER. M.D. JOHNSON, M.D.

Primary Care Team



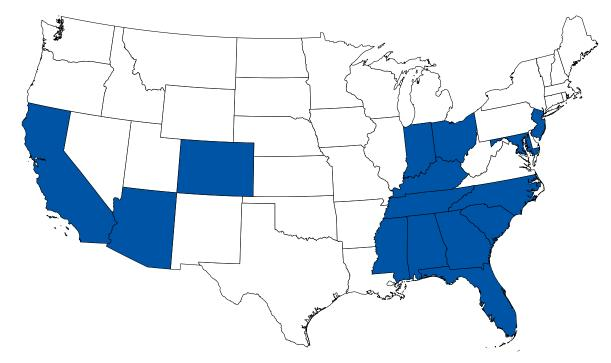






CATS REPRESENT AMERICA

The 2016 team is comprised of 15 different states and the District of Columbia.



Alabama (4)

Madison	Logan Stenberg
New Market	Ja'Quize Cross
Орр	Denzil Ware
Wedowee	Austin MacGinnis
Arizona (1)	
Tucson	Dylan Greenberg
TUCSOT	Dylan Greenberg
California (1)	

Rancho Cucamonga Stephen Johnson

Drew Schlegel

Colorado (1)

Parker

Florida (10	5)
Cape Coral	Regie Meant
DeLand	Jojo Kemp
Jacksonville	Ditalian Tobler
Lake Wales	Marcus Walker
Longwood	Nico Firios
Miramar	Alvonte Bell
Niceville	Nick Haynes
Orange Park	Ramsey Meyers,
	Chris Westry
Orlando	Jeff Badet
Sarasota	Bryan Kirshe
Tallahassee	Kendall Randolph
Tampa	Derrick Baity
Weston	Alexander Montgomery
Winter Garden	Garrett Johnson
Winter Park	Blake McClain

Georgia (11)

52

Atlanta	Luke Wright	
Augusta	Calvin Taylor Jr.	

Colquitt	Sihiem King
Duluth	Blake Best
Jonesboro, Ga.	Jordan Griffin
Lithonia	Courtney Miggins
Mableton	T.J. Carter
Martinez	Isaiah Brown
Monroe Stanle	y "Boom" Williams
Stone Mountain	Jared Tucker
Waycross	Tristan Yeomans

Indiana (1)

Indianapolis Jon Toth

Kentucky (32)

Bowling Green	Eli Brown
	Adrian Middleton
Burlington	Drew Barker
Elizabethtown	Matt Elam
Frankfort	Ryan Timmons
Henderson	Mason Wolfe
Jackson	Will Thomas Collins
Lexington	Elijah Barnett
	Brayden Berezowitz
	Bryan Berezowitz
	David Bouvier
	Davonte Robinson
	Zane Williams
	Landon Young
Louisville	Tanner Fink
	Spencer Foy
	Kevin Kirby
	Davis Mattingly
	Charles Walker
Manchester	Jacob Hyde
Oil Springs	Tristen Salyer
Owensboro	Logan Blue
Paducah	Miles Butler

	J.D. Harmon
	Wells Purdom
Paintsville	Kash Daniel
	Tyler Pack
Paducah	Zy'Aire Hughes
Taylorsville	Kynan Smith
Union	Alex Brownell
Versailles	Drake Jackson
Walton	Cole Mosier

Maryland (2)

BaltimoreKobie WalkerForestvilleJamar "Boogie" Watson

Mississippi (1) McComb Jervontius Stallings

New Jersey (1)

Montclair Josh Allen

North Carolina (2) Charlotte Rvan Kendall

charlotte	Ryun Kenuun		
Raleigh	Kengera Daniel		

Ohio (35)	
Cincinnati	David Baumer
	Mike Edwards
	Zach Johnson
	William Mahone
Cleveland	Asim "A.J." Rose
Cleveland Heights	Dorian Baker
	De'Niro Laster
Columbus	Dakota Holtzclaw
	Darien Jennings
Dayton	Tobias Gilliam
	Greg Hart

	Roland Walder
Dublin	Gunnar Hoak
Findlay	Grant McKinniss
LaGrange	C.J. Conrad
Lima	Darius West
Lyndhurst	Jordan Bonner
Miamisburg	Zach Myers
Pickerington	Jaylin Bannerman
Springfield	Kordell Looney
Springsboro	Justin Rigg
Sylvania	Luke Fortner
Thornville	Tate Leavitt
Trotwood	Kei Beckham
West Chester	George Asafo-Adjei
	Mikel Horton
	Kyle Meadows
	Kayaune Ross
Westerville	Darryl Long
	Charles Moushey
	Benjamin Snell Jr.
Youngstown	Tymere Dubose
	Jordan Jones
	Courtney Love
	Marcus McWilson

South Carolina (3)

Greer	Tavin Richardson
Georgetown	Naquez Pringle
Woodruff	Blake Bone

Tennessee (2) Nashville

Colton Piatt Harold Turks

Washington, D.C. (1)

Jabari Greenwood

KENTUCKY K

2016 PLAYER BIOGRAPHIES



6-5 • 230 • Sophomore-1L Montclair, N.J. (Montclair)

41

JOSH

ALLEN

LINEBACKER

<u> 2015 - Freshm</u>an

- Played in all 12 games as a reserve linebacker and contributor on special teams
- Had four tackles, including 1.5 tackles for a loss and half a sack
- Had a strong game in a win over Charlotte, recording 1.5 tackles for a loss and sharing a sack

High School

- Explosive prospect led the state of New Jersey in quarterback sacks
- First-team all-state as a senior by MSGvarsity.com
- Also a wide receiver, had 23 receptions for 500 yards and five touchdowns his senior season at Montclair, including an 80-yard grab
- Coached by John Fiore
- As a defensive end, he had 75 total tackles with 21 tackles for loss plus 22.5 sacks



Josh Allen

- Also had six passes defended and one fumble
 recovery
- Helped Montclair claim its third-straight North Jersey Section 1, Group 5 Championship in 2014
- Named All-Super Essex Conference first-team defense in 2014
- Played first three years of high school in Alabama before moving back to his hometown his senior season
- First-team all-state wide receiver for Abbeville (Ala.) High School as a junior
- Chose Kentucky over Buffalo and Monmouth

Personal

- Born in Cumberland County, Va.
- Son of Kim Allen and Robert Allen
- Josh's sister, Myisha Hines-Allen, plays basketball at Louisville
- Another sister, LaTorri Hines-Allen, played basketball at Virginia Tech
- An uncle, Gregory Hines, played college basketball at Hampton and went on to a 12-year professional career
- Considering a major in communications

Community Cats

 Participated in an event with the Special Olympics after practice and was a volunteer at the Indian Summer Camp for children's cancer survivors (2015)

Josh Says

- He chose Kentucky because he wanted to be a piece of the puzzle in making UK great
- Other than playing in the NFL, his dream job is to be a sports analyst
- If he had to choose one player to be stranded on an island with he would choose Jordan Jones because he would find a way to get them rescued and provide entertainment
- His non-sports talent is cooking

ALLEN'S CAREER STATISTICS

Year	Pos.	G-GS	Tackles	Sacks-Yds.	TFL-Yds.	Int.	FR	PBU
2015	LB	12-0	4	0.5-2	1.5-4	1	0	1

ALLEN'S 2015 GAME-BY-GAME

Opponent	Tackles	Sacks	TFL-Y	FC	PBU	Int.
vs. UL Lafayette	1	0-0	0-0	0	0	0
at South Carolina	0	0-0	0-0	0	0	0
vs. Florida	0	0-0	0-0	0	0	0
vs. Missouri	0	0-0	0-0	0	0	0
vs. Eastern Kentucky	0	0-0	0-0	0	0	0
vs. Auburn	0	0-0	0-0	0	0	0
at Mississippi State	0	1-1	0-0	0	0	0
vs. Tennessee	0	0-0	1-3	0	0	0
at Georgia	0	0-0	0-0	0	1	0
at Vanderbilt	0	0-0	0-0	0	0	0
vs. Charlotte	3	1.5-4	0.5-2	0	0	0
vs. Louisville	0	0-0	0-0	0	0	0
Totals	4	1.5-4	0.5-2	0	1	0



George Asafo-Adjei



6-5 • 315 • Sophomore-1L West Chester, Ohio (Lakota West)

2015 - Freshman

- Played in 11 of UK's 12 games, making the first three starts of the year at right tackle
- Was praised by the coaching staff for his talent, strength and development throughout the year
- Helped UK to 435 yards in his collegiate debut, a win over UL Lafayette to open the year
- Graduated a semester early and enrolled at Kentucky in January of 2015

High School

ł

- Two-year starter on the offensive line and also played some on the defensive line at Lakota West High School in West Chester, Ohio for head coach Larry Cox
- Four-star prospect by 247sports.com and threestar player by Scout, Rivals and ESPN
- Scout ranked him the 27th-best offensive guard in the class of 2015 and the second best in the state of Ohio

KENTUCKY



- Rivals and 247Sports.com ranked him the No. 21 overall prospect in the state of Ohio
- Was a 2014 All-Ohio first-team selection
- First-team All-Southwest Ohio in 2013 and 2014
- Also first-team Greater Miami Conference
- Participated in the Semper Fidelis All-American Bowl in January 2015 after being named a Semper Fidelis All-American
- Named the Anthony Munoz Foundation Offensive Lineman of the Year in 2014
- Blocking helped guide Lakota West to the Elite 8 of the state playoffs as a senior, the best finish in school history
- His pass protection helped the team shatter the school's single-season passing record in 2014
- Wrestled in high school one season, winning several varsity meets
- Rejoined former teammates Mikel Horton, Kyle Meadows and 2016 signee Kayaune Ross at UK
 Chose Kontucky over Louisville, Elorida, Obio State
- Chose Kentucky over Louisville, Florida, Ohio State and Nebraska

Personal

- Born in the Bronx, N.Y.
- Last name pronounced "ah-SAH-fo ah-JAY"
- Son of Kate Boadi
- Major is community and leadership development

Community Cats

• Stayed after practice to spend time with the Special Olympics (2015)

George Says

- His nickname is "Big George"
- He came to Kentucky because he wanted to play with this group of guys and change the program
- Other than playing in the NFL, his dream is to coach kids
- The one thing he likes most about football is how it brings a group of guys that don't know each other together and builds relationships like no other
- Most people don't know that he speaks two languages (English and Ghanaian)



13

JEFF

6-0 • 180 • Junior-2L Orlando, Fla. (Freedom)

2015 - r-Sophomore

- Played in all 12 games with 10 starts, ranking third on the team with 29 catches for 430 yards, with two TDs
- Had a catch in 11 of 12 games, with at least two catches in seven outings
- Grabbed his first TD of the year in a seasonopening win over UL Lafayette, a 37-yard strike
- In a win at South Carolina to open league play, had four catches for 62 yards, including a 43-yard scamper

KENTUCKY.



Jeff Badet

- Collected his second TD catch of the year in a comeback win over EKU, going for four catches for 59 yards
- Had a season-long 45 yard catch vs. SEC Eastern Division Champion Florida
- Finished with a season-high five catches for 67 yards vs. Auburn

2014 - Sophomore

• Was injured in spring practice and ended up redshirting the season

2013 - Freshman

- Finished third on the team in receiving with 22 receptions for 285 yards and one touchdown
- Best game came in season finale vs. Tennessee with a season-best six catches for 47 yards
- Posted a season-best 80 yards against Miami, including a 56-yard touchdown reception
- Averaged 13 yards per reception

High School

- Caught 63 passes for 881 yards, 10 receiving touchdowns and six rushing scores as a senior.
- Played for Coach Andy Johnson, helping Freedom HS to a 7-4 record and state playoff berth as a senior
- Junior stats featured 46 catches for 718 yards and 11 TDs
- Ranked No. 13 on the *Orlando Sentinel* Central Florida "Super 60"
- Finished fifth in the long jump at the Florida state track and field championships

Personal

- Born in Orlando
- Son of Malouse Badet and Julien Petit-Frere
 Last name pronounced "bah-DETT"
- Major is agricultural economics

Community Cats

- Participated in events such as Read Across America (2014), Dixie Elementary Field Day (2015) and FCEA Read Across America where he volunteered to read to children (2016)
- Stayed after practice to spend time with the Special Olympics and was a volunteer at the Indian Summer Camp for children's cancer survivors (2015)

Jeff Says

- Nickname is "Dirt" or "Loso"
- Other than playing in the NFL, his dream job is to work in the fashion industry
- His favorite movie is Forrest Gump
- Most people don't know he's Haitian
- His sports heroes are Allen Iverson and Antonio
 Brown

BA	BADET'S CAREER STATISTICS										
Year	Pos.	G-GS	Rec.	Yds.	Avg.	TD	Long				
2013	WR	9-5	22	285	13.0	1	56				
2015	WR	12-10	29	430	14.8	2	45				
Totals		21-15	51	715	14.0	3	56				

BADET'S 20	BADET'S 2015 GAME-BY-GAME									
Opponent	Rec.	Yds.	TD	Long						
vs. UL Lafayette	1	37	1	37						
at South Carolina	4	62	0	43						
vs. Florida	1	45	0	45						
vs. Missouri	1	7	0	7						
vs. Eastern Kentucky	4	59	1	36						
vs. Auburn	5	67	0	27						
at Mississippi State	3	19	0	11						
vs. Tennessee	3	29	0	15						
at Georgia	1	16	0	16						
at Vanderbilt	2	50	0	42						
vs. Charlotte	4	39	0	15						
vs. Louisville	0	0	0	0						
Totals	29	430	2	45						

BADET'S 2013 GAME-BY-GAME									
Opponent	Rec.	Yds.	TD	Long					
vs. WKU		D	NP						
vs. Miami (Ohio)	3	80	1	56					
vs. Louisville	3	44	0	27					
vs. Florida	0	0	0	0					
at South Carolina	1	1	0	1					
vs. Alabama		D	NP						
at Mississippi State		D	NP						
vs. Alabama State	4	48	0	22					

54

WIDE RECEIVER

ŦŁ

BADET'S 2013 GAME-BY-GAME										
vs. Missouri	2	25	0	14						
at Vanderbilt	2	17	0	18						
at Georgia	1	23	0	0						
vs. Tennessee	6	47	0	17						
Totals	22	285	1	56						



29 DERRICK

BAITY

CORNERBACK

6-3 • 182 • Sophomore-1L Tampa, Fla. (H.B. Plant)

2015 - Freshman

- Played in all 12 games, starting the final four of his collegiate debut at cornerback
- Finished with 19 tackles, including a tackle for a loss, breaking up two passes
- Had four tackles at Mississippi State and Tennessee, including a tackle for a loss at MSU
- Broke up two passes vs. Louisville, adding two tackles

High School

- First-team all-state as a senior
- Three-star prospect by ESPN, which ranked him as one of the top 200 players in the talent-rich state of Florida and 83rd-best cornerback in the nation



Derrick Baity

- · Florida High School Athletic Association 8A All-State First-Team Defense
- Had 66 tackles his senior season with three tackles for loss, six interceptions (three returned for touchdowns) and three fumbles recovered
- Had three interceptions, returning one for a TD, as a junior with one fumble recovery and 40 tackles
- All-around athlete that also played wide receiver and had success his senior season with 33 receptions for 730 yards and 12 touchdowns, including a season-best 77-yard reception.
- Three-year letterman and two-year starter
- Helped lead his team to a 12-2 record his junior year, advancing deep into the state playoffs Coached by Robert Weiner
- Member of the school's Student Advisory Council and English Honor Society and served in the school's mentor program
- Chose Kentucky after offers from Indiana, Iowa State, Louisville, Minnesota, South Florida, Syracuse, UCF and Wisconsin

Personal

- Name pronounced same as "Batey"
- Born in Tampa
- Son of Tasha Moore and Derrick Baity Sr.
- A cousin of former Kentucky guarterback Shane Boyd and former UK receiver Aaron Boyd
- Major is family science

Community Cats

Stayed after practice to spend time with the Special Olympics (2015)

Derrick Says

- His nickname is "B.B."
- His favorite food is chicken alfredo with extra alfredo sauce
- Other than playing in the NFL, his dream job is to be a marriage counselor
- His sports heroes are Allen Iverson, Tyrann Mathieu and Muhammad Ali

BAITY'S CAREER STATISTICS

Year	Pos.	G-GS	Tackles	TFL-Yds.	Int.	FC	FR	PBU
2015	СВ	12-4	19	1.0-1	0-0	0	0	2

BAITY'S 2015 GAME-BY-GAME

Opponent	Tackles	Sacks	TFL-Y	FC	PBU	Int.
vs. UL Lafayette	0	0-0	0-0	0	0	0
at South Carolina	1	0-0	0-0	0	0	0
vs. Florida	0	0-0	0-0	0	0	0
vs. Missouri	2	0-0	0-0	0	0	0
vs. Eastern Kentucky	1	0-0	0-0	0	0	0
vs. Auburn	1	0-0	0-0	0	0	0
at Mississippi State	4	1-1	0-0	0	0	0
vs. Tennessee	4	0-0	0-0	0	0	0
at Georgia	1	0-0	0-0	0	0	0
at Vanderbilt	3	0-0	0-0	0	0	0
vs. Charlotte	0	0-0	1-1	0	0	0
vs. Louisville	2	0-0	0-0	0	2	0
Totals	19	0-0	1-1	0	2	0





DORIAN BAKER

WIDE RECEIVER

6-3 • 208 • Junior-2L **Cleveland Heights, Ohio** (Cleveland Heights)

2015 - Sophomore

- Started all 12 games and led the team in catches (55) and touchdowns (three), collecting 608 yards, including a team season-long 53 yard catch
- A team-leading 26 of his catches came as firstdown grabs
- Had at least three catches in 11 of 12 games
- Had a strong outing in a win over Missouri, with five catches for 51 yards and his first TD of the year
- Following week was credited as sparking a UK comeback win over EKU with a career-high eight catches for 86 yards and two touchdowns
- Had seven catches at Mississippi State and Vanderbilt

<u> 2014 - Fre</u>shman

- Played in 10 games, starting three
- Totaled 19 receptions for 199 yards and one touchdown
- Caught two passes in the win over Ohio, an eightyard TD catch along with a 33-yarder that was his season long
- Caught four passes for 37 yards at Florida

High School

- A four-star prospect according to Rivals who is a mixture of size and speed at wide receiver
- Rivals ranked him the 16th-best prospect in the state of Ohio and 42nd-best wide receiver in the nation
- Had 24 receptions as a senior for 573 yards and six touchdowns
- Averaged 23.9 yards per reception his senior year, including a season-long reception of 66 yards
- Helped lead his team to the state playoffs two of his last three seasons, including the school's firstever playoff win his senior season
- Four-year letterman and three-year starter
- Coached by Jeff Rotsky
- His recruiting finalists included Indiana, Minnesota, Pittsburgh. Illinois and Vanderbilt
- Honor-roll student

Personal

- Born in Cleveland, Ohio
- Son of Melanie Mathis and Rinaldo Baker
- A cousin, Larry Kennedy, played at the University of Florida
- · Considering a major in integrated strategic communication

Community Cats

H.

Stayed after practice to spend time with the Special Olympics (2015)

KENTUCKY



Dorian	Baker

Dorian Says

- His nickname is "BB2"
- If he had to be stranded on an island with a teammate he would chose C.J. Conrad because they are both from Cleveland
- One word to describe him on the field is "passionate"
- His favorite meal is steak and crab legs
- His sports hero is Usain Bolt

BAKER'S CAREER STATISTICS

Year	Pos.	G-GS	Rec.	Yds.	Avg.	TD	Long
2014	WR	10-3	19	199	10.5	1	33
2015	WR	12-12	55	608	11.1	3	53
Totals		22-15	74	807	10.9	4	53

BAKER'S 2015 GAME-BY-GAME

Opponent	Rec.	Yds.	TD	Long
vs. UL Lafayette	3	50	0	2
at South Carolina	4	51	0	20
vs. Florida	4	38	0	20
vs. Missouri	5	51	1	25
vs. Eastern Kentucky	8	86	2	32
vs. Auburn	6	66	0	20
at Mississippi State	7	56	0	14
vs. Tennessee	5	43	0	13
at Georgia	3	31	0	19
at Vanderbilt	7	42	0	19
vs. Charlotte	0	0	0	0
vs. Louisville	3	94	0	53
Totals	55	608	3	53

BAKER'S 2014 GAME-BY-GAME										
Opponent	Rec.	Yds.	TD	Long						
vs. UT-Martin	3	29	0	15						
vs. Ohio	2	41	1	33						

56

Totals	19	199	1	33
at Louisville		D	NP	
at Tennessee	0	0	0	0
vs. Georgia	1	11	0	11
at Missouri	1	6	0	6
vs. Mississippi State	3	22	0	10
at LSU	0	0	0	0
vs. ULM	3	38	0	23
vs. South Carolina		D	NP	
vs. Vanderbilt	2	15	0	10
at Florida	4	37	0	14



6-3 • 225 • Sophomore-1L Burlington, Ky. (Conner)

2015 - r-Freshman

- Played in five games, making the final two starts of the season, a win over Charlotte and the season finale vs. Louisville
- Connected on 35-of-70 passes for 364 yards with one touchdown and two interceptions.
- Also rushed 25 times for a net of 81 yards, including one touchdown
- Came off the bench at Mississippi State to complete 7-of-9 passes for 42 yards, also rushing three times for 20 yards
- Was 1-for-2 off the bench at Georgia

- In relief at Vanderbilt, was 5-for-8 with 60 yards and his first career touchdown, also rushing four times for 26 yards
- Made his first career start in a win over Charlotte, completing 16-of-29 passes for 129 yards
- Second career start came vs. Louisville, throwing for 128 yards

2014 - Freshman

Redshirted

High School

- One of the most prolific performers in Kentucky high school history
- Strong-armed, accurate passer who also made plays with his legs
- Four-year letterman and three-year starter at Conner HS in Hebron, Ky.
- Led Conner to the state quarterfinals as a sophomore and the second round of the playoffs as a junior and senior
- During his career, completed 65.9 percent of his passes for 6,264 yards and 62 touchdowns
- Ran for 3,931 yards and 51 TDs
- Threw for 2,671 yards and 34 scores during stellar senior season
- First-team all-state by The Associated Press
- Named to the "Class of the Commonwealth" team by the Lexington Herald-Leader
- Finalist for "Mr. Football"
- District Player of the Year
- Four-star prospect according to Rivals, Scout and ESPN
- The No. 1 prospect in Kentucky according to Rivals and the No. 5 quarterback in the nation
- Attended the Elite 11 Quarterback Camp during the summer of 2013, where he earned a No. 7 final ranking
- Played in the U.S. Army All-American Bowl in San Antonio in January, 2014 where he completed 4 of 6 passes for 54 yards and led two touchdown drives for the winning West team
- Coached by Dave Trosper
- All-district honoree in basketball
- Honor-roll student
- Member of the Future Business Leaders of America and did community service work with the Never Give Up Foundation
- After numerous scholarship offers, chose Kentucky over South Carolina and Tennessee

Personal

- Born in Edgewood, Ky.
- Son of Terry and Ellie Barker
- Graduated from high school in December 2013 and enrolled in January of '14
- Was an early commitment to UK so he could help encourage other high-school stars to come to Lexington
- Played a lead role in uniting his signing class through social media and with frequent visits to UK during recruiting periods
- Considering a major integrated strategic communication

Community Cats

 Participated in Read Across America (2014), the Polar Bear Plunge for Special Olympics (2015) and was a volunteer at the Indian Summer Camp for children's cancer survivors (2015) Stayed after practice to spend time with the Special Olympics (2015)

Drew Says

- His favorite meal is sausage and peppers
- Other than playing in the NFL, his dream job is to be a professional golfer
- One word to describe him on the field is "focused"
- His sports hero is Tom Brady because he's the best quarterback of all time
- Most people don't know that he has a pet turtle named Nemo

BARKER'S CAREER STATISTICS

Year	G-GS	Comp.	Att.	Int.	Pct.	Yds.	TD	Long
2015	5-2	35	70	2	50.0	364	1	42

BARKER'S 2015 GAME-BY-GAME

Opponent	Comp AttInt.	Yds.	TD	Long	Rush	Yards	TD
vs. UL Lafayette				DNP			
at South Carolina	DNP						
vs. Florida	DNP						
vs. Missouri	DNP						
vs. Eastern Kentucky	DNP						
vs. Auburn	DNP						
at Mississippi State	7-9-1	42	0	11	3	20	0
vs. Tennessee				DNP			
at Georgia	1-2-0	5	0	5	0	0	0
at Vanderbilt	5-8-1	60	1	42	4	26	0
vs. Charlotte	16-29-0	129	0	22	6	2	0
vs. Louisville	6-22-0	128	0	42	12	-3	1
Totals	35-70-2	364	1	42	25	45	1





ELIJAH BARNETT

LINEBACKER

6-3 • 230 • Freshman-RS Lexington, Ky. (Henry Clay)

2015 - Freshman

Redshirt season

High School

- Two-year starter at defensive end for Coach Sam Simpson
- Totaled 37.5 tackles, including 14 tackles for loss and 7.5 sacks as a senior at Henry Clay
- Forced two fumbles in helping lead the Blue Devils to a 7-3 record in his senior year
- Named Defensive Lineman of the Year and earned team's academic award three straight seasons
- Was a first-team all-city selection by the Herald-Leader
- Member of the JROTC as a Cadet First Lieutenant Earned the JROTC's Presidential Physical Fitness
- Award and two National Fitness awards
- Chose Kentucky over offers from Lindsey Wilson and Union College

<u>Personal</u>

- Born in Santa Clara, Calif.
- Son of Oliver and Tia Barnett
- Dad, Oliver, played at UK from 1986 to 1989 and finished as the Cats' all-time sacks leader



Drew Barker

2016 WILDCATS



- · Oliver went on to play in the NFL from 1990-95 for the Atlanta Falcons, Buffalo Bills and San Francisco 49ers
- Plans a major in kinesiology

Community Cats

- Stayed after practice to spend time with the Special Olympics (2015)
- Served food to the homeless for the Lighthouse Ministries (2015)

Elijah Says

- Says his nickname is "E"
- He came to Kentucky to keep the family legacy going
- One word to describe him off the field is "responsible"
- His sports hero is his dad, Oliver
- His favorite food is spaghetti



BAUMER

OFFENSIVE GUARD

DAVID

6-5 • 309 • Sophomore-SQ Cincinnati, Ohio (LaSalle)

2015 - r-Freshman

• Played in UK's win over Charlotte

2014 - Freshman

- Enrolled at UK in January 2014 and went through spring practice
- Redshirt season

High School

- A two-year starter on the offensive line at LaSalle High School in Cincinnati
- A first-team All-Greater Catholic League selection as a senior
- Was a member of the GCL South champions as a sophomore
- Coached by Tom Grippa
- Also lettered in track and field as a shot putter his sophomore and senior seasons
- Honor student

Personal

- Born in Cincinnati
- Son of Tim and Anita Baumer
- · Considering a major in business management

Community Cats

- Participated in food packing and delivery for God's Pantry and Walk a Kid to School Day (2014)
- Visitor to Indian Summer Camp for children's cancer survivors (2014)
- Visitor to UK Children's Hospital (2014)
- Stayed after practice to spend time with the Special Olympics (2015)
- Visited patients at Shriners Hospital for Children (2015)

KENTUCKY

57

2016 FOOTBALL MEDIA GUIDE



David Says

- His nickname is "Baums"
 Other then also in the NEL his a
- Other than playing in the NFL, his dream job is to be a human resource manager for a company
- One word to describe him on the field is "loyal"
- His life's theme song is "Come and Get It" by AC/DC
 Most people don't know that he likes to volunteer
- his time to help serve the community





KEI BECKHAM

CORNERBACK

5-11 • 175 • Freshman-RS Trotwood, Ohio (Trotwood-Madison)

2015 - Freshman

Redshirt season

High School

- First-team all-state player had nine interceptions as a senior, returning five for touchdowns
- A three-star prospect by all four major recruiting services
- Rivals lists him as the 20th-best player in the state of Ohio and the 44th best cornerback in the nation
- Scout listed Beckham as the fourth-best safety in the state of Ohio and 81st-best safety in the nation
- Added 34 tackles in 2014 with three fumbles forced and two fumbles recovered
- Strong senior season led him to Southwest Ohio Division III Defensive Player of the Year honors and was a first team all-state selection
- Selected as a Fox 45 Top 22, which picks the best 22 seniors prior to the start of the season
- Had eight interceptions his junior year with a pick six, 32 tackles and four fumble recoveries
- Four-year letterman and three-year starter
- Helped his team to state title his freshman season
- Honor-roll student
- Picked Kentucky after offers from Cincinnati, Illinois, Indiana, Minnesota, Purdue and others

Personal

- Name is pronounced "key'
- Born in Dayton, Ohio
- Son of David White and Natasha White
- Currently enrolled in undergraduate studies

Community Cats

• Stayed after practice to spend time with the Special Olympics (2015)

Kei Says

58

- His nickname is "Key West"
- Other than playing in the NFL, his dream job is to become a sports broadcaster
- One word to describe him on the field is "passionate"
- He also enjoys playing basketball
- The 2016 UK football season is going to be special

KENTUCKY



6-5 • 260 • Junior-JC Miramar, Fla. (Everglades/ Pearl River Community College)

ALVONTE

BELL

DEFENSIVE END

2015 - Junior

Redshirt season

Junior College

- Played two years at Pearl River Community College
- Had 16 tackles as a sophomore with two sacks, 1.5 tackles for loss and one fumble forced
- Had 12 tackles his first season in juco, adding two sacks and one tackle for loss
- Teammate of current Wildcat Courtney Miggins
- Coached by William Jones

High School

- Originally signed with Kentucky in 2013 before going to junior college
- Explosive defensive end at Everglades High School in Miramar, Fla., where he was coached by Rodney Rumph
- The nation's No. 24 weakside defensive end by Rivals
- The No. 34 overall defensive end according to Scout
- Was timed at 4.88 in the 40 with a 27-inch vertical
- Made 40 tackles as a junior, with his 18 total tackles for loss including 11 quarterback sacks
- Received all-state honors as a junior
 Helped led the team to the Florida Class
- 6A regional quarterfinals his freshman and sophomore seasons
- Missed much of his senior season because of injury
- Began high school career as a basketball star
 before making the move to football
- Also participated on the track and field team, competing in the 100-meter dash, 4x100-meter relay, shot put and discus throw

Personal

- Name is pronounced "al-VON-tay"
- Born at Edwards Air Force Base, California
- Son of Okima Bryant
- Major is community and leadership development

Community Cats

• Stayed after practice to spend time with the Special Olympics (2015)

Alvonte Says

뜏

- His nickname is "Beezi"
 Other than playing in the NFL, his dream job is to own a massage and physical therapy clinic
- One word to describe him on the field is "pressure"
- His life's theme song is "Famous" by Koinz Figero

2016 FOOTBALL MEDIA GUIDE

• His non-sports talent is playing the saxophone



53

BLAKE

BEST

LONG SNAPPER

6-1 • 246 • Freshman-RS Duluth, Ga. (Peachtree Ridge)

2015 - Freshman

Redshirt season

High School

- Three-year starter at long snapper and offensive line, helping the Lions chart a 7-4 record in his senior season
- Also was a two-year letter winner in baseball at Peachtree Ridge
- Earned a National Merit Scholarship to KentuckyNamed to the All-Academic first team in 2014 with
- a 4.1 grade point average
- Founder of MENtoring, a mentoring group for freshman student-athletes
- Also a member of the Student-Athlete Leadership Team at PRHS
- Coached by Mark Fleetwood
- Applied only to Kentucky but had interest from Clemson, Southern Methodist and Princeton

Personal

- Born in Dallas, Texas
- Son of Tom and Lynne Best
- Tom played football at Princeton from 1985-88, while uncle, Paul Gunsallus, played baseball at Louisiana Tech and his brother, Billy Best, played baseball at Greater Gwinnett College
- Plans a double major in economics and finance

Community Cats

• Stayed after practice to spend time with the Special Olympics (2015)

One word to describe him on the field is

• He couldn't live without his dogs and family

· His favorite part of game day is running out of the

• His sports hero is any long snapper because they

• He chose Kentucky because his mom is an alumna

and it was a great opportunity to play for a great

Blake Says

school

tunnel

"consistent"

are living his dream



BLUE

LB/LONG SNAPPER

6-4 • 240 • Sophomore-SQ Owensboro, Ky. (Owensboro)

• SEC Academic Honor Roll (2015)

2015 - r-Freshman

- Continued practicing with the team
- Plays the hybrid linebacker/end position
- Also provides depth at long snapper

2014 - Freshman

Redshirt season

High School

- Three-year starter at Owensboro High School for UK football alumnus, Joe Prince
- Senior year stats featured 130 tackles, one interception and four forced fumbles
- Also had an impressive junior year as he charted 150 tackles, six interceptions, five forced fumbles with three fumble recoveries and one safety
- Named honorable mention all-state by The Associated Press and *Courier-Journal* as a senior
- 2013 and 2014 National Guard Border Bowl Kentucky All-Star
- 2013 Best of the Bluegrass All-Star
- Two-time first-team all-area selection
- Participated in sprints for the track and field team, lettering in 2011
- Member of the National Honor Society and was a three-time KHSAA Academic All-State member
 Graduated summa cum laude with an honors
- Graduated summa cum laude with an honors diploma

Personal

- Born in Owensboro, Ky.
- Son of Ken and Kristi Blue
- Plans a major in finance

Community Cats

• Stayed after practice to spend time with the Special Olympics and served food to homeless people for Lighthouse Ministries (2015)

Logan Says

- His nickname is "Big Blue"
- Other than the NFL, his dream job is to be a Congressman
- He came to Kentucky to play for his home state
- If he could trade places with someone for a day it would be LeBron James because he's the greatest of all time
- His sports hero is J.J. Watt because he's earned all he has accomplished



Blake Bone



6-5 • 213 • Junior-2L Woodruff, S.C. (Woodruff)

2015 - Sophomore

- Played in 11 games and made one start, ranking fourth on the team with 20 catches for 210 yards with one touchdown
- Had three catches for 34 yards and a touchdown in UK's season-opening win over UL Lafayette
- Finished with a catch in nine of UK's 12 games
- Starred in UK's comeback win over Eastern Kentucky, with seven catches for 85 yards, including a 40-yarder

2014 - Freshman

- Played in all 12 games
- Made 14 receptions for 194 yards and two touchdowns
- Caught two passes for 65 yards in the seasonopening win over UT Martin, including a 29-yard TD on his first collegiate catch
- Also had a season-long 36-yarder vs. the Skyhawks
- Had a 12-yard TD catch in the win over ULM
- Had a season-best three catches vs. No. 1-ranked Mississippi State

High School

- A four-star recruit by Rivals and three-star prospect by 247Sports.com, Scout and ESPN
- Rivals ranked him the ninth-best player in the state of South Carolina and the 49th-best wide receiver in the nation

- First-team Class AAA all-state as a senior by the High School Sports Report
- Region Player of the Year
- Had 72 receptions for 1,247 yards and eight touchdowns
- Was selected to play in the 2014 Offense-Defense All-American Bowl
- Also played in the Shrine Bowl of the Carolinas, matching the South Carolina vs. North Carolina allstars, and caught seven passes for 55 yards
- Great junior year featured 65 catches for 1,150 yards and 14 touchdowns
- Was named all-state, all-conference and all-county as a sophomore with 60 receptions for 1,057 yards and 10 touchdowns, helping his team to the state title game
- Coached by Brian Lane
- Also an all-state performer in basketball as a junior and senior
- School's Male Athlete of the Year
- Picked Kentucky after offers from Arkansas, Clemson, Louisville, Ole Miss and South Carolina

Personal

- Born in Spartanburg, S.C.
- Son of Denise Bone and Ron Harris
- Plans a major in integrated strategic communication

Community Cats

• Stayed after practice to spend time with the Special Olympics (2015)

Blake Says

HK.

- His nickname is "Ghost"
- His favorite meal is chicken and waffles
- One word to describe him on the field is "relentless"
 His favorite part of game day is the Cat Walk when the fans go crazy
- If he could trade places with one person for a day he would choose Drake

KENTUCKY



BONE'S CAREER STATISTICS

Year	Pos.	G-GS	Rec.	Yds.	Avg.	TD	Long
2014	WR	12-0	14	194	13.9	2	36
2015	WR	11-1	20	210	10.5	1	40
Totals		23-1	34	404	11.9	3	40

BONE'S 2015 GAME-BY-GAME

Opponent	Rec.	Yds.	TD	Long
vs. UL Lafayette	3	34	1	28
at South Carolina	2	10	0	6
vs. Florida	0	0	0	0
vs. Missouri	1	5	0	5
vs. Eastern Kentucky	7	85	0	40
vs. Auburn	2	17	0	11
at Mississippi State	1	8	0	8
vs. Tennessee	1	22	0	19
at Georgia	1	5	0	5
at Vanderbilt	0	0	0	0
vs. Charlotte	2	24	0	15
vs. Louisville		D	NP	
Totals	20	210	1	40

BONE'S 20	14 GAI	ME-BY-C	AME				
Opponent	Rec.	Yds.	TD	Long			
vs. UT-Martin	2	65	1	36			
vs. Ohio	1	13	0	13			
at Florida	2	35	0	27			
vs. Vanderbilt	DNP						
vs. South Carolina	1	4	0	4			
vs. ULM	2	16	1	12			
at LSU	2	15	0	9			
vs. Mississippi State	3	35	0	15			
at Missouri	0	0	0	0			
vs. Georgia	0	0	0	0			
at Tennessee	0	0	0	0			
at Louisville	1	11	0	11			

14

194



Totals

DAVID BOUVIER

WIDE RECEIVER

36

뜏

5-9 • 171 • Sophomore-SQ Lexington, Ky. (Lexington Catholic)

KENTUCKY.

SEC Academic Honor Roll (2015)

2015 - r-Freshman

· Continued practicing with the team

2014 - Freshman

Redshirt season

High School

- Played for Bill Letton at Lexington Catholic HS, where he helped lead the Knights to a combined 33-9 record in his three seasons as a starter
- Knights' all-time leader in receptions and receiving yards after compiling an impressive 3,156 yards on 215 catches
- First-team all-city as a junior after catching 78 passes for 1,138 yards and 11 touchdowns
- Helped the Knights win three region championships
- 2014 National Guard Border Bowl Kentucky All-Star
- Also was an all-state track performer as a senior, finishing fourth in the 400 meter dash, 10th in the 200 meters and sixth in the 4x400 relay
- Honor-roll student and member of the Beta Club, Service Club and Spanish Honor Society

Personal

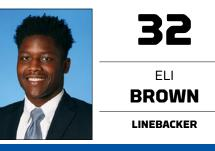
- Born in Lexington, Ky.
- Name is pronounced "BOO-vee-ay (long "a" sound)
- Son of Joe and Jeanne Bouvier
- · Considering a major in management

Community Cats

Stayed after practice to spend time with the Special Olympics and volunteered at the Indian Summer Camp for children's cancer survivors (2015)

David Says

- His nickname is "Bouv"
- He chose Kentucky because he grew up in Lexington and always wanted to go to UK
- Other than playing in the NFL, his dream job is to be a pro baseball player
- One word to describe him on the field is "scrappy"
- If he could trade places with someone for one day he would choose Coach Stoops so he could walk around like a boss



6-2 • 215 • Freshman-RS Bowling Green, Ky. (Warren East)

2015 - Freshman

Redshirt season

High School

- · Four-star recruit by all four major recruiting services
- Scout ranked him the No. 1 outside linebacker in the state of Kentucky and the second-best overall prospect in the state
- ESPN ranked Brown the 15th-best outside linebacker in the nation and No. 244 in the ESPN Top 300
- Picked for the U.S. Army All-American Bowl, arguably the most prestigious high school football all-star game

- Had a great senior season with 50 tackles, adding 10 tackles for loss, an interception, two pass breakups and one fumble recovery
- · Also had 50 tackles his junior season with two tackles for loss, two interceptions and a fumble forced
- Solid running back for his high school team, rushing 83 times for 687 yards and 11 touchdowns in 2014 and 132 times for 1,186 yards and 15 touchdowns his junior season
- Caught 14 passes his junior and season seasons combined for 192 yards
- Named to The Courier-Journal's 2014 All-State Football Team
- A 2014 Herald-Leader Class of the Commonwealth honoree
- 2014 Associated Press All-State first-team selection
- Helped his team to the state playoffs all four years of high school, including the state semifinals his sophomore season
- Coached by Steve Long
- Also played basketball four years in high school
- Chose Kentucky over Ohio State, Ole Miss, Penn State, Louisville, WKU and Vanderbilt

Personal

- Born in Florida
- Son of Eric and Sara Brown
- · Currently enrolled in undergraduate studies

Community Cats

Stayed after practice to spend time with the Special Olympics (2015)

Eli Says

- Other than playing in the NFL, his dream job is to be in the FBI
- · His favorite thing about football is when the fans get hyped
- The coolest thing about UK is it's close to home



ISAIAH BROWN

CORNERBACK

6-0 • 180 • Freshman-RS Martinez, Ga. (Augusta Christian)

2015 - Freshman

Redshirt season

High School

- Two-year starter at cornerback and wide receiver for the Lions at Augusta Christian
- Totaled 33 tackles and four interceptions and caught two passes for 31 yards as a senior
- Had 40 tackles with one interception in eight games as a junior
- Also lettered three years in track and field and one in soccer
- Coached by Keith Walton
- Rejoins high school teammate Calvin Taylor at UK
- National Merit Scholar

Chose Kentucky over Georgia and Mercer

Personal

- Born in Long Island, N.Y.
- Son of Qiana Brown-Key and Renauld Williams
- Currently enrolled in undergraduate studies

Community Cats

 Stayed after practice to spend time with the Special Olympics (2015)

lsaiah Says

- His nickname is "Zay"
- His favorite meal is lasagna
- After football he wants to become a doctor
- One word to describe him on the field is "focused"



ALEX

BROWNELL

LINEBACKER

6-2 • 215 • Freshman-RS Union, Ky. (Ryle)

2015 - Freshman

• Redshirt season

High School

- Played both tight end and outside linebacker at Ryle High School
- Four-year starter
- Earned All-District honors in 2014 after totaling 76 tackles and catching six passes for 91 yards and one score
- Member of the Northern Kentucky All-Star Team
- Elected team captain as a senior and earned the Brian Millard Leadership Award
- Coached by Bryson Warner and Mike Engler
- Member of the National Honor Society and Future
 Business Leaders of America
- Chose Kentucky over Miami (Ohio)

Personal

- Born in Florence, Ky.
- Son of Stu and Shelly Brownell
- Sister, Meredith, is a sophomore on the swimming/ diving team at Kansas
- Major is kinesiology

Community Cats

 Stayed after practice to spend time with the Special Olympics (2015)

Alex Says

- His nickname is "Big Al"
- He chose Kentucky because he wanted to represent his home state
- Other than playing in the NFL, his dream job is to be a high performance coach for high caliber athletes
- His life's theme song is "The Plan" by Wiz Khalifa
- Most people don't know that he once won a hot dog eating contest



Miles Butler



5-9 • 171 • Sophomore-1L Paducah, Ky. (Tilghman)

• SEC Academic Honor Roll (2015)

2015 - Redshirt Freshman

- In relief of an injured Austin MacGinnis, he stepped up with his first four career field goals, including a long of 46
- Kicked off in five games and made 11 PATs
- First career action came in kickoff duty vs. Eastern Kentucky, also making 4-of-5 PAT attempts
- Also served in kickoff duty vs. Auburn and Georgia
- Was 7-for-7 in PAT attempts in UK's win over
- Charlotte, connecting on 3-of-3 field goal attempts, including his career long of 46
- Made a 20-yard field goal vs. Louisville

2014 - Freshman

Redshirt season

High School

- Three-year starter at Paducah Tilghman under Coach Randy Wyatt, who played at Kentucky in the 1990s
- Finished his career as a kicker with 212 points, the most in school history
- Holds school records for longest field goal (49 yards), most field goals made in a season (13) and a career (26)

2016 WILDCATS



- Ranks fourth in the state for field goals made in a season and is fifth in field goals made in a career
- Two-time all-conference selection
- Also a starter in soccer and a pitcher/utility player in baseball
- Named Mr. Tilghman, and was selected as the *Paducah Sun* Teen of the Year for 2013-14
- Graduated as Tilghman's salutatorian with a 4.0+ grade point average
- Member of the National Honor Society, Beta Club and Student Council

Personal

- Born in Paducah, Ky.
- Son of Dr. Danny and Lori Butler
- Major is accounting

Community Cats

- Stayed after practice to spend time with the Special Olympics (2015)
- Served food to homeless people for Lighthouse Ministries (2015)
- Volunteered at the Indian Summer Camp for children's cancer survivors (2015)
- Participated in food packing and delivery for God's Pantry (2015)

Miles Says

- His nickname is "Money Man"
- One word to describe him on the field is "focused"
- His life's theme song is "Don't Worry, Be Happy" by Bobby McFerrin
- When he's not playing football he enjoys playing ping-pong and cooking
- His favorite part of the game is when the crowd gets loud

BUTLER'S CAREER STATISTICS								
Year	FG	PAT	Points	Long FG				
2015	4-4	11-12	23	46				





COLLINS

FULLBACK

5-11 • 241 • Senior-1L Jackson, Ky. (Breathitt County/ Pikeville)

• SEC Academic Honor Roll (2015)

2015 - Junior

- Emerged as UK's starting fullback in 2015, playing in all 12 games and starting the first two contests of the year, vs. UL Lafayette and South Carolina
- Helped pave the way for a UK running back quartet that combined to rush for over 1,800 yards
- Earned consistent credit from the coaching staff for his hard-nosed approach and competitive ability

KENTUCKY

61

2014 - Redshirt Sophomore

• Practiced with the team

H.



2013 - Sophomore

Redshirt season, practiced with the team at UK

2012 - Freshman at Pikeville

Played in two games and was credited with two tackles

High School

- Totaled 29 touchdowns and 2,908 all-purpose yards as a senior
- Earned third-team all-state honors from the Louisville Courier-Journal
- Rushed for 23 touchdowns and 1,407 yards as a junior
- Coached at BCHS by Mike Holcomb
- Played his freshman and sophomore seasons at Lexington Christian Academy
- Led his team with 105 tackles as a sophomore, helping LCA win the state championship with a 14-1 record
- Coached at LCA by Paul Rains
- Also played one year of baseball while at Breathitt
 County

Personal

- Son of Jon and Betty Collins
- A linebacker at Pikeville, he moved to fullback at UKBetty was a high jumper at UK and still ranks
- seventh on the all-time list with a clearance at 5-8Major is elementary education

Community Cats

- Participated in Walk a Kid to School Day (2014)Stayed after practice to spend time with the
- Special Olympics (2015)

Will Tom Says

- His nickname is "Taco Meat"
- His favorite meal is tacos
- He chose Kentucky because it's been his favorite team his whole life
- His life's theme song is "I Shoulda Been a Cowboy" by Toby Keith
- Most people don't know he loves to sing



c.J. CONRAD

TIGHT END

6-5 • 245 • Sophomore-1L LaGrange, Ohio (Keystone)

- Freshman All-America, third team, Athlon Sports
- SEC All-Freshman Team
- Mackey Award Tight End of the Week Honorable Mention (9/28)
- John Mackey Award Midseason Watch List (nation's top tight end)
- SEC Academic Honor Roll (2015)

2015 - Freshman

62

 Led all SEC freshman tight ends with 15 catches for 149 yards and one touchdown

KENTUCKY.

- Named Third-Team Athlon Sports Freshman All-America
- Tabbed to the SEC All-Freshman Team by the league coaches, the first tight end honored for UK since 2010
- Was on the John Mackey Award Midseason Watch List, given to the nation's best tight end — one of just two freshman tight ends on the list
- Played in all 12 games with nine starts
- Earned consistent praise from the coaching staff for his service in run blocking in the first three games of the year, before breaking out with his first three career catches for 55 yards and a TD in the win over No. 23 Missouri
- Had three catches vs. Auburn, before a strong six catch, 56-yard effort at Mississippi State
- Graduated a semester early and enrolled at Kentucky in January of 2015

High School

- A four-star prospect by Scout, Rivals and 247Sports.com
- Three-star player by ESPN
- Considered by all four services to be one of the best tight end prospects in the nation
- Helped lead his team to a conference
- championship in 2013, the first for the school since 1971
- In 2014, Keystone went 8-2 and qualified for the Division IV playoffs for the first time in school history
- Lettered all four years and on top of playing tight end also played free safety, defensive end and split end his freshman and sophomore seasons
- Started varsity midway through his freshman season and ended his career with 180 catches for 2,436 yards, 32 receiving touchdowns and two punt returns for a touchdown
- Senior season ended with 55 receptions for 752 yards, 10 receiving touchdowns, one rushing touchdown and one punt return for a TD
- Included in those stats was an impressive performance in the school's first-ever playoff game, making nine catches for 114 yards and one

touchdown, adding 12 tackles and two sacks on defense

- Had 47 catches for 579 yards and six receiving touchdowns as a junior and 59 catches for 924 yards and 14 touchdowns as a sophomore
- On the defensive side, he had 170 career tackles and six interceptions
- Participated in the 2014 Columbus Nike Football Training Camp and won the MVP award for the tight ends and receivers group
- Earned an invitation to Nike's exclusive The Opening 2014
- Was awarded the annual Lorain County Golden Helmet Award, which is presented to the county's top senior football player
- Only the second player in school history to earn the award, with the last coming in 1972
- Was named 2014 All-Ohio second team, and the 2014 All-Northeast Lakes District, All-Lorain County and All-Patriot Athletic Conference first teams
- Named the PAC's Offensive Player of the Year and earned a PAC Scholar-Athlete Award
- All-Ohio special mention his junior season and All-Ohio third team his sophomore season
- A four-year varsity letterman in basketball, helping the team to the conference championship his freshman season and earning several all-county, all-conference and all-district honors
- Honor roll student that was named to the scholarathlete list every season, keeping a 3.5 GPA or higher
- Chose Kentucky over Ole Miss, Illinois, Indiana, Arkansas and Duke

Personal

- Born in Fairview, Ohio
- Son of Mike and Lois Conrad
- Both played basketball at Tiffin University in Ohio
- Currently enrolled in undergraduate studies

Community Cats

Stayed after practice to spend time with the Special Olympics (2015)





뜏

C.J. Says

- His nickname is "Mini Gronk"
- Other than playing in the NFL, his dream job is to be the agent of Rob Gronkowski
- One word to describe him on the field is "aggressive" When he's not playing football, he loves to fish and
- play golf His life's theme song is "All I Do is Win" by DJ Khaled

CONRAD'S CAREER STATISTICS

Year	Pos.	G-GS	Rec.	Yds.	Avg.	TD	Long
2015	TE	12-9	15	149	9.9	1	28

CONRAD'S	2015 G	AME-B	-GAME	
Opponent	Rec.	Yds.	TD	Long
vs. UL Lafayette	0	0	0	0
at South Carolina	0	0	0	0
vs. Florida	0	0	0	0
vs. Missouri	3	55	1	28
vs. Eastern Kentucky	0	0	0	0
vs. Auburn	3	22	0	11
at Mississippi State	6	56	0	22
vs. Tennessee	1	6	0	6
at Georgia	0	0	0	0
at Vanderbilt	1	8	0	8
vs. Charlotte	1	2	0	2
vs. Louisville	0	0	0	0
Totals	15	149	1	28



KASH DANIEL

56

LINEBACKER

6-1 • 241 • Freshman-HS Paintsville, Ky. (Paintsville)

- Graduated a semester early and enrolled at Kentucky in January of 2016
- Did not see action in the spring game due to injury

High School

- U.S. Army All-American, named a team captain for the West squad, and helped the West win the game, 37-9
- Named Kentucky's Mr. Football and Kentucky Gatorade Player of the Year
- Named first-team all-state by the Courier-Journal and the Associated Press
- A 2015 Herald-Leader "Class of the Commonwealth" honoree
- Winner of the Paul Hornung Award, honoring the top player in the state
- A two-way star as a quarterback and linebacker at Paintsville, helping the Tigers compile a 13-1 record and advance to the Class 1A semifinals
- Rushed and passed for 2,245 combined yards (1,319 passing) and a 36 combined touchdowns as a senior (22 rushing TDs)

- Defensively in 2015, he had 158 tackles, four fumble recoveries and four interceptions, returning a pair for touchdowns
- Coached by Joe Chirico
- Rated as a three-star recruit by all major recruiting services
- 247sports says, "Tremendous athleticism, great work ethic. He's certainly elite laterally. The guy can go to Kentucky and be the leading tackler for the Wildcats three years. Just tough as nails, knows the game, is extremely talented and has a good upside. When you're trying to play football in the SEC, you can never have too many guys like this."
- Also lettered in baseball and basketball at Paintsville
- Picked UK over Michigan, Louisville, Marshall, Ohio, Purdue, South Carolina and Illinois

Personal

- Born in Pikeville, Ky.
- Son of Scott Daniel and Lela Layne
- Father played football at East Tennessee State
- Currently enrolled in undergraduate studies

Kash Says

- His favorite meal is grilled chicken with brown rice He chose to play at Kentucky because he wanted
- to play for Coach Stoops and play in the SEC Other than playing in the NFL, his dream job is to
- be a WWE superstar or become a U.S. Marshal
- When he's not playing football he loves to bass fish His favorite song is "For Whom the Bell Tolls" by
- Metallica



2015 - Freshman

- Played in three games, finishing with one tackle vs. Charlotte
- Graduated a semester early and enrolled at Kentucky in January of 2015

High School

- Defensive end prospect only began playing football in high school
- Battled injuries in high school that limited his stats but still posted 65 tackles and 19 sacks in 2014
- Had 13 sacks and one interception in limited time in 2013
- A three-star recruit by all four major recruiting databases
- Scout ranked him the fourth-best defensive end prospect in the state of North Carolina, while Rivals, 247Sports.com and ESPN all ranked him a top-25 player in the state of North Carolina
- Versatile athlete played defensive end, linebacker, tight end and fullback in high school

- Two-year letterman who helped his team break the school's single-season sack record in 2014
- conference and advance to the quarterfinals of the state playoffs
- Best career game came against Heritage High School when he had 12 solo tackles, including five tackles for loss and two sacks
- Coached by Clarence Inscore
- All-around athlete also lettered two years in basketball at center/power forward
- Honor-roll student
- Was very active outside of athletics, working with an outreach club in high school that spent time over at a local middle school tutoring
- · Chose Kentucky over Louisville, NC State, Virginia and Alabama

Personal

- Born in Coral Springs, Fla.
- Name is pronounced "ken-JAIR-ah" (jair like hair with a "j" sound)
- Name is combination of his mom and dad's name
- Son of Gerald and Kenyatta Daniel
- Major is kinesiology

Community Cats

Stayed after practice to spend time with the Special Olympics (2015)

Kengera Says

- His nickname is "K.G."
- He chose Kentucky because he saw the opportunity to reach his goals on and off the field
- Other than playing in the NFL, his dream job is to be a coach or exercise scientist
- His favorite thing about football is the feeling that comes with making a big play
- Most people don't know he was in the chorus in high school

DANIEL'S CAREER STATISTICS

Year	Pos.	G-GS	Tackles	IntYds.	PBU	FR	FC
2015	DE/LB	3-0	1	0-0	0	0	0





TYMERE

DUBOSE

DEFENSIVE TACKLE

6-5 • 320 • Sophomore-1L Youngstown, Ohio (Youngstown Christian)

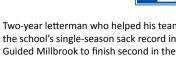
2015 - r-Freshman

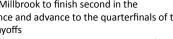
 Played in four games with one tackle at Mississippi State

KENTUCKY

2014 - Freshman

Redshirt season





20 **KENGERA** DANIEL **DEFENSIVE END** 6-5 • 260 • Sophomore-1L Raleigh, N.C. (Millbrook)

63

2016 WILDCATS



High School

- A three-star recruit by Rivals, Scout, 247sports.com and ESPN
- Ranked as the 40th-best player in the state of Ohio and 33rd-best strongside defensive end in the nation by Rivals
- Considered the 46th-best defensive end in nation by Scout
- Big, physical player that played on the defensive line and at tight end in high school
- Second-team Division VII All-Ohio in 2013 by The Associated Press
- Coached by Brian Marrow
- Also was a star basketball player in high school
- Picked Kentucky after offers from Michigan State and West Virginia

Personal

- Born in Youngstown, Ohio
- Name is pronounced "du-BOSE"
- Son of Kambria Brown
- Major is family sciences

Community Cats

- A frequent volunteer as a bell ringer for the Salvation Army (2014)
- Assisted with God's Pantry (2014)
- Stayed after practice to spend time with the Special Olympics (2015)

Tymere Says

- His favorite meal is tacos
- One word to describe him on the field is "relentless"
- His favorite movie is Scarface
- He couldn't live without his family
- Other than playing in the NFL, his dream job is to play in the NBA

DUBOSE'S CAREER STATISTICS

Year	Pos.	G-GS	Tackles	IntYds.	PBU	FR	FC
2015	DT	4-0	1	0-0	0	0	0
					_		

27

MIKE

EDWARDS

SAFETY



6-0 • 200 • Sophomore-1L Cincinnati, Ohio (Winton Woods)

• SEC Freshman of the Week (11/23)

<u> 2015 - r-Freshm</u>an

64

- Had a strong finish to his redshirt freshman campaign, playing in all 12 games and starting the final five of the year
- Had 39 tackles, including two tackles for a loss
- Added an interception, broke up two passes and forced a fumble
- Had at least three tackles in his final six games, including seven tackles at Mississippi State and six at Georgia and Vanderbilt

KENTUCKY.

뜏



Mike Edwards

- Forced a fumble at Vandy and picked off his first career pass vs. Charlotte
- Had a strong eight-tackle game vs. Tennessee, including his first career tackle for a loss
- After his 20-yard interception return for a TD vs. Charlotte, was named SEC Freshman of the Week

2014 - Freshman

Redshirt season

High School

- A four-star prospect by Rivals and Scout, three-star prospect by 247Sports.com and ESPN
- Ranked as the 14th-best prospect in the state of Ohio and 25th-best safety in the nation by Rivals and Scout ranked him the 29th best cornerback in the nation and 256th-best prospect in the country
- Great senior season with seven interceptions, two fumble recoveries and 46 tackles to go along with 13.7 yards per punt return including three for touchdowns
- Had two interceptions in his team's first-round playoff game in 2013, helping the squad advance to the second round
- Named first-team Division II All-Ohio as a defensive back
- Had 92 tackles his junior year with five interceptions, including three returned for touchdowns and two fumbles forced
- Returned nine kickoffs junior year for 248 yards and one touchdown
- Was named special-mention all-state his junior year
- Coached by Andre Parker
- Four-sport athlete in high school
- Also a guard on the basketball team and a shortstop in baseball
- In track and field he was on the 4x100- and 4x400meter relays and competed in the high jump
- Chose UK over Louisville, Missouri, West Virginia, Wisconsin, Nebraska and Vanderbilt

Personal

- Born in Cincinnati
- Son of Terri and Mike Edwards Jr.
- A cousin, Marcus Evans, played football at Youngstown State and Tennessee
- Major is family sciences

Community Cats

• Stayed after practice to spend time with the Special Olympics (2015)

Mike Says

- His nickname is "The Badger"
- His favorite meal is his mom's fried chicken with macaroni and cheese and sweet potatoes
- Other than playing in the NFL, his dream job is to be a physical therapist
- One word to describe him on the field is "aggressive"
- If he was stranded on an island with a teammate he would choose Courtney Love because he is strong and a great leader

ED	EDWARDS' CAREER STATISTICS										
Year	Pos.	G-GS	Tackles	IntYds.	PBU	FR	FC	PBU			
2015	S	12-5	39	1-20	2	0	1	1			

EDWARDS' 2015 GAME-BY-GAME											
Opponent	Tackles	Sacks	TFL-Y	FC	PBU	Int.					
vs. UL Lafayette	1	0-0	0-0	0	0	0					
at South Carolina	0	0-0	0-0	0	0	0					
vs. Florida	0	0-0	0-0	0	0	0					
vs. Missouri	0	0-0	0-0	0	0	0					
vs. Eastern Kentucky	1	0-0	0-0	0	0	0					
vs. Auburn	1	0-0	0-0	0	0	0					
at Mississippi State	7	0-0	0-0	0	1	0					
vs. Tennessee	8	0-0	1-3	0	0	0					
at Georgia	6	0-0	0-0	0	0	0					
at Vanderbilt	6	0-0	0-0	1	1	0					
vs. Charlotte	3	0-0	1-1	0	0	1					
vs. Louisville	6	0-0	0-0	0	0	0					
Totals	39	0-0	2-4	1	2	1					



69

MATT

ELAM

NOSEGUARD

6-7 • 360 • Junior-2L Elizabethtown, Ky. (John Hardin)

2015 - Sophomore

- Played in all 12 games and made four starts
 - Finished with 23 tackles, including half a tackle for a loss
- Had six tackles vs. Auburn and UL Lafayette

2014 - Freshman

- Played in all 12 games
- Totaled 10 tackles

- Top performance came in the win over ULM
- Had a season-high three stops vs. the Warhawks and also deflected a pass which landed in the hands of Josh Forrest, who returned the interception 29 yards for the go-ahead touchdown

High School

- A five-star recruit by 247Sports.com and four-star prospect by Scout and ESPN
- Rivals ranked him the No. 2 prospect in Kentucky
 247Sports.com ranked him the No. 13 defensive tackle in the nation and No. 164 prospect in the
- nationScout rated him the 11th-best defensive tackle prospect in the nation
- Named a MaxPreps 2013 Medium Schools All-American
- Named second-team All-USA by USA Today
- Won the Paul Hornung Award as the Kentucky Player of the Year as a senior, totaling 85 tackles and four quarterback sacks
- First-team all-state by The Associated Press and the Louisville Courier-Journal
- Selected to the "Class of the Commonwealth" team by the *Lexington Herald-Leader*
- Played in the U.S. Army All-American Bowl
- Had 65 tackles as a sophomore with 19 tackles for loss, four sacks and three fumbles forced
- Helped lead his high school to the semifinals of the 5A state playoffs his sophomore, junior and senior seasons
- Was named first-team all-state by the Associated Press as a sophomore
- Four-year letterman who played every position in the offensive and defensive lines at some point during his career
- Coached by Chad Lewis
- Picked Kentucky over Alabama and Notre Dame, also considered Indiana, Louisville, Ohio State and Tennessee



Personal

- Born in Elizabethtown, Ky.
- Son of Mamie Reed
- Major is communications
 Community Cats
- Stayed after practice to spend time with the Special Olympics (2015)

Matt Says

- His nickname is "Big Daddy"
- His sports heroes are LeBron James and Peyton Manning because they are the best in their respective sports
- When he's not playing football he likes to hang with his friends or go fishing
- His favorite part of game day is walking out of the tunnel before kickoff
- If could trade places with someone for a day he would choose Floyd Mayweather

ELAM'S CAREER STATISTICS

Year	Pos.	G-GS	Tackles	Sacks-Yds.	TFL-Yds.	FC	FR	PBU
2014	DT	12-0	10	0-0	0-0	0	0	2
2015	DT	12-4	23	0-0	2-4	1	0	3
Totals		24-4	33	0-0	2-4	1	0	5

ELAM'S 2015 GAME-BY-GAME

Opponent	Tkls.	TFL-Y	Sacks-Y	FC	FR	Int.	QBH
vs. UL Lafayette	6	0-0	0-0	0	0	0	0
at South Carolina	0	0-0	0-0	0	0	0	0
vs. Florida	0	0-0	0-0	0	0	0	0
vs. Missouri	0	0-0	0-0	0	0	0	0
vs. Eastern Kentucky	2	0-0	0-0	0	0	0	0
vs. Auburn	6	0-0	0-0	0	0	0	0
at Mississippi State	1	0-0	0-0	0	0	0	0
vs. Tennessee	2	0-0	0-0	0	0	0	0
at Georgia	3	0-0	0-0	0	0	0	0
at Vanderbilt	1	0-0	0-0	0	0	0	0
vs. Charlotte	2	0.5-1	0-0	0	0	0	0
vs. Louisville	0	0-0	0-0	0	0	0	0
Totals	23	0.5-1	0-0	0	0	0	0

ELAM'S 2014 GAME-BY-GAME

Opponent	Tkls.	TFL-Y	Sacks-Y	FC	FR	Int.	QBH
vs. UT-Martin	2	0-0	0-0	0	0	0	0
vs. Ohio	0	0-0	0-0	0	0	0	0
at Florida	0	0-0	0-0	0	0	0	0
vs. Vanderbilt	0	0-0	0-0	0	0	0	0
vs. South Carolina	1	0-0	0-0	0	0	0	0
vs. ULM	3	0-0	0-0	0	0	0	0
at LSU	0	0-0	0-0	0	0	0	0
vs. Mississippi State	0	0-0	0-0	0	0	0	0
at Missouri	1	0-0	0-0	0	0	0	0
vs. Georgia	1	0-0	0-0	0	0	0	0
at Tennessee	2	0-0	0-0	0	0	0	0
at Louisville	0	0-0	0-0	0	0	0	0
Totals	10	0-0	0-0	0	0	0	0





TANNER FINK

TIGHT END/FULLBACK

6-2 • 251 • Senior-SQ Louisville, Ky. (North Oldham)

• SEC Academic Honor Roll (2015)

2015 - Junior

 Played in two games as a reserve fullback and tight end

2014 - Sophomore

- Member of the scout team
- Two-time winner of Scout Team Player of the Week

High School

- Lettered two seasons and started one for Coach Billy Martin at tight end and middle linebacker
- Named all-district as a tight end during his senior season
- Also a member of North Oldham's lacrosse team

Personal


- Born in Meridian, Miss.
- Son of Brian and Kim Fink
- · Brian played football at James Madison University
- Major is political science

Community Cats

 Stayed after practice to spend time with the Special Olympics (2015)

Tanner Says

- His nickname is "Fink"
- He chose Kentucky because he wanted to help build UK into a powerhouse football school
- Other than playing in the NFL, his dream job is to be an airline pilot
- One word to describe him on the field is "tough"
- Most people don't know he can fly planes





FIRIOS

LINEBACKER

6-2 • 242 • Sophomore-SQ Longwood, Fla. (Lyman)

2015 - r-Freshman

 Played in three games before suffering a seasonending injury, collecting one tackle

KENTUCKY

Matt Elam



2014 - Freshman

· Redshirt season

High School

- Four-star recruit by ESPN and three-star prospect by Rivals, Scout and 247Sports.com
- ESPN ranked him the 19th-best linebacker in the nation
- Ranked No. 7 in the Orlando Sentinel's 2014 Central Florida Super60
- Named First-Team Class 8A Preseason All-State by FloridaHighSchoolFootball.com
- Had 40 tackles his sophomore season with nine tackles for loss, one sack and two fumbles forced
- Coached by Jeff Gierke
- Had many offers but eventually chose Kentucky over Louisville, Wisconsin and Arizona

Personal

- Born in Redwood City, Calif.
- Name is pronounced "NEE-ko FEER-ee-ose"
- Son of Ted and Diane Firios
- Plans a major in integrated strategic communication

Community Cats

Stayed after practice to spend time with the Special Olympics and spoke to a youth group in Carroll County, Ky. (2015)

Nico Says

- His name, Nico, means victory of the people in Greek
- When he's not playing football he enjoys playing with his German Shepherd, Myla, and cooking
- His favorite part of game day is the first defensive series
- His favorite thing about football is the brotherhood he has with his teammates

FIRIOS' CAREER STATISTICS

G-GS Tackles Int.-Yds Year Pos, PBU FR 2015 LB 3-0 1 0-0 0



SPENCER FOY

FC

0

LINEBACKER

6-4 • 226 • Sophomore-TR Louisville, Ky. (St. Xavier/Louisville)

2015 - Sophomore

- Joined the team in the fall of 2015
- Sat out due to NCAA transfer rules

2014 - Freshman at Louisville

Appeared in three games for the Cardinals, playing mostly on special teams

KENTUCKY

Saw game action against Murray State, Florida International and NC State

High School

- Three-year letter winner and two-year starter for Coach Will Wolford at St. Xavier
- Senior year stats featured 120 tackles with two interceptions and two forced fumbles
- Named All-State honorable mention by The Associated Press and was an Academic All-State selection three straight seasons
- Earned an invitation to the 2013 Best of the **Bluegrass Bowl**
- Also lettered one year in lacrosse
- Rejoins high school teammate Charles Walker at UK Chose Kentucky over Louisville, Western Kentucky and Army

Personal

- Born in Louisville, Ky.
- Son of Keenan and Kimberly Foy
- Brother, Trevor, was a three-year starter as an offensive tackle at Purdue from 2009-13
- Plans a major in business management with a minor in economics

Community Cats

· Stayed after practice to spend time with the Special Olympics (2015)

Spencer Says

- His nickname is "Spane"
- He chose Kentucky because he wanted to make his home state proud
- Other than playing in the NFL, his dream job is to be an astronaut
- Most people don't know he was a leap-year baby

Tucson, Ariz. (Salpointe Catholic/

Youngstown State)

As a transfer student, was not eligible to play in

A first-team Division II All-Arizona selection as a

Was named to the Section II, Division II squad by

Named first-team all-conference and first-team

games but did practice with the team

2013 - Freshman at Youngstown State

the Arizona Football Coaches Association

DYLAN

GREENBERG

RIGHT GUARD

· When not playing football he enjoys lacrosse



2015 - Sophomore

2014 - r-Freshman

Redshirt season

senior by azcentral.com

Team captain as a senior

High School

all-region

뜏

· Practiced with the team

Lancers posted a 12-2 record and won the regional championship in 2012

- The 12 wins tied the school mark
- The offense set a school record with 546 points scored
- · As a junior was a second-team all-league and allregion pick
- Three-year letterman
- Coach was Dennis Bene
- Honor-roll student

Personal

- Born in Tucson, Ariz.
- Son of Dean Greenberg and Mel Greenberg
- Dean played lacrosse and football at Washington and Lee University
- Major is finance

Community Cats

Stayed after practice to spend time with the Special Olympics and visited patients at Shriners Hospital for Children (2015)

Dylan Says

- His nickname is "Greeny"
- He chose to Kentucky for the opportunity to get a good education and play football
- One word to describe him on the field is "tough" When not playing football he enjoys golfing and fishing
- Other than playing in the NFL, his dream job is to be a financial advisor



6-3 • 195 • Freshman-RS Washington, D.C. (Gonzaga)

2015 - Freshman

Redshirt season

High School

- A three-star wide receiver prospect with great size, also played strong safety
- Scout ranked him the top wide receiver in the Washington, D.C. area and the No. 7 overall player in the area
- Rivals ranked him the fourth-best player in the D.C. area and the 51st-best wide receiver in the nation
- Led high school in receiving each of his final three seasons
- Had 50 receptions his senior year for 754 yards and nine touchdowns
- Named All-Washington Catholic Athletic Conference second team as a senior
- A 2015 U.S. Army All-American Bowl nominee • Was named the team's Outstanding Offense
- Player of the Week in a 49-21 victory over Bishop O'Connell



- Had 30 catches for 487 yards and four touchdowns his junior season and 31 catches for 437 yards and four touchdowns his sophomore season
- Earned second-team All-WCAC honors as a junior and third-team honors as a sophomore
- Four-year letterman, three-year starter
- Coached by Aaron Brady
- Three-year letterman in basketball, helping lead his team to a conference championship
- Picked Kentucky over Michigan State, Virginia Tech, lowa, Maryland, Pittsburgh and others

Personal

- Born in Washington, D.C.
- Son of Kim and Ronald Greenwood
- Currently enrolled in undergraduate studies

Community Cats

• Stayed after practice to spend time with the Special Olympics (2015)

Jabari Says

- His nickname is "Bari"
- One word to describe him on the field is "active"
- When he's not playing football he enjoys drawing
- His sports hero is Sean Taylor because of his work ethic and love of football
- His favorite movie is Blood Diamond



J.D. HARMON

CORNERBACK

6-2 • 200 • Senior-3L Paducah, Ky. (Tilghman)

2015 - Junior

- Led the team with three interceptions, playing in all 12 games as a reserve defensive back and special teams fixture
- Collected 28 tackles, broke up two passes and had a QB hurry, also forcing a fumble
- Returned four kickoffs for 128 yards, a teamleading 32-yard average, including a 60-yarder

2014 - r-Sophomore

- Played in all 12 games
- Made 29 tackles, including two for loss in the win over UT Martin
- Caused fumbles in the wins over UT Martin and Vanderbilt
- Credited with three quarterback hurries on the cornerback blitz

2013 - Sophomore

Redshirt season

2012 - Freshman

- Played in all 12 games, starting the final three
- Led the team in interceptions with two, both pickoffs coming at Missouri
- Tied for second on the team in pass breakups with four, two of which came in the win over Kent State

• Totaled 24 tackles with his season high of seven coming at Missouri

High School

- All-around athlete at Tilghman High School, where he started on the football, basketball and track and field teams
- Played wide receiver and safety in high school
- Incredible senior season with 11 interceptions and 32 touchdowns, making highlights on both sides of the field
- Had seven interceptions his junior season and three his sophomore season
- Helped lead his team to the Class AAA state championship his sophomore season
- Was a four-year letter winner and starter in high school
- Coached by Randy Wyatt, who played for Kentucky in the mid-1990s
- Won the state championship in the long jump and triple jump in both his junior and senior years
- Helped his high school track team to the overall state championship his senior season
- Played basketball for four years

Personal

- Born in Paducah, Ky.
- Son of Johnny Harmon and Valerie George
- Has 17 siblings
- Came to UK as a walk-on, won a spot on the team as a true freshman, and eventually earned a starting role by the end of the season
- Has played in 36 games, including three starts
- Major is communications

Community Cats

- Helped with Big Blue U Move-in (2012)
- Helped pack food for God's Pantry program (2014)
- Stayed after practice to spend time with the Special Olympics (2015)

J.D. Says

- His nickname is "Prince"
- Other than playing in the NFL, his dream job is to be an actor

because it is a key part of getting the team excited and ready for the game
Most people don't know he loves to make music

· His favorite part of game day is the Cat Walk

• If he could trade places with someone for one day he would chose Drake

НА	HARMON'S CAREER STATISTICS									
Year	Pos.	G-GS	Tackles	IntYds.	PBU	FR	FC	PBU		
2012	СВ	12-3	24	2-8	4	0	0	1		
2014	СВ	12-0	29	0-0	0	1	2	1		
2015	СВ	12-0	28	3-25	2	0	1	1		
Totals		36-3	81	5-33	6	1	3	1		

HARMON'S 2015 GAME-BY-GAME									
Opponent	Tackles	Sacks	TFL-Y	FC	PBU	Int.			
vs. UL Lafayette	6	0-0	0-0	1	0	1			
at South Carolina	2	0-0	0-0	0	0	0			
vs. Florida	2	0-0	0-0	0	0	1			
vs. Missouri	1	0-0	0-0	0	0	0			
vs. Eastern Kentucky	3	0-0	0-0	0	1	0			
vs. Auburn	2	0-0	0-0	0	1	0			
at Mississippi State	1	0-0	0-0	0	0	0			
vs. Tennessee	1	0-0	0-0	0	0	0			
at Georgia	3	0-0	0-0	0	0	0			
at Vanderbilt	1	0-0	0-0	0	0	0			
vs. Charlotte	4	0-0	0-0	0	0	0			
vs. Louisville	2	0-0	0-0	0	0	1			
Totals	28	0-0	0-0	1	2	3			

HARMON'S 2014 GAME-BY-GAME								
Opponent	Tackles	Sacks	TFL-Y	FC	PBU	Int.		
vs. UT-Martin	6	0-0	2-4	1	0	0		
vs. Ohio	0	0-0	0-0	0	0	0		
at Florida	6	0-0	0-0	0	0	0		
vs. Vanderbilt	5	0-0	0-0	1	0	0		
vs. S. Carolina	1	0-0	0-0	0	0	0		
vs. ULM	4	0-0	0-0	0	0	0		



J.D. Harmon



HARMON'S 2014 GAME-BY-GAME

Totals	29	0-0	2-4	2	0	0
at Louisville	0	0-0	0-0	0	0	0
at Tennessee	1	0-0	0-0	0	0	0
vs. Georgia	1	0-0	0-0	0	0	0
at Missouri	1	0-0	0-0	0	0	0
vs. Mississippi State	2	0-0	0-0	0	0	0
at LSU	2	0-0	0-0	0	0	0
at I CI I	2	0.0	0.0	0		0

HARMON'S 2012 GAME-BY-GAME

Opponent	Tackles	Sacks	TFL-Y	FC	PBU	Int.
at Louisville	0	0-0	0-0	0	0	0
vs. Kent State	2	0-0	0-0	0	2	0
vs. Western Ky.	0	0-0	0-0	0	0	0
at Florida	2	0-0	0-0	0	0	0
vs. South Carolina	0	0-0	0-0	0	0	0
vs. Miss. State	1	0-0	0-0	0	0	0
at Arkansas	1	0-0	0-0	0	0	0
vs. Georgia	0	0-0	0-0	0	0	0
at Missouri	7	0-0	0-0	0	0	2
vs. Vanderbilt	4	0-0	0-0	0	1	0
vs. Samford	6	0-0	0-0	0	0	0
at Tennessee	1	0-0	0-0	0	1	0
Totals	24	0-0	0-0	0	4	2



GREG HART

85

TIGHT END

6-5 • 245 • Junior-TR Dayton, Ohio (Archishop Alter/ Nebraska)

SEC Academic Honor Roll (2015)

2015 - Sophomore

Sat out the season after transferring from Nebraska

2014 - r-Freshman at Nebraska

Played in nine games, mostly on special teams

2013 - Freshman at Nebraska

- Redshirt season
- Named to Tom Osborne Citizenship Team in 2014 and Nebraska Scholar-Athlete Honor Roll in the fall of 2013 and spring of 2014
- Active in the community, volunteered his time with Big Brothers/Big Sisters, Uplifting Athletes, Husker Heroes, Husker Hotline and several local hospitals, elementary school and community rec centers

High School

Was a standout two-way player at Archbishop Alter High School in Dayton

KENTUCKY

- Behind his efforts, Archbishop Alter posted an 8-2-1 record in 2012 and reached the first round of the state playoffs
- Ended his senior season with better than 30 receptions for approximately 300 yards and three touchdowns
- All-around athlete who also played defensive end and had better than 60 tackles, including a leagueleading 10 sacks and an interception
- Earned conference defensive lineman of the year honors and was a Division III All-Ohio choice ... Impressive junior season, helping the team to a 10-1 record
- Alter ended regular season with a perfect record in 2011 before losing in the first round of the state playoffs
- · Coached by Ed Domsitz
- Coming out of high school, he was regarded as one of the top 30 tight end prospects in the country and one of the top 40 overall prospects in the state of Ohio

Personal

- Born in Kettering, Ohio
- Son of Thomas and Linda Hart
- Major is marketing

Community Cats

- Stayed after practice to spend time with the Special Olympics and volunteered for Read Across America Day at Fayette Mall (2015)
- Participated in a unique opportunity in May, with a one-week service/educational trip to Ethiopia (2016)

Greg Says

- He chose Kentucky because he had the opportunity to excel in the SEC and be close to his family
- One word to describe him on the field is "driven" When he's not playing football he enjoys playing guitar, golfing and listening to music
- Other than playing in the NFL, his dream job is to be a professional golfer
- His favorite movie is *Goodfellas*



NICK HAYNES

OFFENSIVE GUARD

6-3 • 316 • Junior-2L Niceville, Fla. (Niceville)

• SEC Academic Honor Roll (2015)

2015 - Sophomore

· Played in 11 games with nine starts, showing a versatility to play at either guard position

2014 - r-Freshman

ŦŁ

Played in all 12 games Got his first collegiate start in the win over Vanderbilt



Nick Haynes

2013 - Freshman

Redshirt season

High School

- Second-team all-state by The Associated Press
- Ranked as the nation's No. 40 guard by Rivals
- Only began playing football a junior
- Extremely versatile player who had experience as a tackle, tight end, fullback and defensive lineman in high school
- Excels as a run blocker as he compiled an impressive tally of pancake blocks in high school
- Relies on great footwork as he also lettered in basketball as a prepster
- Attended Niceville (Fla.) High School, helping team to a winning record both seasons he played
- Coach by John Hicks
- Four-year letterman in basketball who was a twoyear all-county honoree
- Competed in the shot put for the track and field team
- Participated for the school weightlifting team and advanced to the state meet
- · Named the District Athlete of the Year, covering all sports

Personal

- Born in Peoria, Ill.
- Son of Stephen and DeDe Haynes
- Double major in economics and management

Community Cats

- Participated in Walk a Child to School Day (2014)
- Stayed after practice to spend time with the Special Olympics (2015)

68

Nick Says

- One word to describe him on the field is "physical"
- Other than playing in the NFL, his dream job is to work as a financial advisor or ambassador of a firm overseas
- His favorite meal is waffles
- His advice to young players it to make the weight room part of your life
- Most people don't know that he's a really good bowler and has bowled five 300 games



GUNNAR

QUARTERBACK

HOAK

6-4 • 200 • Freshman-HS Dublin, Ohio (Dublin Coffman)

- Graduated a semester early and enrolled at Kentucky in January of 2016
- Connected on 4-of-5 passes in the Blue/White Spring Game for 57 yards and one score

High School

- Tabbed by ESPN as a four-star prospect, ranking No. 14 among quarterbacks nationally and No. 12 among prospects in Ohio
- All-Central District Division I special mention in 2015
- Ranked by Rivals and 247sports as a three-star prospect, as the No. 37 pro-style quarterback in the nation and as the 36th best prospect in Ohio
- Had 1,798 yards through the air and 14 touchdowns with only six interceptions during his senior season
- Was named Central District Player of the Year as a junior
- Threw for 2,584 yards with 30 touchdowns and just three interceptions as a junior, leading the Shamrocks to an 11-1 record
- Coached by Mark Crabtree at Dublin Coffman, which has produced seven Division I QBs since 2003
- Crabtree says, "He's very intelligent about the game of football. He's got a very good arm, has a lot of nice touch and can throw all the various throws. The exciting thing is he's only going to get better, too."
- Choose UK over Bowling Green, Buffalo, Cincinnati, Kent State, Syracuse and Toledo

Personal

- Born in Columbus, Ohio
- Son of Frank and Holly Hoak
- Dad, Frank, uncle Fred Pagac and cousin, Fred Pagac Jr., played football at Ohio State
- Fred Pagac Sr., is currently the linebackers coach for the Denver Broncos
- Currently enrolled in undergraduate studies

<u>Gunnar Says</u>

- One word to describe him on the field is "poised"
- His sports hero is Peyton Manning because he's
- the greatest quarterback of all timeMost people don't know Gunnar is his real name

- Other than playing football he also enjoys playing basketball and golfing
- His favorite meal is pizza



• Graduated a semester early and enrolled at Kentucky in January of 2016

High School

A three-star prospect by all four major recruiting services

(Worthington Kilbourne)

- A three-year starter who totaled 28 catches for 421 yards and a touchdown as a senior for Worthington Kilbourne
- Had five catches for 141 yards and a TD in a weekfour win
- All-Central District Division II special mention as a senior, helping lead his team to an 11-2 overall record
- Coached by Vince Trombetti
- Three-star prospect by 247sports, which ranks him as the 39th best tight end in the nation and the 31st best prospect in Ohio
- Ranked by Rivals as a three-star prospect and the 37th best player in the state
- A three-star prospect by ESPN, ranking No. 20 among tight ends and 22nd in the state of Ohio
- Tabbed by Scout as the 29th best tight end and the fifth-best tight end in Ohio
- Scout says, "He has the ability to run by people, or go up and over defensive backs to get the football at its highest point. He should eventually be a first-down machine, and of course an excellent red zone target."
- Chose UK over Indiana, Louisville, Virginia Tech, Cincinnati, Duke and Ohio

Personal

- Born in Columbus, Ohio
- Son of Ray and Sharmin Holtzclaw
- Currently enrolled in undergraduate studies

Dakota Says

- His nickname is "Dak"
 One word to describe him on the field is "relentless"
- His life's theme song is "Eye of the Tiger" by Survivor
- If he could trade places with somebody for one day he would chose Bill Gates
- His favorite part of game day is right before the game when you walk on the field for the first time





MIKEL HORTON

RUNNING BACK

6-1 • 230 • Junior-2L West Chester, Ohio (Lakota West)

2015 - Sophomore

- Played in all 12 games with two starts, serving as a key member of UK's running back rotation that combined for 1,855 rushing yards
- Ranked third on the team with 318 rushing yards on 82 carries, totaling three touchdowns and a 3.9 yards per carry average
- Was a weapon out of the backfield, catching 10 passes for 140 yards
- With the game tied at 33, he thundered 12 yards for the game-winning touchdown vs. Louisiana Lafayette
- Had a strong performance vs. Tennessee, rushing 14 times for 109 yards, also collecting 19 yards receiving
- In a win over EKU, had nine carries while also collecting 51 yards on four catches
- After injuries to Boom Williams and Jojo Kemp vs. Louisville, rushed 13 times for 44 yards with two catches for 46 yards

2014 - Freshman

- Played in all 12 games as a reserve
- Rushed for 306 yards and averaged 5.2 yards per carry
- Ran for 45 yards and two touchdowns in his first collegiate game, UK's win over UT Martin
- Carried 10 times for a season-high 62 yards, including a season-long 27-yard run, at Missouri
- Graduated from high school a semester early and enrolled at Kentucky in January, 2014

High School

- A four-star prospect by Rivals, who also ranks him as the No. 3 prospect in Ohio and No. 12 running back in the nation
- Four-year letterman and three-year starter at Lakota West HS in West Chester, Ohio
- Rushed for 178 times for 1,203 yards, an average of 6.8 yards per carry, and 13 touchdowns as a senior
- The team's leading receiver with 19 catches for 249 yards and two TDs
- Helped lead his team to a championship of the Greater Miami Conference
- First-team all-conference as a junior and senior
- First-team All-Southwest Ohio as a senior
- Played in the Semper Fidelis All-American game in Carson, Calif., in Jan. 2014 and caught a 13-yard touchdown pass
- Rejoined former teammates George Asafo-Adjei, Kyle Meadows and 2016 signee Kayaune Ross at UK

KENTUCKY

• Lakota West also produced former UK fullback John Conner



Mikel Horton

- Coached at LWHS by Larry Cox
- Competed in the 4x100-meter relay, 200-meter dash and 110-meter hurdles
- Member of the school's leadership program board
- Selected UK with final consideration to Florida State, Louisville, Michigan State and Vanderbilt

Personal

- Name is pronounced "my-KELL"
- Born in Cincinnati
- Son of Donty Horton and Mimi Horton
- Donty played college baseball in New Mexico
 An uncle, Rodney Heath, played football at the University of Minnesota and in the NFL for Atlanta and Cincinnati
- Major is community and leadership development

Community Cats

- Volunteered at Dixie Elementary Field Day (2016)
- Stayed after practice to spend time with the Special Olympics (2015)
- Spoke to a youth group in Carroll County, Ky. (2015)

Mikel Says

70

- His nickname is "Peezy"
- He wears No. 4 because his grandfather wore it
- If could witness any event, past, present or future it would be when UK beat No. 1 LSU
- He was named after Michael, an angel in the Bible

HORTON'S CAREER STATISTICS

Year	Pos.	Att.	Yds.	Avg.	TD	LG	Rec.	Yds.	Avg.	TD	LG
2014	RB	59	306	5.2	2	27	2	-6	-3.0	0	-2
2015	RB	82	318	3.9	3	21	10	140	14.0	0	28
Totals		141	624	4.4	5	27	12	134	11.2	0	28

HORTON'S 2015 GAME-BY-GAME								
Opponent	Att.	Yds.	TD	Long				
vs. UL Lafayette	6	28	1	12				
at South Carolina	2	20	1	12				
vs. Florida	9	21	0	5				
vs. Missouri	6	11	0	6				
vs. Eastern Kentucky	9	13	0	7				

vs. Auburn	5	10	1	5
at Mississippi State	1	2	0	2
vs. Tennessee	14	109	0	21
at Georgia	9	35	0	18
at Vanderbilt	4	5	0	3
vs. Charlotte	4	20	0	15
vs. Louisville	13	44	0	21
Totals	82	318	3	21

HORTON'S 2014 GAME-BY-GAME

Opponent	Att.	Yds.	TD	Long
vs. UT-Martin	7	45	2	18
vs. Ohio	10	45	0	22
at Florida	0	0	0	0
vs. Vanderbilt	6	31	0	9
vs. South Carolina	8	44	0	22
vs. ULM	2	7	0	4
at LSU	5	29	0	20
vs. Mississippi State	1	0	0	0
at Missouri	10	62	0	27
vs. Georgia	6	22	0	6
at Tennessee	2	18	0	18
at Louisville	2	3	0	2
Totals	59	306	2	27



Manchester, Ky. (Clay County)

SEC Academic Honor Roll (2015)

2015 - Sophomore

 Played in four games as a reserve defensive tackle and as a reserve fullback in short-yardage situations

2014 - r-Freshman

• Played in one game, the win over UT Martin

2013 - Freshman

Redshirt season

High School

- Was Kentucky's first verbal commitment of the 2013 signing class
- One of the nation's top-50 defensive tackles by Rivals and 247Sports.com
- First-team all-state as a senior as chosen by The Associated Press
- Comes to Lexington from Clay County High School, where he played for head coach Evan Napier
- Played defensive tackle and offensive guard in high school
- Helped Clay County finish 8-4 his sophomore season en route to an appearance in the Class AAAAA state playoffs
- Helped lead Kentucky all-stars to a 29-27 win over Tennessee in the National Guard Border Bowl
- Played for the USA national team in the International Bowl on Feb. 5 in Austin, Tex.
- Also attended the USA national team summer camp in the summer between his junior and senior years
- Named All-SEKC by MaxPreps.com
- Also chosen first team on the All-Mountain squad

Personal

- Born in Lexington
- Son of Patricia and Mackey Hyde
- Major is social work, hopes to eventually work with children

Community Cats

- Visitor at a local nursing home (2015)
- Stayed after practice to spend time with the Special Olympics (2015)
- Volunteered for Read Across America Day at Fayette Mall (2016) and read books to children at Woodford County Library for their summer reading program (2015)
- Visited to a leukemia patient at UK Children's Hospital (2015) and a volunteer at Jessamine County Youth Football Camp (2015)

Jacob Says

- His nickname is "Big Hyde"
- He chose Kentucky because this is home
- He wears No. 36 so he can play both sides of the ballHis non-sports talents are wiggling his ears and
- cartwheelsHis sports hero is Michael Oher because they have similar life stories





52 DRAKE

6-2 • 302 • Freshman-HS Versailles, Ky. (Woodford County)

High School

- Graduated a semester early and enrolled at Kentucky in January of 2016
- U.S. Army All-American, named a team captain for the West squad
- Helped the West win the game, 37-9
- Two-time first-team all-state selection by the *Courier-Journal* and the Associated Press
- A 2015 Herald-Leader "Class of Commonwealth" honoree
- A four-star prospect by all four major recruiting services who is tabbed by Scout as the nation's top center recruit
- Invited to Nike's The Opening the most prestigious football recruiting camp of the 2015 summer – and the Rivals 100 Five-Star Challenge
- The nation's second-best center, according to 247sports, which also ranks him as the second-best prospect in the state and the 140th best in the nation
- Ranked as the second-best center and the secondbest prospect in the state by Rivals after recording 163 pancake blocks as a senior
- ESPN ranks him the third-best center and No. 2 overall in the state
- Rated by Scout as the 83rd best prospect in the nation
- Coached by former UK All-SEC defensive end Dennis Johnson
- Johnson says, "Good footwork, works hard in the weight room, is super-duper smart and asks a lot of questions about what to do, which is great because not many high school linemen do that. His mental capacity is way above most high school kids."
- The four-year letter winner picked UK over Alabama, Florida, Mississippi State, Ohio State, Penn State, South Carolina, Tennessee and LSU

Personal

- Born in Lexington
- Son of Brian and Candy Jackson
- Brian played football at Purdue
- Planned major is business management

Drake Says

- He chose UK because he wanted to do something special for the school he grew up rooting for
- Other than playing in the NFL, his dream job is to be a high school or college coach
- One word to describe him is "cerebral"
- His favorite part of game day is the bus ride to the stadium with his brothers
- Most people don't know that if he wasn't playing football he would be an astronaut



GARRETT

WIDE RECEIVER

5-11 • 175 • Junior-2L Winter Garden, Fla. (West Orange)

• SEC Freshman of the Week vs. Florida by the SEC Office (2014)

2015 - Sophomore

- Led the team with 694 receiving yards, collecting 46 catches for two touchdowns, including a long of 39
- Played in all 12 games with 11 starts, averaging 57.8 receiving yards per game
- Of his 46 catches, 30 came as first-down grabs or touchdowns, a team high
- Had two 100-yard games, a 119-yard, six-catch outing vs. No. 23 Missouri and a nine-catch, 160yard performance vs. Auburn
- Had a catch in all 12 games, with at least three catches in eight outings

2014 - Freshman

- Led UK's frosh receivers in catches and yardage
- Totaled 22 catches for 271 yards and two touchdowns
- Earned SEC Freshman of the Week honors at Florida when he had six catches for 154 yards, including TD plays of 60 and 33 yards
- The 154 yards is a UK freshman record
- First UK freshman to have two scoring catches in a game since Randall Cobb in 2008

High School

- First-team all-state as a senior by The Associated Press
- Ended senior season with 59 receptions for 1,421 yards and 24 touchdowns

- A three-star recruit by Rivals, 247Sports.com, Scout and ESPN
- Rivals ranked him the 96th-best player in the state of Florida and the 99th-best wide receiver in the nation
- ESPN rated him the 84th-best prospect in Florida and 64th-best wide receiver in the nation
- Great sophomore season with 58 receptions for 1,014 yards and 11 touchdowns and followed that with 49 receptions his junior season for 685 yards and seven touchdowns
- Also rushed some in high school with nearly 500 yards rushing and seven rushing touchdowns
- Named all-area his senior year by the Orlando Sentinel
- Coached by Bob Head
- Picked Kentucky after offers from Arizona, Boston College, Florida, Georgia Tech, Iowa State, Northwestern, South Florida and Vanderbilt

Personal

- Born in Winter Garden, Fla.
- Son of Mary Coates
- Major is communications

Community Cats

- Volunteer at Dixie Elementary Field Day (2016)
- Read books to students at Maxwell Elementary for Black History Month (2016)
- Stayed after practice to spend time with the Special Olympics (2015)

Juice Says

- His nickname is "Juice"
- Other than playing in the NFL, his dream job is to own a business and create his own brand
- One word to describe him on the field is "happy"
- His favorite meal is chicken, mac and cheese,
- baked beans and green beansHis favorite movie is *Hardball*

JO	JOHNSON'S CAREER STATISTICS									
Year	Pos.	G-GS	Rec.	Yds.	Avg.	TD	Long			
2014	WR	12-2	22	271	12.3	2	60			
2015	WR	12-11	46	694	15.1	2	39			
Totals		24-13	68	965	14.2	4	60			



Garrett Johnson

K KENTUCKY.



JOHNSON'S 2015 GAME-BY-GAME

Opponent	Rec.	Yds.	TD	Long
vs. UL Lafayette	5	85	1	35
at South Carolina	4	39	0	19
vs. Florida	1	10	0	10
vs. Missouri	6	119	0	35
vs. Eastern Kentucky	3	25	0	9
vs. Auburn	9	160	0	39
at Mississippi State	5	74	0	19
vs. Tennessee	2	50	1	39
at Georgia	3	49	0	27
at Vanderbilt	1	9	0	9
vs. Charlotte	5	33	0	16
vs. Louisville	2	41	0	31
Totals	46	694	2	39

JOHNSON'S 2014 GAME-BY-GAME

Opponent	Rec.	Yds.	TD	Long
vs. UT-Martin	3	25	0	13
vs. Ohio	0	0	0	0
at Florida	6	154	2	60
vs. Vanderbilt	2	2	0	2
vs. South Carolina	2	29	0	23
vs. ULM	0	0	0	0
at LSU	2	30	0	16
vs. Mississippi State	1	9	0	9
at Missouri	2	12	0	14
vs. Georgia	2	-1	0	3
at Tennessee	1	4	0	4
at Louisville	1	7	0	7
Totals	22	271	2	60





STEPHEN JOHNSON II

QUARTERBACK

6-3 • 183 • Junior-JC Rancho Cucamonga, Calif. (Los Osos/Grambling/ College of the Desert)

- Enrolled at Kentucky in January of 2016
- Entered fall camp as the No. 2 quarterback
 Finished the Blue/White Spring Game connecting on 6-of-13 passes for 135 yards passing and 47
- yards rushing, along with one score
- Dual-threat quarterback

2015 - Sophomore at College of the Desert

- Rated as a three-star recruit and the No. 5 dualthreat quarterback in the junior college rankings
- Transferred to College of the Desert in Palm Desert, Calif., and played for head coach Jack Steptoe
- Named Mountain American Conference's Offensive Player of the Year after leading College of the

KENTUCKY.

Desert to a 6-4 record and share of the league title for the first time in more than a decade

- Threw for 3,210 yards and rushed for an additional 429, while leading the Southern California Football Association in passing yards per game (321.0) and passing touchdowns (34)
- Added eight rushing scores for the Roadrunners in his impressive sophomore season
- His 2015 total yardage and quarterback rating was first among all quarterbacks in Southern California
- Chose Kentucky over offers from Hawaii and Arkansas State

2014 - r-Freshman at Grambling

- Completed 59 passes for 723 yards and six touchdowns while carrying the ball for 91 yards and another score in the first four games
- Suffered a high ankle sprain midway through his redshirt freshman season, which sidelined him for a month

2013 - Freshman at Grambling • Redshirt season

reusinit seaso

High School

- A four-star prospect by Scout and three-star recruit
- Recruited out of high school by Doug Williams at Grambling
- Named to the Region IV All-California first team
- Totaled 1,712 passing yards and 34 touchdowns in his junior and senior seasons at Los Osos High School

Personal

- Born in Inglewood, Calif.
- Son of Stephen and Paula Johnson
- Major is agricultural economics

Stephen Says

- His nickname is "Stevie J."
 He chose Kentucky because it was the best opportunity for him
- Other than playing in the NFL, his dream job is anything in banking
- His life's theme song is "Oceans" by Hillsong United
- His non-sports talent is excelling at math




6-2 • 220 • Sophomore-1L Youngstown, Ohio (Cardinal Mooney)

2015 - Freshman

ŦŁ

- Played in eight games, with 10 tackles, including one fumble recovery
- Had three tackles in wins over UL Lafayette and Eastern Kentucky
- Graduated a semester early and enrolled at Kentucky in January of 2015



Jordan Jones

High School

- A four-star prospect by Scout and three-star recruit by 247Sports.com, ESPN and Rivals
- A top-20 player in the state of Ohio by 247Sports. com and ESPN
- Ranked as one of the top 40 best outside linebackers in the class by all four databases
- Strong senior season with 185 tackles, including 10 sacks, five fumbles forced and four fumbles recovered
- Also had a great junior season with 123 tackles, 10 sacks, five fumbles forced, three fumbles returned for touchdowns and 27 tackles for loss
- Was named to Big 22 Class of 2014, which honors the best 22 players in the states of Ohio and Pennsylvania
- Named first-team All-Ohio Division IV as a junior and senior
- Was 2014 Division IV Defensive Player of the Year
- Started at linebacker and tailback in his two years at Cardinal Mooney
- Head coach was P.J. Fecko
- Head Coacii was P.J. Fecko
- Played his freshman and sophomore seasons at Reynoldsburg HS in Columbus, Ohio, starting at running back both years
- Also ran track two years at Reynoldsburg, competing in the 100- and 400-meter dashes
- Played three years of basketball as a power forward
- Picked Kentucky after considering Miami (Fla.), Michigan State and Oklahoma

Personal

- Born in Columbus, Ohio
- Son of Robert Jones and Vanessa Lang
- Robert played defensive end at Ohio State during his collegiate days
- Plans a major in management



Community Cats

• Stayed after practice to spend time with the Special Olympics (2015)

Jordan Says

- He wears No. 34 because he had that number in high school and it turned out to be his lucky number
- His favorite part of game day is entertaining the fans
- The coolest thing about UK is how many people love the color blue
- The one thing he loves most about football is that it's his go-to sport for stress

JONES' CAREER STATISTICS

Year	Pos.	G-GS	Tackles	TFL-Yds.	Sacks-Yds.	FC	FR	PBU
2015	LB	8-0	10	0-0	0-0	0	1	0

JONES' 2015 GAME-BY-GAME

Opponent	Tkls.	TFL-Y	Sacks-Y	FC	FR	Int.	QBH	
vs. UL Lafayette	3	0-0	0-0	0	0	0	0	
at South Carolina			D	NP				
vs. Florida	0	0-0	0-0	0	0	0	0	
vs. Missouri	2	0-0	0-0	0	0	0	0	
vs. Eastern Kentucky	3	0-0	0-0	0	0	0	0	
vs. Auburn	DNP							
at Mississippi State			D	NP				
vs. Tennessee	0	0-0	0-0	0	0	0	0	
at Georgia	0	0-0	0-0	0	0	0	0	
at Vanderbilt	1	0-0	0-0	0	1	0	0	
vs. Charlotte	DNP							
vs. Louisville	1	0-0	0-0	0	0	0	0	
Totals	10	0-0	0-0	0	1	0	0	



NOTO

RUNNING BACK

5-10 • 200 • Senior-3L DeLand, Fla. (DeLand)

• SEC Academic Honor Roll (2014 and 2015)

2015 - Junior

- Was a weapon for the UK offense as a junior, playing in all 12 games with one start
- Ranked second on the team in carries (98) and rushing yards (555), tying Boom Williams for the team lead with six TD rushes
- Averaged 5.7 yards per carry and caught four passes out of the backfield
- Was key in UK's win at South Carolina, with 13 carries for 78 yards and a touchdown
- Added 13 carries for 66 yards in UK's win over No. 23 Missouri
- Starred in UK's win over Charlotte, rushing 11 times for a career-high 165 yards and three TDs
- Climbed to No. 22 on UK's all-time rushing list with 1,360 career yards

2014 - Sophomore

- Played in 11 games, including his first collegiate start in the win over Ohio
- Best game came in the upset of South Carolina when he rushed 17 times for 131 yards and three touchdowns, then-career bests in each category
- Carried eight times for 60 yards in the win over Vanderbilt
- Against USC and VU he ran out the clock with game-clinching first downs

2013 - Freshman

- Great freshman season, leading the team in rushing with 100 carries for 482 yards and three touchdowns
- Averaged 4.8 yards per rush
- Had five carries for a season-high 80 yards vs. Louisville
- Picked up 78 yards on 12 carries in the win over Miami (Ohio)
- Ended the season with nine catches for 56 yards

High School

- Earned Associated Press all-state first-team honors his senior season
- Rushed 255 times as a senior for 1,469 yards and 23 touchdowns
- Equally as impressive his junior season when he rushed 178 times for 1,163 yards and 14 touchdowns
- Had a great game on the big stage, rushing for 210 yards and two touchdowns on a game televised by ESPN2, which featured several Division I prospects on defense
- Rated the nation's No. 10 multipurpose back by Rivals
- The No. 28 running back by ESPN and No. 10-ranked player in the *Orlando Sentinel's* 2013 Central Florida "Super60" prospects
- Coached by Al Manning

 Member of the school's weightlifting team and advanced to the state meet

Personal

- Born in Miami, Fla.
- Son of Joseph Kemp and Angela Frazier
- Major is community and leadership development

Community Cats

- Stayed after practice to spend time with the Special Olympics (2015)
- Visited West Jessamine Elementary School for its walk fitness test (2014) and Dixie Elementary for Field Day (2016)
- Volunteered at Indian Summer Camp (2015)
- Participated in FCEA Read Across America where he volunteered to read to children (2014)

Jojo Says

- His favorite meal is chicken and shrimp alfredo that he created, called "Wild Alfredo"
- Other than playing in the NFL, his dream job is to own his own training facility and mentor athletes
- One word to describe him on the field is "passionate"
- His sports hero is Jackie Robinson because he broke the color barrier and paved the way for African-Americans to play sports
- Most people don't know he likes to put sugar in his popcorn

KE	KEMP'S CAREER STATISTICS										
Year	G-GS	Att.	Yds.	Avg.	TD	LG	Rec.	Yds.	Avg.	TD	LG
2013	12-0	100	482	4.8	3	47	9	56	6.2	0	18
2014	11-1	70	323	4.6	4	43	3	12	4.0	0	8
2015	12-1	98	555	5.7	6	47	4	12	3.0	0	9
Total	35-2	268	1.360	5.1	13	47	16	80	5.0	0	18



ЈоЈо Кетр

KENTUCKY



KEMP'S 2015 GAME-BY-GAME

Opponent	Att.	Yds.	TD	Long
vs. UL Lafayette	3	34	0	32
at South Carolina	13	78	1	27
vs. Florida	8	22	0	11
vs. Missouri	13	66	0	17
vs. Eastern Kentucky	14	46	1	9
vs. Auburn	5	3	0	4
at Mississippi State	2	2	0	3
vs. Tennessee	4	24	0	13
at Georgia	12	48	0	9
at Vanderbilt	8	53	1	23
vs. Charlotte	11	165	3	47
vs. Louisville	5	14	0	6
Totals	98	555	6	47



Opponent	Att.	Yds.	TD	Long
vs. UT-Martin	8	31	1	8
vs. Ohio	9	41	0	16
at Florida	8	23	0	6
vs. Vanderbilt	8	60	0	30
vs. South Carolina	17	131	3	43
vs. ULM	6	11	0	10
at LSU	4	3	0	2
vs. Mississippi State	3	14	0	10
at Missouri	1	-1	0	-1
vs. Georgia	DNP	53	1	23
at Tennessee	5	12	0	6
at Louisville	1	-2	0	-2
Totals	70	323	4	43

KEMP'S 2013 GAME-BY-GAME

Opponent	Att.	Yds.	TD	Rec.	Yds.	TD
vs. WKU	1	9	0	0	0	0
vs. Miami (Ohio)	12	78	0	0	0	0
vs. Louisville	5	80	0	1	11	0
vs. Florida	3	19	0	0	0	0
at South Carolina	12	40	0	1	9	0
vs. Alabama	11	34	0	0	0	0
at Mississippi State	15	63	1	0	0	0
vs. Alabama State	13	67	1	0	0	0
vs. Missouri	8	45	0	2	17	0
at Vanderbilt	7	20	1	1	5	0
at Georgia	8	5	0	1	8	0
vs. Tennessee	5	22	0	3	6	0
Totals	100	482	3	9	56	0

KENTUCKY



20

RYAN KENDALL

WIDE RECEIVER

5-10 • 193 • Sophomore-SQ Charlotte, N.C. (Cuthbertson)

• SEC Academic Honor Roll (2015)

2015 - r-Freshman

Practiced with the team

2014 - Freshman

Redshirt season

High School

- Four-year starter at wide receiver, quarterback and kicker for Coach David Johnson
- Set the Cavaliers' career record with over 1,000 yards in passing, receiving and rushing
- Also set the school's single-season record (8) and career field goals made (19) record
- Union County Player of the Year and first-team allcounty as a junior and senior
- 2013 Bronko Nagurski Athlete of the Year finalist
- Also a standout player and four-year letter winner in lacrosse
- Four-time all-conference selection in lacrosse
- Ranks as one of the top-10 LAX scorers in the state
 of North Carolina
- Set the school record for goals scored in a game, season and career
- Originally committed to play lacrosse at Mercer University
- Honor-roll student
- Member of the Fellowship of Christian Athletes
 and Beta Club

Personal

- Born in Florence, S.C.
- Son of Brian and Kim Kendall
- Plans a major is business management

Community Cats

• Stayed after practice to spend time with the Special Olympics (2015)

Ryan Says

ŦŁ

His nickname is "R.K."

- He chose Kentucky because he wanted the opportunity to play in the greatest conference and attend a great university
- He chose No. 20 because it's double his high school number
- One word to describe him on the field is "savvy"
- His life's theme song is "Scholarships" by Drake & Future





SIHIEM

KING

RUNNING BACK

5-9 • 172 • Sophomore-1L Colquitt, Ga. (Colquitt County)

2015 - Freshman

- Played in all 12 games as a true freshman, serving as UK's primary kickoff returner
- Returned 23 kicks for 498 yards, a 21.7-yard average, including a 48 yard return
- Rushed 11 times for 127 yards, including a 62-yard touchdown run
- Caught four passes out of the backfield
- In UK's win over Charlotte, had a 62-yard TD rush as part of a five-carry, 91-yard game

High School

- Swift running back was the Georgia Offensive Player of the Year as selected by the Georgia Sports Writers Association
- A three-star prospect by Rivals and ESPN
- Impressive senior stats featured 279 rushes for 2,090 yards in 15 games, scoring 37 TDs and totaling 11 100-yard rushing performances
- Averaged 139.3 yards per game while leading Colquitt HS to a 15-0 record and the Class AAAAAA state championship
- Rushed for 1,439 yards and 17 touchdowns as a junior
- Three-year career stats feature 601 carries for 3,781 yards and 55 TDs
- Has an ability to be a threat in the passing game, totaling 94 catches for 796 yards and four TDs
- Played on defense as a freshman
- Coached by Rush Propst
- Three-year letterman in basketball and track
- Chose Kentucky over West Virginia, Wake Forest, Washington State and Middle Tennessee

Personal

- Name pronounced "sah-HEEM"
- Born in Moultrie, Ga.
- Son of Ann King and Ronald Bell
- Brother, B.J. Howard, played football at North Carolina Tech, while brother, Tevin King, played at Louisiana Tech
- Currently enrolled in undergraduate studies

Community Cats

• Stayed after practice to spend time with the Special Olympics (2015)

Sihiem Says

- His nickname is "Sifi"
- He chose Kentucky because he wanted to be part of changing the program
- He chose No. 22 because it's a family tradition as both brothers also wore No. 22
- Other than playing in the NFL, his dream job is to be a college coach
- · Most people don't know that he writes left-handed



Sihiem King

KI	KING'S CAREER STATISTICS										
Year	G-GS	Att.	Yds.	Avg.	TD	LG	Rec.	Yds.	Avg.	TD	LG
2015	12-0	11	127	11.5	1	62	4	6	1.5	0	6

KING'S 2015 GAME-BY-GAME

Opponent	Att.	Yds.	TD	Long
vs. UL Lafayette	0	0	0	0
at South Carolina	1	1	0	1
vs. Florida	0	0	0	0
vs. Missouri	0	0	0	0
vs. Eastern Kentucky	0	0	0	0
vs. Auburn	0	0	0	0
at Mississippi State	3	31	0	16
vs. Tennessee	0	0	0	0
at Georgia	2	4	0	3
at Vanderbilt	0	0	0	0
vs. Charlotte	5	91	1	62
vs. Louisville	0	0	0	0
Totals	11	127	1	62

93 BRYAN

KIRSHE

PUNTER

6-0 • 150 • Sophomore-SQ Sarasota, Fla. (Out of Door Academy)

2015 - r-Freshman

• Had his first career punt, a 31-yarder vs. EKU

2014 - Freshman

Redshirt season

High School

- Three-year starter for Coach Jimmy McGuire at Out-of-Door Academy in Sarasota, Fla.
- Rated the No. 1 punter in 2014 by Prokicker.com
- Had an impressive senior season, averaging 49.5 yards on 56 punts with a 4.7 hang time; 34 of which landed inside the 20
- 2013 Florida all-state presented by American Family Insurance
- Two-time first-team All-American by Prokicker
- AP Class 3A all-state first team
- High school jersey number was retired

Personal

- Born in Boston, Mass.
- Son of Nancy and Scott Kirshe
- Currently enrolled in undergraduate studies

Community Cats

 Stayed after practice to spend time with the Special Olympics (2015)

Bryan Says

- His nickname is "Kirshe"
- One word to describe him on the field is calmHe chose Kentucky for the family atmosphere and
- opportunityHis sports here is Tom Brady because he's the
- greatest of all time
- His favorite part of game day is the Cat Walk





De'NIRO

LINEBACKER

6-4 • 241 • Junior-TR Cleveland Heights, Ohio (Cleveland Heights/Minnesota)

2015 - Sophomore

 Sat out due to NCAA transfer rules but did practice with the team

2014 - r-Freshman at Minnesota

- Played in nine games, making seven tackles
- Earned Academic All-Big Ten
- Recorded two tackles in his Minnesota and collegiate debut against Eastern Illinois
- Totaled two stops against Middle Tennessee
- Recorded one tackle against Purdue and notched .5 sack at Illinois and Wisconsin

2013 - Freshman at Minnesota

Redshirt season

High School

- Attended Cleveland Heights High School
- Earned a three-star ranking from Rivals and Scout
- Ranked as the No. 137 athlete in the nation and the No. 67 overall prospect in Ohio by ESPN
- Listed as the No. 35 outside linebacker in the nation and the No. 34 overall prospect in Ohio by Rivals
- Ranked as the No. 63 overall prospect in Ohio by 247Sports.com.
- Helped lead team to an 8-2 record as a senior and a 5-2 mark in division play
- Had 70 tackles, four sacks and two forced fumbles in 2012
- · Also played wide receiver
- Coached by Jeff Rotsky
- Reunites with former teammate Dorian Baker at UK
- Previously played for Shaker Heights High School

Personal

- Born in Cleveland, Ohio
- Son of Donald and Kitt Laster
- · Major is community and leadership development

Community Cats

- Participated in a unique experience in May with a one-week educational/service trip to Ethiopia (2016)
- Stayed after practice to spend time with the Special Olympics (2015)

De'Niro Says

H.

- His nickname is "Niro"
- His favorite part of game day is the Cat Walk and seeing how excited the fans are to see them play
- His favorite UK memory so far is going to Ethiopia and giving back to the less fortunate

KENTUCKY

2016 FOOTBALL MEDIA GUIDE



- · His life's theme song is "Sky's the Limit" by Notorious B.I.G.
- His advice to young players is to work hard every day to better your craft





LEAVITT

OFFENSIVE TACKLE

6-6 • 310 • Junior-JC Thornville, Ohio (Sheridan/Hutchinson CC)

- Enrolled at Kentucky in January of 2016
- Highly regarded junior offensive tackle

2014 and 2015 - Hutchinson CC

- Helped the Blue Dragons lead the Jayhawk Conference and rank eighth nationally in rushing at 244.8 yards per game in 2015
- Hutchinson running backs rushed for 32 touchdowns and the Blue Dragons were second in total offense at 486.1 yards per game
- Listed as a four-star prospect by Rivals, which rates him No. 8 on the top 100 junior college prospect rankings
- Fifth-best junior college offensive tackle and seventhbest player in state of Ohio by 247sports.com
- "On the field he has the ability to throw that switch and be a tough physical player and a guy you want," Hutchinson coach Rion Rhoades said. "He's light on his feet in the passing game and can also finish in the run game."
- Chose Kentucky after offers from Alabama, Arizona State, Auburn, Buffalo, Illinois, Kansas State, Louisville, Missouri, NC State, Oklahoma

High School

- Two-time All-MVL honoree for Sheridan High School who registered 149 pancake blocks in just two years
- Helped his team a 9-2 season as a junior and a trip to the state playoffs
- Two-time varsity letter winner in both football and basketball

Personal

- Born in Thornville, Ohio
- Son of Jason Leavitt and Stephanie Pettit
- Major is community and leadership development

Tate Says

76

- He chose Kentucky because he fell in love with Lexington on his first visit and the relationship with the coaches and players
- Other than playing in the NFL, his dream job is to be a collegiate football coach
- His sports heroes are Orlando Pace and Joe Thomas
- Most people don't know that he loves rock 'n' roll and heavy metal music

KENTUCKY

His favorite meal is stir fry



86

DARRYL LONG

TIGHT END

6-4 • 246 • Sophomore-1L Westerville, Ohio (South)

2015 - r-Freshman

Played in 10 games as a reserve tight end and contributor on special teams

2014 - Freshman

Redshirt season

High School

- Three-star tight end by Rivals, Scout, 247Sports. com and ESPN
- ESPN rated him the 19th-best tight end in the nation and the 33rd-best prospect in the state of Ohio
- Caught 22 passes as a senior, earning Columbus Dispatch All-Metro Team special mention
- Had 24 receptions as a junior, 42 catches as a sophomore
- · Helped his team win eight games and a conference championship his junior season
- Coached by Rocky Pentello
- Chose Kentucky over a host of schools, including offers from Louisville, Missouri, Minnesota, Indiana, North Carolina, Purdue, Illinois and Boston College
- · Also was a forward on the basketball team and was a shot putter in track and field
- Member of the Rotary Club and the Student-Athlete Merit Roll

Personal

- Born in Westerville, Ohio
- Son of Darryl and Lucretia Long
- Darryl's grandfather, Bob Kelly, played in the NFL with Houston, Kansas City and Cincinnati
- A cousin, Joe Kelly, played in the NFL with Cincinnati, New York Jets, Los Angeles Raiders, Los Angeles Rams, Green Bay and Philadelphia
- An uncle, Bobby Kelly, played football at Georgetown (Ky.) College
- Major is kinesiology

Community Cats

Stayed after practice to spend time with the Special Olympics (2015)

Darryl Says

K

- He was named after his father
- His nickname is "D-Raw"
- He chose Kentucky because of the relationships he built and to contribute to the rise of Kentucky football
- Other than playing in the NFL, his dream job is to be a performance trainer
- His non-sports talent is singing





COURTNEY

LOVE

LINEBACKER

6-2 • 242 • Junior-TR Youngstown, Ohio (Cardinal Mooney/Nebraska)

2015 - Sophomore

Sat out due to NCAA transfer rules

2014 - r-Freshman at Nebraska

- Played in 12 games in 2014 with six total tackles, including one tackle for loss
- Earned a 2014 Nebraska Student-Athlete HERO Leadership Award and named to the Tom Osborne Citizenship Team
- · Was active in the community, volunteering his time with Uplifting Athletes, Husker Heroes, Make-A-Wish, Husker Hotline, and local hospital and community rec center outreach events.

2013 - Freshman at Nebraska

- Redshirt season
- Was a standout on the practice field and earned Scout Team Defensive MVP honors that season
- Coached by Bo Pelini

High School

- A two-time All-Ohio selection at Cardinal Mooney High School who posted impressive numbers as a senior, registering 110 tackles, 19 tackles for loss and nine sacks
- Also forced four fumbles and had two pass breakups, despite missing one game because of iniurv
- Was honored for his efforts as a first-team Division III All-Ohio selection for the second straight year
- Played a key role in Cardinal Mooney winning the Division III state title his junior season, recording 130 tackles with seven sacks, two forced fumbles and a fumble recovery
- Was Mooney's leading tackler in the state title game victory over Springfield Shawnee
- Strong junior season in 2011 led to first-team All-Ohio honors and Division III Co-Defensive Playerof-the-Year recognition
- Was regarded as one of the nation's top 30 linebackers by multiple recruiting services and was listed among the top 30 overall prospects in the state of Ohio
- Coached by P.J. Fecko
- · Initially chose Nebraska over Florida State, Ohio State, USC, Oklahoma, Notre Dame, Michigan State, Illinois and Indiana
- Rejoins former high school teammate Marcus McWilson at UK

Personal

- Born in Youngstown, Ohio
- Son of Cory Love
- · Major is community and leadership development

Community Cats

- Participated in a unique one-week service/ educational trip in May with a trip to Ethiopia (2016)
- Volunteered for Read Across America Day at Fayette Mall (2016)
- Stayed after practice to spend time with the Special Olympics (2015)
- Volunteer at Champ Kelly's "Champ Camp" for kids (2015)

Courtney Says

- His nickname is "C. Love"
- Other than playing in the NFL, his dream job is to take over his dad's industrial cleaning company
- One word to describe him on the field is "selfless"His favorite experience at UK so far was going to
- Ethiopia
- He couldn't live without his family, his dog (King) and his roommates



99 AUSTIN MacGINNIS

KICKER

5-10 • 180 • Junior-2L Wedowee, Ala. (Prattville)

- Lou Groza Award Watch List (nation's top placekicker) (2015)
- Freshman All-America first team by Scout (2014)
 All-SEC first team by The Associated Press, SEC
- Coaches, Phil Steele's College Football (2014)
- Freshman All-SEC first team by SEC Coaches (2014)

- National Placekicker of the Week for the Louisville game by the College Football Performance Awards (2014)
- SEC Academic Honor Roll (2014 and 2015)

2015 - Sophomore

- Battled injury throughout the year, limiting him to 10 games
- Was 13-for-17 in field goal attempts, including a long of 48
- Extended his school-record streak of consecutive field goals made to 11 before missing
- Made 22 PATs
- Kicked off in 10 games, good for a 61.5 yard average, a career high
- Moved up to No. 10 on UK's career scoring list with 165 points
- Had an interesting experience in May with a oneweek service/educational trip to Ethiopia

2014 - r-Freshman

- Made 21 of 27 field goals and all 41 extra point tries
- Set school records for most points in a season (104), most field goals in a season (21), most extra points in a season without a miss (41 of 41), most kickoff touchbacks in a season (25), longest field goal in school history (54 yards) and consecutive field goals made (9)
- Named first-team All-SEC and first-team Freshman All-America
- Top game came in the season finale at Louisville, when he made 4-of-4 field goals and 4-of-4 extra points
- Named National Placekicker of the Week by the College Football Performance Awards
- Made school-record 54-yard field goal at Tennessee
- Earlier in the season he tied the school record with a 53-yard FG vs. Ohio
- Nailed a clutch 51-yarder at Florida to send the game into overtime

2013 - Freshman

Redshirt season

2016 WILDCATS



High School

- One of the nation's top three kicker prospects according to Rivals and 247Sports.com
- Played his senior season at Prattville (Ala.) High School under Coach Chad Anderson
- Handled punts, field goals and kickoffs for the Lions, making seven of 10 field goals, including a 50-yarder
- 76 percent of kickoffs went for touchbacks
- Named to the all-area team
- Participated for the winning National team in the Offense-Defense All-America Bowl in Houston following his senior campaign
- Played at Randolph County High School before moving to Prattville his senior season
- Converted six of nine field goals and made all of his extra points as a junior, with 81 percent touchbacks on kickoffs
- Participated in the National Underclassmen Challenge and performed well

Personal

- Born in Sacramento, Calif.
- Son of Kevin and Becky MacGinnis
- Majors are finance, marketing and management

Community Cats

- Participated in a one-week service/educational trip to Ethiopia (2015)
- Stayed after practice to spend time with the Special Olympics (2015)
- Served food to homeless people for Lighthouse Ministries (2015)
- Volunteered for Bud Asher's Kick Back to Central Florida Clinic in Daytona Beach, Fla. (2015)

Austin Says

- His nickname is "kicker"
- One word to describe him on the field is "focused"
- He first became interested in sports when he started playing soccer at 3-years-old ... Didn't start playing football until ninth grade
- His favorite part of game day is running out of the tunnel because the atmosphere is amazing
- · His favorite meal is steak and mashed potatoes

Ma	MacGINNIS' CAREER STATISTICS									
Year	FG	PAT	Points	Long FG	тв					
2014	21-27	41-41	104	54	25					
2015	13-17	22-23	61	48	14					
Totals	34-44	63-64	165	54	39					





RUNNING BACK

77

5-9 • 200 • Junior-SQ Cincinnati, Ohio (Lakota East)

2015 - Sophomore

Missed the season because of injury



Austin MacGinnis





2014 - r-Freshman

• Continued to practice with the team

2013 - Freshman

Redshirted

High School

- First-team all-conference and second-team All-Southwest Ohio as a senior
- Rushed for 1,203 yards on 200 carries as a senior
- Totaled 857 yards on 127 carries his junior season
- Ran for 528 yards on 103 gives as a sophomore
- Three-year starter at Lakota East HS
- Coached by Rick Haynes
- Three-year letterman for the track and field team, competing on the sprint relays and as a long jumper
- Member of the school's Student-Athlete Leadership Team
- Also received a character award

Personal

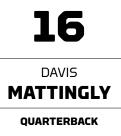
- Born in Cincinnati
- Son of William and Kim Mahone
- He is the third (III), named after his dad and grandfather
- Father, William, played football at Cumberland College
- Major is family sciences

Community Cats

Visited patients at the Veterans Hospital (2014)

William Says

- His favorite meal is chicken and dumplingsHis sports heroes are Jim Brown, Reggie Bush and
- Muhammad Ali • One word to describe him on the field is "smooth"
- If he could trade places with someone for the day it would be with Will Smith
- Other than playing in the NFL, his dream job is to coach



6-4 • 217 • Freshman-RS Louisville, Ky. (Male)

2015 - Freshman

Redshirted

High School

78

- Three-year letter winner and two-year starter for Coach Chris Wolfe
- Threw for 2,305 yards and 33 touchdowns with just seven interceptions as a senior
- Directed the offense for the Male team in 2014 who ranked No. 1 in the state in Class 6A and defeated state rivals and perennial powers St. Xavier and Trinity en route to an undefeated regular season
- Back-to-back District Champions (2013 and 2014)

KENTUCKY

- Earned the 2014 District Player of the Year and Class 6A Player of the Year
- Led Male to a Region Championship title as a junior with a 12-2 overall record
- Named District Player of the Year as a junior after throwing for 3,147 yards with 27 passing touchdowns and two rushing TDs
- Also played two seasons of basketball
- Member of the National Honor Society, Latin Honor Society, Beta Club, Fellowship of Christian Athletes and Future Physicians
- Valedictorian of his graduating class
- Honor roll student all four years of high school
- Chose Kentucky over Western Kentucky, Morehead
 State and Marshall

Personal

- Born in Louisville, Ky.
- Son David and Susan Mattingly
- Plans a major in civil engineering

Community Cats

- Stayed after practice to spend time with the Special Olympics (2015)
- Volunteer speaker at his former elementary school in Louisville, Ky., encouraging them to do well on their state tests (2016)

Davis Says

- Other than playing in the NFL, his dream job is to be a civil engineer and develop/design sports stadiums
- One word to describe him on the field is "serious"
- His favorite movie is Olympus Has Fallen
- He chose Kentucky for an opportunity to play for his home state
- If he could trade places with someone for one day he would choose LeBron James



24

BLAKE

McCLAIN

DEFENSIVE BACK

5-11 • 200 • Senior-3L Winter Park, Fla. (Winter Park)

2015 - Junior

- Played in 12 games with seven starts in the nickelback role
- Had 31 tackles and one tackle for a loss, breaking up five passes
- Forced a fumble at Georgia
- Broke up two passes and had four tackles at Mississippi State
- Has played in 35 games, starting 22

2014 - Sophomore

- Played in all 12 games, starting six at safety or nickelback
- Made 28 tackles
- Turned in a couple of quarterback sacks and three QB hurries on blitzes
- Second on the team in pass breakups with seven
- Had season-high five tackles and three hurries at Florida

2013 - Freshman

- Turned in a fine performance at nickelback, recording 59 tackles, which was tied for the thirdmost on the squad
- Tied for the team lead in pass breakups with five
- Had one sack and one fumble forced





- Career high 12 tackles vs. Georgia
- Had five or more tackles six times
- Played all 12 games, starting the last 11 of the season

High School

- Considered the nation's No. 66 safety by ESPN and No. 61 cornerback by Rivals
- Good senior season at Winter Park (Fla.) HS, gathering 60 tackles and three interceptions, including one for a touchdown
- Ended his high school career with nine picks
- Also played wide receiver, with two receiving • touchdowns his senior season
- Ranked as the No. 25 prospect on the Orlando Sentinel's 2013 Central Florida Super60
- Named a Central Florida All-Star
- Coached by Larry Gergley
- Has been timed at 4.5 seconds in the 40-yard dash
- All-around athlete who also played basketball

Personal

- Born in Orlando, Fla.
- Son of Marlon McClain and Kelli Edwards
- Major is communications

Community Cats

- Participated in FCEA Read Across America (2014)
- Stayed after practice to spend time with the Special Olympics (2015)
- Volunteer at Indian Summer Camp (2015)
- Read books to students at Maxwell Elementary for Black History Month (2016)

Blake Says

- His nickname is "Ice"
- Other than playing in the NFL, his dream job would be to work in sports marketing or own a business
- Most people don't know that he's a good whistler
- His favorite meal is broccoli, mac and cheese and rolls
- His sports heroes are Muhammad Ali and Mike Tyson because of their relentless drive to succeed

McCLAIN'S CAREER STATISTICS G-GS Tackles Sacks-Yds. Int.-Yds. PBU FR FC Pos. 2013 NB 12-11 0-0 5 0 59 1-9

Total		35-24	118	3-25	0-0	17	0	2
2015	S/NB	12-7	31	0-0	0-0	5	0	1
2014	S/NB	11-6	28	2-16	0-0	7	0	0

McCLAIN'S 2015 GAME-BY-GAME

Opponent	Tkls.	TFL-Yds.	Sacks	PBU	FR	Int.	QBH
vs. UL Lafayette	0	0-0	0-0	0	0	0	0
at South Carolina	4	1-1	0-0	0	0	0	0
vs. Florida	3	0-0	0-0	0	0	0	0
vs. Missouri	3	0-0	0-0	1	0	0	0
vs. Eastern Kentucky	5	0-0	0-0	0	0	0	0
vs. Auburn	4	0-0	0-0	0	0	0	0
at Mississippi State	4	0-0	0-0	2	0	0	0
vs. Tennessee	0	0-0	0-0	1	0	0	0
at Georgia	2	0-0	0-0	0	0	0	0
at Vanderbilt	3	0-0	0-0	0	0	0	0
vs. Charlotte	0	0-0	0-0	0	0	0	0
vs. Louisville	3	0-0	0-0	1	0	0	0
Totals	31	1-1	0-0	5	0	0	0



Marcus McWilson

1

McCLAIN'S	501	L4 GAN	1E-B\	/-GA	M	2	
Opponent	Tkls.	TFL-Yds.	Sacks	PBU	FR	Int.	QBH
vs. UT-Martin	0	0-0	0-0	0	0	0	0
vs. Ohio	3	0-0	0-0	0	0	0	0
at Florida	5	0-0	0-0	0	0	0	3
vs. Vanderbilt	2	1-8	1-8	1	0	0	0
vs. South Carolina	2	0-0	0-0	1	0	0	0
vs. ULM	3	0-0	0-0	2	0	0	0
at LSU	3	0-0	0-0	0	0	0	0
vs. Mississippi State	4	0-0	0-0	2	0	0	0
at Missouri	1	0-0	0-0	1	0	0	0
vs. Georgia	DNP	0-0	0-0	0	0	0	0
at Tennessee	0	0-0	0-0	0	0	0	0
at Louisville	5	1-8	1-8	0	0	0	0
Totals	28	2-16	2-16	7	0	0	3

McCLAIN'S 2013 GAME-BY-GAME

Opponent	Tkls.	Int-Yds.	TFL-Yds.	FC	FR	PBU
vs. WKU	7	0	0	1	0	0
vs. Miami (Ohio)	6	0	0	0	0	1
vs. Louisville	2	0	0	0	0	1
vs. Florida	1	0	0	0	0	1
at South Carolina	4	0	1-9	0	0	0
vs. Alabama	3	0	0	0	0	0
at Mississippi State	5	0	0	0	0	1
vs. Alabama State	3	0	0	0	0	0
vs. Missouri	7	0	0	0	0	0
at Vanderbilt	4	0	0	0	0	0
at Georgia	12	0	0	0	0	0
vs. Tennessee	5	0	0	0	0	1
Totals	59	0	1-9	1	0	5



6-0 • 210 • Senior-3L Youngstown, Ohio (Cardinal Mooney)

2015 - Junior

- Played in 11 games with 10 starts at the safety position, ranking fourth on the team with 66 tackles
- Recorded 1.5 tackles for a loss and one sack, breaking up one pass, recording two QB hurries and forcing one fumble
- Had at least three tackles in UK's first nine games and had 10 tackle outings vs. Auburn and Tennessee

2014 - Sophomore

- Played in all 12 games, drawing three starting assignments
- Totaled 31 tackles, with a career-high 10 stops and an interception at LSU
- Intercepted a pass and returned it 36 yards for a touchdown in the win over ULM
- Also got an interception in the win over Vanderbilt

2013 - Freshman

- Played in eight games with nine tackles, two tackles for loss, 0.5 sacks and one fumble recovery
- Had two tackles vs. Florida and Mississippi State
- Sack came vs. Mississippi State, while the fumble recovery was against Missouri

KENTUCKY



То

High School

- Physical, athletic safety who was ranked as one of the nation's top-20 safeties by Scout.com and Rivals
- Ranked No. 18 nationally in the athlete category by 247Sports.com and the No. 10 player in talent-rich Ohio by Rivals
- Played at Cardinal Mooney HS in Youngstown, Ohio, the alma mater of UK head coach Mark Stoops and tight ends coach Vince Marrow
- Helped Cardinal Mooney to a Division III state championship his junior and freshman seasons
- Team went 15-0 his freshman season and 11-3 his junior year
- First-team All-Ohio in 2012
- Had nine interceptions as a junior, two picks as a sophomore
- Also punted and played running back in high school, including posting 157 rushing yards and three touchdowns in a single game last fall
- Member of the 4x100- and 4x200-meter relay teams that advanced to the state meet his senior year

Personal

- Born in Youngstown, Ohio
- Son of Cynthia and Marvin McWilson and
- grandson of Dertha Clinkscale
- Major is psychology

Community Cats

- Participated in a unique one-week service/ educational trip to Ethiopia (2015)
- Stayed after practice to spend time with the Special Olympics (2015)

Marcus Says

- One word to describe him on the field is "hungry"
- His favorite movie is *Top Gun*
- Other than playing in the NFL, his dream job is to coach kids and one day coach in college
- When he's not on the field he likes to play with his German shepherd puppy
- Most people don't know that he can walk on his hands and do a push-up out of a handstand

McWILSON'S CAREER STATISTICS

Year	Pos.	G-GS	Tackles	IntYds.	PBU	FR	FC
2013	S	8-0	9	0	0	1	0
2014	S	12-3	31	3-47	1	0	0
2015	S	11-10	66	0-0	2	0	1
Total		31-13	106	3-47	3	1	1

McWILSON'S 2015 GAME-BY-GAME

Opponent	Tkls.	TFL-Yds.	Sacks	PBU	FR	FF	QBH
vs. UL Lafayette	7	0-0	0-0	0	0	0	1
at South Carolina	5	0-0	0-0	0	0	0	0
vs. Florida	7	0-0	0-0	0	0	0	0
vs. Missouri	3	0-0	0-0	1	0	0	0
vs. Eastern Kentucky	6	0-0	0-0	0	0	0	0
vs. Auburn	10	0-0	0-0	0	0	0	0
at Mississippi State	6	0-0	0-0	0	0	0	0
vs. Tennessee	10	1.5-8	1-7	1	0	1	0
at Georgia	9	0-0	0-0	0	0	0	0
at Vanderbilt	2	0-0	0-0	0	0	0	0
vs. Charlotte	1	0-0	0-0	0	0	0	0

KENTUCKY.

s. Louisville			DN	P				Ī
otals	66	1.5-8	1-7	2	0	1	1	

McWILSON'S 2014 GAME-BY-GAME

Opponent	Tkls.	TFL-Yds.	Sacks	PBU	FR	Int.
vs. UT-Martin	2	0-0	0-0	0	0	0
vs. Ohio	0	0-0	0-0	0	0	0
at Florida	0	0-0	0-0	0	0	0
vs. Vanderbilt	0	0-0	0-0	0	0	1
vs. South Carolina	2	0-0	0-0	0	0	0
vs. ULM	2	0-0	0-0	0	0	1
at LSU	10	0-0	0-0	0	0	1
vs. Mississippi State	2	0-0	0-0	0	0	0
at Missouri	2	0-0	0-0	0	0	0
vs. Georgia	2	0-0	0-0	0	0	0
at Tennessee	4	1-2	0-0	0	0	0
at Louisville	5	0-0	0-0	1	0	0
Totals	31	1-2	0-0	1	0	3

McWILSON'S 2013 GAME-BY-GAME

Opponent	Tackles	TFL-Yds.	Sacks	PBU	Int.
vs. WKU			DNP		
vs. Miami (Ohio)	1	0-0	0-0	0	0
vs. Louisville			DNP		
vs. Florida	2	0.5-1	0-0	0	0
at South Carolina			DNP		
vs. Alabama	1	0-0	0-0	0	0
at Mississippi State	2	0.5-5	0.5-5	0	0
vs. Alabama State	1	0.5-1	0-0	0	0
vs. Missouri	1	0-0	0-0	0	0
at Vanderbilt			DNP		
at Georgia	1	0.5-1	0-0	0	0
vs. Tennessee	0	0-0	0-0	0	0
Totals	9	2-8	0.5-5	0	0



6-5 • 300 • Junior-2L West Chester, Ohio (Lakota West)

2015 - Sophomore

 Played in 11 games, starting the final nine games of the year at right tackle

2014 - r-Freshman

- Played in seven games
- Drew a starting assignment in the season-opening 59-14 win over UT Martin

2013 - Freshman

· Redshirt season

ŦŁ



Kyle Meadows

High School

- No. 38 overall offensive tackle according to ScoutThe No. 31-ranked player in the 247Sports
- composite of the talent-rich state of Ohio • Ranked No. 5 among the top 50 players in the
- Ranked No. 5 among the top 50 players in the Cincinnati Enquirer's Greater Cincinnati to watch list of the 2013
- Played for Larry Cox at Lakota West High School
- Helped his team to an 8-2 record as a senior
- Honorable-mention all-state and first-team alldistrict and all-conference
- A former basketball player who exhibits an allaround combination of quickness, balance and strength
- Went to the same high school as former UK fullback John Conner, and reunites with teammates George Asafo-Adjei and Mikel Horton at UK
- Member of the track and field team, competing in the shot put and discus

Personal

- Born in Cincinnati
- Son of Latonia Meadows
- Major is psychology

Community Cats

 Stayed after practice to spend time with the Special Olympics (2015)

Kyle Says

- Other than playing in the NFL, his dream job is to be an environmental psychologist or something in forensics
- One word to describe him on the field is "smart"His sports hero is Tyron Smith because he's the
- best offensive tackle in the NFLIf he could trade places with one person for a day
- it would be President Barack Obama



96

REGIE MEANT

DEFENSIVE TACKLE

6-4 • 302 • Junior-2L Cape Coral, Fla. (Baker)

2015 - Sophomore

- Became a weapon in the defensive line rotation as a sophomore, playing in 10 games with four starts
- Had 31 tackles, 1.5 tackles for a loss and one sack
- Had five tackles vs. UL Lafayette and Vanderbilt
- Recorded sack vs. Florida

2014 - r-Freshman

- Played in 11 games and made 18 tackles
- Best came against UT Martin, as he made four tackles, including two quarterback sacks, and caused a fumble
- Recovered a fumble in the win over ULM and returned it 12 yards

2013 - Freshman

Redshirt season

High School

- A speedy defensive line prospect with a huge frame to go along with quickness
- Has been timed at 4.7 seconds in the 40-yard dash, a remarkable time for a defensive lineman
- Second-team all-state in Florida Class AAAAA as a senior
- Did not begin playing football until high school
- Attended Ida Baker High School, where he played just three seasons for Coach Brian Conn
- Totaled 68 tackles, 16 tackles for loss, two sacks, a caused fumble and two quarterback hurries his senior season
- Finished junior season with 23 tackles, four sacks and three caused fumbles

Personal

- Born in Boston, Mass.
- Son of Rose Malbranche
- Name pronounced same as "Reggie"
- Born in Boston to Haitian immigrants but moved to Haiti when he was six months old
- Spoke only Creole until the age of five when he moved to Florida
- Major is community and leadership development

Community Cats

• Stayed after practice to spend time with the Special Olympics (2015)

Regie Says

- His nickname is "Zoe"
- His sports hero is Jason Pierre-Paul because he comes from Haitian culture and he powered through adversity and reached his dreams
- Most people don't know that he is a great auto mechanic



Regie Meant

- One word to describe him on the field is "relentless"
 - Other than playing in the NFL, his dream job is to be a high school football coach

MEANT'S CAREER STATISTICS

Year	Pos.	G-GS	Tackles	TFL-Yds.	Sacks-Yds.	FC	FR	PBU
2014	DT	11-0	18	2-9	2-9	1	1	0
2015	DT	10-4	31	1.5-4	1-4	0	0	0
Totals		21-4	49	3.5-13	3-13	1	1	0

MEANT'S 2015 GAME-BY-GAME

Opponent	Tkls.	TFL-Yds.	Sacks-Yds.	FC	FR	Int.	QBH
vs. UL Lafayette	5	0-0	0-0	0	0	0	0
at South Carolina	2	0-0	0-0	0	0	0	0
vs. Florida	4	1-4	1-4	0	0	0	0
vs. Missouri			DNP				
vs. Eastern Kentucky			DNP				
vs. Auburn	4	0.5-0	0-0	0	0	0	0
at Mississippi State	1	0-0	0-0	0	0	0	0
vs. Tennessee	2	0-0	0-0	0	0	0	0
at Georgia	4	0-0	0-0	0	0	0	0
at Vanderbilt	5	0-0	0-0	0	0	0	0
vs. Charlotte	4	0-0	0-0	0	0	0	0
vs. Louisville	0	0-0	0	0	0	0	0
Totals	31	1.5-4	1-4	0	0	0	0

MEANT'S 2	2014	GAMI	E-BY-G <i>l</i>	١M	E		
Opponent	Tkls.	TFL-Yds.	Sacks-Yds.	FC	FR	Int.	QBH
vs. UT-Martin	4	2-9	2-9	1	0	0	0
vs. Ohio	2	0-0	0-0	0	0	0	0
at Florida	0	0-0	0-0	0	0	0	0
vs. Vanderbilt	0	0-0	0-0	0	0	0	0
vs. South Carolina	2	0-0	0-0	0	0	0	0
vs. ULM	2	0-0	0-0	0	1	0	0
at LSU	1	0-0	0-0	0	0	0	0
vs. Mississippi State	1	0-0	0-0	0	0	0	0
at Missouri	3	0-0	0-0	0	0	0	0

vs. Georgia	DNP							
at Tennessee	2	0-0	0-0	0	0	0	0	
at Louisville	1	0-0	0-0	0	0	0	0	
Totals	18	2-9	2-9	1	1	0	0	



69

RAMSEY MEYERS

OFFENSIVE GUARD

6-4 • 305 • Junior-2L Orange Park, Fla. (Ridgeview)

• Freshman All-SEC by SEC Coaches (2014)

2015 - Sophomore

- Started all 12 games as UK's right guard
- Has started in all 24 career games played

2014 - r-Freshman

- Started all 12 games at right guard
- Voted to the Freshman All-SEC team by league coaches
- Helped the Wildcats average 29.2 points per game, up from 20 points per game the season before
- Also helped five Wildcats rush for more than 300 yards each, first time UK has accomplished that since 1977

2013 - Freshman

Redshirt season

High School

HK.

- First-team all-state senior season in Florida Class 6A
- Physical attributes could help him project into multiple offensive line positions

2016 FOOTBALL MEDIA GUIDE





Ramsey Meyers

- The nation's No. 60 guard prospect by 247Sports and ranked No. 61 by Scout
- Played for Coach Tom McPherson and the Ridgeview Panthers in Orange Park, Fla.
- Helped Ridgeview to a 9-2 mark and a spot in the state playoffs his senior year
- Senior honors also included All-First Coast, All-County and the Florida Times-Union "Super 24"
- Played in the Florida Athletic Coaches Association North-South All-Star Classic following senior campaign
- · Honorable-mention all-state as a junior
- Named the top sleeper at the Nike Elite Camp
- A first-team all-combine performer at the US Army combine in 2012
- The first Southeastern Conference signee in **Ridgeview history**
- Participated in the shot put for the track and field team and advanced to the regional meet three years

Personal

- Born in Japan
- Son of Raymond and Malerie Meyers Major is psychology

Community Cats

Stayed after practice to spend time with the Special Olympics (2015)

Ramsey Says

82

- His nickname is "Dreads" One word to describe him on the field is "aggressive"
- His favorite movie is Do the Right Thing
- His sports hero is Marshawn Lynch because he never lost track of himself
- His favorite post-game meal is eating at a hibachi grill

KENTUCKY.



6-3 • 303 • Sophomore-1L Bowling Green, Ky. (South Warren)

ADRIAN

MIDDLETON

DEFENSIVE TACKLE

2015 - r-Freshman

- Played in four games, finishing with eight tackles
- Had four tackles vs. Charlotte

2014 - Freshman

Redshirted

High School

- Three-star prospect by Rivals, Scout, 247Sports. com and ESPN
- Ranked the fourth-best player in the Commonwealth of Kentucky
- Considered the 55th-best defensive tackle in the nation by ESPN
- Max Preps 2013 Small Schools All-American First-Team Defense honoree
- First-team all-state as a senior by The Associated Press and the Louisville Courier-Journal
- Class of the Commonwealth selection by the Lexington Herald-Leader
- Had 67 total tackles as a senior, including an astounding 26 tackles for loss, with nine quarterback sacks
- Had two fumble recoveries, one for a touchdown
- Helped his team advance to the KHSAA state quarterfinals his junior and senior seasons
- Finished 11-2 his senior season
- Had 59 tackles as a junior with nine sacks
- Played in the 2014 Offense-Defense All-American Bowl
- Coached by Mark Nelson
- Chose Kentucky after scholarship offers from Louisville, Indiana and Missouri
- First player in the three-year history of the school to sign a scholarship with a Division I university

Personal

- Born in Bowling Green, Ky.
- Son of Audrey Middleton
- Major is media arts and studies

Community Cats

Stayed after practice to spend time with the Special Olympics (2015)

Adrian Says

ŦŁ

- Other than playing in the NFL, his dream job is to be a graphic designer
- The coolest thing about UK is playing football
- Most people don't know that he's a big fan of anime, Japanese hand-drawn or computer animation
- · His favorite part of game day is seeing the fans



COURTNEY

MIGGINS

DEFENSIVE TACKLE

6-5 • 285 • Senior-1L Lithonia, Ga. (Miller Grove/ Pearl River Community College)

2015 - Junior

- Played in 11 games, finishing with 12 tackles, including half a tackle for a loss
- Finished with three tackles while sharing in a tackle for a loss vs. Auburn
- Had four tackles vs. Charlotte

2014 - Sophomore at Pearl River CC

- Charted four tackles as a sophomore with two pass breakups
- Among juco players, 247Sports.com ranked him 44th overall and the eight-best defensive tackle
- Was a teammate of current Wildcat Alvonte Bell
- Coached by William Jones
- Chose Kentucky over N.C. State and Mississippi State

2013 - Freshman at Pearl River CC

Had nine tackles his freshman season at Pearl River

High School

- junior college
- Grove High, playing for coach Damien Wimes
- Had 36 tackles with four sacks and 13 TFL as a senior
- Registered 40 tackles with eight quarterback sacks and 10 TFL as a junior to earn a spot in the RisingSeniors.com Junior Bowl
- Originally signed with UL Lafayette out of high school

Personal

- Born in Brooklyn, N.Y.
- Son of Veronike Simon
- Major is community and leadership development

Community Cats

• Stayed after practice to spend time with the Special Olympics (2015)

Courtney Says

- Nickname is "Miggs"
- He came to Kentucky because he wanted to make a difference in the program in a positive way
- One word to describe him on the field is "energetic"
- When he's not playing football he enjoys gaming and drawing
- His pregame routine is listening to a specific playlist and he must have new socks

- Was a three-star recruit by ESPN before going to
- · First team all-region selection as a senior at Miller





Courtney Miggins

M	MIGGINS' CAREER STATISTICS									
Year	Pos.	G-GS	Tackles	TFL-Yds.	Sacks-Yds.	FC	FR	PBU		
2015	DT	11-0	12	0.5-1	0-0	0	0	0		

MIGGINS' a	2015	GAM	E-BY-G/	١M	E		
Opponent	Tkls.	TFL-Yds.	Sacks-Yds.	FC	FR	Int.	QBH
vs. UL Lafayette	0	0-0	0-0	0	0	0	0
at South Carolina			DNP				
vs. Florida	0	0-0	0-0	0	0	0	0
vs. Missouri	0	0-0	0-0	0	0	0	0
vs. Eastern Kentucky	0	0-0	0-0	0	0	0	0
vs. Auburn	3	0.5-1	0-0	0	0	0	0
at Mississippi State	0	0-0	0-0	0	0	0	0
vs. Tennessee	1	0-0	0-0	0	0	0	0
at Georgia	2	0-0	0-0	0	0	0	0
at Vanderbilt	0	0-0	0-0	0	0	0	0
vs. Charlotte	4	0-0	0-0	0	0	0	0
vs. Louisville	2	0-0	0-0	0	0	0	0
Totals	12	0.5-1	0-0	0	0	0	0



ALEXANDER MONTGOMERY

17

WIDE RECEIVER

6-2 • 210 • Junior-2L Weston, Fla. (Cypress Bay)

2015 - r-Sophomore

- Played in nine games before suffering a seasonending injury vs. Vanderbilt
- Had three catches for 18 yards, earning praise from the coaching staff for fighting through injury to return to the field for 2015
- Caught two passes for 16 yards at Mississippi State

• Had an interesting experience in May with a oneweek service/educational trip to Ethiopia

2014 - Sophomore

Redshirted

2013 - Freshman

- Played in eight games, with one start
- Was having a strong season before an injury in the Alabama State game sidelined him for the remainder of the season
- Had 16 catches for 137 yards and two touchdowns before the injury
- Recorded a catch in all eight games before the injury, including four receptions vs. Miami (Ohio) and Florida
- Had a season-best 47 receiving yards against the Gators
- Caught a touchdown pass against Louisville, his only starting assignment

High School

- Ranked as the nation's No. 51 wide receiver by Rivals
- First-team all-state wide receiver from Cypress Bay High School, where he helped his team to the 8A state championship game his senior season, regional semifinals his junior year and state semifinals his sophomore season
- Ended his high school career in fine fashion with a tremendous performance in the 8A state championship game
- Had nine catches for 199 yards and three touchdowns in the final, including a nifty onehanded touchdown catch
- His 199 receiving yards was a state finals record
- Also played defensive back and had what appeared to be the game-winning interception in the state championship game before a late penalty nullified the play
- In the two playoff games before the state final, Montgomery returned an interception for a touchdown in each, first for 34 yards and then 56 yards

- Had 42 catches for 892 yards and seven touchdowns his senior year en route to first-team all-state honors by the *Miami Herald*
- Ended his junior campaign with 27 catches for 556 yards and 10 touchdowns
- Coached by Mark Guandolo

Personal

- Born in Ft. Lauderdale, Fla.
- Grandson of Ruby Montgomery
- Major is agricultural economics

Community Cats

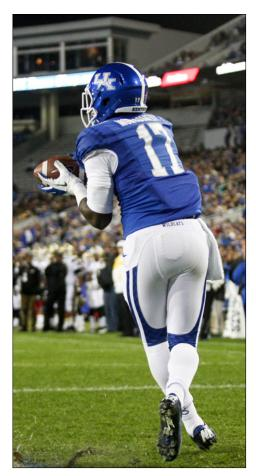
- Participated in a unique one-week service/ educational trip to Ethiopia (2015)
- Stayed after practice to spend time with the Special Olympics (2015)

Alex Says

- He chose Kentucky because he had the best chance to grow as a person
- One word to describe him on the field is "versatile"
- His sports hero is LeBron James
- Other than football he enjoys playing Connect Four
- He couldn't live without his grandparents

MONTGOMERY'S CAREER STATISTICS

Year	Pos.	G-GS	Rec.	Yds.	Avg.	TD	Long
2013	WR	8-1	16	137	8.6	2	21
2015	WR	9-0	3	18	6.0	0	10
Totals		17-1	19	155	8.1	2	21



KENTUCKY

83

Alexander Montgomery



MONTGOMERY'S 2014 GAME-BY-GAME

Opponent	Rec.	Yds.	TD
vs. UL Lafayette		DNP	
at South Carolina	0	0	0
vs. Florida	0	0	0
vs. Missouri	0	0	0
vs. Eastern Kentucky	1	2	0
vs. Auburn	0	0	0
at Mississippi State	2	16	0
vs. Tennessee	0	0	0
at Georgia	0	0	0
at Vanderbilt	0	0	0
vs. Charlotte		DNP	
vs. Louisville		DNP	
Totals	3	18	0



COLE MOSIER

OFFENSIVE TACKLE

74

6-6 • 335 • Junior-2L Walton, Ky. (Walton-Verona)

2015 - Sophomore

- Played in 11 of UK's 12 games with one start vs. EKU
- · Has played in 23 career games with three starts

2014 - r-Freshman

- Played in all 12 games, earning a starting spot against Ohio and Florida
- Helped the Wildcats score 29.2 points per game, up from 20.5 points per game in 2013

2013 - Freshman

Redshirted

High School

- Three-year starter at Walton-Verona High School. helping the Bearcats to the district championship as a senior
- Played offensive tackle, defensive tackle and punter
- Totaled 62 tackles with nine sacks during senior season as the team went 10-3
- Totaled 50 tackles including three sacks as a junior and made 67 tackles with four sacks in his sophomore season
- Was his class' most valuable player his junior and senior seasons
- An all-state honorable mention selection as a senior
- Won the Anthony Muñoz Foundation Northern Kentucky Offensive Lineman of the Year Award for 2012

KENTUCKY

- First-team All-Northern Kentucky offensive and defense lineman
- Coached by Jeff Barth

Lettered twice as a center in basketball and also put the shot for the track and field team and participated on the tennis team

Personal

- Born in Ohio Son of Jeff Mosier and Conni Nixon
- Major is political science

Community Cats

Stayed after practice to spend time with the Special Olympics (2015)

Cole Says

- His nickname is "Como"
- Other than playing in the NFL, his dream job is to be an FBI agent
- If he could witness any event, past, present or future it would be the Miracle on Ice, US vs. Russia
- The coolest thing about UK is the fans and how much they love the Big Blue Nation



6-0 • 180 • Junior-SQ Westerville, Ohio (Westerville Central)

CHARLES

MOUSHEY

WIDE RECEIVER

2015 - Sophomore

- Member of UK's track and field team
- NCAA East Preliminary Round participant where he missed a trip to NCAA Championships by two places
- Fourth at SEC Outdoor Championships in the pole vault
- Sixth at SEC Indoor Championships in the pole vault

2014 - Freshman

- Member of UK's track and field team as pole vaulter
- Outdoor NCAA East Preliminary Championships qualifier
- Finished fifth at the SEC Championships
- Season-best clearance at 17'0.75"/5.20M came at the Kentucky Relays
- Indoor SEC All-Freshman Team selection in the pole vault as he placed fourth with a clearance at 16'10"/5.13M
- · Set the UK Freshman record in the pole vault at SEC Championships

High School

ŦŁ

- · Two-year starter and letter winner as a wide receiver at Westerville Central
- Senior year stats featured 31 catches for 565 receiving yards and 13 touchdowns
- Named All-Central District honorable mention by The Associated Press and All-Metro special mention in 2012

- Caught six passes for 107 yards and two touchdowns as a junior
- Coached by Mike Marksbury
- Among the best pole vault prospects out of the state of Ohio
- A four-year letter winner in track
- All-State in the pole vault, 4x100m and 4x200m in both his senior and junior seasons
- Holds Westerville Central High School's pole vault record clearance 4.88 meters / 16 feet
- Was runner-up at the 2013 Ohio State Championships after finishing in the top 5 at the 2012 State Meet
- Has shown multi-event potential as he has amassed some impressive results in the high jump and long jump
- Chose Kentucky over Indiana and Navy

Personal

- Born in Columbus, Ohio
- Son of Charles and Tami Moushey
- Father, Charles, was a wide receiver at Dayton
- Major is kinesiology

Community Cats

Stayed after practice to spend time with the Special Olympics (2015)

Charles Says

- His nickname is "Moosh"
- Other than playing in the NFL, his dream job is to be an actor
- His life's theme song is "A Thousand Miles" by Vanessa Carlton
- · When he's not playing football he enjoys cliff jumping
- Most people don't know that he's an adrenaline junkie



ZACH MYERS

CENTER

6-3 • 305 • Senior-2L Miamisburg, Ohio (Miamisburg)

2015 - Junior

- Played in all 12 games as a key contributor on special teams
- Had a tackle in punt coverage vs. Florida
- Has played in 16 career games with one start

2014 - Sophomore

• Played in two games, UK wins over UT Martin and ULM

2013 - r-Freshman

Played in two games, including a start vs. WKU

2012 - Freshman

Redshirted

High School

- Four-year starter at offensive guard and tackle at Miamisburg (Ohio) HS
- Rated as the No. 52 offensive guard in the nation by Rivals
- Also the No. 79 guard by 24/7 Sports and the No. 85 guard by Scout
- One of the top 60 prospects in the talent-rich state of Ohio by Rivals
- Named second-team All-Southwest Ohio
- Coached by Tim Lewis
- Also played basketball
- Honor-roll student

Personal

- Born in Dayton, Ohio
- Son of Brad and Julie Myers
- Brad was an offensive lineman at UK from 1984-87
- Brad blocked for three of the top rushers in Kentucky history – George Adams, Mark Higgs and Marc Logan
- Julie played basketball at Dayton
- Graduated a semester early, May of 2016, with a degree in communications; will work on a second degree in social work

Community Cats

- Helped with the Big Blue U Move-In (2012)
- Volunteer at UK Children's Hospital "Breakfast With Santa" (2013)
- Participated in events with God's Pantry, Northern Elementary School and West Jessamine Elementary School (2014)
- Visited patients at UK Children's Hospital and Cardinal Hill Rehabilitation Center (2014)
- Visitor at Indian Summer Camp for Children (2014)
- Volunteer at Trunk or Treat and Walk a Child to School Day (2014)
- Guest speaker at Sand Springs Baptist Church (2014)
- Stayed after practice to spend time with the Special Olympics (2015)

Zach Says

- His nickname is "Butch"
- He chose Kentucky because he's a secondgeneration Wildcat and was a fan growing up
- The one thing he most looks forward to this season is playing one last season with his brothers
- One word to describe him on the field is "hardworking"
- Other than football he enjoys golfing and fishing



NAQUEZ PRINGLE

DEFENSIVE TACKLE

6-3 • 320 • Junior-JC Georgetown, S.C. (Carvers Bay/Itawamba CC)

• Enrolled in January of 2016 after transferring from Itawamba Community College (Miss.)

2014 and 2015 at Itawamba CC

- Had 21 tackles and a tackle for a loss, adding a fumble recovery in 2015 for Itawamba
- Totaled 19 tackles, two tackles for a loss, one interception and blocked two kicks as a freshman

High School

- Rated as the 25th best defensive tackle and the 31st best prospect in South Carolina by 247sports
- ESPN rated him as a three-star recruit, No. 66 at defensive tackle and the 20th best prospect in the state of South Carolina
- As a senior at Carvers Bay, had 66 tackles and six sacks, earning invitations to play in the Shrine Bowl of the Carolinas and the 2013 Under Armour All-American Combine
- Starred on both sides of the ball for Carvers Bay and after an injury to the starting kicker, stepped up and served as the team's placekicker
- Was coached by Nate Thompson at Carvers Bay who says, "He makes you look good. He works hard. He makes others work hard and makes them believe they can do what they want to do"
- Had offers from Clemson and South Carolina out of high school

Personal

- Born in Georgetown, S.C.
- Son of Nakeya Armstrong
- Major is community leadership and development

Community Cats

• Volunteer speaker at W.B. Jones auditorium event (2016)

Naquez Says

- His nickname is "Quez"
- Other than playing in the NFL, his dream job is to be a high school coach and leader in his community
- His sports hero is Emmitt Smith because he outworked his opponent
- Most people don't know he loves to be help young people who want more in life
- One word to describe him on the field is "explosive"



6-0 • 182 • Junior-2L Tallahassee, Fla. (Lincoln)

2015 - Sophomore

- Played in nine games, collecting 11 tackles, including half a tackle for a loss
- Had a pass break-up at Vandy and recovered a fumble at Georgia

2014 - Freshman

- Played in all 12 games as a reserve cornerback and nickelback
- Made 16 tackles



Kendall Randolph

- Had a great game in the win over UT Martin, making a season-high four tackles, including one tackle for loss, recovering a fumble, and knocking loose a fumble that Khalid Henderson picked up and returned for an 89-yard touchdown
- Had a pass breakup at Tennessee and a quarterback sack vs. Mississippi State

High School

- Four-star prospect by Rivals and ESPN
- Rivals ranked him the 50th-best prospect in the state of Florida
- ESPN rated him the 48th-best prospect in Florida and the 21st-best cornerback in the nation
- No. 284 in ESPN's Top 300
- Senior season featured 59 tackles, three tackles for loss, one interception, seven pass breakups and one fumble recovery
- Semper Fidelis All-American
- First-team Class 7A all-state by The Associated Press
- Junior year had 27 tackles, two tackles for loss, six interceptions, seven pass breakups and one fumble recovery
- Skilled kickoff and punt returner and also played some at quarterback, completing over 60 percent of his passes
- Team won the 7A state championship as a freshman and was 7A runner-up his junior season
- Four-year letterman, three-year starter
- Coached by Yusuf Shakir

ŦŁ

- List of offers included Oklahoma, Alabama, Arkansas, Auburn, Florida State, Georgia, Louisville, Miami (Fla.), Ole Miss, South Carolina, Stanford, Tennessee, UCLA and Vanderbilt
- Versatile athlete on the track and field team, competing in the 100- and 200-meter dashes, 4x100-meter relay, high jump and long jump

KENTUCKY



Personal

- Born in Tallahassee, Fla.
- Son of Gail Randolph and Kendall Randolph
- Plans a major in communications

Community Cats

- Stayed after practice to spend time with the Special Olympics (2015)
- Read books to students at Maxwell Elementary for Black History Month (2016)

Kendall Says

- Nickname is "Kenji"
- One word to describe him on the field is "relentless"
- When he's not playing football he enjoys reading and fishing
- He chose Kentucky because he wanted to part of making history
- His favorite part of game day is the first kickoff

RANDOLPH'S CAREER STATISTICS

Year	Pos.	G-GS	Tackles	IntYds.	PBU	FR	FC
2014	CB	12-0	16	0-0	1	1	1
2015	CB	9-0	11	0-0	1	1	0
Totals		21-0	27	0-0	2	2	1

RANDOLPH'S 2015 GAME-BY-GAME

Opponent	Tackles	Sacks	TFL-Y	FC	PBU	Int.	QBH	
vs. UL Lafayette	3	0-0	0.5-6	0	0	0	0	
at South Carolina	0	0-0	0-0	0	0	0	0	
vs. Florida	DNP							
vs. Missouri	DNP							
vs. Eastern Kentucky	2	0-0	0-0	0	0	0	0	
vs. Auburn	2	0-0	0-0	0	0	0	0	
at Mississippi State	1	0-0	0-0	0	0	0	0	
vs. Tennessee	0	0-0	0-0	0	0	0	0	
at Georgia	0	0-0	0-0	0	0	0	0	
at Vanderbilt	0	0-0	0-0	0	1	0	0	
vs. Charlotte	3	0-0	0-0	0	0	0	0	
vs. Louisville	DNP							
Totals	11	0-0	0.5-6	0	1	0	0	

RANDOLPH'S 2014 GAME-BY-GAME

Opponent	Tackles	Sacks	TFL-Y	FC	PBU	Int.	QBH
vs. UT-Martin	4	0-0	1-2	1	0	0	1
vs. Ohio	0	0-0	0-0	0	0	0	0
at Florida	0	0-0	0-0	0	0	0	0
vs. Vanderbilt	1	0-0	0-0	0	0	0	0
vs. S. Carolina	2	0-0	0-0	0	0	0	0
vs. ULM	1	0-0	0-0	0	0	0	0
at LSU	0	0-0	0-0	0	0	0	0
vs. Mississippi State	1	1-3	1-3	0	0	0	0
at Missouri	3	0-0	0-0	0	0	0	1
vs. Georgia	3	0-0	0-0	0	0	0	0
at Tennessee	1	0-0	0-0	0	1	0	0
at Louisville	0	0-0	0-0	0	0	0	0
Totals	16	1-3	2-5	1	1	0	1



TAVIN RICHARDSON

WIDE RECEIVER

6-3 • 216 • Freshman-RS Greer, S.C. (Byrnes)

2015 - Freshman

Redshirted season

High School Three-star recruit

- ESPN ranked him the 12th-best player in the state of South Carolina and 72nd-best wide receiver in the 2015 class
- Rivals ranks him the ninth-best player in South Carolina and 20th-best tight end in the 2015 class
- Played in the prestigious Shrine Bowl of the Carolinas
- Had 43 receptions his senior season for 457 yards and five touchdowns
- Had 21 kickoff returns for 457 yards his senior season
- Strong junior season with 63 receptions for 836 yards and eight touchdowns
- Had 600 receiving yards as a sophomore with four touchdowns
- No. 17 on High School Sports Report Top 100 **Rising Senior List**
- All-Region II-4A selection and was named secondteam all-area
- Was named to the High School Sports Report All-Rookie Team in 2012
- Four-year starter
- Coached by Brian Lane
- Played five years for the varsity basketball team, earning all-conference honors three years
- Chose Kentucky over offers from Central Florida, Arkansas, Florida, Louisville, Miami (Fla.), Mississippi State and Ole Miss

Personal

- Name pronounced "TAY-vin"
- Born in Greer, S.C.
- Son of Latis Richardson and Kelvin Richardson
- Dad played football at Gardner Webb and brother played at East Carolina
- Currently enrolled in undergraduate studies

Community Cats

Stayed after practice to spend time with the Special Olympics (2015)

Tavin Says

- His nickname is "Rich"
- He chose Kentucky because he wanted to help
- change the program Other than playing in the NFL, his dream job is to be a college coach
- His sport hero is his dad because he taught him everything he knows to get him to this point
- One thing most people don't know about him is that he can free-style rap





TRISTEN

SALYER

OFFENSIVE TACKLE

6-5 • 306 • Freshman-RS Oil Springs, Ky. (Johnson Central)

2015 - Freshman

Redshirted season

High School

- Four-year letter winner and two-year starter at offensive tackle where he helped the Golden Eagles compile an impressive 40-8 record during his prep career
- Earned All-Area, All-Region and All-State honorable mention as a senior
- Led JCHS to back-to-back undefeated regular seasons in 2013 and 2014
- Member of three district championship teams (2011, 2013 and 2014)
- Coached by Jim Matney
- Also lettered in basketball one season as a center
- Kentucky was his only choice of schools

Personal

- Born in Prestonsburg, Ky.
- Son of Tracey and Tony Hatfield and the late Michael Salver
- · Major is animal sciences with aspirations of being a veterinarian

Community Cats

Stayed after practice to spend time with the Special Olympics (2015)

Tristen Says

- His nickname at home "Slayer"
- He chose Kentucky because he felt a change in the program for the better and wanted to be a part of it
- One word to describe him on the field is "determined"
- His sports hero is J.J. Watt because he went from being a walk-on in college to the NFL
- Most people don't know his father passed away in 2011 and he's the main motivation for him to keeping working hard







2015 - Freshman

High School

Dayton State

Community Cats

Kynan Says

Born in Louisville, Ky.

Special Olympics (2015)

His nickname is "T.O."

Personal

Redshirted season

KYNAN

SMITH

WIDE RECEIVER

6-2 • 188 • Freshman-RS

Taylorsville, Ky. (Spencer County)

Lettered and started two seasons at Spencer

Caught 25 passes for 497 yards and two receiving

Named to the Louisville-area All-District team

Chose Kentucky over Mississippi Valley State,

Johnson C. Smith University, Virginia State and

Son of Montubua Vasser-Smith and Willie Smith

Currently enrolled in undergraduate studies

Stayed after practice to spend time with the

Other than playing in the NFL, his dream job is to

County for Coach Mike Marksbury

Also lettered in track and basketball

touchdowns as a senior

A three-star prospect by 247Sports.com

High School

- 247Sports.com ranks him one of the top-20 offensive centers in the nation and a top-40 recruit in the state of Alabama
- Helped his team to the 6A Region 4 Championship as a senior
- Won the team's Coaches Award and Leadership Award
- Coached by Shawn Raney
- Started high school career at South Pike High School in Magnolia, Miss., before moving to Alabama
- Was a four-year starter in high school
- Has a unique recruiting story, as UK coaches were caught in a rare Alabama snowstorm, abandoned their car, and hiked the last mile to the school
- UK coaches and hundreds of students stayed overnight at the school
- Jervontius said the dedication of the UK coaches was a significant factor in his commitment
- Picked Kentucky over Mississippi State and Colorado
- Also played basketball and baseball
- Member of the Fellowship of Christian Athletes

Personal

- Name is pronounced "jer-VON-tee-us"
- Born in McComb, Miss.
- Son of Robert and Cynthia Stallings
- Robert Stallings played at Southern Miss and the NFL's St. Louis Cardinals
- Brother of Tre' Stallings, former offensive lineman at Ole Miss and the NFL's Kansas City Chiefs, who now works for the Tennessee Titans
- Currently enrolled in undergraduate studies

Community Cats

- Stayed after practice to spend time with the Special Olympics (2015)
- Spoke to a class at Dixie Elementary School (2015)

Bunchy Says

- His nickname is "Bunchy"
- He chose Kentucky because of the relationships he built with the coaching staff
- He wears No. 65 because his position coach, John Schlarman, wore it at UK and it challenges him to play above expectations and be great
- His sports heroes are his dad and brothers because they've been in the NFL and that's where he's trying to go



LOGAN STENBERG

OFFENSIVE GUARD

6-6 • 318 • Freshman-RS Madison, Ala. (James Clemens)

• First-Year SEC Academic Honor Roll (2015)

2015 - Freshman Redshirted season

High School

- A three-star offensive line prospect by all four major recruiting services
- Scout ranks him the second-best offensive tackle in the state of Alabama
- ESPN lists Stenberg as the 42nd-best prospect in the state of Alabama and the 134th-best offensive tackle in the nation
- Behind his strong blocking his high school team rushed for nearly 2,000 yards last season while totaling over 3,300 yards of total offense
- Named second-team all-state in 2014 by Alabama Sports Writers Association
- Cleared the way for his running back to rush for over 1,300 yards in 2014 and earn first-team all-state honors by the Alabama Sports Writers Association
- Totaled 34 pancake blocks for the season
- Had two quarterback sacks and forced two fumbles on defense
- Played in the Alabama-Mississippi All-Star Game in 2014 and impressed there
- Four-year starter
- Coached by Wade Waldrop
- Chose Kentucky over offers from Southern Miss and Troy

Personal

- Born in Madison, Ala.
- Son of Kimberly Stenberg and David Stenberg
- · Plans a major in business management

Community Cats

 Stayed after practice to spend time with the Special Olympics (2015)

Logan Says

- His nickname is "Stenny"
- One word to describe him on the field is "nasty"
- His favorite part of game day is the Cat Walk
- He chose Kentucky because of Coach John Schlarman and for the opportunity to make UK great
- His favorite movie is Forrest Gump



CALVIN TAYLOR JR.

DEFENSIVE END

87

6-9 • 295 • Freshman-RS Augusta, Ga. (Augusta Christian)

2015 - Freshman

Redshirted season

High School

Hk

- Huge offensive line prospect
- Three-year starter at Augusta (Ga.) Christian High School

KENTUCKY

Played defensive end and left tackle on offense

2015 - r-Freshman

Played in three games as a reserve on the offensive line and special teams

2014 - Freshman

Redshirted



JERVONTIUS

CENTER

6-3 • 318 • Sophomore-SQ McComb, Miss. (Spain Park - Ala.)

- teach at his former high school His sports hero is A.J. Green His favorite part of game day is going through the tunnel before kickoff
 - Most people don't know that he loves the outdoors



STALLINGS



- Named to the All-Central Savannah River Area team as a senior
- Senior year defensive stats featured 46 tackles, seven tackles for loss, two quarterback sacks and one fumble recovery
- Helped his team to a state championship his sophomore season
- Coached by Keith Walton
- Four-year letterman in basketball
- Team won state championship his junior year
- All-state and all-region in basketball
- Member of the Spanish Club and Quiz Bowl team

Personal

- Born in Orangeburg, S.C.
- Son of Deborah Nickens and Calvin Taylor Sr.
- Currently enrolled in undergraduate studies

Calvin Says

- His favorite homecooked meal is anything his mom cooks
- Other than playing in the NFL, his dream job is to own a sports complex
- His favorite thing about football is how it gives you a chance to step outside your comfort zone
- The best advice he's ever received is surround yourself with positive people



RYAN TIMMONS

WIDE RECEIVER

5-10 • 198 • Senior-3L Frankfort, Ky. (Franklin County)

• SEC Academic Honor Roll (2014 and 2015)

2015 - Junior

- Played in 12 games with one start, charting 12 catches for 114 yards with one touchdown, including a long of 36
- Had a catch in nine of UK's 12 games, including two catches in each of the last two games
- Returned eight punts for 59 yards, including a long of 19
- Has played in 36 games with 16 starts
- Has totaled 89 receptions for 988 yards and five touchdowns in his career

2014 - Sophomore

- Played in 12 games, starting nine
- Led the Wildcats with 45 receptions for 536 yards and two touchdowns
- Had a career-high 10 catches for 95 yards in the win over Ohio
- Had five receptions for a career-high 114 yards vs. Mississippi State


KENTUCKY.

• Had touchdown catches in the wins over Vanderbilt and South Carolina

2013 - Freshman

88

• Played in all 12 games with six starts



Ryan Timmons

- Second on the team in receiving with 32 catches for 338 yards and two touchdowns
- First career touchdown at South Carolina, where he caught four passes for 36 yards
- Season-high six catches against Florida
- Caught three passes for a career-best 72 yards vs. Louisville
- Rushed the ball 12 times for 91 yards, including a 33-yard run against WKU

High School

- Dynamic playmaker who was all over the field offensively
- Played running back, wide receiver and returned kicks
- First-team all-state as a junior and senior by the Louisville Courier-Journal
- Also all-state as a senior by The Associated Press and a member of the *Lexington Herald-Leader* "Class of the Commonwealth"
- Rushed for 1,306 yards and 25 touchdowns his senior season, averaging an amazing 15.7 yards per attempt
- Caught 33 passes for 1,004 yards and 16 TDs, averaging more than 30 yards per reception
- Opponents kicked off to him only three times and he returned them all for touchdowns
- Had equally incredible numbers his junior season
- Rushed 62 times for 1,382 yards, averaging 22.3 yards per carry, and 20 touchdowns
- Also had 38 receptions for 1,100 yards, a 28.9 average, and 18 touchdowns his junior campaign
- Versatility made him difficult to define as he ranks as the nation's No. 23 running back by 247Sports. com, the No. 28 athlete by ESPN and the No. 46 wide receiver by Scout
- Five-time state champion in track
- Won the 100-meter dash as a sophomore, junior and senior
- Also the 200-meter state titlist as a junior and senior

Personal

ŦŁ

- Born in Frankfort, Ky.
- Son of Melinda Watts
- Major is community and leadership development

Community Cats

- Participated in Read Across America and an event at West Jessamine Elementary School (2014)
- Stayed after practice to spend time with the Special Olympics (2015)
- Volunteered at Indian Summer Camp and at Champ Kelly's "Champ Camp" for kids (2015)

Ryan Says

- His nickname is "Rimmons"
- Other than playing in the NFL, his dream job is to be a teacher/coach
- Most people don't know that he has a twin sister, Raven, and he's funny
- If he had to be stranded on an island with a teammate he would choose Nick Haynes because he's funny, strong and smart
- He first became interested in sports when he was five years old and his mother gave him his first football

TIMMONS' CAREER STATISTICS

Year	Pos.	G-GS	Rec.	Yds.	Avg.	TD	LG	Att.	Yds.	Avg.	TD	LG
2013	WR	12-6	32	338	10.6	2	51	12	91	7.6	0	33
2014	WR	12-9	45	536	11.9	2	56	5	-9	-1.8	0	0
2015	WR	12-1	12	114	9.5	1	36	2	1	0.5	0	4
Totals		36-16	89	988	11.1	5	56	19	83	4.4	0	33

TIMMONS'	2015 G	AME-B	Y-GAME	
Opponent	Rec.	Yds.	TD	Long
vs. UL Lafayette	1	36	0	36
at South Carolina	1	2	0	2
vs. Florida	1	20	0	20
vs. Missouri	1	4	0	4
vs. Eastern Kentucky	0	0	0	0
vs. Auburn	0	0	0	0
at Mississippi State	1	8	0	8
vs. Tennessee	2	16	13	13
at Georgia	0	0	0	0
at Vanderbilt	1	7	1	7

2016 FOOTBALL MEDIA GUIDE

TIMMONS' 2015 GAME-BY-GAME								
vs. Charlotte	2	3	0	2				
vs. Louisville	2	18	0	10				
Totals	12	114	1	36				

TIMMONS' 2014 GAME-BY-GAME									
Opponent	Rec.	Yds.	TD						
vs. UT-Martin	3	75	0						
vs. Ohio	10	95	0						
at Florida	4	42	0						
vs. Vanderbilt	3	34	1						
vs. South Carolina	5	61	1						
vs. ULM	2	8	0						
at LSU	4	24	0						
vs. Mississippi State	5	114	0						
at Missouri	4	40	0						
vs. Georgia	1	15	0						
at Tennessee	4	28	0						
at Louisville	0	0	0						
Totals	45	536	2						

TIMMONS	2013	GAM	E-BY	-GAN	1E	
Opponent	Rec.	Yds.	TD	Att.	Yds.	TD
vs WKU	1	6	0	1	33	0
vs. Miami (Ohio)	5	55	0	4	37	0
vs. Louisville	3	72	0	2	9	0
vs. Florida	6	40	0	1	9	0
at South Carolina	4	36	1	0	0	0
vs. Alabama	1	0	0	0	0	0
at Mississippi State	5	69	1	3	1	0
vs. Alabama State	2	17	0	0	0	0
vs. Missouri	0	0	0	0	0	0
at Vanderbilt	0	0	0	1	2	0
at Georgia	1	8	0	0	0	0
vs. Tennessee	4	35	0	0	0	0
Totals	32	338	2	12	91	0



30 DITALIAN TOBLER

RUNNING BACK

5-9 • 200 • Freshman-RS Jacksonville, Fla. (Sandalwood)

2015 - Freshman

Redshirted season

High School

- Played running back and strong safety for the Saints
- Coached by Adam Geis
- Also lettered in track in the 4x100m and the 100m
- Two-year letter winner in wrestling

- Earned the Riley Adams "I choose you" academic scholarship, given to one student at Sandalwood each vear
- Chose Kentucky over South Carolina and Florida

Personal

- Born in Saint Augustine, Fla.
- Son of Keesha and Fritz Milhomme
- Major is psychology

Ditalian Says

- Nickname is "D.T."
- Other than playing in the NFL, his dream job is to coach inner-city children
- If he was stranded on an island with a teammate it would be Sihiem King
- One word to describe him on the field is "savage"
- His favorite meal is chicken wings and fries



72 JON TOTH CENTER

6-5 • 310 • Senior-3L Indianapolis, Ind. (Brebeuf Jesuit)

- All-SEC third team (Phil Steele)
- Named to the 2015 Rimington Trophy Watch List (nation's top center)
- SEC Offensive Lineman of the Week for the UT Martin game by the league office (2014)
- SEC All-Freshman Team by SEC Coaches (2013)
- SEC Academic Honor Roll (2013, 2014, 2015)

2015 - Junior

Started all 12 games at center for the Wildcats and has now started in 35 consecutive games

2016 WILDCATS



- Helped UK's four-man running back rotation collect 1,855 yards, including Boom Williams averaging a school single-season record 7.1 yards per carry
- Has played in 36 career games

2014 - Sophomore

- Started all 12 games
- Named SEC Offensive Lineman of the Week in the season-opening win as he helped the Wildcats roll up 59 points and 656 yards; the 656 yards is the fourth-highest single-game mark in school history
- For the season, UK improved from 20 points per game in 2013 to 29 ppg in 2014

2013 - r-Freshman

- Played in all 12 games, starting the final 11 contests
- Named to the SEC All-Freshman Team by league coaches
- Played well at the center position, helping three different UK players rush for 400-plus yards

2012 - Freshman

Redshirted

High School

- Named to the Indiana Football Coaches Association all-state team
- Played at Brebeuf Jesuit in Indianapolis, Ind.
- Helped Brebeuf advance to the state playoffs each year he was on the varsity
- Ranked as the No. 11 player in Indiana and the No. 33 offensive guard in the nation by 24/7 Sports
- Rated the nation's No. 60 offensive tackle by Scout
- Coached by Ryan Gallogly
- · Also participated in track and field, basketball and lacrosse
- Put the shot and threw the discus for the track and field team, advancing to the state meet his senior vear
- Honor-roll student

Personal

Born in Indianapolis



HK.







- Name is pronounced "TOETH" with a long "o" sound
- Son of Jon Toth and Stacy Reifeis
- An uncle, Craig Reifeis, played college football at Miami (Fla.)
- Major is mechanical engineering

Community Cats

- Participated with the Big Blue U Move-In (2012), Read Across America (2013, '14) and an event at West Jessamine Elementary School (2014)
- Stayed after practice to spend time with the Special Olympics (2015)
- Visited patients at Shriners Hospitals for Children in Lexington, Ky. (2015)

Jon Says

- His nickname is "Toth"
- His favorite meal is a big, juicy steak
- He couldn't live without his moped
- His life's theme song is "Hello" by Adele
- Most people don't know that he speaks Spanish fluently



JARED TUCKER

CORNERBACK

5-11 • 175 • Sophomore-SQ Stone Mountain, Ga. (Stephenson)

2015 - r-Freshman

- Saw action in three games
- Combination of speed and agility gives him the potential to be a good cover corner

2014 - Freshman

Redshirted

High School

- Three-star recruit by Rivals, Scout, 247Sports and ESPN
- Led his team to the second round of the playoffs his senior year, while advancing to the quarterfinals his junior season
- Made two interceptions as a senior, along with a strong showing in kickoff and punt returns
- Great junior season with 50 tackles with five interceptions and 12 pass breakups
- Four interceptions and 17 PBU as a sophomore
- Two-year all-county pick
- Coached by Ron Gartrell
- Also an outstanding track athlete at Stephenson High School, competing in the 100- and 200-meter dashes and the 4x100 relay
- Region champion in the 100 and 200, while relay unit advanced to the state meet
- Picked Kentucky after offers from Cincinnati, Connecticut, Florida State, Indiana, Ohio State, South Carolina, South Florida and Vanderbilt

KENTUCKY.

Personal

90

• Born in Chattanooga, Tenn.



Charles Walker

- Son of Darrell Tucker and Deirdre ChamblissCousin of Keionta Davis, who plays football at
- Chattanooga
- Major in integrated strategic communication

Community Cats

• Stayed after practice to spend time with the Special Olympics (2015)

Jared Says

- Other than playing in the NFL, his dream job is to be a sports agent
- His favorite part of game day is the Cat Walk
- His favorite thing about football is the brotherhood
- His non-sports talent is singing
- The best advice he's ever received is to compete on and off the field, hold nothing back



WIDE RECEIVER

88

CHARLES

WALKER

5-11 • 203 • Junior-2L Louisville, Ky. (St. Xavier)

• SEC Academic Honor Roll (2015)

2015 - Sophomore

- Played in all 12 games with one start, finishing with five catches for 61 yards
- Was a weapon for Kentucky on special teams while fighting his way into the wide receiving rotation
- Ranked second on the team with six special teams tackles, coming in punt and kickoff coverage
- Given his first opportunity to return punts, returning three punts for a 7.3-yard average
- Had a 20-yard catch vs. Auburn

Ŧ

Has played in 24 career games with one start

2014 - Freshman

- Joined the team as a non-scholarship player and earned playing time
- Success is even more impressive when one considers that he primarily played running back in high school
- Played in all 12 games
- Caught a four-yard pass in the win over Vanderbilt
- Made three tackles on special teams during the season

High School

- Three-year starter at St. Xavier, a perennial power in the Kentucky 6A ranks
- Played mostly running back in high school, also a wide receiver and safety
- Honorable-mention all-state as a junior and senior
- Rushed for approximately 500 yards as a senior, missing five games because of injury
- District Player of the Year as a junior after rushing for more than 1,000 yards
- Coached by Mike Glaser and Will Wolford
- Played guard for the basketball team and a centerfielder in baseball
- Honor student who also was a member of the student council

Personal

- Born in Louisville
- Son of David and Jane Walker
- Major is finance and marketing

Community Cats

• Stayed after practice to spend time with the Special Olympics (2015)

Charles Says

- His nickname is "Chuck"
- Other than playing in the NFL, his dream job is to be an insurance agent
- His favorite part of game day is the atmosphere at Commonwealth Stadium
- Most people don't know that he's a ping-pong champion

WALKER'S CAREER STATISTICS												
Year	Pos.	G-GS	Rec.	Yds.	Avg.	TD	Long					
2014	WR	12-0	1	4	4.0	0	4					
2015	WR	12-1	5	61	12.2	0	20					
Totals		24-1	6	65	10.8	0	20					

WALKER'S	2015 0	AME-B	Y-GAME	1
Opponent	Rec.	Yds.	TD	Long
vs. UL Lafayette	1	12	0	12
at South Carolina	0	0	0	0
vs. Florida	0	0	0	0
vs. Missouri	0	0	0	0
vs. Eastern Kentucky	1	12	0	12
vs. Auburn	1	20	0	20
at Mississippi State	1	8	0	8
vs. Tennessee	0	0	0	0
at Georgia	0	0	0	0
at Vanderbilt	1	9	0	9
vs. Charlotte	0	0	0	0
vs. Louisville	0	0	0	0
Totals	5	61	0	20



KOBIE

B

WALKER

LINEBACKER

6-3 • 215 • Sophomore-SQ Baltimore, Md. (Our Lady of Good Counsel)

2015 - r-Freshman

Practiced with the team

2014 - Freshman

Redshirted

High School

- Three-star prospect by Rivals, Scout, 247Sports. com and ESPN
- ESPN ranked him the No. 11 player in Maryland and No. 35 safety in the nation
- 2013 Private School First-Team All-State
- Had 35 tackles as a senior, including seven for loss, two fumbles caused, a pass interception and four pass breakups
- Good junior year with 29 tackles and two interceptions
- Helped his team to a state championship his sophomore season and an 11-1 record his junior year that featured a conference title
- Was selected to play in the 2014 Offense-Defense All-American Bowl
- Coached by Bob Milloy
- Also a sprinter on the track team
- Chose Kentucky after offers from Boston College, Hawaii, Miami (Fla.), N.C. State, Oklahoma State, Old Dominion, Rutgers, Syracuse and Wisconsin

Personal

- Born in Brooklyn, N.Y.
- Son of Angela Walker and Kwaku Walker
- Major is agricultural economics

Community Cats

Stayed after practice to spend time with the Special Olympics (2015)

Kobie Says

- He chose Kentucky because he believes in Coach Stoops and he wanted to help turn the program around
- Other than playing in the NFL, his dream job is to own a training facility
- One word to describe him on the field is "relentless"
- His life's theme song is "Everything 1K" by Kodak
- His non-sports talent is juggling four balls



MARCUS WALKER

SAFETY

6-1 • 202 • Freshman-RS Lake Wales, Fla. (Lake Wales)

2015 - Freshman

Redshirt season

High School

- A four-star recruit by ESPN that ranks him the 214th-best prospect in their Top 300
- ESPN ranks him the 39th-best player in the talentrich state of Florida and the 15th-best safety in the class of 2015
- A Bright House Sports Network Top 20 football player in the Tampa Bay area at No. 17
- Missed some of his senior season with an injury but returned and helped Lake Wales to the regional quarterfinals
- Had six interceptions his junior and sophomore seasons
- Saw a lot of time as a kick returner and did well with nearly 600 all-purpose yards his junior season
- Named second-team all-state by Herald-Tribune Four-year starter who saw time at wide receiver in
- addition to free safety
- Coached by Tavaris Johnson
- Played basketball four years
- Competed in the 200-meter dash for the track and field team
- Studied in the international baccalaureate program
- Member of the principal's council
- Picked Kentucky after offers from Tennessee, Arkansas, Michigan State, Florida, Ole Miss, UCLA, Mississippi State and many others

Personal

- Born in Winter Haven, Fla.
- Son of Marcus Walker Sr. and Lashelia Nelson
- Currently enrolled in undergraduate studies





Community Cats

Stayed after practice to spend time with the Special Olympics (2015) ... Volunteered at Indian Summer Camp (2015)

Marcus Says

- Nickname is "Pooh"
 - He chose Kentucky for the opportunity and he believes in Coach Stoops
 - One word to describe him on the field is "playmaker"
- Other than play in the NFL, his dream job is to coach
- His favorite part of game day is the Cat Walk because the fan support is huge





DEFENSIVE END/LB

6-2 • 255 • Sophomore-1L Opp, Ala. (Senior)

2015 - r-Freshman

- Played in all 12 games with 11 starts at the outside linebacker/defensive end position
- Ranked seventh on the team with 39 tackles, adding 5.5 tackles for a loss and one sack
- Had two quarterback hurries, and recovered and forced a fumble
- With South Carolina threatening to tie in the fourth guarter, he picked up a fumble and raced the length of the field for a defensive two-point conversion, the final points of UK's 26-22 win



Denzil Ware

ł

KENTUCKY



- Had seven tackles in the season opener vs. UL Lafayette
- Forced a fumble vs. Florida
- Recorded first career sack in UK's win over No. 23 Missouri

2014 - Freshman

Redshirted

High School

- A four-star prospect by 247Sports.com, Scout and ESPN and a three-star recruit by Rivals
- Scout ranked him the No. 26 defensive end in the nation, while ESPN ranked him No. 113 in its ESPN Top 300 list and the 20th-best prospect in Florida and the 12th-best defensive end in the nation
- Class 7A third-team all-state as a senior
- Accumulated 56 tackles, 12 quarterback sacks and three caused fumbles
- Was a first-team all-state selection as a junior and second-team all-state as a sophomore
- Selected to play in the 2014 Offense-Defense All-American Bowl
- Three-year starter
- Coached by Tim Hatten
- Played power forward and center on the basketball team
- Selected to the school's Minority Council
- Chose Kentucky over Alabama, Clemson, Florida, Florida State, Georgia, Georgia Tech, Ohio State, Ole Miss, Texas, USC and Vanderbilt

Personal

- Born in Enterprise, Ala.
- Son of Keena Ware
- Major is community and leadership development

Community Cats

- Stayed after practice to spend time with the Special Olympics (2015)
- "Breakfast with Santa" volunteer (2015)



Denzil Says

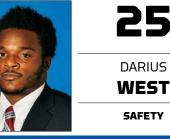
- His nickname is "Zel"
- His pregame routine consists of mom texting a prayer and him reading it before the team leaves the hotel
- His advice to young players is to stay in the books and make your grades
- His favorite part of game day is coming out of the tunnel with all the smoke and fireworks
- Most people don't know that he loves shoes

WARE'S CAREER STATISTICS

Year	Pos.	G-GS	Tackles	TFL-Yds.	Sacks-Yds.	FC	FR	PBU
2015	DE/LB	12-11	39	5.5-13	1-4	1	1	0

WARE'S 2015 GAME-BY-GAME

Opponent	Tkls.	TFL-Yds.	Sacks-Yds.	FC	FR	Int.	QBH
vs. UL Lafayette	7	1-3	0-0	0	0	0	0
at South Carolina	0	0-0	0-0	0	0	0	1
vs. Florida	3	0-0	0-0	1	0	0	0
vs. Missouri	5	2-5	1-4	0	0	0	1
vs. Eastern Kentucky	3	0-0	0-0	0	0	0	0
vs. Auburn	0	0-0	0-0	0	0	0	0
at Mississippi State	6	0.5-1	0-0	0	0	0	0
vs. Tennessee	4	1-2	0-0	0	0	0	0
at Georgia	3	0.5-1	0-0	0	0	0	0
at Vanderbilt	4	0-0	0-0	0	0	0	0
vs. Charlotte	1	0-0	0-0	0	1	0	0
vs. Louisville	3	0.5-1	0-0	0	0	0	0
Totals	39	5.5-13	1-4	1	1	0	2



6-0 • 210 • Sophomore-1L Lima, Ohio (Central Catholic)

2015 - r-Freshman

- Played in 10 games as a reserve member of the secondary, also excelling on special teams
- Finished with 17 tackles, including a season-high seven in a win over Charlotte

2014 - Freshman

Redshirt season

High School

ŦŁ

- Four-star recruit by Rivals, Scout, 247Sports.com and ESPN
- Ranked as the No. 219 overall prospect in Rivals Top 250 and ninth-best in the state of Ohio
- ESPN ranked him the eighth-best player in the state of Ohio and the 18th-best cornerback in the nation
- ESPN also ranks him No. 248 on the ESPN Top 300
- Scout ranks him the No. 21 safety in the nation
- Played in only two games as a senior because of injury

- Had 47 tackles as a junior with five interceptions, two fumbles forced, one fumble recovery and one interception returned for a touchdown leading his team to the second round of the state tournament
- Earned all-conference honors while helping team win league championship
- As a sophomore, he had 69 tackles, one interception and one fumble forced as his team went to the state semifinals
- Won the team's Sophomore Leadership Award
- Coached by Jerry Cooper
- Played forward on the basketball team and was a sprinter for the track team
- Picked Kentucky over Cincinnati, Illinois, Louisville, Michigan State, Minnesota, Penn State, Pittsburgh, Purdue, Vanderbilt, West Virginia and Wisconsin

Personal

- Born in Lima, Ohio
- Son of Yvonne Robinson and Doug West
- Doug played college football at North Dakota State
 A cousin, William White, played 11 years in the NFL
- A cousin, william write, played 11 years in the NF with Detroit, Kansas City and Atlanta
- Currently enrolled in undergraduate studies

Community Cats

 Stayed after practice to spend time with the Special Olympics (2015)

Darius Says

- Nickname is "Kendre"
- Most people don't know he has a son
- One word to describe him on the field is "energy"
 The 2016 football season is going to be one to remember
- His sports hero is Kobe Bryant because he's the greatest of all time

WEST'S CAREER STATISTICS										
Year	Pos.	G-GS	Tackles	IntYds.	PBU	FR	FC			
2015	S	10-0	17	0-0	0	0	0			

WEST'S 2015 GAME-BY-GAME

Opponent	Tackles	Sacks	TFL-Y	FC	PBU	Int.	QBH
vs. UL Lafayette	1	0-0	0-0	0	0	0	0
at South Carolina	0	0-0	0-0	0	0	0	0
vs. Florida	0	0-0	0-0	0	0	0	0
vs. Missouri	0	0-0	0-0	0	0	0	0
vs. Eastern Kentucky	2	0-0	0-0	0	0	0	0
vs. Auburn	2	0-0	0-0	0	0	0	0
at Mississippi State	4	0-0	0-0	0	0	0	0
vs. Tennessee			DN	Р			
at Georgia			DN	Р			
at Vanderbilt	0	0-0	0-0	0	0	0	0
vs. Charlotte	7	0-0	0-0	0	0	0	0
vs. Louisville	1	0-0	0-0	0	0	0	0
Totals	17	0-0	0-0	0	0	0	0



Chris Westry



6-4 • 195 • Sophomore-1L Orange Park, Fla. (Oakleaf)

CHRIS

WESTRY

CORNERBACK

- Third-Team Athlon Sports Freshman All-America (2015)
- SEC All-Freshman Team (2015)
- SEC Freshman of the Week vs. South Carolina by the SEC Office (2015)

2015 - Freshman

- Named Third-Team Athlon Sports Freshman All-America
- Tabbed to the SEC All-Freshman Team by the league coaches
- Started all 12 games at cornerback as a true freshman
- Broke up a team-leading eight passes, finishing with 36 tackles, 1.5 tackles for a loss, one sack and two interceptions, adding a QB hurry
- Picked off his first career pass to clinch UK's win at South Carolina, adding a key pass break-up, sack and QB hurry
- Was named SEC Freshman of the Week after his performance at South Carolina
- Broke up at least one pass in eight games
- Snapped Dak Prescott's streak of 289 passes without an interception at Mississippi State, keeping UK quarterback Andre' Woodson the SEC record-holder in that category

High School

- Three-star recruit by Rivals, Scout, 247Sports.com and ESPN
- Evaluated as a safety in high school, he also could play cornerback in college
- Scout ranks him the 17th-best safety in the state of Florida
- Had 34 total tackles his senior season with one interception and 12 passes defended
- Blocked two field goals his senior season
 Named *Times-Union*'s 2014 All-First Coast
- honorable mention
- A Super 24 selection
- Three-year starter in the defensive backfield
 Helped team to the district championship as a senior
- Coached by Derek Chipoletti
- Two-year member of the track team
- Picked Kentucky over offers from Auburn, Florida, South Florida, UCF, FIU, Ohio and Charlotte

Personal

- Born in Orange Park, Fla.
- Son of Tera Horne and Samuel Westry
- Currently enrolled in undergraduate studies

Chris Says

- His nickname is "Scotty Too Hotty"
- Other than playing in the NFL, his dream job is to work for Google
- One word to describe him on the field is "determined"
- His favorite part of game day is running out of the tunnel because it's the beginning of something special
- Most people don't know he's better at basketball than football

WESTRY'S CAREER STATISTICS

Year	Pos.	G-GS	Tackles	IntYds.	PBU	FR	FC
2015	СВ	12-12	36	2-3	8	0	0

WESTRY'S 2015 GAME-BY-GAME											
oponent	Tackles	Sacks	TFL-Y	FC	PBU	I					
. UL Lafayette	4	0-0	0-0	0	0						
South Carolina	2	1-8	1-8	0	1						
. Florida	1	0-0	0-0	0	0						

vs. Florida	1	0-0	0-0	0	0	0
vs. Missouri	5	0-0	0-0	0	1	0
vs. Eastern Kentucky	4	0-0	0-0	0	1	0
vs. Auburn	6	0.5-1	0-0	0	1	0
at Mississippi State	3	0-0	0-0	0	1	1
vs. Tennessee	1	0-0	0-0	0	0	0
at Georgia	5	0-0	0-0	0	1	0
at Vanderbilt	1	0-0	0-0	0	1	0
vs. Charlotte	1	0-0	0-0	0	1	0
vs. Louisville	3	0-0	0-0	0	0	0
Totals	36	1.5-9	1.8	0	8	2





STANLEY "BOOM"

WILLIAMS

RUNNING BACK

5-9 • 196 • Junior-2L Monroe, Ga. (George Walton Academy)

- All-SEC third team (Phil Steele)
- Paul Hornung Award Watch List (nation's most versatile player)
- First-Team Freshman All-America as a kickoff returner by Phil Steele's College Football (2014)
- First-Team True Freshman All-America as a kickoff returner by The Sporting News (2014)

2015 - Sophomore

- Had a strong sophomore season, starting 10 games and leading the team in rushing attempts (121), rushing yards (855) and rushing TDs (six)
- Set a new single-season UK record with a 7.1 yards per carry mark
- Caught 13 passes for 74 yards
- Opened the year with 100 yards rushing in wins over UL Lafayette and at South Carolina
- Had a strong 113-yard performance vs. Auburn and a 95-yard outing at Mississippi State the following game
- Injuries limited him to four carries vs. Tennessee and seven vs. Louisville
- Had 140 yards on 16 carries in a win over Charlotte, including two TDs
- Scored a 75-yard touchdown dash on the season's first offensive play vs. Louisiana Lafayette

2014 - Freshman

HK.

- · Led the team in rushing with 486 yards
- One of only 10 players in the nation with three touchdown runs of at least 50 yards
- His long-distance runs helped him average 6.6 yards per carry during the season, an outstanding figure

KENTUCKY

2016 FOOTBALL MEDIA GUIDE



Boom Williams

- Had a season-high 126 yards and two touchdowns at Louisville
- Rushed for 104 yards against ULM, including a 58yard run that was his longest of the season
- Ran for 98 yards against Georgia, highlighted by a 56-yarder
- Caught 17 passes for 162 yards, including a marvelous 25-yarder in overtime at Florida when he took a short pass on the right side and cut back all the way across the field, evading several tacklers en route to the TD
- Averaged 26.9 yards on kickoff returns, including a 75-yarder, while earning Freshman All-America honors as a KO returner

High School

- Four-star recruit by Rivals, 247Sports.com and ESPN
- Ranked as the No. 118 overall prospect in Rivals Top 250 and the eighth-best player in the state of Georgia
- At one point, Rivals ranked him the No. 1 allpurpose back in the nation
- Ranked No. 208 in ESPN's Top 300
- ESPN ranked him the 16th-best running back in the nation and 19th-best player in the state of Georgia
- Played in the 2014 Offense-Defense All-American Bowl, rushing six times for 45 yards and a touchdown, earning Most Valuable Player honors in the process
- Rushed for 1,416 yards and 21 touchdowns as a senior
- Atlanta Journal-Constitution All-Metro first-team selection in 2013
- Great junior season with 207 carries for 1,948 yards and 24 rushing touchdowns
- Four-year starter

94

- Burst on the scene as a freshman when he accumulated almost 500 all-purpose yards in one game
- Coached by Don Williams
- Ran the 100-meter dash for the track team
- Member of the National Honor Society

 Originally committed to Georgia before coming to Kentucky and chose the Wildcats over offers from Auburn, Clemson, Florida, Florida State, Georgia, Georgia Tech, LSU, Middle Tennessee, Mississippi State, Missouri, Notre Dame, Oregon, South Carolina, Tennessee and West Virginia

Personal

- Born in Monroe, Ga.
- Son of Stanley Sr. and Mildred Williams
- Currently enrolled in undergraduate studies

Community Cats

- Stayed after practice to spend time with the Special Olympics (2015)
- Spoke to a class at Dixie Elementary School (2015)
 Volunteered to throw out the first pitch for
- Lexington's city league 7- and 8-year-old baseball tournament (2016)

Boom Says

- His nickname is "Boom"
- His favorite part of game day is the Cat Walk because you get to see all the fans, friends, family
- Most people don't know that he can sing
- His favorite meal is pizza
- He couldn't live without his phone

WILLIAMS' CAREER STATISTICS

Year	G-GS	Att.	Yds.	Avg.	TD	LG	Rec.	Yds.	Avg.	TD	LG
2014	10-1	74	486	6.6	5	58	17	162	9.5	1	25
2015	10-10	121	855	7.1	6	75	13	74	5.7	0	22
Totals	20-11	195	1,341	6.9	11	75	30	236	7.9	1	32

WILLIAMS' CAREER STATISTICS						
Year	KOR	Yds.	Avg.	TD	Long	
2014	19	511	26.9	0	75	
2015	0	0	0.0	0	0	
Tetels	40	544	26.0	•	75	

WILLIAMS' 2015 GAME-BY-GAME

Opponent	Att.	Yds.	TD	Rec.	Yds.	TD
vs. UL Lafayette	10	135	1	0	0	0
at South Carolina	14	107	0	4	23	0
vs. Florida	16	80	0	0	0	0
vs. Missouri	7	21	0	4	7	0
vs. Eastern Kentucky	DNP					
vs. Auburn	16	113	2	1	7	0
at Mississippi State	18	95	0	2	16	0
vs. Tennessee	4	12	0	1	-1	0
at Vanderbilt	13	115	0	0	0	0
at Georgia	DNP					
vs. Charlotte	16	140	2	1	22	0
vs. Louisville	7	37	1	0	0	0
Totals	121	855	6	13	74	0

WILLIAMS' 2014 GAME-BY-GAME						
Opponent	Att.	Yds.	TD	Rec.	Yds.	TD
vs. UT-Martin	4	10	0	0	0	0
vs. Ohio	5	60	1	0	0	0
at Florida	2	2	0	2	36	1
vs. Vanderbilt	5	27	0	3	39	0
vs. South Carolina	DNP					
vs. ULM	7	104	1	0	0	0
at LSU	7	19	0	3	15	0
vs. Mississippi State	DNP					
at Missouri	12	39	0	5	58	0
vs. Georgia	9	98	1	1	1	0
at Tennessee	5	1	0	0	0	0
at Louisville	18	126	2	3	13	0
Totals	74	486	5	17	162	1



78

ZANE

WILLIAMS

DEFENSIVE TACKLE

6-4 • 290 • Senior-SQ Lexington, Ky. (Dunbar)

<u> 2015 - J</u>unior

Practiced with the team

<u> 2014 - Soph</u>omore

Continued to work with the team

2013 - r-Freshman

Practiced with the team

2012 - Freshman

Redshirted

High School

- Named academic all-state all four years at Paul Laurence Dunbar
- Three-year starter for Coach Derrick Thomas

2016 FOOTBALL MEDIA GUIDE

KLY	тп	СКА	T-J-	
IN L IV				

- Career-best game came against Tates Creek where he recorded six tackles and three quarterback sacks
- Senior year stats featured 55 tackles and 10 quarterback sacks
- Played primarily defensive tackle and defensive end for the Bulldogs

Personal

- Born in Lexington, Ky.
- Son of Brian and Kelly Williams
- Father played baseball for the Wildcats
- Major is kinesiology

Community Cats

 Assisted with Big Blue U Move-In, helping students move into their dorms (2012)

Zane Says

- Nickname is "Zulu"
- He came to Kentucky because of the great fan base
- His favorite part of game day is singing the fight
- song after the game
- His sports hero is Blake Griffin
- His dream job other than playing in the NFL is to be a physician's assistant



MASON

WOLFE

OFFENSIVE TACKLE

6-6 • 305 • Freshman-RS Henderson, Ky. (Henderson County)

• First-Year SEC Academic Honor Roll (2015)

2015 - Freshman

Redshirted

High School

- A three-star prospect by Rivals, Scout, 247sports. com and ESPN
- Helped his team to the state playoffs all four years of high school, including the quarterfinals his freshman season
- Scout ranked him the No. 1 offensive tackle in the state of Kentucky and sixth-best overall player in the state
- Rivals ranks him the fifth-best player in the state
- ESPN report on Wolfe says, "good height and bulk at this stage with room to rework body comp some and still add good mass to frame"
- His blocking helped Henderson County rush for 1,592 yards his senior season with 23 rushing touchdowns
- Helped the Colonels rush for 1,863 yards his junior season and 26 rushing touchdowns
- Named first-team all-state by The Associated Press and Louisville Courier-Journal in 2014
- A 2014 Herald-Leader Class of the Commonwealth honoree
- Three-year starter in the offensive and defensive lines

- Coached by Tony Lewis
- Picked Kentucky over California, Louisville, Missouri and Purdue

Personal

- Born in Evansville, Ind.
- Son of Ron and Julie Wolfe
- Major is kinesiology

Community Cats

• Stayed after practice to spend time with the Special Olympics (2015)

Mason Says

- His favorite meal is chicken and dumplings
- One word to describe him on the field is "smart"Other than playing in the NFL, his dream job is to
- coach and teachHis favorite movie is *The Longest Yard*
- When he's not playing football he enjoys boating and fishing



6-4 • 206 • Sophomore-TR Atlanta, Ga. (Holy Innocents' Episcopal/Cincinnati)

LUKE

WRIGHT

QUARTERBACK

2015 - Freshman at Cincinnati

- Played in four games
- Rushed once while attempting a pair of passes in the opener against Alabama A&M
- Ran once for four yards while completing a 16-yard pass against UCF

High School

- Passed for 1,080 yards and eight TDs and also rushed for 450 yards and six additional scores as a senior
- First-Team All-Region selection at QB
- Elected team captain his senior year and led the team to the Elite 8 in the playoffs
- Played in and was also named captain in the North Fulton/Forsyth Senior Bowl Game
- Named the North Fulton Forsyth Offensive Player
 of the Year
- Four-year letter winner and two-year starter under head coach Ryan Livezey
- Rushed 26 times for 209 yards and a TD as a junior
- Was 44-of-87 for 587 yards with 4 TDs
- Invited to the Elite 11 Atlanta Regionals after his junior season
- Also was a catcher on the region championship baseball team as a sophomore
- Member of the Fellowship of the Christian Athletes

2016 FOOTBALL MEDIA GUIDE

Personal

- Born in Atlanta, Ga.
- Son of Paige and Jon Wright
- Major is communications

2016 WILDCATS



Luke Says

- His nickname is "Lucas"
- His favorite song is "Record Year" by Eric Church
- One word to describe him on the field is "focused"
- Other than playing football he enjoys being on a lake
- Other than playing in the NFL, his dream job would be to work in hotel financing





YEOMANS

TRISTAN

6-2 • 190 • Sophomore-JC Waycross, Ga. (Ware County/ New Mexico Military Institute)

2015 - Freshman at Now Maxies Military In

- New Mexico Military Institute
 Was a long snapper for the Broncos in three games
- Totaled four tackles on special teams
- Transferred to Kentucky following the fall semester

High School

- Four-year letter winner and three-year starter at Ware County
- Played multiple positions in high school, including quarterback, wide receiver, free safety and long snapper
- Caught 12 passes for 101 yards as senior, while also totaling eight tackles on defense
- Helped lead the Gators to an impressive 45-8 combined record during his four seasons, including three regional titles and an appearance in the state championship game in 2012
- Also a four-year letter winner in golf, earning allregion team honors as a senior
- Member of the National Honor Society with a 4.0 grade point average
- Coached by Franklin Stephens
- Chose Kentucky over Central Arkansas, Southeast Louisiana, Georgia Southern, Kennesaw State

Personal

Tristan Says

Nickname is Stan

determined

Ч<u>к</u>

- Born in Waycross, Ga.
- Son of Tony and Suzanne Yeomans

Plans to major in accounting

swag on and off the field

 Tristan's father, Tony, played baseball at Armstrong Atlantic State

• He chose Kentucky because the coaches made him

His sports hero is Brett Favre because he brings

KENTUCKY.

95

feel he was a part of something special

His favorite movie is Law Abiding Citizen

· One word to describe him on the field is



2016 NEWCOMER BIOGRAPHIES



45 JAYLIN

BANNERMAN LINEBACKER

6-5 • 220 • Freshman-HS

Pickerington, Ohio (Pickerington Central)

High School

- A tall and speedy linebacker/defensive end who is a consensus three-star prospect
- PHS posted an impressive 34-10 record and won four straight Ohio Capital Conference Championships during his career
- Coached by Jay Sharrett
- Earned first-team All-Conference and second-team All-Central District honors in 2015
- As a junior he totaled 87 tackles, including 17 tackles for a loss in helping Pickerington go undefeated in the regular season at 10-0
- Three-star prospect by Scout.com, which ranks him as the fourth-best defensive end in Ohio and the 56th best defensive end in the nation
- Scout says, "Long framed athlete who is raw but shows signs of being a high level player in the coming years. Length will allow Kentucky to do a couple of things with him. First he can stay at defensive end and add bulk without losing athletic ability. He could also add less bulk and take a step back and line up as a linebacker depending upon the scheme the Wildcats want to run"
- Rated by 247sports as a three-star prospect and as the 37th best prospect in Ohio
- Tabbed by ESPN as the No. 37 prospect in the state of Ohio and the 96th best defensive end
- Rated by Rivals as the 48th best prospect in Ohio Also starred in basketball and track & field as a high jumper
- Had offers from Pittsburgh, Illinois, Indiana, Michigan State and Toledo

Personal

- Born in Detroit, Mich.
- Son of Yolanda Ruffin and Julius Bannerman
- · Currently enrolled in undergraduate studies

Jaylin Says

- He chose UK because it was the best fit for him
- One word to describe him on the field is "savage"
- Other than playing in the NFL, his dream job is to work in fashion and design his own clothing line

KENTUCKY.

- His sports hero is Floyd Mayweather
- Most people don't know that he can sew





BEREZOWITZ WIDE RECEIVER

5-9 • 158 • Freshman-HS Lexington, Ky. (Henry Clay)

High School

- Played wide receiver and strong safety at Henry Clay High School for Coach Sam Simpson
- Had 25 catches for 316 yards and two touchdowns as a senior
- Also had 7.5 tackles for loss as a strong safety
- Excelled in the classroom with a 4.0 unweighted and 4.8 weighted grade point average
- Member of the National Honor Society and National Society of High School Scholars
- Named Student of the Month and Scholastic Ball Report Athlete of the Week at Henry Clay

Personal

- Born in Austin, Texas
- Son of Dan and Jane Berezowitz
- Dad and grandfather played quarterback at Wisconsin-Whitewater
- · Plans a major in business analytics

Brayden Says

- His nickname is "Lil' Brez"
- He came to Kentucky because of the coaches
- He couldn't live without his phone
- One word to describe him off the field is "hands"
- Most people don't know that he's lived in four different states

36

BRYAN

WIDE RECEIVER



5-9 • 165 • Freshman-HS Lexington, Ky. (Henry Clay)

High School

뜏

- Played wide receiver and defensive back at Henry Clay High School for Coach Sam Simpson
- Had 21 catches for 297 yards as a senior
- Also had 65 tackles and three interceptions on defense
- Excelled in the classroom with a 4.0 unweighted and 4.8 weighted grade point average

- Member of the National Honor Society and National Society of High School Scholars
- Named Student of the Month and Scholastic Athlete of the Week at Henry Clay

Personal

- Born in Austin, Texas
- Son of Dan and Jane Berezowitz
- Dad and grandfather played quarterback at Wisconsin-Whitewater
- Plans a major in business analytics

Bryan Says

- His nickname is "Brez"
- He came to Kentucky because of the coaches
- One word to describe him on the field is "dependable"
- He couldn't live without his family and football Other than playing in the NFL, his dream job is to
- coach football





JORDAN BONNER

LINEBACKER

6-5 • 220 • Sophomore-JC Lyndhurst, Ohio (Brush/ Northeastern Oklahoma A&M)

Junior College

- Rated a three-star recruit and the No. 10 junior college linebacker nationally by 247sports
- Recorded 37 tackles, including 10 tackles for loss and seven sacks as a redshirt freshman in 2015 for the Norsemen
- Redshirted the 2014 season
- Will have three seasons of eligibility remaining
- Chose Kentucky over offers from Louisville, Tennessee and Nebraska

High School

- Played wide receiver and linebacker at Brush High School under Coach Jeff Wells
- Charted 65 tackles, including 6.5 for loss and two sacks as a senior
- Also had two pass breakups, two fumble recoveries and an interception
- Earned first-team All-Northeast Ohio
- · Also a standout basketball player



T.J. CARTER

90

DEFENSIVE END

6-4 • 275 • Freshman-HS Mableton, Ga. (Whitefield Academy)

High School

- Earned first-team All-South Region 6-A and firstteam All-Cobb County honors as a senior playing defensive end and offensive tackle at Whitefield Academy
- Four-year letter winner and three-year starter
- Totaled 68 tackles, including 10 for loss as a senior
- Also charted six sacks and 18 quarterback hurries
- Was the Wolfpack's sack leader as a sophomore and junior
- Named Defensive Player of the Game vs. Walker after recording six tackles for loss and a sack in addition to four pancake blocks on the offensive line as a junior
- Coached by Quinn Gray
- Chose UK over Memphis, Samford and Wyoming

Personal

- Born in Atlanta, Ga.
- Son of Jacqueline and Jerald Carter
 Currently enrolled in undergraduate studies but plans a major in computer science

T.J. Savs

- One word to describe him on the field is "intense"
- His favorite movie is Star Wars
- His sports heroes are LeBron James and Reggie White
- Most people don't know that he used to be involved in the sport of fencing
- Other than playing in the NFL, his dream job is to be a video game tester



JA'QUIZE

DEFENSIVE LINE

6-3 • 312 • Freshman-HS New Market, Ala. (Buckhorn)

High School

- Talented defensive tackle is a three-star prospect by ESPN, Scout and 247sports
- Finished his three-year career with 84 total tackles, 10 tackles for a loss and eight sacks, adding 14 QB hurries and causing a fumble

- Three-star prospect by ESPN, tabbed as the 37th best prospect in Alabama and the 77th best defensive tackle
- Tabbed by Scout as a three-star prospect, the second-best defensive tackle in Alabama and the 79th best defensive tackle in the nation
- Rated by Rivals.com as a two-star prospect
- Tabbed by 247sports as a three-star prospect, the 75th best defensive tackle in the nation and the 40th best prospect in Alabama
- Coached by David O'Conner
- Had offers from several schools but chose Kentucky over Minnesota and Purdue

Personal

- Pronounced ja-QUEZ
- Born in Huntsville, Ala.
- Son of Wanda Cross and Avery Williams
- Currently enrolled in undergraduate studies

Ja'Quize Says

- His nickname is "Quize"
- Other than playing in the NFL, his dream job is to own his own shoe store
- One word to describe him on the field is "monster"
 Most people don't know that his eyes turn
- Most people don't know that his different colors
- When he's not playing football he likes to customize shoes (paint and restore)



 -6 • 305 • Freshman-HS Sylvania, Ohio (Sylvania Northview)

High School

- A three-star offensive tackle by ESPN, Rivals and 247sports
- Rated as the 69th best offensive lineman nationally and the 36th best prospect in Ohio by 247sports
- Also played guard and center
- Four-year starter for Coach Doug Downing
- Named team captain as a senior
- Scout says, "Physical player does a great job of getting and maintaining leverage once engaged with defender. Majority of the time plays under control and balanced, showing the ability to beat a defender on own. Played tackle and center in high school. We feel he's got the raw talent to work with but a year in a college system will help him with his footwork and learning more about pass protection. Solid pick up for the Wildcats as Fortner is a player who will benefit from a season or two in the college game"
- Earned third-team All-Ohio for Division II
- Named second-team All-Northwest Ohio in 2014 and 2015
- Dual-sport athlete as he also was a center on the Northview basketball team

2016 WILDCATS



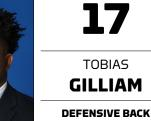
- Honor-roll student and member of the National Honor Society
- Earned President's Education Award
- Chose UK over Akron, Cincinnati, Marshall, Maryland, Toledo and Western Michigan

Personal

- Born in Cleveland, Ohio
- Son of John and Nancy Fortner
- Uncle, Don Svec, played football at Youngstown
 State
- Currently enrolled in undergraduate studies but plans a major in engineering

Luke Says

- He chose Kentucky because he loved the atmosphere
- Most people don't know that he played soccer until the eighth grade
- Other than playing in the NFL, his dream job is to be a football coach
- His sports hero is Joe Thomas because he's consistent and good at what he does
- If he had to be stranded on an island with a teammate he would choose his roommate, Drake Jackson



5-11 • 193 • Freshman-HS Dayton, Ohio (Wayne)

High School

- Consensus three-star cornerback
- Scout ranks him as the 87th best cornerback in the nation and the third-best corner in Ohio
- ESPN rates him as the 59th best cornerback in the nation and the 36th best prospect in Ohio
- Rated by Rivals as the nation's No. 46 cornerback
- Rivals.com says, "He's the ultimate competitor. He's always bringing his best. He's always ready to play football. He has a very good skill set."
- 247sports rates him as the 68th best cornerback in the nation and the 30th best prospect in the state of Ohio
- Had 46 tackles and two interceptions as a junior
- Recorded 77 tackles with 1.5 sacks as a senior
- Notched a season-high 10 tackles in a 56-17 rout of Centerville
- Also forced two fumbles and grabbed two interceptions in 2015
- Named AP First Team All-Ohio, the Southwest District and the GWOC Central Defensive Player of the Year
- Helped lead the Wayne Warriors to an undefeated regular season, its second straight regional title and appearance in the D-1 state championship game
- Was part of a stingy defense which held nine of its 10 opponents to 17 points or fewer

KENTUCKY

97

• Four-year starter for Coach Jay Minton

K



- · Wayne finished the 2015 season ranked eighth nationally and second in the state of Ohio
- Had recruiting offers from several schools but chose UK over Ohio State, Penn State, Minnesota, Pittsburgh and West Virginia

Personal

- Pronounced Tobias GILL-ee-um
- Born in Atlanta, Ga.
- Son of Donna Ellis and Raymond Gilliam
- Currently enrolled in undergraduate studies but plans a major in journalism

Tobias Says

- His nickname is "Cash"
- He chose Kentucky because he wanted to play big-time football
- Other than playing in the NFL, his dream job is to be a broadcaster on ESPN
- If he could trade places with one person for a day he would choose Floyd Mayweather





DEFENSIVE BACK

6-0 • 177 • Freshman-HS Jonesboro, Ga. (Jonesboro)

High School

- A four-star prospect by Rivals, which rates him as the 15th best cornerback in the nation and the 16th best prospect in talent-laden Georgia, 191st nationally
- ESPN tabs him as the 23rd corner in the nation and the 34th best player in Georgia
- Ranked by 247sports as a three-star recruit, as the nation's No. 37 cornerback and the 32nd best prospect in Georgia
- Scout ranks him as a three-star prospect and the 46th best cornerback overall, third-best in Georgia
- Named First-team All-State by the Atlanta Journal-Constitution
- At corner, he totaled 18 tackles and three interceptions in helping lead the Cardinals to the regional championship title
- Also forced one fumble and had one fumble recoverv
- An excellent wide receiver as he caught 68 passes for 1,008 yards and 11 touchdowns in helped lead the Cardinals to an 11-2 overall record as a senior
- Accounted for 412 receiving yards and three touchdowns as a junior, while also intercepting one pass
- Also played basketball, winning back-to-back state titles, and ran track
- Excelled in the classroom and was a member of the National Honor Society, Future Business Leaders of America and the Beta Club
- Chose UK over Auburn, Clemson and Stanford

KENTUCKY.

98

Personal

- Born in Riverdale, Calif.
- Son of Judy and Lawrence Griffin
- Brother, Jason, played football at Fort Valley State, while brother, Dominic Alexander, currently plays at Middle Georgia State
- Cousin of Cameron Sutton, who plays at Tennessee
- Currently enrolled in undergraduate studies

Jordan Says

- His nickname is "J.G."
- He chose Kentucky because it was the best place for him to pursue his dreams
- Other than playing in the NFL, his dream job is to be a college coach
- His sports heroes are his dad, brother and high school coach because they have taught him everything he knows

89

ZY'AIRE

HUGHES

ATHLETE

One word to describe him on the field is "electrifying"



6-1 • 190 • Freshman-HS Paducah, Ky. (McCracken County)

High School

- A three-star recruit by all the major recruiting services
- Can play multiple positions after seeing time at running back, quarterback, wide receiver and defensive back in high school
- Concluded his prep career with an outstanding 4,914 passing yards with 46 touchdowns, 2,779 rushing yards with 53 touchdowns and 1,128 receiving yards on 89 receptions for another 10 scores
- · After playing quarterback and receiver most of his high school career, he moved to running back his senior season and was named the 2015 Purchase Area Player of the Year by the Paducah Sun
- Compiled 1,170 rushing yards, 374 receiving yards and combined for 21 touchdowns in helping lead the Mustangs to a 10-3 record and a berth in the KHSAA Class 6A playoffs
- Earned 2015 All-State honorable mention by the Courier-Journal
- Fifth-highest scorer in the state as a senior, accounting for 128 points (17 TD runs, four receiving and one 2-point conversion)
- Completed 172 of 294 passes for 2,446 yards and 23 scores with just eight interceptions as a sophomore guarterback
- Also ran 116 times for 634 yards and 16 touchdowns

consolidated

뜏

- Coached by Shawn Jackson at McCracken County
- Played his freshman season at Lone Oak High School before the McCracken County schools

- For the Purple Flash, he was 81 of 130 passing for 1,253 yards and 14 scores in just five games
- In addition, he ran 61 times for 390 yards and nine TDs
- Teammate of incoming freshman Wells Purdom
- Chose Kentucky over Louisville and Purdue

Personal

- Pronounced ZY-air
- Born in Paducah, Ky.
- Son of Sheila Hughes-Rouse
- · Currently enrolled in undergraduate studies

Zy'Aire Says

- He chose UK because he's loyal to his state
- · One word to describe him on the field is "patient" • Other than playing in the NFL, his dream job is to
- be the President of the United States
- Most people don't know that he was born with his umbilical cord wrapped around his neck and the doctors brought him back to life





KORDELL LOONEY

DEFENSIVE TACKLE

6-3 • 285 • Freshman-HS Springfield, Ohio (Springfield)

High School

- A three-star recruit who was rated the No. 57 defensive tackle nationally and No. 42 player in Ohio by 247sports
- Rated No. 36 by Rivals
- Totaled 93 tackles and seven sacks in just two seasons of varsity football
- Didn't start playing varsity football until his junior year of high school
- Two-time first-team All-Greater Western Ohio Conference honoree
- Second-team AP Southwest All-District as a senior
- Blue-Grey All-American Bowl Watch List
- Two-sport athlete at Springfield as he also played basketball
- Coached by Maurice Douglass
- Chose UK over Louisville, Illinois and Pittsburgh

Personal

- Born in Springfield, Ohio
- · Son of La'Rese Watkins, Rudolph Looney and Debra Stout
- Currently enrolled in undergraduate studies but plans a major in accounting

Kordell Says

- His nickname is "Loon"
- He chose Kentucky because he loves the people, the school and the coaching staff
- Other than playing in the NFL, his dream job is to be an accountant
- One word to describe him on the field is "hungry"
- His favorite meal is chicken Alfredo





80 GRANT

McKINNISS

PUNTER

6-1 • 210 • Freshman-HS Findlay, Ohio (Findlay)

High School

- A four-star recruit who is rated the nation's No. 4 punter according to Scout
- Earned Three Rivers Athletic Conference first-team honors as a placekicker four straight seasons and was a first-team selection as a punter three seasons in a row
- Two-time first-team All-Northwest Ohio honoree
- Converted 38 of 40 PAT kicks and 10 of 11 field goals, including a season-long 52-yarder as a senior
- Averaged 39.4 yards on punts and put 11 of 32 kicks inside the 20-yard line
- As a junior, averaged 40.8 yards on 41 punts, dropping 12 punts inside the 20-yard line
- Converted 40 of 42 PAT attempts and was 5-for-8 in field goal attempts, including a school-record 53-yarder
- While kicking off in 2014, had 44 of his 60 kickoffs downed for touchbacks
- Earned second-team All-State honors as a junior, marking his second consecutive year honored
- Named MaxPreps 2012 Freshman All-American First Team
- Also earned third team All-Ohio Division I as a freshman
- For his career, connected on 148 of 159 PAT attempts and 29 field goals
- His 235 points ties him for the sixth-highest total for points by a kicker in the Ohio prep football record books
- One of the Elite 88 high school seniors selected to compete in the 10th annual Offense-Defense All-American Bowl and the 2016 Ohio High Football Coaches Association North-South All-Star Classic
- Also letter three seasons as a guard on the basketball team
- Chose Kentucky over Toledo, Clemson, Penn State, Purdue and Michigan State

Personal

- Born in Findlay, Ohio
- Son of Angie and Patrick McKinniss
- Currently enrolled in undergraduate studies but plans a major in psychology

Grant Says

- One word to describe him on the field is "determined"
- His sport hero is Kobe Bryant because he's a legend
- When he's not playing football he enjoys spending time with family and friends
- Other than playing in the NFL, his dream job is to be a sports psychologist



54

COLTON

LONG SNAPPER

6-3 • 221 • Freshman-HS Nashville, Tenn. (Lipscomb Academy)

High School

- Four-year letter winner and two-year starter at Lipscomb Academy for Coach Scott Tillman
- Member of the National Honor Society and **IGNITE-Business**
- Active in the community with 62 hours in community service
- Founded Lipscomb's Fellowship of Christian Athletes chapter
- Named to the 2016 National Guard Honor Roll
- Also lettered one season in track and field in the shot put
- Chose Kentucky over Vanderbilt, Harding, Furman, Birmingham Southern

Personal

- Born in Gainesville, Fla.
- Son of Jeff and Deidra Piatt
- Currently enrolled in undergraduate studies but plans a major in business and communications

Colton Says

- His nickname is "String-Money"
- He chose Kentucky because of the culture surrounding UK football and a chance to be a part of it all
- Other than playing in the NFL, his dream job is to be a sports broadcaster
- One word that describes him on the field is "determined"
- Most people don't know he is an only child



6-2 • 294 • Freshman-HS Paducah, Ky. (McCracken County)

High School

- A four-year varsity starter at center
- Played for Coach Shawn Jackson at McCracken County High School
- Named All-Western Kentucky Conference (2013, 2014. 2015)
- 2015 All-Purchase Area Football Team

PIATT

- · Lead his team to three 6A District Championships
- Helped lead McCracken County's offense to an average of 43 points a game which ranked 2nd in the state in scoring offense
- Excelled in the classroom with a 3.98 GPA
- Named Mr. McCracken County
- Also lettered one season as a center on the basketball team
- Teammate of incoming freshman Zy'Aire Hughes
- Chose UK over Southeast Missouri State and Murray State

Personal

- Born in Mayfield, Ky.
- Son of Tripp and Allyson Purdom
- Grandfather, John Waters, played football at Western Kentucky
- Currently enrolled in undergraduate studies

Wells Says

- He chose Kentucky because he's born and raised in Kentucky and he's always wanted to be a Wildcat
- Other than playing for the NFL, he says his dream job is to work for ESPN
- The thing he most looks forward to this season is getting a chance to prove himself
- Most people don't know that he rides horses
- His sports hero is Tim Tebow because of his leadership on and off the field



6-6 • 251 • Freshman-HS Springboro, Ohio (Springboro)

High School

- A 3-star tight end who is rated the No. 47 tight end and No. 43 player in Ohio by 247sports
- Voted team captain his senior season and hauled in 35 catches for 394 yards and a touchdown
- Also key in the Panthers' perimeter run and passing game
- Helped Springboro finish 11-3 and advance to the second round of the Division I, Region 2 playoffs
- Named Greater Western Ohio All-Conference
- Earned an invitation to the 2016 Ohio High Football Coaches Association North-South All-Star Classic
- Hauled in 23 catches for 256 yards and four touchdowns as a junior

and 8.0 rebounds per game as a senior

Pittsburgh, Toledo and Wake Forest

Also a letter winner and team captain on the

basketball team at Springboro, averaging 9.4 points

Excelled in the classroom as he was a three-time

Basketball Scholar Athlete and earned the United

States Marine Corps' Distinguished Athlete Award

Picked UK over Bowling Green, Cincinnati, West

Virginia, Eastern Michigan, Miami (Ohio), Ohio,

KENTUCKY

99

Coached by Ryan Wilhite

H.



Personal

- Born in Dayton, Ohio
- Son of Jay and Robin Rigg
- Grandfather, Joe Miko, played football at Ohio, while brother, Jordan, played at Miami (Ohio) and brother, Jake, played at Walsh University
- Major is biology

Justin Says

- His nickname is "Rigg"
- He chose Kentucky because of the education, the football and the relationships
- Other than playing in the NFL, his dream job is to be a veterinarian
- One word to describe him on the field is "aggressive"
- He couldn't live without his dogs



DAVONTE

CORNERBACK

6-2 • 187 • Freshman-HS Lexington, Ky. (Henry Clay)

High School

- On top of being one of the best cornerbacks in the state as a senior, he also was a running back, using his speed to score seven touchdowns (four rushing, two receiving and one 91-yard kickoff return)
- As a junior he rushed for 492 yards on 35 carries and six touchdowns, while recording 32 tackles and two interceptions, including one for a touchdown on defense
- Led the team in tackles three straight seasons, including a team-high 100 tackles and one interception in 2015
- Coached by Sam Simpson who said, "Davonte possesses the on-the-field instincts and off-thefield work ethic that belong to the elites. Davonte is a hard worker. He's a selfless individual. He doesn't command a lot of attention; he doesn't require all of that. He's a team player"
- Named Defensive Player of the Year and first-team all-city by the Lexington Herald-Leader as a senior
- A 2015 Herald-Leader "Class of Commonwealth" honoree
- Helped the Blue Devils advance to the second round of the playoffs with a 7-5 record in 2015
- Four-year letterwinner in track, helping the Blue Devils win the 2015 and 2016 state title
- Class 3A state track champion in the 100 meters (10.85) as a sophomore
- Finished second in the state in 2015 in the 4x400 relay
- Winner of the 400-meter dash and second in the 100 meters at the 2015 Fayette County Public Schools Track and Field Championships
- Picked UK over Georgia, Louisville, Notre Dame and Ohio State

KENTUCKY

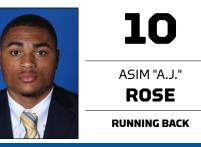
100

Personal

- Born in Lexington, Ky.
- Son of Laura Lancaster and Derek Robinson
- Grandfather, Tony Lancaster, played football at Murray State
- Currently enrolled in undergraduate studies

Davonte Says

- His nickname is "D-Rob."
 He chose Kentucky because it's in his hometown and he bleeds blue
- One word to describe him on the field is "exciting"
 Other than playing in the NFL, his dream job is to
- be a coach/trainer
- His sports hero is Deion Sanders



6-1 • 200 • Freshman-HS Cleveland, Ohio (Garfield Heights)

High School

- A 3-star, versatile athlete who is rated the No. 34 athlete in Ohio by 247sports
- Stepped in for an injured teammate at quarterback and passed for 616 yards and 10 touchdowns, while running 94 times for 770 yards and 12 scores
- Earned an invitation to the 2016 Ohio High Football Coaches Association North-South All-Star Classic
- Named to the Northeast Ohio Conference All-Lake Division first team as a junior after leading his team to a conference championship and a Division Il playoff appearance
- Coached by Chuck Reisland who said "He's got tremendous size and he's going to get bigger. He runs track and played basketball. He's just a very talented player and a great athlete"
- Has been involved with the Boy Scouts for 13 years, earning his Eagle Scout in 2014
- Picked UK over Indiana, Iowa and Minnesota


Personal

- Born in Raleigh, N.C.
- Son of Shauna Scott-Rose, Asim Rose Sr.
- Currently enrolled in undergraduate studies

A.J. Says

ŦŁ

- He chose Kentucky because of the coaching staff, the academics and the campus
- Other than playing in the NFL, his dream job is to be a police officer
- One word to describe him on the field is "cold"
- Most people don't know that he's an Eagle Scout
- His non-sports talent is back flips



19

KAYAUNE

ROSS

WIDE RECEIVER

6-6 • 225 • Sophomore-JC West Chester, Ohio (Lakota West/Phoenix College)

Junior College

- A three-star recruit out of high school
 Caught 15 passes for 210 yards and two touchdowns in four games before injury sidelined him as a freshman at Phoenix College (Ariz.) in
- 2014Redshirted the 2015 season
- Will have three seasons of eligibility remaining

High School


- Reunited with former high school teammates Kyle Meadows, Mikel Horton and George Asafo-Adjei
- Named second-team All-Greater Miami Conference in 2011 for Coach Larry Cox at Lakota West High School
- Named Lakota West Athlete of the Year
- Also played basketball and ran track
- Picked UK over offers from Arizona State, Oregon and N.C. State

Personal

- Pronounced KAY-waun
- Born in Hamilton, Ohio
- Son of Tasha Hudson, Loretha Hudson and Bo Ross
- · Currently enrolled in undergraduate studies

Kayaune Says

- Other than playing for the NFL, he says his dream job is to coach
- When he's not playing football he enjoys reading and watching football
- His life's theme song is "Changes" by Tupac
- One word to describe him on the field is "raw"





DREW SCHLEGEL

LINEBACKER

5-11 • 202 • Freshman-HS Parker, Colo. (Regis Jesuit)

High School

• Three-year starter and team captain at Regis Jesuit for Coach Mark Nolan

- Charted 115 tackles, including 83 solo tackles, 16 tackles for loss, five sacks, three interceptions and two defensive touchdowns as a senior
- Totaled 100 tackles in his junior season
- Also lettered two seasons as a back for the rugby team, leading the Raiders to a state championship his senior season
- Picked UK over Wyoming, Colorado State and San Diego for football and Army West Point for rugby

Personal

- Born in Conifer, Colo.
- Son of Mike and Angela Schlegel
- Mike was a tackle and team captain at Kentucky from 1992-95
- Plans a major in business

Drew Says

- His nickname is "IC3"
- He chose Kentucky because his dad played at UK and his dream was to play for the Wildcats
- His sports hero is Isaiah Canaan because he's the greatest player of all time and he overcame adversity
- Other than playing for the NFL he says his dream job is to be a boxer
- His favorite meal is fried shrimp



BENJAMIN

26

SNELL JR.

RUNNING BACK

5-11 • 220 • Freshman-HS Westerville, Ohio (Westerville Central)

High School

- Three-star recruit who ranks in the top 50 running backs nationally by every major recruiting service
- Rated as the No. 41 running back nationally and No. 27 junior in Ohio by 247sports
- Rivals ranks him the No. 38 prospect in Ohio
- Helped lead Westerville Central to two Ohio Capital Conference titles, three straight Division I playoff appearances and an overall 35-6 record during his prep career
- Totaled 1,826 rushing yards, 264 yards receiving and 29 touchdowns as a senior
- Ran for 241 yards on 20 carries with three touchdowns in a single game
- Named OCC Cardinal Division Player of the Year and AP All-Central District Offensive Player of the Year
- Two-time first-team All-Central District and Division I All-Ohio
- Earned an invitation to the 2016 Ohio High Football Coaches Association North-South All-Star Classic
- Equally impressive his junior season when he compiled 2,077 rushing yards, 291 receiving yards and 28 touchdowns (26 rushing and two receiving)
- Coached by John Magistro

• Chose UK over Iowa, Cincinnati, Boston College, Toledo and West Virginia

Personal

- Born in Columbus, Ohio
- Son of April and Benjamin Snell
- Benjamin was a running back at Ohio Northern and was drafted by the Baltimore Ravens in 1998
- Currently enrolled in undergraduate studies but plans a major in business

Benjamin Says

- His nickname is "22 Shotz"
- His favorite meal is peanut butter and jelly sandwiches with banana
- He chose Kentucky because he loves the atmosphere and the city of Lexington
- One word to describe him on the field is "learner"
- Other than playing in the NFL, his dream job is to own his own business

ママ

ROLAND

WALDER

LINEBACKER



6-3 • 215 • Freshman-HS Dayton, Ohio (Trotwood-Madison)

High School

- Ranked the No. 29 inside linebacker nationally and the No. 32 prospect overall in Ohio, according to the 247Sports
- Rated the No. 40 middle backer nationally by Rivals
- An all-around athlete, playing wide receiver as well
- Named Southwest Ohio Division III Defensive Player of the Year and was a first-team all-state selection after an impressive senior season that saw him record 62 tackles, including seven sacks
- Offensively, he had 16 receptions for 280 yards and three touchdowns
- Had a great junior season with 92 tackles and three forced fumbles
- Helped Trotwood-Madison advance to at least the state semifinals all four years of his prep career
- Three-year starter for Coach Jeff Graham
- Reunites with high school teammate Kei Beckham
- Chose UK over offers from Nebraska, Purdue, Cincinnati, Syracuse, Bowling Green, Pittsburgh and Toledo

Personal

- Born in Dayton, OhioSon of Rachele Walder
- Currently enrolled in undergraduate studies

Roland Says

- His nickname is "Glizzy"
 He chose Kentucky because of academics and the football program
- Other than playing in the NFL, his dream job is to be in law enforcement

• One word to describe him on the field is "everywhere"





JAMAR

6-3 • 234 • Freshman-HS Forestville, Md. (Bishop McNamara)

High School

- A three-star recruit who ranks as a top 100 outside linebacker by Scout despite not playing football until his junior year of high school
- Dual sport athlete in basketball and football
- Came on the recruiting scene after a great junior season which saw him chart 74 tackles and a 75yard interception return for a touchdown
- As a senior, he helped lead the Mustangs to the Washington Catholic Athletic Conference playoff berth for the first time in five years with 59 tackles, including five sacks and two interceptions, one he returned 68 yards for a touchdown
- Coached by Keith Goganious
- As standout basketball player, he also received several college scholarship offers after averaging 11.4 points during his junior year
- Earned back-to-back MVP honors at Bishop McNamara in basketball
- Chose UK after receiving football offers from Old Dominion, Miami (Ohio), Boston College, Hampton, Virginia and Rutgers

Personal

- Born in Alexandria, Va.
- Son of Bridgette and Jerry Watson
- · Currently enrolled in undergraduate studies

Jamar Says


H.

- His nickname is "Boogie"
 He chose Kentucky because it's in the best football conference in the world
- Other than playing in the NFL, his dream job is to be a police officer
- His favorite part of game day is putting on his uniform
- Most people don't know about him that he is a tap dancer

2016 FOOTBALL MEDIA GUIDE



2016 WILDCATS





LANDON

67

YOUNG

OFFENSIVE LINEMAN

6-7 • 305 • Freshman-HS Lexington, Ky. (Lafayette)

High School

102

- A five-star recruit by Rivals and 247Sports
- No. 1 prospect in Kentucky and No. 12 overall prospect in the nation by 247sports
- Named top offensive lineman in the U.S. Army All-American Game for the West squad who won, 37-9
- Rivals' national analyst Mike Farrell said "He has tremendous feet and length. Young has always looked the part of a five-star and he was easily the best offensive tackle on the West team at the U.S. Army All-American Bowl"

- Helped the Lafayette Generals average 36.7 points per game and advance to the Class 6A state title game
- Two-time first-team all-state selection by the Courier-Journal and The Associated Press
- A 2015 Herald-Leader "Class of Commonwealth" honoree
- A phenomenal athlete who was a three-sport standout
- Six-year letterwinner in wrestling and four-year letter winner in track and field in the shot and discus
- Won the 2016 KHSAA state wrestling title, finished his senior year with a 19-0 record on the mat
- Ranked as the state's top wrestler at 285 after finishing fourth in the state as a junior
- Three-time Class 3-A track and field champion in the discus
- Won the 2015 state shot up title and finished second in 2016
- Named the 2014 Gatorade Kentucky Boys Track and Field Athlete of the Year
- 2013 USATF National Junior Olympics Track and Field Championships runner-up in both the shot put and discus
- Coached in football by Eric Shaw
- Member of the National Honor Society ٠

- President of Lafayette's Future Farmers of America chapter and also a member of the Beta Club and Fellowship of Christian Athletes
- Chose UK over offers from Alabama and Auburn

Personal

- Born in Grayson County, Ky.
- Son of Angela and Randall Young
- · Currently enrolled in undergraduate studies but plans a major in animal science

Landon Says

- He chose Kentucky because he wants to help start a legacy
- Other than playing in the NFL, his dream job is to be a veterinarian
- His favorite movie is Oh Brother, Where Art Thou?
- Most people don't know that he's learning to play the banjo
- When he's not playing football he enjoys hunting, fishing and farming



2016 FOOTBALL MEDIA GUIDE



2015 HIGHLIGHTS

Art Still Selected to College Football Hall of Fame

Art Still, whose dominance at defensive end helped lead Kentucky to some of its greatest moments in school history, was named to the College Football Hall of Fame by the National Football Foundation.

Originally from Camden, N.J., Still played at Kentucky from 1974-77 under Coach Fran Curci. Still helped the Wildcats to a 19-4 record in his final two seasons. UK went 9-3 in his junior year, winning a share of the Southeastern Conference championship, and capped the season with a 21-0 blanking of North Carolina in the Peach Bowl. The Cats were ranked 18th in the final Associated Press poll.

UK posted a 10-1 mark in his senior season, finishing the campaign No. 6 in the final AP ranking. The Wildcats went 7-3 against Top-20 ranked teams his last two seasons, winning the last five in a row vs. ranked foes Florida, North Carolina, West Virginia, at Penn State and at LSU. Paced by Still's dominating performances, Kentucky led the SEC in total defense and rushing defense.

Still was a four-year starter who totaled 327 tackles during his career, an amazing figure for a defensive end. Quarterback sacks were not kept during his career and tackles for loss are available only for his senior year, when he compiled 22 TFL a school record that "Still" stands.

One interesting fact about Still is that he also saw significant action on offense as a tight end in short-yardage or goalline situations, averaging approximately 15 plays per game and frequently helping pave the way for touchdowns or first downs. Kentucky rushed for 269.1 yards per game in 1976, the second-highest mark in school history, and rushed for 228.7 yards per game in 1977.

Still was a unanimous first-team All-America selection in 1977 as chosen by AP, United Press International, Football Writers Association of America, the American Football Coaches Association, Newspaper Enterprise Association, Walter Camp Football Foundation, The Sporting News and Football News.

Still was a finalist for the Lombardi Award and the UPI National Lineman of the Year. He was the Brooks-Irvine Memorial Football Club of South Jersey College Player of the Year.

To read more about Still's accomplishments go to UKAthletics.com



KENTUCKY

104

ŦŁ



UK's win over No. 23/25 Missouri marked head coach Mark Stoops' first win over a ranked opponent and snapped the Tigers' 11-game road winning streak , which was the third-longest active streak in the nation.

- The Wildcats finished at 5-7 in 2015, just one win shy of bowl eligibility for the second straight season but there were many positive highlights along the way.
- The win over South Carolina marked UK's first road win since a 2010 win at Louisville, snapping a 22game losing skid.
- The USC win was UK's first SEC road win since defeating Georgia in 2009.
- UK's win over No. 23/25 Missouri marked its first win over a ranked opponent since upsetting South Carolina in 2010, snapping an 18-game losing streak to ranked teams.
- The win over No. 23/25 Missouri marked Stoops' first win over a ranked opponent and snapped Missouri's 11-game road winning streak, which was the third-longest active streak in the nation.
- The win over No. 23/25 Missouri marked UK's first win over a defending SEC Eastern Division Champion since 2006 vs. Georgia.
- UK's win over Eastern Kentucky marked the first overtime win in the Stoops era and tied for the largest fourth-quarter comeback (behind by 14) in school history.
- UK's first six games were decided by eight points or less. Dating back to 1881, Kentucky had never opened a season with six consecutive games decided by eight points or less.
- Kentucky did not allow a Florida score in the second half, the first time the Cats have shut out an opponent in the 2nd half since vs. ULM on Oct. 11, 2014.
- Kentucky allowed their fewest points vs. Florida (14) since Nov. 15, 1986 (3).
- Kentucky allowed their fewest yards of total offense against Florida (245) since Nov. 15, 1986 (241).
- Kentucky held Florida scoreless in the second half for just the third time in the last 30 seasons (1986, 2005, 2015).
- Kentucky held Florida to less than 60 offensive plays for just the third time in the last 30 seasons (1986, 2008, 2015).

Fresh Faces

- UK started four freshmen in the season opener, including RT George Asafo-Adjei, TE C.J. Conrad, DE/LB Denzil Ware (redshirt) and CB Chris Westry.
- UK started three true freshmen for the first time since 2000.
- Fourteen freshmen played in the season opener, including Asafo-Adjei, Conrad, Ware, Westry, LB Josh Allen, DB Derrick Baity, DE Tymere Dubose, DB Mike Edwards, LB Nico Firios, RB Sihiem King, LB Jordan Jones, DE Adrian Middleton, WR Thaddeus Snodgrass and DB Darius West.
- In UK's comeback win over Eastern Kentucky, UK did not start a senior on offense for the first time since starting lineups are available, dating back to 1993.
- Kentucky had one of the youngest offenses in the nation in 2015. UK's three offensive seniors were offensive linemen Jordan Swindle and Zach West, along with wide receiver Joey Herrick.

Fewest Seniors at Offensive Skill Positions (QB, RB, WR, TE) in 2015

UCF - 0 Kentucky - 1 Nevada - 1 Old Dominion - 1 Pitt - 1 Syracuse – 1 Wake Forest - 1

Fewest Seniors on Offense in 2015

Florida State - 2 Nevada - 2 Pitt - 2 Wake Forest - 2 Kentucky - 3 Old Dominion - 3



All-Star Games



Farrington Huguenin A.J. Stamps NFLPA Collegiate Bowl

Josh Forrest

Reese's Senior Bowl

C.J. Johnson East-West Shrine Game

Consecutive Sell-Outs in the New CWS

- After a \$120-million reinvention, Kentucky witnessed consecutive sell-out crowds in The New CWS for the first time since 2009.
- In the opening-win over UL Lafayette, 62,933 filled the 61,000 capacity stadium, and in the SEC home opener vs. Florida, a crowd of 63,040 filled The New CWS. Despite inclement weather, a total of 63,380 attended UK's matchup with in-state foe EKU.
- The UK-Auburn game, UK's first home Thursday game since 1939, marked a new high of 63,407 at The New CWS.

Conrad, Westry Earn Freshman <u>All-America Accolades/All-SEC Nods</u>

- Kentucky tight end C.J. Conrad and cornerback Chris Westry earned Third-Team Athlon Sports All-Freshman recognition and Freshman All-SEC honors.
- Kentucky has had 25 players earn Freshman All-America honors, dating back to 1986.
- It marks the second consecutive year UK has had a freshman honored, including kicker Austin MacGinnis and tailback Boom Williams in 2014.

- Conrad and Westry were also named 2015 Southeastern Conference All-Freshman in a voting of the league coaches.
- Conrad led all SEC freshman tight ends with 15 catches, collecting 149 yards and a touchdown.
- Westry started all 12 games for the Wildcats, ranking second among SEC freshmen with 10 passes defended.
- Had a team-high eight pass break-ups, adding 36 tackles, one QB hurry and two interceptions.

Four Wildcats Earn All-SEC Honors

- Kentucky football standouts Josh Forrest, Cory Johnson, Jon Toth and Boom Williams earned postseason All-Southeastern Conference honors from Phil Steele Publications
- Johnson was named second team after leading all SEC defensive linemen with 67 tackles, playing in 11 of UK's 12 games with nine starts.
- Collected a team-high eight tackles for a loss, adding two sacks, an interception, two quarterback hurries and a forced fumble.
- Forrest earned third-team accolades as he led UK in tackles for the second consecutive season.
- Started all 12 games at middle linebacker, collecting 93 tackles, six tackles for a loss, a clubhigh 3.5 sacks, adding two interceptions, five pass break-ups and two quarterback hurries.
- Toth earned third-team honors as he helped pave the way for Williams to rush for 7.1 yards per carry in 2015, ranking third in the nation and tops in the SEC.
- Toth played in 35 games in his three-year career and led the team in 2015 with 66 knockdown blocks.
- Williams was a third team running back after rushing for 855 yards in 10 games in 2015, totaling six touchdowns and a school-record 7.1 yards per carry average
- Had five games of over 100 yards rushing in 2015, including a career-high 140 yards on just 16 carries in a win over Charlotte.



Kentucky saw back-to-back sellout crowds open the newly renovated \$120-million Commonwealth Stadium in 2015. Against UL Lafayette, 62,933 filled CWS, while 63,040 sold out the 61,000 capacity stadium in the SEC home opener.

Honoring the Cats in 2015

C.J. Conrad, Freshman, TE, #87

- Freshman All-America, third team, Athlon Sports
- SEC All-Freshman Team
- Mackey Award Tight End of the Week Honorable Mention (9/28)
- John Mackey Award Midseason Watch List (nation's top tight end)

Mike Edwards, Freshman, S, #27

• SEC Freshman of the Week vs. Charlotte

Josh Forrest, Senior, LB, #45

- All-SEC, third team (Phil Steele)
- Butkus Award Watch List (nation's top linebacker)
- Bednarik Award Watch List (nation's top defender)

Landon Foster, Senior, P, #9

- AFCA All-State Good Works Team
- SEC Community Service Team
- Academic All-America, CoSIDA, first team
- Wuerffel Trophy Finalist
- Campbell Trophy Semifinalist
- (Scholar-Athlete Award)CoSIDA Academic All-District
- COSIDA Academic All-District

Cory Johnson, Senior, DT, #67

- All-SEC, second team (Coaches)
- All-SEC, second team (Phil Steele)
- SEC Defensive Lineman of the Week vs. Missouri

Austin MacGinnis, Sophomore, PK, #99

- Preseason 2nd-team All-SEC (Coaches)
- Preseason 3rd-team All-SEC (Media)
- Lou Groza Award Watch List (nation's top placekicker)

Jordan Swindle, Senior, OT, #70

- Preseason 3rd-team All-SEC (Coaches)
- Academic All-America, CoSIDA, second team
- CoSIDA Academic All-District

A.J. Stamps, Senior, S, #1

- Preseason 3rd-team All-SEC (Coaches)
- Preseason 3rd-team All-SEC (Media)

Jon Toth, Junior, Junior, C, #72

- All-SEC. third team (Phil Steele)Rimington Trophy Watch List
- Rimington Trophy Watch List (nation's top center)

Charles Walker, Sophomore, WR, #88

CoSIDA Academic All-District

Chris Westry, Freshman, CB, #21

- Freshman All-America, third team, Athlon Sports
- SEC All-Freshman Team
- SEC Defensive Player of the Week vs. South
- Carolina by CollegeFootballMadness.com
- SEC Freshman of the Week vs. South Carolina by the SEC office

Boom Williams, Sophomore, RB, #18

 All-SEC, third team (Phil Steele)
 Paul Hornung Award Watch List (nation's most versatile player)



KENTUCKY

105

H.



UK averaged 61,295 fans last season, the most since averaging 66,070 in 2010.

Foster, Swindle Named Academic All-America

- Kentucky senior punter Landon Foster was selected as a first-team Academic All-American and senior offensive tackle Jordan Swindle was tabbed second-team by the College Sports Information Directors Association.
- Foster, a second-team selection in 2014, and Swindle were the 18th players in Kentucky history to earn Academic All-America honors.
- Foster is the fourth Kentucky player to earn Academic All-America honors in multiple seasons, joining Greg Lahr (1989, 1991), Hayden Lane (2005-06) and Tim Masthay (2007-08).
- Foster sported a 3.97 cumulative GPA as a double major in marketing and finance.
- Swindle owned a 3.91 GPA as a kinesiology major.

SEC Academic Honor Roll

- A total of 26 players earned a spot on the SEC Academic Honor Roll in 2015. In order to earn a place, a student-athlete must meet several qualifications, including a 3.0 grade-point average for his entire career or the previous academic year. Here's the list:
 - Logan Blue Finance/Economics David Bouvier - Business Management Miles Butler - Economics Will Tom Collins - Elementary Ed/Social StudiesEd

C.J. Conrad - Undergraduate Studies Tanner Fink - Political Science Landon Foster - Finance/Marketing Greg Hart - Integrated Strategic Communication Nick Haynes - Economics/Business Management Joey Herrick - Communication

KENTUCKY

106

ŦŁ

Jacob Hyde - Social Work/Sociology Jojo Kemp - Community and Leadership Development Ryan Kendall - Business Management Jarrett LaRubbio - Undergraduate Studies Austin MacGinnis - Finance/Business Management/Marketing Kelly Mason - Accounting Zach Myers - Communication Kendall Randolph - Communication Max Strong - Business Management/Finance

Jordan Swindle - Exercise Science

Fred Tiller - Community and Leadership Development

Ryan Timmons - Community and Leadership Development



Senior punter Landon Foster represented UK at the 2016 Allstate Sugar Bowl as a member of the Allstate AFCA Good Works Team.

Jon Toth - Mechanical Engineering/Spanish Patrick Towles - Business Management/Political Science

Charles Walker - Finance/Marketing Zach West - Sociology

Foster Named to Allstate AFCA Good Works Team

- Senior punter Landon Foster was named to the 2015 Allstate AFCA (American Football Coaches Association) Good Works Team[®].
- He was one of 22 student-athletes selected, including one of just 11 Football Bowl Subdivision players, honored for making a positive impact on others and their communities.



Seniors Landon Foster and Jordan Swindle were named to the CoSIDA Academic All-America squad.



2015 KENTUCKY FOOTBALL STATISTICS

REC	CORD	OVERALL	HOME	AWAY	NEUTRAL
ALL	GAMES	5-7-0	4-4-0	1-3-0	0-0-0
CON	NFERENCE	2-6-0	1-3-0	1-3-0	0-0-0
NO	N-CONFERENCE	3-1-0	3-1-0	0-0-0	0-0-0
	DATE	OPPONENT	W/L	SCORE	ATTENDANCE
	Sep 05, 2015	UL LAFAYETTE	W	40-33	62933
*	Sep 12, 2015	at South Carolina	W	26-22	82178
*	Sep 19, 2015	FLORIDA	1	9-14	63040
		1 LOTTIDIT	-	514	03040
*	Sep 26, 2015	#23 MISSOURI	Ŵ	21-13	58008
*	1 /		W W		
*	Sep 26, 2015	#23 MISSOURI		21-13	58008
	Sep 26, 2015 Oct 03, 2015	#23 MISSOURI EASTERN KENTUCKY		21-13 OT 34-27	58008 63380

L

L

w

L

3-27

17-21

58-10

24-38

92746

30301

56195

62512

at Georgia

at Vanderbilt

CHARLOTTE

LOUISVILLE

Nov 07, 2015

Nov 14, 2015

Nov 21, 2015

Nov 28, 2015

*

RUSHING	GP	ATT	GAIN	LOSS	NET	AVG	TD	LONG	AVG/G
Stanley Williams	10	121	924	69	855	7.1	6	75	85.5
Jojo Kemp	12	98	573	18	555	5.7	6	47	46.2
Mikel Horton	12	82	336	18	318	3.9	3	21	26.5
Sihiem King	12	11	127	0	127	11.5	1	62	10.6
Patrick Towles	11	71	231	167	64	0.9	5	33	5.8
Drew Barker	5	25	81	36	45	1.8	1	17	9.0
Ryan Timmons	12	2	4	3	1	0.5	0	4	0.1
Garrett Johnson	12	1	0	0	0	0.0	0	0	0.0
Team	12	8	0	13	-13	-2.4	0	0	-1.1
Total	12	419	2276	324	1952	4.7	22	75	162.7
Opponents	12	510	2579	226	2353	4.6	24	63	196.1

TEAM STATISTICS	UK	ОРР
FIRST DOWNS	222	250
Rushing	100	119
Passing	103	112
Penalty	19	19
RUSHING YARDAGE	1952	2353
Rushing Attempts	419	510
Average Per Rush	4.7	4.6
Average Per Game	162.7	196.1
TDs Rushing	22	24
PASSING YARDAGE	2512	2377
Comp-Att-Int	218-397-16	196-343-11
Average Per Pass	6.3	6.9
Average Per Catch	11.5	12.1
Average Per Game	209.3	198.1
TDs Passing	10	14
TOTAL OFFENSE	4464	4730
Average Per Play	5.5	5.5
Average Per Game	372.0	394.2
KICK RETURNS: #-Yards	30-653	45-937
PUNT RETURNS: #-Yards	11-81	23-235
INT RETURNS: #-Yards	11-164	16-216
FUMBLES-LOST	13-6	19-9
PENALTIES-Yards	69-676	68-610
PUNTS-AVG	63-39.6	61-39.9
TIME OF POSSESSION/GAME	29:17	30:43
3RD-DOWN CONVERSIONS	67/179	69/175
4TH-DOWN CONVERSIONS	13/19	12/21

PASSING	G	EFFIC	CMP-ATT-INT	РСТ	YDS	TD	LNG	AVG/G
Patrick Towles	11	112.00	183-326-14	56.1	2148	9	53	195.3
Drew Barker	5	92.68	35-70-2	50.0	364	1	42	72.8
Team	12	0.00	0-1-0	0.0	0	0	0	0.0
Total	12	108.31	218-397-16	54.9	2512	10	53	209.3
Opponents	12	122.41	196-343-11	57.1	2377	14	75	198.1

RECEIVING	G	NO.	YDS	AVG	TD	LONG	AVG/G
Dorian Baker	12	55	608	11.1	3	53	50.7
Garrett Johnson	12	46	694	15.1	2	39	57.8
Jeff Badet	12	29	430	14.8	2	45	35.8
Blake Bone	11	20	210	10.5	1	40	19.1
C.J. Conrad	12	15	149	9.9	1	28	12.4
Stanley Williams	10	13	74	5.7	0	22	7.4
Ryan Timmons	12	12	114	9.5	1	36	9.5
Mikel Horton	12	10	140	14.0	0	28	11.7
Charles Walker	12	5	61	12.2	0	20	5.1
Jojo Kemp	12	4	12	3.0	0	9	1.0
Sihiem King	12	4	6	1.5	0	6	0.5
Alexander Montgomery	9	3	18	6.0	0	10	2.0
Patrick Towles	11	1	1	1.0	0	1	0.1
T.V. Williams	4	1	-5	-5.0	0	0	-1.2
Total	12	218	2512	11.5	10	53	209.3
Opponents	12	196	2377	12.1	14	75	198.1

PUNTING	NO.	YDS	AVG	LONG	TD	FC	120	BLKD
Landon Foster	61	2459	40.3	53	2	16	14	1
Team	1	5	5.0	5	0	0	0	0
Bryan Kirshe	1	31	31.0	31	0	0	0	0
Total	63	2495	39.6	53	2	16	14	1
Opponents	61	2432	39.9	55	3	27	24	0

PUNT RETURNS	NO.	YDS	AVG	TD	LONG
Ryan Timmons	8	59	7.4	0	19
Charles Walker	3	22	7.3	0	11
Total	11	81	7.4	0	19
Opponents	23	235	10.2	1	84

INTERCEPTIONS	NO.	YDS	AVG	TD	LONG
J.D. Harmon	3	25	8.3	0	25
Josh Forrest	2	81	40.5	1	81
Chris Westry	2	3	1.5	0	3
Cory Johnson	1	0	0.0	0	0
A.J. Stamps	1	35	35.0	0	35
Khalid Henderson	1	0	0.0	0	0
Mike Edwards	1	20	20.0	1	20
Total	11	164	14.9	2	81
Opponents	16	216	13.5	1	53

KICK RETURNS	NO.	YDS	AVG	TD	LONG
Sihiem King	23	498	21.7	0	48
J.D. Harmon	4	128	32.0	0	60
Alexander Montgomery	1	16	16.0	0	16
Jabari Johnson	1	6	6.0	0	6
Ryan Timmons	1	5	5.0	0	5
Total	30	653	21.8	0	60
Opponents	45	937	20.8	1	100

FIELD GOALS	FGM-FGA	РСТ	01-19	20-29	30-39	40-49	50-99	LG	BLK
Austin MacGinnis	13-17	76.5	0-0	5-5	4-5	4-6	0-1	48	0
Miles Butler	4-4	100.0	0-0	2-2	1-1	1-1	0-0	46	0

ŦŁ.

KENTUCKY.

2015 **REVIEW**

SCORING	TD	FGS		PAT	S		DXP	SAF	PTS
SCORING	שו	rus	кіск	RUSH	RCV	PASS	DAP	SAF	PIS
Austin MacGinnis	0	13-17	22-23	0-0	0	0-0	0	0	61
Stanley Williams	6	0-0	0-0	0-0	0	0-0	0	0	36
Jojo Kemp	6	0-0	0-0	0-0	0	0-0	0	0	36
Patrick Towles	5	0-0	0-0	0-0	0	0-0	0	0	30
Miles Butler	0	4-4	11-12	0-0	0	0-0	0	0	23
Dorian Baker	3	0-0	0-0	0-0	0	0-0	0	0	18
Mikel Horton	3	0-0	0-0	0-0	0	0-0	0	0	18
Jeff Badet	2	0-0	0-0	0-0	0	0-0	0	0	12
Garrett Johnson	2	0-0	0-0	0-0	0	0-0	0	0	12
Josh Forrest	1	0-0	0-0	0-0	0	0-0	0	0	6
Sihiem King	1	0-0	0-0	0-0	0	0-0	0	0	6
Drew Barker	1	0-0	0-0	0-0	0	0-0	0	0	6
Mike Edwards	1	0-0	0-0	0-0	0	0-0	0	0	6
C.J. Conrad	1	0-0	0-0	0-0	0	0-0	0	0	6
Ryan Timmons	1	0-0	0-0	0-0	0	0-0	0	0	6
Blake Bone	1	0-0	0-0	0-0	0	0-0	0	0	6
Cory Johnson	1	0-0	0-0	0-0	0	0-0	0	0	6
Denzil Ware	0	0-0	0-0	0-0	0	0-0	1	0	2
Total	35	17-21	33-35	0-0	0	0-0	1	0	296
Opponents	41	14-19	37-38	1-2	1	1-1	0	0	329

SCORE BY QUARTER		1ST	2ND	3RD	4	тн	от	TOTAL
Kentucky		96	63	66	(54	7	296
Opponents		73	84	92	5	80	0	329
ALL PURPOSE	G	RUSH	REC	PR	KOR	IR	тот	AVG/G
Stanley Williams	10	855	74	0	0	0	929	92.9
Garrett Johnson	12	0	694	0	0	0	694	57.8
Sihiem King	12	127	6	0	498	0	631	52.6
Dorian Baker	12	0	608	0	0	0	608	50.7
Jojo Kemp	12	555	12	0	0	0	567	47.2
Total	12	1952	2512	81	653	164	5362	446.8
Opponents	12	2353	2377	235	937	216	6118	509.8

TOTAL OFFENSE	G	PLAYS	RUSH	PASS	TOTAL	AVG/G
Patrick Towles	11	397	64	2148	2212	201.1
Stanley Williams	10	121	855	0	855	85.5
Jojo Kemp	12	98	555	0	555	46.2
Drew Barker	5	95	45	364	409	81.8
Mikel Horton	12	82	318	0	318	26.5
Total	12	816	1952	2512	4464	372.0
Opponents	12	853	2353	2377	4730	394.2

					TACKLES			PASS	DEF		FUMB	LES	DI KD	
	DEFENSIVE LEADERS	GP-GS	SOLO	AST	TOTAL	TFL/YDS	SACKS NO-YARDS	INT-YDS	BRUP	QBH	RCV-YDS	FF	BLKD KICK	SAF
45	Josh Forrest	12-12	39	54	93	6.0-27	3.5-20	2-81	5	2		1		
1	A.J. Stamps	12-10	37	30	67	0.5-5		1-35	8					
67	Cory Johnson	11-9	27	40	67	8.0-28	2.0-17	1-0	1	2	1-77	1	1	
15	Marcus McWilson	11-9	32	34	66	1.5-8	1.0-7		2	1		1		
22	Khalid Henderson	11-5	34	28	62	6.5-20	2.0-15	1-0	2	2	1-0	1	•	
33	Ryan Flannigan	9-7	25	28	53	0.5-1	-	•	2	2			•	
91	Farrington Huguenin	12-12	25	27	52	4.0-21	1.5-10	•	2	3	1-0		1	
6	Jason Hatcher	9-5	17	22	39	5.5-22	2.0-16	•	3	1			•	
35	Denzil Ware	12-11	22	17	39	5.5-13	1.0-4			2	1-0	1		
27	Mike Edwards	12-5	25	14	39	2.0-4		1-20	2	-		1		
21	Chris Westry	12-12	23	13	36	1.5-9	1.0-8	2-3	8	1				
96	Regie Meant	10-4	14	17	31	1.5-4	1.0-4							
24	Blake McClain	12-7	19	12	31	1.0-1			5			1		
11	J.D. Harmon	12-0	13	15	28			3-25	2	1		1		
47	Jabari Johnson	12-3	10	18	28	2.0-20	0.5-2							
69	Matt Elam	12-4	10	13	23	0.5-1				-				
90	Melvin Lewis	6-4	8	12	20	2.0-8	1.0-5							
16	Cody Quinn	10-8	13	6	19	1.0-2	•		2	-	1-0			
29	Derrick Baity	12-4	14	5	19	1.0-1			2					
25	Darius West	10-0	12	5	17									
19	Joey Herrick	9-0	7	7	14				-					-
94	Courtney Miggins	11-0	5	7	12	0.5-1	•	•	•	•		·	•	
5	Kendall Randolph	9-0	6	5	11	0.5-6			1		1-0	•		•
34	Jordan Jones	8-0	3	7	10	0.5 0	·	•	-	·	1-0	•	•	•
7	Daron Blaylock	11-0	1	8	9			•	•	•		•	•	•
99	Adrian Middleton	4-0	3	5	8	•	•	·	•	•	•	•	•	
88	Charles Walker	12-1	4	2	6	•	•	•	•	•	•	•	•	•
3	Fred Tiller	7-0	2	3	5	•	•	•	•			•	•	•
41	Josh Allen	12-0	1	3	4	1.5-4	0.5-2	•	1	1	•	•	•	-
17	Alexander Montgomery	9-0	2	1	3	1.5-4		•	1	1	•	•		•
14	Patrick Towles	9-0 11-10	3		3	•	•	•	•	•	•	•	•	•
2				•		•		•	•		•	•	•	•
2	Dorian Baker	12-12	2		2		•		•	•	•	•		•
59	Garrett Johnson	12-11	1	1	2	•	•	•		•		•	•	•
59 57	Kelly Mason	12-0	1		1	•	•		•	•	1-0			•
	Zach Myers	12-0	·	1	1	•	•	•	•	•	•	•	•	•
40	Nico Firios	3-0	1		1		•		•	•		•	•	•
20	Kengera Daniel	3-0		1	1			•	•	·	•			
6	Blake Bone	11-1	1	•	1						•			•
74	Cole Mosier	11-1	1	•	1				•	•		•		•
36	Jacob Hyde	4-0		1	1	•		•						
3	Jojo Kemp	12-1	1		1					•	1-0	1		
98	Tymere Dubose	4-0	1		1	•		•		•	•			
9	Landon Foster	12-0		1	1			<u> </u>						
	Total	12	465	463	928	53-206	17-110	11-164	48	18	9-77	9	2	
	Opponents	12	435	340	775	84-329	30-191	16-216	45	27	6-34	8	1	

108 KENTUCKY. **K**.

KENTUCKY.

109



Game	Score	First Downs	Time of Possession	Rushing (No-Yds-TD)	Passing (Cmp-Att-Int-Yds-TD)	Total Offense (Plays-Yds-TD)	3rd Down Conversions	Fumbles- Lost
KENTUCKY	40	18	22:55	26-178-2	16-34-1-257-3	60-435-5	5-of-14	1-0
vs. UL Lafayette	33	25	37:05	47-247-4	26-41-2-232-0	88-479-4	7-of-19	2-2
KENTUCKY	26	19	31:48	38-207-3	21-29-1-192-0	67-399-3	4-of-14	3-0
at South Carolina	22	22	28:12	34-195-1	17-27-1-222-1	61-417-2	2-of-10	1-0
KENTUCKY	9	14	28:07	41-115-0	8-24-2-126-0	65-241-0	6-of-18	0-0
vs. Florida	14	16	31:53	37-120-2	13-22-1-125-0	59-245-2	2-of-11	1-0
KENTUCKY	21	18	31:02	38-120-1	22-27-0-249-2	65-369-3	9-of-14	2-0
vs. Missouri	13	24	28:58	33-111-0	18-35-0-227-1	68-338-1	6-of-14	1-0
KENTUCKY	34	24	28:45	36-55-2	29-42-2-329-3	78-384-5	7-of-16	1-1
vs. EKU	27	20	31:15	51-180-2	19-32-0-183-2	83-363-4	8-of-18	2-1
KENTUCKY	27	25	30:33	33-138-3	27-44-1-359-0	77-497-3	5-of-13	0-0
vs. Auburn	30	21	29:27	47-152-3	17-28-0-255-0	75-407-3	11-of-18	0-0
KENTUCKY	16	30	32:51	33-163-1	30-52-3-260-0	85-423-1	8-of-16	0-0
at Mississippi State	42	30	27:05	36-204-3	26-36-1-382-3	72-586-6	5-of-11	0-0
KENTUCKY	21	18	30:17	32-165-1	16-33-1-184-1	65-349-2	2-of-13	1-1
vs. Tennessee	52	21	29:43	43-249-3	16-26-1-233-2	69-482-5	8-of-15	3-1
KENTUCKY	3	8	22:24	24-79-0	9-23-2-101-0	47-180-0	3-of-12	1-1
at Georgia	27	21	37:36	520-300-2	10-19-0-90-1	71-390-3	5-of-13	3-2
KENTUCKY	17	12	29:03	37-225-1	15-34-2-127-1	71-352-2	4-of-16	1-1
at Vanderbilt	21	13	30:57	42-135-0	13-26-0-166-2	68-301-2	6-of-17	3-2
KENTUCKY	58	22	32:12	44-415-6	16-29-0-129-0	73-544-6	7-of-16	1-1
vs. Charlotte	10	14	27:48	48-146-0	11-25-2-87-1	73-233-1	3-of-17	2-1
KENTUCKY	24	14	31:24	37-92-2	9-26-1-199-0	63-291-2	7-of-17	2-1
vs. Louisville	38	20	28:36	40-314-4	10-26-3-175-1	66-489-5	6-of-12	1-0

2016 FOOTBALL MEDIA GUIDE

GAME-BY GAME RUSHING

(No-Yds-TD)	Barker	Horton	Kemp	King	Timmons	Towles	B. Williams
vs. UL Lafayette	DNP	6-28-1	3-34-0	0-0-0	1-(-3)-0	6-(-16)-0	10-135-1
at South Carolina	DNP	2-20-1	13-78-1	1-1-0	0-0-0	4-8-1	14-107-0
vs. Florida	DNP	9-21-0	8-22-0	0-0-0	0-0-0	8-(-8)-0	16-80-0
vs. Missouri	DNP	6-11-0	13-66-0	0-0-0	1-4-0	9-21-1	7-21-0
vs. EKU	DNP	9-13-0	14-46-1	0-0-0	0-0-0	13-(-4)-1	DNP
vs. Auburn	DNP	5-10-1	5-3-0	0-0-0	0-0-0	7-12-0	16-113-2
at Mississippi State	3-20-0	1-2-0	2-2-0	3-31-0	0-0-0	6-13-1	18-95-0
vs. Tennessee	DNP	14-109-0	4-24-0	0-0-0	0-0-0	9-20-1	4-12-0
at Georgia	0-0-0	9-35-0	12-48-0	2-4-0	0-0-0	1-(-8)-0	DNP
at Vanderbilt	4-26-0	4-5-0	8-53-1	0-0-0	0-0-0	8-26-0	13-115-0
vs. Charlotte	6-2-0	4-20-0	11-165-3	5-91-1	0-0-0	DNP	16-140-2
vs. Louisville	12-(-3)-1	13-44-0	5-14-0	0-0-0	0-0-0	0-0-0	7-37-1

GAME-BY GAME RECEIVING

(Rec-Yds-TD)	Badet	Baker	Bone	Conrad	Kemp	Herrick	Horton	Johnson	Timmons	Walker	B. Williams
vs. UL Lafayette	1-37-1	3-50-0	3-34-1	0-0-0	2-3-0	0-0-0	0-0-0	5-85-1	1-36-0	1-12-0	0-0-0
at S. Carolina	4-62-0	4-51-0	2-10-0	0-0-0	1-0-0	0-0-0	1-5-0	4-39-0	1-2-0	0-0-0	4-23-0
vs. Florida	1-45-0	4-38-0	0-0-0	0-0-0	0-0-0	0-0-0	1-13-0	1-10-0	1-20-0	0-0-0	0-0-0
vs. Missouri	1-7-0	5-51-1	1-5-0	3-55-1	0-0-0	0-0-0	0-0-0	6-119-0	1-4-0	0-0-0	4-7-0
vs. EKU	4-59-1	8-86-2	7-85-0	0-0-0	1-9-0	0-0-0	4-51-0	3-25-0	0-0-0	1-12-0	DNP
vs. Auburn	5-67-0	6-66-0	2-17-0	3-22-0	0-0-0	0-0-0	0-0-0	9-160-0	0-0-0	1-20-0	1-7-0
at Miss. State	3-19-0	7-56-0	1-8-0	6-56-0	0-0-0	0-0-0	0-0-0	5-74-0	1-8-0	1-8-0	2-16-0
vs. Tennessee	3-29-0	5-43-0	1-22-0	1-6-0	0-0-0	0-0-0	1-19-0	2-50-1	2-16-0	0-0-0	1-(-1)-0
at Georgia	1-16-0	3-31-0	1-5-0	0-0-0	0-0-0	DNP	0-0-0	3-49-0	0-0-0	0-0-0	DNP
at Vanderbilt	2-50-0	7-42-0	0-0-0	1-8-0	0-0-0	DNP	0-0-0	1-9-0	1-7-1	1-9-0	0-0-0
vs. Charlotte	4-39-0	0-0-0	2-24-0	1-2-0	0-0-0	0-0-0	1-6-0	5-33-0	2-3-0	0-0-0	1-22-0
vs. Louisville	0-0-0	3-94-0	0-0-0	0-0-0	0-0-0	0-0-0	2-46-0	2-41-0	2-18-0	0-0-0	0-0-0

GAME-BY-GAME PASSING

(Cmp-Att-Int-Yds-TD)	Towles	Barker
vs. UL Lafayette	16-34-1-257-3	DNP
at South Carolina	21-29-1-192-0	DNP
vs. Florida	8-24-2-126-0	DNP
vs. Missouri	22-27-0-249-2	DNP
vs. EKU	29-42-2-329-3	DNP
vs. Auburn	27-44-1-359-0	DNP
at Mississippi State	23-42-2-218-0	7-9-1-42-0
vs. Tennessee	16-33-1-184-1	DNP
at Georgia	8-21-2-96-0	1-2-0-5-0
at Vanderbilt	10-26-1-67-0	5-8-1-60-1
vs. Charlotte	DNP	16-29-0-129-0
vs. Louisville	3-4-1-71-0	6-22-0-128-0

110 KENTUCKY. **K**

GAME-BY-GAME PUNTING

(No-Yds-Avg-LG-In20)	Foster
vs. UL Lafayette	4-182-45.5-52-0
at South Carolina	5-182-36.4-47-1
vs. Florida	5-201-40.2-45-2
vs. Missouri	5-214-42.8-51-2
vs. EKU	5-203-40.6-51-1
vs. Auburn	4-143-35.8-42-0
at Mississippi State	4-153-38.2-47-2
vs. Tennessee	6-239-39.8-45-1
at Georgia	7-296-42.3-53-1
at Vanderbilt	5-206-41.2-46-1
vs. Charlotte	3-114-38.0-49-2
vs. Louisville	8-326-40.8-46-1

GAME-BY-GAME FIELD GOALS

FG Made (Miss)	MacGinnis	Butler
vs. UL Lafayette	44 24 (46)	DNP
at South Carolina	29	DNP
vs. Florida	29 22 45	DNP
vs. Missouri	-	DNP
vs EKU	-	-
vs. Auburn	28 31	-
at Mississippi State	44 (48) 48 32	DNP
vs. Tennessee	-	DNP
at Georgia	32	-
at Vanderbilt	38 (37)	DNP
vs. Charlotte	-	21 46 32
vs. Louisville	(51)	20

2016 FOOTBALL MEDIA GUIDE

2015 **REVIEW**



GAME-BY GAME DEFENSIVE LINE (Tackles-Tackles-For-Loss-Sacks)

Game	Elam	Hatcher	Huguenin	J. Johnson	C. Johnson	Lewis	Meant	Middleton	Ware
vs. UL Lafayette	6-0-0	DNP	2-0-0	7-0.5-0	DNP	9-1-0	5-0-0	1-0-0	7-1-0
at South Carolina	0-0-0	DNP	5-0-0	3-1-0	1-0-0	1-1-1	2-0-0	0-0-0	0-0-0
vs. Florida	0-0-0	2-0-0	7-1-0	4-0.5-0.5	6-0.5-0.5	0-0-0	4-1-1	0-0-0	3-0-0
vs. Missouri	0-0-0	8-1-0	2-0-0	0-0-0	11-1-1	2-0-0	DNP	0-0-0	5-2-1
vs. EKU	2-0-0	7-0.5-0	6-0-0	1-1-0	19-2.5-1	5-0-0	DNP	0-0-0	3-0-0
vs. Auburn	6-0-0	7-1-1	3-0-0	5-0-0	1-0-0	3-0-0	4-0.5-0	0-0-0	0-0-0
at Mississippi State	1-0-0	DNP	5-0-0	0-0-0	8-0-0	DNP	1-0-0	0-0-0	6-0.5-0
vs. Tennessee	2-0-0	0-0-0	0-0-0	0-0-0	3-1-0	DNP	4-0-0	0-0-0	3-0.5-0
at Georgia	3-0-0	0-0-0	4-0-0	8-0-0	2-0-0	DNP	4-0-0	0-0-0	3-0.5-0
at Vanderbilt	1-0-0	8-2-0	10-0-0	0-0-0	8-1-0	DNP	5-0-0	0-0-0	4-0-0
vs. Charlotte	2-0.5-0	4-1-1	6-3.0-1.5	0-0-0	6-1-0	DNP	4-0-0	4-0-0	1-0-0
vs. Louisville	0-0-0	3-0.5-0	2-0-0	0-0-0	2-1.5-0	DNP	0-0-0	0-0-0	3-0.5-0

GAME-BY GAME LINEBACKERS (Tackles-Tackles-For-Loss-Sacks-Pass Breakups)

Game	Allen	D. Blaylock	Firios	Forrest	Flannigan	Henderson	Jones
vs. UL Lafayette	1-0-0-0	1-0-0-0	1-0-0-0	15-1-1-3	DNP	9-1-1-0	3-0-0-0
at South Carolina	0-0-0-0	0-0-0-0	0-0-0-0	7-0-0-1	DNP	12-1-0-0	0-0-0-0
vs. Florida	0-0-0-0	1-0-0-0	DNP	8-0-0-0	DNP	9-0-0-0	0-0-0-0
vs. Missouri	0-0-0-0	3-0-0-0	DNP	9-2-1-0	8-0-0-2	DNP	2-0-0-0
vs. EKU	0-0-0-0	1-0-0-0	DNP	10-1-1-1	11-0-0-0	1-0-0-0	3-0-0-0
vs. Auburn	0-0-0-0	1-0-0-0	DNP	9-0-0-0	5-0-0-0	4-0.5-0-0	DNP
at Mississippi State	0-0-0-0	0-0-0-0	DNP	6-1-1-0	4-0-0-0	2-0.5-0-0	DNP
vs. Tennessee	0-0-0-0	0-0-0-0	DNP	2-1-0-0	5-0-0-0	4-2-0-0	0-0-0-0
at Georgia	0-0-0-1	0-0-0-0	DNP	10-1-0-0	8-0-0-0	9-0-0-0	0-0-0-0
at Vanderbilt	0-0-0-0	0-0-0-0	DNP	1-0-0-0	2-0-0-0	4-0-0-0	1-0-0-0
vs. Charlotte	3-1.5-0.5-0	2-0-0-0	DNP	8-0.5-0-0	7-0.5-0-0	5-1-1-2	0-0-0-0
vs. Louisville	0-0-0-0	0-0-0-0	DNP	8-0-0-0	3-0-0-0	4-0.5-0-0	1-0-0-0

GAME-BY GAME DEFENSIVE BACKS (Tackles-Pass Breakups-Int.)

Game	Edwards	Harmon	McClain	McWilson	Quinn	Randolph	Stamps	Tiller	West	Westry
vs. UL Lafayette	1-0-0	6-0-1	0-0-0	7-0-0	4-0-0	3-0-0	4-1-0	0-0-0	1-0-0	4-0-0
at South Carolina	0-0-0	2-0-0	4-0-0	5-0-0	3-1-10	0-0-0	9-1-0	0-0-0	0-0-0	2-1-1
vs. Florida	0-0-0	2-0-1	3-0-0	7-0-0	0-0-0	0-0-0	2-1-0	0-0-0	0-0-0	1-0-0
vs. Missouri	0-0-0	1-0-0	3-1-0	3-1-0	1-1-0	0-0-0	4-0-0	0-0-0	0-0-0	5-1-0
vs. EKU	1-0-0	3-1-0	5-0-0	6-0-0	1-0-0	2-0-0	6-1-0	0-0-0	2-0-0	4-1-0
vs. Auburn	1-0-0	2-1-0	4-0-0	10-0-0	4-0-0	2-0-0	5-1-0	0-0-0	2-0-0	6-1-0
at Mississippi State	7-1-0	1-0-0	4-2-0	6-0-0	2-0-0	1-0-0	4-0-0	1-0-0	4-0-0	3-1-1
vs. Tennessee	8-0-0	1-0-0	0-1-0	10-0-0	3-0-0	0-0-0	4-1-0	0-0-0	DNP	1-0-0
at Georgia	6-0-0	3-0-0	2-0-0	9-0-0	0-0-0	0-0-0	11-1-0	1-0-0	DNP	5-1-0
at Vanderbilt	6-1-0	1-0-0	3-0-0	2-0-0	0-0-0	0-1-0	5-1-0	0-0-0	DNP	1-1-0
vs. Charlotte	3-0-1	4-0-0	0-0-0	1-0-0	1-0-0	3-0-0	4-0-0	3-0-0	7-0-0	1-0-1
vs. Louisville	6-0-0	2-0-1	3-1-0	0-0-0	0-0-0	0-0-0	9-0-1	0-0-0	1-0-0	3-0-0



2015 GAME-BY-GAME STARTERS

RETURNING PLAYERS IN BOLD

OFFENSIVE STARTERS

	TE/WR	ιτ	LG	с	RG	RT	WR	WR/TE	RB	RB/WR	QB
Louisiana Lafayette	Conrad	Swindle	West	Toth	Meyers	Asafo-Adjei	Baker	G. Johnson	Williams	Collins	Towles
South Carolina	Conrad	Swindle	West	Toth	Meyers	Asafo-Adjei	Baker	Bone	Williams	Collins	Towles
Florida	Conrad	Swindle	Haynes	Toth	Meyers	Asafo-Adjei	Baker	G. Johnson	Williams	Badet	Towles
Missouri	Walker	Swindle	Haynes	Toth	Meyers	Meadows	Baker	G. Johnson	Williams	Badet	Towles
EKU	Badet	Mosier	West	Toth	Meyers	Meadows	Baker	G. Johnson	Кетр	Horton	Towles
Auburn	Conrad	Swindle	Haynes	Toth	Meyers	Meadows	Baker	G. Johnson	Williams	Badet	Towles
Mississippi State	Conrad	Swindle	Haynes	Toth	Meyers	Meadows	Baker	G. Johnson	Williams	Badet	Towles
Tennessee	Conrad	Swindle	Haynes	Toth	Meyers	Meadows	Baker	G. Johnson	Williams	Badet	Towles
Georgia	Conrad	Swindle	Haynes	Toth	Meyers	Meadows	Baker	G. Johnson	Horton	Badet	Towles
Vanderbilt	Conrad	Swindle	Haynes	Toth	Meyers	Meadows	Baker	G. Johnson	Williams	Badet	Towles
Charlotte	Conrad	Swindle	Haynes	Toth	Meyers	Meadows	Baker	G. Johnson	Williams	Badet	Barker
Louisville	Timmons	Swindle	Haynes	Toth	Meyers	Meadows	Baker	G. Johnson	Williams	Badet	Barker

DEFENSIVE STARTERS

	DE	DE	NG/SLB	DT	LB/NCKL	WLB	MLB	СВ	S	S	СВ
Louisiana Lafayette	Ware	Huguenin	Lewis	Meant	J. Johnson	Henderson	Forrest	Westry	Stamps	McWilson	Quinn
South Carolina	Ware	Huguenin	Lewis	C. Johnson	McClain	Henderson	Forrest	Westry	Stamps	McWilson	Quinn
Florida	Ware	Huguenin	Lewis	Meant	McClain	Henderson	Forrest	Westry	Stamps	McWilson	Quinn
Missouri	Ware	Huguenin	Hatcher	C. Johnson	McClain	Flannigan	Forrest	Westry	Stamps	McWilson	Quinn
EKU	Ware	Huguenin	Hatcher	C. Johnson	McClain	Flannigan	Forrest	Westry	Stamps	McWilson	Quinn
Auburn	J. Johnson	Huguenin	Lewis	Meant	Hatcher	Flannigan	Forrest	Westry	Stamps	McWilson	Quinn
Mississippi State	Ware	Huguenin	Elam	C. Johnson	McClain	Flannigan	Forrest	Westry	Stamps	McWilson	Quinn
Tennessee	Ware	Huguenin	Elam	C. Johnson	Edwards	Flannigan	Forrest	Westry	Stamps	McWilson	Quinn
Georgia	Ware	Huguenin	J. Johnson	C. Johnson	Edwards	Flannigan	Forrest	Westry	McClain	McWilson	Baity
Vanderbilt	Ware	Huguenin	Meant	C. Johnson	Edwards	Henderson	Forrest	Westry	McClain	McWilson	Baity
Charlotte	Ware	Huguenin	Elam	C. Johnson	Hatcher	Henderson	Forrest	Westry	Stamps	Edwards	Baity
Louisville	Ware	Huguenin	Elam	C. Johnson	Hatcher	Flannigan	Forrest	Westry	Stamps	Edwards	Baity





2015 TEAM GAME HIGHS

KENTUCKY TEAM GAME HIGHS

KENTULKYTE		IIUNS
Rushes	44	vs Charlotte (Nov 21, 2015)
Yards Rushing	415	vs Charlotte (Nov 21, 2015)
Yards Per Rush	9.4	vs Charlotte (Nov 21, 2015)
TD Rushes	6	vs Charlotte (Nov 21, 2015)
Pass Attempts	52	at Mississippi State (Oct 24, 2015)
Pass Completions	30	at Mississippi State (Oct 24, 2015)
Yards Passing	359	vs Auburn (Oct 15, 2015)
Yards Per Pass	9.2	vs Missouri (Sep 26, 2015)
TD Passes	3	vs UL Lafayette (Sept 05, 2015) vs Eastern Kentucky (Oct 03, 2015)
Total Plays	85	at Mississippi State (Oct 24, 2015)
Total Offense	544	vs Charlotte (Nov 21, 2015)
Yards Per Play	7.5	vs Charlotte (Nov 21, 2015)
Points	58	vs Charlotte (Nov 21, 2015)
Sacks By	4	vs Charlotte (Nov 21, 2015)
First Downs	30	at Mississippi State (Oct 24, 2015)
Penalties	9	vs Tennessee (Oct 31, 2015) vs Louisville (Nov 28, 2015)
Penalty Yards	95	vs Louisville (Nov 28, 2015)
Turnovers	3	vs Eastern Kentucky (Oct 03, 2015) at Mississippi State (Oct 24, 2015) at Georgia (Nov 07, 2015) at Vanderbilt (Nov 14, 2015)
Interceptions By	3	vs Louisville (Nov 28, 2015)
Punts	8	vs Louisville (Nov 28, 2015)
Punting Avg	45.5	vs UL Lafayette (Sep 05, 2015)
Long Punt	53	at Georgia (Nov 07, 2015)
Punts Inside 20	2	vs Florida (Sep 19, 2015) vs Missouri (Sep 26, 2015) at Mississippi State (Oct 24, 2015) vs Charlotte (Nov 21, 2015)
Long Punt Return	19	vs Eastern Kentucky (Oct 03, 2015)

OPPONENT TEA	M GAME	HIGHS
Rushes	52	at Georgia (Nov 07, 2015)
Yards Rushing	314	vs Louisville (Nov 28, 2015)
Yards Per Rush	7.8	vs Louisville (Nov 28, 2015)
TD Rushes	4	vs UL Lafayette (Sep 05, 2015) vs Louisville (Nov 28, 2015)
Pass Attempts	41	vs UL Lafayette (Sep 05, 2015)
Pass Completions	26	vs UL Lafayette (Sep 5, 2015) at Mississippi State (Oct 24, 2015)
Yards Passing	382	at Mississippi State (Oct 24, 2015)
Yards Per Pass	10.6	at Mississippi State (Oct 24, 2015)
TD Passes	3	at Mississippi State (Oct 24, 2015)
Total Plays	88	vs UL Lafayette (Sep 05, 2015)
Total Offense	586	at Mississippi State (Oct 24, 2015)
Yards Per Play	8.1	at Mississippi State (Oct 24, 2015)
Points	52	vs Tennessee (Oct 31, 2015)
Sacks By	6	vs Florida (Sep 19, 2015)
First Downs	30	at Mississippi State (Oct 24, 2015)
Penalties	10	vs Florida (Sep 19, 2015)
Penalty Yards	77	vs Eastern Kentucky (Oct 03, 2015)
Turnovers	4	vs UL Lafayette (Sep 05, 2015)
Interceptions By	3	at Mississippi State (Oct 24, 2015)
Punts	9	at Vanderbilt (Nov 14, 2015)
Punting Avg	46.8	at Georgia (Nov 07, 2015)
Long Punt	55	vs Missouri (Sep 26, 2015)
Punts Inside 20	5	vs Missouri (Sep 26, 2015)
Long Punt Return	84	vs Tennessee (Oct 31, 2015)



The Wildcats' defense forced UL Lafayette into a season-high four turnovers, totaling 10 points off takeaways.

HK.

KENTUCKY.



2015 INDIVIDUAL GAME HIGHS

KENTUCKY INDIVIDUAL GAME HIGHS

NENT OCKT IN		
Rushes	18	Stanley Williams at Mississippi State (Oct 24, 2015)
Yards Rushing	165	Jojo Kemp vs Charlotte (Nov 21, 2015)
TD Rushes	3	Jojo Kemp vs Charlotte (Nov 21, 2015)
Long Rush	75	Stanley Williams vs UL Lafayette (Sep 05, 2015)
Pass Attempts	44	Patrick Towles vs Auburn (Oct 15, 2015)
Pass Completions	29	Patrick Towles vs Eastern Kentucky (Oct 03, 2015)
Yards Passing	359	Patrick Towles vs Auburn (Oct 15, 2015)
TD Passes	3	Patrick Towles vs UL Lafayette (Sep 05, 2015) Patrick Towles vs Eastern Kentucky (Oct 03, 2015)
Long Pass	53	Patrick Towles vs Louisville (Nov 28, 2015)
Receptions	9	Garrett Johnson vs Auburn (Oct 15, 2015)
Yards Receiving	160	Garrett Johnson vs Auburn (Oct 15, 2015)
TD Receptions	2	Dorian Baker vs Eastern Kentucky (Oct 03, 2015)
Long Reception	53	Dorian Baker vs Louisville (Nov 28, 2015)
Field Goals	3	Austin MacGinnis vs Florida (Sep 19, 2015) Austin MacGinnis at Mississippi State (Oct 24, 2015) Miles Butler vs Charlotte (Nov 21, 2015)
Long Field Goal	48	Austin MacGinnis at Mississippi State (Oct 24, 2015)
Punts	8	Landon Foster vs Louisville (Nov 28, 2015)
Punting Avg	45.5	Landon Foster vs UL Lafayette (Sep 05, 2015)
Long Punt	53	Landon Foster at Georgia (Nov 07, 2015)
Punts Inside 20	2	Landon Foster vs Florida (Sep 19, 2015) Landon Foster vs Missouri (Sep 26, 2015) Landon Foster at Mississippi State (Oct 24, 2015) Landon Foster vs Charlotte (Nov 21, 2015)
Long Punt Return	19	Ryan Timmons vs Eastern Kentucky (Oct 03, 2015)
Long Kickoff Return	60	J.D. Harmon vs UL Lafayette (Sep 05, 2015)
Tackles	19	Cory Johnson vs Eastern Kentucky (Oct 03, 2015)
Sacks	1.5	Farrington Huguenin vs Charlotte (Nov 21, 2015)
Tackles For Loss	3.0	Farrington Huguenin vs Charlotte (Nov 21, 2015)
Interceptions	1	J.D. Harmon vs UL Lafayette (Sep 05, 2015) Josh Forrest vs UL Lafayette (Sep 05, 2015) Chris Westry at South Carolina (Sep 12, 2015) Khalid Henderson vs Tennessee (Oct 31, 2015) Mike Edwards vs Charlotte (Nov 21, 2015)

Cory Johnson vs Charlotte (Nov 21, 2015) A.J. Stamps vs Louisville (Nov 28, 2015) J. D. Harmon vs Louisville (Nov 28, 2015) Josh Forrest vs Louisville (Nov 28, 2015)

ŦŁ.

OPPONENT IN	DIVI	DUAL GAME HIGHS
Rushes	33	Ralph Webb, at Vanderbilt (Nov 14, 2015)
Yards Rushing	186	Jackson, L., vs Louisville (Nov 28, 2015)
TD Rushes	3	Dak Prescott, at Mississippi State (Oct 24, 2015)
Long Rush	63	Kamara, A., vs Tennessee (Oct 31, 2015)
Pass Attempts	37	Haack, Brooks, vs UL Lafayette (Sep 05, 2015)
Pass Completions	25	Dak Prescott, at Mississippi State (Oct 24, 2015)
Yards Passing	348	Dak Prescott, at Mississippi State (Oct 24, 2015)
TD Passes	3	Dak Prescott, at Mississippi State (Oct 24, 2015)
Long Pass	75	Dobbs, J., vs Tennessee (Oct 31, 2015)
Receptions	9	Pharoh Cooper, at South Carolina (Sep 12, 2015)
Yards Receiving	154	Ricardo Louis, vs Auburn (Oct 15, 2015)
TD Receptions	2	Borders, Devin, vs Eastern Kentucky (Oct 03, 2015)
Long Reception	75	Malone, J., vs Tennessee (Oct 31, 2015)
Field Goals	3	Elliott Fry, at South Carolina (Sep 12, 2015) Daniel Carlson, vs Auburn (Oct 15, 2015)
Long Field Goal	52	Daniel Carlson, vs Auburn (Oct 15, 2015)
Punts	9	Tommy Openshaw, at Vanderbilt (Nov 14, 2015)
Punting Avg	47.7	Brice Ramsey, at Georgia (Nov 07, 2015)
Long Punt	55	Fatony, Corey, vs MIssouri (Sep 26, 2015)
Punts Inside 20	5	Fatony, Corey, vs Missouri (Sep 26, 2015)
Long Punt Return	84	Sutton, C., vs Tennessee (Oct 31, 2015)
Long Kickoff Return	100	Berry, Ev., vs Tennessee (Oct 31, 2015)
Tackles	14	Johnathan Ford, vs Auburn (Oct 15, 2015)
Sacks	2.5	Fields, D., vs Louisville (Nov 28, 2015)
Tackles For Loss	5.0	Tovell, D., vs UL Lafayette (Sep 05, 2015)
Interceptions	2	Taveze Calhoun, at Mississippi State (Oct 24, 2015) D. Sanders, at Georgia (Nov 07, 2015)

D. Sanders, at Georgia (Nov 07, 2015) Oren Burks, at Vanderbilt (Nov 14, 2015)



Jojo Kemp rushed 11 times for a career-best 165 yards and a career-high tying three TDs vs. Charlotte in 2015. Kemp's 165 rushing yards are the most in a single game since Randall Cobb had 170 yards vs. Vanderbilt in 2010.

KENTUCKY.

KENTUCKY 26, SOUTH CAROLINA 22



2015 GAME RECAPS

KENTUCKY 40, LOUISIANA LAFAYETTE 33

SEPT. 5, 2015 • LEXINGTON, KY. THE NEW CWS (62,933)



Anticipation. Electricity. And then a Boom. Williams, that is.

Kentucky's Stanley "Boom" Williams raced 75 yards for a touchdown on the first play from scrimmage to open the 2015 season and The New Commonwealth Stadium in storybook fashion. But, the Wildcats would need a storybook ending to fend off a late UL Lafayette charge.

Sophomore running back Mikel Horton scampered 12 yards for a touchdown with 57 seconds remaining to lift UK to a 40-33 win over visiting UL Lafayette in front of a sellout crowd of 62,933 fans.

After jumping out to a 23-point advantage behind three touchdown passes from junior Patrick Towles, Boom's rushing touchdown and two field goals. Kentucky vielded 23 consecutive points to the Ragin' Caiuns in less than nine minutes of play to tie the score at 33.

UL Lafayette forced the home team into a three-and-out to take over possession with a chance at seizing the lead with 6:58 remaining. UK senior lineman Melvin Lewis stuffed Louisiana's Elijah McGuire for a three-yard loss to help force the Cajuns into a punt, setting the stage for Horton and the offense

Needing a score, UK generated a nine-play, 58-yard game-winning drive. Kentucky's offense benefited from two 15-vard penalties during the winning push, but Horton was able to take advantage of the miscues to lift Kentucky to the win

Kentucky quarterback Patrick Towles threw for 257 yards with three touchdowns and one interception. UK generated 435 yards of total offense. Williams secured his third-career 100-yard rushing game on 10 carries for 135 yards, which included the opening-drive score. Horton carried six times for 28 yards and the final touchdown. Sophomore Garrett Johnson led the receiving corps with five catches for 85 yards and a touchdown. Five receivers snared at least one ball for 30 or more receiving yards, and three different receivers caught touchdowns from Towles.

Senior linebacker Josh Forrest paced the defensive effort with 15 tackles, including a sack, three pass breakups and the game-clinching interception. Junior corner J.D. Harmon was a part of two turnovers for the Cats. He forced a fumble deep in Kentucky's territory to end a lengthy Ragin' Cajun drive in the opening quarter before picking off a pass in the second quarter. Lewis added nine tackles to the defensive effort.

SCORING SUMMARY ULL 10 16 33 0 UK 14 10 40 UK – Williams 75 rush (MacGinnis kick) ... 14:44 1st gtr UK - G. Johnson 35 pass from Towles (MacGinnis kick) ... 6:17 1st qtr UK - Badet 37 pass from Towles (MacGinnis kick) ... 14:43 2nd qtr

ULL – Haack 4 rush (Artigue kick) ... 8:33 2nd qtr

UK - MacGinnis 44 FG ... 2:16 2nd qtr

UK - MacGinnis 24 FG ... 9:54 3rd qtr

ULL - Artigue 31 FG ... 6:04 3rd qtr

UK - Bone 5 pass from Towles (MacGinnis no good) ... 3:47 3rd qtr

ULL – Pierce 56 rush (Artigue kick) ... 1:26 3rd qtr

ULL - Pierce 26 rush (McGuire from Nixon) ... 11:39 4th qtr

ULL – Nixon 23 rush (McGuire rush) ... 7:36 4th qtr UK – Horton 12 rush (MacGinnis kick) ... 0:57 4th qtr

TEAM STATISTICS ULL

First Downs	28	18
Rush Att./Net Rush	47/247	26/178
Passing C/A/I	26/41/2	16/34/1
Offensive Plays	88	60
Total Offense	479	435
Fumbles/Lost	2/2	1/0
Penalties/Yards	7/70	4/54
Punts/Average	5/43.4	4/45.5
Third-Down Conv.	7 of 19	5 of 14
Time of Possession	37:05	22:55

UK

INDIVIDUAL STATISTICS

RUSHING (ATT.-YD.-TD)

UII - Pierce 10-110-2 McGuire 27-86 Nixon 5-37-1 Haack 5-14-1 UK - B. Williams 10-135-1, Kemp 3-34, Horton 6-28-1, Timmons 1-(-3), Towles 6 (-16)

PASSING (COMP-ATT-INT-YARDS-TD)

ULL - Haack 22-37-2-194-0, Nixon 4-4-0-38-0 UK - Towles 16-34-1-257-3

RECEIVING (REC-YARDS-TD) ULL – Haynes 8-38, Fuselier 7-69, Robinson 6-61, McGuire 4-56, Riles 1-8 UK - G. Johnson 5-85-1, Baker 3-50, Bone 3-34-1, Kemp 2-3, Badet 1-37, Timmons 1-36, Walker 1-12

TACKLES

ULL – Tovell 7, DeGrange 5 UK - Forrest 15, Henderson 9





It was a tale of two halves, with Kentucky's offense scoring 24 unanswered first-half points before the Wildcat defense made big play after big play in the second half, securing a 26-22 victory over South Carolina in front of 82,178 at Williams-Brice Stadium in Columbia. S.C.

Heading into halftime with a 24-7 lead, South Carolina scored the first 15 points of the second half, including three Elliott Fry field goals and a 33-yard touchdown pass from Perry Orth – who was playing for injured Gamecock quarterback Connor Mitch - to Jerrell Adams, to cut the UK lead to 24-22.

The Gamecocks decided to go for the two-point conversion to try to tie the game before freshman Denzil Ware scooped up a fumble and returned it 98 yards for two points to give UK a 26-22 lead with 8:09 to go in the game.

After a short drive by the UK offense, South Carolina started another drive on a tired Kentucky defense before another freshman made a big play with rookie cornerback Chris Westry earning his first-career interception to put

the Wildcats back in the driver's seat.

The Wildcat offense, which struggled for much of the second half, sealed the victory from there, taking the final 4:32 off the clock, including a key 11-yard quarterback draw by Patrick Towles on third down to drain the Gamecocks of timeouts. Sophomore Stanley "Boom" Williams took over from there with a 25-yard rush to end the game.

The victory for Kentucky broke a 22-game losing streak in road games with the Wildcats last road win coming at Louisville in Sept. 2010. Kentucky's last SEC road victory was at Georgia in Nov. 2009. UK is now 2-0 on the season and starts conference play with a victory for the first time since defeating Arkansas in 2007 in Favetteville

. Towles was in command in the first half through the air, going 21-for-29 overall for 192 yards. The junior signal caller threw his only interception on the first drive of the game that set up South Carolina deep in Kentucky territory with Mitch rushing in from one-vard out to give USC a 7-0 lead with 12:03 to play in the first quarter.

That was all the Gamecocks would get offensively in the first half as Kentucky rattled off the next 24 points to end the half, starting with an eight-yard rush from Horton to tie the game 7-7. Kemp got in on the scoring later in the first quarter, completing an eight-play drive with a two-yard rush for a touchdown to give Kentucky a 14-7 lead.

A USC missed field goal gave possession back to Kentucky with 2:46 to go in the half and Towles and Co. took advantage. After a 20-yard completion to Dorian Baker. Towles connected to Jeff Badet for 43 yards to the USC 11-yard line to set up a 1-yard rush from Towles with 17 seconds to go in the half to give UK a 24-7 lead.

SCORING S	UMMARY						
UK 14	4 10	0	2 -	26			
USC 7	0	6 9	9 -	22			
USC – Mitch 1 ru	ish (Fry kick) :	L2:03 1st qtr					
JK – Horton 8 rเ	•		•				
UK – Kemp 2 rus	•		qtr				
UK – MacGinnis 29 FG 7:29 2nd qtr							
UK – Towles 1 rush (MacGinnis kick) 0:17 2nd qtr USC – Fry 27 FG 11:13 3rd qtr							
USC - Fry 29 FG							
USC – Fry 21 FG	14:14 4th qtr						
USC – Adams 33		• •	e) 8:09 4	th qtr			
UK – Ware PAT f	fumble return	. 8:09 4th qtr					
TEAM STAT	ISTICS	UK	SC				
First Downs		22	19				
Rush Att./Net F	Rush	38/207	34/	195			
Deccing C/A/I		21/20/1	17/	7/1			

First Downs	22	19	
Rush Att./Net Rush	38/207	34/195	
Passing C/A/I	21/29/1	17/27/1	
Offensive Plays	67	61	
Total Offense	399	417	
Fumbles/Lost	3/0	1/0	
Penalties/Yards	7/74	5/50	
Punts/Average	5/36.4	3/40.7	
Third-Down Conv.	4 of 14	2 of 10	
Time of Possession	31:48	28:12	

INDIVIDUAL STATISTICS

RUSHING (ATT.-YD.-TD) - Wilds 16-106, Nunez 2-40, Carson 5-36, Williams 5-18, Mitch 4-7-1, Orth 1-(-5)

UK - Williams 14-107, Kemp 13-78-1, Horton 2-20-1, Towles 4-8-1, King 1-1

PASSING (COMP-ATT-INT-YARDS-TD)

USC - Orth 13-20-1-179-1, Mitch 4-7-0-43-0 UK - Towles 21-29-1-192-0

RECEIVING (REC-YARDS-TD)

USC - Cooper 9-100, Adams 3-52-1, Wilds 2-22, Heard 1-31, Samuel 1-10, August 1-7 UK - Baker 4-51, Johnson 4-39, Badet 4-62, Williams 4-23, Horton 1-5, Timmons 1-2, Kemp 1-0

H.

KENTUCKY

115

TACKLES


USC - Walton 11, Johnson 9 UK - Henderson 11, Stamps 9



2015 **REVIEW**

FLORIDA 14, KENTUCKY 9

SEPT. 19, 2015 • LEXINGTON, KY. THE NEW CWS (63,040)



Despite a sparkling defensive effort in which the Kentucky football team held Florida scoreless in the second half, a fourth-quarter rally fell short as Florida prevailed 14-9 in front of a sold-out Commonwealth Stadium.

Trailing 14-3 going into the fourth quarter, the Wildcats made it a onescore game behind two Austin MacGinnis field goals. UK had the ball twice over the final five minutes in an attempt to score the go-ahead touchdown but Florida held on for the win.

Kentucky's defense stymied the Gator attack for the entire second half. Five Wildcats registered six or more tackles on the night, led by Khalid Henderson's nine stops. UK posted three tackles for a loss and J.D. Harmon picked off a pass in the end zone to halt a Florida drive in the middle of the third quarter that would have pushed UF's lead to three scores. The interception sparked a momentum change in the game as UK would go on to put together back-to-back scoring drives.

Following Harmon's interception in the third quarter, Patrick Towles' 33-yard quarterback scramble highlighted a 75-yard drive by the Wildcats

to inch closer at 14-6 with 14:50 in the fourth. MacGinnis connected on a 22-yard field goal for the Wildcats to make it a one-possession game.

After the UK defense forced a three-and-out, MacGinnis made it a five-point contest with 10:57 to go with a 45-yard field goal. Towles found Jeff Badet for a 45-yard strike down the left sideline to push the Wildcats into field-goal range as the drive's highlight.

Following UK's third field goal of the game, Florida managed one first down before being forced to punt with 8:34 remaining. Faced with a third-and-10 from its own 22, Towles found Baker open on the right sideline to keep the drive alive. Williams followed with a 14-yard rush, but the drive stalled at UK's 48.

The Gators picked up two first downs and killed 3:44 of clock before punting back to the Wildcats, which began the final drive at their own 20. Towles and Baker hooked up for a 20-yard gain on fourth-and-3 at the Kentucky 27 to keep the drive alive. On a subsequent fourth-down play, Towles' deep ball down the left side line intended for Ryan Timmons was picked off to preserve the Gators' victory.

Florida opened the game's scoring with a 1-yard run by Will Grier on fourth down to go ahead 7-0. Kentucky answered with a 14-play, 64-yard drive that resulted in a MacGinnis 29-yard field goal to make the score 7-3. In the second quarter, the Gators put together an 11-play, 67-yard drive, which ended in a 34-yard field

goal attempt by Austin Hardin that was subsequently blocked by UK's CJ Johnson to preserve the 7-3 score. The visitors capped the half by marching 57 yards for a three-yard plunge by running back Kelvin Taylor to push UF's lead to 14-3 with 14 seconds remaining.

SCORING SUMMARY

UF	7	7	0	0	-	14		
UK	3	0	0	6	-	9		
UF – Grier 1 rush (Hardin kick) 8:48 1st qtr								
UK – MacGinnis 29 FG 2:04 1st qtr								
UF – Taylo	or 3 rush (H	ardin kick)	0:14 2nd	d qtr				

UK – MacGinnis 22 FG ... 14:50 4th gtr

UK - MacGinnis 45 FG ... 10:57 4th qtr

TEAM STATISTICS	UF	UK
First Downs	16	14
Rush Att./Net Rush	37/120	41/115
Passing C/A/I	13/33/1	8/24/2
Offensive Plays	59	65
Total Offense	245	241
Fumbles/Lost	1/0	0/0
Penalties/Yards	10/61	5/37
Punts/Average	6/40.2	5/40.2
Third-Down Conv.	2 of 11	6 of 18
Time of Possession	31:53	28:07

INDIVIDUAL STATISTICS

RUSHING (ATT.-YD.-TD)

UF – Grier 12-61-1, Taylor 16-45-1, Cronkrite 6-12, Callaway 1-9, Team 2-(-7) UK – Williams 16-80, Kemp 8-22, Horton 9-21, Towles 8-(-8)

KENTUCKY

PASSING (COMP-ATT-INT-YARDS-TD)

UF – Grier 13-22-1-125-0

UK – Towels 8-24-2-126-0

RECEIVING (REC-YARDS-TD)

UF – Mcgee 3-30, Robinson 3-16, Powell 2-19, Fulwood 2-16, Callaway 1-34, Taylor 1-7, Showers 1-3 UK – Baker 4-38, Badet 1-45, Timmons 1-20, Horton 1-13, Johnson 1-10

ŦŁ

TACKLES

116

UF – Davis 10, Neal 9 UK – Henderson 9, Forrest 8

UK – Henderson 9, Forrest 8

KENTUCKY 21, MISSOURI 13

SEPT. 26, 2015 • LEXINGTON, KY. THE NEW CWS (58,008)

4

Patrick Towles guided Kentucky to two second-half touchdowns, while pacing the Wildcats to a 21-13 victory over No. 25 Missouri and a myriad of firsts at Commonwealth Stadium. The win was UK's first league victory at the New Commonwealth Stadium and its first win over a ranked foe since 2010.

Towles directed scoring drives in the third and fourth quarters to ignite the offensive effort in the second half. The junior found C.J. Conrad for a 24-yard strike before connecting with Dorian Baker with less than seven minutes to play to give the Wildcats an 11-point lead it would not relinquish.

Garrett Johnson led the team in receiving with a season-high 119 yards, including a long of 35 yards that matched his season best. Conrad had a breakout game, not only recording his first career catch but also his first career touchdown with 55 yards of offense through the air. Baker also had a standout game, matching his career high of 51 yards and recording the second buchdown of his career.

Mizzou was the first team of the night to scratch the scoreboard, using two third-down conversions to reach the red zone. With 17 yards between

himself and the end zone, Mauk tossed a lob to an open J'Mon Moore for a touchdown with a successful extra point to give the Tigers the 7-0 advantage with 3:42 remaining in the opening quarter. Following a rocky start to the drive that found the Wildcats in a first-and-29 situation, Towles found

Johnson for consecutive 20-plus-yard throws to move the chains and get UK into Missouri territory for the first time in the contest. Towles used the opening play of the second quarter to dodge and weave through the Tiger defense for a rushing touchdown. That knotted the score at seven apiece.

A Missouri field goal made the score 10-7 before junior running back Jojo Kemp acted as the catalyst for the team, as three of his carries totaled a combined 37 yards, giving UK a first-and-goal late in the third quarter to set up the Conrad touchdown and put UK on top 14-10.

Kentucky continued to pour it on offensively in the final quarter, taking to the air again when Towles first found Johnson for a 35-yard reception, matching the wide receiver's season long, before Baker pulled in a 25-yard toss on the sideline.

Another pass to Johnson, fanned out to the left sideline for a 24-yarder, put the Wildcats within five yards of the end zone. Towles then found Baker on a 5-yard lob for his first touchdown of the season and the second of his career, putting UK up 21-10 over the Tigers with 6:20 left in the game.

The Tigers looked like they would soon answer back with a touchdown, quickly making their way through Kentucky territory. Despite their momentum, the staunch UK red zone defense, led by a pass breakup followed by a quarterback hurry by Ryan Flannigan, once again forced Missouri to concede a field-goal attempt. Baggett's 24-yard attempt was good, but the Wildcats were able to close out the final 2:56 of the game with a pair of first downs.

SCORING SUMMARY							
MU	7	0	3	3	-	13	
UK	0	7	7	7	-	21	

MU – Moore 17	nass from	Mauk	Raggett	kick)	3.49 1st atr

UK – Towles 14 rush (MacGinnis kick) ... 14:51 2nd qtr

MU – Baggett 39 FG ... 6:04 3rd qtr

UK – Conrad 24 pass from Towles (MacGinnis kick) ... 1:58 3rd qtr

UK – Baker 5 pass from Towles (MacGinnis kick) ... 6:20 4th qtr

MU - Baggett 24 FG ... 3:00 4th qtr

TEAM STATISTICS	MU	UK
First Downs	24	18
Rush Att./Net Rush	33/111	38/120
Passing C/A/I	18/35/0	22/27/0
Offensive Plays	68	65
Total Offense	338	369
Fumbles/Lost	1/0	2/0
Penalties/Yards	3/30	8/91
Punts/Average	6/40.7	5/42.8
Third-Down Conv.	6 of 14	9 of 14
Time of Possession	28:58	31:02

INDIVIDUAL STATISTICS

RUSHING (ATT.-YD.-TD)

MU – Witter 11-50, Mauk 11-49, Hansbrough 6-11, Hunt 2-6, Abbington 1-(-1), Lock 2-(-4) UK – Kemp 13-66, Williams 7-21, Towles 9-21, Horton 6-11, Timmons 1-4, TEAM 1-(-3)

PASSING (COMP-ATT-INT-YARDS-TD)

MU – Mauk 15-30-0-180-1, Lock 3-5-0-47-0 UK – Towles 22-27-0-249-2

RECEIVING (REC-YARDS-TD)

MU – Leftwich 3-44, Reese 3-40, Dilosa 3-24, Hunt 2-37, Brown 2-34, Moore 2-24-1, Wingo 1-13, Hansbrough 1-7, Culkin 1-4

UK – Johnson 6-119, Baker 5-51-1, Williams 4-7, Conrad 3-55-1, Badet 1-7, Bone 1-5, Timmons 1-4, Towles 1-1

TACKLES MU – Brothers 10, Scherer 9

UK – Johnson 11, Forrest 9



KENTUCKY 34, EKU 27

OCT. 3. 2015 • LEXINGTON, KY. THE NEW CWS (63.380)

Despite trailing by 14 points with less than eight minutes in the fourth quarter, the Kentucky football team celebrated its 100th Homecoming anniversary at The New CWS in thrilling fashion, notching a 34-27 comeback overtime victory over in-state foe Eastern Kentucky University.

Kentucky rallied from a 27-13 deficit late in the fourth quarter with back-to-back touchdown drives. Facing a fourth-and-3 at the end of regulation, Patrick Towles stood in the face of a blitz and found Dorian Baker for a 5-yard touchdown to force overtime.

The duo connected again in overtime with a 3-yard pitch-and-catch to take a 34-27 lead. CJ Johnson, who recorded 19 tackles, the most by a defensive lineman in program history, fittingly sealed the outcome with a game-clinching sack.

The outcome tied the school record for biggest fourth-quarter comeback in school history - previously set a year ago when UK rallied from 14 down in the final stanza to win vs. South Carolina.

Towles rebounded from a two-interception first half to lead the offense for the Wildcats, connecting on 29-of-42 pass attempts for 329 yards and three touchdowns to go along with a rushing score.

The duo of Baker and Blake Bone carried the offense in receiving with 86 and 85 yards, respectively. Both bested their career highs by more than 20 yards each, and Baker's two touchdowns, which included the gametying and game-winning catches, is a career best for the wide receiver.

Kentucky stayed in the game thanks to standout defensive performances by a number of players. Eight of Johnson's 19 tackles were solo stops, including a sack and two-and-a-half tackles for loss. Ryan Flannigan was one tackle off his career best with 11 tackles, Josh Forrest recorded double-digit tackles with 10 stops on the night, and Farrington Huguenin blocked a field goal and recovered a fumble.

For the Colonels, Bennie Coney paced the offense with 19-of-32 passing for 183 yards and two touchdowns. The pair of Thomas Ethan and Dy'Shawn Mobley combined for 158 of EKU's 180 rushing yards with 84 yards and 74 yards, respectively. Mobley also led the team in receiving with 50 yards on five catches.

SCORING SUMMARY

EKU	0	6	7	14	0	-	27
UK	7	0	6	14	7	-	34

UK - Towles 1 rush (Butler kick) ... 0:51 1st gtr

EKU – Borders 6 pass from Coney (Williams kick failed) ... 8:49 2nd qtr

EKU - Coney 1 rush (Williams kick) ... 10:59 3rd qtr UK - Badet 36 pass from Towles (Butler kick failed) ... 8:23 3rd gtr

EKU - Mobley 6 rush (Williams kick) ... 12:50 4th qtr

EKU – Borders 15 pass from Coney (Williams kick) ... 7:39 4th qtr

UK – Kemp 7 rush (Butler kick) ... 4:59 4th qtr UK – Baker 5 pass from Towles (Butler kick) ... 0:52 4th qtr

UK - Baker 3 pass from Towles (Butler kick) ... OT

TEAM STATISTICS EKU υĸ

FILST DOWIIS	20	24
Rush Att./Net Rush	51/180	36/55
Passing C/A/I	19/32/0	29/42/2
Offensive Plays	83	78
Total Offense	363	384
Fumbles/Lost	2/1	1/1
Penalties/Yards	8/77	6/46
Punts/Average	5/41.4	6/37.3
Third-Down Conv.	8 of 18	7 of 16
Time of Possession	31:15	28:45

INDIVIDUAL STATISTICS

RUSHING (ATT.-YD.-TD)

EKU - Thomas 20-84, Mobley 21-74-1, Coney 9-30-1, Beasley 1-(-8) UK - Kemp 14-46-1, Horton 9-13, Towles 13-(-4)-1

PASSING (COMP-ATT-INT-YARDS-TD)

EKU - Coney 19-32-0-183-2 UK - Towles 29-42-2-329-3

RECEIVING (REC-YARDS-TD)

EKU - Mobley 5-50, Borders 4-38-2, Beasley 3-20, Madon 2-28, Thomas 2-26, Brown 2-15, Miller 1-6 UK - Baker 8-86-2, Bone 7-85, Badet 4-59-1, Horton 4-51, Johnson 3-25, Walker 1-12, Kemp 1-9, Montgomery 1-2

TACKLES

EKU – Kelly 11. Thomas 10 UK – Johnson 19, Flannigan 11, Forrest 10

AUBURN 30, KENTUCKY 27

OCT. 15. 2015 • LEXINGTON. KY. THE NEW CWS (63.407)

Kentucky scored 17 second-half points and rallied to within one score, but the Auburn Tigers held on for a 30-27 win in front of 63.407 fans in The New CWS in the first Thursday night primetime home game in program history.

Auburn earned a 10-point advantage at 30-20 with less than eight minutes to play before the Wildcats pulled to within three following a Mikel Horton 1-yard plunge. Kentucky got the ball back at its own 15-yard line with 2:12 remaining and drove into Auburn territory, but lost the ball on downs as the Tigers clinched the victory.

Auburn took little time in taking an early lead thanks to the combination of Sean White and Ricardo Louis moving the chains with a pair of 20-plus-vard receptions. Once in the red zone, the Tigers turned to Peyton Barber to carry the ball in for a 1-yard rushing touchdown and a 7-0 advantage with just under four minutes into the quarter.

The Wildcats quickly retaliated, covering 75 yards on just six plays. Boom Williams broke through the Auburn defense and tore away for a 60-yard dash to put the Wildcats at first-and-goal from the 3-yard line. Williams completed the drive with consecutive rushes, tying the game

at 7-7.

6

Three Daniel Carlson field goals and a Kerryon Johnson TD rush allowed Auburn to open up a 23-10 halftime lead.

Kentucky came out energized in the second half, with Patrick Towles spreading out the offense through the air as Johnson, Jeff Badet and Dorian Baker combined for 50 receiving yards to set up Williams for a 13-yard rush along the left sideline. Williams shouldered his way through the Auburn line and extended his arm with the ball in hand to complete a 6-yard rush for his second touchdown of the game. Within just over three minutes' time, the Wildcats were within six points of the Tigers, 23-17.

The Wildcats' defense came up with some impactful plays following the touchdown, forcing Auburn to concede a punt on consecutive drives. Highlighted by a 13-yard rush by Towles and an 11-yard pass to C.J. Conrad, who pulled two Auburn defenders along with him to give the team a first down, UK was able to lessen the deficit to 23-20 with 1:03 remaining in the quarter after an Austin MacGinnis field goal.

The fourth quarter saw the Tigers retaliate, aided by a 34-yard pass to Louis to reach the red zone. Barber added another rushing touchdown with 7:56 remaining in the contest, as the Wildcats fell behind 30-20.

With plenty of fight left, Kentucky answered back immediately. Towles found Blake Bone for an 11-yard pass and later launched to Badet on the Auburn 2-yard line for a 27-yard catch. Horton scored for the Wildcats on a 1-yard rush, once more bringing the Blue and White within three points of the Tigers, 30-27

SCORING SUMMARY

AU	14	9	0	7	-	30
UK	7	3	10	7	-	27
AU – Bar	ber 1 rush (C	arlson kic	k) 11:07 1	lst atr		

UK - Williams 1 rush (MacGinnis kick) ... 8:46 1st qtr

AU - Johnson 6 rush (Carlson kick) ... 6:10 1st qtr

AU - Carlson 34 FG ... 8:59 2nd gtr

- UK MacGinnis 28 FG ... 4:53 2nd qtr
- AU Carlson 29 FG ... 1:43 2nd qtr
- AU Carlson 52 FG ... 00:00 2nd gtr
- UK Williams 6 rush (MacGinnis kick) ... 11:49 3rd gtr

UK - MacGinnis 31 FG ... 1:03 3rd qtr

- AU Barber 3 rush (Carlson kick) ... 7:56 4th
- UK Horton 1 rush (MacGinnis kick) ... 4:06 4th

TEAM STATISTICS	AU	UK	
First Downs	21	25	
Rush Att./Net Rush	47/152	33/138	
Passing C/A/I	17/28/0	27/44/1	
Offensive Plays	75	77	
Total Offense	407	497	
Fumbles/Lost	0/0	0/0	
Penalties/Yards	5/49	5/37	
Punts/Average	5/40.8	4/35.8	
Third-Down Conv.	11 of 18	5 of 13	
Time of Possession	29:27	30:33	

INDIVIDUAL STATISTICS

RUSHING (ATT.-YD.-TD)

AU – Barber 26-92-2, Johnson 9-36-1, Louis 1-9, Thomas 4-8, White 6-7, team 1-0 UK - B. Williams 16-113-2. Towles 7-12. Horton 5-10-1. Kemp 6-3

PASSING (COMP-ATT-INT-YARDS-TD)

AU - White 17-27-0-255-0, team 0-1-0-0-0 UK - Towles 27-44-1-359-0

RECEIVING (REC-YARDS-TD)

All – Louis 7-154 Davis 5-49 Smith 2-13 Barber 1-16 Johnson 1-14 Stevens 1-9 UK - Johnson 9-160, Baker 6-66, Badet 5-67, Conrad 2-22, Bone 2-17, Walker 1-20, B, Williams 1-7

KENTUCKY

117

TACKLES AU - Ford 14, Frost 11

UK - McWilson 10, Forrest 9

2016 FOOTBALL MEDIA GUIDE





2015 **REVIEW**

MISSISSIPPI STATE 42, KENTUCKY 16

OCT. 24. 2015 • STARKVILLE. MISS. DAVIS WADE STADIUM (61.168)



Mississippi State scored 21 points in the second guarter behind the impressive play of Bulldog senior quarterback Dak Prescott. handing Kentucky its first road loss of the season, 42-16, at Davis Wade Stadium in Starkville, Miss.

Prescott was the star of the game, going 25-for-35 through the air for 348 yards and three touchdowns, while rushing 13 times for 117 yards and three touchdowns on the ground. Brandon Holloway was the team's second-leading rusher, carrying the ball six times for 36 vards. Holloway was also the team's leading receiver with five catches for 98 yards and a touchdown.

Kentucky quarterback Patrick Towles went 23-for-42 in the game for 218 yards, rushing for a touchdown on six carries for 13 yards. Boom Williams was the leading rusher for Kentucky, carrying the ball 18 times for 95 yards, including a 25-yard rush. Dorian Baker had seven receptions for 56 yards, while tight end C.J. Conrad had a career game with six receptions for 56 yards and sophomore Juice Johnson had five catches for 74 yards.

Kentucky (4-3, 2-3 Southeastern Conference) scored first when Towles put in a quarterback sneak from two yards out to complete a seven-play, 69-yard drive in the first guarter. After the Bulldogs responded with a Prescott touchdown run to tie the game 7-7. UK put together an eight-play drive to retake the lead 10-7 after an Austin MacGinnis 44-yard field goal, his first of three on the day

That was the last lead the Wildcats would claim as Mississippi State opened up the lead with three straight touchdowns in the second quarter, including two in the final 1:34 of the half. Prescott was at the center of all three touchdowns, throwing a 13-yard score to De'Runnya Wilson and eight-yard TD pass to Holloway before rushing in for 20 yards late in the first half.

MacGinnis added a 48-yard field goal with three seconds to go in the half and a 32-yarder late in the third quarter before Prescott connected with Darrion Hutcherson to increase the lead to 35-16. Prescott put the finishing touches on the win with 9:14 to play in the fourth quarter, rushing in from 18 yards out to give the Bulldogs a 42-16 victory

MSI

SCORING SUMMARY

UK	10	3	3	0	-	16
MSU	7	21	7	7	-	42

UK – Towles 2 rush (MacGinnis kick) ... 8:19 1st qtr MSU - Prescott 1 rush (Graves kick) ... 2:49 1st gtr

UK - MacGinnis 44 FG ... 0:56 1st qtr

MSU - Wilson 13 pass from Prescott (Graves kick) ... 13:38 2nd qtr MSU - Holloway 8 pass from Prescott (Graves kick) ... 1:34 2nd qtr MSU - Prescott 20 rush (Graves kick) ... 0:34 2nd gtr UK - MacGinnis 48 FG ... 0:03 2nd qtr UK - MacGinnis 32 FG ... 2:55 3rd qtr MSU - Hutcherson 13 pass from Prescott ... 0:59 3rd gtr MSU - Prescott 18 rush (Graves kick) ... 9:14 4th gtr

TEAM STATISTICS шк

First Downs	30	30
Rush Att./Net Rush	33/163	36/204
Passing C/A/I	30/52/3	26/36/1
Offensive Plays	85	72
Total Offense	423	586
Fumbles/Lost	0/0	0/0
Penalties/Yards	3/30	6/62
Punts/Average	4/38.2	3/37.3
Third-Down Conv.	8 of 16	5 of 11
Time of Possession	32:51	27:05

INDIVIDUAL STATISTICS

RUSHING (ATT.-YD.-TD)

MSU - Prescott 13-117-3, Holloway 6-36, Williams 8-27, Dear 3-12, Lee 5-7, Fitzgerald 1-5 UK - S. Williams 18-95, King 3-31, Barker 3-20, Towles 6-13, Kemp 2-2, Horton 1-2

PASSING (COMP-ATT-INT-YARDS-TD)

MSU – Prescott 25-35-1-348-3, Ross 1-1-0-34-0

UK - Towles 23-42-2-218-0, Barker 7-9-1-42-0

RECEIVING (REC-YARDS-TD)

- MSU Holloway 5-98-1, Gray 5-56, Wilson 4-91-1, Hutcherson 3-40-1, Brown 2-35, Morrow 2-24, Ross 2-11, Dear 1-9, Williams 1-9, Johnson 1-9
- UK Baker 7-56, Conrad 6-56, Johnson 5-74, Badet 3-19, Montgomery 2-16, S. Williams 2-16, Timmons 1-8, Bone 1-8, Walker 1-8, King 1-4, T.V. Williams 1-(-5)

TACKLES

MSU – Coman 9 B Brown 7 B Brown 7

UK - C.J. Johnson 8. Edwards 7



OCT. 31. 2015 • LEXINGTON. KY. THE NEW CWS (60.886)

Kentucky fell while hosting Tennessee in a 52-21 decision inside The New Commonwealth Stadium as the Volunteers used four touchdowns in the third quarter to clinch the game.

Josh Dobbs was the offensive leader for the Volunteers on 16-of-26 passing for 233 vards and two touchdowns. Dobbs added 51 rushing vards and two TDs on the ground. Josh Malone led the receiving corps with 103 yards and one touchdown on four catches.

The UK defense shined on Tennessee's opening possession, with Marcus McWilson sacking Dobbs, forcing a fumble that was picked up by C.J. Johnson, who returned it for a 77-yard touchdown.

Tennessee retaliated shortly thereafter, with Dobbs scoring on a 28-yard run to equalize the score at 7-7 with 2:45 remaining in the opening quarter.

After the Vols added a field goal to go up 10-7, Kentucky was able to swing the lead to a 14-10 advantage, penetrating the red zone after Patrick Towles had a 21-yard scamper to break out of fourth-and-5. With a 6-yard lob to CJ Conrad, the Wildcats earned a first-and-goal but quickly found themselves at fourth down once more. Towles took charge again, with a 1-vard scramble that would land him in the end zone.

However, the lead changed hands again after a 75-yard pass from Dobbs found its way into the hands of Malone. Tennessee put more points up to close out the half, fueled by a 63-yard run by Alvin Kamara that set Dobbs up for a 1-yard rush for a touchdown.

The Volunteers started off the second half with a pair of touchdowns within five minutes, both courtesy of Jalen Hurd. He first caught a 37-yard pass and later ran in a 4-yard carry.

Kentucky found a way to break through the UT defense, scoring in just four plays and traversing 75 yards of the field. Mikel Horton started things with an 18-yard carry, and Towles finished with a 39-yard TD pass to Garrett Johnson. Tennessee responded with a pair of touchdowns to complete the scoring.

SCORING SUMMARY

RYAN FLANNIGAN

APL

8

KEN

UT	7	17	28	0	-	52
ык	7	7	7	0	-	21

UK – Johnson 77 fumble recovery (MacGinnis kick) ... 8:23 1st qtr

UT - Dobbs 28 rush (Medley kick) ... 2:45 1st gtr UT – Medley 44 FG ... 11:54 2nd qtr

UK - Towles 1 rush (MacGinnis kick) ... 5:39 2nd qtr

- UT Malone 75 pass from Dobbs (Medley kick) ... 5:26 2nd gtr
- UT Dobbs 1 rush (Medley kick) ... 00:40 2nd qtr
- UT Hurd 37 pass from Dobbs (Medley kick) ... 10:56 3rd qtr
- UT Hurd 4 rush (Medley kick) ... 10:14 3rd qtr UK Johnson 39 pass from Towles (MacGinnis kick) ... 8:34 3rd qtr
- UT Berry 100 kickoff return (Medley kick) ... 8:19 3rd qtr UT - Sutton 84 punt return (Medley kick) ... 5:29 3rrd qtr

TEAM STATISTICS	UT	UK	
First Downs	21	18	
Rush Att./Net Rush	43/249	32/165	
Passing C/A/I	16/26/1	16/33/1	
Offensive Plays	69	65	
Total Offense	482	349	
Fumbles/Lost	3/1	1/1	
Penalties/Yards	6/65	9/93	
Punts/Average	2/35.5	6/39.8	
Third-Down Conv.	8 of 15	2 of 13	
Time of Possession	29:43	30:17	

INDIVIDUAL STATISTICS

RUSHING (ATT.-YD.-TD)

UT - Kamara 4-70, Hurd 18-61-1, Kelly 10-58, Dobbs 7-51-2, Young 2-11, team 1-0, Jennings 1-(-2) UK - Horton 14-109, Kemp 4-24, Towles 9-20-1, Williams 4-12, Johnson 1-0

PASSING (COMP-ATT-INT-YARDS-TD)

UT – Dobbs 16-26-1-233-2

UK - Towles 16-33-1-184-1

RECEIVING (REC-YARDS-TD)

UT – Pearson 5-37, Malone 4-103-1, Wolf 2-27, Kamara 2-13, Hurd 1-37, Jennings 1-11, Smith 1-5 UK - Baker 5-43, Badet 3-29, Johnson 2-50-1, Timmons 2-16, Bone 1-22, Horton 1-19, Conrad 1-6, Williams 1-(-1)

TACKLES

UT – Randolph 10, Barnett 7 UK - McWilson 10. Edwards 8

KENTUCKY ŦŁ





GEORGIA 27, KENTUCKY 3

NOV. 7, 2015 • ATHENS, GA. SANFORD STADIUM (92,746)



The University of Georgia football team scored 14 points in the third quarter to open up a 21-point lead and roll to a 27-3 victory over Kentucky at Sanford Stadium.

Georgia started the scoring, getting a 28-yard touchdown rush by Terry Godwin with 8:57 to play in the first quarter to put the Bulldogs up 7-0.

The two teams traded field goals the reminder of the first half with Marshall Morgan hitting from 22 yards and UK's Austin MacGinnis hitting from 32 yards to cut the UGA halftime lead to 10-3.

Georgia took control of the game in the third quarter. Kentucky received the opening kickoff of the second half and elected to go for it on fourth-and-short near midfield, but could not convert. The Bulldogs marched 52 yards down the field with Sony Michel's one-

yard scoring rush giving UGA a 17-3 lead. The Bulldogs added to that lead late in the third quarter when Keith Marshall scored on a 10-yard pass from quarterback Greyson Lambert to put UGA up 24-3. Georgia added a 27-yard field goal by

Morgan in the fourth quarter to put the finishing touches on the

The Wildcat offense struggled to find momentum in the game with quarterback Patrick Towles going 8-for-21 for 96 yards. Redshirt freshman quarterback Drew Barker replaced Towles in the fourth quarter and went 1-for-2 with a five-yard pass.

Junior running back Jojo Kemp paced the UK ground game with 12 carries for 48 yards, while sophomore Mikel Horton had nine carries for 35 yards. Sophomore wide receiver Garrett Johnson had three receptions for 49 yards, including a 27-yard grab, while sophomore Dorian Baker had three receptions for 31 yards and Jeff Badet had one catch for 16 yards.

Senior linebacker Josh Forrest had 10 tackles in the game with one tackle-for-loss, while safety Marcus McWilson had nine tackles and senior safety A.J. Stamps had a career-high 11 tackles, 0.5 tackles for loss and one pass breakup.

SCORING SUMMARY

27-3 victory

UK	0	3	0	0	-	3
UGA	10	0	14	3	-	27

UGA – Goodwin 28 rush (Morgan kick) ... 8:57 1st qtr

UGA – Morgan 22 FG ... 2:03 1st qtr

UK – MacGinnis 32 FG ... 1:12 2nd qtr

UGA – Michel 1 rush (Morgan kick) ... 6:28 3rd qtr UGA – Marshall 10 pass from Lambert (Morgan kick) ... 2:36 3rd qtr

UGA – Marshall 10 pass from Lambert (Morgan kick) . UGA – Morgan 27 FG ... 8:47 4th qtr

TEAM STATISTICS	UK	UGA
First Downs	8	21
Rush Att./Net Rush	24/79	52/300
Passing C/A/I	9/23/2	10/19/0
Offensive Plays	47	71
Total Offense	180	390
Fumbles/Lost	1/1	3/2
Penalties/Yards	7/58	6/60
Punts/Average	7/42.3	4/46.8
Third-Down Conv.	3 of 12	5 of 13
Time of Possession	22:24	37:36

INDIVIDUAL STATISTICS

RUSHING (ATT.-YD.-TD)

UGA – Michel 24-165-1, Marshall 13-60, Douglas 7-27, Godwin 4-26-1, McKenzie 2-14, Lambert 1-4, Hicks 1-4 UK – Kemp 12-48, Horton 9-35, King 2-4, Towles 1-(-8)

PASSING (COMP-ATT-INT-YARDS-TD)

UGA – Lambert 6-13-0-64-1, Ramsey 4-6-0-26-0 UK – Towles 8-21-2-96-0, Barker 1-2-0-5-0

RECEIVING (REC-YARDS-TD)

UGA – Mitchell 4-52, McKenzie 2-10, Marshall 1-10-1, Douglas 1-7, Rome 1-6, Harris 1-5 UK – Johnson 3-49, Baker 3-31, Badet 1-16, Bone 1-5, King 1-0

TACKLES

UGA – Ganus 8, Floyd 5 UK – Stamps 11, Forrest 10

VANDERBILT 21, KENTUCKY 17

NOV. 14, 2015 • NASHVILLE, TENN. VANDERBILT STADIUM (30,301)

Sophomore running back Stanley "Boom" Williams rushed 13 times for 115 yards as Kentucky fell to Vanderbilt 21-17 in Nashville. Williams had rushes of 66 and 38 yards in his return from an elbow injury.

Kentucky got on the board first in the game, as Austin MacGinnis hit a 38-yard field goal in the first quarter. But Vandy took its first lead later in that period when Kyle Shurmur hit Kyle Anderton for a four-yard touchdown to give the Commodores a 7-3 lead.

In the second quarter, Kentucky got into the end zone when redshirt freshman quarterback Drew Barker connected with Ryan Timmons on a seven-yard pass to make it 10-7 Kentucky. That marked Barker's first career touchdown pass.

On Kentucky's next possession, Barker was intercepted by Oren Burks, who returned the pick 30 yards for a touchdown to give Vanderbilt a 14-10 lead before the half.

Vanderbilt tacked on another touchdown before the half when Shurmur connected with Caleb Scott on a 37-yard pass, giving the Commodores a 21-10 lead at the break.

The second half was largely dominated by the defenses. In fact, the only score after the break came when Kentucky running back Jojo Kemp found the end zone from two yards out with 1:06 left in the third quarter, pulling Kentucky within four points.

Kentucky starting quarterback Patrick Towles was 10 of 26 through the air for 67 yards with an interception, while Barker hit on 5-of-8 passes for 60 yards, with a touchdown and an interception.

Kentucky wide receiver Dorian Baker caught seven passes for 42 yards in the game, while teammate Jeff Badet caught two passes for 50 yards.

SCORING SUMMARY

GAMEDA

#STARPOWER

V

UK 3 7 7 0 - 17 VU 7 14 0 0 - 21							
VU 7 14 0 0 - 21	UN	3	7	7	0	-	17
	VU	7	14	0	0	-	21

UK – Austin MacGinnis 38 yd field goal, 14-39 ... 10:22 1st qtr

VU - Kyle Anderton 4 yd pass from Kyle Shurmur (Hayden Lekacz kick) ... 00:36 1st qtr

UK - Ryan Timmons 7 yd pass from Drew Barker (MacGinnis kick) ... 10:23 2nd qtr

VU - Oren Burks 30 yd interception return (Lekacz kick) ... 5:10 2nd qtr VU - Caleb Scott 37 yd pass from Kyle Shurmur (Lekacz kick) ... 0:37 2nd qtr

UK - Jojo Kemp 2 yd run (MacGinnis kick)... 1:06 3rd qtr

TEAM STATISTICS	UK	VU
First Downs	12	13
Rush Att./Net Rush	37/225	42/135
Passing C/A/I	15-34-2	13-26-0
Offensive Plays	71	68
Total Offense	352	301
Fumbles/Lost	1-1	3-2
Penalties/Yards	4-31	3-25
Punts/Average	6/211	9/331
Third-Down Conv.	4 of 16	6 of 17
Time of Possession	29:03	30:57

INDIVIDUAL STATISTICS

RUSHING (ATT.-YD.-TD)

VU – Webb 33-115, Rivers 4-16, Sherfield 1-3, Shurmur 1-2, Darrius Sims 3-4 UK – Williams 13-115, Kemp 8-53, Barker 4-36, Towles 8-26, Horton 4-5

PASSING (COMP-ATT-INT-YARDS-TD)

VU – Shurmur 13-26-0-166-2

UK – Towles 10-26-1-67-0, Barker 5-8-1-60-1

RECEIVING (REC-YARDS-TD)

VU – Scott 3-87, Sherfield 3-51, Webb 3-13, Rayford 1-7, Anderton 1-4, Rivers 1-2, Scheu 1-2 UK – Baker 7-42, Badet 2-50, King 2-2, Johnson 1-9, Walker 1-9, Conrod 1-8, Timmons 1-7

TACKLES

VU – Cunningham, 10, McGaster 6 UK – Huguenin 10, Johnson 8, Hatcher 8



2015 **REVIEW**



KENTUCKY 58, CHARLOTTE 10

NOV. 21, 2015 • LEXINGTON, KY. THE NEW CWS (56.195)

Jojo Kemp rushed for three touchdowns, Boom Williams ran for two and Kentucky rolled up 544 yards in a 58-10 blowout of Charlotte that ended a five-game losing streak.

Kemp broke TD runs of 6, 18, and 47 yards, Williams scored from 20 and 53 yards and Sihiem King added a 62-yarder as Kentucky (5-6) rushed for 415 yards, fourth most in school history.

Mike Edwards returned an interception 20 yards for another Wildcats score that handed the 49ers (2-9) their ninth straight loss.

Redshirt freshman Drew Barker added 129 vards passing in his first career start for Kentucky, which earned the first of two wins needed to reach the threshold for bowl eligibility. The Wildcats' defense held Charlotte to just 233 yards, recorded four sacks and forced three turnovers.

Miles Butler kicked field goals of 21, 46 and 32 yards for Kentucky.

Kentucky registered 50 points for the first time since August 2014 against UT Martin, and their 48-point victory margin was its largest since beating UTEP 77-17 in 2002.

One skid was bound to end with 13 combined consecutive losses between the schools coming in. Charlotte's growing pains were somewhat expected considering it's a firstyear FBS member, but the Wildcats' slump was putting them on the cusp of missing the postseason for a fifth straight season.

The Wildcats succeeded behind a powerful ground game led by Kemp and Williams, who rushed for 165 and 140 yards respectively. That gave Kentucky its first pair of 100-yard rushers in a game since Randall Cobb and Derrick Locke in November 2010.

Barker was 16 of 29 passing in his first start for the Wildcats in place of junior Patrick Towles. His first offensive series wasn't encouraging as the drive mostly went backwards, but he quickly recovered to direct four straight scoring drives, including two ending with Kemp TD runs.

Kentucky built a 20-3 halftime lead that soon exploded into a rout thanks to its running backs and an opportunistic defense that forced two turnovers leading to 10 points and Edwards' interception return.

SCORING SUMMARY

UK	10	10	17	21	-	58	
CHA	0	3	0	7	-	10	

UK - Jojo Kemp 6 yd run (Miles Butler kick), 8:14, 1st qtr

- UK Miles Butler 21 yd field goal, 00:15, 1st qtr CHA - BREWER, Blake 23 yd field goal, 13:04, 2nd gtr
- UK Jojo Kemp 18 yd run (Miles Butler kick), 7:53, 2nd qtr
- UK Miles Butler 46 yd field goal, 2:46, 2nd qtr
- UK Stanley Williams 20 yd run (Miles Butler kick), 13:05, 3rd qtr
- UK Stanley Williams 53 yd run (Miles Butler kick), 6:17, 3rd qtr
- UK Miles Butler 32 yd field goal, 2:39, 3rd qtr
- UK Jojo Kemp 47 yd run (Miles Butler kick), 14:20, 4th qtr
- UK Mike Edwards 20 yd interception return (Miles Butler kick), 13:08, 4th gtr
- UK Sihiem King 62 vd run (Miles Butler kick), 10:22, 4th atr

СНА

CHA - BUMGARNER, Zach 3 yd pass from BARDEN, Brooks (BREWER, Blake kick), 4:54, 4th qtr

UK

TEAM STATISTICS

First Downs	14	22	
Rush Att./Net Rush	48/146	44/415	
Passing C/A/I	11-25-2	16-29-0	
Offensive Plays	73	73	
Total Offense	233	544	
Fumbles/Lost	2-1	1-1	
Penalties/Yards	2-15	2-30	
Punts/Average	8/39.1	3/38.0	
Dirts/Down Conv	3 of 17	7 of 16	
Punts/Average	8/39.1	3/38.0	
Third-Down Conv.	3 of 17	7 of 16	
Time of Possession	27:48	32:12	

INDIVIDUAL STATISTICS

RUSHING (ATT.-YD.-TD)

CHA - Buie 23-76, Barden 10-47, Nesmith Jr. 3-22, Johnson 4-9, Duncan 4-6, Phillips 1-0, Holt, 1-0, Duke 1-(-2), Hart 1-(-12)

UK - Kemp 11-165-3, Williams 16-140-2, King 5-91-1, Horton 4-20, Barker 6-2, Team 2-(-3)

PASSING (COMP-ATT-INT-YARDS-TD)

CHA – Barden 11-22-2-87-1

UK - Barker 16-29-0-129-0

RECEIVING (REC-YARDS-TD)

CHA – Duke 3-(-1), Bostick 2-14, Hoffman 1-31, Ford II 1-15, Buie 1-14, Kofa 1-9, Bumgarner 1-3-1, Murphy 1-2 UK - Johnson 5-33, Badet 4-39, Bone 2-24, Timmons 2-3, Williams 1-22, Horton 1-6, Conrad 1-2

TACKLES

120

CHA - Cook 7 Davis 7 Lucas 7 UK - Forrest 8, Flannigan 7, West 7

LOUISVILLE 38, KENTUCKY 24

NOV. 28. 2015 • LEXINGTON, KY. THE NEW CWS (62.512)

Kentucky raced out to a 21-0 lead in the first guarter but couldn't hold on, as Louisville rallied for a 38-24 win at Commonwealth Stadium in the regular season finale.

Kentucky received the opening kickoff and marched down the field, taking a 7-0 lead on a one-vard rush by guarterback Drew Barker

After an A.J. Stamps interception, Kentucky took advantage of a short field, going 13 yards in two plays, capped off by a six-yard touchdown rush by Boom Williams to make it 14-0 Kentucky.

On Louisville's next possession. Kentucky intercepted Louisville quarterback Kyle Bolin for the second time, and Josh Forrest returned the pick 81 yards for a touchdown to make it 21-0, still in the first quarter.

- Louisville got on the board late in the first quarter when backup quarterback Lamar Jackson rushed 16 yards for a score to make it 21-7. In the second quarter, Kentucky added a 20-yard field goal by Miles
- Butler to take a 24-7 lead, which would be the halftime score. Louisville rallied in the second half, eventually tying the game late in the third quarter, and going on to the victory.

Dorian Baker had three catches for 94 yards for Kentucky, while Mikel Horton had 44 vards on the ground to lead the Cats.

SCORING SUMMARY UK 21 0 0 24 17 LOU 14 38 0

UK - Drew Barker 1 yd run (Austin MacGinnis kick), 9:15, 1st Qtr

UK - Stanley Williams 6 yd run (Austin MacGinnis kick), 7:30, 1st Qtr UK - Josh Forrest 81 yd interception return (Austin MacGinnis kick), 4:42, 1st Qtr

LOU - Jackson, L. 16 yd run (Wallace, J. kick), 3:21, 1st Qtr

UK - Miles Butler 20 yd field goal, 00:00, 2nd Qtr LOU - Wallace, J. 37 vd field goal, 7:45, 3rd Qtr

LOU - Radcliff, B. 6 yd run (Wallace, J. kick), 2:40, 3rd Qtr

LOU - Quick, J. 35 yd pass from Jackson, L. (Wallace, J. kick), 00:02, 3rd Qtr

LOU - Radcliff, B. 4 yd run (Wallace, J. kick), 10:17, 4th Qtr

LOU - Jackson, L. 13 vd run (Wallace, J. kick), 4:02, 4th Qtr

TEAM STATISTICS	LOU	UK
First Downs	20	14
Rush Att./Net Rush	40/325	37/92
Passing C/A/I	10-26-3	9-26-1
Offensive Plays	66	63
Total Offense	489	291
Fumbles/Lost	1-0	2-1
Penalties/Yards	7-46	9-95
Punts/Average	5/36.6	8/40.8
Third-Down Conv.	6 of 12	7 of 17
Time of Possession	28:36	31:24

INDIVIDUAL STATISTICS

RUSHING (ATT.-YD.-TD) LOU – Jackson 17-186-2, Radcliff 14-62-2, Reve 1-43, Scott 3-13, Quick 1-8, Bonnafon 2-5, Team 2-(-3) UK - Horton 13-44, Williams 7-37-1, Kemp 5-14, Barker 12-(-3)-1

PASSING (COMP-ATT-INT-YARDS-TD)

LOU – Jackson 8-21-1-130-1; Bolin 2-5-2-45-0 UK - Barker 6-22-0-128-0; Towles 3-4-1-71-0

RECEIVING (REC-YARDS-TD)

LOU - Quick 4-94-1; Standberry 1-38; Samuel 1-15; Staples 1-11; Bonnafon 1-7; Smith 1-6; Hitutini 1-4-0 UK - Baker 3-94; Horton 2-46; Johnson 2-41; Timmons 2-18

TACKLES

LOU - Williams 8; Harvey-Clemons 8; Reve 7 UK - Stamps 9; Forrest 8; Edwards 6











HERE AND TRADITION

11.111

EI

8 × K.

NCKX



KENTUCKY FOOTBALL HISTORY



One of the most impressive collegiate staffs assembled was Blanton Collier's 1959 coaching staff. From left: Ed Rutledge, Howard Schnellenberger, Ermal Allen, Collier, Don Shula, John North, Bob Cummings and Bill Arnsparger.

From UK's first All-American, Clyde Johnson, to its most recent, Bud Dupree; from Professor A.M. Miller to Coach Mark Stoops; from old Stoll Field to Commonwealth Stadium; from the Southern Intercollegiate Athletic Association to the Southeastern Conference; and with all the ensuing changes, Kentucky football holds a unique and storied tradition that began in 1881.

UK football holds a captivating list of firsts: UK was the first Southeastern Conference team to introduce football, which it did in 1881; UK played in the first and only Great Lakes Bowl in 1947, defeating Villanova, 24-14; Kentucky tackle Bob Gain was awarded the 1950 Outland Trophy, making him the first player from the SEC to claim the honor; the Wildcats' Nat Northington was the first African-American player to sign with a Southeastern Conference institution and the first to play in a league contest – vs. Ole Miss in 1967, and in 1969 Wilbur Hackett became the first African-American captain for any SEC team. Then, in 1989, UK became the first SEC school to win the coveted College Football Association Academic Achievement Award for highest graduation rate.

In 125 seasons, Kentucky has participated in 1,242 contests. UK football has won one national championship, two Southeastern Conference championships and appeared in 15 bowls.

UK football has had 16 National Football League first-round draft choices, one Outland Trophy winner, 24 first-team All-Americans (selected 28 times), 17 Academic All-Americans (selected 20 times), 75 firstteam All-SEC players (selected 101 times), and 590 Academic All-SEC selections.

Kentucky football got its start on Nov. 12, 1881. Kentucky, known in those days as A&M College, Kentucky

KENTUCKY

122

State College and/or State University of Kentucky, defeated Kentucky University by the clumsy score of 7 1/4 to 1. The game of football resembled more of a rugby form and the scoring procedure is still unclear. Though football came to Kentucky in 1881, it quickly vanished after the three-game season. UK finished 1-2 in the inaugural campaign, but the lid was shut on UK football for the next nine seasons.

Football returned to the University of Kentucky in 1891, when UK defeated Georgetown College, 8-2, on April 10, 1891. The sport would not again be interrupted until the 1943 season because of World War II.

The first known head football coach at Kentucky was Professor A.M. Miller, who the students asked to coach despite his admitted limited knowledge of the game. Miller began the 1892 season, then graciously stepped aside later in the year for John A. Thompson, who had more experience with the sport.

Some successful years in the early 1900s dot the UK record book. Kentucky finished 7-1 in 1903 under Coach C.A. Wright; 9-1 in 1904 under Coach F.E. Schact; 9-1-1 in 1907 with Coach J. White Guyn, and 9-1 in 1909 under E.R. Sweetland.

The greatest UK team of that era was the 1898 squad, known simply to Kentuckians as "The Immortals." To this day, the Immortals remain the only undefeated, untied, and unscored upon team in UK football history. The Immortals were coached by W.R. Bass and ended the year a perfect 7-0-0, despite an average weight of 147 pounds per player. Victories came easily for this squad, as the Immortals raced by Kentucky University (18-0), Georgetown (28-0), Company H of the 8th Massachusetts (59-0), Louisville Athletic Club (16-0), Centre (6-0), 160th Indiana (17-0) and Newcastle Athletic Club (36-0). Besides Bass, two of the most successful coaches in the early stages of UK football were E.R. Sweetland and Harry Gamage. Sweetland compiled a 23-5 mark in three seasons (1909-10, 12). His best year was 9-1 in '09. Gamage took the reins of the UK program in 1927 and remained until following the 1933 campaign. In between, Gamage led the Wildcats to a combined 32-25-5 record. His best season was 6-1-1 in '29.

One of Gamage's brightest moments came during the 1930 season. During the 57-0 blanking of Maryville, UK running back Shipwreck Kelly rushed for a school-record 280 yards in leading the Cats.



Coach Bear Bryant guided Kentucky to eight consecutive winning seasons and four bowl games from 1946-53.



More than a decade after Gamage had left UK, a young man by the name of Paul "Bear" Bryant arrived on the scene at Lexington in 1946. Bryant quickly grabbed the UK program by the collar and turned the Cats into a national power.

Bryant took UK to eight consecutive winning seasons (1946-53) and helped the Wildcats claim their first national championship and Southeastern Conference championship in 1950. He also sent UK squads to four bowl games which included the 1947 Great Lakes Bowl, 1950 Orange Bowl, 1951 Sugar Bowl, and the 1952 Cotton Bowl.

The biggest win in UK football history came under Bryant. After leading Kentucky to its first SEC title and a 10-1 regular-season record, UK found itself matched with defending national champion Oklahoma in the 1951 Sugar Bowl. The Wildcats scored early and held off the Sooners, 13-7, breaking Oklahoma's 31-game winning streak which is currently the ninth-longest in NCAA history.

In the 1990s, research by Jeff Sagarin, who compiles the Sagarin Computer Ratings for USA Today, indicated that UK is the national champion for the 1950 season under that ranking system.

Also under Bryant, tackle Bob Gain became the first UK and SEC player to win the Outland Trophy in 1950. Other standouts in the Bryant era included George Blanda, All-American Babe Parilli, and eventual UK coach Jerry Claiborne.

Bryant left Kentucky following the 1953 season. He compiled an impressive 60-23-5 record in eight years. Bryant's 60 victories are still a UK football record for head coaches.

Blanton Collier had the task of following in Bryant's footsteps. He stayed eight years at UK as well, etching a 41-36-3 record from 1954 to 1961. Kentuckians best remember Collier for his 5-2-1 record against arch-rival Tennessee. He coached All-Americans Lou Michaels (1957-58) and Howard Schnellenberger (1955) at UK.

Charlie Bradshaw became the head mentor at UK in time for the 1962 season. Bradshaw, a UK graduate who lettered four years (1946-49), managed only a 25-41-4 record in seven seasons. One highlight of his term at UK came in 1964, a 27-21 upset of No. 1-ranked Ole Miss in Jackson, Miss.

John Ray entered the scene in 1969 as head coach. In four years, Ray was 10-33. His biggest win came during his first year as Kentucky again victimized Ole Miss and Archie Manning. The Cats upset the Rebels, 10-9, in Lexington.

The Fran Curci era began in 1973, the same year Kentucky moved from ancient Stoll Field/McLean Stadium to spacious Common-wealth Stadium. Though Curci had only one winning campaign during his first three years, things got interesting beginning with the 1976 season. UK ended the '76 year with an 8-3 record and its second SEC championship.

Kentucky helped secure its second league title on the strength of a 62-yard touchdown pass from Derrick Ramsey to Greg Woods to beat Tennessee, 7-0, at



Art Still earned consensus first-team All-America honors at defensive end in 1977.

Knoxville, Tenn. The victory clinched a berth in the Peach Bowl against North Carolina, UK's first postseason appearance in 25 years. Before a UK contingent estimated at 25,000, the Cats blanked the Tar Heels, 21-0.

The following year, Kentucky went on NCAA probation. Despite an early season loss at Baylor, the Wildcats rolled to an impressive 10-1 record doing it the hard way. Kentucky defeated Penn State (24-20) in University Park, Pa., defeated LSU (33-13) in Baton Rouge, La., blanked Georgia (33-0) in Athens, Ga., and beat Florida (14-7) in Gainesville, Fla. In the Curci era, players like Sonny Collins (UK career leader with 3,835 yards rushing), All-Americans Warren Bryant and Art Still and multi-talented Derrick Ramsey, wore the blue and white. In all, Curci worked nine years, the longest term of any UK head coach.

Jerry Claiborne answered the call of his alma mater in December of 1981 and was named the school's 31st head football coach. Claiborne had played at UK from 1946-49 and was an assistant coach under Bryant at UK in 1952-53.

After an 0-10-1 mark in Claiborne's first season, his 1983 squad tied for the nation's most improved program with a regular-season record of 6-4-1 and a berth in the Hall of Fame Bowl.

Kentucky improved in 1984, finishing with a 9-3 record which included a thrilling 20-19 win over Wisconsin in the '84 Hall of Fame Bowl.


Claiborne won 41 games during his eight seasons with the Wildcats. Claiborne and Bryant are the only two UK coaches to win at least five games in seven consecutive seasons.

During Claiborne's tenure, Kentucky captured the 1989 CFA Academic Achievement Award. UK led the SEC in SEC Academic Honor Roll selections (68) during the Claiborne era, including a then-league record of 17 players named to the 1989 honor roll.

Individually, quarterback Bill Ransdell played under Claiborne and left as UK's all-time leader in passing and total offense. Mark Higgs departed as the school's second-leading rusher and tackle Oliver Barnett set a UK record with 26 quarterback sacks.

After Claiborne's retirement, Bill Curry took over as head coach in 1990. The highlight of Curry's term came in 1993 as the Wildcats played in the Peach Bowl.

KENTUCKY



All-America quarterback Tim Couch led Kentucky to its first New Year's Day Bowl appearance in 47 years in the 1999 Outback Bowl.

In 1994, the Wildcats faced intrastate rival Louisville for the first time in 70 years and defeated the Cardinals 20-14 in front of a then-record 59,162 fans in Commonwealth Stadium.

The 1995 season was highlighted by tailback Moe Williams, who rushed for 1,600 yards, broke three SEC records, and broke or tied 15 school records. Williams had 429 all-purpose yards in a win at South Carolina, the second-highest single-game total in NCAA history.

The arrival of Coach Hal Mumme in 1997 unleashed a lightning bolt of enthusiasm for Kentucky football. Mumme's dynamic "Air Raid" offense put UK among the national leaders in passing yardage and total offense and the '97 team broke or tied 51 school records and 15 Southeastern Conference records.

Kentucky returned to the bowl scene in 1998 when the Wildcats won seven games. Quarterback Tim Couch was a first-team All-American, SEC Player of the Year, and a finalist for the Heisman Trophy while rewriting NCAA, SEC, and UK record books. Wide receiver Craig Yeast became the leading pass catcher in SEC history. The Wildcats capped their season by playing Penn State in the Outback Bowl, the school's first New Year's Day bowl game in 47 years.

Following the Outback Bowl season, Commonwealth Stadium was expanded. UK enclosed both end zones and added personal suites in time for the 1999 season, boosting seating capacity to 67,606.

Kentucky has claimed one national championship, won two SEC Championships and appeared in 15 bowls.

The Wildcats celebrated the stadium expansion with another bowl season. All-America tight end James Whalen helped lead UK to the 1999 HomePoint.com Music City Bowl, marking the school's first back-toback bowl appearances since 1983-84.

Guy Morriss coached the Wildcats in 2001-02. He guided UK to seven wins in '02, but the Wildcats could not go to a bowl game because of NCAA probation. Derek Abney returned six kicks for touchdowns, more than any player in one season in NCAA history, and was named first-team All-America along with punter Glenn Pakulak. Pakulak emerged as the best punter in school history and won the Mosi Tatupu Award as National Special Teams Player of the Year.

Inheriting a roster weakened by probation was the major obstacle for Rich Brooks when he took over as head coach in 2003. Brooks' rebuilding efforts began bearing fruit in 2006. The Wildcats had their best season in 22 years by winning eight games, including a 28-20 upset of highly favored Clemson in the Gaylord Hotels Music City Bowl.

Led by quarterback Andre' Woodson, tailback Rafael Little, wide receiver Keenan Burton, tight end Jacob Tamme and linebacker Wesley Woodyard, the 2007 season contained some of the most exciting moments in school history.

UK notched its first win over a Top-10 opponent in 30 years with a dramatic comeback victory over No. 9 Louisville. UK reached the Top-10 rankings for the first time since 1977

and the popular "ESPN GameDay" crew made its first visit to campus. UK also knocked off No. 1-ranked LSU -- the eventual national champion -- with a 43-37 triple-overtime thriller. The campaign was capped with another Music City Bowl win, this time over traditional power Florida State.

Kentucky capped the 2008 season with a win over East Carolina in the AutoZone Liberty Bowl, the first time in school history that UK won bowl games in three consecutive seasons.

Brooks retired following the 2009 season, handing the reins to former Wildcat player and long-time assistant coach Joker Phillips. Sparked by All-America receiver Randall Cobb, Phillips became the first head coach in UK history to take the Wildcats to a bowl game in his first season, completing a school-record streak of five-straight postseason appearances. Another highlight of Phillips' term was ending the 26year losing streak vs. Tennessee with a 10-7 win over the Volunteers in 2011.

A new era began in 2013 with the hiring of Mark Stoops as head coach. Stoops and his staff are making a huge impact in recruiting as he works to rebuild the program.

WILDCAT TRADITIONS & LEGENDS

Below is a closer look at some of the traditions and history which has molded the past 125 seasons of Kentucky football. Some of the anecdotes were derived from the book, "The Wildcats," which was written by former UK Sports Information Director Russell Rice.

1A And 1B

During the course of his legendary career, Coach Paul "Bear" Bryant was known as an innovator of introducing changes in the game of football. One change Bryant introduced during his tenure at Kentucky was the use of a unique number system to identify twins Harry and Larry Jones, who both lettered three years (1950-52) with the Wildcats. Harry wore 1A and Larry wore 1B. Harry led the Wildcats in all-purpose yardage in 1951 with 964 while Larry led UK in kickoff returns (21.1 avg) in 1952.

Blue and White

124

The University of Kentucky adopted blue and white as its official colors in 1892. Originally, UK students had decided on blue and yellow prior to the Kentucky-Centre football game on Dec. 19, 1891. The shade of blue came about when a student asked the question, "What color blue?" Richard C. Stoll, who lettered on the 1893-94 football teams, pulled off his necktie and held it up. The students adopted that particular shade of blue in Stoll's necktie. A year later, UK students dropped yellow for white.

KENTUCKY.

뜏

Rich Brooks

Rich Brooks coached the Wildcats from 2003-09 and became the first coach in school history to go to four-straight bowl games. After enduring three years of rebuilding caused by an NCAA probation, Brooks guided UK to postseason play from 2006-09, winning a school-record three straight bowls following the 2006, '07 and '08 seasons.



Rich Brooks led the Wildcats to an unprecedented four consecutive bowl appearances and three bowl victories during his seven-year tenure (2003-09) as UK's head coach.

Paul "Bear" Bryant

Paul Bryant, one of the greatest coaches in college football history, spent eight years at UK (1946-53) and produced a 60-23-5 (.710 pct.) record. The 60 victories are the most by any UK football coach. He led the Wildcats to four bowl games and their first Southeastern Conference title in 1950. He coached such UK stars as George Blanda, Jerry Claiborne, Bob Gain, Babe Parilli, Doug Moseley, Wilbur Jamerson and Steve Meilinger.

UK Cheerleaders 21-Time National Champions

The Kentucky cheerleading squad won an unprecedented 21st national cheerleading championship in 2016 at the competition sponsored by the Universal Cheerleaders Association. The cheerleaders have won the UCA national title in 1985, 1987, 1988, 1992, 1995-2002, 2004-06, 2008-10, 2012, 2014 and 2016. They have been the runners-up on six occasions. Jomo Thompson is coach of the cheerleaders and T. Lynn Williamson is the cheerleader advisor. A total of 40 students comprise the squad, 16 of whom represent the school at the championship.

Jerry Claiborne

After lettering three years (1946-49) as a player and serving two seasons (1952-53) as an assistant coach at Kentucky, Jerry Claiborne returned to his alma mater in 1982 as UK's 31st head football coach.





Coach Jerry Claiborne gets a victory ride following UK's win at Tennessee in 1984. Claiborne was inducted into the College Football Hall of Fame in 2000.

Claiborne stepped down after 28 years as a collegiate head coach in 1989. He led the Wildcats to two bowls and four non-losing seasons. During his era, Kentucky placed more players (68) on the SEC Academic Honor Roll than any league school, including a then-record 17 in 1989. Claiborne also led UK to a national academic title by capturing the 1989 CFA Academic Achievement Award. His eight-year UK record was 41-46-3. Overall, Claiborne finished 21st among Division 1 coaches with 179 career victories and 179-122-8 in all games. He was inducted into the College Football Hall of Fame in Aug. 2000.

CFA Academic Achievement Award

The University of Kentucky became the first Southeastern Conference institution to win the College Football Association Academic Achievement Award after claiming the prestigious honor in 1989. The Academic Achievement Award is given to the CFA institution with the highest graduation rate of its football program based on a five-year period. UK had graduated 90 percent (18 of 20) of its incoming freshman signee class of 1983, thus earning the honor in May, 1989. A year earlier (1988), UK finished second with a graduation rate of 90.5 percent. Kentucky earned honorable mention honors in 1988, '91, '93, '94 and 2010, for having graduated better than 70 percent of its incoming freshman class.

Blanton Collier And The Staff

Blanton Collier had the challenge of following Paul Bryant as head football coach at the University of Kentucky. But, Collier posted a fine 41-36-3 record in eight seasons at UK. Kentuckians best remember Collier for his record against arch-rival Tennessee which stood at 5 wins, 2 losses, and 1 tie. Standouts such as Howard Schnellenberger, Lou Michaels, Tom Hutchinson, Bobby Cravens, Calvin Bird and Irv Goode played under Collier. One fascinating item in Collier's tenure was the football coaching staff he assembled in 1959. The 1959 UK staff included Collier, Ed Rutledge, Howard Schnellenberger, Ermal Allen, Don Shula, John North, Bob Cummings and Bill Arnsparger.

Fran Curci

The Fran Curci era (1973-81) was one of ups and downs at the University of Kentucky. Curci remained at UK for nine seasons, the longest tenure of any UK football coach, and posted a 47-51-2 record. The ups consisted of sharing the 1976 Southeastern Conference title with Georgia, a 21-0 blanking of North Carolina in the '76 Peach Bowl, and a 1977 squad which boasted a 10-1 record and No. 5 national ranking. The down was probation which forced the '77 squad to miss a certain bowl invitation.

DiGiuro Scholarship

The Trent DiGiuro Memorial Scholarship was established in the autumn of 1994 in honor of the Wildcat offensive guard who died in July of that year. The scholarship is awarded each year to a walk-on football player who has completed his eligibility, maintained a cumulative grade point average of at least 2.5, and has exemplified the dedication, determination, hard work and leadership typified by Trent DiGiuro. If there is no suitable walk-on candidate that year, the scholarship will go to a team manager or trainer who meets the above criteria. The scholarship was established by DiGiuro's family and friends. The 2015 winner of the scholarship was Max Godby.

Forward Pass

The first forward pass attempted by a University of Kentucky football player was thrown on Oct. 13, 1906, by quarterback Earl Stone as the Wildcats faced Eminence Athletic Club. This was the first year the forward pass was legalized by national rules. Accounts from this early contest do not indicate if the first forward UK pass was completed.

Goalposts

The Commonwealth Stadium goalposts have been torn down twice since the stadium opened in 1973.

They were first toppled on Oct. 4, 1997, following Kentucky's 40-34 overtime win vs. Alabama. It was Kentucky's first victory against the Crimson Tide in 75 years, prompting the UK student body to storm the field. "If I weren't so old, I'd have torn them down myself," said then-UK Athletics Director C. M. Newton.



The goalposts came down after UK's 1997 overtime win against Alabama.

It happened again on Nov. 4, 2006, after the Wildcats' dramatic 24-20 triumph over Georgia. It was UK's first win over the Bulldogs in 10 years and the crowd brought down the east goalpost.

Citing safety concerns, UK has installed collapsible goalposts, which will prevent repeats of the popular -- but potentially dangerous -- celebration ritual.

Governor's Cup

The Governor's Cup was created in 1994 as the trophy for the winner of the Kentucky-Louisville game. Donated by Kroger at a cost of \$23,000, the Governor's Cup stands 33 inches tall and weighs 110 pounds. The trophy's base and upright columns are hand-milled black marble. The glass components are comprised of Optic grade crystal. All metal parts are 23-karat, gold-plated brass. The cup itself is solid pewter with a 23-karat gold-plated finish. The Governor's Cup was designed by Kendall Costner and sculpted by James Corcoran of Bruce Fox, Inc. The UK-U of L series was renewed in 1994 with the Wildcats winning the game, 20-14.

Homecoming Games

As is the case of most institutions, Homecoming football games are special. Kentucky is no exception. Alumni and old friends converge on the UK campus each fall for Homecoming Day, highlighted by a Kentucky football game. The first Homecoming Day occurred on Nov. 25, 1915, as Kentucky defeated Tennessee, 6-0. Though records are sketchy, Kentucky has hosted a Homecoming game every year since 1946 and owns a 49-21 record in those 70 contests.

The Immortals

Simply known as "The Immortals," the 1898 University of Kentucky football squad still remains as the only undefeated, untied, and unscored on Wildcats club in school history. The Immortals outscored opponents 180-0 while posting a perfect 7-0-0 record. Roscoe Severs served as team captain under coach W.R. Bass. The closest of all seven games was a 6-0 victory over Centre College.

Cawood Ledford

The legendary "Voice of the Wildcats" was none other than Cawood Ledford. For 39 years, Cawood called Wildcats football and basketball. His voice alone symbolized UK Athletics. Cawood called his last UK football game vs. Tennessee on Nov. 23, 1991, and retired from the microphone following the 1991-92 basketball season.

Mascots

126

The Wildcat mascot originated during the 1976-77 year at Kentucky. Gary Tanner was the original Wildcat, entertaining fans at Commonwealth Stadium, Rupp Arena and Memorial Coliseum during athletic events.

Today, the Wildcat mascot also attends academic functions and generally serves as a friendly ambassador for the University.

Scratch, another costumed mascot, was unveiled in August of 1996. During UK games, the Wildcat and Scratch entertain with enthusiastic dances and cheers.

KENTUCKY

ŦŁ



Bear Bryant's Sugar Bowl champion Wildcats earned the 1950 national title, according to the Sagarin computer ratings.

In the past, UK had a live wildcat mascot that has resided in the Kentucky Department of Fish and Wildlife's Salato Wildlife Center three miles west of Frankfort on US 60. The most recent live mascot was named "Blue." Through the years, UK has had other official live mascots with colorful names. Records indicate that the first wild animal, named "Tom," was given to the University in 1921. Other live mascots followed, including "TNT," "Whiskers," "Hot Tamale" and "Colonel."

Minus Ninety-Three

The University of Kentucky holds the Southeastern Conference record for fewest yards allowed rushing in a single game. Kentucky limited Kansas State to minus-93 yards on the ground as UK defeated Kansas State, 16-3, on Sept. 19, 1970, in Lexington. Kentucky defenders sacked KSU quarterbacks Lynn Dickey (2) and Max Arreguin (5) seven times while intercepting three of their passes. Ironically, KSU outgained UK in total offense 214-107 as Dickey and Arreguin combined for 307 yards in the air.

National Champions

Kentucky is the 1950 national champion, according to Jeff Sagarin, who handles computer rankings for USA Today. Sagarin, who has generated computer ratings since the 1970s, has reconstructed earlier seasons and his computer rates the Wildcats as tops for the 1950 campaign.

At the time, the national champs were crowned after the regular season but before the bowl games. UK finished the regular season with a 10-1 record and No. 7 ranking before knocking off No. 1 Oklahoma, 13-7, in the Sugar Bowl. Four teams can lay claim to the 1950 title, according to the official NCAA record book. Six selectors went with Oklahoma (final record 10-1), six picked Tennessee (11-1), two chose Princeton (9-0), and one – the Sagarin ratings – named Kentucky (11-1).

The First Night Game

The University of Kentucky was one of the first institutions to play intercollegiate football at night. The first UK home night game was played on Oct. 5, 1929, at Stoll Field as Kentucky defeated Maryville, 40-0. Kentucky did not play more than one home night game per season until 1946.

Night Games

Kentucky began holding its October home football games during the evening hours in 1949. UK and Keeneland Race Course, located in Lexington, have enjoyed a close relationship through the years and assist in giving UK faithful an opportunity to enjoy two of the Commonwealth's best-loved events in October — football and horse racing. With the traditional post time at Keeneland for the thoroughbred races at 1:15 p.m., UK began moving its October home games to night during the 1949 season. The only occasion UK has not conducted its October home games in the evening is to accommodate live national or regional television.

Nate Northington

Nate Northington of Louisville became the first black player to sign with the University of Kentucky and a Southeastern Conference institution. Northington signed a national letter-of-intent with UK in December of 1965. He later became the first African-American football player to play in an SEC vs. SEC game, appearing in the UK-Ole Miss game in Lexington on Sept. 30, 1967.

Northington, who was known as "Nat" during his playing days, has written an autobiography, *Still Running*, that was published in 2014.

Outland Trophy

Two-time All-American Bob Gain is the only player in University of Kentucky football history to be awarded the Outland Trophy, signifying the best interior lineman in collegiate football. Gain was awarded the 1950 Outland Trophy after helping lead UK to its first Southeastern Conference title and a 10-1 regular-season record. Besides being the first UK player to claim the award, Gain was also the first SEC player to be given the award.



The Prince of Wales


The Kentucky Wildcats gave Prince Charles, the Prince of Wales, his first taste of American football on Oct. 22, 1977. That's right, Prince Charles' first football game was the UK-Georgia matchup at Athens. Prince Charles was introduced to UK Coach Fran Curci and All-American Art Still at halftime. After looking at the 6-6 Still, Prince Charles said, "You're a tall one aren't you?" Still and Co. blanked the Bulldogs on this day, 33-0, on their way to a 10-1 record.

Red Doc, Black Doc

A pair of cousins named William Rodes played football for the University of Kentucky during the early 1900s. To distinguish one from the other, one was nicknamed "Red Doc" and the other "Black Doc." William "Red Doc" Rodes lettered three years (1909, 11-12) as a 140-pound halfback and defensive end. William "Black Doc" Rodes lettered two years (1915-16) as quarterback. Black Doc was considered by many to be one of the best open-field runners in that era. He also placekicked and personally delivered UK's 6-0 victory over Tennessee in 1915 with field goals of 45 and 43 yards.

Russell Rice

Longtime UK sports information director Russell Rice was recognized as the historian of Wildcats football. Rice retired from the UK Athletics Department in 1989 after serving 18 years as sports information director. He came to UK in 1967 as assistant SID, then was named sports information director in 1969. Rice authored the book, "The Wildcats," which details Kentucky football and its history. After his retirement from UK, Rice wrote a weekly historical column for The Cats' Pause magazine and continued to be a rich historical resource for the UK media relations office. He was inducted into the UK Athletics Hall of Fame in 2012. Rice passed away in 2015.





Stoll Field/McLean Stadium was home to Kentucky football for 56 years (1916-1972).

Stoll Field/McLean Stadium

Stoll Field/McLean Stadium was the first home for Kentucky football. The stadium was located adjacent to Memorial Coliseum and served as UK's football home since 1916. The University Board of Trustees voted to name the playing field "Stoll Field" and the actual grandstand structures as "McLean Stadium," thus the often confusing double names. Stoll Field was named in honor of the late Judge Richard C. Stoll, a prominent alumnus, trustee and benefactor of UK. Stoll Field was dedicated on Oct. 14, 1916. McLean Stadium was dedicated on Nov. 1, 1924, in memory of Price Innes McLean, a regular center on the 1923 UK squad who died as a result of injuries sustained in the Kentucky-Cincinnati game on Nov. 6, 1923. The final seating capacity of Stoll Field/McLean Stadium was 37,000 during its last year of use, 1972.

The Thin Thirty

When Blanton Collier stepped down as head football coach at Kentucky following the 1961 season, UK promptly named former Wildcats player Charlie Bradshaw as its 28th coach. Bradshaw inherited a squad of 88 players left from Collier's 5-5-0 team in '61. Bradshaw promised his new UK squad hard work and talked of training to an absolute peak of condition. His conditioning tactics took their toll as more than 50 players left the squad, leaving 30 to open the season against Florida State and prompting the name "Thin Thirty." The Thin Thirty finished 3-5-2 with victories over Detroit (27-8), Vanderbilt (7-0) and arch-rival Tennessee (12-10). The ties were against Florida State (0-0) and Georgia (7-7).

Wildcats Nickname

The nickname "Wildcats" became synonymous with UK shortly after a 6-2 football victory at Illinois on Oct. 9, 1909. Commandant Philip Carbusier, then head of the military department, told a group of students in a chapel service following the game that the Kentucky football team had "fought like wildcats." The nickname grew in popularity and was adopted by the university.

Kentucky Fight Song

On, on U of K, we are right for the fight today, Hold that ball and hit that line, Every Wildcat star will shine, We'll fight, fight, fight, For the blue and white, As we roll to that goal, varsity, And we'll kick, pass and run, 'til the battle is won, And we'll bring home the victory.

My Old Kentucky Home

The sun shines bright on my old Kentucky home,

'Tis summer, the people are gay;

The corntop's ripe and the meadow's in the bloom,

While the birds make music all the day.

(Chorus)

Weep no more, my lady!

Oh! Weep no more today!

We will sing one song for my old Kentucky home,

For my old Kentucky home far away.

The young folks roll on the little cabin floor,

All merry, all happy, and bright;

By-n-by hard times come a-knocking at the door,

Then my old Kentucky home, goodnight!

UK Alma Mater

Hail Kentucky, Alma Mater! Loyal sons and daughters sing; Sound her praise with voice united; To the breeze her colors fling. To the Blue and White be true; Badge triumphant age on age; Blue, the sky that o'er us bends; White, Kentucky's stainless page.

In 1965, Nate Northington became the first African-American football player to sign with an SEC school.



Winning Streak

Kentucky ended one of the longest winning streaks in college football history when the Wildcats faced Oklahoma in the 1951 Sugar Bowl.

Kentucky was coming off its first Southeastern Conference title and brought in a 10-1 record. Oklahoma entered as national champions and riding a 31-game winning streak. A pair of Wilbur Jamerson scores - a 22-yard pass from Babe Parilli and a one-yard run was all UK needed in picking up a 13-7 upset of the Sooners.

At the time, the 31-game winning streak was the fifth-longest in NCAA history and today it still ranks as the ninth-longest in NCAA history.

The Year (1977-78)

Perhaps the most successful year in UK Athletics occurred during the 1977-78 academic year at the University of Kentucky. The 1977 Wildcats football squad, under Fran Curci, raced to a 10-1 record and ended the year ranked No. 5 by The Sporting News. Highlights were victories over North Carolina (10-7), West Virginia (28-13), Penn State (24-20), LSU (33-13), Georgia (33-0), Florida (14-7) and Tennessee (21-17). On the basketball side, UK wrapped up its fifth NCAA title by defeating Duke, 94-88, at St. Louis. The UK basketballers ended the campaign with a 30-2 record under Joe B. Hall.


The Year (1950-51)

An argument to the most successful year in UK Athletics is the 1950-51 academic year. UK football, under Paul Bryant, ended the 1950 regular season with a 10-1 record and ranked No. 7 nationally by both A.P. and U.P.I. The Wildcats then proceeded to snap national champion Oklahoma's 31-game winning streak with a 13-7 victory in the Sugar Bowl. Kentucky has been named national champion for the 1950 season by the Sagarin Ratings. On the basketball front, Adolph Rupp gave UK its third national title by defeating Kansas State, 68-58, at Minneapolis, Minn. The Wildcats ended the year 32-2.

KENTUCKY

ŦŁ

Kentucky Superfan



JIM BROWN

If it has to do with Kentucky football, Jim Brown has seen it all.

When the 97-year-old Brown began attending UK football games, Franklin D. Roosevelt was president, bread cost a few cents a loaf, and Bear Bryant was just a cub.

With one exception we'll get to later, Brown was present for every UK home football game from 1938 until his streak ended during the 2009 season -- a total of 412 home games.

"I'm all for Kentucky football," Brown said. "I liked football from an early age, when I was a little kid in Western Kentucky. Football was the big thing in the 1920s and I followed UK in the sports pages."

Brown's streak began in 1938 when he enrolled as a UK freshman. A standout halfback in high school, he had hoped to play for the Wildcats, but was unable to try out for the team because he had to work his way through school. That didn't stop him from going to the games. In fact, it took a world war to separate Brown from Kentucky football.

"I was in a race with Uncle Sam to graduate before I got inducted into the service," Brown said. "I graduated in 1942 and got sent to Wright Field in Dayton. You couldn't get gasoline, and I didn't have a car anyway, so I caught the train from Dayton to Cincinnati to Lexington to see the games that season. I didn't miss any games in 1943 because, like a lot of schools, UK didn't field a team that year." World War II finally got bigger than Kentucky football in 1944. Brown was a navigator/bombardier on a B-25 in Asia, part of a squadron called the "Burma Bridge Busters," definitely too far for a weekend excursion to catch the Cats. But he was discharged just in time for the 1945 season, and he didn't miss a home game for 64 straight seasons.

(An interesting side note is that the "Burma Bridge Busters" were the subject of a 2003 documentary by the History Channel. Brown was one of the members of the squadron who was interviewed and featured in the documentary.)

A member of what has become known as "The Greatest Generation," Brown helped build America – literally. He was involved with the construction business, a lumber company, and in real estate.

Even his marriage had a tie to Kentucky football. He married Caroline Rodes, daughter of William "Black Doc" Rodes, a UK football star in 1914-16.

The Browns didn't always live in Lexington but all the while he kept turning out to see his favorite team.

"I always worked on Saturday mornings (at the lumber company). I left a lot of people standing in the store, saying 'I have to go to Lexington," Brown recalled with a laugh. "I wasn't trying to set a record. It just happened."

Brown's favorite gridiron memories involve the 1949-50-51 teams that played in the Orange, Sugar and Cotton Bowls, along with the mid-1970s teams that won an SEC championship and a Peach Bowl.

"People who go back that far feel that our 1950 team probably was our best," said Brown, referring to the Wildcat squad that is the 1950 national champion, according to the Sagarin computer ratings. "(Quarterback) Babe Parilli was as good at deception as anyone I've ever seen. I was in a game in Atlanta against Georgia Tech, and a Tech fan was sitting beside me. He said, 'It looks like Parilli is shaking hands with everybody in the backfield before he hands the ball off.'

"That bunch in 1977 was probably the second-best team we've had," Brown continued. "They had a lot of terrific athletes, especially (future NFL stars) Art Still and Derrick Ramsey."

As much as he enjoys talking about the past, Brown is just as excited about the present and future. After 52 years of marriage, wife Caroline passed away in 1999. He married again in 2002, and new wife Mary Anne Goodson Brown also is a UK grad.

Brown is happy with the progress made at the University.

"We're going in the right direction with MItch Barnhart ... The whole university is charting an exciting course."


Brown's streak finally came to an end when an illness forced him to miss the Alabama game in 2009. However, he continues to go to Kentucky games when health permits. And, he's a model of faithfulness in more than football. He had a decades-long streak of perfect attendance at the Lexington Rotary Club. He's also a pillar of Crestwood Christian Church, where he is an elder emeritus. Asked about his consistency, Brown replied in what must be the understatement of the year.

"I've always had a tendency to be loyal," he said.



PIONEERS OF INTEGRATION IN THE SEC

Kentucky Wildcats Nate Northington, Greg Page, Wilbur Hackett and Houston Hogg were the pioneers of integration for Southeastern Conference football. In 1966, Northington and Page became the first African-American football players to enroll at an SEC school and played for the UK freshman team. A year later, Hackett and Hogg followed in their footsteps. On Sept. 23, 1967, Northington played his first varsity game. On Sept. 30, 1967 – a day after Page, his close friend and classmate, passed away following a tragic accident – Northington became the






GREG

PAGE

first African-American in an SEC game when UK played Ole Miss. Hackett and Hogg would carry on Northington and Page's trailblazing legacy, with Hackett becoming the first African-American team captain in any sport at an SEC school in 1969.

The Wildcats will be honored with four life-sized statues outside Commonwealth Stadium which will be unveiled in September of 2016 in correlation with the unveiling of UK's \$45 million practice facility.



NATE NORTHINGTON

A native of Louisville and an All-State performer at Thomas Jefferson High School, Nate Northington was recruited by Kentucky Gov. Edward T. Breathitt, University of Kentucky President John W. Oswald and UK football head coach Charlie Bradshaw to break the Southeastern Conference's football color barrier. Embracing the opportunity to be a trailblazer and accepting the monumental challenges that came with it, Northington signed with UK and enrolled in 1966. The defensive back spent his first season as a Wildcat as a member of the freshman team before making his varsity debut on Sept. 23, 1967. A week later - and a day following the passing of Greg Page, his close friend and fellow trailblazer - became the first African-American to play in an SEC game when UK played host to Ole Miss. Northington would later transfer to Western Kentucky, but not before encouraging Wilbur Hackett and Houston Hogg to stay and finish the noble work he and Page started.

Greg Page, a talented defensive end hailing from Middlesboro, enrolled at the University of Kentucky in 1966 in the height of the Civil Rights movement. Poised to break the Southeastern Conference color barrier in football, Page played with close friend Nate Northington on the freshman team in his first season before moving up to varsity a year later. Before he could play in his first game, Page suffered a neck injury in a tragic accident in practice on Aug. 22, 1967. Left paralyzed, Page remained in intensive care for the next 38 days - during which Northington often visited Page – before passing away. His passing came one day before Northington became the first African-American to play in an SEC game. Though he was not on the field for the groundbreaking moment, his courage had helped pave the way for it and forever changed the face of sports in the South.

WILBUR

Hailing from Louisville, Wilbur Hackett came to the University of Kentucky in 1967 after a standout high-school career at Manual, where he was named All State and a Parade Magazine All-American. Heeding Nate Northington's advice to continue to break racial barriers at UK, Hackett joined the varsity team as a sophomore in 1968. In spite of receiving death threats and needing armed guards for one Southeastern Conference road trip, Hackett remained steadfast and became a three-year starter at linebacker. He received Sophomore All-SEC honors in 1968, honorable mention All-SEC recognition as a junior and was Kentucky's Co-Most Valuable Player as a senior. Even more notably, he became the first African-American team captain in any sport in SEC history in 1969, cementing his legacy as one of the foremost pioneers of racial integration in collegiate athletics.

ŦŁ.



Starting his career in Hazard before finishing high school at Daviess County in Owensboro, Houston Hogg followed in the footsteps of Nate Northington and Greg Page in enrolling at the University of Kentucky in 1967. A running back, Hogg lettered for Kentucky in 1969 and 1970 as one of the first African-American football players in the history of the Southeastern Conference. Hogg faced prejudice throughout his career played during tumultuous times in America – but did not let the racism of others deter him from completing his career and graduating from UK. Hogg's resoluteness and sacrifice were instrumental in paving the way for equality at the University of Kentucky and in both the SEC and college sports nationwide.

KENTUCKY

129

2016 FOOTBALL MEDIA GUIDE



ALL-AMERICANS

First-Team All-Americans

- 1942 Clyde Johnson, Tackle (AP)
- 1949 Bob Gain, Tackle (All-Players, NY Sun, NEA)
- 1950 Bob Gain, Tackle (AP, UPI, INS, Camp, NEA, CP, FWAA-Look, AAB, FD, NYNews)
- 1950 Babe Parilli, Quarterback (AP, INS, Camp, Colliers, NY News, Sporting News, AAB)
- 1951 Babe Parilli, Quarterback (UP, INS, Camp, NEA, CP, AAB, NY News, All-Plavers)
- 1951 Doug Moseley, Center (AP, FWAA-Look)
- 1952 Steve Meilinger, End (NEA, All-Players)
- 1953 Steve Meilinger, End (NEA, Colliers, AAB)
- 1953 Ray Correll, Guard (FWAA-Look, Chicago Tribune)
- 1955 Howard Schnellenberger, End (AP)
- 1956 Lou Michaels, Tackle (UPI, NA, Camp, Colliers, NY News)
- 1957 Lou Michaels, Tackle (AP, NEA, Camp, FWAA-Look, Coaches, NY News, Sporting News)
- 1961 Irv Goode, Center (Time)
- 1963 Herschel Turner, Tackle (Time)
- 1965 Sam Ball, Tackle (UPI, NEA, Camp, FWAA-Look, Coaches, Time, Sporting News)
- 1965 Rodger Bird, Halfback (Time, NBC)
- 1965 Rick Norton, Quarterback (Time, NBC)
- 1974 Elmore Stephens, Tight End (Time)
- 1974 Rick Nuzum, Center (NEA)
- 1976 Warren Bryant, Tackle (Coaches, Camp)
- 1977 Art Still, End (AP, UPI, NEA, Coaches, FWAA, Camp, Sporting News, Football News)
- 1989 Mike Pfeifer, Off. Tackle (Football News, Mizlou)
- 1998 Tim Couch, Quarterback (Camp, FWAA, AAFF)
- 1999 James Whalen, Tight End (AP, Camp, FWAA, AAFF, CNN/SI, CBS SportsLine)
- 2002 Derek Abney, Kick Returner (AP, FWAA, Camp, Sporting News, ESPN, CBS SportsLine, CNN/SI, College Football News)

KENTUCKY

뜏


- 2002 Glenn Pakulak, Punter (CBS SportsLine)
- 2010 Randall Cobb, All-Purpose Playerz (AP, SI.com, ESPN.com)
- 2010 Danny Trevathan, Linebacker (CollegeFootballNews.com)

Second-Team All-Americans

- 1949 Bob Gain, Tackle (FWAA-Look)1956 Lou Michaels, Tackle (FWAA-Look)
- 1970 Dave Roller, Def. Tackle (NEA)
- 1971 Joe Federspiel, Linebacker (AP)
- 1972 Sonny Collins, Tailback (NEA)
- 1976 Warren Bryant, Off. Tackle (AP, Football News, NEA)
- 1983 Paul Calhoun, Safety/Punter (The Sporting News)
- 1990 Randy Holleran, Linebacker (Football News)
- 1994 Melvin Johnson, Free Safety (Gannett News Service)
- 1998 Tim Couch, Quarterback (AP, Football News)
- 1999 James Whalen, Tight End (Football News)
- 2002 Glenn Pakulak, Punter (Camp, College Football News)
- 2003 Derek Abney, Kick Returner (AP)
- 2008 Trevard Lindley, Cornerback (Camp, CollegeFootballNews.com)
- 2010 Randall Cobb, All-Purpose Player (Rivals.com, CollegeFootballNews.com, Phil Steele's College Football)
- 2011 Danny Trevathan, Linebacker (SI.com)

Third-Team All-Americans

- 1950 Al Bruno, End (AP, UPI)
- 1962 Tom Hutchinson, End (Coaches)
- 1963 Herschel Turner, Tackle (UPI)
- 1974 Sonny Collins, Tailback (Football News)
- 1975 Warren Bryant, Off. Tackle (Football News)
- 1976 Derrick Ramsey, Quarterback (AP, Football News)
- 1984 Paul Calhoun, Safety/Punter (AP)
- 1989 Oliver Barnett, Def. Tackle (AP)
- 1998 Craig Yeast, Wide Receiver (Football News)
- 1999 James Whalen, Tight End (The Sporting News)
- 2001 Dennis Johnson, Def. End (Football News)
- 2001 Glenn Pakulak, Punter (Football News)
- 2002 Glenn Pakulak, Punter (AP)
- 2008 Trevard Lindley, Cornerback (Phil Steele's College Football)
- 2011 Danny Trevathan, Linebacker (Rivals.com)
- 2012 Larry Warford, Off. Guard (AP, Phil Steele's College Football)
- 2014 Alvin "Bud" Dupree, DE/LB (Phil Steele's College Football)



Tackle Clyde Johnson was Kentucky's first All-American in 1942.



ALL-SEC SELECTIONS


First Team

Ralph Kercheval, Back (AP) 1933 1934 Bert Johnson, Back (AP) 1942 Clyde Johnson, Tackle (AP) 1944 Wash Serini, Tackle (AP) 1946 Wallace Jones, End (AP) Jay Rhodemyre, Center (AP) 1947 1949 Bob Gain, Tackle (AP) 1949 Harry Ulinski, Center (AP) 1950 Bob Gain, Tackle (AP, UPI) Babe Parilli, Quarterback (AP, UPI) 1950 1951 Doug Moseley, Center (AP, UPI) 1951 Steve Meilinger, End (AP, UPI) Babe Parilli, Quarterback (AP, UPI) 1951 1951 Gene Donaldson, Guard (AP) 1952 Steve Meilinger, End (AP, UPI) 1953 Ray Correll, Guard (AP) Steve Meilinger, End (AP, UPI) 1953 1954 Bob Hardy, Quarterback (AP) 1955 Howard Schnellenberger, End (AP, UPI) 1956 Lou Michaels, Tackle (AP, UPI) 1957 Lou Michaels, Tackle (AP, UPI) Tom Hutchinson, End (AP) 1960 1961 Tom Hutchinson, End (AP, UPI) 1962 Tom Hutchinson, End (AP, UPI) 1962 Junior Hawthorne, Tackle (AP) 1963 Herschel Turner, Tackle (UPI) 1964 Rodger Bird, Halfback (AP, UPI) Rick Kestner, End (AP, UPI) 1964 1965 Sam Ball, Tackle (AP, UPI) 1965 Rodger Bird, Halfback (AP, UPI) 1965 Rick Kestner, End (UPI) 1967 Dicky Lyons, Fullback (UPI) 1968 Dicky Lyons, Halfback (AP, UPI) Dave Roller, Def. Tackle (AP, UPI) 1969 1970 Dave Roller, Def. Tackle (AP, UPI) Joe Federspiel, Linebacker (AP, UPI) 1971 1973 Sonny Collins, Tailback (AP, UPI) 1973 Darryl Bishop, Def. Back (UPI) 1973 Jim "Bubba" McCollum, Def. Line (UPI) 1974 Warren Bryant, Off. Tackle (AP, UPI) 1974 Sonny Collins, Tailback (AP, UPI) 1975 Warren Bryant, Off. Tackle (AP, UPI) 1975 Sonny Collins, Tailback (AP, UPI) Warren Bryant, Off. Tackle (AP, UPI) 1976 Art Still, Def. End (UPI) 1976 Tom Dornbrook, Off. Guard (AP) 1977 1977 Derrick Ramsey, Quarterback (AP, UPI) 1977 Art Still, Def. End (AP, UPI) 1977 Mike Siganos, Def. Back (AP, UPI) Dallas Owens, Def. Back (AP) 1977 1978 Jim Kovach, Linebacker (AP, UPI) 1978 Dan Fowler, Off. Guard (UPI) 1978 Richard Jaffe, Noseguard (UPI) 1979 Richard Jaffe, Noseguard (AP, UPI) 1980 Ken Roark, Center (AP) 1981 Andy Molls, Def. Back (AP) 1983 Paul Calhoun, Punter (AP) 1984 George Adams, Tailback (AP, UPI) 1984 Paul Calhoun, Def. Back (AP, UPI, Coaches) 1987 Jerry Reese, Def. Line (Coaches) Randy Holleran, Linebacker (AP) 1988

1989 Oliver Barnett, Def. Line (AP, UPI, Coaches) 1989 Mike Pfeifer, Off. Tackle (AP, UPI, Coaches) 1990 Randy Holleran, Linebacker (AP, Coaches) 1991 Doug Pelfrey, Kicker (AP) 1993 Marcus Jenkins, Safety (Coaches) 1993 Marty Moore, Linebacker (AP. Coaches) 1994 Melvin Johnson, Free Safety (AP) 1995 Moe Williams, Tailback (AP, Coaches) 1997 John Schlarman, Offensive Guard (AP) 1998 Tim Couch, Quarterback (AP, Coaches) 1998 Craig Yeast, Wide Receiver (AP, Coaches) Kris Comstock, Off. Tackle (AP) 1998 1999 Andy Smith, Punter (AP, Coaches) 1999 James Whalen, Tight End (AP, Coaches) 1999 Jeff Snedegar, Linebacker (Coaches) 2000 Derek Smith, Tight End (AP, Coaches) 2000 Omar Smith, Offensive Lineman (AP) 2001 Derek Abney, All-Purpose (AP) Dennis Johnson, Defensive End (AP) 2001 2001 Glenn Pakulak, Punter (AP) 2002 Derek Abney, Kick Returner (AP, Coaches) 2002 Antonio Hall, Off. Tackle (Coaches) Glenn Pakulak, Punter (AP, Coaches) 2002 2002 Artose Pinner, Running Back (AP, Coaches) 2003 Derek Abney, Kick Returner (AP, Coaches) 2003 Antonio Hall, Off. Tackle (AP. Coaches) 2005 Rafael Little, All-Purpose (AP) 2006 Keenan Burton, All-Purpose (AP) Jacob Tamme, Tight End (AP, Coaches) 2006 2006 Wesley Woodyard, Linebacker (Coaches) 2007 Jacob Tamme, Tight End (AP, Coaches) 2007 Wesley Woodyard, LB (AP, Coaches) 2008 Micah Johnson, Linebacker (Coaches) 2008 Trevard Lindley, Cornerback (AP, Coaches) 2008 Tim Masthay, Punter (AP, Coaches) 2009 Randall Cobb, All-Purpose Player (AP) 2009 Corey Peters, Defensive Tackle (Coaches) 2010 Randall Cobb, All-Purpose (AP, Coaches) 2010 Danny Trevathan, Linebacker (AP. Coaches) Danny Trevathan, Linebacker (AP) 2011 Alvin "Bud" Dupree, DE/LB (AP, Coaches) 2014 2014 Austin MacGinnis, Kicker (AP, Coaches)

Second Team

1933 Joe Rupert, End (AP) 1935 Bob Davis, Back (AP) 1936 Stanley Nevers, Tackle (AP) 1937 Ed Sydnor, Guard (AP) 1937 Bob Davis, Back (AP) 1938 Dave Zoeller, Back (AP) 1939 John Eibner, Tackle (AP) 1945 Wash Serini, Tackle (AP) 1947 Wash Serini, Tackle (AP) 1948 Bob Gain, Tackle (AP) 1949 Babe Parilli, Quarterback (AP) 1950 Doug Moseley, Center (AP) Bill Wannamaker, Guard (AP, UPI) 1950 1950 Al Bruno, End (AP) 1950 Bill Leskovar, Back (AP, UPI) 1951 Jim MacKenzie, Tackle (AP) 1952 Tommy Adkins, Linebacker (AP) 1953 Ralph Paolone, Back (AP)



In 1950. UK All-American Bob Gain became the first Southeastern Conference player to win the Outland Trophy as the nation's best lineman.

Ray Correll, Guard (UPI) 1953 1954 Bradley Mills, End (UPI) 1954 Bob Hardy, Quarterback (UPI) 1955 Bob Hardy, Quarterback (AP, UPI) J.T. Frankenberger, Tackle (AP) 1956 1956 Dave Kuhn, Center (AP) 1957 Bobby Cravens, Back (AP) Bobby Cravens, Back (AP, UPI) 1958 1959 Calvin Bird, Back (AP) 1962 Darrell Cox, Back (AP) Junior Hawthorne, Tackle (UPI) 1962 Doug Davis, Off. Guard (AP) 1965 1965 Larry Seiple, Back (AP) 1965 Mike McGraw, Linebacker (AP) 1965 Terry Beadles, Def. Back (AP) 1966 Jeff Van Note, Def. End (AP) 1966 Dicky Lyons, Def. Back (AP) 1966 Jerry Davis, Def. Back (AP) 1968 Dick Palmer, Def. End (AP) 1968 Dave Roller, Def. Guard (AP) 1969 Dick Palmer, Def. End (AP) 1969 Joe Federspiel, Linebacker (AP) Dave Hardt, Def. End (AP) 1970 1972 Darryl Bishop, Def. Back (AP) 1973 Harvey Sword, Off. Tackle (AP) 1973 Darryl Bishop, Def. Back (AP) 1974 Rick Nuzum, Center (AP) Mike Fanuzzi, Quarterback (AP) 1974 1974 John Tatterson, Punter (AP) 1975 Jim Kovach, Linebacker (AP) 1976 Jim Kovach, Linebacker (AP)

KENTUCKY

131

K

1976 Mike Siganos, Def. Back (AP) 1977 Dave Trosper, Wide Receiver (AP) Jerry Blanton, Def. Tackle (AP) 1977 1977 Richard Jaffe, Noseguard (AP) 1978 Tom Kearns, Off. Guard (AP) 1978 Richard Jaffe, Noseguard (AP) 1978 Larry Carter, Def. Back (AP) Felix Wilson, Wide Receiver (AP) 1979 1979 Tom Kearns, Off. Guard (AP) Larry Carter, Def. Back (AP) 1979 Don Fielder, Def. End (AP) 1981 1982 Andy Molls, Def. Back (AP) 1983 Kerry Baird, Def. Back (AP) 1984 Cam Jacobs, Linebacker (AP) 1985 Jim Reichwein, Off. Guard (AP) 1985 Brian Williams, Def. End (AP) 1985 Russell Hairston, Def. Back (AP) 1986 Joey Worley, Placekicker (AP) 1987 Mark Higgs, Tailback (AP) Dermontti Dawson, Off. Guard (AP) 1987 1987 Jerry Reese, Def. Tackle (AP) Greg Kunkel, Off. Tackle (AP) 1987 1988 Oliver Barnett, Def. Tackle (AP) 1988 Chris Chenault, Linebacker (AP) 1989 Joel Mazzella, Off. Guard (AP) Alfred Rawls, Tailback (AP) 1989 Al Baker, Tailback (AP) 1990 1990 Rodney Jackson, Tight End (AP) 1990 Joel Mazzella, Off. Guard (AP) 1991 Joey Couch, Noseguard (AP) Doug Pelfrey, Kicker (AP, Coaches) 1992 1992 Marty Moore, Linebacker (AP) 1992 Todd Perry, Off. Guard (AP) 1993 Marcus Jenkins, Safety (AP) 1993 Moe Williams, Tailback (AP) 1994 Melvin Johnson, Free Safety (Coaches) 1995 Reggie Rusk, Free Safety (AP, Coaches) 1996 Van Hiles, Cornerback (AP) 1996 Chris Ward, Def. End (AP) 1997 Tim Couch, Quarterback (AP) 1997 Tremayne Martin, Strong Safety (AP, Coaches) 1997 John Schlarman, Offensive Guard (Coaches) Craig Yeast, Wide Receiver (AP, Coaches) 1997 Kris Comstock, Offensive Tackle (Coaches) 1998 1999 Dennis Johnson, Def. End (AP) 1999 Anthony Wajda, Free Safety (Coaches) 2000 Omar Smith, Offensive Lineman (Coaches) Glenn Pakulak, Punter (Coaches) 2001 2002 Vincent Burns, Def. End (AP) 2002 Antonio Hall, Off. Tackle (AP) 2002 Jared Lorenzen, Quarterback (AP, Coaches) 2002 Dewayne Robertson, Def. Tackle (AP, Coaches) 2003 Muhammad Abdullah, Free Safety (Coaches) 2003 Vincent Burns, Def. End (AP) Muhammad Abdullah, FS/SS (AP, Coaches) 2004 2005 Muhammad Abdullah, FS (AP, Coaches) 2005 Rafael Little, Tailback (Coaches) 2006 Michael Aitcheson, Off. Tackle (Coaches) 2006 Keenan Burton, Wide Receiver (AP, Coaches)

- 2006 Andre' Woodson, Quarterback (AP, Coaches)
- 2007 Jeremy Jarmon, Def. End (Coaches)
- 2007 Jason Leger, Off. Guard (AP)

132

2007 Garry Williams, Off. Tackle (Coaches)

Linebacker Wesley Woodyard, currently playing for the Tennessee Titans, earned first-team All-SEC honors in 2006 and 2007.

1946

- 2007 Andre' Woodson, Quarterback (AP, Coaches) 2008 Myron Pryor, Def. Tackle (AP, Coaches) 2008 Garry Williams, Off. Tackle (AP, Coaches) 2009 Zipp Duncan, Off. Tackle (Coaches) 2009 Micah Johnson, Linebacker (Coaches) 2009 Trevard Lindley, Cornerback (Coaches) 2009 Derrick Locke, All-Purpose Player (AP) 2009 Sam Maxwell, Linebacker (AP) 2009 Corey Peters, Defensive Tackle (AP) Larry Warford, Off. Guard (AP, Coaches) 2010 2011 Winston Guy, Safety (AP, Coaches) 2011 Danny Trevathan, Linebacker (Coaches) 2011 Larry Warford, Off. Guard (AP, Coaches) Larry Warford, Off. Guard (AP, Coaches) 2012 2013 Alvin "Bud" Dupree, Defensive End (AP)
- 2013 Avery Williamson, Linebacker (AP, Coaches)
- 2015 Cory "C.J." Johnson, Defensive Tackle (AP)

Third Team

- 1934 Joe Rupert, End (AP)
- 1935 Stanley Nevers, Tackle (AP)
- 1936 Bob Davis, Back (AP)
- 1938 Sherman Hinkebein, Center (AP)
- 1938 Bill McCubbin, End (AP)
- 1939 Bill McCubbin, End (AP)
- 1940 John Eibner, Tackle (AP)
- 1940 Charles Ishmael, End (AP)
- 1941 Noah Mullins, Back (AP)
- 1944 Norman Klein, Back (AP)

1947 Leo Yarutis, Guard (AP)

Jay Rhodemyre, Center (AP)

- 1948 Wallace Jones, End (AP)
- 1949 Don Phelps, Back (AP)
- 1950 Pat James, Guard (AP, UPI)
- 1950 Wilbur Jamerson, Back (AP, UPI)
- 1950 Ben Zaranka, End (UPI)
- 1950 Pat James, Guard (UPI)
- 1951 Bob Fry, End (AP)
- 1951 Emery Clark, Back (AP)
- 1951 John Ignarski, Guard (UPI)
- 1952 Bob Fry, Tackle (AP)
- 1954 Howard Schnellenberger, End (AP)
- 1955 Lou Michaels, Tackle (AP)
- 1956 Bob Dougherty, Back (AP)
- 1956 J. T. Frankenberger, Tackle (UPI)
- 1956 Dave Kuhn, Center (UPI)
- 1957 Bobby Cravens, Back (UPI)
- 1958 Bob Lindon, Tackle (AP)
- 1959 Bob Talamini, Guard (AP)
- 1959 Calvin Bird, Back (UPI)
- 1960 Lloyd Hodge, Guard (AP, UPI)
- 1960 Tom Hutchinson, End (UPI)
- 1960 Calvin Bird, Back (UPI)
- 1961 Dave Gash, End (UPI)
- 1961 Irv Goode, Center (UPI)
- 1961 Jerry Woolum, Quarterback (UPI)
- 1962 Darryl Cox, Back (UPI)



Academic All-American

- 1971 Rick Muench, LB (CoSIDA, second team) 1974 Tom Ranieri, NG (CoSIDA) 1978 Jim Kovach, LB (CoSIDA) 1978 Mark Keene, C (CoSIDA) 1979 Leon Shadowen, C (CoSIDA, second team) 1985 Ken Pietrowiak, C (CoSIDA) 1989 Greg Lahr, OT (CoSIDA, second team) 1991 Greg Lahr, OT (CFA) Doug Pelfrey, PK (CFA) 1992
- 1992 Dean Wells, DE (CFA)
- 1995 Mike Schellenberger, LB (CoSIDA, 2nd tm.)
- 1998 Jeff Zurcher, FS (CoSIDA)
- 2005 Taylor Begley, K (CoSIDA)2005 Hayden Lane, OT (CoSIDA)
- 2005 Antoine Huffman, CB (CoSIDA, second tm.)
- 2006 Hayden Lane, OT (CoSIDA)
- 2007 Jacob Tamme, TE (CoSIDA)
- 2007 Tim Masthay, P (CoSIDA, second team)
- 2008 Tim Masthay, P (CoSIDA)
- 2014 Landon Foster, P (CoSIDA, second team)
- 2015 Landon Foster, P (CoSIDA)
- 2015 Jordan Swindle, OT (CoSIDA, second team)

SEC Scholar-Athlete of the Year

- 2006 Hayden Lane, OT
- 2007 Jacob Tamme, TE

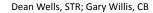
Academic All-SEC

Bill Wheeler, T (Pre-Law, B+) 1954 1955 Bill Wheeler, T (Pre-Law, B+) J. T. Frankenberger, T (Pre-Law, B) 1956 1957 Jim Urbaniak, E (Pre-Medicine, A) 1963 Rick Norton, QB (Commerce, B+) 1964 Rick Kestner, E (History, B) 1964 John Andrighetti, E (Science, B) Joe Jacobs, SE (Pre-Dental, B+) 1967 1969 Roger Gann, FB (Mech. Eng., A) 1970 Dave Hanson, T (Commerce, 3.68) 1970 Dave Hunter, FL (Pre-Medicine, 3.00) Rick Muench, LB (Mech. Eng., 4.00) 1970 1971 Lee Clymer, WB (Bus. Adm., 3.17) 1971 Rick Muench, LB (Civil Eng., 3.84) 1974 Tom Ranieri, NG (Allied Health, 3.65) 1974 Jim Kovach, LB (Pre-Medicine, 3.30) 1975 Tom Ranieri, NG (Allied Health, 3.08) 1975 Jim Kovach, LB (Biology, 3.58) 1976 Ed Smolder, G (Agriculture, 3.81) 1976 Jim Kovach, LB (Biology, 3.81) 1977 Kevin Kelly, P (Education, 3.00) 1978 Craig Roberts, DL (History, 3.66) Jim Kovach, LB (Medicine, 3.60) 1978 1979 Leon Shadowen, G (Acct./Pre-Law, 3.79) Keith Martin, T (Bus., 3.16) 1981 1982 Rob Mangas, TE (Political Science, 3.81) 1982 Keith Martin, DL (Accounting, 3.10) 1982 Scott Schroeder, LB (Accounting, 3.00) 1983 Ron Bojalad, OL (Bus., 3.00) 1983 Keith Martin, DL (Accounting, 3.30) 1983 Scott Schroeder, LB (Accounting, 3.05)

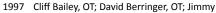
SEC Academic Honor Roll


1984 Brian Davis, DE; Gordon Jackson, DB; Matt Lucas, TE; Ken Pietrowiak, C; Jim Reichwein, OG; Gary Sexton, S; Mark Wheeler, TE; Brian Williams, DE

- 1985 Chris Derry, FB; Kevin Dooley, QB; Eric Haas, S; Richard Ledford, WR; Matt Lucas, TE; Ken Pietrowiak, C; Bill Ransdell, QB; James Reichwein, OG; Gary Sexton, S; Tom Wilkins, DG
- Kevin Dooley, QB; John Groves, FB; Scott Haire,
 G; Tim Jones, SE; Ken Lange, C; Matt Lucas,
 TE; Larry Smith, LB; Joe David Turner, G; Tom
 Wilkins, G
- 1987 Kevin Dooley, QB; Mark Higgs, TB; Jim Hill, C; Tim Jones, SE; Brad Myers, C; Mike Robinson, DE; Ken Willis, PK
- 1988 Craig Benzinger, LB; Chuck Broughton, QB; Mike Cahill, LB; Doug Houser, DT; Mike Meiners, DG; Todd Meyer, CB; Jeff Nelson, P; Mike Pfeifer, OT; Bo Smith, OT; Tim Smith, TB; Ken Willis, PK
- 1989 Craig Benzinger, LB; Darren Bilberry, FB; Chuck Broughton, QB; Tom Crumrine, OT; Doug Houser, DT; Bill Hulette, OG; Mike Knox, FB; Greg Lahr, OT; Freddie Maggard, QB; Mike Meiners, DG; Andy Murray, FB; Todd Perry, OG; Mike Pfeifer, OT; Ron Robinson, FS; Dean Wells, OLB; Ken Willis, PK; Tony Zigman, OLB
- 1990 Jim Graves, DE; Ryan Hockman, QB; Randy Holleran, LB; Bill Hulette, OG; Greg Hunt, FL; Larry Jackson, ROV; Greg Lahr, OT; Freddie Maggard, QB; Joel Mazzella, OG; Todd Perry, OG; Brad Smith, QB; Dean Wells, OLB; Gary Willis, CB
- 1991 Mark Askin, OT; Chip Garner, C; Jim Graves, DE; Bill Hawk, P; Ryan Hockman, QB; Larry Jackson, ROV; Greg Lahr, OT; Freddie Maggard, QB; Doug Pelfrey, K; Todd Perry, OG; Brad Smith, QB; Derrick Thomas, DE; Jeff Weihe, OT;



- 1992 Brad Armstead, FS; Mark Askin, OT; Andy Britt, OG; Mark Chatmon, SE; Dude Harper, C; Ryan Hockman, QB; Cale Langford, FS; Marty Moore, LB; David Parks, OG; Doug Pelfrey, PK; Don Robinson, CB; Reggie Smith, LB; Dean Wells, DE
- 1993 Mark Askin, OT; Tim Calvert, FL; Brent Claiborne, PK; Trent DiGiuro, OG; Dude Harper, C; Chad Hayes, FB; Cale Langford, FS; Rob Manchester, SS; Ray McLaurin, TB/WB; Marty Moore, LB; Darren Murray, FB; David Parks, OL; Mike Schellenberger, LB; Jeff Speedy, QB
- 1994 Mark Askin, OT; Leman Boyd, SS; Dude Harper, C; Barry Jones, OG; Rob Manchester, SS; Ray McLaurin, WB; Mike Schellenberger, LB; Jaysuma Simms, SE ; Jeff Speedy, QB; Roger Sullivan, DT; James Tucker, LB; Eric Wright, LB
- 1995 Dele Ali, SS; Ben Bird, DE; Harold Dennis, WR; Billy Jack Haskins, QB; Barry Jones, OT; Rob Manchester, FS; Ray McLaurin, TB; Antonio O'Ferral, WR; Mike Schellenberger, LB; John Schlarman, C; Mike Schlegel, DT; Brian Sivinski, K; David Snardon, LB; Jeff Speedy, QB; Jason Thomas, DE
- 1996 Brent Allen, WR; Cliff Bailey, OG; David Berringer, OG; Buddy Berry, CB; Ben Bird, DE; Jimmy Carter, P; Bill Coleman, K; Kris Comstock, OT; Harold Dennis, WR; Bob Holmberg, LB; Raymond McLaurin, TB; Kio Sanford, WR; Mike Schellenberger, LB; John Schlarman, OG; Tyler Siddens, WR; Jaysuma Simms, WR; Kurt Supe, DE; Miguel Viera, LB; Stephan Walters, FS; Jeff Zurcher, SS





KENTUCKY

133

Jim Kovach (left), Kentucky's all-time leading tackler, was an Academic All-American and has been named to the Academic All-America Hall of Fame. He also played several years in the NFL and earned his medical and law degrees. Linebacker Ronnie Riley (right) was named to the SEC Academic Honor Roll and has completed his doctoral degree at UK while working for the U.S. Department of Defense.


2016 FOOTBALL MEDIA GUIDE

Carter, P; Kris Comstock, OT; Andy Dreisbach, LB; Bob Holmberg, LB; Jonas Liening, OT; John Rader, LB; John Schlarman, OG; Tyler Siddens, WR; Stephan Walters, FS; Littleton Ward, CB; Marc Wilson, CB; Alexander Wunder, SN; Jeff Zurcher, SS

- 1998 David Berringer, OT; Dusty Bonner, QB; Jimmy Carter, P; Kris Comstock, OT; Garry Davis, WR; Corry Doyle, QB; Willie Gary, FS; Chris Gayton, SS; Seth Hanson, K; Jonas Liening, OT; Lance Mickelsen, WR; Mike Riddle, OG; Marc Samuel, K; A. J. Simon, HB; Andy Smith, P; Grayson Smith, DE; Jeremy Streck, OG; Stephan Walters, LB; Jeff Zurcher, FS
- 1999 Mike Beirne, WR; Dusty Bonner, QB; Neal Brown, WR; Corry Doyle, QB; Chris Gayton, LB; Seth Hanson, K; Vincent Harrison, WR; Anthony Kelly, WR; Morris Lane, LB; Josh Parrish, OG; Mark Perry, QB; Marc Samuel, K; A. J. Simon, HB; Patrick Wiggins, SS
- 2000 Mike Beirne, WR; Neal Brown, WR; Aaron Daniel, C; Nolan DeVaughn, C; Corry Doyle, TE; Willie Gary, FS; Seth Hanson, K/P; Alex Herman, WR; Derek Homer, HB; Martez Johnson, FB; Anthony Kelly, WR; Eric Kelly, CB; Morris Lane, LB; Matt Layow, DE; Kyle McDuffie, WR; Josh Parrish, OG; Mark Perry, QB; John Robinson, DT; Grayson Smith, DE; Patrick Wiggins, SS
- 2001 Derek Abney, WR; Dougie Allen, WR; Coleman Barnes, SNAP; Mike Beirne, LB; James Benson, CB; Neal Brown, WR; Corry Doyle, QB; Willie Gary, FS; Seth Hanson, K/P; Tom Malloy, WR; Josh Parrish, OG; Matt Reardon, LB; Ronnie Riley, LB; Grayson Smith, DE; Jermaine White, TE; Patrick Wiggins, SS
- 2002 Derek Abney, WR; Tayo Agboke, S; Coleman Barnes, SN; Taylor Begley, K; Mike Beirne, LB; Aaron Boone, WR; Matt Brown, OT; Daniel Burnett, C; Alexis Bwenge, RB; Jeremy Caudill, DT; Tommy Cook, WR; Nolan DeVaughn, C; Jeremiah Drobney, TE; Chris Gayton, S; Otis Grigsby, DE; Seth Hanson, K; Justin Haydock, LB; Daniel Hopewell, WR; Matt Huff, OT; Antoine Huffman, CB; Gary Hughes, WR; Mike Kamphake, RB; Anthony Kelly, WR; Brandon Lesniewski, OG; Gerad Parker, WR; Ronnie Riley, LB; John Robinson, DT; Jason Rollins, OG; Nigel Smith, FS; Jacob Steuber, DE; Anthony Thornton, P; Daniel Wetzel, P; Patrick Wiggins, S
- 2003 Derek Abney, WR; Taylor Begley, K; Chris Bernard, WR; Shane Boyd, QB; Joe Brady, OG; Daniel Burnett, C; Alexis Bwenge, RB; Dominick DeVastey, WR; Jeremiah Drobney, TE; Clem Fennell, CB; Justin Haydock, LB; Matt Huff, OT; Antoine Huffman, CB; Hayden Lane, OT; Brandon Lesniewski, OG; Kurt Myers, TE; Gerad Parker, WR; Clint Ruth, K; Justin Sprowles, FB; Jacob Steuber, DE; Sevin Sucurovic, P; Anthony Thornton, P; Russ Throckmorton, FS
- 2004 Trey Barclay, QB; Taylor Begley, K; Alexis Bwenge, RB; Draak Davis, TB; Jeremiah Drobney, TE; Clem Fennell, CB; Richard Gray, NT; Dallas Greer, FS; Justin Haydock, LB; Andrew Hopewell, TB; Matt Huff, OG; Antoine Huffman, CB; Kurt Jackson, TE; Hayden Lane, OT; Lamar Mills, NT; Gerad Parker, WR; Jon Sumrall, LB; Jacob Tamme, WR; Anthony

KENTUCKY

134



Hayden Lane was first-team Academic All-America in 2005 and 2006. He also was the SEC Scholar-Athlete of the Year.

Thornton, P; Russ Throckmorton, SS; Sevin Sucurovic, P; Trai Williams, OG

- 2005 Michael Aitcheson, OG; Arliss Beach, TB; Taylor Begley, K; Karl Booker, FS; Keenan Burton, WR; Alexis Bwenge, FB; Terry Clayton, LB; Tommy Cook, WR; Patrick Daly, OT; Draak Davis, TB; Jeremiah Drobney, TE; Richard Gray, DT; Dallas Greer, SS; Antoine Huffman, CB; Hayden Lane, OT; Rocco Maragas, QB; Matt McCutchan, C; Martin McPherson, FS; Lamar Mills, DT; Eric Mueller, DE; Brian Scott, K; Eric Scott, DE; Travis Slaydon, C; Jacob Tamme, TE
- 2006 Michael Aitcheson, OT; Patrick Barnette, LB; Terry Clayton, LB; Jason Dickerson, SN; Dallas Greer, FS; J. J. Housley, K; Brad Hart, SN; Hayden Lane, OT; Rocco Maragas, QB; Tim Masthay, P; Robbie McAtee, WR; Martin McPherson, FS; Lamar Mills, DT; Austin Moss, DT; Adam Richey, SS; Michael Schwindel, SS; Brian Scott, K; Travis Slaydon, C; Jacob Tamme, TE; Durrell White, DE; Trai Williams, OG; Wesley Woodyard, LB
- 2007 Jess Beets, OG; Trey Bowland, TB; Anthony Cecil, WR; Terry Clayton, LB; Greg Curtin, LS; Marcus Davis, C; Daryl Faulkner, CB; Brad Hart, LS; J. J. Housley, K; Rafael Little, TB; Jayce Long, WR; Dicky Lyons, WR; Tim Masthay, P; Robbie McAtee, CB; Martin McPherson, FS; Shomari Moore, CB; Austin Moss, DT; Sean Murphy, WR; A.J. Nance, LB; Clay Pear, LS; Corey Peters, DT; Michael Schwindel, SS; Jacob Tamme, TE; Brandon Thurmond, LB; Wesley Woodyard, LB; Chris Wraley, WR

2008 Jess Beets, OG; Ross Bogue, TE; Marcus Davis, C; Brad Durham, OT; Daryl Faulkner, CB; Antwane Glenn, DT; Ahmad Grigsby, CB; Brad Hart, LS; J.J. Helton, LS; Stuart Hines, OG; J.J. Housley, K; Ventrell Jenkins, DE; Matt Lentz, SS; Ricky Lumpkin, DT; Dicky Lyons, WR; Tim Masthay, P; Robbie McAtee, CB; Luke McDermott, DT; Greg Meisner, DE; Josh Minton, DE; Shomari Moore, CB; Austin Moss, DE; Billy Joe Murphy, OT; A.J. Nance, LB; Nii Adjei Oninku, DE; Corey Peters, DT; Tyler Sargent, QB; Michael Schwindel, LB; Alfonso Smith, TB; Taiedo Smith, SS; Brandon Thurmond, LB

- 2009 Stephen Ball, FB; Ross Bogue, TE; Clay Cecil, SS; Marcus Davis, C; Jacob Dufrene, LB; Brad Durham, OT; Daryl Faulkner, CB; Antwane Glenn, DT; Stuart Hines, OG; Matt Lentz, SS; Greg Meisner, DE; Anthony Mosley, CB; Billy Joe Murphy, OT; A.J. Nance, FB; Corey Peters, DT; Tyler Sargent, QB; Patrick Simmons, K; Taiedo Smith, S; Brandon Thurmond, LB
- 2010 Brian Adams, WR; Ed Berry, WR; Marcus Davis, C; Steven Duff, OG; Brad Durham, OT; Alex Dutton, WR; Nathan Dutton, WR; Antwane Glenn, DT; Stuart Hines, OG; Jake Lanefski, OG; Derrick Locke, TB; Luke McDermott, DT; Craig McIntosh, K; Greg Meisner, FB; Ryan Mossakowski, QB; Billy Joe Murphy, OT; Morgan Newton, QB; Tyler Sargent, QB; Patrick Simmons, K; Matt Smith, C; Taiedo Smith, S; Ronnie Sneed, LB
- 2011 Brian Adams, WR; Tyler Brause, LB; Steven Duff, OG; Antwane Glenn, DL; Max Godby, OG; Stuart Hines, OG; Lionel Inanzala, DT; Cody Jones, FB; Jake Lanefski, OG; Jake Lewellen, DE; Joe Mansour, K; Luke McDermott, DT; Craig McIntosh, K; Anthony Mosley, CB; Billy Joe Murphy, OT; Morgan Newton, QB; Toba Omotinugbon, FB; Jacob Russell, QB; Patrick Simmons, K; Matt Smith, C; Taiedo Smith, S
- 2012 Matthew Adolph, LS; Tyler Brause, LB; Kory Brown, LB; Kyle Budde, LS; Tyler Davenport, OT; Steven Duff, OG; Josh Forrest, LB; Max Godby, OG; Jack Gruenschlaeger, OG; Cody Jones, FB; Jared Leet, HOL; Patrick Ligon, TE; Joe Mansour, K; Kelly Mason, LS; Craig McIntosh, K; Morgan Newton, QB; Tyler Robinson, TE; Matt Smith, C; Zack West, OG; Taylor Wyndham, DE
- 2013 John Ballis, TE; Steven Borden, TE; Tyler Brause, LB; Alvin Davis, DE; Bill Davis, OL; Eric Dixon, S; Landon Foster, P; Max Godby, OG; Cody Jones, FB; Patrick Ligon, TE; Joe Mansour, K; Kelly Mason, LS; Zach Myers, C; Max Strong, K; Jordan Swindle, OT; Jon Toth, C; Patrick Towles, QB; Dakotah Tyler, S; D.J. Warren, FB; Jordan Watson, OG; Jalen Whitlow, QB; Zane Williams, DT; Jeff Witthuhn, FB
- 2014 Steve Borden, TE; Tyler Brause, LB; Mike Douglas , DT; Tre Dunn, LB; Alvin "Bud" Dupree, DE; Landon Foster, P; Max Godby, OG; John Gruenschlaeger, OG; Jojo Kemp, RB; Austin MacGinnis, K; Kelly Mason, LS; Zach Myers, C; Reese Phillilps, QB; Maxwell Smith, QB; Za'Darius Smith, DE; Max Strong, K; Jordan Swindle, OT; Fred Tiler, CB; Ryan Timmons, WR; Jon Toth, C; D.J. Warren, FB; Zach West, OG; Zane Wiliiams, DT; Jeff Witthuhn, FB
- 2015 Logan Blue LB/LS; David Bouvier, WR; Miles Butler, K; Will Tom Collins, FB; C.J. Conrad, TE; Tanner Fink, TE/FB; Landon Foster, P; Greg Hart, TE; Nick Haynes, OG; Joey Herrick, WR; Jacob Hyde, NG/FB; Jojo Kemp, RB; Ryan Kendall, WR; Jarrett LaRubbio, OG; Austin MacGinnis , K; Kelly Mason, LS; Zach Myers, C; Kendall Randolph, CB; Max Strong, K; Jordan Swindle, OT; Fred Tiller, CB; Ryan Timmons, WR; Jon Toth. C; Patrick Towles, QB; Charles Walker, WR; Zach West, OG

COLLEGE FOOTBALL HALL OF FAME



1946-53

PAUL "BEAR" BRYANT HEAD COACH (INDUCTED IN 1986)

Paul "Bear" Bryant, a national football legend, coached at Kentucky for eight seasons and compiled a record of 60-23-5 for a .710 win percentage while reaching four bowl games. Not only did Bryant total 60 wins during his time at UK, but he also led the Wildcats to their first bowl game (1947 Great Lakes Bowl), first national championship and first Southeastern Conference title in 1950. He also took Kentucky to consecutive appearances in the 1950 Orange Bowl, 1951 Sugar Bowl, and 1952 Cotton Bowl. Bryant coached eight first-team All-Americans during his tenure at Kentucky.



1946, 1948-49 JERRY

CLAIBORNE

DEFENSIVE BACK/END HEAD COACH (1982-89) (INDUCTED IN 1999)

Jerry Claiborne lettered three years at Kentucky under Paul "Bear" Bryant as a blocking back, end and defensive back. He set a UK single-season record for interceptions with nine thefts for 130 yards during the 1949 campaign. As an assistant coach. Claiborne spent 10 years at the collegiate ranks of Kentucky (1952-53), Texas A&M (1954-56), Missouri (1957), Alabama (1958-60), and Colorado (1971) before becoming a head coach. He ended his career as a head coach ranked 21st among all NCAA coaches with 179 victories and compiled an overall record of 179-122-8 in 28 seasons as a collegiate head coach. Claiborne's career included stops at Virginia Tech (61-39-2), Maryland (77-37-3) and Kentucky (41-46-3). He was named Coach of the Year in three different conferences – Southern (1963), Atlantic Coast (1973, 1975, 1976) and Southeastern (1983) - in addition to being named National Coach of the Year by The Sporting News in 1974. Claiborne led the Wildcats to a pair of bowl berths with the 1983 and 1984 Hall of Fame Bowls. In 1989, he guided UK to the College Football Association Academic Achievement Award for highest graduation rate and set an SEC record by placing 17 Wildcats on the SEC Academic Honor Roll. The former head coach received the Neyland Award in 1994 and was elected to the College Football Hall of Fame in 1999.



1947-50 BOB

GAIN TACKLE/PLACEKICKER (INDUCTED IN 1980)

Bob Gain played four years at Kentucky, 1947 through 1950, and was a two-way starter at tackle. He also was the team's place kicker, accounting for 38 extra points. In 1950, he blocked kicks against North Texas and Georgia Tech. He recovered both kicks inside the opponents' 20 to set up touchdowns for Kentucky. Gain also served as a powerful blocker on offense, and he won the 1950 Outland Trophy as the nation's best interior lineman. This helped Kentucky to a 10-1 regular season record, its first Southeastern Conference title, and a victory over Oklahoma in the Sugar Bowl. He was a consensus All-America and conference MVP after gaining first-team All-America status as a junior. He played in 1951 with Ottawa in the Canadian League and 1952 with Cleveland in the National Football League. In 1953, he served as a first lieutenant in the U.S. Air Force in Korea. He returned to play with the Cleveland Browns 1954-64.

1951-53

STEVE MEILINGER

END/HALFBACK/ DEFENSIVE BACK/ LINEBACKER (INDUCTED IN 2013)

Steve Meilinger gained fame as "Mr. Anywhere" for his versatility and value to the Kentucky football program. He lettered three years for the Wildcats as an end, halfback, defensive back, and linebacker under Hall of Fame head coach Bear Bryant. He also served as the Wildcats' two-year starting punter while returning punts and kickoffs. His career totals include 75 catches for 1,210 yards (16.1 avg.) and 17 touchdowns, a former UK team record. Meilinger had 41 receptions and racked up 576 yards and eight touchdowns during the 1951 season, which led to him becoming a first-team All-American in 1952 and 1953. He was also named first-team All-SEC three times (1951-53) and the Birmingham QB Club Quarter Century All-SEC Team (1950-74). He rushed for 714 yards and intercepted six passes during his college career and was later a first-round NFL Draft choice by Washington in the 1954 NFL Draft. Meilinger played




ł

KENTUCKY


135

Steve Meilinger was inducted into the College Football Hall of Fame in 2013.



Art Still was inducted into the College Football Hall of Fame in 2015.

six seasons in the league for the Redskins, Green Bay Packers and Pittsburgh Steelers. He spent the entirety of his non-football life in military or public service. Immediately following his selection by the Redskins, Meilinger served two years as a tank commander in the U.S. Army's 100th Tank Battalion of the 1st Armored Division before embarking on his pro football career. From 1962-83, Meilinger was a United States Marshal, and he was one of the original six marshals who founded the U.S. Federal Witness Protection Program. The Bethlehem, Pa., native is a member of the State of Kentucky Athletic Hall of Fame, the University of Kentucky Athletic Hall of Fame, the Fork Union Military Academy Hall of Fame, the Lehigh Valley (Penn.) Hall of Fame and the Liberty High School Hall of Fame.



136

1955-57 LOU MICHAELS


TACKLE/KICKER/PUNTER (INDUCTED IN 1992)

ŦŁ

Lou Michaels played tackle for Kentucky from 1955 through 1957, was a consensus All-America the last two years, and was named the Most Valuable Player in the Southeastern Conference in 1957. This MVP award, given by the Nashville Banner, is decided by a vote of the coaches. It started in 1933 and in its first 50 years only one tackle - Michaels - won it. Also in 1957, the Washington Touchdown Club made him Lineman of the Year. He was fourth in the voting for the Heisman Trophy in 1957. Michaels was named

KENTUCKY

the outstanding lineman in the Southeastern Conference twice - by the Birmingham Touchdown Club in 1956 and the Atlanta Touchdown Club in 1957. He did some of Kentucky's punting and place kicking. Michaels averaged 39.8 yards per punt, had 122 punts for 4,852 yards, and connected on 13 of 16 PATs and 2 of 3 field goals during his career at UK. Kentucky retired his jersey, number 79, in 1990. Michaels played professionally for 14 years, 1958-1971, with the Los Angeles Rams, Pittsburgh Steelers, Baltimore Colts and Green Bay Packers. His brother Walter, played football at Washington and Lee and then had a 12-year pro career.



1949-51 VITO "BABE" PARILLI QUARTERBACK (INDUCTED IN 1982)

Vito "Babe" Parilli brought Kentucky national recognition as he introduced Bear Bryant's "T" Formation that baffled opponents and spectators alike. Parilli was a great ball handler. Defenders tackled backs not carrying the ball as Parilli's fakes enabled receivers to become wide open for his passes. In 1949 and 1950, Parilli directed teams that ran up 684 points against 115 opposition points. The Wildcats held 10 of 22 opponents scoreless, and all but three to seven points or less. In 1950, while Parilli was breaking a long list of Southeastern Conference records, Kentucky won the Southeastern Conference title. In his illustrious career, Parilli threw 50 touchdown passes, led Kentucky to wins over Oklahoma in the Sugar Bowl and TCU in the Cotton Bowl, and won consensus firstteam All-America honors in 1950. He twice placed in the top-four of the Heisman vote. He ended his remarkable college career with consensus All-America honors again in 1951 and Most Valuable Player citation in the College All-Star Game. After being taken in the first-round of the NFL Draft by the Green Bay Packers in 1952, the quarterback played for six years in the NFL, then 10 years in the AFL, culminating with a 1969 Super Bowl championship with the New York Jets.



ART STILL DEFENSIVE END (INDUCTED IN 2015)

Art Still lettered four years at the University of Kentucky as a defensive end and was a consensus first-team All-American in 1977 after he broke the UK single-season record with 22 tackles behind the line. He was also named two-time, first-team All-SEC in 1976 and 1977. Still was honored by the Birmingham Touchdown Club and the Columbus (Ga.) Touchdown Club as the SEC Outstanding Senior Player in 1977. The legendary defensive end finished his career with 327 tackles and was named to the Lakeland (Fla.) Ledger 25-year All-SEC team (1961-1975). A first-round draft choice by Kansas City in 1978, Still played 12 seasons in the NFL with Kansas City and Buffalo.

MISCELLANEOUS HONORS AND AWARDS

KENTUCKY HONOR ROLL

National Football Foundation College Hall of Fame

The National Football Foundation inducts former great coaches and players into the College Football Hall of Fame.

1947-50	Bob Gain	Tackle
1949-51	Babe Parilli	Quarterback
1946-53	Paul "Bear" Bryant	Coach
1951-53	Steve Meilinger	End
1955-57	Lou Michaels	Tackle
1973-77	Art Still	Defensive End
1982-89	Jerry Claiborne	Coach

National Football Foundation Scholar-Athlete Award

The National Football Foundation and Hall of Fame annually, beginning in 1951, honors scholar-athletes from universities around the nation and presents them with scholarships for post-graduate work.

1982	Rob Mangas	Tight End
1979	Leon Shadowen	Off. Guard
1998	Jeff Zurcher	Free Safety
2007	Jacob Tamme	Tight End

NCAA Post-Graduate Scholarship

The National Collegiate Athletic Association annually, beginning in 1964, honors scholar-athletes from universities around the nation and presents them with post-graduate scholarships.

1976	Tom Ranieri	Linebacker
1979	Jim Kovach	Linebacker
1983	Keith Martin	Def. Guard

Outland Trophy

The Outland Trophy is presented annually to the outstanding interior lineman in collegiate football by the Football Writers Association of America.

1950	Bob Gain	Tackle
1000	Dob Guin	Tuckie

Mosi Tatupu Award

The Mosi Tatupu Award was presented annually to the outstanding senior special teams player in collegiate football by the Hula Bowl Maui.

2002	Glenn Pakulak	Punter
------	---------------	--------

Bobby Bowden Award


The Bobby Bowden Award is presented annually by the Fellowship of Christian Athletes to a Division I football player who epitomizes a student-athlete and conducts himself as a faith model in the community, in the classroom and on the field.

2007	Jacob Tamme	Tight End

Rudy Award

The Rudy Award is presented by The Rudy Foundation to the most inspirational player in America.

2007	Terry Clayton	Linebacker



Quarterback Vito "Babe" Parilli is one of seven Wildcats in the College Football Hall of Fame, along with Coach Paul "Bear" Bryant, Bob Gain, Steve Meilinger, Lou Michaels, Art Still and Coach Jerry Claiborne.

Regional Coach Of The Year

SEC Co	ach of the Year	
		South/SW Region
1999	Hal Mumme	Football News
1997	Hal Mumme	AFCA Region 2
1984	Jerry Claiborne	AFCA Region 2

The SEC Coach of the Year award selected by The Associated Press and league coaches. The award was sponsored by the Nashville Banner from 1933-97.

1950	Paul Bryant	AP
1954	Blanton Collier	Coaches
1977	Fran Curci	AP
1983	Jerry Claiborne	AP

SEC Player of the Year

The SEC Player of the Year award as selected by league coaches. The award was sponsored by the Nashville Banner from 1933-97.

1950	Babe Parilli.	Quarterback
1957	Lou Michaels.	Tackle
1973	Sonny Collins.	Running Back
1998	Tim Couch	Quarterback

"Unsung Hero" All-American College **Football Chronicle**

1996	John Schlarman	Offensive Guard
1997	Bamidele Ali	Defensive End

All-America Farm Team Successful **Farming Magazine**

1996	Jonas Liening, OT	First Team
1997	Jonas Liening, OT	First Team
1998	Jonas Liening, OT	First Team
1998	Lance Mickelsen, WR	Hon. Mention
1999	Jeff Snedegar, LB	First Team
2000	Nolan DeVaughn, C	Second Team

Atlanta Touchdown Club Award

The Atlanta Touchdown Club Awards have been given since 1939 to the outstanding players in the Southeast.

1949	Bob Gain	Lineman
1950	Babe Parilli	Back
1957	Lou Michaels	Lineman
1995	Moe Williams	Back
1998	Tim Couch	Back
2002	Derek Abney	Special Teams
2010	Randall Cobb	Special Teams

Atlanta Constitution Award

1950	Babe Parilli	Quarterback
1951	Babe Parilli	Quarterback
1951	Doug Moseley	Center
1953	Ray Correll	Guard

Bill Faulkner Award

H.

(Wildcat Touchdown Club)			
1992	Jerry Claiborne	Coach	
1993	Brent Claiborne	РК	

KENTUCKY

137

2016 FOOTBALL MEDIA GUIDE

HISTO

HISTORY & TRADITION

Birmingh 1974	am Post-Herald Awa Sonny Collins	Running Back	
		-	
	am QB Club Quarter eam (1950-74)	-Century	
1951-53	Steve Meilinger	End	
1947-50	Bob Gain	Tackle	
1955-57	Lou Michaels	Tackle	
	am Quarterback Clu		
	gham QB Club annually g back and lineman in tl		
outstanum		ie sle.	
1949	Bob Gain	Lineman	
1950	Babe Parilli	Back	
1956	Lou Michaels	Lineman	
1977	Derrick Ramsey	Back	
2002	Derek Abney	Special Teams	
	am Touchdown Club		
	gham Touchdown Club		
SEC.	g senior player and assis	tant coach in the	
1977	Art Still	Defensive End	
1988	Terry Strock	Asst. Coach	
	-Mayday" Team		
	team selected by ESPN i		
players wh	o show extraordinary to	ughness and	
	ion during their collegia		
2005	Tommy Cook	Wide Receiver	
2006	Lamar Mills	Defensive Tackle	
2007	Keenan Burton	Wide Receiver	
Helms Fo	undation Hall of Fa	ne Award	
1927-33	Harry Gamage	Coach	
1949-50	Babe Parilli	Quarterback	
1955-57	Lou Michaels	Tackle	
1			
Jacobs T			
	Trophy has been given		
	Jacobs of Clinton, S.C., t		
	he Southeastern Confer ue coaches.	ence based on a	
1976	Warren Bryant	Off. Tackle	
	Warren Bryant		
Washing	Warren Bryant ton Touchdown Club	Award	
<u>Washing</u> 1950	Warren Bryant ton Touchdown Club Babe Parilli	Award Quarterback	
Washing	Warren Bryant ton Touchdown Club	Award	
Washing 1950 1957	Warren Bryant ton Touchdown Club Babe Parilli	Award Quarterback Tackle	
Washing 1950 1957	Warren Bryant ton Touchdown Club Babe Parilli Lou Michaels	Award Quarterback Tackle	
Washing 1950 1957 Freshma	Warren Bryant t on Touchdown Club Babe Parilli Lou Michaels n All-America (since	Award Quarterback Tackle 1986)	
Washing 1950 1957 Freshma	Warren Bryant ton Touchdown Club Babe Parilli Lou Michaels n All-America (since Ron Robinson, DB	Award Quarterback Tackle 1986)	
Washing 1950 1957 Freshma 1986	Warren Bryant ton Touchdown Club Babe Parilli Lou Michaels n All-America (since Ron Robinson, DB The Sporting News (1st	Award Quarterback Tackle 1986) Team)	
Washing 1950 1957 Freshma 1986	Warren Bryant ton Touchdown Club Babe Parilli Lou Michaels n All-America (since Ron Robinson, DB The Sporting News (1st Jerry Bell, DG	Award Quarterback Tackle 1986) Team)	
Washing 1950 1957 Freshma 1986 1988	Warren Bryant ton Touchdown Club Babe Parilli Lou Michaels n All-America (since Ron Robinson, DB The Sporting News (1st Jerry Bell, DG Football News (1st Teal	Award Quarterback Tackle 1986) Team)	
Washing 1950 1957 Freshma 1986 1988	Warren Bryant ton Touchdown Club Babe Parilli Lou Michaels n All-America (since Ron Robinson, DB The Sporting News (1st Jerry Bell, DG Football News (1st Teal Greg Lahr, OT Football News (1st Teal Chuck Bradley, OT	Award Quarterback Tackle 1986) Team) n)	
Washing 1950 1957 Freshma 1986 1988 1988 1989	Warren Bryant ton Touchdown Club Babe Parilli Lou Michaels n All-America (since Ron Robinson, DB The Sporting News (1st Jerry Bell, DG Football News (1st Teat Greg Lahr, OT Football News (1st Teat Chuck Bradley, OT Football News (1st Teat	Award Quarterback Tackle 1986) Team) n)	
Washing 1950 1957 Freshma 1986 1988 1988	Warren Bryant ton Touchdown Club Babe Parilli Lou Michaels n All-America (since Ron Robinson, DB The Sporting News (1st Jerry Bell, DG Football News (1st Teat Greg Lahr, OT Football News (1st Teat Chuck Bradley, OT Football News (1st Teat Moe Williams, TB	Award Quarterback Tackle 1986) Team) n) n)	
Washing 1950 1957 Freshma 1986 1988 1988 1989 1993	Warren Bryant ton Touchdown Club Babe Parilli Lou Michaels n All-America (since Ron Robinson, DB The Sporting News (1st Jerry Bell, DG Football News (1st Teat Greg Lahr, OT Football News (1st Teat Chuck Bradley, OT Football News (1st Teat Moe Williams, TB Football News (2nd Teat	Award Quarterback Tackle 1986) Team) n) n)	
Washing 1950 1957 Freshma 1986 1988 1988 1989	Warren Bryant ton Touchdown Club Babe Parilli Lou Michaels n All-America (since Ron Robinson, DB The Sporting News (1st Jerry Bell, DG Football News (1st Teat Greg Lahr, OT Football News (1st Teat Chuck Bradley, OT Football News (1st Teat Moe Williams, TB Football News (2nd Teat Willie Gary, FS	Award Quarterback Tackle 1986) Team) n) n) m)	
Washing 1950 1957 Freshma 1986 1988 1988 1989 1993	Warren Bryant ton Touchdown Club Babe Parilli Lou Michaels n All-America (since Ron Robinson, DB The Sporting News (1st Jerry Bell, DG Football News (1st Teat Greg Lahr, OT Football News (1st Teat Chuck Bradley, OT Football News (1st Teat Moe Williams, TB Football News (2nd Teat Willie Gary, FS The Sporting News (1st	Award Quarterback Tackle 1986) Team) n) n) m)	
Washing 1950 1957 Freshma 1986 1988 1988 1989 1993	Warren Bryant ton Touchdown Club Babe Parilli Lou Michaels n All-America (since Ron Robinson, DB The Sporting News (1st Jerry Bell, DG Football News (1st Teat Greg Lahr, OT Football News (1st Teat Chuck Bradley, OT Football News (1st Teat Moe Williams, TB Football News (2nd Teat Willie Gary, FS The Sporting News (1st Matt Brown, OT	Award Quarterback Tackle 1986) Team) n) n) n) m) Team)	
Washing 1950 1957 Freshma 1986 1988 1988 1989 1993 1997 1998	Warren Bryant ton Touchdown Club Babe Parilli Lou Michaels n All-America (since Ron Robinson, DB The Sporting News (1st Jerry Bell, DG Football News (1st Teat Greg Lahr, OT Football News (1st Teat Chuck Bradley, OT Football News (1st Teat Moe Williams, TB Football News (1st Teat Moe Williams, TB Football News (2nd Teat Willie Gary, FS The Sporting News (1st Matt Brown, OT The Sporting News (3rd	Award Quarterback Tackle 1986) Team) n) n) n) m) Team)	
Washing 1950 1957 Freshma 1986 1988 1988 1989 1993 1997	Warren Bryant ton Touchdown Club Babe Parilli Lou Michaels n All-America (since Ron Robinson, DB The Sporting News (1st Jerry Bell, DG Football News (1st Teat Greg Lahr, OT Football News (1st Teat Chuck Bradley, OT Football News (1st Teat Moe Williams, TB Football News (2nd Teat Willie Gary, FS The Sporting News (1st Matt Brown, OT	Award Quarterback Tackle 1986) Team) m) m) m) Team) I Team)	

KENTUCKY.

138

K.

n)
Football
orting News
ı)
")
)
/
1)
,
d team)
porting News
Team)
(2
(2nd Team)
rd Team)
(4th Team)
(4th leann)
(5th Team)
(**********
nd team)
nd team)
R
R (1st Team)
R
R (1st Team)
R (1st Team))
R (1st Team)) e Receiver
R (1st Team)) e Receiver nsive Tackle
R (1st Team)) e Receiver nsive Tackle nsive Tackle ning Back nsive Tackle
R (1st Team)) e Receiver nsive Tackle nsive Tackle ning Back nsive Tackle er
R (1st Team)) e Receiver nsive Tackle nsive Tackle ning Back nsive Tackle er nsive Tackle
R (1st Team)) e Receiver nsive Tackle nsive Tackle ning Back nsive Tackle er nsive End e Tackle
R (1st Team)) e Receiver nsive Tackle nsive Tackle ning Back nsive Tackle er nsive End e Tackle backer
R (1st Team)) e Receiver nsive Tackle nsive Tackle nsive Tackle er nsive Tackle er nsive End e Tackle backer backer
R (1st Team)) e Receiver nsive Tackle nsive Tackle nsive Tackle nsive Tackle er nsive End e Tackle backer backer backer backer backer
R (1st Team)) e Receiver nsive Tackle nsive Tackle nsive Tackle er nsive Tackle er er sive End e Tackle backer backer backer backer backer
R (1st Team)) e Receiver nsive Tackle nsive Tackle nsive Tackle er nsive End e Tackle backer backer backer backer backer backer backer backer backer backer backer backer
R (1st Team)) e Receiver nsive Tackle nsive Tackle nsive Tackle er nsive End e Tackle backer backer backer backer backer backer backer backer backer backer backer backer backer backer backer backer backer backer
R (1st Team)) e Receiver nsive Tackle nsive Tackle nsive Tackle er nsive End e Tackle backer backer backer backer backer backer backer backer backer backer backer backer
R (1st Team)) e Receiver nsive Tackle nsive Tackle nsive Tackle er nsive End e Tackle backer backer ierback backer ierback backer ierback nsive Tackle backer
R (1st Team)) e Receiver nsive Tackle nsive Tackle nsive Tackle er nsive End e Tackle backer backer ierback backer ierback hsive Tackle backer ierback
R (1st Team)) e Receiver nsive Tackle nsive Tackle nsive Tackle er nsive End e Tackle backer backer ierback backer ierback nsive Tackle backer ierback nsive Tackle backer ierback
R (1st Team)) e Receiver nsive Tackle nsive Tackle nsive Tackle er nsive End e Tackle backer backer backer berback backer nerback nsive Tackle backer erback msive Tackle backer erback msive Tackle backer merback
R (1st Team)) e Receiver nsive Tackle nsive Tackle nsive Tackle er nsive End e Tackle backer backer backer backer backer nsive Tackle backer
R (1st Team)) e Receiver nsive Tackle nsive Tackle nsive Tackle backer er backer backer backer herback nsive Tackle backer herback nsive Tackle backer herback nsive Tackle backer herback nsive Tackle backer herback nsive Guard t End rterback ter
R (1st Team)) e Receiver nsive Tackle nsive Tackle nsive Tackle backer er backer backer backer herback backer herback backer herback backer herback sive Tackle backer herback hsive Tackle backer herback hsive Guard t End rterback er WR
R (1st Team)) e Receiver nsive Tackle nsive Tackle nsive Tackle backer
R (1st Team)) e Receiver nsive Tackle nsive Tackle nsive Tackle backer er backer backer backer herback backer herback backer herback backer herback sive Tackle backer herback hsive Tackle backer herback hsive Guard t End rterback er WR

All-Time Kentucky Teams Selected in 1990 for the 100th Season of Kentucky Football

Lexington Hera	ld-Leader	
OFFENSE		
E	Tom Hutchinson	
_		
OL	Warren Bryant	
OL	Sam Ball	
OL	Ray Correll	
OL	Irv Goode	
OL	Doug Moseley	
	o ,	
E	Steve Meilinger	
QB	Babe Parilli	
Back	Rodger Bird	
Back	Sonny Collins	
Back	Shipwreck Kelly	
Kicker	Joey Worley	
KICKEI	Joey woney	
DEFENSE		
DL	Bob Gain	
DL	Lou Michaels	
DL	Art Still	
DL	Dave Roller	
DL	Jeff Van Note	
LB	Joe Federspiel	
LB	Jay Rhodemyre	
DB	Paul Calhoun	
DB	Jerry Claiborne	
DB	Darryl Bishop	
DB	Mike Siganos	
Ret.	Dicky Lyons	
Louisville Couri	er-lournal	
OFFENSE		
E	Tom Hutchinson	
Т	Sam Ball	
Т	Warren Bryant	
G	Gene Donaldson	
G	Dermontti Dawson	
c	Jay Rhodemyre	
E	Steve Meilinger	
QB	Babe Parilli	
Back	Bob Davis	
Back	Sonny Collins	
Back	Mark Higgs	
Kicker		
KICKEr	Joey Worley	
DEFENSE		
DL	Bob Gain	
DL	Lou Michaels	
DL	Art Still	
DL		
	Ray Correll	
DL	Jeff Van Note	
LB	Joe Federspiel	
LB	Jim Kovach	
LB	Frank LeMaster	
DB	Mike Siganos	
	~	
DB	Paul Calhoun	
DB	Rodger Bird	
	Ralph Kercheval	
Р	Naipii Kerchevai	
Р	Raipii Kercilevai	
Р		
Ρ	Kaipii Kerchevai	
Ρ		
Ρ		

Cornerback

Chris Westry



Knoxvil	le N	ews	Sent	tinel
---------	------	-----	------	-------

Knoxville News-Sentinel			
SEC All-F	reshman Team		
1986	Vic Adams	Defensive Guard	
	Ron Robinson	Defensive Back	
1987	Chris Tolbert	Defensive Back	
1988	Greg Lahr	Offensive Tackle	
	Jerry Bell	Defensive Guard	
1989	Kurt Johnson	Flanker	
	Chuck Bradley	Offensive Tackle	
1990	Terry Samuels	Fullback	
1991	Mark Askin	Offensive Tackle	
	Damon Betz	Nose Guard	
	Melvin Johnson	Free Safety	
1992	David Snardon	Bandit	
1993	Moe Williams	Tailback	
1994	Chad Hudson	Linebacker	
	Kio Sanford	Kick Returner	
	John Schlarman	Offensive Guard	
1995	Jonas Liening	Offensive Tackle	
	Marvin Major	Defensive Tackle	
	Craig Yeast	Wide Receiver	
1996	David De La Perralle	OffensiveTackle	
	Derick Logan	Tailback	
	George Massey	Defensive Tackle	
1007	Chad Spencer	Tight End	
1997	Willie Gary	Free Safety	
	Seth Hanson	Kicker	
4000	Derek Homer	Halfback	
1998	Matt Brown	Offensive Tackle	
1999	David Johnson Kip Sixbery	Strong Safety Offensive Guard	
2000	Derek Abney	Wide Receiver	
2000	Antonio Hall	Offensive Tackle	
	Jared Lorenzen	Quarterback	
	Dewayne Robertson	Defensive Tackle	
	Chad Scott	Running Back	
2001	Ellery Moore	Defensive Tackle	
2002	Taylor Begley	Kicker	
2003	Keenan Burton	Wide Receiver	
	Lamar Mills	Nose Tackle	
	Durrell White	Linebacker	
	ting News SEC All-Fi		
2004	Ricky Abren	Nose Tackle	
2005	Aaron Miller	Offensive Tackle	
2005 2006	Braxton Kelley	Linebacker	
2000	Trevard Lindley	Cornerback	
Lakeland (Fla.) Ledger 25-Year All-SEC Team			
(1961-85	-		
1973-76	Warren Bryant	Off. Lineman	
1974-77	Art Still	Def. Lineman	
Southeastern Conference Offense/Defense/Special Teams			

Offense/Defense/Special Teams Offensive Lineman/Defensive Lineman/ Freshman Player of the Week by SEC Office

Oct. 11, 1985	Mike Velotta, DT, vs. Miss. State
Nov. 8, 1986	Ivy Joe Hunter, TB, vs. Vanderbilt
Nov. 15, 1986	Bill Ransdell, QB, vs. Florida
Oct. 10, 1987	Mark Higgs, TB, vs. Mississippi
Oct. 22, 1988	Alfred Rawls, TB, vs. Georgia
Nov. 5, 1988	Randy Holleran, LB, vs. Vanderbilt
Nov. 11, 1989	Oliver Barnett, DT, at Vanderbilt
Sept. 1, 1990	Joey Couch, NG, vs. Central Michigan
Oct. 27, 1990	Al Baker, FB, vs. Georgia
Nov. 16, 1991	Don Robinson, CB, at Florida
Sept. 19, 1992	Dean Wells, DE, vs. Indiana
Sept. 11, 1993	Marty Moore, LB, vs. Florida
Sept. 23, 1995	Moe Williams, TB, at South Carolina

Oct. 26, 1996	
	Mike Schellenberger, LB, vs. Georgia
-	
Aug. 30, 1997	Tim Couch, QB, vs. Louisville
Oct. 4, 1997	Tim Couch, QB, vs. Alabama
Sept. 26, 1998	Craig Yeast, WR, at Florida
Oct. 17, 1998	Tim Couch, QB, at LSU
Oct. 16, 1999	Anthony Wajda, FS, vs. LSU
Nov. 13, 1999	Patrick Wiggins, SS, vs. Vanderbilt
Sept. 1, 2002	Taylor Begley, K, vs. Louisville
Sept. 7, 2002	Jared Lorenzen, QB, vs. Texas-El Paso
Sept. 28, 2002	Derek Abney, KR, vs. Florida
Oct. 19, 2002	Derek Abney, KR, vs. Arkansas
Nov. 2, 2002	Derek Abney, KR, vs. Mississippi State
Sept. 20, 2003	Anthony Thornton, P, vs. Indiana
Oct. 25, 2003	Derek Abney, KR, vs. Mississippi State
Sept. 18, 2004	Matt McCutchan, C, vs. Indiana
Oct. 29, 2005	Rafael Little, TB, vs. Mississippi State
Nov. 12, 2005	Rafael Little, KR, vs. Vanderbilt
Sept. 16, 2006	Andre' Woodson, QB, vs. Ole Miss
Oct. 28, 2006	Keenan Burton, KR, vs. Miss. State
Nov. 4, 2006	Trevard Lindley, CB, (freshman) vs.
Nav. 11, 2000	Georgia
Nov. 11, 2006	Andre' Woodson, QB, vs. Vanderbilt
Nov. 18, 2006	Matt McCutchan, C, vs. LaMonroe
Sept. 8, 2007	Jason Leger, OG, vs. Kent State
Sept. 15, 2007	Andre' Woodson, QB, vs. Louisville
Sept. 22, 2007	Wesley Woodyard, LB, vs. Arkansas
Sept. 22, 2007	Jason Leger, OG, vs. Arkansas
Sept. 29, 2007	Garry Williams, OT, vs. Fla. Atlantic
Oct. 13, 2007	Andre' Woodson, QB, vs. LSU
Nov. 10, 2007	Jeremy Jarmon, DE, (defensive
	lineman award) vs. Vanderbilt
Aug. 31, 2008	Myron Pryor, DT, (defensive player
	award) vs. Vanderbilt
Sont 12 2008	-
Sept. 13, 2008	Mike Hartline, QB, vs. Middle Tenn.
Sept. 27, 2008	Garry Williams, OT, vs. Western Ky.
Oct. 18, 2008	Randall Cobb, WR/QB (freshman) vs.
	Arkansas
Nov. 1, 2008	Ventrell Jenkins, DE, (defensive
	lineman award) vs. Miss. State
Sept. 5, 2009	Trevard Lindley, CB, vs. Miami (Ohio)
	Dorrick Locko KR vs. Louisvillo
Sept. 19, 2009	Derrick Locke, KR, vs. Louisville
	Corey Peters, DT, (defensive lineman
Sept. 19, 2009 Oct. 10, 2009	
Sept. 19, 2009 Oct. 10, 2009 Oct. 17, 2009	Corey Peters, DT, (defensive lineman
Sept. 19, 2009 Oct. 10, 2009 Oct. 17, 2009	Corey Peters, DT, (defensive lineman award) vs. S. Carolina Micah Johnson, LB, vs. Auburn
Sept. 19, 2009 Oct. 10, 2009 Oct. 17, 2009 Oct. 24, 2009	Corey Peters, DT, (defensive lineman award) vs. S. Carolina Micah Johnson, LB, vs. Auburn Jorge Gonzalez, C, vs. La. Monroe
Sept. 19, 2009 Oct. 10, 2009 Oct. 17, 2009	Corey Peters, DT, (defensive lineman award) vs. S. Carolina Micah Johnson, LB, vs. Auburn Jorge Gonzalez, C, vs. La. Monroe Morgan Newton, QB, (freshman
Sept. 19, 2009 Oct. 10, 2009 Oct. 17, 2009 Oct. 24, 2009 Nov. 7, 2009	Corey Peters, DT, (defensive lineman award) vs. S. Carolina Micah Johnson, LB, vs. Auburn Jorge Gonzalez, C, vs. La. Monroe Morgan Newton, QB, (freshman award) vs. Eastern Kentucky
Sept. 19, 2009 Oct. 10, 2009 Oct. 17, 2009 Oct. 24, 2009	Corey Peters, DT, (defensive lineman award) vs. S. Carolina Micah Johnson, LB, vs. Auburn Jorge Gonzalez, C, vs. La. Monroe Morgan Newton, QB, (freshman award) vs. Eastern Kentucky Corey Peters, DT, (defensive lineman
Sept. 19, 2009 Oct. 10, 2009 Oct. 17, 2009 Oct. 24, 2009 Nov. 7, 2009 Nov. 14, 2009	Corey Peters, DT, (defensive lineman award) vs. S. Carolina Micah Johnson, LB, vs. Auburn Jorge Gonzalez, C, vs. La. Monroe Morgan Newton, QB, (freshman award) vs. Eastern Kentucky Corey Peters, DT, (defensive lineman award) vs. Vanderbilt
Sept. 19, 2009 Oct. 10, 2009 Oct. 17, 2009 Oct. 24, 2009 Nov. 7, 2009 Nov. 14, 2009 Nov. 21, 2009	Corey Peters, DT, (defensive lineman award) vs. S. Carolina Micah Johnson, LB, vs. Auburn Jorge Gonzalez, C, vs. La. Monroe Morgan Newton, QB, (freshman award) vs. Eastern Kentucky Corey Peters, DT, (defensive lineman award) vs. Vanderbilt Sam Maxwell, LB, vs. Georgia
Sept. 19, 2009 Oct. 10, 2009 Oct. 17, 2009 Oct. 24, 2009 Nov. 7, 2009 Nov. 14, 2009	Corey Peters, DT, (defensive lineman award) vs. S. Carolina Micah Johnson, LB, vs. Auburn Jorge Gonzalez, C, vs. La. Monroe Morgan Newton, QB, (freshman award) vs. Eastern Kentucky Corey Peters, DT, (defensive lineman award) vs. Vanderbilt
Sept. 19, 2009 Oct. 10, 2009 Oct. 17, 2009 Oct. 24, 2009 Nov. 7, 2009 Nov. 14, 2009 Nov. 21, 2009 Sept. 4, 2010	Corey Peters, DT, (defensive lineman award) vs. S. Carolina Micah Johnson, LB, vs. Auburn Jorge Gonzalez, C, vs. La. Monroe Morgan Newton, QB, (freshman award) vs. Eastern Kentucky Corey Peters, DT, (defensive lineman award) vs. Vanderbilt Sam Maxwell, LB, vs. Georgia Danny Trevathan, LB, vs. Louisville
Sept. 19, 2009 Oct. 10, 2009 Oct. 24, 2009 Nov. 7, 2009 Nov. 14, 2009 Nov. 21, 2009 Sept. 4, 2010 Oct. 16, 2010	Corey Peters, DT, (defensive lineman award) vs. S. Carolina Micah Johnson, LB, vs. Auburn Jorge Gonzalez, C, vs. La. Monroe Morgan Newton, QB, (freshman award) vs. Eastern Kentucky Corey Peters, DT, (defensive lineman award) vs. Vanderbilt Sam Maxwell, LB, vs. Georgia Danny Trevathan, LB, vs. Louisville Mike Hartline, QB, vs. South Carolina
Sept. 19, 2009 Oct. 10, 2009 Oct. 17, 2009 Oct. 24, 2009 Nov. 7, 2009 Nov. 14, 2009 Nov. 21, 2009 Sept. 4, 2010	Corey Peters, DT, (defensive lineman award) vs. S. Carolina Micah Johnson, LB, vs. Auburn Jorge Gonzalez, C, vs. La. Monroe Morgan Newton, QB, (freshman award) vs. Eastern Kentucky Corey Peters, DT, (defensive lineman award) vs. Vanderbilt Sam Maxwell, LB, vs. Georgia Danny Trevathan, LB, vs. Louisville Mike Hartline, QB, vs. South Carolina DeQuin Evans, DE, (defensive
Sept. 19, 2009 Oct. 10, 2009 Oct. 17, 2009 Oct. 24, 2009 Nov. 7, 2009 Nov. 14, 2009 Nov. 21, 2009 Sept. 4, 2010 Oct. 16, 2010 Nov. 13, 2010	Corey Peters, DT, (defensive lineman award) vs. S. Carolina Micah Johnson, LB, vs. Auburn Jorge Gonzalez, C, vs. La. Monroe Morgan Newton, QB, (freshman award) vs. Eastern Kentucky Corey Peters, DT, (defensive lineman award) vs. Vanderbilt Sam Maxwell, LB, vs. Georgia Danny Trevathan, LB, vs. Louisville Mike Hartline, QB, vs. South Carolina DeQuin Evans, DE, (defensive lineman award) vs. Vanderbilt
Sept. 19, 2009 Oct. 10, 2009 Oct. 24, 2009 Nov. 7, 2009 Nov. 14, 2009 Nov. 21, 2009 Sept. 4, 2010 Oct. 16, 2010	Corey Peters, DT, (defensive lineman award) vs. S. Carolina Micah Johnson, LB, vs. Auburn Jorge Gonzalez, C, vs. La. Monroe Morgan Newton, QB, (freshman award) vs. Eastern Kentucky Corey Peters, DT, (defensive lineman award) vs. Vanderbilt Sam Maxwell, LB, vs. Georgia Danny Trevathan, LB, vs. Louisville Mike Hartline, QB, vs. South Carolina DeQuin Evans, DE, (defensive lineman award) vs. Vanderbilt Luke McDermott, DT, (defensive
Sept. 19, 2009 Oct. 10, 2009 Oct. 17, 2009 Oct. 24, 2009 Nov. 7, 2009 Nov. 14, 2009 Nov. 21, 2009 Sept. 4, 2010 Oct. 16, 2010 Nov. 13, 2010 Sept. 1, 2011	Corey Peters, DT, (defensive lineman award) vs. S. Carolina Micah Johnson, LB, vs. Auburn Jorge Gonzalez, C, vs. La. Monroe Morgan Newton, QB, (freshman award) vs. Eastern Kentucky Corey Peters, DT, (defensive lineman award) vs. Vanderbilt Sam Maxwell, LB, vs. Georgia Danny Trevathan, LB, vs. Louisville Mike Hartline, QB, vs. South Carolina DeQuin Evans, DE, (defensive lineman award) vs. Vanderbilt Luke McDermott, DT, (defensive lineman award) vs. WKU
Sept. 19, 2009 Oct. 10, 2009 Oct. 17, 2009 Oct. 24, 2009 Nov. 7, 2009 Nov. 14, 2009 Nov. 21, 2009 Sept. 4, 2010 Oct. 16, 2010 Nov. 13, 2010	Corey Peters, DT, (defensive lineman award) vs. S. Carolina Micah Johnson, LB, vs. Auburn Jorge Gonzalez, C, vs. La. Monroe Morgan Newton, QB, (freshman award) vs. Eastern Kentucky Corey Peters, DT, (defensive lineman award) vs. Vanderbilt Sam Maxwell, LB, vs. Georgia Danny Trevathan, LB, vs. Louisville Mike Hartline, QB, vs. South Carolina DeQuin Evans, DE, (defensive lineman award) vs. Vanderbilt Luke McDermott, DT, (defensive lineman award) vs. WKU Josh Clemons, TB, (freshman award)
Sept. 19, 2009 Oct. 10, 2009 Oct. 17, 2009 Oct. 24, 2009 Nov. 7, 2009 Nov. 14, 2009 Nov. 21, 2009 Sept. 4, 2010 Oct. 16, 2010 Nov. 13, 2010 Sept. 1, 2011	Corey Peters, DT, (defensive lineman award) vs. S. Carolina Micah Johnson, LB, vs. Auburn Jorge Gonzalez, C, vs. La. Monroe Morgan Newton, QB, (freshman award) vs. Eastern Kentucky Corey Peters, DT, (defensive lineman award) vs. Vanderbilt Sam Maxwell, LB, vs. Georgia Danny Trevathan, LB, vs. Louisville Mike Hartline, QB, vs. South Carolina DeQuin Evans, DE, (defensive lineman award) vs. Vanderbilt Luke McDermott, DT, (defensive lineman award) vs. WKU
Sept. 19, 2009 Oct. 10, 2009 Oct. 17, 2009 Oct. 24, 2009 Nov. 7, 2009 Nov. 14, 2009 Nov. 21, 2009 Sept. 4, 2010 Oct. 16, 2010 Nov. 13, 2010 Sept. 1, 2011 Sept. 10, 2011	Corey Peters, DT, (defensive lineman award) vs. S. Carolina Micah Johnson, LB, vs. Auburn Jorge Gonzalez, C, vs. La. Monroe Morgan Newton, QB, (freshman award) vs. Eastern Kentucky Corey Peters, DT, (defensive lineman award) vs. Vanderbilt Sam Maxwell, LB, vs. Georgia Danny Trevathan, LB, vs. Louisville Mike Hartline, QB, vs. South Carolina DeQuin Evans, DE, (defensive lineman award) vs. Vanderbilt Luke McDermott, DT, (defensive lineman award) vs. WKU Josh Clemons, TB, (freshman award)
Sept. 19, 2009 Oct. 10, 2009 Oct. 17, 2009 Oct. 24, 2009 Nov. 7, 2009 Nov. 14, 2009 Nov. 21, 2009 Sept. 4, 2010 Oct. 16, 2010 Nov. 13, 2010 Sept. 1, 2011	Corey Peters, DT, (defensive lineman award) vs. S. Carolina Micah Johnson, LB, vs. Auburn Jorge Gonzalez, C, vs. La. Monroe Morgan Newton, QB, (freshman award) vs. Eastern Kentucky Corey Peters, DT, (defensive lineman award) vs. Vanderbilt Sam Maxwell, LB, vs. Georgia Danny Trevathan, LB, vs. Louisville Mike Hartline, QB, vs. South Carolina DeQuin Evans, DE, (defensive lineman award) vs. Vanderbilt Luke McDermott, DT, (defensive lineman award) vs. WKU Josh Clemons, TB, (freshman award) vs. Central Michigan Maxwell Smith, QB, (freshman
Sept. 19, 2009 Oct. 10, 2009 Oct. 17, 2009 Oct. 24, 2009 Nov. 7, 2009 Nov. 14, 2009 Nov. 21, 2009 Sept. 4, 2010 Oct. 16, 2010 Nov. 13, 2010 Sept. 1, 2011 Sept. 10, 2011 Nov. 5, 2011	Corey Peters, DT, (defensive lineman award) vs. S. Carolina Micah Johnson, LB, vs. Auburn Jorge Gonzalez, C, vs. La. Monroe Morgan Newton, QB, (freshman award) vs. Eastern Kentucky Corey Peters, DT, (defensive lineman award) vs. Vanderbilt Sam Maxwell, LB, vs. Georgia Danny Trevathan, LB, vs. Louisville Mike Hartline, QB, vs. South Carolina DeQuin Evans, DE, (defensive lineman award) vs. Vanderbilt Luke McDermott, DT, (defensive lineman award) vs. WKU Josh Clemons, TB, (freshman award) vs. Central Michigan Maxwell Smith, QB, (freshman award) vs. Ole Miss
Sept. 19, 2009 Oct. 10, 2009 Oct. 17, 2009 Oct. 24, 2009 Nov. 7, 2009 Nov. 14, 2009 Nov. 21, 2009 Sept. 4, 2010 Oct. 16, 2010 Nov. 13, 2010 Sept. 1, 2011 Sept. 10, 2011 Nov. 5, 2011 Nov. 19, 2011	Corey Peters, DT, (defensive lineman award) vs. S. Carolina Micah Johnson, LB, vs. Auburn Jorge Gonzalez, C, vs. La. Monroe Morgan Newton, QB, (freshman award) vs. Eastern Kentucky Corey Peters, DT, (defensive lineman award) vs. Vanderbilt Sam Maxwell, LB, vs. Georgia Danny Trevathan, LB, vs. Louisville Mike Hartline, QB, vs. South Carolina DeQuin Evans, DE, (defensive lineman award) vs. Vanderbilt Luke McDermott, DT, (defensive lineman award) vs. WKU Josh Clemons, TB, (freshman award) vs. Central Michigan Maxwell Smith, QB, (freshman award) vs. Ole Miss Danny Trevathan, LB, vs. Georgia
Sept. 19, 2009 Oct. 10, 2009 Oct. 17, 2009 Oct. 24, 2009 Nov. 7, 2009 Nov. 14, 2009 Nov. 21, 2009 Sept. 4, 2010 Oct. 16, 2010 Nov. 13, 2010 Sept. 10, 2011 Nov. 5, 2011 Nov. 19, 2011 Sept. 8, 2012	Corey Peters, DT, (defensive lineman award) vs. S. Carolina Micah Johnson, LB, vs. Auburn Jorge Gonzalez, C, vs. La. Monroe Morgan Newton, QB, (freshman award) vs. Eastern Kentucky Corey Peters, DT, (defensive lineman award) vs. Vanderbilt Sam Maxwell, LB, vs. Georgia Danny Trevathan, LB, vs. Louisville Mike Hartline, QB, vs. South Carolina DeQuin Evans, DE, (defensive lineman award) vs. Vanderbilt Luke McDermott, DT, (defensive lineman award) vs. WKU Josh Clemons, TB, (freshman award) vs. Central Michigan Maxwell Smith, QB, (freshman award) vs. Ole Miss Danny Trevathan, LB, vs. Georgia Larry Warford, OG, vs. Kent State
Sept. 19, 2009 Oct. 10, 2009 Oct. 17, 2009 Oct. 24, 2009 Nov. 7, 2009 Nov. 14, 2009 Nov. 21, 2009 Sept. 4, 2010 Oct. 16, 2010 Nov. 13, 2010 Sept. 1, 2011 Sept. 10, 2011 Nov. 5, 2011 Nov. 19, 2011	Corey Peters, DT, (defensive lineman award) vs. S. Carolina Micah Johnson, LB, vs. Auburn Jorge Gonzalez, C, vs. La. Monroe Morgan Newton, QB, (freshman award) vs. Eastern Kentucky Corey Peters, DT, (defensive lineman award) vs. Vanderbilt Sam Maxwell, LB, vs. Georgia Danny Trevathan, LB, vs. Louisville Mike Hartline, QB, vs. South Carolina DeQuin Evans, DE, (defensive lineman award) vs. Vanderbilt Luke McDermott, DT, (defensive lineman award) vs. WKU Josh Clemons, TB, (freshman award) vs. Central Michigan Maxwell Smith, QB, (freshman award) vs. Ole Miss Danny Trevathan, LB, vs. Georgia Larry Warford, OG, vs. Kent State Donte Rumph, DT, (defensive
Sept. 19, 2009 Oct. 10, 2009 Oct. 17, 2009 Oct. 24, 2009 Nov. 7, 2009 Nov. 14, 2009 Nov. 21, 2009 Sept. 4, 2010 Oct. 16, 2010 Nov. 13, 2010 Sept. 10, 2011 Nov. 5, 2011 Nov. 19, 2011 Sept. 8, 2012	Corey Peters, DT, (defensive lineman award) vs. S. Carolina Micah Johnson, LB, vs. Auburn Jorge Gonzalez, C, vs. La. Monroe Morgan Newton, QB, (freshman award) vs. Eastern Kentucky Corey Peters, DT, (defensive lineman award) vs. Vanderbilt Sam Maxwell, LB, vs. Georgia Danny Trevathan, LB, vs. Louisville Mike Hartline, QB, vs. South Carolina DeQuin Evans, DE, (defensive lineman award) vs. Vanderbilt Luke McDermott, DT, (defensive lineman award) vs. WKU Josh Clemons, TB, (freshman award) vs. Central Michigan Maxwell Smith, QB, (freshman award) vs. Ole Miss Danny Trevathan, LB, vs. Georgia Larry Warford, OG, vs. Kent State
Sept. 19, 2009 Oct. 10, 2009 Oct. 17, 2009 Oct. 24, 2009 Nov. 7, 2009 Nov. 14, 2009 Nov. 21, 2009 Sept. 4, 2010 Oct. 16, 2010 Nov. 13, 2010 Sept. 10, 2011 Nov. 5, 2011 Nov. 19, 2011 Sept. 8, 2012	Corey Peters, DT, (defensive lineman award) vs. S. Carolina Micah Johnson, LB, vs. Auburn Jorge Gonzalez, C, vs. La. Monroe Morgan Newton, QB, (freshman award) vs. Eastern Kentucky Corey Peters, DT, (defensive lineman award) vs. Vanderbilt Sam Maxwell, LB, vs. Georgia Danny Trevathan, LB, vs. Louisville Mike Hartline, QB, vs. South Carolina DeQuin Evans, DE, (defensive lineman award) vs. Vanderbilt Luke McDermott, DT, (defensive lineman award) vs. WKU Josh Clemons, TB, (freshman award) vs. Central Michigan Maxwell Smith, QB, (freshman award) vs. Ole Miss Danny Trevathan, LB, vs. Georgia Larry Warford, OG, vs. Kent State Donte Rumph, DT, (defensive
Sept. 19, 2009 Oct. 10, 2009 Oct. 24, 2009 Nov. 7, 2009 Nov. 7, 2009 Nov. 14, 2009 Sept. 4, 2010 Oct. 16, 2010 Nov. 13, 2010 Sept. 1, 2011 Sept. 10, 2011 Nov. 5, 2011 Nov. 19, 2011 Sept. 8, 2012 Nov. 17, 2013	Corey Peters, DT, (defensive lineman award) vs. S. Carolina Micah Johnson, LB, vs. Auburn Jorge Gonzalez, C, vs. La. Monroe Morgan Newton, QB, (freshman award) vs. Eastern Kentucky Corey Peters, DT, (defensive lineman award) vs. Vanderbilt Sam Maxwell, LB, vs. Georgia Danny Trevathan, LB, vs. Louisville Mike Hartline, QB, vs. South Carolina DeQuin Evans, DE, (defensive lineman award) vs. Vanderbilt Luke McDermott, DT, (defensive lineman award) vs. WKU Josh Clemons, TB, (freshman award) vs. Central Michigan Maxwell Smith, QB, (freshman award) vs. Ole Miss Danny Trevathan, LB, vs. Georgia Larry Warford, OG, vs. Kent State Donte Rumph, DT, (defensive lineman award) vs. Samford Kevin Mitchell, OG, vs. Miami (Ohio)
Sept. 19, 2009 Oct. 10, 2009 Oct. 24, 2009 Nov. 7, 2009 Nov. 7, 2009 Nov. 14, 2009 Nov. 21, 2009 Sept. 4, 2010 Oct. 16, 2010 Nov. 13, 2010 Sept. 10, 2011 Nov. 5, 2011 Nov. 5, 2011 Nov. 19, 2011 Sept. 8, 2012 Nov. 17, 2013 Aug. 30, 2014	Corey Peters, DT, (defensive lineman award) vs. S. Carolina Micah Johnson, LB, vs. Auburn Jorge Gonzalez, C, vs. La. Monroe Morgan Newton, QB, (freshman award) vs. Eastern Kentucky Corey Peters, DT, (defensive lineman award) vs. Vanderbilt Sam Maxwell, LB, vs. Georgia Danny Trevathan, LB, vs. Louisville Mike Hartline, QB, vs. South Carolina DeQuin Evans, DE, (defensive lineman award) vs. Vanderbilt Luke McDermott, DT, (defensive lineman award) vs. WKU Josh Clemons, TB, (freshman award) vs. Ole Miss Danny Trevathan, LB, vs. Georgia Larry Warford, OG, vs. Kent State Donte Rumph, DT, (defensive lineman award) vs. Samford Kevin Mitchell, OG, vs. Miami (Ohio) Jon Toth, C, vs. UT Martin
Sept. 19, 2009 Oct. 10, 2009 Oct. 24, 2009 Nov. 7, 2009 Nov. 7, 2009 Nov. 14, 2009 Sept. 4, 2010 Oct. 16, 2010 Nov. 13, 2010 Sept. 1, 2011 Sept. 10, 2011 Nov. 5, 2011 Nov. 19, 2011 Sept. 8, 2012 Nov. 17, 2013	Corey Peters, DT, (defensive lineman award) vs. S. Carolina Micah Johnson, LB, vs. Auburn Jorge Gonzalez, C, vs. La. Monroe Morgan Newton, QB, (freshman award) vs. Eastern Kentucky Corey Peters, DT, (defensive lineman award) vs. Vanderbilt Sam Maxwell, LB, vs. Georgia Danny Trevathan, LB, vs. Louisville Mike Hartline, QB, vs. South Carolina DeQuin Evans, DE, (defensive lineman award) vs. Vanderbilt Luke McDermott, DT, (defensive lineman award) vs. WKU Josh Clemons, TB, (freshman award) vs. Central Michigan Maxwell Smith, QB, (freshman award) vs. Ole Miss Danny Trevathan, LB, vs. Georgia Larry Warford, OG, vs. Kent State Donte Rumph, DT, (defensive lineman award) vs. Samford Kevin Mitchell, OG, vs. Miami (Ohio) Jon Toth, C, vs. UT Martin Garrett Johnson, WR, (freshman
Sept. 19, 2009 Oct. 10, 2009 Oct. 17, 2009 Oct. 24, 2009 Nov. 7, 2009 Nov. 14, 2009 Nov. 21, 2009 Sept. 4, 2010 Oct. 16, 2010 Nov. 13, 2010 Sept. 1, 2011 Sept. 10, 2011 Nov. 5, 2011 Nov. 5, 2011 Nov. 19, 2011 Sept. 8, 2012 Nov. 17, 2012 Sept. 7, 2013 Aug. 30, 2014 Sept. 13, 2014	Corey Peters, DT, (defensive lineman award) vs. S. Carolina Micah Johnson, LB, vs. Auburn Jorge Gonzalez, C, vs. La. Monroe Morgan Newton, QB, (freshman award) vs. Eastern Kentucky Corey Peters, DT, (defensive lineman award) vs. Vanderbilt Sam Maxwell, LB, vs. Georgia Danny Trevathan, LB, vs. Louisville Mike Hartline, QB, vs. South Carolina DeQuin Evans, DE, (defensive lineman award) vs. Vanderbilt Luke McDermott, DT, (defensive lineman award) vs. WKU Josh Clemons, TB, (freshman award) vs. Ole Miss Danny Trevathan, LB, vs. Georgia Larry Warford, OG, vs. Kent State Donte Rumph, DT, (defensive lineman award) vs. Samford Kevin Mitchell, OG, vs. Miami (Ohio) Jon Toth, C, vs. UT Martin Garrett Johnson, WR, (freshman award) vs. Florida
Sept. 19, 2009 Oct. 10, 2009 Oct. 24, 2009 Nov. 7, 2009 Nov. 7, 2009 Nov. 14, 2009 Nov. 21, 2009 Sept. 4, 2010 Oct. 16, 2010 Nov. 13, 2010 Sept. 10, 2011 Nov. 5, 2011 Nov. 5, 2011 Nov. 19, 2011 Sept. 8, 2012 Nov. 17, 2013 Aug. 30, 2014	Corey Peters, DT, (defensive lineman award) vs. S. Carolina Micah Johnson, LB, vs. Auburn Jorge Gonzalez, C, vs. La. Monroe Morgan Newton, QB, (freshman award) vs. Eastern Kentucky Corey Peters, DT, (defensive lineman award) vs. Vanderbilt Sam Maxwell, LB, vs. Georgia Danny Trevathan, LB, vs. Louisville Mike Hartline, QB, vs. South Carolina DeQuin Evans, DE, (defensive lineman award) vs. Vanderbilt Luke McDermott, DT, (defensive lineman award) vs. WKU Josh Clemons, TB, (freshman award) vs. Central Michigan Maxwell Smith, QB, (freshman award) vs. Ole Miss Danny Trevathan, LB, vs. Georgia Larry Warford, OG, vs. Kent State Donte Rumph, DT, (defensive lineman award) vs. Samford Kevin Mitchell, OG, vs. Miami (Ohio) Jon Toth, C, vs. UT Martin Garrett Johnson, WR, (freshman award) vs. Florida
Sept. 19, 2009 Oct. 10, 2009 Oct. 17, 2009 Oct. 24, 2009 Nov. 7, 2009 Nov. 14, 2009 Nov. 21, 2009 Sept. 4, 2010 Oct. 16, 2010 Nov. 13, 2010 Sept. 1, 2011 Sept. 10, 2011 Nov. 5, 2011 Nov. 5, 2011 Nov. 19, 2011 Sept. 8, 2012 Nov. 17, 2012 Sept. 7, 2013 Aug. 30, 2014 Sept. 13, 2014	Corey Peters, DT, (defensive lineman award) vs. S. Carolina Micah Johnson, LB, vs. Auburn Jorge Gonzalez, C, vs. La. Monroe Morgan Newton, QB, (freshman award) vs. Eastern Kentucky Corey Peters, DT, (defensive lineman award) vs. Vanderbilt Sam Maxwell, LB, vs. Georgia Danny Trevathan, LB, vs. Louisville Mike Hartline, QB, vs. South Carolina DeQuin Evans, DE, (defensive lineman award) vs. Vanderbilt Luke McDermott, DT, (defensive lineman award) vs. WKU Josh Clemons, TB, (freshman award) vs. Ole Miss Danny Trevathan, LB, vs. Georgia Larry Warford, OG, vs. Kent State Donte Rumph, DT, (defensive lineman award) vs. Samford Kevin Mitchell, OG, vs. Miami (Ohio) Jon Toth, C, vs. UT Martin Garrett Johnson, WR, (freshman award) vs. Florida

Nov. 29, 2014	Alvin "Bud" Dupree, DE, (defensive
Sept. 14, 2015	lineman award) vs. Louisville Chris Westry (freshman award) vs.
Sept. 14, 2015	South Carolina
Sept. 28, 2015	Cory "C.J." Johnson, DT, (defensive
	lineman award) vs. Missouri
Nov. 23, 2015	Mike Edwards, S, (freshman award) vs. Charlotte

Southeast Area All-Time Football Team

(1920-6	59)	
1949-51	Babe Parilli	Quarterback
1931-33	Ralph Kercheval	Punter
Nationa	Il Association of	
Academ	ic Advisors Award	
1994	Delandual Conwell	Linebacker
	astern Conference	
"Good V	Vorks" Team	
1994	Leon Smith	Split End
1995	Leon Smith	Wide Receiver
1996	Littleton Ward	Cornerback
1997	Jimmy Carter	Punter
1998	Jeff Zurcher	Free Safety
1999	Seth Hanson	Kicker
2000	Jimmy Robinson	Wide Receiver
2001	Anthony Kelly	Wide Receiver
2002 2003	Antonio Hall Daniel Burnett	Offensive Tackle Center
2003	Antoine Huffman	Cornerback
2004	Jeremiah Drobnev	Tight End
2005	Jacob Tamme	Tight End
2007	Keenan Burton	Wide Receiver
2008	David Jones	Cornerback
2009	Alfonso Smith	Tailback
2010	Marcus Davis	Center/Guard
2011	Stuart Hines	Offensive Guard
2012	Morgan Newton	Quarterback
2013	Avery Williamson	Linebacker
2014	Max Godby	Offensive Guard
2015	Landon Foster	Punter
	Sugar Bowl Team	T - 11.
1951	Bob Gain	Tackle
1951	Walt Yowarsky	Tackle
All-Time	Cotton Bowl Team	
1952	Babe Parilli	Quarterback
1952	Ray Correll	Guard
1952	Emery Clark	Halfback
Peach B	owl Hall of Fame	
	Jerry Claiborne	Coach
	Art Still	Defensive End

KENTUCKY.

139

Ħ.



ALL-STAR GAMES

All-American Bowl

1959	Bobby Cravens	Halfback
1960	Calvin Bird*	Halfback
1968	Dicky Lyons	Halfback
1969	Dick Palmer	End
1970	Dave Hardt	Punter
	Dave Roller	Tackle
1971	Joe Federspiel	Linebacker
1975	Vin Hoover	Tight End
	Steve Campassi	Tailback
* most valuable back		

All-Star Gridiron Classic (Orlando, Fla.)


1998	Kris Comstock	Offensive Tackle
1999	James Whalen*	 * Tight End
	Anthony White	Running Back
2000	Derek Homer	Running Back
	Eric Kelly	Cornerback
	Matt Layow	Defensive End
	Marlon McCree	Linebacker
2004	Vincent Burns	Defensive End
** inju	ired, did not play	,

Battle of Florida (Boca Raton, Fla.)

(ROC	a Raton, Fla.J	
2011	Taiedo Smith	Safety
	Ronnie Sneed	Linebacker
	·Gray Game	
(Mon	tgomery, Ala.)	
1939	Luke Lindon	Tackle
1940	Joe Bailey	Center
1942	Clyde Johnson	Tackle
	Clark Wood	Tackle
1944	Wash Serini	Tackle
1946	Wash Serini	Tackle
	Leo Yarutis	Guard
1947	Jay Rhodemyre	Center
	Wash Serini	Tackle
	Paul "Bear" Brya	nt Staff
1952	John Griggs	Center
1953	Tommy Adkins	Center
	Ralph Paolone	Fullback
	Paul "Bear" Brya	nt Staff
1954	Neil Lowry	Guard
1955	Bob Hardy	Quarterback
	Dick Moloney	Halfback
	Howard Schellen	berger End
1958	Bobby Cravens	Halfback
	Jim Miller	Guard
	Blanton Collier	Head Coach
1959	George Boone	Tackle
1960	Jerry Eisaman	Quarterback
	Lloyd Hodge	Guard
1961	Bob Butler	Tackle
1962	Charlie Bradshav	
1963	Herschel Turner	Tackle
1966	Calvin Withrow	Center
	Larry Seiple	Wide Receiver
1968	Dicky Lyons	Halfback
	Jeff Van Note	End
1972	Ken King	Linebacker
1977	Will Grant	Center
1978	Chris Hill	Running Back
1979	Richard Jaffe	Nose Guard
1980	Ken Roark	Center

KENTUCKY.

140



Lou Michaels was the Most Outstanding Lineman of the Hula Bowl following the 1957 season. Michaels went on to a long career in pro football and was named to the College Football Hall of Fame.

Casino Del Sol All-Star Game (Tucson, Ariz.)		
1978	James Ramey	Def. Tackle
1977		Linebacker
	pa, Fla.)	
	dian-American (lame
	Nick Seitze	Center
2003	Jeremy Caudill	Def. End
1997	Kio Sanford	Wide Receiver
	Chris Ward	Def. End
1996	Van Hiles	Cornerback
1995	Donté Key	Linebacker
	Chuck Bradley	Off. Tackle
	Dean Wells	Def. End
1992	Doug Pelfrey	Kicker
	Randy Holleran	Linebacker
	Phil Logan	Split End
1990	Al Baker	Tailback
	Alfred Rawls	Tailback
1989	Oliver Barnett	Def. Tackle
1900	David Johnson	Cornerback
1988	Ivy Joe Hunter	Tailback
	Jerry Reese	Def. Tackle
1507	Dermontti Dawso	
1987	Mark Higgs	Tailback
1980	Jerry Claiborne Cornell Burbage	W. Receiver
1986	Maurice Douglass	Dei. Back
1985	Jon Dumbauld	Def. Tackle Def. Back
1005		

LIUCS	SUN, ANZ.J	
2011	Chandler Burden	Off. Tackle
	Anthony Mosley	Cornerback
2012	Taylor Wyndham	Defensive End
Charity Game (New York City, N.Y.)		
1930	Floppy Forquer	Guard
	Conrad Rose	
	Tom Phipps	Fullback

ŦŁ

Coaches All-America Game		
(Lubl	bock, Texas)	
1954	Steve Meilinger	End
	Ray Correll	Guard
1963	Tom Hutchinson	End
	Blanton Collier	Staff
1966	Sam Ball	Tackle
	Rodger Bird	Tailback
1970	Dick Palmer	Def. End
1971	Dave Hardt	Def. End
	ge All-Star Gam	e
(Chic	ago, III.)	
1948	Jay Rhodemyre*	Center
1950	Harry Ulinski	Center
1951	Bob Gain	Tackle
	Walt Yowarsky	Tackle
1952	Babe Parilli*	Quarterback
	Doug Moseley	Center
	Jim Mackenzie	Tackle
1954	Steve Meilinger	End
1958	Lou Michaels	Tackle
1962	Irv Goode	Center
1963	Tom Hutchinson	End
1966	Sam Ball	Tackle
	Rodger Bird	Tailback
* mos	t valuable player	
_		
	er Bowl	
	enix, Ariz.)	11-101
1960	Calvin Bird	Halfback
Cruse	ade Bowl	

(Baltimore, Md.)

1954 Ray Correll

1962 Junior Hawthorne

Houston 2007-pres.)

East-West Shrine Game

(San Francisco through '06;

Tackle

Guard

	Chause Maillineau	End
4057	Steve Meilinger	End
1957	Bob Dougherty	Back
	J.T. Frankenberger	
	Dave Kuhn	Center
1958	Lou Michaels	Tackle
1961	Irv Goode	Center
1962	Tom Hutchinson	End
1972	Dan Neal	Center
1973	Bubba McCollum	Nose Guard
1974	Rick Nuzum	Center
1975	Wally Pesuit	Off. Tackle
	Sonny Collins	Running Back
1977	Derrick Ramsey	Quarterback
	Art Still	Def. End
	Dallas Owens	Def. Back
	Fran Curci	Staff
1984	George Adams	Tailback
1985	Russell Hairston	Def. Back
1990	Randy Holleran**	Linebacker
1992	Todd Perry	Off. Guard
	Dean Wells	Def. End
1993	Marty Moore	Linebacker
1994	Melvin Johnson	Free Safety
1999	Anthony White	Running Back
2003	Antonio Hall	Off. Tackle
2008	Myron Pryor	Def. Tackle
	Johnny Williams	Linebacker
2014	Darrian Miller O	ffensive Tackle
	Za'Darius Smith*	Defensive End
2015	C.J. Johnson De	efensive Tackle
*most valuable defensive player		
**did not play because of injury		
Hula Bowl		
(Honolulu/Maui, Hawaii)		

(Honolulu/Maui, Hawaii)1951Babe ParilliQuarterback1954Steve MeilingerEnd1957Lou Michaels*Tackle1961Calvin BirdHalfback1962Irv GoodeCenter

2016 FOOTBALL MEDIA GUIDE

1964 Jim Foley



Linebacker

1963	Tom Hutchinson	End
1964	Bill Jenkins	End
1970	Dave Roller	Def. Tackle
1973	Darryl Bishop	Free Safety
1974	Rick Nuzum	Center
1975	Sonny Collins	Running Back
1976	Warren Bryant	Off. Tackle
1977	Art Still	Def. End
	Fran Curci	Staff
1978	Jim Kovach	Linebacker
1979	Larry Carter	Def. Back
1981	Jim Campbell	Tight End
1982	Andy Molls	Def. Back
1983	Kerry Baird	Def. Back
1984	Paul Calhoun	Free Safety
1985	Jon Dumbauld	Def. Tackle
1987	Mark Higgs	Tailback
1998	Kris Comstock	Off. Tackle
2000	Kenneth Grant	Cornerback
	Derek Homer	Running Back
	Marlon McCree	Linebacker
2002	Glenn Pakulak	Punter
2003	Nick Seitze	Center
* most outstanding lineman		

IntaJuice All-Star Game (Houston, Tex.)

thou	SLUII, IEA.J	
2006	Michael Aitcheson	OT OT
	Matt McCutchan	Center
	Durrell White	Def. End
	Rich Brooks	Asst. Coach
	Joker Phillips	Asst. Coach
Japa	n Bowl (Tokyo, J	apan)
1976	Sonny Collins	Running Back
	Fran Curci	Staff
1977	Art Still*	Def. End
1978	Kelly Kirchbaum	Linebacker
1981	Jim Campbell	Tight End
1982	Andy Molls	Def. Back
1984	Paul Calhoun	Free Safety
1988	lvy Joe Hunter	Tailback
1990	Randy Holleran**	Linebacker
1991	Greg Lahr	Off. Tackle
1992	Todd Perry	Off. Guard
* outstanding defensive player		
**inju	red	

Magnolia Gridiron Classic (Jackson, Miss.)

(sec.		
2005	Scott Mitchell	Wide Receiver
	Joker Phillips	Head Coach
Medo	al of Honor Bowl	
(Cha	rleston, S.C.)	
2014	Steven Borden	Tight End
NFLP	A Collegiate Bo	N
(Cars	ion, Calif.)	
2012	Craig McIntosh	Kicker
2013	Avery Williamson	Linebacker
2014	Demarco Robinso	n Wide Rec.
2015	Farrington Hugue	nin Def. End
	A.J. Stamps	Safety
Nort	h-South Shrine (Game
(Mia	ni, Fla.)	
1000	Event Conto	C

1932	Frank Seale	Center
1933	Ralph Kercheval	Def. Back
1952	Frank Fuller	Tackle

	Bob Fry	Tackle
1962	Jerry Woolum	Quarterback
	, Dave Gash	End
	Junior Hawthorne	Tackle
1963	Darrell Cox	Halfback
1965	Sam Ball	Tackle
	Rodger Bird	Tailback
1969	Dick Palmer	End
1970	Dave Hardt	Punter
	Dave Roller	Def. Tackle
1971	Joe Federspiel*	Linebacker
	Bill Bushong	Tackle
1072		
1973	Darryl Bishop	Free Safety
	Frank LeMaster	Linebacker
* mos	t valuable player	
Dara	dise Bowl	
	ieorge, Utah)	
2002	Aaron Boone V	Vide Receiver
	Otis Grigsby [Defensive End
	Chase Harp	Tight End
	Chase halp	right Enu
Playe	ers All-Star Game	2
(Littl	e Rock, Ark.)	
2011	Danny Trevathan	Linebacker
2011	•	
	Ryan Tydlacka	Punter
Senio	or Bowl	
íMob	ile, Ala.)	
1951	Bob Gain	Tackle
1952	Babe Parilli	Quarterback
1953	John Griggs	Center
1954	Ray Correll	Guard
1955	Bob Hardy	Quarterback
1922	,	
	Howard Schellenbe	erger End
1963	Herschel Turner	Tackle
1966	Rodger Bird	Halfback
1300	Rick Kestner	End
	Sam Ball	Tackle
1975	Wally Pesuit	Off. Tackle
1977	Randy Burke*	Split End
1077	Dallas Owens	Def. Back
1984	George Adams	Tailback
1985	Jon Dumbauld	Def. Tackle
1987	Dermontti Dawson	Off. Guard
1989	Oliver Barnett	Def. Tackle
1992	Chuck Bradley	Off. Tackle
	Todd Perry	Off. Guard
	Dean Wells	Def. End
1994	Melvin Johnson**	Free Safety
1997		Vide Receiver
1998	0	Vide Receiver
2000	Omar Smith	Off. Lineman
2007	Rafael Little	Tailback
	Jacob Tamme	Tight End
		•
	Andre' Woodson	Quarterback
	Wesley Woodyard	Linebacker
	Keenan Burton***	WR
2009	John Conner	Fullback
2009		
	Trevard Lindley	Cornerback
2010	Derrick Locke	Tailback
2014	Alvin "Bud" Dupree	e*** Def. End
		Jefencive End
2015	Za'Darius Smith	
2015	Za'Darius Smith [Josh Forrest	Linebacker
	Za'Darius Smith	Linebacker
*most	Za'Darius Smith E Josh Forrest valuable offensive	Linebacker player
*most **mos	Za'Darius Smith [Josh Forrest	Linebacker player e player

nior Christian Powl

Senior Christian Bowl		
(Muri	freesboro, Tenn	.)
1955	Bill Wheeler	Tackle
	Ray Callahan	Guard
	Blanton Collier	Staff
1956	Bob Dougherty	Fullback
	Dave Kuhn	Center
	J.T. Frankenberger	Tackle
1957	Lou Michaels	Tackle
	Blanton Collier	Staff
1961	Irv Goode	Center
1962	Tom Hutchinson	End
Texa	s vs. the Nation	
(El Po	aso, Texas)	
2007	Eric Scott	Center
2008	Marcus McClinton	 Free Safety
2009	Zipp Duncan Of	ffensive Tackle
	Alfonso Smith	Tailback
2010	Ricky Lumpkin De	efensive Tackle

2009	Zipp Duncan	Unensive lackie
	Alfonso Smith	Tailback
2010	Ricky Lumpkin	Defensive Tackle
	Chris Matthews	Wide Receiver
2012	La'Rod King	Wide Receiver
	Martavius Nelo	ms Def. Back
	Matt Smith	Center
	Collins Ukwu	Defensive End

TEAM AWARDS


Most Valuable Player

1961	Tom Hutchinson	End
1962	Tommy Simpson	Center
1963	Darrell Cox	Halfback

1965	Rick Norton	Quarterback
1966	Larry Seiple	Wingback
1967	Dicky Lyons	Tailback
1968	Dick Palmer	Defensive End
1969	Dave Roller	Defensive Tackle
1970	Wilbur Hackett	Linebacker
	Joe Federspiel	Linebacker
1971	Joe Federspiel	Linebacker
	Darryl Bishop	Defensive Back
1972	James McCollu	m Def. Tackle
1973	James McCollu	m Noseguard
1974	Mike Fanuzzi	Quarterback
1975	Steve Campassi	Running Back
1976	Warren Bryant	Offensive Tackle
1977	Derrick Ramsey	Quarterback
1978	Jim Kovach	Linebacker
1979	Rick Jaffe	Noseguard
1980	Ken Roark	Center
1981	Andy Molls	Safety
2003	Derek Abney	WR, Kick Ret.
2004	Muhammad Ab	dullah SS/FS
2005	Rafael Little	Tailback/KR
2006	Andre' Woodso	n Quarterback
2007	Andre' Woodso	n Quarterback
2008	Trevard Lindley	Cornerback
2009	Randall Cobb	WR/QB/PR/KOR

Most Valuable Senior Award

cker
End
ckle



Linebacker Joe Federspiel was named the team's Most Valuable Player in 1970 and 1971.

HŁ.

KENTUCKY.



1966	Rich Machel	Def. Tackle
1967	Kerry Curling	Def. Tackle
1968	Jeff Van Note	Def. End
1969	Roger Gann	Halfback
1970	Wilbur Hackett	Linebacker
1971	Joe Federspiel	Linebacker
1972	Tom Clark	Off. Guard
1973	Frank LeMaster	Linebacker
1974	Rick Nuzum	Center
1975	Tom Ranieri	Nose Guard
1975	Greg Woods	Def. Back
1970	Art Still	Def. End
1977	Jim Kovach	Linebacker
1978		Linebacker
	Lester Boyd	Def. Tackle
1980	Tim Gooch	
1981	Jim Campbell	Tight End
1982	Andy Molls	Strong Safety
1983	Scott Schroeder	Linebacker
1984	George Adams	Tailback
	Paul Calhoun	Free Safety
1985	Ken Pietrowiak	Center
	Brian Williams	Def. End
1986	Cornell Burbage	W. Receiver
	Tom Wilkins	Def. Guard
1987	Mark Higgs	Tailback
1988	Bo Smith	Off. Tackle
	David Johnson	Cornerback
1989	Oliver Barnett	Def. Tackle
1990	Randy Holleran	Linebacker
	Al Baker	Tailback
1991	Neal Clark	Split End
1992	Dean Wells	Def. End
1993	Marty Moore	Linebacker
1994	Melvin Johnson	Free Safety
1995	James Tucker	Wide Receiver
	Reggie Rusk	Free Safety
1996	Chris Ward	Def. End
Jerry	Claiborne Awa	
2003	Derek Abney	WR, Kick Ret.
2004	Russ Throckmor	ton Safety
2005	Arliss Beach	Tailback
2006	Hayden Lane	Off. Lineman
2007	Jacob Tamme	Tight End
2008	Tim Masthay	Punter
2009	Ross Bogue	Tight End
		Defensive Tackle
Outs	tanding Offens	sive Player
2003	Jared Lorenzen	Quarterback
2004	Glenn Holt	Wide Receiver
2005	Rafael Little	Tailback
2005 2006		
	Rafael Little	Tailback Wide Receiver
2006	Rafael Little Keenan Burton	Tailback Wide Receiver
2006 2007	Rafael Little Keenan Burton Andre' Woodsor	Tailback Wide Receiver Quarterback
2006 2007 2008 2009	Rafael Little Keenan Burton Andre' Woodsor Dicky Lyons Randall Cobb	Tailback Wide Receiver Quarterback Wide Receiver WR/QB
2006 2007 2008 2009	Rafael Little Keenan Burton Andre' Woodsor Dicky Lyons Randall Cobb tanding Offens	Tailback Wide Receiver Quarterback Wide Receiver WR/QB
2006 2007 2008 2009 Outs 1982	Rafael Little Keenan Burton Andre' Woodsor Dicky Lyons Randall Cobb tanding Offens George Adams	Tailback Wide Receiver Quarterback Wide Receiver WR/QB sive Back Tailback
2006 2007 2008 2009 Outs 1982 1983	Rafael Little Keenan Burton Andre' Woodsor Dicky Lyons Randall Cobb tanding Offens George Adams Randy Jenkins	Tailback Wide Receiver Quarterback Wide Receiver WR/QB sive Back Tailback Quarterback
2006 2007 2008 2009 Outs 1982 1983 1984	Rafael Little Keenan Burton Andre' Woodsor Dicky Lyons Randall Cobb tanding Offens George Adams Randy Jenkins George Adams	Tailback Wide Receiver Quarterback Wide Receiver WR/QB sive Back Tailback Quarterback Tailback
2006 2007 2008 2009 Outs 1982 1983 1984 1985	Rafael Little Keenan Burton Andre' Woodsor Dicky Lyons Randall Cobb tanding Offens George Adams Randy Jenkins George Adams Bill Ransdell	Tailback Wide Receiver Quarterback Wide Receiver WR/QB sive Back Tailback Quarterback Tailback Quarterback
2006 2007 2008 2009 Outs 1982 1983 1984 1985 1986	Rafael Little Keenan Burton Andre' Woodsor Dicky Lyons Randall Cobb tanding Offens George Adams Randy Jenkins George Adams Bill Ransdell Marc Logan	Tailback Wide Receiver Quarterback Wide Receiver WR/QB Sive Back Tailback Quarterback Tailback Quarterback Tailback
2006 2007 2008 2009 Outs 1982 1983 1984 1985 1986 1987	Rafael Little Keenan Burton Andre' Woodsor Dicky Lyons Randall Cobb tanding Offens George Adams Randy Jenkins George Adams Bill Ransdell Marc Logan Mark Higgs	Tailback Wide Receiver Quarterback Wide Receiver WR/QB sive Back Tailback Quarterback Tailback Quarterback Tailback Tailback
2006 2007 2008 2009 Outs 1982 1983 1984 1985 1986 1987 1988	Rafael Little Keenan Burton Andre' Woodsor Dicky Lyons Randall Cobb tanding Offens George Adams Randy Jenkins George Adams Bill Ransdell Marc Logan Mark Higgs Alfred Rawls	Tailback Wide Receiver Quarterback Wide Receiver WR/QB sive Back Tailback Quarterback Tailback Quarterback Tailback Tailback Tailback
2006 2007 2008 2009 1982 1983 1984 1985 1986 1987 1988 1989	Rafael Little Keenan Burton Andre' Woodsor Dicky Lyons Randall Cobb tanding Offens George Adams Randy Jenkins George Adams Bill Ransdell Marc Logan Mark Higgs Alfred Rawls	Tailback Wide Receiver Quarterback Wide Receiver WR/QB sive Back Tailback Quarterback Quarterback Tailback Tailback Tailback Tailback
2006 2007 2008 2009 1982 1983 1984 1985 1986 1987 1988 1989 1990	Rafael Little Keenan Burton Andre' Woodsor Dicky Lyons Randall Cobb tanding Offens George Adams Randy Jenkins George Adams Bill Ransdell Marc Logan Mark Higgs Alfred Rawls Alfred Rawls Al Baker	Tailback Wide Receiver Quarterback Wide Receiver WR/QB sive Back Tailback Quarterback Tailback Quarterback Tailback Tailback Tailback Tailback
2006 2007 2008 2009 1982 1983 1984 1985 1986 1987 1988 1989	Rafael Little Keenan Burton Andre' Woodsor Dicky Lyons Randall Cobb tanding Offens George Adams Randy Jenkins George Adams Bill Ransdell Marc Logan Mark Higgs Alfred Rawls	Tailback Wide Receiver Quarterback Wide Receiver WR/QB sive Back Tailback Quarterback Quarterback Tailback Tailback Tailback Tailback

1994	Moe Williams	Halfback
1995	Moe Williams	Tailback
1996	Billy Jack Haskins	Quarterback
Outs	tanding Receiver	
1990	Phil Logan	Split End
1991	Neal Clark	Split End
1992	Kurt Johnson	Flanker
1993	Alfonzo Browning	Wingback
1994 1995	Leon Smith Antonio O'Ferral V	Split End
1995	Isaac Curtis III	Tight End
		Ū
<u>Outs</u> 1956	tanding Offensiv J. T. Frankenberger	e Lineman Tackle
1957	Lou Michaels	Tackle
1958	Bobby Lindon	Tackle
1959	George Boone	Tackle
1960	Junior Hawthorne	Tackle
1961	Irv Goode	Center
1962	Junior Hawthorne	Tackle
1963	Rick Kestner	End
1964	Sam Ball Sam Ball	Tackle Tackle
1965 1966	Calvin Withrow	Center
1967	Dennis Drinnen	Tackle
1968	Dennis Drinnen	Tackle
1969	Pat Eckenrod	Center
1970	Tom Clark	Guard
1971	Tom Crowe	Guard
1972	Tom Clark	Guard
1973	Rich Allen	Tackle
1974	Warren Bryant	Tackle
1975 1976	Wally Pesuit Warren Bryant	Tackle Tackle
1977	Tom Dornbrook	Guard
1978	Tom Kearns	Tackle
1979	Ken Roark	Center
1980	Ken Roark	Center
1981	Gerald Smyth	Tackle
1982	John Maddox	Center
1983	Don Corbin	Tackle
1984 1985	Ken Petrowiak Ken Petrowiak	Center Center
1985	Greg Kunkel	Tackle
1987	Dermontti Dawson	Guard
1988	Bo Smith	Tackle
1989	Joel Mazzella	Guard
1990	Joel Mazzella	Guard
1991	Todd Perry	Guard
1992	Todd Perry	Guard
1993 1994	Wes Jackson Barry Jones	Center Guard
1994 1995	John Schlarman	Center
1996	John Schlarman	Guard
2003	Jason Rollins	Guard
2004	Jason Rollins	Guard
2005	Matt McCutchan	Center
2006	Garry Williams	Tackle
2007	Jason Leger	Guard
2008	Garry Williams	Tackle
2009	Zipp Duncan Jorge Gonzalez	Tackle Center
	-	
	tanding Defensiv	
2003	Vincent Burns	Def. End
2004 2005	Trey Mielsch Bo Smith	Def. End Cornerback
2005	Wesley Woodyard	Linebacker
2000	Wesley Woodyard	Linebacker
-	,,	

	Jeremy Jarmon	Def. End
2008	Braxton Kelley	Linebacker
2009	Corey Peters	Def. Tackle
Outs	tanding Defen	sive Lineman
1982	Dave Lyons	End
1983	, Keith Martin	Guard
1984	Frank Hare	Guard
	Brian Williams	End
1985	Brian Williams	End
1986	Carwell Gardner	End
1987	Jerry Reese	Tackle
1988	Oliver Barnett	Tackle
1989	Oliver Barnett	Tackle
1990	Joey Couch	Nose Guard
1001	Dean Wells	Strike
1991 1992	Joey Couch Dean Wells	Nose Guard Strike
1992	Zane Beehn	End
1555	Jon Collins	Tackle
1994	Robert Stinson	Tackle
1995	Mike Schlegel	Tackle
1996	Chris Ward	End
	tanding Linebo	
1990	Randy Holleran	Linebacker
1991	Marty Moore	Linebacker
1992	Marty Moore	Linebacker
1993	Marty Moore	Linebacker
1994	David Snardon	Linebacker
1995	Mike Schellenbe	
1996	Mike Schellenbe	rger Linebacker
Oute	tanding Defen	civo Back
1956	Bob Dougherty	Defensive Back
1957	Bobby Cravens	Defensive Back
1958	Bobby Cravens	Defensive Back
1959	Lloyd Hodge	Defensive Back
1960	Jimmy Poynter	Defensive Back
1961	Darrell Cox	Defensive Back
1962	Darrell Cox	Defensive Back
1963	Bob Kosid	Defensive Back
1964	Tom Becherer	Defensive Back
1965	Tom Becherer	Defensive Back
1966	Jerry Davis	Safety
1967	Al Phaneuf	Defensive Back
1968	David Hunter	Safety
1969 1970	Dave Van Meter Buzz Burnam	Defensive Back Defensive Back
1970	Joe Federspiel	Linebacker
1972	Darryl Bishop	Safety
1973	Darryl Bishop	Safety
1974	Ben Thomas	Defensive Back
1975	Ray Carr	Defensive Back
1976	Mike Siganos	Defensive Back
1977	Dallas Owens	Defensive Back
1978	Larry Carter	Defensive Back
1979	Larry Carter	Def. Back
1980	Chris Jacobs	Def. Back
1981	Andy Molls	Def. Back
1982	Andy Molls	Def. Back
1983	Kerry Baird	Def. Back
1984	Paul Calhoun	Def. Back
	Cam Jacobs	Linebacker
1985	Larry Smith	Linebacker
1986	Larry Smith	Linebacker
1987	Jeff Kremer	Linebacker
1988	Randy Holleran	Linebacker
1989	Ron Robinson	Free Safety
1990	Gary Willis	Cornerback

1001	bruu / IIII steau	rice bullety			
1992	Brad Armstead	Free Safety			
1993	Marcus Jenkins	Strong Safety			
1994	Melvin Johnson	Free Safety			
1995	Leman Boyd	Strong Safety			
1996	Leman Boyd	Strong Safety			
Outstanding Kicking Game/					
Spec	ial Teams Award	l l			
1982	David Meers	Safety			
1983	Paul Calhoun	Punter			
1984	Paul Calhoun	Punter/Safety			
1985	Joey Worley	Kicker			
1986	Joey Worley	Kicker			
1987	Joey Worley	Kicker			
1988	Ken Willis	Kicker			
1989	Ken Willis	Kicker			
	Kurt Johnson	Kick Returner			
1990	Neal Clark	Split End			
1991	Sterling Ward	Rover			
1992	Travis Powers	Rover			
1993	James Tucker	Linebacker			
1994	James Tucker	Linebacker			
1995	George Harris	Strong Safety			
1996	Jeff Snedegar	Linebacker			
2003	Derek Abney	Kick Returner			
2004	Wesley Woodyard	l Linebacker			
2005	Taylor Begley	Kicker			
	Draak Davis	Tailback			
2006	Jason Dickerson	Snapper			
2007	Tim Masthay Pun				
2008	Tim Masthay Pun				
2009	John Conner	Fullback			
Most Improved Player					
2003	Chad Anderson	Linebacker			
2004	Karl Booker	Cornerback			

1991 Brad Armstead

Free Safety

2003	Chad Anderson	Linebacker
2004	Karl Booker	Cornerback
2005	Roger Williams	Strong Safety
2006	Dicky Lyons	Wide Receiver
	Durrell White	Defensive End
2007	Steve Johnson	Wide Receiver
	Corey Peters	Defensive Tackle
2008	Jorge Gonzalez	Center
	David Jones	Cornerback
2009	Stuart Hines	Offensive Guard
	Danny Trevatha	n Linebacker

UK Senior Scholastic Award

1950	Dick Martin	Halfback
1951	Ed Hamilton	Halfback
1952	Harry Jones	Halfback
	Larry Jones	Halfback
1953	Herb Hunt	Quarterback
1954	Dick Mitchell	Halfback
1955	Bill Wheeler	Tackle
1956	Jack Freeman	Quarterback
1957	Jim Urbaniak	End
1958	Bill Livings	Center
1959	Lowell Hughes	Quarterback
1960	Jerry Eisaman	Quarterback
	Tom Rodgers	End
1961	Mark Thompson	Center
1962	Gary Steward	Halfback
1963	Vince Semary	Linebacker
1964	Bob Brown	Guard
1965	John Andrighetti	End
1966	Roger Walz	Quarterback
1967	Terry Beadles	Quarterback
1968	Louis Wolf	Off. Guard
1969	Roger Gann	Halfback

2016 FOOTBALL MEDIA GUIDE

1992 Pookie Jones

1993 Moe Williams


Quarterback

KENTUCKY

Tailback

ŦŁ.





Offensive tackle Warren Bryant won the team's Freshman Leadership Award in 1973 and went on to become an All-American.

2002 Ronnie Riley

2003 Derek Abney

2004 Gerad Parker

2005 Taylor Begley

Antoine Huffman

Outstanding First-Year Player

ojjensi	offensive tachte trainen bij and troin the team				
1970	Stan Forston	Quarterback			
1971	Rick Muench	Linebacker			
1972	Gary Knutson	Fullback			
1973	Marty Marks	Tackle			
1974	Roger Peterman	Def. End			
1975	Tom Ranieri	Nose Guard			
1976	Ed Smolder	Off. Guard			
1977	Joe Bryant	Place Kicker			
1978	Mark Keene	Center			
1979	Leon Shadowen	Off. Guard			
1980	Greg Motley	Def. Back			
1981	Rick Strein	Place Kicker			
1982	Rob Mangas	Tight End			
1983	Keith Martin	Def. Guard			
1984	Ken Petrowiak	Center			
1985	Eric Haas	Safety			
1986	Matt Lucas	Tight End			
1987	Jim Hill	Center			
1988	Bo Smith	Tackle			
1989	Ken Willis	Kicker			
1990	Mike Meece	Tight End			
1991	Greg Lahr	Off. Tackle			
1992	Ryan Hockman	Quarterback			
	Doug Pelfrey	Kicker			
	Dean Wells	Strike			
1993	Marty Moore	Linebacker			
1994	Mark Askin	Off. Tackle			
	Dude Harper	Center			
1995	Barry Jones	Off. Tackle			
1996	Mike Schellenber	ger Linebacker			
	Communication				
Sr. Sc	holar-Athlete A	ward			

1998 Jeff Zurcher

1999 Seth Hanson

2000 Matt Layow

2001 Patrick Wiggins

I Defensive End

Safety

Center	Wildo	cat Pride	
Tackle	1990	Randy Holleran	Lir
Kicker		Dean Wells	0
Tight End		Joey Couch	No
Off. Tackle		Al Baker	
Quarterback		Steve Phillips	
Kicker	1991	Tim Calvert	
Strike		Neal Clark	
Linebacker		Bill Hawk	
Off. Tackle		Marty Moore	Lir
Center		Dean Wells	
Off. Tackle	1992	Tim Calvert	
^r Linebacker		Kurt Johnson	
	Most	Inspirational	Player
ard	2003	Jamie Saylor	Lir
Free Safety	2004	Gerad Parker	Wide
Kicker	2005	Tommy Cook	Wide

	tanang i not	i a a i i a y a i	
2003	Lamar Mills	Nose Tackle	199
2004	Aaron Miller	Offensive Tackle	
2005	Braxton Kelley	Linebacker	199
2006	Alfonso Smith		
	Trevard Lindley	Cornerback	199
2007	Derrick Locke	Tailback	
2008	Randall Cobb	QB/WR/PR	199
2009	DeQuin Evans	Defensive End	
	Morgan Newtor	n Quarterback	199
Wilde	at Pride		199
1990	Randy Holleran		
	Dean Wells	Outside LB	
	Joey Couch	Outside LB Nose Guard	
	Al Baker	Nose Guard Tailback Split End Split End Split End Punter	199
	Steve Phillips	Split End	
1991	Tim Calvert	Split End	200
	Neal Clark	Split End	
	Bill Hawk	Punter	200
	Marty Moore	Linebacker	
	Dean Wells	Strike	200
1992	Tim Calvert	Strike Split End Flanker	
	Kurt Johnson	Flanker	200
Most	Inspirational	Player	200
2003	Jamie Saylor	Linebacker	
2004	Gerad Parker	Wide Receiver	200
2005	Tommy Cook	Wide Receiver	
2006	Michael Aitches	on Off. Tackle	200
2007	Jacob Tamme	Tight End	

Linebacker

Kicker

Wide Receiver

Wide Receiver

Cornerback

to becon	ne an All-American.	
2008	Tony Dixon Tailback	<
2009	Randall Cobb WR/QB/PR/KOF	2
	Sam Maxwell Linebacker	r
Outs	tanding Scout Team Player	
1989	Matt Riazzi Tailback	<
	Barry Rich Def. Tackle	ڊ
1990	Pookie Jones Quarterback	
	Jon Lawson Def. Tackle	ڊ
1991	Antonio O'Ferral Quarterback	<
	David Snardon Bandi	t
1992	Jon Collins Nose Guard	ł
	Randy Wyatt Flanker	٢
1993	John Schlarman Guard	ł
	Littleton Ward Cornerback	<
1994	Timothy Holmes Halfback	<
	Raymond Jones Linebacker	٢
1995	Andy Dreisbach Linebacker	٢
	Mike Fisher Fullback	<
	Anthony Watson Defensive End	ł
	Kevin Wright Quarterback	<
1996	Marvin Major Def. Tackle	ę
	Mike Riddle Off. Guard	ł
2003	J.J. Bennett Tailback	<
	Travis Day Defensive End	ł
2004	Sean Murphy Wide Receiver	٢
	Nii Adjei Oninku Defensive End	
2005	Richard Gray Defensive Tackle	ڊ
	Alfonso Smith Tailback	(
2006	Robbie McAtee Wide Receiver	
	Austin Moss Defensive Tackle	ś
2007	Curtis Pulley Quarterback	
	Ronnie Sneed Linebacker	
2008	William Johnson Linebacker	
	Trevino Woods Offensive Tackle	
2009	Mister Cobble Defensive Tackle	è
		-

Sam Simpson

Center

H.

Freshman Leadership Award

1963	J. D. Smith	Quarterback
1964	George Katzenk	oack Tackle
1965	John Harris	Center
1966	Stan Forston	Quarterback
1967	Frank Rucks	Linebacker
1968	Jim Grant	Defensive End
1969	Tom Clark	Offensive Tackle
1970	Mike Fanuzzi	Quarterback
1971	Tom Ranieri	Linebacker
1972	Steve Campass	i Wingback
1973	Warren Bryant.	Offensive Tackle
1974	Jim Kovach	Linebacker
1975	Rod Stewart	Running Back
1976	Tim Gooch	Defensive Tackle
1977	Earl Wilson	Defensive Tackle
1978	Jim Campbell	Tight End
1979	Jeff Dennis	Defensive End
1980	Randy Jenkins	Quarterback
1981	Doug Williams	Offensive Tackle

FCA Award (Fellowship of Christian Athletes)

unris	Lhristian Athletesj					
1982	John Maddox	Center				
1983	Rick Massie	Wide Receiver				
1984	Steve Mazza	Def. End				
1985	Rick Ledford	Wide Receiver				
	Steve Mazza	Def. End				
1986	Greg Doll	Wide Receiver				
1987	Bill Shehan	Flanker				
	Bryan McKenzie	Tight End				
1989	Albert Burks	Cornerback				
1990	Chris Tolbert	Cornerback				
1991	Brent Claiborne	Kicker				
	Doug Pelfrey	Kicker				
1992	Doug Pelfrey	Kicker				
1993	Brent Claiborne	Kicker				
1994	Jeff Tanner	Def. End				
1995	Kris Comstock	Off. Tackle				
1996	Jimmy Carter	Punter				

Unsung Hero Award

1982	Gerald Smyth	Off. Tackle
1983	Don Corbin	Off. Tackle
1984	Bob Shurtleff	Off. Tackle
1985	Jim Reichwein	Off. Guard
1986	Larry Smith	Linebacker
1987	Brad Myers	Center
1988	Bo Smith	Off. Tackle
1989	David Crane	Center

Walk-on Award, selected by the Johnny Unitas Golden Arm Foundation

I Odili	aation	
1991	Brent Claiborne	Kicker
1992	Travis Powers	WR/DB/KR
1993	Cale Langford	Free Safety
1994	Harold Dennis	WR/KR
1995	Carl Daley	Running Back
1996	Jimmy Carter	Punter
1997	Jeff Zurcher	Strong Safety
1998	James Whalen	Tight End
1999	Alex Herman	Wide Receiver
2000	Coleman Barnes	Long Snapper
2001	Steven Scaldafer	ri Kicker
2002	Deion Holts	Linebacker

KENTUCKY.



NATIONAL GOOD WORKS TEAM

College Football Association "Good Works" Team

1992	Doug Pelfrey	Kicker
1994	Leon Smith	Split End
1996	Kurt Supe	Defensive End
1998	Jimmy Carter	Punter

AFCA "Good Works Team"

1999	Seth Hanson	Kicker
2000	Matt Layow	Defensive End
2002	Antonio Hall	Offensive Tackle
2004	Antoine Huffman	Cornerback
2006	Jacob Tamme	Tight End
2008	Tim Masthay	Punter
2011	Jake Lewellen	Defensive End
2014	Max Godby	Offensive Guard
2015	Landon Foster	Punter

- The Allstate AFCA Good Works Team[®] was established in 1992 by the College Football Association, recognizing the extra efforts made by college football players and student support staff off the field. AFCA became the governing body of the award in 1997 and continues to honor college football players who go the extra mile for those in need. Allstate worked to present the award starting with the 2008 season.
- The SEC leads all conferences with 65 selections to the Good Works Team since it began in 1992. UK ranks tied for third all-time with St. Thomas (Minn.) in award winners behind Georgia (16) and Nebraska (14).

KENTUCKY

144





Jake Lewellen was named to the "Good Works Team" after he spearheaded a group of UK athletes and staff members to pack bags to take to Joplin, Mo., after the town was devastated by a tornado in July of 2011. He got teammates to donate money before he personally delivered 100 bags to Joplin filled with toiletries, pens, pencils, paper and bibles.

Landon Foster was very involved in community service projects during his time at Kentucky. In May of 2014, he represented UK on a week-long community service trip to Ethiopia, where he interacted with residents of impoverished communities, visited imprisoned men, helped widows, cared for orphans, and helped renovate houses. On the trip, he befriended a 14-year-old boy living in the streets of Korah named Dejene. He was so moved by the boy's resilience and character to succeed despite his circumstances that Foster worked through an organization called ''Adoption Ministry of Youth with a Mission'' to pay out of his own pocket to sponsor Dejene. He sent his own money for four months to help pay for his food, clothing, shelter and schooling until Dejene (now named Joshua) was able to move to America with a family from North Carolina.



Antoine Huffman, shown here during a hospital visit during his time at UK, is one of 13 Wildcats who have been named to the National Good Works Team.



Max Godby led UK with over 180 hours of community service in 2014. One of the biggest projects he undertook was creating and developing, with the help of Catholic Action Center, a program called Bucks for Backpacks which provided 150 homeless men and women in Lexington, Ky., with a backpack filled with items essential for survival and dignity. He made phone calls to ask for donations for the backpacks and items placed inside, packed the backpacks and distributed them to the homeless.



RETIRED JERSEYS: RING OF HONOR



#33 George Adams (1981-84): Running Back

As a steadfast running back for the Wildcats from 1981-84, George Adams led the team in rushing and all-purpose yardage as a sophomore, junior, and senior. His great 1984 campaign was

topped by being named first-team All-SEC, UK's Most Valuable Senior, and UK's Most Outstanding Offensive Back. Adams helped lead the Wildcats to Hall of Fame Bowl appearances in 1983 and 1984 and was chosen as Kentucky's MVP of the 1983 bowl. He ranks highly in school history in seven career categories and six single-season categories. The persistent back finished his career with 2,468 rushing yards on 638 attempts and played in the East-West Shrine Game and the Senior Bowl. Adams was a first-round draft pick of the New York Giants and had a seven-year career with the Giants and New England Patriots.



#2 Ermal Allen (1939-41): Quarterback/ Halfback

Ermal Allen lettered for three years (1939-41) at quarterback for Coach A.D. Kirwan and guided the Wildcats to three consecutive winning seasons. In

addition to football, he also played varsity basketball for three seasons under Coach Adolph Rupp and helped pace the Wildcats to a pair of SEC Tournament championships. Following military service, Allen came to Kentucky in 1946 as an assistant coach before playing professionally with the Cleveland Browns in 1947. He returned to UK in 1948 to be an assistant coach until 1961. His assignments included offensive backs coach, head coach of the freshman team, and defensive coordinator. During Allen's time as an assistant, the Wildcats racked up 12 winning seasons. Following his success at Kentucky, Allen spent 22 seasons with the Dallas Cowboys (1962-83) as an assistant coach and Director of Research and Development. He made five trips to the Super Bowl during his tenure with Dallas.



#73 Sam Ball (1963-65): Offensive Tackle

During his three letter years as on offensive tackle at Kentucky, Sam Ball was named a first-team All-American in 1965 by United Press International, Football Writers, and Sporting News. He

was also named first-team All-Southeastern Conference the same year. Ball played in the College All-Star Game, North-South Shrine Game, and the Senior Bowl. He was later a first-round draft choice by Baltimore in 1966.



#21 Calvin Bird (1958-60): Halfback

Calvin Bird excelled as a running back, pass receiver, defensive back, kickoff returner, and punt returner during his three letter years. He set four school records for highest kickoff return

average in a season (30.4, 1959) and career (27.05). Bird averaged 8.44 yards every time he touched the ball during his career, formerly a school record (min. 300 plays), and scored a school-record 25 points in one game, vs. Hawaii, in 1958 and tied the school mark for touchdowns in a game with four. A second-team All-SEC selection as a junior, Bird was also a third-team All-SEC selection as a senior and chosen as the SEC's "Sophomore of the Year" in 1958 when he led the league in pass receiving. He led the team in receiving and all-purpose yardage for three consecutive seasons, played in three all-star games following his senior season and was chosen as the Most Valuable Back in the All-American Bowl.



#21 Rodger Bird (1963-65): Halfback

Rodger Bird lettered three years for the Wildcats as a halfback. He was named first-team All-American in 1965 by *Time* magazine and NBC and a two-time All-Southeastern Conference first-team

(1964-65) by the Associated Press and United Press International. Bird played in the College All-Star Game, North-South Shrine All-Star Game, and the Senior Bowl. Later, he was a first-round draft choice of the Oakland Raiders in 1966 and played with the team from 1966 to 1971. Career wise, Bird finished with 1,699 yards and 21 touchdowns at Kentucky. He tallied a season-best 646 yards rushing and 12 touchdowns in 1965. Bird had his career-high game of 157 yards rushing against Virginia Tech in 1963.

#16 George Blanda (1945-48): Quarterback/Punter/ Kicker

During his four seasons at Kentucky, George Blanda led the Wildcats in total offense in 1948 and passing in 1947 and 1948. He threw for over 1,400 yards and

12 touchdowns in his final two seasons. Blanda was the first player in professional football to score 2,000 points (2,002) in a career and was inducted into the Pro Football Hall of Fame after 26 seasons. In the pros, he threw for 26,920 yards, 236 touchdowns, played on three American Football League championship teams, and was a member of the All-Time AFL Team and the AFL Hall of Fame.

Paul "Bear" Bryant (1946-53): Head Coach



Paul "Bear" Bryant, a national football legend, coached at Kentucky for eight seasons and compiled a record of 60-23-5 for a .710 win percentage while reaching four bowl games. Not only

did Bryant total 60 wins during his time at UK, but he also led the Wildcats to their first bowl game (1947 Great Lakes Bowl), first national championship and first Southeastern Conference title in 1950. He also took Kentucky to consecutive appearances in the 1950 Orange Bowl, 1951 Sugar Bowl, and 1952 Cotton Bowl. Bryant coached eight first-team All-Americans during his tenure at Kentucky.

#69 Warren Bryant

(1974-76): Offensive Tackle Warren Bryant lettered from 1974-76 as an offensive tackle. During his time he was named a first-team All-American by Walter Camp and American Football

Coaches Association in 1976, a Jacobs Award selection in 1976 (outstanding SEC blocker), and named to the *Lakeland (Fla.) Ledger* 25-year AllSEC team (1961-85). Bryant was a three-time All-SEC selection and a first-round NFL Draft choice by Atlanta Falcons in 1976.



Jerry Claiborne (1946, 1948-49): Defensive Back/End; (1982-89)<u>: Head Coach</u>

Jerry Claiborne lettered three years at Kentucky under Paul "Bear" Bryant as a blocking back, end and defensive back.

He set a UK single-season record for interceptions with nine thefts for 130 yards during the 1949 campaign. As an assistant coach, Claiborne spent 10 years at the collegiate ranks of Kentucky (1952-53), Texas A&M (1954-56), Missouri (1957), Alabama (1958-60), and Colorado (1971) before becoming a head coach. He ended his career as a head coach ranked 21st among all NCAA coaches with 179 victories and compiled an overall record of 179-122-8 in 28 seasons as a collegiate head coach. Claiborne's career included stops at Virginia Tech (61-39-2), Maryland (77-37-3) and Kentucky (41-46-3). He was named Coach of the Year in three different conferences – Southern (1963), Atlantic Coast (1973, 1975, 1976) and Southeastern (1983) - in addition to being named National Coach of the Year by The Sporting News in 1974. Claiborne led the Wildcats to a pair of bowl berths with the 1983 and 1984 Hall of Fame Bowls. In 1989, he guided UK to the College Football Association Academic Achievement Award for highest graduation rate and set an SEC record by placing 17 Wildcats on the SEC Academic Honor Roll. The former head coach received the Neyland Award in 1994 and was elected to the College Football Hall of Fame in 1999.



Blanton Collier (1954-61): Head Coach

Blanton Collier served as the head football coach of the University of Kentucky for eight seasons and led the Wildcats to a 41-36-3 record (.531 pct.). Most Kentucky faithful remember his

5-2-1 record against arch-rival Tennessee. Collier had the difficult task of following UK's most successful head coach, Paul "Bear" Bryant, when he accepted the job in 1954, but immediately led the Wildcats to a 7-3 record in his first season and was named the Nashville Banner Southeastern Conference Coach of the Year. He began his coaching career at his prep alma mater, Paris High School, in 1927 and coached all sports there for 16 years (1927-43) including football and basketball. Collier won two Central Kentucky Conference football titles and six basketball championships. After serving his country in the Navy, Collier joined the Cleveland Browns in 1946 as an assistant coach under Paul Brown and remained there until becoming head coach at Kentucky. He led Cleveland to a sparkling 76-34-2 record (.688 pct.), which included one NFL title in 1964 and four division titles from 1963 to 1970.



ł

#40 Sonny Collins (1972-75): Halfback

Sonny Collins was a first-team All-Southeastern Conference selection for three (1973-74-75) of his four letter years. He is one of the all-time leading rushers at UK with 3,835 yards, 26 touchdowns,

145

and a 4.9 yards per carry average. Collins has led in

KENTUCKY



rush attempts (777), yards rushing (3,835), rushing touchdowns (26) and 100-yard rushing games (18). His best season came as a sophomore in 1973 with 1,213 yards and 13 touchdowns. Named Player of the Year in the Southeastern Conference by the *Nashville Banner* and *Birmingham Post-Herald* in 1974, Collins participated in the Hula Bowl and Japan Bowl before being drafted in the second round by the Atlanta Falcons in 1976.



#65 Ray Correll (1951-53): #65 Guard

During his three letter years at Kentucky, guard Ray Correll was named a first-team All-American in 1953 by the Football Writers of America Association and the *Chicago Tribune*, as well as first-

team All-Southeastern Conference by the Associated Press and second-team All-Southeastern Conference by United Press International. He was named Defensive Most Valuable Player in the 1952 Cotton Bowl as Kentucky defeated TCU, 20-7, and earned a spot on the All-Time Cotton Bowl Team. Correll was named a permanent co-captain as a senior in 1953 and went on to play in the East-West Shrine All-Star Game and the Senior Bowl.



#2 Tim Couch (1996-98): Quarterback

A storied name of the Kentucky program, Tim Couch was the team's quarterback from 1996-98. After giving up his senior season of eligibility, Couch was drafted as the No. 1 pick by

Cleveland in the 1999 NFL Draft. In 1998, the junior
quarterback was named a first-team All-American and
consensus SEC Player of the Year. Couch completed
400 of 553 passes for 4,275 yards and 36 touchdowns
and led the nation in pass completions while ranked
second in completion percentage, passing yardage and
touchdown passes, and fourth in total offense. After
guiding the Wildcats to the Outback Bowl, UK's first
New Year's Day bowl appearance in 47 years, Couch
finished fourth in Heisman Trophy balloting. He was
also a finalist for the Davey O'Brien National Quarter-
back Award as a junior and sophomore. His breakout
sophomore campaign featured 363 of 547 passes for
3,884 yards and 37 touchdowns while leading the
nation in pass attempts, completions, yardage, and
completion percentage. Also during his sophomore
year, Couch earned second-team All-SEC honors and
finished ninth in Heisman voting. He played in seven
games as a true freshman, with two starts. Career
wise, Couch completed 795 passes on 1,184 attempts
for 8,435 yards and 74 touchdowns. The legend ended
his career with seven NCAA records, 14 SEC records,
and 26 school records.



146

#13 Bob Davis (1935-37): Halfback

In his three years at Kentucky, Bob Davis was recognized as the program's career rushing leader in the pre-modern era with 2,083 yards rushing. He was

also a former all-time leading scorer at UK with 180 points. Davis twice had five-touchdown games and scored a UK all-time high 30 touchdowns during his career. Additionally, he had high games of 267 yards against Washington & Lee and 246 yards against Maryville. Davis had four rushing touchdowns of over 70 yards.



Dermontti Dawson (1984-87): Center/Offensive Guard

Dermontti Dawson lettered for three years as an offensive lineman for Coach Jerry Claiborne. He played guard and center and was named All-SEC following

his senior season. Dawson blocked for thread the burger rushers in school history – Mark Higgs, George Adams and Marc Logan. A member of the 1984 Hall of Fame Bowl championship team, Dawson went on to have a 13-year career with the Pittsburgh Steelers after being drafted by the team in the second round of the 1988 NFL Draft. The seven-time Pro Bowl selection (1992-98) returned to Lexington and served as an expert on the UKTV Network Telecasts.

#59 Joe Federspiel (1969-71): Linebacker



One of the top linebackers in Kentucky history, Joe Federspiel lettered for three years. During his time in Lexington, the talented linebacker was named firstteam All-Southeastern Conference as

a senior, UK's Most Valuable Senior, and second-team All-SEC. Federspiel led the team in tackles during his junior campaign with 125 stops and won UK's "Unsung Hero Award" his sophomore and junior seasons. He was named to Kentucky's All-Time Team by both the *Lexington Herald-Leader* and *Louisville Courier-Journal*. Federspiel played in both the North-South Shrine Game and the All-American Bowl following his senior year and was later named to the SEC All-Decade Team for the 1970s by the *Atlanta-Journal Constitution*. He went on to a 10-year career in the NFL, including nine years with the New Orleans Saints (1972-80) and a season with the Baltimore Colts (1981).



Bob Gain (1947-50): Tackle/ Placekicker

Bob Gain lettered four years for the Wildcats as tackle and placekicker. He was a two-time first-team All-American (1949-50) and the first player from the SEC to win the Outland Trophy (1950).

Gain was a three-time All-SEC selection and first-round draft choice by Green Bay in 1951. He played 12 years in the NFL for Cleveland

#55 Irvin "Irv" Goode (1959-61): Center/Linebacker



Irvin Goode, a center and linebacker, lettered three years at Kentucky under head coach Blanton Collier. Permanent team captain of the 1961 squad, Goode was also named a first-team All-Amer-

ican by *Time* and third-team All-SEC by United Press International the same year. Though most of his notoriety came as a center, Goode did manage a career-high 23 tackles against national champion Ole Miss as a junior. He played in four postseason all-star games -Hula Bowl, East-West Shrine Game, College All-Star Game and Senior Christian Bowl. After showcasing his talent at the collegiate level, Goode was the number one draft choice of the St. Louis Cardinals in 1962. He was a 13-year veteran of the National Football League and played with the Cardinals (1962-71), Buffalo Bills (1972), and Miami Dolphins (1973-74). Goode was a two-time Pro Bowl selection in 1964 and 1967.



#22 Mark Higgs (1984-87): Tailback

Mark Higgs, standout running back from 1984-87, is one of UK's all-time leading rushers with 2,892 career rushing yards. He set school records for highest rushing average in a season (6.6 yards

her attempt in 1987) and rushed for, what was then a school-record, 1,278 yards (broken in 1995). Higgs was selected as the SEC Offensive Player of the Week when he rushed for 192 yards in a 35-6 victory over Mississippi. In addition, he was named second-team All-SEC, UK's Most Valuable Senior, and to the SEC Academic Honor Roll. Following his senior season, Higgs played in the Blue-Gray Game and Hula Bowl before being drafted by the Dallas Cowboys. The running back enjoyed an eight-year career in the NFL with Dallas, Philadelphia, Miami, and Arizona.



#80 Tom Hutchin≤on (1960-62): End

Formerly the all-time leading receiver at UK, Tom Hutchinson earned three varsity letters as a split end under head coaches Blanton Collier and Charlie Bradshaw. He ended his career with

then-school-records of 94 pass receptions, 1,483 receiving yards, averaged 15.9 yards per reception and scored nine touchdowns. The end was named firstteam All-Southeastern Conference by the Associated Press in 1960, 1961, and 1962, first-team All-SEC by United Press International in 1961 and 1962, and third-team All-SEC by United Press International in 1960. Despite not earning a starting assignment in any of the 10 regular season games, Hutchinson caught 30 passes for 455 yards as a sophomore and grabbed 32 pass receptions in 1961 and 1962. He played in five postseason all-star games - Coaches All-America Game, College All-Star Game, Hula Bowl, East-West Shrine Game, and the Senior Christian Bowl. His NFL career began after he was selected by the Cleveland Browns in the first round of the draft in 1963 were he played for three seasons before spending one season with Atlanta (1966).



#8 Clyde Johnson (1940-42): Tackle

Clyde Johnson owns the honor of being the University of Kentucky's first All-American in football. He was named a first-team All-American and first-team All-Southeastern Conference by the

Associated Press in 1942. Johnson played two seasons (1946-47) in the NFL with Los Angeles Rams.

Wallace "Wah Wah" Jones (1945-48): End Wah Wah Jones lettered four ye Kentucky as an end and was a t

Wah Wah Jones lettered four years at Kentucky as an end and was a two-time All-Southeastern Conference selection. He was also named first team All-SEC by the Associated Press in 1946 and third-

team All-SEC in 1948. Jones led Kentucky in receiving in the 1947 and 1948 seasons and had a season-high 19 receptions for 243 yards and five touchdowns during his senior campaign. He helped lead the Wildcats to the Great Lakes Bowl, their first bowl appearance, in 1947 as a junior. The UK legend was also a four-year letterman in basketball and baseball. Jones, also a basketball standout, is the only UK athlete to have his jersey retired in both sports.





#44 John "Shipwreck" Kelly (1929-31): Halfback

John Kelly lettered as a halfback for the Wildcats from 1929-31 and gained approximately 2,100 rushing yards during his career. He accomplished a

season-best 1,074 yards rushing in 1931 and held the UK all-time, single-game record with 280 rushing yards vs. Maryville in 1930.



#66 Ralph Kercheval (1931-33): Punter

Known as perhaps the finest punter in the history of the SEC, Ralph Kercheval lettered in 1931, 1932, and 1933 for the Wildcats. He set SEC season records for most punts (101), yards punted (4,413)

and set single-game record for punting average (52.0 avg., min. 10). Kercheval holds one of the longest punts in UK history at a mark of 78 yards. Career wise, he punted 234 times for 9,749 yards and averaged 44.8 yards per punt. He also played quarterback, defensive back and kicker.



#80 Rick Kestner (1963-65): End

As a first-team All-Southeastern Conference offensive end in 1964 and 1965, Rick Kestner was one of the most prolific pass catchers in Wildcat history with 82 receptions in his career. His 42 catches in 1964 set a school record and

his best game came the same year with nine catches for 185 yards and three touchdowns as Kentucky upset top ranked Mississippi, 27-21, in Jackson. The 185 receiving yards was the most ever in a game for a Wildcat until 1998. Kestner was placed on the Academic All-SEC team in 1964.



#50 Jim Kovach (1974-76, 1978): Linebacker

As one of the all-time leading tacklers in UK history, Jim Kovach is credited with 521 tackles, including a season high 164 in 1976. He was a four-year letterman who received medical hardship

ruling in 1977 because of a shoulder injury, but made a comeback and was voted a consensus first-team All-Southeastern Conference selection in 1978. As an off the field accomplishment, he was named to the Academic All-SEC Honor Roll four times. In addition to being named second-team All-SEC in 1975 and 1976, Kovach was named the squad's Most Valuable Player, an Academic All-American, and received the 1978 National Football Foundation Scholar-Athlete Award. He played in the 1978 Hula Bowl and received a 1979 NCAA Post-Graduate Scholarship. The linebacker was a fourth-round draft choice by the New Orleans Saints in 1979 and played there until 1985 when he moved to San Francisco to play for one year.



#24 Dicky Lyons Sr. (1966-68): Running Back

Known as one of the greatest punt and kickoff return aces in Southeastern Conference history, Dicky Lyons lettered three years as a running back, flanker and kick returner at UK. He was named

first-team All-SEC as a junior and senior and earned second-team all-league honors as a sophomore. Lyons was the first player in SEC history with 1,000 yards rushing, 1,000 yards in punt returns and 1,000 yards in kickoff returns. He held the SEC record for most return yardage in a game when he racked up 235 yards in punt and kickoff returns against LSU in 1967. Lyons' career punt return average of 15.4 yards per return ranks as one of the best in school history and SEC annals. He has been ranked so highly among the leaders in several other statistical categories at Kentucky and the SEC that he was named to Kentucky's All-Time Team by the *Lexington Herald-Leader*. He would go on to play for the New Orleans Saints in the NFL.

Charlie McClendon (1949-50): Defensive End/Cornerback/Tight End

Charlie McClendon was a versatile performer for Coach Paul "Bear" Bryant and helped lead the 1949 team to the Orange Bowl and the 1950 squad to

the Sugar Bowl. He lettered two seasons at UK as a defensive end, cornerback, and tight end. McClendon later became an assistant coach and joined Kentucky in 1951, Vanderbilt in 1952, and LSU from 1953-61 before taking over the reins in Baton Rouge in 1962. He compiled a 137-59-7 mark in 18 years at LSU, took the Tigers to 13 bowl games, and was named National Coach of the Year in 1970 by the American Football Coaches Association. In 1980, McClendon was the Executive Director of the Tangerine Bowl for two years before completing 12 years (1982-94) as Executive Director of the AFCA. He would later receive the Amos Alonzo Stagg Award from the AFCA in 1992 for "outstanding service in the advancement of the best interests of football."



#80 Steve Meilinger (1951-53): End/Halfback/Defensive Back/ Linebacker

The versatile Steve Meilinger lettered three years for the Wildcats as an end, halfback, defensive back, and linebacker. His career totals include 75

catches for 1,210 yards (16.1 avg.) and 17 touchdowns, a former UK team record. Meilinger had 41 receptions and racked up 576 yards and eight touchdowns during the 1951 season, which led to him becoming a first-team All-American in 1952 and 1953. He was also named first-team All-SEC three times (1951-53) and the Birmingham QB Club Quarter Century All-SEC Team (1950-74). He rushed for 714 yards and intercepted six passes during his college career and was later a firstround NFL Draft choice by Washington. He was named to the College Football Hall of Fame in 2013.

#79 Lou Michaels



(1955-57): Tackle/Kicker/Punter Lou Michaels, a two-time first-team All-America selection (1956 & 57), lettered three years at the University of

Kentucky as a tackle, kicker, and punter. He was named an Outstanding SEC Lineman by the Birmingham Touchdown Club in 1956,

as well as the following year by the Atlanta Touchdown Club. Also in 1957, he was named SEC Outstanding Player by Nashville Banner. Michaels averaged 39.8 yards per punt, had 122 punts for 4,852 yards, and connected on 13 of 16 PATs and 2 of 3 field goals during his career at UK. He was inducted into the College Football Hall of Fame in 1992.



#51 Doug Moseley

[1949-51]: Center/Linebacker Doug Moseley earned three varsity letters as a center and linebacker at the University of Kentucky and played under head coach Paul "Bear" Bryant on teams that compiled a 28-8 overall

record, including one Southeastern Conference championship (1950) and appearances in the Orange, Sugar, and Cotton Bowls. He was named a first-team All-American in 1951 by the Associated Press and Football Writers Association of America in addition to being a first-team All-Southeastern Conference by the Associated Press and United Press International that same year. Moseley was also a second-team All-Southeastern Conference selection by the Associated Press the previous year. A permanent co-captain of the 1951 Wildcat squad, which posted an 8-4 record and a 20-7 victory over Texas Christian University in the Cotton Bowl, Moseley earned the 1951 *Atlanta Constitution* Award and played in the College All-Star Game in Chicago.



#11 Rick Norton (1963-65): Quarterback

Rick Norton lettered three years at quarterback for the Wildcats and was named a first-team All-American in 1965 by *Time* magazine and NBC along with Academic All-Southeastern Confer-

ence honors in 1963. Career wise, Norton finished with 4,139 yards of total offense, and completed 298 of 598 (.498 pct.) passes for 4,514 yards and 26 touchdowns. He held UK mark for season passing with 1,823 yards and 11 touchdowns in 1965. Norton owned the Wildcats' single-game mark with 373 yards passing against Houston in 1965. As a result of his accomplishments, he was a first-round draft pick of the Miami Dolphins in 1966 and played with the team until 1969.



#52 Rick Nuzum (1972-74): Offensive Lineman

Rick Nuzum began his career as a defensive end at UK before moving to offensive tackle, offensive guard and center for his last two seasons. He was named a first-team All-American as a

center in 1974, second-team All-Southeastern Conference as a senior, and the squad's Most Valuable Player in 1974. Nuzum participated in the 1974 Hula Bowl and East-West Shrine Game. After being coached at Kentucky by John Ray and Fran Curci, he was drafted in the fifth round by the Los Angeles Rams in 1975 where he played one season (1977) before playing his final two with the Green Bay Packers (1978-79).



ł

Vito "Babe" Parilli (1949-51): Quarterback

A two-time first-team All-American in 1950 and 1951, Babe Parilli also finished third and fourth in Heisman Trophy voting his junior and senior seasons. He lettered three years at quarterback for

the Wildcats and set a UK career record for touchdown passes with 50. Parilli completed 331 of 592 passes for 4,351 yards in his career and the team posted a 28-8 record, claimed an SEC title along with spots in the Orange, Sugar, and Cotton Bowls under his leadership. After being taken in the first-round of the NFL Draft by the Green Bay Packers in 1952, the quarterback played for six years in the NFL, then 10 years in the AFL, culminating with a 1969 Super Bowl championship with the New York Jets.

KENTUCKY



#12 Derrick Ramsey (1975-77): Quarterback

Derrick Ramsey, a quarterback, lettered three years for the Wildcats. He was named to the first-team All-Southeastern Conference and third-team All-America by the Associated Press and

United Press International in 1977. Ramsey was also named the Outstanding SEC Quarterback following his senior campaign by the Birmingham Touchdown Club. He led the Wildcats to 9-3 and 10-1 records as a junior and senior, including a 21-0 victory over North Carolina in the 1976 Peach Bowl. The star quarterback finished off a successful career with 3,417 yards of total offense, 1,764 rushing yards, 1,653 passing yards, 25 rushing touchdowns, and 14 passing touchdowns. Ramsey played in the East-West Shrine All-Star Game and later went on to play for three different NFL teams as a tight end – Oakland/Los Angeles Raiders (1978-83), New England (1983-85) and Detroit (1987).



#45 Jay Rhodemyre (1942, 1946-47): Center/ Linebacker

During his three seasons at Kentucky, Jay Rhodemyre became a first-team ALL-SEC choice as a senior after garnering third-team all-league honors as a

Junior. He played his final two years for the legendary Paul "Bear" Bryant and helped lead Kentucky to the school's first bowl appearance in 1947. Rhodemyre was named to Kentucky's All-Time Team in selections made by both the *Lexington Herald-Leader* and the *Louisville Courier-Journal*. Further accolades include: MVP honors of the 1948 College All-Star Game, a spot in the 1947 Blue-Gray Game, and a four-year career in the NFL with the Green Bay Packers. Following his football career, Rhodemyre worked as an engineer and was part-owner of Thermal Equipment Sales Company.



#74 Dave Roller <u>(1968-70): Defensive Lineman</u>

Stalwart defensive lineman Dave Roller lettered from 1968-70 for the Wildcats. He played defensive guard as a sophomore, moved to end his junior year, and then played tackle as a senior. Roller

was a first-team All-Southeastern Conference selection as both a junior and senior and received UK's "Unsung Hero Award." As a sophomore, he was selected as a second-team All-SEC choice and was later named to Kentucky's All-Time team by the *Lexington Herald-Leader*. After the Wildcats defeated Kansas State in 1970, Roller was named National Lineman of the Week. All-star game wise, he played in the All-American Bowl, the Hula Bowl, and the North-South Shrine Game. Roller enjoyed a 10-year career in the NFL with the New York Giants (1971-74), Green Bay Packers (1975-78), and Minnesota Vikings (1979-80).



148

#19 Howard Schnellenberger (1952-55): End

During his four letter years as an end, Howard Schnellenberger played two seasons each for head coaches Paul "Bear" Bryant and Blanton Collier and was named a first-team All-Ameri-

can, first-team All-Southeastern Conference by the Associated Press in 1955 and third-team All-Southeastern Conference in 1954. He became a permanent co-captain as a senior in 1955 and ended his career with 44 receptions for 618 yards (14.0 avg.), 11 touch-

KENTUCKY

downs, and owned a ratio of one touchdown catch for every four pass receptions. Schnellenberger led the Wildcats in receiving during both the 1954 and 1955 seasons. His most memorable reception was a 22-yard touchdown catch on a pass from Bob Hardy to give Kentucky a 14-13 victory over Tennessee in 1954. The Wildcats compiled a 25-12-4 record during Schnellenberger's time on campus. He went on to play in the 1955 Blue-Grey All-Star Game and Senior Bowl. Shortly later, he began his coaching career as an assistant at Kentucky from 1959 to 1960 under Blanton Collier. From there, he moved on to be an assistant coach at Alabama (1961-65) under his former coach Paul Bryant. Schnellenberger then moved to the professional ranks of the NFL and served as an assistant with the Los Angeles Rams (1966-69) under George Allen and the Miami Dolphins (1970-72; 1975-79) under Don Shula. He was head coach of the Baltimore Colts for two years (1973-74) before going back to the collegiate level and leading the University of Miami (Fla.) to the 1983 national championship. He also became the head coach at Louisville, Oklahoma and Florida Atlantic.

#32 Larry Seiple (1964-66): Halfback



Larry Seiple, a versatile performer who starred for the Wildcats as a runner, pass receiver, kickoff returner, and punter, lettered three years. After being named second-team All-SEC as a junior,

he won UK's "Unsung Hero Award" as a senior. Seiple set Kentucky records for average yards per pass reception in a season (23.5, 1965) and career (19.8). Career wise, he caught 72 passes for 1,422 yards and 36.9 yards per punt during his career. Known as a big-play collegian, Seiple had four catches of 70 yards or more during his career and on 4th-and-41 yards to go against Mississippi in 1965, he ran a fake punt over 70 yards for a touchdown. After college, Seiple played with the Miami Dolphins for 11 years (1967-77) and later served as an assistant coach to the Dolphins.

#48 Washington Serini (1944-47): #Tackle

Also known as "Wash," Washington Serini earned four varsity letters as a tackle at Kentucky and played under three different head coaches – A.D. Kirwan, Bernie Shively, and Paul "Bear" Bryant.

He was named first-team All-Southeastern Conference by the Associated Press in 1944 and twice was named second-team All-Southeastern Conference in 1945 and 1947. Serini was a member of the Wildcats' first bowl team (1947 Great Lakes Bowl) and participated in three Blue-Gray All-Star games in 1944, 1946, and 1947. He went on to play in the NFL for the Chicago Bears from 1948-51 and the Green Bay Packers in 1952.



ŦŁ

Bernie Shively (1938-67): Athletic Director

Bernie A. Shively served as director of athletics at the University of Kentucky for 30 years and supervised major expansions of UK athletic facilities during his tenure. He is responsible for

the expansion of Stoll Field/McLean Stadium in 1948, 1949, and 1950 to increase the seating capacity to 37,500. Shively is also credited with the construction of Memorial Coliseum (11,500) in 1950 and for what is now known as the Shively Sports Complex that was constructed in 1959. The complex includes the football practice fields and is now home to Kentucky baseball and track & field. In addition to being the head coach of the football team for a year in 1945, Shively was also a Chairman of the NCAA Basketball Tournament Committee.



#97 Art Still (1974-77): Defensive End

Art Still lettered four years at the University of Kentucky as a defensive end and was a consensus first-team All-American in 1977 after he broke the UK single-season record with 22

tackles behind the line. He was also named two-time, first-team All-SEC in 1976 and 1977. Still was honored by the Birmingham Touchdown Club and the Columbus (Ga.) Touchdown Club as the SEC Outstanding Senior Player in 1977. The legendary defensive end finished his career with 327 tackles and was named to the *Lakeland (Fla.) Ledger* 25-year All-SEC team (1961-1975). A first-round draft choice by Kansas City in 1978, Still played 12 seasons in the NFL with Kansas City and Buffalo.



#70 Herschel Turner (1961-63): Tackle

In 1963, Herschel Turner was named a first-team All-American as an offensive tackle and defensive tackle. He was also named first-team All-Southeastern Conference as a senior and participated

in the Blue-Gray Game and the Senior Bowl. Turner logged the most minutes played on UK's 1962 squad known as the "Thin Thirty." After being drafted in the second round of the 1964 NFL Draft by St. Louis, Turner played two seasons (1964-65) with the Cardinals as a guard and tackle.



#50 Harry Ulinski

(1946-49): Center/Linebacker A four-year letterman under Paul "Bear" Bryant, Harry Ulinski was a standout center, linebacker and a captain of the 1949 Wildcat squad, which posted a 9-3 record, played in the Orange Bowl,

and at one point in the season was ranked seventh, but finished eleventh. He was named to the first-team All-Southeastern Conference in 1949 by the Associated Press, first-team All-South by *Collier's Magazine*, and honorable mention All-America. Ulinski was named SEC Player of the Week after Kentucky's 25-0 blanking of Georgia. He also played in the 1950 College All-Star Game and had a six-year career in the NFL with the Washington Redskins.



#88 Jeff Van Note (1966-68): Defensive End

Jeff Van Note originally came to Kentucky as a fullback, but ended his career as an outstanding defensive end. Under head coach Charlie Bradshaw, he earned second-team All-Southeastern

Conference honors as a sophomore in 1966 and was the squad's Most Valuable Player as a senior in 1968. Drafted in the 11th round by the Atlanta Falcons in 1969, Van Note played 18 years in the NFL (1969-1986), all with the Falcons, as a center. Through a great career, he received All-National Football Conference honors in 1980 and was named All-Pro in 1982. He played in six Pro Bowls (1974, 1975, 1979, 1980, 1981, and 1982). The UK great also served as an expert analyst on radio broadcasts of UK football games.



KENTUCKY BOWL HISTORY

Kentucky in the Bowls

All-Time Record: 8-7

Great Lakes Bowl Dec. 6, 1947: UK 24, Villanova 14

Orange Bowl Jan. 2, 1950: Santa Clara 21,UK 13

Sugar Bowl Jan. 1, 1951: UK 13, Oklahoma 7 MVP: Walt Yowarsky

Cotton Bowl Jan. 1, 1952: Kentucky 20, TCU 7 MVPs: Emery Clark, Ray Correll, Babe Parilli

Peach Bowl Dec. 31, 1976: UK 21, North Carolina 0 Off. MVP: Rod Stewart Def. MVP: Mike Martin

Hall of Fame Bowl Dec. 22, 1983: West Virginia 20, UK 16 UK MVP: George Adams

Hall of Fame Bowl Dec. 29, 1984: UK 20, Wisconsin 19 MVP: Marc Logan

Peach Bowl Dec. 31, 1993: Clemson 14, UK 13 UK Offensive MVP: Pookie Jones UK Defensive MVP: Zane Beehn

Outback Bowl Jan. 1, 1999: Penn State 26, UK 14

HomePoint.com Music City Bowl Dec. 29, 1999: Syracuse 20, UK 13

Gaylord Hotels Music City Bowl Dec. 29, 2006: UK 28, Clemson 20 MVP: Andre' Woodson

Gaylord Hotels Music City Bowl Dec. 31, 2007: UK 35, Florida State 28 MVP: Andre' Woodson

AutoZone Liberty Bowl Jan. 2, 2009: UK 25, East Carolina 19 MVP: Ventrell Jenkins UK Offensive MVP: Mike Hartline UK Defensive MVP: Braxton Kelley

Gaylord Hotels Music City Bowl Dec. 27, 2009: Clemson 21, UK 13

BBVA Compass Bowl Jan. 8, 2011: Pittsburgh 27, UK 10



Andre' Woodson was named Most Valuable Player of Kentucky's 2006 and 2007 Music City Bowl championships.



Walt Yowarsky was named the Most Valuable Player of UK's 1951 Sugar Bowl triumph over Oklahoma, ending the Sooners' 31-game win streak.



Jim Howe returns a kickoff in Kentucky's first bowl appearance, a 24-14 victory over Villanova in the 1947 Great Lakes Bowl.

KENTUCKY

149



H.

The Wildcats celebrate their 20-19 win over Wisconsin in the 1984 Hall of Fame Bowl.



KENTUCKY BOWL SUMMARIES

1947 • Great Lakes Bowl // Kentucky 24, Villanova 14

The Kentucky Wildcats made their first appearance on the bowl scene in the 1947 Great Lakes Bowl and came away with a 24-14 victory over Villanova before a crowd of 14,908 at Cleveland Municipal Stadium.

Kentucky, in its second year under head coach Paul "Bear" Bryant, finished at 8-3 on the season with the victory.

Quarterback/kicker George Blanda gave Kentucky a 3-0 lead in the first quarter. Blanda connected on a 27-yard field goal to put the Cats up and it remained that way until halftime.

In the third quarter, UK's Jim Howe scampered 29 yards for a score. Kentucky led 10-0 after three periods.

Bill Boller scored both Kentucky touchdowns in the fourth period, romping 15 yards on a handoff

1950 • Orange Bowl // Santa Clara 21, Kentucky 13

Kentucky committed three turnovers and let a seven-point halftime lead slip away in dropping its first major bowl game, 21-13, to Santa Clara in the 1950 Orange Bowl before a crowd of 64.816.

The Wildcats, 9-3, scored their first touchdown early in the second quarter as a result of a Santa Clara turnover. UK's John Netoskie recovered at fumble at the Wildcat 49 to set up Kentucky's first score. The Wildcats drove 51 yards in 14 plays as Wilbur Jamerson hammered over from two yards. Bobby Brooks added the PAT to make it 7-0.

Kentucky wasted a golden scoring opportunity late in the second quarter when Babe Parilli found Bill Leskovar for a 45-yard completion to the SC 3 with time running out. Leskovar and runningmate Don Phelps each were stopped short on their respective rush attempts and the clock ran out before UK could score. The Wildcats led 7-0 at halftime.

UK coach Paul "Bear" Bryant said afterward he should have sent in a pass play just before the half. "If it failed," he said, "the clock was killed then we could have tried a field goal."

A short 9-yard punt by Phelps set up Santa Clara's first score in the third quarter. After taking over on the SC 46, Bronco quarterback John Pasco hit Larry

from Blanda and racing 49 yards to paydirt with an interception. Blanda added both PATs to round out the Kentucky scoring.

Villanova also added a pair of fourth-quarter touchdowns, but it was not enough as Kentucky captured its first bowl victory in school history.

SCORING SUMMARY VILLANOVA 0 0 14 14 KENTUCKY 3 0 7 14 24 UK - Blanda, 27 FG UK - Boller, 15 run (Blanda PAT) 24 24 UK - Boller, 15 run (Blanda PAT) UK - Boller, 15 run (Blanda PAT) 24 VU - Shehnan, 9 pass from Gordon VU - Shehnan, 9 pass frame -

Williams on a 25-yard pass. Santa Clara eventually scored on a 1-yard sneak by Pasco to tie the game, 7-7.

Santa Clara scored again later in the third period, thanks in part to a pass interference call against Kentucky. Hall Haynes went over from 4 yards to make it 14-7 after three quarters.

Parilli led Kentucky right back, hitting Emery Clark on a 52-yard touchdown strike. Brooks, however, missed the tying PAT, breaking a personal streak of 18 straight, as Santa Clara led 14-13 with 12 minutes left in the contest.

Santa Clara managed to hold off the Cats and added an insurance score with less than a minute left, a 16-yard TD run by Buster Wraith.

SCORING SU	MMARY	,					
KENTUCKY	0	7	0	6	_	13	
SANTA CLARA	0	0	14	7	_	21	
UK - Jamerson, 2	UK - Jamerson. 2 run (Brooks PAT)						
SC - Pasco, 1 run (Vargas PAT)							
SC - Haynes, 4 run (Vargas PAT)							
UK - Clark, 52 pass from Parilli (PAT missed)							
SC - Wraith, 16 run (Vargas PAT)							
Attendance - 64,816							

1951 • Sugar Bowl // Kentucky 13, Oklahoma 7

Kentucky arrived on the national football scene and stunned national champion Oklahoma, 13-7, to capture the 1951 Sugar Bowl before 82,000 in New Orleans.

The Wildcats, 11-1, displayed a tough defense and opportunistic offense in snapping Oklahoma's 31-game winning streak, the longest in the nation at that time. More than 13,000 Kentucky fans made the long trip to New Orleans to watch the Southeastern Conference champions pick up their school record 11th win.

Under the direction of coach Paul "Bear" Bryant, Kentucky continually confused the favored Sooners with different defensive looks. The Wildcats used three tackles much of the time, causing OU quarterback Claude Arnold to hasten his playmaking.

Inflicting the most damage on the Sooners was

KENTUCKY

150

Walt Yowarsky, a tackle who had played less than five minutes on the defensive side of the football in 1950. Yowarsky operated at left end, next to Outland Trophy winner Bob Gain, and repeatedly sliced into the Sooner backfield to break up passes and to make Arnold hurry his handoffs and laterals.


Yowarsky recovered a fumble on the OU 22 that set up UK's first touchdown. On the very next play, Babe Parilli hit Wilbur Jamerson in the right corner of the end zone for the score. Gain added the PAT to make it 7-0 in the first quarter.

Kentucky marched 81 yards in the second quarter to go up 13-0. Jamerson dove over from the one to cap the drive, but Gain missed wide on the PAT.

The Wildcat defense, ranked number two in the nation, showed Oklahoma why late in the third quarter. The Sooners drove 67 yards with the second-half



All-America quarterback Vito "Babe" Parilli led the Wildcats to the Orange, Sugar, and Cotton bowls in consecutive seasons.



Mike Martin was the Defensive Most Valuable Player of the 1976 Peach Bowl when the Wildcats shut out North Carolina.



Marc Logan was the MVP of Kentucky's 1984 Hall of Fame Bowl win over Wisconsin.

7 13



kickoff, sitting at the UK 3 with a first-and-goal. Yowarsky helped UK turn back the Sooners, throwing an OU runner for a 5-yard loss on third down and Oklahoma eventually turned the ball over on downs.

Yowarsky, voted the game's MVP, thwarted another Oklahoma scoring threat in the fourth quarter as he recovered a fumbled punt.

Oklahoma did score with seven minutes to play as Billy Vessels hit Merrill Green on a 17-yard pass for the touchdown. Jim Weatherall added the PAT.

The Wildcats managed to hold on to the football for all but one play the rest of the way to claim a stirring 13-7 win.

1952 • Cotton Bowl // Kentucky 20, TCU 7

Quarterback Babe Parilli threw for two touchdowns to lead the Kentucky Wildcats to a 20-7 victory over the TCU Horned Frogs in the 1952 Cotton Bowl before a crowd of 75,349 in Dallas, Texas.

Parilli, who completed 8-of-20 passes for 85 yards, tossed both touchdown strikes to Emery Clark. With the victory, the Wildcats ended the season at 8-4.

Kentucky got on the scoreboard first, as Parilli found Clark for the first of two TDs. Parilli hit Clark with a 5-yard toss to culminate a 53-yard scoring march. Harry Jones added the PAT and Kentucky led 7-0 after one quarter.

In the second period, UK got its second touchdown when Parilli and Clark hooked up again. This time, Parilli found Clark on a 13-yard TD strike to cap a 57-yard drive. Jones missed on the PAT attempt and UK settled for a 13-0 lead in the second period with a little over 10 minutes left.

The Wildcat defense made that 13-point lead stand up until halftime as the Horned Frogs drove four times deep into UK territory. Led by All-American guard Ray Correll, the Wildcats turned TCU away on drives to the UK 4, 24, 5 and 2-yard lines to take a 13-0 lead at intermission.

TCU's Bobby Jack Floyd sliced the UK lead to 13-7 when he galloped 43 yards on a sweep. Floyd's run capped an 80-yard scoring drive which took only four plays. Keith Flowers added the PAT with 1:12 left in the third period.

Kentucky ended any thoughts of a TCU comeback, thwarting the only two Horned Frog offensive drives in the fourth period and scoring an insurance touchdown as well. Ed Hamilton sealed the UK victory with a 3-yard score off left tackle with 3:33 left. Jones added the PAT for the final 20-7 score.



SCORING S	UMMARY								
KENTUCKY TCU	7 0	6 0	0 7	7 0	_	20 7			
UK - Clark, 5 pass from Parilli (Jones PAT)									

UK - Clark, 13 pass from Parilli (PAT missed) TC - Floyd, 43 run (Flowers PAT) UK - Hamilton, 3 run (Jones PAT) Attendance - 75,349



The Wildcats celebrate a victory over TCU in the 1952 Cotton Bowl.

1976 • Peach Bowl // Kentucky 21, North Carolina O

Kentucky tailback Rod Stewart scored three touchdowns to lead the Wildcats to a 21-0 blanking of North Carolina before a sellout crowd of 54,132 in the 1976 Peach Bowl in Atlanta, Ga.

The Wildcats, after a 25-year absence from the postseason bowl scene, returned in fine fashion as Kentucky completely smothered the Tar Heels. Kentucky outgained North Carolina 334-108 in total yards, limiting the Tar Heels to just five first downs and forcing five UNC turnovers.

After a scoreless first half, Kentucky went to work in the third period after UNC quarterback Matt Kupec fumbled at the Tar Heel 21. UK's James Ramey recovered and the Wildcats were in business.

Seven plays later, Stewart busted over from the one for the touchdown. John Pierce added the PAT and Kentucky led 7-0 after three quarters.

Stewart sent the 37,000-plus Kentuckians, who had followed UK to the Peach Bowl, into a frenzy with his second touchdown early in the fourth quarter. The Wildcats marched 57 yards in 9 plays as Stewart capped the drive with a 13-yard gallop behind All-American tackle Warren Bryant. Pierce was good on the PAT and Kentucky led 14-0 with 13:01 left to play.

The Big Blue had to go only 47 yards for their final score. Kentucky faced a fourth-and-one from the UNC 3 with a little over three minutes remaining. Once again, Stewart (104 yards on 19 carries) got the call and he picked up both - the first down and the touchdown. Pierce was true on the PAT and UK had put the game away.

Stewart tied the Peach Bowl record for most touchdowns and scoring with the three TDs and 18 points. He was named the game's MVP. The Most Valuable Defensive Player of the game was UK linebacker Mike Martin, who helped hold UNC to just over 100 yards.

SCORING SU	JMMARY					
. CAROLINA	0	0	0	0	_	0
ENTUCKY	0	0	7	14	_	21
	0		7	14	-	•

HK.

UK - Stewart, 3 run (Pierce PAT) Attendance - 54,132

Bowl Game Records

Team Records

Rushing

Rush Attempts:	42
(Music City,	2009)
Net Rushing Yards:	318
(Peach,	1976)
Touchdowns Rushing:	3
(Great Lakes, 1947; Peach,	1976)

Passing

Pass Attempts:50
(Music City, 2007)
Pass Completions:32
(Music City, 2007)
Had Intercepted:2
(Orange, 1950; Outback, 1999)
Passing Yards:358
Music City, 2007)
Touchdowns Passing:4
(Music City, 2007)

Total Offense

Offensive Plays:	82
,	(Music City, 2007)
Total Yards:	
	(Music City, 2007)

Scoring

oints Scored:35
(Music City, 2007)
Aost Touchdowns:5
(Music City, 2007)
Aost Field Goals:2
(Hall of Fame, 1984; Peach, 1993;
Music City, 1999, 2009;
Liberty, 2009)

First Downs

Most First Downs:	29
(Music City, 2007)
First Downs by Rush	1:17
	(Peach, 1976)
First Downs by Pass	:19
(Music City, 2007)

Fumbles

KENTUCKY

wost Fumbles.	Э
	(Music City, 2007)
Fumbles Lost:	3
	(Music City, 2007)



1983 • Hall of Fame Bowl // West Virginia 20, Kentucky 16

Kentucky won much of the statistical battle but lost the war in dropping a tough 20-16 decision to the West Virginia Mountaineers in the 1983 Hall of Fame Bowl in Birmingham, Ala.

The Wildcats, in a bowl for the first time since 1976, outgained West Virginia 306-288 in total offense and held the edge in first downs 19-18 and passing yards 216-88. But 17 second-half points by West Virginia were too much for the Wildcats to overcome.

WVU scratched first as placekicker Paul Woodside connected on a 39-yard field goal late in the first quarter.

Kentucky countered with 10 points in the second stanza to take a 10-3 lead at halftime.

The Wildcats marched 54 yards in eight plays for their first score. Facing a third-and-three from the Mountaineers' 26, Kentucky used some razzle-dazzle as Tony Mayes swept right, then threw-back to quarterback Randy Jenkins in the left corner of the endzone for the TD. John Hutcherson added the PAT and UK led 7-3 with 10:59 left in the second period.

Jenkins hit two big passes late in the second quarter to help set up a 32-yard field goal by Hutcherson. Jenkins connected with Joe Phillips for a 19-yard pass play and then hit George Adams for a 14-yarder as Hutcherson connected with 38 seconds left in the half.

WVU kicker Paul Woodside fooled everyone to begin the second half. Woodside tried an on-side kick to start the half and then recovered it to give the Mountaineers the football at the UK 48. Eight plays later, QB Jeff Hostetler found Rich Hollins for a 16-yard TD strike. Woodside added the PAT and it was 10-10 with 11:10 left in the third quarter.

West Virginia scored twice in a span of two minutes early in the fourth quarter to take a commanding 20-10 lead.

1984 • Hall of Fame Bowl // Kentucky 20, Wisconsin 19

Kentucky's Joey Worley booted a career-long 52-yard field goal with just under nine minutes remaining to give the Wildcats a thrilling 20-19 victory over the Wisconsin Badgers in the 1984 Hall of Fame Bowl in Birmingham, Ala.

Worley, a freshman, helped Kentucky overcome a ninepoint deficit in the second half with his school and bowl record field goal.

Wisconsin jumped on top early, scoring twice in the first quarter. Todd Gregoire nailed a 40-yard field goal just under four minutes into the game and Michael Howard hit Thad McFadden with a 3-yard TD pass. Gregoire added the PAT and the Badgers led 10-0 with 5:34 left in the opening period.

Gregoire added another field goal, this one from 27 yards, to make it 13-0 with 7:05 left in the second period.

Kentucky got on the board after safety Paul Calhoun intercepted a Howard pass to give UK possession at the Badger 42. It took Kentucky just five plays to score as Marc Logan went over from nine yards. Worley added the PAT to cut the deficit to 13-7 with 1:29 left in the half.

Wisconsin was not through. The Badgers used four running plays, two passes and a costly 15-yard penalty to move the football to the UK 3 with two seconds left in the half. From there, Wisconsin decided on a Gregoire field goal (20-yarder) to take a 16-7 edge at halftime.

Kentucky narrowed the gap to 16-10 on a 22-yard field goal by Worley with 11:28 left in the third quarter. But Gregoire responded with a 40-yarder two minutes later to move the count back to nine, 19-10.

Behind UK quarterback Bill Ransdell, the Wildcats marched 82 yards in 11 plays later in the quarter to get within two, 19-17. Ransdell hit Logan on a screen pass to cover the final 27 yards and with the Worley PAT, UK was back in it

KENTUCKY

152

Hostetler capped off a 10-play, 81-yard drive with a 2-yard scoring toss to Rob Bennett to make it 17-10 with 11:15 left to play.

Two plays later, West Virginia took over after an interception of a Jenkins pass at the UK 16. The interception set up a 23-yard field goal by Woodside as the Mountaineers went up 20-10 with 9:18 remaining.

Kentucky freshman quarterback Bill Ransdell led the Wildcats back, marching UK 92 yards in 11 plays following the kickoff. Ransdell hit Phillips for a 13-yard scoring toss to make it 20-16 with 5:50 left. Hutcherson missed the PAT.

The Wildcats got one more shot, but could get no further than the UK 37.

SCORING SUMMARY

W. VIRGINIA	3	0	7	10	_	20	
KENTUCKY	0	10	0	6	-	1	

WV - Woodside, 39 FG 3:54-1Q

UK - Jenkins, 26 pass from Mayes (Hutcherson PAT) 10:59-2Q UK - Hutcherson, 32 FG 0: 38-2Q

- WV -Hollins, 16 pass from Hostetler (Woodside PAT) 11:10-3Q WV - Bennett, 2 pass from Hostetler (Woodside PAT) 11:15-4Q
- WV Woodside, 23 FG 9:18-4Q

UK - Phillips, 13 pass from Ransdell (PAT missed) 5:50-4Q Attendance - 42,000

Bowl Game Records

Individual Records

Rushing

- Rafael Little (28 att.) Music City, 2007
 Rod Stewart (19 att.) Peach, 1976
 Tony Dixon (28 att.)
- Liberty, 2009

Pass Attempts

- 50 André Woodson (32 comp.) Music City, 2007
- 48 Tim Couch (30 comp.), Outback, 1999
- 43 Dusty Bonner (30 comp.) Music City, 1999

Pass Completions

- 32 André Woodson (50 att.) Music City, 2007
- 30 Dusty Bonner (43 att.)
- Music City, 1999 30 Tim Couch (48 att.)
- Outback, 1999

Passing Yards

358	André Woodson (32 of 50)
	Music City, 2007
336	Tim Couch (30 of 48)
	Outback, 1999
308	Dusty Bonner (30 of 43)

Music City, 1999

Offensive Plays

- 58 Tim Couch (8 rush, 48 pass), Outback, 1999
- 54 André Woodson (4 rush, 50 pass), Music City, 2007
- 52 Dusty Bonner (9 rush, 43 pass), Music City, 1999

Total Yards

- 344 Tim Couch (8 rush, 336 pass), Outback, 1999
- 332 André Woodson (-26 rush, 358 pass), Music City, 2007
- 324 Dusty Bonner (16 rush, 308 pass), Music City, 1999

Receptions

19

20

- 8 Anthony White (85 yards), Music City, 1999
- 8 Rafael Little (50 yards), Music City, 2007

Receiving Yards

- 124 Steve Johnson (7 rec.), Music City, 2007
- 85 Anthony White (8 rec.), Music City, 1999
- 79 James Whalen (4 rec.), Music City, 1999

than two minutes left. With the Badgers facing a fourth-and-

10

0

UK - Logan, 9 run (Worley PAT) 1:29-20

ner with 8:55 left.

SCORING SUMMARY

UW - Gregoire, 40 FG 11:32-1Q

UW - Gregoire, 27 FG 7:05-2Q

UW - Gregoire, 20 FG 0:02-2Q

UK - Worley, 22 FG 11:28-3Q UW - Gregoire, 40 FG 9:04-3Q

UK - Worley, 52 FG 8:55-4Q

Attendance - 47.300

the victory.

WISCONSIN

KENTUCKY

with 26 seconds left in the third quarter.

The next time Kentucky got the ball, Ransdell moved the

Cats into position for Worley's 52-yarder. Starting from the

times, then it was Adams' turn the next four plays. Facing a

fourth-and-two at the UW 34, Worley nailed the game-win-

six, Gregoire was called on for his fifth field goal attempt.

6

UW - McFadden, 3 pass from Howard (Gregoire PAT) 5:34 -1Q

UK - Logan, 27 pass from Ransdell (Worley PAT) 0:26-30

This time, the snap from center was bobbled and UK sealed

10

Wisconsin came back and marched to the UK 8 with less

UK 22, tailback Mark Higgs got the call four consecutive



CLEMSON

KENTUCKY

SCORING SUMMARY

CU - Smith, 2 run (Welch PAT)-1Q

UK - Chatmon, 5 pass from Jones (Nickels PAT)-4Q

CU - Smith, 21 pass from Sapp (Welch PAT)-4Q

UK - Nickels, 34 FG-2Q

UK - Nickels 26 FG-40

Attendance - 63,416

14

13

10

1993 • Peach Bowl // Clemson 14, Kentucky 13

The Wildcats met the 24th-ranked Clemson Tigers in the 26th annual Peach Bowl and came within one minute of winning their sixth bowl in eight tries. But a Clemson TD in the closing seconds sent UK home with a 14-13 loss.

Kentucky took the opening kickoff and marched down the field to the Clemson 2-yard line, where what appeared to be a QB Pookie Jones-to-WB Alfonzo Browning TD was instead a turnover when Browning fumbled the ball while attempting to extend it over the goal line.

Clemson took over on its own one and proceeded to march 99 yards for the game's first score, a 2-yard TD plunge by TB Emory Smith. The PAT gave the Tigers a 7-0 lead. Clemson ran the ball 15 times and attempted only three passes in the drive. Kentucky was stopped again at the 1-yard line before the Wildcats finally scored on Nicky Nickels' 34-yard FG in the second period, making the score Clemson 7, Kentucky 3.

UK captured the lead early in the fourth quarter when Jones hit WR Mark Chatmon with a 5-yard TD pass, making it UK 10, Clemson 7. Nickels added another FG, this one from 26 yards, to extend UK's lead to 13-7. But after Dan Ariza's 55-yard punt pinned the Tigers inside their own 18-yard line, QB Patrick Sapp hit Smith with a 57-yard screen pass to move Clemson into scoring position. With less than a minute remaining, LB Marty Moore intercepted a Sapp pass, but fumbled it back, giving Clemson a second chance. The Tigers capitalized when Sapp

1999 • Outback Bowl // Penn State 26, Kentucky 14

Playing on New Year's Day for the first time in 47 years, the Kentucky Wildcats jumped out to an early lead, but the Penn State Nittany Lions rallied for a 26-14 victory in the Outback Bowl in Tampa, Fla.

Although the game was played in Tampa, the Wildcats certainly felt at home. Heavy ticket demand gave the Outback Bowl its first sellout ever, as more than 40,000 UK fans were packed among the 66,005 patrons in Raymond James Stadium.

Kentucky got on the board first with 7:36 remaining in the first quarter. At the PSU 36-yard line, under heavy pressure, guarterback Tim Couch lofted a rainbow into the end zone that wide receiver Lance Mickelsen caught for a touchdown.

Later in the opening period, UK stretched the lead to 14-3 with a 64-yard drive, capped by a 16-yard TD pass from Couch to halfback Anthony White. Key plays on the drive included a 22-yard pass from Couch to wide receiver Kevin Coleman and a 30-yard aerial to Mickelsen.

From the second quarter, however, Penn State chipped away. Quarterback Kevin Thompson hit flanker Joe Nastasi with a 56-yard touchdown bomb. A second field goal from Travis Forney narrowed the UK advantage to 14-13 at halftime.

The Nittany Lions took the lead for good in the third quarter on two more field goals by Forney, giving him four on the day. Penn State put the game away in the fourth guarter with a 19-yard end-around TD run by Chafie Fields.

Meanwhile, the PSU defense shut out the Wildcats the last three quarters. Kentucky continued to move the ball, but three scoring opportunities came up empty - one on an interception, one on a missed field goal, and the other when the Wildcats were held on downs.

hit WR Henry Smith with the game-winning 21-yard

TD pass. Kentucky got the ball back with less than 20

seconds remaining, but could move no farther than

its own 40.

Kentucky actually outgained Penn State, 441 yards to 420. UK might have done even better, but the Wildcats offensive line was missing three senior starters, all of whom were replaced by freshmen.

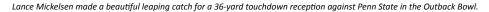
Couch paced the attack by completing 30-of-48 passes for 336 yards and two TDs, completing his streak of at least 300 passing yards and at least one TD pass in every game of the season. Running backs Anthony White and Derek Homer caught seven balls each. White totaled 101 yards on the day, with eight rushes for 61 yards and seven receptions for 40 yards.

SC

SCORING SU	JMMARY					
KENTUCKY	14	0	0	0	_	14
PENN STATE	3	10	6	7	-	26

153

UK - Mickelsen, 36 pass from Couch (Hanson kick), 7:43 1Q PSU - Forney, 43 FG, 5:25 1Q UK - A. White, 16 pass from Couch (Hanson kick), 3:51 1Q PSU - Nastasi, 56 pass from Thompson (Forney kick), 12:33 2Q PSU - Forney, 26 FG, 1:03 2Q PSU - Forney, 21 FG, 7:51 3Q PSU - Forney, 25 FG, 0:13 3Q PSU - Fields, 19 run (Forney kick), 11:03 4Q Attendance - 66.005







KENTUCKY



1999 • HomePoint.com Music City Bowl // Syracuse 20, Kentucky 13

Playing in back-to-back bowl games for the first time since 1983-84, the Kentucky Wildcats went down to the wire before falling to Syracuse, 20-13, in the HomePoint.com Music City Bowl in Nashville, Tenn. Kentucky played before a heavily partisan crowd, as almost all of the 59,221 fans were pulling for the Wildcats.

Kentucky blazed to a 10-0 lead in the first quarter. The Wildcats took the opening kickoff and maneuvered 79 yards for a touchdown. Tight end James Whalen set up the TD with a 45-yard reception and Kendrick Shanklin ran it in from the 3-yard line.

The Wildcats held on defense, forcing a punt. Quarterback Dusty Bonner again drove the Wildcats inside the 10-yard line before settling for a 22-yard field goal by Marc Samuel. Whalen, however, was injured during the series and was lost for the remainder of the game. Already having caught four passes for 79 yards midway through the first quarter, his presence was sorely missed.

The Kentucky defense continued to stop Syracuse, including two fumble recoveries and a blocked field goal, but the Orangemen got on the board late in the second quarter. The Wildcats led at halftime, 10-7.

A scoreless third quarter led to a dramatic final stanza. Samuel extended the UK lead to 13-7 with a 35-yard field goal. Syracuse countered with two scoring runs by James Mungro, taking a 20-13 lead.

Kentucky got its last chance by taking over on its own 4-yard line with only 1:35 remaining and no timeouts.

Bonner did a great job of moving the team to the Syracuse 41-yard line, but ran out of time, and a desperation heave on the game's final play fell incomplete.

Bonner led the UK attack by completing 30 of 43 passes for 308 yards and he also ran for 16 yards. In his final game as a Wildcat, running back Anthony White caught eight passes for 85 yards – both figures setting UK bowl records.

Linebacker Ryan Murphy led the defense in tackles with a career-high 15 stops. Linebacker Marlon McCree had an outstanding game. He tied his career high for tackles with 10, including two tackles for loss and a quarterback sack, caused two fumbles and recovered a fumble. Defensive tackle George Massey (nine) and free safety Anthony Wajda (eight) each tied his career high for tackles.

The Wildcats blocked two field goals, one each by defensive end Dennis Johnson and another by linebacker Jamal White.

SCORING SUMMARY								
SYRACUSE	0	7	0	13	_	20		
KENTUCKY	10	0	0	3	-	13		

UK – Shanklin 3 run (Samuel kick)...11:58 1st Qtr UK – Samuel 22 FG...6:31 1st Qtr

SU – Johnson 2 run (Trout kick)...1:56 2nd Qtr

UK – Samuel 35 FG...10:39 4th Qtr

SU - Mungro 32 run (Trout kick)...9:08 4th Qtr

SU - Mungro 20 run (Brown run failed)...1:42 4th Qtr

Attendance - 59,221



Team Stats

	UK	Syracuse
First Downs	18	19
Rush Attempts/		
Net Rushing Yds	23/57	47/276
Passing C/A/I	30/43/1	11/15/0
Net Passing Yrds	308	128
Offensive Plays	68	62
Total Offense	365	404
Fumbles/Lost	3/1	3/2
Penalties/Yards	4/20	3/20
Punts/Average	4/45	3/33
Third Down	8 of 17	6 of 12
Conversions		
Time of Possession	28:36	31:24

Individual Stats

Rushing

Kusning		
Kentucky:	Homer	1-24
	Bonner	9-16
	Pinner	7-5
	Shanklin	1-3-1
Syracuse:	Mungro	12-162-2
	Brown	22-87
	Johnson	6-28-1
Passing		
Kentucky:	Bonner	30/43/1/308/0
	team	0/2/0/0/0
Syracuse:	Nunes	11/15/0/128/0
Receivin	a	
Kentucky:	White	8-85
Rentacky.	D. Smith	5-56
	Shanklin	5-34
	Whalen	4-79
Syracuse:	Spotwood	5-77
-,	Woodcock	2-37
Tackles		
Kentucky:	Murphy	15
Rentacky.	McCree	10
	Massey	9
	Wajda	8
Syracuse:	Bullock	20
-,	Pettijohn	10
	Ford	8
	McIntosh	8




Kendrick Shanklin bulled his way into the end zone for a 3-yard touchdown run.

KENTUCKY

154

ŦŁ



Dennis Johnson (56) blocked this Syracuse field goal attempt. Later in the game, Jamal White (47) also blocked a field goal attempt.

2006 • Gaylord Hotels Music City Bowl // Kentucky 28, Clemson 20

Kentucky guarterback André Woodson threw for 299 yards with three touchdowns and the Wildcats won their first bowl game in 22 years with a 28-20 victory over Clemson in front of a record 68,024 fans at the 2006 Gaylord Hotels Music City Bowl in Nashville, Tenn.

Woodson, the game's Most Valuable Player, completed 20-of-28 passes and finished the season with 31 touchdown strikes, joining Tim Couch as the only Wildcats in school history to reach 30 TD tosses in a season. Woodson directed an offense that gave the Wildcats their sixth bowl win in school history by setting a UK record for most points scored in a bowl game.

Kentucky, making its first postseason appearance since 1999, used some offensive wrinkles to score its first-half points. The Wildcats guickly got on the board with a oneyard run by Micah Johnson less than four minutes into the game. Johnson, normally a linebacker, was called upon in the short-yardage situation and the 270-pounder bulldozed his way into the end zone for his first collegiate score.

The Wildcat defense gave ground early, but Clemson stayed off the scoreboard after a pair of missed field goals. The Tigers finally tallied and came within one, 7-6, after a 32-yard pass by guarterback Will Proctor to Durrell Barry in the second quarter.

From there, both teams combined for four turnovers on the next seven plays, but UK closed the half with another surprise maneuver. Facing fourth down and four yards to go from his own 20-yard line, Wildcat punter Tim Masthay faked

a punt and completed a 10-yard pass to Marcus McClinton for the first down. On the next play, Woodson followed with a 70-yard bomb to receiver DeMoreo Ford to go into the locker room up 14-6.

Meanwhile, the Kentucky defense stiffened, stopping the Tigers on six consecutive possessions in the second and third quarters. The Wildcat offense took advantage, making it 21-6 early in the second half after a Clemson fumble. Woodson found wide receiver Dicky Lyons Jr. on a short sideline pass and Lyons took it the rest of the way for a 24-yard score. UK built its lead to 28-6 with a touchdown pass to tight end Jacob Tamme with 11:29 remaining in the game.

Trading yardage for time, Kentucky gave up a pair of clock-eating scoring drives and clinched the victory when Tamme recovered an onside kick with less than a minute to go. That set off a wild celebration among the Wildcats and the 50,000-plus UK fans who packed LP Field.

SCORING SUMMARY

CLEMSON	0	6	0	14	-	20
KENTUCKY	7	7	7	7	-	28

UK - M. Johnson 1 run (Seiber kick) ... 11:04 1st qtr.


CU - Barry 32 pass from Proctor (Early kick failed) ... 8:14 2nd qtr.

UK - Ford 70 pass from Woodson (Seiber kick) ... 2:14 2nd qtr.

UK – Lyons 24 pass from Woodson (Seiber kick) ... 8:09 3rd qtr. UK - Tamme 13 pass from Woodson (Seiber kick) ... 11:29 4th qtr.

CU - Grisham 17 pass from Proctor (Proctor rush failed) ... 7:25 4th gtr.

CU - Kelly 17 pass from Proctor (Palmer pass from Proctor) ... 0:44 4th qtr. Attendance - 68,024





Team Stats

	Clemson	UK
First Downs	19	21
Rush Attempts/		
Net Rushing Yds.	25/130	40/100
Passing C/A/I	23/39/1	21/29/0
Net Passing Yards	272	309
Offensive Plays	64	69
Total Offense	402	409
umbles/Lost	3/3	2/2
Penalties/Yards	5/50	8/84
Punts/Average	3/43.7	4/25.0
Third-Down Conv.	4-of-11	7-of-14
Fime of Possession	26:16	33:44

Individual Stats

Rushing		
Kentucky:	Little	17-57
	Bankhead	3-37
	Dixon	8-29
	Conner	1-1
	M. Johnson	2-1-1
	team	1-0
	Woodson	8-(-22)
Clemson:	Davis	8-53
	Proctor	9-32
	Spiller	5-24
	Ford	1-15
	Stuckey	1-5
	Merriweather	1-1

Passing

Kentucky:	Woodson	20-28-0-299-3
	Masthay	1-1-0-10-0
Clemson:	Proctor	23-39-1-272-3
Receivin		
Kentucky:	Burton	5-30
	Tamme	4-59-1
	S. Johnson	3-67
	Lyons	2-50-1
	Little	2-15
	Dixon	2-2
	Ford	1-70-1
	McClinton	1-10
	Pulley	1-6
Clemson:	Kelly	6-66-1
	Stuckey	5-93
	Grisham	5-49-1
	Davis	2-13
	Barry	1-32-1
	Ford	1-8
	Harris	1-5
	Merriweather	r 1-4
	Palmer	1-2
Tackles		
Kentucky:	Woodyard	12
Kentucky:	McClinton	
	R. Williams	9 7
Clemson:	R. Williams Hamlin	13
cienson:	Scott	
		8 inc. Caddia
	Adams, Watki	ins, Gaddis 6



2007 • Gaylord Hotels Music City Bowl // Kentucky 35, Florida State 28

It was a case of "Deja Blue" as Kentucky defeated perennial national power Florida State, 35-28, in the 2007 Gaylord Hotels Music City Bowl.

For the second consecutive year, the Wildcats claimed the Music City Bowl championship, quarterback Andre' Woodson won the Most Valuable Player Award and a heavily blue-tinted record sellout crowd of 68,661 packed LP Field in Nashville, Tenn.

Woodson capped his UK career in fine fashion, completing 32 of 50 passes for 358 yards and four touchdowns. And, as was typical of the season, a variety of players contributed to UK tallying its most points ever in a bowl game.

Versatile tailback Rafael Little had one of his best games as a Wildcat, rushing for 152 yards while catching eight passes for 50 yards and a touchdown. Wide receiver Steve Johnson caught seven balls for 124 yards and two TDs. Not expected to participate because of a knee injury, determined wideout Keenan Burton played anyway and also snagged seven passes. Linebacker Wesley Woodyard checked in with his usual solid performance, a game-high 15 tackles.

Kentucky struck quickly and never trailed. Safety Roger Williams blocked a punt on the first possession of the game and tight end Jacob Tamme got the Wildcats on the board with a 14-yard touchdown catch. However, a fumble near the FSU goal line and a missed field goal ruined other UK scoring chances and the teams were tied at 14 apiece at halftime.

Like the year before, Kentucky took control in the third quarter. Woodson directed a pair of 80-yard touchdown

drives, with Little scoring on a two-yard pass reception and tailback Tony Dixon running it home from four yards away. UK made the score 35-21 in the fourth guarter on a

38-yard pass to Johnson, but just like the previous year, the opponent rallied late. FSU drove for a touchdown, got the ball back and was able to throw a bomb to the end zone on the game's final play, but cornerback David Jones knocked down the pass to preserve the victory.

The win marked some big milestones for the Kentucky football program. This was the first time since the 1950 and '51 seasons that the Wildcats notched bowl victories in consecutive years. It was the first time since 1976-77 that UK won eight games in back-to-back seasons.

SCORING SUMMARY

KENTUCKY	7	7	14	7	_	35	
FLORIDA ST.	7	7	0	14	-	28	

UK – Tamme 14 pass from Woodson (Seiber kick) ... 10:39 1st qtr. FSU – Weatherford 6 run (Cismesia kick) ... 1:49 1st qtr. UK – S. Johnson 13 pass from Woodson (Seiber kick) ... 8:28 2nd qtr. FSU – Carter 24 interception return (Cismesia kick) ... 3:28 2nd qtr. UK – Little 2 pass from Woodson (Seiber kick) ... 6:49 3rd qtr. UK – Dixon 4 run (Seiber kick) ... 0:04 3rd qtr. FSU – Weatherford 1 run (Cismesia kick) ... 8:02 4th qtr. UK – S. Johnson 38 pass from Woodson (Seiber kick) ... 5:19 4th qtr.

FSU – Carr 7 pass from Weatherford (Cismesia kick) ... 2:14 4th qtr. Attendance - 68,661



Team Stats

	UK	FSU
irst Downs	29	22
Rush Attempts/		
Net Rushing Yds.	36-143	33-204
Passing C/A/I	32/50/1	22/50/2
Net Passing Yards	358	276
Offensive Plays	86	83
fotal Offense	501	480
umbles/Lost	5-3	1-0
Penalties/Yards	7/45	10/102
Punts/Average	5/39.8	6/41.7
Third-Down	6-of-14	6-of-16
Conversions		
Time of Possession	30:25	29:35

Individual Stats

Rushing

asining		
Kentucky:	Little	28-152
	Dixon	4-17-1
	Woodson	4-(-26)
SU:	Smith	17-156
	Weatherford	12-48-2
	Parker	2-1
	Holloway	1-0
	team	1-(-1)

Passing

Kentucky: Woodson 32-50-1-358-4 FSU: Weatherford 22-48-2-276-1 Parker 0-1-0-00

Receiving	9	
Kentucky:	Little	8-50-1
	S. Johnson	7-124-2
	Burton	7-56
	Lyons	5-78
	Tamme	3-35-1
	Dixon	1-8
	Grinter	1-7
FSU:	Parker	8-105
	Carr	6-99-1
	Fagg	5-51
	Owens	2-10
	Smith	1-11

Tackles		
Kentucky:	Woodyard	15
	Kelley	6
	Moore	6
	Warford	5
	McClinton	5
FSU:	Nicholson	13
	Williams	10
	Rolle	8
	Hayes	8



Defensive tackle Corey Peters enjoyed a rare treat for a defensive lineman when he intercepted a pass.

156



Andre' Woodson was the Music City Bowl Most Valuable Player for the second-consecutive year.

KENTUCKY. **Kentucky**

2009 • AutoZone Liberty Bowl // Kentucky 25, East Carolina 19

Defensive end Ventrell Jenkins scored the game-winning touchdown on a 56-yard fumble return as the Kentucky Wildcats defeated East Carolina 25-19 in the AutoZone Liberty Bowl and won their third-straight bowl game for the first time in school history.

With the game tied at 19 and less than four minutes remaining, UK defensive tackle Myron Pryor knocked the ball away from an ECU running back. The 6-foot-2, 285-pound Jenkins scooped up the ball, stiff-armed a Pirate lineman, and thundered his way down the sideline towards the end zone. The senior from Columbia, S.C., pulled a double move on East Carolina quarterback Patrick Pinkney with a devastating stiff arm – knocking an earpad out of Pinkney's helmet – and a high step. Jenkins said the next thing he remembered was lving in the end zone with his teammates on top of him.

Jenkins' return capped a big Kentucky comeback. East Carolina led 16-3 at halftime, but senior cornerback David Jones gave a huge lift to the Wildcats by opening the second half with a 99-yard kickoff return for a touchdown. It set a record for the longest kickoff return in the 50-year history of the Liberty Bowl.

Kentucky's lone offensive touchdown came minutes after Jones' kickoff return. Sophomore wide receiver Kyrus Lanxter caught a pass from quarterback Mike Hartline, broke a tackle, and made a nice inside move to avoid another defender and get into the end zone for a 19-yard touchdown reception. Lones Seiber's extra point tied the game at 16 and the teams traded field goals before Jenkins' game-winning fumble rumble.

Following Jenkins' TD, Kentucky got a huge break when East Carolina accidentally downed the kickoff on its own oneyard line. With the help of two pass breakups from freshman cornerback Randall Burden, who was subbing for injured All-American Trevard Lindley, the UK defense forced a punt. UK took over with 2:34 to play and senior tailback Tony Dixon clinched the victory with six straight running plays, grinding out two first downs to run out the clock. Dixon led all rushers with 89 yards on a career-high 28 carries. Hartline completed 19 of 31 passes for 204 yards and a touchdown. Lanxter set career highs with five catches for 46 yards.

Kentucky's defense held up its end of the bargain with several big plays, totaling nine tackles for loss, three quarterback sacks, seven pass breakups and the game's decisive touchdown. Senior linebacker Braxton Kelley made eight tackles, 2.5 tackles for loss and one sack. Defensive tackle Myron Pryor went out with a bang with a career-high seven tackles, one for loss, the caused fumble and a pass breakup.

East Carolina took an early 10-0 lead in the first quarter after a Ben Hartman field goal and a 28-yard rushing touchdown by Brandon Simmons. Kentucky got on the board midway through the second quarter with a 21-yard field goal by Seiber, but 12 seconds later East Carolina increased its lead with an 80-yard touchdown pass from Pinkney to Darryl Freeney. That gave the Pirates a 16-3 lead at halftime and set the stage for UK's second-half heroics.

Jenkins was named the game's overall Most Valuable player, while Hartline and Kelley were selected UK's most outstanding offensive and defensive players, respectively. After all the bowl games were completed, Jones and Pryor were named to "All-Bowl Teams" by various college football websites in honor of their outstanding performances.

SCORING SUMMARY

	0	3	13	9	_	25
E. CAROLINA	3	13	3	0	_	19
ECU – Hartman 2	2 FG 5:39	∂ 1st qtr.				
ECU – Simmons 2	8 run (Hart	man kick)	14:14 2nd	qtr.		
UK - Seiber 21 FC	à 8:59 2r	nd gtr.				
ECU - Freeney 80	pass from	Pinkney (kic	k blocked)	8:47	2nd g	tr.
UK – Jones 99 kic			,			
		•				
UK – Lanxter 19 r	bass from F					
UK – Lanxter 19 p		•	ber KICK)	0:13 31	ս գս.	
ECU – Hartman 4	3 FG 0:06	5 3rd qtr.	ber Kick)	0:13 31	u qu.	
ECU – Hartman 4 UK – Seiber 34 FC	3 FG 0:06 6 14:07 4	5 3rd qtr. I th qtr.			•	
ECU – Hartman 4	3 FG 0:06 5 14:07 4 umble retu	5 3rd qtr. I th qtr.			•	



David Jones changed the game's momentum by opening the second half with a 99-yard kickoff return for a touchdown, the longest return in the 50-year history of the Liberty Bowl.



Defensive end Ventrell Jenkins scored the game-winning touchdown with his 56-yard "fumble rumble," including a stiffarm that knocked an earpad out of the opponent's helmet.

2016 FOOTBALL MEDIA GUIDE



Team Stats

	UK	ECU
First Downs	16	17
Rushing Attempts/		
Net Rushing Yards	37/106	31/101
Passing C/A/I	19/31/1	18/36/0
Net Passing Yards	204	296
Offensive Plays	68	67
Total Offense	310	397
Fumbles/Lost	1/0	2/1
Penalties/Yards	4/35	4/17
Punts/Average	6/41.8	8/47.8
Third-Down	7-of-17	3-of-15
Conversations		
Time of Possession	30:43	29:17

Individual Stats

Rushing		
Kentucky:	Dixon	28-89-0
	Smith	5-28-0
	Conner	1-1-0
	Hartline	3-(-12)-0
E. Carolina:	Simmons	10-44-1
	Whitley	7-31-0
	Rogers	3-23-0
	Bowman	1-3-0
	Pinkney 1	0-0-0
Daggina		
Passing Kentucky:	Hartline	19-31-1-204-1
E. Carolina:	Pinkney	18-36-0-296-1
L. Carolina.	FILKIEY	18-30-0-290-1
Receivin	9	
Kentucky:	Lanxter	5-46-1
	McCaskill	3-64-0
	Dixon	3-17-0
	Smith	3-11-0
	Adeyemi	2-31-0
	Grinter	1-16-0
	Drake	1-15-0
	Conner	1-4-0
E. Carolina:	Drew	5-120-0
	Freeney	5-112-1
	Simmons	3-23-0
	Bowman	2-20-0
	Womack	1-15-0
	Gidrey	1-4-0
	Rogers	1-2-0

Tackles

KENTUCKY

tucky:	Kelley	8
	Pryor	7
	McClinton	7
	M. Johnson	6
	Harrison	5
	Jarmon	5



2009 • Gaylord Hotels Music City Bowl // Clemson 21, Kentucky 13

The exciting duo of Derrick Locke and Randall Cobb combined for 224 all-purpose yards and senior Lones Seiber kicked two field goals, but Clemson downed the Kentucky 21-13 in what would turn out to be head coach Rich Brooks' final game on the sidelines.

Played at Nashville's LP Field before a crowd of 57,280, the game was primarily dominated by the defenses. Kentucky gained 277 total yards and Clemson's potent attack was limited to 321 total yards.

Kentucky got on the board on its first possession of the game. True freshman quarterback Morgan Newton drove the Wildcats 61 yards, the final 17 on a touchdown pass to junior wide receiver Chris Matthews. Seiber provided the rest of the scoring for the Wildcats, booting field goals of 39 and 44 vards.

Clemson, champion of the Atlantic Division of the Atlantic Coast Conference, gradually moved back into contention. The Tigers tied the score at 7-7 on a 32-yard touchdown pass from Kyle Parker to Jacoby Ford, then went ahead 14-10 at halftime with one-yard run by Jamie Harper.

Trailing 14-13 to start the fourth quarter, the Wildcats forced a three-and-out and took over at their own 13-yard line. Newton completed a short pass, but Clemson linebacker Kavell Konnor forced the ball loose and the Tigers recovered the only turnover of the game. All-America tailback C.J. Spiller scored three plays later as Clemson went up 21-13.

Kentucky tried to battle back on the following possession, keeping the drive alive on a fourth-down conversion by punter Ryan Tydlacka. Four plays later, Newton came up inches short on a fourth-and-eight scramble, and the Wildcats



Chris Matthews got the scoring started with a 17-yard touchdown reception from Morgan Newton.

turned the ball over on downs. Clemson was able to run out the remaining time on the clock.

Spiller, the ACC Player of the Year, was the game's Most Valuable Player. Despite his gaudy numbers entering the game and Heisman-caliber resume, the Kentucky defense did a solid job on Spiller, allowing him just 67 rushing yards and one TD.

Sophomore linebacker Danny Trevathan led the UK defense with eight tackles, including one for loss, and caused one fumble. Junior cornerback Paul Warford and senior linebacker Micah Johnson added five tackles each.

The loss snapped Kentucky's three-game bowl winning streak, the longest in school history. Following the game, Brooks announced he probably would step down as head coach and turn the headset over to offensive head coach, and selected coach-in-waiting, Joker Phillips. Brooks finalized the decision a week later.

The game marked the second time in four seasons Kentucky played Clemson in the Music City Bowl. The Wildcats won the previous meeting in 2006, 28-20.

SCORING SUMMARY

KENTUCKY	7	3	3	0	-	13	
CLEMSON	7	7	0	7	-	21	

UK - Matthews 17 pass from Newton (Seiber kick) ... 10:08 1st qtr. CU - Ford 32 pass from Parker (Jackson kick) ... 0:16 1st gtr.

- UK Seiber 39 FG ... 7:29 2nd qtr.
- CU Harper 1 run (Jackson kick) ... 5:19 2nd qtr.
- UK Seiber 44 FG ... 10:15 3rd qtr. CU Spiller 8 run (Jackson kick) ... 10:14 4th qtr.
- Attendance 57,280



Coach Rich Brooks concluded his career by taking Kentucky to a school-record four-straight bowl games.



Team Stats

	UK	Clemson
First Downs	19	14
Rush Attempts/		
Net Yards	42-167	33-180
Passing C/A/I	15/26/0	8/14/0
Net Passing Yards	110	141
Offensive Plays	68	47
Total Offense	277	321
Fumbles/Lost	1-1	2-0
Penalties/Yards	3-15	7-75
Punts/Average	4-29.2	4-36.5
Third-Down		
Conversions	6 of 16	4 of 10
Time of Possession	34:26	25:34

Individual Stats

Duchin

Rusining		
Kentucky:	Locke	18-64
	Newton	10-37
	R. Cobb	10-36
	Allen	2-19
	Tydlacka	1-9
	Conner	1-2
Clemson:	Harper	8-79-1
	Spiller	15-67-1
	Ellington	4-20
	Parker	3-16
	Ford	1-2
	team	2-(-4)

Passing		
Kentucky:	Newton	13-23-0-98-1
	R. Cobb	2-3-0-12-0
Clemson:	Parker	8-14-0-141-1
Receivin	g	
Kentucky:	Locke	6-30
	McCaskill	4-31
	R. Cobb	2-20
	Grinter	2-12
	Matthews	1-17-1
Clemson:	Spiller	3-58
	Ford	3-44-1
	Palmer	2-39

ackles		
entucky:	Trevathan	8
	P. Warford	5
	M. Johnson	5
	Peters	4

Te





2010 • BBVA Compass Bowl // Pittsburgh 27, Kentucky 10

In what would eventually be his final game as a Kentucky Wildcat, UK All-American Randall Cobb earned a game-high 204 all-purpose yards, breaking the Southeastern Conference single-season record as Kentucky fell 27-10 to Big East tri-champion Pittsburgh in the 2011 BBVA Compass Bowl.

The bowl appearance was the school-record fifth consecutive for the Wildcats, who have now appeared in postseason play a total of 15 times with an 8-7 record. The bowl appearance for head coach Joker Phillips marked the first time in school history that a UK coach has gone to a bowl game in his first season on the job.

Kentucky entered the game with new faces on the coaching staff and at quarterback as co-defensive coordinator Rick Minter coached his first game with the Wildcats, while sophomore Morgan Newton gained his first start of the season at quarterback after the suspension of senior Mike Hartline.

Minter's defense performed well in the game, limiting Pittsburgh to 96 passing yards on just nine completions while Randall Burden grabbed a key interception in the first quarter. Danny Trevathan led UK in tackles with 14, while Winston Guy had eight tackles, a tackle-for-loss and a pass breakup.

On the offensive side, Newton was 21-for-36 for 211 yards, while senior Derrick Locke paced UK in rushing and receiving with 12 rushes for 71 yards and six receptions for 61 yards. Cobb ended his UK career with three rushes for 23 yards and five catches for 62 yards.

The game started with Pittsburgh receiving the ball and marching 53 yards down the field before Tino Sunseri was picked off by Burden to swing momentum to the Wildcats. After Newton completed three consecutive passes and Locke had a brilliant 28-yard rush into Pitt territory, the Wildcats made their only turnover of the game and fumbled the ball. The Panthers then went three and out and on the ensuing position, Craig McIntosh drilled a 50-yard field goal to give the Wildcats their lone lead of the game 3-0.

Pittsburgh took the lead late in the second quarter 6-3 after Dan Hutchins hit back-to-back field goals from 21 and 33 yards. The Panthers scored their first touchdown late in the quarter on a one-yard quarterback sneak by Sunseri to go up 13-3 at halftime.

The teams traded touchdowns in the third quarter. On Pitt's first possession of the half, Sunseri hit Brock DeCicco for a touchdown to give the Panthers their biggest lead of the game at 20-3.

The Wildcats put together a good drive later in the quarter. Newton guided the Cats 74 yards on 14 plays, capped when senior fullback Moncell Allen bulldozed in from oneyard out to cut the lead to 20-10. Pittsburgh tacked on its final touchdown in the fourth quarter.

SCORING SUMMARY

Sconnasc	PIPIAR I					
PITTSBURGH	0	13	7	7	-	27
KENTUCKY	3	0	7	0	-	10
	FC 3.45	4 - 4 4				
UK – McIntosh 50	FG 3:15	ist qtr.				
PITT – Hutchins 2:	L FG 11:2	9 2nd qtr.				
PITT – Hutchins 33	3 FG 3:30) 2nd qtr.				
PITT – Sunseri 1 ru	un (Hutchir	ıs kick) 00):34 2nd q	tr.		
PITT – DeCicco 13	pass from	Sunseri (Hu	tchins kick	<) 10:4	7 3rd	qtr.
UK – Allen 1 run (McIntosh I	kick) 00:4	1 3rd qtr.			
PITT – Lewis 2 run	(Hutchins	kick) 10:2	26 4th qtr.			
	~=					

Attendance - 41,207



Randall Cobb broke the SEC single-season record for all-purpose yardage, finishing the season with 2,396 all-purpose yards.



Moncell Allen celebrates his touchdown run.



Team Stats

	PITT	UK
First Downs	20	20
Rush Attempts/		
Net Yards	46-261	32-104
Passing C/A/I	9/19/1	21/36/0
Net Passing Yards	96	211
Offensive Plays	65	68
Total Offense	357	315
umbles/Lost	0-0	1-1
Penalties/Yards	3-30	5-55
Punts/Average	3-39.3	2-25.0
Third-Down		
Conversions	6 of 12	5 of 13
Time of Possession	32:38	27:22

Individual Stats

Locke	12-71
Cobb	3-23
Newton	12-18
Sanders	3-3
Allen	1-1-1
Roark	1-(-12)
Lewis	22-105-1
Graham	17-90
Sunseri	4-53-1
Street	2-15
Team	1-(-2)
	Cobb Newton Sanders Allen Roark Lewis Graham Sunseri Street

Passing Kentucky: Newton 21-36-0-211-0 Pittsburgh: Sunseri 9-19-1-96-1

Kentucky:	Locke	6-61
	Cobb	5-62
	Matthews	4-28
	King	3-42
	Kendrick	2-19
	Sanders	1-(-1)
Pittsburgh:	Cruz	2-24
	Hynoski	2-19
	Graham	1-14
	DeCicco	1-13
	Baldwin	1-12
	Shanahan	1-12
	Street	1-2

IUCKIES		
Kentucky:	Trevathan	14
	Guy	8
	Wilson	6

KENTUCKY

159


ŦŁ.

KENTUCKY IN THE POLLS

Kentucky in the Weekly A.P. Rankings

			No.	1st Place
Date	Rank	Record	Votes	Votes
Oct. 30, 1939	15th	5-0-0	22	
Nov. 6, 1939	18th	5-0-1	23	
Oct. 7, 1946	19th	3-0-0	17	
Oct. 13, 1947	20th	3-1-0	19	
Oct. 20, 1947	14th	4-1-0	82	
Oct. 27, 1947	13th	5-1-0	79	
Oct. 3, 1949	15th	3-0-0	75	1
Oct. 10, 1949	8th	4-0-0	436	8
Oct. 17, 1949	7th	5-0-0	798	3
Oct. 24, 1949	14th	5-1-1	83	
Oct. 31, 1949	13th	6-1-0	75	
Nov. 7, 1949	14th	7-1-0	79	
Nov. 14, 1949	11th	8-1-0	150	
Nov. 21, 1949	20th	8-2-0	28	
Nov. 28, 1949	11th	9-2-0	222	
Preseason 1950	13th		143	
Oct. 2, 1950	6th	3-0-0	539	5
Oct. 9, 1950	5th	4-0-0	837	11
Oct. 16, 1950	4th	5-0-0	1191	9
Oct. 23, 1950	4th	6-0-0	1286	15
Oct. 30, 1950	5th	7-0-0	1632	17
Nov. 6, 1950	4th	8-0-0	1920	35
Nov. 13, 1950	5th	9-0-0	2001	43
Nov. 20, 1950	3rd	10-0-0	2346	55
Nov. 27, 1950	7th	10-1-0	1167	7
Preseason 1951	6th		316	1
Oct. 1, 1951	17th	1-2-0	34	
Oct. 22, 1951	17th	3-3-0	47	1
Oct. 29, 1951	14th	4-3-0	60	1
Nov. 5, 1951	12th	5-3-0	171	3
Nov. 12, 1951	9th	6-3-0	249	4
Nov. 19, 1951	9th	7-3-0	339	4
Nov. 26, 1951	17th	7-4-0	73	
Dec. 3, 1951	15th	7-4-0	87	
Nov. 24, 1952	19th	5-3-2	25	
Dec. 1, 1952	20th	5-3-2	41	
Oct. 19, 1953	16th	2-2-1	33	
Oct. 26, 1953	19th	3-2-1	42	
Nov. 2, 1953	14th	4-2-1	159	

			No.	1st Place
Date	Rank	Record	Votes	Votes
Nov. 9, 1953	13th	5-2-1	81	1
Nov. 16, 1953	13th	6-2-1	130	3
Nov. 23, 1953	13th	7-2-1	237	5
Nov. 30, 1953	16th	7-2-1	155	3
Oct. 3, 1955	19th	2-1-0	22	
Oct. 10,1955	20th	2-1-1	12	
Oct. 31, 1955	17th	4-2-1	29	
Preseason 1957	20th		39	
Sept. 22, 1958	17th	1-0-0	75	2
Oct. 5, 1964	5th	3-0-0	255	5
Sept. 20, 1965	10th	1-0-0	78	
Sept. 27, 1965	6th	2-0-0	168	1
Nov. 1, 1965	10th	5-2-0	49	
Nov. 8, 1965	10th	6-2-0	73	
Jan. 4, 1977	18th	8-4-0	30	
Oct. 3, 1977	16th	3-1-0	100	
Oct. 10, 1977	12th	4-1-0	184	
Oct. 17, 1977	8th	5-1-0	369	1
Oct. 24, 1977	7th	6-1-0	610	1
Oct. 31, 1977	7th	7-1-0	569	1
Nov. 7, 1977	7th	8-1-0	568	1
Nov. 14, 1977	7th	9-1-0	548	1
Nov. 21, 1977	7th	10-1-0	600	1
Nov. 28, 1977	7th	10-1-0	527	1
Jan. 3, 1978	6th	10-1-0	605	
Preseason 1978	15th		419	
Sept. 12, 1978	17th	0-0-0	299	
Oct. 9, 1984	19th	4-0-0	156	
Oct. 16, 1984	16th	5-0-0	288	
Jan. 3, 1985	19th	9-3-0	152	
Sept. 16, 2007	21st	3-0	338	
Sept. 23, 2007	14th	4-0	708	
Sept. 30, 2007	8th	5-0	1,143	
Oct. 7, 2007	17th	5-1	612	
Oct. 14, 2007	8th	6-1	1,098	
Oct. 21, 2007	14th	6-2	719	
Nov. 4, 2007	24th	6-3	127	
Nov. 11, 2007	22nd	7-3	283	-



Quarterback Derrick Ramsey led the Wildcats to a 10-1 record and No. 6 ranking in the final 1977 Associated Press poll.

Kentucky in the Weekly ESPN/ USA Today Rankings

Date	Rank	Record	No. Votes	1st Place Votes
Sept. 20, 1998	25th	3-0	96	
Nov. 15, 1998	25th	7-3	70	
Sept. 16, 2007	23rd	3-0	16	
Sept. 23, 2007	14th	4-0	545	
Sept. 30, 2007	8th	5-0	971	
Oct. 7, 2007	18th	5-1	493	
Oct. 14, 2007	13th	6-1	874	
Oct. 21, 2007	15th	6-2	604	
Oct. 28, 2007	23rd	6-3	159	
Nov. 4, 2007	22nd	6-3	197	
Nov. 11, 2007	20th	7-3	204	

Final A	P Polls		
Year	Rank	Record	
1949*	11th	9-3	
1950*	7th	1-1	
1951*	15th	8-4	
1952*	20th	5-4-2	
1953*	16th	7-2-1	
1976	18th	9-3	
1977	6th	11-1	
1984	19th	9-3	

Final	ЯΡ	nlle

160

Year	Rank	Record	
1950*	7th	11-1	
1951*	17th	8-4	
1952*	19th	5-4-2	
1953*	15th	7-2-1	
1965	18th	6-4	
1976	19th	9-3	
1984	19th	9-3	

* Final polls selected after regular season but before bowl games

KENTUCKY.

Ŧ.



The Wildcats won their first five games of the 2007 season and reached the national top-10 rankings. Dicky Lyons (above) got the Wildcats off to a fast start by catching this 51-yard touchdown bomb on the first offensive play of the season against Eastern Kentucky.



KENTUCKY VS. RANKED TEAMS

Kent	tucky ve	5. No. 1-Ranked Teams	;	
1950	Ð	vs. Oklahoma (Sugar Bowl)	W	13-7
1951	T	at Tennessee	L	0-28
1958	Ø	Auburn	L	0-8
1959	LSU	LSU	L	0-9
1960	Ole Miss	vs. Ole Miss (Memphis)	L	6-21
1964	Ole Miss	vs. Ole Miss (Jackson)	W	27-21
1980	\mathcal{A}	vs. Alabama (Birmingham)	L	0-45
1996	<u>e</u>	at Florida	L	0-65
1997		Florida	L	28-55
1998	T	at Tennessee	L	21-59
2007	LSU	LSU	W	43-37 (3 OT)
2009		Florida	L	7-41
2011	LSU	at LSU	L	7-35
2013	\mathcal{A}	Alabama	L	7-48
2014	1044DL	Mississippi State	L	31-45

Kentucky has played 240 games against
teams ranked in The Associated Press
Top 20/25 Poll. The Wildcats own
a 40-195-5 record against ranked
opponents.1

1936 (0-1)		
at #17 Tennessee	L	6-7
1937 (0-1)		
at #3 Alabama	L	0-41
1938 (0-2)		
#18 Alabama	L	6-26
at #4 Tennessee	L	0-46
1939 (0-1-1)		
at #19 Alabama	Т	7-7
#4 Tennessee	L	0-19
1940 (0-1)		
at #6 Tennessee	L	0-33
1941 (0-1)		
at #15 Alabama	L	0-30
1942 (0-3)		
#3 Alabama	L	0-14
at #3 Georgia Tech	L	7-47
at #11 Tennessee	L	0-26
1944 (0-2)		
at #18 Mississippi St.	L	0-26
#15 Tennessee	L	7-21
1945 (0-2)		
#4 Alabama	L	19-60
#14 Tennessee	L	0-14
1946 (0-3)		
at #8 Georgia	L	13-28
at #11 Alabama	L	7-21
at #7 Tennessee	L	0-7

L	31-45	
1947 (2-1)		
1947 (2-1) #9 Georgia	W	26-0
at #10 Vanderbilt	Ŵ	14-0
#18 Alabama	L	0-13
	-	0 15
1949 (0-2)		
at #17 SMU	L	7-20
#15 Santa Clara	L	13-21
(Orange Bowl)		
1950 (2-1)		
#17 Florida	W	40-6
at #9 Tennessee	L	0-7
#1 Oklahoma (Sugar Bo	wl) W	13-7
1951 (3-2)		
#11 Georgia Tech	L	7-13
#12 Villanova	Ŵ	35-13
#19 Miami (Fla.)	Ŵ	32-0
#1 Tennessee	L	0-28
#11 TCU (Cotton Bowl)	W	20-7
1052 (0.1.1)		
1952 (0-1-1) at #7 Tennessee	т	14-14
at #15 Florida	L	0-27
at #15 Horida	L	0-27
1953 (2-0-1)		
at #14 LSU	Т	6-6
#20 Mississippi State	W	32-13
at #12 Rice	W	19-13
1954 (1-2)		
#3 Maryland	L	0-20
at #9 Ole Miss	L	9-28
at #15 Georgia Tech	W	13-6
1955 (2-0-1)		
#8 Ole Miss	W	21-14
at #14 Auburn	т	14-14
#17 Tennessee	W	23-0

1956 (0-3)			1971 (0-4)
#4 Georgia Tech	L	6-14	at #5 Auburn
at #9 Ole Miss	L	7-37	#12 LSU
at #2 Tennessee	L	7-20	at #8 Georgia
at #2 Termessee		7-20	#11 Tennesse
1957 (1-4)	L	0-13	1972 (0-3)
at #11 Georgia Tech #19 Ole Miss	L	0-13	at #7 Alabam
at #9 Auburn	L	0-13	at #7 Alabain
at #17 LSU	L	0-01	at #12 Tennes
#12 Tennessee	Ŵ	20-6	
#12 lelillessee	~~	20-0	1973 (1-2)
1958 (0-3)			#4 Alabama
at #9 Ole Miss	L	6-27	at #9 LSU
#1 Auburn	L	0-8	#14 Tulane
at #9 LSU	L	7-32	
			<u>1974 (1-1)</u>
1959 (1-3)			at #10 Aubur
#4 Ole Miss	L	0-16	#9 Florida
at #14 Auburn	L	0-33	
#1 LSU	L	0-9	<u>1975 (0-2-1</u>
#20 Tennessee	W	20-0	#20 Maryland
1050 (0.1)			at #10 Penn S
1960 (0-1)		6.24	at #14 Florida
at #1 Ole Miss	L	6-21	1076 (4-7)
1061 (0-3)			1976 (4-3)
1961 (0-2) #2 Ole Miss	L	6-20	at #13 Kansas #20 Penn Sta
at #10 LSU	L	6-20 14-24	#20 Penn Sta #16 LSU
al #10 L30	L	14-24	#10 LSO #10 Georgia
1962 (0-2)			at #5 Marylar
at #7 Ole Miss	L	0-14	#15 Florida
#4 LSU	L	0-14	#19 North Ca
H4 200	-	07	(Peach Be
1964 (2-1)			(i cucii bi
at #1 Ole Miss	W	27-21	1977 (3-0)
#7 Auburn	W	20-0	#17 West Virg
#9 LSU	L	7-27	at #4 Penn St
			at #16 LSU
1965 (1-0)		20.40	1070 (0 ()
#10 Georgia	W	28-10	1978 (0-4)
1967 (0-2)			at #15 Maryla #5 Penn State
#6 Georgia	L	7-31	#16 LSU
#2 Tennessee	L	7-31	#16 Georgia
#2 1011103300	-	/-1/	#10 Georgia
1968 (1-3)			1980 (0-4)
#20 Oregon State	W	35-34	at #4 Oklahor
at #20 LSU	L	3-13	at #1 Alabam
#8 Georgia	L	14-35	#6 Georgia
at #8 Tennessee	L	7-24	#20 Florida
1969 (1-5)			1981 (0-3)
#14 Indiana	L	30-58	#12 Alabama
#8 Ole Miss	Ŵ	10-9	#14 Clemson
#9 LSU	L	10-37	at #7 Georgia
at #13 Georgia	L	0-30	
at #15 Florida	L	6-31	1982 (0-2)
#9 Tennessee	L	26-31	#16 LSU
	-	-0 JI	#10 LSO #3 Georgia
1970 (1-4)			_
#13 Kansas State	W	16-3	<u>1983 (0-4)</u>
at #5 Ole Miss	L	17-20	#7 Auburn
#12 Auburn	L	15-33	at #7 Georgia
at #15 LSU	L	7-14	at #14 Florida
at #8 Tennessee	L	0-45	#18 West Virg

971 (0-4)		
t #5 Auburn	L	6-38
12 LSU	L	13-17
t #8 Georgia	L	0-34
11 Tennessee	L	7-21
972 (0-3)		
t #7 Alabama	L	0-35
t #7 LSU	L	0-10
t #12 Tennessee	L	7-17
973 (1-2)		
4 Alabama	L	14-28
t #9 LSU	L	21-28
14 Tulane	W	34-7
974 (1-1)		
t #10 Auburn	L	13-31
9 Florida	W	41-24
975 (0-2-1)		
20 Maryland	Т	10-10
t #10 Penn State	L	3-10
t #14 Florida	L	7-48
976 (4-3)		
t #13 Kansas	L	16-37
20 Penn State	W	22-6
16 LSU	w	21-7
10 Georgia	L	7-31
t #5 Maryland	L	14-24
15 Florida 10 North Corolina	w	28-9
19 North Carolina (Peach Bowl)	vv	21-0
977 (3-0)		
17 West Virginia	W	28-13
t #4 Penn State	W	24-20
t #16 LSU	W	33-13
978 (0-4)		
t #15 Maryland	L	3-20
5 Penn State	L	0-30
16 LSU	L	0-21
16 Georgia	L	16-17
980 (0-4)		
t #4 Oklahoma	L	7-29
t #1 Alabama	L	0-45
6 Georgia	L	0-27
20 Florida	L	15-17
981 (0-3)		
12 Alabama	L	10-19
14 Clemson	L	3-21
t #7 Georgia	L	0-21
982 (0-2)		
16 LSU	L	10-34
3 Georgia	L	14-27
983 (0-4)		
7 Auburn	L	21-49
t #7 Georgia	L	21-47
t #14 Florida	L	7-24
18 West Virginia	L	16-20
(Hall of Fame Bowl)		

KENTUCKY.

161

Ŧĸ.



1984 (1-3)		
#10 LSU	L	10-36
#13 Georgia	L	7-37
#5 Florida	L	17-25
#19 Wisconsin	w	20-19
(Hall of Fame Bowl)		
1985 (0-3)		
at #17 LSU	L	0-10
at #11 Florida	L	13-15
#16 Tennessee	L	0-42
1986 (0-1)		
#12 LSU	L	16-25
1987 (0-3)		
at #6 LSU	L	9-34
at #12 Georgia	L	14-17
#18 Tennessee	L	22-24
1988 (1-3)		
at #7 Auburn	L	10-20
#12 Alabama	L	27-31
at #19 LSU	L	12-15
#11 Georgia	W	16-10
1989 (0-3)		- 45
at #15 Alabama #11 Auburn	L	3-15
#11 Auburn #8 Tennessee	L	12-24 10-31
#0 10111103500	L	10-31
1990 (0-2)		
#6 Florida	L	15-47
at #10 Tennessee	L	28-42
1001 (0.2)		
1991 (0-2) at #5 Florida	L	26-35
#10 Tennessee	L	20-35 7-16
#10 Tellilessee	-	, 10
1992 (0-4)		
at #4 Florida	L	19-35
#7 Georgia	L	7-40
#24 Mississippi State	L	36-37
at #20 Tennessee	L	13-34
1993 (1-3)		
#7 Florida	L	20-24
#25 Ole Miss	w	21-0
#7 Tennessee	L	0-48
#24 Clemson (Peach Bowl)	L	13-14
1994 (0-2)		
at #2 Florida	L	7-73
at #9 Auburn	L	14-41
1995 (0-3)		
#5 Florida	L	7-42
#12 Auburn	L	21-42
#4 Tennessee	L	31-34
1996 (0-4)		0.65
at #1 Florida	L	0-65
at #13 Alabama at #17 LSU	L L	7-35 14-41
at #9 Tennessee	L	10-56
	-	20 50
1997 (1-4)		
#1 Florida	L	28-55
#20 Alabama (OT)	w	40-34
at #16 Georgia		13-23

at #16 Georgia

162

L

KENTUCKY.

13-23

¥.

#16 LSU	L	28-63
#5 Tennessee	L	31-59
<u>1998 (1-5)</u>		
at #8 Florida at #22 Arkansas	L	35-51 20-27
at #21 LSU	W	20-27 39-36
#11 Georgia	L	26-28
at #1 Tennessee	L	21-59
#22 Penn St. (Outback Boy	vl) L	14-26
1999 (1-4) #3 Florida	L	10-38
#20 Arkansas	Ŵ	31-20
at #14 Georgia	L	34-49
at #8 Mississippi State	L	22-23
#7 Tennessee	L	21-56
2000 (0-3) at #3 Florida	L	21 50
#12 Georgia	L	31-59 30-34
#12 Georgia #8 Mississippi State	1	17-35
#0 Wississippi State	-	17 55
2001 (0-4)		
#2 Florida	L	10-44
at #13 South Carolina	L	6-42
at #17 Georgia	L	29-43
#6 Tennessee	L	35-38
2002 (1-3)		
at #17 Louisville	W	22-17
at #7 Florida	L	34-41
#5 Georgia	L	24-52
#16 Louisiana State	L	30-33
2002 (0-2)		
2003 (0-3) #25 Florida	L	21-24
at #6 Georgia	L	10-30
#7 Tennessee	L	7-20
2004 (0-4)		2.20
at #16 Florida at #3 Auburn	L	3-20 10-42
#8 Georgia	L	17-62
at #15 Tennessee	L	31-37
2005 (0-4)		
#12 Louisville	L	24-31
#5 Florida	L	28-49
#17 Auburn at #14 Georgia	L	27-49 13-45
	L	13-45
2006 (0-4)		
at #13 Louisville	L	28-59
at #5 Florida	L	7-26
at #16 LSU	L	0-49
at #19 Tennessee	L	12-17
2007 (2-4)		
#9 Louisville	W	40-34
at #11 South Carolina	L	23-38
#1 LSU (3 OT)	W	43-37
#14 Florida	L	37-45
at #8 Georgia	L	13-24
#19 Tennessee (4 OT)	L	50-52
2008 (0-3)		
at #2 Alabama	L	14-17
at #5 Florida	L	5-63
#14 Georgia	L	38-42

2009 (0-3) #1 Florida L 7-41 #3 Alabama L 20-38 at #25 South Carolina L 26-28 2010 (1-3) at #9 Florida L 14-48 #8 Auburn L 34-37 #10 South Carolina W 31-28 at #21 Mississippi State L 17-24 2011 (0-4) H 4 #15 Florida L 10-48 at #1 LSU L 7-35 at #13 Georgia L 10-19 2012 (0-5) I 10-19 2013 (0-5) I 14-32 at #14 Florida L 0-38 #6 South Carolina L 17-38 #20 Mississippi State L 14-27 #13 Georgia L 24-29 2013 (0-5) I 7-44 #7 Louisville L 13-27 #7 Louisville L 13-27 #20 at Florida L 7-24 #13 South Carolina L 28-35 #1 Alabama L			
#1 Florida L 7-41 #3 Alabama L 20-38 at #25 South Carolina L 26-28 2010 (1-3) 26-28 at #9 Florida L 14-48 #8 Auburn L 34-37 #10 South Carolina W 31-28 at #21 Mississippi State L 17-24 2011 (0-4) 17-24 2011 (0-4) L 10-48 at #21 Mississippi State L 10-48 at #12 Mississippi State L 10-48 at #18 South Carolina L 3-54 at #13 Georgia L 10-19 2012 (0-5) 10-19 2012 (0-5) at #14 Florida L 0-38 #6 South Carolina L 17-38 #20 Mississippi State L 13-27 #13 Georgia L 28-35 #17 Louisville L 13-27 #20 at Florida L 7-24 at #13 South Carolina L 28-35	2009 (0-3)		
#3 Alabama L 20-38 at #25 South Carolina L 26-28 2010 (1-3) 14-48 #8 Auburn L 34-37 #10 South Carolina W 31-28 at #21 Mississippi State L 17-24 2011 (0-4) 10-48 #15 Florida L 10-48 at #121 Mississippi State L 17-24 2011 (0-4) 7-35 #15 Florida L 10-48 at #12 Mississippi State L 10-48 at #13 Georgia L 10-49 2012 (0-5) 10-19 2012 (0-5) 10-19 2012 (0-5) 10-19 2012 (0-5) 17-38 #20 Mississippi State L 14-32 #13 Georgia L 24-29 2013 (0-5) #7 Louisville L 13-27 #13 South Carolina L 7-24 at #13 South Carolina L 7-24 at #1		1	7-41
at #25 South Carolina L 26-28 2010 (1-3) at #9 Florida L 14-48 #8 Auburn L 34-37 #10 South Carolina W 31-28 at #21 Mississippi State L 17-24 2011 (0-4) #15 Florida L 10-48 at #121 Mississippi State L 17-24 2011 (0-4) #15 Florida L 10-48 at #121 Mississippi State L 10-48 at #125 Louisville L 10-19 2012 (0-5) at #13 Georgia L 0-38 #6 South Carolina L 17-38 #20 Mississippi State L 14-27 #13 Georgia L 24-29 2013 (0-5) #7 Louisville L 13-27 #13 Georgia L 7-24 at #13 South Carolina L 7-24 at #13 South Carolina L 7-24 #11 Alabama L 7-48			
2010 (1-3) at #9 Florida L 14-48 #8 Auburn L 34-37 #10 South Carolina W 31-28 at #21 Mississippi State L 17-24 2011 (0-4) #15 Florida L 10-48 #15 Florida L 10-48 at #1 LSU L 7-35 at #18 South Carolina L 3-54 at #13 Georgia L 10-19 2012 (0-5) 10-19 2012 (0-5) 10-19 2012 (0-5) 17-38 #20 Mississippi State L 14-32 at #14 Florida L 0-38 #6 South Carolina L 17-38 #20 Mississippi State L 14-27 #13 Georgia L 24-29 2013 (0-5) 2 2 #7 Louisville L 13-27 #20 at Florida L 7-24 at #13 South Carolina L 28-35 #1 Alabama L 7-48 #9 Missouri L 17-48 <			
at #9 Florida L 14-48 #8 Auburn L 34-37 #10 South Carolina W 31-28 at #21 Mississippi State L 17-24 2011 (0-4) #15 Florida L 10-48 #15 Florida L 10-48 at #1 LSU L 7-35 at #18 South Carolina L 3-54 at #13 Georgia L 10-19 2012 (0-5) at #25 Louisville L 14-32 at #14 Florida L 0-38 #6 South Carolina L 17-38 #20 Mississippi State L 14-27 #13 Georgia L 24-29 2013 (0-5) #7 Louisville L 13-27 #20 at Florida L 7-24 at #13 South Carolina L 7-24 #11 Alabama L 7-48 #9 Missouri L 17-48 2014 (0-3) #1 Mississippi State L 31-45 #17 Georgia L 31-63 at #24 Louisville L 40-44 2015 (1-0) L 140-44 2015 (1-0) L 14	at #25 South Carolina	L	26-28
at #9 Florida L 14-48 #8 Auburn L 34-37 #10 South Carolina W 31-28 at #21 Mississippi State L 17-24 2011 (0-4) #15 Florida L 10-48 at #1 LSU L 7-35 at #18 South Carolina L 3-54 at #13 Georgia L 10-19 2012 (0-5) 10-19 2012 (0-5) at #14 Florida L 0-38 #6 South Carolina L 17-38 #20 Mississippi State L 14-27 #13 Georgia L 24-29 2013 (0-5) #7 Louisville L 13-27 #20 at Florida L 7-24 at #13 South Carolina L 7-24 at #13 South Carolina L 7-24 at #13 South Carolina L 7-48 #9 Missouri L 17-48 2014 (0-3) 17-48 #2014 (0-3) #1 Mississippi State L 31-63 at #24 Louisville L 40-44 2015 (1-0)	2010 (1-3)		
#8 Auburn L 34-37 #10 South Carolina W 31-28 at #21 Mississippi State L 17-24 2011 (0-4) # 17-24 #15 Florida L 10-48 at #1 LSU L 7-35 at #18 South Carolina L 3-54 at #13 Georgia L 10-19 2012 (0-5) 10-19 2012 (0-5) 10-19 2012 (0-5) 10-19 2013 (0-5) 14-32 #20 Mississippi State L 14-32 #20 Mississippi State L 14-27 #13 Georgia L 24-29 2013 (0-5) 12 24-29 2013 (0-5) 12 24-29 2013 (0-5) 12 24-29 2013 (0-5) 12 24-29 2013 (0-5) 13-27 14 #10 South Carolina L 7-24 at #13 South Carolina L 7-24 #1 Alabama L 7-48 #9 Missouri L 17-48		1	14-48
#10 South Carolina at #21 Mississippi State W 31-28 at #21 Mississippi State #15 Florida at #1 LSU L 17-24 #15 Florida at #1 LSU L 7-35 at #18 South Carolina L at #13 Georgia L 10-48 at #13 Georgia L 2012 (0-5) L 14-32 at #14 Florida L at #14 Florida L 0-38 #6 South Carolina L 17-38 #20 Mississippi State #20 Mississippi State L 14-27 #13 Georgia L 24-29 2013 (0-5) L 13-27 #20 at Florida L 7-24 at #13 South Carolina #7 Louisville L 13-27 #20 at Florida L 7-24 at #13 South Carolina #9 Missouri L 17-48 2014 (0-3) L 17-48 #17 Georgia L 31-63 at #24 Louisville L #17 Georgia L 31-63 at #24 Louisville L			
at #21 Mississippi State L 17-24 2011 (0-4) #15 Florida L 10-48 at #1 LSU L 7-35 at #18 South Carolina L 3-54 at #13 Georgia L 10-19 2012 (0-5) 10-19 2012 (0-5) 114-32 at #14 Florida L 0-38 #6 South Carolina L 17-38 #20 Mississippi State L 14-27 #13 Georgia L 24-29 2013 (0-5) 12 24-29 2013 (0-5) 12 12-24 #7 Louisville L 13-27 #20 at Florida L 7-24 at #13 South Carolina L 28-35 #1 Alabama L 7-48 #9 Missouri L 17-48 2014 (0-3) 11 14-32 #17 Georgia L 31-63 at #24 Louisville L 40-44 2015 (1-0) 14-04			
2011 (0-4) #15 Florida L 10-48 at #1 LSU L 7-35 at #18 South Carolina L 3-54 at #13 Georgia L 10-19 2012 (0-5)			
#15 Florida L 10-48 at #1 LSU L 7-35 at #18 South Carolina L 3-54 at #13 Georgia L 10-19 2012 (0-5) 10-19 at #25 Louisville L 14-32 at #14 Florida L 0-38 #6 South Carolina L 17-38 #20 Mississippi State L 14-27 #13 Georgia L 24-29 2013 (0-5) 13-27 #7 Louisville L 13-27 #20 at Florida L 7-24 at #13 South Carolina L 28-35 #1 Alabama L 7-48 #9 Missouri L 17-48 2014 (0-3) 117-48 2044 (0-3) #1 Mississippi State L 31-63 at #24 Louisville L 40-44 2015 (1-0) L 40-44	at #21 Mississippi State	L	17-24
#15 Florida L 10-48 at #1 LSU L 7-35 at #18 South Carolina L 3-54 at #13 Georgia L 10-19 2012 (0-5) 10-19 at #25 Louisville L 14-32 at #14 Florida L 0-38 #6 South Carolina L 17-38 #20 Mississippi State L 14-27 #13 Georgia L 24-29 2013 (0-5) 13-27 #7 Louisville L 13-27 #20 at Florida L 7-24 at #13 South Carolina L 28-35 #1 Alabama L 7-48 #9 Missouri L 17-48 2014 (0-3) 117-48 2044 (0-3) #1 Mississippi State L 31-63 at #24 Louisville L 40-44 2015 (1-0) L 40-44	2011 (0-4)		
at #1 LSU L 7-35 at #18 South Carolina L 3-54 at #13 Georgia L 10-19 2012 (0-5) at #25 Louisville L 14-32 at #14 Florida L 0-38 #6 South Carolina L 17-38 #20 Mississippi State L 14-27 #13 Georgia L 24-29 2013 (0-5) #7 Louisville L 13-27 #20 at Florida L 7-24 at #13 South Carolina L 28-35 #1 Alabama L 7-48 #9 Missouri L 17-48 2014 (0-3) #1 Mississippi State L 31-45 #17 Georgia L 31-63 at #24 Louisville L 40-44 2015 (1-0)		L	10-48
at #18 South Carolina L 3-54 at #13 Georgia L 10-19 2012 (0-5) at #25 Louisville L 14-32 at #14 Florida L 0-38 #6 South Carolina L 17-38 #20 Mississippi State L 14-27 #13 Georgia L 24-29 2013 (0-5) #7 Louisville L 13-27 #20 at Florida L 7-24 at #13 South Carolina L 28-35 #1 Alabama L 7-48 #9 Missouri L 17-48 2014 (0-3) #1 Mississippi State L 31-45 #17 Georgia L 31-63 at #24 Louisville L 40-44 2015 (1-0)	at #1 ISU	1	
at #13 Georgia L 10-19 2012 (0-5) at #25 Louisville L 14-32 at #14 Florida L 0-38 #6 South Carolina L 17-38 #20 Mississippi State L 14-27 #13 Georgia L 24-29 2013 (0-5)		-	
2012 (0-5) at #25 Louisville L 14-32 at #14 Florida L 0-38 #6 South Carolina L 17-38 #20 Mississippi State L 14-27 #13 Georgia L 24-29 2013 (0-5) #7 #7 Louisville L 13-27 #20 at Florida L 7-24 at #13 South Carolina L 28-35 #1 Alabama L 7-48 #9 Missouri L 17-48 2014 (0-3) #1 117-63 #17 Georgia L 31-63 at #24 Louisville L 40-44 2015 (1-0) L 14-54			
at #25 Louisville L 14-32 at #14 Florida L 0-38 #6 South Carolina L 17-38 #20 Mississippi State L 14-27 #13 Georgia L 24-29 2013 (0-5)	at #15 Georgia	L	10-19
at #14 Florida L 0-38 #6 South Carolina L 17-38 #20 Mississippi State L 14-27 #13 Georgia L 24-29 2013 (0-5)	2012 (0-5)		
at #14 Florida L 0-38 #6 South Carolina L 17-38 #20 Mississippi State L 14-27 #13 Georgia L 24-29 2013 (0-5) #7 Louisville L 13-27 #20 at Florida L 7-24 at #13 South Carolina L 28-35 #1 Alabama L 7-48 #9 Missouri L 17-48 2014 (0-3) #1 Mississippi State L 31-45 #17 Georgia L 31-63 at #24 Louisville L 40-44 2015 (1-0)	at #25 Louisville	L	14-32
#6 South Carolina L 17-38 #20 Mississippi State L 14-27 #13 Georgia L 24-29 2013 (0-5)		I	
#20 Mississippi State L 14-27 #13 Georgia L 24-29 2013 (0-5)			
#13 Georgia L 24-29 2013 (0-5) #7 Louisville L 13-27 #7 Louisville L 7-24 at #13 South Carolina L 28-35 #1 Alabama L 7-48 #9 Missouri L 17-48 2014 (0-3) #1 Mississippi State L 31-45 #17 Georgia L 31-63 at #24 Louisville L 40-44 2015 (1-0)			
2013 (0-5) #7 Louisville L 13-27 #20 at Florida L 7-24 at #13 South Carolina L 28-35 #1 Alabama L 7-48 #9 Missouri L 17-48 2014 (0-3)			
#7 Louisville L 13-27 #20 at Florida L 7-24 at #13 South Carolina L 28-35 #1 Alabama L 7-48 #9 Missouri L 17-48 2014 (0-3) 1 17-48 #1 Mississispipi State L 31-45 #17 Georgia L 31-63 at #24 Louisville L 40-44 2015 (1-0) 1	#13 Georgia	L	24-29
#7 Louisville L 13-27 #20 at Florida L 7-24 at #13 South Carolina L 28-35 #1 Alabama L 7-48 #9 Missouri L 17-48 2014 (0-3) 1 17-48 #1 Mississispipi State L 31-45 #17 Georgia L 31-63 at #24 Louisville L 40-44 2015 (1-0) 1	2013 (0-5)		
#20 at Florida L 7-24 at #13 South Carolina L 28-35 #1 Alabama L 7-48 #9 Missouri L 17-48 2014 (0-3) 17 #1 Mississispipi State L 31-45 #17 Georgia L 31-63 at #24 Louisville L 40-44 2015 (1-0)		I	13-27
at #13 South Carolina L 28-35 #1 Alabama L 7-48 #9 Missouri L 17-48 2014 (0-3) #1 Mississippi State L 31-45 #17 Georgia L 31-63 at #24 Louisville L 40-44 2015 (1-0)			
#1 Alabama L 7-48 #9 Missouri L 17-48 2014 (0-3)			
#9 Missouri L 17-48 2014 (0-3)			
2014 (0-3) #1 Mississispipi State L 31-45 #17 Georgia L 31-63 at #24 Louisville L 40-44 2015 (1-0) L L			
#1 Mississispipi State L 31-45 #17 Georgia L 31-63 at #24 Louisville L 40-44 2015 (1-0) L L	#9 Missouri	L	17-48
#1 Mississippi State L 31-45 #17 Georgia L 31-63 at #24 Louisville L 40-44 2015 (1-0) L 2015 (1-0)	2014 (0-3)		
#17 Georgia L 31-63 at #24 Louisville L 40-44 2015 (1-0)		1	31-45
at #24 Louisville L 40-44 2015 (1-0)			
2015 (1-0)		-	
		-	-++ -++
#25 Missouri W 21-13			
	#25 Missouri	W	21-13

	cky vs. d Teams			
Opponent		w	L	т
A	Alabama	1	17	1
-	Arkansas	1	1	0
B	Auburn	1	14	1
	Clemson	0	2	0
	Florida	3	31	0
G	Georgia	3	2	0
G	Georgia Tech	1	4	0
Ψ	Indiana	0	1	0
-	Kansas	0	1	0
2	Kansas State	1	0	0
LSU	LSU	4	24	1
\	Louisville	2	4	0
M	Maryland	0	3	1
U	Miami, Fla.	1	0	0
STATER	Mississippi State	1	6	0
	Missouri	1	1	0
Ø	North Carolina	1	0	0
Ð	Oklahoma	1	1	0
Ob Miss	Ole Miss	4	9	0
Ð	Oregon State	1	0	0
٢	Penn State	2	3	0
R	Rice	1	0	0
CLARA CLARA	Santa Clara	0	1	0
æ	South Carolina	1	6	0
1	SMU	0	1	0
TCU	TCU	1	0	0
T	Tennessee	3	34	1
T	Tulane	1	0	0
*	Vanderbilt	1	0	0
V	Villanova	1	0	0
¥	West Virginia	1	1	0
91	Wisconsin	1	0	0



UK PLAYERS IN THE NFL/AFL DRAFT

1937

Bert Johnson, 5th, Dodgers Gene Myers, 8th, Giants Stan Nevers, 10th, Steelers

1939

Sherm Hinkebein, 8th, Cards

1940

Bill McCubbin, 12th, Bears Luke Lindon, 20th, Rams

1941

Jim Hardin, 11th, Bears John Eibner, 15th, Steelers Charlie Ishmael, 18th, Lions Joe Bailey 21st, Packers

1942

Noah Mullins, 10th, Bears

1943

Clyde Johnson, 5th, Rams Clark Wood, 13th, Bears

1944

Charley Walker, 13th, Redskins Charley Kuhn, 26th, Rams Bill Portwood, 26th, Yankees

1945

Gene Meeks, 9th, Cardinals Jim Little, 16th, Giants Bill Griffin, 20th, Rams

1946

Jess Tunstill, 26th, Bears

1947

Ermal Allen, 3rd, Cardinals Phil Cutchin, 27th, Eagles

1948

Jay Rhodemyre, 7th, Packers

1949

Wallace Jones, 7th, Bears Dick Hensley, 11th, Giants George Blanda, 12th, Bears

1950

Harry Ulinski, 4th, Redskins Don Phelps, 5th, Browns Lloyd McDermott, 6th, Eagles Ralph Genito, 18th, 49ers Jim Howe, 20th, Packers Lee Truman, 25th, Cardinals Ben Zaranka, 29th, Packers

1951

Bob Gain, 1st, Packers Walt Yowarsky, 3rd, Redskins Al Bruno, 3rd, Eagles Bob Pope, 11th, Eagles Bill Leskovar, 14th, Cardinals Clay Webb, 15th, Steelers Bill Wanamaker, 15th, Yankees Dom Fucci, 18th, Redskins Dick Martin, 28th, Cardinals

1952

Babe Parilli, 1st, Packers Jim Mackenzie, 6th, Giants Ed Hamilton, 13th, Eagles John Griggs, 17th, Rams Frank Fuller, 26th, Rams Doug Moseley, 28th, Yankees

1953

Bob Fry, 3rd, Rams Gene Donaldson, 3rd, Browns Ralph Charney, 11th, Bears Ray Correll, 23rd, Steelers Ralph Paolone, 29th, Eagles

1954

Steve Meilinger, 1st, Redskins Thomas Adkins, 17th, Colts

1956

Dick Moloney, 11th, Giants Dick Shatto, 15th, Rams Jack Butler, 17th, Rams Howard Schnellenberger, 21st, Redskins Bill Wheeler, 25th, Cardinals Bradley Mills, 25th, Colts

1957

J. T. Frankenberger, 6th, Redskins Dave Kuhn, 17th, 49ers

1958

Lou Michaels, 1st, Rams Henry Herzog, 29th, Lions

1959

Jim Bowie, 22nd, Eagles

1960

Glenn Shaw, 11th, Bears

1961

Calvin Bird, 6th, Chargers Calvin Bird, 17th, Browns Charles Sturgeon, 10th, Broncos Tom Rodgers, 12th, Lions

1962

Irv Goode, 1st, Cardinals Irv Goode, 4th, Chiefs Bob Butler, 9th, Eagles Junior Hawthorne, 18th, Vikings Dave Gash, 25th, Bills

1963

Tom Hutchinson, 1st, Browns Tom Hutchinson, 2nd, Bills

1964

Herschel Turner, 2nd, Cardinals

1966 Sam Ball, 1st, Colts



Randall Cobb was selected by the Green Bay Packers in the second round of the 2011 National Football League Draft. He was named to the 2011 NFL All-Rookie Team.

Sam Ball, 2nd, Jets Rick Norton, 2nd, Browns Rick Norton, 1st, Dolphins Rodger Bird, 1st, Raiders Rick Kestner, 18th, Dolphins Rick Kestner, 3rd, Colts Doug Davis, 5th, Vikings

1967

Bob Windsor, 2nd, 49ers Larry Seiple, 7th, Dolphins Pat Riley, 11th, Cowboys

1968

Dwight Little, 11th, Lions

1969

Dicky Lyons, 4th, Falcons Jeff Van Note, 11th, Falcons

1970

Dick Palmer, 10th, Colts Dick Beard, 17th, Jets

1971

Dave Hardt, 6th, Patriots Dave Roller, 13th, Giants Ray Makin, 15th, Steelers Dave Purcell, 16th, 49ers

1972

Joe Federspiel, 4th, Saints Bill Bushong, 7th, Packers

1973

Ken King, 9th, Cardinals Dan Neal, 11th, Colts

1974

Frank LeMaster, 4th, Eagles Cecil Bowens, 14th, Patriots Darryl Bishop, 16th, Bengals Dave Margavage, 16th, Colts

1975

Elmore Stephens, 2nd, Chiefs Rick Nuzum, 5th, Rams Tom Ehlers, 13th, Eagles

1976

Sonny Collins, 2nd, Falcons Wally Pesuit, 5th, Cowboys Steve Campassi, 16th, Eagles

1977

Warren Bryant, 1st, Falcons Randy Burke, 1st, Colts

1978

Art Still, 1st, Chiefs Derrick Ramsey, 5th, Raiders Mike Martin, 9th, Bears Will Grant, 10th, Bills Dallas Owens, 10th, Colts Gerald Blanton, 11th, Bills

1979

James Ramey, 3rd, Browns Jim Kovach, 4th, Saints Kelly Kirchbaum, 5th, Jets Rod Stewart, 6th, Bills (supplemental) Bob Winkel, 7th, Vikings Robert Hawkins, 8th, Raiders Dan Fowler, 10th, Giants David Stephens, 12th, Vikings

1980

Larry Carter, 3rd, Broncos Lester Boyd, 6th, Saints Tom Kearns, 7th, Patriots

1981

Tim Gooch, 9th, Colts

1982 Jim Campbell, 11th, Oilers

1984

John Grimsley, 6th, Oilers

1985

H.

George Adams, 1st, Giants Cam Jacobs, 5th, Steelers Oliver White, 10th, Steelers

KENTUCKY

163



1997

1998

1999

2000

2001

2002

2003

Van Hiles, 5th, Bears

Chris Ward, 7th, Ravens

Kio Sanford, 7th, Chargers

Tim Couch, 1st, Browns

Craig Yeast, 4th, Bengals

Eric Kelly, 3rd, Vikings

James Whalen, 5th, Buccaneers

Marlon McCree, 7th, Jaguars

Quentin McCord, 7th, Falcons

Dennis Johnson, 3rd, Cardinals

Dewayne Robertson, 1st, Jets

Artose Pinner, 4th, Lions

Quarterback Tim Couch was the overall first pick of the 1999 NFL Draft.

Jeff Smith, 11th, Chargers

1986 Maurice Douglass, 8th, Bears

Jon Dumbauld, 10th, Saints

1987

Tony Mayes, 5th, Buccaneers Marc Logan, 5th, Bengals Bill Ransdell, 12th, Jets

1988

Dermontti Dawson, 2nd, Steelers Jerry Reese, 5th, Steelers Mark Higgs, 8th, Cowboys Greg Kunkel, 12th, Raiders

1989

David Johnson, 7th, Steelers Ivy Joe Hunter, 7th, Colts Chris Chenault, 8th, Bengals Charlie Darrington, 9th, Redskins

1990

Oliver Barnett, 3rd, Falcons Donnie Gardner, 7th, Buccaneers Andy Murray, 7th, Oilers

1991

Al Baker, 10th, Jets Jeff Brady, 12th, Steelers

1993

Dean Wells, 4th, Seahawks Todd Perry, 4th, Bears Chuck Bradley, 6th, Oilers Doug Pelfrey, 8th, Bengals

1994

Terry Samuels, 6th, Cardinals Zane Beehn, 7th, Chargers Marty Moore, 7th, Patriots

1995

Melvin Johnson, 2nd, Buccaneers

KENTUCKY

1996

164

Moe Williams, 3rd, Vikings Reggie Rusk, 7th, Buccaneers

NFL First-Round Draft Choices

Kentucky has had 16 players selected in the first round of the National Football League draft. In 1966, the Wildcats had a school-record three players selected in the first round. In 1999, Tim Couch was the first player selected.

Year	Player, Pos.	Selection	NFL Team
1951	Bob Gain, T	5	Green Bay
1952	Babe Parilli, QB	4	Green Bay
1954	Steve Meilinger, E	8	Washington
1958	Lou Michaels, T	4	Los Angeles
1962	Irv Goode, C	12	St. Louis
1963	Tom Hutchinson, E	9	Cleveland
1966	Sam Ball, T	15	Baltimore
1966	Rick Norton, QB	2	Miami
1966	Rodger Bird, DB	NA	Oakland
1977	Warren Bryant, OT	6	Atlanta
1977	Randy Burke, WR	26	Baltimore
1978	Art Still, DT	2	Kansas City
1985	George Adams, TB	19	N.Y. Giants
1999	Tim Couch, QB	1	Cleveland
2003	Dewayne Robertson, DT	4	N.Y. Jets
2015	Alvin "Bud" Dupree, LB/DE	22	Pittsburgh

2004

Derek Abney, 7th, Ravens

2005

Sweet Pea Burns, 3rd, Colts

2008

Jacob Tamme, 4th, Colts Keenan Burton, 4th, Rams Andre' Woodson, 6th, Giants Steve Johnson, 7th, Bills

2009

Jeremy Jarmon, 3rd, Redskins (supplemental) Myron Pryor, 6th, Patriots

2010

Corey Peters, 3rd, Falcons Trevard Lindley, 4th, Eagles John Conner, 5th, Jets

2011

Randall Cobb, 2nd, Packers

2012

Winston Guy, 6th, Seahawks Danny Trevathan, 6th, Broncos

2013

Larry Warford, 3rd, Lions

2014

Avery Williamson, 5th, Titans

2015

Bud Dupree, 1st, Steelers Za'Darius Smith, 4th, Ravens

2016

Josh Forrest, 6th, Rams



UK linebacker/defensive end Bud Dupree was chosen by the Pittsburgh Steelers with the 22nd overall pick in the 2015 NFL Draft. Dupree was the 11th player Mark Stoops has coached that has been a first-round pick.





UK PLAYERS IN THE PROS

George Adams, RB New York Giants 1985-89 New England Patriots 1990-91

Ermal Allen, QB Cleveland Browns 1947

Sam Ball, T Baltimore Colts 1966-70

Oliver Barnett, DT Atlanta Falcons 1990-92 Buffalo Bills 1993-94 San Francisco 49ers 1995

Arliss Beach, RB Green Bay Packers 2006

Rodger Bird, DB Oakland Raiders 1966-68

George Blanda, QB-PK Chicago Bears 1949-58 Baltimore Colts 1950 Houston Oilers 1960-66 Oakland Raiders 1967-75

Jerry Blanton, LB Kansas City Chiefs 1979-85

Shane Boyd, QB Arizona Cardinals 2006 Houston Texans 2007

Chuck Bradley, OT Cincinnati Bengals 1993

Jeff Brady, LB Pittsburgh Steelers 1991 Green Bay Packers 1992 Los Angeles Rams 1993 San Diego Chargers 1993 Tampa Bay Buccaneers 1994 Minnesota Vikings 1995-97 Carolina Panthers 1998 Indianapolis Colts 1999

Warren Bryant, OT Atlanta Falcons 1977-84 Los Angeles Raiders 1984

Cornell Burbage, WR Dallas Cowboys 1987-89

Randy Burke, WR Baltimore Colts 1978-81

Vincent Burns, DT Indianapolis Colts 2005

Keenan Burton, WR St. Louis Rams 2008-09

Bob Butler, G Philadelphia Eagles 1962 New York Jets 1963 Randall Cobb, WR Green Bay Packers 2011-15

Sonny Collins, RB Atlanta Falcons 1976

John Conner, RB New York Jets 2010-12, 14 Cincinnati Bengals 2012 New York Giants 2013

Tim Couch, QB Cleveland Browns 1999-2003

Bob Davis, B Cleveland Rams 1938 Philadelphia Eagles 1942 Boston Yanks 1944-46

Doug Davis, T Minnesota Vikings 1966-72

Dermontti Dawson, C Pittsburgh Steelers 1988-2000

Chris Demoree, DE San Diego Chargers 2002 Carolina Panthers 2003

Gene Donaldson, G Cleveland Browns 1953

Thom Dornbrook, OG-C Pittsburgh Steelers 1979 Miami Dolphins 1980

Bob Dougherty, LB Los Angeles Rams 1957 Pittsburgh Steelers 1958 Oakland Raiders 1960-63

Maurice Douglass, DB Chicago Bears 1986-94 New York Giants 1995-96

Jon Dumbauld, DE New Orleans Saints 1986, 88 Philadelphia Eagles 1987-88

Bud Dupree, LB Pittsburgh Steelers 2015

Tom Ehlers, LB Philadelphia Eagles 1975-77 Buffalo Bills 1978

John Eibner, T Philadelphia Eagles 1941-42, 46

Joe Federspiel, LB New Orleans Saints 1972-80 Baltimore Colts 1981

Don Fielder, DE Tampa Bay Buccaneers 1985 Dan Fowler, OG New York Giants 1979

Bob Fry, T Los Angeles Rams 1953-59 Dallas Cowboys 1960-64

Dom Fucci, B Detroit Lions 1955 Frank Fuller, DT LA Rams 1953, 55, 57-58 Chicago Cardinals 1959 St. Louis Cardinals 1960-62 Philadelphia Eagles 1963

Bob Gain, T Cleveland Browns 1952, 1954-64

Carwell Gardner, DE Buffalo Bills 1990-95

Donnie Gardner, DT Miami Dolphins 1991

Willie Gary, DB St. Louis Rams 2001

Irv Goode, C St. Louis Cardinals 1962-71 Miami Dolphins 1973-74

Will Grant, C Buffalo Bills 1978-85, 87 Seattle Seahawks 1986

Otis Grigsby, DE Miami Dolphins 2003 Carolina Panthers 2006-07 Minnesota Vikings 2007-08

John Grimsley, LB Houston Oilers 1984-90 Miami Dolphins 1991-93

Winston Guy, S Seattle Seahawks 2012 Jacksonville Jaguars 2013-14 Indianapolis Colts 2015

Russell Hairston, WR Pittsburgh Steelers 1987

Steven Hall, CB Indianapolis Colts 1996 Minnesota Vikings 1996

Dick Hensley, E New York Giants 1949 Pittsburgh Steelers 1952 Chicago Bears 1953

Mark Higgs, RB Dallas Cowboys 1988 Philadelphia Eagles 1989 Miami Dolphins 1990-93 Arizona Cardinals 1994-95 Van Hiles, DB Chicago Bears 1997

Glenn Holt, WR Cincinnati Bengals 2006-08

Indianapolis Colts 1989-90 New England Patriots 1991

Tom Hutchinson, WR Cleveland Browns 1963-65 Atlanta Falcons 1966

Cam Jacobs, LB Tampa Bay Buccaneers 1987

Jeremy Jarmon, DE Washington Redskins 2009-10

Bert Johnson, B Brooklyn Dodgers 1937 Chicago Bears 1938-39 Chicago Cardinals 1939-41 Philadelphia Eagles 1942

Clyde Johnson, T Los Angeles Rams 1946-47

David Johnson, CB Pittsburgh Steelers 1989-93 Atlanta Falcons 1994-96

Dennis Johnson, DE Arizona Cardinals 2002-03 San Francisco 49ers 2004

Melvin Johnson, FS Tampa Bay Buccaneers 1995-97 Kansas City Chiefs 1998 **Micah Johnson, LB** Miami Dolphins 2010

Steve Johnson, WR Buffalo Bills 2008-13 San Francisco 49ers 2014 San Diego Chargers 2015

Eric Kelly, CB Minnesota Vikings 2001-03

Shipwreck Kelly, RB New York Giants 1932 Brooklyn Dodgers 1933-34, 37

Ralph Kercheval RB-K Brooklyn Dodgers 1934-40

Don King, T Cleveland Browns 1954 Green Bay Packers 1956 Philadelphia Eagles 1956 Denver Broncos 1960

Kelly Kirchbaum, LB Kansas City Chiefs 1980 Philadelphia Eagles 1987

Doug Kotar, RB New York Giants 1974-81

Jim Kovach, LB New Orleans Saints 1979-85 San Francisco 49ers 1985

Frank LeMaster, LB Philadelphia Eagles 1974-82

Trevard Lindley, CB Philadelphia Eagles 2010



Jacob Tamme has been one of the NFL's top pass-catching tight ends.

KENTUCKY

165

Ţ





Former UK linebacker Wesley Woodyard was an undrafted free agent who is in his ninth season in the NFL, including third with the Tennessee Titans.

Luke Lindon, T Detroit Lions 1944-45

Jim Little, T New York Giants 1945

Marc Logan, RB Cincinnati Bengals 1987-88 Miami Dolphins 1989-91 San Francisco 49ers 1992-94 Washington Redskins 1995-97

Jared Lorenzen, QB New York Giants 2005-07

Ricky Lumpkin, DT Arizona Cardinals 2012 Oakland Raiders 2013-14

Dicky Lyons, S New Orleans Saints 1970

Rick Massie, WR Denver Broncos 1987-88

Tim Masthay, P Green Bay Packers 2010-15

Chris Matthews, WR Seattle Seahawks 2014-15

Tony Mayes, DB St. Louis Cardinals 1987

Bubba McCollum, DT Houston Oilers 1974

Quentin McCord, WR Atlanta Falcons 2001-03

Marlon McCree, DB

166

Jacksonville Jaguars 2001-03 Houston Texans 2003-04 Carolina Panthers 2005 San Diego Chargers 2006-07 Denver Broncos 2008

KENTUCKY

Lloyd McDermott, T Detroit Lions 1950 Chicago Cardinals 1950-51

John McVeigh, DL Seattle Seahawks 1987

Steve Meilinger, E Washington Redskins 1956-57 Green Bay Packers 1958-60 Pittsburgh Steelers 1961

Lou Michaels, DE-K Los Angeles Rams 1958-60 Pittsburgh Steelers 1961-63 Baltimore Colts 1964-69 Green Bay Packers 1971

Darrian Miller, OL Cleveland Browns 2015

Marty Moore, LB NE Patriots 1994-99, 2001 Cleveland Browns 2000

Noah Mullins, B Chicago Bears 1946-48 New York Giants 1949

Dan Neal, C Baltimore Colts 1973-74 Chicago Bears 1975-83

Rick Norton, QB Miami Dolphins 1966-69 Green Bay Packers 1970

Rick Nuzum, C Los Angeles Rams 1977 Green Bay Packers 1978

Glenn Pakulak, P New Orleans Saints 2008 Washington Redskins 2009

Dick Palmer, LB Miami Dolphins 1970 Buffalo Bills 1972

Ŧ

New Orleans Saints 1972-73 Atlanta Falcons 1974

Babe Parilli, QB

GB Packers 1952-53, 57-58 Cleveland Browns 1956 Oakland Raiders 1960 Boston Patriots 1961-67 New York Jets 1968-69

Doug Pelfrey, PK Cincinnati Bengals 1993-99

Todd Perry, OG Chicago Bears 1993-2000 Miami Dolphins 2001-03

Wally Pesuit, OT-C Atlanta Falcons 1976 Miami Dolphins 1977-78 Detroit Lions 1979-80

Corey Peters, DT Atlanta Falcons 2010-14 Arizona Cardinals 2015

Don Phelps, B Cleveland Browns 1950-52

Joker Phillips, WR Washington Redskins 1985, 87

Artose Pinner, RB Detroit Lions 2003-05 Minnesota Vikings 2006 Atlanta Falcons 2007

Myron Pryor, DT New England Patriots 2009-11

Brad Pyatt, WR Indianapolis Colts 2003-04

James Ramey, DE St. Louis Cardinals 1979 Tampa Bay Buccaneers 1987

Derrick Ramsey, TE Oakland Raiders 1978-81 Los Angeles Raiders 1982-83 New England Patriots 1983-85 Detroit Lions 1987

Bill Ransdell, QB Indianapolis Colts 1988

Jerry Reese, DE Pittsburgh Steelers 1988

Jay Rhodemyre, C GB Packers 1948-49, 51-52

Dick Richards, WB Brooklyn Dodgers 1933

Tom Richey, OG Cincinnati Bengals 1987 Dewayne Robertson, DT New York Jets 2003-07 Denver Broncos 2008

Jimmy Robinson, WR New Orleans Saints 2001

Dave Roller, DT New York Giants 1971 Green Bay Packers 1975-78 Minnesota Vikings 1979-80

Reggie Rusk, FS Tampa Bay Buccaneers 1996-97 Seattle Seahawks 1997 San Diego Chargers 1999-2000

Terry Samuels, TE Arizona Cardinals 1994-95

Larry Seiple, P Miami Dolphins 1967-77

Washington Serini, G Chicago Bears 1948-51 Green Bay Packers 1952

John Shannon, DE Chicago Bears 1988-89

Glenn Shaw, RB Chicago Bears 1960 Minnesota Vikings 1961 Los Angeles Rams 1962 Oakland Raiders 1963-64

Alfonso Smith, RB Arizona Cardinals 2010-13 San Francisco 49ers 2014

Larry Smith, LB Houston Oilers 1987

Omar Smith, C New York Giants 2002-03

Za'Darius Smith, OLB Baltimore Ravens 2015

Art Still, DE Kansas City Chiefs 1978-87 Buffalo Bills 1988-89

Bob Talamini, G Houston Oilers 1960-67 New York Jets 1968

Jacob Tamme, TE Indianapolis Colts 2008-11 Denver Broncos 2012-14 Atlanta Falcons 2015

Danny Trevathan, LB Denver Broncos 2012-15

Herschel Turner, G St. Louis Cardinals 1964-65 Harry Ulinski, C Washington Redskins 1950-51, 53-56

Jeff Van Note, C Atlanta Falcons 1969-86

Chris Ward, DE Baltimore Ravens 1997

Larry Warford, OG Detroit Lions 2013-15

Dean Wells, LB Seattle Seahawks 1993-98 Carolina Panthers 1999-2001

James Whalen, TE Dallas Cowboys 2000-03

Mark Wheeler, TE Detroit Lions 1987

Garry Williams, OT Carolina Panthers 2009-14

Moe Williams, RB Minnesota Vikings 1996-2000, 02-05 Baltimore Ravens 2001

Avery Williamson, LB Tennessee Titans 2014-15

Ken Willis, K Dallas Cowboys 1990-91 Tampa Bay Buccaneers 1992 New York Giants 1992

Earl Wilson, DE San Diego Chargers 1985-87

Bob Windsor, TE San Francisco 49ers 1967-71 New England Patriots 1972-75

Bob Winkel, DT New York Jets 1979-80

Cal Withrow, C San Diego Chargers 1970 Green Bay Packers 1971-73 St. Louis Cardinals 1974

Wesley Woodyard, LB Denver Broncos 2008-13 Tennessee Titans 2014-15

Ralph Wright Brooklyn Dodgers 1933

Craig Yeast, WR Cincinnati Bengals 1999-2000 New York Jets 2001

Walt Yowarsky, E Washington Redskins 1951-54 Detroit Lions 1955 New York Giants 1955-57 San Francisco 49ers 1958



UK PLAYERS IN THE SUPER BOWL

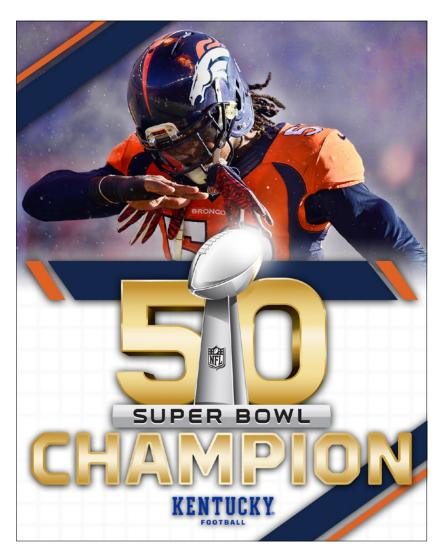
Super Bowl Wildcats

Here is the list of players, the teams for which they played, and the Super Bowls in which the teams played **(Super Bowl Winners in Bold)**:

Player George Adams	Team(s) New York Giants	Super Bowl(s) 1987
Sam Ball	Baltimore	1969, 1971
Oliver Barnett	Buffalo	1994
Rodger Bird	Oakland	1968
George Blanda	Oakland	1968
Alfonzo Browning	San Francisco	1995
Doug Davis	Minnesota	1970
Dermontti Dawson	Pittsburgh	1996
Chris Demaree	Carolina	2004
Thom Dornbrook	Pittsburgh	1980
Carwell Gardner	Buffalo	1991, 1992, 1993, 1994
Willie Gary	St. Louis	2002
Irv Goode	Miami	1974
Frank LeMaster	Philadelphia	1981
Marc Logan	Cincinnati San Francisco	1989 1995
Jared Lorenzen	New York Giants	2008
Rick Massie	Denver	1988
Tim Masthay	Green Bay	2011
Chris Matthews	Seattle	2015
Lou Michaels	Baltimore	1969
Marty Moore	New England	1997, 2002
Babe Parilli	New York Jets	1969
Joker Phillips	Washington	1988
Myron Pryor	New England	2012
Derrick Ramsey	Oakland New England	1981 1986
Larry Seiple	Miami	1972, 1973, 1974
Bob Talamini	New York Jets	1969
Jacob Tamme	Indianapolis Denver	2010 2014
Danny Trevathan	Denver	2014, 2016
Wesley Woodyard	Denver	2014

30 WILDCATS have played for teams that advanced to the Super Bowl a total of **41 TIMES**.

Carwell Gardner leads the list with four Super Bowl appearances with Buffalo and Larry Seiple played in three Super Bowls with Miami.



Former UK linebacker Danny Trevathan and his Denver Broncos won Super Bowl 50 vs. the New England Patriots, 24-10. Trevathan totaled a team-high eight tackles and tied a Super Bowl single-game record with two fumble recoveries.


H.

KENTUCKY






Tim Masthay - Green Bay Packers 2011



Derrick Ramsey - Oakland Raiders 1981, New England Patriots 1986




Jared Lorenzen - New York Giants 2008



Lou Michaels - Baltimore Colts 1969




Dermontti Dawson - Pittsburgh Steelers 1996



Sam Ball - Baltimore Colts 1969 and 1971



Willie Gary - St. Louis Rams 2001



George Adams - New York Giants 1987







INDIVIDUAL RECORDS

UK Individual Old-Time Records (1891 - 1945)

Rushing

Most Yards Rushing, Career

- 2083 Bob Davis, 1935-37
- Most Yards Rushing, Game Shipwreck Kelly vs. Maryville, 1930 280
- Bob Davis vs. Wash.& Lee. 1937 267
- Bob Davis vs. Maryville, 1936 246
- Most Touchdowns Rushing, Game
- Jim Park vs. Earlham, 1914

Passing

- Most Pass Attempts, Game Jim Park vs. Earlham, 1914 27 Most Pass Completions, Game Jim Park vs. Earlham, 1914 19 Most Touchdown Passes Thrown, Game
- 5 Jim Park vs. Earlham, 1914

Scoring

- Most Points Scored, Career Bob Davis, 1935-37 180 Most Points Scored, Season Carey Spicer, 1930 75 Most Points Scored, Game 43 Cecil Tuttle vs. Maryville, 1914 (six TDs, seven extra points) Most Touchdowns, Career Bob Davis 1935-37 30 Most Touchdowns, Season Bob Davis, 1936 11 11 Bob Davis, 1937
- Carev Spicer, 1930
- 11
- Most Touchdowns, Game Cecil Tuttle vs. Maryville, 1914 6

Punting

- Most Punts, Career Ralph Kercheval, 1931-33 234 Most Punts, Season Ralph Kercheval, 1933 101 Most Punts, Game Bert Johnson vs. Wash. & Lee, 1934 30 Most Punting Yards, Career 9749 Ralph Kercheval, 1931-33 Most Punting Yards, Season 4394 Ralph Kercheval, 1933 Most Punting Yards, Game 1155 Bert Johnson vs. Wash.& Lee, 1934 Best Punting Average, Career
- Ralph Kercheval (234/9749), 1931-33 44.8

Long Plays

- Rushing 83 Bob Davis vs. Marvville, 1936 Bob Davis vs. Wash. & Lee, 1937 80 80 Noah Mullins vs. S'western, 1941 77 Jim Parrott vs. Tennessee, 1944 Bob Davis vs. Georgia Tech, 1935 75 75 Bob Davis vs. Xavier, 1936 Noah Mullins vs. Xavier, 1939 75

Passing

84 Bert Johnson/Bob Davis vs. Xavier,1936 80 Ermal Allen/Junior Jones vs. Georgia, 1939

Kickoff Returns

- Noah Mullins vs. Wash. & Lee, 1940 95 90 Noah Mullins vs. Geo. Wash., 1940
- Punts

170

- Ralph Kercheval vs. Ga. Tech, 1933 78
- Interception Returns
- Bob Davis vs. Wash. & Lee, 1937 100 100 Charles Hughes vs. Alabama, 1924

KENTUCKY.

TOTAL OFFENSE

6.02

5 74

5.73

26

26

25

25

25

Most T

17

13

13

13

13

Most

4

4

4

4

3

t88

88

t88

13

11

10

8

7

6 6

6

6

5

6

4

4

Conse

Conse

lvv Joe Hunter (103/621), 1986

Ralph Paolone (108/620), 1953

Tom Fillion (117/671), 1951

Rushing Touchdowns Most Touchdowns Rushing, Career

Moe Williams, 1993-95

Sonny Collins, 1972-75

Mark Higgs, 1984-87 George Adams, 1981-84

Derrick Ramsey, 1975-77

Moe Williams, 1995

Artose Pinner, 2002

George Adams, 1984

Derrick Ramsey, 1977

ouchdowns Rushing, Game

Artose Pinner vs. Vanderbilt, Nov. 16, 2002 Moe Williams vs. South Carolina, Sept. 23, 1995 Sonny Collins vs. Miss. State, Oct. 6, 1973

utive Games with a Rushing TD (dating back to 1985)

Rodger Bird vs. Vanderbilt, Nov. 6, 1965

Longest Run From Scrimmage, Game t91 Harry Jones vs. George Washington, Nov. 17, 1951

Bernie Scruggs vs. Georgia, Oct. 24, 1970 Bill Ransdell vs. Xavier, Nov. 12, 1960

Jalen Whitlow vs. Alabama State, Nov. 2, 2013

Sonny Collins, 1973

Artose Pinner (2002)

Randall Cobb (2009)

Moe Williams (1995)

Derrick Locke (2010) Randall Cobb (2009)

Artose Pinner (2002) Jared Lorenzen (2000)

Derek Homer (1998)

Terry Samuels (1992)

Alfred Rawls (1988)

George Adams (1983) Derrick Ramsey (1977)

Marc Logan (1996)

Al Baker (1990)

Longest Rushing Play

100-Yard Rushing Games

 Most 100-Yard Rushing Games, Career

 18
 Sonny Collins, 1972-75

 13
 Rafael Little, 2004-07

Moe Williams, 1993-95

Most 100-Yard Rushing Games, Season

Artose Pinner, 2002 Moe Williams, 1995

Rafael Little, 2007

Mark Higgs, 1987

Sonny Collins Artose Pinner

Derrick Locke

Most Passes Attempted, Career

Most Passes Attempted, Season

Pass Attempts

1278

1184

855

816

559

553

547

518

465

Most

67

66

62

62

George Adams, 1984 Sonny Collins, 1975

Stanley "Boom" Williams, 2015

utive 100-yard games (4 or more)

1514 Jared Lorenzen (862 comp.) 2000-03

Andre' Woodson (791 comp.), 2004-07

Tim Couch (795 comp.), 1996-98 Mike Hartline (523 comp.), 2007-10

Bill Ransdell (469 comp.), 1983-86

Jared Lorenzen (321 comp.), 2000 Tim Couch (400 comp.), 1998

Andre' Woodson (327 comp.), 2007 Dusty Bonner (303 comp.), 1999

Tim Couch vs. Arkansas (47), Oct. 3, 1998 Tim Couch vs. LSU (41), Nov. 1, 1997 Dusty Bonner vs. Louisville (34), Sept. 4, 1999

Andre' Woodson vs. Tennessee (39), Nov. 24, 2007

Tim Couch (363 comp.), 1997

isses Attempted, Game

9/13/1975 - 10/18/1975 10/26/2002 - 11/16/2002

9/4/2010 - 9/25/2010

PASSING

Artose Pinner, 1999-2002 George Adams, 1981-84

Rafael Little (2005, 2005)

Moe Williams (1993, 1995)

ouchdowns Rushing, Season

Offensive Plays Most Offensive Plays, Career

- 1793 Jared Lorenzen (10,637 yards), 2000-2003
- 1510 Andre' Woodson (8870 yards), 2004-07 Tim Couch (8160 yards), 1996-98
- 1338
- Bill Ransdell (5456 yards), 1983-86 996
- Patrick Towles (5452 yards), 2012, 2014-15 Mike Hartline (5660 yards), 2007-10 986 930

Most Offensive Plays, Season

- Jared Lorenzen (3827 yards), 2000 635
- Tim Couch (4151 yards), 1998 Tim Couch (3759 yards), 1997 Andre' Woodson (3516 yards), 2007 617
- 613
- 587
- Dusty Bonner (3125 yards), 1999 576

Most Offensive Plays, Game

- Tim Couch vs. LSU (392), Nov. 1, 1997 74 74 Dusty Bonner vs. Louisville (409), Sept. 4, 1999

Total Yards

- Most Total Offensive Yards, Career
- 10637 Jared Lorenzen (1793 plays), 2000-2003
- 8870 Andre' Woodson (1510 plays), 2004-07 8160 Tim Couch (1338 plays), 1996-98 5660 Mike Hartline (930 plays), 2007-10

- 5452 Patrick Towles (986 plays), 2012, 2014-15

- 5456 Bill Ransdell (996 plays), 1983-86 Most Total Offensive Yards, Season 4151 Tim Couch (617 plays), 1998

- 3827 Jared Lorenzen (635 plays), 2000 3759 Tim Couch (613 plays), 1997 3516 Andre' Woodson (587 plays), 2007
- Andre' Woodson (489 plays), 2006 3378

Most Total Offensive Yards, Game

- Jared Lorenzen vs. Georgia (62), Oct. 21, 2000 Tim Couch vs. Louisville (42), Sept. 5, 1998 525
- 498
- 492 Tim Couch vs. Vanderbilt (57), Nov. 14, 1998 485
- Jared Lorenzen vs. Vanderbilt (42), Nov. 10, 2001 Tim Couch vs. Tennessee (59), Nov. 22, 1997
- 475

RUSHING

Rushing Attempts

- Most Rush Attempts, Career 777 Sonny Collins (3835 yards), 1972-75
- George Adams (2648 yards), 1981-84 638
- 618
- Moe Williams (3333 yards), 1993-95 580 Rafael Little (2996 yards), 2004-07
- Most Rush Attempts, Season
- Moe Williams (1600 yards), 1995 294
- 283
- 253
- Artose Pinner (1414 yards), 2002 George Adams (1085 yards), 1984 Sonny Collins (1150 yards), 1975 248
- Most Rush Attempts, Game
- 41
- 41 40
- Derick Logan vs. Mississippi State (186), Nov. 9, 1996 Derick Logan vs. Georgia (140), Oct. 26, 1996 Moe Williams vs. Cincinnati (272), Nov. 11, 1995
- Moe Williams vs. S. Carolina (299), Sept. 23, 1995 40

Net Yards Rushing Most Rushing Yards, Career

- 3835
 Sonny Collins (777 att.), 1972-75

 333
 Moe Williams (618 att.), 1993-95

 2996
 Rafael Little (580 att.), 2004-07
- 2892 Mark Higgs (532 att.), 1984-87

- Most Rushing Yards, Season

 1600
 Moe Williams (294 att.), 1995

 1414
 Artose Pinner (283 att.), 2002
- Mark Higgs (193 att.), 1987 1278 1213 Sonny Collins (224 att.), 1973

5.43

5 39

5.17

7 10 6.62

뜏

- Most Rushing Yards, Game 299 Moe Williams vs. South Carolina (40), Sept. 23, 1995
- Moe Williams vs. Cincinnati (40), Nov. 11, 1995 Moe Williams vs. Mississippi St. (35), Oct. 28, 1995 Ivy Joe Hunter vs. Vanderbilt (30), Nov. 8, 1986 272
- 238 238

Average Yards Per Attempt Best Average Per Rushing Attempt, Career (min. 200) 5.76 Randall Cobb (228/1313), 2008-10

Mark Higgs (532/2892), 1984-87

Moe Williams (618/3333), 1993-95 Rafael Little (580/2996), 2004-07

Best Average Per Rush Attempt, Season (min. 100)

Stanley "Boom" Williams (121/855), 2015 Mark Higgs (193/1278), 1987

Pass Completions

- Most Passes Completed, Career 862
- 795
- Jared Lorenzen (1514 att.), 2000-03 Tim Couch (1184 att.), 1996-98 Andre' Woodson (1278 att.), 2004-07 791
- 523 Mike Hartline (855 att.), 2007-10
- 469 Bill Ransdell (816 att.), 1983-86 Most Passes Completed, Season

- 400
- 363
- Tim Couch (553 att.), 1998 Tim Couch (557 att.), 1998 Tim Couch (547 att.), 1997 Andre' Woodson (518 att.), 2007 Jared Lorenzen (559 att.), 2000 327
- 321

- State
 District Construction
 District Construction

 303
 Dusty Bonner (465 att.), 1999
 Most Passes Completed, Game

 47
 Tim Couch vs. Arkansas (67), Oct. 3, 1998
- 44 Tim Couch vs. Vanderbilt (53), Nov. 14, 1998
- Tim Couch vs. LSU (66), Nov. 1, 1997 41
- Tim Couch vs. Georgia (55), Oct. 25, 1997 Tim Couch vs. Florida (61), Sept. 26, 1998 41
- 40

Net Passing Yards

- Most Yards Passing, Career 10354 Jared Lorenzen (862/1514), 2000-03
- 10534
 Jarea Lorenzen (862/1514), 2000-03

 9360
 Andre' Woodson (791/1278), 2004-07

 8435
 Tim Couch (795/1184), 1996-98

 5680
 Mike Hartline (523/855), 2007-10

 5564
 Bill Ransdell (469/816), 1983-86

- Most Yards Passing, Season 4275 Tim Couch (400/553), 1998 3884 Tim Couch (363/547), 1997
- Andre' Woodson (327/518), 2007 3709
- 3687 Jared Lorenzen (321/559), 2000 Andre' Woodson (264/419), 2006
- 3515
- Most Yards Passing, Game
- 528 Jared Lorezen vs. Georgia (39/58), Oct. 21, 2000
- 499
- Tim Couch vs. Arkansas (47/67), Oct. 3, 1998 Tim Couch vs. Louisville (29/39), Sept. 5, 1998 Tim Couch vs. Vanderbilt (44/53), Nov. 14, 1998 498
- 492 476 Tim Couch vs. Tennessee (35/50), Nov. 22, 1997

Completion Percentage

- Best Completion Pct., Career (min. 300 comp.)
- .671
- Tim Couch (795/1184), 1996-98 Dusty Bonner (313/479), 1997, 99 Andre' Woodson (791/1278), 2004-07 .653
- .619
- Mike Hartline (523/855), 2007-10 .612

.575 Bill Ransdell (469/816), 1983-86 Best Completion Pct., Season (min. 100 comp.)

- Tim Couch (400/553), 1998 Maxwell Smith (103/150), 2012 .723
- .687
- .664
- Tim Couch (363/547), 1997 Mike Hartline (268/405), 2010 Dusty Bonner (303/465), 1999 .662
- .652

Best Completion Percentage, Game (min. 10 comp.) .869 Bill Ransdell (20/23) vs. Florida, Nov. 15, 1986 .866 Kevin Dooley (13/15) vs. Indiana, Sept. 19, 1987

- Consecutive Completions

 Most Consecutive Completions, Game

 16
 Dusty Bonner vs. Connecticut (34/40), Sept. 11, 1999
- 13 Tim Couch vs. Georgia (34/46), Oct. 24, 1998
- Tim Couch vs. EKU (32/41), Sept. 12, 1998 Tim Couch vs. Tennessee (35/50), Nov. 22, 1997 13
- 13

Touchdown Passes

- Most Touchdown Passes Thrown, Career 79 Andre' Woodson, 2004-07
- Jared Lorenzen, 2000-03 78 74
- Tim Couch, 1996-98 Babe Parilli, 1949-51
- 50 38 Mike Hartline, 2007-10
- Fouchdown Passes Thrown, Season Most

Andre' Woodson, 2007 Tim Couch, 1997 Tim Couch, 1998 40

- 37
- 36
- 31 Andre' Woodson, 2006
- 26
- Dusty Bonner, 1999 Touchdown Passes Thrown, Game
- Most
- Tim Couch vs. Indiana, Sept. 20, 1997 7
- Tim Couch vs. Louisville, Sept. 5, 1998 Andre' Woodson vs. Tennessee, Nov. 24, 2007
- 6
- Jared Lorenzen vs. Vanderbilt, Nov. 10, 2001 6
- 6 Tim Couch vs. Northeast Louisiana, Oct. 18, 1997

Longest Pass

- Longest Pass From Scrimmage, Game
- Tim Couch/Craig Yeast vs. Florida, Sept 26, 1998 t97 t92
- Dave Bair/Dicky Lyons vs. Georgia, Oct. 26, 1968 Jared Lorenzen/Derek Smith vs. Georgia, Oct 21, 2000 89
- t88 Max Smith/Javess Blue vs. Miami (Ohio), Sept. 7, 2013
- t87 Tim Couch/Kio Sanford vs. Tennessee, Nov. 22, 1997

Interceptions Thrown

- Most Interceptions Thrown, Career
- 53 Randy Jenkins, 1979-83
- Rick Norton, 1963-65 Jared Lorenzen, 2000-03 44 41

Most Interceptions Thrown, Season

- Dave Bair, 1967 Jared Lorenzen, 2000 21 21
- Randy Jenkins, 1982 20
- 19 Tim Couch, 1997 Most Interceptions Thrown, Game
- Bernie Scruggs vs. West Virginia, Nov. 1, 1969 6 6 Rick Norton vs. LSU, Oct. 16, 1965

KENTUCKY RECORDS

799

778

758

668

320

317

301

267

4674

9.76

Points Scored

305

246

232

226

104

102

25 24 24

24

24

24

24

104

99

81

77

18

16

15

15

37

32

27

27

27

27

17 15

K

Touchdowns

Most Touchdowns Scored, Career

Randall Cobb, 2008-10 Craig Yeast, 1995-98

Moe Williams, 1993-95

George Adams, 1981-84

Rodger Bird, 1963-65 Derrick Locke, 2007-10

Most Touchdowns Scored, Season Moe Williams, 1995 Randall Cobb. 2009

Most P

Most Points Scored, Career

Total Net Yards

All Purpose Plays Most All-Purpose Plays, Career

Most All-Purpose Plays, Season

ALL-PURPOSE YARDAGE

Sonny Collins (4123 yards), 1972-75

George Adams (4080 yards), 1981-84 Derrick Locke (4973 yards), 2007-10

Rafael Little (5343 yards), 2004-07

Artose Pinner (1678 yards), 2002

Moe Williams (1826 yards). 1995 George Adams (1689 yards), 1984

Rafael Little (1982 yards), 2005

5856 Derek Abney (395 plays), 2000-2003 5343 Rafael Little (778 plays), 2004-07 4973 Derrick Locke (668 plays), 2007-10

Average Yards Per Play Best Yards Per Play Average, Career (min. 300) 14.83 Derek Abney (395/5856), 2000-03

Randall Cobb (479/4674), 2008-10

8.44 Calvin Bird (318/2686), 1958-60 Best Yards Per Play Average, Season (min. 150) 12.10 Randall Cobb (198/2396), 2010

9.84 Randall Cobb (170/1673), 2009

7.51 Dicky Lyons Sr. (188/1413), 1967

226 Randall Cobb (37td/2pat), 2008-10 Most Points Scored, Season

Moe Williams (17td), 1995

99 Lones Seiber (16fg/51pat), 2007 Most Points Scored, Game

Randall Cobb (479 plays), 2008-10

Most All-Purpose Yards Gained, Game 429 Moe Williams vs. S. Carolina (45 plays), Sept. 23, 1995 372 Rafael Little vs. Vanderbilt (35 plays), Nov. 12, 2005

SCORING

Lones Seiber (49fg/158pat), 2006-09 Joey Worley (57fg/75pat), 1984-87 Seth Hanson (35fg/127pat), 1997-98, 2000-01

Calvin Bird vs. Hawaii (4td/1pat), Sept. 13, 1958

James Whalen vs. Georgia (4td), Oct. 23, 1999

Rodger Bird vs. Vanderbilt (4td), Nov. 6, 1965

Al Bruno vs. N.Dakota (4td), Nov. 18, 1950

 24
 Al Bruno vs. N. Dakota (4td), Nov. 18, 1950

 Most Points Scored By Kicker, Career
 305

 Jones Seiber (49fg/158pat), 2006-09
 246

 Joey Worley (57fg/75pat), 1984-87
 232

 Seth Hanson (35fg/127pat), 1997-98, 2000-01
 Most Points Scored By Kicker, Season

Austin MacGinnis (21fg/41pat), 2014 Lones Seiber (16fg/51pat), 2007 Seth Hanson (11 fg/48 pat), 1998 Marc Samuel (14 fg/35 pat), 1999

Don Phelps vs. Michigan St. (4td), Nov. 2, 1946

Doug Pelfrey vs. Miss. State (5/3), Oct. 31, 1992 Austin MacGinnis vs. Louisville (4/4), Nov. 29, 2014

Ken Willis vs. Rutgers (4/3), Oct. 14, 1989

Taylor Begley vs. Indiana (3/6), Sept. 18, 2004

KENTUCKY

171

Craig Yeast vs. Indiana (4td), Sept. 20, 1997 Moe Williams vs. S. Carolina (4td), Sept. 23, 1995 Sonny Collins vs. Miss. State (4td), Oct. 6, 1973

Artose Pinner vs. Vanderbilt (4td), Nov. 16, 2002 Artose Pinner vs. Middle Tenn. (4td), Sept. 21, 2002

Taylor Begley (36fg/118pat), 2002-05

Austin MacGinnis (21fg/41pat), 2014

Most All-Purpose Yards Gained, Career

4280 Craig Yeast (287 plays), 195-98 Most All-Purpose Yards Gained, Season 2396 Randall Cobb (198 plays), 2010

1982 Rafael Little (267 plays), 2005 1922 Derek Abney (109 plays), 2002 1841 Craig Yeast (116 plays), 1998 1845 Keenan Burton (113 plays), 2006

5 Dave Bair vs. Tennessee, Nov. 25, 1967 Dusty Bonner vs. Tennessee, Nov. 20, 1999 5

Consecutive Passes Without Interception

- Andre' Woodson, 2006-07 325
- Patrick Towles, 2014 Andre' Woodson, 2004-05 159

Most Pass Receptions, Game

Most Receiving Yards, Season

Most Receiving Yards, Game

Net Receiving Yards Most Receiving Yards, Career 2899 Craig Yeast (208 rec.), 1995-98

1311 Craig Yeast (85 rec.), 1998 1041 Steve Johnson (60 rec.), 2007 1036 Keenan Burton (77 rec.), 2006

1019 James Whalen (90 rec.), 1999 1017 Randall Cobb (84 rec.), 2010

Average Yards Per Reception

Touchdown Receptions

 Average varias per reception

 Best Yards Per Reception Average, Career (min. 40)

 19.7
 Larry Seiple (72/1422), 1964-66

 16.7
 Felix Wilson (90/1508), 1977-79

 16.7
 Steve Johnson (72/1200), 2006-07

Best Yards Per Reception Average, Season (min. 20) 23.5 Larry Seiple (27/635), 1965

Aaron Boone (59/974), 2001-02

Javess Blue (29/525), 2014

Most Touchdown Pass Receptions, Career 28 Craig Yeast, 1995-98

Keenan Burton, 2003-07

Derek Abney, 2000-03 Steve Meilinger, 1951-53 La'Rod King, 2009-12

Craig Yeast, 1998 Steve Johnson, 2007

Keenan Burton, 2006

ouchdown Pass Receptions, Season

Touchdown Pass Receptions, Game

Al Bruno vs. North Dakota, Nov. 18, 1950 Craig Yeast vs. Indiana, Sept. 20, 1997

James Whalen vs. Georgia, Oct. 23, 1999

2016 FOOTBALL MEDIA GUIDE

Allan Watson (30/536), 1980

Larry Seiple (28/499), 1966 Quentin McCord (45/799), 2000

- 153 152
 - Jared Lorenzen, 2002

RECEIVING

Craig Yeast (2899 yards), 1995-98

Pass Receptions, Season James Whalen (1019 yards), 1999 Craig Yeast (1311 yards), 1998

Randall Cobb (1017 yards), 2010 Anthony White (582 yards), 1998 Keenan Burton (1036 yards), 2006

Keenan Burton (189 rec.), 2003-07

Derek Abney (197 rec.), 2000-03 Dicky Lyons Jr. (141 rec.), 2004, 2006-08 Quentin McCord (112 rec.), 1996, 1998-2000

Craig Yeast vs. Vanderbilt (16), Nov. 14, 1998

Craig Yeast vs. Florida (6), Sept. 26, 1998 Rick Kestner vs. Ole Miss (9), Sept. 26, 1998 Chris Matthews vs. S. Carolina (12), Oct. 16, 2010

Keenan Burton vs. Vanderbilt (11), Nov. 11, 2006

Craig Yeast (269) vs. Vanderbilt, Nov. 14, 1998 Randall Cobb (116) vs. Tennessee, Nov. 27, 2010 Matt Roark (116) vs. Mississippi State, Oct. 29, 2011

Derek Abney (2339 yards), 1995-98 Derek Abney (2339 yards), 2000-03 Anthony White (1520 yards), 1996-99 Keenan Burton (2376 yards), 2003-07 Randall Cobb (1661 yards), 2008-10

Receptions Most Pass Receptions, Career

208

197

194 189

144

Most

90

85

84

78

77

16 13

13

2376

2339

1752

1743

269

206

185 177

171

16.5

18.1

17.9

178

17.8

25

18

17

17

Most

14

13

12

Most

4

4



See Moe Go for 429 Yards

Moe Williams enjoyed the greatest day ever by a UK running back on September 23, 1995, in the Wildcats' 35-30 win at South Carolina ... Williams compiled 429 all-purpose yards (299 rushing, 57 receiving, 73 kickoff returns) - the second highest total in NCAA history ... Williams set three SEC records and broke or tied five school records ... He was named National Player of the Week by the National Football Foundation and National

Offensive Player of the Week by Sports Illustrated.



Moe Williams

15 Artose Pinner, 2002

- 15 Craig Yeast, 1998
- Most Touchdowns Scored, Game
- Artose Pinner vs. Vanderbilt, Nov. 16, 2002 4
- Artose Pinner vs. Middle Tennesse, Sept. 21, 2002
- James Whalen vs. Georgia, Oct. 23, 1999 Craig Yeast vs. Indiana, Sept. 20, 1997 4 4
- 4 Moe Williams vs. South Carolina, Sept. 23, 1995
- 4
- Sonny Collins vs. Miss. State, Oct. 6, 1973 Rodger Bird vs. Vanderbilt, Nov. 6, 1965 4
- 4 Calvin Bird vs. Hawaii, Sept. 13, 1958
- 4 Al Bruno vs. North Dakota, Nov. 18, 1950
- 4 Don Phelps vs. Michigan St., Nov. 2, 1946

Field Goals

- Most Field Goals Made, Career
- Joey Worley (85 att.), 1984-87 Lones Seiber (79 att.), 2006-09 57 49
- Taylor Begley (53 att.), 2002-05 36
- 35
- 34
- Seth Hanson (48 att.), 1997-98, 2000-01 Doug Pelfrey (52 att.), 1990-92 Austin MacGinnis (44 att.), 2014-present 34
- Most Field Goals Made, Season
- 21 19
- Austin MacGinnis (27 att.), 2014 Joey Worley (28 att.), 1985 Ken Willis (22 att.), 1989 17

- 17 Joey Worley (25 att.), 1986 Most Field Goals Made, Game 5 Doug Pelfrey vs. Miss. State (7), Oct. 31, 1992
- 4 Austin MacGinnis vs. Louisville (4), Nov. 29, 2014
- 4
- Ken Willis vs. Rutgers (4), Oct. 14, 1989 Joey Worley vs. So.Miss. (4), Oct. 4, 1986 Joey Worley vs. BGSU (4), Sept. 14, 1985 4
- Joey Worley vs. Clemson (4), Oct. 5, 1985

- Most Field Goals Attempted, Career 85 Joey Worley (57 made), 1984-87 79 Lones Seiber (49 made), 2006-09
- 55 John Pierce (24 made), 1974-76
- 53 Taylor Begley (36 made), 2002-05 Most Field Goals Attempted, Season

Joey Worley (19 made), 1985 28

- 27 Austin MacGinnis (21 made), 2014
- John Pierce (10 made), 1975 27
- Lones Seiber (16 made), 2007 25
- 25 Joey Worley (17 made), 1986
- Most Field Goals Attempted, Game

7 Doug Pelfrey vs. Miss. State (5), Oct. 31, 1992 Best Field Goal Percentage, Career (min. 10 made)

KENTUCKY

- .857
- 824

172

- Joe Mansour (12/14), 2010-13 Marc Samuel (14/17), 1997, 99 Austin MacGinnis (34/44), 2014-present .773
- .729 Seth Hanson (35/48), 1997-98, 2000-01

Ken Willis (29/41), 1987-89

- Best Field Goal Percentage, Season (min. 5 made) .882 Seth Hanson (15/17), 2000
- Joe Mansour (12/14), 2013 .857
- Craig McIntosh (12/14), 2011 .857
- Bob Jones (10/12), 1970 Marc Samuel (14/17), 1999 833
- .824

Longest Field Goals

Austin MacGinnis vs. Tennessee, Nov. 15, 2014 54

42.58 Paul Calhoun (198/8432), 1981-84

42.22 Landon Foster (195/8234), 2012-present 41.89 Ryan Tydlacka (212/8880), 2008-11

41.76 Landon Foster (256/10,693), 2012-15

Best Average Yards Per Punt, Season (min. 30) 45.58 Glenn Pakulak (66/3008), 2002

44.50 Glenn Pakulak (56/2492), 2001 Best Average Yards Per Punt, Game (min. 5) 56.50 Bill Hawk vs. Tennessee (6/339), Nov. 23, 1991

53.80 Bill Hawk vs. Vanderbilt (5/269), Nov. 9, 1991
53.00 Lou Michaels vs. Florida (5/265), Oct. 5, 1957
51.00 John Tatterson vs. Vanderbilt (5/255), Nov. 9, 1974

48.38 Landon Foster vs. Arkansas (8/387), Oct. 13, 2012 47.22 Paul Calhoun vs. Va.Tech (9/425), Oct. 30, 1982 46.50 Glenn Pakulak vs. Indiana (8/372), Dec. 1, 2001

45.66 Rodger Bird vs. Vanderbilt (9/411), Nov. 9, 1963 Best Average Yards Per Punt, Game (min. 10) 42.90 Dave Hardt vs. Georgia (11/472), Oct. 25, 1969 42.40 Ryan Tydlacka vs. LSU (10/424), Oct. 1, 2011

42.36 Paul Calhoun vs. Georgia (11/466), Oct. 27, 1984

Paul Calhoun vs. Indiana, Sept. 27, 1983

Mike Siganos (785 yards), 1974-77 Derek Abney (1042 yards), 2000-03

Mike Siganos (308 yards), 1977 Mike Siganos (216 yards), 1976

Derek Abney (544 yards), 2002

Dicky Lyons Sr. (1065 yards), 1966-68

Randy Jenkins vs. Tennessee, Nov. 19, 1983

PUNT RETURNS

Mike Siganos vs. Tennessee (85), Nov. 20, 1976

Andy Molls vs. Vanderbilt (6), Nov. 11, 1981 Rafael Little vs. Texas State (6), Sept. 9, 2006 Derek Abney vs. Mississippi State (4), Nov. 2, 2002

Derek Abney vs. Mississippi St. (4/136), Nov. 2, 2002 Kio Sanford vs. Louisville (3/100), Aug. 31, 1996 Andy Molls vs. Vanderbilt (6/195), Nov. 7, 1981

Derek Abney vs. Mississippi State, Nov. 2, 2002

Dicky Lyons Sr. vs. Houston, Nov. 12, 1966

Larry Carter vs. Virginia Tech, Nov. 4, 1978 Don Phelps vs. Marquette, Nov. 9, 1946

Average Yards Per Return Best Average Yardage Per Punt Return, Career (min. 40) 15.4 Dicky Lyons Sr. (69/1065), 1966-68

12.2 Don Phelps (64/780), 1946-49 Best Average Yardage Per Punt Return, Season (min. 10)

16.90 Rafael Little (21/355), 2005 Best Average Yardage Per Punt Return, Game (min. 3)

Chris Jacobs vs. LSU (88), Oct. 18, 1980

40.16 Tim Masthay (207/8313), 2005-08

45.23 Tim Masthay (53/2397), 2008

44.61 Paul Calhoun (60/2677), 1984

Best Average Yards Per Punt, Game (min. 8)

Long Punts

Punt Returns

Most Punts Returned, Career

Most Punts Returned, Season

Most Punts Returned, Game

Most Punt Return Yards, Career

Most Punt Return Yards, Season

Most Punt Return Yards, Game

1065 Dicky Lyons Sr. (69 ret.), 1966-68 1042 Derek Abney (88 ret.), 2000-03 854 Rafael Little (60 ret.), 2004-07

Derek Abney (36 ret.), 2002

Andy Molls (33 ret.), 1981 Dicky Lyons Sr. (25 ret.), 1966

Rafael Little (60/854), 2004-07

22.64 Rafael Little (14/317), 2006

19.13 Don Phelps (15/287), 1946

Most Punt Return Touchdowns, Career 6 Derek Abney, 2000-03 3 Dicky Lyons Sr., 1966-68

Larry Carter, 1976-79

Most Punt Return Touchdowns, Season 4 Derek Abney, 2002

Dicky Lyons Sr., 1966

Most Punt Return Touchdowns, Game

Larry Carter, 1978

Calvin Bird 1959

Longest Punt Returns, Game

Punt Return Touchdowns

Punt Return Yards

80

78

113

88

69

43 40

36

9

544

420

419

195

148

136

14.2

34.0

33.3

32 5

2

t97

t88

t88

Long Returns

Longest Punts, Game

- 53 53 Austin MacGinnis vs. Ohio, Sept. 6, 2014 Doug Pelfrey vs. Indiana, Sept. 21, 1991 Doug Pelfrey vs. Cincinnati, Nov. 2, 1991
- 53

Consecutive Field Goals Made

- Austin MacGinnis, 2014-15 Taylor Begley, 2005 11 9
- 8 Craig McIntosh, 2010
- Craig McIntosh, 2011

- PATs by Kicking Most PATs Made By Kicking, Career 158
- 127
- Lones Seiber (164 att.), 2006-09 Seth Hanson (135 att.), 1997-98, 2000-01 Taylor Begley (125 att.), 2002-05 118
- Most PATs Made By Kicking, Season
- Lones Seiber (54 att.), 2007 Seth Hanson (51 att.), 1998 51 48
- Austin MacGinnis (41 att.), 2014 41
- Most PATs Made By Kicking, Game
- Bob Gain vs. North Dakota (10), Nov. 18, 1950 10
- Most PATs Attempted By Kicking, Career
- Most PAIs Attempted by Kicking, Career

 164
 Lones Seiber (158 made), 2006-09

 135
 Seth Hanson (127 made), 1997-98, 2000-01

 125
 Taylor Begley (118 made), 2002-05

 Most PATs Attempted by Kicking, Season
- - 54 51
 - Lones Seiber (51 made), 2007 Seth Hanson (48 made), 1998 Austin MacGinnis (41 made), 2014 41
 - 41 Lones Seiber (40 made), 2009

 - 41 Bob Gain (37 made), 1950 Most PATs Attempted by Kicking, Game 10 Bob Gain vs. North Dakota (10), Nov. 18, 1950

 - Best PAT Percentage, Career (min. 30) 1.000 Austin MacGinnis (41/41), 2014 1.000 Brian Johnson (40/40), 1995-97

 - Joey Worley (75/76), 1984-87
 - Best PAT Percentage, Season (min. 40) 1.000 Austin MacGinnis (41/41), 2014 1.000 Taylor Begley (40/40), 2003

 - 1.000 Taylor Begley (20/20), 2004

Consecutive PATs Made, Career 92

Most Total Punts. Career

Total Punting Yards Most Total Punting Yards, Career

63

Punts

256

248

229

212

207

79

13

13

3597

3257

539

537

472

466

ŦŁ

- Taylor Begley, 2002-05 Joey Worley, 1984-87
 - PUNTING

Landon Foster (10,693), 2012-15

Dave Hardt (9737 yards), 1968-70 Jimmy Carter (8828 yards), 1965-98 Ryan Tydlacka (8880 yards), 2008-11

Tim Masthay (8313 yards), 2005-08

Ryan Tydlacka (3448 yards), 2011

Most Total Punts, Game 13 Jimmy Carter vs. Florida (539), Sept. 28, 1996

Jay Tesar vs. LSU (449), Oct. 19, 1985

10693 Landon Foster (256 punts), 2012-15 9737 Dave Hardt (248 punts), 1968-70

8880 Ryan Tydlacka (212 punts), 2008-11 8228 Jimmy Carter (229 punts), 1995-98 8432 Paul Calhoun (198 punts), 1981-84 Most Total Punting Yards, Season

Jimmy Carter (91 punts), 1996

Dave Hardt (80 punts), 1969

Punting Average Best Average Yards Per Punt, Career (min. 75)

44.43 Glenn Pakulak (134/5954), 2000-02

Jimmy Carter vs. Florida (13), Sept. 28, 1996 Dave Hardt vs. Kansas St. (13), Sept. 19, 1970 Dave Hardt vs. Georgia (11), Oct. 25, 1969

Paul Calhoun vs. Georgia (11), Oct. 27, 1984

2016 FOOTBALL MEDIA GUIDE

3471 Dave Hardt (90 punts), 1970 3448 Ryan Tydlacka (79 punts), 2011

Most Total Punting Yards, Game

Dave Hardt vs. Kansas State (537), Sept. 19, 1970

 Most Total Punts, Season

 91
 Jimmy Carter (3597 yards), 1996

 90
 Dave Hardt (3471 yards), 1970

 80
 Dave Hardt (3257 yards), 1969

90 83

83

16

13

13

26

19

235

17.5

10.5

10

9

9

4 4

22

19

18

5

4

4

л

43

27

25

25

25

13

13

12

11

11

11 11

14 5

Most Q

Most Assisted Tackles, Season

Most Assisted Tackles, Game

Jeff Kremer (180 total), 1987 Chris Chenault (160 total), 1987

Chris Chenault vs. Vanderbilt, Nov. 7, 1987 Jeff Kremer vs. Georgia, Oct. 24, 1987 Jeff Kremer vs. Ole Miss, Oct. 10, 1987

solos and assists not kept in 1990-92

Dean Wells vs. Indiana, Sept. 19, 1992

Kurt Supe vs. Indiana, Sept. 16, 1995 Dave Lyons vs. Vanderbilt, Nov. 6, 1982

Marlon McCree vs. Florida, Sept. 26, 1998

Ryan Murphy vs Indiana, Sept. 20, 1997

Rick Havden vs. LSU. Oct. 21, 1978

Art Still vs. Georgia, Oct. 22, 1977 Vincent Burns vs. Murray State, Sept. 6, 2003

PASS BREAKUPS (SINCE 1981)

BLOCKED KICKS (SINCE 1997)

Curtis Pulley vs. Ole Miss, Oct. 22, 2005

2 Lonnell Dewalt vs. Tennessee, Nov. 27, 2004 Most Blocked PATs, Career

Matt Roark, 2008-11 Raymond Fontaine, 2002-05

Jacob Tamme, 2004-07

Jacob Tamme, 2005

Andrew Hopewell, 2004

Andrew Hopewell, 2002-04 Dustin Williams, 2001-04

Tom Ehlers (174 total), 1974

Oliver Barnett, 1986-89 Alvin "Bud" Dupree, 2011-14 Dennis Johnson, 1998-2001

Jeremy Jarmon, 2006-08

Quarterback Sacks (Since 1971)

Most Quarterback Sacks, Career

Most Quarterback Sacks, Season 12 Dennis Johnson, 2001

Chris Ward, 1996

Dean Wells, 1992

Jeremy Jarmon, 2007

uarterback Sacks, Game

Oliver Barnett, 1988

Tackles For Loss (Since 1971) Most Tackles For Loss, Season

Dennis Johnson, 2001

Vincent Burns, 2003 Vincent Burns, 2002

Art Still, 1977

Most Tackles For Loss, Game

Most Pass Breakups Most Pass Breakups, Career

Trevard Lindley, 2006-09

Eric Kelly, 1997-2000

Van Hiles, 1993-96 Most Pass Breakups, Season

Eric Kelly, 1999 Gary Willis, 1990

Trevard Lindley, 2006 Trevard Lindley, 2008

Trevard Lindley, 2007

David Johnson, 1987 Jeremy Bowie, 2001

Most Blocked Kicks

Most Total Blocked Kicks, Career 7 Lonnell Dewalt, 2004

4 Curtis Pulley, 2005-06 Most Total Blocked Kicks, Season

7 Lonnell Dewalt, 2004 Most Total Blocked Kicks, Game

Most Blocked PATs, Season 2 Matt Roark, 2008, 2009 Most Blocked PATs, Game

1 by many players Most Blocked Punts, Career

Most Blocked Punts, Season

2 Dustin Williams, 2002 Most Blocked Punts. Game

1 by many players Most Blocked Field Goals, Career

Most Blocked Field Goals, Season

Most Blocked Field Goals, Game

6

2

Ţ

Lonnell Dewalt, 2004

Lonnell Dewalt 2004

Curtis Pulley vs. Ole Miss, Oct. 22, 2005

KENTUCKY

173

Matt Roark, 2008-11

Antoine Huffman, 2002-05 Leonard Burress, 2000-03



KICKOFF RETURNS

Most Kickoff Returns

- Most Kickoff Returns, Career Derek Abney (2315 yards), 2000-03 95
- Kurt Johnson (1560 yards), 1989-92 74
- 74
- Kio Sanford (1669 yards), 1994-97 Keenan Burton (1715 yards), 2003-07 67
- Kickoff Returns, Season Most
- Kendrick Shanklin (730 yards), 2000 34
- Kio Sanford (820 yards), 1994 Derek Abney (739 yards), 2001 33
- 33
- Most Kickoff Returns, Game
- Kio Sanford vs. Tennessee (133), Nov. 19, 1994 Mychal Bailey vs. Florida (148), Sept. 24, 2011 7

Kickoff Return Yards

- Most Kickoff Return Yards, Career 2315 Derek Abney (95 ret.), 2000-03
- Keenan Burton (67 ret.), 2003-07 1715
- 1669 Kio Sanford (74 ret.), 1994-97 Most Kickoff Return Yards. Season
- Kio Sanford (33 ret.), 1994 820
- 804 Derek Abney (30 ret.), 2002
- 765 Keenan Burton (31 ret.), 2006
- Most Kickoff Return Yards, Game 191 Derrick Locke vs. Louisville (4), Sept. 9, 2009
- 185
- Keenan Burton vs. Louisville (4), Sept. 3, 2005 Roger Gann vs. Indiana (4), Sept. 20, 1969 166

Average Yards Per Return

 Average Yardage Per Kickoff Return, Career (min. 30)

 27.11
 Derrick Locke (54/1464), 2007-10

 27.05
 Calvin Bird (37/1001), 1958-60

- 25.60 Keenan Burton (67/1715), 2003-07
- 24.88 Craig Yeast (42/1045), 1995-98
- Best Average Yardage Per Kickoff Return, Season (min. 10) 30.42 Calvin Bird (14/426), 1959
- 30.18 Rodger Bird (11/332), 1963
- 29.29 Craig Yeast (14/410), 1998

Kickoff Return Touchdowns

Most Kickoff Return Touchdowns, Career 3 Craig Yeast, 1995-98

- Most Kickoff Return Touchdowns, Season

2 Derek Abney, 2002 Most Kickoff Return Touchdowns, Game

- Derrick Locke vs. Louisville (100), Sept. 19, 2009 David Jones vs. East Carolina (99), Jan. 2, 2009
- Derrick Locke vs. Western Ky. (100), Sept. 27, 2008
- 1
- Keenan Burton vs. Louisville (100), Sept. 3, 2006 Rafael Little vs. Idaho State (99), Sept. 10, 2005 Derek Abney vs. Vanderbilt (95), Nov. 16, 2002 1
- 1 Derek Abney vs. Florida (100), Sept. 28, 2002
- Craig Yeast vs. Florida (100), Sept. 26, 1998 Craig Yeast vs. Vanderbilt (97), Nov. 15, 1997 1
- Craig Yeast vs. South Carolina (95), Oct. 12, 1996
- Kio Sanford vs. NE Louisiana (96), Nov. 12, 1994 Kurt Johnson vs. Georgia (100), Oct. 28, 1989 Doug Kotar vs. Clemson (98), Sept. 11, 1971 1
- 1
- Roger Gann vs. Indiana (95), Sept. 20, 1969
- 1
- Dicky Lyons Sr. vs. LSU (95), Oct. 21, 1967 Rodger Bird vs. Va. Tech (92), Sept. 21, 1963 1
- 1 Calvin Bird vs. Xavier (89), Nov. 14, 1959
- Don Phelps vs. Mich. St. (85), Nov. 2, 1946 1

Lona Returns

- Longest Kickoff Returns, Game t100 Derrick Locke vs. Louisville, Sept. 19, 2009
- t100
- Derrick Locke vs. Western Kentucky, Sept. 27, 2008 Keenan Burton vs. Louisville, Sept. 3, 2006 t100
- Derek Abney vs. Florida, Sept. 28, 2002 t100
- Craig Yeast vs. Florida, Sept. 26, 1998 t100
- Kurt Johnson vs. Georgia, Oct. 28, 1989 t100

INTERCEPTIONS

Most Interceptions

- Most Interceptions, Career 14
- Darryl Bishop (376 yards), 1971-73 Wilbur Jamerson (310 yards), 1947-50 11
- Tony Mayes (74 yards), 1983-86 11

- Most Interceptions, Season 9 Jerry Claiborne (130 yards), 1949 7 Paul Calhoun (91 yards), 1984
- Sam Maxwell (92 yards), 2009 Marcus Jenkins (45 yards), 1993 6 6
- Most Interceptions, Game
- 3
- Greg Long vs. N.Texas (155 yards), Sept. 5, 1981 3
- Clayton Webb vs. Xavier (71 yards), Sept. 25, 1948 Marcus Jenkins vs. Florida (34 yards), Sept. 11, 1993 3

- Terry Beadles vs. Missouri (21 yards), Sept. 18, 1965 3 Bradley Mills vs. Tulane (2 yards), Nov. 8, 1952 Consecutive Games With an Interception
- Russell Hairston, 1985 4
- by several players, last by Danny Trevathan, 2011 3

Interception Return Yards

- Most Interception Return Yards, Career Darryl Bishop (14 int.), 1971-73 376
- 310 Wilbur Jamerson (11 int.), 1947-50 221 Greg Long (6 int.), 1978-81 Most Interception Return Yards, Season

- 197 Dave Hunter (3 int.), 1968 176
- Greg Long (4 int.), 1981 Darryl Bishop (5 int.), 1972 149
- Most Interception Return Yards, Game
- 155 Greg Long (3), vs. N.Texas, Sept. 5, 1981

Average Yards Per Interception Return

- Best Average Yards Per Return, Career (min. 8)
- 28.18 Wilbur Jamerson (11/310), 1947-50 26.86 Darryl Bishop (14/376), 1971-73
- 17.60 Larry Carter (10/176), 1977-79
- Best Average Yards Per Return, Season (min. 4)
 - 44.00 Greg Long (4/176), 1981 29.80 Darryl Bishop (5/149), 1972

 - 26.00 Dallas Owens (4/104), 1977

Interception Return Touchdowns

Darryl Bishop, 1971-73

Dallas Owens, 1977

Longest Interception Returns, Game

Total Tackles (Since 1971)

462 Marty Moore, 1990-93 Most Total Tackles, Season 183 Marty Moore, 1991

Most Total Tackles, Game

Solo Tackles (Since 1971)

Most Solo Tackles, Season

Most Solo Tackles, Game

Assisted Tackles (Since 1971)

 Most Assisted Tackles, Career

 223
 Jim Kovach (521 total), 1974-76,78

 222
 Jeff Kremer (475 total), 1984-87

Most Solo Tackles, Career 298 Jim Kovach (521 total), 1974-76,78

Jim Kovach, 1974-76, 78 Chris Chenault, 1985-88

Jeff Kremer, 1984-87

Most Total Tackles, Career

1

t100

t97 t95

t95

521

482

475

180

174

174

164

29 28

25

24

24

264

260

259

102

94

92

16

16

15

15 15

218

182

Long Returns

Most Interception Return Touchdowns, Career 3 Dallas Owens, 1974-77

2 Greg Long, 1978-81 Most Interception Return Touchdowns, Season

Most Interception Return Touchdowns, Game

several occasions — last by Josh Forrest (81 yds.), Nov. 28, 2015

Dave Hunter vs. West Virginia, Nov. 2, 1968

David Johnson vs. Cincinnati, Sept. 27, 1986

TACKLES

Darryl Bishop vs. Miss.State, Oct. 7, 1972

Rodger Bird vs. Auburn, Oct. 3, 1964

Jeff Kremer (90 solo/90 asst), 1987

Tom Ehlers (91solo/83 asst), 1974 Randy Holleran, 1990

Jim Kovach (92 solo/72 asst), 1978

Randy Holleran vs. LSU, Oct. 20, 1990 Chris Chenault vs. Vanderbilt, Nov. 7, 1987

Jeff Kremer vs. Georgia, Oct. 24, 1987 Scott Schroeder vs. Florida, Nov. 13, 1982 Chris Chenault vs. Tennessee, Nov. 19, 1988

Chris Chenault (482 total), 1985-88

John Grimsley (437 total), 1980-83

Randy Holleran (161 total), 1988

Jim Kovach (143 total), 1976 Jim Kovach (164 total), 1978

Wesley Woodyard (395 total), 2004-07

Jeff Zurcher vs. Georgia, Oct. 24, 1998 Larry Smith vs. Tulane, Sept. 22, 1984 Chad Anderson vs. Alabama, Sept. 13, 2003

Lester Boyd vs. Georgia, Oct. 27, 1979

Solos and assists not kept in 1990-92

Chris Chenault (482 total), 1985-88

Kevin McClelland (416 total), 1980-83

2016 FOOTBALL MEDIA GUIDE

Scott Schroeder vs. Florida, Nov. 13, 1982

Best Average Yards Per Return, Game (min. 3) 51.67 Greg Long (3/155) vs. N.Texas, Sept. 5, 1981



TEAM RECORDS

UK Upsets No. 1 Ole Miss **Behind Kestner**

Rick Kestner hauled in nine passes for 185 yards and three touchdowns in leading the Wildcats to a 27-21 upset of No. 1-ranked Ole Miss at Mississippi Memorial Stadium in Jackson in 1964 . . . In the third quarter, Kestner was on the receiving end of a 32-yard halfback pass from Rodger Bird to give UK a 13-7 lead . . . Kestner added two additional scores on tosses from QB Rick Norton (60 and 23) as the Wildcats rallied from 14-13 and 21-20 deficits late in the second half for the upset.



Rick Kestner

TOTAL OFFENSE

Offensive Plays

Most O	ffensive Plays, Season
1013	in 2007
911	in 1998
910	in 2010
869	in 2000
849	in 2014
Most O	ffensive Plays, Game
110	vs. Tennessee, Nov. 24, 2007 (4 OT)
95	vs. LSU, Nov. 1, 1997
94	vs. Florida, Nov. 14, 1981
92	vs. Arkansas, Oct. 3, 1998
Net To	tal Yards
Most N	et Total Yards Gained, Season
5876	in 1998
5764	in 2007
5562	in 2010
5214	in 1997
4900	in 2000
	at Tatal Vauda Caluard, Causa

- Most Net Total Yards Gained, Game
- 801 vs. Louisville, Sept. 5, 1998
- vs. Vanderbilt, Nov. 14, 1998 679
- vs. Miami (Ohio), Sept. 7, 2013 675 656 vs. UT Martin, Aug. 30, 2014

174

KENTUCKY.

646 vs. Tenn.Tech, Sept. 15, 1951 634 vs. Tennessee, Nov. 22, 1997

Average Yards Per Play Best Average Per Offensive Play, Season

6.45 in 1998 (911/5876) in 2010 (910/5562) 6.11 in 1997 (876/5214) 5.95 5.76 in 2006 (847/4879) 5.75 in 2001 (732/4211)

Average Yards Per Game

Best Average Yards Gained Per Game, Season 534.2 in 1998 (11/5876) 474.0 in 1997 (11/5214) 445.5 in 2000 (11/4900) 443.4 in 2007 (13/5764)

FIRST DOWNS

Total First Downs

- Most First Downs, Season in 2007 335
- in 1998 292
- 289 in 2010
- 281 in 1997
- in 2000 257
- Most First Downs, Game
- 37 vs. Tennessee, Nov. 24, 2007 (4 OT)
- vs. Louisville, Sept. 5, 1998 37
- 33 vs. Vanderbilt, Nov. 11, 2000
- 31 10 times

First Downs Rushing (Since 1952)

- Most First Downs by Rushing, Season in 1975
- 153 149 in 1976
- 143 in 2009
- 143 in 1974

Most First Downs by Rushing, Game

- vs. Indiana, Sept. 15, 1984 24
- 23 vs. Miami (Fla.), Nov. 25, 1949
- vs. Virginia Tech, Sept. 13, 1975 22
- 22 vs. Virginia Tech, Sept. 14, 1974

First Downs Passing (Since 1952)

- Most First Downs by Passing, Season in 1998 196
- 182 in 2007
- 180 in 1997
- 162 in 2010

Most First Downs by Passing, Game

- vs. Tennessee, Nov. 24, 2007 (4 OT) 27
- 24 vs. Louisville, Sept. 5, 1998
- 23 vs. Vanderbilt, Nov. 14, 1998
- 22 vs. Northeast Louisiana, Oct. 18, 1997

First Downs by Penalty

- Most First Downs by Penalty, Season 24 in 1997
- in 2007 23
- 22 in 1998
- 22 in 2000

Most First Downs by Penalty, Game

- vs. Miss. State, Nov. 7, 1998
- 6 vs. Florida, Nov. 14, 1987 6
 - vs. Miss State, Nov. 4, 2000

RUSHING

2016 FOOTBALL MEDIA GUIDE

Rush Attempts

- Most Rush Attempts, Season 724 in 1975
- 654 in 1976
- 638 in 1977
- in 1974 632

ŦŁ

- Most Rush Attempts, Game 77 vs. Virginia Tech, Sept. 14, 1974
- vs. Penn State, Oct. 2, 1976 75
- 74 vs. Virginia Tech, Sept. 13, 1975

Net Rushing Yards

- Most Net Rushing Yards, Season
 - 3124 in 1974
- 2960 in 1976
- 2661 in 1975 2638 in 1979
- Most Net Rushing Yards, Game
- 446 vs. Tenn.Tech, Sept. 15, 1951
- vs. Virginia Tech, Sept. 14, 1974 441
- vs. Geo.Washington, Nov. 17, 1951 416
- 409 vs. Vanderbilt. Nov. 7. 1953
- 400 vs. Ohio, Oct. 3, 1987 Least Net Rushing Yards, Season
- 830 in 1999
- 1006 in 1967 1012 in 1964
- Least Net Rushing Yards, Game
- vs. Georgia, Oct. 23, 1999 -50

Average Yards Per Attempt

- Best Average Per Rushing Attempt, Season 4.94 in 1974 (632/3124) 4.86 in 1987 (481/2340)

Average Yards Per Game

- Best Rushing Average Per Game, Season 284.0 in 1974 (11/3124) 269.1 in 1976 (11/2960)
- 241.9 in 1975 (11/2661)

Rushing Touchdowns

- Most Touchdowns Rushing, Season
- 29 in 1949
- 27 in 1950
- in 2009 26

Pass Attempts

in 1998

in 2000 in 1997

in 2007

in 1999

Pass Completions

in 1998

in 1997

in 2007

in 2000

in 1999

Interceptions Thrown Most Interceptions Thrown, Season

in 1967

in 1982

in 1980

Net Passing Yards

4534 in 1998

4019 in 1997

3743 in 2007

3689 in 2000

Most Yards Passing, Season

Most Interceptions Thrown, Game

vs. LSU, Oct. 16, 1965

vs. Rutgers, Sept. 8, 1990

Most Passes Completed, Game

Most Passes Attempted, Game

Most Passes Completed, Season

vs. Arkansas, Oct. 3, 1998

vs. Louisville, Sept. 4, 1999

vs. Vanderbilt, Nov. 14, 1998

vs. West Virginia, Nov. 1, 1969

vs. Arkansas, Oct. 3, 1998

vs. Georgia, Oct. 25, 1997

vs. LSU, Nov. 1, 1997

vs. Tennessee, Nov. 24, 2007 (4 OT)

vs. Mississippi State, Sept. 6, 1997

vs. LSU, Nov. 1, 1997

574

564

562

528

468

67

67

63

62

62

414

374

331

322

304

47

47

42

41

33

28

25

6

6

6

Most Touchdowns Rushing, Game vs. Tenn. Tech, Sept. 15, 1951 9

Most Passes Attempted, Season

PASSING

3597 in 2006 Most Yards Passing, Game 585 vs. Vanderbilt, Nov. 14, 1998 571 vs. Louisville, Sept. 5, 1998 528 vs. Georgia, Oct. 21, 2000 499 vs. Arkansas. Oct. 3. 1998 Least Yards Passing, Season 556 in 1975 576 in 1974 712 in 1952 Least Yards Passing, Game

vs. Tennessee, Nov. 19, 1949 -3

Completion Percentage

Best Completion Percentage, Season .721 in 1998 (414/574) in 1997 (374/562) .665 in 2010 (298/458) .651

Passing Average Per Game

Best Passing Average Per Game, Season 412 2 in 1998 (11/4534) 365.4 in 1997 (11/4019) 335.2 in 2000 (11/3689) 299.0 in 1999 (11/3289)

Touchdowns Passes Thrown

Most Touchdown Passes Thrown, Season 40 in 2007

- 39 in 1998
- 37 in 1997
- in 2006 31
- Most Touchdown Passes Thrown, Game 8 vs. North Dakota, Nov. 18, 1950

SCORING

Points Scored

Most Points Scored, Season 475 in 2007 417 in 1998 406 in 2010 385 in 2002 380 in 1950 Most Points Scored. Game 83 vs. North Dakota, Nov. 18, 1950 vs. Texas-El Paso, Sept. 7, 2002 vs. Tenn.Tech, Sept. 15, 1951 77 72 71 vs. So.Miss., Sept. 17, 1949 vs. Xavier, Oct. 5, 1946 70 Most Points Scored, Half 56 vs. North Dakota, Nov. 18, 1950 42 vs. Western Kentucky, Sept. 11, 2010 vs. Kent State, Sept. 8, 2007 42 vs. Texas-El Paso, Sept. 7, 2002 42 Most Points Scored, Quarter vs. North Dakota, Nov. 18, 1950 35 vs. Vanderbilt, Nov. 14, 1998 31 Most Points Scored, 1st Quarter vs. Vanderbilt, Nov. 12, 2005 21 vs. Vanderbilt, Nov. 16, 2002 21 21 vs. Northeast Louisiana, Oct. 18, 1997 vs. Louisville, Aug. 30, 1997 21 vs. Marshall, Oct. 8, 1960 21 vs. North Dakota, Nov. 18, 1950 21 Most Points Scored, 2nd Quarter 35 vs. North Dakota, Nov. 18, 1950 vs. Western Kentucky, Sept. 11, 2010 28 28 vs. Georgia, Oct. 23, 1965 Most Points Scored, 3rd Quarter 31 vs. Vanderbilt, Nov. 14, 1998 28 vs. Florida. Sept. 28, 2002 vs. Texas-El Paso, Sept. 7, 2002 28 28 vs. Indiana, Sept. 20, 1997 28 vs. Cincinnati, Oct. 14, 1950 Most Points Scored, 4th Quarter vs. Connecticut, Sept. 11, 1999 28 21 vs. Charlotte, Nov. 21, 2015 21 vs. Arkansas, Sept. 22, 2007 vs. Kent State, Sept. 8, 2007 21 vs. Vanderbilt, Nov. 11, 2006 21 21 vs. Miss. State, Oct. 25, 2003 21 vs. Kent, Sept. 4, 1993 vs. Miss. State, Oct. 6, 1973 21 **Points Per Game** Best Points Per Game Average, Season 37.9 in 1998 (11/417)

in 2007 (13/475) 36.5 34.5 in 1950 (11/380) 32.1 in 2002 (12/385)

31.6 in 1997 (11/348)

PUNTS

Punts

- Most Punts, Season in 1996 94
- 90 in 1970
- 84 in 1969

Most Punts, Game

- vs. Florida, Sept. 28, 1996 13
- vs. LSU, Oct. 19, 1985 13
- 13 vs. Kansas State, Sept. 19, 1970
- 13 vs. LSU, Oct. 17, 1959

Punting Yards

Most Punting Yards, Season

- 3597 in 1996
- 3471 in 1970
- 3459 in 2012
- Most Punting Yards, Game 539 vs. Florida, Sept. 28, 1996
- vs. Kansas State, Sept. 19, 1970 537
- vs. Missouri, Sept. 21, 1968 490

Punting Average Best Average Yards Per Punt, Season

44.6 in 1984 (60/2677) 44.4 in 2001 (58/2575) in 2002 (71/3143) 44.3

Net Punting

Best Net Average Yards Per Punt, Season 41.32 in 2011 (80/3306) 40.44 in 2012 (61/2467) 40.10 in 2002 (71/2847)

PUNT RETURNS

Most Punts Returned, Season

- 49 in 1950
- 49 in 1947
- Most Punts Returned, Game vs. Tennessee, Nov. 20, 1976 10

Punt Return Yardage

- Most Punt Return Yards, Season
- 625 in 2002
- 478 in 1949 in 1947
- 456
- Most Punt Return Yards, Game vs. Vanderbilt, Nov. 7, 1981 195
- vs. Florida State, Nov. 4, 1961 148
- 148 vs. Texas State, Sept. 9, 2006

Average Per Punt Return

- Best Average Yards Per Punt Return, Season 20.4 in 2006 (18/368)
- in 2005 (23/395) 17.2
- in 2002 (40/625) 15.6

KICKOFF RETURNS

Most Kickoffs Returned, Season

- 63 in 2007
- 62 in 2000
- in 2010 59
- Most Kickoffs Returned, Game
- 11 vs. Florida, Sept. 10, 1994
- 9 vs. Florida, Sept. 23, 2000 9
- vs. Georgia, Nov. 6, 2004 9 vs. Florida, Sept. 24, 2012

Kickoff Return Yardage

Most Ki	ckoff Return Yards, Season
1394	in 2007
1343	in 2010
1263	in 1994
Most Ki	ckoff Return Yards, Game
287	vs. Idaho State, Sept. 10, 2005
254	vs. Louisville, Sept. 19, 2009
203	vs. Florida, Sept. 28, 2002

2016 FOOTBALL MEDIA GUIDE

202 vs. Florida, Sept. 10, 1994

KENTUCKY RECORDS

Average Per Kickoff Return

- Best Average Yards Per Kickoff Return, Season 26.40 in 2005 (42/1109)
- 26.39 in 2008 (44/1161)
- 25.6 in 1983 (24/615)

INTERCEPTIONS

Most Interceptions Made, Season

- 28 in 1949
- 27 in 1950
- 22 in 1970 21 in 1951
- Most Interceptions Made, Game
- vs. Florida, Sept, 11, 1993
- vs. Xavier, Sept. 25, 1948 6
- 5 vs. Virginia Tech, Oct. 30, 1971 5
 - vs. Memphis State, Nov. 13, 1954
 - vs. North Dakota, Nov. 18, 1950

Interception Return Yardage

- Most Interception Return Yards, Season
- 719 in 1949

5

- 387 in 1950
- 338 in 1948
- Most Interception Return Yards, Game 240 vs. Ole Miss, Oct. 1, 1949 (NCAA Record)
- vs. Cincinnati, Sept. 27, 1986 160

Average Per Interception Return

- Best Average Yards Per Int. Return, Season 25.5 in 1986 (9/230)

Darrvl Bishop

H.

Bishop's Theft Gives UK Victory

Darryl Bishop of Louisville, whose final season was 1973, remains the UK leader in career interceptions with 14... One of his most notable interceptions took place on Nov. 6, 1971, at Dudley Field in Nashville . . . With UK and Vanderbilt knotted at 7-7 and less than 50 seconds to play, Kentucky elected to punt facing a 4th-and-8 situation from its own 44 . . . Walter Overton made a fair catch at the Commodore 30, giving Vandy a first down . . . After QB Steve Burger lost four yards on the first play, the Commodores elected not to use a timeout . . . Then as time expired, Burger lofted a pass toward receiver Gary Chesley . . . The ball never got to Chesley as Bishop picked off the aerial and raced 43 yards for the winning score, giving UK a 14-7 victory on the game's final play.

KENTUCKY



Kentucky's SEC Statistical Champion

E	BLOCKED KICKS (SINCE 1997)
	Total Blocked Kicks, Season
9 8	in 2004 in 2002
6	in 2002
	Total Blocked Kicks, Game
3	vs. Florida, Sept. 28, 2002
	Blocked PATs, Season
2 2	in 2012 in 2009
2	in 2008
2	in 2006
2	in 2004
2	in 2002
2	Blocked PATs, Game vs. Florida, Sept. 27, 2006
2	vs. Florida, Sept. 28, 2002
Most I	Blocked Field Goals, Season
6	in 2004
3 3	in 2005
	in 1997 Blocked Field Goals, Game
2	vs. Ole Miss, Oct. 22, 2005
	Blocked Punts, Season
4	in 2002
2 2	in 2005 in 2003
	Blocked Punts, Game
1	several times
. <u> </u>	FUMBLES
	FUMBLES
	Fumbles, Season
56	in 1952
47 44	in 1979
	in 1973 F umbles, Game
11	vs. Mississippi State, Oct. 18, 1952
9	vs. Central Michigan, Sept. 3, 1988
9	vs. Florida, Dec. 6, 1952
Eumh	loc Loct
	Fumbles Lost, Season
29	in 1952
27	in 1950
24	in 1973
24 Most I	in 1953 F umbles Lost, Game
6	vs. Georgia, Oct. 28, 1961
6	vs. Memphis St., Nov. 14, 1953
6	vs. Mississippi State, Oct. 18, 1952
	PENALTIES
	PENALITES
	Penalties, Season
107 106	in 1998 in 2002
101	in 1999
Most I	Penalties, Game
18	vs. Arkansas, Oct. 3, 1998
18 16	vs. Georgia Tech, Oct. 6, 1951
16 Least I	vs. LSU, Oct. 16, 1999 Penalties, Season
37	in 1972
38	in 1993, 1991 and 1966
40	in 1967 and 1963
Pena	Ity Yards
	Yards Penalized, Season
836	in 2002
817 788	in 1999 in 1997
788	in 2001
	Yards Penalized, Game
169	vs. Tulane, Nov. 1, 1980
163	vs. Arkansas, Oct. 3, 1998
148	vs. Miami (Fla.), Oct. 30, 1959
313	Yards Penalized, Season in 1992
320	
	in 1993
342	in 1993 in 1991

KENTUCKY. **K**


MEII		- 504			
Rush	ing				
Year	Player	G	Att	Yards	PGAvg.
1973	Sonny Collins	11	224	1213	110.3
1974	Sonny Collins	9	177	970	107.8
1995	Moe Williams	11	294	1600	145.5
2002	Artose Pinner	12	283	1414	117.8
Pass	ing Yardage and	l Efficie	encv(*le	ed leaau	e)
Year	Player		Comp		ff.Rating
1949	Babe Parilli	150	81	* 1081	_
1950	Babe Parilli	203	114	* 1627	_
1951	Babe Parilli	239	136	* 1643	-
1954	Bob Hardy	108	57	* 887	-
1964 1997	Rick Norton Tim Couch	202 547	106	* 1514 * 3884	141.4
1997	Tim Couch	547	363 400	3004	* 153.3
1999	Dusty Bonner	465	303		* 137.0
2000	Jared Lorenzen	559	321	* 3687	116.5
2006	Andre' Woodson	419	264	* 3515	154.5
2007	Andre' Woodson	518	327	* 3709	144.5
D	Dessiving				
Year	Receiving Player	Rec	Yard	s Avg.	
1958	Calvin Bird	21	373		
1961	Tom Hutchinson	32	543		
1998	Craig Yeast	85	1313		
1999	James Whalen	90	1019	9 11.3	
2010	Randall Cobb	84	101	7 12.1	
Tatal	066				
Year	Offense Player	Rush	Pass	5 Tota	
1950	Babe Parilli	54	162		
1964	Rick Norton	-195	1514		
1997	Tim Couch	-125	3884		
1998	Tim Couch	-124	4275	5 4151	L
1999	Dusty Bonner	-141	3266		
2000	Jared Lorenzen	140	3687		
2006	Andre' Woodson	-137	3515	5 3378	5
Scori	na				
Year	Player	TD	PAT	FG	Pts
1936	Bob Davis	11	0	0	66
1937	Bob Davis	9	0	0	54
1950	Wilbur Jamerson	10	0	0	60
1950	Al Bruno	10	0	0	60
1965	Rodger Bird	13	0 4	0 1	78 72
1967 1968	Dicky Lyons Sr. Dicky Lyons Sr.	11 11	4	0	73 66
1973	Sonny Collins	13	1	Ő	80
1995	Moe Williams	17	0	0	102
Dunt					
Punt Year	ng Player	Punts	Yard	s Avg.	
1983	Paul Calhoun	69	2983		
2001	Glenn Pakulak	56	2492		
2002	Glenn Pakulak	66	3008		
2008	Tim Masthay	53	2397	7 45.2	
Dunt	Dotume				
Year	Returns Player	No.	Yard	s Avg.	TD
1989	Chris Tolbert	16	212	•	1
1999	Kendrick Shanklin	16	216		
2002	Derek Abney	36	544		
2005	Rafael Little	21	355	16.9	0
Kieke	off Returns				
Year	Player	No.	Yard	s Avg	. TD
1998	Craig Yeast	14	410		
2002	Derek Abney	30	804		
2003	Derek Abney	32	772	24.1	. 0
ΔII-D	urpose Yardage				
Year	Player	Plays	Yard	ls PGA	Avg.
1995	Moe Williams	317	182		6.0
2003	Derek Abney	123	182		1.8
2005	Rafael Little	267	198		0.2
2010	Randall Cobb	198	239	6 18	4.3
Tacki	es				
Year	Player	Primary	Asst	Total	PGAvg.
2007	Wes. Woodyard	78	61	139	10.7
2010	Danny Trevathan	85	59	144	11.1
2011	Danny Trevathan	67	76	143	11.9
Total	Passes Defend	ed			
Year	Player	PBU	Int.	Total	PGAvg.
2008	Trevard Lindley	11	4	15	1.15

on	5					
	Scorin	g Offense	2			
	Year	Games	Points	PGAvg.		
	1949	11	304	27.6		
	1950 1998	11 11	380 417	34.5 37.9		
	1990	11	417	57.5		
		g Defens				
	Year	Games	Points	PGAvg.		
	1949 1977	11 11	53 111	4.8 10.1		
	1377			10.1		
		ng Offens				
	Year 1950	Games 11	Att 230	Comp 125	Yards	PGAvg.
	1950	10	230	125	1714 1633	155.8 163.3
	1964	10	230	114	1609	160.9
	1997	11	562	374	4019	365.4
	1998	11	574	414	4534	412.2
	1999 2000	11 11	468 564	304 322	3289 3689	299.0 335.4
	2006	13	436	273	3597	276.7
	2007	13	528	331	3743	287.9
	Tatal	D <i>ff</i>				
	Year	Offense Games	Att	Yards	PGAvg.	
	1998	11	911	5876	534.2	
	2000	11	869	4900	445.5	
	Duchi	ng Defens	-			
	Year	Games	Atts	Yards	PGAvg.	
	1949	11	455	788	71.6	
	1977	11	493	1322	120.2	
	Dacci	ng Defens				
	Year	Games	Att	Comp	Yards	PGAvg.
	1981	11	236	123	1405	127.7
	Total	Defense				
	Year	Games	Att	Yards	PGAv	7.
	1949	11	661	1692	153.8	
	1950	11	674	1895	172.2	
	1977	11	728	2590	235.5	
	Punt F	Returns				
	Year	Games	No.	Yards	TD	Avg.
	1989	11	33	398	1	12.1
	1999 2002	11 12	18 40	248 625	1 4	13.8 15.6
	2002	12	23	395	4	17.2
	2006	13	18	368	1	20.4
	Vieleef	f Detune	_			
	Year	ff Returns Games	No.	Yards	TD	Avg.
	1994	11	54	1263	1	23.4
	2008	13	44	1161	2	26.4
	Penal	ty Yards				
	Year	Games	Pen.	Yards	Yds/Gm	
	1991	11	38	342	31.09	
	1993	11 11	38 64	320	29.09	
	1995 2009	13	58	508 502	46.18 38.62	
				0.02	20.02	
	First D		Circle D -	FD/0		
	Year 1997	Games 1 11	First Downs 281	FD/Gm 25.5		
	1998	11	292	26.5		
	2007	13	335	25.8		
	Time	of Posses	alan			
	Year		OP per Gam	e		
	1998		32:56	C		
	Net Pu Year	Punts	Net Yds.	Avg.		
	1999	49	1956	39.9		
	2002	71	2847	40.1		
	Turner	vor Marriel	-			
	Year	ver Margi Games	n Gained	Lost	Margin	PGAvg.
	2006	13	32	17	+15	+1.15
	Fewes Year	st Sacks A Games	No.	Yards	PGAvg.	
	2008	13	13	88	1.0	
		f f Covera Kickoffs	je Yds.	Pot Vdc	ТВ	Not Aug
	Year 2008	ΚΙCΚΟΠS 61	Yas. 4078	Ret. Yds. 730	1B 23	Net Avg. 47.3

CAREER LEADERS

CAREER TOTAL OFFENSE LEADERS

No.	Player	Years	Rush	Pass	Plays	Yards
1.	Jared Lorenzen	2000-03	283	10,354	1793	10,637
2.	Andre' Woodson	2004-07	-490	9360	1510	8,870
3.	Tim Couch	1996-98	-275	8435	1338	8,160
4.	Mike Hartline	2007-10	-20	5680	930	5,660
5.	Bill Ransdell	1983-86	-108	5564	996	5,456
6.	Patrick Towles	2012, 2014-15	353	5099	986	5,452
7.	Pookie Jones	1991-93	854	3459	871	4,313
8.	Rick Norton	1963-65	-375	4514	812	4,139
9.	Babe Parilli	1949-51	-248	4351	684	4,103
10.	Randy Jenkins	1979-83	-306	4148	870	3,8





Jared Lorenzen (left) is Kentucky's all-time leader in passing and total offense, while Sonny Collins is UK's all-time rushing leader with 3,835 yards.

CAREER RUSHING LEADERS

No.	Player	Years	Att	Yards	Avg	TD		
1.	Sonny Collins	1972-75	777	3,835	4.9	26		
2.	Moe Williams	1993-95	618	3,333	5.4	26		
3.	Rafael Little	2004-07	580	2,996	5.2	16		
4.	Mark Higgs	1984-87	532	2,892	5.4	25		
5.	George Adams	1981-84	638	2,648	4.2	25		
6.	Derrick Locke	2007-10	518	2,618	5.1	22		
7.	Artose Pinner	1999-2002	438	2,105	4.8	17		
8.	Marc Logan	1983-86	389	1,769	4.5	11		
9.	Derrick Ramsey	1975-77	446	1,764	3.9	25		
10.	Anthony White	1996-99	364	1,758	4.8	11		
11.	Rodger Bird	1963-65	397	1,699	4.2	21		
12.	Derek Homer	1997-2000	353	1,689	4.8	11		

Annual Total Offense Leaders

				IUEI 9	
Yr	Player	Rush	Pass	Plays	Yds
2015	Patrick Towles	64	2148	397	2212
2014	Patrick Towles	303	2718	538	3021
2013	Jalen Whitlow	457	1033	266	1490
2012 2011	Jalen Whitlow Morgan Newton	206 272	801 793	229 252	1007 1065
2011	Mike Hartline	-35	3178	437	3143
2010	Derrick Locke	907	41	196	948
2008	Mike Hartline	-9	1666	335	1657
2007	Andre' Woodson	-193	3708	587	3516
2006	Andre' Woodson	-137	3515	489	3378
2005	Andre' Woodson	-133	1644	310	1511
2004	Shane Boyd	297	1328	365	1625
2003 2002	Jared Lorenzen Jared Lorenzen	75 -51	2221 2267	425 367	2296 2251
2002	Jared Lorenzen	119	2179	346	2298
2000	Jared Lorenzen	140	3687	635	3827
1999	Dusty Bonner	-141	3266	576	3125
1998	Tim Couch	-124	4275	617	4151
1997	Tim Couch	-125	3884	613	3759
1996	Billy Jack Haskins	23	967	259	990
1995	Moe Williams Antonio O'Ferral	1600	0 642	294	1600
1994 1993	Pookie Jones	167 288	1071	162 293	809 1359
1992	Pookie Jones	295	1434	343	1729
1991	Pookie Jones	271	954	235	1225
1990	Freddie Maggard	-23	1051	224	1028
1989	Freddie Maggard	-69	1515	334	1446
1988	Glenn Fohr	9	1260	255	1269
1987	Mark Higgs	1278	0	193	1278
1986 1985	Bill Ransdell Bill Ransdell	30 -24	1610 1744	347 273	1640 1720
1985	Bill Ransdell	-24 -60	1744	301	1688
1983	Randy Jenkins	-85	1272	242	1187
1982	Randy Jenkins	-93	933	234	840
1981	Randy Jenkins	-177	1079	209	902
1980	Larry McCrimmon	0	1060	159	1060
1979	Shawn Donigan	847	0	187	847
1978 1977	Larry McCrimmon Derrick Ramsey	-65 618	752 892	160 315	687 1510
1976	Derrick Ramsey	771	659	290	1430
1975	Sonny Collins	1150	0	248	1150
1974	Mike Fanuzzi	909	438	262	1347
1973	Sonny Collins	1213	0	224	1213
1972	Dinky McKay	94	879	286	973
1971	Bernie Scruggs	374	554	216	972
1970	Bernie Scruggs	115	1181	308	1246 1000
1969 1968	Bernie Scruggs Stan Forston	31 78	969 643	299 177	721
1967	Dave Bair	85	634	210	719
1966	Terry Beadles	109	725	214	834
1965	Rick Norton	-117	1823	271	1706
1964	Rick Norton	-195	1514	272	1319
1963	Rick Norton	-63	1177	269	1114
1962 1961	Jerry Woolum Jerry Woolum	-133 -75	1100 892	234 152	967 817
1961	Jerry Woolum	26	767	162	817 793
1959	Charles Sturgeon	417	0	101	417
1958	Jerry Eisaman	83	449	87	532
1957	Bobby Cravens	669	12	142	681
1956	Bobby Cravens	338	0	78	338
1955	Bob Hardy	64	777	192	841
1954	Bob Hardy	122	887	199	1009
1953 1952	Ralph Paolone Allen Felch	620 623	0 0	108 130	620 623
1952	Babe Parilli	-161	1643	269	1482
1950	Babe Parilli	54	1627	234	1681
1949	Babe Parilli	-141	1081	181	940
1948	George Blanda	-49	967	136	918
1947	Don Phelps	416	89	84	505
1946	Phil Cutchin	140	399	110	539

KENTUCKY.

177

¥k.

Annual Rushing Leaders

	laarnashing				
Yr	Player	Att	Yards	Avg	TD
2015	S. "Boom" Williams	121	855	7.1	6
2014	S. "Boom" Williams	74	486	6.6	5
2013	Jojo Kemp	100	482	4.8	3
2012	Raymond Sanders	125	669	5.4	5
2011	CoShik Williams	118	486	4.1	3
2010	Derrick Locke	166	887	5.3	10
2009	Derrick Locke	195	907	4.7	6
2008	Tony Dixon	132	430	3.3	7
2007	Rafael Little	190	1013	5.3	3
2006	Rafael Little	140	673	5.0	3
2005	Rafael Little	197	1045	5.3	9
2004	Shane Boyd	102	297	2.9	5
2003	Arliss Beach	103	366	3.6	8
2002	Artose Pinner	283	1414	5.0	13
2001	Artose Pinner	100	441	4.4	4
2000	Chad Scott	130	611	4.7	4
1999	Anthony White	121	562	4.6	5
1998	Derek Homer	137	716	5.2	7
1997	Anthony White	129	723	5.6	4
1996	Derick Logan	190	700	3.7	5
1995	Moe Williams	294	1600	5.4	17
1995	Moe Williams	160	805	5.0	4
1994	Moe Williams	164	928	5.7	5
				5.7 3.9	5 4
1992	Terry Samuels	98	380	3.9 4.0	4
1991 1990	Terry Samuels	77	307		
	Al Baker	170	780	4.6	10
1989	Alfred Rawls	185	893	4.8	9
1988	Alfred Rawls	101	477	4.7	7
1987	Mark Higgs	193	1278	6.6	10
1986	Ivy Joe Hunter	103	621	6.0	6
1985	Marc Logan	175	715	4.1	3
1984	George Adams	253	1085	4.2	13
1983	George Adams	166	763	4.6	7
1982	George Adams	185	720	3.9	5
1981	Lawrence Lee	78	275	3.5	1
1980	Randy Brooks	166	578	3.5	3
1979	Shawn Donigan	187	847	4.5	4
1978	Freddie Williams	89	313	3.5	1
1977	Derrick Ramsey	159	618	3.9	13
1976	Derrick Ramsey	187	771	4.1	10
1975	Sonny Collins	248	1150	4.6	5
1974	Sonny Collins	177	970	5.5	5
1973	Sonny Collins	224	1213	5.4	13
1972	Sonny Collins	128	502	3.9	3
1971	Lee Clymer	96	455	4.7	3
1970	Lee Clymer	118	441	3.7	0
1969	Roger Gann	180	646	3.6	3
1968	Dicky Lyons	134	392	2.9	8
1967	Dicky Lyons	138	473	3.4	8
1966	Bob Windsor	101	356	3.5	2
1965	Rodger Bird	179	646	3.6	12
1964	Rodger Bird	133	671	5.0	7
1963	Rodger Bird	85	382	4.5	2
1962	Darrell Cox	81	363	4.4	1
1961	Gary Steward	79	285	3.6	3
1960	Charles Sturgeon	58	291	5.0	3
1959	Charles Sturgeon	101	417	4.1	2
1958	Bobby Cravens	104	441	4.2	2
1957	Bobby Cravens	141	669	4.7	4
1956	Bobby Cravens	78	338	4.3	0
1955	Bob Dougherty	94	401	4.3	0
1954	Dick Rushing	75	369	4.9	2
1953	Ralph Paolone	108	620	5.7	4
1952	Allen Felch	130	623	4.8	0
1951	Tom Fillion	117	671	5.7	4
1950	Bill Leskovar	118	673	5.7	3
1930	Bill Leskovar	152	722	4.7	5
1949	Ralph Genito	54	327	6.0	-
1948	Don Phelps	54 80	416	5.2	-
1947	Don Phelps	80 57	271	5.2 4.7	-
1040	2 on meips	3,	2/1		

CAREER RUSHING LEADERS (CONTINUED)

No.	Player	Years	Att	Yards	Avg	TD
13.	Ivy Joe Hunter	1985-88	361	1,687	4.7	19
14.	Bill Leskovar	1949-51	324	1,664	5.1	9
15.	Steve Campassi	1972-75	370	1,609	4.3	8
16.	Raymond Sanders	2010-13	340	1,542	4.5	11
17.	Al Baker	1986-90	378	1,534	4.1	15
18.	Mike Fanuzzi	1971-74	344	1,484	4.3	16
19.	Bobby Cravens	1956-58	323	1,448	4.5	6
20.	Tony Dixon	2004, 2006-08	345	1,388	4.0	16
21.	Alfred Rawls	1988-89	286	1,370	4.8	16
22.	Jojo Kemp	2013-present	268	1,360	5.1	13
23.	S. "Boom" Williams	2014-present	195	1,341	6.9	11
24.	Randy Brooks	1976-80	358	1,314	3.7	6
25.	Randall Cobb	2008-10	228	1,313	5.8	22
26.	Don Phelps	1946-49	295	1,297	4.4	15
27.	Chris Hill	1975-78	260	1,264	4.9	4
28.	Rod Stewart	1975-78	268	1,250	4.7	9
29.	Doug Kotar	1971-73	293	1,167	3.9	5
30.	Damon Hood	1991-94	281	1,144	4.1	9
31.	Shawn Donigan	1978-82	264	1,120	4.2	4
32.	Roger Gann	1967-69	281	1,047	3.7	4
33.	Dicky Lyons	1966-68	328	1,042	3.2	18
34.	Tom Fillion	1951-53	208	1,017	4.9	8
35.	Terry Samuels	1990-93	247	1,012	4.1	5

CAREER PASSING LEADERS

No.	Player	Years	Com	Att	Int	Pct	Yards	TD
1.	Jared Lorenzen	2000-03	862	1514	41	.569	10,354	78
2.	Andre' Woodson	2004-07	791	1278	25	.619	9,360	79
3.	Tim Couch	1996-98	795	1184	35	.671	8,435	74
4.	Mike Hartline	2007-10	523	855	25	.612	5,680	38
5.	Bill Ransdell	1983-86	469	816	29	.575	5,564	22
6.	Patrick Towles	2012, 2014-15	427	759	24	.563	5,099	24
7.	Rick Norton	1963-65	298	598	44	.498	4,514	26
8.	Babe Parilli	1949-51	331	592	37	.559	4,351	50
9.	Randy Jenkins	1979-83	363	699	53	.519	4,148	24
10.	Pookie Jones	1991-93	263	504	19	.522	3,459	16
11.	Dusty Bonner	1997, 99	313	479	13	.653	3,380	26
12.	Maxwell Smith	2011-13	292	486	9	.608	3,070	21
13.	Jerry Woolum	1960-62	216	407	24	.531	2,759	11
14.	Bernie Scruggs	1969-71	239	493	31	.485	2,704	13
15.	Freddie Maggard	1988-91	239	419	19	.570	2,566	12



CAREER RECEPTIONS LEADERS

No.	Player	Years	Rec	Yards	Avg	TD
1.	Craig Yeast	1995-98	208	2899	13.9	28
2.	Derek Abney	2000-03	197	2339	11.9	18
3.	Anthony White	1996-99	194	1520	7.8	8
4.	Keenan Burton	2003-07	189	2376	12.6	25
5.	Randall Cobb	2008-10	144	1661	11.5	13
6.	Dicky Lyons, Jr.	2004, 06-08	141	1752	12.5	18
7.	La'Rod King	2009-12	134	1706	12.7	17
8.	Jacob Tamme	2004-07	133	1417	10.7	11
9.	Rafael Little	2004-07	131	1324	10.1	4
10.	Derek Homer	1997-2000	129	1052	8.2	2

CAREER RECEIVING YARDAGE LEADERS

No.	Player	Years	Rec	Yards	Avg	TD
1.	Craig Yeast	1995-98	208	2,899	13.9	28
2.	Keenan Burton	2003-07	189	2,376	12.6	25
3.	Derek Abney	2000-03	197	2,339	11.9	18
4.	Dicky Lyons, Jr.	2004, 2006-08	141	1,752	12.4	18
5.	Quentin McCord	1996, 1998-2000	112	1,743	15.6	15
6.	La'Rod King	2009-12	134	1,706	12.7	17
7.	Randall Cobb	2008-10	144	1,661	11.5	13
8.	Anthony White	1996-99	194	1,520	7.8	8
9.	Felix Wilson	1977-79	90	1,508	16.8	10
10.	Tom Hutchinson	1960-62	94	1,483	15.7	9
11.	Kevin Coleman	1995-98	107	1,428	13.3	13
12.	Larry Seiple	1964-66	72	1,422	19.8	10
13.	Jacob Tamme	2004-07	133	1,417	10.6	11
14.	Rafael Little	2004-07	131	1,324	10.1	5
15.	James Whalen	1997-99	120	1,324	11.0	13
16.	Rick Kestner	1963-65	82	1,280	15.6	10
17.	Chris Matthews	2009-10	93	1,289	13.9	12
18.	Derek Smith	1999-2001	89	1,224	13.8	9
19.	Phil Logan	1987-90	83	1,219	14.7	7
20.	Steve Meilinger	1951-53	75	1,210	16.1	17
21.	Steve Johnson	2006-07	72	1,200	16.6	14
22.	Javess Blue	2013-14	72	1,111	15.4	9
23.	Derek Homer	1997-2000	129	1,052	8.2	2
24.	Demarco Robinson	2011-14	86	1,028	12.0	3


CAREER ALL-PURPOSE YARDAGE LEADERS

No.	Player	Years	Rush	Rec	PRET	KOR	Yards
1.	Derek Abney	2000-03	160	2339	1042	2315	5856
2.	Rafael Little	2004-07	2996	1324	854	169	5343
3.	Derrick Locke	2007-10	2618	883	8	1464	4973
4.	Randall Cobb	2008-10	1313	1661	619	1081	4674
5.	Craig Yeast	1995-98	125	2899	211	1045	4280
6.	Keenan Burton	2003-07	25	2376	90	1715	4206
7.	Sonny Collins	1972-75	3835	105	0	183	4123
8.	George Adams	1981-84	2648	609	0	823	4080
9.	Moe Williams	1993-95	3333	313	0	73	3719
10.	Dicky Lyons, Sr.	1966-68	1042	287	1065	1188	3582


Annual Passing Leaders

Annual Passing Leaders									
Yr	Player	Com-Att-Int	Pct.	Yds	TD				
2015	Patrick Towles	183-326-14	.561	2148	9				
2014	Patrick Towles	225-393-9	.573	2718	14				
2013	Maxwell Smith	105-183-1	.574	1276	9				
2012	Maxwell Smith	103-150-4	.687	975	8				
2011	Maxwell Smith	84-153-4	.549	819	4				
2010	Mike Hartline	268-405-9	.662	3178	23				
2009	Mike Hartline	79-133-7	.594	802	6				
2008	Mike Hartline	172-311-8	.553	1666	9				
2007	Andre' Woodson	327-518-11	.631	3709	40				
2006	Andre' Woodson	264-419-7	.630	3515	31				
2005	Andre' Woodson	146-253-6	.577	1644	6				
2004	Shane Boyd	138-263-9	.525	1328	7				
2003	Jared Lorenzen	191-336-8	.568	2221	16				
2002	Jared Lorenzen	183-327-5	.560	2267	24				
2001	Jared Lorenzen	167-292-7	.572	2179	19				
2001	Jared Lorenzen	321-559-21	.574	3687	19				
1999	Dusty Bonner	303-465-13	.652	3266	26				
1998	Tim Couch	400-553-15	.723	4275	36				
1997	Tim Couch	363-547-19	.664	3884	37				
1996	Billy Jack Haskins	93-175-5	.531	967	5				
1995	Billy Jack Haskins	93-154-6	.604	1176	4				
1994	Antonio O'Ferral	48-107-6	.449	642	7				
1993	Pookie Jones	85-163-7	.522	1071	8				
1992	Pookie Jones	97-203-8	.478	1434	5				
1991	Pookie Jones	81-138-4	.587	954	3				
1990	Freddie Maggard	109-188-7	.580	1051	6				
1989	Freddie Maggard	130-231-12	.563	1515	6				
1988	Glenn Fohr	91-201-12	.453	1260	5				
1987	Glenn Fohr	74-163-8	.454	973	6				
1986	Bill Ransdell	151-256-9	.589	1610	3				
1985	Bill Ransdell	133-231-6	.576	1744	5				
1984	Bill Ransdell	148-266-11	.556	1748	11				
1983	Randy Jenkins	118-203-10	.581	1272	10				
1982	Randy Jenkins	92-187-2	.492	933	2				
1981	Randy Jenkins	84-170-8	.494	1079	6				
1980	, Larry McCrimmon	69-137-10	.504	1060	3				
1979	Terry Henry	30-76-6	.395	408	5				
1978	Larry McCrimmon	35-106-11	.330	752	8				
1977	Derrick Ramsey	74-156-6	.484	892	6				
1976	Derrick Ramsey	51-103-6	.495	659	7				
1975	Cliff Hite	35-101-3	.347	430	2				
1974	Mike Fanuzzi	32-83-5	.386	438	4				
1973	Mike Fanuzzi	33-84-4	.393	572	5				
1972	Dinky McKay	80-185-15	.432	879	1				
1971	Bernie Scruggs	44-102-8	.431	554	3				
1970	Bernie Scruggs	115-209-12	.550	1181	7				
1969	Bernie Scruggs	80-183-11	.430	969	3				
1969	Stan Forston	48-129-12	.430	969 643	3 1				
					1				
1967	Dave Bair	66-164-21	.403	634 725	3 5				
1966 1965	Terry Beadles	47-113-13 113-214-16	.416						
	Rick Norton		.528	1823	11				
1964	Rick Norton	106-202-10	.524	1514	9				
1963	Rick Norton	79-182-18	.412	1177	6				
1962	Jerry Woolum	83-157-9	.528	1100	4				
1961	Jerry Woolum	70-125-7	.560	892	4				
1960	Jerry Woolum	63-125-8	.504	767	3				
1959	Lowell Hughes	30-67-5	.448	375	1				
	Jerry Eisaman	29-71-5	.414	310	4				
1958	Jerry Eisaman	30-53-2	.566	449	3				
	Lowell Hughes	36-72-6	.500	437	2				
1957	Lowell Hughes	40-83-9	.482	447	2				
1956	Delmar Hughes	14-42-3	.333	206	3				
1955	Bob Hardy	58-106-5	.547	777	8				
1954	Bob Hardy	57-108-11	.527	887	5				
	Bob Hardy	24-47-3	.510	418	5				
1953	Dick Shatto	19-54-3	.354	221	2				
1953 1952		136-239-12	.569	1643	19				
	Babe Parilli	130-239-12							
1952 1951				1627	23				
1952 1951 1950	Babe Parilli	114-203-12	.561	1627 1081					
1952 1951 1950 1949	Babe Parilli Babe Parilli	114-203-12 81-150-13	.561 .540	1081	8				
1952 1951 1950	Babe Parilli	114-203-12	.561		23 8 7 5				

KENTUCKY, 179



Derek Abney set numerous NCAA, SEC, and Kentucky records for kick returns and all-purpose yardage.



Craig Yeast ended his Wildcat career as the all-time SEC leader in pass receptions.

180

KENTUCKY.

ŦŁ.

CAREER SCORING LEADERS

No.	Player	Years	TD	FG	PAT	Pts
1.	Lones Seiber	2006-09	0	49	158	305
2.	Joey Worley	1984-87	0	57	75	246
3.	Seth Hanson	1997-98, 2000-01	0	35	127	232
4.	Taylor Begley	2002-05	0	36	118	226
	Randall Cobb	2008-10	37	0	2	226
6.	Craig Yeast	1995-98	32	0	0	192
7.	Craig McIntosh	2009-12	0	31	81	174
8.	Doug Pelfrey	1990-92	0	34	65	167
9.	George Adams	1981-84	27	0	2	166
10.	Austin MacGinnis	2014-present	0	34	63	165
11.	Moe Williams	1993-95	27	0	1	164

CAREER PUNTING LEADERS (MIN. 75)

No.	Player	Years	Punts	Yards	Avg	Long
1.	Glenn Pakulak	2000-02	134	5954	44.4	71
2.	Paul Calhoun	1981-84	198	8432	42.6	80
3.	Ryan Tydlacka	2008-09	212	8880	41.9	73
4.	Landon Foster	2012-15	256	10,693	41.8	60
5.	Tim Masthay	2005-08	207	8313	40.159	72
6.	Anthony Thornton	2002-04	95	3815	40.158	58
7.	George Blanda	1946-48	149	5926	39.771	62
8.	Lou Michaels	1955-57	122	4852	39.770	71
9.	Bill Hawk	1989-91	185	7348	39.71	75
10.	Jay Tesar	1985-88	157	6229	39.67	67

CAREER PUNT RETURN LEADERS (MIN. 40)

No.	Player	Years	Ret.	Yards	Avg	TD	LP
1.	Dicky Lyons, Sr.	1966-68	69	1065	15.43	3	97
2.	Rafael Little	2004-07	60	854	14.23	1	84
3.	Don Phelps	1946-49	64	780	12.187	1	88
4.	Andy Molls	1979-82	43	524	12.186	1	87
5.	Derek Abney	2000-03	88	1042	11.84	6	86

CAREER KICKOFF RETURN LEADERS (MIN. 30)

No.	Player	Years	Ret.	Yards	Avg	TD	LP
1.	Derrick Locke	2007-10	54	1464	27.11	2	100
2.	Calvin Bird	1958-60	37	1001	27.05	1	89
3.	Keenan Burton	2003-07	67	1715	25.60	1	100
4.	Craig Yeast	1995-98	42	1045	24.88	3	100
5.	Randall Cobb	2008-10	44	1081	24.57	0	46

CAREER INTERCEPTION LEADERS

No.	Player	Years	Int	Yards	Avg	TD
1.	Darryl Bishop	1971-73	14	376	26.9	2
2.	Wilbur Jamerson	1947-50	11	310	28.2	1
	Tony Mayes	1983-86	11	74	6.7	0
4.	Larry Carter	1977-79	10	176	17.6	0
	Buzz Burnam	1970-72	10	57	5.7	0
	Marcus McClinton	2004-08	10	55	5.5	0



SEASON TOTAL OFFENSE LEADERS

No.	Player	Year	Rush	Pass	Plays	Yards
1.	Tim Couch	1998	-124	4275	617	4151
2.	Jared Lorenzen	2000	140	3687	635	3827
3.	Tim Couch	1997	-125	3884	613	3759
4.	Andre' Woodson	2007	-193	3709	587	3516
5.	Andre' Woodson	2006	-137	3515	489	3378
6.	Mike Hartline	2010	-35	3178	437	3143
7.	Dusty Bonner	1999	-141	3266	576	3125
8.	Patrick Towles	2014	303	2718	538	3021
9.	Jared Lorenzen	2001	119	2179	346	2298
10.	Jared Lorenzen	2003	75	2221	425	2296

SEASON RUSHING LEADERS

No.	Player	Year	Rush	Yards	Avg	TD
1.	Moe Williams	1995	294	1600	5.4	17
2.	Artose Pinner	2002	283	1414	5.0	13
3.	Mark Higgs	1987	193	1278	6.6	10
4.	Sonny Collins	1973	224	1213	5.4	13
5.	Sonny Collins	1975	248	1150	4.6	5
6.	George Adams	1984	253	1085	4.2	13
7.	Rafael Little	2005	197	1045	5.3	9
8.	Rafael Little	2007	190	1013	5.3	3
9.	Sonny Collins	1974	177	970	5.5	5
10.	Moe Williams	1993	164	928	5.7	5

SEASON PASSING LEADERS

No.	Player	Year	Com	Att	Int	Pct	Yards	TD
1.	Tim Couch	1998	400	553	15	.723	4275	36
2.	Tim Couch	1997	363	547	19	.664	3884	37
3.	Andre' Woodson	2007	327	518	11	.631	3709	40
4.	Jared Lorenzen	2000	321	559	21	.573	3687	19
5.	Andre' Woodson	2006	264	419	7	.630	3515	31
6.	Dusty Bonner	1999	303	465	13	.652	3266	26
7.	Mike Hartline	2010	268	405	9	.662	3178	23
8.	Patrick Towles	2014	225	393	9	.573	2718	14
9.	Jared Lorenzen	2002	183	327	5	.560	2267	24
10.	Jared Lorenzen	2003	191	336	8	.568	2221	16

SEASON RECEIVING LEADERS

No.	Player	Year	Rec	Yards	Avg	TD
1.	James Whalen	1999	90	1019	11.3	10
2.	Craig Yeast	1998	85	1311	15.4	14
3.	Randall Cobb	2010	84	1017	12.1	7
4.	Anthony White	1998	78	582	7.5	1
5.	Keenan Burton	2006	77	1036	13.5	12
6.	Craig Yeast	1997	73	873	12.0	10
7.	Derek Abney	2001	66	741	11.2	6
	Keenan Burton	2007	66	741	11.2	9
9.	Chris Matthews	2010	61	925	15.2	9
10.	Steve Johnson	2007	60	1041	17.4	13

Annual Receiving Leaders

	ual Receiving	,			
Yr	Player	Rec	Yards	Avg	TD
2015	Dorian Baker	55	608	11.1	3
2014	Ryan Timmons	45	536	11.9	2
2013	Javess Blue	43	586	13.6	4
2012	La'Rod King	48	488	10.2	4
2011	La'Rod King	40	598	14.9	7
2010 2009	Randall Cobb Randall Cobb	84 39	1017 447	12.1 11.5	7 4
2009	Dicky Lyons, Jr.	33	264	8.0	2
2008	Keenan Burton	66	741	11.2	9
2006	Keenan Burton	77	1036	13.5	12
2005	Rafael Little	46	449	9.8	0
2004	Glenn Holt	49	415	8.5	3
2003	Derek Abney	51	616	12.1	5
2002	Aaron Boone	41	706	17.2	10
2001	Derek Abney	66	741	11.2	6
2000	Derek Smith	50	716	14.3	5
1999	James Whalen	90	1019	11.3	10
1998	Craig Yeast	85	1311	15.4	14
1997	Craig Yeast	73	873	12.0	10
1996	Craig Yeast	26	378	14.5	2
1995	Craig Yeast	24	337	14.0	2
1994	Leon Smith	27	375	13.9	2
1993	Alfonzo Browning	20 20	335 294	16.8 14.7	4 1
1992	Mark Chatmon Kurt Johnson	20	294 318	14.7	1
1992	Neal Clark	20 47	647	13.9	3
1990	Phil Logan	37	565	15.3	4
1989	Phil Logan	28	337	12.0	1
1988	Ivy Joe Hunter	17	160	9.4	0
1987	Charlie Darrington	26	365	14.0	2
1986	Cornell Burbage	24	331	13.8	0
1985	Marc Logan	32	314	9.8	2
1984	George Adams	33	330	10.0	1
1983	Oliver White	26	252	9.7	0
1982	Robert Mangas	22	293	13.2	2
1981	Rick Massie	29	448	15.4	1
1980	Jim Campbell	33	394	11.9	4
1979	Felix Wilson	33	534	16.2	3
1978	Felix Wilson	43	727	16.9	4
1977	Dave Trosper	25	340	13.6	2 0
1976 1975	Randy Burke Vin Hoover	15 18	152 198	10.1 11.0	1
1974	Randy Burke	12	138	10.6	1
1973	Elmore Stephens	16	282	17.6	4
1972	Jack Alvarez	41	487	11.9	0
1971	Jim Grant	10	205	20.5	1
	Lee Clymer	10	155	15.5	1
1970	Jim Grant	24	251	10.4	0
	David Hunter	24	224	9.3	2
1969	Jim Grant	33	344	10.4	1
1968	Phil Thompson	29	397	13.7	0
	Vic King	29	375	12.9	1
1967	Phil Thompson	36	377	10.5	2
1966	Larry Seiple	28	499	17.8	4
1965	Bob Windsor	30	426	14.2	2
1964	Rick Kestner	42	639	15.2	6
1963	Darrell Cox	20	333	16.7	2
1962 1961	Tom Hutchinson Tom Hutchinson	32 32	485 543	15.1 16.9	1 4
1961	Tom Hutchinson	32 30	543 455	15.2	4
1900	Calvin Bird	30 16	455 151	9.4	4
1958	Calvin Bird	21	373	17.8	4
1957	Jim Urbaniak	13	194	14.9	3
	Bobby Cravens	13	143	11.0	0
1956	Doug Shively	7	107	15.3	1
1955	H. Schnellenberger	20	287	14.3	6
1954	H. Schnellenberger	19	254	13.4	3
1953	Steve Meilinger	18	308	17.1	3
1952	Steve Meilinger	16	326	20.4	6
1951	Steve Meilinger	41	576	14.0	8
1950	Al Bruno	38	589	15.5	10
1949	Al Bruno	12	224	18.7	0
1040	Nick Odlivak	12	108	9.0	1
1948	Wallace Jones Wallace Jones	19 0	243	12.8	5 2
1947	Not available	9	93 -	10.3 -	-
1946					

KENTUCKY



t70

t70 t70

Annual All-Purpose Leaders

_						
Yr	Player	Rush	Rec	PRet	KOR	Total
2015	S. "Boom" Williams		74	0	0	929
2014	S. "Boom" Williams		162	0	511	1,159
2013	Javess Blue	19	586	20	510	1,135
2012	Raymond Sanders	669	111	0	223	1,003
2011	Mychal Bailey	0	0	0	600	600
2010	Randall Cobb	424	1017	219	736	2,396
2009	Derrick Locke	907	284	0	639	1,830
2008	Derrick Locke	303	195	0	314	812
2007	Rafael Little	1013	347	127	0	1,487
2006	Keenan Burton	-7	1036	51	765	1,845
2005	Rafael Little	1045	449	355	133	1,982
2004	Glenn Holt	117	415	0	0	532
2003	Derek Abney	148	616	285	772	1,821
2002	Derek Abney	5	569	544	804	1,922
2001	Derek Abney	0	741	212	739	1,692
2000	Chad Scott	611	263	0	23	895
1999	Anthony White	562	469	0	134	1,165
1998	Craig Yeast	87	1311	33	410	1,841
1997	Craig Yeast	14	873	109	345	1,341
1996	Derick Logan	700	63	0	0	763
1995	Moe Williams	1,600	153	0	73	1,826
1994	Kio Sanford	-5	145	202	820	1,162
1993	Moe Williams	928	41	0	0	969
1992	Kurt Johnson	-3	318	187	330	832
1991	Kurt Johnson Al Baker	52	385	129	406	972
1990	Al Baker Alfred Rawls	780 893	317	0	0	1,097
1989			182	0	0 272	1,075
1988	Ivy Joe Hunter	451	160	0		883
1987 1986	Mark Higgs	1,278	123	0 0	0 158	1,401
	Marc Logan	546 715	155			859
1985 1984	Marc Logan		314	0 0	285 274	1,314
	George Adams	1,085 763	330 154	0	151	1,689
1983	George Adams					1,068
1982 1981	George Adams Rick Massie	720	43 448	0 0	345 0	1,108
		0 578	448 180	0	42	448 800
1980 1979	Randy Brooks Chris Jones	578 770	85	0	42 17	800 872
1979	Felix Wilson	0	85 727	0	0	727
1977	Derrick Ramsey	618	0	0	0	618
1976	Chris Hill	606	93	-7	270	962
1975	Sonny Collins	1,150	-1	0	40	1,189
1974	Sonny Collins	970	23	0	73	1,066
1974	Sonny Collins	1,213	23 64	0	70	1,347
1972	Doug Kotar	361	-1	0	244	604
1972	Doug Kotar	375	40	0	589	1,004
1970	David Hunter	49	224	0	489	762
1969	Roger Gann	646	329	0	391	1,366
1968	Dicky Lyons	392	201	256	447	1,396
1967	Dicky Lyons	473	76	390	474	1,413
1966	Larry Seiple	256	499	0	120	875
1965	Larry Seiple	446	635	0	159	1,240
1964	Rodger Bird	671	191	147	195	1,204
1963	Rodger Bird	382	208	45	332	967
1962	Darrell Cox	363	310	131	296	1,100
1961	Tom Hutchinson	0	543	0	0	543
1960	Calvin Bird	129	222	119	344	814
1950	Calvin Bird	336	151	169	426	1,082
1959	Calvin Bird	168	373	109	231	790
1958	Bobby Cravens	669	143	78	231	1,129
1957	Bobby Cravens	338	0	90	180	608
1955	Don Netoskie	276	112	119	175	682
1955	Dick Mitchell	361	27	109	158	655
1954	Steve Meilinger	336	308	67	127	838
1953	Steve Meilinger	382	326	0	41	749
1952	Harry Jones	361	104	64	435	964
1991	. any somes	501	104	04	-55	504

Rusł	Rushing				
t91	Harry Jones vs. George Washington, 1951				
t88	Jalen Whitlow vs. Alabama Staet, 2013				
88	Bernie Scruggs vs. Georgia, 1970				
t88	Bill Ransdell vs. Xavier, 1960				
t87	Josh Clemons vs. Central Michigan, 2011				
t85	Mark Higgs vs. Utah State, 1987				
t85	Don Phelps vs. Michigan State, 1946				
t84	Mark Higgs vs. Vanderbilt, 1984				
t83	Derrick Locke vs. Vanderbilt, 2010				
t83	Ralph Genito vs. Miami (Fla.), 1948				
t82	Pete Venable vs. Bowling Green, 1979				
t82	Bob Kosid vs. Detroit, 1963				
t80	Quentin McCord vs. South Carolina, 1998				
t80	Ken Northington vs. Vanderbilt, 1974				
t79	Donald Russell vs. Eastern Kentucky, 2009				
76	Moe Williams vs. South Carolina, 1995				
t76	Mark Higgs vs. Rutgers, 1984				
t76	Rodger Bird vs. LSU, 1964				
t75	S. "Boom" Williams vs. Louisiana Lafayette, 2015				
t73	Braylon Heard vs. UT Martin, 2014				
t73	Randall Cobb vs. Vanderbilt, 2010				
t73	Alfred Rawls vs. LSU, 1989				
73	Rod Stewart vs. Georgia, 1978				
70	Derick Logan vs. Vanderbilt, 1996				

Moe Williams vs. Florida, 1993

Larry Seiple vs. Ole Miss, 1965

Norman Klein vs. Xavier, 1948

Duccinu

russ	ing
t97	Tim Couch/Craig Yeast vs. Florida, 1998
t92	Dave Bair/Dicky Lyons Sr. vs. Georgia, 1968
89	Jared Lorenzen/Derek Smith vs. Georgia, 2000
t88	Maxwell Smith/Javess Blue vs. Miami (Ohio), 2013
t87	Tim Couch/Kio Sanford vs. Tennessee, 1997
t86	Jared Lorenzen/Ernest Simms vs. Georgia, 2000
t83	Patrick Towles/Javess Blue vs. ULM, 2014
t83	Randy Jenkins/Allan Watson vs. Indiana, 1980
82	Bill Ransdell/Cisco Bryant vs. BGSU, 1985
t80	Andre' Woodson/Dicky Lyons Jr. vs. Louisville, 2006
t80	Dusty Bonner/Quentin McCord vs. Vanderbilt, 1999
t80	Tim Couch/Kio Sanford vs. Louisville, 1997
t80	Larry McCrimmon/Felix Wilson vs. Florida, 1978
79	Patrick Towles/Demarco Robinson vs. UT Martin, 2014
t79	Andre' Woodson/Scott MItchell vs. Indiana, 2005
t79	Matt Mumme/Garry Davis vs. Indiana, 1998
t78	Matt Mumme/Vincent Harrison vs. Vanderbilt, 1998
78	Terry Beadles/Larry Seiple vs. Tennessee, 1966
t77	Pookie Jones/Tim Calvert vs. Cincinnati, 1992
t77	Derrick Ramsey/Dave Trosper vs. Tennessee, 1975
t77	Jerry Woolum/Tom Hutchinson vs. LSU, 1961
t76	Rick Norton/Bob Windsor vs. Auburn, 1965
t75	Jared Lorenzen/Quentin McCord vs. Georgia, 2000
75	Dicky Lyons Sr./Dan Spanish vs. Vanderbilt, 1966
t75	Rick Norton/Larry Seiple vs. Houston, 1965

Punt

runus				
80	Paul Calhoun vs. Indiana, 1983			
78	Randy Jenkins vs. Tennessee, 1983			
75	Bill Hawk vs. Tennessee, 1991			
73	Ryan Tydlacka vs. Ole Miss, 2010			
72	Tim Masthay vs. Mississippi State, 2008			
71	Glenn Pakulak vs. Tennessee, 2002			
71	Kevin Kelly vs. Mississippi State, 1977			
71	John Tatterson vs. LSU, 1972			
71	Dave Hardt vs. Virginia Tech, 1969			

Lou Michaels vs. Florida, 1957 71

Field Goals

- Austin MacGinnis vs. Tennessee, 2014 54 53
- Austin MacGinnis vs. Ohio, 2014 53 Doug Pelfrey vs. Indiana, 1991
- Doug Pelfrey vs. Cincinnati, 1991 53
- 52 Taylor Begley vs. Alabama, 2004
- 52 Doug Pelfrey vs. LSU, 1992
- 52 Doug Pelfrey vs. Mississippi State, 1992
- 52 Doug Pelfrey vs. Florida, 1991
- Joey Worley vs. Wisconsin, 1984 52
- 52 Rick Strein vs. Kansas, 1981
- 52 Joe Bryant vs. Virginia Tech, 1977

LONGEST PLAYS

	PLAYS
52	John Pierce vs. Florida, 1974
51	Austin MacGinnis vs. Florida, 2014
51	Ryan Tydlacka vs. South Carolina, 2008
51	Taylor Begley vs. Florida, 2004
51	Joe Bryant vs. Georgia, 1977
51	Joe Bryant vs. Georgia, 1977
50	Craig McIntosh vs. Ole Miss, 2010
50	Craig McIntosh vs. Pittsburgh, 2010
50	Doug Pelfrey vs. Florida, 1992
50	Doug Pelfrey vs. LSU, 1991
50	Doug Pelfrey vs. Central Michigan, 1990
50	Ken Willis vs. North Carolina, 1989
50	Joey Worley vs. Vanderbilt, 1984
50	Chris Caudell vs. Kansas State, 1983
Punt	t Returns
t97	Dicky Lyons Sr. vs. Houston, 1966
t88	Larry Carter vs. Virginia Tech, 1978
t88	Don Phelps vs. Marquette, 1946
t87	Andy Molls vs. Vanderbilt, 1981
t86	Derek Abney vs. Arkansas, 2002
t85	Craig Yeast vs. South Carolina, 1997
t84	Rafael Little vs. Louisiana-Monroe, 2006
t84	Darrell Cox vs. Florida State, 1961
t80	Derek Abney vs. Mississippi State, 2003
t78	Bill Mitchell vs. Maryland, 1956
t73	Randall Cobb vs. Louisiana-Monroe, 2009
t73	Larry Carter vs. Ole Miss, 1978
t72	Dicky Lyons Sr. vs. Tennessee, 1966
t72	Harry Jones vs. Villanova, 1952
t71	Dicky Lyons Sr. vs. Auburn, 1967
t69	Derek Abney vs. Mississippi State, 2002
67	Andy Molls vs. Vanderbilt, 1981
t64	Dee Smith vs. Utah State, 1987
64	Andy Molls vs. Virginia Tech, 1982
62	Kio Sanford vs. Louisville, 1996
62	Dicky Lyons Sr. vs. West Virginia, 1966
t62	Calvin Bird vs. Tennessee, 1959
61	Mike Siganos vs. Georgia, 1975
t61 t60	Emery Clark vs. Georgia, 1949
160	Larry Carter vs. Bowling Green, 1979
Kick	off Returns
t100	Derrick Locke vs. Louisville, 2009
t100	Derrick Locke vs. Western Kentucky, 2008
t100	Keenan Burton vs. Louisville, 2006
t100	Derek Abney vs. Florida, 2002
t100	Craig Yeast vs. Florida, 1998
t100	Kurt Johnson vs. Georgia, 1989
t99	David Jones vs. East Carolina, 2008 season (2009 bowl)
t99	Rafael Little vs. Idaho State, 2005
t99 t98	
t98 t97	Doug Kotar vs. Clemson, 1971 Craig Yeast vs. Vanderbilt, 1997
96	Winston Guy vs. Georgia, 2008
96 t96	Kio Sanford vs. Northeast Louisiana, 1994
t95	Derek Abney vs. Vanderbilt, 2002
105	Create Venetice Courth Courties 100C

- Craig Yeast vs. South Carolina, 1996 t95
- Roger Gann vs. Indiana, 1969 t95
- t95 Dicky Lyons Sr. vs. LSU, 1967
- 93 Keenan Burton vs. Idaho State, 2005
- Rodger Bird vs. Virginia Tech, 1963 t92
- 91 Don Phelps vs. Georgia, 1949
- 91 Don Phelps vs. Ole Miss, 1946

Interception Returns

- 100 David Hunter vs. West Virginia, 1968 t97
- Darryl Bishop vs. Miss. State, 1972 t95 David Johnson vs. Cincinnati, 1986
- t95 Rodger Bird vs. Auburn, 1964
- t93 Don Frampton vs. Ole Miss, 1949
- t91 Greg Long vs. North Texas State, 1981
- t89 Joe Stephan vs. Florida, 1969
- 83 Darryl Bishop vs. Miss. State, 1973
- t82 Quentus Cumby vs. Indiana, 2002 t81 Dallas Owens vs. LSU, 1977
- Josh Forrest vs. Louisville, 2015 t81
- John Netoskie vs. Miami (Fla.), 1949 t80

t-touchdown

KENTUCKY. ŦŁ.



300-YARD PASSERS

Yds Player/Game

Jared Lorenzen vs. Georgia, 2000 (39-58-2, 2 TD) 528 499 Tim Couch vs. Arkansas, 1998 (47-67-1, 3 TD) 498 Tim Couch vs. Louisville, 1998 (29-39-0, 7 TD) 492 Tim Couch vs. Vanderbilt, 1998 (44-53-3, 5 TD) 476 Tim Couch vs. Tennessee, 1997 (35-50-3, 2 TD) 453 Jared Lorenzen vs. Vanderbilt. 2001 (26-37-0. 6 TD) 450 Andre' Woodson vs. Vanderbilt, 2006 (29-42-0, 4 TD) 446 Dusty Bonner vs. Louisville, 1999 (34-62-2, 3 TD) 430 Andre' Woodson vs. Tennessee, 2007 (39-62-2, 6 TD) Tim Couch vs. NE Louisiana, 1997 (34-43-1, 6 TD) 428 Dusty Bonner vs. Georgia, 1999 (33-52-1, 4 TD) 421 415 Andre' Woodson vs. Florida, 2007 (35-50-0, 5 TD) 410 Tim Couch vs. Louisiana State, 1997 (41-66-3, 4 TD) 406 Jared Lorenzen vs. Tennessee, 2001 (34-53-1, 4 TD) 406 Tim Couch vs. Florida, 1998 (40-61-2, 3 TD) Tim Couch vs. Louisville, 1997 (36-50-1, 4 TD) 398 391 Tim Couch vs. Louisiana State, 1998 (37-50-1, 3 TD) 390 Patrick Towles vs. Mississippi St., 2014 (24-43-0, 2 TD) 385 Jared Lorenzen vs. Vanderbilt, 2000 (33-55-1, 2 TD) 382 Jared Lorenzen vs. South Florida, 2000 (30-57-1, 3 TD) 377 Patrick Towles vs. UT Martin, 2014 (20-29-0, 1 TD) Jared Lorenzen vs. Georgia, 2001 (32-54-2, 3 TD) 377 Rick Norton vs. Houston, 1965 (19-35-4, 2 TD) 373 Tim Couch vs. Eastern Kentucky, 1998 (32-41-0, 5 TD) 372 Patrick Towles vs. Florida, 2014 (24-45-3, 3 TD) 369 Jared Lorenzen vs. Florida, 2000 (35-59-2, 2 TD) 363 361 Dusty Bonner vs. Tennessee, 1999 (32-50-5, 3 TD) 359 Patrick Towles vs. Auburn, 2015 (27-44-1, 0 TD) Andre' Woodson vs. La-Monroe, 2006 (25-35-0, 3 TD) 359 Andre' Woodson vs. Florida St., 2007 (32-50-1, 4 TD) 358 357 Pookie Jones vs. Mississippi St., 1992 (19-32-0, 1 TD) Tim Couch vs. Alabama, 1997 (32-49-3, 4 TD) 355 Maxwell Smith vs. Kent State, 2012 (30-39-0, 4 TD) 354 353 Mike Hartline vs. Georgia, 2010 (27-43-1, 4 TD) 349 Mike Hartline vs. South Carolina, 2010 (32-42-0, 4 TD) 349 Tim Couch vs. Mississippi State, 1997 (39-61-1, 4 TD) 348 Tim Couch vs. Florida, 1997 (33-59-3, 2 TD) 339 Jared Lorenzen vs. Indiana, 2000 (33-48-0, 2 TD) 339 Dusty Bonner vs. Connecticut, 1999 (34-40-0, 4 TD) 338 Tim Couch vs. Mississippi State, 1998 (35-45-1, 2TD) 338 Babe Parilli vs. Cincinnati, 1950 (18-29-0, 5 TD) 337 Tim Couch vs. Tennessee, 1998 (35-56-1, 2 TD) Tim Couch vs. Penn State, 1998 (30-48-2, 2 TD) 336 Andre' Woodson vs. Auburn, 2005 (26-43-1, 1 TD) 335 334 Tim Couch vs. Indiana, 1997 (24-34-0, 7 TD) Maxwell Smith vs. WKU, 2012 (37-60-4, 2 TD) 332 329 Patrick Towles vs. EKU, 2015 (29-42-2, 3 TD) Jared Lorenzen vs. Tennessee, 2000 (24-46-2, 2 TD) 328 326 Jared Lorenzen vs. Arkansas, 2003 (28-49-1, 2 TD) 326 Tim Couch vs. Georgia, 1998 (34-46-2, 2 TD) 324 Jared Lorenzen vs. Indiana, 2001 (26-47-1, 2 TD) Tim Couch vs. Georgia, 1997 (41-55-3, 1TD) 324 322 Jared Lorenzen vs. Louisville, 2000 (22-34-3, 3 TD) 322 Bill Ransdell vs. Vanderbilt, 1985 (30-56-0, 1 TD) Jared Lorenzen vs. Mississippi St., 2001 (26-46-2, 2 TD) 320 Tim Couch vs. South Carolina, 1998 (29-42-0, 3 TD) 315 Bill Ransdell vs. Bowling Green, 1985 (15-34-1, 1 TD) 313 Maxwell Smith vs. Miami (Ohio), 2013 (15-23-0, 3 TD) 310 Jared Lorenzen vs. Middle Tenn., 2002 (22-311, 3 TD) 305 Jared Lorenzen vs. S. Carolina, 2000 (34-52-2, 1 TD) 304 304 Dusty Bonner vs. Indiana, 1999 (24-31-1, 5 TD) 302 Bill Ransdell vs. Tulane, 1985 (22-34-2, 0 TD) 301 Andre' Woodson vs. FAU, 2007 (26-33-1, 5 TD) 301 Tim Couch vs. Indiana, 1998 (38-53-4, 1 TD) Mike Hartline vs. Ole Miss, 2010 (27-46-1, 2 TD) 300 300 Bill Ransdell vs. Cincinnati, 1985 (16-26-2, 2TD)

100-YARD RECEIVERS

Yds Player/Game

- Craig Yeast vs. Vanderbilt, 1998 (16) 269 206
- Craig Yeast vs. Florida, 1998 (6)
- Rick Kestner vs. Ole Miss, 1964 (9) 185 177 Chris Matthews vs. South Carolina, 2010 (12)
- 171 Randall Cobb vs. Mississippi State, 2010 (12)
- 171 Keenan Burton vs. Vanderbilt, 2006 (11)

Tim Couch threw for 300 yards in 21 of 23 games during the 1997 and 1998 seasons.

Dee Smith vs. Tennessee, 1987 (7) 170 Larry Seiple vs. Houston, 1965 (5) 167 160 Garrett Johnson vs. Auburn, 2015 (9) Quentin McCord vs. Tennessee 2000 (6) 157 157 Felix Wilson vs. Florida, 1979 (6) Al Bruno vs. Cincinnati, 1950 (6) 155 Garrett Johnson vs. Florida, 2014 (6) 154 151 James Whalen vs. Georgia, 1999 (10) 151 Larry Seiple vs. Tennessee, 1966 (7) Craig Yeast vs. Louisville, 1998 (9) 150 147 Kio Sanford vs. Tennessee, 1997 (9) 144 Greg Wimberly vs. Florida, 1980 (6) 140 Jim Campbell vs. Bowling Green, 1980 (11) Larry Seiple vs. West Virginia, 1966 (6) 136 135 Steve Parrish vs. Tennessee, 1969 (9) 135 Larry Seiple vs. Auburn, 1965 (3) 134 Steve Johnson vs. LSU, 2007 (7) Javess Blue vs. Tennessee, 2014 (6) 131 131 Lance Mickelsen vs. Northeast Louisiana, 1997 (6) Cornell Burbage vs. Miss. State, 1985 (7) 131 130 Derek Smith vs. Vanderbilt, 2001 (4) Craig Yeast vs. Northeast Louisiana, 1997 (7) 130 Tim Calvert vs. Cincinnati, 1992 (3) 130 130 Dicky Lyons Sr. vs. Georgia, 1968 (3) Calvin Bird vs. Ole Miss, 1958 (10) 130 Felix Wilson vs. Florida, 1978 (5) 129 Steve Johnson vs. Florida, 2007 (8) 128 128 Phil Logan vs. Florida, 1990 (8) Keenan Burton vs. Louisville, 2006 (4) 127 126 Quentin McCord vs. Georgia, 2000 (7) 125 Craig Yeast vs. Florida, 1997 (10) Steve Johnson vs. Florida State, 2007 (7) 124 124 Dicky Lyons Jr. vs. Florida, 2007 (8) 124 Keenan Burton vs. Central Michigan, 2006 (9) 124 Kendrick Shanklin vs. Georgia, 1999 (8) 123 Derek Abney vs. Mississippi State, 2001 (12) Darrell Cox vs. Detroit, 1963 (6) 123 122 Rafael Little vs. Auburn, 2005 (6) 122 Craig Yeast vs. Louisiana State, 1998 (7) James Whalen vs. Indiana, 1999 (10) 121 Jacob Tamme vs. Tennessee, 2006 (7) 120 Quentin McCord vs. South Florida, 2000 (6) 120 120 Kio Sanford vs. Louisville, 1997 (6) 119 Garrett Johnson vs. Missouri, 2015 (6) 119 James Whalen vs. South Carolina, 1999 (9) 118 Derek Abney vs. Tennessee, 2001 (10) 118 Eric Pitts vs. Cincinnati, 1985 (6) 118 Bob Windsor vs. Auburn, 1965 (5) Dicky Lyons Jr. vs. Mississippi State, 2006 (8) 117 117 Anthony White vs. South Carolina, 1998 (8) Ray Barga vs. Indiana, 1972 (7) 117 116 Matt Roark vs. Ole Miss. 2011 (7)

Annual Punting Leaders

	luur Funcing I				
Yr	Player	No	Yards	Avg	Long
2015	Landon Foster	61	2,459	40.3	53
2014	Landon Foster	66	2,810	42.2	60
2013	Landon Foster	68	2,807	41.3	59
2012	Landon Foster	61	2,617	42.9	58
2011	Ryan Tydlacka	79	3,448	43.6	64
2010	Ryan Tydlacka	47	2,059	43.8	73
2009	Ryan Tydlacka	64	2,557	40.0	59
2008	Tim Masthay	53	2,397	45.2	72
2007	Tim Masthay	50	1,992	39.8	63
2006	Tim Masthay	50	1,959	39.2	60
2005	Tim Masthay	54	1,965	36.4	59
2004	Sevin Sucurovic	34	1,493	43.9 41.5	61 58
2003 2002	Anthony Thornton Glenn Pakulak	65 66	2,715 3,008	41.5	58 71
2002	Glenn Pakulak	56	2,492	44.5	69
2001	Seth Hanson	33	1,223	37.1	55
1999	Andy Smith	47	2,009	42.7	59
1998	Jimmy Carter	38	1,491	39.2	58
1997	Jimmy Carter	39	1,569	40.2	64
1996	Jimmy Carter	91	3,597	39.5	68
1995	Jimmy Carter	61	2,171	35.6	65
1994	Nicky Nickels	64	2,554	39.9	58
1993	Nicky Nickels	28	1,073	38.3	68
1992	Jason Todd	57	2,198	38.6	55
1991	Bill Hawk	54	2,255	41.8	75
1990	Bill Hawk	67	2,701	40.3	68
1989	Bill Hawk	64	2,392	37.4	59
1988	Jeff Nelson	33	1,355	41.1	58
1987	Jay Tesar	54	2,152	39.9	60
1986	Jeff Nelson	41	1,648	40.2	67
1985	Jay Tesar	68	2,758	40.6	67
1984 1983	Paul Calhoun Paul Calhoun	60 69	2,677 2,981	44.6 43.2	62 80
1985	Paul Calhoun	59	2,981	45.2	60
1982	Randy Jenkins	66	2,542	37.7	60
1980	Randy Jenkins	45	1,783	39.6	67
1979	Chris Poulton	51	1,884	36.9	55
1978	Kevin Kelly	58	2,007	34.6	52
1977	Kevin Kelly	58	2,305	39.7	71
1976	Pete Gemmill	48	1,847	38.5	64
1975	Pete Gemmill	61	2,276	37.3	66
1974	John Tatterson	52	2,164	41.6	56
1973	John Tatterson	64	2,337	36.5	55
1972	John Tatterson	75	2,992	39.9	71
1971	Gary Knutson	65	2,345	36.1	48
1970	Dave Hardt	90	3,471	38.6	65
1969 1968	Dave Hardt Dave Hardt	80 78	3,257 3,009	40.7 38.4	71 56
1967	Dicky Lyons	46	1,733	38.5	67
1966	Larry Seiple	64	2,443	38.2	64
1965	Larry Seiple	55	2,188	39.8	66
1964	Larry Seiple	35	1,475	42.1	63
1963	Rodger Bird	42	1,469	34.9	63
1962	Darrell Cox	58	2,142	36.9	65
1961	Darrell Cox	50	1,746	34.9	53
1960	Charles Sturgeon	33	1,192	36.1	51
1959	Charles Sturgeon	43	1,442	33.5	52
1958	Doug Shively	40	1,420	35.5	54
1957	Lou Michaels	47	1,910	40.6	71
1956	Lou Michaels	57	2,185	38.3	61
1955	Lou Michaels	18	757	42.1	67
1954	Bradley Mills Steve Meilinger	29 35	1,000 1,288	34.5 36.8	-
1953 1952	Jim Mayo	35 34	1,288	36.8 32.1	-
1952	Babe Parilli	54 63	2,284	34.7	-
1951	Dom Fucci	50	2,284	40.9	-
1949	Dom Fucci	36	1,282	35.6	-
1948	George Blanda	58	2,346	40.4	-
1947	George Blanda	-	-	39.4	-
1946	George Blanda	28	1,106	39.5	-

KENTUCKY

183

H.

Annual Scoring Leaders

Ann	ual Scoring	Leaa	ers		
Yr	Player	TD	PAT	FG	Pts
2015	Austin MacGinnis	0	22	13	61
2014	Austin MacGinnis	0	41	21	104
2013	Joe Mansour	1	28	12	70
2012	Craig McIntosh	0	27	8	51
2011	Craig McIntosh	0	20	12	56
2010	Randall Cobb	13	2	0	82
2009 2008	Randall Cobb Lones Seiber	15 0	0 34	0 11	90 67
2008	Lones Seiber	0	54 51	16	99
2006	Keenan Burton	13	0	0	78
2005	Taylor Begley	0	27	12	63
2004	Taylor Begley	0	20	9	47
2003	Taylor Begley	0	40	6	58
2002	Artose Pinner	15	0	0	90
2001	Derek Abney	7	0	0	42
2000	Seth Hanson	0 0	23	15	68 77
1999 1998	Marc Samuel Craig Yeast	15	35 0	14 0	77 90
1998	Craig Yeast	12	0	0	72
1996	Brian Johnson	0	16	5	31
1995	Moe Williams	17	0	0	102
1994	Moe Williams	5	0	0	30
1993	Pookie Jones	6	0	0	36
1992	Doug Pelfrey	0	21	14	63
1991	Doug Pelfrey	0	20	10	50
1990	Al Baker	12	0	0	72
1989 1988	Ken Willis Ken Willis	0 0	13 21	17 12	64 57
1988	Joey Worley	0	21	14	68
1986	Joey Worley	Ő	19	17	70
1985	Joey Worley	0	15	19	72
1984	George Adams	14	0	0	84
1983	George Adams	8	1	0	50
1982	George Adams	5	1	0	32
1981	Tom Griggs	0	14	6	32
1980	Tom Griggs Chris Jones	0 7	16 2	9 0	43 46
1979 1978	Tom Griggs	0	2 15	6	40 33
1978	Derrick Ramsey	13	15	0	33 80
1976	Derrick Ramsey	10	0	0	60
1975	John Pierce	0	12	10	42
1974	Mike Fanuzzi	11	0	0	66
1973	Sonny Collins	13	1	0	80
1972	Gary Knutson	6	0	0	36
1971	Lee Clymer	4	0	0	24
1970 1969	Bob Jones Bob Jones	0 0	9 8	10 4	39 20
1969	Dicky Lyons	11	0	4	20 66
1967	Dicky Lyons	11	4	1	73
1966	Larry Seiple	5	2	0	34
1965	Rodger Bird	13	0	0	78
1964	Rodger Bird	10	0	0	60
1963	Rodger Bird	4	0	0	24
	Darrell Cox	4	0	0	24
1062	Ken Bocard Perky Bryant	4 4	0 0	0 0	24 24
1962 1961	Tom Hutchinson	4	3	0	24 30
1960	Tom Hutchinson	5	0	0	30
	Calvin Bird	5	0	0	30
	Bill Ransdell	5	0	0	30
1959	Calvin Bird	8	7	0	55
1958	Calvin Bird	10	5	0	65
1957	Bobby Cravens	4	0	0	24
1956	Delmar Hughes	2	14	0	26
1955 1954	Bob Hardy Bob Hardy	9 4	8 5	0 0	62 29
1954	Bob Hardy	4 5	5 7	0	29 37
1952	Steve Meilinger	8	0	0	48
1951	Harry Jones	5	29	1	62
1950	Wilbur Jamerson	12	0	0	72
1949	Don Phelps	7	1	0	43
1948	W. Jones/C. Webb	5	0	0	30
1947	Don Phelps	5	0	0	30
1946	Don Phelps	7	0	0	42

KENTUCKY

184

뜏

116	Matt Roark vs. Mississippi State, 2011 (13)
116	Randall Cobb vs. Tennessee, 2010 (13)
116	Steve Parrish vs. Vanderbilt, 1969 (10)
115	Keenan Burton vs. Louisiana-Monroe, 2006 (9)
115	Tommy Cook vs. Indiana, 2001 (7)
115	Quentin McCord vs. Florida, 2000 (5)
115	James Whalen vs. Louisville, 1999 (8)
115	Allan Watson vs. Tulane, 1980 (5)
114	Ryan Timmons vs. Mississippi State, 2014 (5)
114	Javess Blue vs. Miami (Ohio), 2013 (6)
114	Chris Matthews vs. Florida, 2010 (6)
114	Rafael Little vs. Vanderbilt, 2006 (8)
114	James Whalen vs. Tennessee, 1999 (8)
114	Howard Schnellenberger vs. Vanderbilt, 1954 (8)
114	Dicky Lyons Jr. vs. Eastern Kentucky, 2007 (6)
113	Derek Abney vs. Vanderbilt, 2001 (7)
113	Craig Yeast vs. Eastern Kentucky, 1998 (7)
113	Tom Hutchinson vs. Georgia, 1961 (5)
113	Aaron Boone vs. Louisiana State, 2002 (3)
112	Allan Watson vs. Georgia, 1980 (7)
112	Rick Kestner vs. Tennessee, 1964 (7)
111	Steve Johnson vs. Arkansas, 2007 (7)
111	Scott Mitchell vs. Tennessee, 2004 (9)
111	Aaron Boone vs. Middle Tennessee, 2002 (6)
110	Joe Jacobs vs. Virginia Tech, 1967 (7)
110	Dave Chapman vs. Xavier, 1960 (4)
110	Howard Schnellenberger vs. Villanova, 1955 (7)
109	Javess Blue vs. ULM, 2014 (3)
109	Alfonso Smith vs. Arkansas, 2008 (5)
109	Keenan Burton vs. Kent State, 2007 (7)
109	Dave Gash vs. Georgia, 1960 (4)
108	Randall Cobb vs. Ole Miss, 2010 (6)
108	Derrick Locke vs. Ole Miss, 2010 (8)
108	Alfonso Smith vs. Arkansas, 2008 (5)
108	Rafael Little vs. Tennessee, 2007 (11)
108	Derek Smith vs. Georgia, 2000 (5)
108	Chris Derry vs. Tulane, 1985 (7)
108	Dan Spanish vs. Vanderbilt, 1966 (4)
108	Steve Meilinger vs. Ole Miss, 1952 (4)
108	Steve Meilinger vs. Villanova, 1951 (4)
107	Rick Massie vs. Clemson, 1981 (7)
106	Rafael Little vs. Georgia, 2004 (6)
106	Rick Massie vs. Tennessee, 1981 (4)
106	Dan Spanish vs. Ole Miss, 1965 (7)
106	Steve Meilinger vs. Florida, 1953 (5)
105	Kevin Coleman vs. Arkansas, 1998 (6)
104	Jacob Tamme vs. Tennessee, 2007 (9)
104	Allan Watson vs. Indiana, 1980 (2)
103	Kevin Coleman vs. Mississippi State, 1998 (8)
103	Derek Homer vs. Alabama, 1997 (3)
103	Andy Murray vs. LSU, 1986 (6)
103	Greg Wimberly vs. Vanderbilt, 1980 (4)
102	La'Rod King vs. Ole Miss, 2011 (3)
102	Aaron Boone vs. Arkansas, 2002 (7)
102	Derek Smith vs. Mississippi State, 2000 (6)
102	Craig Yeast vs. Tennessee, 1998 (7)
101	Randall Cobb vs. Charleston Southern, 2010 (4)
101	Neal Clark vs. Florida, 1991 (8)
100	Aaron Boyd vs. Kent State, 2012 (11)
100	La'Rod King vs. Central Michigan, 2011 (5)
100	Keenan Burton vs. Florida Atlantic, 2007 (6)
100	Keenan Burton vs. Auburn, 2005 (7)
100	Chris Bernard vs. Indiana, 2003 (3)
100	Kevin Coleman vs. Georgia, 1998 (6)
100	Craig Yeast vs. Georgia, 1998 (8)
100	Jimmy Robinson vs. LSU, 1997 (8)
100	John Bolden vs. LSU, 1988 (3)

100-YARD RUSHERS

Yds	Player/Game
299	Moe Williams vs. South Carolina, 1995
272	Moe Williams vs. Cincinnati, 1995
238	Moe Williams vs. Mississippi State, 1995
238	Ivy Joe Hunter vs. Vanderbilt, 1986
229	Sonny Collins vs. Mississippi State, 1973
224	Artose Pinner vs. Vanderbilt, 2002
208	Mike Fanuzzi vs. Miami (Ohio), 1974
198	Rafael Little vs. Vanderbilt, 2005
192	Alfred Rawls vs. LSU, 1989
192	Mark Higgs vs. Ole Miss, 1987
192	Sonny Collins vs. LSU, 1975
186	Derick Logan vs. Mississippi State, 1996

Sonny Collins vs. Tulane, 1973 176 171 Bill Leskovar vs. LSU, 1950 Randall Cobb vs. Vanderbilt, 2010 170 169 Mark Higgs vs. Ohio, 1987 168 Mark Higgs vs. Virginia Tech, 1987 167 Sonny Collins vs. Tulane, 1974 166 Derrick Locke vs. Akron, 2010 165 Jojo Kemp vs. Charlotte, 2015 Dicky Lyons Sr. vs. Tennessee, 1967 165 164 Moe Williams vs. Auburn, 1995 163 Artose Pinner vs. Middle Tennessee, 2002 Sonny Collins vs. Maryland, 1975 161 Sonny Collins vs. Indiana, 1974 160 Mike Fanuzzi vs. Tennessee, 1973 160 Moe Williams vs. Georgia, 1993 159 159 Al Baker vs. LSU, 1990 159 Larry Seiple vs. Ole Miss, 1965 158 Mark Higgs vs. Utah State, 1987 157 Rodger Bird vs. Virginia Tech, 1963 Sonny Collins vs. Georgia, 1973 156 Bobby Cravens vs. Georgia Tech, 1958 153 152 Rafael Little vs. Florida State, 2007 Rafael Little vs. Louisville, 2007 151 151 Moe Williams vs. Tennessee, 1995 Al Baker vs. Vanderbilt. 1990 151 148 CoShik Williams vs. Jacksonville State, 2011 147 Moe Williams vs. Georgia, 1994 Sonny Collins vs. Georgia, 1974 147 145 Derrick Locke vs. Vanderbilt, 2010 George Adams vs. Indiana, 1984 145 144 Derrick Locke vs. Vanderbilt, 2009 144 George Adams vs. North Texas State, 1984 144 Charles Sturgeon vs. Georgia, 1959 Dyshawn Mobley vs. Tennessee, 2013 143 143 Artose Pinner vs. Louisiana State, 2002 George Adams vs. Tulane, 1984 143 Artose Pinner vs. Indiana, 2002 141 140 S. "Boom" Williams vs. Charlotte, 2015 140 Derick Logan vs. Georgia, 1996 140 Sonny Collins vs. Penn State, 1975 139 Ralph Genito vs. Miami (Fla.), 1948 138 Shawn Donigan vs. LSU, 1979 137 Derek Homer vs. Tennessee, 1997 137 Mark Higgs vs. Tennessee, 1987 136 Gary Knutson vs. Mississippi State, 1972 135 S. "Boom" Williams vs. UL Lafayette, 2015 135 Rafael Little vs. South Carolina. 2007 Rafael Little vs. Eastern Kentucky, 2007 135 135 George Adams vs. Vanderbilt, 1983 George Adams vs. Vanderbilt, 1982 135 134 Chris Jones vs. Bowling Green, 1979 133 Al Baker vs. Georgia, 1990 Mark Higgs vs. Vanderbilt, 1987 133 133 Sonny Collins vs. Kansas, 1975 133 Rodger Bird vs. Vanderbilt, 1965 132 Rafael Little vs. Vanderbilt, 2006 132 Derick Logan vs. Vanderbilt, 1996 132 Alfred Rawls vs. Alabama, 1988 131 Joio Kemp vs. South Carolina, 2014 131 Anthony White vs. Indiana, 1997 130 Shane Boyd vs. Indiana, 2004 130 Artose Pinner vs. Ole Miss, 2001 130 Anthony White vs. Indiana, 1999 130 Derek Homer vs. Mississippi State, 1998 130 Pookie Jones vs. Kent. 1993 130 Alfred Rawls vs. North Carolina, 1989 Darrell Cox vs. Miami (Fla.), 1963 130 129 Moe Williams vs. East Carolina, 1993 129 Bob Windsor vs. West Virginia, 1966 Alfred Rawls vs. Georgia, 1988 128 128 Mark Higgs vs. Vanderbilt, 1984 128 Ivy Joe Hunter vs. Southern Mississippi, 1986 128 Sonny Collins vs. North Carolina, 1973 127 Sonny Collins vs. Auburn, 1974 Stanley "Boom" Williams vs. Louisville, 2014 126 126 Josh Clemons vs. Central Michigan, 2011 126 Derrick Locke vs. Auburn, 2009

- 125 Artose Pinner vs. Florida, 2000
- 125 Mark Higgs vs. Mississippi State, 1985
- 125 Chris Jones vs. Vanderbilt. 1979
- 2016 FOOTBALL MEDIA GUIDE





"Boom" Williams became just the third player in school history to have five 100-yard rushing games in their sophomore season, joining Sonny Collins (1973) and Rafael Little (2005).

110

Jonnin	
125	Bill Ransdell vs. Xavier, 1960
124	Matt Roark vs. Tennessee, 2011
124	Rafael Little vs. Auburn, 2005
124	Alfred Rawls vs. Rutgers, 1989
123	Raymond Sanders vs. Samford, 2012
123	Derek Homer vs. Louisville, 1998
123	Chris Jones vs. Ole Miss, 1979
122	Terry Henry vs. LSU, 1979
122	Randy Brooks vs. LSU, 1977
121	Derrick Ramsey vs. Tennessee, 1975
121	Rafael Little vs. South Carolina, 2005
120	Moe Williams vs. Indiana, 1995
120	Shawn Donigan vs. Ole Miss, 1979
120	Sonny Collins vs. Virginia Tech, 1975
119	Rafael Little vs. Tennessee, 2006
119	Chad Scott vs. Ball State, 2001
119	Chad Scott vs. Mississippi State, 2000
119	Anthony White vs. Connecticut, 1999
119	Bill Leskovar vs. North Texas State, 1950
118	Derrick Ramsey vs. Vanderbilt, 1976
118	Sonny Collins vs. Indiana, 1972
118	Rodger Bird vs. West Virginia, 1965
117	Artose Pinner vs. South Carolina, 2002
117	Anthony White vs. Alabama, 1997
117	Moe Williams vs. Georgia, 1995
117	Moe Williams vs. South Carolina, 1994
117	Allen Felch vs. Cincinnati, 1952
116	Braylon Heard vs. UT Martin, 2014
116	Artose Pinner vs. Texas-El Paso, 2002
116	Mark Higgs vs. Rutgers, 1984
116	Larry Seiple vs. Auburn, 1966
115	S. "Boom" Williams vs. Vanderbitl, 2015
115	Raymond Sanders vs. Kent State, 2012
115	Marc Logan vs. Mississippi State, 1985
114	Rafael Little vs. Mississippi State, 2005
114	George Adams vs. Rutgers, 1984
114	George Adams vs. Kansas, 1982
114	Mike Fanuzzi vs. Indiana, 1974
113	S. "Boom" Williams vs. Auburn, 2015
113	Sonny Collins vs. Vanderbilt, 1972
112	Rafael Little vs. Florida Atlantic, 2007
112	Marc Logan vs. Cincinnati, 1985
112	Terry Henry vs. Utah State, 1980
112	Chris Jones vs. Tennessee, 1979
112	Sonny Collins vs. Indiana, 1973
112	Bob Kosid vs. Detroit, 1963
112	Sonny Collins vs. Virginia Tech, 1974
112	Rodger Bird vs. Auburn, 1964
111	CoShik Williams vs. Ole Miss, 2011
111	Artose Pinner vs. Georgia, 2002
111	Derrick Ramsey vs. Vanderbilt, 1977
111	Mike Fanuzzi vs. Virginia Tech, 1974
111 111	Larry Seiple vs. West Virginia, 1965
111	Darrell Cox vs. Tennessee, 1962
110	Donald Russell vs. Charleston Southern, 2010

110	Sleve Menniger VS. Horida, 1952
109	Mikel Horton vs. Tennessee, 2015
109	Randall Cobb vs. Auburn, 2009
109	Arliss Beach vs. Vanderbilt, 2003
109	Moe Williams vs. Florida, 1993
109	Matt Riazzi vs. Tennessee, 1992
109	Randy Brooks vs. Utah State, 1980
109	Sonny Collins vs. Auburn, 1975
109	Roger Gann vs. West Virginia, 1969
108	Arliss Beach vs. Texas-El Paso, 2002
108	Anthony White vs. South Carolina, 1998
108	Damon Hood vs. Louisville, 1994
108	Tom Fillion vs. Ole Miss, 1951
107	S. "Boom" Williams vs. South Carolina, 2015
107	Derek Homer vs. South Carolina, 1997
107	Raymond McLaurin vs. LSU, 1995
107	Alfred Rawls vs. Indiana, 1989
106	Chad Scott vs. South Florida, 2000
106	Moe Williams vs. LSU, 1993
106	George Adams vs. Kent State, 1984
106	Chris Hill vs. Penn State, 1976
106	Terry Beadles vs. North Carolina, 1966
106	Norman Klein vs. Xavier, 1948
105	Tony Dixon vs. Indiana, 2004
105	Artose Pinner vs. South Carolina, 2001
105	Lawrence Lee vs. Vanderbilt, 1981
105	Lawrence Lee vs. Tennessee, 1981
105	Rod Stewart vs. Georgia, 1978
105	Larry Jones vs. Clemson, 1952
105	Steve Meilinger vs. Tulane, 1952
104	Stanley "Boom" Williams vs. ULM, 2014
104	Derrick Locke vs. Louisville, 2010
104	Rafael Little vs. Idaho State, 2005
104	Artose Pinner vs. Mississippi State, 2002
104	Donnie Redd vs. Indiana, 1992
104	Marc Logan vs. Indiana, 1984
104	Pete Venable vs. Bowling Green, 1979
104	Rod Stewart vs. North Carolina, 1976
104	Steve Campassi vs. Maryland, 1975
104	Bernie Scruggs vs. Georgia, 1970
104	Rodger Bird vs. LSU, 1964
103	Derrick Locke vs. Florida, 2010
103	Derrick Locke vs. Mississippi State, 2009
103	Rod Stewart vs. Penn State, 1976
103	Roger Gann vs. Vanderbilt, 1969
103	Bob Dougherty vs. Tennessee, 1955
103	Derrick Locke vs. Western Kentucky, 2010
102	Rafael Little vs. Kent State, 2007
102	Glenn Shaw vs. Mississippi State, 1958
102	Jalen Whitlow vs. Alabama State, 2013
101	Randall Cobb vs. Tennessee, 2009
101	Rodger Bird vs. Detroit, 1964
101	lvy Joe Hunter vs. Indiana, 1987
100	George Adams vs. LSU, 1983
1 200	

110 George Adams vs. Tennessee, 1984

Steve Meilinger vs. Florida, 1952

Annual Kickoff Return Leaders

				LEac		
Yr	Player	No	Yds	Avg	TD	Long
2015	Sihiem King	23	498	21.7	0	48
2014	S. "Boom" Williams	19	511	26.9	0	75
2013	Javess Blue	25	510	20.4	0	42
2012	DeMarcus Sweat	25	512	20.5	0	51
2011	Mychal Bailey	29	600	20.7	0	36
2011	Derrick Locke	15	395	26.3	0	40
2010	Derrick Locke	23	639	20.3	1	100
2009	Winston Guy	10	291	29.1	0	96
2008		28	679	24.2	0	42
2007	Keenan Burton Keenan Burton	28 31	765	24.2 24.7	1	42 100
2005	Draak Davis	18	461	25.6	0	39
2004	Draak Davis	23	438	19.0	0	29
2003	Derek Abney	32	772	24.1	0	48
2002	Derek Abney	30	804	26.8	2	100
2001	Derek Abney	33	739	22.4	0	38
2000	Kendrick Shanklin	34	730	21.5	0	45
1999	Dougie Allen	8	246	30.8	0	53
1998	Craig Yeast	14	410	29.3	1	100
1997	Craig Yeast	15	345	23.0	1	97
1996	Kio Sanford	15	240	16.0	0	33
1995	Kio Sanford	23	554	24.1	0	57
1994	Kio Sanford	33	820	24.9	1	96
1993	Clyde Rudolph	10	209	20.9	0	44
1992	Kurt Johnson	19	330	17.4	0	29
1991	Kurt Johnson	21	406	19.3	0	52
1990	John Bolden	21	407	19.4	0	43
1989	Kurt Johnson	21	537	25.6	1	100
1988	Ivy Joe Hunter	12	272	22.7	0	37
1987	Dee Smith	12	291	24.3	0	75
1986	Cornell Burbage	15	347	23.1	0	57
1985	Marc Logan	17	285	16.8	0	36
1984	Marc Logan	11	289	26.2	0	44
1983	Tony Mayes	14	375	26.7	0	48
1982	George Adams	16	345	21.6	0	55
1981	Tom Petty	6	144	24.0	0	33
1980	Tom Petty	12	219	18.3	0	41
1979	Tom Petty	19	382	20.1	0	49
1978	Henry Parks	14	334	23.9	0	57
1977	, Dallas Owens	8	120	15.0	0	24
1976	Chris Hill	13	270	20.5	0	31
1975	Steve Campassi	10	195	19.5	0	28
1974	Dallas Owens	15	301	20.1	0	37
1973	Greg Woods	11	158	14.4	0	33
1972	Steve Campassi	15	277	18.5	0	43
1971	Doug Kotar	24	589	24.5	1	98
1970	David Hunter	25	489	19.2	0	-
1969	Roger Gann	18	391	21.7	1	95
1968	Dicky Lyons	22	447	20.3	0	34
1967	Dicky Lyons	18	474	26.3	1	95
1966	Dicky Lyons	16	267	16.8	0	31
1965	Rodger Bird	18	382	21.2	0	36
1964	Frank Antonini	10	222	20.1	0	39
1963	Rodger Bird	11	332	30.1	1	92
1962	Darrell Cox	14	296	21.1	0	37
1961	Bill Ransdell	7	161	23.0	0	31
1901	Billy Bird	7	149	23.0	0	28
1960	Calvin Bird	, 14	344		0	66
	Calvin Bird	14 14		24.5	1	
1959			426	30.4		89
1958	Calvin Bird	9	231	23.6	0	40
1957	Bobby Cravens	12	239	20.0	0	32
1956	Bobby Cravens	9	180	20.0	0	35
1955	Don Netoskie	9	175	19.5	0	26
1954	Dick Mitchell	9	158	17.7	0	-
1953	Steve Meilinger	7	127	18.1	0	-
1952	Larry Jones	11	232	21.1	0	-
1951	Harry Jones	17	435	25.6	0	-
1950	Not reported					
1949	Don Phelps	7	231	33.0	0	-
1948	Ralph Genito	6	124	20.6	0	-
1947	Don Phelps	9	163	18.8	0	-
1946	Bill Chambers	8	242	30.2	-	-

Ŧĸ.



COMMONWEALTH STADIUM



Stadium Quick Facts

Seating Capacity

61,000, including the Commonwealth Suites.

Playing Field

UK switched from natural grass to synthetic turf for the 2015 season. Other SEC schools with a turf surface are: Arkansas, Ole Miss, Mississippi State and Missouri.

Video Boards

Video boards by Daktronics measuring at 39 by 79 feet, each, bring a total of 6,162 square feet of video capability. The video boards put UK among the nation's leaders in video square footage. The interior seating bowl also has LED ribbon boards.

Sound System

Sportsound system delivers pounding bass energy, smooth mid- and high-range frequencies, and high-impact entertainment. Components of the sound system include a main speaker cluster behind the end zone, under-balcony speakers and concourse speakers.

Commonwealth Stadium Renovations:

Through a \$120-million reinvention, Commonwealth Stadium has been transformed into a state-of-the-art facility. As the Kentucky football program enters a new era, the Big Blue Nation will enjoy an intimate game-day atmosphere to match. The experience will begin outside the stadium, as the longtime home of the Wildcats will undergo a dramatic external facelift. The new Commonwealth Stadium has taken on a modern look, but one that remains uniquely Kentucky. Inside, the capacity of Commonwealth has been reduced over the course of the two-year project, but the value of all remaining seats will be increased, from the top of the upper deck to front-row seats at midfield. Concourses have been revamped and widened throughout the stadium with improved concessions, restrooms and security. Players and coaches reap the benefits of the new Commonwealth Stadium as well, as new home-team facilities have been built, while a new multi-purpose recruiting room plays host to future Wildcats on their on-campus visits.

Facts About Commonwealth Stadium:

- Since its opening in 1973, Kentucky has played 278 games within the friendly confines of Commonwealth Stadium. UK has a 147-127-4 record in CWS (.536), 11-11 under Mark Stoops.
 UK announced its first sellout since 2010 when
- UK announced its first sellout since 2010 wher 62,933 fans attended the season opener vs. Louisiana Lafayette on Sept. 5, 2015.
- Since the 1999 expansion, UK has averaged 63,030 fans per game and ranked in the nation's top 30 teams in attendance for 13 seasons. Both the single game and season attendance record has been broken in recent years.
- The playing surface is named C.M. Newton Field in honor of the former UK Director of Athletics.
- When constructed in 1973, Commonwealth Stadium had a capacity of 57,800 and was completed at a cost of \$12 million by the firm of Huber, Hunt and Nichols. The stadium and parking areas rest on an 86-acre plot that was once part of the UK Experimental Station Farm Grounds.
- The stadium was officially opened on Sept. 15, 1973, as the Wildcats moved into their new home after spending 48 years at Stoll Field/Mc-

KENTUCKY

186

On game day, Commonwealth Stadium often becomes the third-largest city in Kentucky.

Lean Stadium across from Memorial Coliseum. Kentucky defeated Virginia Tech in the stadium opener, 31-26, as quarterback Ernie Lewis ran for two touchdowns and threw for another TD to lead the Wildcats.

 The stadium was expanded in 1999. Both end zones were enclosed, along with the construction of 40 suites, 10 in each corner of the stadium. The project was handled by HNTB of Kansas City, Mo., and Turner Construction of Cincinnati, Ohio. A total of \$27.6 million was allocated for the expansion, which also included the original Mitsubishi Diamond Vision video boards, new scoreboards and additional restrooms and concession stands. The attendance capacity was 67,942 in 2012.

 The playing area was named C.M. Newton Field, in honor of the former UK director of athletics, in 2001.



The "Cat Walk"

Fans are encouraged to greet the team when the Wildcats arrive for the "Cat Walk." The team buses will arrive at Gate 1 approximately two hours and 15 minutes before the game. The players and coaches will make the "Cat Walk" from Gate 1 and proceed down the walkway between CWS and Nutter Field House to the new football practice facility. Fans may also greet the team at Gate 12. In the event of inclement weather, the team will walk through Nutter Field House.



Wildcat Park

Fans of all ages, but especially the younger Wildcats, will enjoy playing at the newly named Wildcat Park, located outside of the southwest corner (outside Gate 9) of Commonwealth Stadium. There are inflatable games that are available two hours before kickoff.

Former Kentucky linebacker Terry Clayton, who is deaf, could not hear the roar of the crowd at Commonwealth Stadium. "But," Clayton said, "I can feel the rumble!"



KENTUCKY FOOTBALL ATTENDANCE IN COMMONWEALTH STADIUM

Year	G	Total	Avg./Game	Year	G	Total	Avg./Game	Year	G	Total	Avg./Game
1973	5	250,055	50,011	1991	6	327,250	54,542	2009	7	487,156	69,594
1974	6	328,785	54,797	1992	6	324,875	54,146	2010	7	462,488	66,070
1975	6	341,204	56,867	1993	6	318,178	53,030	2011	7	420,052	60,007
1976	7	393,483	56,211	1994	7	352,012	50,287	2012	7	347,838	49,691
1977	5	288,990	57,798	1995	6	299,772	49,446	2013	7	416,303	59,472
1978	6	346,341	57,723	1996	6	243,884	40,647	2014	7	403,002	57,571
1979	5	289,042	57,808	1997	6	354,662	59,110	2015	8	490,361	61,295
1980	7	392,898	56,128	1998	6	346,422	57,737	Total	278	16,134,639	58,038
1981	6	334,837	55,809	1999	6	406,536	67,756	Since 1999	116	7,297,562	62,910
1982	6	329,207	54,867	2000	6	392,772	65,462	(Note: s	stadium w	as expanded in	1999)
1983	7	395,365	56,480	2001	6	380,881	63,480				
1984	7	387,959	55,422	2002	7	449,084	64,155				
1985	7	398,788	56,969	2003	7	454,457	64,922				
1986	7	384,802	54,971	2004	6	374,002	62,334				
1987	6	331,923	55,321	2005	6	374,697	62,450				
1988	7	337,972	48,292	2006	7	401,307	57,330				
1989	7	374,248	53,464	2007	8	550,588	68,824				
1990	6	332,840	55,473	2008	7	486,038	69,434				

HŁ.

KENTUCKY



RECAP OF GAMES PLAYED AT THE HOME OF THE WILDCATS

1973 Sept. 15 Sept. 22 Oct. 13 Nov. 3 Nov. 24	Opponent Va. Tech Alabama No. Carolina Tulane Tennessee	W 31- L 14-		Oct. 27 Nov. 3 Nov. 10 Nov. 17	Georgia N. Texas St. Vanderbilt Florida	L W W L	7-37 31- 7 27-18 17-25 161-137	56,032 54,328 53,112 52,823	Sept. 9 Sept. 30 Oct. 14 Nov. 11 Nov. 18	Florida Auburn LSU Cincinnati Tennessee	L L W L	7-42 21-42 24-16 33-14 31-34 126-161	53,524 58,250 51,500 25,231 52,300	Oct. 7 Nov. 4 Nov. 11 Nov. 18	South Carolina L Georgia W Vanderbilt W Louisiana-Monroe W	17-24 24-20 38-26 42-40 238-167	61,449 62,120 52,235 53,463
1974 Sept. 28 Oct. 5 Oct. 19 Oct. 26 Nov. 9 Nov. 16	Opponent Indiana Miami (Ohio) LSU Georgia Vanderbilt Florida	W 28- L 10- W 20- L 20-	Op Attend -22 56,191 -14 53,859 -13 56,535 -24 54,362 -12 56,449 -24 51,389	1985 Sept. 14 Sept. 21 Sept. 28 Oct. 5 Oct. 12 Nov. 2 Nov. 23	Opponent BGSU Tulane Cincinnati Clemson Miss. State E. Tennessee Tennessee	L W W W W L	UK-Op 26-30 16-11 27- 7 26- 7 33-19 23-13 0-42 151-129	Attend 57,620 56,812 57,192 58,230 58,345 53,429 57,160	1996 Aug. 31 Sept. 21 Oct. 12 Oct. 26 Nov. 9 Nov. 16	Opponent Louisville Indiana South Carolina Georgia Mississippi State Vanderbilt	L W W W W	UK-Op 14-38 3-0 14-25 24-17 24-21 25-0 104-101	Attend 59,384 40,500 50,500 34,000 26,500 33,000	2007 Sept. 1 Sept. 8 Sept. 15 Sept. 29 Oct. 13 Oct. 20 Oct. 27 Nov. 24	Opponent Eastern Kentucky W Kent State W Louisville W Louisville W LSU (3 07) W Florida L Mississippi State L Tennessee (4 OT) L	UK-Op 50-10 56-20 40-34 45-17 43-37 37-45 14-31 50-52 335-245	Attend 66,512 67,380 70,857 65,927 70,902 71,024 68,173 69,813
1975 Sept. 13 Sept. 20 Sept. 27 Oct. 11 Nov. 1 Nov. 22	Opponent Va. Tech Kansas Maryland Auburn Tulane Tennessee	W 27 L 10 T 10	-10 55,292 15 57,722 -10 57,050 -17 56,487	1986 Sept. 13 Sept. 20 Oct. 4 Oct. 18 Oct. 25 Nov. 8 Nov. 15	Opponent Rutgers Kent State So. Miss. LSU Georgia Vanderbilt Florida	T W L W W	UK-Op 16-16 37-12 32- 0 16-25 9-31 34-22 10- 3 154-109	Attend 57,424 54,865 58,102 57,201 56,820 48,230 52,160	1997 Aug. 30 Sept. 27 Oct. 4 Oct. 18 Nov. 1 Nov. 22	Opponent Louisville Florida Alabama (1 OT) NE Louisiana LSU Tennessee Opponent	W L W L L	UK-Op 38-24 28-55 40-34 49-14 28-63 31-59 214-249 UK-Op	Attend 59,186 59,224 59,226 57,500 58,450 61,076 Attend	2008 Sept. 6 Sept. 13 Sept. 27 Oct. 11 Oct. 18 Nov. 8 Nov. 15	Opponent Norfolk State W Middle Tennessee W Western Kentucky W South Carolina L Arkansas W Georgia L Vanderbilt L	UK-Op 38-3 20-14 41-3 17-24 21-20 38-42 24-31 199-137	Attend 69,118 68,612 70,731 70,822 70,534 70,626 65,595
1976 Sept. 11 Sept. 25 Oct. 2 Oct. 16 Oct. 23 Nov. 6 Nov. 13	Opponent Oregon State W. Virginia Penn State LSU Georgia Vanderbilt Florida	W 38- W 14- W 22- W 21- L 7- W 14-	-10 57,672 -6 57,730 -7 57,732 31 57,733 -0 56,042 -9 52,207	1987 Sept. 12 Sept. 19 Oct. 3 Oct. 10 Oct. 31 Nov. 21	Opponent Utah State Indiana Ohio Ole Miss Va. Tech Tennessee	W W W W L	UK-Op 41- 0 34-15 28- 0 35- 6 14- 7 22-24 174-52	Attend 55,279 57,924 53,329 57,832 50,432 57,127	Sept. 12 Sept. 19 Oct. 10 Oct. 24 Nov. 7 Nov. 14	Eastern Kentucky Indiana South Carolina Georgia Mississippi State Vanderbilt Opponent	W V L W W	52-7 31-27 33-28 26-28 37-35 55-17 234-142 UK-Op	57,776 57,788 57,739 57,838 57,760 57,521 Attend	2009 Sept. 19 Sept. 26 Oct. 3 Oct. 24 Oct. 31 Nov. 7 Nov. 28	Opponent Louisville W Florida L Alabama L Louisiana-Monroe W Mississippi State L Eastern Kentucky W Tennessee (1 OT) L	UK-Op 31-27 7-41 20-38 36-13 24-31 37-12 24-30	Attend 70,988 71,011 70,967 68,203 67,953 67,053 70,981
1977 Sept. 10 Sept. 24 Oct. 8 Oct. 29 Nov. 19	Opponent No. Carolina W. Virginia Miss. State Va. Tech Tennessee Opponent	W 10 W 28 W 23 W 32 W 21 114	-13 57,791 - 7 57,793 - 0 57,793 -17 57,893	1988 Sept. 3 Sept. 24 Oct. 1 Oct. 22 Oct. 29 Nov. 5 Nov. 12	C. Michigan Kent State Alabama Georgia So. Illinois Vanderbilt Florida	W W W W W L	UK-Op 18- 7 38-14 27-31 16-10 24-10 14-13 19-24 156-109	Attend 41,736 47,989 53,442 50,416 50,093 44,105 50,191	Sept. 4 Sept. 11 Sept. 25 Oct. 2 Oct. 16 Nov. 20 2000 Sept. 9	Louisville Connecticut Florida Arkansas Louisiana State Tennessee Opponent South Florida	L W W W L W	28-56 45-14 10-38 31-20 31-5 21-56 166-189 UK-Op 27-9	70,692 63,879 70,971 62,602 67,370 71,022 Attend 63,821	2010 Sept. 11 Sept. 18 Oct. 9 Oct. 16 Oct. 23 Nov. 6 Nov. 13	Opponent Western Kentucky W Akburn L South Carolina W Georgia L Charleston South. W Vanderbilt W	179-192 UK-Op 63-28 47-10 34-37 31-28 31-44 49-21 38-20	Attend 66,584 64,014 70,776 67,955 70,884 61,884 60,391
Sept. 23 Oct. 7 Oct. 21 Oct. 28 Nov. 11 Nov. 18	Baylor Penn State LSU Georgia Vanderbilt Florida	W 25- L 0- L 0- L 16- W 53-	-21 57,849 30 57,968 21 57,849 -17 57,022 - 2 57,800 -18 57,853 -109	1989 Sept. 9 Sept. 16 Oct. 7 Oct. 14 Oct. 21 Nov. 4 Nov. 25	Opponent Indiana N. Carolina Auburn Rutgers LSU Cincinnati Tennessee	W W W W W L	UK-Op 17-14 13- 6 12-24 33-26 27-21 31- 0 10-31 143-122	Attend 58,216 50,174 55,688 54,771 53,967 46,195 55,237	Sept. 1 Sept. 16 Oct. 7 Oct. 21 Nov. 4 Nov. 11	Indiana South Carolina Georgia Mississippi State Vanderbilt Opponent Louisville	W L L L	41-34 17-20 30-34 17-35 20-24 152-156 UK-Op 10-36	70,776 69,334 68,565 62,159 58,117 Attend 70,838	2011 Sept. 10 Sept. 27 Sept. 24 Oct. 22 Oct. 29 Nov. 5	Opponent Central Michigan W Louisville L Florida L Jacksonville State W Mississispi State L Ole Miss W	293-188 <u>UK-Op</u> 27-13 17-24 10-48 38-14 16-28 30-13	
Sept. 15 Sept. 29 Oct. 13 Nov. 3 Nov. 24 1980	Miami (Ohio) Maryland Ole Miss BGSU Tennessee Opponent	L 14 W 14 W 14 W 20 L 17 79	-15 57,849 - 7 57,847 - 3 57,847 -14 57,500 -20 57,999 -59 -Op Attend	1990 Sept. 1 Sept. 15 Oct. 13 Oct. 27 Nov. 10 Nov. 17	Opponent C. Michigan Indiana Miss. State Georgia Vanderbilt Florida	W L W W L	UK-Op 20-17 24-45 17-15 26-24 28-21 15-47	Attend 57,550 58,150 56,375 55,225 50,400 55,140	Sept. 8 Sept. 22 Sept. 29 Oct. 13 Nov. 17	Ball State Florida Ole Miss Louisiana State Tennessee Opponent	W L L L	28-20 10-44 31-42 25-29 35-38 139-209 UK-Op	61,523 66,126 60,814 52,471 69,109 Attend	Nov. 26 2012 Sept. 8 Sept. 15 Sept. 29 Oct. 6	Tennessee W Opponent V Kent State W WUKU (1 OT) L South Carolina L Mississippi State L	10-7 148-147 UK-Op 47-14 31-32 17-38 14-27	59,855 Attend 48,346 53,980 49,810 49,498
Sept. 6 Sept. 20 Sept. 27 Oct. 18 Oct. 25 Nov. 8 Nov. 15	Utah State Indiana BGSU LSU Georgia Vanderbilt Florida	L 30- W 21- L 10- L 0- W 31 L 15-	27 57,239 -10 54,705	1991 Sept. 7 Sept. 28 Oct. 5 Oct. 19 Nov. 2 Nov. 23	Opponent Miami (Ohio) Kent State Ole Miss LSU Cincinnati Tennessee	W W L W L	UK-Op 23-20 24-6 14-35 26-29 20-17 7-16	Attend 58,100 56,150 56,375 53,650 45,850 57,125	Sept. 7 Sept. 14 Sept. 21 Oct. 12 Oct. 26 Nov. 9 Nov. 16	Texas-El Paso Indiana Middle Tennesse South Carolina Georgia Louisiana State Vanderbilt	W eW L L W	77-17 27-17 44-22 12-16 24-52 30-33 41-21 255-168	59,213 70,347 60,584 70,547 71,017 66,262 51,114	Oct. 20 Nov. 3 Nov. 17 2013 Sept. 7 Sept. 7 Sept. 14 Sept. 28		24-29 0-40 34-3 167-183 <u>UK-Op</u> 41-7 13-27 7-24	54,553 44,902 46,749 Attend 54,846 65,445 62,076
1981 Sept. 5 Sept. 19 Oct. 3 Oct. 10 Oct. 31 Nov. 21	Opponent N. Texas St. Alabama Clemson So. Carolina Va. Tech Tennessee	W 28 L 10 L 3-	-28 57,553 29 54,500 -10 54,604	1992 Sept. 5 Sept. 19 Sept. 26 Oct. 24 Oct. 31 Nov. 7	Opponent Central Michigan	W W L	114-123 UK-Op 21-14 37-25 13-9 7-40 36-37 7-20	Attend 56,800 58,450 55,700 58,200 50,375 45,350	2003 Aug. 31 Sept. 6 Sept. 27 Oct. 18 Oct. 25 Nov. 1 Nov. 29	Opponent Louisville Murray State Florida Ohio Mississippi State Arkansas (7 OT) Tennessee	L W W W L L	UK-Op 24-40 37-6 21-24 35-14 42-17 63-71 7-20 229-192	Attend 70,467 63,306 70,579 61,107 57,141 66,124 65,733	Oct. 12 Nov. 2 Nov. 9 Nov. 30 2014 Aug. 30 Sept. 6	Alabama L Alabama State W Missouri L Tennessee L Opponent UT Martin W Ohio W	7-48 48-14 17-48 14-27 167-183 <u>UK-Op</u> 59-14 20-3	69,873 53,797 55,280 54,986
1982 Sept. 18 Sept. 25 Oct. 16 Oct. 23 Nov. 6 Nov. 13	Opponent Oklahoma Kansas LSU Georgia Vanderbilt Florida	L 8- T 13- L 10- L 14- L 10- L 13-	-27 56,697 -23 55,102	1993 Sept. 4 Sept. 11 Oct. 2 Oct. 16 Nov. 13 Nov. 20	Opponent Kent Florida Ole Miss LSU East Carolina Tennessee	W L W W W L	121-145 UK-Op 35-0 20-24 21-0 35-17 6-3 0-48	Attend 55,800 58,175 57,075 54,750 34,500 57,878	2004 Sept. 18 Oct. 2 Oct. 9 Oct. 16 Nov. 6 Nov. 13	Opponent Indiana Ohio Alabama South Carolina Georgia Vanderbilt	W L L W	UK-Op 51-32 16-28 17-45 7-12 17-62 14-13 122-192	Attend 65,532 61,514 65,482 63,086 63,110 55,278	Sept. 0 Sept. 27 Oct. 4 Oct. 11 Oct. 25 Nov. 9 2015 Sept. 5	Vanderbilt W South Carolina W ULM W Mississippi State L Georgia L Opponent UL Lafayette W	17-7 45-38 48-14 31-45 31-63 251-184 UK-Op 40-33	56,940 62,135 56,676 64,791 60,152
1983 Sept. 3 Sept. 10 Sept. 17 Sept. 24 Oct. 8 Oct. 29 Nov. 19	Opponent C. Michigan Kansas State Indiana Tulane Auburn Cincinnati Tennessee	W 31- W 31- W 24- W 26- L 21- T 13- L 0-	Op Attend -14 51,232 -12 56,123 -13 56,825 -14 57,942 -49 57,987 -13 57,789 10 57,985 -125	1994 Sept. 3 Sept. 17 Sept. 24 Oct. 22 Oct. 29 Nov. 5	Opponent Louisville Indiana South Carolina Georgia Mississippi State Vanderbilt	W L L L L L	UK-Op 20-14 29-59 9-23 30-34 7-47 6-24	Attend 59,162 57,825 56,900 56,125 49,500 40,500	2005 Sept. 4 Sept. 10 Sept. 24 Oct. 29 Nov. 5 Nov. 26	Opponent Louisville Idaho State Florida Mississippi State Auburn Tennessee	L W L W L L	UK-Op 24-31 41-29 28-49 13-7 27-49 8-27 141-192	Attend 70,752 59,519 66,820 55,163 60,519 61,924	Sept. 19 Sept. 26 Oct. 3 Oct. 15 Oct. 31 Nov. 21 Nov. 28	Florida L Missouri W Eastern Ky. (OT) W Auburn L Tennessee L Charlotte W Louisville L	9-14 21-13 34-27 27-30 21-52 58-10 24-38 234-217	63,040 58,008 63,380 63,407 60,886 56,195 62,512
<u>1984</u> Sept. 8 Oct. 6 Oct. 20	Opponent Kent State Rutgers LSU	W 42 W 27	Op Attend - 0 56,402 -14 58,010 -36 57,252	Nov. 12 <u>1995</u> Sept. 2	NE Louisana Opponent Louisville	L	14-21 115-222 <u>UK-Op</u> 10-13	32,000 <u>Attend</u> 58,967	2006 Sept. 9 Sept. 16 Sept. 30	Opponent Texas State Ole Miss Central Michigan	W W W	UK-Op 41-7 31-14 45-36	Attend 57,136 60,338 54,566				

2016 FOOTBALL MEDIA GUIDE

KENTUCKY.

188

¥.



COMMONWEALTH STADIUM RECORDS

TEAM RECORDS

Miscellaneous, Single Game

Most UK Points:	77 vs. Texas-El Paso (2002)
Most Opponent Points:	63 by LSU (1997)
Most Opponent Points (overtime):	71 by Arkansas (2003)
Most Combined Points: 94 vs.	Texas-El Paso (2002, UK 77,
	UTEP 17)
Most Combined Points (overtime):	134 vs. Arkansas
	(2003, UA 71, UK 63)
Widest UK Margin of Victory:	60 vs. Texas-El Paso
	(2002, UK 77, UTEP 17)
Widest UK Margin of Defeat:	48 by Tennessee
	(1993, UT 48, UK 0)

Miscellaneous, Season

Most UK Wins:	6 in 1976 and 2006 (7 games)					
Most UK Losses:	6 in 1994 (7 games)					
Most UK Consecutive Wins:	8 (from Nov. 6, 1976					
vs. Van	nderbilt through Sept. 23, 1978					
VS.	Baylor; also from Nov. 4, 2006					
vs. Georgia	through Oct. 13, 2007 vs. LSU)					
Most UK Consecutive Losses:	9 (from Sept. 17, 1994					
vs. Indiana through Sept. 30, 1995 vs. Aubur						

INDIVIDUAL RECORDS

Kentucky, Single Game

Most Rushing Yards:	272, Moe Williams vs. Cincinnati, 1995
Most Passing Yards:	528, Jared Lorenzen vs. Georgia, 2000
Most Receptions:	16, Craig Yeast vs. Vanderbilt, 1998
Most Receiving Yards:	269, Craig Yeast vs. Vanderbilt, 1998

Opponent, Single Game

252, Anthony Dixon
(Mississippi State), 2009
3, Peyton Manning (Tennessee), 1997
15, Keith Edwards (Vanderbilt), 1984
223, Harry Douglas (Louisville), 2007

LONG PLAYS

Rushing:	t88, Jalen Whitlow vs. Alabama State, 2013
Passing:	89, Jared Lorenzen/Derek Smith vs. Georgia, 2000
Field Goal:	53, Doug Pelfrey vs. Cincinnati, 1991
	Austin MacGinnis vs. Ohio, 2014
Punt:	80, Paul Calhoun vs. Indiana, 1983
KO Return:	t100, Derrick Locke vs. Western Kentucky, 2008
Punt Retur	n: t84, Rafael Little vs. Louisiana-Monroe, 2006
Interceptio	n Return: t91, Greg Long vs. North Texas, 1982

Opponents

Rushing:	t86, Henry Josey (Missouri), 2013
Passing:	t91, Buck Belue/Amp Arnold (Georgia), 1980
Field Goal:	54, Hap Hines (Georgia), 1996
KO Return:	t100, Willie Shelby (Alabama), 1973;
	Tyrone Prothro (Alabama), 2004;
	Trent Guy (Louisville), 2007;
	Brandon Boykin (Ga.), 2010;
	Evan Berry (Tennessee), 2015
Punt Return:	t84, Cam Sutton (Tennessee), 2015

COMMONWEALTH STADIUM FIRSTS

First Game:	Sept. 15, 1973 (UK vs. Virginia Tech
First Victory:	UK 31, Virginia Tech 26 (Sept. 15, 1973)
First UK TD Run:	Sonny Collins, 7 yards
	vs. Virginia Tech (1973)
First UK TD Pass:	Ernie Lewis/Ray Barga, 13 yards
	vs. Virginia Tech (1973)
First Overtime Game:	Oct. 4, 1997 (UK 40, Alabama 34)



Kentucky vs. All Opponents in Commonwealth Stadium

Team	G	w	L	т	Pct.	Streak					
Akron	1	1	0	0	1.000	Won 1					
Alabama	7	1	6	0	.143	Lost 3					
Alabama State	1	1	0	0	1.000	Won 1					
Arkansas	3	2	1	0	.667	Won 1					
Auburn	7	0	7	0	.000	Lost 7					
Ball State	1	1	0	0	1.000	Won 1					
Baylor	1	1	0	0	1.000	Won 1					
Bowling Green	3	2	1	õ	.667	Lost 1					
Central Michigan	6	6	Ō	0	1.000	Won 6					
Charleston Southern	1	1	0	0	1.000	Won 1					
Charlotte	1	1	0	0	1.000	Won 1					
Cincinnati	5	4	Õ	1	.900	Won 4					
Clemson	2	1	1	0	.500	Won 1					
Connecticut	1	1	0	0	1.00	Won 1					
East Carolina	1	1	Ő	0	1.000	Won 1					
Eastern Kentucky	4	4	0	0	1.000	Won 4					
East Tennessee State	1	1	0	0	1.000	Won 1					
Florida	21	3	18	0	.142	Lost 14					
Florida Atlantic	1	1	0	0	1.000	Won 1					
Georgia	21	4	17	Ő	.190	Lost 4					
Idaho State	1	1	0	Ő	1.000	Won 1					
Indiana	13	10	3	0	.769	Won 5					
Jacksonville State	1	10	0	0	1.000	Won 1					
Kansas	2	0	1	1	.250	Tied 1					
Kansas State	1	1	0	0	1.000	Won 1					
Kent State	7	7	0	0	1.000	Won 7					
Louisiana Lafayette	1	1	õ	0	1.000	Won 1					
Louisiana Monroe	5	4	1	0	.800	Won 4					
Louisiana State	16	7	9	0	.438	Won 1					
Louisville	13	4	9	Ő	.307	Lost 3					
Maryland	2	1	0	1	.750	Won 1					
Miami (Ohio)	4	2	2	0	.500	Won 2					
Middle Tennessee	2	2	0	Ő	1.000	Won 2					
Mississippi	7	5	2	0	.714	Won 2					
Mississippi State	, 15	7	8	0	.467	Lost 5					
Missouri	2	1	1	Ő	.500	Won 1					
Murray State	1	1	Ō	0	1.000	Won 1					
Norfolk State	1	1	0	0	1.000	Won 1					
North Carolina	3	2	1	0	.667	Won 2					
North Texas State	2	2	0	0	1.000	Won 2					
Ohio	4	3	1	0	.750	Won 1					
Oklahoma	1	0	1	0	.000	Lost 1					
Oregon State	1	1	0	0	1.000	Won 1					
Penn State	2	1	1	0	.500	Lost 1					
Rutgers	3	2	Ō	1	.833	Won 1					
Samford	1	1	0	0	1.000	Won 1					
South Carolina	13	4	9	0	.308	Won 1					
South Florida	1	1	0	0	1.000	Won 1					
Southern Illinois	1	1	0	0	1.000	Won 1					
Southern Mississippi	1	1	0	0	1.000	Won 1					
Tennessee	22	3	19	0	.136	Lost 2					
Tennessee Martin	1	1	0	0	1.000	Won 1					
Texas-El Paso	1	1	0	0	1.000	Won 1					
Texas State	1	1	0	0	1.000	Won 1					
Tulane	4	4	0	0	1.000	Won 1 Won 4					
Utah State	2	2	0	0	1.000	Won 4 Won 2					
Vanderbilt	21	15	6	0	.714	Won 1					
Virginia Tech	5	4	1	0	.800	Won 1					
Western Kentucky	3	2	1	0	.667	Lost 1					
West Virginia	2	2	0	0	1.000	Won 2					
Totals	278	147	127	4	.536	Lost 1					
	275		/	-	.550	10001					

Coaches' Records in **Commonwealth Stadium**

¥k.

Coach	G	w	L	т	Pct.
Fran Curci (1973-81)	53	29	23	1	.557
Jerry Claiborne (1982-89)	54	32	19	3	.620
Bill Curry (1990-96)	43	21	22	0	.488
Hal Mumme (1997-2000)	24	13	11	0	.542
Guy Morriss (2001-02)	13	5	8	0	.385
Rich Brooks (2003-09)	48	25	23	0	.521
Joker Phillips (2010-12)	21	11	10	0	.524
Mark Stoops (2013-present)	22	11	11	0	.500

KENTUCKY.



Jim Kovach, Linebacker

KENTUCKY RECORDS

300-TACKLE CLUB

	/ach, Lin			
Year	Solo	Asst	Total	
1974	36	34	70	
1975	76	68	144	
1976	94	49	143	
1978	92	72	164	
Totals	298	223	521	
				1
Chris C	henault,	Lineba	cker	
Year	Solo	Asst	Total	
1985	56	36	92	1
1986	63	33	96	
1987	77	83	160	
1988	68	66	134	
Totals	264	218	482	
				1
Jeff Kr	emer, Lir	nebacke	er	
Year	Solo	Asst	Total	
1984	34	50	84	
1985	91	46	137	
1986	38	36	74	
1987	90	90	180	
Totals	253	222	475	
				1
Marty I	Moore, Li	ineback	er	
Year	Solo	Asst	Total	
1990	-	-	15	
1991	-	-	183	
1992	-	-	148	
1993	81	35	116	
Totals	n/a	n/a	462	
John Gi	r imsley , l	Linebac	ker	1
Year	Solo	Asst	Total	
1980	4	3	7	
1981	89	64	153	
1982	90	66	156	
1983	77	44	121	
Totals	260	177	437	
Kevin M	1cClellan	, Linebo	icker	1
Year	Solo	Asst	Total	
1980	10	8	18	
1981	79	62	141	
1982	71	49	120	

1983

Totals

190

74

234

63

182

1985

Totals

53

217

Ŧk

36

133

89

350

	Wesle	y Woodya	rd.	
Total	Linebo			
70	Year	Solo	Asst	Total
144	2004	26	8	34
143	2005	75	25	100
164	2006	80	42	122
521	2007	78	61	139
	Totals	259	136	395
er				
Total	Jerry B	Blanton, N	oseau	ard
92	Year	Solo	Asst	Total
96	1974	43	38	81
160	1975	53	52	105
134	1976	62	38	100
482	1977	54	49	103
	Totals	212	177	389
Total	Bandy	Holleran,	Linobo	rckor
84	Year	Solo	Asst	Total
137	1987	26	18	44
74	1988	102	59	161
180	1989	INJURED	39	101
475	1989	INJUKED		174
475	Totals	_	_	379
	IUtais	_	_	5/5
Total	Dannv	Trevatha	n.	
15	Linebo			
183	Year	Solo	Asst	Total
148	2008	3	2	5
116	2009	43	39	82
462	2010	85	59	144
	2011	67	76	143
r	Totals	198	176	374
Total	101013	150	170	5/1
7	Dichar	d Jaffe, N	ocodu	ard
153	Year	Solo	Asst	Total
156	1976	44	22	66
121	1977	71	32	103
437	1977	60	22	82
	1978	65	34	99
(er	Totals	240	110	350
Total	IUtais	240	110	330
18	Duine	Williams.		
141				
120		sive End		
137	Year	Solo	Asst	Tota
416	1982	30	18	48
110	1983	63	42	105
	1984	71	37	108

	Tom Eh	lers, Lin	ebackei	r
	Year	Solo	Asst	Total
tal	1972	29	29	58
34	1973	76	41	117
00	1974	91	83	174
22	Totals	196	153	349
39				
95	Darryl	Bishop, S	5afety	
	Year	Solo	Asst	Total
	1971	73	73	146
al	1972	79	57	136
31	1973	41	25	66
)5	Totals	193	155	348
0				
)3	Larry S	mith, Lir	nebacke	r
9	Year	Solo	Asst	Total
	1983	1	0	1
•	1984	33	22	55
al	1985	82	70	152
4	1986	64	70	134
51	Totals	180	162	342
	Tom De	miani Lin	oobaaka	
74 79		inieri, Lir		
9	Year	Solo	Asst	Total
	1972	65	15	80
	1974	76	61	137
_	1975 Totals	72 213	40 116	112 329
al	Totals	215	110	329
5	A	D-6	-	
2		l, Defens		
4	Year	Solo	Asst	Total
3	1974	42	31	73
'4	1975	31	23	54
	1976	76	26	102
_	1977	56	42	98
al	Totals	205	122	327
6				
)3	Keith M			
32	Defens	ive Tack	le	
9	Year	Solo	Asst	Total
60	1980	1	0	1
	1981	53	37	90
	1982	37	71	108
	1983	60	60	120
al	Totals	151	168	319
18				
)5				
)8				
,0	1			

45

Marty Moore ranks fourth on UK's career list for tackles with 462.

KENTUCKY.



Danny Trevathan is the latest member of the 300-tackle club, totaling 350 in his Wildcat career.

2016 FOOTBALL MEDIA GUIDE

Ann	iual Punt Ret	urn	Leaa	lers		
Yr	Player	No	Yds.	Avg	TD	LG
2015	Ryan Timmons	8	59	7.4	0	19
2014	Demarco Robinson	24	178	7.4	0	22
2013	Demarco Robinson	11	114	10.4	0	33
2012	Demarco Robinson	18	117	6.5	0	27
2011	Randall Burden	15	26	1.7	0	11
2010	Randall Cobb	28	219	7.8	1	50
2009	Randall Cobb	24	308	12.8	1	73
2008	Dicky Lyons Jr.	20	247	12.4	0	44
2007	Rafael Little	19	127	6.7	0	18
2006	Rafael Little	14	317	22.6	1	84
2005	Rafael Little	21	355	16.9	0	57
2004	Dicky Lyons	12	55	4.6	0	14
2003	Derek Abney	29	285	9.8	1	80
2002	Derek Abney	36	544	15.1	4	86
2001	Derek Abney	22	212	9.6	1	47
2000	Kendrick Shanklin	14	16	1.1	0	8
1999	Kendrick Shanklin	16	216	13.5	1	56
1998	Craig Yeast	11	33	3.0	0	12
1997	Craig Yeast	7	109	15.6	1	85
1996	Kio Sanford	, 16	126	7.9	0	62
1995	Antonio O'Ferral	13	67	5.2	0	13
1995	Kio Sanford	24	202	3.2 8.4	0	36
1994 1993	Matt Riazzi	24	202 140	8.4 5.4	0	22
1993 1992	Kurt Johnson	26 25	140	5.4 7.5	0	35
			129	7.6		
1991 1990	Kurt Johnson	17		7.6 8.3	0	39
	Chris Tolbert	15	124		0	31
1989	Chris Tolbert	16	212	13.3	1	58
1988	Chris Tolbert	32	250	7.8	0	49
1987	Dee Smith	24	242	10.1	1	64
1986	Cornell Burbage	25	167	6.7	0	35
1985	Brian Williams	20	223	11.2	1	57
1984	Brian Williams	11	63	5.7	0	28
1983	Brian Williams	29	284	9.8	0	47
1982	Andy Molls	11	104	8.9	0	64
1981	Andy Molls	33	420	13.4	1	87
1980	Chris Jacobs	28	127	4.5	0	22
1979	Larry Carter	31	221	7.1	1	60
1978	Larry Carter	29	354	12.2	2	88
1977	Mike Siganos	43	308	7.2	0	43
1976	Mike Siganos	40	216	5.4	0	19
1975	Mike Siganos	30	261	8.7	0	66
1974	Ben Thomas	24	192	8.0	0	47
1973	Jeff Woodcock	26	41	1.6	0	15
1972	Steve Phillips	17	187	11.0	0	39
1971	Emmett Burnam	7	35	5.0	0	12
1970	Jim Lett	10	76	7.6	0	-
1969	Paul Martin	17	121	7.1	0	44
1968	Dicky Lyons	20	256	12.8	0	59
1967	Dicky Lyons	24	390	16.3	1	71
1966	Dicky Lyons	25	419	16.8	2	97
1965	Terry Beadles	16	185	11.6	0	25
1964	Rodger Bird	12	147	12.2	0	47
1963	Rodger Bird	4	45	11.2	0	15
	Darrell Cox	4	17	4.2	0	8
1962	Darrell Cox	13	131	10.1	0	26
1961	Darrell Cox	21	281	13.4	1	86
1960	Calvin Bird	11	119	10.8	0	34
	Jimmy Poynter	11	116	10.5	0	21
1959	Calvin Bird	10	169	16.9	2	62
1958	Glenn Shaw	5	46	9.2	0	15
1957	Bobby Cravens	9	78	8.2	0	23
1956	Billy Mitchell	11	175	15.9	1	78
1955	Don Netoskie	10	119	11.9	0	38
1954	Dick Mitchell	13	109	8.4	0	-
1953	Steve Meilinger	8	67	8.4	0	-
1955	Wallace Mitchell	14	156	11.1	0	_
1952	Emery Clark	17	128	6.9	0	
1951	Dom Fucci	17	91	6.9 5.7	0	-
	Don Phelps	24	201	5.7 8.4	0	-
1949						
1948	Wilbur Jamerson	15	147	9.8	0	-
1947	Don Phelps	20	224	11.2	0	-
1946	Don Phelps	15	287	19.0	1	88

Annual Punt Return Leaders

YEAR-BY-YEAR RECORDS

1981-1932

PRE-SOUTHEASTERN CONFERENCE YEARS

Annual Interception Leaders

	iuui incercept						
Yr	Player	No	Yds.	Avg	TD	LG	
2015	J.D. Harmon	3	25	8.3	0	25	Year
2014	A.J. Stamps	4	103	25.8	0	50	1881
2013	Three players with on						1891
2012	J.D. Harmon	2	8	4.0	0	8	1892
2011	Danny Trevathan	4	73	18.2	0	28	1893
2010	Winston Guy	3	-2	-0.7 15.3	0	0	1894
2009 2008	Sam Maxwell Trevard Lindley	6 4	92 55	15.3	1 1	56 28	1895 1896
2008	Marcus McClinton	4	20	5.0	0	20	1896
2007	Trevard Lindley	3	33	11.0	0	33	1897
2007	Marcus McClinton	4	13	3.3	0	13	1899
2005	Bo Smith	2	54	27.0	Ő	31	1900
2004	Muhammad Abdullah		20	6.7	Ō	20	1901
2003	Muhammad Abdullah		6	1.5	Ō	6	1902
2002	Three players with tw						1903
2001	David Johnson	2	29	14.5	0	17	1904
2000	Five players with one	each					1905
1999	Anthony Wajda	5	98	19.6	0	46	1906
1998	David Johnson	2	51	25.5	0	42	1907 1908
1997	Tremayne Martin	5	0	0.0	0	0	1908
1996	Van Hiles	3	20	6.7	0	20	1905
1995	Leman Boyd	3	4	1.3	0	4	1911
1994	Van Hiles	3	61	20.3	1	61	1912
1993	Marcus Jenkins Willie Cannon	6	45	7.5	0	19	1913
1992 1991	Brad Armstead	3 4	54 92	18.0 23.0	0 0	29 52	1914
1991	Four players with one		92	25.0	0	52	1915
1989	Ron Robinson	3	54	18.0	0	37	1916
1505	Albert Burks	3	31	10.0	0	14	1917
	Jeff Brady	3	1	0.3	Ő	4	1918
1988	Jay Dortch	2	ō	0.0	Ō	0	1919
1987	Tony Massey	4	69	17.3	1	38	1920 1921
1986	Tony Mayes	4	33	8.3	0	30	1921
1985	Russell Hairston	4	26	6.5	0	20	1923
1984	Paul Calhoun	7	91	13.0	0	36	1924
1983	Kerry Baird	3	56	18.6	1	35	1925
1982	Two players with two						1926
1981	Greg Long	4	176	44.0	1	91	1927
1000	Kerry Baird	4	55	14.3	0	22	1928
1980 1979	Chris Jacobs	3 3	60 75	20.0 25.0	0	36 45	1929
1979	Larry Carter Andy Molls	3	27	25.0 9.0	0 0	45 23	1930 1931
	John Bow	3	24	8.0	0	16	1931
1978	Larry Carter	5	62	12.4	Ő	22	1552
1977	Dallas Owens	4	104	26.0	2	81	SIAA
1976	Dave Hayden	5	69	13.8	0	28	SC-So
1975	Ray Carr	4	0	0.0	0	0	
1974	Ben Thomas	5	82	16.4	0	25	
1973	Darryl Bishop	5	123	24.6	0	83	
1972	Darryl Bishop	5	149	29.8	1	97	
1971	Jeff Woodcock	6	37	6.2	0	32	
1970	Emmett Burnam	5	43	8.6	0	28	
	Wilbur Hackett	5	22	4.4	0	7	Year
4000	Jasper Swindle	5	22	4.4	0	12	1933 1934
1969	Dave Van Meter	3	0	0.0	0	0	1934
1968 1967	Dave Hunter Charles Blackburn	3 2	197 5	65.7 2.5	1 0	100 5	1936
1966	Jerry Davis	4	41	10.3	0	22	1937
1965	Terry Beadles	6	77	12.8	0	32	1938
1964	Rodger Bird	3	97	32.3	1	95	1939
1963	Bob Kosid	4	30	7.5	0	13	1940
	Talbot Todd	4	12	3.0	0	12	1941
1962	Darrell Cox	3	15	5.0	0	15	1942
1961	Darrell Cox	4	0	0.0	0	0	1943
1960	Tom Hundley	3	63	21.0	0	28	1944
	Jerry Eisaman	3	60	20.0	0	35	1945 1946
	Leeman Bennett	3	44	14.6	0	36	1940
1959	12 players with one e						1948
1958	Two players wtih two					~-	1949
1957	Lowell Hughes	3	52	17.3	0	25	1950
1956	Kenny Robertson	3	7	2.3	0	4	1951
	Four players with two	3 each	10	6.0	0	0	1952
1955 1954	Dave Kuhn Dave Kuhn	3	18 29	6.0 9.7	0 0	9	1953
1954	Steve Meilinger	3 4	29 69	9.7 17.3	0		1954
1953	Bradley Mills	4 6	30	5.0	0	-	1955
1951	Doug Moseley	5	37	7.4	0	_	1956
1950	Dom Fucci	4	63	15.8	1	-	1957 1958
1949	Jerry Claiborne	9	130	14.4	Ō	-	1958
1948	Three players with th						1959
1947	Bill Moseley	4	37	9.3	-	-	1961
	Bill Boller	4	66	16.5	-	-	1962
							1963

ar	Overall Record	Conf.	Head Coach (Almater)
31	1-2	-	Unknown
91	1-1	-	Unknown
92	2-4-1	-	Prof. A.M. Miller (Princeton)
93	5-2-1	-	John A. Thompson (Purdue)
94	5-2	-	W.P. Finney (Purdue)
95	4-5	-	Charles Mason (Cornell)
96	3-6	SIAA	Dudley Short (Cornell)
97	2-4	SIAA	Lyman B. Eaton (Cincinnati)
98	7-0	SIAA	W.R. Bass (Cincinnati)
99	5-2-2	SIAA	W.R. Bass (Cincinnati)
00	4-6	SIAA	W.H. Kiler (Illinois)
01	2-6-1	SIAA	W.H. Kiler (Illinois)
)2	3-5-1	SIAA	E.W. McLeod (Michigan)
03	7-1	SIAA	C.A. Wright (Columbia)
)4	9-1	SIAA	F.E. Schact (Minnesota)
)5	6-3-1	SIAA	F.E. Schact (Minnesota)
06	4-3	SIAA	J. White Guyn (Kentucky)
)7	9-1-1	SIAA	J. White Guyn (Kentucky)
08	4-3	SIAA	J. White Guyn (Kentucky)
)9	9-1	SIAA	E.R. Sweetland (Cornell)
10	7-2	SIAA	E.R. Sweetland (Cornell)
11	7-3	SIAA	P.P. Douglass (Michigan)
12	7-2	SIAA	E.R. Sweetland (Cornell)
13	6-2	SIAA	Alpha Brumage (Kansas)
14	5-3	SIAA	Alpha Brumage (Kansas)
15	6-1-1	SIAA	J.J. Tigert (Vanderbilt)
16	4-1-2	SIAA	J.J. Tigert (Vanderbilt)
17	3-5-1	SIAA	S.A. Boles (Vanderbilt)
18	2-1	SIAA	Andy Gill (Indiana)
19	3-4-1	SIAA	Andy Gill (Indiana)
20	3-4-1	SIAA	W.J. Juneau (Wisconsin)
21	4-3-1	SC	W.J. Juneau (Wisconsin)
22	6-3	SC	W.J. Juneau (Wisconsin)
23	4-3-2	SC	J.J. Winn (Princeton)
24	4-5	SC	Fred J. Murphy (Yale)
25	6-3	SC	Fred J. Murphy (Yale)
26	2-6-1	SC	Fred J. Murphy (Yale)
27	3-6-1	SC	Harry Gamage (Illinois)
28	4-3-1	SC	Harry Gamage (Illinois)
29	6-1-1	SC	Harry Gamage (Illinois)
30	5-3	SC	Harry Gamage (Illinois)
31	5-2-2	SC	Harry Gamage (Illinois)
32	4-5	SC	Harry Gamage (Illinois)
			,

SIAA-Southern Intercollegiate Athletic Association SC-Southern Conference

1933-PRESENT SOUTHEASTERN CONFERENCE YEARS

	Overall	SEC	SEC	
ear	W-L-T	W-L-T	Finish	Head Coach (Alma Mater)
933	5-5	2-3	t9th	Harry Gamage (Illinois)
934	5-5	1-3	9th	C.A. Wynne (Notre Dame)
935	5-4	3-3	t6th	C.A. Wynne (Notre Dame)
936	6-4	1-3	10th	C.A. Wynne (Notre Dame)
937	4-6	0-5	12th	C.A. Wynne (Notre Dame)
938	2-7	0-4	12th	A.D. Kirwan (Kentucky)
939	6-2-1	2-2-1	6th	A.D. Kirwan (Kentucky)
940	5-3-2	1-2-2	9th	A.D. Kirwan (Kentucky)
941	5-4	0-4	12th	A.D. Kirwan (Kentucky)
942	3-6-1	0-5	t11th	A.D. Kirwan (Kentucky)
943	No	Team (War	Year)	
944	3-6	1-5	9th	A.D. Kirwan (Kentucky)
945	2-8	0-5	12th	Bernie Shively (Illinois)
946	7-3	2-3	8th	Paul "Bear" Bryant (Alabama)
947 G	8-3	2-3	t9th	Paul "Bear" Bryant (Alabama)
948	5-3-2	1-3-1	9th	Paul "Bear" Bryant (Alabama)
949 🏶	9-3	4-1	2nd	Paul "Bear" Bryant (Alabama)
950 S	11-1	5-1	1st	Paul "Bear" Bryant (Alabama)
951 🖓	8-4	3-3	5th	Paul "Bear" Bryant (Alabama)
952	5-4-2	1-3-2	9th	Paul "Bear" Bryant (Alabama)
953	7-2-1	4-1-1	t2nd	Paul "Bear" Bryant (Alabama)
954	7-3-0	5-2	t3rd	Blanton Collier (Georgetown)
955	6-3-1	3-3-1	t7th	Blanton Collier (Georgetown)
956	6-4	4-4	t6th	Blanton Collier (Georgetown)
957	3-7	1-7	12th	Blanton Collier (Georgetown)
958	5-4-1	3-4-1	t6th	Blanton Collier (Georgetown)
959	4-6	1-6	9th	Blanton Collier (Georgetown)
960	5-4-1	2-4-1	9th	Blanton Collier (Georgetown)
961	5-5	2-4	7th	Blanton Collier (Georgetown)
962	3-5-2	2-3-1	t7th	Charlie Bradshaw (Kentucky)
963	3-6-1	0-5-1	11th	Charlie Bradshaw (Kentucky)



Harry Gamage had a record of 32-25-5 as UK head coach from 1927-33.

Ħ.

1964	5-5	4-2	t2nd	Charlie Bradshaw (Kentucky)
1965	6-4	3-3	t6th	Charlie Bradshaw (Kentucky)
1966	3-6-1	2-4	6th	Charlie Bradshaw (Kentucky)
1967	2-8	1-6	7th	Charlie Bradshaw (Kentucky)
1968	3-7	0-7	7th	Charlie Bradshaw (Kentucky)
1969	2-8	1-6	9th	John Ray (Olivet)
1970	2-9	0-7	8th	John Ray (Olivet)
1971	3-8	1-6	t6th	John Ray (Olivet)
1972	3-8	2-5	t7th	John Ray (Olivet)
1973	5-6	3-4	t5th	Fran Curci (Miami)
1974	6-5	3-3	t3rd	Fran Curci (Miami)
1975	2-8-1	0-6	t5th	Fran Curci (Miami)
1976 🏶	9-3	5-1	t1st	Fran Curci (Miami)
1977	10-1	6-0	2nd	Fran Curci (Miami)
1978	4-6-1	2-4	t5th	Fran Curci (Miami)
1979	5-6	3-3	t4th	Fran Curci (Miami)
1980	3-8	1-5	6th	Fran Curci (Miami)
1981	3-8	2-4	t4th	Fran Curci (Miami)
1982	0-10-1	0-6	t8th	Jerry Claiborne (Kentucky)
1983 H 1984 H	6-5-1 9-3	2-4 3-3	4th t4th	Jerry Claiborne (Kentucky)
1984 n 1985	9-3 5-6	3-3 1-5	t4th 7th	Jerry Claiborne (Kentucky)
1985	5-5 5-5-1	2-4	t4th	Jerry Claiborne (Kentucky)
1986	5-5-1	2-4 1-5	t7th	Jerry Claiborne (Kentucky) Jerry Claiborne (Kentucky)
1987	5-6 5-6	2-5	t8th	
1988	5-0 6-5	2-5	t7th	Jerry Claiborne (Kentucky) Jerry Claiborne (Kentucky)
1989	6-5 4-7	2-5 3-4	5th	, , ,, ,,
1990	4-7 3-8	3-4 0-7	10th	Bill Curry (Ga. Tech) Bill Curry (Ga. Tech)
1991	3-8 4-7	2-6	*t5th	Bill Curry (Ga. Tech)
1993 🐿	6-6	2-0 4-4	*3rd	Bill Curry (Ga. Tech)
1993	1-10	0-8	*6th	Bill Curry (Ga. Tech)
1995	4-7	2-6	*5th	Bill Curry (Ga. Tech)
1996	4-7	3-5	*t4th	Bill Curry (Ga. Tech)
1997	5-6	2-6	*5th	Hal Mumme (Tarleton State)
1998 O	7-5	4-4	*4th	Hal Mumme (Tarleton State)
1999 S	6-6	4-4	*4th	Hal Mumme (Tarleton State)
2000	2-9	0-8	*6th	Hal Mumme (Tarleton State)
2001	2-9	1-7	*5th	Guy Morriss (TCU)
2002	7-5	3-5	*t4th	Guy Morriss (TCU)
2003	4-8	1-7	*t5th	Rich Brooks (Oregon State)
2004	2-9	1-7	*t5th	Rich Brooks (Oregon State)
2005	3-8	2-6	*6th	Rich Brooks (Oregon State)
2006 &	8-5	4-4	*t3rd	Rich Brooks (Oregon State)
2007 🖇	8-5	3-5	*t4th	Rich Brooks (Oregon State)
2008 🕱	7-6	2-6	*6th	Rich Brooks (Oregon State)
2009 8	7-6	3-5	*t4th	Rich Brooks (Oregon State)
2010 🏶	6-7	2-6	*5th	Joker Phillips (Kentucky)
2011	5-7	2-6	*t4th	Joker Phillips (Kentucky)
2012	2-10	0-8	*7th	Joker Phillips (Kentucky)
2013	2-10	0-8	*7th	Mark Stoops (Iowa)
2014	5-7	2-6	*6th	Mark Stoops (Iowa)
2015	5-7	2-6	*5th	Mark Stoops (Iowa)
·		c · · ·		
	rn Division			
	Lakes Bow		e orange	
	n Bowl		Peach B	
🖀 Liber	ty Bowl	6	Compas	S BOWI

KENTUCKY.

191



ANNUAL KENTUCKY STATISTICS

Number Number Parts Number Parts Number Number <th></th> <th></th> <th>Due</th> <th>hing</th> <th></th> <th></th> <th></th> <th></th> <th>D</th> <th>assir</th> <th></th> <th></th> <th></th> <th></th> <th></th> <th>То</th> <th>tal O</th> <th>ffor</th> <th>60</th> <th></th> <th></th>			Due	hing					D	assir						То	tal O	ffor	60		
1212 212 142 142 142 153 <th>Vear</th> <th>FD</th> <th></th> <th></th> <th>TD</th> <th>Vng</th> <th>Com</th> <th>Δ#</th> <th></th> <th></th> <th></th> <th>TD</th> <th>Vng</th> <th>Plays</th> <th>Vards</th> <th></th> <th></th> <th></th> <th></th> <th>Pts</th> <th>Png</th>	Vear	FD			TD	Vng	Com	Δ#				TD	Vng	Plays	Vards					Pts	Png
2)12 2)13 2)14 4)14 4)14 4)14 4)15 10																					
Dial Lial Lial <thlial< th=""> Lial Lial <thl< td=""><td>-</td><td></td><td></td><td></td><td></td><td></td><td></td><td></td><td></td><td></td><td></td><td></td><td></td><td></td><td></td><td></td><td></td><td></td><td></td><td></td><td></td></thl<></thlial<>	-																				
2010 170 488 171 386 171 386 76 317 286 212 184 94 130																					
D100 280 452 266 125 266 275 271 75																					
2000 249 551 248 54 151 180 180 180 171 180 800 180 190 <td>-</td> <td></td>	-																				
2007* 383 485 1071 107 174 374 3743 3743 3753 2763 375 375				2486	26					1824	.552		140.3	877					502		
2006 754 411 1222 12 986 73 397 0.06 31 207. 867 867 867 867 867 867 867 867 867 867 867 877 877 870 877 870 877 870 877 870 870 877 870 <td></td>																					
200. 176 391 1415 21 126 178 386 6 188 665 327 2316 52 452 232 232 2031 175 185 115 110 110 127 183 115 127 143 150 127 143 150 127 138 150 150 127 128 160 128 127 128 160 135 127 138 130 150 133 150 150 127 138 130 150 130																					
D00 217 44a 1501 24 151 150 810 212 181 810 217 172 174 166 816 817 172 174 166 816 837 312 2001 216 286 110 100 107 252 446 13 3031 555 21 275.5 712 211 182.8 114 189 717 214 182.8 114 187.7 172 211 182.8 114 187.7 172 211 182.8 114 187.8 176 97.8 176 97.8 176.9 97.8 183 116.9 176.9 97.8 183 116.9 176.9 176.9 97.8 148 116.9 176.9 176.9 176.9 176.9 176.9 176.9 176.9 176.9 176.9 176.9 176.9 176.9 176.9 176.9 176.9 176.9 176.9 176.9 176.9 <td< td=""><td></td><td></td><td></td><td></td><td></td><td></td><td></td><td></td><td></td><td></td><td></td><td></td><td></td><td></td><td></td><td></td><td></td><td></td><td></td><td></td><td></td></td<>																					
2102 216 430 172 19 195 198 780 198.7 780 972 973 973 978 9798 979 978 978<																					
DOID 216 280 1180 10 107.3 722 521 725 72 721 </td <td></td>																					
2000 257 308 810 111 9 110.1 322 644 13 3280 571 10 333.4 6400 455. 23.1 10 131 235. 235. 1998 230 331 111 75. 240 25.0 237 35.4 21.1 107 75. 417 379 1997 281 111 110.5 118 20.0 6.0 37 56.4 10.0 15.4 11.0	-																				
1998 292 337 1342 11 1220 414 574 16 6354 721 39 412 911 571 215 410 177 178 433 16 195 117 158 148 176 511 416 170 374 552 171 155 418 136 137 156 171 156 181 126 171 128 443 18 126 171 126 126 138 144 166 171 144 166 118 127 138 144 168 141 154 126 130 131 130 131 130 131 130 131																					
1997 281 314 1195 8 108.6 374 552 19 4019 655 37 355.4 87 2114 47.0 17.6 99 788 348 31.6 1995 128 511 2155 24 190.0 118 217 8 1390 544 6 1264 723 824 88 64 588 126 1992 192 245 2215 17 210.5 108 214 11 120.5 50.5 9 118.6 799 383 26.1 18.4 11.2 11.6 <td>1999</td> <td>230</td> <td>368</td> <td>830</td> <td>11</td> <td></td> <td></td> <td></td> <td>13</td> <td>3289</td> <td></td> <td></td> <td></td> <td>836</td> <td>4119</td> <td>374.5</td> <td>26-15</td> <td>101</td> <td>817</td> <td>315</td> <td></td>	1999	230	368	830	11				13	3289				836	4119	374.5	26-15	101	817	315	
1996 128 430 99.8 126 128 138 126 138 12.6 1995 187 112 126 128 128 138 12.6 128 123 124 160 411 1709 10 155.4 115 255 18 186 451 8 124.4 166 777 727.7 721.5 55 58 149 15.6 1991 210 501 183 174 1																					
1995 187 511 215 217 8 1390 544 6 1264 168 324 18-8 64 508 223 223 1994 100 155 15 115 255 18 1384 146 65 1365 1297 13 243 14 164 64 151 724 2515 28 142 13 277 18.8 1991 100 447 1433 13 120.3 126 555 6 159.8 138 440 127 12 28.0 137 136.0 137 136.0 137 136.0 137 136.0 137 136.0 137 136.0 137 136.0 137 136.0 137 136.0 137 136.0 137 136.0 136.0 137 136.0 136.0 137 136.0 137 146.0 130.0 137 146.0 130.0 137 136.0																					
1994 100 411 1700 10 155.4 115 255 215 215 255 215 127 100 100 111 100 505 9 1166 756 60 3071 2371 2511 243 243 141 100 505 9 1166 756 3513 748 3578 3253 2511 42 127 2513 244 127 2513 127 2515 8 142 130 127 2515 8 144 130 127 2515 8 144 149 127 251 8 144 149 127 253 8 174 1305 131 1303 130<	-																				
1992 190 501 1894 15 1722 118 243 144 1084 486 6 1531 778 3263 26-11 42 313 207 183 1990 216 447 1433 14 173 173 173 173 174 174 174 377 174 378 3253 25.2 17.8 5.2 416 228 208 1989 187 146 153 171 158 154 173 319 20.7 17.1 170 585 217 197.1 121 124 11 1624 476 9 1476 785 306 3764 344.0 27.1 73 633 228 20.7 178 3483 20.1 9 168 214 414 246 142 145.5 177 163 346 21.2 173 163 21.2 173 163 21.2 173	1994	160	411	1709	10	155.4	115	255	18	1368	.451	8	124.4	666	3077	279.7	23-15	56	585	149	13.6
1991 210 426 142 13 124 10 17 212 554 14 1956 837 384 3127 251 83 342 100 17 1990 167 476 1519 15 138.1 145 263 17 125 554 14 1956 837 385 325.9 17 10 55 554 14 195 857 17 10 555 14 159.8 71 73 3214 92.07 17 10 55 217 10 10 72 228 22.5 22.7 121 11 164 466 9 146 440 440 21.1 71 76 33 22 28.7 71.0 78.4 40.0 21.1 73 28.8 20.7 71.1 78 40.0 21.1 83 20.7 71.2 78 40.0 21.2 78.3 40.0 21.2 78.3 40.0 21.2 28.3 20.7 71.1 76 78.3 40.14	-																				
1990 216 447 143 14 130. 216 390 17 215 258 14 195 18 58 6 154.1 130 214 522.0 18 58 6 154.1 130 214 522.1 18 58 6 154.1 130 214 522.1 18 58 6 154.1 170 785 223 213 213 213 214 212.1 177 785 785 140.7 783 3964 304.0 21.1 792 258 235.5 110.0 213 127.2 111 110.0 213 127.2 131.1 127.2 131.1 130.0 131.1 140.0 213 137.2 133.1 130.0 131.1 140.2 141.1 140.2 141.1 140.2 141.1 140.2 141.1 140.2 141.1 140.2 141.1 140.2 141.1 140.2 141.1 140.2 141.1 <th< td=""><td></td><td></td><td></td><td></td><td></td><td></td><td></td><td></td><td></td><td></td><td></td><td></td><td></td><td></td><td></td><td></td><td></td><td></td><td></td><td></td><td></td></th<>																					
1989 187 476 1519 15 188 17 1059 551 6 1541 799 3214 2922 18 2 0 643 197 1986 129 481 2400 20 212.7 121 254 11 1628 476 9 1476 755 3964 340.0 212.1 73 633 228 227 738 741 163 3864 210 7744 756 3158.9 307 744.3 22.1 73 633 228 20.7 1984 211 1481 22.6 137 166 136 217 77.1 70.4 37.4 340.0 134 402 56 8.7 1981 154 400 1044 7 94.9 141 426 160 1502 4.63 118 100.2 77.8 340.0 31.8 8.7 150.0 150.0 11.0 133 28																					
1987 212 481 2340 20 212.7 121 254 11 1624 476 9 1476 735 3964 30.04 21.10 91 752 258 235 1986 194 411 4469 12 133.5 189 333 12 2318 535 7 2107.7 794 377.8 344.3 20.14 83 697 727.3 238 697 727.3 238 697 727.3 248 697 737 443.3 697 737 248 697 737 248 697 737 248 697 737 743 748 567 748 540 717 712 61 738 743	-																				
1986 219 518 200 185.1 160 282 10 1748 567 3 180 000 3748 44.0 21-12 73 633 228 227. 1984 211 481 2263 22 184.7 186 304 13 1975 552 12 1757 755 007 3165 287.7 17.12 61 437 440 47 94 144 246 16 156.7 156 607 3165 287.7 17.12 61 436 61 136.0 686 2550 231.8 40.22 56 47.0 96 87.7 1981 154 472 104 14 12.2 133 284 231 13 148.8 741 313.3 28.7 25 54.4 140 145.1 140 14.4 133 148 141 31.3 18.8 120 14.1 133 140																					
1985 194 441 1469 12 133.5 189 33.3 12 23.85 7 210.7 794 3787 344.3 22.13 63 580 194 17.6 1984 114 481 2263 22 1447 158 269 13 1763 580 13 160.2 705 3165 287.7 17.12 61 436 77.9 8.8 284 25 67 75 96 8.7 1980 187 494 165 152 133 244 25 186 468 16 160.2 77.8 340.3 321.8 35.9 5.5 544 180 164. 1978 168 262 15.7 103 244 25 762 354.6 324.7 75.8 363 324.7 75.8 363 324.7 75.8 363 354.7 352.2 55.7 81.8 17.5 17.7 103.7																					
1984 211 481 2263 22 1847 188 304 13 1975 552 12 1755 785 4007 3643 20:14 83 697 773 24.8 1983 169 437 1402 13 1275 156 150 166 2507 231.8 40:2 56 475 96 8.7 174 143 40:2 56 475 96 8.7 174 61 40:2 13 124 44:0 13 1763 580 63:6 63:6 136:0 666 250 231.4 44:0 13 134 84:0 14 166 10 154 890 422 7 82:6 23:14 42:0 43 110 16:4 133 148.9 7 13:5 28:6 140 144 193 175 1397 103 23:9 20 16:8 43:1 13 148.9 7 13:3 33:5 38:1 28:1 28:1 157 151 13:1 152 152																					
1982 145 400 1054 6 95.6 139 286 28 1486 466 6 136.0 686 2550 23.18 40-22 56 475 96 8.7 1981 154 472 104 179 125.6 133 284 25 1861 468 1062.7 718 2546 23.14 35.19 55 540 167 152.6 1979 196 638 152 183 183 7 1053 454 8 95.7 621 359 32.1 25 578 188 17.1 1976 192 654 2260 18 20.1 57 121 10 729 471 7 66.3 775 3689 33.2.4 38.22 55 578 188 17.1 1976 192 654 216.0 18 20.1 57 32.9 24.4 42.4 22.2 25.9																					
1980 154 472 1044 7 949 114 246 16 1502 463 6 1365. 718 2546 231.4 34.20 33 410 134 122 1990 179 608 2638 15 230.8 65 154 8 908 422 7 82.5 762 3546 322.4 47.23 55 544 180 16.4 1978 166 502 155 11 137.7 100 229 1013 448 9.57 821 353.4 38.24 7.8 251 349 452 252 22.9 1976 190 724 2661 12 241.9 44 126 856 349 3 505 850 312.4 34.4 425 12 120 120 130 140 100 576 391 4 524.7 742.3 700 364 35.2 364 34.3 44 425 121 120 111 130 140 120 111 <t< td=""><td></td><td></td><td></td><td></td><td></td><td></td><td></td><td></td><td></td><td></td><td></td><td></td><td></td><td></td><td></td><td></td><td></td><td></td><td></td><td></td><td></td></t<>																					
1980 187 494 1679 10 1526 133 284 25 1861 466 10 162.2 778 3540 321.8 35-19 55 540 167 152. 1979 106 502 1515 11 137.7 103 239 20 1638 431 13 148.9 741 3153 286.7 26.11 40 444 193 17.5 1977 200 638 2466 22 22.67 83 183 7 1003 454 8 55.7 83 31.7 25.5 544 442 22.2 12.2 12.																					
1979 108 2638 15 219.8 65 154 8 908 422 7 82.5 762 354.6 422.4 47.33 55 544 180 16.4 1978 168 502 2151 11 117.7 103 239 103 454 89 7.7 82.6 32.69 32.7 25.13 49 452 25.2 22.9 1976 190 72.4 266.1 12 24.19 44 126 8 55.6 349 3 50.5 85.0 3121 22.5 43.14 44 422 12.0 1974 180 63.2 312.4 22.8 43.14 13.1 12.0 7 82.6 79.9 30.7 30.7 4.64 421 22.6 20.5 13.2 13.0 4.64 13.1 14.0 13.1 13.0 30.8 8.0 719 281.5 3.7.5 3.7.5 3.7.5 3.7.5 3.7.5 3.7.5 3.7.5 3.7.5 3.7.7 13.0 13.7 13.0																					
1977 200 638 2486 22 22.87 83 183 7 1053 .454 8 95.7 821 3539 321.7 25.13 49 452 252 22.9 1976 192 654 2960 18 2691 157 121 10 729 471 7 66.3 775 3699 335.4 38-22 55 578 188 17.1 1975 190 724 2661 12 241.9 44 126 8 556 .349 3 50.5 836 317.2 292.5 43.14 44 425 132 12.0 1974 160 632 3124 24 24.0 43 110 10 576 .391 4 52.4 74 73.00 36.4 35.0 81.4 73.3 143 370 36.1 75.1 13.0 43.3 144 13.1 11.9 13.1 119 13.1 149 13.1 14.1 13.1 14.1 13.1 14.1 14.																					
$\begin{array}{cccccccccccccccccccccccccccccccccccc$																					
$\begin{array}{cccccccccccccccccccccccccccccccccccc$	-																				
1974 180 632 312 24 242 370 336.4 35.20 46 421 248 22.5 1973 172 592 2518 21 229.0 56 128 8 889 433 8 80.8 719 3407 309.7 44-24 52 398 226 20.5 1972 156 549 1765 16 160.5 95 230 23 1050 394 4 779 2815 255.9 32.15 37 438 144 131 11.9 1970 153 498 1287 7 113.2 144 326 22 1692 761. 711.3 089 280.8 28.16 44 383 144 131 11.9 1960 147 459 1132 7 113.2 144 326 22 1692 743 248.3 25.14 25.14 23.16 44 14.2 266 2148 214.8 14.8 14.8 14.9 14.9 14.9 <td< td=""><td></td><td></td><td></td><td></td><td></td><td></td><td></td><td></td><td></td><td></td><td></td><td></td><td></td><td></td><td></td><td></td><td></td><td></td><td></td><td></td><td></td></td<>																					
$\begin{array}{cccccccccccccccccccccccccccccccccccc$																					
$\begin{array}{cccccccccccccccccccccccccccccccccccc$																					
$\begin{array}{c c c c c c c c c c c c c c c c c c c $																					
$\begin{array}{ c c c c c c c c c c c c c c c c c c c$	-																				
$\begin{array}{cccccccccccccccccccccccccccccccccccc$																					
$\begin{array}{cccccccccccccccccccccccccccccccccccc$	-																				
$\begin{array}{cccccccccccccccccccccccccccccccccccc$																					
$\begin{array}{c ccccccccccccccccccccccccccccccccccc$																					
$\begin{array}{c c c c c c c c c c c c c c c c c c c $	-																				
$\begin{array}{c c c c c c c c c c c c c c c c c c c $	1963	134		1193	12	119.3	88	198	20	1266	.444	6	126.6							142	14.2
$\begin{array}{c c c c c c c c c c c c c c c c c c c $																					
$\begin{array}{c ccccccccccccccccccccccccccccccccccc$																					
$\begin{array}{c ccccccccccccccccccccccccccccccccccc$																					
$\begin{array}{c ccccccccccccccccccccccccccccccccccc$	1958	129		1652	14	165.2	79	151	9	1019	.523	6	101.9	577	2671	267.1	27-15	45			13.6
$\begin{array}{c c c c c c c c c c c c c c c c c c c $																					
$\begin{array}{c c c c c c c c c c c c c c c c c c c $																					
$\begin{array}{c c c c c c c c c c c c c c c c c c c $																					
1951**206610242425202.0151279131802.54121150.28894226352.233-228062931426.21950**209545245228204.3134242141819.55428151.57874271355.939-276763139332.81949**163616233330194.4100188161351.53110112.58043684307.039-208371131726.419481104091666-166.684169111185.49713118.55782851285.138-204235219919.91947*1274221928-175.26915215728.454-66.25742656241.436-204850017515.9																					
1950** 209 545 2452 28 204.3 134 242 14 1819 .554 28 151.5 787 4271 355.9 39-27 67 631 393 32.8 1949** 163 616 2333 30 194.4 100 188 16 1351 .531 10 112.5 804 3684 307.0 39-20 83 711 317 26.4 1948 110 409 1666 - 166.6 84 169 11 1185 .497 13 118.5 578 2851 285.1 38-20 42 352 199 19.9 1947* 127 422 1928 - 175.2 69 152 15 728 .454 - 66.2 574 2656 241.4 36-20 48 500 175 15.9	1952	174	586	2437	15	221.5	41	122	11	712	.336	8	64.7	708	3149	286.3	56-29	53	573	161	14.6
1949**163616233330194.4100188161351.53110112.58043684307.039-208371131726.419481104091666-166.684169111185.49713118.55782851285.138-204235219919.91947*1274221928-175.26915215728.454-66.25742656241.436-204850017515.9																					
1948 110 409 1666 - 166.6 84 169 11 1185 .497 13 118.5 578 285.1 285.1 38-20 42 352 199 19.9 1947* 127 422 1928 - 175.2 69 152 15 728 .454 - 66.2 574 2656 241.4 36-20 48 500 175 15.9																					
<u>1947*</u> <u>127</u> <u>422</u> <u>1928</u> <u>-</u> <u>175.2</u> <u>69</u> <u>152</u> <u>15</u> <u>728</u> <u>.454</u> <u>-</u> <u>66.2</u> <u>574</u> <u>2656</u> <u>241.4</u> <u>36-20</u> <u>48</u> <u>500</u> <u>175</u> <u>15.9</u>	-																				
1946 93 338 1351 — 135.1 64 145 10 1100 .441 — 110.0 483 2451 245.1 32-17 67 631 233 23.3		127					69	152	15	728			66.2				36-20	48		175	15.9
	1946	93	338	1351	_	135.1	64	145	10	1100	.441	-	110.0	483	2451	245.1	32-17	67	631	233	23.3

* 11-game totals including bowl statistics • ** 12-game totals including bowl statistics • + 13-game totals including bowl statistics

K.

KENTUCKY.



ANNUAL OPPONENT STATISTICS

		Due	hing					D	assir						То	tal O	ffor	000		
Year	FD	Att	Yards	TD	Ypg	Com	Att	Int	USSII Yards	Pct.	TD	Ypg	Plays	Yards	Ypg	Fum-L	Pen	Yds	Pts	Ppg
2015	250	510	2353	24	196.1	196	343	11	2377	.571	14	198.1	853	4730	394.2	19-9	68	610	329	27.4
2014	270	511	2294	20	191.2	217	377	15	2589	.576	22	215.8	888	4883	406.9	25-8	59	499	375	31.2
2013	256	483	2368	26	197.3	221	336	3	2758	.658	22	229.8	819	5126	427.2	22-12	71	604	374	31.2
2012	268	481	1935	25	161.2	247	367	5	2757	.673	21	229.8	848	4692	391.0	18-8	64	477	372	31.0
2011	234	487	2198	14	183.2	175	342	15	2326	.512	19	193.8	829	4524	377.0	18-10	74	639	296	24.7
2010+	236	501	2302	30	177.1	172	319	9	2302	.539	14	177.1	820	4604	354.2	16-7	74	625	369	28.4
2009+ 2008+	233 209	<u>509</u> 477	2378 1810	<u>18</u> 15	182.9 139.2	163 188	<u>336</u> 359	<u>16</u> 12	<u>2298</u> 2511	<u>.485</u> .524	<u>17</u> 18	<u>176.8</u> 193.2	845 836	4676 4321	359.7 332.4	<u>17-6</u> 27-14		<u>633</u> 685	<u>295</u> 279	22.7 21.5
2007+	288	543	2484	20	191.1	236	431	17	2679	.548	24	206.1	974	5163	397.2	24-10	84	737	385	29.6
2006+	292	476	2398	24	184.5	235	406	14	3496	.579	24	268.9	882	5894	453.4	35-18	83	658	369	28.4
2005	231	439	2159	22	196.3	239	384	5	2676	.622	24	243.3	823	4835	439.5	22-11	74	675	375	34.1
2004	231	500	2477	26	225.2	157	276	12	2235	.569	13	203.2	776	4712	428.4	22-11	77	644	341	31.0
2003	248	536	2240	23	186.7	186	330	11	2347	.564	14	195.6	866	4587	382.2	16-6	84	616	321	26.7
2002	249	495	2092	13	174.3	174	369	10	2723	.472	23	226.9	864	4815	401.2	23-12	87	785	301	25.1
2001 2000	267 230	442	<u>1958</u> 1795	20	178.0 163.2	228 175	<u>380</u> 308	<u>5</u>	<u>3271</u> 2670	.600	28 25	297.4 242.7	822 721	5229 4465	475.4 405.9	<u>19-8</u> 25-15	<u>81</u> 69	714 598	<u> </u>	<u>33.4</u> 34.8
1999	230	377	1633	25	148.5	189	366	16	2478	.508	17	225.3	743	4111	373.7	23-15	96	734	323	29.4
1998	204	382	1641	19	149.2	157	322	6	2606	.488	24	236.9	704	4247	386.1	20-10	93	751	349	31.7
1997	223	421	1879	23	170.8	178	311	9	2436	.572	22	221.5	732	4315	392.3	21-11	69	594	362	32.9
1996	198	422	1667	21	151.6	172	309	12	2222	.557	14	202.0	731	3889	353.6	24-17	77	714	322	29.3
1995	207	416	1664	16	151.3	190	326	12	2233	.583	13	203.0	742	3897	354.3	25-13	68	611	269	24.5
1994	255	526	2994	32	272.2	167	270	7	1957	.619	19	177.9	796	4951	450.1	14-6	100	849	405	36.8
1993	182	385	1707 2274	<u>11</u> 17	155.2	177	344 274	20 12	2089	.515	11 15	189.9	729 741	3796	345.1	21-9	75 64	703 490	195	17.7
<u>1992</u> 1991	205 246	<u>467</u> 510	2274	17	206.7 225.9	159 165	274	12	<u>1926</u> 2346	.580 .591	15	175.1 213.3	741 789	4200 4831	381.8 439.2	<u>19-5</u> 19-10	64	<u>490</u> 594	280 268	25.5 24.4
1990	240	476	2485	15	187.6	131	255	4	2093	.591	18	190.3	731	4157	377.9	19-10	76	641	316	28.7
1989	192	482	1782	14	162.0	151	280	10	1741	.539	9	158.3	762	3523	320.3	25-10	71	659	220	20.0
1988	179	522	1932	14	175.6	134	250	10	1535	.536	11	139.6	772	3467	315.2	39-19	71	612	208	18.9
1987	173	464	1545	9	140.5	146	286	14	1769	.511	13	160.8	750	3314	301.3	26-6	75	734	189	17.2
1986	191	434	1769	13	160.8	156	280	9	1826	.557	10	166.0	714	3595	335.9	33-16	70	638	207	18.8
1985	199	463	1713	13	155.7	179	338	17	2087	.529	12	189.7	801	3800	345.5	26-16	73	620	211	19.2
<u>1984</u> 1983	218 204	<u>457</u> 520	<u>1781</u> 2176	10 20	<u>161.9</u> 197.8	189 141	<u>343</u> 276	<u>18</u> 12	<u>2352</u> 1669	<u>.551</u> .511	<u>8</u> 5	<u>213.8</u> 151.7	800 796	4133 3845	375.7 349.5	<u>27-20</u> 18-9	<u>69</u> 48	<u>617</u> 384	202	<u>18.4</u> 19.7
1983	204	597	2400	11	218.1	141	258	9	1832	.565	18	166.5	855	4232	384.7	33-14	70	543	217	26.1
1981	201	583	2004	20	182.1	123	236	14	1405	.505	4	127.7	819	3409	309.9	31-12	62	536	222	20.1
1980	202	567	2224	19	202.1	110	219	10	1598	.502	11	145.3	786	3822	347.4	31-16	48	470	280	25.4
1979	156	490	1731	10	157.4	107	229	15	1235	.467	6	112.3	719	2966	269.6	32-15	54	510	143	13.0
1978	201	543	1707	10	155.2	151	288	17	1825	.524	8	165.9	831	3532	321.1	33-12	59	506	189	17.2
1977	160	493	1322	7	120.2	116	235	14	1268	.494	5	115.3	728	2590	235.5	32-13	54	439	111	10.1
<u>1976</u> 1975	<u>161</u> 154	<u>564</u> 516	<u>1976</u> 1917	<u>15</u> 16	179.6 174.3	85 75	<u>189</u> 156	<u>11</u> 11	<u>1031</u> 1241	.450 .481	<u>5</u>	93.7 112.8	753 672	3007 3158	273.4 287.1	23-13 35-18	58 50	555 436	<u>137</u> 183	<u>12.5</u> 16.6
1975	196	589	2277	15	207.0	97	186	15	1386	.522	<u> </u>	112.8	775	3663	333.0	28-18	48	430	185	17.6
1973	188	532	1898	19	172.5	119	240	10	1376	.496	5	125.1	732	3274	297.6	30-17	41	356	196	17.8
1972	216	561	2257	14	205.2	114	238	13	1569	.479	12	142.6	799	3826	347.8	31-17	49	475	232	21.1
1971	221	600	2292	24	208.4	106	196	20	1476	.541	NA	134.2	796	3768	342.5	22-12	43	416	284	25.8
1970	199	520	1508	NA	137.1	154	301	22	2101	.512	NA	191.0	821	3609	328.1	31-17	49	462	233	21.2
1969	194	486	1576	NA	157.6	163	279	11	1960	.584	NA	196.0	765	3536	353.6	29-18	55	534	295	29.5
<u>1968</u> 1967	180 167	539 525	<u>1591</u> 1816	NA NA	159.1 181.6	122 102	225 179	<u>10</u> 6	<u>1526</u> 1206	<u>.542</u> .570	NA NA	152.6 120.6	764 704	3117 3022	311.7 302.2	31-19 21-10	53 58	596 615	206	20.6
1967	154	492	2049	NA	204.9	80	161	7	1206	.497	NA	111.6	653	3165	316.5	18-12	35	357	196	19.6
1965	134	436	1601	NA	160.1	95	185	12	1036	.514	NA	103.6	621	2637	263.7	23-18	50	503	150	16.0
1964	141	432	1507	NA	150.7	71	149	10	887	.477	NA	88.7	577	2394	293.4	25-11	55	495	194	19.4
1963	167	433	1736	NA	173.6	108	214	19	1330	.505	NA	133.0	647	3066	306.6	21-12	60	605	168	16.8
1962	139	439	1595	NA	159.5	76	172	13	853	.442	NA	85.3	611	2448	244.8	24-14	47	430	101	10.1
1961	111	399	1171	NA	117.1	67	136	14	893	.493	NA	89.3	535	2064	206.4	24-15	57	572	123	12.3
1960	98	421	1309	NA	130.9	47	124	17	522	.379	NA	52.2	545	1831	183.1	17-10	48	439	81	8.1
<u>1959</u> 1958	101 109	426	<u>1427</u> 1488	NA NA	142.7 148.8	58 66	<u>146</u> 139	<u>12</u> 10	<u>626</u> 849	<u>.397</u> .475	NA NA	<u>62.6</u> 84.9	572 561	2053 2337	205.3 233.7	25-16 22-12	42 52	<u>418</u> 500	<u>157</u> 115	<u>15.7</u> 11.5
1958	109	422	1488	NA	148.8	37	115	10	531	.322	NA	53.1	585	2337	233.7	25-12	49	448	113	11.5
1956	134	442	1709	NA	170.9	59	142	14	766	.415	NA	76.6	584	2475	247.5	29-21	44	355	105	10.5
1955	125	451	1832	NA	183.2	36	96	13	479	.375	NA	47.9	547	2311	231.1	20-13	46	500	117	11.7
1954	138	427	1609	NA	160.9	48	135	17	643	.356	NA	64.3	562	2252	225.2	26-10	49	549	125	12.5
1953	135	460	1486	NA	148.6	59	147	21	724	.401	NA	72.4	607	2210	221.0	28-14	50	399	116	11.6
1952	170	520	1541	NA	140.1	125	209	13	1644	.598	NA	149.5	739	3185	289.5	28-13	61	582	173	15.7
1951**	121	480	1463	NA	121.9	83	215	22	1101	.386	NA	91.7	695	2564	213.7	41-25	69	520	121	10.1
<u>1950**</u> 1949**	134 109	544 NA	<u>1210</u> 941	NA NA	100.8 78.4	74	<u>197</u> 206	<u>29</u> 29	<u>912</u> 984	<u>.376</u> .379	NA NA	76.0 82.0	741 NA	2122 1925	176.8	48-25 38-22	50 60	482	<u>69</u> 74	5.7
1949**	109	NA	1237	NA	123.7	78 65	156	 	868	.379	NA	82.0	NA NA	2105	160.4 210.5	<u> </u>	40	317	128	<u>6.2</u> 12.8
1947*	108	NA	1237	NA	117.2	77	172	22	807	.417	NA	73.4	NA	2096	190.5	30-13	39	365	73	6.6
1946	94	NA	1095	NA	109.5	68	184	25	805	.370	NA	80.5	NA	1900	190.0	34-16	54	446	91	9.1
-																-				


* 11-game totals including bowl statistics • ** 12-game totals including bowl statistics • + 13-game totals including bowl statistics

KENTUCKY



ALL-TIME COACHING RECORDS

Years	Coach (Alma Mater)	Yrs/UK	W	L	Т	Pct.
1881	Unknown	1	1	2	0	.333
1891	Unknown	1	1	1	0	.500
1892	Prof. A.M. Miller (Princeton)	1	2	4	1	.357
1892-93	John A. Thompson (Purdue)	1	5	2	1	.688
1894	W.P. Finney (Purdue)	1	5	2	0	.714
1895	Charles Mason (Cornell)	1	4	5	0	.444
1896	Dudley Short (Cornell)	1	3	6	0	.333
1897	Lyman B. Eaton (Cincinnati)	1	2	4	0	.333
1898-99	W.R. Bass (Cincinnati)	2	12	2	2	.813
1900-01	W.H. Kiler (Illinois).	2	6	12	1	.342
1902	E.W. McLeod (Michigan)	1	3	5	1	.389
1903	C.A. Wright (Columbia)	1	7	1	0	.875
1904	F.E. Schact (Minnesota)	2	15	4	1	.775
1906-08	J. White Guyn (Kentucky)	3	17	7	1	.700
1909-1910, 12	R. Sweetland (Cornell)	3	23	5	0	.821
1911	P.P. Douglass (Michigan)	1	7	3	0	.700
1913-14	Alpha Brumage (Kansas)	2	11	5	0	.688
1915-16	J.J. Tigert (Vanderbilt)	2	10	2	3	.767
1917	S.A. Boles (Vanderbilt)	1	3	5	1	.389
1918-19	Andy Gill (Indiana)	2	5	5	1	.500
1920-22	W.J. Juneau (Wisconsin)	3	13	10	2	.560
1923	J. Winn (Princeton)	1	4	3	2	.556
1924-26	Fred J. Murphy (Yale)	3	12	14	1	.463
1927-33	Harry Gamage (Illinois)	7	32	25	5	.556
1934-37	C.A. Wynne (Notre Dame)	4	20	19	0	.513
1938-42, 44	A.D. Kirwan (Kentucky)	6	24	28	4	.464
1943	NO-TEAM—WAR YEAR					
1945	Bernie Shively (Illinois)	1	2	8	0	.200
1946-53	Paul Bryant (Alabama)	8	60	23	5	.710
1954-61	Blanton Collier (Georgetown)	8	41	36	3	.531
1962-68	Charlie Bradshaw (Kentucky)	7	25	41	4	.386
1969-72	John Ray (Olivet)	4	10	33	0	.233
1973-81	Fran Curci (Miami)	9	47	51	2	.480
1982-89	Jerry Claiborne (Kentucky)	8	41	46	3	.472
1990-96	Bill Curry (Georgia Tech)	7	26	52	0	.333
1997-2000	Hal Mumme (Tarleton State)	4	20	26	0	.435
2001-02	Guy Morriss (Texas Christian)	2	9	14	0	.391
2003-09	Rich Brooks (Oregon State)	7	39	47	0	.453
2010-12	Joker Phillips (Kentucky)	3	13	24	0	.351
2013-present	Mark Stoops (Iowa)	3	12	24	0	.333
Totals	125 Seasons		592	606	44	.494





UK coaches Paul "Bear" Bryant (top) and Jerry Claiborne have been inducted into the College Football Hall of Fame.







ŦŁ













Charlie Bradshaw Rich Brooks Blanton Collier Fran Curci Bill Curry Guy Morriss

s

Hal Mumme

Joker Phillips John Ray





ALL-TIME ASSISTANT COACHES

Name (Alma Mater)
ADAMS, Tom (Rice, '82)
ADOLPH, Dave (Akron '59)
ARCHER, Mike (Miami, Fla. '75)
ALLEN, Ermal (Kentucky '42)
ANSLEY, Derrick (Troy 2005)
ARNSPARGER, Bill (Miami, O. '50)
ATKINSON, Joe (Vanderbilt '42)
BAILEY, Charlie (Tampa '62)
BALITSARIS, Mike (Tennessee '42)
BASSETT, Claude (BYU '78)
BENNETT, Leeman (Kentucky '60)
BLACKLEDGE, Ron (Bowling Green '60)
BOONE, George (Kentucky '61)
BOWDEN, Tommy (West Virginia '76)
BRADFORD, Vic (Alabama '39)
BRADSHAW, Charlie (Kentucky '50)
BRINSON, Larry (Florida '82)
BROWN, Neal (Massachusetts 2002)
BROWN, Steve (Oregon '83)
BRUMBAUGH, Jimmy (Auburn 2000) BUH, Andy (Nevada '95)
CAIN, Ron (Kentucky '59)
CALLAHAN, Ray (Kentucky '56)
CAMPBELL, Whitey (Miami U. '57)
CARAGHER, Ron (UCLA '90)
CARMODY, Jim (Tulane '55)
CARR, Fletcher (Tampa '73)
CARR, Gerald (S. Illinois, '81)
CASSITY, Mike (Kentucky '75)
CATAVOLOS, George (Purdue '67)
CHAPMAN, George (Georgia '35)
CLAIBORNE, Jerry (Kentucky '50)
CLINKSCALE, Steve (Ashland, 2000)
CONDE, Bill (Kentucky '52)
COOPER, John (Iowa St. '62)
COUGHLIN, Don (Miami U. '62)
CROPP, John (Vanderbilt '61)
CUMMINGS, Bob (Vanderbilt '48)
CUTCHIN, Phil (Kentucky '43)
DAWSON, Shannon (Wingate, 2001)
DEEB, Norm (Eastern '59) DEVLIN, John (West Chester '59)
DICKEY, Daryl (Tennessee '85)
DIETZEL, Paul (Miami, O. '47)
DORR, Ray (W. Va. Weslyan '65)
DUNN, Paul (Pittsburgh '83)
DRAKE, Mike (W. Michigan '80)
EISAMAN, Jerry (Kentucky '60)
ELIOT, D.J. (Wyoming '99)
ENGLISH, Wally (Louisville '57)
FANOGA, Mike (Texas-El Paso, '87)
FITZGERALD, Denny (Michigan '62)
FORD, Bob (Memphis St. '55)
FRANKLIN, Tony (Murray State '79)
FUCCI, Dominic (Kentucky '48)
FUGETT, Todd (E. C. Oklahoma '85)
FULLER, Leon (Alabama '60)
GALAT, Joe (Miami, O. '62)
GARBER, Chip (Maryland '78)
GIBBS, Alex (Davidson '83)
GLASER, Bill (Bellarmine '65) GOODNER, John (SW Okla. State '67)
GRAN, Eddie (Cal Lutheran, '87)
GRAY, Michael (Oregon '84)
GUY, John (N. C. A&T '73)
HAERING, Joe (Bucknell '64)
.,

N 1014	B
Years/UK	Position
1997-2002	DTs, D-Line Off. Line
1969-72	
1993-95; 2003-06 1947-62	Off. Backs
2013-15	Cornerbacks, DBs
1954-61	Off. Line
1946-49	Guards
1975-81	Def. Coord.
1946-47	Ends
1997-2000	Recr. Coord.
1962, 65	Off. Backs
1973-75	Off. Line
1961-65	Def. Line
1990	Off. Coord.
1951	Backs
1954-58	Off. Backs
2007-10	Running Backs
2013-14	Offensive Coord., QBs
2003-11 2013-	Def. Backs, Def. Coord. Defensive Line
2013-	Outside Linebackers
1969-70	Receivers
1963-66	Off. Line
1969-70	Def. Backs
2003-06	RBs, Recruiting Coord.
1963	Fr. Coord.
1973-75	Centers
2001-2002	Asst. HC, RBs
1980-81; 2012	Def. Backs
1977-81	Def. Backs
1950	Def. Line
1952-53	Def. Backs, LBs
2016-	Def. Backs
1967-68 1973-76	Off. Line Def. Backs
1973-76, 78	Def. Line
1991	Tight Ends
1959-60	Def. Backs
1952-53	Backs
2015	Offensive Coordinator, QBs
1959-61	Fresh. Line
1982-83	Linebackers
1990-94	Off. Coord/QBs
1951-52	Assistant
1993-96	RBs, QBs
2003-04	Run Coord./OL
1995-96	Running Backs
1982-89 2013-	Quarterbacks Def. Coord., Linebackers
1966-68	Quarterbacks
1997-98	D-Line, O-Line
1969-70	Def. Coord.
1962-65	Def. Coord.
1997-2000	Off. Coord., RBs, Rec., QB's
1956-58	Def. Backs
1990-91	Ban/Rov
1966-68	Def. Backs
1973, 75	Def. Line
1982-89	Def. Backs
1971-72	Secondary
1977-96	Def. Line
2001-2002	Def. Coord./LBs
2016- 2003-04	Asst. HC/Off. Coord./RBs
1990-91	Def. Line Outside LBs
1970-72	Off. Backs
	2



Former UK player and assistant coach Charlie McClendon became long-time head coach at Louisiana State and is in the College Football Hall of Fame.


Name (Alma Mater)	Years/UK	Position
HALLUM, John (Jake) (Newberry '60)	1982-89	Off. Line
HAM, Frank (Olivet '40)	1969-72	Adm. Asst.
HART, Dave (St. Vincent '50)	1962-63	Def. Coord.
HATCHER, Chris (Valdosta State, '95)	1999	QBs/Receivers
HAWKINS, Ralph (Maryland '57)	1962-65	Def. Backs
HEGGINS, Jimmy (Florida State '78)	2005-09	Offensive Line
HIGHSMITH, Scott (Howard Payne '77)	1999-2000	WRs, RBs
HINSHAW, Darin (Central Florida, '93)	2016-	Co-Off. Coord./QBs
HOEFER, Larry (McMurry '73)	2001-2002	Safeties
HOLWAY, Richard (Kentucky '50)	1950	
HOUSE, Matt (Michigan State, 2000)	2016-	Inside LBs/Special Teams
HUDSON, Ron (California '69)	2003-04	Off. Coord./QBs
HUNTER, Hal (Pittsburg '55)	1971-72	Off. Line
HUNTRESS, Carroll (N. Hampshire '49)	1969-72	Off. Line
JACKSON, Harold (Jackson State '68)	2001-2002	Wide Receivers
JAMES, Pat (Kentucky '51)	1951	
JASPER, Bill (Tennessee '52)	1963-64	Line
KEANE, Tim (Arkansas St. '68)	1997-2000	CBs, DBs
KIRKSEY, Larry (Eastern '73)	1977-81	Receivers
KNOX, Chuck (Juniata '54)	1961-62	Off. Line
LAIR, Matt (Kentucky '48)	1954-58, 62-63	Asst. H.C.
LANCASTER, Chris (Clemson '89)	2001-2002	D.Ends/O-Line
LANGLEY, J.D. (Chattanooga '43)	1951	Off. Line
LASLIE, Carney (Alabama '33)	1946-51	Tackles
LEACH, Mike (BYU, '83)	1997-98	Off. Coord./Rec.
LEAL, Dan (Gannon Col. '60)	1973-74	Recruiting
LEWIS, Joseph (Western '79)	1984-85	Receivers
LEWIS, Walter (Alabama '84)	1990-91	Off. Backs
LIKINS, Dave (Centre '80)	1982-89	Outside LBs
LIMBAUGH, Tommy (Alabama '67)	1990-94	Asst. H.C./T.E.
LOCKWOOD, David (West Virginia '89)	2007	Defensive Backs
LOUNSBURY, Dan (Arkansas '74)	2000	TEs, Spec. Tms.

HŁ.

KENTUCKY_®



Name (Alma Mater)	Years/UK	Position	Name (Alma Mater)	Years/UK	Position
MAGAZU, Dave (Springfield '80)	1995-96	Centers, Guards	REDDING, Dick (Springfield '40)	1982-89	Recruiting
MAINORD, Tommy (Tarleton State 2000)	2013-15	Wide Receivers	RHOADES, Rick (C. Missouri St. '70)	1990-92	Off. Coord.
MAJOR, Mike (S.F. Austin '73)	1997-2000	Def. Coord/LBs	RICE, Homer (Centre '51)	1962-65	Off. Coord.
MARROW, Vince (Toledo '92)	2013-	Tight Ends, Recr. Coord.	RILEY, Don (E. Tenn. State '56)	1992-94	Off. Line
MARTIN, Tee (Tenn./US Sp. Ac. 2003)	2010-11	Wide Receivers	ROPER, Kurt (Rice '95)	2005	Quarterbacks
McBRIDE, Ron (San Jose State '64)	2003-04	Inside LBs	RUTLEDGE, Ed (Western '41)	1956-61	Ends
McCLENDON, Charles (Kentucky '51)	1951	Ends	SANDERS, Randy (Tennessee '88)	2006-12	QBs/Off. Coord./Recr. Coord.
McCUBBIN, Bill (Kentucky '40)	1951	Fresh. Coord.	SCHLARMAN, John (Kentucky '97)	2013-	Offensive Line
McCULLERS, Charlie (Tampa '60)	1979-80	Off. Line	SCHNELLENBERGR, Howard	1959-60	Ends
McGRIFF, Wesley (Savannah State '90)	2001-2002	RBs/CBs	(Kentucky '58)	1959-00	Ellus
MILLER, Calvin (Oklahoma St., '75)	1995-96	Def. Ends	SCOTT, Chad (North Carolina 2005)	2013-15	Running Game Coord., RBs
MINTER, Rick (Henderson State '77)	2011-12	Defensive Coordinator	SEFCIK, George (Notre Dame '62)	1969-72	Off. Coord.
MIRILOVICH, Jon (Miami U. '60)	1973-76, 79	Off. Coord.	SEKANOVICH, Dan (Tennessee '54)	1971-72	Def. Line
MITCHELL, Billy (Kentucky '57)	1973-79	Receivers	SENGEL, George (Kentucky '48)	1961-68	Ends
MOORE, Bud (Alabama '61)	1962-64	Asst. Line	SHANNON, J.R. (Kentucky '59)	1959-61	Recruiting
MORAN, Paul (Cent. Conn. St. '68)	1972	Assistant	SHARPLESS, Rod (Maryland '75)	1982-89	Def. Tackles
MORRISS, Guy (TCU '73)	1997-2000	Asst. H.C./O-Line	SHERIDAN, Farrell (Minnesota '73)	1982-89	Off. Tackles
MOSELEY, Bill (Kentucky '45)	1954-55	Backfield	SHIVELY, Doug (Kentucky '59)	1966-68	Def. Ends
MOSELEY, Frank (Alabama '33)	1946-51	Backfield	SHULA, Don (John Carroll '51)	1959	Off. Backs
MOSS, Joe (Virginia Tech '61)	1965-66	Line	SMITH, Chuck (Kentucky '81)	2005-12	Linebackers/Recr. Coord.
MOSS, Perry (Illinois '48)	1976-78, 81	Off. Coord.	SMITH, Lovie (Tulsa '80)	1992	Def. Ends
NAIVAR, Craig (Hardin-Simmons '94)	2014	Special Tms. Coord./Safeties	SMITH, Rick (Florida State '71)	1990-96, 2001	Def. Backs
NARDUZZI, Bill (Miami, O. '59)	1973-74	Def. Coord.		2001	Asst.HC/Recr.Coor./Def Backs
NELSON, Mark (E.C. Oklahoma '80)	2001-2002	S. Tms./TE/DE	SNYDER, Charles (Marshall '48)	1958	Off. Backs
NEW, Larry (Illinois '65)	1990-92	Def. Coord.	STROCK, Terry (Virginia Tech. '62)	1983-89	Linebackers
NIBLACK, Jim (Florida '51)	1977-78	Off. Line	SUMMERS, Mike (Georgetown [Ky.], '78)	2010-12	Offensive Line
NICOLAU, Nick (So. Conn. '57)	1973-75	Off. Backs	TATE, Dick (Illinois '67)	1971-72	Freshmen
NORD, Greg (Kentucky '80)	1982-89; 2010-12	Off. Backs/Sp. Tms./TEs	THOMAS, Lamar (Miami, '92)	2016-	Receivers
NORTH, John (Vanderbilt '48)	1956-61	Ends	THURMOND, Chris (Tulsa '75)	2008-10	Def. Backs
ORTMAYER, Steve (La Verne '67)	2003-09	Asst. HC/Sp.Tms. Coord./TEs	TURCHETTA, Tom (Miami U. '72)	1979-81	Tight Ends
OWEN, Phil (Georgetown '53)	1964-68	Freshmen	TURNER, David (Davidson '85)	1993-94, 2010-12	Defensive Ends, Def. Line
OWENS, Jim (Oklahoma '50)	1951-53	Ends	UNDERWOOD, Clarence (Marshall '38)	1948-55, 65-68,	Line
PARDUE, Steve (Austin Peay '85)	2011-12	Running Backs	UNDERWOOD, Clarence (Marshall 38)	73-76	Line
PATTERSON, Darrell (TCU '84)	1997-2000	Safeties, DEs	UZELAC, Elliot (W. Michigan '80)	1995-96	Off. Coord./Tackles/Tight Ends
PEASE, Brent (Montana '90)	2001-2002	Off. Coord./QBs	VIADELLA, Joe (Rhode Island '83)	1984-85	Receivers
PELL, Charley (Alabama '63)	1965-68	Def. Line	Vooletich, Milan (Geneva '64)	1996	Linebackers
PETRI, Rick (Missouri-Rolla '76)	2005-09	Def. Line	WELLS, David (Ole Miss '66)	1974-76	Receivers
PEVETO, Bradley Dale (SMU '86)	2013	Spec. Tms. Coord./Safeties	WALDRON, Ro (Virginia Tech '81)	1984-85	Centers
PHILLIPS, Joker (Kentucky '86)		WR/Recr. Coord./Off. Coord.	WASHINGTON, Pat (Auburn '87)	2012	Wide Receivers
POYNTER, Jim (Kentucky '61)	1965-68	Off. Backs			



John Schlarman, UK offensive line coach, was a first-team All-Southeastern Conference guard for the Wildcats in 1997.

KENTUCKY.



Lamar Thomas was hired in February of 2016 to coach the Wildcat wide receivers.



KENTUCKY VS. ALL OPPONENTS

openent Game ivit ivit ivit ivit ivit ivit vit ivit <
Abban spin 1 203 2 3 1 Normalia 6 1900 1900 V Payer Sobe Ast All-kanusidy 1 1900 1900 100 0 Marynile 20 1931 197 0 2014 Jach Forrest 33 45 All-kanusing 1 1900 1900 1201 Jach Forrest 33 457 Aubarn 31 1392 1201 2 0 Marynile 10010 13 1398 4 1 2011 Avery Williamon 70 85 Aubarn 13 1391 210 0 0 Michige 1991 101 10 10 100100 13 140 101 2 0 0 0000 Michige 10 100 100 100 100 100 100 100 100 100 100 100 100 1000 1000 1000 1
halama State 1 2 1 0 0 Marylind 7 1931 1979 2 3 2 2015 Josh Forrett 39 54 Allernixi 1 1899 199 10 0 Memphis State 4 1953 1957 4 0 2013 Avery Williamson 66 55 Aubrin 3 1934 2015 6 2.6 1 Migni (Fride) 8 4 10 2011 Danny Treesthan 67 76 Aubrin 1 1940 1940 1 0 0 Midrigin State 4 1944 1947 2 2 0 2.000 2.000 2.000 2.000 2.000 2.000 2.000 2.000 2.000 2.000 2.000 2.000 2.000 2.000 2.000 2.000 Micesh Donison 51 54 Bal State 1 10.0 10 Midissisigis 1.01 1.01<
All-Renuchy 1 1000 1900
Alumn 1 1899 189 1 0 O Mernphis State 4 1933 1957 4 0 2013 Avery Williamson 76 56 Aubarn 33 1934 2012 6 2 1 Main (Forda) 13 1844 1947 2 0 2 0 76 59 Baldwin-Wallace 1 1900 1900 1 0 0 Michigan State 4 1944 1947 2 0 2000 Damy Trevathan 55 99 Baldwin-Wallace 1 2001 100 0 Michigan State 4 1944 101 10 Damy Trevathan 55 99 Baldwin-Wallace 1 1930 1907 1 0 0 Mississpi 2 100 10 100 100 100 100 100 200 10 0 200 Michigan State 1 100 100 100 1
Auburn 3 23 23 24 23 24 24 23 24 23 24 23 24 24
Norodiale 1 100
instruction
Ball Stratum Ball Stratum Brandon Kelley 49 49 Baldor 4 1903 1001 10 1001 14 27 10 2008 Brandon Kelley 49 44 Baldor 1001 1001 1001 11 14 27 1 2007 Weisley Woodyard 80 42 Bethany 1 1937 1937 1 0 Mississipi State 43 1914 2015 3 3 0 2004 Weisley Woodyard 80 42 Bouling Graen 3 1979 1855 0 1 Moorey School 1 1902 2003 1 0 2008 Chadherson 43 52 41 Carison Norman 2 1285 129 0 1 0 0 Morray State 1 2003 1 0 2003 Charison State 1 1 1 1 1 1 1 1 1
Baylor 4 1963 1977 2 2 0 Mississippine 4 2 14 27 1 2007 Wesley Moodyard 78 61 Berea College 5 1304 1904 1 0 0 Mississippine 1 120 1 2 0 2006 Wesley Moodyard 75 25 Bostin College 1 1397 1937 0 1 0 Morey School 1 1907 101 0 2004 Chad Anderson 73 52 Butler College 3 1397 1 0 Morris-Harvey 1 1902 1902 0 0 2000 Moris-Maron 52 41 Catter Soluge 1 10 0 0 Morris-Harvey 1 100 0 0 0 0 0 0 0 0 0 0 0 0 0 0 0 0 0 0
errors collage 5 903 904 90
betham • 1 1904 1 0 Missouri 6 1965 3 3 0 2005 Wesley Woodyard 75 25 Bowling Green 3 1979 1985 2 1 0 Moorey School 1 1007 1011 107 107 11 0 0 233 Bowling Green 3 1979 1928 12 0 0 Morris Harvey 2 107 111 0 0 2003 Charla Anderson 73 52 Carton-Newman 2 1928 12 0 0 Natville University 1 1909 10 0 2001 Charla Standerson 2001 Charla Standerson 1 10 101 1909 5 0 1999 Leff Zurcher 75 23 Central University 1 1832 11 18 1 North Stander 1 1909 1 0 1099 Leff Zurcher
Downing Green 1 157 157 1 <th1< th=""> 1 1</th1<>
Domming offering 3 193 10 0 2001 Chris Gayton 52 41 Central Univegan 6 1983 192 1 1 0 0 1930 1 0 1 0 1 0 0 1939 Leff Snedgar 63 21 Central Univegan 1 10 0 0 North Sasta 1 1<0
Date Contege 1 <th1< th=""> 1 <th1< th=""> <th1< td=""></th1<></th1<></th1<>
Categorie Categorie Categorie Construction Construc
Cantral Michigan 6 1 2 100 1 6 0 0 Norch State 1 200 200 1 0 0 1999 Jeff Snedegar 63 21 Central Michigan 6 1983 2011 4 10 1 Norch Carolina 10 1910 190 5 5 0 1999 Jeff Snedegar 63 21 Charlost Luniversity 15 1892 1911 4 10 1 Norch Carolina 10 1910 190 5 5 0 1998 Jeff Snedegar 62 35 Charlost Luniversity 15 120 2010 1 0 0 Norch State 1 1950 1 0 0 1990 5 5 0 1998 Jeff Snedegar 63 41 Charlost 1 2015 2015 1 0 0 Norch State 1 1950 1 0 0 1990 5 1 0 0 1999 Michigan Boy Charlost 1 1925 1925 0 1 0 0 Norch State 1 1950 1 0 0 1999 Michigan Boy Charlost 1 1925 1925 0 2 9 3 0 Norch State 3 1950 1984 3 0 0 1999 Michigan Boy Charlost 2 1925 0 2 9 3 0 0 Ohio North eras State 3 1950 1984 3 0 0 1999 Michigan Boy Charlost 1 1925 206 8 5 0 0 Ohio Northern 1 1913 1913 1 0 0 1999 Marty Moore 4 - Citadel 1 1949 1949 1 0 0 Ohio State 3 1895 1930 0 3 0 1991 Marty Moore 4 - Company H of 8th Mass. 1 1888 1898 1 0 0 Ohio State 3 1895 1930 0 3 0 1991 Marty Moore 4 - Company H of 8th Mass. 1 1888 1898 1 0 0 Ohio Inversity 6 1910 2014 4 2 0 1948 Cardy Holleran - Company H of 8th Mass. 1 1999 1999 1 0 0 Ohio State 3 1895 1922 1 2 0 1988 Randy Holleran - Company H of 8th Mass. 1 1898 1898 1 0 0 Ohio Linuversity 6 1910 2014 4 2 0 1988 Randy Holleran - Company H of 8th Mass. 1 1898 1898 1 0 0 Ohio Linuversity 6 1910 2014 4 2 0 1988 Randy Holleran - Company H of 8th Mass. 1 1898 1895 1 0 0 Pern State 5 1975 1998 2 3 0 1987 Larry Smith 64 70 Devalue 1 1959 1950 1 0 0 Pern State 5 1975 1998 1 2 0 0 1987 Jeff Kremer 90 90 Cumberland 1 1950 1953 1 0 0 Rose Polytechnical 2 1958 1900 1 0 0 1984 Cardy Smith 82 70 DePauw 1 1895 1985 1 0 0 Scate 7 1988 1990 2 1 0 0 1984 Cardy Smith 82 70 DePauw 1 1895 1985 1 0 0 Scate 7 1988 1990 2 1 0 0 1984 Cardy Smith 82 70 DePauw 1 1895 1985 1 0 0 Scate 7 1988 1990 2 1 0 0 1984 Cardy Scatt Schwack 92 72 Eastern Kentucky 4 1930 1933 0 4 0 0 Rice 2 1953 1950 1 0 0 1987 Jeff Kremer 90 90 Cumber 4 1959 1964 4 0 0 Scatt Carda 1 1902 1900 2 0 0 1984 Cardy Scatt Schwack 92 72 Easter Marunck 4 1939
Centre College 30 1891 190 1 North Carolina State 2 1909 1970 1 1 0.107 2.00 Charleston Southern 1 2010 2010 1 0 0 0 1 1 0 0 1 1 0 1 1 0 1 1 0 1 1 0 1 0 1 0 1 1 0 1 0 1 1 1 0 1 1 1 0 1 1 1 0 0 1
Centre College 30 189 192 11 18 1 North Carolina State 2 190 1 0 1996 Leff Snedger 62 35 Charleston Southern 1 2010 2010 1 0 0 North Dakota 1 1950 1960 1960 Leman Boyd 77 200 Charlotte 1 122 120 2 12 0 North Packa State 3 1950 1984 3 0 0 1995 Mike Schellenberger 63 411 Cincinnati 34 1894 1949 1 0 0 1993 Marty Moore - - Citadel 1 1991 1898 1898 0 0 Ohio Vinterin 1 1913 190 190 190 190 100 192 190 100 192 190 100 192 190 100 192 193 193 193 100
Charlotte 1 2015 2015 1 0 0 0 0 0 1995 Mike Schellenberger 63 41 Charlotte 1 1925 1925 1 0 0 North Yeas State 3 1950 1984 3 0 0 1994 Melvin Johnson 88 41 Chicinga 1 1925 1926 1938 1938 1930 1934 Matry Moore - - - Cincinnati YMCA 2 1838 1935 1935 1935 1935 1930 1991 Marty Moore - - - Citadel 1 1994 1990 1 0 0 Ohio Northern 1 1910 2014 4 2 0 1990 Marty Moore -
Chirago 1 122 122 1 0 0 North Western 1 1928 1928 0 0 1994 Melvin Johnson 88 41 Cincinnati 34 1894 1996 22 9 3 Oglethorpe 2 1938 1938 2 0 0 1993 Marty Moore 81 35 Cincinnati 31 1949 1494 14 0 0 Ohio Korthern 1 1913 1935 1935 0 0 1992 Marty Moore 4 - - Cincinati WACA 1 1898 1895 1935 1935 1935 1935 1930 1990 Marty Moore - - Cincinati WACA 1 1898 1895 1935 1935 1935 1935 1935 1935 1935 10 0 1933 1935 12 0 1938 1935 12 0 1938 1944 1 1031 1935 10 0 0 Paris 11904 10
Cincinanti Mark 1 190 1 0 1 0 1933 Marty Moore 81 35 Cincinnati WMCA 2 1933 1912 2 0 0 Ohio Northern 1 1913 1913 1 0 0 1993 Marty Moore - - Cincinnati WMCA 2 1938 1913 1913 1913 1913 1913 0 0 1992 Marty Moore - - - Cincinnati WMCA 1 1949 1 0 0 Ohio State 3 1895 1982 1 2 0 1990 Randy Holleran - - Cometricut 1 1999 1999 1 0 0 Oregon State 2 1968 1979 2 0 0 1988 Larry Smith 64 70 Dayton 1 1950 15 0 0 Paris 1 1902 1 0 0 1984 2 1984 2 1984 Cam Jacobs 88 57
Cincinnati WACA 2 1834 1934 2.1 5 5 Operation 1 1913 1914 1 0 0 Obio State 3 1895 1913 1 0 0 0 Obio State 3 1895 1912 2 0 0 Obio State 3 1895 1912 2 0 0 Obio State 3 1895 1922 1 2 0 1991 Marty Moore - - - Company H of 8th Mass. 1 1999 1990 1 0 0 Paris 1 1904 1904 1 0 0 Paris 1 1904 1 0 1988 Randy Holleran 102 59 Cumberland 1 1950 1 0 0 Paris 1 1901 0 1 0 1988 Randy Holleran 102 59 Cumberland 1 1895 15 1 0 0 Paris 1901 0 1 0 1988 Randy Holleran
Chindman Index 2 1933 1942 1 2 0 0 Only Monterin 1 1913 1 0 0 0 1991 Marty Moore - - Clemson 13 1925 2006 8 5 0 Ohio University 6 1910 214 4 2 0 1999 Randy Holleran - - - - - - - - - 1990 Randy Holleran - - - - - 1999 Randy Holleran 102 59 -
Charles 1 1 0 0 Onio Materia 3 103 103 0 1990 Randy Holleran . . Cemson 1 1990 1898 1898 1 0 0 Oklahoma 3 1895 192 1 2 0 1990 Randy Holleran 102 59 Company H of 8th Mass. 1 1990 100 1 0 0 Oregon State 2 1968 1979 2 0 0 1988 Randy Holleran 102 59 Cumberland 1 1905 105 1 0 0 Paris 1 1904 1904 1 0 0 1985 Larry Smith 64 70 Detroit 4 1950 1950 1 0 Paris 1 1902 1 0 1985 1875 185 1 2 0 1985 Larry Smith 64 70 Detroit 4 1930 194 0 0 Cac Rairoad 1 1902
Company H of 8th Mass. 1 1898 1898 1 0 0 Oklahoma 3 1895 1982 1 2 0 1989 Craig Benzinger 77 82 Connecticut 1 1999 1999 1 0 0 Oregon State 2 1968 1979 2 0 0 1988 Randy Holleran 102 59 Cumberland 1 1905 1505 1 0 0 Paris 1904 194 1 0 0 1988 Larry Smith 64 70 DePauw 1 1855 1955 1 2 0 1985 Larry Smith 64 70 Debrait 4 1959 1953 195 1 2 0 1983 Kevin McClelland 74 63 Duke 4 1930 1933 3 4 0 Rose Polytechnical 2 1983 1982 John Grimsley 89 64 Earlham 1998 2015 4 0 0 0
Cumberland 1 1005 1005 1 0 0 Paris 1 1004 100 0 0 90 Cynthiana 2 1003 1905 2 0 0 Paris 1 1004 1994 1 0 0 1986 Larry Smith 64 70 Dayton 1 1950 1950 1 0 0 Pens State 5 1975 1998 2 3 0 1985 Larry Smith 64 70 DePauw 1 1895 1895 0 1 0 Purdue 3 1895 1905 2 0 0 1988 Larry Smith 64 70 Detroit 4 1930 1933 0 4 0 Rice 2 1955 2 0 0 1982 John Grimsley 91 65 Earlham 3 1911 1915 0 0 St. Lous University 2 1905 100 2 0 1981 John Grimsley 89
Cynthiana 1 1904 1904 1 1904 1904 1 0 0 1986 Larry Smith 64 70 Dayton 1 1950 1950 1 0 0 Penn State 5 1975 1998 2 0 0 1986 Larry Smith 82 70 Depayton 1 1895 1950 1 0 Purdue 3 1895 1915 1 2 0 1986 Larry Smith 82 70 Detroit 4 1930 1933 0 4 0 0 0&///>CR ailroad 1 1902 1902 1 0 1983 Kevin McClelland 74 63 Duke 4 1930 1933 0 4 0 Rice 2 1953 1955 2 0 0 1983 Kevin McClelland 74 63 East Carolina 2 1933 2008 2 0 0 1980 500 1 0 0 5t. Mary's College 1909
Cyntinina 2 190 2 0 0 Pittsburgh 1 2010 21 0 0 1995 2 0 0 1985 Larry Smith 82 70 DePauw 1 1895 1895 0 1 0 0 1895 1915 1 2 0 1984 Cam Jacobs 88 57 Detroit 4 1959 1964 4 0 0 O&C Railroad 1 1902 10 0 1983 Kevin McClelland 74 63 Duke 4 1913 1915 3 0 0 Rice 2 1953 1955 2 0 0 1983 Kevin McClelland 74 63 Duke 4 1933 0.0 Rose Polytechnical 1903 1905 2 0 0 1981 John Grimsley 89 64 East Carolina 2 1993 20.0 1984 1900 2 1 1980 Scott Schroeder 82 62 East
DepRauw 1 1305 1305 1 0 0 0 Pirtuburgin 1 2010 0 1 1 0 0 1
Detroit 4 1055 1055 1 0 O&CR failroad 1 1090 1902 1 0 0 1983 Kevin McClelland 74 63 Duke 4 1930 1933 0 4 0 Rice 2 1953 1955 2 0 0 1982 John Grimsley 91 65 Earlham 3 1913 1915 3 0 0 Rose Polytechnical 2 1998 1990 2 0 0 1981 John Grimsley 89 64 Easter Kentucky 4 1998 2008 2 0 0 1881 1909 10 0 1980 Scott Schroeder 82 62 Easter Kentucky 4 1996 1906 1 0 0 St. Mary's College 1 1909 190 0 2 0 1978 Jim Kovach 92 72 Eminence 1 1907 1947 1 0 0 Santa Clara 1 1905 10 1
Duke 4 1930 1930 4 0 0 Occ Namod 1 1902 1902 1 0 0 1982 John Grimsley 91 65 Earlham 3 1913 1915 3 0 0 Rice 2 1953 1955 2 0 0 1981 John Grimsley 91 65 Earlham 3 1913 1915 3 0 0 Rutgers 5 1984 1990 2 2 1 1980 Scott Schroeder 82 62 Eastern Kentucky 4 1998 2015 4 0 0 St. Mary's College 1 1909 10 0 1979 Lester Boyd 77 55 East Tennessee State 1 1966 1906 1 0 0 Samford 1 2012 2012 1 0 0 1977 Mike Martin 69 56 Evansville 1 1947 1947 1 0 0 Samford 1 2015
Date 1913 1910 0 1913 <t< td=""></t<>
East Carolina219932008200Rutgers5198419902211980Scott Schroeder8262Eastern Kentucky419982015400St. Mary's College1190919091001979Lester Boyd7755East Tennessee State119851985100St. Louis University2190519100201978Jim Kovach9272Eminence119061906100Samford1201220121001977Mike Martin6956Evansville119471947100Samford12012201591711976Jim Kovach9449Florida661917201517490Sewanee13190819337331975Jim Kovach7668Florida Atlantic120072007100South Carolina271937201591711974Tom Ehlers9183Florida State619602007411South Florida120002001001972Darryl Bishop7957Georgetown (KY.)241891192423100Southern Mi
Eastern Kentucky 4 1998 2015 4 0 0 St. Mary's College 1 1909 1909 1 0 0 1979 Lester Boyd 77 55 East Tennessee State 1 1985 1985 1 0 0 St. Louis University 2 1905 1910 0 2 0 1978 Jim Kovach 92 72 Eminence 1 1906 1906 1 0 0 Samford 1 2012 2012 1 0 0 1977 Mike Martin 69 56 Evansville 1 1947 1947 1 0 0 Santa Clara 1 1950 1933 7 3 3 1975 Jim Kovach 94 49 Florida Atlantic 1 2007 2017 1 0 0 South Carolina 27 1937 2015 9 17 1 1974 Tom Ehlers 91 833 Florida Atlantic 1 1895 1.895 1 0 </td
Last reinfessee State 1 1905 1905 1910 1910 1910 1917 Mike Martin 69 56 Eminence 1 1947 1947 1 0 0 Samford 1 2012 2012 1 0 0 1977 Mike Martin 69 56 Evansville 1 1947 1947 1 0 0 Samford 1 2012 2012 1 0 0 1977 Mike Martin 69 56 Evansville 1 1947 1947 1 0 0 Samford 1 2012 2012 1 0 1976 Jim Kovach 94 49 Florida 66 1917 2015 17 49 0 Sewanee 13 1908 1933 7 3 3 1975 Jim Kovach 76 68 Florida State 6 1960 2007 4 1 1 South Florida 1 2000 2000 1 0 1972 Darryl Bishop 73
Limitence 1 1900 1900 1 0 0 Santa Clara 1 19012 2012 1 0 0 94 49 Evansville 1 1947 1947 1 0 0 Santa Clara 1 1950 0 1 0 0 1976 Jim Kovach 94 49 Florida 66 1917 2015 17 49 0 Sewanee 13 1908 1933 7 3 3 1975 Jim Kovach 76 68 Florida 1 2007 2007 1 0 0 South Carolina 27 1937 2015 9 17 1 1974 Tom Ehlers 91 83 Florida State 6 1960 2007 4 1 1 South Florida 1 2000 2000 1 0 0 1973 Frank LeMaster 82 68 Frankfort A.C. 1 1895 1895 1 0 0 Southern Mitsissispipi 1949 1949
Florida 66 1917 2015 17 49 0 Sewanee 13 1903 7 3 3 1975 Jim Kovach 76 68 Florida 1 2007 2007 1 0 0 Sewanee 13 1903 7 3 3 1975 Jim Kovach 76 68 Florida Atlantic 1 2007 2007 4 1 1 South Carolina 27 1937 2015 9 17 1 1974 Tom Ehlers 91 83 Florida State 6 1960 2007 4 1 1 South Florida 1 2000 2000 1 0 0 1973 Frank LeMaster 82 68 Frankfort A.C. 1 1895 1895 1 0 0 Southern Mithodist 1 1949 1949 0 1 0 1971 Darryl Bishop 73 73 73 George Washington 3 1940 1951 3 0 0 Southern Mississippi<
Horida Good Hit Zord Hit Als Histor Hist
Florida State 6 1960 2007 4 1 South Florida 1 2000 210 5 17 1 1973 Frank LeMaster 82 68 Frankfort A.C. 1 1895 1895 1 0 0 South Florida 1 2000 2000 1 0 0 1973 Frank LeMaster 82 68 Forakfort A.C. 1 1895 1895 1 0 0 South Florida 1 2000 2000 1 0 1973 Frank LeMaster 82 68 Georgetown (KY.) 24 1891 1924 23 1 0 Southern Methodist 1 1949 1949 1 0 1971 Darryl Bishop 73 73 George Washington 3 1940 1951 3 0 0 Southern Mississippi 2 1949 1986 2 0 0 1970 Joe Federspiel 82 43 Georgia 66 1932 120 5 2 Southern Mississippi <td< td=""></td<>
Frankfort A.C. 1 1895 1895 1 0 0 Southern Illinois 1 1988 1988 1 0 0 1972 Darryl Bishop 79 57 Georgetown (KY.) 24 1891 1924 23 1 0 Southern Methodist 1 1949 1949 0 1 0 1971 Darryl Bishop 73 73 George Washington 3 1940 1951 3 0 0 Southern Mississippi 2 1949 1986 2 0 0 1972 Darryl Bishop 73 73 Georgia 69 1939 2015 12 55 2 Southern Mississippi 2 1949 1986 2 0 0 1970 Joe Federspiel 82 43 Georgia 69 1939 2015 12 55 2 Southern Mississippi 1 1999 1999 0 1 0 0 0 0 0 0 0 0 0 0 0 0 0
Georgetown (KY.) 24 1891 1924 23 1 0 Southern Methodist 1 1949 1949 0 1 0 1971 Darryl Bishop 73 73 George Washington 3 1940 1951 3 0 0 Southern Mississippi 2 1949 1986 2 0 0 1971 Darryl Bishop 73 73 Georgia 69 1939 2015 12 55 2 Southern Mississippi 2 1949 1986 2 0 0 1971 Darryl Bishop 73 73 Georgia 69 1939 2015 12 55 2 Southern Mississippi 3 1920 1941 3 0 0 Hanover 2 1907 1912 2 0 0 Tennessee 111 1893 2015 24 78 9 0 0 0 0 0 0 0 0 0 0 0 0 0 0 0 0 0 0<
George Washington 3 1940 1951 3 0 0 Southern Mississippi 2 1949 1986 2 0 0 Joe Federspiel 82 43 Georgia 69 1939 2015 12 55 2 Southwestern 3 1920 1941 3 0 0 Georgia Tech 19 1923 1960 7 11 1 Syracuse 1 1999 1999 0 1 0 0 Hanover 2 1907 1912 2 0 0 Tennessee 111 1893 2015 24 78 9 1 0 0 0 1 0 0 0 0 0 0 0 0 0 0 0 0 0
Georgia Tech 19 1923 1960 7 11 1 Syracuse 1 1999 1999 0 1 0 Hanover 2 1907 1912 2 0 0 Tennessee 111 1893 2015 24 78 9 Hawai'i 1 1958 1958 1 0 0 Tennessee Martin 1 2014 2014 0 0 Houston 2 1965 1966 2 0 Tennessee Tech 1 1951 1950 0 0
Hanover 2 1907 1912 2 0 0 Tennessee 111 1893 2015 24 78 9 Hawai'i 1 1958 1958 1 0 0 Tennessee Martin 1 2014 2014 0 0 Houston 2 1965 1966 0 2 0 Tennessee Tech 1 1951 1 0 0
Hawai'i 1 1958 1958 1 0 0 Tennessee Martin 1 2014 2014 0 0 Houston 2 1965 1966 2 0 Tennessee Tech 1 1951 1 0 0
Houston 2 1965 1966 0 2 0 Tennessee Tech 1 1951 1 9 0
Idaho State 1 2005 2005 1 0 0 Texas 1 1951 1951 0 1 0
Illinois 2 1909 1913 1 0 Texas A&M 2 1952 1953 1 1 0 Texas A 1 1 0 1 1 0 1 1 1 1 0 1 1 0 1 1 1 0 1 1 1 1 1 1 1 1 <th1< th=""> <th1< th=""> 1 <th< td=""></th<></th1<></th1<>
Indiana 36 1892 2005 17 18 1 Texas Christian 1 1952 1952 1 0 0
160th Indiana 1 1898 1898 1 0 0 Texas-El Paso 1 2002 2002 1 0 0
Jacksonville State 1 2011 2011 1 0 0 Texas State 1 2006 2006 1 0 0
Jeffersonville A.C 1 1894 1894 1 0 0 Transylvania 21 1881 1911 14 6 1
Kansas 4 1975 1982 0 3 1 Tulane 15 1910 1985 9 6 0 Kansas 4 1975 1982 0 3 1 Tulane 15 1910 1985 9 6 0
Kansas State 4 1961 1983 3 1 0 Utah State 3 1970 1987 2 1 0 Kent State 7 1984 2012 7 0 0 Vanderbilt 88 1896 2015 42 42 4
Kent State 7 1984 2012 7 0 0 Vanderbilt 88 1896 2015 42 42 4 Kentucky Wesleyan 6 1897 1927 5 1 0 Villanova 9 1947 1972 7 1 1
Kentucky wesleyan 6 1897 1927 5 1 0 Villanova 9 1947 1972 7 1 1 K.M.I. 4 1903 1906 4 0 0 Virginia 1 1930 1930 1 0 0
Lexington A.C. 1 1896 1896 0 1 0 V.M.I. 16 1892 1944 12 4 0
Lexington High 1 1911 1911 1 0 0 Virginia Tech 19 1926 1987 11 6 2
Louisiana Lafayette 1 2015 2015 1 0 0 Washington & Lee 18 1899 1942 9 7 2
Louisiana Monroe 5 1994 2014 4 1 0 Western Kentucky 5 2008 2013 3 2 0
Louisiana State 57 1949 2014 16 40 1 West Virginia 20 1905 1983 11 8 1
Louisville 28 1912 2015 14 14 0 West Virginia Wesleyan 1 1924 1924 0 1 0
Louisville A.C. 4 1892 1898 3 1 0 Wilmington 2 1913 1914 2 0 0 Louisville YMCA 4 1900 1902 2 2 0 Winchester 1 1907 1 0 0
Louisville YMCA 4 1900 1902 2 2 0 Winchester 1 1907 1 0 0 Manhattan 2 1936 1937 1 1 0 Wisconsin 1 1984 1984 1 0 0
Manual High 1 1907 1 907 1 0 0 Xavier (Obio) 20 1903 1962 18 2 0
Marietta 2 1903 1906 1 0 Totals 1242 1881 2015 592 606 44





ALL-TIME SERIES SCORES

Ŧ

(UK Red	ord in Pa	rentheses)
Akron 2010	W	(1-0-0) 47-10
Alabama See Page 2		(2-36-1)
Alabama 2013	State W	(1-0-0) 48-14
All-Kentu 1900	l cky	(0-1-0) 0-5
Alumni 1899	w	(1-0-0) 6-5
Arkansa	5	(4-3-0)
1998	L	20-27
1999	W	31-20
2002 2003	W L	29-17 61-73 (7 OT)
2005	Ŵ	42-29
2008	W	21-20
2012	L	7-49
Auburn		(6-26-1)
2012	L	7-49
1934	W	9-0
1935	L	23-0
1954 1955	W T	21-14 14-14
1955	i i	13-0
1957	L	6-0
1958	L	8-0
1959	L	33-0
1960 1961	L W	10-7 14-12
1962	L	16-6
1963	L	14-13
1964	w	20-0
1965 1966	L W	23-18 17-7
1967	L	48-7
1968	L	26-7
1969 1970	L	44-3 33-15
1970	L	38-6
1974	L	31-13
1975	L	15-9
1982 1983	L L	18-3 49-21
1988	L	20-10
1989	L	24-12
1994	L	41-14
1995 2004	L L	42-21 42-10
2004	L	49-27
2009	W	21-14
2010	L	37-34
2015	L	30-27
Austin Pe See Page 2	eay .00-201	(0-0-0)
		(·
Avondale	≥ A.C. ∟	(0-2-0) 5-11
1901	L	6-17
Baldwin- 1940	Wallace W	2 (1-0-0) 59-7
Ball Stat	e W	(1-0-0) 28-20
Baylor		(2-2-0)
1963	W	19-7
1964	L	15-17
1977 1978	L W	6-21 25-21
Berea		(5-0-0)
1903 1904	W W	17-0 42-0
1905	w	46-0
1908	W	17-0
1909	W	28-0

Datham			Chianna	
Bethan 1904	W	(1-0-0) 6-0	Chicago 1925	L
Boston	College	(0-1-0)	Cincinno	ıti YM
1937	L	0-13	1893	W
Bowlin	g Green	(2-1-0)	1912	W
1979	W	20-14	Cincinno	
1980. 1985	W L	21-20 26-30	1894 1900	L L
1903	L	20-30	1900	Т
Butler		(4-0-0)	1901	W
1913 1915	w w	21-7 33-0	1902 1904	T L
1916	w	39-3	1911	L
1917	W	33-0	1912	W
Carson	-Newman	(2-0-0)	1913 1914	W L
1928	W	61-0	1915	Ŵ
1929	W	58-0	1916	w
Catlett	sburg, A.C.	(1-1-0)	1919 1920	L W
1896	L	4-6	1922	W
1905	W	23-0	1923	W
Central	1	(4-10-1)	1933 1934	W
1892	L	6-8	1945	W
1892 1892	L	4-8 6-10	1945 1946	L W
1892	L	36-48	1940	w
1894	W	38-10	1948	W
1896 1897	W L	62-0 0-18	1949 1950	W
1897	L	0-18	1950	W
1900	L	0-6	1983	т
1900 1901	L	0-11 0-5	1985 1986	W W
1901	L	0-15	1989	w
1904	W	40-0	1991	W
1904 1905	W T	81-0 11-11	1992 1995	L W
1905	I	11-11	1995	L
	Michigan			
1983 1988	w w	31-14 18-7	Citadel 1949	w
1988	W	20-17	1545	vv
1992	W	21-14	Clemsor	
2006 2011	W W	45-36 27-13	1925 1929	W W
2011		27 15	1934	w
Centre		(11-18-1)	1936	W
1891 1893	L	0-10 4-6	1938 1952	L W
1894	L	0-67	1971	w
1895	W	6-0	1981	L
1895 1896	L	0-16 0-32	1982 1985	L W
1896	L	0-44	1993	L
1897	L	0-36	2006	w
1898 1899	W T	6-0 11-11	2009	L
1900	Ĺ	0-5	Compan	y H o
1906	L	6-12		
1907 1908	w w	11-0 40-0	1898	W
1909	w	15-6	Connect	icut
1910	L	6-12	1999	W
1911 1916	w w	8-5 68-0	Cumber	land
1917	L	0-3	1905	W
1918		Cancelled		
1919 1920	L	0-56 0-49	Cynthia 1903	na W
1921	L	0-55	1905	w
1922	L	3-27		
1923 1924	L	0-10 0-7	Dayton 1950	w
1924	Ŵ	16-0		
1926	L	0-7	DePauw	
1927 1928	w w	53-0 8-0	1895	L
1928 1929	W	8-0 33-0	Detroit	
.			1959	W
Charles	ton South	ern (1-0-0)	1962 1963	w
2010	W	49-21	1964	w
Charles	•	(1-0-0)	Dute	
Charlot 2015	W	(1-0-0) 58-10	Duke 1930	L
				-

_	(0,1,0)	1931	L	0-7
L	(0-1-0) 0-9	1931	L	0-13
	4 1	1933	L	7-14
w W	(2-0-0) 14-4	Eariha	m	(3-0-0)
Ŵ	56-0	1913	W	28-10
	(1914	W	81-3
l ati	(22-9-3) 32-4	1915	vv	54-13
L	20-6		arolina	(2-0-0)
т W	0-0 16-0	1993 2008	w	6-3 25-19
т	6-6			
L	11-0	Easter 1998	n Kentucky	(4-0-0) 52-7
L W	6-0 19-13	2007	w	52-7
W	27-7	2009	W	37-12
L W	14-7 27-6	2015	W	34-27 (OT)
w	32-0	East Te	ennessee S	t. (1-0-0)
L	7-0	1985	W	23-13
w	7-6 15-0	Emine	nce A.C.	(1-0-0)
w	14-0	1906	W	48-0
w	3-0 27-0	Evans	ville	(1-0-0)
W	13-7	1947	W	36-0
L	16-7			(17 (0 0)
w	26-7 20-0	Florido	e 200-201	(17-49-0)
Ŵ	28-7			
W	14-7	Florido 2007	Atlantic	(1-0-0) 45-17
w	41-7 14-6	2007	vv	45-17
т	13-13	Florido		(4-1-1)
w	27-7 37-20	1960 1961	w	23-0 20-0
Ŵ	31-0	1962	т	0-0
w	20-17	1964	L	6-48
L W	17-13 33-14	1965 2007	w	26-24 35-28
L	3-24			
	(1-0-0)	Frankf 1895	ort A.C. W	(1-0-0) 10-0
w	44-0	1055		10 0
			town (KY)	(23-1-0)
n W	(8-5-0) 19-6	George 1891 1893	etown (KY) W W	(23-1-0) 8-2 80-0
n W W	(8-5-0) 19-6 44-6	1891 1893 1894	W W W	8-2 80-0 40-6
n W W W	(8-5-0) 19-6 44-6 7-0	1891 1893 1894 1895	W W W L	8-2 80-0 40-6 0-10
n W W	(8-5-0) 19-6 44-6	1891 1893 1894 1895 1896 1897	W W L W W	8-2 80-0 40-6 0-10 16-0 20-4
W W W W L W	(8-5-0) 19-6 44-6 7-0 7-6 0-14 27-14	1891 1893 1894 1895 1896 1897 1898	W W L W W W	8-2 80-0 40-6 0-10 16-0 20-4 28-0
in W W W U	(8-5-0) 19-6 44-6 7-0 7-6 0-14 27-14 13-10	1891 1893 1894 1895 1896 1897	W W L W W	8-2 80-0 40-6 0-10 16-0 20-4
m W W W L W W L L	(8-5-0) 19-6 44-6 7-0 7-6 0-14 27-14 13-10 3-21 6-24	1891 1893 1894 1895 1896 1897 1898 1899 1900 1901	W W L W W W W W	8-2 80-0 40-6 0-10 16-0 20-4 28-0 34-0 12-0 17-0
m W W W U U W U U U W	(8-5-0) 19-6 44-6 7-0 7-6 0-14 27-14 13-10 3-21 6-24 26-7	1891 1893 1894 1895 1896 1897 1898 1899 1900 1901 1902	W W L W W W W W W W W	8-2 80-0 40-6 0-10 16-0 20-4 28-0 34-0 12-0 17-0 28-0
m W W W L W W L L	(8-5-0) 19-6 44-6 7-0 7-6 0-14 27-14 13-10 3-21 6-24	1891 1893 1894 1895 1896 1897 1898 1899 1900 1901 1902 1903 1904	W W U W W W W W W W W W W W	8-2 80-0 40-6 0-10 16-0 20-4 28-0 34-0 12-0 17-0 28-0 51-0 35-0
m W W W U U U U U U	(8-5-0) 19-6 44-6 7-0 7-6 0-14 27-14 13-10 3-21 6-24 26-7 13-14	1891 1893 1894 1895 1896 1897 1898 1899 1900 1901 1902 1903 1904 1906	W W L W W W W W W W W W W W W W W	8-2 80-0 40-6 0-10 16-0 20-4 28-0 34-0 12-0 17-0 28-0 51-0 35-0 19-0
W W W W L W L L W L W	(8-5-0) 19-6 44-6 7-0 7-6 0-14 27-14 13-10 3-21 6-24 26-7 13-14 28-20 13-21	1891 1893 1894 1895 1896 1897 1898 1899 1900 1901 1902 1903 1904	W W U W W W W W W W W W W W	8-2 80-0 40-6 0-10 16-0 20-4 28-0 34-0 12-0 17-0 28-0 51-0 35-0
n W W W U U U U W U U W U U W U U W	(8-5-0) 19-6 44-6 7-0 0-14 27-14 13-10 3-21 6-24 26-7 13-14 28-20 13-21 1 Mass. (1-0-0)	1891 1893 1894 1895 1896 1897 1898 1899 1900 1901 1902 1903 1904 1906 1907 1909 1910	W W L W W W W W W W W W W W W W W W W W	8-2 80-0 40-6 0-10 16-0 20-4 28-0 34-0 12-0 17-0 28-0 51-0 35-0 19-0 38-0 22-6 37-0
n W W W U W U U U U U U U	(8-5-0) 19-6 44-6 7-0 7-6 0-14 27-14 13-10 3-21 6-24 26-7 13-14 28-20 13-21 Mass.	1891 1893 1894 1895 1896 1897 1898 1900 1901 1902 1903 1904 1907 1907 1900 1901 1904 1907 1900 1910 1911	W W L W W W W W W W W W W W W W W W W W	8-2 80-0 40-6 0-10 16-0 20-4 28-0 34-0 17-0 28-0 51-0 35-0 35-0 35-0 38-0 22-6 37-0 18-0
n W W W U U U U W U U W U U W U U W	(8-5-0) 19-6 44-6 7-0 0-14 27-14 13-10 3-21 6-24 26-7 13-14 28-20 13-21 1 Mass. (1-0-0)	1891 1893 1894 1895 1896 1897 1898 1899 1900 1901 1902 1903 1904 1906 1907 1909 1910	W W L W W W W W W W W W W W W W W W W W	8-2 80-0 40-6 0-10 16-0 20-4 28-0 34-0 12-0 17-0 28-0 51-0 35-0 19-0 38-0 22-6 37-0
n W W W U L U U U U U U W W U W W W	(8-5-0) 19-6 44-6 7-0 7-6 0-14 27-14 13-10 3-21 6-24 26-7 13-14 28-20 13-21 142 28-20 13-21 142 28-20 13-21 142 13-21 142 13-21 142 13-21 142 13-21 142 13-21 142 13-21 142 142 142 142 142 142 142 1	1891 1893 1894 1895 1896 1897 1898 1899 1900 1901 1902 1903 1906 1907 1909 1910 1911 1918 1919 1921	W W L W W W W W W W W W W W W W W W W W	8-2 80-0 40-6 0-10 16-0 20-4 28-0 34-0 17-0 28-0 51-0 35-0 35-0 38-0 22-6 37-0 18-0 21-3 12-0 33-0
n W W W U L U W L U W U U W U U W U U W U U U U	(8-5-0) 19-6 44-6 7-0 7-6 0-14 27-14 13-10 3-21 6-24 26-7 13-14 28-20 13-21 Mass. (1-0-0) 59-0 (1-0-0)	1891 1893 1894 1895 1896 1897 1898 1899 1900 1901 1902 1903 1904 1907 1909 1910 1911 1918 1919	W W L W W W W W W W W W W W W W W W W W	8-2 80-0 40-6 0-10 16-0 20-4 28-0 34-0 12-0 17-0 28-0 51-0 35-0 19-0 38-0 22-6 37-0 18-0 21-3 12-0
n W W W U L U U U U U U W W U U U U U W U U W U U W W	(8-5-0) 19-6 44-6 7-0 7-6 0-14 27-14 13-10 3-21 6-24 26-7 13-14 28-20 13-21 14 28-20 13-21 1-4 28-20 13-21 1-5 (1-0-0) 45-14	1891 1893 1893 1895 1896 1897 1898 1899 1900 1901 1902 1903 1904 1907 1909 1911 1918 1921 1922	W W U U W W W W W W W W W W W W W W W W	8-2 80-0 40-6 0-10 16-0 20-4 28-0 34-0 12-0 28-0 51-0 35-0 35-0 19-0 38-0 22-6 37-0 18-0 21-3 12-0 0 33-0 40-6
n W W W W U U U U U W W U U U W U U U V V V V	(8-5-0) 19-6 44-6 7-0 7-6 0-14 27-14 13-10 3-21 6-24 26-7 13-14 28-20 13-21 Mass. (1-0-0) 59-0 (1-0-0) 45-14 (1-0-0) 12-0	1891 1893 1894 1895 1896 1897 1898 1899 1900 1901 1902 1903 1906 1907 1909 1910 1911 1918 1921 1922 1923 1924	W W U U W W W W W W W W W W W W W W W W	8-2 80-0 40-6 0-10 16-0 20-4 28-0 34-0 12-0 17-0 28-0 51-0 35-0 19-0 38-0 22-6 37-0 18-0 21-3 12-0 33-0 40-6 35-0 42-0
n W W W U U U U W U U W U U W U U W U U W U U U W U	(8-5-0) 19-6 44-6 7-0 7-6 0-14 27-14 13-10 3-21 6-24 26-7 13-14 28-20 13-21 Mass. (1-0-0) 59-0 (1-0-0) 45-14 (1-0-0) 12-0 (2-0-0) 39-0	1891 1893 1893 1894 1895 1896 1897 1898 1899 1900 1901 1902 1904 1906 1907 1909 1910 1911 1921 1923 1924 George 1940	W W U U W W W W W W W W W W W W W W W W	8-2 80-0 40-6 0-10 16-0 20-4 28-0 34-0 12-0 28-0 51-0 35-0 19-0 38-0 22-6 37-0 18-0 22-6 37-0 18-0 21-3 12-0 33-0 40-6 (35-0) 22-0
n W W W U U U U U U U U U U U U U U U U	(8-5-0) 19-6 44-6 7-0 7-6 0-14 27-14 13-10 3-21 6-24 26-7 13-21 14 28-20 14 29-0 14 29-0 12-0 1	1891 1893 1893 1895 1896 1897 1898 1899 1900 1901 1902 1903 1906 1907 1909 1910 1911 1912 1921 1922 1923 1924 Georgg 1940	W W U U W W W W W W W W W W W W W W W W	8-2 80-0 40-6 0-10 16-0 20-4 28-0 34-0 17-0 28-0 51-0 35-0 35-0 35-0 38-0 22-6 37-0 18-0 21-3 12-0 33-0 40-6 35-0 42-0 24-0 27-6
n W W W U U U U W U U W U U W U U W U U W U U U W U	(8-5-0) 19-6 44-6 7-0 7-6 0-14 27-14 13-10 3-21 6-24 26-7 13-14 28-20 13-21 Mass. (1-0-0) 59-0 (1-0-0) 45-14 (1-0-0) 12-0 (2-0-0) 39-0	1891 1893 1893 1894 1895 1896 1897 1898 1899 1900 1901 1902 1904 1906 1907 1909 1910 1911 1921 1923 1924 George 1940	W W U U W W W W W W W W W W W W W W W W	8-2 80-0 40-6 0-10 16-0 20-4 28-0 34-0 12-0 28-0 51-0 35-0 19-0 38-0 22-6 37-0 18-0 22-6 37-0 18-0 21-3 12-0 33-0 40-6 (35-0) 22-0
n W W W U U U U U U U U U U U U U U U U	(8-5-0) 19-6 44-6 7-0 7-6 0-14 27-14 13-10 3-21 6-24 26-7 13-21 14 28-20 13-21 14 28-20 13-21 1-4 29-00 12-0 12-0 12-0 12-0 12-0 12-0 12-0 12-0 12-0 12-0 12-0 12-0 12-0 12-0 12-0 13-0 12-0 13-0 12-0 13-0 12-0 13-0 12-0 13-0 12-0 13-0 12-0 13-0 12-0 13-0 12-0 13-0 12-0 13-0 12-0 13-0 12-0 13-0 12-0 13-0 12-0 13-0 13-0 12-0 13-0 13-0 12-0 13-0 13-0 12-0 13-0 13-0 13-0 12-0 13-0 13-0 12-0 13-0 13-0 12-0 13-0 13-0 12-0 13-0 13-0 13-0 13-0 12-0 13-0 13-0 13-0 13-0 13-0 12-0 13-0 13-0 13-0 12-0 13-	1891 1893 1893 1894 1895 1896 1897 1898 1899 1900 1901 1902 1904 1906 1907 1909 1910 1911 1921 1922 1923 1924 Ceorgg 1942 1951 Georgg	W W W L W W W W W W W W W W W W W W W W	8-2 80-0 40-6 0-10 16-0 20-4 28-0 34-0 17-0 28-0 51-0 35-0 35-0 35-0 38-0 22-6 37-0 18-0 21-3 12-0 33-0 40-6 35-0 42-0 24-0 27-6
n W W W U L W U L U W U L U M V V V V V V V V V V V V V V V V V V	(8-5-0) 19-6 44-6 7-0 7-6 0-14 27-14 13-10 3-21 6-24 26-7 13-21 14 28-20 13-21 1-4 28-20 1-20-0 12-0 12-0 12-0 12-0 12-0 12-0 12-0 12-0 12-0 12-0 13-20 12-	1891 1893 1893 1894 1895 1896 1897 1898 1899 1900 1901 1902 1904 1906 1907 1909 1910 1911 1921 1922 1923 1924 Ceorgg 1942 1951 Georgg	W W U L W W W W W W W W W W W W W W W W	8-2 80-0 40-6 0-10 16-0 20-4 28-0 34-0 12-0 28-0 51-0 28-0 51-0 22-6 37-0 18-0 22-6 37-0 18-0 21-3 12-0 33-0 40-6 40-6 35-0 42-0 24-0 24-0 27-6 47-13
n W W W U U U W U U W U U W U U W U U W U U U W U	(8-5-0) 19-6 44-6 7-0 7-6 0-14 27-14 13-10 3-21 6-24 26-7 13-14 28-20 13-21 Mass. (1-0-0) 59-0 (1-0-0) 45-14 (1-0-0) 12-0 (2-0-0) 39-0 52-0 (1-0-0) (1891 1893 1893 1894 1895 1896 1897 1898 1899 1900 1901 1902 1904 1906 1907 1909 1910 1911 1921 1922 1923 1924 Georgg 1940 1942 1951 Georgg Georgg Georgg	W W <t< th=""><th>8-2 80-0 40-6 0-10 16-0 20-4 28-0 34-0 17-0 28-0 51-0 35-0 19-0 38-0 22-6 37-0 18-0 21-3 312-0 33-0 40-6 35-0 42-0 21-3 12-0 33-0 40-6 47-13 (12-55-2) (7-11-1)</th></t<>	8-2 80-0 40-6 0-10 16-0 20-4 28-0 34-0 17-0 28-0 51-0 35-0 19-0 38-0 22-6 37-0 18-0 21-3 312-0 33-0 40-6 35-0 42-0 21-3 12-0 33-0 40-6 47-13 (12-55-2) (7-11-1)
n W W W U U U U U U U U U U U U U U U U	(8-5-0) 19-6 44-6 7-0 7-6 0-14 27-14 13-10 3-21 6-24 26-7 13-21 14 28-20 13-21 1-20 (1-0-0) 45-14 (1-0-0) 12-0 (1-0-0) 12-0 (2-0-0) 39-0 (2-0-0) 39-0 (2-0-0) 39-0 (2-0-0) 39-0 (2-0-0) (2-0-0) (2-0-0) (1-0-0) (2-0-0) (2-0-0) (1-0-0) (2-0-0) (1-0	1891 1893 1893 1893 1895 1896 1897 1898 1899 1900 1901 1902 1903 1904 1905 1907 1909 1911 1918 1921 1923 1924 Georgg See Page Georgi 1923	W W <	8-2 80-0 40-6 0-10 16-0 20-4 28-0 34-0 12-0 17-0 28-0 51-0 35-0 38-0 22-6 37-0 18-0 21-3 12-0 33-0 40-6 35-0 32-0 40-6 35-0 22-7-6 47-13 (12-55-2) (7-11-1) 3-3
n W W W U U U U U U U U U U U U U U U U	(8-5-0) 19-6 44-6 7-0 7-6 0-14 27-14 13-10 3-21 6-24 26-7 13-14 28-20 13-21 Mass. (1-0-0) 59-0 (1-0-0) 45-14 (1-0-0) 12-0 (2-0-0) 39-0 52-0 (1-0-0) 40-0 (0-1-0) (0-1-0) (0-1-0)	1891 1893 1893 1894 1895 1896 1897 1898 1899 1900 1901 1902 1904 1906 1907 1909 1910 1911 1921 1922 1923 1924 Georgg 1940 1942 1951 Georgg Georgg Georgg	W W <t< th=""><th>8-2 80-0 40-6 0-10 16-0 20-4 28-0 34-0 17-0 28-0 51-0 35-0 19-0 38-0 22-6 37-0 18-0 21-3 312-0 33-0 40-6 35-0 42-0 21-3 12-0 33-0 40-6 47-13 (12-55-2) (7-11-1)</th></t<>	8-2 80-0 40-6 0-10 16-0 20-4 28-0 34-0 17-0 28-0 51-0 35-0 19-0 38-0 22-6 37-0 18-0 21-3 312-0 33-0 40-6 35-0 42-0 21-3 12-0 33-0 40-6 47-13 (12-55-2) (7-11-1)
n W W W U U U U U U U U U U U U U	(8-5-0) 19-6 44-6 7-0 7-6 0-14 27-14 13-10 3-21 6-24 26-7 13-21 4-24 26-7 13-14 28-20 13-21 59-0 (1-0-0) 45-14 (1-0-0) 12-0 (2-0-0) 39-0 52-0 (1-0-0) 39-0 52-0 (1-0-0) 40-0 0-18 (4-0-0) 0-18 (4-0-0) 12-7 27-8	1891 1893 1893 1894 1895 1896 1897 1898 1899 1900 1901 1902 1903 1904 1905 1907 1909 1910 1911 1921 1922 1923 1924 Ceorgg See Page 1923 1932 1933 1935	W W W W W W W W W W W W W W W W W W W	8-2 80-0 40-6 0-10 16-0 20-4 28-0 34-0 17-0 28-0 51-0 35-0 35-0 35-0 38-0 22-6 37-0 18-0 21-3 12-0 33-0 42-0 27-6 47-13 (12-55-2) (12-55-2) 3-3 12-6 (7-6) 25-6
n W W W U U U U U U U U U U U U U	(8-5-0) 19-6 44-6 7-0 7-6 0-14 27-14 13-10 3-21 6-24 26-7 13-21 4-24 26-7 13-21 14 28-20 13-21 1-4 28-20 13-21 1-4 28-20 13-21 1-4 26-7 13-14 28-20 13-21 1-4 26-7 13-14 28-20 13-21 1-4 26-7 13-14 28-20 13-21 1-4 26-7 13-14 28-20 13-21 1-4 28-20 13-21 1-4 28-20 13-21 1-4 28-20 13-21 1-20 1-27-8 1	1891 1893 1893 1894 1895 1896 1897 1898 1899 1900 1901 1902 1904 1906 1907 1909 1910 1911 1923 1924 George 1923 1924 Georgi 1923 1924 1951 Georgi 1923 1923 1923 1923 1923 1923 1923 1933	W W W U U W W W W W W W W W W W W W W W	8-2 80-0 40-6 0-10 16-0 20-4 28-0 34-0 17-0 28-0 51-0 35-0 19-0 38-0 22-6 37-0 18-0 22-6 37-0 18-0 22-3 33-0 40-6 35-0 24-0 27-6 47-13 (12-55-2) (7-11-1) 3-3 12-6 7-6
n W W W U U U U U U U U U U U U U	(8-5-0) 19-6 44-6 7-0 7-6 0-14 27-14 13-10 3-21 6-24 26-7 13-21 42-20 13-21 14 28-20 13-21 5-9-0 (1-0-0) 45-14 (1-0-0) 12-0 (1-0-0) 39-0 (2-0-0) 39-0 52-0 (1-0-0) (1-0-0) (2-0-0) (1-0-0) (0-18) (4-0-0) 0-18 (4-0-0) 0-18 13-7 27-8 35-18 13-6	1891 1893 1893 1894 1895 1896 1897 1898 1899 1900 1901 1902 1904 1906 1907 1909 1910 1911 1921 1922 1923 1924 George 1920 1921 1922 1923 1924 George 1923 1923 1933 1935 1936 1937 1938	W W W U U W W W W W W W W W W W W W W W	8-2 80-0 40-6 0-10 16-0 20-4 28-0 34-0 12-0 35-0 35-0 19-0 38-0 22-6 37-0 18-0 21-3 312-0 33-0 40-6 35-0 42-0 27-6 47-13 (12-55-2) (7-11-1) 3-3 12-6 25-6 0-32 18-19
n W W W U U U U U U U U U U U U U	(8-5-0) 19-6 44-6 7-0 7-6 0-14 27-14 13-10 3-21 6-24 26-7 13-21 4-24 26-7 13-21 14 28-20 13-21 1-4 28-20 13-21 1-4 28-20 13-21 1-4 26-7 13-14 28-20 13-21 1-4 26-7 13-14 28-20 13-21 1-4 26-7 13-14 28-20 13-21 1-4 26-7 13-14 28-20 13-21 1-4 28-20 13-21 1-4 28-20 13-21 1-4 28-20 13-21 1-20 1-27-8 1	1891 1893 1893 1894 1895 1896 1897 1898 1899 1900 1901 1902 1904 1906 1907 1909 1910 1921 1923 1924 Ceorgg Georgi 1923 1923 1923 1923 1923 1923 1923 1923 1923 1923 1923 1933 1935 1936 1937	W U L L	8-2 80-0 40-6 0-10 16-0 20-4 28-0 34-0 12-0 28-0 51-0 22-6 37-0 19-0 35-0 22-6 37-0 19-0 38-0 22-6 37-0 19-0 33-0 40-6 40-6 35-0 24-0 24-0 24-0 27-6 47-13 (12-55-2) (7-11-1) 3-3 3 12-6 7-6 25-6 25-6 0-34 0-32

1941	L	13-20	Kent S	tate	(7-0-0)
1941	L	7-47	1984	W	42-0
1950	Ŵ	28-14	1986	W	37-12
1951	L	7-13	1988	Ŵ	38-14
1954	Ŵ	13-6	1991	Ŵ	24-6
1956	L	6-14	1991	W	35-0
1957	L	0-14	2007	W	56-20
1958	Ŵ	13-0		W	47-14
1958	L	12-14	2012	vv	47-14
1959	L	13-23	Vanture		((0 0)
1900	L	13-23		ky Military	(4-0-0)
		(2, 2, 2)	1903	W	18-0
Hanover	W	(2-0-0)	1904	W	11-0
1907		40-0	1905	W	12-4
1912	W	64-0	1906	W	16-11
		<i>(</i> , , , ,)			
Hawai'i		(1-0-0)		ky Wesleya	
1958	W	51-0	1897	L	0-4
			1907	W	17-0
Houston		(0-2-0)	1909	W	18-0
1965	L	21-38	1910	W	42-0
1966	L	18-56	1921	W	68-0
			1927	W	13-7
ldaho Sta		(1-0-0)			
2005	W	41-29	Lexing	ton A.C.	(0-1-0)
			1896	L	0-10
Illinois		(1-1-0)			
1909	W	6-2	Lexing	ton High Sch	lool
1913	L	0-21		-	(1-0-0)
		-	1911	W	17-0
Indiana		(17-18-1)			1,0
1893	Т	24-24	Louisia	ına Lafayeti	e (1-0-0)
1904	w	12-0	2015	W	40-33
1905	L	0-29	2013		-0-33
1903	Ŵ	24-7	Louisia	ına Monroe	(4-1-0)
1918	L	0-24	1993	L L	14-21
1926	L	6-14			
	-		1997	W	49-14
1927	L	0-21	2006	W	42-40
1967	L	10-12	2009	W	36-13
1969	L	30-58	2014	W	48-14
1971	L	8-26			
1972	L	34-35	Louisia	ına State	16-40-1)
1973	L	3-17	1949	W	19-0
1974	W	28-22	1950	W	14-0
1979	L	10-18	1952	L	7-34
1980	L	30-36	1953	т	6-6
1983	W	24-13	1954	W	7-6
1984	W	48-14	1955	L	7-19
1987	W	34-15	1956	W	14-0
1988	L	15-36	1957	L	0-21
1989	W	17-14	1958	L	7-32
1990	L	24-45	1959	L	0-9
1001		10-13	1960	w	3-0
1991	L				
1991 1992	L W	37-25	1961	L	14-24
			1961 1962	L	14-24 0-7
1992	W	37-25	1962	L	0-7
1992 1993 1994	W L	37-25 8-24 29-59	1962 1963	L L	0-7 7-28
1992 1993 1994 1995	W L L	37-25 8-24 29-59 17-10	1962 1963 1964	L L L	0-7 7-28 7-27
1992 1993 1994 1995 1996	W L L W	37-25 8-24 29-59 17-10 3-0	1962 1963 1964 1965	L L L	0-7 7-28 7-27 21-31
1992 1993 1994 1995 1996 1997	W L W W W	37-25 8-24 29-59 17-10 3-0 49-7	1962 1963 1964 1965 1966	L L L L	0-7 7-28 7-27 21-31 0-30
1992 1993 1994 1995 1996 1997 1998	W L W W W W	37-25 8-24 29-59 17-10 3-0 49-7 31-27	1962 1963 1964 1965 1966 1967	L L L L L	0-7 7-28 7-27 21-31 0-30 7-30
1992 1993 1994 1995 1996 1997 1998 1999	W L W W W W W	37-25 8-24 29-59 17-10 3-0 49-7 31-27 44-35	1962 1963 1964 1965 1966 1967 1968	L L L L L L	0-7 7-28 7-27 21-31 0-30 7-30 3-13
1992 1993 1994 1995 1996 1997 1998 1999 2000	W L L W W W W W	37-25 8-24 29-59 17-10 3-0 49-7 31-27 44-35 41-34	1962 1963 1964 1965 1966 1967 1968 1969	L L L L L L	0-7 7-28 7-27 21-31 0-30 7-30 3-13 10-37
1992 1993 1994 1995 1996 1997 1998 1999 2000 2001	W L L W W W W U L	37-25 8-24 29-59 17-10 3-0 49-7 31-27 44-35 41-34 15-26	1962 1963 1964 1965 1966 1967 1968 1969 1970	L L L L L L L	0-7 7-28 7-27 21-31 0-30 7-30 3-13 10-37 7-14
1992 1993 1994 1995 1996 1997 1998 1999 2000 2001 2001	W L W W W W W U L W	37-25 8-24 29-59 17-10 3-0 49-7 31-27 44-35 41-34 15-26 27-17	1962 1963 1964 1965 1966 1967 1968 1969 1970 1971	L L L L L L L	0-7 7-28 7-27 21-31 0-30 7-30 3-13 10-37 7-14 13-17
1992 1993 1994 1995 1996 1997 1998 1999 2000 2001 2002 2003	W L W W W W W U U W W	37-25 8-24 29-59 17-10 3-0 49-7 31-27 44-35 41-34 15-26 27-17 34-17	1962 1963 1964 1965 1966 1967 1968 1969 1970 1971 1972		0-7 7-28 7-27 21-31 0-30 3-13 10-37 7-14 13-17 0-10
1992 1993 1994 1995 1996 1997 1998 1999 2000 2001 2001 2002 2003 2004	W L L W W W W W U U W W W W	37-25 8-24 29-59 17-10 3-0 49-7 44-35 41-34 15-26 27-17 34-17 51-32	1962 1963 1964 1965 1966 1967 1968 1969 1970 1971 1972 1973		0-7 7-28 7-27 21-31 0-30 7-30 3-13 10-37 7-14 13-17 0-10 21-28
1992 1993 1994 1995 1996 1997 1998 1999 2000 2001 2002 2003	W L W W W W W U U W W	37-25 8-24 29-59 17-10 3-0 49-7 31-27 44-35 41-34 15-26 27-17 34-17	1962 1963 1964 1965 1966 1967 1968 1969 1970 1971 1972 1973 1974	L L L L L L L W	0-7 7-28 7-27 21-31 0-30 3-13 10-37 7-14 13-17 0-10 21-28 20-13
1992 1993 1994 1995 1996 1997 1998 1999 2000 2001 2002 2001 2002 2003 2004 2005	W L L W W W W W U L W W U L L	37-25 8-24 29-59 17-10 3-0 49-7 31-27 44-35 41-34 15-26 27-17 34-17 51-32 14-38	1962 1963 1964 1965 1966 1967 1968 1969 1970 1971 1972 1973 1974 1975	L L L L L L L L W L	0-7 7-28 7-27 21-31 0-30 7-30 3-13 10-37 7-14 13-17 0-10 21-28 20-13 14-17
1992 1993 1994 1995 1996 1997 1998 1999 2000 2001 2002 2001 2002 2003 2004 2005	W L L W W W W U L W W U L L diana	37-25 8-24 29-59 17-10 3-0 49-7 31-27 44-35 41-34 15-26 27-17 34-17 51-32 14-38 (1-0-0)	1962 1963 1964 1965 1967 1968 1969 1970 1971 1972 1973 1974 1975 1976	L L L L L L L W L W	0-7 7-28 7-27 21-31 0-30 3-13 10-37 7-14 13-17 0-10 21-28 20-13 14-17 21-7
1992 1993 1994 1995 1996 1997 1998 1999 2000 2001 2002 2001 2002 2003 2004 2005	W L L W W W W W U L W W U L L	37-25 8-24 29-59 17-10 3-0 49-7 31-27 44-35 41-34 15-26 27-17 34-17 51-32 14-38	1962 1963 1964 1965 1966 1967 1968 1969 1970 1971 1972 1973 1974 1975 1976 1977	L L L L L L L W W W W W W	0-7 7-28 7-27 21-31 0-30 7-30 3-13 10-37 7-14 13-17 0-10 21-28 20-13 14-17 21-7 33-13
1992 1993 1994 1995 1995 1997 1997 1998 1999 2000 2001 2002 2003 2004 2005 160th Int 1898	W L L W W W W L W W U U U U U U U U U U	37-25 8-24 29-59 17-10 3-0 49-7 31-27 44-35 41-34 15-26 27-17 34-17 51-32 14-38 (1-0-0) 17-0	1962 1963 1965 1966 1967 1968 1969 1970 1971 1972 1973 1974 1975 1976 1977	L L L L L L L L W W W L	0-7 7-28 7-27 21-31 10-30 7-30 3-13 10-37 7-14 13-17 0-10 21-28 20-13 14-17 21-7 33-13 0-21
1992 1993 1994 1995 1995 1995 1997 1998 1999 2000 2001 2002 2002 2002 2003 2004 2005 160th Int 1898	W L L W W W W U L U U U U U U U U U U U	37-25 8-24 29-59 17-10 3-0 49-7 31-27 44-35 41-34 15-26 27-17 34-17 51-32 14-38 (1-0-0) 17-0	1962 1963 1965 1966 1967 1969 1970 1971 1972 1973 1974 1975 1976 1977 1978 1978	L L L L L L L L W W L L	0-7 7-28 7-27 21-31 0-30 7-30 3-13 10-37 7-14 13-17 0-10 21-28 20-13 14-17 21-7 33-13 0-21 19-23
1992 1993 1994 1995 1995 1996 1997 1998 1999 2000 2001 2002 2002 2003 2004 2005 160th Int	W L L W W W W L W W U U U U U U U U U U	37-25 8-24 29-59 17-10 3-0 49-7 31-27 44-35 41-34 15-26 27-17 34-17 51-32 14-38 (1-0-0) 17-0	1962 1963 1965 1965 1966 1967 1968 1969 1970 1971 1972 1973 1974 1975 1976 1977 1978 1979	L L L L L L L L W L W L L L L	0-7 7-28 7-27 21-31 10-30 7-30 3-13 10-37 7-14 13-17 0-10 21-28 20-13 14-17 21-7 33-13 0-21 19-23 10-17
1992 1993 1994 1995 1995 1996 1997 1998 1999 2000 2002 2003 2004 2005 160th Int 1898 Jacksony 2011	W L L W W W W W U U U U U U U U U U U U	37-25 8-24 29-59 17-10 3-0 49-7 31-27 44-35 41-34 15-26 27-17 34-17 51-32 14-38 (1-0-0) 27-13	1962 1963 1965 1965 1967 1967 1969 1970 1971 1972 1973 1974 1975 1976 1977 1978 1977 1978 1979 1980 1981	L L L L L L L L W W W L L L L L	0-7 7-28 7-27 21-31 0-30 3-313 10-37 7-14 13-17 0-10 21-28 20-20 14-17 33-13 14-17 21-7 33-13 0-21 19-23 10-17 10-24
1992 1993 1994 1995 1995 1996 1997 2000 2001 2002 2002 2003 2004 2005 160th Int 1898 Jacksonu 2011 Jefferson	W L L W W W W U L U U U U U U U U U U U	37-25 8-24 29-59 17-10 3-0 49-7 31-27 44-35 41-34 15-26 27-17 34-17 51-32 14-38 (1-0-0) 27-13 27-13 . (1-0-0)	1962 1963 1964 1965 1966 1967 1978 1979 1970 1977 1977 1977 1977 1977 1977	L L L L L L L L W W L L L L L L L	0-7 7-28 7-27 21-31 0-30 3-313 10-37 7-14 13-17 0-10 21-28 20-13 14-17 21-7 33-13 0-21 19-23 10-17 10-24
1992 1993 1994 1995 1995 1996 1997 1998 1999 2000 2002 2003 2004 2005 160th Int 1898 Jacksony 2011	W L L W W W W W U U U U U U U U U U U U	37-25 8-24 29-59 17-10 3-0 49-7 31-27 44-35 41-34 15-26 27-17 34-17 51-32 14-38 (1-0-0) 27-13	1962 1963 1964 1965 1966 1967 1970 1970 1977 1973 1974 1975 1976 1977 1978 1979 1980 1980 1982 1983	L L L L L L L L W W V L L L L W W W W V L L L L	0-7 7-28 7-27 21-31 0-30 7-30 3-13 10-37 7-14 13-17 0-10 21-28 20-13 14-17 21-7 33-13 0-21 19-23 10-17 10-24 10-34 21-13
1992 1993 1994 1995 1996 1997 1998 1999 2000 2002 2003 2004 2005 2004 2005 2004 2005 2004 2005 2004 2005 2004 2005 2004 2005 2004 2005 2004 2005 2004 2005 2004 2005 2004 2005 2004 2005 2004 2005 2005	W L L W W W W U L U U U U U U U U U U U	37-25 8-24 29-59 17-10 3-0 49-7 31-27 44-35 41-34 45-26 27-17 34-17 51-32 14-38 (1-0-0) 27-13 (1-0-0) 64-0	1962 1963 1964 1965 1966 1967 1970 1971 1972 1973 1974 1975 1976 1977 1978 1977 1978 1979 1980 1981 1982 1983	L L L L L L L L W L W W L L L L W L W L	0-7 7-28 7-27 21-31 10-30 7-30 3-13 10-37 7-14 13-17 0-10 21-28 20-13 14-17 21-7 33-13 0-21 19-23 10-17 10-24 10-34 21-13 10-36
1992 1993 1994 1995 1995 1996 1997 2000 2001 2002 2002 2003 2004 2005 160th Int 1898 Jacksony 2011 Jefferson 1894 Kansas	W L L W W W W U L U U U U U U U U U U U	37-25 8-24 29-59 17-10 3-0 49-7 31-27 44-35 41-34 15-26 27-17 34-17 51-32 14-38 (1-0-0) 17-0 27-13 . (1-0-0) 64-0 (0-3-1)	1962 1963 1964 1965 1966 1967 1970 1970 1977 1973 1974 1975 1976 1977 1978 1979 1980 1980 1982 1983	L L L L L L L W L L L U L L U L L U L L U L L L L	0-7 7-28 7-27 21-31 0-30 3-313 10-37 7-14 13-17 0-10 21-28 20-13 14-17 21-7 33-13 10-34 10-34 21-13 10-34 21-13 10-34 21-13
1992 1993 1994 1995 1996 1997 2000 2001 2002 2003 2004 2005 160th Int 1898 Jacksonu 2011 Jefferson 1894 Kansas 1975	W L L W W W W U L U U U U U U U U U U U	37-25 8-24 29-59 17-10 3-0 49-7 31-27 44-35 41-34 15-26 27-17 34-17 34-17 51-32 14-38 (1-0-0) 27-13 (1-0-0) 64-0 (0-3-1) 10-14	1962 1963 1964 1965 1966 1967 1970 1971 1972 1973 1974 1975 1976 1977 1978 1977 1978 1979 1980 1981 1982 1983	L L L L L L L L W L L L L L L L L L L L	0-7 7-28 7-27 21-31 10-30 7-30 3-13 10-37 7-14 13-17 0-10 21-28 20-13 14-17 21-7 33-13 0-21 19-23 10-17 10-24 10-34 21-13 10-36
1992 1993 1994 1995 1995 1996 1997 2000 2001 2002 2002 2003 2004 2005 160th Int 1898 Jacksony 2011 Jefferson 1894 Kansas	W L L W W W W U L U U U U U U U U U U U	37-25 8-24 29-59 17-10 3-0 49-7 31-27 44-35 41-34 15-26 27-17 34-17 51-32 14-38 (1-0-0) 17-0 27-13 . (1-0-0) 64-0 (0-3-1)	1962 1963 1964 1965 1966 1967 1970 1971 1972 1973 1974 1975 1976 1977 1978 1979 1980 1981 1982 1983 1984 1985	L L L L L L L W L L L U L L U L L U L L U L L L L	0-7 7-28 7-27 21-31 0-30 3-313 10-37 7-14 13-17 0-10 21-28 20-13 14-17 21-7 33-13 10-34 10-34 21-13 10-34 21-13 10-34 21-13
1992 1993 1994 1995 1996 1997 2000 2001 2002 2002 2003 2004 2005 160th Int 1898 Jacksonu 2011 Jefferson 1894 Kansas 1975	W L L W W W W U L U U U U U U U U U U U	37-25 8-24 29-59 17-10 3-0 49-7 31-27 44-35 41-34 15-26 27-17 34-17 34-17 51-32 14-38 (1-0-0) 27-13 (1-0-0) 64-0 (0-3-1) 10-14	1962 1963 1964 1965 1966 1967 1970 1971 1972 1973 1974 1975 1976 1977 1978 1979 1980 1980 1982 1983 1984 1985	L L L L L L L L W L L L L L L L L L L L	0-7 7-28 7-27 21-31 0-30 7-30 3-13 10-37 7-14 13-17 0-10 21-28 20-13 14-17 21-7 33-13 0-21 19-23 10-17 10-24 10-34 21-13 10-36 0-100 16-25
1992 1993 1994 1995 1995 1996 1997 1998 2000 2001 2002 2003 2004 2005 160th Int 1898 Jacksont 2011 Jefferso 1894 Kansas 1975 1975	W L L W W W W U L U U U U U U U U U U U	37-25 8-24 29-59 17-10 3-0 49-7 31-27 44-35 41-34 15-26 27-17 34-17 51-32 14-38 (1-0-0) 17-0 27-13 . (1-0-0) 27-13 . (1-0-0) 64-0 (0-3-1) 10-14 16-37	1962 1963 1964 1965 1966 1967 1970 1970 1977 1973 1974 1975 1976 1977 1978 1979 1980 1981 1982 1983 1984 1984 1985	L L L L L L L W L W W L L L L W L L L L	0-7 7-28 7-27 21-31 0-30 7-30 3-13 10-37 7-14 13-17 0-10 21-28 20-13 14-17 21-7 33-13 0-21 19-23 10-17 10-24 10-34 10-34 10-36 0-10 16-25 9-34
1992 1993 1994 1995 1995 1996 1997 2000 2001 2002 2003 2004 2005 160th Int 1898 Jacksont 2011 Jefferso 1894 Kansas 1975 1975 1975	W L L W W W W W U U U U U U U U U U U U	37-25 8-24 29-59 17-10 3-0 49-7 31-27 44-35 41-34 15-26 27-17 34-17 51-32 14-38 (1-0-0) 27-13 (1-0-0) 64-0 (0-3-1) 10-14 10-14 16-37 16-21	1962 1963 1964 1965 1966 1967 1970 1971 1972 1973 1977 1978 1977 1978 1977 1978 1979 1980 1981 1982 1983 1984 1985 1984 1985	L L L L L L L L W L W W L L L L W L L L L	0-7 7-28 7-27 21-31 0-30 3-313 10-37 7-14 13-17 0-10 21-28 20-13 14-17 21-7 33-13 10-34 10-34 21-13 10-34 21-13 10-34 21-13 10-34 21-13 10-34 21-13
1992 1993 1994 1995 1995 1996 1997 2000 2001 2002 2003 2004 2005 160th Int 1898 Jacksont 2011 Jefferso 1894 Kansas 1975 1975 1975	W L L W W W W U L U U U U U U U U U U U	37-25 8-24 29-59 17-10 3-0 49-7 31-27 44-35 41-34 15-26 27-17 34-17 51-32 14-38 (1-0-0) 27-13 (1-0-0) 64-0 (0-3-1) 10-14 10-14 16-37 16-21	1962 1963 1964 1965 1966 1967 1970 1971 1972 1973 1974 1975 1976 1977 1978 1979 1980 1980 1981 1982 1983 1984 1985 1986 1987 1988	L L L L L L L L W L W W L L L L W L L L L	0-7 7-28 7-27 21-31 0-30 7-30 3-13 10-37 7-14 13-17 21-7 33-13 10-17 10-24 10-35 10-37 10-34 10-37 10-34 10-34 10-34 10-34 10-34 10-34 10-36 10-37 10-36 10-37 10-36 10-37 10-36 10-37 10-36 10-37 10-36 10-37 10-36 10-37 10-36 10-37 10-36 10-37 10-36 10-37 10-36 10-37 10-36 10-37 10-
1992 1993 1994 1995 1996 1997 1998 2000 2001 2002 2003 2004 2005 160th Int 1898 Jacksont 2011 Jefferson 1894 Kansas 1975 1976 1981 1982	W L L W W W W U L U U U U U U U U U U U	37-25 8-24 29-59 17-10 3-0 49-7 31-27 44-35 41-34 15-26 27-17 34-17 51-32 14-38 (1-0-0) 17-0 27-13 27-13 27-13 27-13 27-13 (1-0-0) 64-0 (0-3-1) 10-14 16-37 16-21 13-13	1962 1963 1964 1965 1966 1967 1970 1971 1972 1973 1974 1975 1976 1977 1978 1979 1980 1981 1982 1984 1985 1984 1985 1984 1985 1988 1989 1990	L L L L L L L L W L W W L L L L L W L L L W L	0-7 7-28 7-27 21-31 0-30 7-30 3-313 10-37 7-14 13-17 0-10 21-28 20-13 14-17 21-7 33-13 10-17 19-23 10-17 10-24 10-34 21-13 10-34 21-33 10-34 21-33 10-34 21-5 29-34 12-15 27-21 20-30 26-29
1992 1993 1994 1995 1996 1997 1998 1999 2000 2002 2003 2004 2005 160th Intel 1898 Jacksonw 2011 Jefferson 1894 1975 1975 1975 1975 1981 1982 Kansas S	W L L W W W W W U U U U U U U U U U U U	37-25 8-24 29-59 17-10 3-0 49-7 31-27 44-35 41-34 15-26 27-17 34-17 51-32 14-38 (1-0-0) 27-13 27-13 27-13 (1-0-0) 64-0 (0-3-1) 10-14 16-37 16-21 13-13 (3-1-0)	1962 1963 1964 1965 1966 1967 1970 1971 1972 1973 1974 1975 1976 1977 1978 1979 1980 1981 1982 1983 1984 1985 1985 1986 1987 1988 1989 1989	ιιιιιι	0-7 7-28 7-27 21-31 0-30 7-30 3-13 10-37 7-14 13-17 21-7 33-13 10-17 10-24 10-34 21-13 10-34 21-13 10-34 21-13 10-34 21-13 10-34 21-23 10-17 10-24 10-34 21-23 10-17 10-22 10-
1992 1993 1994 1995 1996 1997 1998 2000 2001 2002 2003 2004 2005 160th Int 1898 Jacksont 2011 Jefferson 1984 Kansas 1975 1982 1982	W L L W W W W W U L U U U U U U U U U U	37-25 8-24 29-59 17-10 3-0 49-7 31-27 44-35 41-34 15-26 27-17 34-17 51-32 14-38 (1-0-0) 27-13 (1-0-0) 27-13 (1-0-0) 27-13 (1-0-0) 27-13 (1-0-0) 64-0 (0-3-1) 10-14 16-37 16-21 3-13 (3-1-0) (3-1-0) 21-8 16-3	1962 1963 1964 1965 1966 1967 1970 1971 1972 1973 1974 1975 1976 1977 1978 1979 1980 1980 1983 1984 1983 1984 1985 1986 1987 1986 1987 1989 1980	L L L L L L L W L W W L L L L L W L L W L L W W W L L L W W W L L L W W W U L V W W U L W W W W W W W	0-7 7-28 7-27 21-31 0-30 7-30 3-13 10-37 7-14 13-17 0-10 21-28 20-13 14-17 21-7 33-13 0-21 19-23 10-17 10-24 10-34 21-13 10-36 0-10 16-25 9-34 12-15 27-21 20-30 26-29 27-25 27-27 20-30
1992 1993 1994 1995 1996 1997 1998 1999 2000 2002 2003 2004 2005 160th Ind 1898 Jacksonv 2011 Sefferson 1894 Kansas 1975 1975 1975 1975 1975 1976 1981 1970 1970 1970	W L L W W W W W U U U U U U U U U U U U	37-25 8-24 29-59 17-10 3-0 49-7 31-27 44-35 41-34 15-26 27-17 34-17 51-32 14-38 (1-0-0) 17-0 27-13 27-13 27-13 64-0 64-0 (0-3-1) 10-14 16-37 16-21 13-13 (3-1-0) 21-8 (3-1-0) 21-8 (3-3) 21	1962 1963 1964 1965 1966 1967 1970 1971 1972 1973 1974 1975 1976 1977 1978 1979 1982 1983 1984 1985 1984 1985 1984 1985 1988 1989 1989 1999 1999 1999	ιιιιιι	0-7 7-28 7-27 21-31 0-30 7-30 3-13 10-37 7-14 13-17 0-10 21-28 20-11 13-17 3-133 14-17 21-7 33-13 14-17 21-7 33-13 10-17 10-24 10-34 21-13 10-34 21-13 10-34 21-13 10-34 21-13 10-34 21-25 27-21 27-21 20-25 35-17 13-17
1992 1993 1994 1995 1996 1997 1998 2000 2001 2002 2003 2004 2005 160th Int 1898 Jacksont 2011 Jefferson 1984 Kansas 1975 1981 1982	W L L W W W W W U L U U U U U U U U U U	37-25 8-24 29-59 17-10 3-0 49-7 31-27 44-35 41-34 15-26 27-17 34-17 51-32 14-38 (1-0-0) 27-13 (1-0-0) 27-13 (1-0-0) 27-13 (1-0-0) 27-13 (1-0-0) 64-0 (0-3-1) 10-14 16-37 16-21 3-13 (3-1-0) (3-1-0) 21-8 16-3	1962 1963 1964 1965 1966 1967 1970 1971 1972 1973 1974 1975 1976 1977 1978 1977 1978 1979 1980 1981 1982 1983 1984 1985 1986 1987 1988 1989 1991 1992	L L L L L L L W L W W L L L L W L L W L L W W L W W L W W L V W W L V W W L V W W L W W L W W L W W L W	0-7 7-28 7-27 21-31 0-30 3-313 10-37 7-14 13-17 0-10 21-28 20-13 14-17 21-7 33-13 10-34 10-34 21-13 10-34 21-13 10-34 21-13 10-34 21-13 10-34 21-25 9-34 12-15 27-21 20-30 26-29 27-25 35-17 13-17 24-16
1992 1993 1994 1995 1996 1997 1998 2000 2002 2003 2004 2005 L6Oth Ind 1898 Jacksonv 2011 Jacksonv 2011 Sefferson 1894 Kansas 1975 1976	W L L W W W W W U U U U U U U U U U U U	37-25 8-24 29-59 17-10 3-0 49-7 31-27 44-35 41-34 15-26 27-17 34-17 51-32 14-38 (1-0-0) 17-0 27-13 27-13 27-13 64-0 64-0 (0-3-1) 10-14 16-37 16-21 13-13 (3-1-0) 21-8 (3-1-0) 21-8 (3-3) 21	1962 1963 1964 1965 1966 1967 1970 1971 1972 1973 1974 1975 1976 1977 1978 1979 1982 1983 1984 1985 1984 1985 1984 1985 1988 1989 1989 1999 1999 1999	ιιιιιι	0-7 7-28 7-27 21-31 0-30 7-30 3-313 10-37 7-14 13-17 0-10 21-28 20-21 19-23 10-17 19-23 10-17 10-24 10-34 21-13 10-34 21-13 10-34 21-13 10-34 21-13 10-34 21-25 27-21 27-21 27-21 27-25 35-17 13-17

KENTUCKY



1998	w	39-36	1963		14-20
1998	W	31-5	1902	L	14-20
2000	L	0-34	Miami	(Ohio)	(8-4-1)
2001	L	25-29	1894	W	28-6
2002	L	30-33	1899	W	18-5
2006	L	0-49	1902	W	11-5
2007	W	43-37(3OT)	1903	W	47-0
2011	L	7-35	1911	W	12-0
2014	L	3-41	1912	L	8-13
1	-	(14.14.0)	1917	Т	0-0
Louisvill See Page 2		(14-14-0)	1920 1974	L	0-14 10-14
See Fage 2	200-201		1974	L	10-14
Louisvill	e A.C.	(3-1-0)	1991	Ŵ	23-20
1892	w	14-10	2009	w	42-0
1895	W	16-10	2013	W	41-7
1896	L	4-30			
1898	W	16-0	Michig	an	(0-1-0)
			1908	L	0-62
Louisvill		(2-2-0)		-	()
1900	W	12-6		an State	(2-2-0)
1900 1901	W L	12-0 0-11	1944 1945	L	0-2 6-7
1901	L	0-11	1945	Ŵ	39-14
1502	-	0-17	1940	Ŵ	7-6
Manhatt	tan	(1-1-0)	1017		, ,
1936	L	7-13		Tennesse	
1937	W	19-0	2002	W	44-22
			2008	W	20-14
		ool (1-0-0)			a `
1907	W	30-0	Missis	sippi (Ole N	
Marietta		(1-1-0)	1944	w	(14-27-1) 27-7
1903	W	11-5	1945	L	7-21
1906	L	0-16	1946	Ŵ	20-6
			1947	L	7-14
Marquet	te	(2-1-0)	1948	L	20-7
1945	L	13-19	1949	W	47-0
1946	W	35-0	1950	W	27-0
1948	W	25-0	1951	_L	17-21
Marshal		(6-0-0)	1952	Tied	13-13
1905	W	53-0	1953 1954	L	6-22 9-28
1912	Ŵ	12-0	1955	Ŵ	28-0
1921	Ŵ	28-0	1956	L	7-37
1922	w	16-0	1957	L	0-15
1923	W	41-0	1958	L	6-27
1960	W	55-0	1959	L	0-16
			1960	L	6-21
Marylan		(2-3-2)	1961	L	6-20
1931 1954.	T L	6-6 0-20	1962 1963	L	0-14 7-31
1954.	Ŵ	14-0	1964	Ŵ	27-21
1975	т	10-10	1965	w	16-7
1976	L	14-24	1966	L	0-17
1978	L	3-20	1967	L	13-26
1979	W	14-7	1968	L	14-30
			1969	W	10-9
Maryville	e W	(19-0-1)	1970	L	17-20
1907 1908	W	5-2 18-0	1971 1978	L W	20-34 24-17
1910	Ŵ	12-5	1979	Ŵ	14-3
1911	w	13-0	1986	L	13-33
1912	W	34-0	1987	W	35-6
1914	W	80-0	1990	L	29-35
1917	W	19-0	1991	L	14-35
1920	W	31-0	1992	L	14-24
1923	W	28-0	1993	w	21-0
1925 1926	W	13-6 25-0	2000 2001	L	17-35 31-42
1927	т	6-6	2001	L	7-13
1929	Ŵ	40-0	2006	Ŵ	31-14
1930	w	57-0	2010	L	35-42
1931	W	19-0			
1933	W	46-2		sippi State	(21-22-0)
1934	W	26-0	See Page	e 200-201	
1935	W	60-0	M:		(2,2,0)
1936	W	54-3	Missou		(3-3-0)
1938	W	46-7	See Page	e 200-201	
Memphi	5	(4-0-0)	Moone	y School	(0-1-0)
1953	w	20-7	1902	L	0-23
1954	W	33-7			
1955	W	41-7		Harvey	(2-0-0)
1957	W	53-7	1907	W	29-0
Minur		(=	1911	W	12-0
Miami (F 1948	V	(5-3-0) 25-5	Murrer	State	(1-0-0)
1948 1949	w	25-5 21-6	Murray 2003	W	(1-0-0) 37-6
1949	W	32-0	2003	**	57-0
1952	Ŵ	29-0	Nashvi	lle V.	(0-1-0)
1959	W	22-3	1902	L	0-11
1961	L	7-14			
1962	L	17-25			

I

Newcastle A.C.	(1-0-0) 36-0
New Mexico State See Page 200-201	(0-0-0)
Norfolk State	(1-0-0) 38-3
North Carolina 1910 W 1934 L 1966 W 1970 L 1977 L 1976 W 1977 W 1989 W 1990 L	(5-5-0) 11-0 0-6 10-0 10-20 20-31 10-16 21-0 10-7 13-6 13-16
North Carolina Stat 1909 L 1970 W	te (1-1-0) 6-15 27-2
North Dakota 1950 W	(1-0-0) 83-0
North Texas State 1950 W 1981 W 1984 W Northwestern 1928	(3-0-0) 25-0 28-6 31-7 (0-1-0) 0-7
Oglethorpe 1938 W 1939 W	(2-0-0) 66-0 58-0
Ohio Northern 1913 W	(1-0-0) 21-0
Ohio State 1895 L 1919 L 1935 L	(0-3-0) 6-8 0-49 6-19
Ohio University 1910 W 1971 L 1987 W 2003 W 2004 L 2014 W	(4-2-0) 12-0 6-35 28-0 35-14 16-28 20-3
Oklahoma 1951 W 1980 L 1982 L	(1-2-0) 13-7 7-29 8-29
Oregon State 1968 W 1976 W	(2-0-0) 35-34 38-13
Paris A.C. 1904 W	(1-0-0) 28-0
Penn State 1975 L 1976 W 1977 W 1978 L 1998 L	(2-3-0) 3-10 22-6 24-20 0-30 14-26
Pittsburgh 2010 L	(0-1-0) 10-27
Purdue 1895 L 1914 L 1915 W	(1-2-0) 0-32 6-40 7-0
Q.& C. R.R. (Lex) 1902 W	(1-0-0) 22-0
Rice 1953 W 1955 W	(2-0-0) 19-13 20-16
Rose Poly 1908 W 1909 W	(2-0-0) 12-0 43-0

Rutgers	(2-2-1)	1893	W	28-0		ngton & Le	
1984 W	27-14	1893	W	38-28	1899	Т	0-0
1986 T	16-16	1894	W	44-0	1899	w	6-0
1987 L 1989 W	18-19	1895 1896	W	26-0 36-6	1923	Т	6-6
1989 W 1990 L	33-26 8-24	1890	W	8-6	1924 1925	L	7-10 0-25
1990 L	0-24	1898	Ŵ	18-0	1925	L	13-14
St. Louis	(0-2-0)	1899	w	23-6	1927	L	0-25
1905 L	0-82	1900	W	12-0	1928	Ŵ	6-0
1910 L	0-9	1901	L	0-27	1929	w	20-6
		1902	L	5-6	1930	W	33-14
St. Mary's	(1-0-0)	1903	L	0-17	1931	W	45-0
1909 W	29-0	1904	W	21-4	1932	W	53-7
		1907	W	5-0	1933	L	0-7
Samford	(1-0-0)	1909	W	77-0	1934	L	0-7
2012 W	34-3	1911	L	5-12	1936	W	39-7
					1937	W	41-6
Santa Clara	(0-1-0)	Tulane		(9-6-0)	1938	L	0-8
1950 L	13-21	1910	W	10-3	1940	W	47-12
_	<i>a</i>	1932	L	3-6			
Sewanee	(7-3-3)	1933	L	0-34		/irgina	(11-8-1)
1908 L	0-12	1934	L	7-20	1905	L	0-45
1915 T	7-7	1935	L W	13-20	1939	w	13-6
1916 T	0-0	1951 1952	W	37-0 27-6	1940	L W	7-9
1917 L 1919 W	0-7 6-0	1932	L	7-18	1941 1942	L	18-6 0-7
1919 W 1920 T	6-6	1973	Ŵ	34-7	1942	Ŵ	40-9
1920 I 1921 L	0-6	1974	Ŵ	30-7	1944	W	40-9
1921 L 1922 W	7-0	1975	Ŵ	23-10	1945	W	13-0
1922 W 1924 W	7-0	1975	L	22-24	1946	W	15-0
1924 W	14-0	1983	Ŵ	26-14	1947	L	21-26
1920 W	37-0	1984	Ŵ	30-26	1965	Ŵ	21-20
1932 W	18-0	1985	w	16-11	1966	т	14-14
1933 W	7-0				1967	.w	22-7
		Utah S	itate	(2-1-0)	1968	W	35-16
SPU (Southweste	rn)	1970	L	6-35	1969	L	6-7
	(3-0-0)	1980	W	17-10	1974	L	.3-16
1920 W	62-0	1987	W	41-0	1976	W	14-10
1934 W	33-0				1977	W	28-13
1941 W	33-19	Vande		(42-42-4)	1979	L	6-10
		See Pag	e 200-201		1983	L	20-16
South Carolina	(9-17-1)			<i>(</i>)			
See Page 200-201		Villana		(7-1-1)		Wesleyan	(0-1-0)
	<i>a</i> -	1947	W	24-14	1924	L	7-24
South Florida	(1-0-0)	1948	Т	13-13			<i>(</i> , , , ,)
2000 W	27-9	1950	W	34-7		rn Kentuci	
Southern Illinois	(1-0-0)	1951 1952	w	35-13	2008	W	41-3 63-28
			L	6-25	2010	W	
1988 W	24-10	1953	W	19-0	2011	W	14-3
1988 W	24-10	1953 1954	W W	19-0 28-3	2011 2012	W L	14-3 31-32 (OT)
	24-10	1953 1954 1955	W W W	19-0 28-3 28-0	2011	W	14-3
1988 W Sou. Methodist (S	24-10 (0-1-0)	1953 1954	W W	19-0 28-3	2011 2012 2013	W L L	14-3 31-32 (OT) 26-35
1988 W	24-10	1953 1954 1955 1972	W W W W	19-0 28-3 28-0 25-7	2011 2012 2013 <u>Wilmir</u>	W L L	14-3 31-32 (OT) 26-35 (2-0-0)
1988 W Sou. Methodist (S	24-10 (0-1-0) 7-20	1953 1954 1955	W W W W	19-0 28-3 28-0	2011 2012 2013	W L L	14-3 31-32 (OT) 26-35
1988 W Sou. Methodist (S 1949 L	24-10 (0-1-0) 7-20	1953 1954 1955 1972 Virgini 1930	w W W W	19-0 28-3 28-0 25-7 (1-0-0) 47-0	2011 2012 2013 Wilmir 1913	W L L Mgton	14-3 31-32 (OT) 26-35 (2-0-0) 33-0
1988 W Sou. Methodist (S 1949 L	24-10 5MU) (0-1-0) 7-20	1953 1954 1955 1972 <u>Virgini</u> 1930 <u>Va. Mil</u>	W W W W	19-0 28-3 28-0 25-7 (1-0-0) 47-0 (12-4-0)	2011 2012 2013 Wilmir 1913 1914	W L L Mgton	14-3 31-32 (OT) 26-35 (2-0-0) 33-0
1988 W Sou. Methodist (S 1949 L Southern Mississ	24-10 (0-1-0) 7-20 (2-0-0)	1953 1954 1955 1972 <u>Virgini</u> 1930 <u>Va. Mil</u> 1892	W W W W Itary (VMI)	19-0 28-3 28-0 25-7 (1-0-0) 47-0) (12-4-0) 0-34	2011 2012 2013 Wilmir 1913 1914	W L L W W W	14-3 31-32 (OT) 26-35 (2-0-0) 33-0 87-0
1988 W Sou. Methodist (S 1949 L Southern Mississ See Page 200-201 Syracuse	24-10 (0-1-0) 7-20 (2-0-0) (0-1-0)	1953 1954 1955 1972 <u>Virgini</u> 1930 <u>Va. Mil</u> 1892 1912	W W W W Itary (VMI)	19-0 28-3 28-0 25-7 (1-0-0) 47-0 (12-4-0) 0-34 2-3	2011 2012 2013 Wilmir 1913 1914 Winche 1907	W L W W W Ester A.C. W	14-3 31-32 (OT) 26-35 (2-0-0) 33-0 87-0 (1-0-0) 6-0
1988 W Sou. Methodist (S 1949 L Southern Mississ See Page 200-201	24-10 (0-1-0) 7-20 (2-0-0)	1953 1954 1955 1972 <u>Virgini</u> 1930 <u>Va. Mil</u> 1892 1912 1921	W W W W Itary (VMI) L L W	19-0 28-3 28-0 25-7 (1-0-0) 47-0 (12-4-0) 0.34 2-3 14-7	2011 2012 2013 <u>Wilmir</u> 1913 1914 <u>Winch</u> 1907	W L L W W Ester A.C. W	14-3 31-32 (OT) 26-35 (2-0-0) 33-0 87-0 (1-0-0) (1-0-0) (1-0-0)
1988 W Sou. Methodist (S 1949 L Southern Mississ See Page 200-201 Syracuse 1999 L	24-10 (0-1-0) 7-20 (2-0-0) (0-1-0) 13-20	1953 1954 1955 1972 <u>Virgini</u> 1930 <u>Va. Mil</u> 1892 1912 1921 1924	W W W W W itary (VMI) L U U U	19-0 28-3 28-0 25-7 (1-0-0) 47-0 0-34 2-3 2-3 14-7 3-10	2011 2012 2013 Wilmir 1913 1914 Winche 1907	W L W W W Ester A.C. W	14-3 31-32 (OT) 26-35 (2-0-0) 33-0 87-0 (1-0-0) 6-0
1988 W Sou. Methodist (S 1949 L Southern Mississ See Page 200-201 Syracuse 1999 L Tennessee	24-10 (0-1-0) 7-20 (2-0-0) (0-1-0)	1953 1954 1955 1972 Virgini 1930 Va. Mil 1892 1912 1921 1924 1925	W W W W Itary (VMI) L U U W L W	19-0 28-3 28-0 25-7 (1-0-0) 47-0) (12-4-0) 0-34 2-3 14-7 3-10 7-0	2011 2012 2013 <u>Wilmir</u> 1913 1914 <u>Winch</u> 1907 <u>Wiscon</u> 1984	W L L W W Ester A.C. W nsin W	14-3 31-32 (OT) 26-35 (2-0-0) 33-0 87-0 (1-0-0) 6-0 (1-0-0) 20-19
1988 W Sou. Methodist (S 1949 L Southern Mississ See Page 200-201 Syracuse 1999 L	24-10 (0-1-0) 7-20 (2-0-0) (0-1-0) 13-20	1953 1954 1955 1972 <u>Virgini</u> 1930 <u>Va. Mil</u> 1892 1912 1921 1924 1925 1926	W W W W itary (VMI) L L W L U U U	19-0 28-3 28-0 25-7 (1-0-0) 47-0) (12-4-0) 0-34 2-3 14-7 3-10 7-0 9-10	2011 2012 2013 Wilmir 1913 1914 Winch 1907 Wiscon 1984 Xavier	W L L W W Ester A.C. W nsin W (Ohio)	14-3 31-32 (OT) 26-35 (2-0-0) 33-0 87-0 (1-0-0) (1-0-0) 20-19 (18-2-0)
1988 W Sou. Methodist (S 1949 L Southern Mississ See Page 200-201 Syracuse 1999 L Tennessee See Page 200-201	24-10 (0-1-0) 7-20 (2-0-0) (0-1-0) 13-20 (24-78-9)	1953 1954 1955 1972 Virgini 1930 Va. Mil 1892 1912 1921 1924 1924 1926 1927	W W W W itary (VMI) L W L W L W	19-0 28-3 28-0 25-7 (1-0-0) 47-0 0.34 2-3 14-7 3-10 7-0 9-10 25-0	2011 2012 2013 Wilmir 1913 1914 Winch 1907 Wiscon 1984 Xavier 1903	W L L W W W M Sester A.C. W M Setter A.C. W M Setter A.C. W W M Setter A.C. W W W W M Setter A.C. W W W W W W W W W W W W W W W W W W	14-3 31-32 (OT) 26-35 (2-0-0) 33-0 87-0 (1-0-0) (1-0-0) (1-0-0) 20-19 (18-2-0) 21-0
1988 W Sou. Methodist (S 1949 L Southern Mississ See Page 200-201 Syracuse 1999 L Tennessee See Page 200-201 Tennessee Martin	24-10 (0-1-0) 7-20 (2-0-0) (0-1-0) 13-20 (24-78-9) (1-0-0)	1953 1954 1955 1972 Virgini 1930 Va. Mill 1892 1912 1921 1924 1925 1926 1927 1928	W W W W itary (VMI) L W L W L W W L W W W W	19-0 28-3 28-0 25-7 (1-0-0) 47-0 0 (12-4-0) 0-34 2-3 14-7 3-10 7-0 9-10 25-0 18-6	2011 2012 2013 Wilmir 1913 1914 Winch 1907 Wiscoo 1984 Xavier 1903 1935	W L L W W W Ester A.C. W V (Ohio) W W W	14-3 31-32 (OT) 26-35 (2-0-0) 33-00 87-0 (1-0-0) 6-0 (1-0-0) 20-19 20-19 (18-2-0) 21-7 21-7
1988 W Sou. Methodist (S 1949 L Southern Mississ See Page 200-201 Syracuse 1999 L Tennessee See Page 200-201	24-10 (0-1-0) 7-20 (2-0-0) (0-1-0) 13-20 (24-78-9)	1953 1954 1955 1972 <u>Virgini</u> 1930 <u>Va. Mil</u> 1892 1912 1921 1924 1925 1926 1927 1928 1929	a itary (VMI) L W L W L W U W W W W W	19-0 28-3 28-0 25-7 (1-0-0) 47-0) (12-4-0) 0 (12-4-0) 0 -34 2-3 14-7 3-10 7-0 9-10 25-0 9-10 25-0 18-6 23-12	2011 2012 2013 Wilmir 1913 1914 Winch 1907 Wiscon 1984 Xavier 1903 1935 1936	W L L W W W W W (Ohio) W W U U W W W W W W W W W W W W W	14-3 31-32 (OT) 26-35 (2-0-0) 33-0 87-0 (1-0-0) (1-0-0) 20-19 (18-2-0) 21-0 21-0 21-7 21-0
1988 W Sou. Methodist (S 1949 L Southern Mississ See Page 200-201 Syracuse 1999 L Tennessee See Page 200-201 Tennessee Martin 2014 W	24-10 (0-1-0) 7-20 (2-0-0) (0-1-0) 13-20 (24-78-9) (24-78-9) (1-0-0) 59-14	1953 1954 1955 1972 Virgini 1930 Va. Mil 1892 1912 1921 1924 1925 1926 1927 1928 1929 1930	a w w w w itary (VMI) L w u u w w w w w w w w w w w w w w w w	19-0 28-3 28-0 25-7 (1-0-0) 47-0 0 (12-4-0) 0 -34 0 -34 2-3 14-7 3-10 7-0 9-10 25-0 18-6 23-12 26-0	2011 2012 2013 Wilmir 1913 1914 Winch 1907 Wiscol 1984 Xavier 1903 1935 1936 1937	W L L W W W M Sester A.C. W M (Ohio) W W W W W W W W W W W W W W W	14-3 31-32 (OT) 26-35 (2-0-0) 33-0 87-0 (1-0-0) (1-0-0) 20-19 (18-2-0) 21-0 21-0 21-7 21-0 6-0
1988 W Sou. Methodist (S 1949 L Southern Mississ See Page 200-201 Syracuse 1999 L Tennessee See Page 200-201 Tennessee See Page 200-201 Tennessee Martin 2014 W Tennessee Tech	24-10 (0-1-0) 7-20 (2-0-0) (0-1-0) 13-20 (24-78-9) (24-78-9) 59-14 (1-0-0)	1953 1954 1955 1972 Virgini 1930 Va. Mil 1892 1912 1921 1924 1925 1926 1927 1928 1927 1928 1929 1930	W W W W itary (VMI) L L U W L W W W W W W W W W W W W W W W	19-0 28-3 28-0 25-7 (1-0-0) 47-0) (12-4-0) 0-34 2-3 14-7 3-10 7-0 9-10 25-0 18-6 23-12 26-0 20-12	2011 2012 2013 Wilmir 1913 1914 Winch 1907 Wiscon 1984 Xavier 1903 1935 1936 1937	W L L W W W W W W (Ohio) W W W W W W U L	14-3 31-32 (OT) 26-35 (2-0-0) 33-00 87-0 (1-0-0) 20-19 (18-2-0) (18-2-0) 21-0 21-7 21-0 6-0 7-26
1988 W Sou. Methodist (S 1949 L Southern Mississ See Page 200-201 Syracuse 1999 L Tennessee See Page 200-201 Tennessee Martin 2014 W	24-10 (0-1-0) 7-20 (2-0-0) (0-1-0) 13-20 (24-78-9) (24-78-9) (1-0-0) 59-14	1953 1954 1955 1972 Virgini 1930 Va. Mil 1892 1912 1921 1924 1925 1926 1927 1928 1929 1930 1931 1932	W W W W W L L W L W W L W W W W W W W W	19-0 28-3 28-0 25-7 (1-0-0) 47-0 (12-4-0) 0 (12-4-0) 0 -34 2-3 14-7 3-10 3-10 2-3 14-7 3-10 0 -10 25-0 9-10 25-0 18-6 23-12 25-0 26-12 23-0	2011 2012 2013 Wilmir 1913 1914 Winch 1907 Wiscon 1984 Xavier 1903 1935 1936 1937 1937 1939	W L L W W Eester A.C. W (Ohio) W (Ohio) W W W W W U U U W W W W W W W	14-3 31-32 (OT) 26-35 (2-0-0) 33-0 87-0 (1-0-0) (1-0-0) 20-19 (18-2-0) 21-0 21-7 21-0 0 21-7 21-0 0 21-7 21-0 6-0 21-7 21-0 6-0 21-7 21-0 6-0 21-7 21-0 6-0 21-7 21-0 6-0 21-7 21-0 6-0 21-7 21-0 6-0 21-7 21-0 6-0 21-7 21-0 6-0 21-7 21-0 6-0 21-7 21-0 6-0 21-7 21-0 7-0 21-7 21-0 21-0 21-7 21-0 21-7 21-0 21-
1988 W Sou. Methodist (S 1949 L Southern Mississ See Page 200-201 Syracuse 1999 L Tennessee See Page 200-201 Tennessee Martin 2014 W Tennessee Tech 1951 W	24-10 (0-1-0) 7-20 (2-0-0) (0-1-0) 13-20 (24-78-9) (24-78-9) 59-14 (1-0-0)	1953 1954 1955 1972 Virgini 1930 Va. Mil 1892 1912 1921 1924 1925 1926 1927 1928 1927 1928 1929 1930	W W W W itary (VMI) L L U W L W W W W W W W W W W W W W W W	19-0 28-3 28-0 25-7 (1-0-0) 47-0) (12-4-0) 0-34 2-3 14-7 3-10 7-0 9-10 25-0 18-6 23-12 26-0 20-12	2011 2012 2013 Wilmir 1913 1914 Winch 1907 Wiscon 1984 Xavier 1903 1935 1936 1937 1938 1939 1939	W L L W W W W W W (Ohio) W W W W W W U L	14-3 31-32 (OT) 26-35 (2-0-0) 33-0 87-0 (1-0-0) (1-0-0) 20-19 (18-2-0) 21-0 21-
1988 W Sou. Methodist (S 1949 L Southern Mississ See Page 200-201 Syracuse 1999 L Tennessee See Page 200-201 Tennessee See Page 200-201 Tennessee Martin 2014 W Tennessee Tech	24-10 (0-1-0) 7-20 (2-0-0) (0-1-0) 13-20 (24-78-9) (24-78-9) 59-14 (1-0-0) 59-14 (1-0-0) 72-13	1953 1954 1955 1972 Virgini 1930 Va. Mii 1892 1912 1921 1924 1925 1926 1927 1928 1929 1930 1931 1932	a itary (VMI) L W U W U U W U W W W W W W W W W W W W	19-0 28-3 28-0 25-7 (1-0-0) 47-0) (12-4-0) 0 (12-4-0) 0 -34 0-34 0-34 0-34 0-34 0-34 0-34 0-34 0	2011 2012 2013 Wilmir 1913 1914 Winch 1907 Wiscon 1984 Xavier 1903 1935 1936 1937 1937 1939	W L L W W W W N Sinn (Ohio) W W W W W W W W W W W W W W W W W W W	14-3 31-32 (OT) 26-35 (2-0-0) 33-0 87-0 (1-0-0) (1-0-0) 20-19 (18-2-0) 21-0 21-7 21-0 0 21-7 21-0 0 21-7 21-0 6-0 21-7 21-0 6-0 21-7 21-0 6-0 21-7 21-0 6-0 21-7 21-0 6-0 21-7 21-0 6-0 21-7 21-0 6-0 21-7 21-0 6-0 21-7 21-0 6-0 21-7 21-0 6-0 21-7 21-0 6-0 21-7 21-0 7-0 21-7 21-0 21-0 21-7 21-0 21-7 21-0 21-
1988 W Sou. Methodist (S 1949 L Southern Mississ See Page 200-201 Syracuse 1999 L Tennessee See Page 200-201	24-10 (0-1-0) 7-20 (2-0-0) (2-0-0) 13-20 (24-78-9) (24-78-9) (24-78-9) (1-0-0) 59-14 (1-0-0) 72-13 (0-1-0)	1953 1954 1955 1972 Virgini 1930 Va. Mil 1892 1912 1921 1924 1925 1926 1927 1928 1929 1930 1931 1932 1933 1936	W W W W W I L L U W U U W W W W W W W W W W W W W W	19-0 28-3 28-0 25-7 (1-0-0) 47-0) (12-4-0) 0-34 2-3 14-7 3-10 7-0 9-10 25-0 18-6 23-12 26-0 20-12 26-0 20-12 23-0 21-6 38-0	2011 2012 2013 Wilmir 1913 1914 Winch 1907 1984 Xavier 1903 1935 1936 1937 1938 1939 1940	W L L W W Eester A.C. W W W (Ohio) W W W W W U U W W W W W W W W W W W W	14-3 31-32 (OT) 26-35 (2-0-0) 33-0 87-0 (1-0-0) (1-0-0) 20-19 (18-2-0) 21-7 21-0 6-0 7-26 21-0 13-0 0 21-6
1988 W Sou. Methodist (S 1949 L Southern Mississ See Page 200-201 Syracuse 1999 L Tennessee See Page 200-201	24-10 (0-1-0) 7-20 (2-0-0) (2-0-0) 13-20 (24-78-9) (24-78-9) (24-78-9) (1-0-0) 59-14 (1-0-0) 72-13 (0-1-0)	1953 1954 1955 1972 Virgini 1930 Va. Mil 1892 1912 1921 1921 1925 1926 1927 1928 1929 1930 1931 1932 1933 1933	W W W W W itary (VMI) L U W U U W W W W W W W W W W W W W W W	19-0 28-3 28-0 25-7 (1-0-0) 47-0 (12-4-0) 0-34 2-3 14-7 3-10 7-0 9-10 25-0 18-6 23-12 26-0 18-6 23-12 26-0 20-12 23-0 20-12 23-0 21-6	2011 2012 2013 Wilmir 1913 1914 Winch 1907 Wiscon 1984 Xavier 1903 1935 1936 1935 1936 1937 1938 1939 1940	W L L W W W W W (Ohio) W W W W W W W W W W W W W W W W W W W	14-3 31-32 (07) 26-35 (2-0-0) 33-00 87-0 (1-0-0) 20-19 (18-2-0) 21-7 21-0 6-0 21-7 21-0 6-0 7-26 21-0 0,7-26 21-0 21-
1988 W Sou. Methodist (S 1949 L Southern Mississ See Page 200-201 Syracuse 1999 L Tennessee See Page 200-201 Uptoptoptoptoptoptoptoptoptoptoptop	24-10 (0-1-0) 7-20 (2-0-0) (2-0-0) (2-0-0) 13-20 (24-78-9) (24-78-9) (24-78-9) (24-78-9) (24-78-9) (24-78-9) (2-0-0)	1953 1954 1955 1972 Virgini 1892 1912 1921 1924 1925 1926 1927 1928 1929 1930 1931 1932 1933 1933 1934 Virgini	W W W W W W I I L W U U W W W W W W W W W W W W W W W W	19-0 28-3 28-0 25-7 (1-0-0) 47-0) (12-4-0) 0-34 2-3 14-7 3-10 7-0 9-10 25-0 18-6 23-12 26-0 20-12 23-0 20-12 23-0 20-12 23-0 21-6 38-0 21-0 26-2 (11-6-2)	2011 2012 2013 Wilmir 1913 1914 Winch 1907 Wiscon 1984 Xavier 1903 1935 1936 1937 1938 1939 1940 1941 1941 1946	W L L W W W W W (Ohio) W W W W W W W W W W W W W W W W W W W	14-3 31-32 (07) 26-35 (2-0-0) 33-0 87-0 (1-0-0) (1-0-0) 20-19 (18-2-0) 21-0 21-
1988 W Sou. Methodist (S 1949 L Southern Mississ See Page 200-201 Syracuse 1999 L Tennessee See Page 200-201 Tennessee See Page 200-201 Tennessee Southern Mississ 1951 W Texas 1951 L Texas A&M	24-10 (0-1-0) 7-20 (2-0-0) (2-0-0) 13-20 (24-78-9) (24-78-9) (24-78-9) (1-0-0) 72-13 (0-1-0) 6-7 (1-1-0)	1953 1954 1955 1972 Virgini 1930 1920 1912 1921 1921 1924 1925 1926 1927 1928 1929 1930 1931 1932 1933 1936 1939 1944 Virgini	2 2 3 4 4 4 4 4 4 4 4 4 4 4 4 4	19-0 28-3 28-0 25-7 (1-0-0) 47-0) (12-4-0) 0 (12-4-0) 0 -34 -2-3 14-7 3-10 9-10 25-0 9-10 25-0 14-7 3-10 25-0 12-3 23-0 21-6 38-0 21-6 38-0 21-6 38-0 21-0 21-6 38-0 21-0 21-6 38-0 21-0 21-6 38-0 21-0 21-6 21-0 21	2011 2012 2013 Wilmir 1913 1914 Winch 1907 Wiscoi 1984 Xavier 1903 1935 1936 1937 1936 1937 1936 1937 1939 1940 1941 1942 1946 1947	W L L W W W W M (Ohio) W W W W W W W W W W W W W W W W W W W	14-3 31-32 (OT) 26-35 (2-0-0) 33-0 87-0 (1-0-0) (1-0-0) 20-19 (18-2-0) 21-0 21-7 21-0 20-7 21-
1988 W Sou. Methodist (S 1949 L Southern Mississ See Page 200-201 Syracuse 1999 L Tennessee See Page 200-201 Tennessee See Page 200-201 Tennessee See Page 200-201 Tennessee Martin 1951 W Texas 1951 1952 W 1952 1953	24-10 (0-1-0) (2-0)	1953 1954 1955 1972 Virgini 1930 Va. Mii 1892 1912 1921 1924 1925 1926 1927 1928 1929 1930 1931 1932 1933 1936 1939 1944 Virgini	W W W W Itary (VMI) L W W W	19-0 28-3 28-0 25-7 (1-0-0) 47-0) (12-4-0) 0 (12-4-0) 0 -34 0 -30 0 -20 0 -20 -12 -6 0 -21-6 0 -21-7 0 -21-6 0 -21-7 0 -21-6 0 -21-6	2011 2012 2013 Wilmir 1913 1914 Winch 1907 Wiscon 1984 Xavier 1903 1935 1936 1937 1938 1939 1940 1941 1942 1946 1947 1948 1949 1956	W L L W W W W M (Ohio) W W W W W W W W W W W W W W W W W W W	14-3 31-32 (OT) 26-35 (2-0-0) 33-0 87-0 (1-0-0) (1-0-0) 20-19 (18-2-0) 21-0 21-7 21-
1988 W Sou. Methodist (S 1949 L Southern Mississ See Page 200-201 Syracuse 1999 L Tennessee See Page 200-201 Uptoptoptoptoptoptoptoptoptoptoptop	24-10 (0-1-0) 7-20 (2-0-0) (2-0-0) 13-20 (24-78-9) (24-78-9) (24-78-9) (24-78-9) (24-78-9) (2-1-0) 72-13 (0-1-0) 72-13 (0-1-0) 72-13 (0-1-0) 72-13 (0-1-0) 72-10 (1-0-0) 72-13 (0-1-0) 72-13 (0-1-0) 72-13 (0-1-0) 72-13 (0-1-0) 72-13 (0-1-0) 72-13 (0-1-0) 72-13 (0-1-0) 72-13 (0-1-0) 72-13 (0-1-0) 72-13 (0-1-0) 72-13 (0-1-0) 72-13 (0-1-0) 72-73 (0-1-0) (0-	1953 1954 1955 1972 Virgini 1930 Va. Mil 1892 1912 1921 1924 1925 1926 1927 1928 1929 1930 1931 1932 1933 1933 1934 Virgini 1932	W W W W W tary (VMI) L U W U U W W W W W W W W W W W W W W W	19-0 28-3 28-0 25-7 (1-0-0) (12-4-0) 0 (12-4-0) 0 -34 2-3 14-7 -3-10 7-0 9-10 25-0 18-6 23-12 23-0 20-12 23-0 20-12 23-0 21-6 38-0 20-12 23-0 21-6 38-0 21-0 21-0 21-0 23-0 21-0 23-0 21-0 23-0 21-0 23-0 23-10 23-12 23-10 23-0 21-0 23-0 21-0 23-10 23-10 21-0 23-0 21-0 23-10 23-10 21-0 26-0 21-0 20-0 21-0 20-0 21-0 20-0 21-0 20-0 21-0 20-0 21-0 20-0 21-0 20-0 21-0 20-0 21-0 20-0 21-0 20-0 21-0 20-0	2011 2012 2013 Wilmir 1913 1914 Winch 1907 1984 Xavier 1903 1935 1936 1937 1938 1939 1940 1941 1942 1946 1947 1948 1949 1956 1957	W L L W W W W W (Ohio) W W W W W W W W W W W W W W W W W W W	14-3 31-32 (07) 26-35 (2-0-0) 33-00 87-0 (1-0-0) 20-19 (18-2-0) (18-2-0) (18-2-0) (18-2-0) 21-7 21-7 21-0 6-0 7-26 21-0 0.7-26 21-0 0.21-6 35-19 70-0 0.20-7 48-7 21-7 33-0 0.27-0 27-0
1988 W Sou. Methodist (S 1949 L Southern Mississ See Page 200-201 Syracuse 1999 L Tennessee See Page 200-201 Tennessee See Page 200-201 Tennessee Southern Mississ 1951 W Texas 1951 L Texas AGM 1952 W 1953 Texas Christian (1)	24-10 (0-1-0) 7-20 (2-0-0) (2-0-0) 13-20 (24-78-9) (24-78-9) (24-78-9) (24-78-9) (24-78-9) (2-1-0) 72-13 (0-1-0) 72-13 (0-1-0) 72-13 (0-1-0) 72-13 (0-1-0) 72-10 (1-0-0) (1-0-7) (1-0-0) (1953 1954 1955 1972 Virgini 1930 1912 1921 1921 1921 1925 1926 1927 1928 1929 1930 1931 1932 1933 1936 1939 1944 Virgini 1926 1931 1922 1931	W W W W W U L U W U U W W W W W W W W W	19-0 28-3 28-0 25-7 (1-0-0) 47-0 (12-4-0) (12-4-0) 3-10 2-3 14-7 3-10 9-10 2-5-0 9-10 25-0 18-6 23-12 23-0 21-6 23-12 23-0 21-6 23-12 23-0 21-6 23-12 23-0 21-6 23-12 23-0 21-0 26-2 13-13 20-6 0-7 37-14	2011 2012 2013 Wilmir 1913 1914 Winch 1907 Wiscon 1984 Xavier 1903 1935 1936 1937 1938 1939 1940 1941 1942 1946 1947 1948 1949 1956	W L L W W W Ester A.C. W W (Ohio) W W W W W W W W W W W W W W W W W W W	14-3 31-32 (07) 26-35 (2-0-0) 87-0 (1-0-0)
1988 W Sou. Methodist (S 1949 L Southern Mississ See Page 200-201 Syracuse 1999 L Tennessee See Page 200-201 Tennessee See Page 200-201 Tennessee See Page 200-201 Tennessee Martin 1951 W Texas 1951 1952 W 1952 1953	24-10 (0-1-0) 7-20 (2-0-0) (2-0-0) 13-20 (24-78-9) (24-78-9) (24-78-9) (24-78-9) (24-78-9) (2-1-0) 72-13 (0-1-0) 72-13 (0-1-0) 72-13 (0-1-0) 72-13 (0-1-0) 72-10 (1-0-0) 72-13 (0-1-0) 72-13 (0-1-0) 72-13 (0-1-0) 72-13 (0-1-0) 72-13 (0-1-0) 72-13 (0-1-0) 72-13 (0-1-0) 72-13 (0-1-0) 72-13 (0-1-0) 72-13 (0-1-0) 72-13 (0-1-0) 72-13 (0-1-0) 72-73 (0-1-0) (0-	1953 1954 1955 1972 Virgini 1930 Va. Mili 1892 1912 1921 1924 1925 1926 1927 1928 1929 1930 1931 1932 1933 1936 1939 1944 Virgini 1922 1933	W W W W Itary (VMI) L W <td< th=""><th>19-0 28-3 28-0 25-7 (1-0-0) 47-0) (12-4-0) 0 (12-4-0) 14-7 3-10 7-0 9-10 2-3 14-7 3-10 7-0 9-10 25-0 18-6 23-12 23-0 20-12 23-0 20-12 23-0 21-6 38-0 21-6 38-0 21-6 38-0 21-6 38-0 21-6 38-0 21-6 38-0 21-6 38-0 21-6 38-0 21-6 38-0 21-6 21-7 21-</th><th>2011 2012 2013 Wilmir 1913 1914 Winch 1907 Wisco 1984 Xavier 1903 1935 1936 1937 1938 1939 1940 1941 1941 1946 1947 1946 1947 1946 1947 1956</th><th>W L L W W W W M (Ohio) W W W W W W W W W W W W W W W W W W W</th><th>14-3 31-32 (07) 26-35 (2-0-0) 33-0 87-0 (1-0-0) (1-0-0) 20-19 (18-2-0) 21-0 21-0 21-0 21-0 21-0 21-0 21-0 21-0 21-0 21-0 21-0 21-0 21-7 21-0 35-19 70-0 20-7 48-7 70-0 20-7 48-7 33-0 20-7 48-7 33-0 20-7 48-7 33-0 20-7 48-7 33-0 20-7 48-7 33-0 20-7 21-7 33-0 20-7 21-0 20-7 21-0 21-7 21-0 20-7 21</th></td<>	19-0 28-3 28-0 25-7 (1-0-0) 47-0) (12-4-0) 0 (12-4-0) 14-7 3-10 7-0 9-10 2-3 14-7 3-10 7-0 9-10 25-0 18-6 23-12 23-0 20-12 23-0 20-12 23-0 21-6 38-0 21-6 38-0 21-6 38-0 21-6 38-0 21-6 38-0 21-6 38-0 21-6 38-0 21-6 38-0 21-6 38-0 21-6 21-7 21-	2011 2012 2013 Wilmir 1913 1914 Winch 1907 Wisco 1984 Xavier 1903 1935 1936 1937 1938 1939 1940 1941 1941 1946 1947 1946 1947 1946 1947 1956	W L L W W W W M (Ohio) W W W W W W W W W W W W W W W W W W W	14-3 31-32 (07) 26-35 (2-0-0) 33-0 87-0 (1-0-0) (1-0-0) 20-19 (18-2-0) 21-0 21-0 21-0 21-0 21-0 21-0 21-0 21-0 21-0 21-0 21-0 21-0 21-7 21-0 35-19 70-0 20-7 48-7 70-0 20-7 48-7 33-0 20-7 48-7 33-0 20-7 48-7 33-0 20-7 48-7 33-0 20-7 48-7 33-0 20-7 21-7 33-0 20-7 21-0 20-7 21-0 21-7 21-0 20-7 21
1988 W Sou. Methodist (S 1949 L Southern Mississ See Page 200-201 Syracuse 1999 L Tennessee See Page 200-201 Tennessee See Page 200-201 Tennessee See Page 200-201 Tennessee Multiplication 1951 W Texas ASM 1952 1953 Texas Christian (1 1952	24-10 (0-1-0) 7-20 (2-0-0) (2-0-0) 13-20 (24-78-9) (24-78-9) (24-78-9) (24-78-9) (2-1-0) 72-13 (0-1-0) 72-13 (0-1-0) 72-13 (0-1-0) 72-13 (0-1-0) 72-10 72-777 72-7777 72-7777777777	1953 1954 1955 1972 Virgini 1930 Va. Mil 1892 1912 1921 1924 1925 1926 1927 1928 1929 1930 1931 1932 1933 1936 1939 1944 Virgini 1926 1931 1932 1932 1941	W W W W W itary (VMI) L U W U U W W W W W W W W W W W W W W W	19-0 28-3 28-0 25-7 (1-0-0) 47-0 0 (12-4-0) 0 (12-4-0) 0 -34 2-3 14-7 3-10 7-0 9-10 25-0 18-6 23-12 23-0 23-0 23-0 23-0 23-0 21-6 38-0 21-6 37-14 21-6 3-7-14 21-7 3-13-13 20-6 0-7 37-14 21-21 33-14	2011 2012 2013 Wilmir 1913 1914 Winch 1907 1984 Xavier 1903 1935 1936 1937 1938 1939 1940 1941 1942 1944 1947 1948 1947 1948 1947 1956 1957 1958	W L L W W Ester A.C. W W (Ohio) W W W W W W W W W W W W W W W W W W W	14-3 31-32 (07) 26-35 (2-0-0) 33-00 87-0 (1-0-0) 20-19 (18-2-0) (18-2-0) (18-2-0) 21-7 21-0 6-0 7-26 21-0 0 7-26 21-0 0 7-26 21-0 0 7-26 35-19 70-0 0 20-7 48-7 21-7 33-0 20-7 48-7 21-7 35-19 70-0 0 20-7 48-7 21-7 21-7 21-7 21-0 21-6 21-0 21-6 21-0 21-7 21-0 21-7 21-7 21-0 21-7 21-0 21-7 21-0 21-7 21-0 21-7 21-0 21-7 21-0 21-7 21-0 21-7 21-0 21-7 21-0 21-7 21-0 21-7 21-0 21-7 21-0 21-7 21-0 21-7 21-0 21-7 21-0 21-7 21-0 21-0 21-7 21-0 21-7 21-0 21-7 21-0 21-7 21-0 21-7 21-0 21-7 21-0 21-7 21-7 21-0 21-7 21-7 21-0 21-7 21-7 21-7 21-0 21-7
1988 W Sou. Methodist (S 1949 L Southern Mississ See Page 200-201 Syracuse 1999 L Tennessee See Page 200-201 Tennessee Tennessee See Page 200-201 Tennessee See Page 200-201 <td< th=""><th>24-10 (0-1-0) 7-20 (2-0-0) (2-0-0) 13-20 (24-78-9) (24-78-9) (24-78-9) (24-78-9) (24-78-9) (2-1-0) 72-13 (0-1-0) 72-13 (0-1-0) 72-13 (0-1-0) 72-13 (0-1-0) 72-10 (1-0-0) 20-7 (1-0-0) 20-7 (1-0-0)</th><th>1953 1954 1955 1972 Virgini 1930 1912 1921 1921 1925 1926 1927 1928 1929 1930 1931 1932 1933 1933 1934 Virgini 1932 1933 1934 1932 1933 1935 1939 1944 Virgini 1926 1931 1926 1931 1922 1941 1926</th><th>W W W W W W L U W U U W W W W W W W W W</th><th>19-0 28-3 28-0 25-7 (1-0-0) (12-4-0) 0 (12-4-0) 0 -34 2-3 14-7 3-10 7-0 9-10 25-0 18-6 23-12 26-0 20-12 23-0 21-6 23-12 23-0 20-12 23-0 21-6 23-0 21-0 26-2 13-13 20-6 0 70 26-2 11-13-13 20-6 0-7 37-14 21-21 33-14 0-7</th><th>2011 2012 2013 Wilmir 1913 1914 Winch 1907 Wiscon 1984 Xavier 1903 1935 1936 1937 1938 1939 1940 1940 1941 1942 1946 1947 1948 1949 1957 1958 1957 1958</th><th>W L L W W W Ester A.C. W W W (Ohio) W W W W W W W W W W W W W W W W W W W</th><th>14-3 31-32 (07) 26-35 (2-0-0) 33-00 87-0 (1-0-0) 20-19 (18-2-0) (18-2-0) (18-2-0) (19-0) (</th></td<>	24-10 (0-1-0) 7-20 (2-0-0) (2-0-0) 13-20 (24-78-9) (24-78-9) (24-78-9) (24-78-9) (24-78-9) (2-1-0) 72-13 (0-1-0) 72-13 (0-1-0) 72-13 (0-1-0) 72-13 (0-1-0) 72-10 (1-0-0) 20-7 (1-0-0) 20-7 (1-0-0)	1953 1954 1955 1972 Virgini 1930 1912 1921 1921 1925 1926 1927 1928 1929 1930 1931 1932 1933 1933 1934 Virgini 1932 1933 1934 1932 1933 1935 1939 1944 Virgini 1926 1931 1926 1931 1922 1941 1926	W W W W W W L U W U U W W W W W W W W W	19-0 28-3 28-0 25-7 (1-0-0) (12-4-0) 0 (12-4-0) 0 -34 2-3 14-7 3-10 7-0 9-10 25-0 18-6 23-12 26-0 20-12 23-0 21-6 23-12 23-0 20-12 23-0 21-6 23-0 21-0 26-2 13-13 20-6 0 70 26-2 11-13-13 20-6 0-7 37-14 21-21 33-14 0-7	2011 2012 2013 Wilmir 1913 1914 Winch 1907 Wiscon 1984 Xavier 1903 1935 1936 1937 1938 1939 1940 1940 1941 1942 1946 1947 1948 1949 1957 1958 1957 1958	W L L W W W Ester A.C. W W W (Ohio) W W W W W W W W W W W W W W W W W W W	14-3 31-32 (07) 26-35 (2-0-0) 33-00 87-0 (1-0-0) 20-19 (18-2-0) (18-2-0) (18-2-0) (19-0) (
1988 W Sou. Methodist (S 1949 L Southern Mississ See Page 200-201 Syracuse 1999 L Tennessee See Page 200-201 Tennessee See Page 200-201 Tennessee See Page 200-201 Tennessee Multiplication 1951 W Texas ASM 1952 1953 Texas Christian (1 1952	24-10 (0-1-0) 7-20 (2-0-0) (2-0-0) 13-20 (24-78-9) (24-78-9) (24-78-9) (24-78-9) (2-1-0) 72-13 (0-1-0) 72-13 (0-1-0) 72-13 (0-1-0) 72-13 (0-1-0) 72-10 72-777 72-7777 72-7777777777	1953 1954 1955 1972 Virgini 1930 1912 1921 1921 1921 1925 1926 1927 1928 1929 1930 1931 1932 1933 1936 1939 1944 Virgini 1926 1931 1932 1931 1942 1941 1942	W W W W Itary (VMI) L W U L L L	19-0 28-3 28-0 25-7 (1-0-0) 47-0) (12-4-0) 0 (12-4-0) 0 -34 2-3 14-7 3-10 9-10 2-3 14-7 3-10 9-10 25-0 18-6 23-12 23-0 20-12 23-0 21-6 38-0 21-0 21-6 38-0 21-0 21-6 38-0 21-0 21-6 38-0 21-0 21-6 38-0 21-0 20-7 21-14 21-21 31-14 21-21 31-14 0-7 14-24	2011 2012 2013 Wilmir 1913 1914 Winch 1907 1984 Xavier 1903 1935 1936 1937 1938 1939 1940 1941 1942 1944 1947 1948 1947 1948 1947 1956 1957 1958	W L L W W Ester A.C. W W (Ohio) W W W W W W W W W W W W W W W W W W W	14-3 31-32 (07) 26-35 (2-0-0) 33-00 87-0 (1-0-0) 20-19 (18-2-0) (18-2-0) (18-2-0) 21-7 21-0 6-0 7-26 21-0 0 7-26 21-0 0 7-26 21-0 0 7-26 35-19 70-0 0 20-7 48-7 21-7 33-0 20-7 48-7 21-7 35-19 70-0 0 20-7 48-7 21-7 21-7 21-7 21-0 21-6 21-0 21-6 21-0 21-7 21-0 21-7 21-7 21-0 21-7 21-0 21-7 21-0 21-7 21-0 21-7 21-0 21-7 21-0 21-7 21-0 21-7 21-0 21-7 21-0 21-7 21-0 21-7 21-0 21-7 21-0 21-7 21-0 21-7 21-0 21-7 21-0 21-7 21-0 21-0 21-7 21-0 21-7 21-0 21-7 21-0 21-7 21-0 21-7 21-0 21-7 21-0 21-7 21-7 21-0 21-7 21-7 21-0 21-7 21-7 21-7 21-0 21-7
1988 W Sou. Methodist (S 1949 L Southern Mississ See Page 200-201 Syracuse 1999 L Tennessee See Page 200-201 Tennessee See Page 200-201 Tennessee See Page 200-201 Tennessee Martin 1951 W Texas 1951 L Texas ASFM 1952 1953 L Texas Christian (1) 1952 W Texas-El Paso 2002	24-10 (0-1-0) 7-20 (2-0-0) (2-0-0) 13-20 (24-78-9) (24-78-9) (24-78-9) (24-78-9) (1-0-0) 72-13 (0-1-0) 72-13 (0-1-0) 6-7 (1-0-0) 10-7 6-7 (1-0-0) 20-7 (1-0-0) 20-7 (1-0-0) 77-17	1953 1954 1955 1972 Virgini 1930 Va. Mil 1892 1912 1921 1924 1925 1926 1930 1931 1932 1933 1936 1939 1944 Virgini 1926 1931 1932 1932 1944	W W W W W W L U W U U W W W W W W W W W	19-0 28-3 28-0 25-7 (1-0-0) 47-0) (12-4-0) 0 (12-4-0) 0 -34 2-3 14-7 3-10 7-0 9-10 25-0 18-6 23-12 26-0 20-12 23-0 20-12 23-0 20-12 23-0 20-12 23-0 20-12 23-0 20-12 23-0 20-12 23-0 21-6 38-0 21-6 38-0 21-6 38-0 21-0 20-7 21-6 38-0 21-6 38-0 21-6 20-7 21-6 38-0 21-6 20-7 21-7 21-7 21-7 21-7 21-7 21-7 21-7 21	2011 2012 2013 Wilmir 1913 1914 Winch 1907 Wiscon 1984 Xavier 1903 1935 1936 1937 1938 1939 1940 1940 1941 1942 1946 1947 1948 1949 1957 1958 1957 1958	W L L W W W Ester A.C. W W W (Ohio) W W W W W W W W W W W W W W W W W W W	14-3 31-32 (07) 26-35 (2-0-0) 33-00 87-0 (1-0-0) 20-19 (18-2-0) (18-2-0) (18-2-0) (19-0) (
1988 W Sou. Methodist (S 1949 L Southern Mississ See Page 200-201 Syracuse 1999 L Tennessee See Page 200-201 Tennessee Tennessee See Page 200-201 Tennessee See Page 200-201 <td< th=""><th>24-10 (0-1-0) 7-20 (2-0-0) (2-0-0) 13-20 (24-78-9) (24-78-9) (24-78-9) (24-78-9) (24-78-9) (24-78-9) (24-78-9) (24-70) 72-13 (0-1-0) 72-73 (1-1-0) 72-73 (1-1-0) 72-73 (1-0-0) 72-73 (1-0-0) 72-73 (1-0-0) 72-73 (1-0-0) 72-73 (1-0-0) 72-73 (1-0-0) 72-73 (1-0-0) 72-73 (1-0-0) 72-73 (1-0-0) 72-73 (1-0-0) 72-73 (1-0-0) 72-73 (1-0-0) 72-73 (1-0-0) 77-177 (1-0-0) (1-0-0) (1-0-0) (1-0-0) (1-0-0) (1-0-0) (1-0-0) (1-0-0) (1-0-0) (1-0-0) (1-0-0) (</th><th>1953 1954 1955 1972 Virgini 1930 1912 1921 1921 1921 1925 1926 1927 1928 1929 1930 1931 1932 1933 1936 1939 1944 Virgini 1926 1931 1932 1931 1942 1941 1942</th><th>W W W W W I I I U U U U W W W W W W W W</th><th>19-0 28-3 28-0 25-7 (1-0-0) 47-0) (12-4-0) 0 (12-4-0) 0 -34 2-3 14-7 3-10 9-10 2-3 14-7 3-10 9-10 25-0 18-6 23-12 23-0 21-6 38-0 20-12 23-0 21-6 38-0 21-0 21-6 38-0 21-0 21-6 38-0 21-0 21-6 38-0 21-0 21-6 38-0 21-0 20-7 21-14 20-7 21-14 21-21 31-14 0-7 14-24</th><th>2011 2012 2013 Wilmir 1913 1914 Winch 1907 Wiscon 1984 Xavier 1903 1935 1936 1937 1938 1939 1940 1940 1941 1942 1946 1947 1948 1949 1957 1958 1957 1958</th><th>W L L W W W Ester A.C. W W W (Ohio) W W W W W W W W W W W W W W W W W W W</th><th>14-3 31-32 (07) 26-35 (2-0-0) 33-00 87-0 (1-0-0) 20-19 (18-2-0) (18-2-0) (18-2-0) (19-0) (</th></td<>	24-10 (0-1-0) 7-20 (2-0-0) (2-0-0) 13-20 (24-78-9) (24-78-9) (24-78-9) (24-78-9) (24-78-9) (24-78-9) (24-78-9) (24-70) 72-13 (0-1-0) 72-73 (1-1-0) 72-73 (1-1-0) 72-73 (1-0-0) 72-73 (1-0-0) 72-73 (1-0-0) 72-73 (1-0-0) 72-73 (1-0-0) 72-73 (1-0-0) 72-73 (1-0-0) 72-73 (1-0-0) 72-73 (1-0-0) 72-73 (1-0-0) 72-73 (1-0-0) 72-73 (1-0-0) 72-73 (1-0-0) 77-177 (1-0-0) (1-0-0) (1-0-0) (1-0-0) (1-0-0) (1-0-0) (1-0-0) (1-0-0) (1-0-0) (1-0-0) (1-0-0) (1953 1954 1955 1972 Virgini 1930 1912 1921 1921 1921 1925 1926 1927 1928 1929 1930 1931 1932 1933 1936 1939 1944 Virgini 1926 1931 1932 1931 1942 1941 1942	W W W W W I I I U U U U W W W W W W W W	19-0 28-3 28-0 25-7 (1-0-0) 47-0) (12-4-0) 0 (12-4-0) 0 -34 2-3 14-7 3-10 9-10 2-3 14-7 3-10 9-10 25-0 18-6 23-12 23-0 21-6 38-0 20-12 23-0 21-6 38-0 21-0 21-6 38-0 21-0 21-6 38-0 21-0 21-6 38-0 21-0 21-6 38-0 21-0 20-7 21-14 20-7 21-14 21-21 31-14 0-7 14-24	2011 2012 2013 Wilmir 1913 1914 Winch 1907 Wiscon 1984 Xavier 1903 1935 1936 1937 1938 1939 1940 1940 1941 1942 1946 1947 1948 1949 1957 1958 1957 1958	W L L W W W Ester A.C. W W W (Ohio) W W W W W W W W W W W W W W W W W W W	14-3 31-32 (07) 26-35 (2-0-0) 33-00 87-0 (1-0-0) 20-19 (18-2-0) (18-2-0) (18-2-0) (19-0) (
1988 W Sou. Methodist (S 1949 L Southern Mississ See Page 200-201 Syracuse 1999 L Tennessee See Page 200-201 Tennessee Tennessee See Page 200-201 Tennessee Tennessee Tennessee Tennessee Tennessee Tennessee Tennessee See Page 200-201 W Texas State	24-10 (0-1-0) 7-20 (2-0-0) (2-0-0) 13-20 (24-78-9) (24-78-9) (24-78-9) (24-78-9) (1-0-0) 72-13 (0-1-0) 72-13 (0-1-0) 6-7 (1-0-0) 10-7 6-7 (1-0-0) 20-7 (1-0-0) 20-7 (1-0-0) 77-17	1953 1954 1955 1972 Virgini 1892 1912 1921 1924 1925 1926 1927 1928 1929 1930 1931 1932 1933 1936 1939 1944 Virgini 1926 1937 1932 1944 Virgini 1932 1944 1926 1931 1932 1944	W W W W W I I I U U W U U W W W W W W W	19-0 28-3 28-0 25-7 (1-0-0) 47-0) (12-4-0) 0-34 2-3 14-7 3-10 7-0 9-10 25-0 18-6 23-12 26-0 20-12 23-0 20-0 20-0 20-0 20-0 20-0 20-0 20-	2011 2012 2013 Wilmir 1913 1914 Winch 1907 Wiscon 1984 Xavier 1903 1935 1936 1937 1938 1939 1940 1940 1941 1942 1946 1947 1948 1949 1957 1958 1957 1958	W L L W W W Ester A.C. W W W (Ohio) W W W W W W W W W W W W W W W W W W W	14-3 31-32 (07) 26-35 (2-0-0) 33-00 87-0 (1-0-0) 20-19 (18-2-0) (18-2-0) (18-2-0) (19-0) (
1988 W Sou. Methodist (S 1949 L Southern Mississ See Page 200-201 Syracuse 1999 L Tennessee See Page 200-201 Tennessee Tennessee See Page 200-201 Tennessee Tennessee Tennessee Tennessee Tennessee Tennessee Tennessee See Page 200-201 W Texas State	24-10 (0-1-0) 7-20 (2-0-0) (2-0-0) 13-20 (24-78-9) (24-78-9) (24-78-9) (24-78-9) (24-78-9) (24-78-9) (24-78-9) (24-70) 72-13 (0-1-0) 72-73 (1-1-0) 72-73 (1-1-0) 72-73 (1-0-0) 72-73 (1-0-0) 72-73 (1-0-0) 72-73 (1-0-0) 72-73 (1-0-0) 72-73 (1-0-0) 72-73 (1-0-0) 72-73 (1-0-0) 72-73 (1-0-0) 72-73 (1-0-0) 72-73 (1-0-0) 72-73 (1-0-0) 77-177 (1-0-0) 7-1777 (1-0-0) 7-177777777777777777777777777777777777	1953 1954 1954 1972 Virgini 1892 1912 1921 1921 1925 1926 1927 1928 1929 1930 1931 1932 1933 1936 1939 1944 Virgini 1926 1931 1926 1931 1926 1931 1944 Virgini 1942 1945	W W W W Itary (VMI) L W U W	19-0 28-3 28-0 25-7 (1-0-0) 47-0) (12-4-0) 0 (12-4-0) 0 -34 0 -2 0 -12 2 -30 0 -70 0 -70	2011 2012 2013 Wilmir 1913 1914 Winch 1907 Wiscon 1984 Xavier 1903 1935 1936 1937 1938 1939 1940 1940 1941 1942 1946 1947 1948 1949 1957 1958 1957 1958	W L L W W W Ester A.C. W W W (Ohio) W W W W W W W W W W W W W W W W W W W	14-3 31-32 (07) 26-35 (2-0-0) 33-00 87-0 (1-0-0) 20-19 (18-2-0) (18-2-0) (18-2-0) (19-0) (
1988 W Sou. Methodist (S 1949 L Southern Mississ See Page 200-201 Syracuse 1999 L Tennessee See Page 200-201 Tennessee See Page 200-201 Tennessee See Page 200-201 Tennessee Mark 1951 W Texas 1951 U Texas AGM 1952 W Texas Christian (1 1952 2002 W Texas State 2006	24-10 (0-1-0) 7-20 (2-0-0) (2-0-0) 13-20 (24-78-9) (24-78-9) (24-78-9) (24-78-9) (24-78-9) (2-0-0) 72-13 (0-1-0) 72-13 (0-1-0) 72-13 (0-1-0) 72-13 (0-1-0) 72-17 (1-0-0) 77-17 (1-0-0) 77-17 (1-0-0) 41-7	1953 1954 1955 1972 Virgini 1930 Va. Mil 1892 1912 1921 1924 1925 1926 1930 1931 1932 1933 1936 1939 1944 Virgini 1926 1931 1932 1931 1932 1944 Virgini 1926 1931 1932 1944	W W W W Itary (VMI) Itary (VMI) Itary (VMI) Itary (VMI) U W	19-0 28-3 28-0 25-7 (1-0-0) 47-0) (12-4-0) 0 (12-4-0) 0 -34 2-3 14-7 3-10 7-0 9-10 25-0 18-6 23-12 26-0 20-12 23-0 20-12 23-0 20-12 23-0 20-12 23-0 20-12 23-0 20-12 23-0 21-6 38-0 21-6 38-0 21-6 38-0 21-6 38-0 21-6 38-0 21-6 38-0 21-6 38-0 21-6 38-0 21-6 38-0 21-6 38-0 21-6 38-0 21-6 21-6 38-0 21-6 21-6 21-6 21-6 21-6 21-6 21-6 21-6	2011 2012 2013 Wilmir 1913 1914 Winch 1907 Wiscon 1984 Xavier 1903 1935 1936 1937 1938 1939 1940 1940 1941 1942 1946 1947 1948 1949 1957 1958 1957 1958	W L L W W W Ester A.C. W W W (Ohio) W W W W W W W W W W W W W W W W W W W	14-3 31-32 (07) 26-35 (2-0-0) 33-00 87-0 (1-0-0) 20-19 (18-2-0) (18-2-0) (18-2-0) (19-0) 21-7 21-0 0.7-26 21-0 0.7-26 21-0 0.7-26 21-0 0.7-26 21-0 0.7-26 21-0 0.7-26 21-0 0.7-26 21-0 0.7-26 21-0 0.7-26 21-0 0.7-26 21-0 0.7-26 21-0 0.7-26 21-0 0.7-26 21-7 21-0 0.7-26 21-7 21-0 0.7-26 21-7 21-0 0.7-26 21-7 21-0 0.7-26 21-7 21-0 0.7-26 21-7 21-0 0.7-26 21-7 21-0 0.7-26 21-7 21-0 0.7-26 21-7 21-0 0.7-26 21-7 21-0 0.7-26 21-7 21-0 0.7-26 21-7 21-0 0.7-26 21-7 21-0 0.7-26 21-7 21-0 0.7-26 21-7 21-0 0.7-26 21-7 21-0 0.7-26 21-7 21-0 0.7-26 21-0 0.7-26 21-7 21-0 0.7-26 21-7 21-0 0.7-26 21-7 21-0 0.7-26 21-7 21-0 0.7-26 21-7 21-0 0.7-26 21-7 21-0 0.7-26 21-7 21-0 0.7-26 21-7 21-0 0.7-26 21-7 21-0 20-7 2
1988 W Sou. Methodist (S 1949 L Southern Mississ See Page 200-201 Syracuse 1999 L Tennessee See Page 200-201 Tennessee See Page 200-201 Tennessee See Page 200-201 Tennessee See Page 200-201 Tennessee Muthod See 1951 W Texas 1951 L Texas ASM 1952 W Texas Christian (T 1952 2002 W Texas State 2006 W Transylvania	24-10 (0-1-0) 7-20 (2-0-0) (2-0-0) 13-20 (24-78-9) (24-78-9) (24-78-9) (24-78-9) (24-78-9) (24-78-9) (24-78-9) (1-0-0) 72-13 (0-1-0) 72-13 (0-1-0) 72-13 (0-1-0) 72-13 (1-0-0) 77-17 (1-0-0) 41-7 (14-6-1)	1953 1954 1955 1972 Virgini 1892 1912 1921 1924 1925 1926 1927 1928 1929 1930 1931 1932 1933 1936 1939 1944 Virgini 1926 1932 1944 Virgini 1926 1932 1944 1932 1944 1955	W W W W W I I I U U W U U W W W W W W W	19-0 28-3 28-0 25-7 (1-0-0) (12-4-0) (12-4-0) 0-34 2-3 14-7 0-34 2-3 14-7 0-34 2-3 14-7 0-34 2-3 14-7 2-3 0 2-0 23-0 21-6 38-0 21-0 26-0 21-0 23-0 21-0 26-0 21-1 33-14 0-7 14-24 7-6 33-27 31-26 33-14 7-6 33-27 31-26 33-77 31-26 33-77 31-26 33-77 31-26 33-77 31-26 33-77 31-26 33-77 31-26 33-77 31-26 33-77 31-26 33-77 31-26 33-77 31-26 33-77 31-26 33-77 31-26 38-7 27-8 38-7 27-8 38-7 27-8 38-7 27-8 38-7 27-8 38-7 27-8 38-7 27-8 31-78	2011 2012 2013 Wilmir 1913 1914 Winch 1907 Wiscon 1984 Xavier 1903 1935 1936 1937 1938 1939 1940 1940 1941 1942 1946 1947 1948 1949 1957 1958 1957 1958	W L L W W W Ester A.C. W W W (Ohio) W W W W W W W W W W W W W W W W W W W	14-3 31-32 (07) 26-35 (2-0-0) 33-00 87-0 (1-0-0) 20-19 (18-2-0) (18-2-0) (18-2-0) (19-0) 21-7 21-0 0.7-26 21-0 0.7-26 21-0 0.7-26 21-0 0.7-26 21-0 0.7-26 21-0 0.7-26 21-0 0.7-26 21-0 0.7-26 21-0 0.7-26 21-0 0.7-26 21-0 0.7-26 21-0 0.7-26 21-0 0.7-26 21-7 21-0 0.7-26 21-7 21-0 0.7-26 21-7 21-0 0.7-26 21-7 21-0 0.7-26 21-7 21-0 0.7-26 21-7 21-0 0.7-26 21-7 21-0 0.7-26 21-7 21-0 0.7-26 21-7 21-0 0.7-26 21-7 21-0 0.7-26 21-7 21-0 0.7-26 21-7 21-0 0.7-26 21-7 21-0 0.7-26 21-7 21-0 0.7-26 21-7 21-0 0.7-26 21-7 21-0 0.7-26 21-7 21-0 0.7-26 21-0 0.7-26 21-7 21-0 0.7-26 21-7 21-0 0.7-26 21-7 21-0 0.7-26 21-7 21-0 0.7-26 21-7 21-0 0.7-26 21-7 21-0 0.7-26 21-7 21-0 0.7-26 21-7 21-0 0.7-26 21-7 21-0 20-7 2
1988 W Sou. Methodist (S 1949 L Southern Mississ See Page 200-201 Syracuse 1999 L Tennessee See Page 200-201 Tennessee Tennessee Texas 1951 L Texas A5M 1952 W Texas Christian (1 1952 W Texas State 2006 W Transylvania 1881	24-10 (0-1-0) 7-20 (2-0-0) (2-0-0) 13-20 (24-78-9) (24-78-9) (24-78-9) (24-78-9) (24-78-9) (24-78-9) (24-78-9) (24-78-9) (24-70) 72-13 (0-1-0) 72-13 (0-1-0) 72-17 (1-0-0) 77-17 (14-6-1) 7.2-1	1953 1954 1955 1972 Virgini 1892 1912 1921 1924 1925 1926 1927 1928 1929 1930 1931 1932 1933 1936 1939 1944 Virgini 1926 1932 1944 Virgini 1926 1932 1944 1925 1932 1944 1932 1944 1955 1974 1955 1977 1977 1977	W W W W W I I I U U U U U U U U U U U U	19-0 28-3 28-0 25-7 (1-0-0) (12-4-0) (12-4-0) 0-34 2-3 14-7 0-34 2-3 14-7 0-34 2-3 14-7 0-34 2-3 14-7 2-3 2-0 2-0 2-0 2-0 2-0 2-0 2-10 2-0 2-0 2-0 2-0 2-0 2-0 2-0 2-	2011 2012 2013 Wilmir 1913 1914 Winch 1907 Wiscon 1984 Xavier 1903 1935 1936 1937 1938 1939 1940 1940 1941 1942 1946 1947 1948 1949 1957 1958 1957 1958	W L L W W W Ester A.C. W W W (Ohio) W W W W W W W W W W W W W W W W W W W	14-3 31-32 (07) 26-35 (2-0-0) 33-00 87-0 (1-0-0) 20-19 (18-2-0) (18-2-0) (18-2-0) (19-0) 21-7 21-0 0.7-26 21-0 0.7-26 21-0 0.7-26 21-0 0.7-26 21-0 0.7-26 21-0 0.7-26 21-0 0.7-26 21-0 0.7-26 21-0 0.7-26 21-0 0.7-26 21-0 0.7-26 21-0 0.7-26 21-0 0.7-26 21-7 21-0 0.7-26 21-7 21-0 0.7-26 21-7 21-0 0.7-26 21-7 21-0 0.7-26 21-7 21-0 0.7-26 21-7 21-0 0.7-26 21-7 21-0 0.7-26 21-7 21-0 0.7-26 21-7 21-0 0.7-26 21-7 21-0 0.7-26 21-7 21-0 0.7-26 21-7 21-0 0.7-26 21-7 21-0 0.7-26 21-7 21-0 0.7-26 21-7 21-0 0.7-26 21-7 21-0 0.7-26 21-7 21-0 0.7-26 21-0 0.7-26 21-7 21-0 0.7-26 21-7 21-0 0.7-26 21-7 21-0 0.7-26 21-7 21-0 0.7-26 21-7 21-0 0.7-26 21-7 21-0 0.7-26 21-7 21-0 0.7-26 21-7 21-0 0.7-26 21-7 21-0 20-7 2
1988 W Sou. Methodist (S 1949 L Southern Mississ See Page 200-201 Syracuse 1999 L Tennessee See Page 200-201 Tennessee March 1951 W Texas 1952 W 1952 Zo02 W Texas-El Paso 2002 W Texas State 2006 W Tass1 N	24-10 (0-1-0) 7-20 (2-0-0) (2-0-0) 13-20 (24-78-9) (24-78-9) (24-78-9) (1-0-0) 72-13 (0-1-0) 72-13 (0-1-0) 72-13 (0-1-0) 72-17 (1-0-0) 77-17 (1-0-0) 41-7 (1-0-0) 7.2-1 1-2	1953 1954 1955 1972 Virgini 1930 1912 1921 1921 1921 1925 1926 1927 1928 1929 1930 1931 1932 1933 1936 1939 1944 Virgini 1926 1939 1944 Virgini 1926 1931 1932 1944 Virgini 1926 1937 1938 1944 1926 1931 1942 1945 1941 1942 1966 1967 1966 1967 1966 1967 1967 1975 1977	W W W W W I I I U W U U W W W W W W W W	19-0 28-3 28-0 25-7 (1-0-0) 47-0) (12-4-0) 0-34 2-3 14-7 3-10 25-0 18-6 23-12 23-0 21-6 23-12 23-0 21-6 23-12 23-0 21-6 23-12 23-0 21-6 23-12 23-0 21-6 38-0 21-0 26-2 13-13 20-6 0-7 37-14 21-21 13-13 20-6 0-7 37-14 21-21 33-14 0-7 14-24 33-14 21-21 33-14 21-27 33-26 33-27 31-26 33-10 26-22 27 31-26 32-27 27 31-26 32-27 27 31-26 32-27 27 31-26 32-27 27 31-26 32-27 27 31-26 32-27 27 31-26 32-27 27 31-26 32-27 27 31-26 32-27 27 31-26 32-27 27 31-26 32-27 27 31-26 32-27 27 31-26 32-27 27 31-26 32-27 27 31-26 32-27 27 31-26 32-27 31-26 32-27 31-26 32-27 31-26 32-27 31-26 32-27 31-26 32-27 32-27 31-26 32-27 31-27 31-26 32-27 31-26 32-27 31-26 32-27 31-26 32-27 31-26 32-27 31-26 32-27 31-26 32-27 31-26 32-27 31-26 32-27 31-26 32-27 32-27 31-26 32-27 32-29 32-29 32-29 32-29 32-29	2011 2012 2013 Wilmir 1913 1914 Winch 1907 Wiscon 1984 Xavier 1903 1935 1936 1937 1938 1939 1940 1940 1941 1942 1946 1947 1948 1949 1957 1958 1957 1958	W L L W W W Ester A.C. W W W (Ohio) W W W W W W W W W W W W W W W W W W W	14-3 31-32 (07) 26-35 (2-0-0) 33-00 87-0 (1-0-0) 20-19 (18-2-0) (18-2-0) (18-2-0) (19-0) 21-7 21-0 0.7-26 21-0 0.7-26 21-0 0.7-26 21-0 0.7-26 21-0 0.7-26 21-0 0.7-26 21-0 0.7-26 21-0 0.7-26 21-0 0.7-26 21-0 0.7-26 21-0 0.7-26 21-0 0.7-26 21-0 0.7-26 21-7 21-0 0.7-26 21-7 21-0 0.7-26 21-7 21-0 0.7-26 21-7 21-0 0.7-26 21-7 21-0 0.7-26 21-7 21-0 0.7-26 21-7 21-0 0.7-26 21-7 21-0 0.7-26 21-7 21-0 0.7-26 21-7 21-0 0.7-26 21-7 21-0 0.7-26 21-7 21-0 0.7-26 21-7 21-0 0.7-26 21-7 21-0 0.7-26 21-7 21-0 0.7-26 21-7 21-0 0.7-26 21-7 21-0 0.7-26 21-0 0.7-26 21-7 21-0 0.7-26 21-7 21-0 0.7-26 21-7 21-0 0.7-26 21-7 21-0 0.7-26 21-7 21-0 0.7-26 21-7 21-0 0.7-26 21-7 21-0 0.7-26 21-7 21-0 0.7-26 21-7 21-0 20-7 2
1988 W Sou. Methodist (S 1949 L Southern Mississ See Page 200-201 Syracuse 1999 L Tennessee See Page 200-201 Tennessee Tennessee Texas 1951 W Texas 1952 W Texas Christian (1 1952 Y Texas State 2002 W Texas State 2006 W Transylvania 1881 1881 1881 1881 1881 1882 1882 <t< td=""><td>24-10 (0-1-0) 7-20 (2-0-0) (2-0-0) (2-0-0) 13-20 (24-78-9) (24-78-9) (24-78-9) (24-78-9) (24-78-9) (2-1-0) 72-13 (0-1-0) 72-13 (0-1-0) 77-17 (1-0-0) (1-0-0)</td><td>1953 1954 1955 1972 Virgini 1892 1912 1921 1921 1924 1925 1926 1927 1928 1929 1930 1931 1932 1933 1936 1939 1944 Virgini 1926 1931 1932 1933 1944 Virgini 1926 1931 1942 1941 1942 1966 1967 1969 1977 1978 1977 1978</td><td>W W W W W I I I U W U U W W W W W W W W</td><td>19-0 28-3 28-0 25-7 (1-0-0) 47-0 (12-4-0) (12-4-0) (12-4-0) (12-4-0) 9-10 2-3 14-7 3-10 9-10 2-3 14-7 3-10 0-34 2-3 14-7 3-10 2-3 14-7 2-3 14-7 2-3 2-3 2-3 2-3 2-3 2-3 2-3 2-3</td><td>2011 2012 2013 Wilmir 1913 1914 Winch 1907 Wiscon 1984 Xavier 1903 1935 1936 1937 1938 1939 1940 1940 1941 1942 1946 1947 1948 1949 1957 1958 1957 1958</td><td>W L L W W W Ester A.C. W W W (Ohio) W W W W W W W W W W W W W W W W W W W</td><td>14-3 31-32 (07) 26-35 (2-0-0) 33-00 87-0 (1-0-0) 20-19 (18-2-0) (18-2-0) (18-2-0) (19-0) 21-7 21-0 0.7-26 21-0 0.7-26 21-0 0.7-26 21-0 0.7-26 21-0 0.7-26 21-0 0.7-26 21-0 0.7-26 21-0 0.7-26 21-0 0.7-26 21-0 0.7-26 21-0 0.7-26 21-0 0.7-26 21-0 0.7-26 21-7 21-0 0.7-26 21-7 21-0 0.7-26 21-7 21-0 0.7-26 21-7 21-0 0.7-26 21-7 21-0 0.7-26 21-7 21-0 0.7-26 21-7 21-0 0.7-26 21-7 21-0 0.7-26 21-7 21-0 0.7-26 21-7 21-0 0.7-26 21-7 21-0 0.7-26 21-7 21-0 0.7-26 21-7 21-0 0.7-26 21-7 21-0 0.7-26 21-7 21-0 0.7-26 21-7 21-0 0.7-26 21-7 21-0 0.7-26 21-0 0.7-26 21-7 21-0 0.7-26 21-7 21-0 0.7-26 21-7 21-0 0.7-26 21-7 21-0 0.7-26 21-7 21-0 0.7-26 21-7 21-0 0.7-26 21-7 21-0 0.7-26 21-7 21-0 0.7-26 21-7 21-0 20-7 2</td></t<>	24-10 (0-1-0) 7-20 (2-0-0) (2-0-0) (2-0-0) 13-20 (24-78-9) (24-78-9) (24-78-9) (24-78-9) (24-78-9) (2-1-0) 72-13 (0-1-0) 72-13 (0-1-0) 77-17 (1-0-0) (1-0-0)	1953 1954 1955 1972 Virgini 1892 1912 1921 1921 1924 1925 1926 1927 1928 1929 1930 1931 1932 1933 1936 1939 1944 Virgini 1926 1931 1932 1933 1944 Virgini 1926 1931 1942 1941 1942 1966 1967 1969 1977 1978 1977 1978	W W W W W I I I U W U U W W W W W W W W	19-0 28-3 28-0 25-7 (1-0-0) 47-0 (12-4-0) (12-4-0) (12-4-0) (12-4-0) 9-10 2-3 14-7 3-10 9-10 2-3 14-7 3-10 0-34 2-3 14-7 3-10 2-3 14-7 2-3 14-7 2-3 2-3 2-3 2-3 2-3 2-3 2-3 2-3	2011 2012 2013 Wilmir 1913 1914 Winch 1907 Wiscon 1984 Xavier 1903 1935 1936 1937 1938 1939 1940 1940 1941 1942 1946 1947 1948 1949 1957 1958 1957 1958	W L L W W W Ester A.C. W W W (Ohio) W W W W W W W W W W W W W W W W W W W	14-3 31-32 (07) 26-35 (2-0-0) 33-00 87-0 (1-0-0) 20-19 (18-2-0) (18-2-0) (18-2-0) (19-0) 21-7 21-0 0.7-26 21-0 0.7-26 21-0 0.7-26 21-0 0.7-26 21-0 0.7-26 21-0 0.7-26 21-0 0.7-26 21-0 0.7-26 21-0 0.7-26 21-0 0.7-26 21-0 0.7-26 21-0 0.7-26 21-0 0.7-26 21-7 21-0 0.7-26 21-7 21-0 0.7-26 21-7 21-0 0.7-26 21-7 21-0 0.7-26 21-7 21-0 0.7-26 21-7 21-0 0.7-26 21-7 21-0 0.7-26 21-7 21-0 0.7-26 21-7 21-0 0.7-26 21-7 21-0 0.7-26 21-7 21-0 0.7-26 21-7 21-0 0.7-26 21-7 21-0 0.7-26 21-7 21-0 0.7-26 21-7 21-0 0.7-26 21-7 21-0 0.7-26 21-7 21-0 0.7-26 21-0 0.7-26 21-7 21-0 0.7-26 21-7 21-0 0.7-26 21-7 21-0 0.7-26 21-7 21-0 0.7-26 21-7 21-0 0.7-26 21-7 21-0 0.7-26 21-7 21-0 0.7-26 21-7 21-0 0.7-26 21-7 21-0 20-7 2
1988 W Sou. Methodist (S 1949 L Southern Mississ See Page 200-201 Syracuse 1999 L Tennessee See Page 200-201 Tennessee Marcus 1951 V Texas ASM 1952 W Texas Christian (T 1952 W Texas State 2006 W Transylvania 1881 L 1881 L 1881 L 1881 L 1891 L	24-10 (0-1-0) (2-0-0) (2-0-0) (2-0-0) (2-0-0) (2-0-0) (2-78-9) (2-78-9) (2-78-9) (2-78-9) (2-78-9) (1-0-0) 72-13 (0-1-0) 72-13 (1-0-0) 77-17 (1-0-0) 77-21 77-27 (1-0-0) (1-0-0) (1-0-0) (1-0-0) (1-0-0) (1-0-0) (1	1953 1954 1955 1972 Virgini 1930 1912 1921 1921 1921 1925 1926 1927 1928 1929 1930 1931 1932 1933 1936 1939 1944 Virgini 1926 1939 1944 Virgini 1926 1931 1932 1944 Virgini 1926 1937 1938 1944 1926 1931 1942 1945 1941 1942 1966 1967 1966 1967 1966 1967 1967 1975 1977	W W W W W I I I U W U U W W W W W W W W	19-0 28-3 28-0 25-7 (1-0-0) 47-0) (12-4-0) 0-34 2-3 14-7 3-10 25-0 18-6 23-12 23-0 21-6 23-12 23-0 21-6 23-12 23-0 21-6 23-12 23-0 21-6 23-12 23-0 21-6 38-0 21-0 26-2 13-13 20-6 0-7 37-14 21-21 13-13 20-6 0-7 37-14 21-21 33-14 0-7 14-24 33-14 21-21 33-14 21-27 33-26 33-27 31-26 33-10 26-22 27 31-26 32-27 27 31-26 32-27 27 31-26 32-27 27 31-26 32-27 27 31-26 32-27 27 31-26 32-27 27 31-26 32-27 27 31-26 32-27 27 31-26 32-27 27 31-26 32-27 27 31-26 32-27 27 31-26 32-27 27 31-26 32-27 27 31-26 32-27 27 31-26 32-27 27 31-26 32-27 31-26 32-27 31-26 32-27 31-26 32-27 31-26 32-27 31-26 32-27 32-27 31-26 32-27 31-27 31-26 32-27 31-26 32-27 31-26 32-27 31-26 32-27 31-26 32-27 31-26 32-27 31-26 32-27 31-26 32-27 31-26 32-27 31-26 32-27 32-27 31-26 32-27 32-29 32-29 32-29 32-29 32-29	2011 2012 2013 Wilmir 1913 1914 Winch 1907 Wiscon 1984 Xavier 1903 1935 1936 1937 1938 1939 1940 1940 1941 1942 1946 1947 1948 1949 1957 1958 1957 1958	W L L W W W Ester A.C. W W W (Ohio) W W W W W W W W W W W W W W W W W W W	14-3 31-32 (07) 26-35 (2-0-0) 33-00 87-0 (1-0-0) 20-19 (18-2-0) (18-2-0) (18-2-0) (19-0) 21-7 21-0 0.7-26 21-0 0.7-26 21-0 0.7-26 21-0 0.7-26 21-0 0.7-26 21-0 0.7-26 21-0 0.7-26 21-0 0.7-26 21-0 0.7-26 21-0 0.7-26 21-0 0.7-26 21-0 0.7-26 21-0 0.7-26 21-7 21-0 0.7-26 21-7 21-0 0.7-26 21-7 21-0 0.7-26 21-7 21-0 0.7-26 21-7 21-0 0.7-26 21-7 21-0 0.7-26 21-7 21-0 0.7-26 21-7 21-0 0.7-26 21-7 21-0 0.7-26 21-7 21-0 0.7-26 21-7 21-0 0.7-26 21-7 21-0 0.7-26 21-7 21-0 0.7-26 21-7 21-0 0.7-26 21-7 21-0 0.7-26 21-7 21-0 0.7-26 21-7 21-0 0.7-26 21-0 0.7-26 21-7 21-0 0.7-26 21-7 21-0 0.7-26 21-7 21-0 0.7-26 21-7 21-0 0.7-26 21-7 21-0 0.7-26 21-7 21-0 0.7-26 21-7 21-0 0.7-26 21-7 21-0 0.7-26 21-7 21-0 20-7 2

KENTUCKY.

199

ŦŁ.



2015

ALL-TIME SERIES SCORES VS. 2016 OPPONENTS

SOUTHERN MISS

HOME, SEPT. 3

KENTUCKY LEADS THE SERIES, 2-0

Year	UK Record	USM Record	Site	Score
1949	0-0	0-0	Lexington	UK, 71-7
1986	2-0-1	2-2	Lexington	UK, 32-0

Series Information

Current Streak: Kentucky has won two in a row at Lexington: Kentucky leads 2-0

FLORIDA

AWAY, SEPT. 10 FLORIDA LEADS THE SERIES, 49-17

	FLORI	DA LEAD	S THE SERIES,	49-17	
	UK	UF			Year 1937
Year	Record	Record	Site	Score	1978
1917	2-5-1	2-3-0	Lexington	UK, 52-0	1981
1926	1-2-0	1-3-0	Jacksonville	UK, 18-13	1992
1927	1-1-1	2-1-0	Jacksonville	UF, 27-6	1993
1931	4-2-2	2-5-2	Jacksonville	UK, 7-2	1994
1935	3-3-0	1-4-0	Lexington	UK, 15-6	1995
1936 1937	4-1-0 4-5-0	2-1-0 3-7-0	Lexington Gainesville	UK, 7-0	1996
1937	3-3-1	4-3-0	Lexington	UF, 6-0 UK, 34-15	1997
1949	7-1-0	4-2-1	Tampa	UK, 35-0	1998
1950	7-0-0	5-1-0	Lexington	UK, 40-6	1999
1951	3-3-0	4-2-0	Gainesville	UK, 14-6	2000
1952	5-3-2	6-3-0	Gainesville	UF, 27-0	2001
1953	0-2-0	0-1-1	Lexington	UK, 26-13	2002 2003
1954	2-2-0	2-2-0	Gainesville	UF, 21-7	2003
1955	2-2-1	3-2-0	Lexington	UK, 10-7	2004
1956	0-2-0	1-0-1	Gainesville	UK, 17-8	2006
1957	0-2-0	1-0-0	Lexington	UF, 14-7	2007
1967	2-6-0	5-2-0	Gainesville	UF, 28-12	2008
1968	3-5-0	4-3-1	Lexington	UF, 16-14	2009
1969 1970	2-6-0 2-7-0	6-1-1 6-3-0	Gainesville Tampa	UF, 31-6 UF, 24-13	2010
1970	3-6-0	2-7-0	Gainesville	UF, 35-24	2011
1972	3-6-0	3-4-0	Gainesville	UF, 40-0	2012
1973	5-4-0	4-4-0	Gainesville	UF, 20-18	2013
1974	5-4-0	7-2-0	Lexington	UK, 41-24	2014
1975	2-6-1	7-2-0	Gainesville	UF, 48-7	2015
1976	6-3-0	6-2-0	Lexington	UK, 28-9	Serie
1977	8-1-0	4-3-1	Gainesville	UK, 14-7	Curren
1978	4-4-1	3-5-0	Lexington	UF, 18-16	at Lex
1979	4-5-0	0-7-1	Gainesville	UK, 31-3	at Col
1980	3-6-0	6-2-0	Lexington	UF, 17-15	
1981 1982	2-7-0 0-8-1	5-4-0 5-3-0	Gainesville Lexington	UF, 33-12 UF, 39-13	
1982	6-2-1	6-2-1	Gainesville	UF, 24-7	
1984	7-2-0	7-1-1	Lexington	UF, 25-17	
1985	5-4-0	7-1-1	Gainesville	UF, 15-13	
1986	4-4-1	5-4-0	Lexington	UK, 10-3	
1987	5-4-0	5-4-0	Gainesville	UF, 27-14	
1988	5-4-0	5-4-0	Lexington	UF, 24-19	
1989	6-3-0	6-3-0	Gainesville	UF, 38-28	Year
1990	4-5-0	8-1-0	Lexington	UF, 47-15	1917
1991	3-6-0	8-1-0	Gainesville	UF, 35-26	1922
1992 1993	1-0-0	0-0-0	Gainesville	UF, 35-19	1923 1924
1993 1994	1-0-0 1-0-0	1-0-0 1-0-0	Lexington Gainesville	UF, 24-20	1924
1994	0-1-0	1-0-0	Lexington	UF, 73-7 UF, 42-7	1926
1996	1-2	3-0	Gainesville	UF, 65-0	1927
1997	2-1	3-0	Lexington	UF, 55-28	1928
1998	3-0	2-1	Gainesville	UF, 51-35	1929
1999	2-1	3-0	Lexington	UF, 38-10	1930
2000	2-1	3-0	Gainesville	UF, 59-31	1931
2001	1-1	2-0	Lexington	UF, 44-10	1932
2002	4-0	3-1	Gainesville	UF, 41-34	1933
2003	2-2	2-2	Lexington	UF, 24-21	1934
2004	1-1	1-1	Gainesville	UF, 20-3	1935
2005	1-2	3-0	Lexington	UF, 49-28	1936 1937
2006 2007	2-1 6-1	3-0 4-2	Gainesville	UF, 26-7 UF, 45-37	1937
2007	5-2	4-2 5-1	Lexington Gainesville	UF, 63-5	1939
2008	2-0	3-1	Lexington	UF, 41-7	1940
2005	3-0	3-0	Gainesville	UF, 48-14	1941
2011	2-1	3-0	Lexington	UF, 48-10	1942
2012	1-2	3-0	Gainesville	UF, 38-0	1944
2013	1-2	2-1	Lexington	UF, 24-7	1945
2014	2-0	1-0	Gainesville U	F, 36-30 (3 OT)	1946

2-0 2-0 Lexington UF, 14-9

Series Information Current Streak: Florida has won 29 in a row at Lexington: Florida leads 20-10 at Gainesville: Florida leads 27-4 Neutral Sites: Kentucky leads 3-2

NEW MEXICO STATE

HOME. SEPT. 17 FIRST MEETING

SOUTH CAROLINA

HOME, SEPT. 24 USC LEADS THE SERIES, 17-9-1

	UK	USC		
r	Record	Record	Site	Score
37	3-3-0	3-3-1	Lexington	UK, 27-7
8	0-0-0	1-0-0	Columbia	Tied, 14-14
31	1-3-0	2-3-0	Lexington	USC, 28-14
92	2-1-0	0-3-0	Lexington	UK, 13-9
93	1-2-0	2-1-0	Columbia	UK, 21-17
94	1-2-0	2-1-0	Lexington	USC, 23-9
95	1-2-0	1-2-0	Columbia	UK, 35-30
96	1-4	2-3	Lexington	USC,25-14
97	2-3	2-3	Columbia	USC,38-24
8	3-2	1-4	Lexington	UK, 33-28
99	3-2	0-5	Columbia	UK, 30-10
00	2-3	4-1	Lexington	USC, 20-17
)1	1-3	4-0	Columbia	USC, 42-6
)2	4-1	4-2	Lexington	USC, 16-12
)3	2-3	3-2	Columbia	USC, 27-21
)4	1-3	4-2	Lexington	USC, 12-7
)5	1-3	2-3	Columbia	USC, 44-16
)6	3-2	3-2	Lexington	USC, 24-17
)7	5-0	4-1	Columbia	USC, 38-23
8(4-1	4-2	Lexington	USC, 24-17
)9	2-2	4-1	Columbia	USC, 28-26
0	3-3	4-1	Lexington	UK, 31-28
1	2-3	4-1	Columbia	USC, 54-3
2	1-3	4-0	Lexington	USC, 38-17
3	1-3	3-1	Columbia	USC, 35-28
4	3-1	3-2	Lexington	UK, 45-38
5	1-0	1-0	Columbia	UK, 26-22
rie	s Infor	mation		
			y has won tw	o in a row
			leads 9-5	
			leads 8-4-1	
		ALA	BAMA	
	1		ү. ОСТ.	1
			ADS SERIES	
				JU 2 1

UK

2-4-1

5-2-0

4-1-1

3-2-0

4-2-0

2-2-1

1-4-1

3-2-0

5-0-0

4-0-0

3-0-1

4-1-0

4-2-0

4-2-0

3-2-0

5-1-0

3-2-0

2-3-0

5-0-0

4-0-2

4-1-0

2-2-1

2-3-0

1-5-0

4-1-0

ŦŁ

UA

4-1-1

4-2-1

4-1-1

6-0-0

6-0-0

6-0-0

4-1-1

3-2-0

4-2-0

5-0-0

4-1-0

4-1-0

3-1-1

5-0-0

3-1-1

5-0-0

5-0-0

4-1-0

4-1-0

3-1-0

4-1-0

4-0-0

2-0-2

5-0-0

4-1-0

Lexington

Lexington

Tuscaloosa

Tuscaloosa

Birmingham

Birmingham

Birmingham

Montgomery

Montgomery

Lexington

Tuscaloosa

Lexington

Lexington

Lexington

Tuscaloosa

Lexington

Lexington

Tuscaloosa

Lexington

Louisville

Montgomery

Montgomery

Birmingham

Birmingham

Birmingham

Record Record Site



Denzil Ware returned a two-point conversion attempt for a TD in last year's 26-22 win over South Carolina. It was UK's first since Eric Kelly returned a PAT for two points at LSU in 1998.

1947	5-1-0	4-2-0	Lexington	UA, 13-0	1937	0-0-0	0-0-0	Nashville	VU, 12-0
1972	1-0-0	1-0-0	Birmingham	UA, 35-0	1938	2-0-0	2-0-0	Lexington	VU, 14-7
1973	1-0-0	1-0-0	Lexington	UA, 28-14	1939	1-0-0	1-0-1	Nashville	UK, 21-13
1980	2-2-0	3-0-0	Birmingham	UA, 45-0	1940	3-0-0	1-1-0	Nashville	Tied, 7-7
1981	1-0-0	1-1-0	Lexington	UA, 19-10	1941	2-0-0	2-0-0	Lexington	VU, 39-15
1988	2-2-0	2-0-0	Lexington	UA, 31-27	1942	2-1-0	2-0-0	Lexington	VU, 7-6
1989	2-0-0	1-0-0	Tuscaloosa	UA, 15-3	1945	1-3-0	2-1-0	Nashville	VU, 19-6
1996	1-3	4-0	Tuscaloosa	UA, 35-7	1946	3-1-0	3-0-0	Lexington	UK, 10-7
1997	2-2	3-1	Lexington UK	, 40-34 (1 OT)	1947	3-1-0	3-0-0	Nashville	UK, 14-0
2003	1-1	1-1	Tuscaloosa	UA, 27-17	1948	1-2-0	0-2-1	Lexington	VU, 26-7
2004	1-3	3-2	Lexington	UA, 45-17	1953	4-2-1	1-5-0	Nashville	UK, 40-14
2008	4-0	5-0	Tuscaloosa	UA, 17-14	1954	4-3-0	0-5-0	Lexington	UK, 19-7
2009	2-1	4-0	Lexington	UA, 38-20	1955	4-2-1	4-2-0	Nashville	VU, 34-0
2013	1-4	5-0	Lexington	UA, 48-7	1956	4-3-0	5-2-0	Lexington	UK, 7-6
					1957	1-6-0	3-1-2	Nashville	VU, 12-7
	s Infor				1958	3-4-0	4-1-2	Lexington	Tied, 0-0
Curre	nt Streak	: Alabam	a has won five i	n a row	1959	2-5-0	2-3-1	Nashville	VU, 11-6
			eads 15-2		1960	3-4-0	2-4-0	Lexington	UK, 27-0
at Lou	isville: Al	abama le	eads 1-0		1961	3-4-0	2-4-0	Nashville	UK, 16-3
			leads 9-0		1962	1-4-2	0-7-0	Lexington	UK, 7-0
at Birr	ningham	: Alabam	a leads 7-0-1		1963	2-5-0	0-6-0	Nashville	Tied, 0-0
at Mo	ntgomer	y: Alaban	na leads 4-0		1964	3-4-0	1-4-1	Lexington	UK, 22-21
					1965	5-2-0	2-4-1	Nashville	UK, 34-0
	V	ANC	ERBILT	•	1966	2-4-1	1-5-0	Lexington	UK, 14-10
					1967	1-6-0	2-4-0	Nashville	UK, 12-7
					1968	3-4-0	3-3-1	Lexington	VU, 6-0
	F	IOMI	E. OCT. 8		1969	2-5-0	2-5-0	Nashville	VU, 42-6
			TIED, 42-42-4		1970	2-6-0	2-6-0	Lexington	VU, 18-17
			,		1971	2-6-0	3-4-1	Nashville	UK, 14-7
	UK	VU			1972	2-6-0	3-5-0	Lexington	UK, 14-13
Year	Record	Record	Site	Score	1973	4-4-0	4-3-0	Nashville	UK, 27-17
1896	0-1-0	0-0-0	Nashville	VU, 6-0	1974	4-4-0	5-2-0	Lexington	UK, 38-12
1897	2-1-0	3-0-0	Nashville	VU, 50-0	1975	2-5-1	4-4-0	Nashville	VU, 13-3
1901	0-0-0	0-0-0	Nashville	VU, 22-0	1976	5-3-0	1-6-0	Lexington	UK, 14-0
1906	0-0-0	0-0-0	Nashville	VU, 28-0	1977	7-1-0	1-6-0	Nashville	UK, 28-6
1907	2-0-0	0-0-0	Nashville	VU, 40-0	1978	3-4-1	1-7-0	Lexington	UK, 52-3
1911	5-1-0	5-1-0	Nashville	VU, 18-0	1979	3-5-0	1-7-0	Nashville	UK, 29-10
1916	2-0-0	2-0-0	Lexington	VU, 45-0	1980	2-6-0	1-7-0	Lexington	UK, 31-10
1917	2-0-1	1-1-0	Lexington	VU, 5-0	1981	1-7-0	3-5-0	Nashville	UK, 17-10
1918	1-0-0	0-2-0	Nashville	VU, 33-0	1982	0-7-1	4-3-0	Lexington	VU, 23-10
1919	2-2-0	2-1-1	Lexington	Tied, 0-0	1983	5-2-1	2-6-0	Nashville	UK, 17-8
1920	2-1-1	2-2-0	Nashville	VU, 20-0	1984	6-2-0	5-3-0	Lexington	UK, 27-18
1921	2-0-0	2-0-0	Lexington	VU, 21-14	1985	5-3-0	2-5-1	Nashville	VU, 31-24
1922	5-1-0	5-0-1	Nashville	VU, 9-0	1986	3-4-1	1-7-0	Lexington	UK, 34-22
1927	1-3-1	4-1-0	Nashville	VU, 34-6	1987	5-3-0	2-6-0	Nashville	VU, 38-29
1928	3-1-0	5-0-0	Nashville	VU, 14-7	1988	4-4-0	3-4-0	Lexington	UK, 14-13

KENTUCKY

200

Score

UA, 27-0

UA. 16-8

UA, 42-7

UA, 31-0

UA. 14-0

UA. 21-6

UA, 14-0

UA, 24-13

UA. 19-0

UA, 9-7

UA, 12-7

UA, 20-0

UA, 13-0

UA, 14-0

UA. 41-0

UA. 26-6

Tied, 7-7

UA. 25-0

UA. 30-0

UA, 14-0

UA, 41-0

UA, 60-19

UA. 21-7

UA. 34-14

UK, 6-0

1989	5-3-0	1-7-0	Nashville	UK, 15-11
1990	3-5-0	1-6-0	Lexington	UK, 28-21
1991	3-5-0	4-5-0	Nashville	VU, 17-7
1992	4-4-0	2-5-0	Lexington	VU, 20-7
1993	5-3-0	2-5-0	Nashville	VU, 12-7
1994	1-7-0	4-4-0	Lexington	VU, 24-6
1995	3-5-0	0-7-0	Nashville	VU, 14-10
1996	3-6	2-7	Lexington	UK, 25-0
1997	4-5	3-6	Nashville	UK, 21-10
1998	7-3	2-7	Lexington	UK, 55-17
1999	5-4	5-4	Nashville	UK, 19-17
2000	2-7	2-7	Lexington	VU, 24-20
2001	1-7	2-6	Nashville	UK, 56-30
2002	6-4	2-8	Lexington	UK, 41-21
2003	4-5	1-9	Nashville	VU, 28-17
2004	1-8	2-7	Lexington	UK, 14-13
2005	2-6	4-5	Nashville	UK, 48-43
2006	5-4	4-6	Lexington	UK, 38-26
2007	6-3	5-4	Nashville	UK, 27-20
2008	6-4	5-4	Lexington	VU, 31-24
2009	5-4	2-8	Nashville	UK, 24-13
2010	5-5	2-7	Lexington	UK, 38-20
2011	4-5	4-5	Nashville	VU, 38-8
2012	1-8	4-4	Lexington	VU, 40-0
2013	2-7	5-4	Nashville	VU, 22-6
2014	2-1	1-3	Lexington	UK, 17-7
2015	4-5	3-6	Nashville	VU, 21-17

Series Information

Current Streak: Vanderbilt has won one in a row at Lexington: Kentucky leads 23-15-2

at Nashville: Vanderbilt leads 27-19-2

MISSISSIPPI STATE

HOME, OCT. 22

	н	OME	, OCT. 2	2	1948	1-1-0	1-1-0	Athens	UG
			THE SERIES, 2		1949	3-0-0	2-1-0	Lexington	U
					1956	2-3-0	2-2-1	Athens	U
	UK	MSU			1957	0-5-0	1-4-0	Lexington	UG
Year		Record	Site	Score	1958	2-3-0	1-3-0	Athens	U
1914	2-0-0	2-0-0	Lexington	UK, 19-13	1959	1-4-0	4-1-0	Lexington	U
1915	2-0-0	1-0-1	Starkville	MSU, 12-0	1960	2-3-0	3-2-0	Lexington	UG
1916	3-1-1	3-3-0	Lexington	UK, 13-3	1961	2-3-0	2-3-0	Athens	UG
1917	2-3-1	3-1-0	Starkville	MSU, 14-0	1962	1-3-1	2-2-1	Athens	T
1944	2-4-0	4-0-0	Memphis	MSU, 26-0	1963	2-3-0	3-1-1	Lexington	UG
1950	8-0-0	3-3-0	Starkville	UK, 48-21	1964	3-2-0	2-2-1	Athens	U
1951	1-3-0	2-1-0	Lexington	UK, 27-0	1965	3-2-0	4-1-0	Lexington	UK
1952	1-2-1	2-1-0	Starkville	MSU, 27-14	1966	2-3-0	4-1-0	Athens	UG
1953	1-2-1	3-0-1	Lexington	UK, 32-13	1967	0-5-0	4-1-0	Lexington	U
1955	2-1-1	3-1-0	Lexington	MSU, 20-14	1968	2-3-0	4-0-1	Lexington	UG
1958	2-4-0	3-2-0	Lexington	UK, 33-12	1969	2-3-0	4-1-0	Athens	U
1972	1-2-0	2-2-0	Lexington	UK, 17-13	1970	1-5-0	2-3-0	Lexington	U
1973	1-2-0	2-0-1	Jackson	UK, 42-14	1971	1-5-0	6-0-0	Athens	U
1976	3-1-0	3-1-0	Jackson	UK, F1-0	1972	2-4-0	4-2-0	Lexington	U
1977	3-1-0	3-1-0	Lexington	UK, 23-7	1973	2-4-0	3-2-1	Athens	U
1984	4-0-0	3-2-0	Starkville	UK, 17-13	1974	3-3-0	4-2-0	Lexington	UG
1985	3-1-0	3-2-0 4-1-0	Lexington	UK, 33-19	1975	1-4-1	4-2-0	Athens	UG
1985	1-4-0	2-2-0	Lexington	UK, 17-15	1976	5-1-0	5-1-0	Lexington	U
1990	2-2-0	3-2-0	Starkville	MSU, 31-6	1977	5-1-0	4-2-0	Athens	U
1991	2-2-0 4-3-0	5-2-0	Lexington	MSU, 37-36	1978	2-3-1	5-1-0	Lexington	UG
			-		1979	2-4-0	3-3-0	Athens	U
1993 1994	4-3-0 1-6-0	2-4-1 5-2-0	Starkville Lexington	UK, 26-17 MSU, 47-7	1980	2-4-0	6-0-0	Lexington	U
	3-4-0	2-5-0	Starkville	,	1981	1-5-0	5-1-0	Athens	U
1995		2-5-0 3-4		MSU, 42-32	1982	0-5-1	6-0-0	Lexington	UG
1996	2-6		Lexington	UK, 24-21	1983	5-1-0	5-0-1	Athens	UG
1997	1-0	1-0	Starkville	MSU, 35-27	1984	5-1-0	5-1-0	Lexington	U
1998	5-3	5-2	Lexington	UK, 37-35	1985	4-2-0	4-1-1	Athens	U
1999	5-3	7-0	Starkville	MSU, 23-22	1986	3-2-1	4-2-0	Lexington	U
2000	2-5	5-2	Lexington	MSU, 35-17	1987	4-2-0	5-2-0	Athens	UG
2001	1-6	1-5	Starkville	MSU, 17-14	1988	2-4-0	5-1-0	Lexington	UK
2002	5-3	3-4	Starkville	UK, 45-24	1989	4-2-0	3-3-0	Athens	UG
2003	3-5	2-5	Lexington	UK, 42-17	1990	2-5-0	4-3-0	Lexington	UK
2004	1-6	2-5	Starkville	MSU, 22-7	1991	2-4-0	5-2-0	Athens	UG
2005	1-5	2-5	Lexington	UK, 13-7	1992	4-2-0	6-1-0	Lexington	U
2006	3-4	2-6	Starkville	UK, 34-31	1993	4-2-0	3-4-0	Athens	UG
2007	6-2	4-4	Lexington	MSU, 31-14	1994	1-5-0	4-3-0	Lexington	UG
2008	5-3	3-5	Starkville	UK, 14-13	1995	3-3-0	4-3-0	Athens	U
2009	4-3	3-5	Lexington	MSU, 31-24	1996	1-6	3-3	Lexington	UK
2010	4-4	6-2	Starkville	MSU, 24-17	1997	4-3	5-1	Athens	UG
2011	3-4	3-4	Lexington	MSU, 28-16	1998	5-2	5-1	Lexington	UG
2012	1-4	4-0	Lexington	MSU, 27-14	1999	5-2	5-1	Athens	UG
2013	1-5	3-3	Starkville	MSU, 28-22	2000	2-5	5-1	Lexington	UG
2014	5-2	6-0	Lexington	MSU, 45-31	2000	1-5	4-1	Athens	UG
2015	4-2	5-2	Starkville	MSU, 42-16	2001	5-2	7-0		UG
					2002	5-2 4-6	7-0 8-2	Lexington Athens	UG
	s Infor				1				
Currer	nt Streak	: MSU ha	s won seven i	n a row	2004	1-7	7-1	Lexington	UG
			eads 12-9		2005	3-6	7-2	Athens	UG
		SU leads			2006	4-4	6-3	Lexington	UK
			nds 2-0 (includ	es forfeit)	2007	7-3	8-2	Athens	UG
at Me	mphis: N	1SU leads	1-0		2008	6-3	7-2	Lexington	UG
					2009	6-4	6-4	Athens	UK
					2010	4-3 4-6	3-4 8-2	Lexington Athens	UG

					2012	1-6	5-1	Lexington	U
		MIS	SOURI		2012	2-8	6-4	Athens	U
					2014	5-4	6-2	Lexington	U
	A	WAY	, OCT. 2	9	2015	4-4	5-3	Athens	1
			, S TIED, 3-3		Serie	s Infor	mation		
								has won six in	a row
Year	UK Record	UM Record	Site	Score				ads 26-7-0	
1965	0-0-0	0-0-0	Columbia	UK, 7-0			rgia lead	s 28-4-2	
1968	0-0-0	0-0-0	Lexington	UK, 12-6	at Lou	isville: Ti	eu 1-1-0		
2012	1-7	3-4	Columbia	UM, 33-10		1	FNR	IESSEI	
2013 2014	2-6 5-3	8-1 6-2	Lexington Columbia	UM, 48-17 UM, 20-10					-
2015	2-1	3-0	Lexington	UK, 21-13					-
								, NOV. 1	
	s Inforr		y has won one	in a row		TENNI	SSEE LE	ADS SERIES, 7	8-24-5
	ington: Ke			Inarow		UK	UT		
	umbia: M				Year	Record		Site	
					1893 1899	1-0-0 2-0-1	0-0-0 1-2-0	Knoxville Knoxville	
		GEC	DRGIA		1901	1-5-1	2-3-1	Knoxville	
					1906	2-2-0	1-2-0	Lexington	
	н	IOME	E, NOV.	5	1907	4-1-0	5-1-0 2-0-0	Knoxville Knoxville	
	UGA	LEADS T	HE SERIES, 55	-12-2	1908 1909	1-0-0 3-0-0	0-1-1	Lexington	
	1.000				1910	6-0-0	2-4-0	Knoxville	
Year	UK Record	UG Record	Site	Score	1911	6-3-0	3-3-2	Lexington	
1939	3-0-0	1-2-0	Louisville	UK, 13-6	1912 1913	5-2-0 6-1-0	4-2-0 5-3-0	Knoxville Lexington	
1940	4-0-1	2-2-0	Athens	Tied, 7-7	1913	5-2-0	8-0-0	Knoxville	
1942	0-0-0	0-0-0	Louisville	UG, 7-6	1915	5-1-1	4-3-0	Lexington	
1944 1945	1-2-0 1-2-0	1-1-0 3-0-0	Athens Lexington	UG, 13-12 UG, 48-6	1916	4-1-1	8-0-0	Knoxville	
1946	3-0-0	2-0-0	Athens	UG, 28-13	1919 1920	2-4-1 3-3-1	3-2-3 6-2-0	Lexington Knoxville	
1947	2-1-0	2-1-0	Lexington	UK, 26-0	1921	4-3-0	6-2-0	Lexington	
1948 1949	1-1-0 3-0-0	1-1-0 2-1-0	Athens Lexington	UG, 35-12 UK, 25-0	1922	6-2-0	7-2-0	Knoxville	
1956	2-3-0	2-1-0	Athens	UK, 14-7	1923	4-2-2	4-4-1	Lexington	
1957	0-5-0	1-4-0	Lexington	UG, 33-14	1924 1925	3-4-0 5-3-0	3-4-0 5-1-1	Knoxville Lexington	U
1958	2-3-0	1-3-0	Athens	UG, 28-0	1926	2-5-1	7-1-0	Knoxville	
1959 1960	1-4-0 2-3-0	4-1-0 3-2-0	Lexington Lexington	UG, 14-7 UG, 17-13	1927	3-5-1	7-0-1	Lexington	
1961	2-3-0	2-3-0	Athens	UG, 16-15	1928 1929	4-3-0 6-1-0	8-0-0 8-0-0	Knoxville Lexington	
1962	1-3-1	2-2-1	Athens	Tied, 7-7	1920	5-2-0	7-1-0	Knoxville	
1963 1964	2-3-0 3-2-0	3-1-1 2-2-1	Lexington Athens	UG, 17-14 UG, 21-7	1931	4-2-1	8-0-0	Lexington	
1965	3-2-0	4-1-0	Lexington	UK, 28-10	1932 1933	4-4-0 5-4-0	7-0-1 6-2-0	Knoxville	
1966	2-3-0	4-1-0	Athens	UG, 27-15	1933	5-4-0 5-4-0	6-2-0	Lexington Knoxville	
1967	0-5-0	4-1-0	Lexington	UG, 31-7	1935	4-4-0	4-4-0	Lexington	
1968 1969	2-3-0 2-3-0	4-0-1 4-1-0	Lexington Athens	UG, 35-14 UG, 30-0	1936	6-3-0	5-2-1	Knoxville	
1970	1-5-0	2-3-0	Lexington	UG, 19-3	1937 1938	4-4-0 2-6-0	4-3-1 8-0-0	Lexington Knoxville	
1971	1-5-0	6-0-0	Athens	UG, 34-0	1939	6-1-1	8-0-0	Lexington	
1972 1973	2-4-0 2-4-0	4-2-0 3-2-1	Lexington Athens	UG, 13-7 UK, 12-7	1940	5-2-2	8-0-0	Knoxville	
1974	3-3-0	4-2-0	Lexington	UG, 24-20	1941 1942	5-3-0 3-5-1	6-2-0 6-1-1	Lexington Knoxville	
1975	1-4-1	4-2-0	Athens	UG, 21-13	1942	1-0-0	0-0-0	Knoxville	ι
1976 1977	5-1-0 5-1-0	5-1-0 4-2-0	Lexington	UG, 31-7	1944	3-5-0	6-0-1	Lexington	
1978	2-3-1	4-2-0 5-1-0	Athens Lexington	UK, 33-0 UG, 17-16	1945	2-7-0	6-1-0	Lexington	
1979	2-4-0	3-3-0	Athens	UG, 20-6	1946 1947	7-2-0 8-2-0	7-1-0 3-5-0	Knoxville Lexington	
1980	2-4-0	6-0-0	Lexington	UG, 27-0	1948	4-3-1	4-3-1	Knoxville	
1981 1982	1-5-0 0-5-1	5-1-0 6-0-0	Athens Lexington	UG, 21-0 UG, 27-14	1949	8-1-0	5-2-1	Lexington	
1983	5-1-0	5-0-1	Athens	UG, 47-21	1950 1951	10-0-0 7-3-0	8-1-0 8-0-0	Knoxville Lexington	
1984	5-1-0	5-1-0	Lexington	UG, 37-7	1951	5-3-1	7-1-0	Knoxville	Tie
1985 1986	4-2-0 3-2-1	4-1-1 4-2-0	Athens Lexington	UG, 26-6 UG, 31-9	1953	6-2-1	5-2-1	Lexington	U
1980	3-2-1 4-2-0	4-2-0 5-2-0	Athens	UG, 31-9 UG, 17-14	1954	6-3-0 5-3-1	4-4-0 5-2-1	Knoxville	U
1988	2-4-0	5-1-0	Lexington	UK, 16-10	1955 1956	5-3-1 6-3-0	5-2-1 8-0-0	Lexington Knoxville	
1989	4-2-0	3-3-0	Athens	UG, 34-23	1957	2-7-0	6-2-0	Lexington	
1990 1991	2-5-0 2-4-0	4-3-0 5-2-0	Lexington Athens	UK, 26-24 UG, 49-27	1958	4-4-1	3-5-0	Knoxville	
1991	2-4-0 4-2-0	5-2-0 6-1-0	Lexington	UG, 49-27 UG, 40-7	1959 1960	3-6-0 5-4-0	5-2-1 5-2-1	Lexington	Tin
1993	4-2-0	3-4-0	Athens	UG, 33-28	1960 1961	5-4-0 5-4-0	5-2-1 4-4-0	Knoxville Lexington	Tie L
1994	1-5-0	4-3-0	Lexington	UG, 34-30	1962	2-5-2	3-5-0	Knoxville	U
.995 .996	3-3-0 1-6	4-3-0 3-3	Athens Lexington	UG, 12-3 UK, 24-17	1963	3-5-1	3-5-0	Lexington	
1997	4-3	5-1	Athens	UG, 23-13	1964 1965	4-5-0 6-3-0	4-3-1 4-1-2	Knoxville Lexington	
1998	5-2	5-1	Lexington	UG, 28-26	1965	8-3-0 3-5-1	4-1-2 5-3-0	Knoxville	ι
1999	5-2 2-5	5-1 5-1	Athens	UG, 49-34	1967	2-7-0	7-1-0	Lexington	
2000 2001	2-5 1-5	5-1 4-1	Lexington Athens	UG, 34-30 UG, 43-29	1968	3-6-0	6-1-1	Knoxville	
2001	5-2	7-0	Lexington	UG, 43-29 UG, 52-24	1969 1970	2-7-0 2-8-0	7-1-0 7-1-0	Lexington Knoxville	ι
2003	4-6	8-2	Athens	UG, 30-10	1970 1971	2-8-0 3-7-0	7-1-0 6-2-0	Lexington	
2004	1-7	7-1	Lexington	UG, 62-17	1972	3-7-0	7-2-0	Knoxville	
2005 2006	3-6 4-4	7-2 6-3	Athens Lexington	UG, 45-13 UK, 24-20	1973	5-5-0	6-3-0	Lexington	ι
2000	7-3	8-2	Athens	UG, 24-20 UG, 24-13	1974 1975	6-4-0 2-7-1	5-3-1 5-4-0	Knoxville Lexington	ι
2008	6-3	7-2	Lexington	UG, 42-38	1975	2-7-1 7-3-0	5-4-0 5-4-0	Knoxville	Ľ
2009	6-4 4-3	6-4 3-4	Athens Lexington	UK, 34-27	1977	9-1-0	3-6-0	Lexington	U
2010 2011	4-3 4-6	3-4 8-2	Lexington Athens	UG, 44-31 UG, 19-10	1978	4-5-1	3-5-1	Knoxville	ι
2011	4-0	0-2	Amens	00, 19-10					

exington	UG, 29-24	1979	5-5-0	5-4-0	Lexington	UT, 20-17
thens	UG, 59-17	1980	3-7-0	3-6-0	Knoxville	UT, 45-14
exington	UG, 63-31	1981	2-8-0	6-3-0	Lexington	UK, 21-10
thens	UG, 27-3	1982	0-9-1	5-3-1	Knoxville	UT, 28-7
		1983	6-3-1	6-3-0	Lexington	UT, 10-0
		1984	7-3-0	6-2-1	Knoxville	UK, 17-12
s won six in	a row	1985	5-5-0	6-1-2	Lexington	UT, 42-0
s 26-7-0		1986	5-4-1	4-5-0	Knoxville	UT, 28-9
8-4-2		1987	5-5-0	7-2-1	Lexington	UT, 24-22
		1988	5-5-0	3-6-0	Knoxville	UT, 28-24
		1989	6-4-0	8-1-0	Lexington	UT, 31-10
ESSEE		1990	4-6-0	6-2-2	Knoxville	UT, 42-28
		1991	3-7-0	7-2-0	Lexington	UT, 16-7
		1992	4-6-0	6-3-0	Knoxville	UT, 34-13
NOV. 1	2	1993	6-4-0	6-2-1	Lexington	UT, 48-0
S SERIES, 7	8-24-9	1994	1-9-0	5-4-0	Knoxville	UT, 52-0
		1995	4-6-0	8-1-0	Lexington	UT, 34-31
		1996	4-6	7-2	Knoxville	UT, 56-10
ite	Score	1997	5-5 7-3	8-1 10-0	Lexington Knoxville	UT, 59-31 UT, 59-21
noxville	UK, 56-0	1998 1999	6-4	7-2	Lexington	UT, 56-21
noxville	UT, 12-0	2000	2-8	5-3	Knoxville	UT, 59-20
noxville	UT, 5-0	2000	2-7	7-1	Lexington	UT, 38-35
exington	UK, 21-0	2002	7-4	7-4	Knoxville	UT, 24-0
noxville	Tied, 0-0	2002	4-7	9-2	Lexington	UT, 20-7
noxville	UT, 7-0	2004	2-8	8-2	Knoxville	UT, 37-31
exington	UK, 17-0	2005	3-7	4-6	Lexington	UT, 27-8
noxville	UK, 10-0	2006	7-4	8-3	Knoxville	UT, 17-12
exington	UK, 12-0	2007	7-4	8-3		UT, 52-50 (4 OT)
noxville	UK, 13-6	2008	6-5	4-7	Knoxville	UT, 28-10
exington	UT, 13-7	2009	7-4	6-5	Lexington	
noxville	UT, 23-6	2010	6-5	5-6	Knoxville	UT, 24-14
exington	UK, 6-0	2011	4-7	5-6	Lexington	UK, 10-7
noxville	Tied, 0-0 UK, 13-0	2012	2-9	4-7	Knoxville	UT, 37-17
exington	UT, 14-7	2013	2-9	4-7	Lexington	UT, 27-14
noxville	,	2014	5-5	4-5	Knoxville	UT, 50-16
exington noxville	Tied, 0-0 UT, 14-7	2015	4-3	3-4	Lexington	UT, 52-21
exington	UT, 18-0					
noxville	UK, 27-6	Serie	s Infori	mation		
exington	UK, 23-20	Currer	nt Streak	Tenness	ee has won	four in a row
noxville	UT, 6-0				e leads 37-14	
exington	UT, 20-0	at Kno	xville: Te	nnessee	leads 41-10	-6
noxville	Tied, 0-0					
exington	Tied, 6-6		A	UST	IN PE	AY
noxville	UT, 8-0					
exington	Tied, 6-6					
مالاسم			н	пмб	, NOV.	19
noxville	UT, 26-0				,	
exington	UT, 26-0 UT, 27-0		••		MEETING	13
						13
exington noxville exington	UT, 27-0 UT, 19-0 UK, 27-0			FIRST		
exington noxville exington noxville	UT, 27-0 UT, 19-0 UK, 27-0 UT, 7-6			FIRST	MEETING	
exington noxville exington noxville exington	UT, 27-0 UT, 19-0 UK, 27-0 UT, 7-6 UT, 13-0		- 1	FIRST	SVILL	.E
exington noxville exington noxville exington noxville	UT, 27-0 UT, 19-0 UK, 27-0 UT, 7-6 UT, 13-0 UT, 46-0		- 1	FIRST	MEETING	.E
exington noxville exington noxville exington noxville exington	UT, 27-0 UT, 19-0 UK, 27-0 UT, 7-6 UT, 13-0 UT, 46-0 UT, 19-0		- 1	FIRST	SVILL	.E 26
exington noxville exington noxville exington noxville exington noxville	UT, 27-0 UT, 19-0 UK, 27-0 UT, 7-6 UT, 13-0 UT, 46-0 UT, 19-0 UT, 33-0		- 1	FIRST	SVILL	.E 26
exington noxville exington noxville exington noxville exington noxville exington	UT, 27-0 UT, 19-0 UK, 27-0 UT, 7-6 UT, 13-0 UT, 46-0 UT, 19-0 UT, 33-0 UT, 20-7		- 1	FIRST	SVILL	.E 26
exington noxville exington noxville exington noxville exington noxville exington noxville	UT, 27-0 UT, 19-0 UK, 27-0 UT, 7-6 UT, 13-0 UT, 46-0 UT, 19-0 UT, 33-0 UT, 20-7 UT, 26-0	Year	A UK	FIRST	SVILL	.E 26 4 Score
exington noxville exington noxville exington noxville exington noxville exington noxville exington noxville	UT, 27-0 UT, 19-0 UK, 27-0 UT, 7-6 UT, 13-0 UT, 19-0 UT, 33-0 UT, 20-7 UT, 26-0 UT, 26-13	1912	UK Record 3-1-0	FIRST	MEETING SVILL NOV. TIED, 14-14 Site Lexington	.E 26 4 <u>Score</u> UK, 41-0
exington noxville exington noxville exington noxville exington noxville exington noxville noxville exington	UT, 27-0 UT, 19-0 UK, 27-0 UT, 7-6 UT, 13-0 UT, 46-0 UT, 19-0 UT, 33-0 UT, 20-7 UT, 26-0 UT, 26-13 UT, 21-7	1912 1913	UK <u>Record</u> 3-1-0 5-1-0	FIRST	MEETING SVILL NOV. TIED, 14-14 Site Lexington UofL	.E 26 4 <u>Score</u> UK, 41-0 UK, 20-0
exington noxville exington noxville exington noxville exington noxville exington noxville exington exington	UT, 27-0 UT, 19-0 UK, 27-0 UT, 7-6 UT, 13-0 UT, 13-0 UT, 19-0 UT, 33-0 UT, 20-7 UT, 26-13 UT, 21-7 UT, 14-0	1912 1913 1914	UK Record 3-1-0 5-1-0 4-2-0	FIRST	MEETING SVILL , NOV. TIED, 14-14 Site Lexington UofL Lexington	.E 26 4 UK, 41-0 UK, 20-0 UK, 42-0
exington noxville exington noxville exington noxville exington noxville exington noxville exington exington exington noxville	UT, 27-0 UT, 19-0 UK, 27-0 UT, 13-0 UT, 13-0 UT, 46-0 UT, 19-0 UT, 26-0 UT, 26-7 UT, 26-13 UT, 26-13 UT, 21-7 UT, 14-0 UT, 7-0	1912 1913 1914 1915	UK <u>Record</u> 3-1-0 5-1-0 4-2-0 3-1-1	FIRST LOUI SERIES UofL Record 2-0-0 5-0-0 0-3-0 1-2-1	SVILL SVILL TIED, 14-14 Site Lexington UofL Lexington UofL	.E 26 4 UK, 41-0 UK, 20-0 UK, 42-0 UK, 42-0 UK, 15-0
exington noxville exington noxville exington noxville exington noxville exington noxville exington exington	UT, 27-0 UT, 19-0 UT, 27-0 UT, 7-6 UT, 13-0 UT, 46-0 UT, 19-0 UT, 33-0 UT, 20-7 UT, 26-0 UT, 26-13 UT, 21-7 UT, 14-0 UT, 7-0 UT, 13-6	1912 1913 1914 1915 1922	UK <u>Record</u> 3-1-0 5-1-0 4-2-0 3-1-1 2-0-0	FIRST DUI WAY SERIES UofL <u>Record</u> 2-0-0 5-0-0 0-3-0 1-2-1 0-2-0	MEETING SVILL , NOV. TIED, 14-14 Site Lexington UofL Lexington UofL Lexington	.E 26 4 UK, 41-0 UK, 20-0 UK, 20-0 UK, 15-0 UK, 73-0
exington noxville exington noxville exington noxville exington noxville noxville noxville exington exington noxville exington noxville exington	UT, 27-0 UT, 19-0 UK, 27-0 UT, 13-0 UT, 13-0 UT, 46-0 UT, 19-0 UT, 26-0 UT, 26-7 UT, 26-13 UT, 26-13 UT, 21-7 UT, 14-0 UT, 7-0	1912 1913 1914 1915 1922 1924	UK Record 3-1-0 5-1-0 4-2-0 3-1-1 2-0-0 0-0-0	FIRST WAY SERIES UofL <u>Record</u> 2-0-0 5-0-0 0-3-0 1-2-1 0-2-0 0-0-0	NEETING SVILL NOV. TIED, 14-14 Site Lexington UofL Lexington Lexington Lexington	.E 26 4 UK, 41-0 UK, 20-0 UK, 22-0 UK, 73-0 UK, 73-0 UK, 73-0
exington noxville exington noxville exington noxville exington noxville exington noxville exington noxville exington noxville	UT, 27-0 UT, 19-0 UK, 27-0 UT, 7-6 UT, 13-0 UT, 46-0 UT, 19-0 UT, 26-0 UT, 26-13 UT, 21-7 UT, 14-0 UT, 7-0 UT, 13-6 Tied, 0-0	1912 1913 1914 1915 1922 1924 1994	UK Record 3-1-0 5-1-0 4-2-0 3-1-1 2-0-0 0-0-0 0-0-0	FIRST LOUI SERIES UofL Record 2-0-0 5-0-0 0-3-0 1-2-1 0-2-0 0-0-0 0-0-0 0-0-0	SVILL SVILL , NOV. TIED, 14-14 Lexington UofL Lexington Lexington Lexington	E 26 4 UK, 41-0 UK, 20-0 UK, 20-0 UK, 15-0 UK, 73-0 UK, 29-0 UK, 20-14
exington noxville exington noxville exington noxville exington noxville exington noxville exington noxville exington noxville exington noxville exington	UT, 27-0 UT, 19-0 UK, 27-0 UT, 7-6 UT, 13-0 UT, 46-0 UT, 19-0 UT, 26-0 UT, 26-13 UT, 26-7 UT, 12-6 UT, 26-13 UT, 21-7 UT, 14-0 UT, 7-0 UT, 13-6 Tied, 0-0 UT, 6-0	1912 1913 1914 1915 1922 1924 1994 1995	UK <u>Record</u> 3-1-0 5-1-0 4-2-0 3-1-1 2-0-0 0-0-0 0-0-0 0-0-0 0-0-0	FIRST LOUI SERIES UofL Record 2-0-0 5-0-0 0-3-0 1-2-1 0-2-0 0-0-0 0-0-0 0-0-0 0-0-0	MEETING SVILL , NOV. TIED, 14-1- Site Lexington UofL Lexington Lexington Lexington Lexington	.E 26 4 UK, 41-0 UK, 20-0 UK, 20-0 UK, 15-0 UK, 20-1 UK, 20-14 UGL, 13-10
exington noxville exington noxville exington noxville exington noxville exington noxville exington noxville exington noxville exington noxville	UT, 27-0 UT, 19-0 UK, 27-0 UT, 13-0 UT, 46-0 UT, 19-0 UT, 33-0 UT, 20-7 UT, 26-0 UT, 26-13 UT, 21-7 UT, 14-0 UT, 13-6 Tied, 0-0 UT, 7-0 UT, 7-0	1912 1913 1914 1915 1922 1924 1994 1995 1996	UK <u>Record</u> 3-1-0 5-1-0 3-1-1 2-0-0 0-0-0 0-0-0 0-0-0 0-0-0 0-0-0	FIRST LOUI SERIES UofL <u>Record</u> 2-0-0 5-0-0 0-3-0 1-2-1 0-2-0 0-0-0 0-0-0 0-0-0 0-0-0 0-0-0 0-0-0	NEETING SVILL NOV. TIED, 14-1 Lexington UofL Lexington Lexington Lexington Lexington Lexington	.E 26 4 VK, 41-0 UK, 20-0 UK, 20-0 UK, 73-0 UK, 20-10 UK, 20-14 Uoft, 13-10 Uoft, 38-14
exington noxville exington noxville exington noxville exington noxville exington noxville exington noxville exington noxville exington noxville exington noxville exington noxville exington	UT, 27-0 UT, 19-0 UK, 27-0 UT, 7-6 UT, 13-0 UT, 46-0 UT, 19-0 UT, 33-0 UT, 20-7 UT, 26-0 UT, 26-13 UT, 21-7 UT, 14-0 UT, 7-0 UT, 13-6 Tied, 0-0 UT, 7-0 UT, 28-0	1912 1913 1914 1915 1922 1924 1994 1995 1996 1997	UK <u>Record</u> 3-1-0 5-1-0 4-2-0 3-1-1 2-0-0 0-0-0 0-0-0 0-0-0 0-0-0 0-0-0 0-0-0	FIRST LOUI SERIES UofL Record 2-0-0 5-0-0 0-3-0 1-2-1 0-2-0 0-0-0 0-0-0 0-0-0 0-0-0 0-0-0 0-0-0 0-0-0	MEETING SVILL , NOV. TIED, 14-1 Uofl Lexington Uofl Lexington Lexington Lexington Lexington Lexington	E 26 4 <u>Score</u> UK, 41-0 UK, 20-0 UK, 20-0 UK, 20-0 UK, 20-0 UK, 20-0 UK, 20-0 UK, 20-0 UK, 20-0 UK, 20-0 UK, 41-0 UK, 41-0 UK, 41-0 UK, 41-0 UK, 41-0 UK, 41-0 UK, 20-0 UK, 20-1 UK, 20-14 UG, 38-14 UK, 38-24 UK, 38-2
exington noxville exington noxville exington noxville exington noxville exington noxville exington noxville exington noxville exington noxville exington noxville exington noxville	UT, 27-0 UT, 19-0 UK, 27-0 UT, 13-0 UT, 13-0 UT, 46-0 UT, 19-0 UT, 20-7 UT, 20-7 UT, 26-0 UT, 26-13 UT, 21-7 UT, 14-0 UT, 7-0 UT, 13-6 Tied, 0-0 UT, 6-0 UT, 6-0 UT, 6-0 UT, 7-0 UT, 28-0 Tied, 14-14	1912 1913 1914 1915 1922 1924 1994 1995 1996 1997 1998	UK <u>Record</u> 3-1-0 5-1-0 4-2-0 3-1-1 2-0-0 0-0-0 0-0-0 0-0-0 0-0-0 0-0	FIRST COU SERIES UofL Record 2-0-0 5-0-0 0-3-0 1-2-1 0-2-0 0-0	MEETING SVILL , NOV. TIED, 14-1. Site Lexington UofL Lexington Lexington Lexington Lexington Lexington Lexington Lexington Lexington	E 26 4 UK, 41-0 UK, 20-0 UK, 20-0 UK, 20-0 UK, 20-0 UK, 20-14 UofL, 13-10 UofL, 13-10 UofL, 13-10 UofL, 38-14 UK, 68-34
exington noxville exington noxville exington noxville exington noxville exington noxville exington noxville exington noxville exington noxville exington noxville exington noxville	UT, 27-0 UT, 19-0 UK, 27-0 UT, 13-0 UT, 14-0 UT, 19-0 UT, 20-7 UT, 26-0 UT, 26-13 UT, 26-7 UT, 26-0 UT, 26-13 UT, 21-7 UT, 14-0 UT, 14-0 UT, 13-6 Tied, 0-0 UT, 6-0 UT, 6-0 UT, 28-0 Tied, 14-14 UK, 27-21	1912 1913 1914 1915 1922 1924 1994 1995 1996 1997 1998 1999	UK <u>Record</u> 3-1-0 5-1-0 4-2-0 3-1-1 2-0-0 0-0-0 0-0-0 0-0-0 0-0-0 0-0	FIRST COU SERIES UofL Record 2-0-0 5-0-0 0-3-0 0-0 0	NEETING SVILL NOV. TIED, 14-1- Exington UofL Lexington Lexington Lexington Lexington Lexington Lexington Lexington	E 26 4 <u>Score</u> UK, 41-0 UK, 20-0 UK, 20-0 UK, 20-0 UK, 29-0 UK, 29-
exington noxville exington noxville exington noxville exington noxville exington noxville exington noxville exington noxville exington noxville exington noxville exington noxville exington noxville exington noxville	UT, 27-0 UT, 19-0 UK, 27-0 UT, 13-0 UT, 46-0 UT, 19-0 UT, 33-0 UT, 20-7 UT, 26-0 UT, 26-13 UT, 21-7 UT, 26-0 UT, 26-13 UT, 21-7 UT, 14-0 UT, 13-6 Tied, 0-0 UT, 6-0 UT, 6-0 UT, 7-0 UT, 28-0 UT, 2-21 UK, 14-13	1912 1913 1914 1915 1922 1924 1994 1995 1996 1997 1998 1999 2000	UK <u>Record</u> 3-1-0 5-1-0 4-2-0 3-1-1 2-0-0 0-	FIRST COU SERIES UofL Record 2-0-0 5-0-0 0-3-0 1-2-1 0-2-0 0-0-0 0-0-0 0-0-0 0-0-0 0-0-0 0-0-0 0-0	NEETING SVILL NOV. THED, 14-14 Site Lexington UofL Lexington Lexington Lexington Lexington Lexington Lexington Lexington Lexington Lexington Lexington UofL	E 26 4 <u>Score</u> UK, 41-0 UK, 20-0 UK, 20-0 UK, 20-0 UK, 29-0 UK, 20-10 UK, 38-14 UK, 58-28 UK, 40-34 UK, 58-28 UK, 40-34 UK, 40-34 UK, 58-28 UK, 40-34 UK, 40-34 UK, 58-28 UK, 40-34 UK, 40-34 UK, 58-28 UK, 40-34 UK, 40-3
exington noxville exington noxville exington noxville exington noxville exington noxville exington noxville exington noxville exington noxville exington noxville exington noxville exington noxville exington noxville exington noxville exington	UT, 27-0 UT, 19-0 UK, 27-0 UT, 13-0 UT, 46-0 UT, 19-0 UT, 20-7 UT, 26-0 UT, 26-1 UT, 26-0 UT, 26-3 UT, 14-0 UT, 7-0 UT, 13-6 Tied, 0-0 UT, 7-0 UT, 7-0 UT, 7-0 UT, 7-0 UT, 28-0 Tied, 14-14 UK, 27-21 UK, 14-13 UK, 23-0	1912 1913 1914 1915 1922 1924 1994 1995 1996 1997 1998 1999 2000 2001	UK Record 3-1-0 5-1-0 4-2-0 3-1-1 2-0-0 0-0-0 0-0-0 0-0-0 0-0-0 0-0	FIRST VOAL SERIES UofL Record 2-0-0 5-0-0 0-3-0 1-2-1 0-2-0 0-0-0 0-	MEETING SVILL , NOV. TIED, 14-1. Site Lexington UofL Lexington Lexington Lexington Lexington Lexington Lexington UofL Lexington UofL Lexington UofL Lexington	E 26 4 <u>Score</u> UK, 41-0 UK, 20-0 UK, 20-0 UK, 20-0 UK, 20-14 UofL, 13-10 UofL, 13-10 UofL, 38-14 UofL, 56-28 UofL, 56-28 UofL, 36-10
exington noxville exington noxville exington noxville exington noxville exington noxville exington noxville exington noxville exington noxville exington noxville exington noxville exington noxville exington noxville exington noxville	UT, 27-0 UT, 19-0 UK, 27-0 UT, 13-0 UT, 13-0 UT, 46-0 UT, 19-0 UT, 20-7 UT, 26-0 UT, 26-13 UT, 21-7 UT, 14-0 UT, 7-0 UT, 13-6 Tied, 0-0 UT, 6-0 UT, 7-0 UT, 28-0 Tied, 14-14 UK, 27-21 UK, 14-13 UK, 23-0 UT, 20-7	1912 1913 1914 1915 1922 1924 1995 1996 1997 1998 1999 2000 2001 2002	UK <u>Record</u> 3-1-0 5-1-0 4-2-0 0-0-0 0-0-0 0-0-0 0-0-0 0-0 0	FIRST COU SERIES UofL Record 2-0-0 5-0-0 0-3-0 1-2-1 0-2-0 0-0-0 0-0-0 0-0-0 0-0-0 0-0-0 0-0-0 0-0-0 0-0	SVILL SVILL SITED, 14-1- Site Lexington UofL Lexington Lexington Lexington Lexington Lexington Lexington Lexington Lexington UofL Lexington UofL	E 26 4 <u>Score</u> UK, 41-0 UK, 20-0 UK, 20-0 UK, 20-0 UK, 20-0 UK, 20-14 UofL, 13-10 UofL, 13-10 UofL, 38-14 UK, 68-34 UofL, 56-28 JofL, 40-34 (1 OT) UofL, 36-10 UK, 22-17
exington noxville exington noxville exington noxville exington noxville exington noxville exington noxville exington noxville exington noxville exington noxville exington noxville exington noxville exington noxville exington noxville exington noxville exington	UT, 27-0 UT, 19-0 UK, 27-0 UT, 13-0 UT, 46-0 UT, 19-0 UT, 20-7 UT, 26-0 UT, 26-13 UT, 26-13 UT, 21-7 UT, 14-0 UT, 13-6 Tied, 0-0 UT, 7-0 UT, 7-0 UT, 7-0 UT, 28-0 Tied, 14-14 UK, 27-21 UK, 14-13 UK, 20-7 UK, 20-7	1912 1913 1914 1915 1922 1924 1995 1996 1997 1998 1999 2000 2001 2002 2003	Record 3-1-0 3-1-0 4-2-0 3-1-1 4-2-0 0-0-0 0-0-0 0-0-0 0-0-0 0-0 0-0 0-0	FIRS1 EQUI SERIES UofL Record 2-0-0 0-3-0 1-2-1 0-2-0 0-0-0 0-0-0 0-0-0 0-0-0 0-0	NEETING SVILL NOV. TIED, 14-1 Exington UofL Lexington Lexington Lexington Lexington Lexington Lexington UofL Lexington UofL Lexington UofL Lexington	E 26 4 <u>Score</u> UK, 41-0 UK, 20-0 UK, 20-0 UK, 20-0 UK, 29-0 UK, 29-0 UK, 29-0 UK, 29-0 UK, 29-0 UK, 29-0 UK, 29-0 UK, 29-0 UK, 29-0 UK, 20-10 Uoft, 38-14 Uoft, 56-28 Joft, 40-34 (1 OT) Uoft, 36-10 UK, 32-17 Uoft, 40-24
exington noxville exington noxville exington noxville exington noxville exington noxville exington noxville exington noxville exington noxville exington noxville exington noxville exington noxville exington noxville exington noxville exington noxville exington noxville exington noxville exington noxville	UT, 27-0 UT, 19-0 UK, 27-0 UT, 13-0 UT, 14-0 UT, 19-0 UT, 20-7 UT, 26-0 UT, 26-13 UT, 26-0 UT, 26-3 UT, 26-0 UT, 26-0 UT, 13-6 Tied, 0-0 UT, 7-0 UT, 28-0 UT, 7-0 UT, 28-0 UT, 28-0 UT, 28-0 UT, 28-0 UT, 28-0 UT, 28-0 UT, 28-0 UT, 20-7 UK, 20-6 UK, 20-7 UK, 20-6 UK, 20-7 UK,	1912 1913 1914 1915 1922 1924 1995 1996 1997 1998 1999 2000 2001 2002 2003 2004	UK <u>Record</u> 3-1-0 3-1-0 4-2-0 3-1-1 2-0-0 0-0-0 0-0-0 0-0-0 0-0-0 0-0-0 0-0-0 0-0	FIRS1 WAY SERIES UofL Record 2-0-0 0-3-0 1-2-1 0-2-0 0-0-0 0-0-0 0-0-0 0-0-0 0-0-0 0-0	NEETING SVILL SVILL NOV. TIED, 14-14 Lexington UofL Lexington Lexington Lexington Lexington Lexington Lexington UofL Lexington UofL Lexington UofL Lexington UofL	E 26 4 <u>Score</u> UK, 41-0 UK, 20-0 UK, 20-0 UK, 20-0 UK, 73-0 UK, 29-0 UK, 29-0 UK, 29-0 UK, 29-0 UK, 29-0 UK, 29-0 UK, 28-14 Uoft, 38-14 Uoft, 38-14 UK, 38-24 UK, 68-34 Uoft, 56-28 Joft, 40-34 (1 OT) Uoft, 36-10 UK, 22-17 Uoft, 40-24 Uoft, 28-0
exington noxville exington noxville	UT, 27-0 UT, 19-0 UK, 27-0 UT, 13-0 UT, 46-0 UT, 19-0 UT, 33-0 UT, 20-7 UT, 26-13 UT, 21-7 UT, 26-13 UT, 21-7 UT, 26-0 UT, 7-0 UT, 13-6 Tied, 0-0 UT, 7-0 UT, 13-6 Tied, 14-14 UK, 23-0 UK, 20-7 UK, 20-7 UK, 20-7 UK, 20-7 UK, 20-6 UK, 20-10 UT, 26-16	1912 1913 1914 1915 1922 1924 1994 1995 1996 1997 1998 1999 2000 2001 2003 2004 2005	UK Record 3-1-0 5-1-0 4-2-0 0-0-0 0-0-0 0-0-0 0-0-0 0-0-0 0-0-0 0-0-0 0-0-0 0-0-0 0-0 0-0 0-0 0-0 0-0 0-0 0-0 0-0 0-0-0	FIRS1 EXPLOSE 100 FIRS1 EXPLOSE 100 EXPLOSE 100 EXPL	MEETING SVILL SVILL STIED, 14-1- Site Lexington UofL Lexington Lexington Lexington Lexington Lexington Lexington UofL Lexington UofL Lexington UofL Lexington UofL Lexington UofL Lexington	E 26 4 Score UK, 41-0 UK, 20-0 UK, 20-0 UK, 20-0 UK, 20-14 UK, 15-0 UK, 20-14 UGL, 13-10 UGL, 38-14 UGL, 38-14 UGL, 38-24 UGL, 36-10 UK, 22-17 UGL, 36-10 UK, 22-17 UGL, 36-10 UK, 22-17 UGL, 36-20 UGL, 32-24 UGL,
exington noxville exington noxville exington noxville exington noxville exington noxville exington noxville exington noxville exington noxville exington noxville exington noxville exington noxville exington noxville exington noxville exington noxville exington noxville exington noxville exington noxville exington noxville exington noxville exington noxville	$\begin{array}{c} UT, 27-0\\ UT, 19-0\\ UK, 27-0\\ UT, 13-0\\ UT, 13-0\\ UT, 34-0\\ UT, 34-0\\ UT, 20-7\\ UT, 26-1\\ UT, 20-7\\ UK, 20-6\\ UK, 20-0\\ Tied, 10-1\\ UK, 20-6\\ UK, 20-0\\ Tied, 10-10\\ UT, 26-16\\ UK, 12-10\\ \end{array}$	1912 1913 1914 1915 1922 1924 1995 1996 1997 1998 1999 2000 2001 2002 2003 2004	UK <u>Record</u> 3-1-0 3-1-0 4-2-0 3-1-1 2-0-0 0-0-0 0-0-0 0-0-0 0-0-0 0-0-0 0-0-0 0-0	FIRS1 WAY SERIES UofL Record 2-0-0 0-3-0 1-2-1 0-2-0 0-0-0 0-0-0 0-0-0 0-0-0 0-0-0 0-0	NEETING SVILL SVILL NOV. TIED, 14-14 Lexington UofL Lexington Lexington Lexington Lexington Lexington Lexington UofL Lexington UofL Lexington UofL Lexington UofL	E 26 4 <u>Score</u> UK, 41-0 UK, 42-0 UK, 20-0 UK, 20-0 UK, 20-0 UK, 20-0 UK, 20-14 UofL, 38-14 UofL, 38-24 UK, 68-34 UofL, 56-28 JofL, 40-34 (1 OT) UofL, 36-10 UK, 22-17 UofL, 28-0 UofL, 21-24 UofL, 28-0 UofL, 21-24 UofL, 28-24 UofL, 28-26 UofL, 28-24 UofL,
exington noxville exington noxville	UT, 27-0 UT, 19-0 UK, 27-0 UT, 13-0 UT, 13-0 UT, 13-0 UT, 33-0 UT, 20-7 UT, 26-0 UT, 26-13 UT, 21-7 UT, 14-0 UT, 7-0 UT, 13-6 Tied, 0-0 UT, 6-0 UT, 7-0 UT, 28-0 Tied, 14-14 UK, 27-21 UK, 20-7 UK, 20-7 UK, 20-7 UK, 20-7 UK, 20-0 Tied, 10-10 UT, 26-16 UK, 12-10 UT, 19-0	1912 1913 1914 1915 1924 1994 1995 1996 1997 1998 1999 2000 2001 2002 2003 2004 2005 2006	Record 3-1-0 3-1-0 4-2-0 3-1-1 4-2-0 0-0-0 0-0-0 0-0-0 0-0-0 0-0-0 0-0 0	FIRS1 LOUI SERIES SERIES UofL 2-0-0 0-2-0 0-0-0 0-2-0 0-0-0 0-2-0 0-0-0 0-	MEETING SVILL SITED, 14-1- TIED, 14-1- Lexington UofL Lexington Lexington Lexington Lexington Lexington Lexington UofL Lexington UofL Lexington UofL Lexington UofL Lexington UofL Lexington UofL Lexington	E 26 4 Score UK, 41-0 UK, 20-0 UK, 20-0 UK, 20-0 UK, 20-14 UK, 15-0 UK, 20-14 UGL, 13-10 UGL, 38-14 UGL, 38-14 UGL, 38-24 UGL, 36-10 UK, 22-17 UGL, 36-10 UK, 22-17 UGL, 36-10 UK, 22-17 UGL, 36-20 UGL, 32-24 UGL,
exington noxville exington noxville	UT, 27-0 UT, 19-0 UK, 27-0 UT, 13-0 UT, 46-0 UT, 19-0 UT, 20-7 UT, 26-0 UT, 26-13 UT, 21-7 UT, 12-0 UT, 13-6 Tied, 0-0 UT, 7-0 UT, 13-6 Tied, 0-0 UT, 7-0 UT, 7-0 UT, 28-0 Tied, 14-14 UK, 23-0 UT, 20-7 UK, 20-6 UK, 20-6 UK, 20-6 UK, 20-0 Tied, 10-10 UT, 26-16 UK, 12-10 UT, 19-0 UT, 19-0 UT, 19-0 UT, 19-0 UT, 19-0 UT, 19-0 UT, 19-0 UT, 19-0 UT, 19-0 UT, 19-0 UK, 12-7	1912 1913 1914 1915 1922 1924 1994 1995 1996 1997 1998 1999 2000 2001 2002 2003 2004 2005 2006 2007	UK Record 3-1-0 3-5-1-0 4-2-0 3-1-1 2-0-0 0-0-0 0-0-0 0-0-0 0-0-0 0-0 0-0 0	FIRS1 EQUI SERIES UofL Record 2-0-0 0-3-0 0-2-0 0-0-0 0-0-0 0-0-0 0-0-0 0-0-0 0-0-0 0-0	MEETING SVILL SVILL TIED, 14-1- Site Lexington UofL Lexington Lexington Lexington Lexington Lexington UofL Lexington UofL Lexington UofL Lexington UofL Lexington UofL Lexington UofL Lexington UofL	E 26 4 Score UK, 41-0 UK, 20-0 UK, 22-0 UK, 22-0 UK, 25-0 UK, 29-0 UK, 29-0 UK, 20-14 UofL, 13-10 UofL, 38-14 UK, 68-34 UofL, 56-28 UofL, 40-34 (1 OT) UofL, 36-10 UK, 22-17 UofL, 28-0 UofL, 21-24 UofL, 21-
exington noxville exington noxville	UT, 27-0 UT, 19-0 UK, 27-0 UT, 13-0 UT, 13-0 UT, 46-0 UT, 19-0 UT, 20-7 UT, 26-1 UT, 26-1 UT, 26-1 UT, 26-1 UT, 26-0 UT, 26-0 UT, 26-0 UT, 7-0 UT, 13-6 Tied, 0-0 UT, 7-0 UT, 14-0 UT, 7-0 UT, 28-0 Tied, 14-14 UK, 27-21 UK, 20-7 UK, 20-7 U	1912 1913 1914 1915 1922 1924 1995 1996 1997 1998 1999 2000 2001 2002 2003 2004 2005 2006 2007 2008	UK Record 5-1-0 5-1-0 4-2-0 0-0-0 0-0-0 0-0-0 0-0 0-0 0-0	FIRS1 EXPLOSE EXPLO	NEETING SVILL SVILL Site Lexington UofL Lexington Lexington Lexington Lexington Lexington Lexington Lexington Lexington UofL Lexington UofL Lexington UofL Lexington UofL Lexington UofL	E 26 4 <u>Score</u> UK, 41-0 UK, 20-0 UK, 20-0 UK, 20-0 UK, 20-0 UK, 20-10 UK, 38-14 UK, 38-24 UK, 40-34 (1 OT) UGfL, 30-24 UofL, 30-24 UFL, 30-2
exington noxville exington noxville	UT, 27-0 UT, 19-0 UK, 27-0 UT, 13-0 UT, 13-0 UT, 34-0 UT, 20-7 UT, 26-0 UT, 26-13 UT, 21-7 UT, 14-0 UT, 7-0 UT, 13-6 Tied, 0-0 UT, 6-0 UT, 7-0 UT, 28-0 Tied, 14-14 UK, 27-21 UK, 20-7 UK, 20-7 UK, 20-7 UK, 20-7 UK, 20-0 Tied, 10-10 UT, 26-16 UK, 12-10 UT, 19-3 UT, 19-3 UT, 19-3 UT, 19-3 UT, 19-3 UT, 28-19	1912 1913 1914 1915 1922 1924 1995 1996 1997 1998 1999 2000 2001 2002 2003 2004 2005 2006 2007 2008 2009	UK Record 3-1-0 5-1-0 4-2-0 0-0-0-0 0-0-0-0 0-0-0 0-0-0 0-0-0-0 0-0 0-0-0 000000	FIRS1 EXACT SERIES SERIES UofL Record 2-0-0 0-3-0 0-2-0 0-0-0 0	MEETING SVILL SITED, 14-14 TIED, 14-14 Exington UofL Lexington Lexington Lexington Lexington Lexington UofL Lexington UofL Lexington UofL Lexington UofL Lexington UofL Lexington UofL Lexington UofL Lexington UofL Lexington	E 26 4 Score UK, 41-0 UK, 20-0 UK, 20-0 UK, 20-0 UK, 20-0 UK, 20-0 UK, 20-0 UK, 20-14 UofL, 13-10 UofL, 38-14 UK, 88-34 UofL, 56-28 JofL, 40-34 (1 OT) UofL, 36-10 UK, 22-17 UofL, 40-24 UofL, 31-24 UofL, 31-24 UofL, 59-28 UK, 40-34 UK, 27-2 UK, 31-27
exington noxville exington noxville	UT, 27-0 UT, 19-0 UK, 27-0 UT, 13-0 UT, 13-0 UT, 19-0 UT, 20-7 UT, 26-0 UT, 20-7 UT, 26-0 UT, 26-13 UT, 21-7 UT, 14-0 UT, 12-0 UT, 13-6 Tied, 0-0 UT, 7-0 UT, 28-0 UT, 7-0 UT, 28-0 UT, 20-7 UK, 20-6 UK, 20-6 UK, 20-6 UK, 20-6 UK, 20-6 UK, 20-6 UK, 20-6 UK, 20-6 UK, 20-6 UK, 20-7 UK, 20-6 UK, 20-7 UK,	1912 1913 1914 1915 1922 1924 1995 1996 1997 1998 1999 2000 2001 2002 2003 2006 2007 2008 2009 2010	Record 3-1-0 3-1-0 4-2-0 3-1-1 2-1-1 2-2-0 0-0-0 0-0-0 0-0-0 0-0 0-0 0-0 0-0	FIRS1 VAY SERIES UofL Record 2-0-0 0-3-0 1-2-1 0-3-0 1-2-1 0-0-0 0-0-0 0-0-0 0-0-0 0-0 0-0	NEETING SVILL SITED, 14-1 Exington UofL Lexington Lexington Lexington Lexington Lexington Lexington UofL Lexington UofL Lexington UofL Lexington UofL Lexington UofL Lexington UofL Lexington UofL Lexington UofL Lexington UofL Lexington UofL Lexington UofL	E 26 4 26 4 26 4 26 26 26 26 26 26 26 26 26 26
exington noxville exington noxville	UT, 27-0 UT, 19-0 UK, 27-0 UT, 13-0 UT, 13-0 UT, 46-0 UT, 20-7 UT, 20-7 UT, 26-0 UT, 26-1 UT, 21-7 UT, 14-0 UT, 20-7 UT, 14-0 UT, 7-0 UT, 13-6 Tied, 0-0 UT, 7-0 UT, 28-0 Tied, 14-14 UK, 27-21 UK, 20-6 UK, 20-0 UK, 20-6 UK, 20-0 UK, 20-0 UK, 20-6 UK, 20-0 UT, 19-0 UT, 19-0 UT, 19-0 UT, 19-0 UT, 19-0 UT, 19-0 UT, 19-0 UK, 12-7 UT, 19-3 UT, 28-7 UT, 19-3 UT, 12-7 UT, 12-7	1912 1913 1914 1915 1922 1924 1995 1996 1997 1998 2000 2001 2002 2003 2004 2006 2007 2008 20000 2010 2010 2011	UK <u>Record</u> 3-1-0 5-1-0 4-2-0 0-0-0 0-0-0 0-0-0 0-0-0 0-0 0	FIRS1 EXPLOSE FIRST	MEETING SVILL SVILL TIED, 14-1- Site Lexington UofL Lexington Lexington Lexington Lexington Lexington Lexington UofL Lexington UofL Lexington UofL Lexington UofL Lexington UofL Lexington UofL Lexington UofL Lexington UofL Lexington UofL Lexington UofL Lexington	.E 26 4 Score UK, 41-0 UK, 20-0 UK, 20-0 UK, 20-0 UK, 20-0 UK, 20-0 UK, 20-14 UofL, 13-10 UofL, 13-10 UofL, 38-14 UofL, 38-14 UofL, 38-14 UofL, 38-14 UofL, 36-34 UofL, 56-28 UofL, 36-10 UofL, 26-24 UofL, 28-0 UofL, 21-24 UofL, 28-0 UofL, 31-24 UofL, 31-24 UofL, 31-24 UofL, 31-24 UK, 40-34 UK, 27-2 UK, 31-27 UK, 31-27 U
exington noxville exington noxville	$\begin{array}{c} UT, 27-0\\ UT, 19-0\\ UK, 27-0\\ UT, 13-0\\ UT, 13-0\\ UT, 34-0\\ UT, 26-1\\ UT, 26-1\\ UT, 26-1\\ UT, 26-3\\ UT, 28-3\\ UK, 27-3\\ UK, 27-3\\ UK, 27-3\\ UK, 27-3\\ UK, 20-3\\ UK, 20-3\\$	1912 1913 1914 1915 1922 1924 1995 1996 1997 1998 1999 2000 2001 2002 2003 2006 2007 2008 2009 2010 2011 2012	UK Record 3-1-0 5-1-0 0-0-0-0 0-0-0-0 0-0-0-0 0-0-0-0 0-0-0-0 0-0-0-0 0-0-0-0-0 0-0-0-0-0-0 0-	FIRS1 EXACT SERIES SERIES UofL Record 2-0-0 5-0-0 0-3-0 0-2-0 0-0-0 0	MEETING SVILL SITED, 14-14 TIED, 14-14 TIED, 14-14 Exington UofL Lexington Lexington Lexington Lexington Lexington UofL Lexington Lexi	E 26 4 Score UK, 41-0 UK, 20-0 UK, 20-0 UK, 20-0 UK, 20-0 UK, 20-0 UK, 20-0 UK, 20-14 UofL, 13-10 UofL, 13-10 UofL, 38-14 UofL, 56-28 UofL, 40-24 UofL, 56-28 UofL, 40-24 UofL, 31-24 UofL, 31-24 UofL, 24-17 UK, 21-17 UofL, 21-14 UofL, 22-14
exington noxville exington noxville	UT, 27-0 UT, 19-0 UK, 27-0 UT, 13-0 UT, 13-0 UT, 33-0 UT, 20-7 UT, 26-0 UT, 26-13 UT, 26-0 UT, 26-3 UT, 26-0 UT, 26-0 UT, 14-0 UT, 14-0 UT, 7-0 UT, 14-0 UT, 7-0 UT, 28-0 UT, 28-0 UT, 28-0 UT, 28-0 UK, 20-7 UK, 20-6 UK, 20-7 UK,	1912 1913 1914 1915 1922 1924 1995 1996 1997 1998 1999 2000 2001 2005 2006 2007 2008 2009 2010 2011 2012 2013	Record 3-1-0 3-1-0 4-2-0 3-1-1 2-1-1 2-2-0 0-0-0 0-0-0 0-0-0 0-0 0-0 0-0 0-0	FIRS1 SERIES SERIES UofL 2-0-0 2-0-0 0-2-0 0-2-0 0-2-0 0-0-0 0	NEETING SVILL SITED, 14-14 Exington UofL Lexington UofL Lexington Lexington Lexington Lexington Lexington UofL Lexington UofL Lexington UofL Lexington UofL Lexington UofL Lexington UofL Lexington UofL Lexington UofL Lexington UofL Lexington UofL Lexington UofL Lexington UofL Lexington UofL	E 26 4 26 4 26 4 26 26 26 26 26 26 26 26 26 26
exington noxville exington noxville	UT, 27-0 UT, 19-0 UK, 27-0 UT, 13-0 UT, 46-0 UT, 19-0 UT, 20-7 UT, 26-0 UT, 26-1 UT, 26-0 UT, 26-1 UT, 21-7 UT, 14-0 UT, 20-7 UT, 14-0 UT, 7-0 UT, 13-6 Tied, 0-0 UT, 7-0 UT, 28-0 Tied, 14-14 UK, 27-21 UK, 20-6 UK, 20-7 UT, 19-3 UT, 19-7 UT, 19-3 UT, 12-7 UT, 12-7 UT, 24-7 UT, 24-7	1912 1913 1914 1915 1922 1924 1995 1996 1997 1998 1999 2001 2002 2004 2005 2007 2008 2009 2010 2011 2012 2012 2013 2014	UK Record 5-1-0 5-1-0 4-2-0 0-0-0 0-0-0 0-0-0 0-0 0-0 0-0	FIRS1 EXACP SERIES UofL Record 0-3-0 0-3-0 0-3-0 0-3-0 0-3-0 0-3-0 0-0-0 0	MEETING SVILL SVILL SITED, 14-12 TIED, 14-12 TIED, 14-12 Exington UofL Lexington Lexington Lexington Lexington Lexington UofL Lexington UofL Lexington UofL Lexington UofL Lexington UofL Lexington UofL Lexington UofL Lexington UofL Lexington UofL Lexington UofL Lexington UofL Lexington UofL Lexington UofL Lexington UofL	E 26 4 Score UK, 41-0 UK, 20-0 UK, 20-0 UK, 20-0 UK, 20-0 UK, 20-0 UK, 20-14 UofL, 13-10 UofL, 13-10 UofL, 38-14 UK, 68-34 UofL, 56-28 JofL, 40-34 (107) UofL, 36-10 UK, 22-17 UofL, 31-24 UofL, 28-0 UofL, 28-0 UofL, 28-2 UK, 40-34 UofL, 28-2 UK, 20-2 UK, 20
exington noxville exington noxville	$\begin{array}{c} UT, 27-0\\ UT, 19-0\\ UK, 27-0\\ UT, 13-0\\ UT, 13-0\\ UT, 34-0\\ UT, 34-0\\ UT, 26-1\\ UK, 20-2\\ UK, 20-0\\ UT, 20-7\\ UK, 20-6\\ UK, 6-2\\ UK, 20-0\\ UT, 20-7\\ UK, 20-6\\ UK, 6-2\\ UK, 20-0\\ UT, 20-7\\ UK, 20-6\\ UK, 20-1\\ UK, 20-7\\ U$	1912 1913 1914 1915 1922 1924 1995 1996 1997 1998 1999 2000 2001 2005 2006 2007 2008 2009 2010 2011 2012 2013 2014 2015	UK Record 5-1-0 5-1-0 4-2-0 0-0-0 0-0-0 0-0-0 0-0 0-0 0-0	FIRS1 LOUI SERIES SERIES UofL 2-0-0 0-2-0 0-0-0 0-	MEETING SVILL SVILL SITED, 14-12 TIED, 14-12 TIED, 14-12 Exington UofL Lexington Lexington Lexington Lexington Lexington UofL Lexington UofL Lexington UofL Lexington UofL Lexington UofL Lexington UofL Lexington UofL Lexington UofL Lexington UofL Lexington UofL Lexington UofL Lexington UofL Lexington UofL Lexington UofL	E 26 4 Score UK, 41-0 UK, 20-0 UK, 20-0 UK, 20-0 UK, 20-0 UK, 20-0 UK, 20-14 UofL, 13-10 UofL, 13-10 UofL, 38-14 UK, 68-34 UofL, 56-28 JofL, 40-34 (107) UofL, 36-10 UK, 22-17 UofL, 31-24 UofL, 28-0 UofL, 28-0 UofL, 28-2 UK, 40-34 UofL, 28-2 UK, 20-2 UK, 20
exington noxville exington noxville	$\begin{array}{c} UT, 27-0\\ UT, 19-0\\ UK, 27-0\\ UT, 19-0\\ UT, 13-0\\ UT, 13-0\\ UT, 26-0\\ UT, 20-7\\ UT, 26-1\\ UT, 28-0\\ UT, 28-1\\ UK, 28-1\\ UT, 19-3\\ UT, 19-3\\ UT, 19-3\\ UT, 12-7\\ UT, 12-7\\$	1912 1913 1914 1915 1922 1924 1995 1996 1997 1998 1999 1997 2000 2001 2002 2004 2005 2007 2008 2001 2010 2011 2012 2013 2014 2015 Seriel	UK Record 5-1-0 5-1-0 4-2-0 0-0-0 0-0-0 0-0-0 0-0 0-0 0-0	FIRS1 EQUI ECOU ERECOLD SERIES UofL Record 0-0-0 0	MEETING SVILL SVILL SITED, 14-12 TIED, 14-12 TIED, 14-12 Exington UofL Lexington Lexington Lexington Lexington Lexington UofL Lexington UofL Lexington UofL Lexington UofL Lexington UofL Lexington UofL Lexington UofL Lexington UofL Lexington UofL Lexington UofL Lexington UofL Lexington UofL Lexington UofL Lexington UofL	E Score UK, 41-0 UK, 20-0 UK, 20-0 UK, 20-0 UK, 20-0 UK, 20-0 UK, 20-0 UK, 20-0 UK, 20-14 UofL, 13-10 UofL, 13-10 UofL, 38-14 UK, 68-34 UofL, 56-28 JofL, 40-34 (107) UofL, 36-10 UK, 22-17 UofL, 31-24 UofL, 28-0 UofL, 28-2 UK, 40-34 UofL, 50-28 UK, 40-34 UofL, 50-28 UK, 40-34 UofL, 50-28 UK, 40-34 UOFL, 50-28 UK, 40-34 UOFL, 50-28 UK, 40-34 UOFL, 50-28 UK, 40-34 UCFL, 50-28 UCFL, 5
exington noxville exington noxville	$\begin{array}{c} UT, 27-0\\ UT, 12-0\\ UK, 27-0\\ UK, 27-0\\ UT, 13-0\\ UT, 46-0\\ UT, 13-0\\ UT, 26-1\\ UT, 20-7\\ UT, 26-1\\ UT, 20-7\\ UT, 26-1\\ UT, 28-0\\ UT, 20-7\\ UT, 28-0\\ UT, 28-1\\ UT, 28-1\\$	1912 1913 1914 1915 1922 1924 1995 1996 1997 1998 1999 2000 2001 2005 2006 2007 2008 2009 2010 2012 2013 2014 Seriet Gurrere at Lexis	Record 3-1-0 3-1-0 4-2-0 3-1-1 4-2-0 0-0-0 0-0-0 0-0-0 0-0 0-0 0-0	FIRS1 LOUI SERIES SERIES UofL 2-0-0 0-2-0 0-2-0 0-2-0 0-2-0 0-0-0 0-0	MEETING SVILL SITED, 14-14 TIED, 14-14 Exington UofL Lexington UofL Lexington Lexington Lexington Lexington UofL Lexington Lexin	E Score UK, 41-0 UK, 20-0 UK, 20-0 UK, 20-0 UK, 20-0 UK, 20-0 UK, 20-0 UK, 20-0 UK, 20-14 UofL, 13-10 UofL, 13-10 UofL, 38-14 UK, 68-34 UofL, 56-28 JofL, 40-34 (107) UofL, 36-10 UK, 22-17 UofL, 31-24 UofL, 28-0 UofL, 28-2 UK, 40-34 UofL, 50-28 UK, 40-34 UofL, 50-28 UK, 40-34 UofL, 50-28 UK, 40-34 UOFL, 50-28 UK, 40-34 UOFL, 50-28 UK, 40-34 UOFL, 50-28 UK, 40-34 UCFL, 50-28 UCFL, 5
exington noxville exington noxville	$\begin{array}{c} UT, 27-0\\ UT, 19-0\\ UK, 27-0\\ UT, 13-0\\ UT, 13-0\\ UT, 34-0\\ UT, 34-0\\ UT, 26-1\\ UK, 20-2\\ UK, 20-0\\ UT, 28-0\\ UT, 20-7\\ UK, 20-6\\ UK, 20-0\\ UT, 20-7\\ UK, 20-7\\$	1912 1913 1914 1915 1922 1924 1995 1996 1997 1998 1999 2000 2001 2005 2006 2007 2008 2009 2010 2012 2013 2014 Seriet Gurrere at Lexis	Record 3-1-0 3-1-0 4-2-0 3-1-1 4-2-0 0-0-0 0-0-0 0-0-0 0-0 0-0 0-0	FIRS1 LOUI WAY SERIES UofL Record 2-0-0 5-0-0 0-3-0 0-2-0 0-0-0 0-0-0 0-0-0 0-0-0 <	MEETING SVILL SITED, 14-14 TIED, 14-14 Exington UofL Lexington UofL Lexington Lexington Lexington Lexington UofL Lexington Lexin	E Score UK, 41-0 UK, 20-0 UK, 20-0 UK, 20-0 UK, 20-0 UK, 20-0 UK, 20-0 UK, 20-0 UK, 20-14 UofL, 13-10 UofL, 13-10 UofL, 38-14 UK, 68-34 UofL, 56-28 JofL, 40-34 (107) UofL, 36-10 UK, 22-17 UofL, 31-24 UofL, 28-0 UofL, 28-2 UK, 40-34 UofL, 50-28 UK, 40-34 UofL, 50-28 UK, 40-34 UofL, 50-28 UK, 40-34 UOFL, 50-28 UK, 40-34 UOFL, 50-28 UK, 40-34 UOFL, 50-28 UK, 40-34 UCFL, 50-28 UCFL, 5
exington noxville exington noxville	$\begin{array}{c} UT, 27-0\\ UT, 12-0\\ UK, 27-0\\ UK, 27-0\\ UT, 13-0\\ UT, 46-0\\ UT, 13-0\\ UT, 26-1\\ UT, 20-7\\ UT, 26-1\\ UT, 20-7\\ UT, 26-1\\ UT, 28-0\\ UT, 20-7\\ UT, 28-0\\ UT, 28-1\\ UT, 28-1\\$	1912 1913 1914 1915 1922 1924 1995 1996 1997 1998 1999 2000 2001 2005 2006 2007 2008 2009 2010 2012 2013 2014 Seriet Gurrere at Lexis	Record 3-1-0 3-1-0 4-2-0 3-1-1 4-2-0 0-0-0 0-0-0 0-0-0 0-0 0-0 0-0	FIRS1 LOUI SERIES SERIES UofL 2-0-0 0-2-0 0-2-0 0-2-0 0-2-0 0-0-0 0-0	MEETING SVILL SITED, 14-14 TIED, 14-14 Exington UofL Lexington UofL Lexington Lexington Lexington Lexington UofL Lexington Lexin	E Score UK, 41-0 UK, 20-0 UK, 20-0 UK, 20-0 UK, 20-0 UK, 20-0 UK, 20-0 UK, 20-0 UK, 20-14 UofL, 13-10 UofL, 13-10 UofL, 38-14 UK, 68-34 UofL, 56-28 JofL, 40-34 (107) UofL, 36-10 UK, 22-17 UofL, 31-24 UofL, 28-0 UofL, 28-2 UK, 40-34 UofL, 50-28 UK, 40-34 UofL, 50-28 UK, 40-34 UofL, 50-28 UK, 40-34 UOFL, 50-28 UK, 40-34 UOFL, 50-28 UK, 40-34 UOFL, 50-28 UK, 40-34 UCFL, 50-28 UCFL, 5

UT, 29-14

KENTUCKY

201

HŁ.



Anderson, Tom 1967

ALL-TIME LETTERMEN

George Adams UK's 4th all-time leading rusher; selected in first round of 1984 NFL draft.

A

Abbot, Bob 1967 Abdullah, Muhammad 2002-03-04-05 Abney, Derek 2000-01-02-03 Abraham, Richard 1980-81-82 Abren, Ricky 2004-05-06 Acham, Cheddi 1998-99 Acheson, Kevin 1974 Adair, George 1905-06-07 Adams, Brian 2010-11 Adams, E.J. 2006-07-08 Adams, George 1981-82-83-84 Adams, Greg, Mgr. 1984-85 Adams, Richard 1980 Adams, Vic 1986-87-88 Adeyemi, Eric 2008-09 Adkins, Tommy 1951-52-53 Agboke, Adetayo 2001-02 Ahmad, Kamaal 2002, 04 Aitcheson, Michael 2003-04-05-06 Alaman, Paul, Mgr. 1986 Aldridge, Burton 1930-32-33 Alexander, Barry 1983-84-85 Alexander, James 2005-06, 08 Alford, Smith 1893-94-95-96 Ali. Dele 1994-95-96-97 Allen Bill 1988 Allen, Dougie 1998-99-2000-01 Allen, Ermal 1939-40-41 Allen, Josh 2015 Allen, Moncell 2007-08-09-10 Allen, Rich 1971-72-73 Allgeier, Todd 1987 Althaus, Carl 1941-42 Alvarez, Jack 1971-72-73 Amerson, Glenn 1982-83 Amshoff, Jay 1988 Anderson, Chad 2002-03-04 Anderson, H.C. 1893 Anderson, Tobin 1996

Andrews, Ken 1929-30-31 Andrighetti, John 1963-64-65 Ansley, Ben 1980 Antonini Frank 1964-65-66 Archer, Jeff 2005 Arenstein, Leo 1944 Ariza, Dan 1993-94 Arling, Eric 2000 Armstead, Brad 1989-90-91-92 Arnold, Chuck 1966 Arnsparger, Bill 1944 Arulogun, Shamseldeen 1997 Ashcraft, Drew 2000 Asher, A.J. 1897 Asher, G.M. 1895 Asher, Letcher 1932 Askin, Mark 1991-92-93-94 Asafo-Adjei, George 2015 Atkins, Bob 1909 Atkins, Presley 1902,1904-05 Atwell, Travis 2002 Aumiller, Grant 2014 Aumiller, Jordan 2010-11-12-13 Ayers, Clarence 1933-34-35



Babb, Jim 1946-47 Bablitz, August A. 1910-11 Bach, Stanley 1932-33 Badet, Jeff 2013, 15 Baer, Stanley 1905-06 Bailey, Cliff 1997 Bailey, J.Y. (Bill) 1913-14 Bailey, Joe 1938-39-40 Bailey, John 1952 Bailey, Mychal 2010-11 Bair, Dave 1967-68

Baird, M. 1905

Baird, Charles N. 1892

Baity, Derrick 2015 Baker, Al 1988-89-90 Baker, Dorian 2014-15 Ball. Sam 1963-64-65 Ball, Shane 1991, 94 Ball, Steven 2009 Banks, Jeff 1983 Barclay, Trey 2004 Barker, Drew 2015 Barnett, James 1945 Bartlett, Tom 1918 Bassitt, Bob 1952 Bastin, A.L. 1918 Bates, Ben 2006 Baugh, Frank 1921 Beal, Dick 1944 inductee after 26 seasons. Beard, Dick 1968-69 Beard, T.W. 1904 Beatty, Jerry 1954 Beck, Norman 1942 Beeler, Bob 1940-41 Beets, Jess 2007-08 Beirne, Mike 1967 Bell, Quincy 1995 Belt. Svlvan 1926-27 Baird, Kerry 1980-81-82-83



All-America athlete Randall Cobb played three seasons at Kentucky before being drafted by the Green Bay Packers in 2011. He continued to work on his degree while playing in the NFL, graduating in May of 2016 with a degree in community and leadership development.

Ŧ

KENTUCKY

202

Baldwin, John 1950-51-52 Bankhead, Terrell 2005-06 Barbee, Dick 1907-08-09 Barga, Ray 1971-72-73 Barnes, Coleman 2000-01-02 Barnett, Oliver 1986-87-88-89 Barrington, John 1976 Bartos, Bill 1973-74-75 Bassett, Jed 1999-2000-01-02 Baugh, Walte 1917-18 Baughman, Bob 1929-30 Bayless, T. Gardner 1924 Beach, Arliss 2002-03-04-05 Beadles, Terry 1965-66-67 Becherer. Tom 1963-64-65 Beehn, Zane 1990-91-92-93 Begley, Taylor 2002-03-04-05 Beirne, Mike 1998-99-2000-01 Bell, Jerry 1988-89-90-91 Bennett, Bob 1954-55-56 Bennett, Leeman 1958-59-60 Benson, Pascal 1957-58-59 Bentley, Charles 1946-47-48-49 Bentley, Jerry 1969-70-71 Benton, Mikie 2010-11-12 Benzinger, Craig 1986,88-89 Bernard, Chris 2002-03 Berringer, David 1994-96-97-98 Berry, Dorion 1996 Berry, Steve 1990-91-93 Beshara, Mike 1999 Betz, Damon 1991-92 Bezuk, Bob 1949 Bickel, Arthur 1927 Bickel, George 1930 Bilberry, Darren 1987-88-89 Bird, Ben 1995-96 Bird, Billy 1961 Bird, Calvin 1958-59-60 Bird, Rodger 1963-64-65 Bishop, Darryl 1971-72-73 Bishop, Fred 1973-74 Bitler, Todd 1983 Bivin, Arvon 1953 Black, Billy 1940 Black, Harold 1936-37-38 Black, Marvin 1905 Blackburn, Charles 1967-68 Bland, Leroy 1918 Blanda, George 1945-46-47-48 Blanton, Jerry 1974-75-76-77 Blaylock, Daron 2012-15

Blaylock, Sefo 2006 Blaylock, Zack 2012, 15 Blevins, Ralph 1932 Blizzard, Bobby 1999-2000 Blocker Dick 1957-58 Blue, Javess 2013-14 Bocard, Ken 1961-62-63 Boeckmann, Steve 1984 Bogue, Ross 2006-07-08-09 Bojalad, Ron 1982-83 Bolden, John 1987-88-89-90 Boller, Bill 1946-47-48-49 Bond, Dave 1979-80-81 Bond, Octavius 2000 Bone, Blake 2014-15 Bonner, Dusty 1997, 99 Booker, Brad 2003-04 Booker, Karl 2004-05-06 Boone, Aaron 2001-02 Boone, George 1957-58-59 Booth, Scott 1989 Borden, Steven 2013-14 Bosse, Joe 1935-36-37 Boston, Bill 1937,39 Boswell, M.T. 1893 Boulware, Mike 1967-68-69 Bow. John 1976-77-78-79 Bowen, James 1980,82 Bowens, Cecil 1970-7 Bowie, Jeremy 1997-98-99-2001 Bowie, Jim 1958 Bowland, Trey 2007, 09 Bowling, Willie L. 1901 Boyd, Aaron 2008, 2011-12 Boyd, Bert 1921 Boyd, Jim 1958 Boyd, Leman 1993-95-96 Boyd, Lester 1975-76, 78-79 Boyd, Ritchie 1977-78-79 Boyd, Shane 2001-02-03-04 Boyle, Tom 1981 Bozick, Bruce 1984-85 Bradley, Chuck 1989-90-91-92 Bradshaw, Charlie 1946-47-48-49 Brady. Jeff 1988-89-90 Brandel, Joe 1961 Brandstetner, "Brandy" 1911 Bransom, Ben Jr. 1973-74 Branson, Don 1905 Branum, Matt 1989-90-91-92 Brause, Tyler 2011-12-13-14 Brazley, Nik 2010-11 Brewer, Bruce 1904-05-06 Brewer. Ted 1922 Britt, Andy 1992-93-95 Brittain, John 1915-16-17 Britton, Donnie 1966-67 Brock, Lafayette, Mgr. 1896 Brock, Mark 1987 Brockman, G.F. 1907 Bronston, Jake 1929-30 Brooks, Bobby 1948-49 Brooks, Effley 1979-80-81-82 Brooks, Randy 1976-77-78,80 Broughton, Chuck 1988-89 Brown, Antoine 2006 Brown, Bob 1962-63-64 Brown, Dave 1939-40-41 Brown, Harry 1939-40-41 Brown, Herbert W. Jr. 1928 Brown, Jack 1971 Brown, Jim 1993 Brown, Kory 2012-13 Brown, Locky 1955 Brown, Matt 1998-99-2000-01 Brown, Neal 1998, 2000 Brown, Paul 1913

Browning, Alfonzo 1992-93 Browning, Charles 1946-47 Brueck, Joe 1959 Bruno, Al 1948-49-50 Brush Tommy 1961 Bryan, Daniel B., Mgr. 1925 Bryan, Joel 2000 Bryan, John 1892-93-94 Bryant, Charles (Perky) 1961-62-63 Bryant, Cisco 1983-84-85 Bryant, Joe 1976-77 Bryant, Gene 1934 Bryant, Thomson, Mgr. 1907 Bryant, Warren 1973-74-75-76 Buban, Gerald 1977 Buchanan, Don 1957 Burbage, Cornell 1984-85-86 Burden, Chandler 2008-09-10-11 Burden, Randall 2008-09-10-11 Burford, Mike 1980 Burke, Matt 1999 Burke, Randy 1974-75-76 Burks, Albert 1988-89 Burnam, Buzz 1970-71-72 Burnett, Daniel 2001-02-03 Burnett, Ed 1951 Burns, Vincent 2002-03-04 Burrell, Stacey 1981-82-83-84 Burress, Leonard 2000-01-02-03 Burton, Keenan 2003, 05-06-07 Bushong, Bill 1970-71 Butler, Bob 1959-60-61 Butler, Jack 1954-55-56 Butler, Jonathan 2002 Butler, Miles 2015 Bwenge, Alexis 2002-03-04-05 Byrd, Robert 1980



Sonny Collins UK's all-time leading rusher with 3,835 yards; played one vear in NFL

С

Cahill, Mike 1988 Cain, Ronnie 1957-58-59 Caldwell, Carmichael 1983-84-85 Calhoun, Paul 1982-83-84 Callahan, Ray 1953-54-55 Collins, William Thomas 2015 Calvert, Tim 1991-92-93 Cambron, Jim 1957-58 Cammack, A.B. (Red), Mgr. 1922 Cammack. Jim 1921-22-23.25 Campassi, Steve 1972-73-74-75 Campbell, Bill 1990-91-92 Campbell, J. 1909-10 Campbell, James 1897 Campbell, Jim 1978-79-80-81 Campbell, Kenton 1944-45 Campbell, Mark 1971 Campbell, Tom 1895-96 Campbell, Walter 1900,02 Cannon, Willie 1991-92-93 Carboni. Steve 1973 Cardwell, Denny 1963 Cardwell, J.W. 1908 Carey, George B. 1892-93-94-95 Carlig. Clvde 1952.55 Carnahan, Jaes W. 1892,94-95 Carnes, Wilce 1938-39 Carney, Conrad 1986 Carpenter, Bruce 1976 Carpenter, W.T., Mgr. 1897 Carr, Ray 1973-74-75-76 Carrithers, William S. 1912

Carroll, Arvel Jr. 1970-71-72 Carroll, Mike 1966, Mgr. 1967 Carson, Don 1961 Carter, Howard 1992-93-94 Carter, Jimmy 1995-96-97-98 Carter, Larry 1975,77-78-79 Cartwright, Bill 1966-67-68 Caruthers, Dan 1993-94 Casner, Jack 1942 Cason, Ron 1974-75-76-77 Cassady, Tom 1932-33 Cassity, Michael E. 1966 Cassity, Michael L. 1973-74 Caudell, Chris 1982-83 Caudill, Jeremy 2000-01-02-03 Cavana, James (Bud) 1929-30-31 Cecil, Anthony 2007, 09 Chambers, Bill 1944-45-46 Chambers, J.S. 1909-10-11-12 Chandler, Lawrence, Mgr. 1980-83 Chandler. Mel 1959-60-61 Chandler, Pat, Mgr. 1984 Chaney, Robb 1977-78-79 Chapala, Tom 1965 Chapman Dave 1961 Charles, Dick 1957 Chatelain, Keith 2000-01-02 Chatmon, Mark 1991-92-93 Chenault, Chris 1985-86-87-88 Chisholm, O.B. 1906 Chism Mike 1988-89 Claiborne, Brent 1993 Claiborne, George 1951 Claiborne, Jerry 1946, 48-49 Clark, Darrin 1995-96-97 Clark, Emery 1949-50-51 Clark loe 1996 Clark, Neal 1989-90-91 Clark, Terry 1964-65 Clark, Tom 1970-71-72 Clark, W.F. 1907-08 Clarke, C.C. 1897-98-99-1900 Clay, Jim 1908 Clayton, R.S. 1915 Clayton, Terry 2005-06-07 Clements, Earle 1916 Clemons, Josh 2011 Clymer, Lee 1971 Cobb, Ashton 2006-07-08-09 Cobb, Randall 2008-09-10 Cobb, Robert 1980 Cobbins, Bookie 2012 Cobble, Mister 2011-12-13 Cochran, Curt 1983 Cochran, Gary 1959-60-61 Cochran, Mickey 1979-80 Coleman, Christian 2011-12-13-14 Coleman, Kevin 1995-96-97-98 Coleman, Sam 1905-06 Coleman, Tommy 1936 Colker, Max 1928-29-30 Collins, Bill 1911 Collins, Carlos 1991-92, 94-95 Collins, Daryl 2012-13 Collins. Jon 1990-91-93 Collins, Sonny 1972-73-74-75 Collins, Will Tom 2015 Collier, Bob 1955-56-57 Colpitts, William 1919-20-21-22 Colvin, Dick 1941-42 Combs, W. 1902 Combs, Carl (Hoot) 1938-39-40 Combs, John 1919 Comstock, Kris 1995-96-97-98 Conde. Bill 1949-50-51 Conger, Fred 1967.69 Conn, C.R., Mgr. 1926 Conn, Darryl 1990-91-92-93 Conner, John 2006-07-08-09

Connery, Chris 1988



A native Canadian, linebacker DeQuin Evans played two seasons at UK after transferring from Los Angeles Harbor College. He was named team captain in 2010.

Conrad, C.J. 2015 Conwell, Delandual 1991 Cook, H. 1906 Cook, Tommy 2001-02-03, 05 Coons, Joe 1903-04 Corbin, Don 1981-82-83 Corbin, Thad 1994-95-96-97 Corn, Franklin 1914-15 Cornelius, John 1955-56-57 Correll, Gabe 2010-11-12 Correll, Ray 1951-52-53 Couch, Joey 1988-89-90-91 Couch, Tim 1996-97-98 Covington, Will Ed 1927-28-29 Coyle, Mike, Mgr. 1961 Cox, Darrell 1961-62-63 Cox, Rodney, 2014 Craig, Bill 1899-1900 Craigman, J. D. 2006-07 Crain, A.B. 1906-07 Cralle, Brian 1988-89 Crane, David 1988-89 Cravens, Bobby 1956-57-58 Cravens, J.T. 1901-02-03 Crawford, Mark 2009-10-11 Creech. Ted 1924.26 Croan, Walter B. 1914 Crosley, Scott 1993 Cross, Marcus 1994-95 Crowe, Gordon 1996-97-98-99 Crowe. Mitt 1997 Crowe, Tom 1969-70-71 Crumrine, Tom 1989 Crutcher, Maury 1913-14-15-16 Culp, William 1919 Cumby, Quentus 1999-2000-01-02 Cunningham, Rashad 2012 Curd, Cary 1975 Curling, Kerry 1965-66-67 Curnutte, Delmas 1952-54, 56 Curnutte, Ivan 1955-57 Curry, Joe 1985-86,88 Curry, Larry 1927 Curtis, Isaac 1993-94-95-96 Cutchin, Phil 1941-42,46 Cutler. Tom 1902 Czack, Tony 1982,84

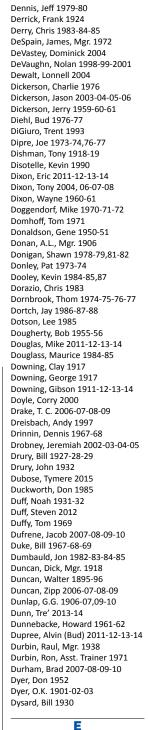


Daley, Carl 1995

Two-year starter at UK; selected in second round of 1988 NFL draft; All-Pro seven years.

Daly Patrick 2005 Daney, Al 1900 Daniel, Aaron 1997-98-99-2000 Daniel, Kengera 2015 Danko, Don 1964-65 Darby, Darrell 1930-31-32 Darnaby, Jim 1932,34 Darnall, F.H. 1904 Darrington, Charlie 1987-88 Darveau, Jeremy 2002 Davenport, Tyler 2013 Davidson, O.L. (Bud) 1931-32-33 Davis, Alvin 2011-12-13 Davis, Bob 1935-36-37 Davis, Chris 1993-94 Davis, Dameron 1936-37-38 Davis, Doug 1963-64-65 Davis, Draak 2003-04-05 Davis, Garry 1997-98-99 Davis, Jamir 2004-05 Davis, Jeremy 1999 Davis, Jerry 1965-66 Davis, Marcus 2008-09-10 Dawson, Bill 1946,48,50 Dawson, Dermontti 1984-85-86-87 Day, Kyle 2002 Day, Travis 2004-05-06-07 Deatherage, Kevin 2002 Deaton, Mike 1977-78 DeBow, Sam 1894-95-96 Dean, Bill 1986 Dees, Claire 1926-27-28 DeHaven, Denver 1924-25-26 De La Perralle, David 1996 Delic, Nermin 2010 Demaree, Chris 1998-99-2000-01 Dempsey, C.F. 1915-16-17 Denham, Brian 1988 Denham, Harry 1940 Dennis, Harold 1995-96

KENTUCKY **RECORDS**



Tom Ehlers

Earle, Tom 1908-09-10-11

Eckenrod, Pat 1968-69-70

Edwards, Adolph 1925-26

Eblen, Charles 1942

Edwards, Brent 1980

Edwards, Mike 2015

Edwards, George 1942

Ehlers, Tom 1972-73-74

Eibner, John 1938-39-40

H.

four years in NFL.

Eatmon-Nared, Teven 2012-13-14

Three-year letterman for UK;

Elam, Matt 2014-15 Elgin, Jeff 1906-07 Ellington, Russell (Duke) 1935-36-37 Elliot, Cronley 1900 Elliot, Milward 1896-97-98 Ellis, Byrne 1909 Ellis, Ray 1925-26-27 Ellison, Robert, Mgr. 1937 Emanuel, Mike 1973-74-75 Endris, Scott 1985-86-87 Englisis, Nick 1944-45 Evans, Brian 1990 Evans, DeQuin 2009-10 Ewell, George 1900-01 Ewing, Tom 1942

Eisaman, Jerry 1958-59-60




Joe Federspiel Three-year letterman; second-team All-SEC; nine years in NFL.

Fadrowski, Dave 1976-77-78 Falconer, B.O. 1919 Fanuzzi, Mike 1971, 73-74 Farley, Bill 1950-51 Farmer, Tom 1972-73-74 Farrell, Bob 1961 Farris, Jack 1946-47 Farris, John 1934 Faulkner, Daryl 2009 Faulkner, Glenn 2011, 13-15 Faulkner, J.V. 1892-93 Featherson, Dan 1970 Featherson, Lloyd, Mgr. 1933 Federspiel, Joe 1969-70-71 Fee, Tom 1964, 66-67 Felch, Allen 1951-52-53 Fennell, Clem 2005 Ference, Chris 1981-82 Ferguson, Brad 1998 Ferguson, Tom 1967 Ferguson, Walter 1921-22 Ferrell Doc 1944 46-47-48 Ferris, Fred 1944 Fest, Fred 1920-21-22 Fidler, Will 2009 Fielder, Don 1979, 81 Fields. E.J. 2010-11-12 Fillion. Tom 1951-52-53 Fischer, Joe 2005, 07 Fish, Al 1969-70 Fish, Bill 1933 Fisher, Jim 1959-60 Flannigan, Ryan 2014-15 Fleahman, W. (Slugs) 1921 Flowers, Earven 2001-02-03-04 Fohr, Glenn 1987-88 Foley, Jim 1962-63-64 Fontaine, Raymond 2002-03-04-05 Ford, Chris 1994, 96-97 Ford, DeMoreo 2005-06-07-08 Ford, Roy 1948 Ford, Warner 1927-28-29 Forguer, L.G. 1928-29-30 Forrest, Josh 2012-15 Forston, Stan 1968-69-70 Foster, John 1910 Foster, Landon 2012-15 Foster, Mike 1974 Foushee, Gil 1976 Fowler, Bruce 2003 Fowler, Dan 1974-75,77-78 Frampton, Don 1948-49 Francis, Rodney 1980-81-82 Frankenberger, J.T. 1954-55-56 Franklin, Jim 1973,75 Franklin, Mark 1926

KENTUCKY

203





Linebacker Wilbur Hackett was the first African-American team captain in Southeastern Conference history. He has staved involved with football as an SEC game official.

Frazer, Joe 1895 Freeman, Jack 1956 Freeman, Joe 1979-80-81 Freibert, Bob 1966.68 Fritz, Eddie 1939-40 Fromm, Rick 1972,74-75 Fry, Bob 1950-51-52 Frye, John 1932-33 Fucci Dom 1948-49-50 Fuller, Bruce 1919-20-21-22 Fuller, Frank 1950-51-52 Fuller, Ken 1972 Funderburk, Tim 2002



204

G Bob Gain 1950 Outland Trophy winner: selected in first round of 1951 NFL draft.

Gaffron, Win 2001-02-03 Gaffron, Winston, Mgr. 1971 Gain, Bob 1947-48-49-50 Gainer, Brandon 2011 Gaiser. Jake 1909-10-11 Gallagher, Jack 1957 Galloway, Howard 1906, Mgr. 1911 Gann, Roger 1967-68-69 Gantt, Edgar 1999-2000 Ganucheau, Eugene 1972-73 Gardner, Anthony 1986 Gardner, Carwell 1985-86-87 Gardner, Donnie 1986-87-88 Gardner, John 1893-94 Gardner Scott Trn 1984 Garland, Larry 1936-37 Garner, Chip 1991 Garred, Ulysses 1892-93 Garrett, Dave 1983 Gary, Bill 1900 Gary, Willie 1997-98-99-2000 Gash, Dave 1960-61-62 Gay, Augustus 1916

Gay, John 1981 Gayton, Chris 1998-99-2000-01 Gemmill, Pete 1974-75-76 Genito, Carl 1946.48 Genito, Ralph 1947-48-49 Gentile, Tony 1930 George, Jonathan 2010-11-12-13 Gerrell, Michael 1997 Gholson Ed 1938 Gibbs. Josh 2010 Gibson, Frank 1931-32 Gibson, Monquantae 2003 Gilb, Elmer 1926-27-28 Gilbert. John 1900 Gilley, Scott 1991 Giltner. Jim 1910 Ginn, David 1994-95-96-97 Glenn, Antwane 2010-11 Godby, Max 2013-14 Godwin Al 1968 70 Goins, Carl, Mgr. 1958 Goins, Homer 1965-66 Gonzalez, Jorge 2006-07-08-09 Gooch, Tim 1976,78-79-80 Goode. Irvin 1959-60-61 Goodwin, William 1903-04 Gordon, Donnell 1993-94 Gover, Ray 1985-86-87-88 Graban, Steve 1941 Grabfelder, Earl 1915-16 Grady, W.H. 1902-03-04 Graham, J.H. 1898-99 Granitz, Hartford 1945 Grant, Jesse 1962 Grant, Jim 1969-70-71 Grant, Kenneth 1997-98-99-2000 Grant, Will 1977 Graves, Jim 1990-91 Gray, Richard 2002-03-04-05 Gray, Tony 1973-74 Green, Eric 1988

Green, G.B.L. 1919

Green, Norm 1978

ŦŁ

KENTUCKY.

Greer, Dallas 2006 Greer, Phil 1967-68 Greer, Roger 1969 Gregg, Turner 1922,24 Gresham, Jim 1966 Griffin, Bill 1942,46-47 Griggs, John 1950-51-52 Griggs, Tom 1978,80-81 Grigsby, Ahmad 2007-08 Grigsby, Otis 1999-2000-01-02 Grimsley, John 1981-82-83 Grinter, Maurice 2006-07-08-09 Groves, John 1986 Gruenschlaeger, John 2012-13-14 Gruner, Bucky 1951 Gullion, Carroll 1901-02 Gumbert, George 1914-15 Gunn, Thomas 1893 Gusky, Ed 1972 Guy, Winston 2008-09-10-11 Guyn, J. White 1901-02-03-04-05 Guyn, Les 1911



Н

Tom Hutchinson Was UK's all-time leading receiver; three-year firstteam All-SEC.

Haas, Gene 1944-45-46 Haas, Eric 1985 Hackett, Wilbur 1968-69-70 Hagan, Joe 1936-37 Hahn, Travis 1989-90 Haire, Scott 1987 Hairston, Russell 1983-84-85 Halcomb, G.W. 1894 Haley, Jimmy 1996-97-98-99 Hall, Antonio 2000-01-02-03 Hall, Bob 1937 Hall, Daylen 2011 Hall. Dean T. 1979 Hall, James 1910 Hall, Steven 1991-92-93-94-95 Hamberg, Fred 1971,73 Hamilton, Allen 1946,48-49-50 Hamilton, Ed 1949-50-51 Hamilton, L.L. 1897 Hammond, Claude 1941 Hanley, Jack 1952-53-54 Hanson, Dave 1968-69-70 Hanson. Seth 1997-98. 2000-01 Harbold, Bill 1924 Hardin, Jim 1938-39-40 Hardin, Richard 1998, 2000-01 Hardt, Dave 1968-69-70 Hardy Bob 1953-54-55 Hare, Frank 1982-83-84 Harmon, J.D. 2012, 14-15 Harp, Chase 1999-2000-01-02 Harper, Dude 1991-92-93-94 Harper, Tom 1952-53 Harrington, Roger 1956 Harris, George 1994-95 Harris, John 1966 Harris, John 1995 Harris, Robert 1992, 94 Harris, Tim 1991 Harris, Wayne, Mgr. 1945 Harrison, Calvin 2006-07-08-09 Harrison, Vincent 1998-99 Harrison, W.C. 1910-11-12 Hart, Brad 2007-08 Hart, Rodger 1966-67 Hartline, Michael 2007-08-09-10 Haskins, Billy Jack 1995-96 Hatcher, Jason 2013-15 Hawk, Bill 1989-90-91 Hawkins, Robert 1977-78 Hawthorne, Junior 1960-61-62

Hay, Langan 1934-35 Hayden, Charles 1915-16 Havden, Rick 1976-77-78 Haydock, Justin 2002-03-04 Haves. Chad 1993 Haynes, Chastain 1904 Haynes, Nick 2014-15 Haynes, Terry 1973-74 Hayslip, Andre 1997 Heald, Nick 1999-2000 Heard, Braylon 2014 Heard, Geoff 1993 Heber, John 1916-17-18-19-20 Hedges, Henry 1912 Hedges, Jimmy 1913-14 Heick, "Shorty" 1915-16 Heinzinger, Ben 1946 Helm, Foster 1895 Helton, J.J. 2007-08-09-10 Henderson, Andre' 2007-08 Henderson, Bobby 1989-90 Henderson, Justin 2011 Henderson, Khalid 2012-15 Hendrickson, Geo. 1906-07-08-09-10 Hennessey, Larry 1951-52-53-54 Hensley, Dick 1945-46-47 Henry, Terry 1979-80-81-8'2

Herbert, Bob 1940-41-42 Herman, Alex 1999-2000 Herrick, Joey 2013-15 Herzog, Woody 1955-56-57 Hess, Jeff 1975,77 Hewling, Dick 1936 Hickerson, Broadus 1916 Higgs. Mark 1984-85-86-87 Hiles. Van 1993-94-95-96 Hill, Chris 1976-77-78 Hill, James 1987 Hill, Jim 1960-61-62 Hillenmeyer, Walter 1909 Hines. Stuart 2008-09-10-11

Hinkebein, Sherman 1935,37-38 Hite, Cliff 1975-76 Hite, Paul 1912-13-14 Hobbie, Matt 1994 Hobbs, Troy 1991-92-93 Hobdy, William 1892-93 Hockman, Ryan 1990-91-92 Hodge, Lloyd 1958-59-60 Hodge, Walter 1937 Hogg, Houston Jr. 1969-70 Hogg, Sam 1897-98-99 Holland, Don 1967-68-69 Holleran, Randy 1987-88,90 Holliday, David, Mgr. 1944 Hollowell, Carney 1922 Holmberg, Bob 1995-96-97 Holt, Bobby, Mgr. 1953-56 Holt, Glenn 2002-03-04-05 Holts, Deion 2002-03 Holway, Dick 1947-48-49 Homer, Derek 1997-98-99-2000 Honaker, DeAnthony 1994-96 Hood, Damon 1991-92-93-94 Hooper, Hayden 1952,54-55 Hoover. Vin 1975 Hopewell, Andrew 2002-03-04 Hopewell, Daniel 2001-02-03 Hopewell, Dave 1976-77-78 Hopkins, Elmer, Mgr. 1916 Horton, Mikel 2014-15 Hoskins, Calloway, Mgr. 1930 Houser, Doug 1986-87-88-89 Housley, J.J. 2008 Hovey, Jim 1971-72-73 Howard, Ledger 1957-58-59 Howard, Tommy 1987 Howe, Jim 1944,48-49 Hoyer, Eric 1942 Hricenak, Steve 1979,81 Huddleston, Joe 1934-35-36 Hudson, Chad 1994-95 Huff Matt 2001-02-03-04



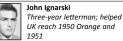
Steve Johnson scored the game-winning touchdown in the 2007 wins over No. 9 Louisville and No. 1 LSU. Currently, he plays for the San Diego Chargers.

Lett, Jim 1970

Lewellen, Jacob 2011

Huffman, Antoine 2002-03-04-05 Hughes, Charles 1923-24 Hughes, Delmar 1953-54-55-56 Hughes, Gary 2000-01 Hughes, Lowell 1957-58-59 Hughes, W.N. 1901 Hughes, N.T. 1902-03 Huguenin, Farrington 2012-15 Hulette, Bill 1988-89-90 Hulette. Sam 1939-40-41 Humphreys, Claude 1897-98-99-1900 Hundley, Tom 1959-60 Hunt, Bob 1958-59-60 Hunt, Greg 1990 Hunt, Herbie 1951-52-53 Hunter, David 1968-69-70 Hunter, Ivy Joe 1986-87-88 Hurst, John 1942 Hutcheson, F.M. 1900 Hutchinson, Tom 1960-61-62 Hutton, Justin 2002 Huzzie, Qua 2010 Hypolite, Trevor 1994 Hytchye, Jaleel 2013





Ignarski, John 1949-50-51 Ilari, John 1955 Ishmael, Charles 1938-39-40



Clyde Johnson Honored as UK's first ever All-American in football; two years in NFL.

Jackowski, Ralph 1937-38 Jackson, Brandon 1994-95 Jackson, Charles 1980 Jackson, Elmer 1962 Jackson, Gordon 1982-83-84 Jackson, Larry 1990-91 Jackson, Rodney 1989-90 Jackson, Wesley 1991-92-93 Jacobs, Bill 1933 Jacobs, Cam 1982-83-84 Jacobs, Chris 1978-79-80 Jacobs, Ed 1938-39-40 Jacobs, Gus 1998, 2001 Jacobs, Joe 1967,69 Jacobs, Mark 1995-96-97-98 Jaffe, Richard 1976-77-78-79 Jamerson, Wilbur 1947-48-49-50 James, Pat 1948-49-50 Janes. Ernest 1932-33-34 Jansen, Bill 1966 Jardine, Richard 1975,77-78 Jarmon, Jeremy 2006-07-08 Jean, Jack 1933 Jeffries. Justin 2006-07-08-09 Jenkins, A.L. 1905 Jenkins, Bill 1962-63-64 Jenkins, D'Andre' 1992 Jenkins, Marcus 1992-93 Jenkins, Paul 1925-26-27 Jenkins, Randy 1980-81-82-83 Jenkins, Ventrell 2005-06-07-08 Jett, Charles 1900-01 Jirschele, Don 1951 Jobe, Bill 1933-34 Johns, Jimmy 1957-58-59 Johnson, Ben 1980-81-82 Johnson, Bert 1934-35-36 Johnson, Brian 1995-96-97

Johnson, Clyde 1940-41-42 Johnson, Corv (C.J.) 2014-15 Johnson, David 1985-86-87-88 Johnson, David 1998, 2000-01-02 Johnson, Dennis 2004 Johnson, Dennis 1998-99-2001 Johnson, Derrick 1998, 2000-01 Johnson, Dick 1892 Johnson, Ellis 1930-31-32 Johnson, Garrett 2014-15 Johnson, Harry 1961 Johnson, J.E.C. 1904,10-11-12 Johnson, J.P. 1900 Johnson, Jabari 2012, 14-15 Johnson, Jack 1897 Johnson, Ken 1991-92 Johnson, Kurt 1989-90-91-92 Johnson, Marshall, Mgr. 1962 Johnson, Marius, Mgr. 1899 Johnson, Martez 1998, 2000-01 Johnson, Melvin 1991-92-93-94 Johnson, Micah 2006-07-08-09 Johnson, Oliver 1928-29-30 Johnson, Percy, Mgr. 1931 Johnson, Ronald (Rock) 2002-03-04 Johnson, Steve 2006-07 Johnson, Tristian 2010-11-12-13 Johnson, Vern 1983-84-85 Johnson, W.T. 1908-09 Johnson, William 2009 Johnston, William T., Mgr. 1931 Jolly, J.B. 1893-94 Jones, Alfred 1988-89 Jones, Barry 1992-93-94-95 Jones. Bob 1968-69-70 Iones Charles Ir 1939-40-41 Jones, Chris 1979-80 Jones, Chuck 1976,78-79-80 Jones, Cody 2011, 13 Jones, David 2005-06-07-08 Jones, E.J. 2010 Jones, Harry 1950-51-52 Jones, Jordan 2015 Jones, Johnny 1983 Jones, Larry 1950-51-52 Jones, Micah 2004 Jones, Mike 1988 Jones, Paul 1949,51 Jones, Pookie 1991-92-93 Jones, Raymond 1993 Jones, Robert 1997

Johnson, Christian 2005-06-07, 09


Jones, Robert 1997 Jones, Roscoe 1942,46-47 Jones, Tim 1984-85-86-87 Jones, Tom 1899 Jones, Wallace 1945-46-47-48 Joyce, Marty 1967-68 Julette, Samuel 1939 Jurgens, John 1960-61



Jim Kovach UK's all-time tackles leader with 521; Academic All-American; seven years in NFL.

Κ

Kalb, Matt 1992 Kamphake, Mike 1998, 2000-01-02 Kane, Adam 1994 Karem, Paul 1972 Karish, Ken 1976 Karibo, Lou 1952-53 Katzenbach, George 1966-67-68 Kearns, Kevin 1979-80 Kearns, Tom 1977-78-79 Keene, Mark 1977-78 Kehoe, John 1898-99-1900-01 Kelley, Braxton 2005-06-07-08 Kelly, Anthony 1998-99-2000-01 Kelly, E.E. 1915,18-19



As a runner, receiver and kick returner, Dicky Lyons Sr. was one of the most versatile players in Southeastern Conference history.

Kelly, Eric 1997-98-99-2000 Kelly, Henry 1933 Kelly, John (Shipwreck) 1929-30-31 Kelly, Kevin 1977-78 Kelly, Tom 1895-96 Kemp, Jojo 2013-14-15 Kemper, Priest 1903-04-05 Kendrick, Anthony 2010-11, 13 Kennard lim 1946 Kent, George 1944 Kercheval, Ralph 1931-32-33 Kerrick, Felix, Mgr. 1895 Kessler, Kris 2006 Kestner, Rick 1963-64-65 Key, Donte' 1992-93-94-95 Keyes, Howard 1964-65 Kidd, A.S. 1896 Kiefer, Steve 1954-55 Kimmel, Charles, Trn. 1975 Kincer. Bill 1941 King, Doyle 1967-68-69 King, Kenneth 1921,24-25 King, Kenny 1970-71-72 King, La'Rod 2009-10-11-12 King, Lawson 1955 King, Shane 1991 King, Sihiem 2015 King, T.E. 1896 King, Vic 1967-68 Kinne, Howard 1915-16 Kipping, Bob 1930-31 Kirchbaum, Kelly 1975-76-77-78 Kirk, Harry 1951-52-53-54 Kirk, Tom 1971 Kirkendall, Jim 1927 Kirn, Ted 1951 Kirschner, Frank 1970-71 Kirwan. Ab 1923-24-25 Klein, Jerry 1982-83 Klein, Norman 1944,46-47-48 Klein, Sam 1944 Klinect, Randy 1977 Klope, Eric 2004 Knox, Mike 1989 Knutson, Gary 1970-71-72 Koch, Joe 1952-53-54 Koger, Cedric 2004-05 Komara, Jim 1962-63.65

Koon, Steve 1967-68 Kosid, Bob 1962-63 Kosteinik, Tom 1975 Kotar, Doug 1971-72-73 Kovach, Jim 1974-75-76,78 Kremer, Jeff 1984-85-86-87 Kreuter, Howard 1931-32-33 Kuhn, Charlie 1941-42 Kuhn, Dave 1953-54-55-56 Kunkle, Greg 1986-87 Kunkle, Dennis 1958 Kurachek, Pete 1937 Kypriss, Mike 1973



Marc Logan 7th on UK's career rushing list with 1,769 yards; 10 years in NFL.

L

Lahr, Greg 1988-89-90-91 Lair, Matt 1946-47 Lancaster, Victor 1976 Lane. Havden 2003-04-05-06 Lane, Morris 1999-2000-01-02 Lanefski, Jake 2008-09-10-11 Lange, Ken 1986 Langenkamp, Steve 1991 Langford, Cale 1992-93 Lanxter, Kyrus 2007-08-09 Lassiter, W.A. 1895 Laufer, Robert Jr., Mgr. 1928 Lavin, Bobby 1919-20-21 Lawson, Cliff 1949-50-51 Lavow. Matt 1997-98-99-2000 Ledford, Rich 1985 Lee, Bobby 1961 Lee, Daniel 1990 Lee, Lawrence 1981-82-83 Leet, Jared 2012-13-14 Leger, Jason 2004-05-06-07 Legrand III, Jerry 1999 Legree, A.J. 2012-13 LeMaster, Frank 1971-72-73 Lentz, Matt 2008-09-10 Leonoff, Juha 1993 Leskovar, Bill 1949-50-51 Lesniewski, Brandon 2002

H.

Lewis, Dominic 2005-06-07 Lewis, Ernie 1972-73-74 Lewis. Jim 1907 Lewis, Melvin 2014-15 Lidvall. Ned 1972-73-74 Liening, Jonas 1995-96-97 Lightcap, Jeff 1974 Ligon, Patrick 2012-13 Lindley, Trevard 2006-07-08-09 Lindon, Bob 1957-58 Lindon, Luke 1937,39 Little, Dwight 1965-66-67 Little. Jim 1944 Little, Rafael 2004-05-06-07 Little, Tom 1944 Livings, Bill 1956-57-58 Locke, Derrick 2007-08-09-10 Lofton, Billy 1992-93 Logan, Derick 1996 Logan, Emmett 1906 Logan, John 2004-05 Logan, Marc 1984-85-86 Logan, Phil 1987-88-89-90 Lokesak. Jim 1979 Lombard, Dick, Mgr. 1958 Long, Darryl 2015 Long, Greg 1979-80-81 Long, Jim 1934-35 Longacre, Courtney 1990 Looney, Pat, Mgr. 1966 Lopez, Luis 1977,79 Lorenzen, Jared 2000-01-02-03 Love, Marvin 1997-98 Lowery, Ashely 2011-12-13-14 Lowry, Neil 1952-53-54 Lowry, R.A., Mgr. 1909 Lucas, Matt 1983-84-85-86 Luck, Dustin 2009 Lukawski, Chet 1950-51 Lumley, Dan 2002 Lumpkin, Ricky 2007-08-09-10 Luther, Bill 1931-32 Lutz, Ken 1955 Lyle, Ernest 1898 Lyle, Joel 1893, Mgr. 1894-95 Lyons, Dave 1980-81-82 Lyons Sr., Dicky 1966-67-68 Lyons Jr., Dicky 2004, 06-07-08 Lyons, Les 1970



KENTUCKY

Lou Michaels Two-time first-team All-American; Heisman nominee; 1992 College Football Hall of Fame inductee.

Μ

Mabry, Dick 1957 Mabry, Mikhail 2005, 07-08-09 Machel, Rich 1964-65-66 Mack, Ron 1985-86-87-88 MacGinnis, Austin 2014-15 Mackenzie, Jim 1949-50-51 Maddox, John 1982 Maddox, F.M. 1902-03 Maddox, Roy 1898 Maggard, Freddie 1989-90-91 Mahan, Pete 1904-05 Major, Marvin 1995, 97-98 Makin, Raynard 1968-69-70 Malloy, Tom 2001 Maloney, William 1925 Manchester, Rob 1992-93-94-95 Mangas, Robert 1980-81-82 Mansour, Joseph 2010-11-12-13 Manzonelli, Tony 1964-65 Maragas, Rocco 2006 Marchman, Maurice 2003-04

205



McCutchan, Matt 2004-05-06

Margavage, Dave 1971-72-73 Markem, Dave 1969 Marks, Marty 1972-73 Marrillia, Carl 1977-78-79 Martin, Dick 1947-48-49-50 Martin, Doug 1981-82-83-84 Martin, Givens (Doc) 1922-23 Martin, Jack, Mgr. 1957 Martin, John 1959 Martin, Keith 1981-82-83 Martin, L. Wynn 1897-98-99-1900-01 Martin, Mike 1975-76-77 Martin, Paul 1968-69-70 Martin. Tremavne 1996-97 Marzan, Henry 1980 Mason, Chester 1938 Mason, Kelly 2012-15 Mason, Max 1951 Mason Norman 1996 Massey, George 1996-97-98-99 Massey, Tony 1986-87-88-89 Massie, Rick 1981-82-83 Masthay, Tim 2005-06-07-08 Mastracchio P L 1992 Mathers, Albert 1907 Matthews, A.M. 1907 Matthews, Chris 2009-10 Matthews, Jack 1968-69 Matthews, Jody 1989-90-91-92 Mattingly, R.E., Mgr. 1912 Maust. Eric 1987 Maxwell, Sam 2006-07-08-09 Mayfield, Clarkie 1960-61-62 Mayes, Tony 1983-84-85-86 Maynard, T.J. 1991-92 Mayo, Jim 1952 Mazza, Steve 1982-83-84-85 Mazzella, Joel 1988-89-90 McAtee, Robbie 2007-08 McCaskill, Gene 2008-09, 11-12 McCauley, Gates, Mgr. 1935 McClain, Blake 2013-14-15 McClellan, Eugene 1990 McClellan, George 1967 McClelland, Kevin 1980-81-82-83 McClendon, Charlie 1949-50 McClinton, Marcus 2004, 06-07-08 McClure, Ulysses A. 1901 McClurg, Charles 1934-35 McCollum, Jim 1971-72-73 McCool, Frank 1934-35 McCord, Quentin 1996, 1998-99-2000

McCord, Shane 2007-08-09-10 McCorum, Henry, Mgr. 1934 McCree, Marlon 1997-98-99-2000 McCrimmon, Larry 1978.80 McCubbin, Bill 1937-38-39 McCune, Jesse 1944

McDaniels, Frank 1979 McDermott, Lloyd 1947-48-49 McDermott, Luke 2010-11 McDevitt, James 2011 McDonald, Louis 1944-45 McDonald, Tim 1981 McDuffen, Malcolm 2011-12-13 McDuffie, Kyle 2000 McElrov. Otho 1929 McFarland, Bill 1923 McGee, Hilton 1902-03 McGinnis, Lawrence 1930 McGonagle, Paul 1997-98 McGowan, Jared 2002 McGrath, Ben 2005-06 McGraw, Mike 1964-65-66 McIlvaine, Ernest 1915-16 McIntosh, Craig 2009-10-11-12 McKay, James 1972 McKee, N.T. 1901 McKinley, Mike 2002 McKinney, Walter 1904-05-06 McLaurin, Raymond 1993-94-95-96 McLean, Grandison, Mgr. 1924 McLean, Price 1923 McMillan, Dan 1984-85 McMillan, Norris 1933-34-35 McPherson, Martin 2007 McVeigh, John 1981-82 McWilson, Marcus 2013-14-15 Meadors. G.C. 1911 Meadows, Kyle 2014-15 Meagher, Tim 1973 Meant, Regie 2014-15 Meaux, Venus 1978, 80-81 Meck Mike 1970-71 Meece, Mike 1988-89-90 Meek, Omri 1991-92 Meeks, Gene 1942,46 Meers, David 1980-81-82 Megill, Hilton, Mgr. 1903 Meihaus, Johnny 1948 Meilinger, Steve 1951-52-53 Meiners, Mike 1988-89 Meisner, Greg 2009-10 Melillo, Nick 2009-10-11 Menifee, John N. 1903 Meyer, Todd 1988 Meyer, V.A. 1929-30, 32 Meyers, Ramsey 2014-15 Michaels, Lou 1955-56-57 Mickelsen, Lance 1997-98 Middleton, Adrian 2015 Mielsch, Trey 2002-03-04-05 Miggins, Courtney 2015 Milburn, Frank 1899-1900 Miles, Jim 1964-65 Miller, Aaron 2004

Miller, Darrian 2011-12-13-14

ŦŁ



Doug Pelfrey's 53-yard field goal as time expired gave the Wildcats a 20-17 Homecoming win over Cincinnati in 1991. Pelfrey eventually married the Homecoming queen.

KENTUCKY

206

Miller, Jim 1932-12 Miller, J.F. 1957-58 Miller, Leonard 1927 Miller, Sylvester (Big Kat) 2001-02-03 Mills, Bradley 1952-53-54-55 Mills, Lamar 2003-04-05-06 Mills, Tony 1987 Mingus, Jerry 1952 Missick, Tony 1988-89 Mitchell, Billy 1954-55-56 Mitchell, Bill 1941 Mitchell, Dick 1952-53-54 Mitchell, Jim 1968-69-70 Mitchell. Kevin 2010-11-12-13 Mitchell. Scott 2004-05 Mobley, Dyshawn 2012-13 Mobley, Phil 1978 Moffett, Tony 1971 Mohney, Gayle 1925-26-27 Moitis. Dave 1975 Molls, Andy 1979-80-81-82 Moloney, Dick 1952-53-54-55 Montgomery, Alex 2013, 15 Montgomery, Bob 1931-32 Montgomery, George 1903-04-05 Montgomery, S.C. 1924 Moore, Don 1957 Moore, Ellery 2001-02-03-04 Moore, Marty 1990-91-92-93 Moore, Roger 1918 Moore. Shomari 2005-06-07-08 Moraja, Joe 1961 Morgan, George, Mgr. 1895 Morris, Larry 1998 Morris, Tom 1969-70-71 Morris Waymond 1957-58 Moseley, Bill 1942,46-47 Moseley, Doug 1949-50-51 Mosier, Cole 2014-15 Mosley, Anthony 2009-10-11 Moss. Austin 2006-07-08 Mossakowski, Ryan 2010 Motley, Greg 1978-79-80 Mueller, Dickie 1958-59-60 Muench, Rick 1969-70-71 Mullins, Basil 1963,65-66 Mullins, Noah 1939-40-41 Mumme, Matt 1998 Murgita, Steve 1972-73-74 Murphree, Edger V. 1916-17-18-19-20 Murphy, Billy Joe 2008-09-10-11 Murphy, Brian 2010 Murphy, Gerard 1963-64-65 Murphy, O.B. 1932-33 Murphy, Ryan 1997, 99-2000 Murphy, Sean 2006-07 Murray, Andy 1986-87-88-89 Murray, Darren 1992-93 Murray, Robert 1973,76-77 Mutchler, John 1960-61 Muth, Albert 1919

Myer, Vernon 1929-30,32 Mvers. Art 1972-73-74 Myers, Brad 1984-85-86-87 Myers, Gene 1934-35-36 Myers, Zach 2015

Ν



Rick Norton First-team All-American selected in first round of 1966 NFL draft; five years in NFI

Nance, A. J. 2006-07-08-09 Neal, Dan 1971-72 Neal, Guy 1984-85-86 Neloms, Martavius 2009-10-11-12 Nelson, Jeff 1986.88

Nesbit, J.C., Mgr. 1904-05 Netoskie, Don 1953-54-55-56 Netoskie, John 1949-50-51 Neuss, Matt 1993-94 Nevels, Jordan 2007 Nevers, Stanley 1934-35-36 Newton, Morgan 2009-10-11-12 Nicholas, Homer 1936 Nicholson, John, Mgr. 1971 Nickels, Nicky 1993-94 Noble, Alvin 2000 Noble, Will 2002 Nochta, John 1973-74, 76 Nord, Greg 1975, 77-78 Nord Mike 1988-89 Norton, Rick 1963-64-65 Nowack, Oval 1928 Nuerge, Don 1959-60 Nuttail, John 1894 Nuzum, Rick 1972-73-74



O'Brien, Doug 1961 O'Bryant, Kristofer 2012 Odlivak, Nick 1947-48-49 O'Ferral, Antonio 1992-93-94-95 Ogletree, Eric 2002, 04 Olah, Arperd 1933, 35 O'Leary, Ken 1971-72 O'Neal, Jimmie 1987 Oninku, Nii Adjei 2005-06, 08 Orr, Joe 1935 Orr, William 1999 O'Toole, Tim 1977 Ott, Issac 1926 Owen, Oweney, Mgr. 1969 Owens, Dallas 1974-75-76-77

P



Pack, Roger 1954-55-56 Page, Chris 1992-93 Page, Greg 1967 Page, Neil 1990-91-92 Pakulak, Glenn 2000-01-02 Palmer, Bob 1938-39-40 Palmer, Dick 1967-68-69 Paolone, Ralph 1952-53 Parda, Alex 1937 Parilli, Vito (Babe) 1949-50-51 Paris, Jamil 2006-07 Park lim 1911 13-14 Park, Smith, Mgr. 1919 Parker, Gerad 2001-02-03-04 Parker, Sam 1900 Parker, Steve 1972-73-74 Parks. David 1991-92-93 Parks, Frank, Mgr. 1942 Parks, Henry 1978,80-81 Parr, Allen 1940-41-42 Parrish, Doug 1932-33 Parrish, Josh 1998-99-2000-01 Parrish Steve 1969-70 Parrott. Jim 1944 Parsons, B. Jay 2004-05 Paschal, TraVaughn 2012-13-14 Paslick, Mark 1982-83 Patton, Adrian 1998 Paul. Henry 1944-45 Paullin, Frank 1905-06

Pavlovich, Bernie 1945

Peak, Bart 1915 Pelavo, Ernie 2005 Pelfrey, Doug 1990-91-92 Pence, Jim 1925-26-27 Pennington, Martin 1985-86-87-88 Perdue, Greg 2001-02 Perkins, W.H., Mgr. 1900 Perry, Mark 1999-2000 Perry, Todd 1989-90-91-92 Pesuit, Wally 1973-74-75 Peters, Corey 2006-07-08-09 Petersen, Scott 1977-78-79 Petkovsek, Larry 1976-77-78 Petrie. Charles 1914 Petty, Tom 1979-80-81-82 Peurach, Ted 1978 Pfeifer, Mike 1986-87-88-89 Phaneuf, Al 1966-67 Phelps, Don 1946-47,49 Phillippi, Kent 1979 Phillips, Bob 1954-55 Phillips, Carlos 1989 Phillips, Hal 1945 Phillips. Joe 1981-82-83-84 Phillips, Randy 1938 Phillips, Reese 2014-15 Phillips, Stephan 1972 Phillips, Steven 1989-90 Philpot, O.E. 1954-55 Phipps, Frank 1925-26-27 Phipps, Jack 1929-30-31 Phipps, Tom 1929-30 Pickard, Brian 2002 Pickett, Phil 1962 Piecoro, Jeff 1984 Pietrowiak, Ken 1984-85 Pinner, Artose 1999-2000-01-02 Pipkin, Jabbar 1992 Pitts, Eric 1983-84-85-86 Pierce, John 1974-75-76 Platt. Joe 1952-53 Plummer, George 1909 Pope, Bob 1948-49-50 Portela, Juan 1979 Porter, Patrick 1990 Porter, Ray 1947-48-49 Porterfield, Don 1968-69-70 Portis, Don 1982-83 Portwood, Al 1926-27-28 Portwood, Henry 1924 Portwood, William 1941 Post, Shelby 1908 Postel, Chuck 1978 Potter, Derek 1966-67 Potter, Lexie 1935-36 Potter, Sam 1934-35 Pottinger, Sam, Mgr. 1892 Poulton, Chris 1979 Powers, Archie 1955-56-57 Powers, Travis 1990-91-92 Poynter, Jimmy 1959-60 Preston, Leonard 1946-47 Prewitt, Ryan 1995 Pribble, Birkett 1919-20-21-22 Pribble, Holton 1932,34 Pride, J.T. 1902-03 Priester, Jerrell 2010 Prince, Joe 1983-84-85-86 Pritchard. Bob 1933-34.36 Proffitt, Jim 1951-52-53 Pryor, Myron 2005-06-07-08 Pulley, Curtis 2005-06 Puntillo, John 1971 Purdie, Aaron 1991-92-93-94 Pursell. Dave 1968-69-70 Pyatt, Brad 1999, 2001

Payne, J. Hamilton 1907

Q


Quinn, Cody 2012-15



Schoenbaechler, Steve 1972



Simon, A.J. 1997-98-99



William "Black Doc" Rodes totes the pigskin during UK's 6-0 win over Tennessee in 1915.



Derrick Ramsey First-team All-SEC: thirdteam All-American; 10 years in NFL.

Rader, John 1997-98-99-2000 Raelchie, Chester, Mgr. 1939 Ramey, James 1975-76-77-78 Rampulla, John 1961 Ramsey, Derrick 1975-76-77 Ramsey, Dell 1920-21-22-23 Rancifer, Demarius 2012 Randolph, Kendall 2014-15 Ranieri, Tom 1972.74-75 Ransdell, Bill 1959-60-61 Ransdell, Billy 1983-84-85-86 Ratliff, Jewell 2010 Ratliffe, Clark 1952 Rawls, Alfred 1988-89 Ray, Babe 1945 Rayburn, Scott 1990 Raynor, Keith 1967 Reader, Jim 1959-60 Redd, Donnie 1991-92-93-94 Redmond, Harry 1893 Reed, Jim 1970-71-72 Reed, Tom, Mgr. 1972 Reedy, Chris 1990-91 Reese, A.S. 1896-97-98-99 Reese, Jerry 1984-85-86-87 Reese, Samuel 1897-98-99-1900 Reese, Tim 1986 Reeves, Corey 1991-92-93-94 Reichwein, James 1982-83-84-85 Reid, Kareem 2003 Reid, Walter 1938-39-40 Renuart, William 1993 Reyes, Kent 1973 Rhodemyre, Jay 1942,46-47 Rhyne, Dan, Mgr. 1959 Riazzi, Matt 1990-91-92-93 Rice. Cartier 2009-10-11-12 Rice. Chuck 1920.22-23 Rice, Dennis 1946 Rice, Guy 1899 Rice, William H. 1922,24-25 Rich Barry 1991-92-93 Richards, Dick 1929-30-31

Richardson, Clyde 1962-63 Richey, Adam 2005-06 Richey, Tom 1983-84-85

Richmond, Ty 1980-81 Riddle, Ches, 1973,75-76 Riddle, Craig 1917-18 Riddle, Mike 1998 Rider, Jim 1984-85 Ridge Don 1946-47 Riley, Ronnie 1998-99-2000, 2002 Riverio, Dan 1961 Roark, Ken 1978-79-80 Roark, Matt 2008-09-10-11 Roberts, Craig 1976-77-78 Roberts, Ronnie 1965-66-67 Roberts, H.B. 1893 Roberts, V.D. 1904 Robertson, Dewayne 2000-01-02 Robertson, Kenny 1955-56-57 Robinson, Demarco 2011-12-13-14 Robinson, Don 1990-91-92-93 Robinson, Jimmy 1997-98, 2000 Robinson, John 1999-2000-01-02 Robinson, Mike 1985, 87 Robinson, Mike 2001 Robinson, Ron 1986-87-88-89 Robinson, Tom, Mgr. 1913 Robinson, Tyler 2010-11-12-13 Robinson, Vincent 1935-36-37 Rodes, J.W. 1904-05 Rodes, Pete 1907-08 Rodes, Waller 1902,04-05 Rodes, Wm. (Black Doc) 1915-16 Rodes, Wm. (Red Doc) 1909,11-12 Rodgers, Tom 1958-59-60 Roe, Don 1980-81-82 Rogers, Harry 1949-50 Roller, David 1968-69-70 Rollins, Jason 2001-02-03-04 Rork, Ernest 1915 Rose, Conrad 1928-29-30 Ross, John 1925-26 Rotella, Sam 1985-86 Roth, Abe 1912-13-14 Rotunno, Tony 1944 Routt, G.C. 1907-08-09 Rubin, Don 1992 Rucks, Frank 1968-69 Rudd. O.T. 1951 Rudolph, Clyde 1991-92-93-94

Rueff, Gerald, Mgr. 1968 Rumph, Donte 2010-11-12-13 Rupert, Joe 1932-33-34 Rush. Leonard 1966.68 Rushing, Dick 1952-53-54 Rusk, Reggie 1994-95 Russell, Donald 2009-10 Russell, James R. 1921-22-23 Ruth. Clint 2000. 2002-03-04 Ryan, Andy 1979-80



Art Still First-team All-American in 1977; selected in first round of the 1978 NFL draft; 12 vears in NFL

S

Sabatino Don 1983-84 Sadler, Frank, Mgr. 1946-47 Sagaille, Claude 2001-02-03-04 Saifullah, Muhammad 2013 Salsbery, Harold, Mgr. 1970 Samuel, Marc 1997, 99 Samuels, Terry 1990-91-92-93 Sanders, Brandon 2000 Sanders, Curtis 1921-22-23-24 Sanders, Curtis Jr., Mgr. 1945 Sanders, Raymond 2010-11-12-13 Sanford, Kio 1994-95-96-97 Sargent, Tyler 2010 Sauer, Curtis 1923-24 Sauerbry, Bruce 1970-71 Saunders, Francis 1944 Saunders, Hugh 1903 Savlor, Jamie 2003 Saylor, Unis, Mgr. 1948-49 Scaldaferri, Stephen 2000 Schaffnit, Bill 1948-49-50 Schellenberger, Mike 1993-94-95-96 Schenk, Jim 1952-53 Schifler, Charles 1941 Schilling, F.A. 1912 Schlarman, John 1994-95-96-97 Schlegel, Mike 1992-93-94-95 Schlegle, George 1941 Schneider, Matt 1998-99 Schnellenberger, Howard 1952-53-54-55

Schollett, Frank 1957-58-59 Scholtz, Herman 1898,1900-01-02 Schornick, John 1965 Schrader, C.C. 1912-13-14-15 Schrecker, Dennis 1961 Schrecker, Ray 1959 Schroeder, Scott 1979-80,82-83 Schu, Wilbur 1944 Schuler, Joe 2004-05-06 Schulte, Ray 1925-26 Schwindel, Michael 2006-07-08 Scott, Bill 1960 Scott, Brian 1992 Scott, Brian 2006 Scott, Chad 2000 Scott, Eric 2004-05-06-07 Scott, George 1893 Scott, Hershel 1912-13-14 Scott, John 1893 Scott, Phil 1938-39-40 Scott. Steve 1969 Scott, Wellington 1899-1900-01 Scott, William Paul 1926 Scruggs, Bernie 1969-70-71 Seale, Frank 1930-31-32 Searcy. Tom 1972 See, Dale 1990-91 Seiber, Lones 2006-07-08-09 Seiple, Larry 1964-65-66 Seitze. Nick 2000-01-02-03 Sellers. Mark 1987-88 Semary, Vince 1962-63 Sengel, George 1942,46-47 Serini, Wash 1944-45-46-47 Server, Jim 1915,19-20-21 Servino, Chuck 1977 Settle, Ed 1964 Settles, Barry, Mgr. 1972 Settles, Pat, Mgr. 1970 Severs, Roscoe 1897-98 Sexton, Doug 1972 Sexton, Gary 1984-85 Sexton, Tyler 2006-07-08 Shadowen, Todd 1980-81-82 Shadowen, Leon 1978-79 Shahid, Cary 1967-68-69 Shahid, Salim 1990-91-93 Shanklin, Arthur 1917-18-19-20 Shanklin, Eugene 1933 Shanklin, George 1907-08-09-10 Shanklin, Kendrick 1998-99-2000 Shannon, Hugh 1944-45 Shannon, John 1984-85-86-87 Shatto, Dick 1953 Shaw, Fred, Mgr. 1920 Shaw, Glenn 1957-58-59 Shehan, Bill 1988 Shehan, Bob 1992 Shelby, Joe 1908-09 Sheldon, F.M. 1905 Shelton, John 1924 Shelton, Keith 2002-03-04 Shepherd, Joe 1937-38-39 Sherman, Bob 1937 Sherwood, Adrian 1990-91-92-93 Shields, Ronnie 2011-12-13-14 Shively, Doug 1956-57-58 Short, J. Cleves 1894-95 Shuford, Brad 1990 Shumate, Casey 2004 Shurtleff, Bob 1983-84 Shutt, Mike 1978-79 Siddens, Tyler 1995-96-97 Siganos, Mike 1974-75-76-77 Simmons. Eddie 1983 Simmons, Eric 2012-13 Simmons, Patrick 2011 Simms, Ernest 1999-2000-01-02 Simms, Jaysuma 1993-94-95-96

Simpson, Clay 1915-16 Simpson, Elmore 1935-36-37 Simpson, James 1991-92 Simpson, Miles 2011-12-13-14 Simpson, Sam 2011 Simpson, Tommy 1960-61-62 Singleton, Ed 1973-74-75 Sinor, Don 1958-59-60 Sivinski, Brian 1993-94-95 Sixbery, Kip 1999-2000 Skaggs, Wendell 1935-36-37 Skinner, George 1930-31-32 Skur, Rollie 1976 Slade, D.D. 1897 Slates, Steve 1975-76 Slaton, Paul, Mgr. 1936 Slaydon, Travis 2005-06 Sloan, Paul 1957 Smith, Alfonso 2006-07-08-09 Smith, André 1996 Smith, Andy 1999 Smith, Bo 1988 Smith, Bo 2002-03, 05 Smith. Brad 1990-91 Smith. Calvin 1951 Smith, Chuck 1978-79-80 Smith, Dee 1986-87 Smith, Derek 1999-2000 Smith, D.P. 1892 Smith, Ed 1963 Smith. Frank 1924-25-26 Smith, George 1914 Smith, Giles 1964, Mgr. 1965 Smith, Grayson 1997-98-99-2000 Smith. Jeff 1981-82-83-84 Smith, Jim 1970, Mgr. 1972 Smith, Joe David 1964-65 Smith, Lamont 1994-95-96-97 Smith, Larry 1983-84-85-86 Smith, Leon 1993-94-95 Smith. Matt 2009-10-11-12 Smith, Maxwell 2011-12-13 Smith, Nigel 2001 Smith, Omar 1996, 99-2000 Smith, Reggie 1989-90-91-92 Smith, Sean 1991 Smith, Shawn 1995-96 Smith, Sidney 1898 Smith, S.J. 1898 Smith, Taiedo 2008-09-10-11 Smith, Tim 1988 Smith, Za'Darius 2013-14 Smolder, Ed 1974-75-76 Smotherman, Frank 1947 Smyth, Gerald 1979-80-81-82 Snardon, David 1992-93-94-95 Snedegar, Jeff 1996-97-98-99 Sneed, Ronnie 2008-09-10-11 Spanish, Dan 1964-65-66 Spanton, W.A. 1901-02 Spears, Howell 1911 Spears, Larry 1938-39-40 Speedy, Jeff 1993-94-95 Spencer, B.W. 1902-03 Spencer, Chad 1996 Spencer, Howell 1901-02 Speyer, H.A. 1906 Spicer, Bill 1958 Spicer, Carey 1928-29-30 Spickard, Tom 1938-39 Sponheimer, Paul 1971,73-74 Sprowles, Justin 2002-03-04-05 St. John, C.P. 1903 Stacey, Jim 1899 Stamps, A.J. 2014-15 Stanko, Ed 1964-65 Steckler, Dick, Mgr. 1959 Steele, Ron 1973 Steely, Sherman 1893

KENTUCKY

207



Stein. Matt 1983-84 Stephan, Joe 1969-70-71 Stephens, David 1975,77-78 Stephens, Elmore 1971,73-74 Stephenson, E.A. 1923 Steuber, Jacob 2002-03 Stevenson, Anthony 2001-02 Steward, Gary 1960-61-62 Stewart, Anwar 1996-97, 99 Stewart, Rod 1975-76-77-78 Still, Art 1974-75-76-77 Stinson, Robert 1991-92-93-94 Stoll, Richard C. 1893-94 Stone, Earl 1906 Stone, Neville 1906-07 Stouffer, R.T. 1907 Stout, B.E.W., Mgr. 1908 Strange, Leo 1952-53-54-55 Straus, Charles L. 1897-98 Streck, Jeremy 1996-97-98 Strein. Rick 1979. 81 Strickland, Michael 2006 Strong, Max 2015 Strother, Jack, Mgr. 1932 Stuart loe 1954 Stubbs, Scott 1985,87 Stubbs. Stuart 1985 Sturgeon, Charles 1958-59-60 Sucurovic, Sevin 2002, 04 Sullivan, Roger 1991-92-93-94 Sullivan, Roger 1999 Summers, George 1927 Summer, G. 1906 Sumrall, Jon 2002-03-04 Supe, Kurt 1993-94-95-96 Sutak. John 1944 Swanson, Billy 1989-90 Swart, Jim 1964-65-66 Sweat, DeMarcus 2012 Swindle, Earl 1970-71-72 Swindle, Jordan 2012-15 Sword, Harvey 1971-72-73 Sydnor, Ed 1937

Т

1963 All-American and All-

SEC honoree; two-year NFL

Herschel Turner

veteran.

Talamini, Bob 1957-58-59

Tamme, Jacob 2004-05-06-07

Tanner, Jeff 1993-94-95-96

Tatterson, John 1972-73-74

Taylor, Harry 1941-42

Taylor, Jim, Mgr. 1941

Tesar, Jay, 1985,87-88

Thomas, Antonio 2010

Thomas, Hobart 1944

Thomas, Mike 1989-90

Thomas, Jason 1995

Thomas. Jon 2011

Thomas, Ron 1978

Thomas, Smith 1903

Thompson, J.J. 1902

Thompson, Dan 1993

Thompson, David 1982-83-84

Thompson, Jim 1913-14-15

Thompson, Phil 1967-68-69

Thompson, W.D. 1919-20

Thompson, Joe 1928-29

Thompson, John A. 1892

Thompson, Mark 1961

Thomas, Ben 1972-73-74

Thomas, Derrick 1989-90-91

Thomas, Kadeem (Pancho) 2012

Terrill, Flanery 1928

Thiesing, Bill 1909

Taylor N S 1908

Tatum, Derrick 1999-2000-01-02

Thornton, Anthony 2002-03-04 Thornton, David 1920 Threlkeld, Polk 1909-10 Throckmorton, Russ 2003-04 Thurmond, Brandon 2009 Tichenor, Bill 1933 Tiller, Fred 2012-15 Timmons, Ryan 2013-14-15 Tingle, Steve 1969 Todd. Jason 1992 Todd, Talbott 1963-64-65 Tolbert, Chris 1987-88-89-90 Tolston, Bill 1975,77-78 Tom, Adam 2004 Toth. Jon 2013-14-15 Toth, Louis 1928-29-30 Towles, Patrick 2012, 14-15 Townes, Fay, Mgr. 1915 Tracy, Bill 1937 Tracy, Len 1923-24-25 Trego, Steve 1987 Tribble, Cliff 1956-57-58 Triplett, Pete 1942 Trosper, Dave 1975-76-77 Trevathan, Danny 2008-09-10-11 Trimble. Dale 2011 Truman, Lee 1947-48-49 Tucci, Rich 1963-64-65 Tucker, James 1992-93-94-95 Tunstill. Jesse 1942. 45-46 Turituri, Fatu 2005-06 Turner, Herschel 1961-62-63 Turner, J.M. 1905 Turner, James D. 1894-95-96,98 Tuttle, William 1911-12-13 Tvdlacka, Rvan 2008-09-10-11 Tyler. Dakotah 2010. 12-13



Four-year letterman; All-SEC and team captain in 1949; six-vear NFL veteran.

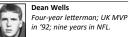
Ukwu, Collins 2009-10-11-12 Ulinski Dave 2009 Ulinski, Harry 1946-47-48-49 Urbaniak, Cecil 1929-30-31 Urbaniak, Jim 1955-56-57

V

Jeff Van Note Three-vear letterman: UK MVP in '68; played in six Pro Bowls during 18-year NFL career

Vance, Wendell 1949-50 VanMeter, Ben, Mgr. 1893-94 VanMeter, Dave 1969-70-71 VanMeter, Doug 1965-66-67 VanMeter, Emanuel 1924.26-27 Van Note, Jeff 1966-67-68 VanSickel, Nate 2002-03 Vanzant, Russell, Mgr. 1923 Vaughn, Charles 1959 Velotta. Mike 1984-85-86 Venable, Pete 1979,81 Verdonk, Bill 1994 Vires, Pete 1937-38 Vogt, John 1899-1900-01-02 Vorderbrueggen, John 1984

W



ŦŁ

Waddle, Beverly 1926

Wadlington, Jim 1935,37 Wagner, Harry 1932 Wagner, Sheldon, 1933-34 Wajda, Anthony 1998-99-2000-01 Walker, Bobby 1954-55-56 Walker, Charles 2014-15 Walker, Charlie Bill 1941-42,46 Walker, Craig 1990-91-92 Walker, H.L. 1907 Walker, Harry 1932-33-34 Walker, W.G. 1917,19 Wallace, D.J. 1983-84 Walter, Kit 1987 Walters, Stephan 1996-97-98 Walters, Tom 1927-28-29 Walz, Roger 1965-66 Wannamaker, Bill 1948-49-50 Ward, A.F. 1896 Ward, Chris 1993-94-95-96 Ward, Littleton 1994-95-96-97 Ward, Paul 1896 Ward, Sterling 1989-90-91-92 Ware, Denzil 2015 Warford, Larry 2009-10-11-12 Warford Paul 2006-07 09 Warren, Darrell (D.J.) 2011-12-Warring, Leo 1968, Mgr. 1969 Wathen, C. 1921 Watkins, George C. 1910-11 Watson, Alan 1979-80-81-82 Watson, Anthony 1996-97 Watson, Cova, Mgr. 1921 Watts, Jason 1995-96-97 Weaver, Rufus 1893 Webb. Clavton 1948-49-50 Webb. Dick 1907,09-10 Webster, Mike 1997-98 Weihe, Jeff 1991 Weinman, Al, Mgr. 1950-51 Welch, John T. 1892 Weld David 1967 Wells, Dean 1989-90-91-92 Wells, Emerson 1992 Wells, Patrick 2000 Wert, Charles 1925-26-27 Wesley, Lee 1996-97-98-99 West, Darius 2015 West, Zach 2012-15 Wester, Filmore 1996 Westry, Chris 2015 Wetta, Jim 1988 Whalen Jr., James 1997-98-99

13-14

Whayne, E.C. 1897-98 Wheary, Tom 1984-85 Wheeler, Bill 1953-54-55 Wheeler, Mark 1983-84-85-86 White, Anthony 1997-98-99 White, Durrell 2003-04-05-06 White, Jamal 1998-99-2000-01 White, Jermaine 1997-98, 2000-01 White, Oliver 1982-83-84 Whitlow, Jalen 2012-13 Whittinghill, H.R., Mgr. 1902 Wiggins, Patrick 1999-2000-01 Whittinghill, R.T. 1900 Wilburn, Bill 1942 Wilburn, Butch 1984-85-86-87 Wilder, Newell 1931 Wiley, Ed 1920 Wilhelm, Jim 1917,20 Willard, Miles 1951,53 Wilkins. Tom 1984-85-86 Wilks. Dean 1987-88-89-90 Willey, Rob 2002 Williams, Billy 1977-78 Williams, Brian 1982-83-84-85 Williams, Charles, Mgr. 1940 Williams, CoShik 2009-10-11-12 Williams. Delon 1911 Williams, Doug 1981 Williams, Duce 1990-91-92-93 Williams, Dustin 2002-03 Williams, Fred 1974-75, 77-78 Williams, Garry 2005-06-07-08 Williams, Howard 1928-29-30 Williams, James, Mgr. 1929 Williams, Jarrell 2005 Williams, John 1898 Williams, Johnny 2005-06-07-08 Williams, Ken 1953 Williams, Michael 2007-08 Williams, Mike 2001-02-03-04 Williams. Moe 1993-94-95 Williams, Roger 2004-05-06-07 Williams, Stanley (Boom) 2014-15 Williams, Steve 1979-80-81-82 Williams, T.V. 2014 Williams, Trai 2003-04-05-06 Williamson, Avery 2010-11-12-13 Willim, John 1898 Willis, Gary 1990-91 Willis, Ken 1987-88-89 Willis, Nate 2013-14 Willis. Steve 1980 Willis, Tewayne 2003

Willoughby, Emmett 1938-39-40 Wills, W.C. 1902 Wilson, Cullen 1957-58-59 Wilson, Dick 1898, Mgr. 1901 Wilson, Earl 1977-78,80 Wilson, Felix 1977-78-79 Wilson, Greg 2008-09-10 Wilson, James M. 1906-07 Wilson, Kiyo 1993-94-95-96 Wilson, Marc 1996-97 Wilson, Murray 1906 Wilson, Ridge 2009-10-11 Wilson, S.E. 1896 Wilson, W.B. 1910 Wilson, Warren 2001, 03-04 Wimberly, Greg 1980 Windsor, Bob 1965-66 Winkel, Bob 1974-75-76,78 Withrow, Calvin 1964-65-66 Witthuhn. Jeff 2014 Wixson, Bob Jr. 1969-70-71 Wodtke, Bob 1948 Wolf, Louis 1966-67-68 Wolfe, Rod 1969 Wood, Clark 1940-41-42 Wood, DeMarcus 2002, 04 Wood, Hugh 1900,02-03-04 Wood, Kenny 1967 Woodcock, Jeff 1971-72-73 Wooddell, Harold 1949-50 Woodfork, Michael 1993-94-95-96 Woods, Greg 1973-74-75-76 Woods, John 1893-94-95 Woods, Tony 1995-96-97 Woods, Trevino 2010-11-12 Woodson, Andre' 2004-05-06-07 Woodson, Harry 1911-12-13 Woodyard, Wesley 2004-05-06-07 Woolum, Jerry 1960-61-62 Worley, Joe 1984-85-86-87 Wright, Eric 1993-94 Wright, Flovd 1914 Wright, Ralph 1929-30-31 Wright, Rich 1957-58-59 Wunder, Alex 1997 Wurtele, Ed C. 1902 Wyndham, Taylor 2009-10-11-12 Wyatt, Randy 1993-94



Three-year letterman; eightyear NFL veteran.

Yarano, Don 1983-84-85-86 Yarutis Leo 1942 46-47 Yates, George 1929-30-31 Yeast, Craig 1995-96-97-98 Yost, Roger 1944-45 Young, Lee 1980 Young, Walter, Mgr. 1960 Yowarsky, Walt 1948-49-50



Al Zampino Three-year letterman; led team to 1952 Cotton Bowl; Interrupted plaving career to join service

Ζ

Zampino, Al 1951,53,56 Zaranka, Ben 1947-48-49-50 Zerfoss, George 1919 Zerfoss, Karl 1913-14-15 Zerfoss, Tom 1913 Zigman, Tony 1987-88-89 Zinn, Tommy 1941 Zoeller, Dave 1938-39-40 Zurcher, Jeff 1996-97-98



All-American, after registering 90 receptions for 1,019 yards and 10 touch-

downs, leading the tight ends in all three categories nationally.

KENTUCKY. 208



Lexington

Lexington

Lexington

Urbana

Raleigh

Sept 25

Oct 2

Oct 9

Oct 16

Oct 22

Nov 24

ALL-TIME RESULTS

1881 - Won 1, Lost 2

100	1 Was 1			
10.4		6.7		
2.2	Kentucky U.	3.7	Lexington	Dec 3
1	Kentucky U.	2	Lexington	Nov 19
7.2	Kentucky U.	1	Lexington	Nov 12

Apr 10

189	1 – won 1, i	LOST 1	
8	Georgetown	2	Lexington

	0		. 0	
#-	Kentucky U.	-	Lexington	Dec 12
0	Centre College	10	Lexington	Dec 19
8		12		

12 COACH: S.M. Pottinger, J.P. Selby

CAPT: John Bryan

Game called because of injury to KU player

1892 – Won 2, Lost 4, Tied 1

0	Kentucky U.	0	Lexington	Oct 29
6	Central U.	8	Richmond	Nov 5
4	Central U.	8	Lexington	Nov 12
14	Louisville A.C.	10	Louisville	Nov 19
0	V.M.I.	34	Lexington,Va.	Nov 26
6	Central U.	10	Lexington	Dec 3
10	Kentucky U.	4	Lexington	Dec 10
40		74		

COACH: Prof. A.M. Miller, John A. Thompson

CAPT: Ed Hodby

1893 - Won 5, Lost 2, Tied 1

80	Georgetown	0	Lexington	Oct 14
56	Tennessee	0	Knoxville	Oct 21
4	Centre College	6	Danville	Oct 28
#28	Kentucky U.	0	Lexington	Nov 4
36	Central U.	48	Lexington	Nov 11
14	Cincinnati YMCA	4	Cincinnati	Nov 18
38	Kentucky U.	28	Lexington	Nov 25
24	Indiana	24	Lexington	Nov 30
280		110		
COAC	H: John A. Thomp	son		
CAPT	Ulysses Garred			
# Reg	arded as an exhibi	tion (game. It was a	rranged
afte	r rain caused canc	ellati	on of schedule	ed games
betv	ween KSC and Cinc	inna	ti YMCA and K	U and
Cen	tral.			

1894 - Won 5, Lost 2

4	Cincinnati U.	32	Cincinnati	Sept 22
40	Georgetown	6	Lexington	Oct 6
28	Miami (Ohio)	6	Lexington	Oct 13
64	Jeffersonville A.C	C. O	Lexington	Oct 20
44	Kentucky U.	0	Lexington	Nov 10
0	Centre College	67	Lexington	Nov 17
38	Central U.	10	Lexington	Nov 29
218		121		
COAC	CH: W.P. Finney			

CAPT: George Carey (Kentucky Intercollegiate League Champions)

1895 – Won 4, Lost 5

10	Frankfort A.C.	0	Frankfort	Oct 5
0	Purdue	32	Lafayette	Oct 12
0	DePauw	18	Greencastle	Oct 14
6	Centre College	0	Danville	Oct 19
0	Georgetown	10	Georgetown	Oct 26
26	Kentucky U.	0	Lexington	Nov 3
6	Ohio State	8	Lexington	Nov 15
16	Louisville A.C.	10	Lexington	Nov 23
0	Centre College	16	Lexington	Nov 28
64		94		

COACH: Charles Mason CAPT: Smith Alford

1806	- W/01	1 2	l oct	6

189	6 – Won 3, Lo	st 6		
0	Lexington A.C.	10	Lexington	Oct 3
0	Vanderbilt	6	Nashville	Oct 10
4	Catlettsburg A.C.	6	Catlettsburg	Oct 17
36	Kentucky U.	6	Lexington	Oct 24
0	Centre College	32	Danville	Oct 31
62	Central U.	0	Lexington	Nov 7
0	Centre College	44	Lexington	Nov 14
16	Georgetown	0	Georgetown	Nov 21
4	Louisville A.C.	30	Louisville	Nov 27
122		12/		

COACH: Dudley Short

CAPT: Walter Duncan

			╸╴╹╹╹╹	
	7 – Won 2, Los			
8	Kentucky U.	6	Lexington	Oct 2
0	Ky Wesleyan	4	Winchester	Oct 11
20	Georgetown	4	Lexington	Oct 23
0	Vanderbilt	50	Nashville	Oct 30
0	Central U.	18	Lexington	Nov 6
0	Centre College	36	Lexington	Nov 25
28		118		
COAG	CH: Lyman B. Eaton			
CAPT	: Roscoe Severs			
189	8 – Won 7, Los	st O	l	
18	Kentucky U.	0	Lexington	Oct 1
28	Georgetown	0	Georgetown	Oct 8
59	Co.H.of 8th Mass	. 0	Lexington	Oct 15
16	Louisville A.C.	0	Louisville	Oct 29
6	Centre College	0	Lexington	Nov 5
17	160th Indiana	0	Lexington	Nov 12
36	Newcastle A.C.	0	Lexington	Nov 19
180		0		
COA	CH: W.R. Bass			
САРТ	: Roscoe Severs			
189	9 – Won 5, Los	st 2	, Tied 2	
23	Kentucky U.	6	Lexington	Oct 7
18	Miami (Ohio)	5	Lexington	Oct 18
11	Centre College	11	Danville	Oct 21

98		44		
6	Alumni	5	Lexington	Nov 30
6	Washington & Le	ee O	Lexington	Nov 22
0	Washington & Le	ee O	Lexington	Nov 21
34	Georgetown	0	Lexington	Nov 18
0	Central U.	5	Lexington	Nov 11
0	Tennessee	12	Knoxville	Nov 4
11	Centre College	11	Danville	Oct 21
18	Miami (Ohio)	5	Lexington	Oct 18
23	Kentucky U.	o	Lexington	0017

COACH: W.R. Bass CAPT: A.S. Reese

1

2

7

Forfeit

1900 - Won 4, Lost 6

1.00	0 www.ii	31.0		
6	Cincinnati	20	Cincinnati	Sept 29
12	Louisville YMCA	6	Lexington	Oct 6
0	Centre College	5	Danville	Oct 13
0	All-Kentucky	5	Lexington	Oct 20
#0	Central U.	6	Lexington	Oct 27
12	Louisville YMCA	0	Louisville	Nov 3
5	Avondale	11	Lexington	Nov 10
12	Georgetown	0	Lexington	Nov 17
0	Central U.	11	Richmond	Nov 24
12	Kentucky U.	0	Lexington	Nov 29
59		64		

COACH: W.H. Kiler CAPT: Wellington Scott

1901 - Won 2, Lost 6, Tied 1

100	1 WON 2, LO	360,	IIICU I	
0	Vanderbilt	22	Nashville	Oct 5
0	Cincinnati	0	Lexington	Oct 12
#17	Georgetown	0	Georgetown	Oct 19
0	Kentucky U.	27	Lexington	Oct 26
6	Avondale A.C.	17	Cincinnati	Nov 2
0	Louisville YMCA	11	Louisville	Nov 9
*0	Central U.	5	Lexington	Nov 16
0	Tennessee	5	Knoxville	Nov 23
16	Cincinnati	0	Lexington	Nov 28
39		87		
CO 10	NIL MILL Kilow CAD	Γ· I \Λ/	Mostin	

COACH: W.H. Kiler CAPT: L.W. Martin # Between second teams

* 1st year after consolidation of Central and Centre

1902 - Won 3, Lost 5, Tied 1

		,		
2	Q and C RR	0	Lexington	Sept 27
1	Miami (Ohio)	5	Lexington	Oct 4
8	Georgetown	0	Lexington	Oct 18
)	Nashville U.	11	Nashville	Oct 25
)	Mooney School	23	Murfreesboro	Oct 27
)	Central U.	15	Danville	Nov 1
)	Louisville YMCA	17	Louisville	Nov 8
5	Cincinnati	6	Lexington	Nov 15
5	Kentucky U.	6	Lexington	Nov 27
2		83		

COACH: E.N. McLeod CAPT: John H.L. Vogt

R	<u>ESU</u>		rs				
<u>190</u>	3 – Won 7, Lo:	st 1			<u>190</u>	9 – Won 9, Lo:	st 1
39	Cynthiana	0	Lexington	Sept 25	18	Ky. Wesleyan	0
21	Xavier	0	Lexington	Oct 3	28	Berea College	0
17 18	Berea College	0 0	Lexington Lexington	Oct 10 Oct 17	6 17	Illinois	2 0
47	K.M.I. Miami (Ohio)	0	Lexington	Oct 17 Oct 24	6	Tennessee N.C. A&M	0 15
51	Georgetown	0	Lexington	Nov 2	43	Rose Polytechnic	0
11	Marietta	5	Lexington	Nov 7	22	Georgetown	6
0	Kentucky U.	17	Lexington	Nov 26	29	St. Mary's Col.	0
204		22			77	Transylvania	0
	CH: C.A. Wright David Maddox				15 261	Centre College	6 29
190	4 – Won 9, Lo:	st 1				CH: E.R. Sweetland Dick Barbee	
28	Paris A.C.	0	Lexington	Sept 30			
12	Indiana	0	Bloomington	Oct 8		0 – Won 7, Los	
40	Central U.	0	Danville	Oct 12	12	Ohio U.	0
42 6	Berea College Bethany (W.Va.)	0 0	Lexington Lexington	Oct 15 Oct 18	12 11	Maryville Col. North Carolina	5 0
0	Cincinnati	11	Cincinnati	Oct 22	42	Ky. Wesleyan	0
11	K.M.I.	0	Lexington	Nov 5	37	Georgetown	õ
35	Georgetown	0	Georgetown	Nov 12	10	Tulane	3
81	Central U.	0	Lexington	Nov 19	10	Tennessee	0
21	Kentucky U.	4	Lexington	Nov 24	0	St. Louis	9
276		15			6	Centre College	12
	CH: F.E. Schacht : J. White Guyn					: E.R. Sweetland : Dick Webb	29
190 52	5 – Won 6, Los Cynthiana(Indep)		tied 1 Lexington	Sept 27	191	1 – Won 7, Los	st 3
23	Catlettsburg A.C.	õ	Lexington	Sept 30	13	Maryville	0
0	Indiana	29	Bloomington	Oct 7	12	Morris-Harvey	0
12	K.M.I.	4	Lexington	Oct 14	12	Miami (Ohio)	0
46	Berea College	0	Lexington	Oct 28	17	Lex. High School	0
53	Marshall College	0	Huntington	Nov 2	0	Cincinnati	6
0	W. Virginia	45	Morgantown	Nov 4	18	Georgetown	0
#12	Cumberland	0	Lexington	Nov 11	0	Vanderbilt	18
*0	St. Louis	82	St. Louis	Nov 18	5	Transylvania	12
11	Central U.	11	Lexington	Nov 25	8	Centre College	5
209	U.E.E. Schacht	171			<u>12</u> 97	Tennessee	0 41
	CH: F.E. Schacht Bill Kemper					H: P.P. Douglass	41
# For						: Tom Earle	
	coach and 1st tean	n stay	ed home				
100	6 Won 4 Lo	+ 2				2 – Won 7, Los	
	6 – Won 4, Los		Nashvilla	Oct C	34	Maryville Col.	0
0 48	Vanderbilt	28	Nashville	Oct 6	13 8	Marshall Miami (Ohio)	6 13
48 16	Eminence A.C. K.M.I.	0 11	Lexington Lexington	Oct 13 Oct 27	19	Miami (Ohio) Cincinnati	13
0	Marietta	16	Lexington	Nov 2	41	Louisville	0
21	Tennessee	0	Lexington	Nov 10	2	V.M.I.	3
19	Georgetown	Õ	Georgetown	Nov 24	64	Hanover	0
6	Centre College	12	Lexington	Nov 29	13	Tennessee	6
110	······	67			56	YMI of Cincy	0
COAC	CH: J. White Guyn				250		41
САРТ	Frank Paulin				COAC	CH: E.R. Sweetland W.C. Harrison	
	7 – Won 9, Los			Court 21	101		-+ ~
17 #C	Ky. Wesleyan	0	Winchester	Sept 21		3 – Won 6, Los	_
#6 30	Winchester A.C. Lou. Manual Tr.	0 0	Lexington	Sept 28 Sept 28	21 0	Butler Illinois	7 21
30 0	Vanderbilt	0 40	Lexington Nashville	Sept 28 Oct 5	21	Ohio Northern	0
29	Morris-Harvey	40	Lexington	Oct 12	21	Cincinnati	7
40	Hanover	0	Lexington	Oct 21	27	Earlham	, 10
0	Tennessee	0	Knoxville	Nov 9	33	Wilmington	0
5	Maryville	2	Maryville	Nov 11	20	Louisville	0
38	Georgetown	0	Lexington	Nov 1	7	Tennessee	13
11	Centre College	0	Lexington	Nov 28	157		58
5	Kentucky U.	0	Lexington	Dec 5	COAC	:H: Alpha Brumage	
	CH: J. White Guyn	42				: Herschel Scott	_
# For	: George Adair feit				87	4 – Won 5, Los Wilmington	0
100	9 - Won 4 1 -	+ 2			80	Maryville	0
-	8 – Won 4, Los		Louington	Oct 10	19	Mississippi A&M	13
17	Berea College	0	Lexington	Oct 10 Oct 17	81	Earlham	3
0 18	Tennessee Maryville	7 0	Knoxville Marwille	Oct 17 Oct 19	7	Cincinnati Purdue	14 40
18	Sewanee	12	Maryville Lexington	Oct 19 Oct 31	42	Louisville	40 0
0			Bron				
-	Michigan	62	Ann Arbor	Nov 7	0	Iennessee	23
12	Michigan Rose Polytechnic	62 0	Ann Arbor Lexington	Nov 7 Nov 14	6 328	Tennessee	23 93
12 40					328	Tennessee	93

Rose Polytechnic	0	Lexington	Oct 28
Georgetown	6	Georgetown	Nov 3
St. Mary's Col.	0	Lexington	Nov 6
Transylvania	0	Lexington	Nov 13
Centre College	6	Lexington	Nov 25
	29		
CH: E.R. Sweetland			
: Dick Barbee			
Dick Barbee			
: Dick Barbee 0 – Won 7, Los	st 2		
	st 2	Lexington	Sept 24
0 – Won 7, Los		Lexington Lexington	Sept 24 Oct 1
0 – Won 7, Los Ohio U.	0	0	•
0 – Won 7, Los Ohio U. Maryville Col.	0 5	Lexington	Oct 1
0 – Won 7, Los Ohio U. Maryville Col. North Carolina	0 5 0	Lexington Lexington	Oct 1 Oct 8
0 – Won 7, Los Ohio U. Maryville Col. North Carolina Ky. Wesleyan	0 5 0 0	Lexington Lexington Winchester	Oct 1 Oct 8 Oct 15
0 – Won 7, Los Ohio U. Maryville Col. North Carolina Ky. Wesleyan Georgetown	0 5 0 0 0	Lexington Lexington Winchester Lexington	Oct 1 Oct 8 Oct 15 Oct 22
0 – Won 7, Los Ohio U. Maryville Col. North Carolina Ky. Wesleyan Georgetown Tulane	0 5 0 0 0 3	Lexington Lexington Winchester Lexington Lexington	Oct 1 Oct 8 Oct 15 Oct 22 Oct 29

Lexington

1911 - Won 7, Lost 3

13	Maryville	0	Lexington	Sept 30	
12	Morris-Harvey	0	Lexington	Oct 7	
12	Miami (Ohio)	0	Oxford	Oct 14	
17	Lex. High School	0	Lexington	Oct 21	
0	Cincinnati	6	Lexington	Oct 28	
18	Georgetown	0	Georgetown	Nov 4	
0	Vanderbilt	18	Nashville	Nov 11	
5	Transylvania	12	Lexington	Nov 18	
8	Centre College	5	Lexington	Nov 23	
12	Tennessee	0	Lexington	Nov 30	
97		41			
COAC	CH: P.P. Douglass				
CAPT	: Tom Earle				
1912 – Won 7, Lost 2					
24	Mammilla Cal	0	Louington	Cont 20	

1912 – WON 7, LOSE Z					
Maryville Col.	0	Lexington	Sept 28		
Marshall	6	Lexington	Oct 5		
Miami (Ohio)	13	Lexington	Oct 12		
Cincinnati	13	Cincinnati	Oct 19		
Louisville	0	Lexington	Oct 26		
V.M.I.	3	Lexington	Nov 2		
Hanover	0	Lexington	Nov 9		
Tennessee	6	Knoxville	Nov 16		
YMI of Cincy	0	Cincinnati	Nov 28		
	41				
	Maryville Col. Marshall Miami (Ohio) Cincinnati Louisville V.M.I. Hanover Tennessee	Maryville Col. 0 Marshall 6 Miami (Ohio) 13 Cincinnati 13 Louisville 0 V.M.I. 3 Hanover 0 Tennessee 6 YMI of Cincy 0	Maryville Col. 0 Lexington Marshall 6 Lexington Miami (Ohio) 13 Lexington Cincinnati 13 Cincinnati Louisville 0 Lexington V.M.I. 3 Lexington Hanover 0 Lexington Tennessee 6 Knoxville YMI of Cincy 0 Cincinnati		

1913 – Won 6, Lost 2					
21	Butler	7	Lexington	Sept 27	
0	Illinois	21	Urbana	Oct 4	
21	Ohio Northern	0	Lexington	Oct 18	
27	Cincinnati	7	Lexington	Oct 25	
28	Earlham	10	Lexington	Nov 1	
33	Wilmington	0	Lexington	Nov 8	
20	Louisville	0	Louisville	Nov 22	
7	Tennessee	13	Lexington	Nov 27	
157		58			
COA	CH: Alpha Brumag	e			
CADT	Horschol Scott				

1914 - Won 5, Lost 3 87 Wilmington Lexington Sept 26 0 80 Maryville 0 Lexington Oct 3 19 Mississippi A&M 13 Lexington Oct 17 81 Earlham 3 Lexington Oct 24 14 Cincinnati Oct 31 7 Cincinnati 6 Purdue 40 Lafayette Nov 7 42 Louisville Nov 14 0 Lexington 6 Tennessee 23 Knoxville Nov 26 328 93

COACH: Alpha Brumage CAPT: Jim Park

KENTUCKY

209

87 COACH: J. White Guyn

CAPT: George Hendrickson

81

H.



1915 – Won 6, Lost 1, Tied 1

1919 Woll 0, Lost 1, fieu 1				
Butler	0	Lexington	Oct 2	
Earlham	13	Lexington	Oct 9	
Mississippi A&M	12	Starkville	Oct 16	
Sewanee	7	Lexington	Oct 23	
Cincinnati	6	Lexington	Oct 30	
Louisville	0	Louisville	Nov 6	
Purdue	0	Lexington	Nov 13	
Tennessee	0	Lexington	Nov 25	
	38			
	Earlham Mississippi A&M Sewanee Cincinnati Louisville Purdue	Earlham13Mississippi A&M12Sewanee7Cincinnati6Louisville0Purdue0Tennessee0	Earlham 13 Lexington Mississippi A&M 12 Starkville Sewanee 7 Lexington Cincinnati 6 Lexington Louisville 0 Louisville Purdue 0 Lexington Tennessee 0 Lexington	

COACH: J.J. Tigert CAPT: Charles Schrader

1916 – Won 4, Lost 1, Tied 2						
39	Butler	3	Lexington	Sept 30		
68	Centre College	0	Lexington	Oct 7		
0	Vanderbilt	45	Lexington	Oct 14		
0	Sewanee	0	Lexington	Oct 21		
32	Cincinnati	0	Cincinnati	Oct 28		
13	Mississippi A&M	3	Lexington	Nov 13		
0	Tennessee	0	Knoxville	Nov 30		
152		51				
COACH: J.J. Tigert						
CAPT	: Maury Crutcher					

1917 – Won 3, Lost 5, Tied 1

	, ,,,,,,,,,,,,,,,,,,,,,,,,,,,,,,,,,,,,,	,	IICu I	
33	Butler	0	Lexington	Sept 29
19	Maryville	0	Lexington	Oct 6
0	Miami (Ohio)	0	Lexington	Oct 13
0	Vanderbilt	5	Lexington	Oct 20
0	Sewanee	7	Chattanooga	Oct 27
0	Centre College	3	Danville	Nov 3
0	Mississippi A&M	14	Starkville	Nov 10
0	Alabama	27	Lexington	Nov 17
52	Florida	0	Lexington	Nov 29
104		56		
COACH: S.A. Boles				
CAPT: John Brittain				

1918 - Won 2, Lost 1

24	Indiana	7	Bloomington	Oct 5
0	Vanderbilt	33	Nashville	Nov 2
21	Georgetown	3	Georgetown	Nov 9
#-	Centre College	-	Lexington	Nov 30
45		43		
COACH: Andy Gill				
CAPT: John G. Heber				
#(Cancelled because of flu epidemic)				

1919 – Won 3, Lost 4, Tied 1

		,		
12	Georgetown	0	Lexington	Oct 4
0	Indiana	24	Lexington	Oct 11
0	Ohio State	49	Columbus	Oct 18
6	Sewanee	0	Sewanee	Oct 25
0	Vanderbilt	0	Lexington	Nov 1
0	Cincinnati	7	Cincinnati	Nov 8
0	Centre College	56	Danville	Nov 15
13	Tennessee	0	Lexington	Nov 27
31		136		

COACH: Andy Gill CAPT: Tony Dishman

1920 – Won 3, Lost 4, Tied 1

62	S.P.U.	0	Lexington	Oct 2
31	Maryville	0	Lexington	Oct 9
0	Miami (Ohio)	14	Oxford	Oct 16
6	Sewanee	6	Lexington	Oct 23
0	Vanderbilt	20	Nashville	Oct 30
7	Cincinnati	6	Lexington	Nov 6
0	Centre College	49	Lexington	Nov 13
7	Tennessee	14	Knoxville	Nov 25
111		109		
COACH: W.J. Juneau				

CAPT:	Eger	М	u	rpl	ne	e

1921 -	Won 4	Lost 3.	Tied 1

175	1 WON 4, LC	, st s,	IICu I	
68	Ky. Wesleyan	0	Lexington	Oct 1
28	Marshall	0	Lexington	Oct 8
14	Vanderbilt	21	Lexington	Oct 15
33	Georgetown	0	Lexington	Oct 22
0	Sewanee	6	Louisville	Oct 29
0	Centre College	55	Danville	Nov 5
14	V.M.I.	7	Louisville	Nov 12
0	Tennessee	0	Lexington	Nov 24
187		89		

KENTUCKY.

¥Ł.

COACH: W.J. Juneau CAPT: Jim Server

Marshall 0 Lexington Sept 30 Cincinnati 0 Lexington Oct 7 Louisville 0 Lexington Oct 21 Sewanee 0 Lexington Oct 21 Sewanee 0 Lexington Nov 4 Alabama 0 Lexington Nov 11 Alabama 0 Lexington Nov 13 Tennessee 14 Knoxville Nov 13 Gincinnati 0 Cincinnati Oct 20 Georgetown 0 Lexington Oct 27 Centre College 10 Darville Nov 10 Georgetown 0 Lexington Oct 27 Centre College 10 Darville Nov 10 Georgetown 0 Lexington Not 12 Tennessee 3 Atlanta Nov 10 Georgetown 0 Lexington Not 13 Tennessee 0 Lexington Not 14 Georgetown 0 <		2 – Won 6, Lo	st 3		
Louisville 0 Lexington Oct 14 Georgetown 6 Georgetown Oct 21 Sewanee 0 Lexington Nov 4 Vanderbilt 9 Nashville Nov 11 Alabama 0 Lexington Nov 18 Tennessee 14 Knoxville Nov 30 56 CH: W.J. Juneau F: Birkett Pribble CH: W.J. Juneau F: Birkett Pribble CH: W.J. Juneau F: Birkett Pribble CH: W.J. Juneau F: Birkett Pribble CH: W.J. Juneau Chicninati 0 Lexington Oct 20 Georgetown 0 Lexington Oct 27 Centre College 10 Danville Nov 3 Alabama 16 Tuscaloosa Nov 10 Georgetown 0 Lexington Oct 27 Centre College 10 Danville Nov 3 Alabama 16 Tuscaloosa Nov 10 Georgia Tech 3 Atlanta Nov 27 Tennessee 18 Lexington Oct 4 Georgetown 0 Lexington Oct 4 Georgetown 0 Lexington Oct 18 Sewanee 0 Lexington Oct 18 Sewanee 0 Lexington Oct 18 Sewanee 0 Lexington Nov 15 Tennessee 6 Knoxville Nov 27 W. Va. Wesleyan 24 Charleston Dec 6 Certre College 7 Lexington Nov 15 Tennessee 6 Knoxville Nov 27 W. Va. Wesleyan 24 Charleston Dec 6 Certre College 7 Lexington Oct 13 Sewanee 0 Lexington Oct 13 Sewanee 0 Lexington Oct 22 Certre College 7 Lexington Nov 15 Tennessee 6 Knoxville Nov 27 W. Va. Wesleyan 24 Charleston Dec 6 Certre College 7 Lexington Nov 15 Tennessee 6 Lexington Oct 10 Wash. & Lee 25 Lexington Oct 10 Wash. & Lee 25 Lexington Oct 24 Centre College 0 Danville Nov 27 W. Va. Wesleyan 24 Charleston Dec 6 Chicago 9 Chicago Oct 3 Clemson 6 Lexington Oct 24 Centre College 0 Danville Oct 31 Alabama 31 Birmingham Nov 4 VM.I. 0 Charleston Nov 14 Alabama 31 Birmingham Nov 4 VM.I. 10 Charleston Nov 13 Centre College 7 Lexington Oct 24 Maryville 6 Lexington Oct 24 Maryville 6 Lexington Oct 24 Maryville 6 Lexington Oct 24 Certre College 7 Lexington Nov 26 97 CH: Fred J. Murphy F: A Kirwan CH - Harry Gamage 91 CH: Fred J. Murphy F: Frank Smith CH - Harry Gamage 91 CH: Harry Gamage	16		-		
Georgetown 6 Georgetown Oct 21 Sewanee 0 Lexington Oct 28 Centre College 27 Lexington Nov 4 Vanderbilt 9 Nashville Nov 11 Alabama 0 Lexington Nov 18 Tennessee 14 Knoxville Nov 30 56 CH: W.J. Juneau T: Birkett Pribble CH: Wash. & Lee 6 Lexington Oct 20 Georgetown 0 Lexington Oct 27 Centre College 10 Danville Nov 3 Alabama 16 Tuscaloosa Nov 10 Georgia Tech 3 Atlanta Nov 17 Tennessee 73 CH: J.J. Winn T: Dell Ramsey CH: J.J. Winn T: Dell Ramsey CH: Fred J. Murphy T: Curtis Sanders CS – Won 6, Lost 3 Maryville 6 Lexington Oct 4 Georgetown 0 Lexington Nov 15 Tennessee 6 Knoxville Nov 27 W. Va. Wesleyan 24 Charleston Dec 6 99 CH: Fred J. Murphy T: Curtis Sanders CS – Won 6, Lost 3 Maryville 6 Lexington Oct 10 Wash. & Lee 25 Lexington Oct 24 Centre College 0 Danville Oct 31 Alabama 31 Birmingham Nov 4 V.M.I. 0 Charleston Nov 12 CH: Fred J. Murphy T: Ab Kirwan CH = Mon 2, Lost 6, Tied 1 Maryville 0 Lexington Oct 2 Maryville 0 Lexington Oct 2 Maryville 0 Lexington Nov 13 Centre College 7 Lexington Nov 14 Fordia 13 Jacksonville Oct 31 Alabama 14 Biromington Oct 9 Wash. & Lee 14 Lexington Oct 10 Wash. & Lee 14 Lexington Nov 12 Centre College 7 Lexington Nov 26 PT CH: Fred J. Murphy T: Frank Smith CH = Harry Gamage 91 CH: Harry Gamage	15			-	
Sewanee 0 Lexington Oct 28 Centre College 27 Lexington Nov 4 Vanderbil: 9 Nashville Nov 11 Alabama 0 Lexington Nov 18 Tennessee 14 Knoxville Nov 30 56 CH: W.J. Juneau F. Birkett Pribble 33 – Won 4, Lost 3, Tied 2 Marshall 0 Lexington Sept 29 Cincinnati 0 Cincinnati Oct 6 Wash. & Lee 6 Lexington Oct 27 Centre College 10 Danville Nov 3 Alabama 16 Tuscaloosa Nov 10 Georgia Tech 3 Atlanta Nov 17 Tennessee 18 Lexington Nov 29 53 CH: J.J. Winn F. Dell Ramsey 44 – Won 4, Lost 5 Louisville 0 Lexington Oct 25 Centre College 7 Lexington Oct 25 Centre College 7 Lexington Oct 25 Centre College 7 Lexington Oct 11 Mash. & Lee 10 Lexington Oct 25 Centre College 7 Lexington Oct 12 Sawanee 0 Lexington Oct 12 Sawanee 0 Lexington Oct 13 Sewanee 0 Lexington Oct 13 Sewanee 0 Lexington Oct 14 Sewanee 0 Lexington Oct 18 Sewanee 0 Lexington Oct 25 Centre College 7 Lexington Nov 15 Tennessee 6 Knoxville Nov 27 W. Va. Wesleyan 24 Charleston Dec 6 99 CH: Fred J. Murphy F: Curtis Sanders 25 – Won 6, Lost 3 Maryville 6 Lexington Oct 3 Clemson 6 Lexington Oct 17 Sewanee 0 Lexington Oct 26 Chicago 9 Chicago Oct 3 Clemson 6 Lexington Oct 27 W. Va. Wesleyan 24 Charleston Dec 6 99 CH: Fred J. Murphy F: Curtis Sanders 25 – Won 2, Lost 6, Tied 1 Maryville 0 Lexington Nov 14 Tennessee 20 Lexington Oct 20 Centre College 1 Danville Oct 31 Alabama 31 Birmingham Nov 4 V.M.I. 0 Charleston Nov 14 Tennessee 20 Lexington Oct 20 Maryville 0 Lexington Oct 20 Maryville 0 Lexington Oct 20 Maryville 0 Charleston Nov 14 Tennessee 6 Knoxville Vot 22 Ya. Tech 13 Jacksonville Oct 23 Va. Tech 13 Lexington Oct 20 Maryville 0 Charleston Nov 14 CH: Fred J. Murphy F: Frank Smith 27 – Won 3, Lost 6, Tied 1 Maryville 6 Lexington Oct 22 Vanderbilt 34 Nashville Oct 23 Va. Tech 2: Lexington Oct 22 Vanderbilt 34 Nashville Oct 23 Vanderbilt 34 Nashville Oct 24 Palabama 21 Birmingham Nov 4 V.M.I. 0 Charleston Nov 13 Centre College 0 Danville Nov 12 Vanderbilt 34 Nashville Oct 29 Alabama 21 Birmingham Nov	73 40			-	
Centre College 27 Lexington Nov 4 Vanderbilt 9 Nashville Nov 11 Alabama 0 Lexington Nov 18 Geregetown 0 Lexington Oct 20 Georgetown 0 Lexington Oct 20 Georgetown 0 Lexington Oct 20 Georgetown 0 Lexington Oct 20 Georgetown 0 Lexington Oct 20 Georgia Tech 3 Atlanta Nov 17 Tennessee 18 Lexington Nov 29 53 CH: J.J. Winn F: Dell Ramsey 53 Centre College 7 Lexington Oct 18 Sewanee 0 Lexington Oct 18 Sewanee 0 Lexington Oct 20 Georgetown 0 Lexington Nov 29 53 CH: J.J. Winn F: Dell Ramsey 53 Centre College 7 Lexington Nov 1 Georgia Tech 3 Atlanta Nov 17 Tennessee 18 Lexington Oct 18 Sewanee 0 Lexington Oct 18 Sewanee 0 Lexington Nov 1 Alabama 42 Tuscaloosa Nov 8 V.M.I. 10 Lexington Nov 1 Alabama 41 Exington Nov 1 George 0 Danville Nov 27 W. Va. Wesleyan 24 Charleston Dec 6 99 CH: Fred J. Murphy F: Curtis Sanders P: C-WON 6, LOST 3 Maryville 6 Lexington Oct 24 Centre College 0 Danville Nov 21 Germe 0 Lexington Nov 42 V.M.I. 0 Charleston Nov 44 Centre College 0 Danville Oct 31 Alabama 31 Birmingham Nov 4 V.M.I. 0 Charleston Nov 13 Certre College 7 Lexington Oct 20 Maryville 0 Lexington Oct 20 Va. Tech 13 Lexington Oct 20 Va. Tech 13 Lexington Nov 22 P: C-WON 3, LOST 6, Tied 1 Maryville 0 Charleston Nov 13 Centre College 7 Lexington Nov 22 Mabama 14 Birmingham Nov 6 V.M.I. 0 Charleston Nov 13 Centre College 7 Lexington Oct 23 V.A. Etce 13 Avashville Oct 23 V.A. Etce 13 Avashville Oct 23 V.A. Etce 25 Lexington Oct 23 V.A. Lee 25 Lex	+0 7	-			
Vanderbilt 9 Nashville Nov 11 Alabama 0 Lexington Nov 18 Tennessee 14 Knoxville Nov 30 56 CH: W.J. Juneau F: Birkett Pribble 3 – Won 4, Lost 3, Tied 2 Marshall 0 Lexington Oct 13 Maryville 0 Lexington Oct 20 Georgetown 0 Lexington Oct 20 Georgetown 0 Lexington Oct 27 Centre College 10 Danville Nov 3 Alabama 16 Tuscaloosa Nov 10 Georgia Tech 3 Atlanta Nov 17 Tennessee 18 Lexington Oct 13 Maryville 0 Lexington Oct 14 Georgetown 0 Lexington Oct 12 Georgetown 0 Lexington Oct 14 Georgetown 0 Lexington Oct 14 Georgetown 0 Lexington Oct 25 Centre College 7 Lexington Oct 18 Sewanee 0 Lexington Oct 25 Centre College 7 Lexington Nov 13 Tennessee 6 Knoxville Nov 3 VM.I. 10 Lexington Nov 15 Tennessee 6 Knoxville Nov 27 W. Va. Wesleyan 24 Charleston Dec 6 99 CH: Fred J. Murphy F: Curtis Sanders CS – Won 6, Lost 3 Maryville 6 Lexington Oct 10 Wash. & Lee 25 Lexington Oct 10 Wash. & Lee 25 Lexington Oct 20 Centre College 0 Danville Oct 31 Alabama 31 Birmingham Nov 4 V.M.I. 0 Charleston Nov 12 Georgeto Danville Oct 31 Alabama 31 Birmingham Nov 4 V.M.I. 0 Charleston Nov 26 97 CH: Fred J. Murphy F: Ab Kirwan Cf – Won 2, Lost 6, Tied 1 Maryville 0 Lexington Oct 20 Maryville 0 Lexington Oct 20 Maryville 0 Lexington Oct 20 Maryville 0 Lexington Nov 26 97 CH: Fred J. Murphy F: Ab Kirwan Cf – Won 3, Lost 6, Tied 1 Maryville 0 Lexington Nov 30 Alabama 14 Biromington Oct 2 Maryville 6 Lexington Nov 30 Alabama 14 Biromington Oct 2 Maryville 7 Lexington Nov 30 Alabama 14 Birmingham Nov 6 V.M.I. 10 Charleston Nov 13 Centre College 7 Lexington Nov 26 91 CH: Fred J. Murphy F: Frank Smith CT – Won 3, Lost 6, Tied 1 Maryville 6 Lexington Nov 25 91 CH: Fred J. Murphy F: Frank Smith CT – Won 3, Lost 6, Tied 1 Maryville 0 Charleston Nov 13 Centre College 7 Lexington Nov 25 91 CH: Fred J. Murphy F: Frank Smith CT – Won 3, Lost 6, Tied 1 Maryville 0 Charleston Nov 25 91	3				
Alabama 0 Lexington Nov 18 Tennessee 14 Knoxville Nov 30 56 CH: W.J. Juneau F. Birkett Pribble 33 – Won 4, Lost 3, Tied 2 Marshall 0 Lexington Sept 29 Cincinnati 0 Cincinnati Oct 6 Wash. & Lee 6 Lexington Oct 13 Maryville 0 Lexington Oct 27 Centre College 10 Danville Nov 3 Alabama 16 Tuscaloosa Nov 10 Georgia Tech 3 Atlanta Nov 17 Tennessee 18 Lexington Nov 29 53 CH: J.J. Winn F. Dell Ramsey 24 – Won 4, Lost 5 Louisville 0 Lexington Oct 11 Wash. & Lee 10 Lexington Oct 12 Georgetown 0 Lexington Oct 13 Georgetown 0 Lexington Oct 14 Georgetown 0 Lexington Oct 14 Georgetown 0 Lexington Oct 18 Sewanee 0 Lexington Oct 11 Wash. & Lee 10 Lexington Nov 12 Cherte College 7 Lexington Nov 15 Tennessee 6 Knoxville Nov 27 W. Va. Wesleyan 24 Charleston Dec 6 Sey CH: Fred J. Murphy F: Curtis Sanders 25 – Won 6, Lost 3 Maryville 6 Lexington Oct 17 Sewanee 0 Lexington Oct 17 Sewanee 0 Lexington Oct 25 Centre College 10 Lexington Nov 15 Tennessee 6 Knoxville Nov 27 W. Va. Wesleyan 24 Charleston Dec 6 Sey CH: Fred J. Murphy F: Curtis Sanders 25 – Won 6, Lost 3 Maryville 6 Lexington Oct 10 Wash. & Lee 25 Lexington Oct 17 Sewanee 0 Lexington Oct 24 Centre College 0 Danville Oct 31 Alabama 31 Birmingham Nov 4 V.M.I. 0 Charleston Nov 14 Tennessee 20 Lexington Oct 20 Gentre College 7 Lexington Nov 14 Tennessee 14 Lexington Oct 20 Maryville 0 Lexington Nov 14 Tennessee 6 Knoxville Vot 23 Va. Tech 13 Jacksonville Oct 23 Va. Tech 13 Jacksonville Oct 23 Na Tech 13 Jacksonville Oct 23 Maryville 0 Charleston Nov 13 Centre College 7 Lexington Oct 20 Alabama 14 Birmingham Nov 4 V.M.I. 10 Charleston Nov 13 Centre College 7 Lexington Oct 20 Alabama 14 Birmingham Nov 20 Tennessee 6 Knoxville Nov 22 Vanderbilt 34 Nashville Oct 23 VA. Tech 13 Lexington Oct 24 Port Fred J. Murphy F: Frank Smith E7 – WON 3, Lost 6, Tied 1 Maryville 6 Lexington Nov 13 Centre College 7 Lexington Nov 14 Florida 27 Jacksonville Oct 31 Masha Lee 25 Lexington Oct 22 Vanderbilt 34 Nashville Oct 29 Ala	0			0	
56 CH: W.J. Juneau CH: W.J. Juneau CH: W.J. Juneau Cincinnati 0 Lexington Oct 20 Cincinnati 0 Lexington Oct 20 Georgetown 0 Lexington Oct 20 Georgetown 0 Lexington Oct 27 Centre College 10 Danville Nov 3 Centre College 10 Danville Nov 17 Tennessee 18 Lexington Oct 4 Georgetown 0 Lexington Oct 11 Marsey CH Won 4, Lost 5 Louisville 0 Lexington Oct 18 Georgetown 0 Lexington Nov 15 Tennessee 6 Knoxville Nov 25 Georgetown 0 Lexington Nov 15 Tennessee 6 Knoxville Nov 26 W.Va. Wesleyan 24 Charleston Nov 13	6		0	Lexington	
CH: W.J. Juneau F: Birkett Pribble 33 – Won 4, Lost 3, Tied 2 Marshall 0 Lexington Sept 29 Cincinnati 0 Cincinnati Oct 6 Wash, & Lee 6 Lexington Oct 13 Maryville 0 Lexington Oct 27 Centre College 10 Danville Nov 3 Alabama 16 Tuscaloosa Nov 10 Georgia Tech 3 Atlanta Nov 17 Tennessee 18 Lexington Nov 29 53 CH: J.J. Winn F: Dell Ramsey 24 – Won 4, Lost 5 Louisville 0 Lexington Oct 11 Wash, & Lee 10 Lexington Oct 13 Sewanee 0 Lexington Oct 13 Sewanee 0 Lexington Oct 13 Sewanee 0 Lexington Nov 14 Alabama 42 Tuscaloosa Nov 8 V.M.I. 10 Lexington Nov 15 Tennessee 6 Knoxville Nov 27 W. Va. Wesleyan 24 Charleston Dec 6 99 CH: Fred J. Murphy F: Curtis Sanders 25 – Won 6, Lost 3 Maryville 6 Lexington Oct 13 Mash, & Lee 25 Lexington Oct 3 Clemson 6 Lexington Oct 17 Sewanee 0 Lexington Oct 3 Clemson 6 Lexington Oct 10 Wash, & Lee 25 Lexington Oct 3 Clemson 6 Lexington Oct 3 Alabama 31 Birmingham Nov 4 V.M.I. 0 Charleston Nov 13 Alabama 14 Biromington Oct 9 Wash, & Lee 14 Lexington Oct 10 Wash, & Lee 14 Lexington Oct 10 Wash, & Lee 14 Lexington Oct 20 Maryville 0 Lexington Nov 26 97 CH: Fred J. Murphy F: Frank Smith CH = Harry Gauge 91 CH: Fred J. Murphy F: Frank Smith CH = Fred J. Murphy F: Frank Smith CH = Fred J. Murphy F: Frank Smith CH = College 7 Lexington Oct 2 Maryville 6 Charleston Nov 13 Centre College 7 Lexington Oct 2 Maryville 0 Charleston Nov 13 Centre College 7 Lexington Oct 2 Maryville 0 Charleston Nov 13 Centre College 7 Lexington Oct 2 Maryville 6 Charleston Nov 13 Centre College 7 Lexington Oct 2 Maryville 34 Nashville Oct 23 Alabama 21 Birmingham Nov 5 V.M.I. 0 Charleston Nov 13 Centre College 0 Danville Nov 20 Finenessee 20 Lexington Nov 20 Finenessee 20 Lexington Nov 20 Ma	7	Tennessee	14	Knoxville	Nov 30
Birkett Pribble 3 - Won 4, Lost 3, Tied 2 Marshall 0 Lexington Sept 29 Cincinnati 0 Cincinnati Oct 6 Wash. & Lee 6 Lexington Oct 13 Maryville 0 Lexington Oct 20 Georgetown 0 Lexington Oct 20 Georgia Tech 3 Atlanta Nov 10 Georgetown 0 Lexington Not 11 Wash. & Lee 10 Lexington Oct 13 Sewanee 0 Lexington Nov 15 Tennessee 6 Knoxville Nov 25 9 Gentre College 7 Lexington Nov 15 Tennessee 6 Knoxville Nov 15 Tennessee 6 Knoxville Nov 26 9 Gentre College 0 Lexington Oct 10 Wash. & Lee <td>67</td> <td></td> <td>56</td> <td></td> <td></td>	67		56		
Marshall O Lexington Sept 29 Cincinnati O Cincinnati Oct 6 Wash, & Lee 6 Lexington Oct 20 Georgetown 0 Lexington Oct 27 Centre College 10 Danville Nov 3 Alabama 16 Tuscaloosa Nov 10 Georgia Tech 3 Atlanta Nov 29 S3 CH: J.J. Winn F: Dell Ramsey 53 Chisigton Oct 4 Georgetown 0 Lexington Oct 18 Sewanee 0 Lexington Oct 11 Wash, & Lee 10 Lexington Nov 15 Tennessee 6 Knoxville Nov 17 Tennessee 6 Lexington Nov 18 Ternessee 6 Knoxville Nov 21 Sterned J. Murphy F: Centre College 0					
Marshall O Lexington Sept 29 Cincinnati O Cincinnati Oct 6 Wash, & Lee 6 Lexington Oct 20 Georgetown 0 Lexington Oct 27 Centre College 10 Danville Nov 3 Alabama 16 Tuscaloosa Nov 10 Georgia Tech 3 Atlanta Nov 29 S3 CH: J.J. Winn F: Dell Ramsey 53 Chisigton Oct 4 Georgetown 0 Lexington Oct 18 Sewanee 0 Lexington Oct 11 Wash, & Lee 10 Lexington Nov 15 Tennessee 6 Knoxville Nov 17 Tennessee 6 Lexington Nov 18 Ternessee 6 Knoxville Nov 21 Sterned J. Murphy F: Centre College 0	.	2 - Won 4 La	c+ 2	Tiod 2	
Cincinnati 0 Cincinnati Oct 6 Wash, & Lee 6 Lexington Oct 13 Maryville 0 Lexington Oct 27 Centre College 10 Danville Nov 3 Alabama 16 Tuscaloosa Nov 10 Georgia Tech 3 Atlanta Nov 17 Tennessee 18 Lexington Nov 29 53 CH: J.J. Winn T: Dell Ramsey CA – Won 4, Lost 5 Louisville 0 Lexington Oct 4 Georgetown 0 Lexington Oct 11 Wash, & Lee 10 Lexington Oct 18 Sewanee 0 Lexington Nov 15 Centre College 7 Lexington Nov 15 Centre College 7 Lexington Nov 1 Alabama 42 Tuscaloosa Nov 8 V.M.I. 10 Lexington Nov 15 Tennessee 6 Knoxville Nov 27 W. Va. Wesleyan 24 Charleston Dec 6 99 CH: Fred J. Murphy T: Curtis Sanders Chicago 9 Chicago Oct 3 Clemson 6 Lexington Oct 10 Wash, & Lee 25 Lexington Oct 27 Centre College 0 Danville Nov 27 Maryville 6 Lexington Nov 15 Tennessee 8 Maryville 10 Lexington Nov 15 Tennessee 10 Lexington Nov 15 Tennessee 10 Lexington Nov 15 Tennessee 10 Lexington Nov 15 Tennessee 10 Lexington Nov 15 Centre College 7 CH: Fred J. Murphy T: Curtis Sanders 25 – WON 6, Lost 3 Maryville 0 Lexington Nov 20 97 CH: Fred J. Murphy T: Ab Kirwan 26 – WON 2, Lost 6, Tied 1 Maryville 0 Lexington Nov 26 97 CH: Fred J. Murphy T: Ab Kirwan 26 – WON 2, Lost 6, Tied 1 Maryville 0 Lexington Nov 26 97 CH: Fred J. Murphy T: Ab Kirwan 26 – WON 3, Lost 6, Tied 1 Maryville 0 Lexington Nov 21 Centre College 7 Lexington Nov 23 Alabama 14 Biomington Nov 30 Alabama 21 Lexington Oct 23 Va. Tech 1.3 Lexington Oct 24 Maryville 6 Lexington Nov	1				Sept 29
Maryville 0 Lexington Oct 20 Georgetown 0 Lexington Oct 27 Centre College 10 Darville Nov 3 Alabama 16 Tuscaloosa Nov 10 Georgia Tech 3 Atlanta Nov 17 Tennessee 18 Lexington Nov 29 53 CH: J.J. Winn F: Dell Ramsey CH - Won 4, Lost 5 Louisville 0 Lexington Oct 4 Georgetown 0 Lexington Oct 11 Wash. & Lee 10 Lexington Oct 13 Sewanee 0 Lexington Oct 25 Centre College 7 Lexington Nov 13 Tennessee 6 Knoxville Nov 27 W.A. Wesleyan 24 Charleston Dec 6 99 CH: Fred J. Murphy F: Curtis Sanders Chicago 9 Chicago Oct 3 Clemson 6 Lexington Oct 10 Wash. & Lee 25 Lexington Oct 10 Sewanee 0 Lexington Nov 15 Tennessee 6 Knoxville Nov 27 W.A. Wesleyan 24 Charleston Dec 6 Difference College 7 Chicago 9 CH: Fred J. Murphy F: Curtis Sanders Chicago 9 CH: Fred J. Murphy F: Curtis Sanders Chicago 9 CH: Fred J. Murphy F: Christ Sanders CH: Fred J. Murphy F: Ab Kirwan CH - Fred J. Murphy F: Ab Kirwan CH - Fred J. Murphy F: Ab Kirwan CH - Fred J. Murphy F: Chicago 10 CH: Fred J. Murphy F: Ab Kirwan CH - Fred J. Murphy F: Frank Smith CH - Fred J. Murphy CH: Fred J. Murphy F: Frank Smith CH - Fred J. Murphy CH: Fred	4	Cincinnati	0	-	
Georgetown 0 Lexington Oct 27 Centre College 10 Danville Nov 3 Alabama 16 Tuscaloosa Nov 10 Georgia Tech 3 Atlanta Nov 17 Tennessee 18 Lexington Nov 29 53 CH: J.J. Winn F: Dell Ramsey 24 – Won 4, Lost 5 Louisville 0 Lexington Oct 4 Georgetown 0 Lexington Oct 11 Wash. & Lee 10 Lexington Oct 11 Sewanee 0 Lexington Oct 12 Sewanee 0 Lexington Nov 1 Alabama 42 Tuscaloosa Nov 8 V.M.I. 10 Lexington Nov 1 Georgetown 6 Lexington Nov 1 Alabama 42 Tuscaloosa Nov 8 V.M.I. 10 Lexington Nov 1 Georgetown 6 Lexington Nov 1 Alabama 31 Eirningham Nov 4 Chicago 9 Chicago Oct 3 Clemson 6 Lexington Oct 10 Wash. & Lee 25 Lexington Oct 17 Sewanee 0 Lexington Oct 17 Sewanee 0 Lexington Nov 14 Tennessee 20 Lexington Nov 14 Tennessee 20 Lexington Nov 4 V.M.I. 0 Charleston Nov 4 V.M.I. 10 Charleston Nov 4 V.M.I. 10 Charleston Nov 14 Tennessee 20 Lexington Oct 20 Gert Fred J. Murphy F: Ab Kirwan 25 CH: Fred J. Murphy F: Ab Kirwan 26 CH: Fred J. Murphy F: Ab Kirwan 27 CH: Fred J. Murphy F: Frank Smith 27 – WON 3, Lost 6, Tied 1 Maryville 0 Lexington Nov 4 V.M.I. 10 Charleston Nov 13 Centre College 7 Lexington Nov 20 Gerter College 7 Lexington Nov 21 Gerter College 7 Lexington Nov 22 Malabama 14 Birmingham Nov 6 V.M.I. 10 Charleston Nov 13 Centre College 7 Lexington Nov 21 Gerter College 7 Lexington Nov 22 Malabama 14 Birmingham Nov 6 V.M.I. 10 Charleston Nov 13 Centre College 7 Lexington Oct 2 Maryville 6 Lexington Oct 2 Maryville 7 Lexington Oct 2 Malabama 21 Lexington Oct 16 Florida 21 Lexington Oct 2 Maryville 6 Lexington Nov 20 Denessee 6 Knosville Oct 23 Vanderbilt 34 Nashville Oct 29 Alabama 21 Lexington Oct 20 Alabama 21 Lexington Oct 8 Florida 27 Jacksonville Oct 15 Wash. & Lee 25 Lexington Oct 29 Alabama 21 Lexington Oct 16 Florida 21 Lexington	5	Wash. & Lee	6	Lexington	Oct 13
Centre College 10 Danville Nov 3 Alabama 16 Tuscaloosa Nov 10 Georgia Tech 3 Atlanta Nov 17 Tennessee 18 Lexington Nov 29 53 CH: J.J. Winn F: Dell Ramsey 24 - Won 4, Lost 5 Louisville 0 Lexington Oct 1 Georgetown 0 Lexington Oct 18 Sewanee 0 Lexington Oct 18 Sewanee 0 Lexington Nov 1 Alabama 42 Tuscaloosa Nov 8 V.M.I. 10 Lexington Nov 1 Alabama 42 Tuscaloosa Nov 8 V.M.I. 10 Lexington Nov 1 Tennessee 6 Knoxville Nov 27 W. Va. Wesleyan 24 Charleston Dec 6 99 CH: Fred J. Murphy F: Curtis Sanders 25 - Won 6, Lost 3 Maryville 6 Lexington Oct 13 Chicago 9 Chicago Oct 3 Clemson 6 Lexington Oct 20 Chicago 9 Chicago Oct 3 Clemson 6 Lexington Oct 24 Centre College 0 Danville Oct 31 Alabama 31 Birmingham Nov 4 V.M.I. 0 Charleston Nov 16 Ferd J. Murphy F: Ab Kirwan 26 - Won 2, Lost 6, Tied 1 Maryville 0 Lexington Oct 2 Maryville 10 Charleston Nov 13 Centre College 7 Lexington Oct 2 Maryville 0 Lexington Oct 2 Maryville 13 Jacksonville Oct 2 Maryville 13 Jacksonville Oct 2 Va. Tech 13 Lexington Oct 10 Vash. & Lee 14 Lexington Oct 2 Maryville 6 Lexington Nov 30 Alabama 14 Birmingham Nov 6 V.M.I. 10 Charleston Nov 13 Centre College 7 Lexington Oct 2 Maryville 6 Lexington Oct 2 Maryville 6 Lexington Oct 2 Maryville 6 Lexington Oct 2 Maryville 7 Lexington Oct 3 Alabama 14 Birmingham Nov 6 V.M.I. 10 Charleston Nov 13 Centre College 7 Lexington Oct 2 Maryville 6 Lexington Oct 16 Florida 27 Jacksonville Oct 23 Vanderbilt 34 Nashville Oct 29 Alabama 21 Birmingham Nov 5 V.M.I. 0 Charleston Nov 12 Centre College 0 Danville Nov 13 Centre College 0 Danville Nov 13 Centre College 0 Danville Nov 13 Centre College 0 Danville Nov 25 Maryville 0 Charleston Nov 14 Charleston Nov 14 Charleston Nov 14 Charleston Nov 14 Charleston Nov 14 Charleston Nov 14 Charleston Nov	8	Maryville	0	Lexington	Oct 20
Alabama 16 Tuscaloosa Nov 10 Georgia Tech 3 Atlanta Nov 17 Tennessee 18 Lexington Nov 29 53 CH: J.J. Winn F: Dell Ramsey 24 - Won 4, Lost 5 Louisville 0 Lexington Oct 4 Georgetown 0 Lexington Oct 11 Wash, & Lee 10 Lexington Oct 13 Sewanee 0 Lexington Oct 25 Centre College 7 Lexington Nov 13 Tennessee 6 Knoxville Nov 27 W. Va. Wesleyan 24 Charleston Dec 6 99 CH: Fred J. Murphy F: Curtis Sanders 25 - Won 6, Lost 3 Maryville 6 Lexington Oct 10 Wash, & Lee 25 Lexington Oct 10 Wash, & Lee 26 Lexington Oct 10 Wash, & Lee 26 Lexington Oct 10 Wash, & Lee 26 Lexington Oct 10 Wash, & Lee 27 Lexington Oct 10 Wash, & Lee 26 Lexington Oct 10 Wash, & Lee 27 Lexington Oct 24 Centre College 0 Danville Oct 31 Alabama 31 Birmingham Nov 4 V.M.I. 0 Charleston Nov 126 Fred J. Murphy F: Ab Kirwan CH: Fred J. Murphy F: Ab Kirwan CH: Fred J. Murphy F: Ab Kirwan CH: Fred J. Murphy F: Frank Smith CH: Fred J. Murphy CH: Fred J. Murphy F: Frank Smith CH: Fred J. Murphy CH: Fred J. Murp	5	-		-	
Georgia Tech 3 Atlanta Nov 17 Tennessee 18 Lexington Nov 29 53 CH: J.J. Winn F: Dell Ramsey 24 — Won 4, Lost 5 Louisville 0 Lexington Oct 14 Georgetown 0 Lexington Oct 11 Wash, & Lee 10 Lexington Oct 18 Sewanee 0 Lexington Nov 15 Alabama 42 Tuscaloosa Nov 8 V.M.I. 10 Lexington Nov 15 Tennessee 6 Knoxville Nov 27 W. Va. Wesleyan 24 Charleston Dec 6 99 CH: Fred J. Murphy F: Curtis Sanders 25 — WOn 6, Lost 3 Maryville 6 Lexington Oct 14 Georgetown 6 Lexington Oct 17 Sewanee 0 Lexington Oct 17 Sewanee 0 Lexington Oct 17 Sewanee 0 Lexington Oct 10 Wash. & Lee 25 Lexington Oct 17 Sewanee 0 Lexington Oct 14 Centre College 0 Danville Oct 31 Alabama 31 Birmingham Nov 4 V.M.I. 0 Charleston Nov 14 Tennessee 20 Lexington Oct 24 Centre College 0 Danville Oct 31 Alabama 31 Birmingham Nov 4 V.M.I. 0 Charleston Nov 14 Tennessee 20 Lexington Oct 20 GH: Fred J. Murphy F: Ab Kirwan 26 — WON 2, Lost 6, Tied 1 Maryville 0 Lexington Oct 2 Maraville 13 Jacksonville Oct 31 Alabama 14 Biromington Oct 9 Wash. & Lee 14 Lexington Oct 10 Alabama 14 Biromington Oct 9 Wash. & Lee 14 Lexington Nov 13 Centre College 7 Lexington Nov 13 Centre College 7 Lexington Nov 20 F: Fred J. Murphy F: Frank Smith 27 — WON 3, Lost 6, Tied 1 Maryville 6 Lexington Oct 20 VA.I. 10 Charleston Nov 21 Gentre College 7 Lexington Oct 23 Va. Tech 13 Lexington Nov 23 P1 CH: Fred J. Murphy F: Frank Smith 27 — WON 3, Lost 6, Tied 1 Maryville 6 Lexington Oct 2 Maryville 7 Lexington Oct 16 Florida 27 Jacksonville Ott 15 Wash. & Lee 25 Lexington Oct 2 Vanderbilt 34 Nashville Ott 29 Alabama 21 Birmingham Nov 5 V.M.I. 0 Charleston Nov 13 Centre College 0 Danville Nov 19 Tennessee 20 Lexington Nov 20 Tennessee 20 Lexington Nov 21 Maryville 6 Lexington Ott 22 Vanderbilt 34 Nashville Ott 29 Alabama 21 Birmingham Nov 5 V.M.I. 0 Charleston Nov 13 Centre College 0 Danville Nov 19 Tennessee 20 Lexington Nov 14 CH: Harry Gamage)	-			
Tennessee 18 Lexington Nov 29 53 53 Ch: J.J. Winn 53 E Dell Ramsey 0 Lexington Oct 4 Georgetown 0 Lexington Oct 11 Wash. & Lee 10 Lexington Oct 11 Wash. & Lee 10 Lexington Oct 11 Sewanee 0 Lexington Nov 11 Centre College 7 Lexington Nov 15 Tennessee 6 Knoxville Nov 29 W.Va. Wesleyan 24 Charleston Dec 6 99 G Octago Oct 3 Chricago 9 Chicago Oct 3 Chicago 9 Chicago Oct 10 Wash. & Lee 25 Lexington Oct 10 Wash. & Lee 25 Lexington Nov 26 97 G Chicago Oct 24 Centre College 0 Lexington Oct 24 Centre College 0 Lexington Oct 24 Gemede 1 Lexington </td <td></td> <td></td> <td></td> <td></td> <td></td>					
53 CH: J.J. Winn In cell Ramsey CH: J.J. Winn CH: J.J. Winn CH: J.J. Winn Georgetown 0 Lexington Oct 14 Georgetown 0 Lexington Oct 18 Sewance 0 Lexington Nov 1 Alabama 42 Tuscaloosa Nov 8 VM. Va. Wesleyan 24 Charleston Nov 15 Tennessee 6 Knoxville Nov 27 W. Va. Wesleyan 24 Charleston Dec 6 99 CH: Fred J. Murphy F. Curtis Sanders Sewance 0 Lexington Oct 17 Sewance 0 Lexington Oct 17 Sewance 0 Lexington Oct 21 Autor to the second colspan="2">CH: Fred J. Murphy F. Fach Simuth CH: Fred J. Murphy CH: Fred J. Murphy <td></td> <td>-</td> <td></td> <td></td> <td></td>		-			
CH: J.J. Winn F: Dell Ramsey 24 — Won 4, Lost 5 Louisville 0 Lexington Oct 11 Wash, & Lee 10 Lexington Oct 11 Sewanee 0 Lexington Oct 25 Centre College 7 Lexington Nov 13 Alabama 42 Tuscaloosa Nov 8 V.M.I. 10 Lexington Nov 15 Tennessee 6 Knoxville Nov 27 W. Va. Wesleyan 24 Charleston Dec 6 99 CH: Fred J. Murphy F: Curtis Sanders 25 — WOn 6, Lost 3 Maryville 6 Lexington Oct 14 Wash, & Lee 25 Lexington Oct 17 Sewanee 0 Lexington Oct 10 Wash, & Lee 25 Lexington Oct 17 Sewanee 0 Lexington Oct 14 Centre College 0 Danville Oct 31 Alabama 31 Birmingham Nov 4 V.M.I. 0 Charleston Nov 14 Tennessee 20 Lexington Oct 24 Centre College 0 Danville Oct 31 Alabama 31 Birmingham Nov 4 V.M.I. 0 Charleston Nov 14 Tennessee 14 Lexington Oct 20 Maryville 0 Lexington Oct 20 GH: Fred J. Murphy F: Ab Kirwan 25 CH: Fred J. Murphy F: Ab Kirwan 26 CH: Fred J. Murphy F: Ab Kirwan 27 CH: Fred J. Murphy F: Ab Kirwan 26 CH: Fred J. Murphy F: Ab Kirwan 27 CH: Fred J. Murphy F: Ab Kirwan 27 CH: Fred J. Murphy F: Frank Smith 27 CH: Fred J. Murphy F: Frank Smith 27 CH: Fred J. Murphy F: Frank Smith 27 CH: Fred J. Murphy CH: Fre	5	rennessee		Lexington	1107 29
C: Dell Ramsey 2:4 - Won 4, Lost 5 Louisville 0 Lexington Oct 11 Georgetown 0 Lexington Oct 11 Wash, & Lee 10 Lexington Oct 18 Sewanee 0 Lexington Oct 18 Sewanee 0 Lexington Nov 15 Centre College 7 Lexington Nov 15 Tennessee 6 Knoxville Nov 26 99 Chicragton Nov 15 Chirs Fred J. Murphy F Eurits Sanders St. – Won 6, Lost 3 Maryville Oct 30 Maryville 6 Lexington Oct 10 Wash. & Lee 25 Lexington Oct 10 Wash. & Lee 25 Lexington Oct 24 Centre College 0 Danille Oct 10 Wash. & Lee 20 Lexington Nov 26 97 Gett: Fred J. Murphy F Exington Oct 2 Maryville 0 Lexington Oct 2 Maryville 13 Jacksonville <		CH: J.J. Winn			
Louisville 0 Lexington Oct 4 Georgetown 0 Lexington Oct 11 Wash, & Lee 10 Lexington Oct 13 Sewanee 0 Lexington Oct 25 Centre College 7 Lexington Nov 13 Alabama 42 Tuscaloosa Nov 8 V.M.I. 10 Lexington Nov 15 Tennessee 6 Knoxville Nov 27 W. Va. Wesleyan 24 Charleston Dec 6 99 GH: Fred J. Murphy F: Curtis Sanders Centre College 9 Chicago Oct 3 Clemson 6 Lexington Oct 10 Wash. & Lee 25 Lexington Oct 10 Wash. & Lee 25 Lexington Oct 17 Sewanee 0 Lexington Oct 10 Wash. & Lee 25 Lexington Oct 17 Sewanee 0 Lexington Oct 14 Centre College 0 Danville Oct 31 Alabama 31 Birmingham Nov 4 V.M.I. 0 Charleston Nov 14 Tennessee 20 Lexington Oct 24 Centre College 0 Danville Oct 31 Alabama 31 Birmingham Nov 4 V.M.I. 0 Charleston Nov 14 Tennessee 14 Lexington Oct 20 Maryville 0 Lexington Oct 20 GH: Fred J. Murphy F: Ab Kirwan CH: Fred J. Murphy F: Ab Kirwan CH: Fred J. Murphy F: Frank Smith CH: Fred J. Murphy F: Frank Smith CH: Fred J. Murphy F: Frank Smith CH: Fred J. Lost 6, Tied 1 Maryville 0 Lexington Nov 26 91 CH: Fred J. Murphy F: Frank Smith CH: Fred J. Murphy F: Frank Smith CH: Fred J. Morphy F: Frank Smith CH = College 7 Lexington Nov 20 91 CH: Fred J. Murphy F: Frank Smith CH = College 7 Lexington Nov 20 91 CH: Fred J. Murphy F: Frank Smith CH = College 7 Lexington Nov 20 91 CH: Fred J. Murphy F: Frank Smith CH = College 7 Lexington Nov 20 91 CH: Fred J. Murphy F: Frank Smith CH = College 7 Lexington Nov 20 91 CH: Fred J. Murphy F: Frank Smith CH = Harry Gamage					
Louisville 0 Lexington Oct 4 Georgetown 0 Lexington Oct 11 Wash, & Lee 10 Lexington Oct 13 Sewanee 0 Lexington Oct 25 Centre College 7 Lexington Nov 13 Alabama 42 Tuscaloosa Nov 8 V.M.I. 10 Lexington Nov 15 Tennessee 6 Knoxville Nov 27 W. Va. Wesleyan 24 Charleston Dec 6 99 GH: Fred J. Murphy F: Curtis Sanders Centre College 9 Chicago Oct 3 Clemson 6 Lexington Oct 10 Wash. & Lee 25 Lexington Oct 10 Wash. & Lee 25 Lexington Oct 17 Sewanee 0 Lexington Oct 10 Wash. & Lee 25 Lexington Oct 17 Sewanee 0 Lexington Oct 14 Centre College 0 Danville Oct 31 Alabama 31 Birmingham Nov 4 V.M.I. 0 Charleston Nov 14 Tennessee 20 Lexington Oct 24 Centre College 0 Danville Oct 31 Alabama 31 Birmingham Nov 4 V.M.I. 0 Charleston Nov 14 Tennessee 14 Lexington Oct 20 Maryville 0 Lexington Oct 20 GH: Fred J. Murphy F: Ab Kirwan CH: Fred J. Murphy F: Ab Kirwan CH: Fred J. Murphy F: Frank Smith CH: Fred J. Murphy F: Frank Smith CH: Fred J. Murphy F: Frank Smith CH: Fred J. Lost 6, Tied 1 Maryville 0 Lexington Nov 26 91 CH: Fred J. Murphy F: Frank Smith CH: Fred J. Murphy F: Frank Smith CH: Fred J. Morphy F: Frank Smith CH = College 7 Lexington Nov 20 91 CH: Fred J. Murphy F: Frank Smith CH = College 7 Lexington Nov 20 91 CH: Fred J. Murphy F: Frank Smith CH = College 7 Lexington Nov 20 91 CH: Fred J. Murphy F: Frank Smith CH = College 7 Lexington Nov 20 91 CH: Fred J. Murphy F: Frank Smith CH = College 7 Lexington Nov 20 91 CH: Fred J. Murphy F: Frank Smith CH = Harry Gamage	2	4 – Won 4, Lo	st 5		
Wash. & Lee 10 Lexington Oct 18 Sewanee 0 Lexington Oct 25 Centre College 7 Lexington Nov 1 Alabama 42 Tuscaloosa Nov 1 Alabama 42 Tuscaloosa Nov 15 Tennessee 6 Knoxville Nov 27 W. Va. Wesleyan 24 Charleston Dec 6 99 CH: Fred J. Murphy F: Curtis Sanders Sevence CH: Fred J. Murphy 6 Lexington Oct 10 Sewanee 0 Lexington Oct 13 Clemson 6 Lexington Oct 13 Alabama 31 Birmingham Nov 44 Tennessee 20 Lexington Nov 14 Tennessee 20 Lexington Nov 14 Turnessee 20 Lexington Nov 42 Get WON 2, Lost 6, Tied 1 Nov 26 97 CH: Fred J. Murphy F: Abkinwan 14 Biomington Oct 2 Maryville 0 Lexington Oct 16				Lexington	
Sewanee 0 Lexington Oct 25 Centre College 7 Lexington Nov 1 Alabama 42 Tuscaloosa Nov 8 V.M.I. 10 Lexington Nov 15 Tennessee 6 Knoxville Nov 27 W. Va. Wesleyan 24 Charleston Dec 6 99 CH: Fred J. Murphy F: Curtis Sanders S. S. More 6, Lost 3 Maryville 6 Lexington Oct 10 Wash. & Lee 25 Lexington Oct 17 Sewanee 0 Lexington Oct 10 Wash. & Lee 25 Lexington Oct 17 Sewanee 0 Lexington Oct 17 Sewanee 0 Lexington Oct 14 Centre College 0 Danville Oct 31 Alabama 31 Birrningham Nov 4 V.M.I. 0 Charleston Nov 14 Tennessee 20 Lexington Oct 2 CH: Fred J. Murphy F: Ab Kirwan CH: Fred J. Murphy F: Frank Smith CH: Fred J. Murphy CH: Fred J. Mur	2			Lexington	
Centre College 7 Lexington Nov 1 Alabama 42 Tuscaloosa Nov 8 V.M.I. 10 Lexington Nov 15 Tennessee 6 Knoxville Nov 27 W. Va. Wesleyan 24 Charleston Dec 6 99 CH: Fred J. Murphy F: Curtis Sanders S. – Won 6, Lost 3 Maryville 6 Lexington Sept 26 Chicago 9 Chicago Oct 3 Clemson 6 Lexington Oct 10 Wash. & Lee 25 Lexington Oct 17 Sewanee 0 Lexington Oct 31 Alabama 31 Birmingham Nov 4 V.M.I. 0 Charleston Nov 14 Tennessee 20 Lexington Nov 26 97 CH: Fred J. Murphy F: Ab Kirwan K. C. – WON 2, Lost 6, Tied 1 Maryville 0 Lexington Oct 20 Va. Tech 13 Lexington Oct 20 Alabama 14 Biomington Nov 30 Alabama 14 Birmingham Nov 6 V.M.I. 10 Charleston Nov 13 Centre College 7 Lexington Nov 25 91 CH: Fred J. Murphy F: Frank Smith K. T. – WON 3, Lost 6, Tied 1 Maryville 6 Lexington Oct 12 Maryville 6 Lexington Oct 23 Va. Tech 13 Lexington Nov 25 91 CH: Fred J. Murphy F: Frank Smith K. T. – WON 3, Lost 6, Tied 1 Maryville 6 Lexington Oct 23 Va. Tech 13 Lexington Oct 23 Va. Tech 13 Lexington Nov 32 Centre College 7 Lexington Oct 23 Va. Tech 13 Lexington Oct 22 P1 CH: Fred J. Murphy F: Frank Smith CT – WON 3, Lost 6, Tied 1 Ky. Wesleyan 7 Lexington Oct 24 Naderbilt 34 Nashville Oct 29 Alabama 21 Birmingham Nov 5 V.M.I. 0 Charleston Nov 19 Tennessee 20 Lexington Nov 24 IGH CH: Harry Gamage					
Alabama 42 Tuscaloosa Nov 8 V.M.I. 10 Lexington Nov 15 Tennessee 6 Knoxville Nov 27 99 CH: Fred J. Murphy F: Curtis Sanders S. – Won 6, Lost 3 Maryville 6 Lexington Oct 10 Wash. & Lee 25 Lexington Oct 13 Centre College 0 Danville Oct 31 Alabama 31 Birmingham Nov 4 V.M.I. 0 Charleston Nov 14 Tennessee 20 Lexington Oct 2 97 CH: Fred J. Murphy F: Ab Kirwan CH: Fred J. Murphy CH: Fred J. Murp			-		
V.M.I. 10 Lexington Nov 15 Tennessee 6 Knoxville Nov 27 W. Va. Wesleyan 24 Charleston Dec 6 99 CH: Fred J. Murphy F: Curtis Sanders S.F. – Won 6, Lost 3 Maryville 6 Lexington Sept 26 Chicago 9 Chicago Oct 3 Clemson 6 Lexington Oct 10 Wash. & Lee 25 Lexington Oct 17 Sewanee 0 Lexington Oct 24 Centre College 0 Danville Oct 31 Alabama 31 Birmingham Nov 4 V.M.I. 0 Charleston Nov 14 Tennessee 20 Lexington Oct 2 Maryville 0 Lexington Oct 2 Maryville 0 Lexington Nov 26 97 CH: Fred J. Murphy F: Ab Kirwan CH: Fred J. Murphy F: Frank Smith CH: Fred J. Murphy CH: Fred J. Murph		-		-	
Tennessee 6 Knoxville Nov 27 W. Va. Wesleyan 24 Charleston Dec 6 99 CH: Fred J. Murphy F: Curtis Sanders IS – Won 6, Lost 3 Maryville 6 Lexington Sept 26 Chicago Oct 3 Cleisington Oct 10 Wash. & Lee 25 Lexington Oct 13 Alabama 31 Birrningham Nov 44 Chicago Oct 31 Alabama 31 Birrningham Nov 44 You Charleston Nov 26 97 CH: Fred J. Murphy F: Ab Kirwan 26 Lexington Oct 2 Nov 26 97 Chicago Oct 30 Alabama 14 Bioomington Oct 30 Alabama 14 Bioomington Oct 30 Alabama 14 Biomingham Nov 40 Nov 40 VMI. 10 Charleston Nov 13 Cetter College 7 Lexington					
W. Va. Wesleyan 24 Charleston Dec 6 99 G 99 CH: Fred J. Murphy F: Curtis Sanders 8 Maryville 6 Lexington Sept 26 Chicago 9 Chicago Oct 3 Clemson 6 Lexington Oct 10 Wash. & Lee 25 Lexington Oct 13 Alabama 31 Birmingham Nov 4 YMA 0 Lexington Nov 26 97 97 97 CH: Fred J. Murphy 0 Lexington Oct 2 Maryville 0 Lexington Oct 2 Indiana 14 Bloomington Oct 2 Maryville 0 Lexington Oct 2 Maryville 13 Jacksonville Nov 6 VM.I. 10 Charleston Nov 13 Centre College 7 Lexington Oct 14 Frend J. Murphy F Frank Smith Nov 25 <td>; 7</td> <td></td> <td></td> <td></td> <td></td>	; 7				
99 CH: Fred J. Murphy F: Curtis Sanders CH: Fred J. Murphy F: Curtis Sanders CH: Fred J. Murphy F: Curtis Sanders CH: Fred J. Murphy Centre College CH: Fred J. Murphy F: Ab Kirwan CH: Fred J. Murphy CH: Fred J. Murphy F: Ab Kirwan CH: Fred J. Murphy F: Frank Smith CH: Fred J. Murphy F: Frank Smith CH: Fred J. Murphy F: Frank Smith CH: Fred J. Murphy CH: Fred J. Murphy CH: Fred J. Murphy CH: Chicago CH: Fred J. Murphy CH: Chicago CH: C					
CH: Fred J. Murphy F: Curtis Sanders Haryville 6 Lexington Sept 26 Chicago 9 Chicago Oct 3 Clemson 6 Lexington Oct 10 Wash. & Lee 25 Lexington Oct 17 Sewanee 0 Lexington Oct 24 Centre College 0 Danville Oct 31 Alabama 31 Birmingham Nov 4 V.M.I. 0 Charleston Nov 14 Tennessee 20 Lexington Nov 26 97 CH: Fred J. Murphy F: Ab Kirwan Haryville 0 Lexington Oct 2 Indiana 14 Bioomington Oct 30 Alabama 14 Bioomington Oct 30 Alabama 14 Bioomington Oct 30 Alabama 14 Bioomington Oct 30 Alabama 14 Birmingham Nov 6 V.M.I. 10 Charleston Nov 13 Centre College 7 Lexington Nov 26 91 CH: Fred J. Murphy F: Frank Smith Haryville 6 Lexington Nov 20 Tennessee 6 Knoxville Nov 25 91 CH: Fred J. Murphy F: Frank Smith F: 7 – WON 3, Lost 6, Tied 1 Maryville 6 Lexington Oct 30 Alabama 14 Birmingham Nov 6 V.M.I. 10 Charleston Nov 20 Tennessee 6 Knoxville Nov 25 91 CH: Fred J. Murphy F: Frank Smith F: 7 – WON 3, Lost 6, Tied 1 Maryville 6 Lexington Oct 30 Alabama 21 Lexington Oct 30 Alabama 21 Lexington Oct 30 Maryville 6 Lexington Nov 20 Yaches 25 91 CH: Fred J. Murphy F: Frank Smith CH = Konderbilt 34 Nashville Oct 29 Alabama 21 Birmingham Nov 5 V.M.I. 0 Charleston Nov 12 Charleston Nov 12 Centre College 0 Danville Nov 19 Tennessee 20 Lexington Nov 24 Indiana 21 CH: Harry Gamage	9	··· ·a. wealcydl		Gharicaton	500 0
Maryville 6 Lexington Sept 26 Chicago 9 Chicago Oct 3 Clemson 6 Lexington Oct 10 Wash. & Lee 25 Lexington Oct 17 Sewanee 0 Danville Oct 31 Alabama 31 Birmingham Nov 4 VM.I. 0 Charleston Nov 14 Tennessee 20 Lexington Oct 31 P7 CH: Fred J. Murphy F: Ab Kirwan 97 CH: Fred J. Murphy F: Ab Kirwan 0 Lexington Oct 2 Maryville 0 Lexington Oct 2 Indiana 14 Bicomington Oct 2 Va. Tech 13 Jacksonville Oct 2 Va. Tech 13 Lexington Nov 13 Centre College 7 Lexington Nov 14 Tennessee 6 Knoxville Nov 25 Stend J. Murphy F			/		
Chicago 9 Chicago Oct 3 Clemson 6 Lexington Oct 10 Wash, & Lee 25 Lexington Oct 17 Sewanee 0 Lexington Oct 31 Alabama 31 Birmingham Nov 4 V.M.I. 0 Charleston Nov 14 Tennessee 20 Lexington Nov 26 97 97 Presson Nov 14 Tennessee 20 Lexington Nov 26 97 Presson Nov 14 Nov 26 97 F. Fred J. Murphy F. Fab Kirwan Oct 2 Karyville 0 Lexington Oct 2 Indiana 14 Bioomington Oct 30 Alabama 14 Birmingham Nov 6 V.M.I. 10 Charleston Nov 13 Centre College 7 Lexington Nov 25 91 Centre College 7 Lexington Oct 1 Ky. Wesleyan 7 Lexington Oct 12 Maryville 6 Lexingto)2 3			Louington	Cont 2C
Clemson 6 Lexington Oct 10 Wash. & Lee 25 Lexington Oct 17 Sewanee 0 Lexington Oct 17 Sewanee 0 Lexington Oct 24 Centre College 0 Danville Oct 31 Alabama 31 Birmingham Nov 4 V.M.I. 0 Charleston Nov 26 97 CH: Fred J. Murphy F: Ab Kirwan CG – Won 2, Lost 6, Tied 1 Maryville 0 Lexington Oct 2 Indian 14 Bicomington Oct 9 Wash. & Lee 14 Lexington Oct 10 Florida 13 Jacksonville Oct 23 Va. Tech 13 Lexington Oct 30 Alabama 14 Birmingham Nov 6 V.M.I. 10 Charleston Nov 13 Centre College 7 Lexington Nov 25 91 CH: Fred J. Murphy F: Frank Smith CH: Fred J. Murphy F: Frank Smith CH: Fred J. Murphy F: Frank Smith CH: Fred J. Murphy CH: Fred J. Mu		ivialyville		Lexington	Sept 20
Wash. & Lee 25 Lexington Oct 17 Sewanee 0 Lexington Oct 24 Centre College 0 Danville Oct 24 Alabama 31 Birmingham Nov 4 VM.I. 0 Charleston Nov 14 Tennessee 20 Lexington Nov 26 97 Oct. Exington Nov 26 Gentre College 7 Lexington Nov 26 Provide 13 Jacksonville Oct 21 Maryville 0 Lexington Oct 21 Indiana 14 Bloomington Oct 30 Alabama 13 Jacksonville Oct 30 Alabama 14 Birmingham Nov 40 Centre College 7 Lexington Nov 13 Centre College 7 Lexington Nov 20 Tennessee 6 Knoxville Nov 20 Tennessee 6 Knoxville Nov 20 Tennessee 7 Lexington Oct 13 Ky. Wesleyan 7 Lexington		Chicago		Chicago	Oct 3
Sewanee 0 Lexington Oct 24 Centre College 0 Danville Oct 31 Alabama 31 Birmingham Nov 4 V.M.I. 0 Charleston Nov 14 Tennessee 20 Lexington Nov 26 97 CH: Fred J. Murphy F: Ab Kirwan CG – WON 2, Lost 6, Tied 1 Maryville 0 Lexington Oct 2 Indiana 14 Biomington Oct 9 Wash. & Lee 14 Lexington Oct 10 Florida 13 Jacksonville Oct 23 Va. Tech 13 Lexington Oct 30 Alabama 14 Birmingham Nov 6 V.M.I. 10 Charleston Nov 13 Centre College 7 Lexington Nov 25 91 CH: Fred J. Murphy F: Frank Smith CT – WON 3, Lost 6, Tied 1 Maryville 6 Lexington Oct 30 Alabama 14 Birmingham Nov 25 91 CH: Fred J. Murphy F: Frank Smith CT – WON 3, Lost 6, Tied 1 Maryville 6 Lexington Oct 1 Ky. Wesleyan 7 Lexington Oct 2 Vash. & Lee 25 Lexington Oct 25 Vash. & Lee 25 Lexington Oct 25 Vash. & Lee 25 Lexington Oct 25 Vash. & Lee 25 Lexington Oct 29 Alabama 21 Birmingham Nov 5 V.M.I. 0 Charleston Nov 13 Centre College 0 Danville Nov 19 Tennessee 20 Lexington Nov 24 Ich Fred J. Murphy Terreas 20 Lexington Nov 24 Indiana 21 Birmingham Nov 5 V.M.I. 0 Charleston Nov 19 Tennessee 20 Lexington Nov 24 Ich Harry Gamage	,	-	9		
Centre College 0 Danville Oct 31 Alabama 31 Birmingham Nov 4 V.M.I. 0 Charleston Nov 14 Tennessee 20 Lexington Nov 26 97 CH: Fred J. Murphy F: Ab Kirwan CG – Won 2, Lost 6, Tied 1 Maryville 0 Lexington Oct 2 Indiana 14 Bioomington Oct 2 Wash, & Lee 14 Lexington Oct 30 Alabama 14 Birmingham Nov 6 V.M.I. 10 Charleston Nov 13 Centre College 7 Lexington Nov 20 Tennessee 6 Knoxville Nov 25 91 CH: Fred J. Murphy F: Frank Smith CT – Won 3, Lost 6, Tied 1 Maryville 6 Lexington Oct 30 Maryville 6 Lexington Oct 30 Maryville 7 Lexington Nov 20 Tennesse 7 Lexington Oct 30 Maryville 0 Charleston Nov 13 Centre College 7 Lexington Oct 26 Maryville 6 Lexington Oct 8 Firank Smith CT – Won 3, Lost 6, Tied 1 Maryville 0 Charleston Nov 10 Ct 15 Wash, & Lee 25 Lexington Oct 29 Alabama 21 Birmingham Nov 5 V.M.I. 0 Charleston Nov 12 Centre College 0 Danville Nov 19 Tennesse 20 Lexington Nov 20 Marbyville Nov 19 Tennesse 20 Lexington Nov 24 Harry Gamage)	Clemson	9 6	Lexington	Oct 10
Alabama 31 Birmingham Nov 4 V.M.I. 0 Charleston Nov 26 97 CH: Fred J. Murphy F: Ab Kirwan CG – Won 2, Lost 6, Tied 1 Maryville 0 Lexington Oct 2 Indiana 14 Bioomington Oct 9 Wash. & Lee 14 Lexington Oct 16 Florida 13 Jacksonville Oct 23 Va. Tech 13 Lexington Nov 13 Charleston Nov 25 91 CH: Fred J. Murphy F: Frank Smith CH: Fred J. Murphy F: Frank Smith CH: Fred J. Murphy F: Frank Smith CH: Fred J. Murphy CH:)	Clemson Wash. & Lee	9 6 25	Lexington Lexington	Oct 10 Oct 17
V.M.I. 0 Charleston Nov 14 Terressee 20 Lexington Nov 26 97 CH: Fred J. Murphy F: Ab Kirwan CGH: Fred J. Murphy Terressee Maryville 0 Lexington Oct 2 Indiana 14 Bloomington Oct 2 Indiana 14 Bloomington Oct 30 Alabama 14 Birmingham Nov 6 V.M.I. 10 Charleston Nov 13 Centre College 7 Lexington Nov 20 Tennessee 6 Knoxville Nov 20 Strent Smith CH: Fred J. Murphy F: Frank Smith F Sept 24 Indiana 21 Lexington Oct 15 Maryville 6 Lexington Oct 21 Maryville 6 Lexington Oct 22 Anderbilt 34 Nashville Oct 22 Alabama 21 Birmingham Nov 5 V.M.I. 0 Charleston Nov 15 V.M.I. 0 Charleston Nov 19 Flor) 1	Clemson Wash. & Lee Sewanee	9 6 25 0	Lexington Lexington Lexington	Oct 10 Oct 17 Oct 24
97 CH: Fred J. Murphy F: Ab Kirwan CH: Fred J. Murphy F: Ab Kirwan CH: Fred J. Murphy Indiana 14 Bioomington Oct 2 Indiana 14 Bioomington Oct 2 Indiana 14 Biomington Oct 30 Alabama 14 Birmingham Nov 6 V.M.I. 10 Charleston Nov 13 Centre College 7 Lexington Nov 20 91 CH: Fred J. Murphy F: Frank Smith CH: Fred J. Murphy F: Frank Smith CH: Fred J. Murphy F: Frank Smith CH: Vesleyan 7 Lexington Oct 8 Florida 21 Lexington Oct 8 Florida 21 Lexington Oct 8 Florida 21 Lexington Oct 8 Florida 27 Jacksonville Oct 15 Wash. & Lee 25 Lexington Oct 22 Vanderbilt 34 Nashville Oct 29 Alabama 21 Birmingham Nov 5 V.M.I. 0 Charleston Nov 12 Ch: Frecollege 0 Danville Nov 19 Tennessee 20 Lexington Nov 24 I61 CH: Harry Gamage	1	Clemson Wash. & Lee Sewanee Centre College	9 6 25 0 0	Lexington Lexington Lexington Danville	Oct 10 Oct 17 Oct 24 Oct 31
CH: Fred J. Murphy F: Ab Kirwan 35 Ch - Won 2, Lost 6, Tied 1 Maryville 0 Karyville 0 Maryville 0 Maryville 14 Maryville 0 Vash. & Lee 14 Lexington 0 Ct 16 Florida 13 Jacksonville 0 Ct 23 Va. Tech 13 Lexington 0 Charleston Nov 13 Charleston Nov 20 Tennessee 6 Knoxville Nov 25 91 CH: Fred J. Murphy F: Frank Smith CT - Won 3, Lost 6, Tied 1 Maryville 6 Karyville 6 Karyville 0 Ct 2 Maryville 6 Karyville 0 Ky. Wesleyan 7 Lexington 0 Ct 2 Vash. & Lee 25 Lexington 0 Ct 22 Vaderbilt 34 Nashville 0 Ct 22 Vanderbilt 34 Nashville 0 Ct 22 Vanderbilt 34 Nashville 0 Ct 22 Vanderbilt 34 Nashville 0 Ct 22 Vanderbilt 34 Nashville 0 Ct 22 Charleston Nov 12 Charleston Nov 24 CH: Harry Gamage) 1 5	Clemson Wash. & Lee Sewanee Centre College Alabama	9 6 25 0 0 31 0	Lexington Lexington Lexington Danville Birmingham Charleston	Oct 10 Oct 17 Oct 24 Oct 31 Nov 4
65 - Won 2, Lost 6, Tied 1 Maryville 0 Lexington Oct 2 Indiana 14 Bloomington Oct 2 Wash. & Lee 14 Lexington Oct 16 Florida 13 Jacksonville Oct 23 Va. Tech 13 Lexington Nov 6 VM.I. 10 Charleston Nov 13 Centre College 7 Lexington Nov 20 Tennessee 6 Knoxville Nov 20 Gentre College 7 Lexington Nov 20 Tennessee 6 Knoxville Nov 20 Fred J. Murphy Frefark Smith Nov Sept 24 Indiana 21 Lexington Oct 15 Maryville 6 Lexington Oct 15 Wash. & Lee 27 Jacksonville Oct 22 Vanderbilt 34 Nashville Oct 22 Alabama 21 Birmingham Nov 5 VM.I. 0 Charleston Nov 13 Centre College 0 Danville Nov 19		Clemson Wash. & Lee Sewanee Centre College Alabama V.M.I.	9 6 25 0 31 0 20	Lexington Lexington Lexington Danville Birmingham Charleston	Oct 10 Oct 17 Oct 24 Oct 31 Nov 4 Nov 14
Maryville 0 Lexington Oct 2 Indiana 14 Bloomington Oct 9 Wash, & Lee 14 Bloomington Oct 9 Wash, & Lee 14 Lexington Oct 16 Florida 13 Jacksonville Oct 23 Va. Tech 13 Lexington Oct 30 Alabama 14 Birmingham Nov 6 V.M.I. 10 Charleston Nov 20 Tennessee 6 Knoxville Nov 20 Tennessee 6 Knoxville Nov 20 91 CH: Fred J. Murphy F: Frank Smith 7 Lexington Oct 1 Ky Wesleyan 7 Lexington Oct 22 Vaderbilt 34 Nashville Oct 22 Alabama 21 Lexington Oct 12 Wash. & Lee 25 Lexington Oct 22 Alabama 21 Birmingham Nov 5 V.M.I. 0 Charleston Nov 12 Alabama 21 Birmingham Nov 5 V.M.I. 0 Charleston Nov 19 Tennessee 20 Lexington Nov 1	A	Clemson Wash. & Lee Sewanee Centre College Alabama V.M.I. Tennessee CH: Fred J. Murphy	9 6 25 0 0 31 0 20 97	Lexington Lexington Lexington Danville Birmingham Charleston	Oct 10 Oct 17 Oct 24 Oct 31 Nov 4 Nov 14
Indiana 14 Bloomington Oct 9 Wash. & Lee 14 Lexington Oct 16 Florida 13 Jacksonville Oct 23 Va. Tech 13 Lexington Oct 30 Alabama 14 Birmingham Nov 6 V.M.I. 10 Charleston Nov 13 Centre College 7 Lexington Nov 20 Tennessee 6 Knoxville Nov 25 91 CH: Fred J. Murphy T: Frank Smith CT – Won 3, Lost 6, Tied 1 Maryville 6 Lexington Oct 1 Ky. Wesleyan 7 Lexington Oct 21 Ky. Wesleyan 7 Lexington Oct 21 Ky. Wesleyan 7 Lexington Oct 22 Vanderbilt 34 Nashville Oct 25 Alabama 21 Birmingham Nov 5 V.M.I. 0 Charleston Nov 12 Charleston Nov 12 Charleston Nov 24 Indiana 21 Lexington Oct 22 Vanderbilt 34 Nashville Oct 29 Alabama 21 Birmingham Nov 5 V.M.I. 0 Charleston Nov 19 Tennessee 20 Lexington Nov 24 Indiana	רי	Clemson Wash. & Lee Sewanee Centre College Alabama V.M.I. Tennessee CH: Fred J. Murphy : Ab Kirwan	9 6 25 0 0 31 0 20 97	Lexington Lexington Darville Birmingham Charleston Lexington	Oct 10 Oct 17 Oct 24 Oct 31 Nov 4 Nov 14
Wash. & Lee 14 Lexington Oct 16 Florida 13 Jacksonville Oct 23 Va. Tech 13 Lexington Oct 23 Alabama 14 Birmingham Nov 6 V.M.I. 10 Charleston Nov 13 Centre College 7 Lexington Nov 20 Tennessee 6 Knoxville Nov 25 91 CH: Fred J. Murphy F: Frank Smith 27 Lexington Oct 16 Maryville 6 Lexington Oct 17 Indiana 21 Lexington Oct 18 Florida 27 Jacksonville Oct 18 Wash. & Lee 25 Lexington Oct 15 Wash. & Lee 25 Lexington Oct 12 Alabama 21 Birmingham Nov 5 V.M.I. 0 Charleston Nov 19 Zentre College 0 Danville Nov 19 Tennessee 20 Lexington Nov 24 Iet	A(Clemson Wash. & Lee Sewanee Centre College Alabama V.M.I. Tennessee CH: Fred J. Murphy F: Ab Kirwan 6 – Won 2, LC	9 6 25 0 31 0 20 97 97	Lexington Lexington Danville Birmingham Charleston Lexington	Oct 10 Oct 17 Oct 24 Oct 31 Nov 4 Nov 14 Nov 26
Florida 13 Jacksonville Oct 23 Va. Tech 13 Lexington Oct 30 Alabama 14 Birmingham Nov 6 V.M.I. 10 Charleston Nov 10 Centre College 7 Lexington Nov 20 Tennessee 6 Knoxville Nov 25 91 CH: Fred J. Murphy F: Frank Smith Fred J. Meryville 6 Lexington Oct 1 Maryville 6 Lexington Oct 1 Ky. Wesleyan 7 Lexington Oct 12 Florida 27 Jacksonville Oct 22 Vaderbilt 34 Nashville Oct 22 Alabama 21 Birmingham Nov 5 V.M.I. 0 Charleston Nov 12 VML. 0 Charleston Nov 19 Tennessee 20 Lexington Nov 19 Tenessee 20 Lexington Nov 24 161 CH: Harry Gamage	A(Clemson Wash. & Lee Sewanee Centre College Alabama V.M.I. Tennessee CH: Fred J. Murphy : Ab Kirwan 6 – Won 2, LC Maryville	9 6 25 0 0 31 0 20 97 0 st 6,	Lexington Lexington Danville Birmingham Charleston Lexington	Oct 10 Oct 17 Oct 24 Oct 31 Nov 4 Nov 14 Nov 26
Va. Tech 13 Lexington Oct 30 Alabama 14 Birmingham Nov 6 V.M.I. 10 Charleston Nov 13 Centre College 7 Lexington Nov 20 Tennessee 6 Knoxville Nov 25 91 CH: Fred J. Murphy F: Frank Smith CH: State Charles Cha	2	Clemson Wash. & Lee Sewanee Centre College Alabama V.M.I. Tennessee CH: Fred J. Murphy Ab Kirwan 6 – Won 2, LC Maryville Indiana	9 6 25 0 31 0 20 97 7 97 0 14	Lexington Lexington Danville Birmingham Charleston Lexington Tied 1 Lexington Bloomington	Oct 10 Oct 17 Oct 24 Oct 31 Nov 4 Nov 14 Nov 26
V.M.I. 10 Charleston Nov 13 Centre College 7 Lexington Nov 20 Tennessee 6 Knoxville Nov 25 91 CH: Fred J. Murphy F: Frank Smith 27 – Won 3, Lost 6, Tied 1 Maryville 6 Lexington Oct 1 Ky. Wesleyan 7 Lexington Oct 1 Ky. Wesleyan 7 Lexington Oct 1 Ky. Wesleyan 7 Lexington Oct 22 Vanderbilt 34 Nashville Oct 15 Wash. & Lee 25 Lexington Oct 22 Vanderbilt 34 Nashville Oct 29 Alabama 21 Birmingham Nov 5 V.M.I. 0 Charleston Nov 12 Centre College 0 Danville Nov 19 Tennessee 20 Lexington Nov 24 161 CH: Harry Gamage	וי 2	Clemson Wash. & Lee Sewanee Centre College Alabama V.M.I. Tennessee CH: Fred J. Murphy Ab Kirwan 6 – Won 2, LC Maryville Indiana Wash. & Lee	9 6 25 0 31 0 20 97 7 0 14 14	Lexington Lexington Danville Birmingham Charleston Lexington Bloomington Lexington	Oct 10 Oct 17 Oct 24 Oct 31 Nov 4 Nov 14 Nov 26 Oct 2 Oct 9 Oct 16
Centre College 7 Lexington Nov 20 Tennessee 6 Knoxville Nov 25 91 91 CH: Fred J. Murphy F: Frank Smith CT - Won 3, Lost 6, Tied 1 Maryville 6 Lexington Sept 24 Indiana 21 Lexington Oct 1 Ky. Wesleyan 7 Lexington Oct 2 Vash. & Lee 25 Lexington Oct 22 Vaderbilt 34 Nashville Oct 22 Alabama 21 Birmingham Nov 5 V.M.I. 0 Charleston Nov 19 Tennessee 20 Lexington Nov 24 I61	2	Clemson Wash. & Lee Sewanee Centre College Alabama V.M.I. Tennessee CH: Fred J. Murphy F. Ab Kirwan 6 – Won 2, LC Maryville Indiana Wash. & Lee Florida	9 6 25 0 31 0 20 97 7 7 97 7 14 14 13 13	Lexington Lexington Danville Birmingham Charleston Lexington Bloomington Lexington Jacksonville	Oct 10 Oct 17 Oct 24 Oct 31 Nov 4 Nov 14 Nov 26 Oct 2 Oct 9 Oct 16 Oct 23
Tennessee 6 Knoxville Nov 25 91 91 GH: Fred J. Murphy F: Frank Smith CP - Won 3, Lost 6, Tied 1 Maryville 6 Lexington Sept 24 Indiana 21 Lexington Oct 1 Ky. Wesleyan 7 Lexington Oct 15 Wash. & Lee 25 Lexington Oct 29 Alabama 21 Birmingham Nov 5 V.M.I. 0 Charleston Nov 19 Tennessee 20 Lexington Nov 24 I61	2 2 2 2 3 3 3 3 3 3 3 3 3 3 3 3 3 3 3 3	Clemson Wash. & Lee Sewanee Centre College Alabama V.M.I. Tennessee CH: Fred J. Murphy : Ab Kirwan 6 – Won 2, Lc Maryville Indiana Wash. & Lee Florida Va. Tech Alabama	9 6 25 0 0 31 0 20 97 7 7 7 7 7	Lexington Lexington Danville Birmingham Charleston Lexington Bloomington Lexington Jacksonville Lexington Jacksonville	Oct 10 Oct 17 Oct 24 Oct 31 Nov 14 Nov 26 Oct 2 Oct 9 Oct 16 Oct 23 Oct 30 Nov 6
91 CH: Fred J. Murphy F: Frank Smith 27 – Won 3, Lost 6, Tied 1 Maryville 6 Lexington Oct 1 Maryville 7 Lexington Oct 1 Ky. Wesleyan 7 Lexington Oct 25 Florida 27 Jacksonville Oct 15 Wash. & Lee 25 Lexington Oct 22 Vanderbilt 34 Nashville Oct 29 Alabama 21 Birmingham Nov 5 V.M.I. 0 Charleston Nov 12 Centre College 0 Danville Nov 19 Tennessee 20 Lexington Nov 24 161 CH: Harry Gamage	2 A0	Clemson Wash. & Lee Sewanee Centre College Alabama V.M.I. Tennessee CH: Fred J. Murphy F: Ab Kirwan 6 – Won 2, LC Maryville Indiana Wash. & Lee Florida Va. Tech Alabama V.M.I.	9 6 25 0 31 0 20 97 7 7 7 7 7 7 7 7	Lexington Lexington Danville Birmingham Charleston Lexington Bloomington Lexington Jacksonville Lexington Jacksonville Lexington Birmingham Charleston	Oct 10 Oct 17 Oct 24 Oct 31 Nov 44 Nov 14 Nov 26 Oct 20 Oct 9 Oct 16 Oct 23 Oct 30 Nov 6 Nov 13
CH: Fred J. Murphy F: Frank Smith 27 – Won 3, Lost 6, Tied 1 Maryville 6 Lexington Sept 24 Indiana 21 Lexington Oct 1 Ky. Wesleyan 7 Lexington Oct 8 Florida 27 Jacksonville Oct 15 Wash. & Lee 25 Lexington Oct 22 Vanderbilt 34 Nashville Oct 29 Alabama 21 Birmingham Nov 5 V.M.I. 0 Charleston Nov 12 Centre College 0 Danville Nov 19 Tennessee 20 Lexington Nov 24 161 CH: Harry Gamage	וי 2	Clemson Wash. & Lee Sewanee Centre College Alabama V.M.I. Tennessee CH: Fred J. Murphy : Ab Kirwan 6 – Won 2, Lc Maryville Indiana Wash. & Lee Florida Va. Tech Alabama V.M.I. Centre College	9 6 25 0 0 31 0 20 97 7 7 7 97 7 7 14 13 13 14 10 7	Lexington Lexington Danville Birmingham Charleston Lexington Biomington Lexington Jacksonville Lexington Jacksonville Lexington Birmingham Charleston Lexington	Oct 10 Oct 17 Oct 24 Nov 4 Nov 14 Nov 26 Oct 9 Oct 20 Oct 9 Oct 16 Oct 23 Oct 30 Nov 6 Nov 13 Nov 20
C7 – Won 3, Lost 6, Tied 1 Maryville 6 Lexington Sept 24 Indiana 21 Lexington Oct 1 Ky. Wesleyan 7 Lexington Oct 15 Florida 27 Jacksonville Oct 22 Vanderbilt 34 Nashville Oct 29 Alabama 21 Birmingham Nov 52 V.M.I. 0 Charleston Nov 12 Centre College 0 Danville Nov 24 I61	רי	Clemson Wash. & Lee Sewanee Centre College Alabama V.M.I. Tennessee CH: Fred J. Murphy : Ab Kirwan 6 – Won 2, Lc Maryville Indiana Wash. & Lee Florida Va. Tech Alabama V.M.I. Centre College	9 6 25 0 31 0 20 97 7 7 0 14 14 13 13 14 10 7 6	Lexington Lexington Danville Birmingham Charleston Lexington Biomington Lexington Jacksonville Lexington Jacksonville Lexington Birmingham Charleston Lexington	Oct 10 Oct 17 Oct 24 Nov 4 Nov 14 Nov 26 Oct 9 Oct 20 Oct 9 Oct 16 Oct 23 Oct 30 Nov 6 Nov 13 Nov 20
Maryville 6 Lexington Sept 24 Indiana 21 Lexington Oct 1 Ky. Wesleyan 7 Lexington Oct 8 Florida 27 Jacksonville Oct 12 Wash. & Lee 25 Lexington Oct 22 Vanderbilt 34 Nashville Oct 20 Alabama 21 Birmingham Nov 5 V.M.I. 0 Charleston Nov 12 Centre College 0 Danville Nov 19 Tenessee 20 Lexington Nov 24 I61	2 AA	Clemson Wash. & Lee Sewanee Centre College Alabama V.M.I. Tennessee CH: Fred J. Murphy 6 – Won 2, LC Maryville Indiana Wash. & Lee Florida Va. Tech Alabama V.M.I. Centre College Tennessee CH: Fred J. Murphy	9 6 25 0 31 0 20 97 7 7 0 14 14 13 13 14 10 7 6 91	Lexington Lexington Danville Birmingham Charleston Lexington Biomington Lexington Jacksonville Lexington Jacksonville Lexington Birmingham Charleston Lexington	Oct 10 Oct 17 Oct 24 Nov 4 Nov 14 Nov 26 Oct 9 Oct 20 Oct 9 Oct 16 Oct 23 Oct 30 Nov 6 Nov 13 Nov 20
Indiana 21 Lexington Oct 1 Ky. Wesleyan 7 Lexington Oct 8 Florida 27 Jacksonville Oct 15 Wash. & Lee 25 Lexington Oct 22 Vanderbilt 34 Nashville Oct 29 Alabama 21 Birmingham Nov 5 V.M.I. 0 Charleston Nov 19 Tennessee 20 Lexington Nov 24 Idit	2 A(0) 2 3 3 3 3 3 3 3 3 3 3 3 3 3 3 3 3 3 3	Clemson Wash. & Lee Sewanee Centre College Alabama V.M.I. Tennessee CH: Fred J. Murphy Ab Kirwan CH: Fred J. Murphy Maryville Indiana Wash. & Lee Florida Va. Tech Alabama V.M.I. Centre College Tennessee CH: Fred J. Murphy	9 6 25 0 0 20 97 7 7 7 97 7 7 97 7 97 7 97 7 9	Lexington Lexington Danville Birmingham Charleston Lexington Bloomington Lexington Bloomington Lexington Birmingham Charleston Lexington Birmingham	Oct 10 Oct 17 Oct 24 Nov 4 Nov 14 Nov 26 Oct 9 Oct 20 Oct 9 Oct 16 Oct 23 Oct 30 Nov 6 Nov 13 Nov 20
Ky. Wesleyan 7 Lexington Oct 8 Florida 27 Jacksonville Oct 15 Wash. & Lee 25 Lexington Oct 22 Vanderbilt 34 Nashville Oct 29 Alabama 21 Birmingham Nov 52 V.M.I. 0 Charleston Nov 12 Centre College 0 Danville Nov 19 Tennessee 20 Lexington Nov 24 I61) 1 3 2 1 1 1 1 1 1 1 1 1 1 1 1 1	Clemson Wash. & Lee Sewanee Centre College Alabama V.M.I. Tennessee CH: Fred J. Murphy Ab Kirwan 6 – Won 2, Lc Maryville Indiana Wash. & Lee Florida Va. Tech Alabama V.M.I. Centre College Tennessee CH: Fred J. Murphy Frank Smith 7 – Won 3, Lc	9 6 25 0 0 31 0 20 97 7 7 97 7 14 13 13 14 10 7 6 91 7 91 7 91 95 6, 97	Lexington Lexington Danville Birmingham Charleston Lexington Bloomington Lexington Bloomington Lexington Jacksonville Lexington Birmingham Charleston Lexington Knoxville	Oct 10 Oct 17 Oct 24 Oct 31 Nov 4 Nov 26 Nov 26 Oct 9 Oct 20 Oct 9 Oct 16 Oct 23 Oct 30 Nov 6 Nov 13 Nov 20 Nov 25
Florida 27 Jacksonville Oct 15 Wash, & Lee 25 Lexington Oct 22 Vanderbilt 34 Nashville Oct 29 Alabama 21 Birmingham Nov 5 V.M.I. 0 Charleston Nov 12 Centre College 0 Danville Nov 19 Tennessee 20 Lexington Nov 24 I61		Clemson Wash. & Lee Sewanee Centre College Alabama V.M.I. Tennessee CH: Fred J. Murphy F: Ab Kirwan 6 – Won 2, LC Maryville Indiana Wash. & Lee Florida Va. Tech Alabama V.M.I. Centre College Tennessee CH: Fred J. Murphy F: Frank Smith 7 – Won 3, LC Maryville	9 6 25 0 0 31 0 20 97 7 7 7 7 7 7 7 6 91 7 6	Lexington Lexington Danville Birmingham Charleston Lexington Bloomington Lexington Jacksonville Lexington Birmingham Charleston Lexington Knoxville	Oct 10 Oct 17 Oct 24 Oct 31 Nov 4 Nov 26 Nov 26 Oct 9 Oct 9 Oct 9 Oct 90 Oct 30 Nov 6 Nov 13 Nov 20 Nov 25
Vanderbilt 34 Nashville Oct 29 Alabama 21 Birmingham Nov 5 V.M.I. 0 Charleston Nov 12 Centre College 0 Danville Nov 19 Tennessee 20 Lexington Nov 24 CH: Harry Gamage Harry Gamage Lexington Lexington) 1 3 2 Add PT 2 3 3 3 4 Add PT 2 3 3 4 Add PT 2 3 3 3 4 Add PT 2 3 3 3 4 4 4 4 4 4 4 4 4 4 4 4 4	Clemson Wash. & Lee Sewanee Centre College Alabama V.M.I. Tennessee CH: Fred J. Murphy Ab Kirwan 6 – Won 2, LC Maryville Indiana Wash. & Lee Florida Va. Tech Alabama V.M.I. Centre College Tennessee CH: Fred J. Murphy : Frank Smith 7 – Won 3, LC Maryville Indiana	9 6 25 0 0 31 0 20 97 7 7 7 7 7 7 7 7 7 7 7 7 7 7 7 7 7 7	Lexington Lexington Danville Birmingham Charleston Lexington Biomington Lexington Biomington Lexington Birmingham Charleston Lexington Knoxville Lexington Knoxville	Oct 10 Oct 17 Oct 24 Oct 31 Nov 4 Nov 26 Oct 20 Oct 9 Oct 16 Oct 20 Oct 9 Oct 16 Oct 23 Oct 30 Nov 25 Nov 25
Alabama 21 Birmingham Nov 5 V.M.I. 0 Charleston Nov 12 Centre College 0 Danville Nov 19 Tennessee 20 Lexington Nov 24 161 CH: Harry Gamage) 1 2 A(1) PT 2 3 3 4 PT 2 3 3 4 PT 2 3 3 4 PT 2 3 3 4 PT 2 3 3 3 4 PT 2 2 3 3 3 4 PT 2 2 4 4 2 2 4 4 4 4 4 4 4 4 4 4 4 4 4	Clemson Wash. & Lee Sewanee Centre College Alabama V.M.I. Tennessee CH: Fred J. Murphy F: Ab Kirwan 6 – Won 2, LC Maryville Indiana Wash. & Lee Florida Wash. & Lee Florida Va. Tech Alabama V.M.I. Centre College Tennessee CH: Fred J. Murphy F: Frank Smith 7 – Won 3, LC Maryville Indiana Ky. Wesleyan Florida	9 6 25 0 31 0 20 97 7 7 7 97 7 7 91 7 27	Lexington Lexington Danville Birmingham Charleston Lexington Bloomington Lexington Blooxington Lexington Jacksonville Lexington Lexington knoxville Tied 1 Lexington Lexington Lexington Lexington Lexington Lexington Lexington	Oct 10 Oct 17 Oct 24 Oct 31 Nov 4 Nov 26 Nov 14 Nov 26 Oct 9 Oct 9 Oct 16 Oct 23 Oct 30 Nov 6 Nov 13 Nov 20 Nov 25 Sept 24 Oct 1 Oct 24 Oct 19 Oct 17
V.M.I. 0 Charleston Nov 12 Centre College 0 Danville Nov 19 Tennessee 20 Lexington Nov 24 161 CH: Harry Gamage		Clemson Wash. & Lee Sewanee Centre College Alabama V.M.I. Tennessee CH: Fred J. Murphy : Ab Kirwan 6 – Won 2, LC Maryville Indiana Wash. & Lee Florida Va. Tech Alabama V.M.I. Centre College Tennessee CH: Fred J. Murphy : Frank Smith 7 – Won 3, LC Maryville Indiana Ky. Wesleyan Florida Wash. & Lee	9 6 25 0 0 20 97 7 7 97 7 97 7 97 7 97 7 97 7	Lexington Lexington Lexington Danville Birmingham Charleston Lexington Bioomington Lexington Biomington Lexington Birmingham Charleston Lexington Knoxville Lexington Lexington Lexington Lexington Lexington Lexington Lexington Lexington Lexington Lexington Lexington Lexington Lexington Lexington	Oct 10 Oct 17 Oct 24 Oct 31 Nov 14 Nov 26 Oct 20 Oct 9 Oct 16 Oct 23 Oct 30 Nov 25 Sept 24 Oct 1 Oct 8 Oct 12
Centre College 0 Danville Nov 19 Tennessee 20 Lexington Nov 24 161 CH: Harry Gamage	2 3 3 3 3 3 3 3 3 3 3 3 3 3 3 3 3 3 3 3	Clemson Wash. & Lee Sewanee Centre College Alabama V.M.I. Tennessee CH: Fred J. Murphy : Ab Kirwan 6 – Won 2, Lc Maryville Indiana Wash. & Lee Florida Va. Tech Alabama V.M.I. Centre College Tennessee CH: Fred J. Murphy : Frank Smith 7 – Won 3, Lc Maryville Indiana Ky. Wesleyan Florida Wash. & Lee Vanderbilt	9 6 25 0 0 20 97 7 7 97 7 97 7 97 7 97 7 97 7	Lexington Lexington Danville Birmingham Charleston Lexington Bloomington Lexington Bloomington Lexington Jacksonville Lexington Lexingto	Oct 10 Oct 17 Oct 24 Oct 31 Nov 4 Nov 26 Oct 20 Oct 9 Oct 16 Oct 20 Oct 20 Nov 6 Nov 25 Sept 24 Oct 1 Oct 8 Oct 15 Oct 22 Oct 22 Oct 22
Tennessee 20 Lexington Nov 24 161 CH: Harry Gamage	9 4 5 7 7 7 7 7 7 7 7 7 7 7 7 7	Clemson Wash. & Lee Sewanee Centre College Alabama V.M.I. Tennessee CH: Fred J. Murphy Ab Kirwan 6 – Won 2, LC Maryville Indiana Wash. & Lee Florida Va. Tech Alabama V.M.I. Centre College Tennessee CH: Fred J. Murphy Frank Smith 7 – Won 3, LC Maryville Indiana Ky. Wesleyan Florida Wash. & Lee Vanderbilt Alabama	9 6 25 0 0 20 97 7 7 7 97 7 7 97 7 97 7 97 7 9	Lexington Lexington Danville Birmingham Charleston Lexington Bloomington Lexington Bloomington Lexington Jacksonville Lexington Birmingham Charleston Lexington Knoxville Tied 1 Lexington	Oct 10 Oct 17 Oct 24 Oct 31 Nov 4 Nov 26 Oct 9 Oct 9 Oct 20 Oct 9 Oct 16 Oct 23 Oct 30 Nov 6 Nov 13 Nov 20 Nov 25 Sept 24 Oct 1 Oct 12 Oct 9 Nov 25 Sept 24 Oct 15 Oct 12 Oct 9 Nov 5
161 CH: Harry Gamage	9 4 5 7 7 7 7 7 7 7 7 7 7 7 7 7	Clemson Wash. & Lee Sewanee Centre College Alabama V.M.I. Tennessee CH: Fred J. Murphy : Ab Kirwan 6 – Won 2, LC Maryville Indiana Wash. & Lee Florida Va. Tech Alabama V.M.I. Centre College Tennessee CH: Fred J. Murphy : Frank Smith 7 – Won 3, LC Maryville Indiana Ky. Wesleyan Florida Wash. & Lee Vanderbilt Alabama V.M.I.	9 6 25 0 0 31 0 20 97 7 97 7 97 7 97 7 97 7 6 21 7 6 21 7 7 5 34 20 97 7 7 91 7 91 7 91 7 91 9 9 9 9 9 9 9	Lexington Lexington Danville Birmingham Charleston Lexington Bioomington Lexington Jacksonville Lexington Birmingham Charleston Lexington Knoxville	Oct 10 Oct 17 Oct 24 Oct 31 Nov 4 Nov 26 Oct 30 Oct 30 Oct 20 Oct 20 Oct 20 Nov 6 Nov 13 Nov 20 Nov 25 Sept 24 Oct 1 Oct 8 Oct 12 Oct 8 Oct 22 Oct 9 Nov 5 Sept 24 Oct 17
CH: Harry Gamage	9 9 1 2 2 2 2 2 2 2 2 2 2 2 2 2	Clemson Wash. & Lee Sewanee Centre College Alabama V.M.I. Tennessee CH: Fred J. Murphy Ab Kirwan 6 – Won 2, LC Maryville Indiana Wash. & Lee Florida Va. Tech Alabama V.M.I. Centre College Tennessee CH: Fred J. Murphy F. Frank Smith 7 – Won 3, LC Maryville Indiana Ky. Wesleyan Florida Wash. & Lee Vanderbilt Alabama V.M.I. Centre College	9 6 25 0 0 20 97 7 7 7 6 91 7 6 21 7 7 25 34 21 0 0	Lexington Lexington Danville Birmingham Charleston Lexington Biomington Lexington Biomington Lexington Jacksonville Lexington Darville	Oct 10 Oct 17 Oct 24 Oct 31 Nov 4 Nov 26 Oct 20 Oct 9 Oct 16 Oct 20 Oct 20 Oct 10 Nov 25 Sept 24 Oct 11 Oct 8 Oct 25 Oct 22 Oct 9 Nov 25 Sept 24 Oct 11 Oct 8 Oct 22 Oct 9 Nov 25 Sept 24 Oct 12 Nov 1
	9)466)732 AAP1 925 533)99992 92 533)	Clemson Wash. & Lee Sewanee Centre College Alabama V.M.I. Tennessee CH: Fred J. Murphy Ab Kirwan 6 – Won 2, LC Maryville Indiana Wash. & Lee Florida Va. Tech Alabama V.M.I. Centre College Tennessee CH: Fred J. Murphy F. Frank Smith 7 – Won 3, LC Maryville Indiana Ky. Wesleyan Florida Wash. & Lee Vanderbilt Alabama V.M.I. Centre College	9 6 25 0 0 31 0 20 97 7 (Lexington Lexington Danville Birmingham Charleston Lexington Biomington Lexington Biomington Lexington Jacksonville Lexington Darville	Oct 10 Oct 17 Oct 24 Oct 31 Nov 4 Nov 26 Oct 20 Oct 9 Oct 16 Oct 20 Oct 20 Oct 10 Nov 25 Sept 24 Oct 11 Oct 8 Oct 25 Oct 22 Oct 9 Nov 25 Sept 24 Oct 11 Oct 8 Oct 22 Oct 9 Nov 25 Sept 24 Oct 12 Nov 1
, Chanes Wert	9 9 4 4 5 5 3 8 3 1 1 3 5 5 3 1 1 3 5 5 3 1 5 5 3 1 1 5 5 3 1 1 1 1 1 1 1 1 1 1 1 1 1	Clemson Wash. & Lee Sewanee Centre College Alabama V.M.I. Tennessee CH: Fred J. Murphy F: Ab Kirwan 6 – Won 2, Lc Maryville Indiana Wash. & Lee Florida Wash. & Lee Florida Va. Tech Alabama V.M.I. Centre College Tennessee CH: Fred J. Murphy F: Frank Smith 7 – Won 3, Lc Maryville Indiana Ky. Wesleyan Florida Wash. & Lee Vanderbilt Alabama V.M.I. Centre College Tennessee	9 6 25 0 0 31 0 20 97 7 97 7 97 7 97 7 97 7 97 7 6 91 7 5 34 10 7 6 21 7 7 5 34 10 0 91 7 7 91 7 91 91 91 91 91 91 91 91 91 91 91 91 91	Lexington Lexington Danville Birmingham Charleston Lexington Biomington Lexington Biomington Lexington Jacksonville Lexington Darville	Oct 10 Oct 17 Oct 24 Oct 31 Nov 4 Nov 26 Oct 20 Oct 9 Oct 16 Oct 20 Oct 20 Oct 10 Nov 25 Sept 24 Oct 11 Oct 8 Oct 25 Oct 22 Oct 9 Nov 25 Sept 24 Oct 11 Oct 8 Oct 22 Oct 9 Nov 25 Sept 24 Oct 12 Nov 1
	9) 4 4 5 5 3 9 9 9 9 9 9 9 9 9 9 9 9 9	Clemson Wash. & Lee Sewanee Centre College Alabama V.M.I. Tennessee CH: Fred J. Murphy : Ab Kirwan 6 – Won 2, LC Maryville Indiana Wash. & Lee Florida Va. Tech Alabama V.M.I. Centre College Tennessee CH: Fred J. Murphy : Frank Smith 7 – Won 3, LC Maryville Indiana Ky. Wesleyan Florida Wash. & Lee Vanderbilt Alabama V.M.I. Centre College Tennessee CH: Fred J. Murphy	9 6 25 0 0 31 0 20 97 7 97 7 97 7 97 7 97 7 97 7 6 91 7 5 34 10 7 6 21 7 7 5 34 10 0 91 7 7 91 7 91 91 91 91 91 91 91 91 91 91 91 91 91	Lexington Lexington Danville Birmingham Charleston Lexington Biomington Lexington Biomington Lexington Jacksonville Lexington Darville	Oct 10 Oct 17 Oct 24 Oct 31 Nov 4 Nov 26 Oct 20 Oct 9 Oct 16 Oct 20 Oct 20 Oct 10 Nov 25 Sept 24 Oct 11 Oct 8 Oct 25 Oct 22 Oct 9 Nov 25 Sept 24 Oct 11 Oct 8 Oct 22 Oct 9 Nov 25 Sept 24 Oct 12 Nov 1
	9) 4 4 5 5 3 9 9 9 9 9 9 9 9 9 9 9 9 9	Clemson Wash. & Lee Sewanee Centre College Alabama V.M.I. Tennessee CH: Fred J. Murphy : Ab Kirwan 6 – Won 2, LC Maryville Indiana Wash. & Lee Florida Va. Tech Alabama V.M.I. Centre College Tennessee CH: Fred J. Murphy : Frank Smith 7 – Won 3, LC Maryville Indiana Ky. Wesleyan Florida Wash. & Lee Vanderbilt Alabama V.M.I. Centre College Tennessee CH: Fred J. Murphy	9 6 25 0 0 31 0 20 97 7 97 7 97 7 97 7 97 7 97 7 6 91 7 5 34 10 7 6 21 7 7 5 34 10 0 91 7 7 91 7 91 91 91 91 91 91 91 91 91 91 91 91 91	Lexington Lexington Danville Birmingham Charleston Lexington Biomington Lexington Biomington Lexington Jacksonville Lexington Darville	Oct 10 Oct 17 Oct 24 Oct 31 Nov 4 Nov 26 Oct 20 Oct 9 Oct 16 Oct 20 Oct 20 Oct 10 Nov 25 Sept 24 Oct 11 Oct 8 Oct 25 Oct 22 Oct 9 Nov 25 Sept 24 Oct 11 Oct 8 Oct 22 Oct 9 Nov 25 Sept 24 Oct 12 Nov 1
	9) 446) 732 2004 3255 3383) 9) 922 355 3383) 9) 923 355 33 355 33) 355 33) 355 33)	Clemson Wash. & Lee Sewanee Centre College Alabama V.M.I. Tennessee CH: Fred J. Murphy : Ab Kirwan 6 – Won 2, LC Maryville Indiana Wash. & Lee Florida Va. Tech Alabama V.M.I. Centre College Tennessee CH: Fred J. Murphy : Frank Smith 7 – Won 3, LC Maryville Indiana Ky. Wesleyan Florida Wash. & Lee Vanderbilt Alabama V.M.I. Centre College Tennessee CH: Fred J. Murphy	9 6 25 0 0 31 0 20 97 7 97 7 97 7 97 7 97 7 97 7 5 5 34 10 7 6 21 7 7 6 21 7 7 6 21 97 7 7 7 97 7 7 97 7 97 7 97 7 97 7	Lexington Lexington Danville Birmingham Charleston Lexington Biomington Lexington Biomington Lexington Jacksonville Lexington Darville	Oct 10 Oct 17 Oct 24 Oct 31 Nov 4 Nov 26 Oct 20 Oct 9 Oct 16 Oct 20 Oct 20 Oct 10 Nov 25 Sept 24 Oct 11 Oct 8 Oct 25 Oct 22 Oct 9 Nov 25 Sept 24 Oct 11 Oct 8 Oct 22 Oct 9 Nov 25 Sept 24 Oct 12 Nov 1
	92 5 383) 4 0 4 0 4 0 5 5 3 5 5 3 5 5 3 5 5 3 5 5 5 3 5 5 5 3 5 5 5 5 3 8 3 5 5 5 5	Clemson Wash. & Lee Sewanee Centre College Alabama V.M.I. Tennessee CH: Fred J. Murphy : Ab Kirwan 6 – Won 2, LC Maryville Indiana Wash. & Lee Florida Va. Tech Alabama V.M.I. Centre College Tennessee CH: Fred J. Murphy : Frank Smith 7 – Won 3, LC Maryville Indiana Ky. Wesleyan Florida Wash. & Lee Vanderbilt Alabama V.M.I. Centre College Tennessee CH: Fred J. Murphy	9 6 25 0 0 31 0 20 97 7 97 7 97 7 97 7 97 7 97 7 5 5 34 10 7 6 21 7 7 6 21 7 7 6 21 97 7 7 7 97 7 7 97 7 97 7 97 7 97 7	Lexington Lexington Danville Birmingham Charleston Lexington Biomington Lexington Biomington Lexington Jacksonville Lexington Darville	Oct 10 Oct 17 Oct 24 Oct 31 Nov 4 Nov 26 Oct 20 Oct 9 Oct 16 Oct 20 Oct 20 Oct 70 Nov 25 Sept 24 Oct 11 Oct 8 Oct 25 Oct 20 Nov 25 Sept 24 Oct 12 Oct 9 Nov 25 Sept 24 Oct 13 Oct 8 Oct 20 Nov 5 Nov 13 Nov 14 Nov 16 Nov 16 Nov 17 Nov 17 Nov 17 Nov 18 Nov 19 Nov
	9) 446) 732 2004 3255 3383) 9) 922 355 3383) 9) 923 355 33 355 33) 355 33) 355 33)	Clemson Wash. & Lee Sewanee Centre College Alabama V.M.I. Tennessee CH: Fred J. Murphy : Ab Kirwan 6 – Won 2, LC Maryville Indiana Wash. & Lee Florida Va. Tech Alabama V.M.I. Centre College Tennessee CH: Fred J. Murphy : Frank Smith 7 – Won 3, LC Maryville Indiana Ky. Wesleyan Florida Wash. & Lee Vanderbilt Alabama V.M.I. Centre College Tennessee CH: Fred J. Murphy	9 6 25 0 0 31 0 20 97 7 97 7 97 7 97 7 97 7 97 7 5 5 34 10 7 6 21 7 7 6 21 7 7 6 21 97 7 7 7 97 7 7 97 7 97 7 97 7 97 7	Lexington Lexington Danville Birmingham Charleston Lexington Biomington Lexington Biomington Lexington Jacksonville Lexington Darville	Oct 10 Oct 17 Oct 24 Oct 31 Nov 4 Nov 26 Oct 20 Oct 9 Oct 16 Oct 20 Oct 20 Oct 70 Nov 25 Sept 24 Oct 11 Oct 8 Oct 25 Oct 20 Nov 25 Sept 24 Oct 12 Oct 9 Nov 25 Sept 24 Oct 13 Oct 8 Oct 20 Nov 5 Nov 13 Nov 14 Nov 16 Nov 16 Nov 17 Nov 17 Nov 17 Nov 18 Nov 19 Nov
	1 3 2 3 2 3 3 3 1 1 1	Clemson Wash. & Lee Sewanee Centre College Alabama V.M.I. Tennessee CH: Fred J. Murphy : Ab Kirwan 6 – Won 2, LC Maryville Indiana Wash. & Lee Florida Va. Tech Alabama V.M.I. Centre College Tennessee CH: Fred J. Murphy : Frank Smith 7 – Won 3, LC Maryville Indiana Ky. Wesleyan Florida Wash. & Lee Vanderbilt Alabama V.M.I. Centre College Tennessee CH: Fred J. Murphy	9 6 25 0 0 31 0 20 97 7 97 7 97 7 97 7 97 7 97 7 5 5 34 10 7 6 21 7 7 6 21 7 7 6 21 97 7 7 7 97 7 7 97 7 97 7 97 7 97 7	Lexington Lexington Danville Birmingham Charleston Lexington Biomington Lexington Biomington Lexington Jacksonville Lexington Darville	Oct 10 Oct 17 Oct 24 Oct 31 Nov 4 Nov 26 Oct 20 Oct 9 Oct 16 Oct 20 Oct 20 Oct 70 Nov 25 Sept 24 Oct 11 Oct 8 Oct 25 Oct 20 Nov 25 Sept 24 Oct 12 Oct 9 Nov 25 Sept 24 Oct 13 Oct 8 Oct 20 Nov 5 Nov 13 Nov 14 Nov 16 Nov 16 Nov 17 Nov 17 Nov 17 Nov 18 Nov 19 Nov
	2 2 2	Clemson Wash. & Lee Sewanee Centre College Alabama V.M.I. Tennessee CH: Fred J. Murphy : Ab Kirwan 6 – Won 2, LC Maryville Indiana Wash. & Lee Florida Va. Tech Alabama V.M.I. Centre College Tennessee CH: Fred J. Murphy : Frank Smith 7 – Won 3, LC Maryville Indiana Ky. Wesleyan Florida Wash. & Lee Vanderbilt Alabama V.M.I. Centre College Tennessee CH: Fred J. Murphy	9 6 25 0 0 31 0 20 97 7 97 7 97 7 97 7 97 7 97 7 5 5 34 10 7 6 21 7 7 6 21 7 7 6 21 97 7 7 7 97 7 7 97 7 97 7 97 7 97 7	Lexington Lexington Danville Birmingham Charleston Lexington Biomington Lexington Biomington Lexington Jacksonville Lexington Darville	Oct 10 Oct 17 Oct 24 Oct 31 Nov 4 Nov 26 Oct 20 Oct 9 Oct 16 Oct 20 Oct 20 Oct 70 Nov 25 Sept 24 Oct 11 Oct 8 Oct 25 Oct 20 Nov 25 Sept 24 Oct 12 Oct 9 Nov 25 Sept 24 Oct 13 Oct 8 Oct 20 Nov 5 Nov 13 Nov 14 Nov 16 Nov 16 Nov 17 Nov 17 Nov 17 Nov 18 Nov 19 Nov
		Clemson Wash. & Lee Sewanee Centre College Alabama V.M.I. Tennessee CH: Fred J. Murphy : Ab Kirwan 6 – Won 2, LC Maryville Indiana Wash. & Lee Florida Va. Tech Alabama V.M.I. Centre College Tennessee CH: Fred J. Murphy : Frank Smith 7 – Won 3, LC Maryville Indiana Ky. Wesleyan Florida Wash. & Lee Vanderbilt Alabama V.M.I. Centre College Tennessee CH: Harry Gamage	9 6 25 0 0 31 0 20 97 7 97 7 97 7 97 7 97 7 97 7 5 5 34 10 7 6 21 7 7 6 21 7 7 6 21 97 7 7 7 97 7 7 97 7 97 7 97 7 97 7	Lexington Lexington Danville Birmingham Charleston Lexington Biomington Lexington Biomington Lexington Jacksonville Lexington Darville	Oct 10 Oct 17 Oct 24 Oct 31 Nov 4 Nov 26 Oct 20 Oct 9 Oct 16 Oct 20 Oct 20 Oct 70 Nov 25 Sept 24 Oct 11 Oct 8 Oct 25 Oct 20 Nov 25 Sept 24 Oct 12 Oct 9 Nov 25 Sept 24 Oct 13 Oct 8 Oct 20 Nov 5 Nov 13 Nov 14 Nov 16 Nov 16 Nov 17 Nov 17 Nov 17 Nov 18 Nov 19 Nov

	– Won 4, Lo			<u> </u>
	Carson-Newman	0	Lexington	Oct 6
	Wash. & Lee	0	Lexington	Oct 13
	Northwestern	7	Evanston	Oct 20
	Centre College	0 14	Lexington	Oct 27
	Vanderbilt Alabama	14	Nashville Montgomery	Nov 3 Nov 10
	V.M.I.	6	Lexington	Nov 17
	Tennessee	0	Knoxville	Nov 29
00		41		
	I: Harry Gamage			
APT: (Claire Dees			
929	– Won 6, Lo	st 1,	Tied 1	
	Maryville*	0	Lexington	Oct 5
	Wash. & Lee	6	Lexington	Oct 12
58	Carson-Newman	0	Lexington	Oct 19
	Centre College	0	Danville	Oct 26
	Clemson	6	Lexington	Nov 2
	Alabama	24	Montgomery	Nov 9
	V.M.I.	12 6	Lex. Va.	Nov 16
6 37	Tennessee	54	Lexington	Nov 28
	I: Harry Gamage	54		
APT: I	Ed Covington			
020	- Won F I -	+ 2		
	- Won 5, Los Sewanee*	<u>σ</u>	Levington	0.04 4
	Sewanee* Maryville	0	Lexington Lexington	Oct 4 Oct 11
	Wash. & Lee	0 14	Lexington	Oct 11 Oct 18
	Virginia	0	Lexington	Oct 25
	Alabama	19	Lexington	Nov 1
	Duke	14	Durham	Nov 8
26	V.M.I.	0	Lexington	Nov 15
	Tennessee	8	Knoxville	Nov 27
07		55		
	I: Harry Gamage L.G. Forquer			
	Lion orquer			
931	- Won 5, Lo	st 2,	Tied 2	
	Maryville	0	Lexington	Oct 3
	Wash. & Lee	0	Lexington	Oct 10
	Maryland	6	College Park	Oct 17
	Virginia Tech	6	Lexington	Oct 24
	Alabama	9	Tuscaloosa	Oct 31
	Duke	7	Lexington	Nov 7
	V.M.I. Tennessee	12 6	Lex. Va.	Nov 14 Nov 26
	Florida	2	Lexington Jacks'ville	Dec 5
.30		52		
	I: Harry Gamage			
API:	Ralph Wright			
932	– Won 4, Lo	st 5		
	V.M.I.	0	Lexington	Sept 24
.8	Sewanee	0	Lexington	Oct 1
12	Georgia Tech	6	Atlanta	Oct 8
	Wash. & Lee	7	Lexington	Oct 15
0	Virginia Tech	7	Blacksburg	Oct 22
-	Alabama	12	Lexington	Oct 29
0	Duke	13	Durham	Nov 5
0 3	Duke Tulane	13 6	Durham Lexington	Nov 5 Nov 12
0 3 ⁻ 0 ⁻	Duke	13	Durham	Nov 5
0 3 0 16 OACH	Duke Tulane Tennessee I: Harry Gamage	13 6 26	Durham Lexington	Nov 5 Nov 12
0 3 0 16	Duke Tulane Tennessee	13 6 26	Durham Lexington	Nov 5 Nov 12
0 3 .16 :OACH :APT: 1	Duke Tulane Tennessee I: Harry Gamage Bud Davidson	13 6 26 77	Durham Lexington	Nov 5 Nov 12
0 3 16 OACH APT: 1	Duke Tulane Tennessee t: Harry Gamage Bud Davidson - Won 5, Los	13 6 26 77	Durham Lexington Knoxville	Nov 5 Nov 12 Nov 24
0 3 16 OACH APT: 1 .933	Duke Tulane Tennessee H: Harry Gamage Bud Davidson - Won 5, Lo Maryville	13 6 26 77 77	Durham Lexington Knoxville Lexington	Nov 5 Nov 12 Nov 24 Sept 23
0 3 16 OACH APT: 1 .933	Duke Tulane Tennessee t: Harry Gamage Bud Davidson - Won 5, Los	13 6 26 77	Durham Lexington Knoxville Lexington Lexington	Nov 5 Nov 12 Nov 24 Sept 23 Sept 30
0 3 0 16 0ACH APT: 1 933 46 7	Duke Tulane Tennessee I: Harry Gamage Bud Davidson — Won 5, Lo: Maryville Sewanee	13 6 26 77 77 st 5 2 0	Durham Lexington Knoxville Lexington	Nov 5 Nov 12 Nov 24 Sept 23
0 3 0 16 COACH CAPT: 1 933 46 7 3	Duke Tulane Tennessee Harry Gamage Bud Davidson — Won 5, Lo Maryville Sewanee Georgia Tech	13 6 26 77 77 st 5 2 0 6	Durham Lexington Knoxville Lexington Lexington Lexington	Nov 5 Nov 12 Nov 24 Sept 23 Sept 30 Oct 7
0 3 0 16 COACH CAPT: 1 46 7 3 0	Duke Tulane Tennessee It: Harry Gamage Bud Davidson — Won 5, Lo: Maryville Sewanee Georgia Tech Cincinnati	13 6 26 77 77 5t 5 2 0 6 0	Durham Lexington Knoxville Lexington Lexington Lexington Cincinnati	Nov 5 Nov 12 Nov 24 Sept 23 Sept 30 Oct 7 Oct 14
0 3 0 16 0 0 4 7 3 0 7	Duke Tulane Tennessee I: Harry Gamage Bud Davidson — Won 5, Lo: Maryville Sewanee Georgia Tech Cincinnati Wash. & Lee	13 6 26 77 5t 5 2 0 6 0 7	Durham Lexington Knoxville Lexington Lexington Lexington Cincinnati Roanoke	Nov 5 Nov 12 Nov 24 Sept 23 Sept 30 Oct 7 Oct 14 Oct 21
0 3 0 16 OACH APT: 1 933 46 7 3 0 7 0 7 0	Duke Tulane Tennessee Harry Gamage Bud Davidson — Won 5, Loo Maryville Sewanee Georgia Tech Cincinnati Wash. & Lee Duke	13 6 26 77 77 st 5 2 0 6 0 7 14	Durham Lexington Knoxville Lexington Lexington Lexington Cincinnati Roanoke Lexington	Nov 5 Nov 12 Nov 24 Sept 23 Sept 30 Oct 7 Oct 14 Oct 21 Oct 28 Nov 4 Nov 11
0 3 0 16 00ACH APT: 1 9333 46 7 3 0 7 7 0 21 0	Duke Tulane Tennessee H: Harry Gamage Bud Davidson — Won 5, Lo: Maryville Sewanee Georgia Tech Cincinnati Wash. & Lee Duke Alabama V.M.I. Tulane	13 6 26 77 77 5 5 5 7 0 6 0 7 14 20 6 34	Durham Lexington Knoxville Lexington Lexington Lexington Cincinnati Roanoke Lexington Birmingham Lexington New Orleans	Nov 5 Nov 12 Nov 24 Sept 23 Sept 30 Oct 7 Oct 14 Oct 21 Oct 28 Nov 4 Nov 11 Nov 18
0 3 0 16 0 0 0 46 7 7 3 0 7 0 7 0 21 0 0 0	Duke Tulane Tennessee H: Harry Gamage Bud Davidson — Won 5, Lo Maryville Sewanea Georgia Tech Cincinnati Wash. & Lee Duke Alabama V.M.I.	13 6 26 77 77 5 5 2 0 6 0 7 14 20 6 34 27 2	Durham Lexington Knoxville Lexington Lexington Lexington Cincinnati Roanoke Lexington Birmingham Lexington	Nov 5 Nov 12 Nov 24 Sept 23 Sept 30 Oct 7 Oct 14 Oct 21 Oct 28 Nov 4 Nov 11
0 3 0 116 COACH APT: 1 1933 46 7 3 0 7 0 21 0 0 0 991	Duke Tulane Tennessee H: Harry Gamage Bud Davidson – Won 5, Lo: Maryville Sewanee Georgia Tech Cincinnati Wash. & Lee Duke Alabama V.M.I. Tulane Tennessee	13 6 26 77 77 5 5 5 7 0 6 0 7 14 20 6 34	Durham Lexington Knoxville Lexington Lexington Lexington Cincinnati Roanoke Lexington Birmingham Lexington New Orleans	Nov 5 Nov 12 Nov 24 Sept 23 Sept 30 Oct 7 Oct 14 Oct 21 Oct 28 Nov 4 Nov 11 Nov 18
0 3 0 16 OACH APT: 1 933 46 7 3 0 7 0 21 0 0 21 0 0 91 OACH	Duke Tulane Tennessee H: Harry Gamage Bud Davidson — Won 5, Lo: Maryville Sewanee Georgia Tech Cincinnati Wash. & Lee Duke Alabama V.M.I. Tulane	13 6 26 77 77 5 5 2 0 6 0 7 14 20 6 34 27 2	Durham Lexington Knoxville Lexington Lexington Lexington Cincinnati Roanoke Lexington Birmingham Lexington New Orleans	Nov 5 Nov 12 Nov 24 Sept 23 Sept 30 Oct 7 Oct 14 Oct 21 Oct 28 Nov 4 Nov 11 Nov 18
0 3 0 16 OACH APT: 1 933 46 7 3 0 7 0 21 0 0 0 0 0 0 0 0 0 0 0 0 0	Duke Tulane Tennessee I: Harry Gamage Bud Davidson — Won 5, Lo Maryville Sewanee Georgia Tech Cincinnati Wash. & Lee Duke Alabama V.M.I. Tulane Tennessee I: Harry Gamage	13 6 26 77 77 5 5 2 0 6 0 7 14 20 6 34 27 2	Durham Lexington Knoxville Lexington Lexington Lexington Cincinnati Roanoke Lexington Birmingham Lexington New Orleans	Nov 5 Nov 12 Nov 24 Sept 23 Sept 30 Oct 7 Oct 14 Oct 21 Oct 28 Nov 4 Nov 11 Nov 18
0 3 0 16 OACH APT: 1 933 46 7 7 0 0 0 0 0 0 0 0 0 0 0 0 0	Duke Tulane Tennessee 4: Harry Gamage Bud Davidson – Won 5, Lo: Maryville Sewanee Georgia Tech Cincinnati Wash. & Lee Duke Alabama V.M.I. Tulane Tennessee 4: Harry Gamage Howard Kreuter - - Won 5, Lo:	13 6 26 77 77 5 5 2 0 6 0 7 14 20 6 34 27 116	Durham Lexington Knoxville Lexington Lexington Lexington Cincinnati Roanoke Lexington Birmingham Lexington New Orleans	Nov 5 Nov 12 Nov 24 Sept 23 Sept 30 Oct 7 Oct 14 Oct 21 Oct 28 Nov 4 Nov 11 Nov 18
0 3 0 16 OACH APT: 1 933 7 7 0 7 0 21 0 0 91 OACH APT: 1 933 934 21 0 0 91 0 0 934 1 0 0 1 0 0 1 0 0 0 1 0 0 0 1 0 0 0 0 0 0 0 0 0 0 0 0 0	Duke Tulane Tennessee I: Harry Gamage Bud Davidson — Won 5, Lo Maryville Sewanee Georgia Tech Cincinnati Wash. & Lee Duke Alabama V.M.I. Tulane Tennessee Howard Kreuter - Won 5, Lo Maryville	13 6 26 77 77 5t 5 2 0 6 0 7 14 20 6 34 27 116 5t 5 0	Durham Lexington Knoxville Lexington Lexington Lexington Cincinnati Roanoke Lexington Birmingham Lexington New Orleans Lexington	Nov 5 Nov 12 Nov 24 Sept 23 Sept 30 Oct 7 Oct 14 Oct 21 Oct 28 Nov 4 Nov 11 Nov 18 Nov 30
0 3 0 16 OOACH 4933 46 7 7 0 0 21 0 0 91 OOACH 47 7 3 0 0 91 OOACH 46 7 7 0 0 91 0 0 0 0 0 0 0 0 0 0 0 0 0	Duke Tulane Tennessee 4: Harry Gamage Bud Davidson — Won 5, Lo: Maryville Sewanee Georgia Tech Cincinnati Wash. & Lee Duke Alabama Y.M.I. Tulane Tennessee Harry Gamage Howard Kreuter — Won 5, Lo: Maryville Wash. & Lee	13 6 26 77 5t 5 2 0 6 0 7 14 20 6 34 27 116 5t 5 0 7	Durham Lexington Knoxville Lexington Lexington Lexington Cincinnati Roanoke Lexington Birmingham Lexington New Orleans Lexington	Nov 5 Nov 5 Nov 12 Nov 24 Nov 24 Sept 23 Sept 30 Oct 7 Oct 14 Oct 21 Oct 28 Nov 4 Nov 11 Nov 18 Nov 30 Sept 22 Sept 22 Sept 29
0 3 0 16 OOACH 47 7 3 46 7 7 0 0 21 0 0 91 40 7 7 0 91 91 40 7 7 0 91 91 40 7 7 0 91 91 91 91 91 91 91 91 91 91	Duke Tulane Tennessee I: Harry Gamage Bud Davidson — Won 5, Lo: Maryville Sewanee Georgia Tech Cincinnati Wash. & Lee Duke Alabama V.M.I. Tulane Tennessee Howard Kreuter — Won 5, Lo: Maryville Wash. & Lee Cincinnati	13 6 26 77 55 5 0 6 0 7 14 20 6 34 27 116 55 5 0 7 0 7 0 0 0 7 14 20 6 0 7 14 20 6 0 7 14 20 6 0 7 14 20 6 0 7 14 20 6 0 7 14 20 6 0 7 14 20 6 7 10 10 10 10 10 10 10 10 10 10	Durham Lexington Knoxville Lexington Lexington Lexington Cincinnati Roanoke Lexington Sirmingham Lexington New Orleans Lexington Lexington Lexington Lexington Cincinnati	Nov 5 Nov 12 Nov 24 Sept 23 Sept 23 Sept 30 Oct 7 Oct 14 Oct 21 Nov 4 Nov 11 Nov 18 Nov 30
0 3 0 16 OACH 933 46 7 7 3 0 7 7 0 0 0 0 0 0 0 0 0 0 0 0 0	Duke Tulane Tennessee H: Harry Gamage Bud Davidson — Won 5, Lo Maryville Sewanee Georgia Tech Cincinnati Wash. & Lee Duke Alabama V.M.I. Tulane Tennessee Howard Kreuter - Won 5, Lo Maryville Wash. & Lee Cincinnati Clemson	13 6 26 77 55 5 2 0 6 0 7 14 20 6 34 27 116 55 5 0 7 0 0 0 0 0 0 0 0 0 0 0 0 0	Durham Lexington Knoxville Lexington Lexington Cincinnati Roanoke Lexington Birmingham Lexington New Orleans Lexington Lexington Lexington Cincinnati Lexington	Nov 5 Nov 12 Nov 24 Sept 23 Sept 30 Oct 7 Oct 14 Oct 21 Oct 7 Oct 14 Oct 21 Nov 4 Nov 11 Nov 18 Nov 30 Sept 22 Sept 22 Sept 22 Oct 6 Oct 7
0 3 0 16 00ACH APT: 933 46 7 7 3 0 7 0 91 0 0 91 0 0 91 0 0 91 0 0 91 0 0 2 7 0 0 91 0 0 0 91 0 0 0 0 1 0 0 0 0 0 0 0 0 0 0 0 0 0	Duke Tulane Tennessee 4: Harry Gamage Bud Davidson — Won 5, Lo: Maryville Sewanee Georgia Tech Cincinnati Wash. & Lee Duke Alabama V.M.I. Tulane Tennessee 4: Harry Gamage Howard Kreuter - Won 5, Lo: Maryville Wash. & Lee Cincinnati Clemson N. Carolina	13 6 26 77 77 5t 5 2 0 6 0 7 14 20 6 34 27 116 5t 5 0 7 0 0 6 34 27 116 5t 5 0 6 0 7 14 20 6 0 6 0 7 14 20 6 0 6 0 7 14 20 6 0 6 0 7 14 20 6 0 6 0 7 14 20 6 0 6 0 7 14 20 6 0 6 0 7 14 20 6 0 6 0 7 14 20 6 0 6 0 7 14 20 6 0 6 0 7 14 20 6 0 6 0 7 7 14 20 6 0 7 7 14 20 6 0 6 0 7 7 14 20 6 0 7 7 7 7 7 14 20 6 0 7 7 7 7 14 20 6 0 7 7 7 7 7 7 7 7 7 7 7 7 7	Durham Lexington Knoxville Lexington Lexington Lexington Cincinnati Roanoke Lexington Birmingham Lexington New Orleans Lexington Lexington Lexington Lexington Lexington Lexington Cincinnati Lexington Cincinnati Lexington Cinapel Hill	Nov 5 Nov 12 Nov 24 Sept 23 Sept 30 Oct 7 Oct 14 Oct 21 Oct 21 Oct 24 Nov 18 Nov 30 Sept 22 Sept 29 Oct 6 Oct 31 Oct 21 Oct 24 Oct 21 Oct 24 Oct 20 Oct 20 Oct 20 Sept 23 Sept 23 Sept 23 Sept 23 Sept 23 Oct 7 Oct 24 Sept 23 Sept 23 Sept 23 Sept 23 Oct 7 Oct 24 Sept 23 Sept 33 Oct 7 Oct 24 Sept 33 Sept 34 Sept
0 3 0 116 COACH APT: 1 1933 46 7 7 0 21 0 0 91 COACH APT: 1 91 COACH 226 0 27 7 0 9 9 9	Duke Tulane Tennessee H: Harry Gamage Bud Davidson — Won 5, Lo Maryville Sewanee Georgia Tech Cincinnati Wash. & Lee Duke Alabama V.M.I. Tulane Tennessee Howard Kreuter - Won 5, Lo Maryville Wash. & Lee Cincinnati Clemson	13 6 26 77 55 5 2 0 6 0 7 14 20 6 34 27 116 55 5 0 7 0 0 0 0 0 0 0 0 0 0 0 0 0	Durham Lexington Knoxville Lexington Lexington Cincinnati Roanoke Lexington Birmingham Lexington New Orleans Lexington Lexington Lexington Cincinnati Lexington	Nov 5 Nov 12 Nov 24 Sept 23 Sept 30 Oct 7 Oct 14 Oct 21 Oct 7 Oct 14 Oct 21 Nov 4 Nov 11 Nov 18 Nov 30 Sept 22 Sept 22 Sept 22 Oct 6 Oct 7

Tulane	20	Lexington	Nov 17
Tennessee	19	Knoxville	Nov 29
	86		
H: C.A. Wynne			
Joe Rupert			
5 – Won 5, Lo	ost 4		
Maryville	0	Lexington	Sept 21
Xavier (Ohio)*	7	Cincinnati	Sept 27
Ohio State	19	Columbus	Oct 5
Georgia Tech	6	Lexington	Oct 12
Auburn	23	Montgomery	Oct 19
Alabama	13	Birmingham	Nov 2
Florida	6	Lexington	Nov 9
Tulane	20	New Orleans	Nov 16
Tennessee	0	Lexington	Nov 28
	88		
I: C.A. Wynne			
Jim Long			
Won C. La			
Maryville	3	Lexington	Sept 19
Xavier (Ohio)*	0	Cincinnati	Sept 25
V.M.I.	Ő	Lexington	Oct 3
Georgia Tech	34	Atlanta	Oct 10
Wash. & Lee	7	Lex. Va.	Oct 17
Florida	0	Lexington	Oct 24
Alabama	14	Lexington	Oct 31
Manhattan	13	N.Y. City	Nov 7
Clemson	6	Lexington	Nov 14
Tennessee	7	Knoxville	Nov 26
	84		
I: C.A. Wynne			
Stan Nevers			
′ – Won 4, Lo	ost 6		
Vanderbilt	12	Nashville	Sept 25
x	~	a	

193	7 – Won 4, Lo	ost 6		
0	Vanderbilt	12	Nashville	Sept 25
6	Xavier (Ohio)	0	Cincinnati	Oct 2
0	Georgia Tech	32	Lexington	Oct 9
41	Wash. & Lee	6	Lexington	Oct 16
19	Manhattan	0	Lexington	Oct 23
0	Alabama	41	Tuscaloosa	Oct 30
27	South Carolina	7	Lexington	Nov 6
0	Boston College	13	Boston	Nov 13
0	Tennessee	13	Lexington	Nov 25
0	Florida	6	Gainesville	Dec 4
93		130		
COA	CH: C.A. Wynne			
	- · · · ·			

CAPT: Joe Hagan

46	Maryville	7	Lexington	Sept 24
66	Oglethorpe	0	Lexington	Oct 1
7	Vanderbilt	14	Lexington	Oct 8
0	Wash. & Lee	8	Lexington	Oct 15
7	Xavier (Ohio)	26	Cincinnati	Oct 22
6	Alabama	26	Lexington	Oct 29
18	Georgia Tech	19	Atlanta	Nov 5
0	Clemson	14	Lexington	Nov 12
0	Tennessee	46	Knoxville	Nov 24
150		160		
004	CH: A.D. Kirwan			

CAPT: John S. Hinkebein

193	9 – Won 6, l	.ost 2,	Tied 1	
21	V.M.I.	0	Lexington	Sept 30
21	Vanderbilt	13	Nashville	Oct 7
59	Ogelthorpe	0	Lexington	Oct 14
13	Georgia	6	Louisville	Oct 21
21	Xavier (Ohio)	0	Cincinnati	Oct 28
7	Alabama	7	Birmingham	Nov 4
6	Georgia Tech	13	Atlanta	Nov 11
13	West Virginia	6	Lexington	Nov 18
0	Tennessee	19	Lexington	Nov 30
161		64		
COAG	CH: A.D. Kirwan			

COACH: A.D. Kirwan CAPT: Joe Shepherd

1940 – Won 5, Lost 3, Tied 2

59	Baldwin-Wallace	7	Lexington	Sept 21
13	Xavier (Ohio)	0	Cincinnati	Sept 27
47	Wash. & Lee	12	Lexington	Oct 5
7	Vanderbilt	7	Nashville	Oct 12
24	Geo. Washington	0	Lexington	Oct 19
7	Georgia	7	Athens	Oct 26
0	Alabama	25	Lexington	Nov 2
26	Georgia Tech	7	Louisville	Nov 9
7	West Virginia	9	Morgantown	Nov 16
0	Tennessee	33	Knoxville	Nov 23
190)	107		
CO	ACH: A.D. Kirwan			
CAF	PT: John Eibner			

Southwestern


0

Lexington

Memphis

Nov 3

Nov 10



1950 SEC Champions, Sugar Bowl Champions, National Champions (Sagarin Ratings)

34

0

1941 – Won 5. Lost 4

104	1 WON 5, E	031 4		
37	Virginia Tech	14	Louisville	Sept 27
7	Wash. & Lee	0	Lex. Va.	Oct 4
15	Vanderbilt	39	Lexington	Oct 11
21	Xavier (Ohio)	6	Cincinnati	Oct 18
18	West Virginia	6	Lexington	Oct 25
0	Alabama	30	Tuscaloosa	Nov 1
13	Georgia Tech	20	Atlanta	Nov 8
33	Southwestern	19	Lexington	Nov 15
7	Tennessee	20	Lexington	Nov 22
151		203		
COA	CH: A.D. Kirwan			
CAPT	: None			

1942 - Won 3, Lost 6, Tied 1

6	Georgia	7	Louisville	Sept 19
35	Xavier (Ohio)	19	Cincinnati	Sept 25
53	Wash. & Lee	0	Lexington	Oct 3
6	Vanderbilt	7	Lexington	Oct 10
21	Virginia Tech	21	Roanoke	Oct 17
0	Alabama	14	Lexington	Oct 24
27	Geo. Washingto	n 6	Wash. D.C.	Oct 30
7	Georgia Tech	47	Atlanta	Nov 7
0	West Virginia	7	Lexington	Nov 14
0	Tennessee	26	Knoxville	Nov 21
155		154		
COAC	CH: A.D. Kirwan			
CAPT	: Charles Walker			

1943 - NO TEAM (War Year)

<u>1944 – Won 3, Lost 6</u>

27	Mississippi*	7	Lexington	Sept 23
13	Tennessee	26	Knoxville	Sept 30
0	Michigan State	2	Lexington	Oct 7
12	Georgia	13	Athens	Oct 13
26	V.M.I.	2	Lexington	Oct 20
0	Alabama	41	Montgomery	Oct 27
0	Miss. State	26	Memphis	Nov 4
40	West Virginia	9	Lexington	Nov 12
7	Tennessee	21	Lexington	Nov 25
125		147		
COAC	CH: A.D. Kirwan			
CAPT	: Jim Little			

1945 - Won 2, Lost 8

7	Mississippi	21	Memphis	Sept 21
13	Cincinnati	7	Lexington	Sept 29
6	Michigan State	7	E. Lansing	Oct 6
6	Georgia	48	Lexington	Oct 13
6	Vanderbilt	19	Nashville	Oct 20
7	Cincinnati	16	Cincinnati	Oct 27
19	Alabama	60	Louisville	Nov 3

19	West Virginia	6	Morgantown	Nov 10			
13	Marquette	19	Lexington	Nov 17			
0	Tennessee	14	Lexington	Nov 24			
96		217					
COAC	:H: Bernie Shively						
CAPT: Roger Yost							
	-						
194	6 – Won 7, Lo	nct 3					
			Lauda ata a	Court 24			
20	Mississippi*	7	Lexington	Sept 21			
26	Cincinnati	7	Cincinnati	Sept 28			
70	Xavier (Ohio)*	0	Lexington	Oct 5			
13	Georgia	28	Athens	Oct 11			
10	Vanderbilt	7	Lexington	Oct 19			
7	Alabama	21	Montgomery	Oct 26			
39	Michigan State	14	Lexington	Nov 2			
35	Marquette	0	Milwaukee	Nov 9			
13	West Virginia	0	Lexington	Nov 16			
0	Tennessee	7	Knoxville	Nov 23			
233		91					
COACH: Paul Bryant							

CAPT: Phil Cutchin

1947 - Won 8, Lost 3

134	, ,,,,,,,,,,,,,,,,,,,,,,,,,,,,,,,,,,,,,	51.5					
7	Mississippi	14	Oxford	Sept 20			
20	Cincinnati*	0	Lexington	Sept 27			
20	Xavier (Ohio)*	7	Cincinnati	Oct 4			
26	Georgia*	0	Lexington	Oct 11			
14	Vanderbilt	0	Nashville	Oct 18			
7	Michigan State	6	E. Lansing	Oct 25			
0	Alabama	13	Lexington	Nov 1			
15	West Virginia	6	Morgantown	Nov 8			
36	Evansville	0	Lexington	Nov 15			
6	Tennessee	13	Lexington	Nov 22			
	GREAT	LAKES	5 BOWL				
24	Villanova	14	Cleveland	Dec 6			
175		73					
COA	CH: Paul Bryant						
CAPT	: Bill Moseley						
194	1948 – Won 5, Lost 3, Tied 2						
48	Xavier (Ohio)*	7	Lexington	Sept 25			
7	Mississippi*	20	Lexington	Oct 2			
12	Georgia	35	Athens	Oct 9			
7	Vanderbilt	26	Lexington	Oct 16			
25	Marquette	0	Milwaukee	Oct 23			
28	Cincinnati	7	Cincinnati	Oct 30			
13	Villanova	13	Lexington	Nov 6			

15

0

128

Lexington

Knoxville

Miami

Florida Tennessee 25 Miami (Fla)* 199

COACH: Paul Bryant

CAPT: George Blanda

	9 – Won 9, Lo	st 3		
71	Miss. Southern*	7	Lexington	Sept 17
19	LSU*	0	Baton Rouge	Sept 24
47	Mississippi	0	Oxford	Oct 1
25	Georgia*	0	Lexington	Oct 8
44	The Citadel*	0	Lexington	Oct 15
7	SMU	20	Dallas	Oct 22
14	Cincinnati	7	Lexington	Oct 29
21	Xavier (Ohio)	7	Cincinnati	Nov 5
35	Florida*	0	Tampa	Nov 12
0	Tennessee	6	Lexington	Nov 19
21	Miami (Fla)*	6	Miami	Nov 25
42.0		NGE B	OWL Miami	1 2
13 Si 317	anta Clara	21 74	iviiami	Jan 2
	U. Doul Druget	74		
	CH: Paul Bryant	k Hab		
CAPI	: Harry Ullriski, Dic	к пон	vay	
405	• ···· · · · ·			
	0 – Won 11, L			6 1 4 6
25	North Texas St.*	0	Lexington	Sept 16
14	LSU*	0	Lexington	Sept 23
27	Mississippi*	0	Lexington	Sept 30
40	Dayton*	0	Lexington	Oct 7
41	Cincinnati*	7	Lexington	Oct 14
34	Villanova	7	Philadelphia	Oct 21
28 40	Georgia Tech Florida	14 6	Atlanta	Oct 28
40 48	Miss. State	21	Lexington Starkville	Nov 4
48 83	North Dakota	0		Nov 11 Nov 18
83 0		7	Lexington Knoxville	Nov 18 Nov 25
0	Tennessee			NOV 25
13	Oklahoma	7	New Orleans	Jan 1
393		69		
COAC	CH: Paul Bryant			
	S: Bob Gain, Wilbu	ır Jam	erson	
195	1 – Won 8, Lo	st 4		
72	Tennessee Tech	13	Lexington	Sept 15
6	Texas	7	Austin	Sept 22
17	Mississippi	21	Oxford	Sept 29
7	Georgia Tech	13	Lexington	Oct 6
27	Miss. State*	0	Lexington	Oct 13
35	Villanova*	13	Lexington	Oct 20

21/		121			1	
20	Texas Christian	7	Dallas	Jan 1		
COTTON BOWL						
0	Tennessee	28	Lexington	Nov 24		
47	Geo. Washington	13	Lexington	Nov 17		
37	Tulane	0	New Orleans	Nov 10		
32	Miami (Fla)	0	Lexington	Nov 3		
14	Florida	6	Gainesville	Oct 27		
35	Villanova*	13	Lexington	Oct 20		
27	Miss. State*	0	Lexington	Oct 13		
7	Georgia Tech	13	Lexington	Oct 6		
17	Mississippi	21	Oxford	Sept 29		
6	Texas	7	Austin	Sept 22		

¥.

314 COACH: Paul Bryant

CAPTS: Vito Parilli, Doug Moseley

1952 - Won 5, Lost 4, Tied 2 Villanova* Sept 20 25 Lexington 13 Mississippi 13 Lexington . Sept 27 10 Texas A&M* 7 College Sta. Oct 4 LSU 34 Lexington Oct 11 14 Miss. State 27 Starkville Oct 18 14 Cincinnati 6 Cincinnati Oct 25 0 Miami (Fla)* Miami Oct 31 27 Tulane Lexington Nov 8 6 27 Clemson 14 Lexington Nov 15 14 Tennessee 14 Knoxville Nov 22

27

173

Gainesville

Dec 6

Florida 161 COACH: Paul Bryant CAPT: John Griggs

6

7

29

0

1953 - Won 7, Lost 2, Tied 1

100	5 440117, 20	JJC 2,	IICu I	
6	Texas A&M*	7	Lexington	Sept 19
6	Mississippi	22	Oxford	Sept 26
26	Florida*	13	Lexington	Oct 3
6	LSU*	6	Baton Rouge	Oct 10
32	Miss. State*	13	Lexington	Oct 17
19	Villanova*	0	Lexington	Oct 24
19	Rice*	13	Houston	Oct 31
40	Vanderbilt	14	Nashville	Nov 7
20	Memphis State	7	Lexington	Nov 14
27	Tennessee	21	Lexington	Nov 21
201		116		

COACH: Paul Bryant CAPTS: Ray Correll, Tommy Adkins

1954 - Won 7. Lost 3

133	, www.ii/, L	Jac J			
0	Maryland	20	Lexington	Sept 18	
9	Mississippi	28	Memphis	Sept 25	
7	LSU*	6	Lexington	Oct 2	
21	Auburn*	14	Lexington	Oct 9	
7	Florida	21	Gainesville	Oct 16	
13	Georgia Tech	6	Atlanta	Oct 23	
28	Villanova	3	Lexington	Oct 30	
19	Vanderbilt	7	Lexington	Nov 6	
33	Memphis State	7	Lexington	Nov 13	
14	Tennessee	13	Knoxville	Nov 20	
151 125					
COACH: Blanton Collier					
CAPTS: Harry Kirk, Joe Koch					

1955 - Won 6. Lost 3. Tied 1

		,		
7	LSU*	19	Baton Rouge	Sept 17
21	Mississippi*	14	Lexington	Sept 24
28	Villanova*	0	Lexington	Oct 1
14	Auburn	14	Birmingham	Oct 8
14	Miss. State*	20	Lexington	Oct 15
10	Florida*	7	Lexington	Oct 22
20	Rice	16	Lexington	Oct 29
0	Vanderbilt	34	Nashville	Nov 5
41	Memphis State	7	Lexington	Nov 12
23	Tennessee	0	Lexington	Nov 19
185		117		

COACH: Blanton Collier

CAPTS: Bob Hardy, Howard Schnellenberger

		-		-
1956	– Won	6.	Lost	4

6	Georgia Tech	14	Lexington	Sept 22
7	Mississippi	37	Memphis	Sept 29
17	Florida	8	Gainesville	Oct 6
0	Auburn*	13	Lexington	Oct 13
14	LSU*	0	Lexington	Oct 20
14	Georgia	7	Athens	Oct 27
14	Maryland	0	College Park	Nov 3
7	Vanderbilt	6	Lexington	Nov 10
33	Xavier (Ohio)	0	Lexington	Nov 17
7	Tennessee	20	Knoxville	Nov 24
110		105		

COACH: Blanton Collier

CAPTS: Dave Kuhn, Roger Pack

1957 – Won 3, Lost 7

0	Georgia Tech	13	Atlanta	Sept 21
0	Mississippi*	15	Lexington	Sept 28
7	Florida*	14	Lexington	Oct 5
0	Auburn	6	Auburn	Oct 12
0	LSU*	21	Baton Rouge	Oct 19
14	Georgia*	33	Lexington	Oct 26
53	Memphis State	7	Lexington	Nov 2
7	Vanderbilt	12	Nashville	Nov 9
27	Xavier (Ohio)	0	Lexington	Nov 16
20	Tennessee	6	Lexington	Nov 23
128		127		

211

COACH: Blanton Collier CAPTS: Bob Collier, Kenny Robertson

KENTUCKY

2016 FOOTBALL MEDIA GUIDE

Nov 13

Nov 20

Nov 26



Tennessee

Mississippi 27 Memphis Sept 27 Auburn* 8 Lexington Oct 13 Georgia 28 Athens Oct 25 Miss. State 12 Lexington Nov 32 Santan Rouge 28 Athens Oct 25 Miss. State 12 Lexington Nov 32 Zanderbilt 0 Lexington Nov 25 Tennessee 2 Knoxville Nov 25 Hiss. State 13 Keington Nov 12 Tennessee 2 Knoxville Nov 25 Georgia Tech* 14 Lexington Sept 16 Mississippi* 16 Lexington Oct 12 Georgia* 14 Lexington Oct 12 Georgia* 14 Lexington Nov 12 Miami (Fla)* 3 Miami Oct 23 Vanderbilt 11 Nashville Nov 12 Tennessee 0 Lexington Nov 12 Tennessee 0 Lexington Nov 12 Georgia Tech 23 Atlanta<	1	8 – Won 5, Lo Hawaii*	0	Louisville	Sept 13
Auburn* 8 Lexington Oct 11 LSU* 32 Baton Rouge Oct 12 Georgia 28 Athens Oct 25 Miss. State 12 Lexington Nov 2 Vanderbilt 0 Lexington Nov 15 Tennessee 2 Knoxville Nov 22 115 t: Blanton Collier : Sob Lindon, Doug Shively - Won 4, Lost 6 Georgia Tech* 14 Lexington Sept 15 Mississippi* 16 Lexington Oct 12 Georgia* 14 Lexington Oct 27 Auburn 33 Auburn Oct 10 LSU* 9 Lexington Nov 12 Miami (Fla)* 3 Miami Oct 24 Miami (Fla)* 3 Miami Oct 24 Miami (Fla)* 3 Miami Oct 24 Miami (Fla)* 3 Miami Oct 24 Savier (Ohio) 0 Lexington Nov 12 Tornessee 0 Lexington Nov 12 Tornessee 10 Lexington Oct 27 Heant Collier : Georgia Tech 23 Atlanta Sept 15 Mississippi* 21 Memphis Sept 24 Miami Collier : Georgia Tech 23 Atlanta Sept 17 Mississippi* 21 Memphis Sept 24 Miami Oct 25 Miami Oct 26 Miami Oct 26 Miami Oct 27 Miami Oct 27 Heant Oct 27 Heant Oct 28 Auburn 0 Lexington Oct 28 Miami Oct 29 Miami Oct 20 Miami Oct 20 Miami Oct 20 Miami Oct 20 Miami Oct 20 Miami Oct 20 Auburn 10 Lexington Oct 28 Heant Oct 29 Nov 12 Elson Collier : Jerry Eisaman, Lloyd Hodge - Won 5, Lost 5, Tied 2 Miami (Fla)* 14 Lexington Nov 12 Ransa State* 8 Lexington Nov 12 Auburn 12 Auburn Oct 28 Florida State 0 Lexington Nov 12 Ransa State* 8 Lexington Nov 12 Ransa State* 0 Lexington Nov 12 Ransa State* 8 Lexington Nov 12 Ransa State* 8 Lexington Nov 12 Ransa State* 8 Lexington Nov 12 Ransa State* 0 Lexington Nov 12 Reorgia 16 Athens Oct 22 Florida State 0 Lexington Nov 12 Reorgia 16 Athens Oct 22 Florida State* 0 Lexington Nov 12 Reorgia 16 Athens Oct 22 Florida State* 0 Lexington Nov 12 Reorgia 16 Athens Oct 22 Florida State* 0 Lexington Nov 12 Reorgia 16 Athens Oct 22 Florida State* 0 Lexington Nov 12 Reorgia 16 Athens Oct 22 Florida State* 0 Lexington Nov 12 Reorgia 16 Athens Oct 24 Heatington Nov 12		Georgia Tech*			Sept 20
LSU* 32 Baton Rouge Oct 18 Georgia 28 Athens Oct 28 Miss. State 12 Lexington Nov 15 Yanderbilt 0 Lexington Nov 15 Tennessee 2 Knoxville Nov 27 115 Hear Bahaton Collier Bob Lindon, Doug Shively - Won 4, Lost 6 Georgia Tech* 14 Lexington Sept 19 Mississippi* 16 Lexington Oct 17 Auburn 33 Auburn Oct 10 LSU* 9 Lexington Oct 27 Auburn 33 Auburn Oct 10 LSU* 9 Lexington Nov 27 Mississipi* 14 Lexington Oct 27 Auburn 33 Auburn Oct 27 Mismi (Fla)* 3 Miami Oct 30 Vanderbilt 11 Nashville Nov 17 Tennessee 0 Lexington Nov 27 157 Helanton Collier : Glenn Shaw, Cullen Wilson - Won 5, Lost 4, Tied 1 Georgia Tech 23 Atlanta Sept 17 Mississipi* 21 Memphis Sept 22 Auburn* 10 Lexington Oct 27 Florida State 0 Tallahassee Oct 27 Florida State 0 Tallahassee Oct 27 Vanderbilt 0 Lexington Nov 12 ESIP* 0 Lexington Nov 12 Florida State 0 Tallahassee Oct 27 Florida State 0 Lexington Nov 12 Stavier (Ohio) 0 Lexington Nov 12 Florida State 0 Tallahassee Oct 27 Florida State 0 Lexington Nov 12 Stavier (Ohio) 0 Lexington Nov 12 Florida State 0 Lexington Nov 12 Helanton Collier Herry Eisaman, Lloyd Hodge - Won 5, Lost 5, Tied 2 Mississipi* 20 Lexington Nov 12 Auburn 12 Auburn Oct 12 Georgia 16 Athens Oct 22 Florida State 8 Lexington Nov 12 Auburn 12 Auburn Oct 12 Mississipi* 20 Lexington Nov 12 Auburn 12 Auburn Oct 12 Georgia 16 Athens Oct 22 Florida State 8 Lexington Nov 12 Auburn Nov 13 Avander Ohio) 0 Lexington Nov 12 Auburn Nov 13 Avander Ohio 0 Lexington Nov 14 Heington Nov 12 Heington					Sept 27
Georgia 28 Athens Oct 25 Miss. State 12 Lexington Nov 3 Yanderbilt 0 Lexington Nov 15 Tennessee 2 Knoxville Nov 22 115 Hiss. State Nov 15 Ennessee 2 Knoxville Nov 22 Won 4, Lost 6 Ecorgia Tech* 14 Lexington Sept 16 Georgia Tech* 14 Lexington Sept 12 Detroit Oct 12 Georgia Tech* 14 Lexington Oct 12 Auburn Oct 12 Georgia Tech* 14 Lexington Oct 24 Mismi 0ct 30 Vanderbilt Nov 72 Georgia* 14 Lexington Nov 12 Georgia Nov 14 Tennessee 0 Lexington Nov 12 Sept 11 Mississippi* 10 Lexington Nov 12 Tennessee 14 Lexington Nov 12 Georgia Tech 23 Atlanta Sept 11			-		
Miss. State 12 Lexington Nov 12 Vanderbilt 0 Lexington Nov 22 Iternessee 2 Knoxville Nov 22 Its Kavier (Ohio) 6 Lexington Nov 22 Its Kavier (Ohio) 6 Lexington Nov 22 Its Banton Collier Sob Lindon, Doug Shively Nov 23 - Won 4, Lost 6 Georgia Tech* 14 Lexington Sept 26 Detroit 7 Detroit Oct 12 Georgia Tech* 14 Lexington Oct 24 Miami (Fla)* 3 Miami Oct 24 Miami (Fla)* 3 Miami Oct 24 Vanderbit 11 Nashville Nov 12 Tennessee 0 Lexington Nov 12 State 21 Memphis Sept 24 Muburn 10 Lexington Nov 12 Georgia Tech 23 Atlanta Sept 15 Blanton Collier 11 N					
Vanderbilt 0 Lexington Nov 42 Xavier (Ohio) 6 Lexington Nov 12 Tarnessee 2 Knoxville Nov 22 115 Islanton Collier					
Xavier (Ohio) 6 Lexington Nov 15 Tennessee 2 Knoxville Nov 21 115 Its Nov 21 Its Separation Collier Nov 22 : Bob Lindon, Doug Shively - Nov 21 Won 4, Lost 6 Sept 15 Mississippi* 16 Lexington Sept 15 Georgia Tech* 14 Lexington Sept 22 Detroit Oct 24 Auburn 33 Auburn Oct 10 Sept 24 Nov 24 Georgia* 14 Lexington Nov 12 Tennessee Derington Nov 12 Tennessee 0 Lexington Nov 24 Tennessee Lexington Nov 12 Tennessee 0 Lexington Nov 12 Sept 11 Nashville Nov 12 Tennessee 0 Lexington Oct 12 Sept 12 Mamphis Sept 12 Mussissippi* 21 Memphis Sept 12 Auburn Oct 12 Sept 12 Nov 13 Savier (Ohio)				-	
Tennessee 2 Knoxville Nov 22 115 Is Is Is Blanton Collier Bob Lindon, Doug Shively -					
115 #: Blanton Collier Bob Lindon, Doug Shively Won 4, Lost 6 Georgia Tech* 14 Lexington Sept 22 Detroit* 7 Detroit Oct 24 Mississippi* 16 Lexington Oct 12 Georgia* 14 Lexington Oct 24 Auburn 33 Auburn Oct 10 Georgia* 14 Georgia* 14 Lexington Oct 24 Miami (Fla)* 3 Miami Oct 33 Vanderbilt 11 Nashville Nov 23 Tor Tennessee 0 Lexington Nov 23 Tor Tor Tennessee 0 Lexington Nov 24 Georgia Tech 23 Atlanta Sept 12 Auburn* 10 Lexington Oct 34 Auburn* Oct 24 Marshall* 0 Lexington Oct 34 Sept 12 Marshall* 0 Lexington Oct 34 Sept 12 Marshall* 0 Lexington Nov 12 Sept 34 Auburn* 10 Lexington Nov 12 Sept 34 Auburn* 10 Lexington Nov 12					
#: Blanton Collier : Bob Lindon, Doug Shively WOn 4, Lost 6 Georgia Tech* 14 Lexington Sept 19 Mississippi* 16 Lexington Sept 20 Detroit* 7 Detroit Oct 20 Auburn 33 Auburn Oct 10 LSU* 9 Lexington Oct 20 Georgia* 14 Lexington Oct 20 Wiami (Fla)* 3 Miami Oct 20 Vanderbilt 11 Nashville Nov 20 Tennessee 0 Lexington Nov 20 Istanto Collier : Glenn Shaw, Cullen Wilson Sept 17 Lennessee 10 Lexington Oct 22 Auburn* 10 Lexington Oct 22 Auburn* 10 Lexington Oct 22 Auburn* 10 Lexington Nov 12 Georgia Tech 23 Atlanta Sept 17 Marshall* 0 Lexington Nov 12 Savier (Ohio) Lexington Nov 13 Savier (Ohio)		lennessee		Knoxville	NOV 22
: Bob Lindon, Doug Shively : - Won 4, Lost 6 Georgia Tech* 14 Lexington Sept 15 Mississippi* 16 Lexington Sept 26 Detroit* 7 Detroit Oct 2 Auburn 33 Auburn Oct 12 Georgia* 14 Lexington Oct 12 Georgia* 14 Lexington Oct 24 Miami (Fla)* 3 Miami Oct 23 Vanderbilt 11 Nashville Nov 14 Tennessee 0 Lexington Nov 12 Tennessee 0 Lexington Nov 25 Tennessee 21 Memphis Sept 11 Mississippi* 21 Memphis Sept 12 Georgia Tech 23 Atlanta Sept 11 Mississippi* 21 Memphis Sept 22 Muburn* 10 Lexington Oct 25 Florida State 0 Tallahassee Oct 22 Vanderbilt 0 Lexington Nov 12 Bat Sept 12 Miami		CH. Planton Collin			
Georgia Tech* 14 Lexington Sept 13 Mississippi* 16 Lexington Sept 26 Detroit* 7 Detroit Oct 2 Auburn 33 Auburn Oct 10 LSU* 9 Lexington Oct 12 Miami (Fla)* 3 Miami Oct 30 Vanderbilt 11 Nashville Nov 12 Tennessee 0 Lexington Nov 22 157 4: Blanton Collier : Glenn Shaw, Cullen Wilson - Won 5, Lost 4, Tied 1 Georgia Tech 23 Atlanta Sept 17 Mississippi* 21 Memphis Sept 22 Auburn* 10 Lexington Oct 12 Georgia Tech 23 Atlanta Sept 17 Mississippi* 21 Memphis Sept 22 Auburn* 10 Lexington Oct 22 Florida State 0 Tallahassee Oct 22 Vanderbilt 0 Lexington Nov 12 Eslanton Collier : glenn Shaw, Cullen Wilson - Won 5, Lost 4, Tied 1 Georgia Tech 23 Atlanta Sept 17 Mississippi 21 Memphis Sept 22 Mississippi 20 Lexington Oct 12 Georgia* 17 Lexington Oct 12 Georgia* 17 Lexington Nov 12 Auburn* 10 Lexington Nov 12 Auburn 10 Lexington Nov 12 Harmessee 10 Knoxville Nov 13 Auburn 12 Auburn Oct 12 Mississippi* 20 Lexington Nov 12 Auburn 12 Auburn Oct 12 Georgia 16 Athens Oct 22 Florida State 0 Lexington Nov 42 Mississippi* 24 Baton Rouge Oct 22 Georgia 16 Athens Oct 22 Florida State 0 Lexington Nov 42 Mississippi* 20 Lexington Nov 42 Mississippi* 20 Lexington Nov 42 Marshalt 8 Lexington Nov 42 Hord 12 Auburn Oct 12 Georgia 16 Athens Oct 22 Florida State 0 Lexington Nov 42 Mississippi* 20 Lexington Nov 42 Mississippi* 14 Jackson Sept 22 Hord State* 0 Lexington Nov 42 Hister Code - Won 3, Lost 5, Tied 2 Florida State* 0 Lexington Sept 22 Mississippi* 14 Jackson Sept 22				vely	
Georgia Tech* 14 Lexington Sept 13 Mississippi* 16 Lexington Sept 26 Detroit* 7 Detroit Oct 2 Auburn 33 Auburn Oct 10 LSU* 9 Lexington Oct 12 Miami (Fla)* 3 Miami Oct 30 Vanderbilt 11 Nashville Nov 12 Tennessee 0 Lexington Nov 22 157 4: Blanton Collier : Glenn Shaw, Cullen Wilson - Won 5, Lost 4, Tied 1 Georgia Tech 23 Atlanta Sept 17 Mississippi* 21 Memphis Sept 22 Auburn* 10 Lexington Oct 12 Georgia Tech 23 Atlanta Sept 17 Mississippi* 21 Memphis Sept 22 Auburn* 10 Lexington Oct 22 Florida State 0 Tallahassee Oct 22 Vanderbilt 0 Lexington Nov 12 Eslanton Collier : glenn Shaw, Cullen Wilson - Won 5, Lost 4, Tied 1 Georgia Tech 23 Atlanta Sept 17 Mississippi 21 Memphis Sept 22 Mississippi 20 Lexington Oct 12 Georgia* 17 Lexington Oct 12 Georgia* 17 Lexington Nov 12 Auburn* 10 Lexington Nov 12 Auburn 10 Lexington Nov 12 Harmessee 10 Knoxville Nov 13 Auburn 12 Auburn Oct 12 Mississippi* 20 Lexington Nov 12 Auburn 12 Auburn Oct 12 Georgia 16 Athens Oct 22 Florida State 0 Lexington Nov 42 Mississippi* 24 Baton Rouge Oct 22 Georgia 16 Athens Oct 22 Florida State 0 Lexington Nov 42 Mississippi* 20 Lexington Nov 42 Mississippi* 20 Lexington Nov 42 Marshalt 8 Lexington Nov 42 Hord 12 Auburn Oct 12 Georgia 16 Athens Oct 22 Florida State 0 Lexington Nov 42 Mississippi* 20 Lexington Nov 42 Mississippi* 14 Jackson Sept 22 Hord State* 0 Lexington Nov 42 Hister Code - Won 3, Lost 5, Tied 2 Florida State* 0 Lexington Sept 22 Mississippi* 14 Jackson Sept 22	5	9 – Won 4, Lo	ost 6		
Mississippi* 16 Lexington Sept 22 Detroit* 7 Detroit Oct 2 Auburn 33 Auburn Oct 11 Georgia* 14 Lexington Oct 2 Miami (Fla)* 3 Miami Oct 3 Vanderbilt 11 Nashville Nov 2 Xavier (Ohio) 0 Lexington Nov 12 Tennessee 0 Lexington Nov 2 Hand Collier : Glenn Shaw, Cullen Wilson - Won 5, Lost 4, Tied 1 Georgia Tech 23 Atlanta Sept 1 Mississippi* 21 Memphis Sept 22 Auburn* 10 Lexington Oct 2 Horida State 0 Tallahassee Oct 25 Vanderbilt 0 Lexington Nov 12 Elanton Collier : Jerny Eisaman, Lloyd Hodge - Won 5, Lost 5 Miami (Fla)* 14 Lexington Sept 23 Auburn* 12 Auburn Nov 13 B1 Hanson Collier : Jerry Eisaman, Lloyd Hodge - Won 5, Lost 5 Miami (Fla)* 14 Lexington Nov 12 Ransa State* 8 Lexington Nov 12 Georgia 16 Athens Oct 2 Vanderbilt 0 Lexington Nov 12 B1 Hanson Collier : Jerry Eisaman, Lloyd Hodge - Won 5, Lost 5 Florida State 0 Lexington Nov 12 Ransa State* 8 Lexington Nov 12 Georgia 16 Athens Oct 22 Florida State 0 Lexington Nov 12 B1 Hanson Collier : Jerry Eisaman, Lloyd Hodge - Won 5, Lost 5 Florida State 0 Lexington Nov 12 Ransa State* 8 Lexington Nov 12 Corgia 16 Athens Nov 13 Cator Nov 14 Cator Nov 15 Corgia 16 Athens Nov 12 Cator Nov 24 Georgia 16 Athens Nov 12 Cator Nov 25 Florida State* 0 Lexington Nov 12 Cator Nov 24 Cator Nov 25 Cator Nov 25 Cator Nov 25 Cator Nov 26 Cator Nov 26 Cator Nov 26 Cator Nov 27 Cator Nov 27 Cator Nov 28 Cator Nov 28 Cator Nov 29 Cator Nov 29 Cator Nov 20 Cator		Georgia Tech*		Lexington	Sept 19
Detroit* 7 Detroit Oct 2 Auburn 33 Auburn Oct 11 Georgia* 14 Lexington Oct 24 Miami Oct 33 Vanderbilt 11 Nashville Nov 73 Vanderbilt 11 Nashville Nov 73 Vanderbilt Nov 73 Xavier (Ohio) 0 Lexington Nov 23 Vanderbilt Nov 74 Tennessee 0 Lexington Nov 23 Vanderbilt Nov 74 Georgia Tech 23 Atlanta Sept 11 Mississippi* Nemphis Sept 24 Auburn* 10 Lexington Oct 34 Sept 12 Marshall* 0 Lexington Oct 34 Sept 13 Marshall* 0 Lexington Oct 34 Sept 13 Marshall* 0 Lexington Oct 34 Sept 13 Marshall* 0 Lexington Nov 13 Savier (Ohio) Lexington Nov 13 Stanton Collier - <		Mississippi*	16		Sept 26
LSU* 9 Lexington Oct 17 Georgia* 14 Lexington Oct 27 Miami (Fla)* 3 Miami Oct 33 Vanderbilt 11 Nashville Nov 17 Tennessee 0 Lexington Nov 12 TS7 Hanton Collier		Detroit*		Detroit	Oct 2
Georgia* 14 Lexington Oct 24 Miami (Fla)* 3 Miami Oct 33 Vanderbilt 11 Nashville Nov 7 Vanderbilt 11 Nashville Nov 7 Tennessee 0 Lexington Nov 23 157 Is Is Is Is Blanton Collier : Georgia Tech 23 Atlanta Sept 17 Georgia Tech 23 Atlanta Sept 17 Marshall* 0 Lexington Oct 18 Georgia Tech 23 Atlanta Sept 17 Marshall* 0 Lexington Oct 18 Suprov 0 Lexington Oct 19 Georgia* 17 Lexington Nov 12 Georgia* 17 Lexington Nov 12 Yanderbilt 0 Lexington Nov 12 Starier (Ohio) 0 Lexington Nov 12 Yanderbilt Nov 12 Tennessee 10 Knoxville Nov 12 Yanderbilt Lexington Sep		Auburn			Oct 10
Miami (Fla)* 3 Miami Oct 33 Vanderbilt 11 Nashville Nov7 Tennessee 0 Lexington Nov 12 157 EBlanton Collier Georgia Tar 10 Lexington Oct 12 Georgia Tar 10 Lexington Oct 13 Marshall* 0 Lexington Oct 22 Florida State* 0 Lexington Nov 12 Tennessee 10 Knoxville Nov 12 Stansappi 21 Memphis Sept 24 Auburn* 10 Lexington Oct 24 Georgia* 17 Lexington Oct 25 Florida State 0 Tallahassee Oct 26 Stansappi 21 Knoxville Nov 12 Marshall* 0 Lexington Nov 12 Tennessee 10 Knoxville Nov 12 Stansappi 22 Mississippi* 24 Lexington Nov 12 Tennessee 10 Knoxville Nov 12 Stansappi 24 Baton Collier E Jerry Eisaman, Lloyd Hodge — Won 5, Lost 5 Miami (Fla)* 14 Lexington Sept 23 Auburn 12 Auburn Oct 14 Stansas State* 8 Lexington Nov 12 Georgia 16 Athens Oct 24 Florida State 0 Lexington Nov 13 Auburn 12 Auburn Oct 14 Stansas State* 8 Lexington Nov 13 Auburn 12 Auburn Nov 13 Auburn 13 Nashville Nov 13 Aushor Oct 14 Stansas State* 8 Lexington Nov 14 Tennessee 26 Lexington Nov 12 Audarbilt 3 Nashville Nov 13 Aushor Oct 14 Stansas State* 0 Lexington Nov 14 Aushor Nov 14 Aushor Oct 14 Stansas State* 0 Lexington Nov 14 Tennessee 26 Lexington Nov 15 Tennessee 26 Lexington Nov 12 Auburn* 14 Jackson Sept 22 Mississippi* 16 Lexington Nov 14 Missington Nov 15 Missington Nov 15 Missington Nov 15 Missington Nov 15 Missington Nov 16 Missington Nov 16 Missington Nov 16 Missington Nov 16 Missington Nov 16 Missington Nov 16 Missington Nov 17 Missington Nov 16 Missington Nov 16 Missington Nov 17 Missington Nov 18 Missington Nov 18 Missin		LSU*	9	Lexington	Oct 17
Vanderbilt 11 Nashville Nov 1 Xavier (Ohio) 0 Lexington Nov 12 157 H: Blanton Collier : Glenn Shaw, Cullen Wilson IIII Georgia Tech 23 Atlanta Sept 17 Mississippi* 21 Memphis Sept 22 Auburn* 10 Lexington Oct 12 Georgia* 17 Lexington Oct 12 Georgia* 17 Lexington Oct 12 Georgia* 17 Lexington Oct 22 Florida State 0 Tallahassee Oct 25 Vanderbilt 0 Lexington Nov 12 Tennessee 10 Knoxville Nov 13 81 H: Blanton Collier : Jerry Elsaman, Lloyd Hodge IIIIII Sussissippi* 24 Baton Rouge Oct 22 Georgia 16 Athens Oct 22 Florida State 0 Lexington Nov 13 81 H: Blanton Collier : Jerry Elsaman, Lloyd Hodge IIIIIIIIIIIIIIIIIIIIIIIIIIIIIIIIIIII		Georgia*			Oct 24
Xavier (Ohio) 0 Lexington Nov 14 Tennessee 0 Lexington Nov 23 157 4: Blanton Collier : Glenn Shaw, Cullen Wilson IWon 5, Lost 4, Tied 1 Georgia Tech 23 Atlanta Sept 17 Mississippi* 21 Memphis Sept 24 Auburn* 10 Lexington Oct 1 Georgia* 17 Lexington Oct 2 Harshall* 0 Lexington Oct 2 Florida State 0 Tallahassee Oct 25 Vanderbilt 0 Lexington Nov 12 Tennessee 10 Knoxville Nov 12 81 4: Blanton Collier : Jerry Eisaman, Lloyd Hodge Won 5, Lost 5 Miami (Fla)* 14 Lexington Oct 2 Kansas State* 8 Lexington Oct 2 Georgia 16 Athens Oct 26 Georgia 16 Athens Oct 26 Georgia 16 Athens Oct 26 Florida State 0 Lexington Nov 12 Tennessee 26 Lexington Nov 12 Hord State* 0 Lexington Nov 12 Tennessee 26 Lexington Nov 12 Tennessee 26 Lexington Nov 25 123 Helanton Collier Irv Goode -WON 3, Lost 5, Tied 2 Florida State* 0 Lexington Sept 22 Mississippi* 14 Jackson Sept 22 Mississippi* 16 Lexington Nov 12 Horida State* 0 Lexington Sept 22 Mississippi* 14 Jackson Sept 22 Mississippi* 16 Lexington Nov 12 Mississippi* 17 Mississippi* 16 Lexington Nov 17 Mississippi* 17 Mississippi* 17 Mississippi* 18 Mississippi* 14 Jackson Sept 22 Mississippi* 14 Jackson Sept 23 Mississippi* 14 Jackson Sept 24 Mississippi* 14 Jackson Sept 25 Mississippi* 14 Jackson Sept 25 Mississippi* 14 Jackson Sept 25 Mississippi* 14 Jackson		Miami (Fla)*			Oct 30
Tennessee 0 Lexington Nov 23 157 Is Is <td></td> <td>Vanderbilt</td> <td></td> <td></td> <td>Nov 7</td>		Vanderbilt			Nov 7
157 4: Blanton Collier : Glenn Shaw, Cullen Wilson I - Won 5, Lost 4, Tied 1 Georgia Tech 2.3 Atlanta Sept 17 Mississippi* 21 Memphis Sept 22 Auburn* 10 Lexington Oct 12 Georgia * 17 Lexington Oct 12 Georgia* 17 Lexington Oct 22 Florida State 0 Tallahassee Oct 22 Vanderbilt 0 Lexington Nov 12 Savier (Ohio) 0 Lexington Nov 12 Baton Collier 13 Nov 13 Bat 81 14 Eslanton Collier 24 Baton Rouge Oct 22 Florida State 0 Lexington Sept 32 Auburn 12 Auburn Oct 12 Mississippi* 20 Lexington Nov 42 Georgia 16 Athens Oct 22 Florida State 0 Lexington Nov 12 Nov 13 Xavier (Ohio) 0 Lexington Nov 12 Nov 13 Georgia 16 Athens			-	-	
4: Blanton Collier : Glenn Shaw, Cullen Wilson - Won 5, Lost 4, Tied 1 Georgia Tech 23 Atlanta Sept 17 Mississippi* 21 Memphis Sept 24 Marshall* 0 Lexington Oct 2 Marshall* 0 Lexington Oct 2 Surgent 17 Lexington Oct 2 Florida State 0 Tallahassee Oct 22 Vanderbilt 0 Lexington Nov 12 Tennessee 10 Knoxville Nov 12 81 4: Blanton Collier : Jerry Eisaman, Lloyd Hodge - Won 5, Lost 5 Miami (Fla)* 14 Lexington Oct 2 Knossipti* 20 Lexington Sept 33 Auburn 12 Auburn Oct 12 Kansas State* 8 Lexington Nov 12 Georgia 16 Athens Oct 22 Florida State 0 Lexington Nov 12 Ransas State* 8 Lexington Nov 12 Stavier (Ohio) 0 Lexington Nov 12 Georgia 16 Athens Oct 24 Georgia 16 Athens Oct 24 Florida State 0 Lexington Nov 12 Talashville Nov 13 Xavier (Ohio) 0 Lexington Nov 12 Tennessee 26 Lexington Nov 12 Talas t: Blanton Collier Irv Goode - Won 3, Lost 5, Tied 2 Florida State* 0 Lexington Sept 22 Mississippi* 14 Jackson Sept 22 Mississippi * 14		Tennessee		Lexington	Nov 21
Mississippi* 21 Memphis Sept 24 Auburn* 10 Lexington Oct 1 Marshall* 0 Lexington Oct 1 Georgia* 17 Lexington Oct 2 Florida State 0 Tallahassee Oct 2 Vanderbilt 0 Lexington Nov 12 Tennessee 10 Knoxville Nov 12 Ration Collier Image: Sept 24 Nov 12 Blanton Collier Image: Sept 24 Nov 12 He Blanton Collier Image: Sept 25 Nov 12 Mississippi* 20 Lexington Sept 25 Miami (Fla)* 14 Lexington Sept 25 Mississippi* 20 Lexington Sept 25 Kanasa State* 8 Lexington Oct 14 LSU* 24 Baton Rouge Oct 25 Georgia 16 Athens Oct 25 Florida State 0 Lexington Nov 12 Tennessee 26 Lex					
Auburn* 10 Lexington Oct 13 Marshall* 0 Lexington Oct 24 Marshall* 0 Lexington Oct 25 Georgia* 17 Lexington Oct 22 Florida State 0 Tallahassee Oct 22 Vanderbilt 0 Lexington Nov 52 Vanderbilt 0 Lexington Nov 12 Xavier (Ohio) 0 Lexington Nov 12 Tennessee 10 Knoxville Nov 13 Xavier (Shio) Lexington Nov 12 His Blanton Collier - - : Jerry Eisaman, Lloyd Hodge - -		Georgia Tech	23	Atlanta	Sept 17
Marshall* O Lexington Oct 18 LSU* O Lexington Oct 25 Florida State O Tallahassee Oct 22 Vanderbilt O Lexington Nov 12 Tennessee 10 Knoxville Nov 15 Blatton Collier . . . : Blanton Collier . . . : Mississippi* 20 Lexington Sept 23 Auburn 12 Auburn Oct 12 Surgeria 16 Athens Oct 22 Georgia 16 Athens Oct 22 Georgia 16 Athens Oct 22 Georgia 16 Athens Oct 22 Florida State 0 Lexington Nov 42 Tallaste 0 Lexington Nov 24					Sept 24
LSU* 0 Lexington Oct 19 Georgia* 17 Lexington Oct 29 Florida State 0 Tallahassee Oct 29 Vanderbilt 0 Lexington Nov 12 Tennessee 10 Knoxville Nov 19 81 H: Blanton Collier : Jerry Eisaman, Lloyd Hodge - Won 5, Lost 5 Miami (Fla)* 14 Lexington Sept 23 Muburn 12 Auburn Oct 14 Kansas State* 8 Lexington Set 23 Auburn 12 Auburn Oct 24 Georgia 16 Athens Oct 24 Starlaste 0 Lexington Nov 4 Yanderbilt 3 Nashville Nov 13 Xavier (Ohio) 0 Lexington Nov 42 123 H: Blanton Collier Irv Goode - Won 3, Lost 5, Tied 2 Florida State* 0 Lexington Sept 22 Mississippi* 14 Jackson Sept 22 Mississippi* 16 Lexington Oct 16 Detroit* 8 Detroit Oct 12 Oct 12 Detroit 0 Oct 12 Oct 12					
Georgia* 17 Lexington Oct 22 Florida State 0 Tallahassee Oct 22 Vanderbilt 0 Lexington Nov 1 Xavier (Ohio) 0 Lexington Nov 12 Tennessee 10 Knoxville Nov 12 81 H: Blanton Collier : Jerry Eisaman, Lloyd Hodge Won 5, Lost 5 Miami (Fla)* 14 Lexington Sept 22 Mississippi* 20 Lexington Sept 30 Auburn 12 Auburn Oct 1 LSU* 24 Baton Rouge Oct 22 Georgia 16 Athens Oct 22 Georgia 16 Athens Oct 22 Florida State 0 Lexington Nov 4 Vanderbilt 3 Nashville Nov 11 Xavier (Ohio) 0 Lexington Nov 4 Histor Nov 4 Vanderbilt 3 Nashville Nov 11 Xavier (Ohio) 0 Lexington Nov 4 Histor Sept 2 Histor Collier Florida State* 0 Lexington Sept 2 Histor Nov 4 Histor Nov 4 His		Marchall*		Levington	Oct 8
Florida State 0 Tallaĥassee Oct 25 Vanderbilt 0 Lexington Nov 12 Tennessee 10 Knoxville Nov 13 81 Ha Blanton Collier : Jerry Eisaman, Lloyd Hodge - Won 5, Lost 5 Miami (Fla)* 14 Lexington Sept 32 Auburn 12 Auburn Oct 14 Surs 24 Baton Rouge Oct 22 Georgia 16 Athens Oct 24 Florida State 8 Lexington Nov 13 Tanessee 26 Lexington Nov 12 Tanessee 26 Lexington Nov 25 Tanessee 27 Horida State 0 Lexington Nov 25 Tanessee 26 Lexington Nov 25 Tanessee 27 Lexington Nov 25 Tanessee 26 Lexington Nov 25 Tanessee 27 Tanessee 28 Tanessee 28					
Vanderbilt 0 Lexington Nov 5 Xavier (Ohio) 0 Lexington Nov 17 Tennessee 10 Knoxville Nov 13 81 H: Blanton Collier : Jerry Eisaman, Lloyd Hodge - Won 5, Lost 5 Miami (Fla)* 14 Lexington Sept 23 Mississippi* 20 Lexington Sept 24 Auburn 12 Auburn Oct 14 Kansas State* 8 Lexington Oct 14 LSU* 24 Baton Rouge Oct 22 Georgia 16 Athens Oct 24 Florida State 0 Lexington Nov 45 Tennessee 26 Lexington Nov 15 Tennessee 26 Lexington Nov 25 123 H: Blanton Collier Irv Goode - Won 3, Lost 5, Tied 2 Florida State* 0 Lexington Sept 22 Mississippi* 14 Jackson Sept 22 Mississippi* 14 Dackson Sept 25 Missispipi* 14 Dackson Sept 25		LSU*	0	Lexington	Oct 15
Xavier (Ohio) 0 Lexington Nov 12 Tennessee 10 Knoxville Nov 15 81 4: Blanton Collier : Jerry Eisaman, Lloyd Hodge Won 5, Lost 5 Miami (Fla)* 14 Lexington Sept 22 Mississippi* 20 Lexington Sept 32 Auburn 12 Auburn Oct 1 LSU* 24 Baton Rouge Oct 22 Georgia 16 Athens Oct 22 Georgia 16 Athens Oct 22 Florida State 0 Lexington Nov 12 Tennessee 26 Lexington Nov 12 123 4: Blanton Collier Irv Goode Won 3, Lost 5, Tied 2 Florida State* 0 Lexington Sept 22 Mississippi* 14 Jackson Sept 22 Mississippi* 14 Jackson Sept 22 Mississippi* 16 Lexington Oct 16 Detroit* 8 Detroit Oct 12 Detroit* 8 Detroit Oct 12		LSU* Georgia*	0 17	Lexington Lexington	Oct 15 Oct 22
Tennessee 10 Knoxville Nov 19 81 I <td></td> <td>LSU* Georgia* Florida State</td> <td>0 17 0</td> <td>Lexington Lexington Tallahassee</td> <td>Oct 15 Oct 22 Oct 29</td>		LSU* Georgia* Florida State	0 17 0	Lexington Lexington Tallahassee	Oct 15 Oct 22 Oct 29
81 #: Blanton Collier : Jerry Eisaman, Lloyd Hodge — Won 5, Lost 5 Miami (Fla)* 14 Lexington Sept 2; Mississippi* 20 Lexington Sept 3; Auburn 12 Auburn Oct 14 LSU* 24 Baton Rouge Oct 22 Georgia 16 Athens Oct 22 Florida State 0 Lexington Nov 42 Vanderbit 3 Nashville Nov 12 Tennessee 26 Lexington Nov 12 123 123 123 123 Elanton Collier Irv Goode Sept 22 Mississippi* 14 Jackson Sept 22 Florida State* 0 Lexington Sept 22 Mississippi* 14 Jackson Sept 22 Mississippi* 14 Jackson Sept 22 Mississippi Cit 12 Florida State* 0 Lexington Sept 22 Mississippi Mississippi Cit 12		LSU* Georgia* Florida State Vanderbilt	0 17 0 0	Lexington Lexington Tallahassee Lexington	Oct 15 Oct 22 Oct 29 Nov 5
#: Blanton Collier : Jerry Eisaman, Lloyd Hodge — Won 5, Lost 5 Miami (Fla)* 14 Lexington Sept 2: Mississippi* 20 Lexington Sept 3: Auburn 12 Auburn Oct 1 Kansas State* 8 Lexington Oct 12 Kansas State* 8 Lexington Not 2 Georgia 16 Athens Oct 2: Georgia 16 Athens Oct 2: Florida State 0 Lexington Nov 1: Xavier (Ohio) 0 Lexington Nov 2: 12 12 14 Savier (Nov 2: 12 123 12 12 H: Blanton Collier Irr Goode Sept 2: Plorida State* 0 Lexington Sept 2: Mississippi* 14 Jackson Sept 2: Muburn* 16 Lexington Cet 12 Detroit* 8 Detroit Oct 12		LSU* Georgia* Florida State Vanderbilt Xavier (Ohio)	0 17 0 0	Lexington Lexington Tallahassee Lexington Lexington	Oct 15 Oct 22 Oct 29 Nov 5 Nov 12
: Jerry Eisaman, Lloyd Hodge - Won 5, Lost 5 Miami (Fla)* 14 Lexington Sept 2: Mississippi* 20 Lexington Sept 3: Auburn 12 Auburn Oct 7 Kansas State* 8 Lexington Oct 12 Sup* 24 Baton Rouge Oct 2: Georgia 16 Athens Oct 22 Florida State 0 Lexington Nov 4 Yanderbilt 3 Nashville Nov 11 Xavier (Ohio) 0 Lexington Nov 12 123 Helanton Collier Irv Goode - Won 3, Lost 5, Tied 2 Florida State* 0 Lexington Sept 2: Mississippi* 14 Jackson Sept 2: Muburn* 16 Lexington Oct 12 Detroit* 8 Detroit Oct 12		LSU* Georgia* Florida State Vanderbilt	0 17 0 0 0 10	Lexington Lexington Tallahassee Lexington Lexington	Oct 15 Oct 22 Oct 29 Nov 5
Miami (Fla)* 14 Lexington Sept 23 Mississippi* 20 Lexington Sept 23 Auburn 12 Auburn Oct 1 Kansas State* 8 Lexington Oct 14 LSU* 24 Baton Rouge Oct 22 Georgia 16 Athens Oct 22 Florida State 0 Lexington Nov 4 Vanderbilt 3 Nashville Nov 13 Avier (Ohio) 0 Lexington Nov 25 123 Halanton Collier Irv Goode - Won 3, Lost 5, Tied 2 Florida State* 0 Lexington Sept 22 Mississippi* 14 Jackson Sept 22 Auburn* 16 Lexington Oct 12 Detroit* 8 Detroit Oct 12		LSU* Georgia* Florida State Vanderbilt Xavier (Ohio) Tennessee	0 17 0 0 0 10 81	Lexington Lexington Tallahassee Lexington Lexington	Oct 15 Oct 22 Oct 29 Nov 5 Nov 12
Miami (Fla)* 14 Lexington Sept 23 Mississippi* 20 Lexington Sept 23 Auburn 12 Auburn Oct 1 Kansas State* 8 Lexington Oct 14 LSU* 24 Baton Rouge Oct 22 Georgia 16 Athens Oct 22 Florida State 0 Lexington Nov 4 Vanderbilt 3 Nashville Nov 13 Avier (Ohio) 0 Lexington Nov 25 123 Halanton Collier Irv Goode - Won 3, Lost 5, Tied 2 Florida State* 0 Lexington Sept 22 Mississippi* 14 Jackson Sept 22 Auburn* 16 Lexington Oct 12 Detroit* 8 Detroit Oct 12		LSU* Georgia* Florida State Vanderbilt Xavier (Ohio) Tennessee CH: Blanton Collie	0 17 0 0 10 10 81 r	Lexington Lexington Tallahassee Lexington Lexington Knoxville	Oct 15 Oct 22 Oct 29 Nov 5 Nov 12
Mississippi* 20 Lexington Sept 30 Auburn 12 Auburn Oct 7 Kansas State* 8 Lexington Oct 14 LSU* 24 Baton Rouge Oct 22 Georgia 16 Athens Oct 24 Florida State 0 Lexington Nov 4 Vanderbilt 3 Nashville Nov 11 Xavier (Ohio) 0 Lexington Nov 12 Teanesee 26 Lexington Nov 22 T23 H: Blanton Collier Irv Goode - Won 3, Lost 5, Tied 2 Florida State* 0 Lexington Sept 22 Mississippi* 14 Jackson Sept 22 Auburn* 16 Lexington Oct 12	יא	LSU* Georgia* Florida State Vanderbilt Xavier (Ohio) Tennessee CH: Blanton Collie 'S: Jerry Eisaman,	0 17 0 0 10 10 81 r Lloyd H	Lexington Lexington Tallahassee Lexington Lexington Knoxville	Oct 15 Oct 22 Oct 29 Nov 5 Nov 12
Auburn 12 Auburn Oct 7 Kansas State* 8 Lexington Oct 1 LSU* 24 Baton Rouge Oct 22 Georgia 16 Athens Oct 24 Florida State 0 Lexington Nov 4 Vanderbilt 3 Nashville Nov 11 Tennessee 26 Lexington Nov 25 123 t: Blanton Collier Irv Goode — Won 3, Lost 5, Tied 2 Florida State* 0 Lexington Sept 22 Mississippi* 14 Jackson Sept 22 Auburn* 16 Lexington Oct 12 Detroit* 8 Detroit Oct 12	1	LSU* Georgia* Florida State Vanderbilt Xavier (Ohio) Tennessee CH: Blanton Collie 'S: Jerry Eisaman,	0 17 0 0 10 81 r Lloyd F	Lexington Lexington Tallahassee Lexington Lexington Knoxville	Oct 15 Oct 22 Oct 29 Nov 5 Nov 12
Kansas State* 8 Lexington Oct 14 LSU* 24 Baton Rouge Oct 22 Georgia 16 Athens Oct 22 Florida State 0 Lexington Nov 4 Vanderbilt 3 Nashville Nov 11 Xavier (Ohio) 0 Lexington Nov 25 123 H Blanton Collier Irv Goode - Won 3, Lost 5, Tied 2 Florida State* 0 Lexington Sept 22 Mississippi* 14 Jackson Sept 22 Auburn* 16 Lexington Oct 12 Detroit* 8 Detroit Oct 12	T	LSU* Georgia* Florida State Vanderbilt Xavier (Ohio) Tennessee CH: Blanton Collie S: Jerry Eisaman, 1 – Won 5, Lo	0 17 0 0 10 81 r Lloyd F Dost 5 14	Lexington Lexington Tallahassee Lexington Lexington Knoxville	Oct 15 Oct 22 Oct 29 Nov 5 Nov 12 Nov 19
LSU* 24 Baton Rouge Oct 22 Georgia 16 Athens Oct 22 Florida State 0 Lexington Nov 4 Vanderbilt 3 Nashville Nov 12 Xavier (Ohio) 0 Lexington Nov 12 Tennessee 26 Lexington Nov 22 123 H: Blanton Collier Irv Goode - Won 3, Lost 5, Tied 2 Florida State* 0 Lexington Sept 22 Mississippi* 14 Jackson Sept 22 Auburn* 16 Lexington Oct 12	\\ די	LSU* Georgia* Florida State Vanderbilt Xavier (Ohio) Tennessee CH: Blanton Collie TS: Jerry Eisaman, 1 — WOn 5, Lo Miami (Fla)*	0 17 0 0 10 81 r Lloyd F 55 14 20	Lexington Lexington Tallahassee Lexington Lexington Knoxville Hodge	Oct 15 Oct 22 Oct 29 Nov 5 Nov 12 Nov 19
Georgia 16 Athens Oct 28 Florida State 0 Lexington Nov 1 Vanderbilt 3 Nashville Nov 1 Xavier (Ohio) 0 Lexington Nov 12 Tennessee 26 Lexington Nov 25 T23 H: Blanton Collier Irv Goode 	רי	LSU* Georgia* Florida State Vanderbilt Xavier (Ohio) Tennessee CH: Blanton Collie TS: Jerry Eisaman, 1 — Won 5, Lo Miami (Fla)* Mississippi*	0 17 0 0 10 81 r Lloyd F 5 14 20 12	Lexington Lexington Tallahassee Lexington Lexington Knoxville Hodge Lexington Lexington Auburn	Oct 15 Oct 22 Oct 29 Nov 5 Nov 12 Nov 19 Sept 23 Sept 30
Florida State 0 Lexington Nov 4 Vanderbilt 3 Nashville Nov 13 Tennessee 26 Lexington Nov 25 123 t: Blanton Collier Irv Goode - Won 3, Lost 5, Tied 2 Florida State* 0 Lexington Sept 22 Mississippi* 14 Jackson Sept 22 Auburn* 16 Lexington Oct 12	1	LSU* Georgia* Florida State Vanderbilt Xavier (Ohio) Tennessee CH: Blanton Collie TS: Jerry Eisaman, 1 – Won 5, Lo Miami (Fla)* Mississippi* Auburn	0 17 0 0 10 81 r Lloyd F 5 14 20 12 8	Lexington Lexington Tallahassee Lexington knoxville Hodge Lexington Lexington Auburn Lexington	Oct 15 Oct 22 Oct 29 Nov 5 Nov 12 Nov 19 Sept 23 Sept 30 Oct 7
Xavier (Ohio) 0 Lexington Nov 18 Tennessee 26 Lexington Nov 29 123 I: Blanton Collier Irv Goode 	\\ די	LSU* Georgia* Florida State Vanderbilt Xavier (Ohio) Tennessee CH: Blanton Collie S: Jerry Eisaman, 1 – Won 5, Lo Miami (Fla)* Mississippi* Auburn Kansas State*	0 17 0 0 10 81 r Lloyd H 55 14 20 12 8 24	Lexington Lexington Tallahassee Lexington Lexington Knoxville Hodge Lexington Lexington Auburn Lexington Baton Rouge	Oct 15 Oct 22 Oct 29 Nov 5 Nov 12 Nov 19 Sept 23 Sept 30 Oct 7 Oct 14
Tennessee 26 Lexington Nov 25 123 I: Blanton Collier Irv Goode 	T	LSU* Georgia* Florida State Vanderbilt Xavier (Ohio) Tennessee CH: Blanton Collie 'S: Jerry Eisaman, 1 – Won 5, Lo Miami (Fla)* Mississippi* Auburn Kansas State* LSU*	0 17 0 0 10 81 r Lloyd H 55 14 20 12 8 24 16	Lexington Lexington Tallahassee Lexington Lexington Knoxville Hodge Lexington Lexington Auburn Lexington Baton Rouge Athens	Oct 15 Oct 22 Oct 29 Nov 5 Nov 12 Nov 19 Sept 23 Sept 30 Oct 7 Oct 14 Oct 21 Oct 28
Tennessee 26 Lexington Nov 25 123 I: Blanton Collier Irv Goode 		LSU* Georgia* Florida State Vanderbilt Xavier (Ohio) Tennessee CH: Blanton Collie TS: Jerry Eisaman, 1 — Won 5, Lt Miami (Fla)* Mississippi* Auburn Kansas State* LSU*	0 17 0 0 10 81 r Lloyd F 55 5 14 20 12 8 24 16 0 3	Lexington Lexington Tallahassee Lexington Lexington Knoxville Hodge Lexington Lexington Auburn Lexington Baton Rouge Athens	Oct 15 Oct 22 Oct 29 Nov 5 Nov 12 Nov 19 Nov 19 Sept 23 Sept 30 Oct 7 Oct 14 Oct 21 Oct 28 Nov 4 Nov 14
123 it: Blanton Collier Irv Goode - Won 3, Lost 5, Tied 2 Florida State* 0 Lexington Sept 22 Mississippi* 14 Jackson Sept 22 Auburn* 16 Lexington Oct 12 Detroit* 8 Detroit Oct 12		LSU* Georgia* Florida State Vanderbilt Xavier (Ohio) Tennessee CH: Blanton Collie TS: Jerry Eisaman, 1 — Won 5, Lo Miami (Fla)* Mississispi Miami (Fla)* Auburn Kansas State* LSU* Georgia Florida State	0 17 0 0 10 81 r Lloyd F 55 5 14 20 12 8 24 16 0 3	Lexington Lexington Tallahassee Lexington Lexington Knoxville dodge Lexington Lexington Auburn Lexington Baton Rouge Athens Lexington Nashville Lexington	Oct 15 Oct 22 Oct 29 Nov 5 Nov 12 Nov 19 Sept 23 Sept 30 Oct 7 Oct 14 Oct 21 Oct 28 Nov 4
Irv Goode - Won 3, Lost 5, Tied 2 Florida State* 0 Lexington Sept 22 Mississippi* 14 Jackson Sept 22 Auburn* 16 Lexington Oct 12 Detroit* 8 Detroit Oct 12		LSU* Georgia* Florida State Vanderbilt Xavier (Ohio) Tennessee S: Jerry Eisaman, 1 – Won 5, Lc Miami (Fla)* Mississippi* Auburn Kansas State* LSU* Georgia Florida State Vanderbilt	0 17 0 0 10 81 r Lloyd H 20 12 8 24 16 0 3 0 26	Lexington Lexington Tallahassee Lexington Lexington Knoxville dodge Lexington Lexington Auburn Lexington Baton Rouge Athens Lexington Nashville Lexington	Oct 15 Oct 22 Oct 29 Nov 5 Nov 12 Nov 19 Nov 19 Sept 23 Sept 30 Oct 7 Oct 14 Oct 21 Oct 28 Nov 4 Nov 14
Florida State* 0 Lexington Sept 22 Mississippi* 14 Jackson Sept 25 Auburn* 16 Lexington Oct 65 Detroit* 8 Detroit Oct 12		LSU* Georgia* Florida State Vanderbilt Xavier (Ohio) Tennessee S: Jerry Eisaman, 1 – Won 5, Lc Miami (Fla)* Mississipoi* Auburn Kansas State* LSU* Georgia Florida State Vanderbilt Xavier (Ohio) Tennessee	0 17 0 0 10 81 r Lloyd H 0 12 8 24 16 0 3 0 26 123	Lexington Lexington Tallahassee Lexington Lexington Knoxville dodge Lexington Lexington Auburn Lexington Baton Rouge Athens Lexington Nashville Lexington	Oct 15 Oct 22 Oct 29 Nov 5 Nov 12 Nov 19 Sept 23 Sept 30 Oct 7 Oct 14 Oct 21 Oct 28 Nov 4 Nov 11
Florida State* 0 Lexington Sept 22 Mississippi* 14 Jackson Sept 25 Auburn* 16 Lexington Oct 65 Detroit* 8 Detroit Oct 12	10 6	LSU* Georgia* Florida State Vanderbilt Xavier (Ohio) Tennessee CH: Blanton Collie 'S: Jerry Eisaman, 1 – Won 5, Lc Miami (Fla)* Mississippi* Auburn Kansas State* LSU* Georgia Florida State Vanderbilt Xavier (Ohio)	0 17 0 0 10 81 r Lloyd H 0 12 8 24 16 0 3 0 26 123	Lexington Lexington Tallahassee Lexington Lexington Knoxville dodge Lexington Lexington Auburn Lexington Baton Rouge Athens Lexington Nashville Lexington	Oct 15 Oct 22 Oct 29 Nov 5 Nov 12 Nov 19 Sept 23 Sept 30 Oct 7 Oct 14 Oct 21 Oct 28 Nov 4 Nov 11
Mississippi* 14 Jackson Sept 29 Auburn* 16 Lexington Oct 6 Detroit* 8 Detroit Oct 12	1 5	LSU* Georgia* Florida State Vanderbilt Xavier (Ohio) Tennessee CH: Blanton Collie TS: Jerry Eisaman, 1 – Won 5, Lo Miami (Fla)* Mississippi* Auburn Kansas State* LSU* Georgia Florida State Vanderbilt Xavier (Ohio) Tennessee CH: Blanton Collie T: Irv Goode	0 17 0 0 0 10 81 r Lloyd F 14 20 12 8 24 16 0 26 123 r	Lexington Lexington Tallahassee Lexington Lexington Knoxville Hodge Lexington Lexington Auburn Lexington Baton Rouge Athens Lexington Nashville Lexington Lexington	Oct 15 Oct 22 Oct 29 Nov 5 Nov 12 Nov 19 Sept 23 Sept 30 Oct 7 Oct 14 Oct 21 Oct 28 Nov 4 Nov 11
Auburn* 16 Lexington Oct 6 Detroit* 8 Detroit Oct 12		LSU* Georgia* Florida State Vanderbilt Xavier (Ohio) Tennessee CH: Blanton Collie TS: Jerry Eisaman, 1 – Won 5, Lo Miami (Fla)* Mississippi* Auburn Kansas State* LSU* Georgia Florida State Vanderbilt Xavier (Ohio) Tennessee CH: Blanton Collie T: Irv Goode	0 17 0 0 0 10 81 r Lloyd F 14 20 12 8 24 16 0 26 123 r D St 5, 5 St 5, 5	Lexington Lexington Tallahassee Lexington Lexington knoxville dodge Lexington Auburn Lexington Baton Rouge Athens Lexington Nashville Lexington Nashville Lexington	Oct 15 Oct 22 Oct 29 Nov 5 Nov 12 Nov 19 Sept 23 Sept 30 Oct 7 Oct 14 Oct 21 Oct 28 Nov 4 Nov 11
Detroit* 8 Detroit Oct 12		LSU* Georgia* Florida State Vanderbilt Xavier (Ohio) Tennessee CH: Blanton Collie TS: Jerry Eisaman, 1 – Won 5, Lo Miami (Fla)* Mississippi* Auburn Kansas State* LSU* Georgia Florida State Vanderbilt Xavier (Ohio) Tennessee CH: Blanton Collie T: Irv Goode 2 – Won 3, Lo	0 17 0 0 0 10 81 r Lloyd F 5 14 20 12 8 24 16 0 3 0 26 123 r St55 , 0	Lexington Lexington Tallahassee Lexington Lexington Knoxville Hodge Lexington Auburn Lexington Baton Rouge Athens Lexington Mashville Lexington Lexington Lexington Lexington Lexington Lexington Lexington	Oct 15 Oct 22 Oct 29 Nov 5 Nov 7 Nov 12 Nov 19 Sept 23 Sept 30 Oct 7 Oct 14 Oct 28 Nov 4 Nov 11 Nov 18 Nov 25
	5	LSU* Georgia* Florida State Vanderbilt Xavier (Ohio) Tennessee CH: Blanton Collie S: Jerry Eisaman, 1 – Won 5, Lo Miami (Fla)* Mississippi* Auburn Kansas State* LSU* Georgia Florida State Vanderbilt Xavier (Ohio) Tennessee CH: Blanton Collie F: Irv Goode 2 – Won 3, Lo Florida State*	0 17 0 0 0 10 81 r Lloyd H 12 8 24 16 0 12 8 24 16 0 12 3 0 26 123 r 14 20 123 123 14 123 14 123 14 123 14 123 14 123 14 123 14 123 14 123 14 123 14 123 14 123 14 123 14 123 123 123 14 123 123 123 123 123 123 123 123	Lexington Lexington Tallahassee Lexington Lexington Knoxville Hodge Lexington Lexington Auburn Lexington Baton Rouge Athens Lexington Lexington Lexington Lexington Lexington	Oct 15 Oct 22 Oct 29 Nov 5 Nov 7 Nov 7 Nov 12 Nov 19 Sept 23 Sept 30 Oct 7 Oct 14 Oct 28 Nov 4 Nov 1 Nov 11 Nov 18 Nov 25 Sept 29 Sept 29 Sept 29 Oct 6 Sept 29 Sept 29 Sept 29 Oct 6 Sept 29 Sept 20 Sept 20
	1 5	LSU* Georgia* Florida State Vanderbilt Xavier (Ohio) Tennessee CH: Blanton Collie S: Jerry Eisaman, 1 – Won 5, Lt Miassissippi* Auburn Kansas State* LSU* Georgia Florida State Vanderbilt Xavier (Ohio) Tennessee CH: Blanton Collie E: Irv Goode 2 – Won 3, Lt Mississippi*	0 17 0 0 0 10 17 17 0 10 17 14 16 12 8 14 20 12 8 24 16 0 26 123 r 14 16 0 10 12 12 14 16 16 16 16 16 16 16 16 16 16	Lexington Lexington Tallahassee Lexington Lexington Knoxville lodge Lexington Lexington Baton Rouge Athens Lexington Nashville Lexington Lexington Lexington Lexington Lexington Lexington Lexington Lexington	Oct 15 Oct 22 Nov 5 Nov 12 Nov 19 Sept 23 Sept 23 Oct 7 Oct 14 Oct 21 Oct 28 Nov 4 Nov 11 Nov 25 Sept 22 Sept 29

COACH: Charlie Bradshaw CAPT: Tommy Simpson							
1963	3 – Won 3, Lo	ost 6.	Tied 1				
33	Virginia Tech*	14	Lexington	Sept 21			
7	Mississippi*	31	Lexington	Sept 28			
13	Auburn	14	Auburn	Oct 5			
35	Detroit*	18	Lexington	Oct 12			
7	LSU*	28	Baton Rouge	Oct 19			
14 14	Georgia Miami (Fla)	17 20	Lexington Lexington	Oct 26 Nov 2			
0	Vanderbilt	0	Nashville	Nov 9			
19	Baylor	7	Waco	Nov 16			
0	Tennessee	19	Lexington	Nov 23			
142		168					
	H: Charlie Bradsl Darrell Cox	naw					
1964	1 – Won 5, Lo	ost 5					
13	Detroit*	6	Lexington	Sept 19			
27	Mississippi	21	Jackson	Sept 26			
20 6	Auburn* Florida State	0 48	Lexington	Oct 3			
7	LSU*	48 27	Tallahassee Lexington	Oct 10 Oct 17			
7	Georgia	21	Athens	Oct 24			
21	West Virginia	26	Morgantown	Oct 31			
22	Vanderbilt	21	Lexington	Nov 7			
15	Baylor	17	Lexington	Nov 14			
12	Tennessee	7	Knoxville	Nov 21			
150	H: Charlie Bradsl	194					
	S: Jim Foley, Bill J						
1965							
7	Missouri	0	Columbia	Sept 18			
16 18	Mississippi* Auburn	7 23	Lexington Auburn	Sept 25 Oct 2			
26	Florida State*	23	Lexington	Oct 9			
21	LSU*	31	Baton Rouge	Oct 16			
28	Georgia*	10	Lexington	Oct 23			
28	West Virginia	8	Lexington	Oct 30			
34	Vanderbilt	0	Nashville	Nov 6			
21 3	Houston*	38 19	Houston	Nov 13			
202	Tennessee	160	Lexington	Nov 20			
COAC	H: Charlie Bradsl S: Rick Norton, S	naw					
	5 - Won 3, L		Tied 1	C 17			
10 0	North Carolina* Mississippi*	0 17	Lexington Jackson	Sept 17 Sept 24			
17	Auburn*	7	Lexington	Oct 1			
0	Virginia Tech*	7	Lexington	Oct 8			
0	LSU*	30	Lexington	Oct 15			
15	Georgia	27	Athens	Oct 22			
14	West Virginia	14	Morgantown	Oct 29			
14	Vanderbilt	10	Lexington	Nov 5			
18	Houston	56	Lexington	Nov 12			
19 107	Tennessee	28 196	Knoxville	Nov 19			
COAC	COACH: Charlie Bradshaw CAPTS: Rich Machel, Larry Seiple						
1967 10	<u>1967 – Won 2, Lost 8</u> 10 Indiana 12 Bloomington Sept 23						
10	Indiana Mississippi	26	Bloomington Lexington	Sept 23 Sept 30			
7	Auburn	48	Auburn	Oct 7			
14	Virginia Tech*	24	Lexington	Oct 14			
date	dention Colonia		100 March 100 - 10	-			

10

101

Knoxville

LSU*	30	Baton Rouge	Oct 21
Georgia*	31	Lexington	Oct 28
West Virginia	7	Lexington	Nov 4
Vanderbilt	7	Nashville	Nov 11
Florida	28	Gainesville	Nov 18
Tennessee	17	Lexington	Nov 25
	230		

COACH: Charlie Bradshaw

CAPTS: Kerry Curling, Doug Van Meter

1968 – Won 3, Lost 7

7 7

22

12

12

7

111

Nov 24

141		206		
7	Tennessee	24	Knoxville	Nov 23
14	Florida	16	Lexington	Nov 16
0	Vanderbilt	6	Lexington	Nov 9
35	West Virginia	16	Morgantown	Nov 2
14	Georgia*	35	Lexington	Oct 26
3	LSU*	13	Baton Rouge	Oct 19
35	Oregon State*	34	Lexington	Oct 12
7	Auburn*	26	Lexington	Oct 5
14	Mississippi	30	Jackson	Sept 28
12	Missouri	6	Lexington	Sept 21

COACH: Charlie Bradshaw CAPTS: Jeff Van Note, Dennis Drinnen

1969 - Won 2, Lost 8

	· ····-, -			
30	Indiana	58	Lexington	Sept 20
10	Mississippi*	9	Lexington	Sept 27
3	Auburn	44	Auburn	Oct 4
7	Virginia Tech	6	Blacksburg	Oct 11
10	LSU*	37	Lexington	Oct 18
0	Georgia	30	Athens	Oct 25
6	West Virginia	7	Lexington	Nov 1
6	Vanderbilt	42	Nashville	Nov 8
6	Florida	31	Gainesville	Nov 15
26	Tennessee	31	Lexington	Nov 22
104		295		
COAC	CH: John Ray			

CAPTS: Wilbur Hackett, Bill Duke

1970 - Won 2, Lost 9

10	North Carolina	20	Chapel Hill	Sept 12
16	Kansas State	3	Lexington	Sept 19
17	Mississippi	20	Jackson	Sept 26
15	Auburn	33	Lexington	Oct 3
6	Utah State*	35	Lexington	Oct 10
7	LSU*	14	Baton Rouge	Oct 17
3	Georgia*	19	Lexington	Oct 24
27	N.C. State	2	Lexington	Oct 31
17	Vanderbilt	18	Lexington	Nov 7
13	Florida	24	Tampa	Nov 14
0	Tennessee	45	Knoxville	Nov 21
131		233		
COAC	CH: John Ray			
САРТ	S: Game Captains			

1971 - Won 3, Lost 8 13 Clemson Clemson Sept 11 10 8 Indiana 26 34 Bloomington Sept 18 20 Mississippi Lexington Sept 25 Auburn 38 Auburn Oct 2 6 6 Ohio Univ.* 35 Lexington Oct 9 17 Lexington Athens Oct 16 Oct 23 13 LSU* 34 Georgia Virginia Tech 0 33 27 Lexington Oct 30 14 Vanderbilt 7 Nashville Nov 6 35 24 Florida Gainesville Nov 13 21 7 Tennessee Lexington Nov 20 144 284 COACH: John Ray

CAPTS	S: Dan	Neal, Jo	pe Federspiel

1972 – Won 3, Lost 8

25	Villanova	7	Lexington	Sept 16
0	Alabama*	35	Birmingham	Sept 23
34	Indiana	35	Lexington	Sept 30
17	Miss. State*	13	Lexington	Oct 7
20	North Carolina	31	Chapel Hill	Oct 14
0	LSU*	10	Baton Rouge	Oct 21
7	Georgia	13	Lexington	Oct 28
7	Tulane*	18	New Orleans	Nov 4
14	Vanderbilt	13	Lexington	Nov 11
0	Florida	40	Gainesville	Nov 18
7	Tennessee	17	Knoxville	Nov 25
131		232		

COACH: John Ray

CAPTS: Dan Neal, Earl Swindle

1973 - Won 5, Lost 6

	5 W 011 5 , E0	31.0		
31	Virginia Tech	26	Lexington	Sept 15
14	Alabama	28	Lexington	Sept 22
3	Indiana	17	Bloomington	Sept 29
42	Miss. State*	14	Jackson	Oct 6
10	North Carolina*	16	Lexington	Oct 13
21	LSU*	28	Baton Rouge	Oct 20
12	Georgia	7	Athens	Oct 27
34	Tulane	7	Lexington	Nov 3
27	Vanderbilt	17	Nashville	Nov 10
18	Florida	20	Gainesville	Nov 17
14	Tennessee	16	Lexington	Nov 24
226		196		

COACH: Fran Curci

CAPTS: Ray Barga, Frank LeMaster


1974 – Won 6, Lost 5

38	Virginia Tech	7	Blacksburg	Sept 14	
3	West Virginia	16	Morgantown	Sept 21	
28	Indiana	22	Lexington	Sept 28	
10	Miami (Ohio)*	14	Lexington	Oct 5	
13	Auburn	31	Auburn	Oct 12	
20	LSU*	13	Lexington	Oct 19	
20	Georgia*	24	Lexington	Oct 26	
30	Tulane*	7	New Orleans	Nov 2	
38	Vanderbilt	12	Lexington	Nov 9	
41	Florida	24	Lexington	Nov 16	
7	Tennessee	24	Knoxville	Nov 23	
248		194			
COAG	COACH: Fran Curci				
CAPTS: Mike Fanuzzi, Tom Ehlers					

1975 – Won 2, Lost 8, Tied 1				
27	Virginia Tech	8	Lexington	Sept 13
10	Kansas	14	Lexington	Sept 20
10	Maryland	10	Lexington	Sept 27
3	Penn State	10	Univ. Park	Oct 4
9	Auburn*	15	Lexington	Oct 11
14	LSU*	17	Baton Rouge	Oct 18
13	Georgia	21	Athens	Oct 25
23	Tulane	10	Lexington	Nov 1
3	Vanderbilt	13	Nashville	Nov 8
7	Florida	48	Gainesville	Nov 15
13	Tennessee	17	Lexington	Nov 22
132		183		
COACH: Fran Curci				
CAPTS: Wally Pesuit, Tom Ranieri				

1976 – Won 9, Lost 3

38	Oregon State	13	Lexington	Sept 11
16	Kansas	37	Lawrence	Sept 18
14	West Virginia	10	Lexington	Sept 25
22	Penn State	6	Lexington	Oct 2
F-1	Miss. State	0	Jackson	Oct 9
21	LSU*	7	Lexington	Oct 16



1976 SEC Champions, Peach Bowl Champions

7

25

0

14

Lexington

Lexington

Athens

Miami

7

17

7

9

212

Georgia

Xavier

Miami (Fla).

Vanderbilt



Oct 27

Nov 2

Nov 10

Nov 17

7	Georgia*	31	Lexington	Oct 23		
14	Maryland	24	College Park	Oct 30		
14	Vanderbilt	0	Lexington	Nov 6		
28	Florida	9	Lexington	Nov 13		
7	Tennessee	0	Knoxville	Nov 20		
	SEC CHAMPIONS					
	PEA	ACH BO	OWL			
21	North Carolina	0	Atlanta	Dec 31		
203		137				
COACH: Fran Curci						
CAPT	S: Game Captains					

1977-Won 10, Lost 1

10	North Carolina	7	Lexington	Sept 10
6	Baylor	21	Waco	Sept 17
28	West Virginia	13	Lexington	Sept 24
24	Penn State	20	Univ. Park	Oct 1
23	Miss. State*	7	Lexington	Oct 8
33	LSU*	13	Baton Rouge	Oct 15
33	Georgia	0	Athens	Oct 22
32	Virginia Tech*	0	Lexington	Oct 29
28	Vanderbilt	6	Nashville	Nov 5
14	Florida	7	Gainesville	Nov 12
21	Tennessee	17	Lexington	Nov 19
252		111		
COAC	CH: Fran Curci			

CAPTS: Game Captains

1978 - Won 4, Lost 6, Tied 1

14	South Carolina*	14	Columbia	Sept 16	
25	Baylor	21	Lexington	Sept 23	
3	Maryland	20	Coll. Park	Sept 30	
0	Penn State*	30	Lexington	Oct 7	
24	Mississippi	17	Oxford	Oct 14	
0	LSU*	21	Lexington	Oct 21	
16	Georgia*	17	Lexington	Oct 28	
28	Virginia Tech	0	Blacksburg	Nov 4	
53	Vanderbilt	2	Lexington	Nov 11	
16	Florida	18	Lexington	Nov 18	
14	Tennessee	29	Knoxville	Nov 25	
193		189			
COAC	COACH: Fran Curci				
CADT	CARTS: Come Contains				

CAPTS: Game Captains

1979 - Won 5. Lost 6

1.57	5 44011 5, 60	510		
14	Miami (Ohio)	15	Lexington	Sept 15
10	Indiana	18	Bloomington	Sept 22
14	Maryland	7	Lexington	Sept 29
6	West Virginia	10	Morgantown	Oct 6
14	Mississippi*	3	Lexington	Oct 13
19	LSU*	23	Baton Rouge	Oct 20
6	Georgia	20	Athens	Oct 27
20	Bowling Green	14	Lexington	Nov 3
29	Vanderbilt	10	Nashville	Nov 10
31	Florida	3	Gainesville	Nov 17
17	Tennessee	20	Lexington	Nov 24
180		143		

COACH: Fran Curci CAPTS: Mike Shutt, Lester Boyd

1980 – Won 3, Lost 8				
17	Utah State	10	Lexington	Sept 6
7	Oklahoma	29	Norman	Sept 13
30	Indiana	36	Lexington	Sept 20
21	Bowling Green	20	Lexington	Sept 27
0	Alabama	45	Birmingham	Oct 4
10	LSU*	17	Lexington	Oct 11
0	Georgia*	27	Lexington	Oct 18
22	Tulane*	24	New Orleans	Nov 1
31	Vanderbilt	10	Lexington	Nov 8
15	Florida	17	Lexington	Nov 15
14	Tennessee	45	Knoxville	Nov 22
167		280		


COACH: Fran Curci CAPTS: Ken Roark, Tim Gooch

1981 - Won 3, Lost 8

134		222		
21	Tennessee	10	Lexington	Nov 21
12	Florida	33	Gainesville	Nov 14
17	Vanderbilt	10	Nashville	Nov 7
3	Virginia Tech*	29	Lexington	Oct 31
0	Georgia	21	Athens	Oct 24
10	LSU*	24	Baton Rouge	Oct 17
14	South Carolina*	28	Lexington	Oct 10
3	Clemson	21	Lexington	Oct 3
16	Kansas	21	Lawrence	Sept 26
10	Alabama	19	Lexington	Sept 19
28	N. Texas State	6	Lexington	Sept 5

COACH: Fran Curci

CAPTS: Jim Campbell, Greg Long



1984 Hall of Fame Bowl Champions

198	2 – Won 0, L	ost 10), Tied 1	
9	Kansas State	23	Manhattan	Sept 11
8	Oklahoma	29	Lexington	Sept 18
13	Kansas	13	Lexington	Sept 25
6	Clemson	24	Clemson	Oct 2
3	Auburn	18	Auburn	Oct 9
10	LSU*	34	Lexington	Oct 16
14	Georgia*	27	Lexington	Oct 23
3	Virginia Tech	29	Blacksburg	Oct 30
10	Vanderbilt	23	Lexington	Nov 6
13	Florida	39	Lexington	Nov 13
7	Tennessee	28	Knoxville	Nov 20
96		287		

COACH: Jerry Claiborne

CAPTS: John Maddox, Andv Molls

1983 - Won 6, Lost 5, Tied 1

31	Central Michigan	14	Lexington	Sept 3
31	Kansas State	12	Lexington	Sept 10
24	Indiana	13	Lexington	Sept 17
26	Tulane	14	Lexington	Sept 24
21	Auburn*	49	Lexington	Oct 8
21	LSU*	13	Baton Rouge	Oct 15
21	Georgia	47	Athens	Oct 22
13	Cincinnati*	13	Lexington	Oct 29
17	Vanderbilt*	8	Nashville	Nov 5
7	Florida	24	Gainesville	Nov 12
0	Tennessee	10	Lexington	Nov 19
	HALL OF	FAME	BOWL	
16	West Virginia*	20	Birmingham	Dec 22
228		237		
COACH: Jerry Claiborne				

CAPTS: Ron Boiald, Scott Schroeder

1984 – Won 9, Lost 3

100		Jaco		
42	Kent State	0	Lexington	Sept 8
48	Indiana	14	Bloomington	Sept 15
30	Tulane	26	New Orleans	Sept 22
27	Rutgers*	14	Lexington	Oct 6
17	Miss. State	13	Starkville	Oct 13
10	LSU	36	Lexington	Oct 20
7	Georgia	37	Lexington	Oct 27
31	N. Texas State	7	Lexington	Nov 3
27	Vanderbilt	18	Lexington	Nov 10
17	Florida	25	Lexington	Nov 17
17	Tennessee	12	Knoxville	Nov 24
	HALLC	of Fame	BOWL	
20	Wisconsin*	19	Birmingham	Dec 29
293		221		
COAC	H: Jerry Claiborn	e		

CAPTS: Oliver White, Dave Thompson

1985 – Won 5. Lost 6

100	1905 WOILS, LOSCO					
26	Bowling Green	30	Lexington	Sept 14		
16	Tulane	11	Lexington	Sept 21		
27	Cincinnati	7	Lexington	Sept 28		
26	Clemson*	7	Lexington	Oct 5		
33	Miss. State*	19	Lexington	Oct 12		
0	LSU*	10	Baton Rouge	Oct 19		
6	Georgia	26	Athens	Oct 26		
23	E. Tennessee St.	13	Lexington	Nov 2		
24	Vanderbilt	31	Nashville	Nov 9		
13	Florida	15	Gainesville	Nov 16		
0	Tennessee	42	Lexington	Nov 23		
194		211				
~~~~	COACILY Lawrence Clark and a					

COACH: Jerry Claiborne

CAPTS: Ken Pietrowiak, Jon Dumbauld

<u>1986 – Won 5, Lost 5, Tied 1</u>				
16	Rutgers	16	Lexington	Sept 13
37	Kent State	12	Lexington	Sept 20
37	Cincinnati	20	Cincinnati	Sept 27
32	So. Mississippi*	0	Lexington	Oct 4
13	Mississippi	33	Jackson	Oct 11
16	LSU*	25	Lexington	Oct 18
9	Georgia*	31	Lexington	Oct 25
15	Virginia Tech	17	Blacksburg	Nov 1
34	Vanderbilt	22	Lexington	Nov 8
10	Florida	3	Lexington	Nov 15
9	Tennessee	28	Knoxville	Nov 22
228		187		

## COACH: Jerry Claiborne

CAPTS: Bill Ransdell. Tom Wilkins

## 1987 - Won 5. Lost 6

120	7 – WOII 5, L	USL U		
41	Utah State	0	Lexington	Sept 12
34	Indiana	15	Lexington	Sept 19
18	Rutgers*	19	E. Rutherford	Sept 26
28	Ohio Univ.	0	Lexington	Oct 3
35	Mississippi*	6	Lexington	Oct 10
9	LSU	34	Baton Rouge	Oct 17
14	Georgia	17	Athens	Oct 24
14	Virginia Tech*	7	Lexington	Oct 31
29	Vanderbilt	38	Nashville	Nov 7
14	Florida	27	Gainesville	Nov 14
22	Tennessee	24	Lexington	Nov 21
258		187		

#### COACH: Jerry Claiborne

CAPTS: Jeff Kremer, Dermontti Dawson

## 1988 - Won 5, Lost 6

217		200		
24	Tennessee	28	Knoxville	Nov 19
19	Florida	24	Lexington	Nov 12
14	Vanderbilt*	13	Lexington	Nov 5
24	So. Illinois*	10	Lexington	Oct 29
16	Georgia	10	Lexington	Oct 22
12	LSU*	15	Baton Rouge	Oct 15
27	Alabama	31	Lexington	Oct 1
38	Kent State	14	Lexington	Sept 24
15	Indiana	36	Bloomington	Sept 17
10	Auburn	20	Auburn	Sept 10
18	Central Michigan	7	Lexington	Sept 3

## COACH: Jerry Claiborne

CAPTS: Bo Smith, Chris Chenault

## 1989 - Won 6, Lost 5

120	9 – WUII 0, LU	JSL D		
17	Indiana	14	Lexington	Sept 9
13	North Carolina	6	Lexington	Sept 16
3	Alabama	15	Tuscaloosa	Sept 23
12	Auburn	24	Lexington	Oct 7
33	Rutgers*	26	Lexington	Oct 14
27	LSU*	21	Lexington	Oct 21
23	Georgia	34	Athens	Oct 28
31	Cincinnati	0	Lexington	Nov 4
15	Vanderbilt	11	Nashville	Nov 11
28	Florida	38	Gainesville	Nov 18
10	Tennessee	31	Lexington	Nov 25

<del>K</del>

#### 212 220 COACH: Jerry Claiborne

CAPTS: Andy Murray, Oliver Barnett

COACH: Bill Curry

7 Georgia* 40 Lexington Miss. State* 37 36 Lexington Vanderbilt 20 7 Lexington 13 Cincinnati 17 Cincinnati 13 Tennessee 34 Knoxville 207 280

COACH: Bill Curry

1990 - Won 4, Lost 7

North Carolina

Rutgers*

Ole Miss

Georgia*

Vanderbilt

Tennessee

1991 – Won 3, Lost 8

Miami (Ohio)*

Kent State*

Mississippi*

Miss. State

Georgia

Cincinnati

Vanderbilt

Tennessee

1992 - Won 4, Lost 7

Central Michigan*14

COACH: Bill Curry CAPTS: Greg Lahr, Joey Couch

Indiana*

So. Carolina

Mississippi*

COACH: Bill Curry

Miss. State* LSU*

Central Michigan 17

Lexington

Lexington

Chapel Hill

Lexington

Lexington

Lexington

Lexington

Knoxville

Lexington

Lexington

Lexington

Starkville

Lexington

Lexington

Nashville

Gainesville

Lexington

Lexington

Gainesville

Lexington

Lexington

Baton Rouge

Oxford

Athens

Bloomington Sept 21

Baton Rouge

Oxford

E. Rutherford

24

45

16

35

15

30

24

21

47

42

316

20

13

6

35

31

29

49

17 17

35

16

268

35

25

9

24

25

CAPTS: Freddie Maggard, Randy Holleran

Sept 1

Sept 8

Sept 15

Sept 22

Oct 6

Oct 13

Oct 20

Oct 27

Nov 10

Nov 17

Nov 24

Sept 7

. Sept 28

Oct 5

Oct 12

Oct 19

Oct 26

Nov 2

Nov 9

Nov 16

Nov 23

Sept 5

Sept 12

Sept 19

Sept 26

Oct 3

Oct 17

Oct 24

Oct 31

Nov 7

Nov 14

Nov 21

213

20

8

24 Indiana

13

29

17

20

26

28

15 Florida

28

228

23

10 Indiana

24

14

6

26 LSU

27

20

7

26 Florida

7

190

21

19 Florida

37

13

14


27 LSU*

CAPTS: Pookie Jones, Dean Wells, Travis Powers

1993 – Won 6, Lost 6						
35	Kent*	0	Lexington	Sept 4		
20	Florida*	24	Lexington	Sept 11		
8	Indiana	24	Bloomington	Sept 18		
21	South Carolina*	17	Columbia	Sept 23		
21	Mississippi* (HC)	0	Lexington	Oct 2		
35	LSU*	17	Lexington	Oct 16		
28	Georgia	33	Athens	Oct 23		
26	Miss. State	17	Starkville	Oct 30		
7	Vanderbilt	12	Nashville	Nov 6		
6	East Carolina	3	Lexington	Nov 13		
0	Tennessee	48	Lexington	Nov 20		
PEACH BOWL						
13	Clemson*	14	Atlanta	Dec. 31		
207		195				



**KENTUCKY** 



1993 Peach Bowl Team

## 1994 - Won 1. Lost 10

100		31 10	,	
20	Louisville*	14	Lexington	Sept 3
7	Florida	73	Gainesville	Sept 10
29	Indiana*	59	Lexington	Sept 17
9	South Carolina*	23	Lexington	Sept 24
14	Auburn*	41	Auburn	Sept 29
13	LSU*	17	Baton Rouge	Oct 15
30	Georgia*	34	Lexington	Oct 22
7	Miss. State*	47	Lexington	Oct 29
6	Vanderbilt	24	Lexington	Nov 5
14	NE Louisiana	21	Lexington	Nov 12
0	Tennessee	52	Knoxville	Nov 19
149		405		

COACH: Bill Curry

CAPTS: Mark Askin, Melvin Johnson, Robert Stinson, Randy Wyatt

1995 –	Won 4,	Lost 7

223		269		
31	Tennessee	34	Lexington	Nov 18
33	Cincinnati	14	Lexington	Nov 11
10	Vanderbilt	14	Nashville	Nov 4
32	Miss. State	42	Starkville	Oct 28
3	Georgia	12	Athens	Oct 21
24	LSU*	16	Lexington	Oct 14
21	Auburn*	42	Lexington	Sept 30
35	South Carolina	30	Columbia	Sept 23
17	Indiana	10	Bloomington	Sept 16
7	Florida*	42	Lexington	Sept 9
10	Louisville*	13	Lexington	Sept 2

223 COACH: Bill Curry

214

CAPTS: Barry Jones, Mike Schlegel, David Snardon, James Tucker

## 1996 - Won 4, Lost 7

14	Louisville*	38	Lexington	Aug 31
3	Cincinnati	24	Cincinnati	Sept 7
3	Indiana*	0	Lexington	Sept 21
0	Florida	65	Gainesville	Sept 28
7	Alabama	35	Tuscaloosa	Oct 5
14	South Carolina*	25	Lexington	Oct 12
14	LSU*	41	Baton Rouge	Oct 19

KENTUCKY.

24	Georgia*	17	Lexington	Oct 26		
24	Miss. State	21	Lexington	Nov 9		
25	Vanderbilt	0	Lexington	Nov 16		
10	Tennessee	56	Knoxville	Nov 23		
138		322				
COACH: Bill Curry						
CAPTS: Billy Jack Haskins, Van Hiles						

#### <u>1</u>997 – Won 5. Lost 6

199	1997 – Won 5, Lost 6						
38	Louisville	24	Lexington	Aug 30			
27	Miss. State	35	Starkville	Sept 6			
49	Indiana	7	Bloomington	Sept 20			
28	Florida	55	Lexington	Sept 27			
40	Alabama* (OT)	34	Lexington	Oct 4			
24	South Carolina	38	Columbia	Oct 11			
49	NE Louisiana*	14	Lexington	Oct 18			
13	Georgia	23	Athens	Oct 25			
28	LSU*	63	Lexington	Nov 1			
21	Vanderbilt	10	Nashville	Nov 15			
31	Tennessee	59	Lexington	Nov 22			
348		362					

COACH: Hal Mumme

CAPTS: Tremayne Martin, John Schlarman, Littleton Ward

## 1998 - Won 7, Lost 5

1000	, ,,,,,,,,,,,,,,,,,,,,,,,,,,,,,,,,,,,,,			
68	Louisville	34	Louisville	Sept 5
52	Eastern Kentucky	7	Lexington	Sept 12
31	Indiana	27	Lexington	Sept 19
35	Florida	51	Gainesville	Sept 26
20	Arkansas*	27	Little Rock	Oct 3
33	South Carolina*	28	Lexington	Oct 10
39	LSU*	36	Baton Rouge	Oct 17
26	Georgia	28	Lexington	Oct 24
37	Miss. State*	35	Lexington	Nov 7
55	Vanderbilt	17	Lexington	Nov 14
21	Tennessee	59	Knoxville	Nov 21
	OUTB	ACK E	BOWL	
14	Penn State	26	Tampa	Jan 1
431		375		
COAC	H: Hal Mumme			

CAPTS: Tim Couch, Jeff Snedegar

PIS:	IIm	coucn,	јеп	Sneo	legar

뜏

1999 – Won 6, Lost 6					
28	Louisville	56	Lexington	Sept 4	
45	Connecticut	14	Lexington	Sept 11	
44	Indiana	35	Bloomington	Sept 18	
10	Florida*	38	Lexington	Sept 25	
31	Arkansas	20	Lexington	Oct 2	
30	South Carolina	10	Columbia	Oct 9	
31	LSU	5	Lexington	Oct 16	
34	Georgia	49	Athens	Oct 23	
22	Miss. State*	23	Starkville	Nov 4	
19	Vanderbilt*	17	Nashville	Nov 13	
21	Tennessee	56	Lexington	Nov 20	
HOMEPOINT.COM MUSIC CITY BOWL					
13	Syracuse	20	Nashville	Dec 29	

## 328

White

COACH: Hal Mumme CAPTS: Dusty Bonner, George Massey, Marlon McCree, Jeff Snedegar, Anwar Stewart, Anthony


343

## 2000 – Won 2, Lost 9

2000	0 www.z, L0	31.5		
34	Louisville* (OT)	40	Louisville	Sept 2
27	South Florida	9	Lexington	Sept 9
41	Indiana*	34	Lexington	Sept 16
31	Florida	59	Gainesville	Sept 23
17	Mississippi*	35	Oxford	Sept 30
17	South Carolina*	20	Lexington	Oct 7
0	LSU	34	Baton Rouge	Oct 14
30	Georgia	34	Lexington	Oct 21
17	Miss. State	35	Lexington	Nov 4
20	Vanderbilt	24	Lexington	Nov 11
20	Tennessee	59	Knoxville	Nov 18
254		383		

#### COACH: Hal Mumme

CAPTS: Willie Gary, Derek Homer, Eric Kelly, Quentin McCord, Marlon McCree, Jimmy Robinson, Grayson Smith, Omar Smith



Outback Bowl Team – 1998 Season

# KENTUCKY RECORDS



2006 Gaylord Hotels Music City Bowl Champions

2001 – Won 2, Lost 9					
10	Louisville	36	Lexington	Sept 1	
28	Ball State	20	Lexington	Sept 8	
10	Florida	44	Lexington	Sept 22	
31	Mississippi	42	Lexington	Sept 29	
6	South Carolina	42	Columbia	Oct 6	
25	LSU*	29	Lexington	Oct 13	
29	Georgia	43	Athens	Oct 20	
14	Miss. State	17	Starkville	Nov 3	
56	Vanderbilt	30	Nashville	Nov 10	
35	Tennessee	38	Lexington	Nov 17	
15	Indiana	26	Bloomington	Dec 1	
259		367			
COACH: Guy Morriss					

CAPTS: Dougie Allen, Ronnie Riley

2002 - Won 7 Lost 5

200	2002 – Won 7, Lost 5					
22	Louisville*	17	Louisville	Sept 1		
77	Texas-El Paso	17	Lexington	Sept 7		
27	Indiana*	17	Lexington	Sept 14		
44	Middle Tennesse	e22	Lexington	Sept 21		
34	Florida	41	Gainesville	Sept 28		
12	South Carolina*	16	Lexington	Oct 12		
29	Arkansas	17	Fayetteville	Oct 19		
24	Georgia	52	Lexington	Oct 26		
45	Miss. State	24	Starkville	Nov 2		
30	LSU	33	Lexington	Nov 9		
41	Vanderbilt	21	Lexington	Nov 16		
0	Tennessee	24	Knoxville	Nov 30		
385		301				

COACH: Guy Morriss

CAPTS: Jared Lorenzen, Glenn Pakulak, Ronnie Riley

200	3 – Won 4, Los	st 8		
24	Louisville*	40	Lexington	Aug 31
37	Murray State*	6	Lexington	Sept 6
17	Alabama*	27	Tuscaloosa	Sept 13
34	Indiana	17	Bloomington	Sept 20
21	Florida	24	Lexington	Sept 27
21	South Carolina*	27	Columbia	Oct 9
35	Ohio*	14	Lexington	Oct 18
42	Miss. State	17	Lexington	Oct 25
63	Arkansas* (7 OT)	71	Lexington	Nov 1
17	Vanderbilt	27	Nashville	Nov 15
10	Georgia	30	Athens	Nov 22
7	Tennessee	20	Lexington	Nov 29
328		321		

COACH: Rich Brooks

CAPTS: Jared Lorenzen, Vincent "Sweet Pea" Burns

2004 – Won 2, Lost 9				
0	Louisville	28	Louisville	Sept 5
51	Indiana*	32	Lexington	Sept 18
3	Florida	20	Gainesville	Sept 25
16	Ohio*	28	Lexington	Oct 2
17	Alabama	45	Lexington	Oct 9
7	South Carolina*	12	Lexington	Oct 16
10	Auburn	42	Auburn	Oct 23
7	Miss. State	22	Starkville	Oct 30
17	Georgia	62	Lexington	Nov 6
14	Vanderbilt	13	Lexington	Nov 13
31	Tennessee	37	Knoxville	Nov 27
173		341		
COACH: Rich Brooks				
CAPTS: Shane Boyd, Vincent "Sweet Pea" Burns				

2005 – Won 3, Lost 8					
24	Louisville	31	Lexington	Sept 4	
41	Idaho State*	29	Lexington	Sept 10	
14	Indiana	38	Bloomington	Sept 17	
28	Florida	49	Lexington	Sept 24	
16	South Carolina	44	Columbia	Oct 8	
7	Mississippi	13	Oxford	Oct 22	
13	Miss. State*	7	Lexington	Oct 29	
27	Auburn	49	Lexington	Nov 5	
48	Vanderbilt	43	Nashville	Nov 12	
13	Georgia	45	Athens	Nov 19	
8	Tennessee	27	Lexington	Nov 26	
239		375			

COACH: Rich Brooks CAPTS: Muhammad Abdullah, Tommy Cook

59

7

14

26

24

49

31

20

26

17

GAYLORD HOTELS MUSIC CITY BOWL

20

369

Louisville

Lexington

Lexington

Gainesville

Lexington

Lexington

Lexington

Lexington

Lexington Knoxville

Nashville

Baton Rouge Starkville

Sept 3

Sept 9

Sept 16 Sept 23

. Sept 30

Oct 14

Oct 28

Nov 4

Nov 11

Nov 18

Nov 25

Dec 29

Oct 7

2006 - Won 8, Lost 5

Central Michigan*36

Louisiana-Monroe40

South Carolina* LSU*

Miss. State

Vanderbilt

Tennessee

Clemson

Georgia

Louisville*

Ole Miss*

Florida*

Texas State*

28

41

31

7

45

17

0

34

24

38

42

12

28 **347** 

COACH: Rich Brooks

CAPTS: Keenan Burton, Lamar Mills

2007 - Won 8. Lost 5


200	/ - WOIL 8, LUS	31.3		
51	Eastern Kentucky	*10	Lexington	Sept 1
56	Kent State*	20	Lexington	Sept 8
40	Louisville*	34	Lexington	Sept 15
42	Arkansas*	29	Fayetteville	Sept 22
45	Florida Atlantic	17	Lexington	Sept 29
23	South Carolina*	38	Columbia	Oct 4
43	LSU (3 OT)	37	Lexington	Oct 13
37	Florida	45	Lexington	Oct 20
14	Mississippi State	31	Lexington	Oct 27
27	Vanderbilt	20	Nashville	Nov 10
13	Georgia	24	Athens	Nov 17
50	Tennessee (4 OT)	52	Lexington	Nov 24
GAYLORD HOTELS MUSIC CITY BOWL				
35	Florida State	28	Nashville	Dec 31
475		385		

COACH: Rich Brooks

CAPTS: Andre' Woodson, V	Nesley	Woodya	ird
--------------------------	--------	--------	-----

2008 – Won 7, Lost	6
--------------------	---

27	Louisville	2	Louisvile	Aug 31
38	Norfolk State*	3	Lexington	Sept 6
20	Middle Tennesse	e*14	Lexington	Sept 13
41	W. Kentucky*	3	Lexington	Sept 27
14	Alabama	17	Tuscaloosa	Oct 4
17	South Carolina	24	Lexington	Oct 11
21	Arkansas*	20	Lexington	Oct 18
5	Florida	63	Gainesville	Oct 25
14	Miss. State	13	Starkville	Nov 1
38	Georgia	42	Lexington	Nov 8
24	Vanderbilt*	31	Lexington	Nov 15



2007 Gaylord Hotels Music City Bowl Champions

215

# KENTUCKY RECORDS

31

0 17

Oct 16

WKU* (1 OT)

South Carolina*

Florida

ŦŁ.



### 2009 Liberty Bowl Champions – 2008 Season

Tennessee*	28	Knoxville	Nov 29	
AUTOZOI	NE LIBE	RTY BOWL		
East Carolina	19	Memphis	Jan 2	
	279			
COACH: Rich Brooks				
CAPTS: Braxton Kelley, Tony Dixon				
	AUTOZOI East Carolina CH: Rich Brooks	AUTOZONE LIBE East Carolina 19 279 CH: Rich Brooks	AUTOZONE LIBERTY BOWL East Carolina 19 Memphis 279 CH: Rich Brooks	

### 2009 - Won 7, Lost 6

42

31

7

20

26

24

31

Miami (Ohio)	0	Cincinnati	Sept 5
Louisville	27	Lexington	Sept 19
Florida*	41	Lexington	Sept 26
Alabama	38	Lexington	Oct 3
South Carolina	28	Columbia	Oct 10
Auburn*	14	Auburn	Oct 17
La-Monroe*	13	Lexington	Oct 24
Mississippi State	* 31	Lexington	Oct 31
Eastern Kentuck	y 12	Lexington	Nov 7
Vanderbilt	13	Nashville	Nov 14
Georgia*	27	Athens	Nov 21
Tennessee* (1 O	T)30	Lexington	Nov 28

13	Clemson	21	Nashville	Dec 27
339		295		
COAG	CH: Rich Brooks			

GAYLORD HOTELS MUSIC CITY BOWL

### CAPTS: Zipp Duncan, Corey Peters

2010 – Won 6, Lost 7						
23	Louisville	16	Louisville	Sept 4		
63	Western Ky.*	28	Lexington	Sept 11		
47	Akron*	10	Lexington	Sept 18		
14	Florida*	48	Gainesville	Sept 25		
35	Ole Miss	42	Oxford	Oct 2		
34	Auburn*	37	Lexington	Oct 9		

South Carolina* 28 Lexington

31	Georgia*	44	Lexington	Oct 23
17	Mississippi State*	24	Starkville	Oct 30
49	Char. Southern	21	Lexington	Nov 6
38	Vanderbilt	20	Lexington	Nov 13
14	Tennessee	24	Knoxville	Nov 27
	BBVA CO	MPA	SS BOWL	
10	Pittsburgh	27	Birmingham	Jan 8
339		295		
COAC	CH: Joker Phillips			
АРТ	S: DeQuin Evans, R	anda	all Cobb	
201	1 – Won 5, Los	st 7		
14	Western Ky.*	3	Nashville	Sept 1
27	Central Michigan	13	Lexington	Sept 10
17	Louisville*	24	Lexington	Sept 17
10	Florida*	48	Lexington	Sept 24
7	LSU	35	Baton Rouge	Oct 1
3	South Carolina	54	Columbia	Oct 8
38	Jacksonville State	14	Lexington	Oct 22
16	Mississippi State*	28	Lexington	Oct 29
30	Ole Miss	13	Lexington	Nov 5
8	Vanderbilt	38	Nashville	Nov 12
10	Georgia	19	Athens	Nov 19
10	Tennessee	7	Lexington	Nov 26
190		296		
OAO	CH: Joker Phillips			
АРТ	S: Stuart Hines, Da	nny ⁻	Trevathan	
	,			
201	2 – Won 2, Los	st 1	0	
14	Louisville	32	Louisville	Sept 2
47	Kent State*	14	Lexington	Sept 8
			-	

32

38

38

Lexington

Gainesville

Lexington

. Sept 15

Sept 22

Sept 29

14	Mississippi State	27	Lexington	Oct 6
7	Arkansas*	49	Fayetteville	Oct 13
24	Georgia*	29	Lexington	Oct 20
10	Missouri	33	Col.umbia	Oct 27
0	Vanderbilt	40	Lexington	Nov 3
34	Samford	3	Lexington	Nov 10
17	Tennessee	37	Knoxville	Nov 24
215		372		

COACH: Joker Phillips CAPTS: Matt Smith, Collins Ukwu

### 2013 - Won 2. Lost 10

201	5 – WUII Z, LU	21 11	,	
26	WKU*	35	Nashville	Aug 31
41	Miami (Ohio)	7	Lexington	Sept 7
13	Louisville	27	Lexington	Sept 14
7	Florida*	24	Lexington	Sept 28
28	South Carolina*	35	Columbia	Oct 5
7	Alabama*	48	Lexington	Oct 12
22	Mississippi State	* 28	Starkville	Oct 24
48	Alabama State *	14	Lexington	Nov 2
17	Missouri	48	Lexington	Nov 9
6	Vanderbilt	22	Nashville	Nov 16
17	Georgia*	59	Athens	Nov 23
13	Tennessee*	27	Lexington	Nov 30
246		374		

### COACH: Mark Stoops

CAPTS: Avery Williamson and game captains

2014 – Won 5, Lost 7						
59	UT Martin	14	Lexington	Aug 30		
20	Ohio	3	Lexington	Sept 6		
30	Florida* (3 OT)	36	Gainesville	Sept 13		
17	Vanderbilt	7	Lexington	Sept 27		
45	South Carolina*	38	Lexington	Oct 4		

48	ULM	14	Lexington	Oct 11
3	LSU*	41	Baton Rouge	Oct 18
31	Mississippi State	45	Lexington	Oct 25
10	Missouri	20	Columbia	Nov 1
31	Georgia	63	Lexington	Nov 8
16	Tennessee	50	Knoxville	Nov 15
40	Louisville	44	Louisville	Nov 29
350		375		

### COACH: Mark Stoops

CAPTS: Javess Blue, Alvin "Bud" Dupree, Za'Darius Smith, Jordan Swindle


### 2015 - Won 5, Lost 7

40	UL Lafayette*	33	Lexington	Sept 5
26	South Carolina*	22	Columbia	Sept 12
9	Florida*	14	Lexintgon	Sept 19
21	Missouri*	13	Lexington	Sept 26
34	Eastern Ky. (OT)*	27	Lexington	Oct 3
27	Auburn*	30	Lexington	Oct 15
16	Mississippi State*	42	Starkville	Oct 24
21	Tennessee*	52	Lexington	Oct 31
3	Georgia	27	Athens	Nov 7
17	Vanderbilt	21	Nashville	Nov 14
58	Charlotte*	10	Lexington	Nov 21
24	Louisville	38	Lexington	Nov 28
296			329	

### COACH: Mark Stoops

CAPTS: Farrington Huguenin, Josh Forrest, Patrick Towles, Jordan Swindle, Melvin Lewis, A.J. Stamps

* indicates night game



2011 BBVA Compass Bowl Team – 2010 Season

**KENTUCKY** 





# **DR. ELI CAPILOUTO, PRESIDENT**



Dr. Eli Capilouto became the 12th President of the University of Kentucky on July 1, 2011. Under his leadership, the \$3.5 billion flagship and land grant research university has gained significant momentum in fulfilling its multi-faceted mission of teaching, research, service and health care.

To embolden the institution's enduring legacy, Dr. Capilouto has led a process to enrich UK's academic experience by increasing institutional investments in student financial aid, developing the Lewis Honors College, expanding Living-Learning Communities, and rebuilding academic and community spaces. Because of his priorities, the University has enrolled nearly 400 National Merit, National Achievement and National Hispanic Scholars in the last several years – tripling the number of incoming Scholars and putting UK in the Top 10 public institutions enrolling these students.

**KENTUCKY** 

218

Under Dr. Capilouto's leadership, the University of Kentucky is undergoing a significant physical transformation of its academic, research, residential, health care and community spaces. Through partnership, increased philanthropy and effective financial management, UK is self-financing the vast majority of its more than \$1.9 billion infrastructure development.

Over the last five years, the University has completed, initiated or authorized construction on: 14 new residence halls; several dining facilities, including the 1,000-seat facility known as "the 90;" a \$65 million renovated and expanded Gatton College of Business and Economics supported by donors and private philanthropy; a new \$110 Academic Science Building financed, in-part, through a \$65 million partnership with UK Athletics; and a \$120 million revitalized Commonwealth Stadium funded with Athletics revenue; a renovated and expanded Nutter Training Center financed by philanthropy; a \$201 million renovation and expansion of the Student Center; \$150 million to continue the fit-out of Chandler Hospital; a new home for the School of Art and Visual Studies; a new \$265 million multi-disciplinary health sciences research facility in partnership with the state; and the renewal of the College of Law in partnership with donors and the state.

Research at the University of Kentucky is a dynamic enterprise encompassing a full spectrum of academic inquiry, including the humanities, social sciences, traditional scholarship and emerging technologies. UK's research faculty, staff and students are establishing UK as one of the nation's most prolific public research universities in the nation. In 2013, UK's Markey Cancer Center was designated as a National Cancer Center by the National Cancer Insti-



(from left) Athletics Director Mitch Barnhart, Coach Mark Stoops and President Eli Capilouto are shown here at Coach Stoops' introductory news conference.



Dr. Eli Capilouto is enhancing UK's multi-faceted mission of teaching, research, service and health care.

tute; placing UK among an elite group of 22 research universities with the triple crown of federal research awards: NCI-designation, the Clinical and Translational Sciences Award and a federally supported Alzheimer's Disease Center.

Essential to the service mission of the University of Kentucky is the advanced patient care and outreach provided by UK HealthCare. As the flagship academic-medical center in the region, UK serves patients through a network of health care professionals around the Commonwealth while providing acute, sub-specialty medical care at UK Chandler Hospital. In 2013, UK HealthCare was distinguished as a Top Performer by the Joint Commission, the largest medical accreditation body in the nation, and won a Rising Star Award from the University Health System Consortium.

A native of Montgomery, Alabama, Dr. Capilouto previously served as Provost of the University of Alabama-Birmingham (UAB) and Dean of the UAB School of Public Health -- a period of remarkable growth and transformation at one of the leading academic and health sciences institutions in the South.

Dr. Capilouto holds several undergraduate and graduate degrees from schools within the University of Alabama system, and a Doctorate in Health Policy and Management from Harvard University. He and his wife, Dr. Mary Lynne Capilouto (D.M.D.) a former Dean of the UAB School of Dentistry, have one daughter.







### ІМРАСТ.

It's a word that can have a meaning of stark suddenness, as when a streaking meteor slams into an object in outer space. Or, as in the case of University of Kentucky Athletics Director Mitch Barnhart, impact comes as the result of a stream of accomplishments and service that grows steadily through the test of time.

Now in his 15th year at UK, Barnhart's influence is felt not only in Wildcat athletics, but in conference and national forums as well.

Already having served on numerous committees and boards for the NCAA and the National Association of Collegiate Directors of Athletics (NACDA), Barnhart's national leadership will continue to expand as a new member of the NCAA Division I Men's Basketball Committee, which brings responsibility for selecting, seeding and bracketing teams, along with administration of the NCAA's highest-profile event.

With his extensive previous experience on the NCAA Division I Council, as chair of the NCAA Competition Oversight Committee and as a member of the NCAA Division I Baseball Committee, in addition to several other leadership groups, Barnhart is well-suited for his latest task.

On a league level, Barnhart has been active in Southeastern Conference projects. Of recent note is his work with the SEC Compliance Committee and the SEC Network Content Committee, which helped the highly successful launch of the largest new cable channel in television history.

Barnhart's acumen and achievements are being recognized. In 2015, he was named NCAA Division I Athletics Director of the Year, one of four Division I ADs selected for the honor, at the annual NACDA convention. Barnhart also was one of four finalists for the Athletics Director of the Year as chosen by the SportsBusiness Journal and he received the Sports Business Award from the Bluegrass Sports Commission.

It is no coincidence that Barnhart's multiple accolades came in the same year as the completion of his 15 by 15 by 15 Plan, an ambitious blueprint set in 2008 in which Kentucky would rank in the nation's top 15 athletic programs and win 15 conference or national championships by 2015. At the same time, Barnhart set a goal of a 3.0 composite grade-point average for UK student-athletes and an even greater commitment to community service by Wildcat athletes and staff. All of the goals presented bold, unprecedented challenges for UK Athletics.

The academic goal was first achieved in the spring semester of 2010 and has an active streak of eight consecutive 3.0 semesters, hitting a peak in spring 2014 with a school-record 3.218 composite GPA. Community service has risen to more than 4,000 hours annually and includes outreach to the Lexington area, the Commonwealth of Kentucky and as far away as Ethiopia.

The Directors' Cup objective was reached a year early when UK checked in at a school-record No. 11 in the 2013-14 national all-sports standings. Kentucky has a current streak of five straight top-30 finishes in the Directors' Cup, including four of the top five rankings in school history.

The final goal was reached when UK men's basketball claimed the 2015 SEC Tournament title, the 15th championship won by Wildcat athletes since 2008.

Not content with reaching one set of goals, Barnhart has initiated a new objective – Elite 1-3-5. The aim is for each UK team to be No. 1 by winning a conference or national championship, continue a department-wide 3.0 GPA and rank in the top 5 of the Directors' Cup standings by 2022 – in the process making UK Athletics not just outstanding, but an elite national program.

In addition to attaining the 15 by 15 by 15 Plan, championship performance also has been reached in other levels of measurement. In Barnhart's term at UK, the Wildcats have won SEC titles for the first time in baseball, men's golf and women's tennis. More league crowns have been won by teams that hadn't done so in decades. National championships have been claimed in men's basketball and, for the first time, in rifle.

With team success growing, individual accolades have naturally followed. Since 2013, at least one Wildcat has won all four of the SEC's top individual awards – the Roy Kramer Athlete of the Year, Boyd McWhorter Scholar-Athlete of the Year, Brad Davis Community Service Leader of the Year and the SEC Sportsmanship Award. UK and Georgia are the only two league schools that can make that claim.



Mitch Barnhart has led UK Athletics to five consecutive top-30 finishes in the Directors' Cup national all-sports standings.

The impact of Barnhart is recognized by the award-winning Cats. In her acceptance speech for the SEC Community Service Leader Award, golfer Megan Moir acknowledged the inspiration provided by the UK athletic director.

"I would like to thank Mr. Barnhart for the opportunity and the privilege of being a student-athlete at the University of Kentucky," Moir said. "I have so much respect for you and you have shown me what it means to be a true servant-leader. You are a man of high integrity and character and I have grown so much watching your leadership permeate throughout the entire athletic department. I think it is unique to find an athletic director like Mr. Barnhart – he can personally name each student-athlete and really takes the time to get to know us. It was not uncommon for Mr. Barnhart to stop and ask me about my family or for us to spend time talking about projects in the community we are involved in."

The team and individual accolades didn't happen overnight and they haven't occurred by accident, either. They have been the result of a steady, methodical process which Barnhart implemented upon his arrival at Kentucky in 2002.

Barnhart began by providing funds for full coaching staffs and scholarship allotments for all 22 UK sports.

Next, Barnhart directed the construction of new facilities, including the Joe Craft Center; new stadiums for track and field, softball and soccer; the UK Golf House; and the Wildcat Coal Lodge dormitory. Commonwealth Stadium had major renovations completed in 2015 and a new football practice/support complex opened in 2016. A new baseball stadium and indoor tennis facility are on the drawing board. All totaled, Barnhart has completed or is in the process of more than \$300 million of facility construction.

Additional milestones have occurred under Barnhart's guidance. UK athletes have set records for graduation rates and maintained a perfect mark in the 12-year history of the NCAA Academic Progress Rate.

Even with the department's growth and the increasingly competitive nature of college sports, UK Athletics has remained financially self-sufficient under Barnhart's management, operating with a balanced budget and with the help of no state or University funds. Seeing pressing facility needs on campus as well, Barnhart has made a \$65 million commitment for athletics to fund nearly two-thirds of the new Academic Science Building. He also directs an annual \$1.7-million contribution to the University's scholarship program. Millions more dollars from the athletics budget stay on campus each year through athletic scholarship payments, administrative support payments, merchandise royalties, and other avenues.

Barnhart's legacy at UK includes helping develop administrators who have gone on to become athletics directors at nationally prominent universities, including Greg Byrne of Arizona, Mark Coyle at Minnesota, Rob Mullens at Oregon and Scott Stricklin at Mississippi State.

Barnhart arrived at UK from Oregon State, where he served four successful years (1998-2002) as athletics director. Before OSU, he worked in athletics administration posts at Tennessee (1986-98), Southern Methodist University (1983-86), Oregon (1983) and San Diego State (1982-83).

Barnhart is a native of Kansas City, Kan. He earned his bachelor's degree from Ottawa University (Kansas) in 1981 and a master's in sports administration from Ohio University.

In addition to the extraordinary achievements of his work world, reaching new heights is also a theme of his personal life. An avid mountain climber, Barnhart has scaled Mount Kilimanjaro, the highest mountain in Africa, along with two of the most challenging peaks in the United States, Mount Rainier in Washington and the Grand Tetons in Wyoming. Impactful in community service, Barnhart has taken part in mission trips and is on the national advisory board of K-Love Radio.

Barnhart's family includes his wife, Connie; three children, Blaire, Scott, and Kirby Willoughby; Kirby's husband, McKenzie, and a grandson, Cooper.

**KENTUCKY** 

219





Mary Anderson-Rydz , Senior Graphic Design Technician



Will Barton Director of Administration Men's Basketball



Golda Johansson Borst Head Coach Women's Golf



John Butler Assistant AD Compliance



David Casper Assistant Coach Men's Soccer



Amy Craiglow Academic Counselor

220



Tim Asher Video Coordinator Men's Basketball

David Boyd

Director of Information

Systems

Niva Butts

Assistant Coach

Women's Basketball

Johan Cedergren

Head Coach

Men's Soccer

**Tommy Davis** 

Sports Turf

Associate Manager

**KENTUCKY** 



Molly Belcher Blake Bedingfield Human Resources Manager





Academic Counselor Football



**Kevin Calhoun** Assistant Coach Women's Tennis



Senior Associate AD Development



Marcus Dean Sports Turf Manager



ATHLETICS STAFF

**Rachel Baker** Sr. Associate AD Compliance



Kate Ballard Assistant Director Event Management



Tim Bernal Associate Athletics Director/ Sales Management



Elizabeth Briggs Assistant AD/Premium



Stephanie Campbell Director of **Business Operations** 



**Misty Conrad** Staff Assistant Athletic Training



**Barb Deniston** Director of Learning Services



Assistant Coach Men's Basketball



D'Ann Blankenship Staff Assistant CATS



**Tyler Burgess** Athletics Relations Coordinator



Staff Assistant Men's Basketball



Donna Cox Scholarship Coordinator



Assistant Director of Ticket Operations



Josh Barnes Sports Turf Assistant Manager



Daniel Boice Video Coordinator Women's Basketball



**Rodney Burton** Building Operator



lan Carry Assistant Coach Women's Soccer



**Brian Craig** Head Coach Men's Golf



**Ryan DeVriendt** Assistant Strength Coach Olympic Sports



Candice Chaffin



ŦŁ



Sandv Bell Executive Associate AD



**Bob Bradley** Associate AD Student Services

John Calipari

Head Coach

Men's Basketball

John Chaney

Information Systems

Assistant

Steve Deaton

Development Officer

2016 FOOTBALL MEDIA GUIDE











# ATHLETICS STAFF



Hakon DeVries Assistant Coach Track and Field



Jerry Edmonds Sports Turf Technician



Mark Evans Equipment Manager Men's Basketball



Tim Garrison Head Coach Gymnastics



Rita Griffith Tutor Program Coordinator



Nick Hayden Ticket Operations Coordinator



Chuck Dickerson Assistant Coach Gymnastics



Katie Eiserman Associate AD Development



Kathy Fletcher Accounting Assistant

**Kevin Geisinger** 

Staff Assistant

Nutter Field House

Mike Haley

Director of Advising Services

**Tiffany Hayden** 

Academic Counselor



Lori Donaldson Annual Fund Director



Marcus Elswick Sports Turf Technician



**Edrick Floreal** Head Coach Track & Field



Scott Geisinger Assistant Director Event Management



Andrew Hall Student-Athlete Account Coordinator



Shellee Hein Executive Assistant to the Athletics Director



Carlos Drada Head Coach Women's Tennis



**Kyra Elzy** Associate Head Coach Women's Basketball



Gary Foxworth Video Coordinator Olympic Sports



Melissa Gleason Senior Associate AD Finance



Kirk Hanselmann Sports Video Creative Content Producer



Greg Herbert Marketing/Promotion Specialists



Lin Dunn Assistant Coach Women's Basketball



Andrew Emery Building Operator



Ben Fuqua Assistant Coach Men's Golf



Jason Goodson Assistant Coach Women's Soccer



Robert Harris Assistant Strength Coach Men's Basketball



Sean Hilen Assistant Business Manager

Ħ.



Payroll Specialist

Special Assistant to the

Athletics Director

**Kristy Garrett** 

Staff Assistant

GYM, T&F, Rifle, Golf

Rena Goodwin

Assistant Coach

Rifle

Kyle Hatton

Assistant Director of

Information Systems

**Kristine Himes** 

Associate Head Coach

Softball

Jeremy Ebelhar Graphic Design Technician



Matt Emery Assistant Coach Men's Tennis



Rachel Garrison Assistant Coach Gymnastics

Sean Graham Assistant Coach Track & Field



Ted Hautau Diving Coach



**KENTUCKY**_®

Jack Hoehl Director of Operations Baseball

221





# ATHLETICS STAFF



Cathy Hurst Director of Ticket Operations



Cedric Kauffmann Head Coach Men's Tennis



Jon Lipsitz Head Coach Women's Soccer



Walt McCombs Senior Athletic Trainer



Jamie Moberly Event Coordinator Memorial Coliseum



Bri Papotto Athletic Trainer

222



Kim Irwin Associate Director of **Ticket Operations** 



Katie Kissel Athletics Events Coordinator



LaMont Love Development Assistant

Kavla McQueen

Director of Operations

Track & Field

Sandy Morgan

Staff Assistant

CATS

Kenny Payne

Associate Head Coach

Men's Basketball

KENTUCKY.



Allen Johnson Assistant Coach Track & Field



Chip Kline Associate Head Coach Swimming & Diving





Donnie Mefford Assistant AD Facilities



Harry Mullins Head Coach



**Russ Pear** Senior Associate AD Capital Projects



Gary Jones Facilities/Painter

**Devin Kochergen** 

Marketing/Promotion

Specialist



**Courtney Jones** Senior Athletic Trainer



Rachel Lawson Head Coach Softball



**Clifton Matekovich** Sports Video Technician



Nick Mingione Head Coach



Andrew Ninow Assistant Coach Track & Field



**Derek Perkins** Assistant Coach Swimming & Diving



Head Coach Swimming & Diving



Jamie Legate Director of Event Management



Assistant Coach Women's Golf



Brvan Minrovic Ticket Operations Coordinator





Mike Pirrman Academic Counselor



Joel Justus Special Assistant to the Head Coach/MBB



Dustin Lewis Life Skills Coordinator



**Heather McAtee** Assistant AD Academics & Eligibility



Matthew Mitchell Head Coach Women's Basketball



Ray "Rock" Oliver Dir. of Student Engagement and Development



Katy Poole Athletic Trainer









Ŧk



Director of Operations Swimming & Diving









Preslev Merida Accounting Assistant



Anders Nelson Assistant Coach Vollevball



**DeWayne Peevy** Deputy Director of Athletics

2016 FOOTBALL MEDIA GUIDE

Baseball



Mason Norman Assistant Coach Swimming & Diving











**Beth Price** Staff Assistant Women's Basketball



Mandy Robbe Staff Assistant Soccer/Softball



Nathan Schwake Associate AD Marketing and Licensing



John Spurlock Head Strength Coach Olympic Sports



Jomo Thompson Head Coach Cheerleading



Sandy Wieck Accounting Assistant



Lunetha Pryor Administrative Asst. to the Men's Basketball Head Coach

John Robic

Assistant Coach

Men's Basketball

Joe Sharpe

Associate AD

**Ticket Operations** 

Taylor Stapleton

**Ticket Operations** 

Coordinator

Amy Tilley

Assistant AD

Women's Basketball





**Bo Rodriguez** Equipment Manager



**Stephanie Simmons** Associate AD Administration



**Toby Stevenson** Assistant Coach Track & Field



Kim Troxall Women's Basketball Creative Services



**Thomas Woelfel** Accounting Assistant



Joshua Ray Academic Counselor

Jon Ross

Academic Counselor

**Chris Simmons** 

Senior Athletic Trainer



Allison Reed Assistant Coach Swimming & Diving



**Kevin Saal** Senior Associate AD Operations



Sara Sims Sports Video Production Director



Kate Stoess Marketing Director



Lindsey Walton Assistant Coach Vollevball



**Passion Richardson** Academic Counselor

Kristen Sanford

Director of Operations

Volleyball

Craig Skinner

Head Coach

Volleyball



Jason Schlafer

Jamie Risen

Executive Associate AD External Operations



**Kim Spencer** Insurance Coordinator



Dave Thomas Sports Turf Mechanic



Athletic Trainer

Jenna Wesley

**Not Pictured** 

Chad Blakenship Chequita Jackson Spurgeon Lewis Sandra Wigglesworth



Chase Wileman Assistant Coach Men's Soccer







Dawn Walters





Chris Woolard Assistant AD Men's Basketball

2016 FOOTBALL MEDIA GUIDE









223





**KENTUCKY**_®



ŦŁ.





# **COVERING KENTUCKY FOOTBALL**

### **Credential Policies**

### **Media Credentials**

Credentials for working media, videographers and photographers for UK's home football games should be requested at this website: www.sportssystems.com/Kentucky.

Requests for season passes should be submitted no later than July 29. Requests for single games should be made as far in advance as possible.

Season-credential privileges may be granted to daily newspapers, magazines, radio stations and television stations that cover the UK football program on a regular basis – i.e., weekly news conferences and all home games. Credentials are granted at the discretion of UK Athletics and additional requests and affiliations are considered on an individual basis.

Credentials will not be mailed. On game day, credentials may be picked up at media will call of Commonwealth Stadium, beginning two and one-half hours prior to kickoff.

Approved parking passes will be mailed in advance.

### **Photo/Video Field Access**

Photographers, videographers and television reporters accompanying their camera operators must wear special identification in order to get field access. The special identification can be picked up at media will call prior to every game.

### **Internet Credentials**

The official site of each participating institution and representatives of contractual rights-fee paying media will be granted access. Other Internet representatives not earning credentials through the criteria listed above will be considered on a game-by-game basis, based on factors such as the length of existence of the site, amount of original copy generated, number of visitors to the site, the number of full-time employees on the site, the journalistic experience of the reporter(s) and space availability. All credential privileges are granted at the discretion of UK Athletics.

### SEC Internet Real-Time Policy

By acceptance and use of an SEC media credential, the holder agrees to the following conditions for any and all athletic events hosted by the SEC and its member institutions:

KENTUCKY

224

Continued on page 225

Ŧ

### The 2016 edition of the University of Kentucky Football Media Guide is a

comprehensive source of information for media covering the Wildcats. Additional information or photos can be obtained by calling UK Media Relations at (859) 257-3838. E-mail addresses and other contact info are on the next page. Our website is **UKAthletics.com**.

### DAILY/WEEKLY SERVICES

### Monday News Conference

Coach Mark Stoops will conduct a weekly press conference on most Mondays during the season.

The news conferences will be conducted in the Press Room at Commonwealth Stadium. To enter, go through Gate 1 and go left. Use the 37/38 ramp and the press room door will be on your left.

There is limited parking is available on the apron outside of Gate 1. Media with a University issued parking pass may park in any lot surrounding CWS.

The weekly news conferences will begin on Monday, Aug. 30 and continue on Mondays thereafter. News conferences conclude on Nov. 21. No news conference is scheduled for Oct. 10, the Monday prior to UK's open date.

The news conference schedule is generally as follows:

- lunch is from 11:00 a.m. to 11:50 in the Recruiting Room at CWS
- UK Olympic sports coach from 11:50 a.m. to noon
- Coach Mark Stoops from noon to 12:20

News conferences are live streamed on the Internet. A link is available each week on UKathletics.com.

Quotes from the news conference will be posted on UKathletics.com by mid-to-late afternoon on Monday.

### Southeastern Conference Services

The Southeastern Conference Media Relations Office, headed by Herb Vincent, offers a variety of services to the media throughout the year.

SEC head football coaches are available each Wednesday via teleconference. Each coach is given 10 minutes to address media questions about his upcoming game. The starting date and telephone number will be available to the media by contacting the SEC Media Relations Office at (205) 458-3010.

# This is the schedule for the Wednesday teleconferences, all times Eastern:

11:00 a.m.	Les Miles, LSU
11:10 a.m.	Kirby Smart, Georgia
11:20 a.m.	Jim McElwain, Florida
11:30 a.m.	Derek Mason, Vanderbilt
11:40 a.m.	Nick Saban, Alabama
11:50 a.m.	Butch Jones, Tennessee
12:00 p.m.	Bret Bielema, Arkansas
12:10 p.m.	Barry Odom, Missouri
12:20 p.m.	Hugh Freeze, Ole Miss
12:30 p.m.	Kevin Sumlin, Texas A&M

**12:40 p.m.** 12:50 p.m. 1:00 p.m. 1:10 p.m.

### Mark Stoops, Kentucky

Dan Mullen, Mississippi State Will Muschamp, USC Gus Malzahn, Auburn

The SEC Internet address is accessible for media and public usage at www.secsports.com. The Web site is updated continuously with information on all 14 conference schools and their sports.

The official media-only site for SEC football is Collegepressbox.com (see below).

### Collegepressbox.com

Collegepressbox.com is the official media website for Division I football.

Access and download weekly game notes, quotes, statistics, media guides, headshots, logos and more for each conference and its member schools. Login information will be distributed to accredited media or you can apply for a password by sending an e-mail to password@collegepressbox.com.

### SEC Affiliate Network/XOS Digital

The SEC now offers access to free licensed game highlights and other newsworthy event video, including select live streams, through the SEC Affiliate Network. This annual program is exclusively available to the accredited media. It covers all teams and all sports for both men's and women's teams. Video is delivered through a customizable digital video player immediately after televised games/events conclude. Participating news affiliates can also select individual clips to insert directly into online stories. Television stations also have access to an FTP account to run content on-air. The SEC Affiliate Network is managed through XOS Digital. To join, please request a participation form from the program's director, Anna Marie Neri, at aneri@ xosdigital.com or at 407-670-5049.

### Wildcat Player Interviews

All player interviews must be coordinated through the UK Media Relations Office.

### **UK Media Relations**

(859) 257-3838 -- office (859) 323-4310 -- fax

Mailing Address Joe Craft Center 338 Lexington Ave.

338 Lexington Ave. Lexington, KY 40506

> Web Address UKathletics.com





Evan Crane Assistant Media Relations Director (Football Contact) wesley.crane@uky.edu

Jake Most

Assistant Media

**Relations Director** 

jake.most@uky.edu



Office Coordinator stephane.guy@uky.edu



Stephanie Guy





Associate Media Relations Director (Football Contact) eric.lindsey@uky.edu



Chris Shoals Assistant Media Relations Director chris.shoals@ukv.edu



Deb Moore Assistant Media Relations Director deb.moore@uky.edu



Media Relations Assistant steve.sommer@uky.edu



Strategic Communications Staff

**Britney Howard** Staff Photographer britney.howard@uky.edu

**Tony Neely** 

Assistant AD/Media

**Relations Director** 

(Football Contact)

tneely@uky.edu

Tim Letcher Website Coordinator tim.letcher@uky.edu



Guy Ramsey Director of Strategic Communications guy.ramsey@uky.edu



**Eric Lindsey** 

Associate Media

**Relations Director** 

Chet White Staff Photographer whiteca3@gmail.com



**Creative Services Staff** 

**Kyle Collins** Creative Services Assistant kyle.collins@uky.edu

the contest.



Craig Hornberger Senior Director of Creative Services chorn3@email.uky.edu

Depending on class schedules or other commitments,

most players are available to the media after practice,

interviews will be granted only after the conclusion of

Telephone interviews are available to the media on

a "call-back" basis only. Individual player telephone

interviews when contacted directly by telephone. The

UK Media Relations Office will arrange for telephone

numbers WILL NOT be given to members of the

media. Players are instructed NOT to conduct

Tuesday or Wednesday. Post-practice interviews will

be conducted at the new Football Training Facility

on Alumni Drive or by telephone. On game days,



**Brandon Kolditz** Creative Director Brandon.Kolditz@uky.edu



Matt Taylor Assistant Creative Director matttaylor@uky.edu

interviews at a time most convenient for the studentathlete. Other special requests are handled on a case-by-case basis.

The university dormitories, dining halls, team locker and weight rooms, and team training rooms are considered private team areas. These areas are OFF-LIMITS to the media unless accompanied by UK Media Relations Office personnel.

### Internet

The official University of Kentucky athletics Internet site is UKathletics.com. Statistics and game notes are available on the website.



Continued from page 224

- 1. The SEC and its member institutions grant a media organization a limited license to use certain gathered information on the media organization's own Internet or online site beginning at the start of an athletic event and up to the conclusion of such event, all subject to the following limitations and conditions:
  - (a) No more than 10 still photographs may be used for news coverage of the game and other editorial purposes during the event. Such still photographs must be used on a time-delayed basis that is at least five (5) minutes after the happening of the event depicted by the still photograph.
  - (b) Video tape may only be shown as part of a single, non-archived, online "simulcast" of a television station's regularly-scheduled news program.
  - (c) While a game is in progress, the use of textual statistical information is time-delayed and limited in amount (e.g., updates pertaining to score, injuries and national, conference or institutional record-breaking performances, a condensed halftime story) so that an organization's Internet or online game coverage does not undercut the authorized and rights-paying fee organization's rights to play-by-play accounts of the game and/or exclusivity as to such rights.
- 2. Any proposed media use on an Internet or online sight of the game information that is more detailed and/or more than described above will require separate written authorization by the SEC and/or its member institutions. However, such written authorization will not permit the use of game information in entertainment contexts and will not authorize game coverage that, due to immediacy or detail, constitutes or approaches a play-by-play account of a game.
- 3. Should any of these conditions be breached, the SEC and/or its member institutions will issue a written warning for the first violation. If this violation occurs during the last game of the institutions' regularlyscheduled season, the media organization may not be credentialed for the SEC Football Championship Game. A second violation of this policy will result in revocation of credentials to cover future football games hosted by the SEC and/or its member institutions.


**KENTUCKY** 

225

H.



Media Relations Assistant chloe.smith@uky.edu



For home games, live in-game statistics are available on the website. After the game, notes and quotes also will be posted on the web.

### **Football Practice**

Other than announced exceptions, Kentucky football practices are closed to the media. Interviews are available after most practices. Media members should contact the UK Media Relations Office, (859) 257-3838, for practice and interview times.

For practices that are open, media may not shoot video or still photos during 11-on-11 sessions of practice. Video is not to be used on an Internet or online site (except that video tape may be shown as part of a single, non-archived, online "simulcast" of a television station's regularly scheduled news program).

### **GAME SERVICES**

### **Media Parking**

Media parking at Commonwealth Stadium is available on a limited basis. Requests for parking should be made when submitting media and/or photo credentials. The primary media parking area is Parking Structure #1, at the corner of Cooper Drive and University Drive.

### Media Will Call

Approved media or photo credentials can be obtained at the Media Will Call entrance located at Gate 11. Media Will Call opens two and one-half hours prior to kickoff and closes 15 minutes following kickoff.

### **Press Box**

226

The Commonwealth Stadium press box is for working media members only. It is located on the south side (Alumni Drive) of Commonwealth Stadium on level five of the press box/suite complex. Access the elevator and press box at Gate 11.

**KENTUCKY** 

ŦŁ

The radio booths, television booths, coaches booths, and other VIP booths are located on the press box level of the stadium. The photo deck is on top of the press box.

### Wireless Internet

The Commonwealth Stadium press box offers free wireless Internet service to media members. Instructions will be provided in the press box on game day.

For further questions, contact Susan Lax, UK Associate Media Relations Director, on the second row of the main media area.

### **Visiting Radio**

The official visiting radio broadcast network personnel should be designated in writing by the visiting team's sports information director or athletics director. Two phone lines (including one ISDN) will be made available in the broadcast booth, plus one phone line and two dry pair in the locker room area.

Networks wishing to install additional telephone lines, either in the press box booth or locker room, can do so by contacting UK Phone Services Department at (859) 257-0712.

### **Field-Level Photo Room**

The field-level photo area is located on the south concourse of the stadium under the press box complex.

Access from the field to the photo room will be from behind the Kentucky bench.

There will be a pregame meal and soft drinks served in the room. Flip cards will be available. Statistics and play-by-play sheets will be brought to the room during the game.

Wireless Internet and a limited number of hard-wired Internet connections (first-come, first-served) are available. Access instructions are posted in the room.

### **Post-Game Interviews**

UK Coach Mark Stoops will conduct his postgame news conference in the new media room located under the west grandstand. Media should enter from the concourse ramp 37/38. If coming from the field, exit through Field Gate 1 or 12 and circle around the concourse.

The Kentucky locker room is closed to the media. UK players requested for interviews are brought to the postgame media room following the conclusion of Stoops' news conference. Interview cards are distributed in the press box during the second half of the game in order for the media to request Wildcats players.

The visitors' locker room is located at the southwest corner of Commonwealth Stadium. A press conference room is located next to the visitors' locker room. The visiting coach and players generally conduct their post-game comments from that area.

### 2017 Schedule

As the media guide went to press, the 2017 schedule is being determined by the Southeastern Conference.

The league schedule format will be similar to previous seasons – Kentucky will play every team in the Eastern Division; play one permanent opponent from the Western Division (Mississippi State); and one rotating opponent each year from the Western Division.

2016 FOOTBALL MEDIA GUIDE



# **SEC NETWORK/UK ON THE AIR**

Kentucky Athletics' television coverage was enhanced greatly by the most successful new channel launch in history when the SEC Network debuted in 62 million homes nationwide in 2014.

The SEC Network has over-delivered on the number of SEC events available year after year, carrying 1,600 live events in 2015-16 surrounded by 1,200 hours of original programming.

The network is operated by ESPN as part of a 20-year partnership. Programming includes in-depth analysis and storytelling in studio shows such as SEC Nation, daily news and information with SEC Now, original content such as SEC Storied and SEC Inside, and more.

In 2016, the SEC Network will air more than 45 football games.

The new venture complements the existing television agreements with CBS and ESPN, which began in 2009 and features every SEC home football and basketball game on CBS or an ESPN affiliate.

On the radio side, UK is in its third year working with JMI Sports. JMI Sports was awarded UK's multimedia marketing rights with a 15-year agreement. The JMI Sports Network also handles corporate sponsorships, stadium and arena signage and the official athletics Web site, UKAthletics.com.

At press time, JMI Sports is finalizing the radio list for 2016-17, with nearly 70 stations expected to be on board.

For the 2016 football season, the UK radio broadcast team consists of play-by-play announcer Tom Leach (27 years with the network, 19th season on play-by-play), former Wildcat Jeff Piecoro (14th season) as the color analyst, sideline reporter/post-game host Dick Gabriel (27th season), and host Neil Price (fifth season).

For the second straight season, the UK Radio Network is expanding its game day coverage, starting two hours prior to kickoff, in the "Texas Roadhouse Countdown to Kickoff." Christi Thomas and former UK quarterback Freddie Maggard will join Leach, Piecoro and the rest of the broadcast team in the pregame coverage.

From the Cat Walk to Cat Talk, they will focus on the X's and O's of the game and bring a little fun to pregame in the first 30 minutes of the show.

The show is broadcast in Lexington on WLAP-630AM, online at ukathletics.com and the UK Radio Network affiliates.

The two-hour pregame show also will be live streamed on ukathletics.com for fans to not only listen to the "Texas Roadhouse Countdown to Kickoff" but also watch online and on the phone. Working behind the scenes with the broadcasts are producer Neil Price and game-day engineer Daryl Doss.



Freddie Maggard and Christi Thomas are hosts of the "Texas Roadhouse Countdown to Kickoff."

### UK JMI Sports Network Radio Affiliate List

2015 affiliate list is below; 2016 affiliate list was in progress as this book went to press

Station	Freq.	City/Market	St
WCMI-AM	1340	Ashland	W
WRVC-FM	92.7	Huntington, W. Va.	W
WCBL-AM/FM	1290/99.1	Benton	W
WGGC-FM	95.1	Bowling Green	W
WKDZ-AM/FM	1110/106.5	Cadiz	W
WCKQ-FM	104.1	Campbellsville	W
WCKY-AM	1530	Cincinnati, Ohio	W
WAIN-AM/FM	1270/93.5	Columbia	W
WCTT-AM/FM	680/107.3	Corbin	W
WNKR-FM	106.7	Dry Ridge	W
WAKY-FM	103.5	Elizabethtown	W
WUGO-FM	102.3	Grayson	W
WLGC-AM/FM	1520/105.7	Greenup	W
WXBC-FM	104.3	Hardinsburg	W
WTUK-FM	105.1	Harlan	W
WFSR-AM	970	Harlan	W
WSGS-FM	101.1	Hazard	W
WSON-AM	860	Henderson	W
WHOP-AM/FM	1230/98.7	Hopkinsville	W
WJRS-FM	104.9	Jamestown	
WIFX-FM	94.3	Jenkins	Te
WRNZ-FM	105.1	Lancaster/Danville	St
WKHG-FM	104.9	Leitchfield	Bo
WLAP-AM	630	Lexington	Ev
WBUL-FM	98.1	Lexington	Ha
WFTG-AM	1400	London	Ηι
WWEL-FM	103.9	London	Le
WHAS-AM	840	Louisville	Lo
WKTG-FM	93.9	Madisonville	Ра
WLLE-FM	102.1	Mayfield	
WFTM-AM/FM	1240/95.9	Maysville	<u>C</u>
WKYM-FM	101.7	Monticello	Fo



### Television Affiliates

Station	Market
Bowling Green	WBKO-TV
Evansville, IN	WTVW-TV
Hazard	WYMT-TV
Huntington, WV	WSAZ-TV
Lexington	WKYT-TV
Louisville	WDRB-TV/WMYO-TV
Paducah, KY/Cape Girardeau, N	/IO WDKA-TV

### Cable Systems

Fox Sports Net South





Tom Leach





Jeff Piecoro

N

Neil Price

227

2016 FOOTBALL MEDIA GUIDE

**KENTUCKY** 



# **COVERING THE CATS**

### PRINT MEDIA

Associated Press (Gary Graves) (859) 629-8634 Email: GBGraves@ap.org

Ashland Daily Independent (Aaron Snyder) (606)-326-2664 Email: asnyder@dailyindependent.com

Bowling Green Daily News (Rob Herbst, Brad Stephens) (270) 783-3239 Email: rherbst@bgdailynews.com bstephens@bgdailynews.com

Camen Media (Ron Hamblin, Rick Blair) (937) 622-3367 Email: news@eastkymedia.com

Corbin Times-Tribune (Les Dixon, Chris Parsons) (606) 528-2464 Email: Idixon@thetimestribune.com

Danville Advocate-Messenger (TBA) (859) 236-2551 ext. 353

Elizabethtown News-Enterprise (Chuck Jones) (270) 769-1200 Email: cjones@thenewsenterprise.com

Evansville Courier & Press (Randy Beard) (812) 464-7613 Email: randy.beard@courierpress.com

The State Journal (Brian Rickerd) (502) 227-4556 Email: sports@state-journal.com

Glasgow Daily Times (Scott Wilson) 615-604-7482 Email: swilson@glasgowdailytimes.com

Harlan Daily Enterprise (John Middleton, John Henson) (606) 573-4510 ext. 111 Email: jmiddleton@ heartlandpublications.com

Henderson Gleaner (Kevin Patton) (270) 827-2000 Email: kpatton@thegleaner.com

855

KENTUCKY.

Kentucky New Era (Chris Jung) (270) 887-3261 Email: cjung@kentuckynewera.com

Lexington Herald-Leader (Mat Graf, John Clay, Mark Story, football beat writer Jennifer Smith) (859) 231-3237 Email: mgraf@herald-leader.com jsmith3@herald-leader.com

Louisville Courier-Journal (football beat writer Jon Hale, Tim Sullivan) (502) 582-4361 Email: jahale@gannett.com

Madisonville Messenger

(Evan Dennison, John Millikan) (270) 824-3300 Email: edennison@the-messenger.com jmillikan@the-messenger.com

Mayfield Messenger (Jesse Mayfield-Sheehan) (617) 943-2238 Email:jmayfield-sheehan@themessenger.com

Maysville Ledger-Independent (Tony Bak) (606) 564-9091 ext. 251 Email: tony.bak@lee.net

Middlesboro Daily News (Anthony Cloud) (606) 248-1010 ext. 212 Email: acloud@civitasmedia.com

Murray Ledger & Times (Edward Marlowe) (270) 753-1916 Email: sports@murrayledger.com

Owensboro Messenger-Inquirer (Jim Pickens) (270) 691-7314 Email: jpickens@messenger-inquirer.com

Paducah Sun (Mike Stunson) (270) 575-8655 Email: sportsl@paducahsun.com

Richmond Register (Nathan Hutchinson) (859) 623-1669 ext. 6692 Email: nhutchinson@richmondregister.com

Somerset Commonwealth-Journal (Steve Cornelius) (606) 678-8191 Email: sports@somerset-kentucky.com

ŦŁ

Winchester Sun (TBA) (859) 744-3123

Email: tba@winchestersun.com

### SPECIALTY OUTLETS

The Cats' Pause (247sports.com Affiliate) (Darrell Bird, Alex Forkner, Gary Moyers) (859) 278-3474 Email: dbird@catspause.com aforkner@catspause.com gmoyers@catspause.com

**247sports.com** (Chris Fisher) Email: c.fish00@gmail.com

AllWildcats.com (Scout.com Affiliate) (Jeff Drummond) (859) 629-8158 Email: JDrumUK@gmail.com

Cats Illustrated (Rivals.com Affiliate) (T.J. Walker) (859) 523-0706 Email: twalk214@yahoo.com

Sports in Kentucky (Bob Watkins) (270) 369-6126 Email: sportsinky@aol.com

Kentucky Alumni Communications (Jill Smith) (859) 257-8906 Email: jillianne.smith@uky.edu

Kentuckysports.co (Matt McCarthy) (502) 889-1587 Email: mattm@kentuckysports.co

### KentuckySportsReport.com

(Lonny Demaree) (859) 236-2551 ext. 253 Email: lonny.demaree@insightbb.com

### KYForward.com

(Keith Taylor) (859) 200-9801

### ASeaofBlue.com (SB Nation Affiliate)

(Glenn Logan, Jason Marcum) (502) 493-9588 Email: aseaofblue@gmail.com

### KY Newsgroup

(Philip Smith) (859) 432-5222 Email: philip@kynewsgroup.com

### Wildcatbluenation.com

(Fansided Affiliate) (Paul Jordan) (407) 701-7486 Email: pjordan32746@gmail.com

NationofBlue.com

(Scott Anderson) (606) 375-6740 Email: scott@nationofblue.com

Kysportsconnection.com (Tyler Mounce) (606) 875-4053 Email: kysportsconnection@gmail.com

VaughtsViews.com (Larry Vaught) (859) 583-8630 Email: larryvau@gmail.com





# RADIO

### WVLK, 590 AM

(Scott Johnson) (859) 253-5942 Email: news@WVLKam.com scott.johnson@cumulus.com

### WLAP, 630 AM

(Tim Ansted) (859) 422-1000 Email: timansted@clearchannel.com

WLXG, 1300 AM (Mike Cameron, Matthew Laurence) (859) 338-1649 Email: huddle@wlxg.com

### Kentucky Sports Radio

KentuckySportsRadio.com (Matt Jones, Drew Franklin, Tyler Thompson, Nick Roush, Freddie Maggard) Email: matt.jones@ kentuckysportsradio.com

### WHAS, 840 AM

(Will Clark, Kurt Darling) (502) 479-2200 Email: willclark@whas.com; kurtdarling@iheartmedia.com

### <u>WHBE, 680 AM</u>

(Jason Anderson) (502) 584-2400 Email: jason@espnlouisville.com

### WNDA, 1570 AM

(Bob Domine) (502) 584-2400 Email: bob@newstalk1570.com

### WLW, 700 AM

(Bill Dennison) (513) 686-8300 Email: seg@700wlw.com

Jeff Piecoro Radio Broadcast Analyst (859) 240-6951 Email: jeffpiecoro@yahoo.com

### **Tom Leach Productions**

(Tom Leach) Radio Play-by-Play (859) 368-8276 Email: leachreport@gmail.com

### Larry Glover Live

(Larry Glover) (859) 338-8863 Email: larrygloverlive@gmail.com

### **Big Blue Insider**

(Dick Gabriel) Email: dickgabriel141@gmail.com



### **TELEVISION**

### WKYT-TV (CBS)

(Rob Bromley, Brian Milam, Dave Baker, Lee K. Howard, Steve Moss) (859) 299-0411 Email: sportstip@wkyt.com brian.milam@wkyt.com rob.bromley@wkyt.com Ikhoward@wkyt.com steve.moss@wkyt.com dave.baker@wkyt.com

### WLEX-TV (NBC)

(Alan Cutler, Keith Farmer, Dorian Craft) (859) 381-1801 Email: acutler@lex18.com kfarmer@lex18.com dcraft@lex18.com

### WTVQ-TV (ABC)

(Alex Risen, Kennedy Hardman) (859) 299-3636 Email: arisen@wtvq.com khardman@wtvq.com

### WAVE-TV (NBC)

(Kent Taylor, Kendrick Haskins, Mike Hartnett, Brian Winner) (502) 585-2201 (502) 561-4126 (502) 561-4150 Email: ktaylor@wave3.com khaskins@wave3.com

### WHAS-TV (ABC)

(Kent Spencer, Whitney Harding) (502) 582-7252 Email: kspencer@whas11.com wharding@whas11.com

### WLKY-TV (CBS) (Fred Cowgill, Lee DeJarlais, Dan Koob, Natalie Grise) (502) 891-4920 (502) 891-4917

Email: fcowgill@wlky.com ldejarlais@hearst.com ngrise@hearst.com

### WDRB-TV (Fox)

(Tom Lane, John Lewis, Rick Bozich, Eric Crawford, Mike Lacett, Katie George) (502) 561-7704 Email: tlane@wdrb.com jlewis@wdrb.com rbozich@wdrb.com ecrawford@wdrb.com mlacett@wdrb.com kgeorge@wdrb.com

### CN2-TV

(T.J. Beisner, Bradley McKee) (502) 357-4773 Email: tj.beisner@twcable.com

### Red and Blue Review

(Garry Gupton) (502) 594-1100 Email: ggupton@redandbluereview.net

### WYMT-TV (CBS)

(Josh McKinney, Jamie McCracken, Karli Bell) (606) 436-5757 Email: josh.mckinney@wymtnews.com jamie.mccracken@wymtnews.com karli.bell@wymtnews.com

### WIMC / WPRG-TV

(Wayne Fugate, Adam Gearheart) (606) 478-4200 Email: wfugate@gearheart.com adam@gearheart.com

### WBKO-TV (ABC)

(Mike Cleff, Daminique Yates, Chad Bishop) (270) 781-1313 Email: sports@wbko.com mike.cleff@wbko.com dominique.yates@wbko.com chad.bishop@wbko.com

HK.

### WPSD-TV (NBC)

(Jeff Bidwell, Adam Wells, Justin Beasley) (270) 415-1993 Email: Jbidwell@wpsdlocal6.com

### WOWK-TV (CBS)

(Tom Rader) (304) 720-6550 Email: trader@wowktv.com

### WSAZ-TV (NBC)

(Keith Morehouse, Brad Myers) (304) 697-4780 Email: keith.morehouse@wsaz.com brad.myers@wsaz.com

### WCPO-TV (ABC)

(John Popovich) (513) 852-4078 Email: jpopovich@wcpo.com

### WKRC-TV (CBS)

(Brad Johansen, Richard Skinner, Brad Steinke) (513) 763-5500 Email: bjohansen@local12.com

### WLWT-TV (NBC)

(George Vogel, Derek Forrest, Elise Jesse) (513) 412-5089 Email: georgevogel@wlwt.com dforrest@hearst.com ejesse@hearst.com

### WXIX-TV (Fox)

(Joe Dannenan, Jeremy Rauch, Betsy Ross) (513) 562-3727 Email: 19sports@fox19.com

**KENTUCKY** 

229

2016 FOOTBALL MEDIA GUIDE



# **2016 OPPONENT INFORMATION**

### SOUTHERN MISS

2015 Record (Overall, Cont	f.).	9-5 (7-1, C-USA)
Starters Returning (Offense	e, Defense)	12 (6 off, 6 def)
Head Coach		Jay Hopson
Record at School, Years		0-0 (1st year)
Career Record, Years		32-17 (4 years)
Stadium, Capacity	Carlisle-Fa	aulkner Field (36,000)
Football SID		Jack Duggan
Office Phone		(601) 266-4503
Home or Cell Phone		(601) 596-5637
E-mail Address	ja	ck.duggan@usm.edu
Asst. Football SID		Chris Whitehead
Home or Cell Phone		(404) 697-6363
E-mail Address	christopher.	whitehead@usm.edu
Athletics Website		SouthernMiss.com
UK vs. Southern Miss		UK leads series, 2-0

SOUTH CAROLINA				
2015 Record (Overall, Conf.) 3-9 (1-7 SEC				
Starters Returning (Offens	e, Defense) 10 (4 off, 6 def)			
Head Coach	Will Muschamp			
Record at School, Years	0-0 (1st year)			
Career Record, Years	28-21 (4 years)			
Stadium, Capacity	Williams-Brice Stadium (80,250)			
Football SID	Steve Fink			
Office Phone	(803) 777-7987			
Cell Phone	(803) 240-5268			
E-mail Address	finksc@mailbox.sc.edu			
Asst. Football SID	Andrew Kitick			
Home or Cell Phone	(803) 240-4150			
E-mail Address	kitick@mailbox.sc.edu			
Athletics Website	GamecocksOnline.com			
UK vs. South Carolina	USC leads series, 17-9-1			

### MISSISSIPPI STATE

2015 Record (Overall, Conf.)	)	9-4 (4-4, SEC)
Starters Returning (Offense,	, Defense)	13 (6 off, 7 def)
Head Coach		Dan Mullen
Record at School, Years		55-35 (7 years)
Career Record, Years		55-35 (7 years)
Stadium, Capacity	Davis Wad	e Stadium (61,337)
Football SID.		Bill Martin
Office Phone		(662) 325-0967
Home or Cell Phone		(662) 418-3821
E-mail Address	BMartin@ath	nletics.msstate.edu
Asst. Football SID		Kyle Niblett
Phone		(662) 418-9139
E-mail Address	KNiblett@ath	nletics.msstate.edu
Athletics Website		HailState.com
UK vs. Mississippi State	MSU	leads series, 22-21

TENNESSEE	
2015 Record (Overall, Conf.)	9-4 (5-3, SEC)
Starters Returning (Offense, De	fense) 19 (9 off, 8 def)
Head Coach	Butch Jones
Record at School, Years	21-17 (3 years)
Career Record, Years	71-44 (9 years)
Stadium, Capacity	Neyland Stadium (102,455)
Football SID	Stephen K. Lee
Office Phone	865-974-7489
Home or Cell Phone	504-259-0907
E-mail Address	sklee@utk.edu
Asst. Football SID	MJ Burns
Home or Cell Phone	(713) 419-4583
E-mail Address	mburns20@utk.edu
Athletics Website	UTSports.com
UK vs. Tennessee	UT leads series, 78-24-9

230

### **FLORIDA**

2015 Record (Overall, Conf.)	10-4 (7-1, SEC)
Starters Returning (Offense,	Defense) 12 (6 off, 6 def)
Head Coach	Jim McElwain
Record at School, Years	10-4 (1st Year)
Career Record, Years	32-20 (4 years)
Stadium, Capacity	Ben Hill Griffin Stadium (88,548)
Football SID	Steve McClain
Office Phone	(352) 375-4683 x6115
Home or Cell Phone	(352) 317-8132
E-mail Address	SteveM@gators.ufl.edu
Asst. Football SID	Dan Apple
Home or Cell Phone	(352) 339-8155
E-mail Address	DanielA@gators.ufl.edu
Athletics Website	FloridaGators.com
UK vs. Florida	Florida leads series, 49-17

ALABAMA		
2015 Record (Overall, Conf	.)	14-1 (7-1, SEC)
Starters Returning (Offense	e, Defense)	11 (6 off, 5 def)
Head Coach		Nick Saban
Record at School, Years		100-18 (9 years)
Career Record, Years		191-60-1 (20 years)
Stadium, Capacity	Bryant-Deni	ny Stadium (101,821)
Football SID		Josh Maxson
Office Phone		(205) 348-3600
Home or Cell Phone		(205) 242-5917
E-mail Address		jmaxson@ia.ua.edu
Asst. Football SID		TBD
Home or Cell Phone		TBD
E-mail Address		TBD
Athletics Website		RollTide.com
UK vs. Alabama	Alabam	a leads series, 36-2-1

MISSOURI	
2015 Record (Overall, Conf.)	5-7 (1-7, SEC)
Starters Returning (Offense, Defer	nse) 14 (6 off, 8 def)
Head Coach	Barry Odom
Record at School, Years	0-0 (1st year)
Career Record, Years	0-0 (1st year)
Stadium, Capacity Faurot Field/M	lemorial Stadium (71,004)
Football SID	Chad Moller
Office Phone	(573) 882-0712
Home or Cell Phone	(573) 268-3110
E-mail Address	mollerc@missouri.edu
Asst. Football SID	Shawn Davis
Home or Cell Phone	(573) 882-0711
E-mail Address	davisshaw@missouri.edu
Athletics Website	MUTigers.com
UK vs. Missouri	Series is tied, 3-3

AUSTIN PEAY	
2015 Record (Overall, Conf.)	0-11 (0-8, OVC)
Starters Returning (Offense, De	fense) 19 (10 off, 9 def)
Head Coach	Will Healy
Record at School, Years	0-0 (1st year)
Career Record, Years	0-0 (1st year)
Stadium, Capacity	Governors Stadium (10,000)
Football SID	Colby Wilson
Office Phone	(931) 221-6562
Home or Cell Phone	(615) 604-3803
E-mail Address	wilsonrc@apsu.edu
Athletics Website	LetsGoPeay.com
UK vs. Austin Peay	First meeting

### NEW MEXICO STATE

2015 Record (Overall, Co	nf.)	3-9 (3-5, Sun Belt)
Starters Returning (Offen	se, Defense)	18 (10 off, 8 def)
Head Coach		Doug Martin
Record at School, Year	rs	7-29 (3 years)
Career Record, Years		35-82 (10 years)
Stadium, Capacity	Aggie Memor	ial Stadium (30,343)
Football SID		Cari Gold
Office Phone		(575) 646-1885
Home or Cell Phone		(901) 299-8868
E-mail Address		gold@nmsu.edu
Asst. Football SID		Bill Powers
Home or Cell Phone		(575) 646-2927
E-mail Address		powers@nmsu.edu
Athletics Website		NMStateSports.com
UK vs. New Mexico State		First meeting

### VANDERBILT

2015 Record (Overall, Conf.)	4-8 (2-6 SEC)
Starters Returning (Offense,	Defense) 15 (8 off, 7 def)
Head Coach.	Derek Mason
Record at School, Years	7-17 (2 years)
Career Record, Years	7-17 (2 years)
Stadium,Capacity	Vanderbilt Stadium (40,000)
Football SID	Larry Leathers
Office Phone	615) 322-4121
Home or Cell Phone.	(615) 480-8226
E-mail Address	larry.leathers@vanderbilt.edu
Asst. Football SID	Kyle Parkinson
Office Phone	(615) 343-0020
E-mail Address	kyle.parkinson@vanderbilt.edu
Athletics Website	VUCommodores.com
UK vs. Vanderbilt	Series is tied, 42-42-4

### GEORGIA

2015 Record (Overall, Conf.)	10-3 (5-3, SEC)
Starters Returning (Offense, Defer	nse) 14 (8 off, 6 def)
Head Coach	Kirby Smart
Record at School, Years	0-0 (1st year)
Career Record, Years	0-0 (1st year)
Stadium, Capacity	Sanford Stadium (92,746)
Football SID	Claude Felton
Office Phone	(706) 542-1621
Home or Cell Phone	(706) 540-4029
E-mail Address	cfelton@sports.uga.edu
Asst. Football SID	Leland Barrow
Phone	(678) 378-3085
E-mail Address	leland@sports.uga.edu
Athletics Website	GeorgiaDogs.com
UK vs. Georgia	UGA leads series, 55-12-2

### LOUISVILLE

2015 Record (Overal	, Conf.)	9-4 (5-3, ACC)
Starters Returning (C	Offense, Defense)	11 (6 off, 5 def)
Head Coach		Bobby Petrino
Record at School,	Years	58-18 (6 years)
Career Record, Ye	ars	100-39 (11 years)
Stadium, Capacity	Papa John's Card	inal Stadium (55,000)
Football SID		Rocco Gasparro
Office Phone		(502) 852-0102
Home or Cell Pho	ne	(502) 262-2258
E-mail Address		rocco@gocards.com
Asst. Football SID		Kenny Klein
Phone		(502) 852-0112
E-mail Address	kennet	n.klein@louisville.edu
Athletics Website		GoCards.com
UK vs. Louisville		UK leads series, 2-0

ш

Nov. 26

Nov. 19

Nov. 12

Nov. 5

Oct. 29

Oct. 22

0ct. 15

Oct. 8

0et. 1

Sept. 24

Sept. 17

Sept. 10

Sept. 3

Date Team

AUBURN Tuscaloosa

CHATTANOOGA Tuscaloosa

MISSISSIPPI STATE Tuscaloosa

LSU Baton Rouge

TEXAS A&M Tuscaloosa

TENNESSEE Knoxville

**ARKANSAS** Fayetteville

**KENTUCKY** Tuscaloosa

KENT STATE Tuscaloosa

OLE MISS Oxford

WESTERN KENTUCKY Tuscaloosa

SOUTHERN CAL Arlington, Texas

ALABAMA

TEXAS STATE Fayetteville

TCU Fort Worth

LOUISIANA TECH Fayetteville

ARKANSAS

TEXAS A&M Auburn

ARKANSAS STATE Auburn

**CLEMSON** Auburn

AUBURN

NORTH TEXAS Gainesville

**KENTUCKY** Gainesville

**UMASS** Gainesville

FLORIDA

MISSOURI Columbia

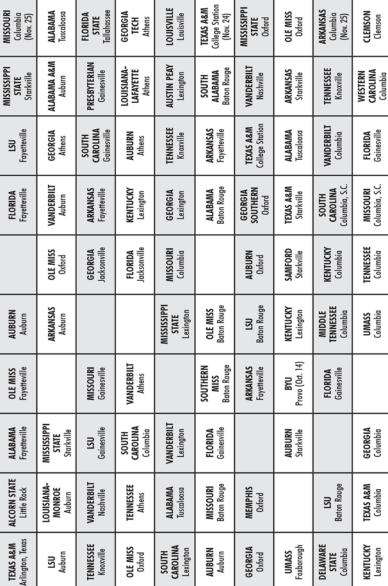
NICHOLLS STATE Athens

NORTH CAROLINA Atlanta

GEORGIA

MISSISSIPP

Ľ	
-	
Ţ	
Ö	
S	
	ange)
4	t to Ch
	Subjec
	e and
Ο	entativ
0	Ē
Ľ	
U	
ш	
S	
9	
0	
R	



THE UNIVERSITY



TENNESSEE Nashville

OLE MISS Nashville

**MISSOURI** Columbia

AUBURN Auburn

TENNESSEE STATE Nashville

GEORGIA Athens

**KENTUCKY** Lexington

FLORIDA Nashville

WESTERN KENTUCKY Bowling Green

GEORGIA TECH Atlanta

MIDDLE TENNESSEE Nashville

SOUTH CAROLINA Nashville (Sept. 1)

VANDERBILT

231

LSU College Station (Nov. 24)

TEXAS-SAN ANTONIO College Station

OLE MISS College Station

MISSISSIPPI STATE Starkville

NEW MEXICO STATE College Station

**ALABAMA** Tuscaloosa

TENNESSEE College Station

SOUTH CAROLINA Columbia

ARKANSAS Arlington, Texas

AUBURN Auburn

PRAIRIE VIEW College Station

UCLA College Station

TEXAS A&M

**KENTUCKY** 

VANDERBILT Nashville

**MISSOURI** Knoxville

**KENTUCKY** Knoxville

TENNESSEE TECH Knoxville

SOUTH CAROLINA Columbia

ALABAMA Knoxville

TEXAS A&M College Station

GEORGIA Athens

**FLORIDA** Knoxville

OHIO Knoxville

VIRGINIA TECH Bristol, Tenn.

APPALACHIAN STATE Knoxville (Sept. 1)

**TENNESSEE** 

EAST CAROLINA Columbia

MISSISSIPPI STATE Starkville

VANDERBILT Nashville (Sept. 1)

CAROLINA

SOUTH

GEORGIA Columbia

EASTERN MICHIGAN Columbia

WEST VIRGINIA Morgantown

MISSOURI

ŦŁ

LSU Baton Rouge

SOUTH CAROLINA Starkville

SOUTH ALABAMA Starkville

MISSISSIPPI STATE

2016 SEC CHAMPIONSHIP GAME • DECEMBER 3 • GEORGIA DOME• ATLANTA, GA.



NEW MEXICO STATE Lexington

**FLORIDA** Gainesville

SOUTHERN MISS Lexington

KENTUCKY

MISSISSIPPI STATE Baton Rouge

JACKSONVILLE State

WISCONSIN Green Bay

LSU

Baton Rouge

ALABAMA Oxford

WOFFORD Oxford

FLORIDA STATE Orlando (Sept. 5)

OLE MISS



### From Coach Mark Stoops

"Obviously, it is of the utmost importance that our coaches, athletic staff, and fans stay compliant to the NCAA rules involving recruiting. The NCAA rules do not allow fans to call, write, tweet, send other social media messages or send electronic messages. Fans are also not allowed to make in-person contact with prospective student-athletes, their families, or coaches on behalf of the University of Kentucky.

"It is permissible for you to recommend a prospective studentathlete to us. If you would like to recommend a player, please write or call the UK football office (UK Football Training Center, 295 Alumni Drive, Lexington, Ky., 40506, phone 859-257-3611) or email Director of Recruiting, Dan Berezowitz (danbrez22@uky. edu). Give us the player's name and the high school he attends. The coaching staff will take it from there. Please do not contact the player, his family or his coaches on our behalf. Thank you for your cooperation."

### The NCAA Rules and You

Compliance with NCAA rules is of the highest priority for our athletics program and institution. As a member of the NCAA, the University of Kentucky is responsible for the actions of its boosters and fans. Even the best-intentioned action on your part may be a violation of NCAA rules. Please contact the UK Compliance Office if you have any questions regarding what is permissible. We encourage our boosters and fans to "Ask Before You Act."

Inquiries should be directed as follows:

### **Rachel Baker, Senior Associate AD**

University of Kentucky Athletics Joe Craft Center 338 Lexington Avenue Lexington, KY 40506-0604 Phone: (859) 257-8604 | E-mail: rachel.baker@uky.edu

If, for any reason, you are uncomfortable reporting a violation or a concern directly to the athletics department, you may use the **"ComplyCat" hotline**. The ComplyCat hotline can be reached by dialing **1-877-898-6072**.

### Representatives of Athletic Interests - "Boosters"

A representative of Kentucky's athletic interests, or "booster," is anyone who:

- Has ever participated in or is currently a member of the various athletic department support groups;
- Has purchased season tickets;
- Has made a donation to the athletics program;

KENTUCKY.

235

 Has assisted or been requested (by the athletics department staff) to assist in the recruitment of prospects; examples
 -- writing, texting or e-mailing a prospect; participating in a

ŦŁ

chat room with a prospect; posting on a prospect's personal website, such as Twitter or Facebook; talking to a prospect on the phone or in person;

- Has helped arrange summer and/or vacation employment for student-athletes or provided benefits to student-athletes; or
- Has been involved, in any way, in the promotion of UK's athletic program.

### Recruiting

Only UK coaches and athletic department staff may be involved in the recruiting process. **Boosters are prohibited from contacting a prospective student-athlete or members of his/her family by telephone, letter, text, e-mail, personal website posts, tweets or in person.** This prohibition remains in effect until the prospect attends class as a full-time student in a fall or spring term at UK.

### **Prospective Student-Athlete**

In the sport of football, a prospective student-athlete is a person who has started classes for the ninth grade.

### Extra Benefits

Prospective, current student-athletes and former student-athletes may not receive extra benefits. An extra benefit is any special arrangement to provide a student-athlete or his/her family a benefit not authorized by NCAA legislation. Extra benefits would include, but are not limited to:

- Cash or loans in any amount;
- Co-signing or arranging a loan;
- Gifts or free services (such as airline ticket, restaurant meal, etc.);
- Use of an automobile;
- Rent-free or reduced-cost housing;
- Money for, or a guarantee of, bail or bond;
- Employment of a student-athlete at a rate higher than the wages paid for similar work; and
- Payment to a student-athlete for work not performed.

### Your commitment to helping the University of Kentucky comply with the letter and spirit of the rules of the NCAA and SEC is greatly appreciated.



# CUS



KENLNCKX




# COMMONWEALTH STADIUM

Through a \$120-million reinvention, Commonwealth Stadium transformed into a state-of-the-art facility in the 2015 season. The new Commonwealth Stadium has taken on a modern look, but one that remains uniquely Kentucky. Inside, the capacity of Commonwealth (61,000) has been reduced over the course of the two-year project, but the value of all remaining seats have been increased, from the top of the upper deck to front-row seats at midfield. Concourses have been revamped and widened throughout the stadium with improved concessions, restrooms and premium spaces.

Players and coaches have reaped the benefits of the new Commonwealth Stadium as well, as new home-team facilities have been built and new multi-purpose recruiting room plays host to future Wildcats on their on-campus visits.







http

# TS WILŅ TM

2016 SCHEDULE

10.22 10.29

MISSOURI

MISSISSIPPI STATE

11.5

GEORGIA

11.12

TENNESSEE

10.8

VANDERBILT

**FOLLOW US ON SOCIAL MEDIA** 

**@UKFootball @UKAthletics** 

11.26



ALISTIN PEAN

11.19

**UKathletics.com** 

1 STATE SOUTHERN MIS NEW MEXICO STATE SOUTH CAROLINA

9.17

9.24

10.1

ALABAMA

9.10

9.3

HOME AWAY