











CONSTRUCTION BEGINNING SPRING OF 2017

- The University of Kentucky Athletics Department begins construction this spring on a new, state-of-the-art \$49 million baseball stadium that will give the Wildcats one of the nation's top facilities.
- The project is expected to be complete in late fall of 2018. The 2019 season will be the Wildcats' inaugural campaign in the new stadium.
- The stadium will be located off Alumni Drive between the new Kentucky Football Training Facility and the Wendell and Vickie Bell Soccer Complex, adding to the village of UK Athletics facilities in the area.
- The stadium will feature permanent seating for nearly 2,500 fans with additional space on grass berms to accommodate more than 4,000 fans for regular-season games. Beyond the outfield wall, temporary bleachers can be installed for NCAA Tournament games to bring the seating capacity to more than 7,000. Fan amenities also will include suites and a new club area.
- The team areas are a priority and will give our players and coaches everything they need to compete at a high level in a single location. The facility will feature a team lounge, locker room, training area, indoor hitting and pitching areas, and coaching offices, as well as a recruiting room. All spaces are either new to UK baseball or significantly larger than ones currently in use.



WE ARE TR.



TABLE OF CONTENTS

New Kentucky Baseball Stadium	1	SEC History	97
		Postseason History	98
Madin Infa		All-American Sawyer Carroll	99
Media Info		All-American Sean Coughlin	100
Table of Contents	2	All-American Collin Cowgill	101
2017 Quick Facts/Credits	3	All-American Ryan Strieby	102
2017 Roster	4	AJ Reed's Historic Career	103-107
2017 TV/Radio Spot Chart	5	UK vs. All Opponents	108
2017 Schedule	6	Year-by-Year Results	109-119
		Year-by-Year Stats	120
Coaching Staff		Yearly Leaders	121-124
Head Coach Nick Mingione	8-11	Single-Season Records	125-127
Assistant Coach/Recruiting Coordinator Roland Fanning	12-13	Career Records	128-130
Assistant Coach/Pitching Coordinator Jimmy Belanger	14-15	Team Records	131
Volunteer Assistant Coach Todd Guilliams	16-17	Awards and Honors	132-134
Support Staff	18-23	UK vs. Ranked Foes	135-136
Sports Turf	24	UK in Extra-Inning Games	137
		Keith Madison	138
		MLB Draft	139-140
2017 Wildcats		UK Players MLB Stats	141-146
Player Bios	26-58	All-Time Letterwinners	147-152
		All-Time Jersey Numbers	153-154
2017 Preview		Shively Field	155
2017 Opponents	60-66	2006 SEC Champions	156
Series History vs. 2017 Opponents	67-72	2017 Senior Class	Inside Back Cover

73-75

76

2016 Review

SEC 2017 Composite Schedule

2017 SEC Tournament & NCAA Tournament Brackets

Results	78
Individual Stats	79
Individual SEC Stats	80
Fielding Stats	81
Situational Stats	82
Game-by-Game Batting	83
Game-by-Game Pitching	84
Superlatives	85
Miscellaneous Stats	86
Home Run Tracker	87
SEC in Review	88
SEC Team Stats	89
Departed Player Stats	90-91
Inside the Numbers	92
Game-Winning RBI	93



All-Time Coaching Records







2017 QUICK FACTS

University of Kentucky
Location: Lexington, Ky.
Founded:
Enrollment:
Nickname:Wildcats
Colors:
Conference: Southeastern (Eastern Division)
President: Dr. Eli Capilouto (Alabama, 1971)
Faculty Representative:Joseph L. Fink
(Philadelphia College of Pharmacy and Science, 1970)
The second secon
Coaching Staff
Head Coach: Nick Mingione (Embry-Riddle, 2000)
÷ , · · ·
Career Record: 0-0 (First season)
Record at UK: 0-0 (First season)
Best Time to Call:
Assistant Coach:
Assistant Coach: Roland Fanning (Southeastern Oklahoma State, 2005)
Volunteer Assistant Coach: Todd Guilliams (Eastern Kentucky, 1988)
Director of Operations: Jack Hoehl (Auburn, 2012)
The state of the s
2016 Review
Overall Record:
Home:
Away:
Neutral:
Conference Record:
Home:
Away:
Conference Finish: Fourth in SEC East
2017 Outlook
Lettermen Returning/Lost
Starters Returning
Starters Lost
Newcomers
History
All-Time Record:
All-Time Conference Record:
All-Time Conference Tournament Record:
Conference Tournament Titles:
Conference Titles:
NCAA Tournament Appearances: eight
NCAA Tournament Record:
Super Regional Appearances: none
College World Series Appearances: none
11
Facility
Stadium: Cliff Hagan Stadium at Shively Field
First Year: 1969
Last Renovated: 2007
Canacity: 3 000



COMMUNICATIONS (AREA CODE 859)



The 2017 Kentucky Baseball Media Guide is published by the University of Kentucky Athletics Department, Mitch Barnhart, Director. Written, compiled, edited and layed out by: Matt May and Brandon Kolditz. Editorial assistance by: Tony Neely, Jack Hoehl, Kevin Saal, Will Barker, Scott Dean, Sean Cartell, Grant Gearheart, Dean Bowling, Kris Reid, Joseph Hudgins, Jake Most, Guy Ramsey. Design by: Brandon Kolditz. Principal photography by: UK Athletics, Chet White, Britney Howard, Barry Westerman, Eliott Hess. Additional photography by: Brent Ingram, David Coyle, Tim Casey, USA Baseball, Kevin Jones, Dick Gabriel, Diamondbacks, Lou Pavlovich, Aaron Sprecher, AP, Getty Images.







2017 ROSTER

	NUMERICAL ROSTER								
No.	Name	Pos.	B/T	Ht.	Wt.	CI.	Hometown/Previous School		
1	J.P. Bitzenhofer	С	R/R	6-1	200	FR	West Chester, Ohio/St. Xavier HS		
2	Riley Mahan	IF	L/R	6-2	195	JR	Cincinnati, Ohio/Moeller HS		
3	Tyler Marshall	IF	L/R	6-1	200	R-JR	Louisville, Ky./Trinity HS		
4	Zeke Lewis	IF	S/R	5-9	160	R-FR	Atlanta, Ga./Mays HS		
5	T.J. Collett	С	L/R	6-1	235	FR	Terre Haute, Ind./Terre Haute North Vigo HS		
6	Tristan Pompey	OF	S/R	6-4	200	SO	Toronto, Canada/Jean Vanier Catholic HS		
7	Connor Heady	IF	R/R	6-0	175	SR	Prospect, Ky./North Oldham HS		
8	Storm Wilson	OF	L/R	5-11	190	R-SR	Science Hill, Ky./Somerset HS		
9	Josh Smith	LHP	L/L	6-5	230	SO	Saline, Mich./Saline HS		
10	Luke Becker	IF	S/R	5-11	195	JR	Fairmont, Minn./Fairmont HS/Northern Iowa CC		
12	Alec Maley	RHP	R/R	6-1	185	JR	Round Rock, Texas/Howard College		
13	Kole Cottam	С	R/R	6-3	230	SO	Knoxville, Tenn./Knoxville Catholic HS		
14	Zack Thompson	LHP	L/L	6-2	220	FR	Selma, Ind./Wapahani HS		
15	Marcus Carson	OF	L/L	5-8	175	SR	London, Ky./North Laurel HS		
16	Troy Squires	IF/C	L/R	5-11	195	R-JR	Elizabethtown, Ky./Central Hardin HS		
17	Jake Hamilton	LHP	R/L	5-10	190	R-SO	Raccoon, Ky./Pikeville HS		
19	Evan White	1B/OF	R/L	6-3	205	JR	Gahanna, Ohio/Gahanna Lincoln HS		
20	Joey Bellini	IF	R/R	6-3	180	FR	Winter Park, Fla./Edgewater HS		
21	Justin Lewis	RHP	R/R	6-7	195	R-SO	Suwanee, Ga./Greater Atlanta Christian HS		
22	Austin Keen	RHP	R/R	6-0	175	R-FR	Smithton, III./Althoff Catholic HS		
23	Brayden Combs	IF	L/R	6-5	240	FR	Fort Mitchell, Ky./Beechwood HS		
24	Brett Marshall	RHP	R/R	6-3	225	FR	Louisville, Ky./Trinity HS		
25	Gunnar McNeill	1B/RHP	R/R	6-2	230	SR	Orlando, Fla./West Orange HS/Florida International/Chipola		
26	Luke Heyer	IF	R/R	6-0	195	JR	Lithia, Fla./College of Central Florida		
28	Logan Salow	LHP	L/L	6-1	185	SR	Ashland, Ky./Paul G. Blazer HS		
30	Sean Hjelle	RHP	R/R	6-11	215	SO	White Bear Lake, Minn./Mahtomedi HS		
33	Chris Machamer	RHP	R/R	6-2	200	FR	North Canton, Ohio/Massillon HS		
34	Carson Coleman	RHP	R/R	6-2	180	FR	Lexington, Ky./Lexington Catholic HS		
35	Alex Bibb	OF	R/R	6-3	215	FR	Elizabethtown, Ky./Central Hardin HS		
39	Zach Logue	LHP	L/L	6-0	185	JR	Mason, Ohio/Moeller HS		
40	Zach Reks	OF	L/R	6-2	190	SR	Orland, III./Carl Sandburg HS/Air Force Academy		
42	Brad Schaenzer	LHP	R/L	6-2	205	JR	Oxford, Mich./Lake Orion Community HS		
44	Colton Cleary	LHP	L/L	5-11	185	SR	Nicholasville, Ky./University of Cincinnati		
45	Mark Doerries	RHP	R/R	6-3	225	R-SO	The Woodlands, Texas/McLennan CC		
49	Jared Freilich	RHP	R/R	6-6	220	FR	Worcester, Mass./The Williston Northampton School		
50	Marshall Gei	IF/C	S/R	6-0	185	R-SO	Mount Juliet, Tenn./Mount Juliet HS		
52	Zach Pop	RHP	R/R	6-4	220	JR	Brampton, Canada/Notre Dame Catholic HS		

ALPHABETICAL

10	Luke Becker	IF
20	Joey Bellini	IF
35	Alex Bibb	OF
1	J.P. Bitzenhofer	С
15	Marcus Carson	OF
44	Colton Cleary	LHP
34	Carson Coleman	RHP
5	T.J. Collett	С
23	Brayden Combs	IF
26	Kole Cottam	С
45	Mark Doerries	RHP
49	Jared Freilich	RHP
50	Marshall Gei	IF/C
17	Jake Hamilton	LHP
7	Connor Heady	IF
26	Luke Heyer	IF
30	Sean Hjelle	RHP
22	Austin Keen	RHP
21	Justin Lewis	RHP
4	Zeke Lewis	IF
39	Zach Logue	LHP
33	Chris Machamer	RHP
12	Alec Maley	RHP
2	Riley Mahan	IF
24	Brett Marshall	RHP
3	Tyler Marshall	IF
25	Gunnar McNeill	1B/RHP
6	Tristan Pompey	OF
52	Zach Pop	RHP
40	Zach Reks	OF
28	Logan Salow	LHP
42	Brad Schaenzer	LHP
9	Josh Smith	LHP
16	Troy Squires	IF/C
14	Zack Thompson	LHP
19	Evan White	1B/OF
8	Storm Wilson	OF

COACHING STAFF

Head Coach: Nick Mingione, #27 (Embry-Riddle, 2000)

Career Record: 0-0 (First Season) Record at UK: 0-0 (First season)

Assistant Coach: Jim Belanger, #11 (Louisville, 2009)

Assistant Coach/Recruiting Coordinator: Roland Fanning, #0 (Southeastern Oklaho-

ma State University, 2005)

Volunteer Assistant Coach: Todd Guilliams, #29 (Eastern Kentucky, 1988)

Director of Operations: Jack Hoehl (Auburn, 2012)

PRONUNCIATION GUIDE

	_
Doerries	
Froiligh EDV light	
Freilich FRY-lick	
Gei Geee	
Guilliams GWILL vums	
Guillanisgyvict-yunis	
Guilliams GWILL-yums Heady HEAD-ee	
HeyerHIGH-er	
113-71 11-31	
<u>Hjelle Like</u> "Jelly"	
ZékeZEE-k	
Logue LOW-g	
Machamer Mock-uh-mer	
MAY ban	
Mahan MAY-han	
Maley Mal-E	
MingioneMin-GEE-own	
Miligione	
Salŏw SAY-low	
Schaenzer	
ochachzer	



WE ARE It.



2017 RADIO/TV SPOT CHART



J.P. Bitzenhofer C • FR



Riley Mahan IF . .IR



Tyler Marshall IF • R-JR



Zeke Lewis IF• R-FR



T.J. Collett C · FR



Tristan Pompey OF • SO



Connor Heady IF • SR



Storm Wilson



Josh Smith



Luke Becker IF•JR



Alec Maley RHP•.IR



Kole Cottam C · SO



Zack Thompson I HP • FR



Marcus Carson OF • SR



Troy Squires IF/C • R-JR



Jake Hamilton LHP • R-SO



Evan White 1B/OF• JR



Joey Bellini IF• FR



Justin Lewis RHP • R-SO



Austin Keen RHP•R-FR



Brayden Combs



Brett Marshall RHP • FR



Gunnar McNeill IF/RHP • SR



Luke Heyer IF • JR



Logan Salow LHP • SR



Sean Hjelle RHP•SO



Chris Machamer RHP • FR



Carson Coleman RHP • FR



Alex Bibb



Zach Logue LHP• JR



Zach Reks OF • SR



Brad Schaenzer LHP• JR



Colton Cleary LHP • SR



Mark Doerries RHP • R-SO



Jared Freilich RHP • FR



Marshall Gei IF/C • R-SO



Zach Pop RHP• JR



Mingione Head Coach



Belanger Assistant Coach

Roland Fanning Assistant Coach







Strength Coach



Athletic Trainer







2017 SCHEDULE

DULE	TRAVEL SCHE	TV	Time	Site	Opponent	Day	Date
			3:00 PM	Chapel Hill, N.C.	at North Carolina	Friday	Feb. 17
	at North Carolina		2:00 PM	Chapel Hill, N.C.	at North Carolina	Saturday	Feb. 18
Feb. 16-19	Chapel Hill, N.C.		1:00 PM	Chapel Hill, N.C.	at North Carolina	Sunday	Feb. 19
int	Fairfield Inn - Durham/Southpo		3:00 PM	Lynchburg, Va.	at Liberty	Wednesday	Feb. 22
	7807 Leonardo Sr.		NOON	Norfolk, Va.	vs. Saint Joseph's^	Friday	Feb. 24
	Durham, NC 27713		4:00 PM	Norfolk, Va.	at Old Dominion^	Saturday	Feb. 25
	919.806.8200	CECN	11:00 AM	Norfolk, Va.	vs. Delaware^	Sunday	eb. 26
		SECN+	4:00 PM	LEXINGTON	EASTERN KENTUCKY	TUESDAY	EB. 28
	at Liberty	SECN+	4:00 PM	LEXINGTON	WESTERN KENTUCKY	WEDNESDAY	MARCH 1
Feb. 2	Lynchburg, Va.	SECN+	4:00 PM 1:00 PM	LEXINGTON	UC-SANTA BARBARA	FRIDAY	MARCH 3
	Hilton Gardin Inn - Blacksburg	SECN+ SECN+		LEXINGTON	UC-SANTA BARBARA UC-SANTA BARBARA	SATURDAY	IARCH 4
	900 Plantation Rd.		NOON	LEXINGTON	WRIGHT STATE	SUNDAY	MARCH 5
	Blacksburg, VA 24060	SECN+	4:00 PM 4:00 PM	LEXINGTON		TUESDAY	MARCH 7 March 8
		SECN+		Cincinnati, Ohio	at Cincinnati	Wednesday	
	540.552.5005		4:00 PM	LEXINGTON	MIAMI (OH)	FRIDAY	IARCH 10
	at Old Deminion Terror	SECN+	1:00 PM	LEXINGTON	MIAMI (OH)	SATURDAY	MARCH 11
	at Old Dominion Tourn	SECN+	1:00 PM	LEXINGTON	MIAMI (OH)	SUNDAY	IARCH 12
Feb. 22-26	Norfolk, Va.	SECN (PL)	7:00 PM	LEXINGTON	MURRAY STATE	TUESDAY	IARCH 14
irport	Double Tree Hilton - Norfolk A	SECN (BL)		College Station, Texas	at Texas A&M*	Friday	farch 17
	1500 N. Military Hwy			College Station, Texas	at Texas A&M*	Saturday	March 18
	Norfolk, VA 23502			College Station, Texas	at Texas A&M*	Sunday	farch 19
	757.466.8000	CECN	7:00 PM		at Western Kentucky	Tuesday	farch 21
		SECN	7:00 PM	LEXINGTON	OLE MISS*	THURSDAY	IARCH 23
	at Texas A&M	SECN+	6:30 PM	LEXINGTON	OLE MISS*	FRIDAY	IARCH 24
Mar. 16-19	College Station, Texas	SECN	NOON	LEXINGTON	OLE MISS*	SATURDAY	IARCH 25
	Hyatt Place - College Station	SECN+	6:30 PM	LEXINGTON	CINCINNATI WANDEDDILT*	TUESDAY	IARCH 28
	1100 University Drive E	SECN+	6:30 PM	LEXINGTON	VANDERBILT*	FRIDAY	IARCH 31
	College Station, TX 77840	SECN+	2:00 PM	LEXINGTON	VANDERBILT*	SATURDAY	PRIL 1
	979.846.9800	SECN+	1:00 PM	LEXINGTON	VANDERBILT*	SUNDAY	PRIL 2
	3/3.010.3000		6:00 PM	Louisville, Ky.	at Louisville	Tuesday	pril 4
	at Mississippi State		7:00 PM	Starkville, Miss.	at Mississippi State*	Friday	pril 7
Apr. 6-9			7:00 PM	Starkville, Miss.	at Mississippi State*	Saturday	pril 8
Apr. 6-	Starkville, Miss.	07.017	2:00 PM	Starkville, Miss.	at Mississippi State*	Sunday	pril 9
	Holiday Inn Express	SECN+	6:30 PM	LEXINGTON	UT MARTIN	WEDNESDAY	PRIL 12
	110 MS-12	CE CN I	7:30 PM	Columbia, Mo.	at Missouri*	Friday	pril 14
	Starkville, MS 39759	SECN	8:00 PM	Columbia, Mo.	at Missouri*	Saturday	pril 15
	662.324.0076	SECN	1:00 PM	Columbia, Mo.	at Missouri*	Sunday	pril 16
		SECN	7:00 PM	LEXINGTON	LOUISVILLE	TUESDAY	PRIL 18
	at Missouri	SECN+	6:30 PM	LEXINGTON	LSU*	FRIDAY	PRIL 21
Apr. 13-16	Columbia, Mo.	SECN+	6:30 PM	LEXINGTON	LSU*	SATURDAY	PRIL 22
	Holiday Inn Executive Center	SECN+	1:00 PM	LEXINGTON	LSU*	SUNDAY	PRIL 23
	2200 Interstate 70 Dr. SW	SECN	7:00 PM	LEXINGTON	XAVIER	WEDNESDAY	PRIL 26
	Columbia, MO 877.288.5143		7:00 PM	Columbia, S.C.	at South Carolina*	Friday	pril 28
	334.502.3500		4:00 PM	Columbia, S.C.	at South Carolina*	Saturday	pril 29
			1:30 PM	Columbia, S.C.	at South Carolina*	Sunday	pril 30
	at South Carolina	SECN+	6:30 PM		GEORGIA*	FRIDAY	IAY 5
April 27-30	Columbia, S.C.	SECN+	6:30 PM	LEXINGTON	GEORGIA*	SATURDAY	IAY 6
	Hilton - Columbia Center Hote	SECN+	1:00 PM	LEXINGTON	GEORGIA*	SUNDAY	IAY 7
1		SECN	7:00 PM	LEXINGTON	INDIANA	TUESDAY	IAY 9
	924 Senate St.	SECN+	6:30 PM	LEXINGTON	TENNESSEE*	FRIDAY	IAY 12
	Columbia, SC 29201	SECN+	2:00 PM	LEXINGTON	TENNESSEE*	SATURDAY	IAY 13
	803.744.7800	SECN+	1:00 PM	LEXINGTON	TENNESSEE*	SUNDAY	IAY 14
		SECN+	6:30 PM	LEXINGTON	NORTHERN KENTUCKY	TUESDAY	IAY 16
	at Florida		6:30 PM	Gainesville, Fla.	at Florida*	Thursday	lay 18
May 17-20	Gainesville, Fla.		6:30 PM	Gainesville, Fla.	at Florida*	Friday	lay 19
	Double Tree Hilton		1:00 PM	Gainesville, Fla.	at Florida*	Saturday	lay 20
	3726 Southwest 40 Blvd.		TBD	Hoover, Ala.	SEC Tournament	TuesSun.	lay 23-28
	Gainesville, FL 32608		TBD	TBD	NCAA Regionals	FriMon.	ine 2-5
	352.375.2400		TBD	TBD	NCAA Super Regionals	FriMon.	ine 9-12
			TBD	Omaha, Neb.	NCAA College World Series	SatWed.	une 17-28

*denotes SEC game; *Old Dominion tournament (Norfolk, Va.); BL: SECN Bases Loaded coverage





WE ARE !





HEAD COACH NICK MINGIONE



Nick Mingione – who spent the last eight seasons as an assistant to John Cohen at Mississippi State – was named Kentucky's head coach on June 14, 2016.

"Nick Mingione is exactly the kind of coach we hoped to hire when we began our search," Kentucky Director of Athletics Mitch Barnhart said. "His passion, tactical mind and tireless recruiting efforts made him an important part of Mississippi State's staff during some great years

for the program. More than that, he is a man of substance who is committed not only to developing young men as baseball players, but as students and people. We are excited to welcome Nick, his wife, Christen, and son, Reeves, to the UK Athletics family."

Mingione takes over the Kentucky program after serving as assistant coach and recruiting coordinator under Cohen at Mississippi State starting before the 2009 season. Working with the team's outfielders, first basemen and hitters, Mingione helped lead the Bulldogs to an incredible run of success, including the program's first Southeastern Conference regular-season championship since 1989 this season, a runner-up finish in the College World Series in 2013 and an SEC Tournament championship in 2012.

"This is an opportunity I've dreamed about for more than a decade," Mingione said. "From the moment I first stepped foot on campus I knew it would be a place I could call home. What an incredible feeling to be back. Kentucky is a special place and this baseball program has had great moments over the years, including some that I have been a part of. I can't wait to get to work on building toward an even brighter future.

"I want to thank President (Eli) Capilouto and Mitch for entrusting the program to me, John (Cohen) for the mentorship that has prepared me for this moment and the unending support of my family, especially my wife, Christen."

Prior to his time at Mississippi State, Mingione spent two seasons at UK as an assistant under Cohen in 2006-07. UK won 33 SEC games in those two seasons, including in 2006 when UK claimed its first and only SEC championship. After the historic regular season, the Wildcats hosted an NCAA Regional for the first time. Mingione worked extensively at UK with the likes of All-Americans Sawyer Carroll, Sean Coughlin, Collin Cowgill and Ryan Streiby, as well as second-team All-SEC infielder John Shelby III.

Mingione has a sterling reputation as a recruiter. Over the nine seasons at Kentucky and Mississippi State for which recruiting rankings are final, he has helped land classes with an average ranking of 14th, including top-three classes in 2013-15. He also has an unmatched track record of player development, coaching 64 players selected in the MLB Draft, as well as 36 All-Americans and five conference players of the year.

"Nick Mingione has been preparing for this opportunity for the last 13 years and I absolutely know that he will make the most of it," Cohen said. "He is one of the nation's elite recruiters. He is a brilliant tactician of the game. His ability to prepare kids for success in the SEC is of the highest level.

"He will make himself an irreplaceable part of the Kentucky baseball community and his wife is one of the finest people I've ever met. You try and surround yourself with people who make you a better coach and a better person. Nick Mingione has been that kind of person for me and like a member of my family."

Before rejoining Cohen at MSU, Mingione spent a season at Western Carolina as assistant coach and recruiting coordinator. There, Mingione helped lead the Catamounts to top-40 national ranking among in 11 different offensive categories.

Prior to his time at Kentucky, Mingione spent three years as an assistant coach at Embry-Riddle University, his alma mater. The Eagles appeared in the NAIA College World Series in each of those seasons, culminating in a runner-up finish in 2005. Mingione also coached at Florida Gulf Coast in 2002, helping lay the foundation for the program before its inaugural season in 2003. He began his coaching career in 2001 at Mariner High School, his alma mater.

Mingione – born in Tarrytown, N.Y., before growing up in Florida – graduated from Embry-Riddle in 2000 with a degree in aerospace studies, as well as a triple minor in business, psychology and humanities. He was also a four-year letterman on the school's baseball team.

Away from coaching, Mingione travels often for both speaking engagements and mission trips. In 2013, he and six current and former members of the MSU program helped build houses and run baseball clinics for youth on the Bahamian island of Eleuthera. When he returned stateside, he was inducted into the "Be The Best You Are" Baseball Clinic Speaker Hall of Fame. Other past inductees include Ted Williams (2002), Ron Polk (2003), Leo Mazzone (2006) and Cohen (2008).

Mingione is married to the former Christen Reeves. The couple has one son, Reeves.

NICK MINGIONE FILE

Personal

Wife: Christen Son: Reeves

Hometown

Tarrytown, N.Y.

Education

High School: Mariner (Cape Coral, Fla.)

College: Embry-Riddle University (Aerospace Studies, 2000)

Playing Career

1996-2000: Embry-Riddle

Coaching Career

2001: Mariner (Fla.) High School, Assistant Coach

2002: Florida Gulf Coast, Assistant Coach

2003-05: Embry-Riddle, Assistant Coach

2006-07: Kentucky, Assistant Coach

2008: Western Carolina, Assistant Coach/Recruiting Coordinator

2009-16: Mississippi State, Assistant Coach/Recruiting Coordinator

2017: Kentucky, Head Coach



MINGIONE BY THE NUMBERS

- $189\,$ SEC Academic Honor Roll selections
- 53 Players coached who have been selected in the Major League Baseball Draft



- 39 All-Conference honors coached
- 35 All-American honors coached
- 14 Seasons as a college baseball coach
- 9 NCAA Regionals (2003-06, 2011-14, 2016)
- 9 Nationally-ranked recruiting classes (2006-07, 2009-15)
- **6** Conference championships (2003-06, 2012, 2016)
- 5 Conference Players of the Year coached (2004-06, 2012, 2016)
- 4 College World Series (2003-05, 2013)
- 3 SEC Scholar Athlete of the Year (2013, 2014, 2015)
- 2 National Championship finalists (2005, 2013)



WHAT THEY ARE SAYING ABOUT MINGIONE

- "Nick Mingione has been preparing for this opportunity for the last 13 years and I absolutely know that he will make the most of it. He is one of the nation's elite recruiters. He is a brilliant tactician of the game. His ability to prepare kids for success in the SEC is of the highest level."
- -- John Cohen, former head coach at Mississippi State and Kentucky
- "I think this is a great fit for Coach Mingione. He's been a part of winning programs for a long time now. I'm pumped that he's getting this opportunity and I think the program is going in the right direction. He's going to do really well because he doesn't know how to fail."
- -- Collin Cowgill, Former UK All-American and Major League outfielder
- "Nick Mingione is a rising star in the college baseball world. He demonstrated a keen eye for talent during his time at Mississippi State, where his outstanding player evaluation and developmental skills played a big role in returning the program to national power. He knows what it takes to win at Kentucky because he's been a part of a group that has won at Kentucky before. And he's ready to be a head coach. This was a strong hire."
- -- Aaron Fitt, Editor and National Writer for D1Baseball.com
- "It's an incredible hire, and he has the type of energy and passion that is rare. He's an intense competitor, and he'll set a standard for excellence. Baseball aside, he is a great human being and someone that anyone would want leading their program and young men."
- -- Ryan Strieby, 2006 SEC Player of the Year and All-American while at Kentucky
- "Nick Mingione has built a strong track record over the last decade as an assistant coach in the SEC. His recruiting classes at Mississippi State consistenly ranked in the Top 25, and he helped those players continue to get better once they got to campus. Along with his strong coaching credentials, he will bring energy, confidence and kindliness to the Wildcats."
- -- Teddy Cahill, National Writer for Baseball America
- "Nick is one of the more dynamic personalities in the Southeastern Conference, and will bring some serious energy to the Kentucky program. He's familiar with what UK needs to be successful, and those traits combined with that knowledge should spring success."
- -- Kendall Rogers, Editor and National Writer for D1Baseball.com





Mingione, pictured here from Kentucky's 2006 SEC championship season when he was an assistant coach under John Cohen, helped direct the Wildcats' explosive offense that season.

THE MINGIONE EFFECT

In 14 seasons as an assistant coach Mingione has produced a sparkling track record. Those teams have averaged 39 victories a year and advanced to the postseason nine times with two national runner-up finishes.

Embry-Riddle	
2003: 48-16	Sun Conf. champs; NAIA
	World Series
2004: 53-11^	Sun Conf. champs; NAIA
	Final Four
2005: 53-10^	Sun Conf. champs; NAIA
	runner-up

Kentucky

2006: 44-17^ SEC champs; NCAA Tourney 2007: 34-19-1

Western Carolina

2008: 29-28

Mississippi State	
2009: 25-29	
2010: 23-33	
2011: 38-25	NCAA Super Regional
2012: 40-24	SEC Tourney champs; NCAA
	Regional
2013: 51-20	College World Series
2014: 39-24	NCAA Regional
2015: 24-30	
2016: 44-18-1	SEC champs; NCAA Super
	Regional

Total: 545-304-2 (.642)

^school record for wins at the time



WE ARE .



IN MINGIONE'S OWN WORDS

On the University of Kentucky ...

"It was (2006), I had never been on the campus of the University of Kentucky. I moved up here from Daytona Beach, Fla. Everything I owned was in my vehicle. I left a great program at Embry-Riddle where I played and coached. I drove up on the campus, saw the most beautiful green grass I've ever seen, so much green grass. Saw the beautiful campus. Went and saw the field. It was at that moment that I thought to myself, I want to call this place home. There was no doubt in my mind that this was a place that you could win at. I'm just so excited to be back, to be the head baseball coach here because it was a dream of mine."

On the importance of family in his program ...

"Family is extremely important to me. We will have a family atmosphere in our baseball program. I need to be able look every parent and every recruit in the eye and they need to know how important family is to me because it is. Relationships are important to me. I want to have great relationships with everybody associated with the program. I do want to build. I will never forget being in Athens, Ga., in 2006, watching our guys dog pile and win the Southeastern Conference championship. I will never forget that. It's our goal, it's my goal, to make sure that happens again."

On creating a winning culture ...

"A winning culture is something that's really important to me. I want to create a culture where we will mention Omaha daily. I'm one of these people that needs to know when I show up every day, I need to have a plan. Our players need to understand. We will mention Omaha on a daily basis. We're trying to get to Omaha. If you get to Omaha, you have a chance to win a national championship.

"Another part of a winning culture is we have to create a winning environment. Our players have to show up every single day knowing they'll be challenged. Yes, it will be fun, but it won't be fun sometimes. They have to show up with a coachable spirit, have an attitude of learning, growing and improving every single day. Every single day they show up hoping we'll be able to create this environment, and we will create this environment."

On having accountability and a coachable spirit ...

"I think the greatest leaders recognize effort and reward performance. Our players every single day will have an opportunity to compete in front of our coaching staff and earn their playing time. It doesn't matter to me what you did a year ago. It doesn't matter to me what you did the day before. Every day is a new opportunity. And victory has to be earned every single day. We'll create our practices and we'll create an environment where our guys can do that.

'With that comes accountability. The same way I am accountable, we'll hold our guys to that accountability. We're going to ask our players to play with great, positive energy, to play with passion, and to play with brains and guts. You've got to have both. You've got to have brains and guts to succeed in this league, and we're going to ask our players to do that.

"We're going to ask our players not to have bad days. Going 0-for-4 with three strikeouts may not be a bad day. There's a lot of people around this world that are doing things and sacrificing their lives for our freedom. We're going to grow, learn and improve from it. There will be no bad days tolerated in our program."





MINGIONE'S RECRUITING CLASS RANKINGS

Year	Rank
2006	No. 21
2007	No. 31
2009	No. 8
2010	No. 22
2011	No. 20
2012	No. 14
2013	No. 2
2014	No. 2
2015	No. 3

"If you think about passion, competitiveness, effort, integrity, character, people that are good stewards, people that are learners, that was Nick over and over. It's not irony. It's not coincidence. Ten years ago we enjoyed a relationship getting to know Nick before he went to go to Mississippi State. We knew from the time that Nick was with us that one day he would be in this spot. It's impressive, what Nick has done. Whether that's a couple conference championships, one here and one at Mississippi State, whether it's a tournament championship, whether it's a College World Series appearance, players of the year developed, freshmen of the year developed. It speaks volumes about his desire to pour into young people at a high level."

-- Mitch Barnhart, UK Director of Athletics

WE ARE 👯



ASSISTANT COACH ROLAND FANNING

FIRST YEAR AT UK



Roland Fanning, who has coached an All-America outfielder at each of his three previous schools – including the 2016 NCAA batting champion – will serve as assistant coach and recruiting coordinator at Kentucky.

"Roland and I first met at an event in Colorado a few years ago," UK head coach Nick Mingione said. "I was really impressed with his energy and his ability to communicate. He is passionate about baseball, has an infectious personality and really cares about his players. He has had tremendous success in recruiting

and developing players throughout his career.

"Everyone we spoke with about Roland could not say enough great things about him as a coach, but more important, about him as a person. He is a perfect fit to our coaching staff and what we are trying to accomplish at the University of Kentucky."

Fanning comes to UK from the University of Arkansas at Little Rock, where he coached the outfielders, bunting and baserunning and was the recruiting coordinator in the 2015 and '16 seasons.

As recruiting coordinator, Fanning's work ethic made a startling impact. Inheriting a team that won only 16 games in his first season (2015) at Little Rock, Fanning and the Trojan staff hit the recruiting trail and revamped the roster. With 27 of the 33 players on the 2016 team in their first year at the school, Little Rock improved to 26 victories, including a school-record 17 Sun Belt Conference wins. The team's third-place finish in the regular-season standings was the highest ever since joining the SBC. Little Rock led the conference with a .302 team batting average and set a school record for fielding percentage at .975.

A prime example of Fanning's player development is the progress made by outfielder Ryan Scott over the last two years. After batting .103 as a freshman and .191 as a sophomore, Scott jumped to a .328 mark as a junior, his first season with Fanning, before compiling a monster season as a senior.

Scott led the nation in 2016 with a .435 batting average, adding 12 home runs and driving in 66 runs. He set single-season school records for batting average, RBI, hits (94) and total bases (154). He was named first-team All-America by the American Baseball Coaches Association, Louisville Slugger and HERO Sports. He also was chosen third-team All-America by three other organizations.

Scott was a finalist for the 2016 Gregg Olson Award, presented annually to college baseball's breakout player of the year. He was named a semifinalist for the Dick Howser Trophy as the national player of the year and was placed on USA Baseball's Golden Spikes Award Midseason Watch List. Scott also was the Sun Belt Conference Player of the Year, leading the league in seven offensive categories, in addition to his national accolades. He was a seventh-round choice by Boston in the Major League Draft, the second-highest selection in school history.

Prior to his time in Little Rock, Fanning spent the 2013-14 seasons at Oklahoma State, where he worked with the outfielders and bunting game while assisting in recruiting. The Cowboys had a pair of 40-win seasons and Top 25 national rankings in his time there.

The Cowboys went 41-19 in Fanning's first season, the most wins for OSU since 2008. The Cowboys' second-place finish in the Big 12 was its best in five seasons. OSU finished with a No. 21 national ranking.

The 2014 season was even better, as Oklahoma State went 48-18 and won the Big 12 regular-season championship for the first time in school history. The Cowboys won an NCAA Regional and hosted a super regional for the first time in school history before finishing with a final ranking

ROLAND FANNING FILE

Hometown

Coalgate, Okla.

Education

High School: Coalgate (Okla.)

College: Southeastern Oklahoma State (Recreation, 2005)

Playing Career

2002: Carl Albert State College 2003: Northern Oklahoma-Enid

2004-06: Southeastern Oklahoma State

Coaching Career

2008-12: Southeastern Oklahoma State, Assistant Coach

2013-14: Oklahoma State, Assistant Coach

2015-16: Arkansas at Little Rock, Assistant Coach and

Recruiting Coordinator

2017: Kentucky, Assistant Coach and Recruiting Coordinator

of No. 10 in the nation.

OSU had two All-Americans and totaled 13 first- or second-team All-Big 12 selections during Fanning's two years with the team. In 2014, outfielder Zach Fish was a third-team All-America choice by the ABCA, *Baseball America* and *Collegiate Baseball*. He also was the Big 12 Player of the Year and was a first-team All-Big 12 pick in both of Fanning's years at OSU.

Fanning coached at his alma mater, Southeastern Oklahoma State University, from 2008-12. Assisting with all facets of the program, Fanning helped SE Oklahoma deliver a 163-105 record and five straight winning seasons. Fanning's term was highlighted by a 35-19 record in 2011, including a Lone Star Conference championship with a 23-10 league mark, and advanced to the Division II NCAA Tournament.

During his term at Southeastern, Fanning helped coach four first- and second-team All-America choices, 25 first- and second-team all-conference selections, a conference pitcher of the year and two major-league draft picks. Among the honorees was outfielder Justin Miller, who earned second-team All-America accolades in 2011 after hitting .433 with 11 home runs, 47 RBI and 26 stolen bases.

"It's exciting to come to the University of Kentucky and the Southeastern Conference, a great opportunity," Fanning said of his decision to come to Lexington. "When I met Coach Mingione, I was attracted to his work ethic and his infections energy. He was locked into all the details. When I got the chance to work with him (at Kentucky), it was something our family couldn't turn down."

Originally from Coalgate, Okla., Fanning played at Carl Albert State College and Northern Oklahoma-Enid before finishing his career at Southeastern Oklahoma.

Fanning and his wife, the former Beverly Hemphill, have a daughter, Emery Jo.

WE ARE t.



"Roland and I first met at an event in Colorado a few years ago. I was really impressed with his energy and his ability to communicate. He is passionate about baseball, has an infectious personality and really cares about his players. He has had tremendous success in recruiting and developing players throughout his career.

"Everyone we spoke with about Roland could not say enough great things about him as a coach, but more important, about him as a person. He's a perfect fit to our coaching staff and what we are trying to accomplish at Kentucky."

-- UK head coach Nick Mingione, on assistant Roland Fanning



WHAT THEY'RE SAYING ABOUT FANNING

- "Roland, first and foremost, is a 'people person.' He has amazing energy for his players and team and a tremendous passion for the college game. You will enjoy his infectious personality and work ethic. He's a very special guy with a great motor. He's high-energy, a relationship-driven person. He's very team-oriented and will commit himself to the vision of Kentucky baseball. He's a great piece for what Kentucky is building."

 -- Oklahoma State head coach Josh Holliday
- "Coach Fanning worked with us on the mental side of hitting, getting our mind right before a game and getting focused on baseball. He was really good at getting us focused on the larger aspect of the team rather than our individual success. The more you look at the team, the better you do individually." -- Ryan Scott, former Arkansas at Little Rock outfielder, now in the Boston Red Sox organization
- "I first met Coach Fanning when I visited Oklahoma State. He has charisma and a magnetic personality. He's a rising star, you can tell how much he wants to be great. He has enthusiasm and the ability to connect with people. He has a great personality and is a good baseball man who has learned from some of the best coaches in college baseball. He helped turn around Little Rock, almost got them to a regional (in 2016), by overhauling their roster. He can identify talent and is a go-getter." -- Aaron Fitt, Editor and National Writer for D1Baseball.com
- "I met Roland at Oklahoma State. Number one, he's a great person and family man. What I see is his passion for the game, his energy. He's always working his tail off and eager to learn everything. He genuinely cares about each of the players he brings in. He really relates to kids well and gets the most out of his players." -- Jon Adkins, Regional Cross-Checker Scout, Los Angeles Dodgers



ASSISTANT COACH JIM BELANGER

FIRST SEASON AT UK



Jim Belanger, who has developed record-setting pitchers and 10 major-league draft picks over the last four years at Maryland, will guide the Kentucky pitching staff this season.

"I wanted Coach Belanger at Kentucky for numerous reasons," Kentucky head coach Nick Mingione said. "What stood out to me was how much family means to him, the fact he's won everywhere he's been and his track record of player development.

"He did a great job at Maryland, going to two super regionals the past three years, and he truly

understands what it takes to win at a very high level. His player development has been second to none. What he's been able to do with players who went undrafted out of high school and how he's turned them into legitimate prospects and top draft picks is impressive. He is an outstanding communicator, with the perfect demeanor for a pitching coach.

"During this search process, his name was the one that kept surfacing, whether it was other college coaches or the people I spoke with in professional baseball."

Belanger (pronounced BELL-in-jer) developed one of the nation's best starting rotations in 2016, with Mike Shawaryn, Taylor Bloom and Brian Shaffer combining for 20 wins, 11 complete games and 232 strikeouts with only 48 walks. The starting trio led a Terrapin staff that finished ninth in the country in fewest walks allowed per nine innings (2.59) and 17th in WHIP ratio (1.22).

Bloom and Shaffer were third-team All-Big Ten selections. Bloom won six games, posted a 2.46 earned-run average, and had 60 strikeouts with only nine walks. His strikeout/walk ratio of 6.67 and his walks per nine innings (0.79) led the league in both categories. Shaffer's eight wins and 103.2 innings pitched are third-best in a single season in Maryland history.

Despite being only a junior, Shawaryn set the Maryland career records for wins (30), innings pitched (307.1) and strikeouts (307). He was selected by the Boston Red Sox in the fifth round of the 2016 Major League Baseball Draft, extending Belanger's string of five straight years with a pitcher taken in the sixth round or higher.

In 2015, Shawaryn had the best season by a pitcher in Maryland history. He went 13-2 with a 1.71 ERA and was named first-team All-America by the National Collegiate Baseball Writers Association, Perfect Game

JIM BELANGER FILE

Hometown: North Babylon, N.Y.

Education

High School: North Babylon (N.Y.) College: University of Louisville (Sociology, 2009)

Playing Career

2005-06: Cecil Community College (North East, Md.)

2007-08: Louisville

Coaching Career

2009: Louisville - Student Coach 2010-12: Monmouth - Assistant Coach 2013: Maryland - Assistant Coach

2014-16: Maryland - Associate Head Coach

2017: Kentucky – Assistant Coach

and Louisville Slugger. He set single-season school records for victories and strikeouts (138), leading the Big Ten in both categories. Nationally, he finished second in the country in wins, fifth in strikeouts and 17th in ERA. He went on to pitch for the 2015 USA Baseball Collegiate National

Led by Shawaryn, Belanger's staff had a great year in strikeouts in the 2015 campaign. Maryland led the Big Ten with a school-record 549 whiffs and ranked 15th nationally in strikeouts per nine innings (8.5). UM had a team ERA of 3.32, helping lead the Terrapins to a school-record 42 wins and second-straight NCAA Regional championship.

In addition to grooming accomplished starters, Belanger also had remarkable relievers in the 2015 season. Kevin Mooney became the best closer in school history with a Maryland career-record 33 saves. Redshirt freshman Ryan Selmer tied a school record for appearances with 31 en route to a 2.18 ERA. Eight of Maryland's nine returning pitchers lowered their ERAs from the 2014 season.

In 2014, Belanger guided a staff that ranked 12th nationally in strikeouts per game (8.1) and totaled a then-school record 500 strikeouts to help lead Maryland to its first 40-win season in school history and an NCAA Regional championship. The UM staff was led by Jake Stinnett, whose 132 strikeouts led the Atlantic Coast Conference and landed fifth nationally. He received All-ACC and All-Region honors.

Stinnett's big season helped him make a big jump in the major-league draft, improving 27 rounds from the previous year to the second round in 2014.

As a freshman, Shawaryn was an immediate performer with 11 wins, a Maryland record which he broke a season later with 13 Ws. He was tabbed Freshman All-America by Baseball America, Louisville Slugger, Perfect Game and the NCBWA.

Meanwhile, Mooney continued the second year of his impressive threeyear stint with a school record 13 saves.

In 2013, his first season at Maryland, Belanger's pitching staff had two of the top-15 pitchers in the ACC in Stinnett and Jimmy Reed. Stinnett had a 2.83 ERA and held opponents to a .204 batting average. Reed posted a 2.33 ERA and was a sixth-round draft selection by St. Louis. Mooney emerged as the team's closer and his nine saves were most ever by a Terp freshman.

Belanger, who also served as UM's associate head coach in 2015 and 2016, has been very active in recruiting. As a team, he helped Maryland to a top-20 recruiting class in 2015.

Belanger went to Maryland after three seasons at Monmouth University. He helped develop Pat Light, who made his major-league debut with the Boston Red Sox this season. Light was the 2012 New Jersey Collegiate Baseball Association Pitcher of the Year and was a first-round pick by the Red Sox.

In 2011, Belanger's pitchers led the Hawks to 36 regular-season wins and the Northeast Conference regular-season title. Monmouth's 3.34 ERA led the NEC and ranked 37th nationally. Nick Meyers was the 2011 NEC Pitcher of the Year. Andrew McGee was the NEC Relief Pitcher of the Year and picked Louisville Slugger Freshman All-America.

"What sold me was Coach Mingione," Belanger said when asked of his motivation to come to Kentucky. "I had a great situation at Maryland, and for me to leave, it had to be something special. Coach Mingione is ultra-positive and his attitude and energy are qualities that are going to make him a really good head coach. I also knew about Kentucky and the (SEC) speaks for itself."

A native of North Babylon, N.Y., Belanger pitched two years at Cecil Community College in North East, Md. He compiled a 17-4 record and

WE ARE 👯



2.90 ERA.

Belanger went on to the University of Louisville, where he pitched in 2007-08 and helped the Cardinals advance to the 2007 College World Series.

Belanger began coaching in the summer of 2008, working with the Bayside Yankees Senior American Baseball Club. Bayside notched a 3.41 team ERA and won the National Amateur Baseball Federation national championship.

Belanger returned to Louisville as a student coach in 2009 while completing his degree in sociology. He helped Louisville win the Big East regular season and tournament championships before heading to Monmouth.

Belanger's wife, Tiffany, is originally from Louisville. They have one son, Sutton.

WHAT THEY'RE SAYING ABOUT BELANGER

Jim was with me all three years in college and was huge for me. He's high energy, a young coach, and that helped our player-coach relationship. The best part was that he was always on top of the pitchers, looking out for them. He knows what it takes to be a successful college pitcher and a successful professional pitcher. He was instrumental in helping me get to the major leagues. We still talk about pitching." -- Pat Light, first-round draft pick from Monmouth who made MLB debut with Boston Red Sox in 2016

"Jim is very good in adjusting his system, player by player. He doesn't cookie-cut players. He has a strong personality and, obviously, a great track record of player development. He'll be a hard guy for us to replace but I'm happy for him to get this opportunity." -- Maryland head coach John Szefc

'Jim is an up-and-coming coach. I first met him at Monmouth. You could see Jim's impact on Pat Light and that enabled him to move to Maryland. His strength (as a coach) is reinforcing a pitcher's ability to command his fastball and throw strikes. He's always stressed that and that makes our job easy as scouts." -- Keith Connolly, Regional Cross-Checker Scout, Kansas City Royals





"What stood out to me was how much family means to him, the fact he's won everywhere he's been and his track record of player development...He is an outstanding communicator, with the perfect demeanor for a pitching coach."

-- UK head coach Nick Mingione, on assistant Jim Belanger



ASSISTANT COACH TODD GUILLIAMS

FIRST SEASON AT UK



Todd Guilliams, who has an extensive history of coaching outstanding hitters during his career, has returned to the Commonwealth and will help mold Kentucky's offense with his long history of producing top-flight hitters.

"Coach Guilliams has coached at the collegiate level for 28 seasons and has been a part of every facet of baseball - coaching catchers, infielders, outfielders, hitters and calling pitches," Kentucky head coach Nick Mingione said. "His overall wealth of knowledge will be invaluable.

"I've known Coach Guilliams since he began recruiting me in 1995. He's a faithful man, a family man. He's been a winner everywhere he's been, he's a developer of players and, even more important, a developer of men.

"When I began the process of putting together our staff, I was looking for someone who could make our players better in every aspect of life, on and off the field. Coach Guilliams has an unmatched track record of developing people as well as players. We could not be more excited to welcome his wife, Julie, and Casey, Grace and Wyatt to the Wildcat family."

Guilliams and Mingione first became associated at Embry-Riddle University, where Guilliams (pronounced "GWILL-iams," rhymes with Williams) coached during Mingione's playing days.

Guilliams comes to Kentucky after one season at Western Carolina, where he was the hitting coach and ran the offense, in addition to coaching the catchers. In 2016, the WCU offense ranked in the nation's top 25 teams in batting average (.304, 24th in the nation), runs scored (453 runs, 18th) and home runs (72 HR, 9th).

Individually, first baseman Matt Smith hit .388 with 10 home runs and 55 RBI while being named second-team All-Atlantic Region by the American Baseball Coaches Association. Outfielder Bryson Bowman hit .326 with 19 homers and 60 RBI and was selected third-team All-America by the National Collegiate Baseball Writers Association and second-team All-Atlantic Region.

The Catamounts' potent attack led the team to the Southern Conference Tournament championship and a berth in the NCAA Tournament. Smith, Bowman, catcher Danny Bermudez and outfielder Kramer Ferrell earned All-SoCon honors. Bowman and outfielder Garrett Brown were selected in the 2016 major-league draft by the New York Yankees and Pittsburgh, respectively.

Guilliams went to WCU from Valdosta State, where he was part of more than 250 wins, three NCAA regional appearances and two Gulf South Conference championships during his eight seasons there (2008-15).

During his time at Valdosta State, Guilliams was the team's hitting coach, worked with the catchers and was VSU's Coordinator of Academic Services. He also shared recruiting duties with his brother, head coach

Valdosta State posted a pair of 43-win seasons during Guilliams' time on staff, doing so in 2009 and 2010. In addition to those two seasons, the Blazers also made the NCAA Tournament in 2013 after their second GSC

One of the banner seasons for Guilliams came in 2009 as the team led the nation with a school-record 113 home runs -- the fourth-most in NCAA Division II history. The Blazers finished eighth nationally with 578 runs scored and were 11th with a .561 slugging percentage. As a squad, Guilliams guided the Valdosta State batters to a .332 batting average, the highest mark by the Blazers since 1986. Guilliams' approach of plate discipline was also manifested as VSU drew 276 walks on the year, ninth-best

in the nation. Overall, the 2009 Valdosta State squad ranked in the top 50, out of 228 schools, in 14 of the 15 offensive categories tracked by the NCAA.

Guilliams' ability to teach the offensive side of the ball also was evident in the personal performance of a pair of Blazers, Brandon Decker and Chase Blackwood, who hit 22 home runs on the year, falling just one short of the school record. Four additional Blazers hit double-digit home runs, giving the 2009 squad a school-record six to accomplish the feat in a single season, while Decker and Matt Costello both hit over .400 on the year.

Guilliams' attack followed up with one of the best offenses in the nation in 2010. The VSU hitters ranked among the top 10 teams in the nation in three different categories -- finishing eighth in runs with 555, seventh in hits with 717 and second in hit by pitch with 119. The Blazers batted a school-record .351 while scoring 9.3 runs per game, the 14th highest total in the nation.

Prior to making the move to Valdosta, Guilliams and his brother built a powerhouse at Embry-Riddle University, an NAIA institution in Daytona Beach, Fla. Together they won 622 games, against just 228 losses, in 15 years at the school and made six NAIA World Series appearances. Todd served as the hitting, catching and outfield instructor for the program, which produced 44 NAIA All-America selections. He was also responsible for calling pitches and serving as the program's strength and conditioning coach while filling the role as Embry-Riddle's athletic fields manager for the school's baseball, track and field and soccer complex. Additionally, he spent time as the school's sports information director as well as the academic enhancement coordinator.

One of Guilliams' players at Embry-Riddle was Mingione, who played at ERU from 1997-2000. In 2014, the Guilliams brothers were both inducted into the Embry-Riddle Hall of Fame, the first coaches to enter the school's honorary hall.

Todd's run at Embry-Riddle was interrupted as he spent the 2000 season as an assistant with Dallas Baptist. During his year with the Patriots, the team registered a 43-23 record and advanced to the NAIA World Series, finishing second.

TODD GUILLIAMS FILE

Hometown: Newark, Ohio

Education

High School: Newark (Ohio)

College: Eastern Kentucky University (Sport Supervision, 1988: Masters in Physical Education, 1990)

Playing Career 1985-86: Ohio State University

1987-88: Eastern Kentucky

Coaching Career

1989-91: Eastern Kentucky

1992-99: Embry-Riddle - Ássistant Coach; Strength & Conditioning

Coach; Athletic Fields Manager

2000: Dallas Baptist - Assistant Coach

2001-07: Embry-Riddle - Assistant Coach

2008-15: Valdosta State - Assistant Coach; Coordinator of Academic

Services

2016: Western Carolina - Assistant Coach 2017: Kentucky - Assistant Coach



All totaled, Guilliams has a 1,065-501 record (.680) in 28 years as a collegiate assistant coach. He has been a part of championships at all five schools he coached - Eastern Kentucky (1989), Embry-Riddle (1995, '96, '99, 2002-06), Dallas Baptist (2000), Valdosta State (2008, '10 and '13) and Western Carolina (2016). He was able to spend 23 of those seasons coaching alongside his brother, Greg, between both Valdosta State and Embry-Riddle.

Todd Guilliams began his coaching career as a graduate assistant at Eastern Kentucky in 1989 and 1990. He also spent three seasons as an

"I've known Coach Guilliams since he began recruiting me in 1995. He's a faithful man, a family man. He's been a winner everywhere he's been, he's a developer of players, even more important, a developer of men. I was looking for someone who could make our players better in every aspect of life, on and off the field. Coach Guilliams has an unmatched track record of developing people, as well as players."

-- UK coach Nick Mingione, on assistant Todd Guilliams

assistant coach with the Staunton Braves of the collegiate Valley League (1990-92) while also serving as a volunteer assistant with EKU in 1991.

A 1988 graduate of Eastern Kentucky, earning a degree in sport supervision, Guilliams was an Ohio Valley Conference Scholar-Athlete and twice won the Turkey Hughes Scholarship. He was the Colonels' team captain in 1988 while earning Dean's List recognition. He went on to earn his master's degree in physical education in 1990 while serving as an assistant at his alma

Off the field, Guilliams authored a book entitled High-Scoring Baseball: The Complete Guide to Run Production. He has also been a featured speaker numerous times, including at the ABCA national convention and, most recently, at the Best Ever Coaches Clinic in Toronto in January, 2016.

"When it comes to making this kind of decision, it's all about where you work, who you work for and who you work with," said Guilliams, who officially will fill the volunteer assistant role on the UK staff. "I'd heard about Mitch Barnhart, his character and how he runs the athletic department. Coach Mingione is a people person, a man of character. It's exciting to be around him, he has a great positive attitude. When you put those together it couldn't be a better place."

Todd and his wife, the former Julie Dudgeon, are originally from Newark, Ohio. They have three children - Casey, Grace and Wyatt.



'Special' is the word when talking about Todd Guilliams. He's a special person, a special spirit, a baseball man, a family man. He's an impact-maker. While I'm coaching today, I still think of what I got taught from Coach Guilliams. I know UK got better with Todd coming on board." - Kenny Holmber, Roving Minor League Infield Coordinator, Texas Rangers

'Todd is a man I truly respect with all my heart. He is one of the best minds in college baseball. He's an innovator, his mind is light years ahead of most people. He's an out-of-the-box thinker. The measuring sticks for success are something he takes to another level. He's developed predictors of success and formulas that are innovative. There are people in the big leagues who use his system. Todd is about championship performance and he will hold (players) to a standard in a very positive way. I hate to lose him. I believe he'll have a national impact at Kentucky." -- Western Carolina head coach Bobby Moranda

'Coach Guilliams is the best hitting coach I've ever had. He stays true to what he believes. He trains your swing and is always there. He wants the best for you and works hard to make everybody on the team the best he can be. He's hard on you in a good way, but if you trust what he does, good things will happen." -- Bryson Bowman, 2016 third-team All-American at Western Carolina who hit 19 home runs last season

UK BASEBALL SUPPORT STAFF



Kevin Saal Senior Associate AD/Operations

Kevin Saal is in his ninth year with the Kentucky staff after joining the Wildcats in February 2007, and is in his third year as senior associate athletics director for operations serving as administrative oversight for event management, game

operations, facilities, sports turf, championships, men's soccer and baseball. In additional to his day-to-day operational responsibilities, Saal also supports capital projects planning, creation and execution of revenue generation initiatives and post-season championships travel.

Prior to the 2013 season, Saal assumed the role as sport administrator for the baseball program, working directly with UK's coaches, student-athletes and support staff in the areas of compliance, academics, resource management, recruiting & the student-athlete experience.

Saal came to Kentucky after a two-year stint at the University of Missouri-Kansas City, as Director of Operations, overseeing event management, facilities and the athletic ticket office, in addition to leading annual ticket sales and supporting fundraising efforts.

From 2000-2005, Saal served in the event management office at Kansas State University. In this role, he coordinated the day-to-day operations of athletics facilities and event management for all athletic and non-athletic events to include creation of a 200-member event staff, facility scheduling and budget management.

While at Kansas State, Saal directly administered numerous Big 12 and NCAA Championship Events. Additionally, Saal coordinated planning and management of all travel logistics for the Kansas State Football program. Prior to his event management responsibilities at Kansas State, Saal served for one year as the rowing and golf administrative assistant, responsible for day-to-day office operations, preparation & administration of multiple sport budgets, NCAA compliance monitoring, recruiting and all aspects of team travel.

Saal graduated from the University of Kansas with a master's degree in education and sports administration in 2000. After a successful one-year stint with the University of Arkansas swimming and diving program, he received his undergraduate degree from Texas Christian University in 1999, where he was a three-year letter winner and NCAA participant on the Horned Frog swimming and diving squad.

Saal and his wife, Jennifer, have two sons, Jacob and Alex.



Jon Denio
Director of Equipment Operations

Jon Denio is in his sixth year at Kentucky as the director of equipment operations for UK athletics. He came to the Bluegrass after serving seven years as an assistant director of equipment at the University of Oklahoma.

As the director of equipment for UK, Denio handles the management of UK's Nike account, working directly with each coaching staff in UK's 22-sport intercollegiate athletics program. He also oversees the department's inventory control software system as well as contract purchasing any athletic equipment needed.

In his seven years at OU, the native of Mexico, Mo., served as the men's basketball equipment director as well as the liason to the Lloyd Noble Center for both the men's and women's basketball programs. He started at OU in 2004 as a graduate assistant equipment manager, working with football, softball and wrestling.

Prior to OU, Denio worked two season as an assistant equipment manag

er for the Washington Redskins, in charge of on-field setup and maintenance, and player footwear. He also spent four years as a student manager working with the football team at his alma mater, the University of Missouri.

Denio is married to the former Brooke Holt of Fremont, Neb., and the couple have one son, Kason.



Phil DePase Video Coordinator

Phil DePase came to Kentucky in August 2016 from the University of Maryland. In his current role he manages the team's video analysis software and handles day-to-day video needs.

A native of Elkton, Md., DePase attended the University of Maryland, where in 2016 he graduated with a bachelor's degree in mathematics. While at Maryland, DePase was a student manager for the Maryland baseball program, earning the athletic department's Jack Heise Manager of the Year award his senior year.

Upon graduation, DePase was the Director of Baseball Operations at Cecil College in North East, Md., where he oversaw and coordinated the day-to-day needs and operations of the program. Prior to that, DePase interned at Ripken Baseball in Aberdeen, Md. as a baseball operations intern for their youth programs.



Ryan DeVriendt
Strength and Conditioning Coach

Ryan J. DeVriendt is in his ninth season as the head strength and conditioning coach for the University of Kentucky baseball team, but is no stranger to the University of Kentucky Athletics family having worked for UK since 2007.

A native of Sherrard, Ill., DeVriendt began his career with UK after earning his BS degree in Exercise Science/Health Promotion at Central College in Pella, Iowa. He wrestled at Central for four years and also interned in the weight room for four years. In addition, he worked at Illinois State University and North Dakota State University in the summer months.

DeVriendt was promoted to head strength and conditioning coach for UK baseball after serving as an assistant for football in 2009. DeVriendt leads the team in its lifting, speed, agility and conditioning training, teaching proper running and lifting mechanics. DeVriendt also has been instrumental in aiding and implementing strength and conditioning techniques for the softball and gymnastics programs at UK.

Before being promoted, DeVriendt was an intern in the UK strength and conditioning office. From 2007 to 2009, DeVriendt worked closely with both the nationally ranked football and baseball teams at UK.

DeVriendt, his wife, Sarah, and their sons, Colton and Canaan, reside in Georgetown.



Doug Flynn SEC Network + Color Analyst

Former Kentucky standout and 11-year MLB veteran Doug Flynn is in his 10th year as the primary color analyst for UK's telecasts and his second year handling color for the SEC Network+ broadcasts.

Flynn, a native of Lexington, Ky., and a product of Bryan Station High School, teams with veteran media personality Dick Gabriel on

Kentucky's telecasts.

An 11-year MLB veteran that won two World Series Championships (1975 and 1976) with the Cincinnati Reds, Flynn also won the 1980 National League Gold Glove at second base with the New York Mets. Flynn played with the Reds, Mets, Texas Rangers, Montreal Expos and Detroit Tigers over his career, playing in 1,308 MLB games and totaling 918 hits and 284 RBI in his career. Only Mets second baseman to win Gold Glove and hit 3 triples in a game.

After helping the "Big Red Machine" to a pair of World Series Titles, Flynn was traded to the Mets, as part of a package deal, for Tom Saver. While with the Mets, Flynn saw starts at second, short and third base. In his first season with the Mets, Flynn played 430 innings at shortstop and while playing second base he had the second-best fielding percentage in the league, while primarily hitting No. 8 in manager Joe Torre's lineup. Flynn's 1979 season was his most prolific with the bat, belting four homers and driving in 61 RBI, ranking third in the NL with a .983 fielding percentage.

Flynn was then traded to the Rangers, as Mets top prospect Wally Backman was prepared to make the jump to the big leagues at the pivot. Flynn played part of the 1983 season with the Rangers, before the Expos purchased his contract to fill a desperate need at second base. After serving as the everyday second baseman for the Expos in 1984 and playing part time in 1985, before spending the remainder of the 1985 season with the Tigers.

Flynn played at Kentucky in 1969, earning a dual-sport scholarship to play baseball and basketball, after a historic high school three-sport career at Bryan Station, which included a 12-1 season as the quarterback. Flynn and a group of friends went to a Cincinnati Reds tryout camp while he was attending Kentucky and after being invited back for a pair of additional tryouts, was signed to a minor league free agent deal in 1971.

Following his professional playing career, Flynn spent two years working in the Mets minor league system, before heading up the state of Kentucky's anti-drug program. Flynn married his wife of 33 years, Olga, in February of 1982. He has served as a key part of Central Bank's administration in Lexington, has recently assisted the Reds Radio Network in its in-game coverage and serves as an ESPN color analyst for its coverage of adult slow-pitch softball in the summers. In 2014 he Broadcasted 16 minor league games of the week for the CBS Sports Network. Will once again be apart of the Reds Broadcast team in 2015.

Flynn was born April 18, 1951 in Lexington, Ky., and is the son of UK athletics staple, Bobby Flynn. Bobby was a second baseman in the Brooklyn Dodgers' organization in 1948, playing semi-pro ball with the Lexington Hustlers, one of the first racially integrated teams in baseball history.



Gary Foxworth Sports Video

Gary Foxworth enters his 20th year working with the sports video department at the University of Kentucky, and his third with the baseball team after a 17-year stint with the Kentucky football team.

Foxworth is responsible for all home game video board productions, as well as assisting the coaching staff with the high-tech Right View Pro Video System, which is used by many high-level teams.

Foxworth graduated from Eastern Kentucky in 1989 and began his career at EKU in the media resources department as Production Manager for eight years.

Foxworth is a Lexington, Ky., native, and a graduate of Lafayette High School. He has a son, Austin, and daughter, Jessica Ann.



Dick Gabriel
UK Sports Radio Network/SEC Network + Play by Play

Dick Gabriel, the 2013 Tom Hammond Award as the Kentucky Sportscaster of the Year, is in his 26th season as a member of the Kentucky athletics broadcast team.

Gabriel serves as Kentucky's backup radio play-by-play announcer, filling in for the regular Voice of UK Baseball,

Neil Price, when Price is calling women's basketball games in late February and March. Gabriel also was the play-by-play announcer for UK's IMG telecasts on Fox Sports South and CWKYT-TV and served as the longtime host of the Gary Henderson Television Show on FSS, and is currently the lead play-by-play analyst for UK's SEC Network+ broadcasts.

Gabriel is in also his second tour of duty with WKYT-TV, serving in a production role. From 1985-2006, he served as the station's Sports Manager, directing the day-to-day operations of the sports department, producing sportscasts and specials, creating and editing stories and occasionally anchoring the sports segment on WKYT's various newscasts.

In 2007, Gabriel took a fulltime position with IMG, the rights holder for the UK TV and radio sports networks. After leaving IMG as a fulltime employee in 2011, Gabriel returned to WKYT in his current role as a special projects producer, creating specials and features and also producing the 10 a.m. news.

Gabriel has extensive experience in radio. He launched the first radio sports talk show in central Kentucky in 1980, for WVLK-AM, and currently hosts "Big Blue Insider" Monday through Friday on WLAP-AM. His resume' includes 14 years spent as a reporter and producer with the NCAA radio network, working the tournament during March Madness.

For the past 25 seasons, he has been the sidelines radio reporter for the UK football network. He also has worked periodically as the anchor for both the football and basketball radio networks, as the sidelines reporter for the UK TV network broadcasts of football and basketball, and he's done TV and radio play-by-play work for UK softball and volleyball.

A three-time Kentucky Sportscaster of the Year, in 2005 Gabriel produced and hosted a documentary on Adolph Rupp, examining the UK coaching legend's reputation as a segregationist. It was widely-acclaimed in central Kentucky and was named Best Documentary in the Ohio Valley region by the Society of Professional Journalists.

In 1992, following the retirement of longtime UK play-by-play voice Cawood Ledford, Gabriel produced and hosted a documentary on the legendary broadcaster. It was named both the best documentary and best sports program in the state of Kentucky by the Associated Press, the only double-winner of its kind in the history of WKYT.



Scott Geisinger Event Manager

Scott Geisinger is in his fourth year as the event manager for the Kentucky baseball program, after serving as the assistant event manager for the 2013 season. Geisinger also serves in the same role for UK's men's soccer, cross country, indoor/outdoor track & field programs

and external athletics events, serving as the assistant event manager for UK's football and men's basketball programs.

Geisinger joined the UK full-time staff after a successful year with UK as its graduate assistant for event management in 2012-13. As the GA in the event management office, Geisinger was charged with UK's rifle and swimming and diving programs. He also assisted in the game management duties for football, women's basketball, track and field and baseball.

During his time at Kentucky, Geisinger has directed several notable events including the 2014 SEC Outdoor Track & Field Championships, 2015 SEC Indoor Track & Field Championships, and the 2014 & 2015 NCAA Men' Soccer First Round Tournaments. He's also assistant directed the 2013 NCAA

Softball Lexington Regional, the 2013 SEC Softball Tournament, the 2012 NCAA Volleyball first and second rounds, the 2012 NCAA Men's and 2012 and 2013 Women's Soccer First Round Tournaments.

He joined the UK staff as a volunteer intern in the event management office in February of 2012, assisting with game operations during the spring semester, working directly with UK's hosting of the SEC Indoor Track and Field Championships and UK's record-setting 2012 baseball season. Before working with UK, Geisinger worked in the ticket office for the Lexington Legends, a minor league affiliate of the Kansas City Royals.

Geisinger earned his bachelor of arts in arts and sciences with a specialization in economics and sociology. He earned his master's degree in kinesiology and health promotions, specializing in sports leadership in 2013. He ran track at UK from 2005-09, competing in middle-distance and was a four-year letterwinner.



Greg HerbertAssistant Director of Marketing

Greg Herbert is in his second season as the assistant director of marketing at Kentucky and his second as the primary marketing contact for UK baseball.

Herbert served as Kentucky's graduate assistant from 2013-14, before joining the UK marketing staff on a full-time

basis in 2015. He is also charged with primary marketing responsibilities for UK men's soccer, serves as the stage director for Kentucky's tradition-rich men's basketball program and is charged with directing pregame elements for UK football home games.

Before joining the Kentucky staff, Herbert worked as the group-outing coordinator for the triple-A New Orleans Zephyers until August of 2013.

Herbert earned his undergraduate degree in marketing at Miami (Ohio), before collecting his masters in sports leadership in 2015.



Jack Hoehl
Director of Operations

Jack Hoehl is in his fourth year as the Director of Operations for the Kentucky baseball program.

Hoehl is a vital part of the Kentucky staff, helping direct all aspects of the UK nationally ranked program. He coordinates all travel plans for the program, manages the budget,

assists in arranging recruiting visits, operating special events and assisting in the day-to-day management of the program. Hoehl also manages UK's equipment staff.

In his first season, Hoehl helped Kentucky to an NCAA Tournament season in 2014, including the promotion of national player of the year AJ Reed, one of the top performers in college baseball history. In his second season, UK achieved a 30-win season, including 14 wins in SEC play.

A native of Issaquah, Wash., Hoehl came to Kentucky from Auburn University, where he spent four years as the head student manager for the baseball program, before serving as the event management assistant for the 2012-13 school year.

Hoehl worked Auburn events from football, men's basketball, baseball, equestrian, track and field, cross country and women's golf. He assisted in the designing of credentials for Auburn, assisted in managing Auburn's recruiting vehicles and updated the Football Family Handbook and visiting team and operation guides. Hoehl helped plan and execute the 2013 Inaugural SEC Equestrian Championship and the 2013 NCAA Women's Golf Regional.

Hoehl has also served as the coordinator of operations for the BB&T Atlanta Open and as an operations intern with the Atlanta Tennis Championships.

While serving as head student manager for the Tigers during his undergraduate years, Hoehl oversaw all student manager responsibilities, including scheduling, field preparation, training and game day operations. He operated the video analysis system, compiled innovative statistical perspectives and assisted the recruiting coordinator in game day preparations and prospect visits. He also was charged with creating and producing motivational and promotional videos for the program, while also supervising summer camps.

Hoehl graduated from Auburn in December of 2012 with a degree in supply chain management.



Brandon Kolditz *Director of Creative Services*

Brandon Kolditz is in his second year as the director of creative services for the Kentucky athletics department, working directly with the UK baseball program.

Kolditz joined the Kentucky staff in 2015 after nine years

as the assistant athletics communications director/graphic designer at the University of Memphis.

Kolditz's responsibilities at Memphis included overseeing the design and development of the university's athletic publications and digital graphics.

His involvement in the media guide production has been recognized by the College Sports Information Directors of America (CoSIDA) in its publication contests. Since 2010, his publication designs have garnered 18 national Best Cover awards by CoSIDA. In 2015, Memphis led the nation with six Best Cover selections and 12 total honors.

A native of Sugar City, Idaho, Kolditz graduated in 2004 from Brigham Young University with a bachelor's degree in public relations. At BYU, he spent a year as an intern in the sports information office working with the baseball team. Kolditz also served a year as the associate sports editor for the university's award winning daily student newspaper, The Daily Universe. He earned his master's degree from Memphis in 2005 in sport and leisure commerce and spent two years working as a graduate student in the Memphis Athletics Communications office.

Kolditz is a member of CoSIDA and the National Association of Photoshop Professionals (NAPP). He served as an adjunct instructor in the Health and Sciences College of Education for five years at Memphis and taught a course on computer applications in sport and leisure as well as an advanced graduate course.

He and his wife, Tamara, have three children, Shelby, Noah and Maddux.



Angel Lazu Graduate Athletic Trainer

Angel Lazu is in his first season as a graduate assistant athletic trainer for the Kentucky baseball program. Angel works daily with Kentucky's student-athletes in assessment, prevention and rehabilitation.

Lazu joined the Kentucky program after earning his undergraduate degree at Penn State University in State College, Pa., where he worked as a student athletic trainer. He worked directly with Penn State's football, baseball, softball, field hockey, and track programs. He also worked with the National Football League's Chicago Bears as an athletic training intern during the summer of 2015. During his time with Kentucky baseball, Angel is working on his master of science in athletic training.





Brian Milam
Broadcast Talent/Coach Mingione TV Show Host

Brian Milam is in his sith season as the host of the weekly Kentucky baseball coach's show.

Milam was born and raised in Louisville and attended Butler High School. While at Butler, Milam played baseball and football helping lead the Baseball Bears to the 1992

region title, the first in school history. Milam attended Morehead State on a baseball scholarship and while an Eagle, helped MSU win the 1993 OVC Baseball Championship. During his four seasons at MSU, Milam set then school records for most runs, most at-bats, and most hits in a career.

After MSU, Milam began working in TV at WYMT in Hazard, Kentucky in 1998. During his 12 years at WYMT, Milam won more than two dozen Associated Press awards for his sports coverage of high school and college athletics. From 2000-2010, he anchored the flagship show on WYMT "Sports Overtime", again winning best sports show in Kentucky on several occasions. Milam was also the TV face of the KHSAA football state championship between 2006-2008 calling all 16 title games from Louisville. In all, Milam has called 21 KHSAA state championship events and more than 200 games on television.

In 2010, Milam transitioned to WKYT-27 the "official home of UK sports." Working alongside veterans Dick Gabriel and Rob Bromley, Milam has covered the Wildcats extensively and has been the host of the "Gary Henderson Show" since 2011.



Matt May Assistant Media Relations Director

Matt May is in his first season as the assistant director of media relations at Kentucky. His primary role is the contact for the baseball program, while also serving as the secondary contact for the Kentucky football team. As the baseball contact, May coordinates all aspects of the

team's media, including interview requests, writing and editing the season media guide, game notes and press releases. He also coordinates and maintains the program's social media presence and works closely with UK Athletics' Creative Services Department on all graphics needs. On game day, he serves as the media coordinator and official scorer for home games.

May graduated in May 2000 from the University of Kentucky with a degree in journalism. After a stint as the scorecard editor with the Louisville (Ky.) *Courier-Journal*, he joined *The Cats' Pause* in Oct. 2001 as the primary reporter covering UK athletics, including the football, men's basketball and baseball teams.

In August 2013, May joined the Keeneland Association as the Thoroughbred racing and sales company's media relations manager, where he helped coordinate media credentials requests for its fall and spring race meets and three annual Thoroughbred sales, and write and distribute press releases and media guide. For the 2015 Breeders' Cup World Championships, he served as on-site coordinator of more than 900 domestic and international media credential requests.

May and his wife, Carmen, live in Lexington with their son, Max.



Bryan Minrovic
Ticket Operations Coordinator

Bryan Minrovic is in his sixth season as the ticket operations coordinator at Kentucky, working directly with the baseball program in all of its ticketing needs.

A native of Akron, Ohio, Minrovic has worked with UK athletics since serving as an intern for a season, starting

with the 2011 summer. He oversees all ticket operations for UK baseball and

men's soccer.

He has been charged with managing postseason ticket responsibilities for baseball and men's soccer, in addition to UK's events as a NCAA host site. Minrovic, who has managed the SEC Tournament ticket distribution at baseball since 2012, also oversees all scanning and gate entry at Commonwealth Stadium, assisting with gameday sales and will call with both football and men's basketball.

In addition, Minrovic is charged with overseeing all aspects of the student ticket distribution and lotteries with Emily Dent, the assistant director of ticket operations.

Minrovic, 27, served as the marketing intern at Kent State in 2010. A 2011 graduate of Ohio Universities, where he earned Cum Laude and Dean's List honors from the College of Business while completing his degree in Sport Management and Business. He served as a ticket supervisor intern for a year, working directly in ticket sales for football and men's basketball. He has been dedicated in furthering his education, attending a trio of Collegiate Ticketing Conference's presented by Ticketmaster, the 2011 OHIO Sports Sales Academy, and the 2011 Cleveland Cavaliers Sales Training Workshop. In 2014, he attended the Ticketmaster/Archtics Cincinnati Client Learning Lab.

Minrovic, who is working towards his MBA from Morehead State, is engaged to UK alumnus Anna Kohlhase and resides in Shelbyville.



Neil Price Voice of UK Baseball

Neil Price, an 19-year radio veteran, is in his 12th season as the Voice of Kentucky Baseball and ninth season with women's basketball on the UK Sports Radio Network. He also serves as the host of the Coach Gary Henderson and the Matthew Mitchell radio shows, the Wildcat Sports

Update (a daily radio feature on the network, highlighting UK's Olympic sports programs).

Price had a memorable beginning as a member of the UK Radio Network, serving as the play-by-play announcer for a UK hoops squad that advanced to its first NCAA Tournament since 1998-99 in his first season behind the microphone and a UK baseball squad that completed an historic worst-to-first turnaround to claim the school's first SEC title, in his second season.

Price, a native of Russellville, Tenn., joined the Big Blue Sports Network from Middle Tennessee State University, where he spent three seasons as the school's broadcast coordinator. He called the action for the Blue Raiders' women's basketball and baseball teams, and was the sideline reporter for football broadcasts.

Price, a 2003 graduate of MTSU, received his bachelor's degree in mass communications with an emphasis in electronic media journalism. While working at MTSU, he also began his master's degree in physical education with an emphasis in sport management. Prior to MTSU, he attended Walters State Community College in Morristown, Tenn., where he earned an associates degree in general studies with an emphasis in broadcasting.

At the young age of 15, Price began working in the broadcasting business at WCRK-AM in Morristown. He learned everything from serving as a studio producer for high school and college sports broadcasts to disc jockeying during morning and afternoon drives. He even worked as a part-time news anchor and reporter. It was also where he debuted as a radio sports broadcaster, serving as the play-by-play announcer and color commentator on Morristown East HS football, basketball and baseball broadcasts.

Price is married to the former Beth Davis and resides in Lexington.





Nathan Schwake Assistant Athletics Director/Marketing

Nathan Schwake is in his 11th year in the Marketing and Promotions department at UK, his third as the Assistant AD for Marketing and Licensing.

Schwake is responsible for the marketing and promotion efforts for women's basketball and baseball, as well as the planning and

execution of game-day marketing at all home football and men's basketball games. During his time at UK, he has worked with a variety of other programs including men's and women's soccer, gymnastics, and softball.

Since arriving in Lexington, Schwake has helped transform his assigned sports into national leaders in attendance. In 2012-13, UK women's basketball program was once again one of the nation's leaders, averaging over 6,000 fans a game, including a school record 18,488, who witnessed the Wildcats' victory over DePaul at Rupp Arena.

His impact on UK baseball has also been seen in the stands as UK has consistently shattered school attendance marks, including its three-game series attendance record set in a No. 1 LSU vs. No. 2 UK matchup in 2012 at Cliff Hagan Stadium.

In addition to creating comprehensive marketing campaigns, Schwake oversees many aspects of the game-day experience for fans, special events both in-season and during the off-season, and assists with the team's community outreach.

Schwake graduated from Iowa State University in December 2003 with a degree in marketing.



Michael Stone **Director of Academic Services**

Michael Stone, director of academic services, is entering his 19th year working with student-athletes in the Center for Academic and Tutorial Services and his 16th year working with the baseball team.

Stone, a native of Clay City, Kentucky, has made a positive impact on the Kentucky men's basketball program during his tenure. A tireless worker, Stone has assisted current and former student-athletes in their academic responsibilities and post-graduation aspirations. He has been instrumental in the recent success of the Wildcats in the classroom. Stone travels with both baseball and men's basketball,

Since taking over baseball advising responsibilities in 2002, Stone has seen a staggering total of 167 of his student-athletes earn All-SEC Academic Team honors, with another 42 earning All-SEC Freshman Academic Team accolades. In addition, three Wildcats, Dustin Beggs, Collin Cowgill and Greg Dombrowski earned Academic All-America accolades.

In the Fall 2016, the Kentucky baseball team posted a cumulative grade point average of 3.356, the second-highest mark in the past 15 years. Three players achieved a perfect 4.0 GPA, 18 received a 3.5 GPA or higher and 32 earned at least a 3.0 GPA.

In addition to his duties as an academic counselor, Stone supervises the CATS study hall as well as oversees the nightly functions of the CATS facility.

Stone is an active member of the National Association of Academic Advisors for Athletics. He has served as the Region II Representative for the Student-Athlete Recognition Committee, which honors student-athletes who have overcome great obstacles to achieve academic success while participating in intercollegiate athletics.

Stone received both a B.S. in economics and a B.B.A. in marketing (1997), as well as his master's in sports management (2002) from UK.



Jared Brussel Student Manager



John Burns Student Manager



John Butler Compliance



Shane Fannin Sports Video



Grant Gearheart



Assistant SID



Greg Gorham Sports Video



Charlie Haunert Student Manager



Sean Mann Student Manager



Cliff Matekovich Sports Video



Mike Missen G.A. Strength Coach



Brian Moriarty Student Manager



Kevin Sergent Compliance



Sara Sims Sports Video



Rob Hosey, M.D. Team Physician



James Jagger, M.D. Team Physician



Scott Mair, M.D. Team Physician

WE ARE 👯





Micheal Thomas Graduate Manager

Former Kentucky catching great Micheal Thomas is in his second season with the program after returning to his alma matter to serve as student manager for the 2016 season.

Thomas played for the Wildcats from 2010-14, emerging as a star catcher during UK's 2014 season. He was selected in the 22nd round of the 2014 MLB Draft by the Detroit Tigers. He played the 2014 and the 2015 seasons in the Tigers organization, before retiring his playing career.

Over his Kentucky career, Thomas played in 137 games with 102 starts, hitting .279 (107-for-383) with 17 doubles, one triple, 12 homers and 70 RBI, with a career .376 slugging percentage and six steals. As a senior in 2014, Thomas, AJ Reed, Austin Cousino and Max Kuhn formed a dynamic lineup, with Thomas belting eight homers and driving in 45 runs, hitting .315.



Reece Wallace Athletic Equipment Coordinator

Reece Wallace came to Kentucky in August of 2015, in his current role he oversees all equipment needs for the Wildcat baseball, men's tennis, and women's tennis programs. Wallace spent his previous four years at Wake Forest University in Winston-Salem, N.C., where he spent time in three different roles, including overseeing all equipment

needs for the Demon Deacon baseball and football programs, as well as supervising the student manager program of over 50 members.

A native of Fort Wayne, Ind., Wallace attended Purdue University, where in 2011 he graduated Magna Cum Laude earning a bachelor's degree in philosophy, with a focus in sports management. While at Purdue, Wallace served as a student team manager for the Boilermaker football program and was promoted to head manager as a senior.

Upon graduation, Wallace worked as a seasonal intern with the Indianapolis Colts during the 2011 NFL season. During his time in Indianapolis, Wallace oversaw the daily laundry duties as well as working for special teams during practices.

Wallace is currently a member of the Athletic Equipment Managers Association (AEMA) and obtained certification in June of 2012.

Wallace is married to Katie, who is an Infectious Diseases Clinical Pharmacist at UK.



Bryan Wells *Athletic Trainer*

Bryan Wells is in his second season as the head athletic trainer for the Kentucky baseball program.

A native of St Petersburg, Fla., Bryan graduated with a B.S. degree in athletic training from the University of South Florida in Tampa, Fla. and earned his master's degree in

health administration from Columbus State University in Columbus, Ga. Bryan comes to Kentucky from Lander University in Greenwood, S.C., where he served as the head athletic trainer and insurance coordinator for their men's soccer and baseball programs for six years, as well as serving as a clinical instructor and lecturer in Lander's athletic training education program.

Bryan also has completed professional internships with the San Francisco Giants and Toronto Blue Jays organizations, as well as an NFL internship with the Philadelphia Eagles. He is certified by the National Athletic Trainers Association certified in CPR/AED and first aid.

Bryan and his wife, Lauren, live in Lexington and welcomed their daughter, Delaney, this January.

WE ARE Th.



SPORTS TURF

The Kentucky baseball program is blessed to have one of the top sports turf departments in the nation. Such an experienced, knowledgeable and hard working department allows the baseball student-athletes to focus on performance and have minimal field-work responsibilities, unlike the majority of the schools in the Southeastern Conference.

UK's sports turf department is led by Marcus Dean, who was been with UK since 2003. Dean leads a full-time veteran squad that includes Tommy Davis (working for UK baseball since 1978), Dave Thomas (since 1982), Josh Barnes (since 2001), Jerry Edmonds (since 2014) and Marcus Elswick (since 2012).

In addition, former sports turf manager Donnie Mefford, Davis and Stivers were honored at the 2009-10 Catspy Awards with the Lifetime Achievement Award, the most honorees of any department in athletics. The sports turf department has also produced eight scholarship winners from the National Sports Turf Managers Association.

Several area teams have benefited from UK's student workers, including the Iowa Cubs, Pittsburgh Pirates, Philadelphia Phillies, Pittsburgh Steelers, Greenville Drive, Bowling Green Hot Rods, Lexington Legends, Louisville Bats, Milwaukee Brewers, Boston Red Sox, Detroit Tigers, Dayton Dragons, Buffalo Bisons, George Tech, Louisville, Texas Tech, South Carolina and Georgetown College. They have also had three Kentucky Sports Turf Managers Association Presidents, three Kentucky Turfgrass council Presidents and one Sports Turf Managers Association board member.



KENTUCKY'S SPORTS TURF VETERANS

Name	First Year with U	K Baseball Yea
Tommy Davis	1978	38
Dave Thomas	1982	34
Josh Barnes	2001	15
Marcus Dean	2003	13

MARCUS DEAN - SPORTS TURF DIRECTOR



Marcus Dean is in his 13th year at the University of Kentucky and his fifth as sports turf manager.

Dean, the only certified sports field manager in the state of Kentucky, is charged with several responsibilities, including the landscaping and maintenance of all the athletic fields on campus.

Prior to coming to UK, Dean was the Assistant Playing Surfaces Coordinator for the Pittsburgh Steelers. He assisted in the daily operations of Heinz Field, the UPMC practice facility, and training camp in Latrobe, Pa.

Dean is a 2002 graduate of UK with a degree in Plant and Soil Science with an emphasis in Turfgrass Mangement. He resides in Lexington with his wife, Jill, and their three young children, Carter, Riley and Collin.





WE ARE T





#10 • Luke Becker

5-11 • 195 • Jr. • S/R • IF Fairmont, Minn. (Fairmont/Northern Iowa CC)

• 2016 Northwoods League MLB Dreams Game participant

Outlook

Should be improved on both sides of the ball this season after getting a year of experience at the Division I-A level in 2016... Although he played second base exclusively in 2016 he is being penciled in at third base for the 2017 season...A switch-hitter who can stay in the lineup regardless of opposing pitcher...Had a very good summer...Called a "professional hitter" by the coaching staff.

Summer

Played in 48 games with the Willmar Stingers of the Northwoods League, batting .304....Added eight doubles, one triple and two home runs with 28 runs batted in, walked 30 times and stole four bases...Team made the Northwoods playoffs....Appeared in the league's MLB Dreams Game.

2016

Appeared in 52 games on the season with 47 starts...All of his starts came at second base...Batted .241 in 170 at bats with 29 runs scored, 10 doubles, one home run and 12 RBI...Was 4-of-6 on stolen base attempts...Batted in seven different spots in the batting order, including 22 times as the No. 6 hitter...Only spots he didn't hit in were the leadoff and No. 3 holes...Had a career-high three against Buffalo on 3/4 ... Scored a career-high three runs at Georgia on 3/20...Had 13 multi-hit games and 15 two-strike hits...Rapped out seven hits in his first four games...Saved some of his best performances for Louisville, going 4-of-7 with three runs scored in those two games.

Junior College

Coached by Travis Hergert at Northern Iowa Community College ... Led team to regional and super regional championships in 2015 ... Hit .364 with 17 doubles, 12 home runs and 63 RBI ... Was a first-team all-NJCAA Region XI selection ... Had a four-hit game and a two-homer game during his season, collecting 79 hits and 62 runs ... Was 1-2, including home run, with two runs scored in first game of DH vs. Western Oklahoma State College (3-7-15) ... Was 1-2 with one run scored and one RBI in second game of DH vs. Western Oklahoma State College (3-7-15) ... Was 1-3 with two RBI in second game of DH vs. Northern Oklahoma College-Enid (3-8-15) ... Was 2-3 with two runs scored and one RBI in first game of DH vs. Northern Oklahoma College-Tonkawa (3-9-15) .. Was 2-4 with one run scored and two RBI in second game of DH vs. Northern Oklahoma College-Tonkawa (3-9-15) ... Was 3-4 with one run scored and RBI vs. Sterling College (3-12-15) ... Hit solo home run vs. Iowa Lakes in first game of DH (3-21-15) ... Was 2-2 with three runs scored and an RBI in first game of DH vs. Ellsworth (3-29-15) ... Was 3-5 with two runs scored and four RBIs in second game of DH vs. Ellsworth (3-29-15) ... Was 2-2,

including a double and HR, with two runs scored and two RBIs in first game of DH vs. Ellsworth (3-30-15) ... Was 2-3, including a HR, with two runs scored and four RBIs in 2nd game of DH vs. Ellsworth (3-30-15) ... Was 3-3 with 2 RBI in second game of DH vs. DMACC (4-3-15) ... Was 1-4, including a double, with one run scored and three RBI in first game of DH vs. DMACC (4-4-15) ... Was 1-5, including HR, with one run scored and four RBI in second game of DH vs. DMACC (4-4-15) ... Was 4-4 with two runs scored and two RBIs in first game of DH vs. Luther College JV (4-6-15) ... Was 2-5, including a double, with one run scored and one RBI in second game of DH vs. Iowa Central (4-11-15) ... Was 3-4, including two doubles, with one run scored and five RBI in 2nd game of DH vs. Loras College JV (4-13-15) ... Was 2-2 with 3 RBI in second game of DH vs. Century College (4-15-15) ... Was 3-3, including a HR, with three runs scored and three RBI in second game of DH vs. Kirkwood (4-20-15) ... Was 1-2, including a triple, with three runs scored and two RBIs in first game of DH vs. DCTC (4-23-15) ... Hit solo HR in 2nd game of DH vs. Southwestern (4-26-15) ... Was 2-4 with two runs scored in second game of DH vs. Southwestern (4-27-15) ... Was 3-4 with one run scored and 2 RBIs in 1st game of DH vs. Southeastern (5-1-15) ... Was 2-2 with one run scored in second game of DH vs. Southeastern (5-2-15) ... Was 2-2, including a HR, with two runs scored and two RBIs in NJCAA Regional XI tournament vs. Iowa Lakes (5-7-15) ... Was 3-4 with two runs scored in first NJCAA Region XI title game vs. Southwestern (5-11-15) ... Was 2-2 with one run scored in second NJCAA Region XI title game vs. Southwestern (5-11-15) ... Drove in two runs vs. Southeast CC in first game of North Plains District tournament (5-17-15) ... Hit solo HR vs. Southeast CC in third game of North Plains District tournament (5-18-15) ... Was 1-2 with one run scored and one RBI vs. Madison College in NJCAA Division II World Series (5-26-15).

High School

Earned three letters in baseball for coach Todd Sukalski, also playing football and basketball for four seasons ... As a senior in 2014, team finished as the state 2A runner-up ... Finished in third place in the state after a district championship season in 2012 ... Hit 10 homers in 27 games as a senior ... As a junior, hit .470 with a homer and 18 RBI in 25 games ... Hit .292 as a sophomore with 13 RBI in 29 games, after hitting .457 with a homer and 25 RBI in 26 games as a freshman ... On the mound, had a 2.23 ERA and a 3-0 record as a junior with three complete games ... In his pitching career, had a 9-1 record and a 2.07 ERA in 17 games and 14 starts, tossing seven complete games with three shutouts and one save over 88 innings with 69 strikeouts and 23 walks ... In football, team won district championship twice and was the 3A runner-up as a sophomore ... In basketball, led team to a district championship and a third-place state finish.

Personal

Full name is Luke Allen Becker ... Son of Lonny and Lynn ... Born in Fairmont, Minn. ... Has two brothers, Levi (22) and Lance (16), and sisters Leanna (25) and Larissa (18)...Major is Agricultural Economics...Favorite MLB team is the Minnesota Twins...Active in Fellowship of Christian Athletes.



WE ARE tt.



Career Stats

All Ga	mes											
Year	GP-GS	Avg.	AB	R	Н	2B	3B	HR	RBI	BB	SO	SB-A
2016	52-47	.241	170	29	41	10	0	1	12	21	33	4-6
Totals	52-47	.241	170	29	41	10	0	1	12	21	33	4-6
SEC G	ames											
Year	GP-GS	Avg.	AB	R	Н	2B	3B	HR	RBI	BB	SO	SB-A
2016	26-24	.211	90	12	19	5	0	0	4	8	18	1-2
Totals	26-24	.211	90	12	19	5	0	0	4	8	18	1-2

Miscellaneous

Totals	3	3	3	.330	.318	66	133	11	.948
2016	3	3	3	.330	.318	66	133	11	.948
Year	SAC	SF	HBP	OBP	SLG	PO	A	E	FLD

Career Highs

 Hits
 3, vs. Buffalo (3/4/16)

 RBI
 2, vs. George Mason (2/20/16)

 Runs Scored
 3, at Georgia (3/20/16)

 Hitting Streak
 4 (3/18/16-4/1/16)

2016 Batting Game-by-Game

Date	Opponent	GS	AB	R	Н	RBI	2B	3B	HR	ВВ	SB	K
2/19	at Wofford	*2B	3	1	2	0	0	0	0	1	1	0
2/20	vs. George Mason	*2B	4	0	1	2	1	0	0	1	0	0
2/21	vs. Dayton	*2B	5	1	2	0	0	0	0	0	0	2
2/26	vs. UC Santa Barbara	*2B	4	1	2	0	0	0	0	0	0	1
2/27	at San Diego State	*2B	1	2	0	0	0	0	0	3	1	0
2/28	vs. Bryant	*2B	2	0	0	0	0	0	0	0	0	2
3/2	AUSTIN PEAY	PH/2B	1	0	1	1	0	0	0	0	0	0
3/4	BUFFALO	*2B	4	2	3	0	1	0	0	0	0	0
3/5	BUFFALO	2B	1	0	0	0	0	0	0	0	0	0
3/6	BUFFALO	*2B	5	1	2	0	1	0	0	0	1	1
3/8	CINCINNATI	*2B	2	0	0	0	0	0	0	2	0	1
3/9	MURRAY STATE	*2B	3	1	1	1	0	0	0	1	1	1
3/11	USC UPSTATE	*2B	3	1	1	0	1	0	0	0	0	0
3/12	USC UPSTATE (1)	*2B	3	0	0	0	0	0	0	1	0	2
3/12	USC UPSTATE (2)	*2B	4	0	0	0	0	0	0	0	0	1
3/15	WESTERN KENTUCKY	*2B	3	0	0	1	0	0	0	1	0	0
3/18	at Georgia	*2B	2	0	0	0	0	0	0	2	0	1
3/19	at Georgia	*2B	6	1	2	0	0	0	0	0	0	1
3/20	at Georgia	*2B	5	3	2	1	1	0	0	0	0	i
3/22	MOREHEAD STATE	*2B	4	0	1	1	0	0	0	0	0	1
3/25	#1 FLORIDA	2B	2	0	i	1	0	0	0	0	0	0
3/26	#1 FLORIDA	*2B	4	0	Ó	Ó	0	0	0	0	0	1
3/27	#1 FLORIDA	*2B	5	1	2	1	1	0	0	0	0	2
3/29	NORTHERN KENTUCKY		4	1	1	1	0	0	1	0	0	0
3/30	XAVIER	*2B	4	1	1	0	0	0	0	0	0	0
4/1	at Tennessee	*2B	3	1	2	0	0	0	0	1	0	0
4/1	at Tennessee	*2B	4	0	0	0	0	0	0	0	0	0
4/2	at Tennessee	*2B	3	1	1	1	0	0	0	0	0	1
4/8	ALABAMA	*2B	2	0	0	0	0	0	0	1	0	1
4/9	ALABAMA		3	1	1	0	0	0	0	1	0	1
4/10	ALABAMA	*2B *2B	4	0	0	0	0	0	0	0	0	1
4/10	#6 LOUISVILLE	*2B	4	2	2	0	1	0	0	0	0	0
4/15 4/15				0	1	0	0	0	0	0	0	1
4/15 4/16	at #4 Vanderbilt at #4 Vanderbilt	*2B *2B	3	0	0	0	0	0	0	1	0	0
				-	-	-	-	-	-		-	
4/17	at #4 Vanderbilt	*2B	3	0	0	0	0	0	0	0	0	1
4/19	at #3 Louisville	*2B	3	1	2	0	0	0	0	0	0	0
4/26	DAYTON	*2B	3	0	0		0	0	0	0	0	1
4/27	MIAMI (OHIO)	*2B	3	1	0	0	0	0	0	1	0	0
4/29	at Auburn	*2B	3	0	1	0	0	0	0	0	1	0
4/30	at Auburn	PH/2B	1	0	0	0	0	0	0	0	0	0
5/1	at Auburn	*2B	3	1	0	0	0	0	0	1	0	0
5/3	EASTERN KENTUCKY	*2B	2	1	0	0	0	0	0	2	0	1
5/6	#2 SOUTH CAROLINA	*2B	3	0	0	0	0	0	0	1	0	0
5/7	#2 SOUTH CAROLINA	*2B	4	2	2	0	1	0	0	0	0	0
5/8	#2 SOUTH CAROLINA	*2B	5	1	1	0	1	0	0	0	0	1
5/10	at Indiana	*2B	4	0	0	0	0	0	0	0	0	0
5/12	at #6 Ole Miss	*2B	4	0	3	0	1	0	0	0	0	0
5/13	at #6 Ole Miss	*2B	3	0	0	0	0	0	0	0	0	1
5/14	at #6 Ole Miss	*2B	5	0	0	0	0	0	0	0	0	3
5/17	MURRAY STATE	PH/2B	1	0	0	0	0	0	0	0	0	0
5/19	MISSOURI	*2B	4	0	0	0	0	0	0	0	0	0
5/20	MISSOURI	*2B	3	0	0	0	0	0	0	0	0	1



#20 • Joey Bellini

6-3 • 180 • Fr. • R/R • IF Winter Park, Fla. (Edgewater)

Outlook

Freshman who made the biggest strides on the team in the weight room since his arrival on campus...Father is a coach...Smart player whose

demeanor never changes...Reliable infielder who offers versatility to the staff...Contact hitter who has worked to shorten his swing... Depth chart features veterans ahead of him but staff is very bullish on his future.

High School

Hit .491 during his senior year with 26 hits, 19 runs, and 16 RBI ... Named first-team all-district as a junior and senior ... Led the team to the district championship and Regional 6A runner-up in his senior sesaon ... Coached by Eric Brink ... Accumulated 23 hits, 21 runs, and 9 RBI with a .319 batting average as a junior ... Earned four letters in baseball ... Graduated with a 4.38 GPA.

Personal

Full name is Joseph John Bellini IV...Major is pre-Computer Engineering...Son of Joe and Lisa Bellini...Born in Altamonte Springs, Fla....Has an older sister, Nicole (22), who played lacrosse at Old Dominion and Florida Southern...Father, Joe, played baseball at Rollins and mother, Lisa, was a cheerleader at Rollins...Has deep ties to UK...The Charles E. Barnhart agricultural building on campus is named for his uncle, former professor and dean for the College of Agriculture...From the same hometown (Winter Park, Fla.) as UK football player Blake McClain...Favorite MLB team is the Philadelphia Phillies...First MLB game attended was the Tampa Bay Rays vs. Oakland A's in St. Petersburg, Fla.



#35 • Alex Bibb

6-3 • 215 • Fr. • R/R • OF Elizabethtown, Ky. (Central Hardin)

Outlook

Big, strong true freshman who the coaching staff sees as projectable player that will be significant contributor in time...Does everything asked of

him and wants to improve...Has shortened his swing and was able to knock out some hits during the fall...Defense is improving.

High School

Led team to district championship and regional runner-up as a junior and senior ... Second-Team All-State as a senior ... Coached by Todd Thompson ... Earned three letters in baseball ... Two-time Region 5, 6A State Runner-up as a sophomore and junior in football ... Followed state runner-ups with the region title and state semifinal during his senior season ... Western Kentucky University Scholar of the Week ... All-State Academic Honor Roll.

WE ARE **T**



Personal

Full name is Deron Alexander Bibb...Major is pre-Mechanical Engineering...Son of Deron and Angela Bibb...Born in Elizabethtown, Ky....Has two younger brothers, Jack (15) and Ryan (13)...Father, Deron, played basketball at East Tennessee State and Newberry College...Favorite MLB team is the Cincinnati Reds... Attended a San Francisco Giants game when he was 7-years-old... First MLB hat owned was the Chicago Cubs.



#1 • J.P. Bitzenhofer

6-1 • 200 • Fr. • R/R • C West Chester, Ohio (St. Xavier)

Outlook

Extremely confident young player who caught the attention of the coaching staff with his mature approach at the plate...Lives in the right-center-

field gap...Believes he is going to get a hit every time he steps into the box...Suffered a knee injury over the winter but should be back for the season...Could see at bats at designated hitter...Defense is improving.

High School

Named to First-Team Greater Catholic League and GCL All-Star Team as a senior ... Hit .318 his senior season with 21 hits, 19 RBI, and 17 runs ... Defensive back on the Cincinnati Enquirer Division 1 All-Star Team, GCL All-Star, First-Team GCL, and Second-Team Southwest Ohio All-District in football during his senior season ... Earned three letters in baseball ... Coached by Bob Sherlock ... Second-Team GCL as a sophomore ... GCL Co-Champion in football as a junior and senior ... Community service includes work with the Special Olympics, Big Buddies, and Big Brothers.

Personal

Full name is James Peter Bitzenhofer...Major is pre-Economics... Son of Jim and Jaime Bitzenhofer...Born in Cincinnati, Ohio... Has a younger sister, Elise (14)...Had a great-uncle who played football at Xavier University...Has worked as volunteer with the Special Olympics, Big Brother and other programs...Favorite MLB team is the hometown Cincinnati Reds...Favorite MLB player is the Washington Nationals' Bryce Harper.



#15 • Marcus Carson

5-8 • 175 • Sr. • L/L • OF London, Ky. (North Laurel)

- SEC Academic Honor Roll (2016, 2015)
- SEC Freshman Academic Honor Roll (2014)
- 2014 Perfect Game League All-Star (OF)

Outlook

Senior with 92 games of experience during his career, including 41 starts...Can play all three outfield positions with notable aplomb...

Will steal a base (7-of-9 in his career)...Can really run and will be counted on as one of the team's top baserunners...Knows who he is as a player...Will bunt and do the little things on offense...Extremely hard worker and respected player in the locker room...Had a good summer and followed up with a solid fall camp.

Summer

Played in 36 games for the St. Cloud Rox of the Northwoods League...Batted .234 with 10 doubles, two home runs, 19 walks, six steals and 15 RBI...Team made the Northwoods League playoffs.

2016

Appeared in 32 games...Started 15 games, 12 in right field and three in centerfield...Batted .167 with 11 runs scored, two home runs and eight RBI...Began the season well, hitting his first career home run vs. Dayton on 2/21, a three-run shot...Followed that up with two hits and a run scored vs. UC Santa Barbara on 2/26... Hit his other career home run against Western Kentucky on 3/15, part of an effort that also saw him score a pair of runs...Had a hit in three straight games from 3/12 to 3/15.

2015

Served as UK's fourth outfielder for the majority of the season ... Played in 35 games with 22 starts ... Hit .226 (19-for-84) with 11 runs, four doubles, five RBI and five steals ... Had a .293 on-base percentage, drawing seven walks ... For the second consecutive year, hit better in SEC play, batting .289 (13-for-35) with two doubles and three RBI ... Was the opening-day starter at DH ... Made three starts in centerfield, eight in rightfield and 11 as the DH ... Had six hits in two starts at No. 1 LSU ... Had a two-hit game vs. Indiana ... Started the year hitting .094 after the first four weekends, before getting hot in conference play ... Starred for the Amsterdam Mohawks in the Perfect Game Collegiate League, joining UK teammates Connor Heady, Zack Brown and JaVon Shelby on the squad ... Named to the All-PGCBL post-season team ... Also named a PGCBL All-Star starter in centerfield ... Hit .346 (45-for-130) with 38 runs, eight doubles, two triples and 12 RBI ... Stole 14-of-18 bases and owned a 24-20 walk-strikeout ratio ... Was also plunked by eight pitches.

2014

Served as an extra outfielder and back up centerfielder during his true freshman season ... Performance warranted more at-bats but was behind standouts Austin Cousino, Ka'ai Tom, Kyle Barrett and Storm Wilson ... Was UK's primary pinch runner off the bench ... Made both starts in centerfield with Cousino sat out a game due to illness at Texas A&M and when Cousino served as the DH in midweek action ... Also hit leadoff in place of Cousino at TAMU ... Played in 25 games with four starts, hitting .364 (12-for-33) ... Finished with 12 runs scored, two doubles, nine RBI and two steals ... Played in 10 games with one start in SEC play, batting .188 (3-for-16) with an RBI ... In non-SEC play, hit .529 (9-for-17), with 10 runs, two doubles and eight RBI ... Had three multi-hit games and two multi-RBI games ... Hit No. 1, No. 7 and No. 8 in the starting lineup ... Shined situationally, batting 4-for-11 as a pinch hitter, with five two-out hits and five two-out RBI ... Was 6-for-11 with runners in scoring position ... Came off the bench as a pinch run-





ner nine times ... Made his first career start on opening weekend vs. VMI, going 1-for-3 with a double, two runs, stolen base and hit by pitch ... Came off the bench for the next six games, before earning a start as the DH vs. Ball State, going 2-for-3 with an RBI and steal ... Had his best career game vs. Ball State, coming off the bench to go 3-for-3 with four runs, a double and three runs ... Earned praise from UK's staff in a pinch-hit at-bat at No. 15 Indiana, despite making the final out of the game during a quality at-bat ... Made first career start in centerfield vs. Western Kentucky, hitting 2-for-3 with two RBI and a hit by pitch ... Had a pinch-hit vs. No. 1 South Carolina, driving in a run ... Came off the bench in place of a sick Cousino in the middle game of the series at Texas A&M, going 1-for-3 ... Was 1-for-5 in the following game at TAMU, his first career SEC start ... Came off the bench as the game-tying run in the bottom of the ninth inning vs. Mississippi State in the SEC Tournament, replacing AJ Reed and scoring the tying run to force an eventual 12-inning thriller.

High School

Set career records at North Laurel High School for batting average (.447), runs scored (231) and career at-bats (572), while also setting the single-season batting average record his senior year posting a .534 average Earned first-team All-State his senior year and all-district and all-region his freshman through senior years ... Led his team to be the 13th region championship and 49th district championship senior year ... Senior year, led his team in batting average (.534), with 63 hits, 12 doubles and five home runs, scoring 57 times, swiping 30 bags and knocking in 25 runs ... Along with varsity letters in baseball also earned five varsity letters in basketball, helping his team toward being region champs his junior season ... Was an honor roll student and had perfect attendance.

Personal

Full Name Marcus Allen Carson ... Born in London, Ky. ... Son of Mark and Janet Carson ... Has a sister Tracy (25) ... Major is Communications...His father played at Union College...Favorite MLB team is the Atlanta Braves...Favorite SEC road venue is Texas A&M...Wears No. 15 because he combined his favorite two numbers, 1 and 5.

Care	er Sto	ats										
All Ga	mes											
Year	GP-GS	Avg	. AB	R	Н	2B	3B	HR	RBI	BB	SO	SB-A
2014	25-4	.364	33	12	12	2	0	0	9	0	8	2-2
2015	35-22	.226	84	11	19	4	0	0	5	7	24	5-7
2016	32-15	.167	60	11	10	0	0	2	8	5	3	0-0
Totals	92-41	.232	177	34	41	6	0	2	22	12	35	7-9
SEC G	ames											
Year	GP-GS	Avg	. AB	R	Η	2B	3B	HR	RBI	BB	SO	SB-A
2014	10-1	.188	16	2	3	0	0	0	1	0	4	0-0
2015	16-11	.286	45	4	13	2	0	0	3	3	18	2-4
2016	16-6	.077	26	2	2	0	0	0	1	1	10	0-0
Totals	42-18	.207	87	8	18	2	0	0	5	4	32	2-4
Misce	llaneou	IS										
Year	SAC	SF	HBP	OBP	SLG	PO)	A	E	FLD)	
2014	0	0	3	.417	.424	12		0	0	1.000)	
2015	1	0	1	202	27/	25		0	0	1 000	`	

1.000 1.000

Career Highs

Hits	3, 3x, last at LSU (3/29/15)
RBI	4 vs. Ball State (3/9/14)
Runs Scored	3, twice, last at LSU (3/29/15)
Hitting Streak	4 (3/25/15-3/31/15)

2016 Batting Game-by-Game

Date	Opponent	GS	AB	R	Н	RBI	2B	3B	HR	BB	SB	K	
2/19	at Wofford	*OF	4	1	0	0	0	0	0	0	0	2	
2/21	vs. Dayton	*OF	5	1	1	3	0	0	1	1	0	1	
2/26	vs. UC Santa Barbara	*OF	4	1	2	0	0	0	0	0	0	1	
3/2	AUSTIN PEAY	PH/OF	1	0	0	0	0	0	0	0	0	0	
3/4	BUFFALO	*OF	2	0	0	1	0	0	0	0	0	0	
3/5	BUFFALO	PR/OF	1	1	0	0	0	0	0	0	0	0	
3/6	BUFFALO	*OF	2	1	0	0	0	0	0	1	0	0	
3/9	MURRAY STATE	*OF	4	1	1	0	0	0	0	0	0	0	
3/11	USC UPSTATE	PH/OF	2	0	0	1	0	0	0	0	0	0	
3/12	USC UPSTATE (1)	*OF	3	0	1	0	0	0	0	0	0	0	
3/12	USC UPSTATE (2)	*OF	3	0	1	0	0	0	0	0	0	1	
3/15	WESTERN KENTÚCKY	*OF	1	2	1	1	0	0	1	1	0	0	
3/18	at Georgia	*OF	4	0	0	0	0	0	0	0	0	2	
3/19	at Georgia	PH/OF	1	0	0	0	0	0	0	0	0	0	
3/20	at Georgia	PH/OF	3	0	0	0	0	0	0	0	0	2	
3/22	MOREHEAD STATE	PH/OF	0	0	0	0	0	0	0	1	0	0	
3/27	#1 FLORIDA	*OF	3	0	0	0	0	0	0	0	0	1	
3/30	XAVIER	PH/OF	0	0	0	0	0	0	0	0	0	0	
4/1	at Tennessee	PH/OF	1	0	1	0	0	0	0	0	0	0	
4/2	at Tennessee	PH/OF	0	0	0	0	0	0	0	1	0	0	
4/3	at Tennessee	PH/OF	2	1	1	1	0	0	0	0	0	1	
4/9	ALABAMA	*OF	2	0	0	0	0	0	0	0	0	1	
4/10	ALABAMA	*OF	3	0	0	0	0	0	0	0	0	0	
4/16	at #4 Vanderbilt	PR	0	1	0	0	0	0	0	0	0	0	
4/19	at #3 Louisville	OF	1	1	1	1	0	0	0	0	0	0	
4/22	ARKANSAS	*OF	2	0	0	0	0	0	0	0	0	1	
4/23	ARKANSAS (2)	OF	0	0	0	0	0	0	0	0	0	0	
4/27	MIAMI (OHIO)	OF	1	0	0	0	0	0	0	0	0	0	
5/6	#2 SOUTH CAROLINA	*OF	3	0	0	0	0	0	0	0	0	1	
5/13	at #6 Ole Miss	OF	1	0	0	0	0	0	0	0	0	0	
5/14	at #6 Ole Miss	OF	0	0	0	0	0	0	0	0	0	0	
5/19	MISSOURI	PH	1	0	0	0	0	0	0	0	0	1	

2015 Batting Game-by-Game

Date	Opponent	GS	AB	R	Н	RBI	2B	3B	HR	ВВ	SB	K
2/13	vs. Ball State	*DH	1	1	0	0	0	0	0	0	0	0
2/14		PH/OF	1	0	0	0	0	0	0	0	0	0
2/19	at Southern Cal	PH	1	0	0	0	0	0	0	0	0	0
2/20	at #16 UC Santa Barbara	*DH	4	0	0	0	0	0	0	0	0	0
2/21	at #16 UC Santa Barbara	*DH	4	0	0	0	0	0	0	0	0	2
2/27	vs. NebOmaha	*DH	1	1	0	0	0	0	0	1	1	0
2/28	vs. Northeastern	*DH	2	0	0	0	0	0	0	0	0	2
3/1		PH/OF	1	0	0	0	0	0	0	0	0	0
3/7	NORTHERN KENTUCKY		0	0	0	0	0	0	0	1	0	0
3/8	NORTHERN KENTUCKY		4	1	1	0	0	0	0	0	1	1
3/8	NORTHERN KENTUCKY		4	0	0	0	0	0	0	1	0	1
3/11	at omonimati	PH/OF	1	0	0	0	0	0	0	0	0	0
3/14	at #7 South Carolina	*DH	4	0	1	1	1	0	0	0	0	2
3/15	at #7 South Carolina	*DH	4	0	1	0	1	0	0	1	0	2
3/20	#20 MISS. STATE	PH/OF	1	0	1	1	0	0	0	0	0	0
3/21	#20 MISS. STATE	PH/OF	1	0	0	0	0	0	0	0	0	1
3/24	at Western Kentucky	OF	0	0	0	0	0	0	0	0	0	0
3/25	MOREHEAD STATE	*OF	4	1	1	0	0	0	0	0	0	0
3/28	at #1 LSU	*OF	4	0	3	1	0	0	0	0	0	1
3/29	at #1 LSU	*DH	5	3	3	0	0	0	0	1	2	1
3/31	INDIANA	*OF	4	2	2	2	0	0	0	1	1	0
4/4	TEXAS A&M	*DH	4	0	0	0	0	0	0	0	0	2
4/4	TEXAS A&M	*DH	2	0	0	0	0	0	0	0	0	1
4/14	WESTERN KENTUCKY	OF	2	0	1	0	1	0	0	0	0	0
4/17	TENNESSEE	*OF	4	0	1	0	0	0	0	0	0	1
4/18	TENNESSEE	*DH	3	0	1	0	0	0	0	1	0	1
4/21	XAVIER	OF	1	0	0	0	0	0	0	0	0	0
4/24	at #7 Florida	*OF	4	0	1	0	0	0	0	0	0	1
4/25	at #7 Florida	*OF	4	1	0	0	0	0	0	0	0	4
4/26	at #7 Florida	PH	1	0	0	0	0	0	0	0	0	0
5/1	#6 VANDERBILT	*OF	3	0	1	0	0	0	0	0	0	0
5/3	#6 VANDERBILT	OF	0	0	0	0	0	0	0	0	0	0
5/6	#2 LOUISVILLE	*OF	1	0	0	0	0	0	0	0	0	0
5/16	at Missouri	OF	1	0	0	0	0	0	0	0	0	1
5/19	vs. Aub urn	*OF	3	1	1	0	1	0	0	0	0	0

2014 Batting Game-by-Game

Date	Opponent	GS	AB	R	Н	RBI	2B	3B	HR	ВВ	SB	K
2/16	vs. VMI	*LF	3	2	1	0	1	0	0	0	1	1
2/21	vs. St. Joe's	PH/LF	2	0	0	0	0	0	0	0	0	1
2/23	vs. St. John's	CF	0	0	0	0	0	0	0	0	0	0
2/25	WRIGHT STATE	PR	0	0	0	0	0	0	0	0	0	0
2/28	EASTERN MICHIGAN	PR	0	0	0	0	0	0	0	0	0	0
3/1	EASTERN MICHIGAN	PH/CF	1	0	1	1	0	0	0	0	0	0
3/7	BALL STATE	PR	0	0	0	0	0	0	0	0	0	0
3/8	BALL STATE	*DH	3	1	2	1	0	0	0	0	1	1



3/9	BALL STATE	PH/CF	3	3	3	4	1	0	0	0	0	0	
3/11	at #16 Indiana	PH	1	0	0	0	0	0	0	0	0	0	
3/18	WESTERN KENTUCKY	*CF	3	1	2	2	0	0	0	0	0	0	
3/23	#1 SOUTH CAROLINA	PH	1	0	1	1	0	0	0	0	0	0	
3/29	at #5 Vanderbilt	PH	1	0	0	0	0	0	0	0	0	0	
4/4	#12 FLORIDA	CF	1	0	0	0	0	0	0	0	0	1	
4/12	MISSOURI	PH/CF	1	0	0	0	0	0	0	0	0	0	
4/13	MISSOURI	PH	1	0	0	0	0	0	0	0	0	0	
4/15	at #9 Louisville	PR	0	1	0	0	0	0	0	0	0	0	
4/19	at Texas A&M	PH/CF	3	1	1	0	0	0	0	0	0	1	
4/20	at Texas A&M	CF	5	0	1	0	0	0	0	0	0	2	
4/25	#12 OLE MISS	PH/CF	3	0	0	0	0	0	0	0	0	0	
4/26	#12 OLE MISS	PR	0	1	0	0	0	0	0	0	0	0	
5/17	at Georgia	PR	0	0	0	0	0	0	0	0	0	0	
5/22	vs. #17 Mississippi State	PR/DH	1	1	0	0	0	0	0	0	0	1	
5/24	vs. #7 Florida	PR	0	0	0	0	0	0	0	0	0	0	
5/31	vs Kont Stato	PR	Λ	1	Λ	Λ	Λ	Λ	Λ	Λ	Λ	Λ	



#44 • Colton Cleary

5-11 • 185 • Sr. • L/L • LHP Nicholasville, Ky. (Lexington Catholic/ (Cincinnati

Outlook

Transfer from Cincinnati who has a ton of experience at the Division I-A level...Staff was very

pleased to add him to the roster...Has pitched in different roles throughout his career and will give staff some options... Has a mid-80s fastball and a very good changeup...Understands how to pitch...Will likely be a nice matchup lefty out of the bullpen.

2016 (Cincinnati)

Appeared in eight games for the Bearcats...Posted a 1-1 record with a 3.18 earned run average in 11.1 innings pitched...Struck out eight batters and gave up only four earned runs on the season...Earned a win over Canisius (3/12) after 2.2 innings of work...Pitched 0.1 inning against Kentucky, needing one pitch to record the out... Named to AAC Honor Roll.

2015 (Cincinnati)

Appeared in seven games as a redshirt sophomore...Finished with a 1-0 record in 9.2 innings pitched out of the bullpen...Earned a save in the season opener against Miami (Ohio)...Tossed 3.0 scoreless innings of relief against Toledo (3/15) with two strikeouts... Named to AAC Honor Roll.

2014 (Cincinnati)

Served as the Bearcats' closer as a redshirt freshman...Appeared in 13 games...Ranked fifth in the American Athletic Conference with five saves on the season...Recorded a 3.40 earned run average in 45.0 innings of work, recording 22 strikeouts and just 10 walks... Made his collegiate debut with 7.0 innings of work from the bullpen against UMass-Lowell on 3/1...Named to AAC Honor Roll.

2013 (Cincinnati)

Redshirted season...Named Big East Conference Honor Roll.

High School

Three-year letterman at Lexington Catholic HS in Lexington, Ky....Coached by Taylor Brooks...Won district championship as a senior in 2012, earning 43rd District Most Valuable Player...Lexington Herald-Leader Second-Team All-City Team and Honorable Mention All-State in 2012...Won district and region title as junior in 2011.

Personal

Full name is Colton Troy Cleary...Son of Johnnie and Judy Cleary...Born in Lexington, Ky....Has an older sister, Casey (25), and younger brother, Connor (20)...Casey played softball at Bellarmine University from 2008-12...Connor plays baseball at Coker College...Cousin Michael Collins played football at West Virginia University from 1990-93...Graduated from the University of Cincinnati...Has volunteered with the Reds Urban Youth Academy and Cincinnati Children's Hospital...Favorite MLB team is the Cincinnati Reds.

Career Stats (at Cincinnati)

All Games

Year	G-GS	W-L	ERA	SV	CG	SH	IP	Н	R	ER	BB	SO
2014	13-1	0-2	3.40	5	0	0	45.0	42	21	17	10	22
2015	7-0	1-0	13.03	1	0	0	9.2	18	15	14	5	2
2016	8-0	1-1	3.18	0	0	0	11.1	11	5	4	2	8
Totals	28-1	2-3	4. 77	6	0	0	66.0	71	41	35	17	32

Career Bests

Innings	7.0 vs. UMass-Lowell (3/1/14)
Strikeouts	5 at Rutgers (4/18/14)
Pitches Thrown	85 vs. UMass-Lowell (3/1/14)



#34 • Carson Coleman

6-2 • 180 • Fr. • R/R • RHP Lexington, Ky. (Lexington Catholic)

Outlook

Local freshman who had a rough go of it in the fall after being hit by a line drive and then battling mononucleosis...Returned during winter workouts

and impressed teammates with his stuff...Fastball sits 87 to 90 MPH... Throws strikes...Projectable frame who will be an asset in the future.

High School

Named to the all-region team by Perfect game and First-Team All-City ... Achieved a 4-1 record during his senior season with a 0.95 ERA through 45 innings ... Guided team to District 43 Championship and Region 8 appearance as a freshman ... Led team to District 43 runner-ups and two more regional appearances as a sophomore and senior, while making the Region 8 Final Four in his final season ... Coached by Taylor Brooks ... Volunteered 70 hours with God's Pantry.

Personal

Full name is Carson Cavanagh Coleman...Major is undergraduate studies ... Son of Tommy and Kacey Coleman... Born in Lexington, Ky....Has one brother, Clay (21)...Father, Tommy, also played baseball at Kentucky...Youngest player on the UK roster...Favorite MLB teams include Tampa Bay Rays, Cincinnati Reds and San Francisco Giants...First MLB hat was Cincinnati Reds...First MLB game attended was Reds-Chicago Cubs in Cincinnati...Wears No. 34 for David Ortiz.





Outlook

Major League Baseball draftee known for his prodigious power at the plate...Will begin the 2017 season rehabilitating a knee injury suffered

over the summer...Has impressed coaches with his work ethic and approach to his recovery from injury...Ball sounds different coming off his bat.

Summer

Played in 23 games posting an .345 average with 5 doubles, 2 Home Runs, 19 runs batted in... Walking 7 and striking out 13 trips to the plate

High School

Ranked as the No. 5 catcher and No. 73 overall player in the high school class of 2016 by PerfectGame.org... Named to all-state team all four varsity years ... Owns school record in single-season home runs (17), RBI (51), and walks (45)... Led team to state runner-up finishes his junior and senior year ... Held a .536 batting average with 51 RBI, 45 hits, 17 home runs and 26 runs during his sophomore campaign ... Coached by Shawn Turner and Fey Spetter ... His 148 career walks are a state record ... Hit .458 during his senior year ... Four-year Academic Honor Roll.

Personal

Full name is Timothy John Collett...Major is pre-Finance...Son of John and Sallee Collett... Has an older brother, Dougie (25) and sister, Jackie (21)...Brother and father were both athletes at Rose Hulman Institute of Technology...Drafted by the Minnesota Twins in the 40th round of the 2016 MLB Draft...Worked with the Jessie Rees Foundation and part of his community service...Favorite MLB team is the Chicago Cubs...Favorite MLB player is Cubs catcher/ outfielder Kyle Schwarber.



#23 • Brayden Combs

6-5 • 240 • Fr. • L/R • IF Fort Mitchell, Ky. (Beechwood)

Outlook

Physically imposing freshman that looks like an SEC player...Can absolutely put on a show in batting practice...Left-handed bat that should be

able to take advantage of Cliff Hagan Stadium's dimensions...Faces an uphill battle for playing time this season behind All-American first baseman Evan White but will learn a great deal from being around him...Working on his launch angle to help lift the ball more often.

High School

Ranked the No. 24 first baseman in the country amongst the high

school class of 2016 by PerfectGame.org... First-Team All-State as a senior ... Led team to two All "A" State Championships and district championships during his junior and senior seasons ... Helped football team to state semifinals in 2015 as a junior ... Earned four letters in baseball ... Coached by Bobby Mullins ... Academic Honor Roll all four years ... Spent numerous hours volunteering in the Saint Elizabeth Hospital Physical Therapy Department.

Personal

Full name is Brayden Alexander Combs...Major is pre-Finance... Son of Jason and Davina Combs...Born in Cincinnati, Ohio... Father, Jason, played football at Eastern Kentucky University... Has two younger sisters, Kylee (17) and Kyera (9)...Favorite MLB team is the Cincinnati Reds...Favorite MLB players are Joey Votto (Reds), Chris Davis (Baltimore Orioles) and Vladimir Guerrero.



#13 • Kole Cottam

6-3 • 230 • So. • R/R • C Knoxville, Tenn. (Knoxville Catholic)

• SEC First-Year Academic Honor Roll (2016)

Outlook

Physically gifted player who is projected to grow into his power as his career continues...Coaches were impressed with his improved defense this fall...Projected to hit in the middle of the order as one of the team's power threats...Respected team leader who has overcome the odds of a childhood medical issue that necessitated 13 surgeries on his right eye...Comes from an athletic family.

Summer

Appeared in 47 games for the Willmar Stingers on the Northwoods League...Batted .277 as the team's primary catcher, clubbing six doubles, a triple and two home runs...Walked 10 times, stole three bases and drove in 21 runs...Team made the Northwoods League playoffs.

Appeared in 40 games as a freshman, starting 23...Shared the catching duties throughout the season...Batted .287 with 11 runs scored, six doubles, one home run, 15 RBI and a .391 slugging percentage...Got better as the season went along, hitting .314 with a .431 slugging percentage and .386 on-base percentage in SEC play... Produced a career-high two hits on five occasions...Knocked in a career-high three runs with a 2-of-2 day against Dayton on 2/21 that included his only career home run...Started the Wildcats' SEC Tournament game against Alabama...Went 4-of-9 with three runs scored, two doubles and two RBI in UK's series win at Georgia... Threw out 4-of-13 base stealers on defense.

High School

First-team All-State, all-district and AA Mr. Baseball in Tennessee ... Hit .489 with 47 hits, 14 runs, 18 doubles, six homers and 54



RBI as a senior ... Had a .373 average as a junior with a homer, nine doubles and 25 RBI ... Hit .316 as a sophomore with seven doubles, two homers and 26 RBI ... Set single-season records for hits, average, RBI and doubles as a senior ... Was named district 4AA MVP as a senior, 4-AA defensive player of the year as a junior and 4-AAA rookie of the year as a sophomore ... Was a member of the French and Math National Honor Society and was the president of the National Honors Society at his school ... Earned three letters for coach Adam Sullivan and Knoxville Catholic High School ... Led team to the state runner-up finish as a senior and junior.

Personal


Full name is Kole Warren Cottam ... Son of Jeff and Kori Cottam ... Born in Memphis, Tenn. ... Major is Kinesiology... Has a younger brother, Kyle (17) ... Father played baseball and handball for Memphis and mother played basketball for Memphis...Uncle, Danny Cottam, played baseball at Memphis...Wears the No. 13 because he has had 13 surgeries on his right eye due to a congenital melanocytic nevus, a type of melanocytic nevus (or mole) considered a type of birthmark that occurs in an estimated 1 percent of infants worldwide.

Care	er Sto	ats										
All Ga	mes											
Year	GP-GS	Avg.	AB	R	Н	2B	3B	HR	RBI	BB	SO	SB-A
2016	40-23	.278	90	11	25	6	0	1	15	6	18	0-0
Totals	40-23	.278	90	11	25	6	0	1	15	6	18	0-0
SEC G	ames											
Year	GP-GS	Avg.			Н	2B	3B	HR	RBI	BB	SO	SB-A
2016	23-13	.314	51	5	16	6	0	0	7	4	13	0-0
Totals	40-23	.278	90	11	25	6	0	1	15	6	18	0-0
Misce	llaneou	s										
Vear	SAC	SF F	IBP (ORP	SLG	PC)	Α	F	FLE)	

Career Highs

Hits	2, 5x, last vs. Murray State (5/17/16)
RBI	3, vs. Dayton (2/21/16)
Runs Scored	2. 2x. last at Georgia (3/19/16)

.337 .378



2016 Batting Game-by-Game

Date	Opponent	GS	AB	R	Н	RBI	2B	3B	HR	BB	SB	K
2/19	at Wofford	С	1	0	0	0	0	0	0	0	0	1
2/21	vs. Dayton	PH/C	2	2	2	3	0	0	1	0	0	0
2/26	vs. UC Santa Barbara	PH/C	1	1	0	0	0	0	0	1	0	0
2/27	at San Diego State	*C	3	0	0	0	0	0	0	0	0	1
2/28	vs. Bryant	PR/C	2	0	0	0	0	0	0	0	0	0
3/2	AUSTIN PEAY	*C	3	0	1	0	0	0	0	0	0	0
3/5	BUFFALO	*C	4	1	1	2	0	0	0	0	0	0
3/9	MURRAY STATE	*C	4	1	1	0	0	0	0	0	0	1
3/12	USC UPSTATE (1)	*C	2	0	0	0	0	0	0	1	0	0
3/15	WESTERN KENTUCKY	PH/C	3	0	0	1	0	0	0	0	0	1
3/18	at Georgia	С	0	0	0	0	0	0	0	0	0	0
3/19	at Georgia	*C	4	2	2	2	2	0	0	0	0	1
3/20	at Georgia	*C	5	1	2	1	0	0	0	0	0	2
3/25	#1 FLORIDA	*C	3	0	0	0	0	0	0	1	0	1
3/26	#1 FLORIDA	*C	2	0	0	0	0	0	0	0	0	0
3/27	#1 FLORIDA	PH/C	2	0	1	0	0	0	0	0	0	0
3/29	NORTHERN KENTUCKY		1	0	0	0	0	0	0	0	0	1
3/30	XAVIER	*C	2	0	0	1	0	0	0	0	0	0
4/1	at Tennessee	*C	2	0	0	0	0	0	0	1	0	0
4/2	at Tennessee	*C	4	1	2	1	1	0	0	0	0	0
4/8	ALABAMA	*C	3	1	1	0	0	0	0	0	0	0
4/9	ALABAMA	PH/C	2	0	1	1	0	0	0	0	0	1
4/10	ALABAMA	С	0	0	0	0	0	0	0	0	0	0
4/13	#6 LOUISVILLE	С	0	0	0	0	0	0	0	0	0	0
4/15	at #4 Vanderbilt	С	0	0	0	0	0	0	0	0	0	0
4/16	at #4 Vanderbilt	*C	3	0	2	0	0	0	0	1	0	1
4/23	ARKANSAS (1)	*C	2	0	0	0	0	0	0	0	0	1
4/26	DAYTON	*C	3	1	1	0	0	0	0	0	0	0
4/30	at Auburn	*C	4	0	1	0	1	0	0	0	0	0
5/3	EASTERN KENTUCKY	*C	2	0	1	1	0	0	0	0	0	0
5/6	#2 SOUTH CAROLINA	PH/C	1	0	0	0	0	0	0	0	0	1
5/7	#2 SOUTH CAROLINA	*C	3	0	1	2	1	0	0	0	0	1
5/8	#2 SOUTH CAROLINA	PH/C	2	0	1	0	0	0	0	0	0	1
5/12	at #6 Ole Miss	PH	1	0	0	0	0	0	0	0	0	0
5/13	at #6 Ole Miss	*C	3	0	1	0	1	0	0	1	0	2
5/14	at #6 Ole Miss	PH/C	2	0	0	0	0	0	0	0	0	1
5/17	MURRAY STATE	*C	3	0	2	0	0	0	0	0	0	0
5/19	MISSOURI	C	0	0	0	0	0	0	0	0	0	0
5/20	MISSOURI	*C	3	0	1	0	0	0	0	0	0	0
5/24	vs. Alabama	*C	3	0	0	0	0	0	0	0	0	0

#45 • Mark Doerries

6-3 • 225 • R-So. • R/R • RHP The Woodlands, Texas (The Woodlands/McLennan CC)

Outlook

Junior college transfer was one of the new coaching staff's first signees...Big frame...Has a lot of

deception in his delivery and hides the ball well from batters...Fastball sits low 90s with a nice slider mixed in...Will battle for role in the Wildcats' bullpen.

Junior College (McLennan Community College)

Posted a 4-2 record with a 2.26 earned run average in 19 appearances with McLennan Community College...Recorded two saves... Pitched 34 1/3 innings... Struck out 32 batters and yielded just 10 walks and three home runs... Was dominant in March and April, allowing less than a hit per inning in 19 1/3 innings pitched.

High School

Led team to district championship and named first-team all-district as a senior ... Coached by Ron Eastman.

Personal

Full name is Mark Andrew Doerries...Major is Communications ...Last name pronounced "Door-EES"...Son of Gary and Ann Doerries...Born in The Woodlands, Texas...Has two older brothers, Kent (25) and Kurt (22)...Favorite MLB team and first hat owned

1 .995

1 .995

WE ARE **K**



is the Houston Astros...First MLB game attended was to see the Astros at Minute Maid Park in Houston...Favorite UK uniform combination is the all-white look.

#49 • Jared Freilich

6-6 • 220 • Fr. • R/R • RHP Worcester, Mass. (The Williston Northampton School)

Outlook

Tall, rangy right-hander who throws a natural cut fastball...Battled the adjustment process early in fall camp but improved as it went on...Fastball sits upper-80s with a 12-to-6 breaking ball...Good ability and should blossom with added experience and time in the program.

High School

Had unusual path to college baseball, missing the 2014 high school season after fracturing his spine in two places in an ice skating fall that left him in a back brace for 23 hours a day for six months... Spent the 2015 season slowly working his way back from the injury before enrolling at Williston Northampton...Finished the 2016 season with 43 strikeouts in 30 innings of work, allowing just 13 hits with a 2.05 earned run average.

Personal

Full name is Jared Andrew Freilich...Major is pre-Marketing...Last name pronounced "FRY-lick"...Son of Andy and Lisa Freilich... Born in Worcester, Mass....Has two brothers, Alex (25) and Josh (21)...Avid fan of the Boston Red Sox, having attended his first game at Fenway Park when he was 5-years-old...Favorite MLB player is San Francisco Giants LHP Madison Bumgarner.



#50 • Marshall Gei

6-0 • 185 • R-So. • S/R • IF/C Mount Juliet, Tenn. (Mount Juliet)

- SEC Academic Honor Roll (2016)
- SEC First-Year Academic Honor Roll (2015)

Outlook

Very intelligent player who is a converted infielder...Athletic behind the plate and has become a steady pitch receiver...Coaches commented the more they see of him the more they appreciate his skillset...Knows who he is offensively...Singles hitter who is a very tough out...Switch-hitter that doesn't try to do too much at the plate...Will get some opportunities despite a crowded depth chart at catcher...Had the best Fall World Series of the Wildcats' catchers.

Summer

Played in 38 games with the Seacoast Mavericks of the Futures League...Was primarily a catcher...Was named to the Futures League East All-Stars and had a hit and a stolen base in the game... Hit .254 with 12 runs scored, 12 runs batted in, eight walks and four stolen bases on the season...Team made the Futures League playoffs.

2016

Did not appear in a game.

2015

Redshirted season.

High School

First-team All-State selection, also earning all-district, all-region and all-mid state honors ... Played in the Mid-State All-Star Game ... As a freshman was named the team rookie of the year, also winning the Golden Glove as a freshman and sophomore ... Earned all-district tournament as a junior ... Earned academic honor roll each year and was also a member of the Tennessee Scholars and the top-10 percent academic honors ... Hit .473 with 14 doubles and 35 RBI as a senior, striking out just five times in 132 plate appearances ... Led the Golden Bears to 51 wins in his two seasons as a starter ... Played four years for coaches John Morris and James Carter ... Also played three years – including as an eighth grader – in hockey.

Personal

Full name is Marshall Ryan Gei ... Son of Guillermo and Jennifer ... Has two older sisters, Ashley (26) and Ariana (24) ... Sister, Ashley attended Kentucky ... Born in Hermitage, Tenn. ... Major is Physics...Also played hockey in high school...Tremendous student... Favorite MLB team is the Los Angeles Dodgers.



#17 • Jake Hamilton

5-10 • 190 • R-So. • R/L • LHP Racoon, Ky. (Pikeville)

- SEC Academic Honor Roll (2016)
- SEC First-Year Academic Honor Roll (2015)

Outlook

Did not appear in a game last season as he continued to work his way back from prior Tommy John surgery...Won't blow you away with his stuff but features an upper-80s fastball and sweeping breaking ball... Possesses some funk and deception in his delivery that helps keep hitters off balance...Will work out of the bullpen...Staff has been impressed with how he has bought into their way of doing things.

Summer

Appeared in 10 games with the Brockton Rox of the Futures League... Made five starts in those 10 appearances...Finished with a 2-4 record and 5.68 earned run average in 31.2 innings of work with 19 walks and 33 strikeouts.

WE ARE K



2016

Did not appear in a game.

2015

Redshirted the season after having Tommy John surgery after a high school injury.

High School

Second-team all-state selection while playing for coach Steve Priode at Pikeville High School ... Totaled a 1.01 ERA and 130 strikeouts in 2013 ... Set the Pikeville school record for single-season ERA in 2010 (0.96), also owning the career strikeout mark (490) ... Had a 1.40 ERA and 115 strikeouts in 2012 and a 1.13 ERA and 110 strikeouts in 2011 ... Earned regional MVP honors as an eighth grader in 2010, when he had a 0.96 ERA and 96 strikeouts ... Named the regional player of the year as a junior ... Led club to the state final four as an eighth grader and regional championship as an eighth grader and sophomore ... Played golf for two seasons, soccer as a senior and basketball for four years ... Led team to the All "A" Region Championship as a junior in 2012 in basketball.

Personal

Full name is Larry Jacob Hamilton ... Son of Samuel and Cindy Hamilton ... Major is Psychology...Has two younger brothers, Peyton (18) and Eli (2) ... Born in Pikeville, Ky. ... Father played baseball at Pikeville College...Favorite MLB team is the Atlanta Braves... Favorite MLB player is Hall of Fame pitcher Sandy Koufax.



#7 • Connor Heady

6-0 • 175 • Sr. • R/R • IF Prospect, Ky. (North Oldham)

- SEC Academic Honor Roll (2016, 2015)
- SEC Freshman Academic Honor Roll (2014)
- 2014 preseason 38th-best freshman in NCAA (*Baseball America*)
- 2014 preseason 12th-best freshman in SEC (Baseball America)
- 2012 USA Baseball National Team 18U

Outlook

Has been bothered by injuries throughout his career, none more so than in 2016 when he missed a large portion of the early-season schedule...Is finally healthy and showed it with a productive fall practice season...Coaches rave about his natural baseball instincts...Is slated to be the starting shortstop (65 career starts) but could also play second base if necessary (17 career starts)...Coaching staff feels he can be a .300 hitter with good health for an entire season...Tremendous arm for middle infielder...Makes the defensive side of the game look effortless.

Summer

Played in 57 games with the Wisconsin Woodchucks of the Northwoods League...Batted .257 with 12 doubles, eight home runs, 30 walks and five stolen bases...Scored 41 runs and knocked in 34...His eight home runs were the second-most on the team and his 34 RBI ranked third.

2016

Battled through an injury-plagued season, missing 14 of the Wildcats' first 19 games...Appeared in 20 games, starting 14 (seven at shortstop, six at second base and one in right field)...Batted in the bottom third of the order...Had two-hit games at Auburn on 5/1 and against Missouri in the regular season finale on 5/21...Had his only career triple against Auburn on 4/30...Doubled, scored two runs and drove in a run against Mizzou on 5/21...Had a .966 fielding percentage, making just two errors on the season.

2015

Served as UK's everyday shortstop for a second consecutive season, starting 50 of UK's 55 games at shortstop ... Hit .211 (32-for-152) with 27 runs, two doubles, two homers and 11 RBI, stealing 2-of-5 bases ... Had 21 walks, was hit by 13 pitches and struck out 25 times ... Had a .355 on-base percentage and slugged .263 ... Collected four multi-hit games and two multi-RBI games ... Hit a homer at Florida and vs. Nebraska-Omaha in Port Charlotte, Fla. ... Batted .174 (15-for-86) in SEC games with a double, homer and five RBI, owning a .529 OPS ... Hit .221 in 24 home games and .164 on the road ... In games UK won, batted .325 and fielded .936 with his two homers and 10 RBI ... In games UK lost, had a .083 average with a .879 fielding percentage ... Batted .263 (5-for-19) in Feb., .217 (13-for-60) in March, .265 (9-for-34) in April and .128 (5-for-39) in May ... Had a .177 (11-for-62) average in 19 starts vs. top-25 foes ... Started UK's first three games of the year at shortstop, collecting two hits vs. Richmond ... Hit first homer of the year vs. Nebraska-Omaha ... Had a nine-game hitting streak to end February and star march, also adding eight walks in the stretch ... Ripped a double and had a walk in a series finale at No. 1 LSU, helping UK to a series win at the Tigers ... Was hit by three pitches in a win at Arkansas ... Had a career 3-for-3 outing vs. Vanderbilt ... Ended the season taking a hit to his average, with two hits over his final 33 at-bats ... Played in four games for the Amsterdam Mohawks in the Perfect Game Collegiate League ... Hit .214 (3-for-14) with two RBI, two walks and one steal.

2014

Played in 30 games with 19 starts in his freshman season, serving as UK's primary middle-infield backup ... Hit .133 (8-for-60) with 15 runs, three doubles and 10 RBI ... Had a .286 on-base percentage with a 12-21 walk-strikeout ratio ... Played in nine SEC games, with two starts, batting 1-for-11 ... Made 11 starts at second base and eight at shortstop ... Hit No. 8 in the order twice and No. 9 17 times ... Was UK's opening-day starter at second base vs. No. 1 Virginia, going 1-for-2 with a double, walk and steal ... Started the following game at second base at UNC Wilmington, going 1-for-4 with an RBI ... Made 10 consecutive starts at second base to open his career ... With UK's three-year starting shortstop Matt Reida nursing an injury, made his next six starts at shortstop, becoming the first UK player to start at shortstop, not named Matt Reida, since 2011 ... Had an illness on Saturday at Alabama during a doubleheader, before coming off the bus to play shortstop in the second game of the twinbill, in relief of Reida, who was also struck with the illness ... Was used as a late-inning defensive replacement, pinch runner and pinch hitter for the remainder of the season.



WE ARE tt.



High School

Member of the USA Baseball 18-and-under National Team after a rigorous tryout round that whittled the team down to a 20-man roster ... Coached on the 18U national team by Scott Brosius ... Played in the IBAF/AAA World Championship in Seoul, Korea, and traveled to play Chinese Taipei in Taichung, Taiwan ... The No. 3 overall prospect in the state, the No. 1 shortstop in the state ... Also ranked as the 88th-best recruit in the nation and the No. 13 shortstop by Perfect Game USA ... Before the 2013 MLB Draft, was ranked as the ninth-best prospect (including college and high school) available in the state, ahead of UK greats Jerad Grundy and J.T. Riddle ... Named 2013 Rawlings second-team All-American and first-team all-region ... Named honorable mention in 2011 and 2012 ... Tabbed first-team underclassmen All-America by Perfect Game ... Earned five varsity letters while attending North Oldham High School for coach Erik Phelps ... The 8th Region Player of the Year as a senior ... Helped lead team to back to back 8th region championships sophomore and junior years ... Broke single-season home run record at North Oldham with nine round trippers junior year ... Won a district championship as a senior ... Two-time allstate selection ... Selected all-region for three seasons ... Member of the all-district team all five seasons playing for North Oldham ... Batted .450 as a senior ... Played basketball his freshman year.

Personal

Full name is Connor Joseph Heady ... Born in Louisville, Ky. ... Son of Lee Heady and Tricia Walker ... Major is Communications... Has an older brother, Quint (24), and a younger sister, Makena (14)...Brother was an athlete at Northern Kentucky University...Favorite MLB players are former New York Yankees shortstop Derek Jeter and Toronto Blue Jays third baseman Josh Donaldson...Wears No. 7 because he was born in July, the seventh month of the year.



Career Stats

All Ga	mes											
Year	GP-GS	Avg	g. AF	B R	Н	2B	3B	HR	RBI	BB	SO	SB-A
2014	30-19	.13	3 60	15	8	3	0	0	10	12	21	1-2
2015	51-50	.21	1 15	2 27	32	2	0	2	11	21	25	2-5
2016	21-15	.18	6 43	6	8	1	1	0	1	4	10	0-0
Totals	102-84	.18	8 25	5 48	48	6	1	2	22	37	56	3-7
SEC G	ames											
Year	GP-GS	Avg	g. AF	B R	Н	2B	3B	HR	RBI	BB	SO	SB-A
2014	9-2	.09	1 11	. 1	1	0	0	0	0	0	4	0-0
2015	28-26	.17	4 86	12	15	1	0	1	5	9	17	0-3
2016	9-8	.21	7 23	5	5	1	1	0	1	2	4	0-0
Totals	46-38	.17	5 12	0 18	21	2	1	1	6	11	51	0-3
Misce	llaneou	ıs										
Year	SAC	SF	HBP	OBP	SLG	PO		A	E	FLD		
2014	5	3	2	.286	.183	32		62	6	.940		
2015	1	0	13	.355	.263	58		138	20	.907		
2016	0	0	1	.271	.256	21		44	2	.970		
Totals	6	3	16	.325	.243	111		244	28	.927		

Career Highs

Hits	3, vs. Vanderbilt (5/2/15)
RBI	2, 2x, last at Florida (4/25/15)
Runs Scored	2, 11x, last vs. Missouri (5/21/16)
Hitting Streak	9 (2/28/15.3/11/15)

2016 Batting Game-by-Game

Date	Opponent	GS	AB	R	Н	RBI	2B	3B	HR	BB	SB	K
2/27	at San Diego State	PH/SS	1	0	0	0	0	0	0	0	0	0
2/28	vs. Bryant	PH/2B	1	0	0	0	0	0	0	0	0	1
3/2	AUSTIN PEAY	*2B	3	0	0	0	0	0	0	0	0	1
3/5	BUFFALO	*2B	3	1	1	0	0	0	0	0	0	0
3/22	MOREHEAD STATE	PH/SS	0	0	0	0	0	0	0	1	0	0
3/25	#1 FLORIDA	*2B/SS	3	1	0	0	0	0	0	1	0	0
3/26	#1 FLORIDA	*SS	3	0	0	0	0	0	0	0	0	0
3/29	NORTHERN KENTUCK	YPH/SS	1	0	0	0	0	0	0	0	0	1
3/30	XAVIER	*SS	2	0	1	0	0	0	0	0	0	1
4/1	at Tennessee	*SS	2	0	0	0	0	0	0	0	0	1
4/17	at #4 Vanderbilt	*SS	2	0	0	0	0	0	0	0	0	0
4/26	DAYTON	*SS	2	0	0	0	0	0	0	1	0	1
4/27	MIAMI (OHIO)	2B	0	0	0	0	0	0	0	0	0	0
4/30	at Auburn	*2B	3	0	1	0	0	1	0	0	0	1
5/1	at Auburn	*SS	3	2	2	0	0	0	0	0	0	0
5/3	EASTERN KENTUCKY	*OF	2	0	0	0	0	0	0	0	0	1
5/6	#2 SOUTH CAROLINA	PH	1	0	0	0	0	0	0	0	0	0
5/13	at #6 Ole Miss	*SS/3B	3	0	0	0	0	0	0	0	0	1
5/17	MURRAY STATE	*2B	2	0	1	0	0	0	0	0	0	0
5/21	MISSOURI	*2B	3	2	2	1	1	0	0	1	0	1
5/24	vs. Alabama	*2B	3	0	0	0	0	0	0	0	0	0

2015 Batting Game-by-Game

Date	Opponent	GS	AB	R	н	RBI	2B	3B	HR	BB	SB	к
	• • • • • • • • • • • • • • • • • • • •									DD		
2/13	vs. Ball State	*SS	3	1	0	0	0	0	0	1	0	0
2/14	vs. Richmond	*SS	3	0	2	0	0	0	0	0	0	0
2/19	at Southern Cal	*SS	3	•	0	0	0	0	0	0	0	2
2/21	at #16 UC Santa Barbara	*SS	4	0	0	0	0	0	0	0	0	2
2/27	vs. NebOmaha	PR	0	0	0	0	0	0	0	0	0	0
2/28	vs. NebOmaha	*SS	4	1	2	1	0	0	1	0	0	0
2/28	vs. Northeastern	*SS	2	0	1	0	0	0	0	0	0	1
3/1	vs. Mount St. Mary's	*SS	2	1	1	1	0	0	0	1	0	0
3/3	MURRAY STATE	*SS	2	2	1	1	0	0	0	1	0	0
3/3	MURRAY STATE	*SS	3	1	1	0	0	0	0	1	0	0
3/7	NORTHERN KENTUCKY	*SS	2	2	1	0	0	0	0	1	1	0
3/8	NORTHERN KENTUCKY	*SS	3	2	1	0	0	0	0	1	0	0
3/8	NORTHERN KENTUCKY	*SS	3	1	1	0	0	0	0	2	0	0
3/11	at Cincinnati	*SS	3	1	1	0	0	0	0	1	0	0
3/13	at #7 South Carolina	*SS	3	0	0	0	0	0	0	0	0	1
3/14	at #7 South Carolina	*SS	3	0	0	0	0	0	0	0	0	0
3/15	at #7 South Carolina	*SS	3	0	0	0	0	0	0	0	0	2
3/17	OHIO	*SS	4	1	1	0	0	0	0	0	0	0
3/20	#20 MISS, STATE	*SS	2	1	1	0	0	0	0	0	0	0
3/21	#20 MISS, STATE	*SS	3	0	1	1	0	0	0	1	0	0
3/22	#20 MISS, STATE	*SS	3	1	0	0	0	0	0	0	0	0
3/24	at Western Kentucky	*SS	3	0	0	0	0	0	0	0	0	0
3/27	at #1 LSU	*SS	5	0	1	1	0	0	0	0	0	0
3/28	at #1 LSU	*SS	4	0	Ó	Ó	0	0	0	0	0	2
3/29	at #1 LSU	*SS	3	1	1	1	1	0	0	1	0	1
3/31	INDIANA	*SS	3	0	0	1	0	0	0	0	0	1
4/4	#1 TEXAS A&M	*SS	1	0	0	0	0	0	0	1	0	1
7/7	#1 ILANO MXIVI	00	1	U	U	U	U	U	U		U	





4/1	0 at Arkansas	*SS	4	0	2	0	0	0	0	0	0	0	
4/1	1 at Arkansas	*SS	1	2	1	0	0	0	0	2	0	0	
4/1	2 at Arkansas	*SS	3	1	1	0	0	0	0	0	0	0	
4/1	6 TENNESSEE	*SS	2	1	0	0	0	0	0	1	0	2	
4/1	7 TENNESSEE	*SS	3	0	0	0	0	0	0	0	0	1	
4/1	8 TENNESSEE	*SS	3	0	0	0	0	0	0	1	0	0	
4/2	1 XAVIER	*SS	2	0	1	0	0	0	0	1	0	1	
4/2	4 at #5 Florida	*SS	4	0	1	0	0	0	0	0	0	1	
4/2	5 at #5 Florida	*SS	3	2	1	2	0	0	1	0	0	0	
4/2	6 at #5 Florida	*SS	4	0	1	0	0	0	0	0	0	1	
4/2	8 at #3 Louisville	*SS	4	1	1	0	0	0	0	0	0	0	
5/1	#6 VANDERBILT	*SS	3	0	0	0	0	0	0	0	0	1	
5/2	#6 VANDERBILT`	*SS	3	2	3	0	0	0	0	0	0	0	
5/3	#6 VANDERBILT	*SS	3	0	0	0	0	0	0	1	0	0	
5/6	#2 LOUISVILLE	*SS	3	0	0	0	0	0	0	1	0	0	
5/8	GEORGIA	*SS	3	1	1	0	0	0	0	1	0	2	
5/9	GEORGIA	*SS	3	0	0	0	0	0	0	0	0	0	
5/1	0 GEORGIA	*SS	3	0	0	0	0	0	0	0	0	0	
5/1	2 NORTHERN KENTUCKY		4	0	1	0	0	0	0	0	1	0	
5/1	4 at Missouri	*SS	2	0	0	0	0	0	0	1	0	0	
5/1	5 at Missouri	*SS	4	0	0	0	0	0	0	0	0	0	
5/1	6 at Missouri	*SS	3	0	0	0	0	0	0	0	0	1	

2014 Batting Game-by-Game

Date	Opponent	GS	AB	R	Н	RBI	2B	3B	HR	ВВ	SB	K	
2/14	vs. #1 Virginia	*2B	2	0	1	1	1	0	0	1	1	1	
2/15	at UNC Wilmington	*2B	4	1	1	1	0	0	0	0	0	1	
217	at USC Upstate	*2B	2	1	0	0	0	0	0	1	0	1	
2/21	vs. St. Joe's	*2B	1	2	1	1	0	0	0	2	0	0	
2/22	at Old Dominion	*2B	3	1	1	1	1	0	0	0	0	1	
2/23	vs. St. John's	*2B	3	2	0	0	0	0	0	2	0	2	
2/25	WRIGHT STATE	*2B	2	1	0	0	0	0	0	1	0	1	
2/28	EASTERN MICHIGAN	*2B	3	1	1	2	1	0	0	0	0	0	
3/1	EASTERN MICHIGAN	*2B	3	0	0	1	0	0	0	0	0	1	
3/1	EASTERN MICHIGAN	*2B	1	1	0	0	0	0	0	2	0	1	
3/5	CINCINNATI	*SS	2	1	0	0	0	0	0	2	0	0	
3/5	CINCINNATI	*SS	2	0	0	1	0	0	0	0	0	0	
3/7	BALL STATE	*SS	5	0	0	0	0	0	0	0	0	2	
3/8	BALL STATE	*SS	6	1	1	1	0	0	0	0	0	2	
3/9	BALL STATE	*SS	4	2	1	1	0	0	0	1	0	1	
3/11	at #16 Indiana	*SS	3	0	0	0	0	0	0	0	0	0	
3/14	at Alabama	*2B	3	0	0	0	0	0	0	0	0	1	
3/15	at Alabama	*SS/2B	4	0	0	0	0	0	0	0	0	2	
3/23	#1 SOUTH CAROLINA	2B	0	0	0	0	0	0	0	0	0	0	
4/4	#12 FLORIDA	PH/SS	1	0	0	0	0	0	0	0	0	0	
4/5	#12 FLORIDA	PR/SS	0	1	0	0	0	0	0	0	0	0	
4/12	MISSOURI	SS	0	0	0	0	0	0	0	0	0	0	
4/15	at #9 Louisville	*SS	2	0	0	0	0	0	0	0	0	2	
4/18	at Texas A&M	SS	1	0	0	0	0	0	0	0	0	0	
4/20	at Texas A&M	PH	1	0	0	0	0	0	0	0	0	1	
4/26	#12 OLE MISS	SS	1	0	1	0	0	0	0	0	0	0	
5/22	vs. #17 Mississippi State	2B	1	0	0	0	0	0	0	0	0	1	
5/24	vs. #7 Florida	SS	0	0	0	0	0	0	0	0	0	0	
5/31	vs. Kent State	SS	0	0	0	0	0	0	0	0	0	0	
6/1	vs. #8 Louisville	SS	0	0	0	0	0	0	0	0	0	0	



#26 • Luke Heyer

6-0 • 195 • Jr. • R/R • IF Lithia, Fla. (Durant/College of Central Florida)

Outlook

Considered a premier junior college player the

past two seasons at College of Central Florida...Can really hit... Coaches saw some power in his swing... Expected to be a nice righthanded matchup against left-handed pitchers in a left-hand dominant lineup...Spent most of the fall at third base defensively...Got injured in the Wildcats' Fall World Series and missed some time but shouldn't be hindered this spring.

Junior College (College of Central Florida)

In 2016, hit a team-high .358 in 51 games as a sophomore...Led or tied for team-high team in doubles (17), triples (2), home runs (12), runs (55), runs batted in (61), stolen bases (7), on-base percentage (.474) and slugging percentage (.658)...Named First-Team FCSAA All-State and First-Team Mid-Florida Conference Team...

Recorded 20 multi-hit games...In 2015, hit .275 in 48 games as a freshman...Led the team in home runs (5) and runs batted in (39)...Finished with eight doubles, two triples, 35 runs scored, three stolen bases, a .347 on-base percentage and .433 slugging percentage...Recorded 12 multi-hit games.

High School

Led team to district, region and state 8A championships as a junior ... District champion as a senior ... Coached by Butch Valdes ... Graduated with high honors.

Personal

Full name is John Luke Heyer...Major is pre-Civil Engineering... Son of John and Lea Heyer...Born in Lithia, Fla....Has one older brother, Logan (23)...Favorite MLB team is the Tampa Bay Rays... Favorite MLB player is Albert Pujols...First MLB hat owned was Tampa Bay Rays...Wears No. 26 because he was born Sept. 26.



#30 • Sean Hjelle

6-11 • 215 • So. • R/R • RHP White Bear Lake, Minn. (Mahtomedi)

- 2016 Freshman All-America (Collegiate Base-
- 2016 Freshman All-SEC
- 2016 SEC Co-Freshman of the Week (5/9/16)
- SEC First-Year Academic Honor Roll (2016)

Outlook

Freshman All-American last year has really impressed the coaching staff since their arrival last summer...At 6-foot-11, his low 90s fastballs appears even faster with an over-the-top arm action...Quality 12-to-6 breaking ball and solid changeup...Very good athlete for his size...Holds runners well and throws strikes...Expected to be one of the Cats' weekend starters a year after setting a freshman school-record with eight saves...Good mound presence and intelligent player on the field...Had a very good summer and fall that should carry over into the regular season...Has committed to play for the three-time defending champion Yarmouth-Dennis Red Sox of the prestigious Cape Cod League during the summer of 2017.

Appeared in eight games with the Elmira Pioneers of the Perfect Game League...Made eight starts, posting a 3-1 record with a 3.06 earned run average in 44.0 innings...Gave up just 31 hits and struck out 42...Was sensational in last three starts, giving up one run, eight hits and striking out 23 in 24.0 innings...Threw a complete game shutout in the PGL playoffs, giving up just two hits and striking out six.

2016

Served as Kentucky's closer for much of the season... Had eight saves, tying for third on the school's all-time single-season list with Alex Phillips (2012) and Paul Morse (1993) behind Trevor Gott's 12 saves in 2013...The eight saves are a UK freshman record and



WE ARE 👯



rank 11th on the UK career saves list...Was named Co-SEC Freshman of the Week after entering in the ninth inning and tossing four scoreless innings in the Cats' series-clinching extra-inning victory over No. 2 South Carolina...Ranked third on the pitching staff in wins with a record of 4-1...Struck out 29 batters in just 21 2/3 innings...Appeared in 21 games...Did not yield an earned run in 16 of those appearances and only gave up more than one earned run twice.

High School

Baseball and basketball star at Mahtomedi High School ... Coached in baseball by John Hardgrave ... Earned three letters in baseball and four in basketball ... Led team to a pair of Section 4 Championships ... First-team All-State in 2015 and was a finalist for Mr. Baseball ... A great student, was on the scholar honor roll in each year ... Hardgrove says, "It's a whole different angle that's he's throwing from and he's a pretty consistent arm slot. The amazing thing about Sean is his athleticism. I mean, his feet are so quick and he fields his position extremely well, and he's got all the tools." ... As a junior, went 8-2 with a 1.23 ERA, leading the club to a second consecutive state tournament berth.

Personal

Full name is Sean Anthony Hjelle ... Son of Mark and Sue Hjelle ... Born in Fridley, Minn. ... Major is Secondary Education-Social Studies Education...Has two sisters, Mara (27) and Erica (25) ... Nickname is Jelly...Mara played basketball at Wayne State and also professionally in Finland and Germany...Favorite MLB team is the Pittsburgh Pirates... Favorite MLB player is Hall of Famer Roberto Clemente...Wears No. 30 in tribute to two uncles who died from cancer, one of whom was born on the 13th and the other on the 17th, totaling 30.

Career Stats

All Ga	mes												
Year	G-GS	W-L	ERA	SV	CG	SH	IP	Н	R	ER	BB	SO	
2016	21-0	4-1	3.74	8	0	0	21.2	25	11	9	11	29	
Totals	21-0	4-1	3.74	8	0	0	21.2	25	11	9	11	29	
SEC G	ames												
Year	G-GS	W-L	ERA	SV	CG	SH	IP	Η	R	ER	BB	SO	
2016	12-0	4-1	5.79	4	0	0	14.0	20	10	9	7	15	
Totals	12-0	4-1	5.79	4	0	0	14.0	20	10	9	7	15	

2016 Pitching Game-by-Game

Date	Opponent	GS	IP	Н	R	ER	ВВ	so	2B	3B	HR	W-L	sv	ERA	NP
2/21	vs. Dayton		1.0	2	1	0	0	3	0	0	0	0-0	0	0.00	21
2/27	at San Diego State		1.0	0	0	0	1	1	0	0	0	0-0	0	0.00	13
3/2	AUSTIN PEAY		1.0	1	0	0	0	2	0	0	0	0-0	1	0.00	13
3/8	CINCINNATI		1.0	0	0	0	0	3	0	0	0	0-0	1	0.00	14
3/11	USC UPSTATE		1.0	0	0	0	0	1	0	0	0	0-0	2	0.00	13
3/12	USC UPSTATE (1)		1.0	1	0	0	1	2	0	0	0	0-0	3	0.00	25
3/22	MOREHEAD STATE		1.0	1	0	0	0	2	0	0	0	0-0	3	0.00	16
3/27	#1 FLORIDA		1.0	1	1	0	0	2	0	0	0	1-0	3	0.00	22
4/2	at Tennessee		1.0	1	0	0	0	1	1	0	0	1-0	4	0.00	15
4/8	ALABAMA		1.0	1	0	0	0	1	0	0	0	1-0	5	0.00	14
4/9	ALABAMA		1.0	2	1	1	0	1	0	0	1	2-0	5	0.82	12
4/16	at #4 Vanderbilt		0.2	0	0	0	1	1	0	0	0	2-0	5	0.77	15
4/17	at #4 Vanderbilt		1.0	1	0	0	1	1	0	0	0	2-0	6	0.71	24
4/19	at #3 Louisville		0.1	0	0	0	1	0	0	0	0	2-0	6	0.69	9
4/23	ARKANSAS (2)		0.1	0	0	0	0	0	0	0	0	3-0	6	0.68	1
4.26	DAYTON		0.1	0	0	0	1	0	0	0	0	3-0	7	0.66	11
4/30	at Auburn		0.2	2	1	1	1	0	0	0	0	3-0	7	1.26	12
5/1	at Auburn		1.0	5	3	3	0	0	0	0	0	3-0	7	2.93	24
5/8	#2 SOUTH CAROLINA		4.0	2	0	0	3	5	0	0	0	4-0	7	2.33	67
5/14	at #6 Ole Miss		1.1	4	3	3	1	2	1	0	1	4-1	7	3.48	45
5/20	MISSOURI		1.0	1	1	1	0	1	1	0	0	4-1	8	3.74	10

Career Bests

Innings4.0 vs. South Carolina (5/8/16)Strikeouts5 vs. South Carolina (5/8/16)Pitches Thrown67 vs. South Carolina (5/8/16)



#22 • Austin Keen

6-0 • 175 • R-Fr. • R/R • RHP Smithton, III. (Althoff Catholic)

• SEC First-Year Academic Honor Roll (2016)

Outlook

Redshirt freshman with a good arm...Expected to work out of the Wildcats' bullpen...Fastball sits upper-80s to low-90s with heavy sink to it...Coaches credit his slider as his best pitch, a swing-and-miss weapon...Very competitive...Had a phenomenal summer in the Perfect Game League and will look to build off that performance...Confident player.

Summer

Appeared in nine games for the Amsterdam Mohawks of the Perfect Game League...Team won the league championship...Had a sensational summer, posting a 4-2 record with a 1.00 earned run average in nine starts...Threw 44.1 innings, allowing just 27 hits and striking out 39...Was named an East All-Star...Pitched at least four innings in all nine games, yielding two or less earned runs in each... Earned a win in his lone playoff start, going 6.0 innings while giving up two hits, walking none and striking out eight batters.

2016

Redshirted Season.

High School

The Belleville News-Democrat Small-School (Class 1A-2A) Baseball Player of the Year by area coaches ... First-team all-state as a senior and a two-time all-conference honoree (first team) ... Set school records for strikeouts (111) and wins (eight) in a season ... Went 8-1 with a 1.62 ERA in 58.2 innings, earning a save and striking out 111 with 28 walks ... Hit .379 with 33 hits, 30 runs, seven doubles and 16 RBI as a senior, stealing 23 bases ... Coached by Brett Isaacs, where he also played football and basketball as a freshman and sophomore ... Led team to the state championship as a junior, a runner-up finish as a sophomore and regional championship as a senior ... A great academic, a member of the National Honor Society, graduated with a 4.68 GPA and a Youth Salute Finalist and winner.

Personal

Full name is Austin Patrick Keen ... Son of Brian Keen and Gina Constello ... Born in St. Louis ... Major is Biology...Has two brothers, Rorey (18) and Jay (25), and a sister, Ireland (15) ... Father played baseball at Western Michigan...Favorite MLB team is the St. Louis Cardinals...Wears No. 22 in honor of former MLB infielder David Eckstein, who wore the same number with the Cardinals.







#21 • Justin Lewis

6-7 • 195 • R-So. • R/R • RHP Suwanee, Ga. (Greater Atlanta Christian)

- 2016 Freshman All-America (Collegiate Baseball)
- SEC No. 22 2017 draft prospect (D1 Baseball)
- 2015 Perfect Game League All-Star (SP)
- 19th round draft pick in 2014 (Padres)

Outlook

Coaches are looking for a breakout season for the 2016 Freshman All-American...D1 Baseball considers him the No. 22 draft-eligible prospect in the SEC...Will move into a weekend starting rotation role...Has a good fastball that sets up his changeup, which coaches see as a swing-and-miss pitch...Working to add a consistent third pitch...His size (6-foot-7) provides additional advantage on the mound...A very good athlete with quick feet...Holds runners well... Competitive nature on the mound despite being laid back off the field...Had a very good fall camp, including his effort in his Fall World Series start...Could pitch himself into a decision to make after the season depending on where he is drafted.

Summer

Played for the Hyannis Harbor Hawks of the prestigious Cape Cod League...Appeared in nine games with three starts...Finished with an 0-1 record and 4.78 earned run average in 26.1 innings pitched... Allowed just 22 hits and struck out 29...Got stronger as the summer went on...Best game came as a starter, yielding just one run on two hits and striking out eight in 6.0 innings...Team made the CCL playoffs.

2016

Posted a 2-0 record with a 2.08 earned run average and four saves in 21 games...Served as the Cats' setup man for much of the season... Struck out 25 batters and gave up just 25 hits in 30 1/3 innings of work...Held opposing hitters to a .221 batting average against...His 2.08 ERA was the second-lowest on the team (Zach Strecker, 1.84) by pitchers with multiple appearances on the season...Did not give up an earned run in 17 of 21 appearances...Struck out three batters in 3 1/3 scoreless innings to earn a save against No. 1 Florida on Mar. 26...Earned a save on Mar. 20 with four scoreless innings on the road against Georgia...Recorded multiple strikeouts six times.

2015

Redshirted season.

High School

All-region and all-county selection as a senior in 2014 while playing for Cliff Shelton at Greater Atlanta Christian Academy ... Had a 7-3 record as a senior in 65 innings ... Finished third in school history in ERA in his career ... Hit .345 as a senior, belting three homers, with two going as walk-off blasts ... One walk-off homer came on senior night and a second in the first round of the state playoffs ... Hit .310 as a junior with two homers ... Paced team

to a state runner-up finish as a senior ... Led team to back-to-back state championships in basketball ... Finished his final basketball season leading the club to a 32-0 record and a No. 11 final ranking by USA Today ... Member of the academic honor roll.

Personal

Full name is Justin Mark Lewis ... Son of Joe and Robin ... Born in Suwanee, Ga. ... Major is Communications...Has two high-profile cousins, including former Kentucky basketball great and NBA veteran Chuck Hayes ... Also cousins with Seattle Seahawks cornerback Richard Sherman ... Active in the community, participating in the Fellowship of Christian Athletes, the Special Olympics and the Hosea Feed the Hungry program....Favorite MLB team is the Los Angeles Dodgers...First MLB game he attended was in 1996, where he took a photo with former Dodgers manager Tommy LaSorda... Wears No. 21 in honor of former Chicago Cubs outfielder Sammy Sosa.

Career Stats

All Ga												
All uu	mes											
Year	G-GS	W-L	ERA	SV	CG	SH	IP	Η	R	ER	BB	SO
2016	21-0	2-0	2.08	4	0	0	30.1	25	7	7	10	25
Totals	21-0	2-0	2.08	4	0	0	30.1	25	7	7	10	25
SEC G	ames											
Year	G-GS	W-L	ERA	SV	CG	SH	IP	Η	R	ER	BB	SO
2016	8-0	0-0	0.73	3	0	0	12.1	8	1	1	3	8
Totals	8-0	0-0	0.73	3	0	0	12.1	8	1	1	3	8

2016 Pitching Game-by-Game

Date	Opponent	GS	IP	Н	R	ER	ВВ	SO	2B	3B	HR	W-L	SV	ERA	NP
2/20	vs. George Mason		0.2	0	0	0	0	0	0	0	0	0-0	1	0.00	12
3/2	AUSTIN PEAY		2.0	1	0	0	3	1	0	0	0	0-0	1	0.00	42
3/5	BUFFALO		1.0	1	1	1	0	3	0	0	1	0-0	1	2.45	17
3/6	BUFFALO		3.1	1	0	0	1	3	0	0	0	1-0	1	1.29	42
3/11	USC UPSTATE		3.0	1	0	0	1	4	0	0	0	2-0	1	0.90	42
3/12	USC UPSTATE (2)		0.2	0	0	0	0	0	0	0	0	2-0	2	0.84	4
3/20	at Georgia		4.0	1	0	0	1	3	0	0	0	2-0	3	0.61	57
3/26	#1 FLORIDA		3.1	2	0	0	0	3	0	0	0	2-0	4	0.50	38
3/29	NORTHERN KENTUCKY		2.0	2	0	0	0	0	0	0	0	2-0	4	0.45	19
4/9	ALABAMA		1.0	1	0	0	0	1	0	0	0	2-0	4	0.43	15
4/13	#6 LOUISVILLE		1.0	1	0	0	0	1	0	0	0	2-0	4	0.41	10
4/15	at #4 Vanderbilt		1.1	2	0	0	0	0	0	0	0	2-0	4	0.39	15
4/17	at #4 Vanderbilt		1.0	0	0	0	1	1	0	0	0	2-0	4	0.37	24
4/19	at #3 Louisville		1.2	3	3	3	0	2	1	0	1	2-0	4	1.38	28
4/22	ARKANSAS		0.1	1	0	0	0	0	0	0	0	2-0	4	1.37	5
4/26	DAYTON		1.0	3	2	2	0	1	1	0	1	2-0	4	1.98	27
5/1	at Auburn		0.2	0	0	0	1	0	0	0	0	2-0	4	1.93	19
5/3	EASTERN KENTUCKY		1.0	1	0	0	1	1	0	0	0	2-0	4	1.86	8
5/8	#2 SOUTH CAROLINA		0.2	1	1	1	0	0	0	0	0	2-0	4	2.12	10
5/10	at Indiana		0.0	1	0	0	0	0	0	0	0	2-0	4	2.12	2
5/24	vs. Alabama		0.2	2	0	0	2	1	0	0	0	2-0	4	2.08	20

Career Bests

Innings	3.1, 2x, last vs. Florida (3/26/16)
Strikeouts	4 vs. USC Upstate (3/11/16)
Pitches Thrown	57 at Georgia (3/20/16)

WE ARE The





#4 • Zeke Lewis

5-9 • 160 • R-Fr. • S/R • IF Atlanta, Ga. (Mays)

• SEC First-Year Academic Honor Roll (2016)

Outlook

Versatile redshirt freshman who can play second base, third base or shortstop...Worked at all three positions during the fall and slots in as a utility man...The switch-hitter has good on base skills and can steal a base once on...Will likely find his niche as a matchup player...Coaches like his reliability on defense and his athleticism... Bat still improving.

Summer

Appeared in 41 games for the Elmira Pioneers of the Perfect Game League as a teammate of fellow Wildcats Sean Hjelle and Storm Wilson...Hit .202 but scored 22 runs, walked 13 times and stole six bases...Added a pair of doubles, two triples and drove in 10 runs as a versatile infielder.

2016

Redshirted season.

High School

Coached by Michael Jennings at Mays High School ... A four-year starter at shortstop ... Named to the Perfect Game 18U WWBA All-Tournament Team in 2015 and 2014 ... Two-time gold glove winner for Mays ... Won the Marquis Grissom Leadership Award in 2015 ... Hit .427 as a senior with 31 runs, 32 hits, 19 RBI, 21 steals and one homer ... Was rated by Perfect Game as the 108th best prospect in Georgia.

Personal

Full name is Isaiah Phillip Lewis ... Son of Phillip and Joyce Lewis ... Born in Atlanta, Ga. ... Major is pre-Arts Administration...Has a sister, Iris...Favorite MLB team is the New York Yankees...First MLB game attended was the Atlanta Braves vs. Philadelphia Phillies in Atlanta...Wears No. 4 as a tribute to the section of Atlanta he grew up in, known as "Zone 4"...Enjoys working on his music in his spare time.



#39 • Zach Logue

6-0 • 185 • Jr. • L/L • LHP Mason, Ohio (Moeller)

- SEC No. 34 2017 draft prospect (D1 Baseball)
- SEC Academic Honor Roll (2016)
- 2015 Perfect Game League Pitcher of the Year
- 2015 Perfect Game League All-Star (SP)
- 2015 SEC Freshman of the Week (4/19/15)
- SEC First-Year Academic Honor Roll (2015)

Outlook

Coaches consider him the best athlete on the pitching staff...Has very good stuff that's only improved as he's gained experience... Good fastball with a hard slider that plays well off that...Utilizes the change-up well...Will throw strikes at the knees...Slotted as one of the Wildcats' weekend starters after a strong fall season...D1 Baseball ranks him as the No. 34 draft-eligible prospect in the SEC.

Summer

Appeared in 18 games with the Orleans Firebirds of the renowned Cape Cod League...Worked exclusively as a reliever...Became lights out weapon out of the bullpen, posting a 1.97 earned run average in 27.1 innings pitched...Allowed 26 hits and struck out 26 hitters... Gave up two earned runs in first appearance and just a total of four over his final 17 outings.

2016

Appeared in 17 games, nine of which he started...Recorded a 3-1 record with 2.26 earned run average in 44.2 innings pitched on the season...Struck out 36 batters and held opponents to a .241 batting average...Became UK's top midweek starter last season, drawing the assignment in both games against Louisville and also at Indiana... Gave up just one earned run in each of those three starts...Started the SEC Tournament game against Alabama, giving up three runs in 5.2 innings while striking out two...Recorded a career-high seven strikeouts against Miami (Ohio) on 4/27 and matched that total against Murray State on 5/17...Picked up a win in relief at Georgia on 3/20 with a scoreless inning of work...Threw 5.0 innings and gave up just one run at Louisville on 4/19...Yielded just two home runs.



WE ARE **!**



2015

Was a weapon for the UK pitching staff as a freshman, appearing in 19 games with three midweek starts ... Owned a 2-2 record and a 5.18 ERA over 33 innings, allowing 38 hits and seven walks, striking out 24 ... Had one save ... Did not uncork a wild pitch ... Inherited 16 runners, allowing seven to score ... Appeared in eight SEC games with a 1-0 record and a 7.24 ERA in 13.2 innings, allowing 15 hits and four walks, striking out six ... Had a 3.72 ERA in 19.1 non-SEC innings ... Had a 3.12 ERA in nine games that UK won ... Had a 3.38 ERA in 10.2 innings in April ... Made his NCAA debut in the season opener vs. Ball State, allowing two hits and a run over 1.2 innings, striking out three ... Next two outings were scoreless, a shutout inning at No. 16 UC Santa Barbara and got two outs vs. Mount St. Mary's ... Made first career start in UK's home opener, firing a career-long 6.2 innings, allowing one run on four hits and a walk, striking out seven ... Over 11.1 innings, over four outings in March and early April, allowed 12 runs to spike his ERA ... Worked 4.2 innings in relief at Arkansas, allowing two runs ... Fired 3.2 shutout innings combined vs. Tennessee, including his first career save with the final three outs in the middle game of the series ... Was named SEC Freshman of the Week after his performance vs. UT ... Made midweek start at No. 2 Louisville, allowing two hits in two shutout innings.

High School

Went 8-1 with a 1.20 ERA as a senior in 2014, striking out 66 in 52 innings ... Also hit .385 as a senior, with eight doubles and one homer ... First-team all-state selection and a second-team All-America selection as a senior ... Named the D1 Cincinnati Player of the Year in 2014 ... Earned first-team All-GCL and first-team All-City honors as a senior ... As a junior earned first-team All-City and All-GCL honors ... Hit .455 as a junior ... Had an 8-1 record and a 1.12 ERA as a junior, striking out 56 in 56 innings ... Led team to a state D1 runner-up finish in 2014 and the state D1 championship in 2013 ... Played for coach Tim Held at Moeller High School ... A great student, earned academic all-state honors and owned a 4.0 GPA.

Personal

Full name is Zachariah Michael Logue ... Son of Russ and Jennifer Logue ... Has a younger brother, Seth (16) ... Born in Cincinnati, Ohio ... Major is pre-Chemical Engineering...Aunt and uncle both attended Kentucky...Also played hockey in high school...Favorite MLB team is the Cincinnati Reds...Favorite MLB player is Los Angeles Dodgers left-handed pitcher Clayton Kershaw.

Career Stats

cuie	E1 24	acs										
All Ga	mes											
Year	G-GS	W-L	ERA	SV	CG	SH	IP	Н	R	ER	BB	SO
2015	19-3	2-2	5.18	1	0	0	33.0	38	22	19	7	24
2016	17-9	3-2	2.68	0	0	0	50.1	48	20	15	14	38
Totals	36-12	5-4	3.67	1	0	0	83.1	86	42	34	21	62
SEC G	ames											
Year	G-GS	W-L	ERA	SV	CG	SH	IP	Н	R	ER	BB	SO
2015	8-0	1-0	7.24	1	0	0	13.2	15	11	11	4	6
2016	3-0	1-0	0.00	0	0	0	2.1	2	0	0	0	2
Totals	11-0	2-0	6.19	1	0	0	16.0	17	11	11	4	8

Career Bests

 Innings
 6.2 vs. Murray State (3/3/15)

 Strikeouts
 7, 2x, last vs. Miami (Ohio) (4/27/16)

 Pitches Thrown
 107 vs. Murray State (3/3/15)

2016 Pitching Game-by-Game

Date	Opponent	GS	IP	Н	R	ER	ВВ	SO	2B	3B	HR	W-L	SV	ERA	NP
2/20	vs. George Mason		1.0	0	0	0	0	0	0	0	0	0-0	0	0.00	14
2/28	vs. Bryant		1.0	1	0	0	0	0	0	0	0	0-0	0	0.00	12
3/2	AUSTIN PEAY		1.1	2	2	2	2	0	1	0	1	0-0	0	5.40	25
3/8	CINCINNATI	*	5.2	6	2	2	0	3	1	0	1	0-0	0	4.00	73
3/15	WESTERN KENTUCKY		1.2	4	3	3	2	2	1	0	0	0-0	0	5.91	50
3/20	at Georgia		1.0	2	0	0	0	2	0	0	0	1-0	0	5.40	17
3/22	MOREHEAD STATE		1.0	0	0	0	1	1	0	0	0	1-0	0	4.97	18
3/30	XAVIER	*	3.0	1	0	0	1	3	0	0	0	1-0	0	4.02	53
4/13	#6 LOUISVILLE	*	3.0	4	4	1	1	3	1	0	0	1-1	0	3.86	54
4/19	at #3 Louisville	*	5.0	6	1	1	1	2	2	0	0	1-1	0	3.42	55
4/23	ARKANSAS (2)		0.1	0	0	0	0	0	0	0	0	1-1	0	3.38	1
4/27	MIAMI	*	5.0	4	1	1	1	7	1	0	0	2-1	0	3.10	79
5/3	EASTERN KENTUCKY	*	4.0	3	3	2	3	2	1	0	0	2-1	0	3.27	80
5/8	#2 SOUTH CAROLINA		1.0	0	0	0	0	0	0	0	0	2-1	0	3.18	10
5/10	at Indiana	*	5.0	4	1	1	1	4	0	0	0	2-1	0	3.00	82
5/17	vs, Murray State	*	5.2	5	0	0	0	7	1	0	0	3-1	0	2.62	87
5/24	vs. Alabama	*	5.2	6	3	2	1	2	0	0	0	3-2	0	2.68	95

2015 Pitching Game-by-Game

Date	Opponent	GS	IP	Н	R	ER	ВВ	SO	2B	3B	HR	W-L	SV	ERA	NP
2/13	vs. Ball State		1.2	2	1	1	1	3	1	0	0	0-0	0	5.40	41
2/22	at #16 UC Santa Barbara		1.0	0	0	0	0	1	0	0	0	0-0	0	3.38	13
3/1	vs. Mount St. Mary's		0.2	0	0	0	0	0	0	0	0	0-0	0	2.70	8
3/3	MURRAY STATE	*	6.2	4	1	1	1	7	0	1	1	1-0	0	1.80	107
3/8	NORTHERN KENTUCKY		0.0	1	0	0	0	0	1	0	0	1-0	0	1.59	20
3/11	at Cincinnati		1.1	0	0	0	0	2	0	0	0	1-0	0	1.38	22
3/15	at #7 South Carolina		1.2	0	0	0	0	2	0	0	0	1-0	0	1.38	22
3/17	OHIO		2.0	5	3	1	0	2	2	0	0	1-0	0	1.80	46
3/21	#20 MISS. STATE		2.1	4	4	4	1	1	1	0	2	1-0	0	3.63	33
3/24	at Western Kentucky	*	2.1	7	5	5	1	1	0	0	1	1-1	0	5.49	47
4/12	at Arkansas		4.2	4	2	2	0	1	0	0	1	1-1	0	5.18	48
4/17	TENNESSEE		1.0	0	0	0	0	0	0	0	0	1-1	1	4.97	7
4/18	TENNESSEE		2.2	2	0	0	1	2	1	0	0	2-1	1	4.50	41
4/26	at #7 Florida		1.1	3	2	2	1	0	1	1	0	2-1	1	4.91	28
4/28	at #3 Louisville		1.0	1	1	0	0	0	0	0	0	2-2	1	4.75	14
5/3	#6 VANDERBILT		0.0	1	1	1	0	0	0	0	0	2-2	1	5.04	2
5/6	#2 LOUISVILLE	*	2.0	2	0	0	0	1	1	0	0	2-2	1	4.73	38
5/10	GEORGIA		0.0	1	2	2	1	0	0	0	0	2-2	1	5.29	9
5/19	vs. Auburn		0.2	1	0	0	0	1	0	0	0	2-2	1	5.18	19



#33 • Chris Machamer

6-2 • 200 • Fr. • R/R • RHP North Canton, Ohio (Massillon)

Outlook

Big-time arm that sees his fastball routinely sit in the mid-90s with occasional life up to 96 in the fall...Staff hoping he'll develop into a significant

bullpen piece as the season moves along...Extremely competitive...A two-pitch guy at this stage of his career.

High School

Ranked the No. 80 right-handed pitcher and No. 241 overall player in the high school class of 2016 by PerfectGame.org... 2016 Gatorade State Baseball Player of the year ... Accumulated numerous honors and named First-team All-State, OHSBCA Outstanding Offensive Player, OHSBCA senior all-star, and Division 1 Player of the Year as a senior ... Went 5-1 on the mound during his senior season with a 0.19 ERA and 60 strikeouts in 36.1 innings pitched ... No. 2 ranked prospect in Ohio as rated by Prep Baseball Report ... Hit .523 with a .644 on-base percentage and 30 runs as a senior ...



Attended the 2016 All-Star Preps Best of Stark Gala ... Coached by Spike Ridgley ... Earned four letters in baseball.

Personal

Full name is Christopher John Machamer...Major is undergraduate studies...Son of John and Stephanie Machamer...Born in North Canton, Ohio...participated in several community service organizations while in high school...Favorite MLB team is the Boston Red Sox, who we saw in Cleveland at his first professional game attended...Wears No. 33 because it was Jesus' age when he died.



#2 • Riley Mahan

6-2 • 195 • Jr. • L/R • IF Cincinnati, Ohio (Moeller)

- SEC No. 31 2017 draft prospect (D1 Baseball)
- SEC Academic Honor Roll (2016)
- 2015 Perfect Game League All-Star (SS)
- 2015 SEC Freshman of the Week (3/9/15)
- 40th round draft pick in 2014 (Giants)

Outlook

Considered the best pure athlete on the team...Exceptionally gifted with a baseball player's build...Coaches believe he has skillset required to play Major League Baseball...Ranked the SEC's No. 31 draft-eligible prospect by D1 Baseball...Gorgeous left-handed swing that is geared toward line drives but can also flash power...Bounced around the lineup in 2016 but is slotted to hit leadoff or No. 2 entering the spring...A table-setter who has good speed and is a smart baserunner...Has played 84 games so has experience...Needs to improve his defense but coaches think a move to second base will help ease throwing issues.

Summer

Appeared in 41 games with the Orleans Firebirds of the competitive Cape Cod League as a teammate of fellow Wildcat Zach Logue... Had a tremendous summer and ranked among the league's top hitters...Batted .304 and scored 22 runs, both of which ranked in the Top 12 in the CCL...Added seven doubles, a triple, three steals and drove in 17 runs...Was named starter at first base for the East All-Stars..

2016

Appeared in 56 games with 50 starts...Batted .316 in 196 at bats... Scored 30 runs, had 13 doubles, five home runs and 32 runs batted in...Tied for team lead with three triples...Was second on the team with eight stolen bases (in 11 attempts)...Slugged .490 with a .348 on-base percentage...Recorded 19 multi-hit games and 22 two-strike hits...Hit in every spot in the batting order other than leadoff...Will enter the 2017 season riding a seven-game hit streak...Had a game-winning walk-off grand slam to beat Alabama 6-2 on 4/9...Smacked a game-tying solo home run in the 10th inning against Florida on 3/27 in a game the Wildcats won on a

Dorian Hairston walk-off homer later that inning...Went 3-of-5 with a run, two RBI, a double and a home run in that win...Went 3-of-4 with two doubles and a triple in a win over Miami (Ohio) on 4/27...Went 3-of-2 with a run scored, three RBI, a double and a home run in a win over San Diego State on 2/27...Was 2-of-3 with a double and an RBI in the season finale against Alabama in the SEC Tournament...Started 49 games at shortstop, nine as the designated hitter and eight at third base...Made 30 errors, most of the throwing variety.

2015

Played in 39 games with 22 starts in his collegiate debut, making nine starts at DH, eight at third base and five at shortstop ... Hit .232 (22-for-95) with five doubles, one triple, one homer and eight RBI ... Stole one base in two attempts and had a 7-27 walk-strikeout ratio ... Was hit by two pitches and sported a .295 on-base percentage ... Was named SEC Freshman of the Week on March 8 after leading UK to five wins to open the home schedule ... He hit .368 during the week with six runs, two doubles and three RBI ... Played in 17 of UK's 30 SEC games with seven starts, batting .226 (7-for-31) with two doubles, one homer and two RBI, with a .693 OPS ... Hit .333 (9-for-27) in road games with three doubles and a .995 OPS in 14 games ... Hit .305 in games UK won and .296 in day games ... Batted .176 (3-for-17) in Feb., .315 (17-for-54) in March, .000 (0-for-12) in April, and .167 in May (2-for-12) ... Had a .219 (7-for-32) average in 16 games vs. top-25 opponents ... Had one bunt single and four sacrifice bunts ... Made first career start, as the shortstop, at No. 16 UC Santa Barbara to open the series, starting each game at SS ... Collected a three-hit game vs. Murray State ... Had his first career triple vs. Mount St. Mary's ... In return to face Cincinnati, the Northern Kentucky native went 2-for-4 with a walk ... Was 2-for-3 as the DH vs. No. 20 Mississippi State in the middle game ... Had a pinch-hit, inside-the-park homer at No. 1 LSU in the series finale rubber match, with two outs in the ninth inning to force extras and lead to a UK win ... Owned a .295 average after his two-hit game vs. Mississippi State but average took a hit after ending the year on a 4-for-34 stretch ... Despite the slump, was called on to start the regular-season finale at Missouri, a must-win for both teams, going 2-for-4 at third base with a RBI double.

High School

Hit .367 as a senior with two doubles and a triple in nine games ... Batted .406 in 106 at-bats as a junior with eight doubles, five triples and a homer, driving in 30 ... Batted .311 as a sophomore with nine doubles and a triple ... Stole eight bases as a senior, 27 as a junior and 11 as a sophomore, only getting caught seven times ... Played in three consecutive final fours with the Crusaders, winning three Division I Championships, as a sophomore and junior ... Moeller's back-to-back state titles marked the first team to win consecutive titles in 17 years ... Team finished with a record 32-2 mark as a senior ... Played football as a freshman and sophomore ... Played for coach Tim Held at Moeller High School ... A first-team All-State, All-GCL and preseason All-America in 2014 ... Earned first-team All-State honors as a junior, in addition to honorable mention All-America honors ... Named honorable mention GCL as a sophomore.



Personal

Full name is Riley Scott Mahan ... Son of Scott and Rhonda ... Has a younger sister, Carlee (18) ... Born in West Chester, Ohio ... Major is Communications... Father played football at Kent State...Favorite MLB player is Toronto Blue Jays shortstop Troy Tulowitzki...Wears No. 2 in honor of Tulowitzki...Favorite SEC road venue is LSU.

Career Stats

Cuic	.c	465										
All Ga	mes											
Year	GP-GS	Avg.	AB	R	Н	2B	3B	HR	RBI	BB	SO	SB-A
2015	39-22	.232	95	15	22	5	1	1	8	7	27	1-2
2016	56-50	.316	196	30	62	13	3	5	32	11	51	8-11
Totals	95-72	.289	291	45	84	18	4	6	40	18	78	9-13
SEC G	ames											
Year	GP-GS	Avg.	AB	R	Н	2B	3B	HR	RBI	BB	SO	SB-A
2015	17-7	.226	31	5	7	2	0	1	2	3	12	0-0
2016	30-25	.257	101	12	26	6	0	3	14	5	30	3-4
Totals	47-32	.250	132	17	33	8	0	4	16	8	42	3-4
Misce	llaneou	S										
Misce	llaneou	S										

Totals	7	4	2	.330	.440	94	171	36 .88	30
2016	3	3	0	.348	.490	75	149	30 .88	32
2015	4	1	2	.295	.337	19	22	6 .87	72
Year	SAC	SF	HBP	OBP	SLG	PO	Α	E FL	D

Career Highs

RBI 4, vs. Alabama (4/9/16)

2, 6x, last vs. Miami (Ohio) (4/27/16) Runs Scored

Hitting Streak 8 (2/28/15 - 3/11/15)

2016 Batting Game-by-Game

Date	Opponent	GS	AB	R	Н	RBI	2B	3B	HR	ВВ	SB	K
2/19	at Wofford	*SS	4	0	1	0	0	0	0	0	0	3
2/20	vs. George Mason	*SS	4	0	2	0	1	0	0	1	0	0
2/21	vs. Dayton	*SS	4	2	2	0	0	1	0	1	1	1
2/26	vs. UC Santa Barbara	*SS	2	0	0	1	0	0	0	0	0	0
2/27	at San Diego State	*SS	2	1	2	3	1	0	1	1	0	0
2/28	vs. Bryant	*SS	4	1	2	0	0	1	0	0	0	2
3/2	AUSTIN PEAY	*SS	3	0	1	0	1	0	0	0	0	0
3/4	BUFFALO	*SS	4	1	2	0	1	0	0	0	0	0
3/5	BUFFALO	*SS	5	1	2	2	0	0	1	1	1	1
3/6	BUFFALO	*SS	5	0	0	0	0	0	0	0	0	2
3/8	CINCINNATI	*SS	5	1	1	1	0	0	0	0	0	0
3/9	MURRAY STATE	*SS	5	1	2	1	0	0	0	0	1	0
3/11	USC UPSTATE	*SS	4	0	0	0	0	0	0	0	0	3
3/12	USC UPSTATE (1)	*SS	4	0	1	1	0	0	0	0	0	0
3/12	USC UPSTATE (2)	*SS	4	1	1	0	0	0	0	0	0	1
3/15	WESTERN KENTUCKY	*SS	3	1	1	0	0	0	0	1	0	1
3/18	at Georgia	*SS	3	0	0	0	0	0	0	2	0	2
3/19	at Georgia	*SS	4	1	1	0	0	0	0	2	0	0
3/20	at Georgia	*SS	5	1	1	0	0	0	0	0	0	0
3/22	MOREHEAD STATE	*SS	4	2	2	2	0	0	0	0	1	1
3/25	#1 FLORIDA	*SS	2	0	0	0	0	0	0	0	0	2
3/26	#1 FLORIDA	PH/SS	1	0	0	0	0	0	0	0	0	1
3/27	#1 FLORIDA	*SS	5	1	3	2	1	0	1	0	0	1
3/29	NORTHERN KENTUCKY	*SS	2	0	1	1	0	0	0	0	0	1
3/30	XAVIER	PH/SS	1	1	1	1	0	0	0	1	1	0
4/1	at Tennessee	PH/SS	2	0	0	0	0	0	0	0	0	1
4/2	at Tennessee	*SS	4	1	2	1	1	0	0	0	0	1
4/3	at Tennessee	*SS	4	2	1	2	0	0	0	0	0	0
4/8	ALABAMA	*SS	3	0	1	0	0	0	0	0	0	2
4/9	ALABAMA	*SS	3	1	1	4	0	0	1	0	0	1
4/10	ALABAMA	*SS	3	0	0	0	0	0	0	0	0	0
4/13	#6 LOUISVILLE	*SS	4	1	2	0	0	0	0	0	0	1
4/15	at #4 Vanderbilt	*SS	3	0	0	0	0	0	0	0	0	3
4/16	at #4 Vanderbilt	*SS	4	0	0	0	0	0	0	0	0	2
4/17	at #4 Vanderbilt	PH/SS	2	0	0	0	0	0	0	0	0	1
4/19	at #3 Louisville	*SS	3	0	0	1	0	0	0	0	0	0
4/22	ARKANSAS	*SS	4	0	1	0	0	0	0	0	1	1
4/23	ARKANSAS (1)	*SS	3	0	2	0	1	0	0	0	0	0
4/23	ARKANSAS (2)	*SS	3	1	1	0	0	0	0	1	0	0
4/27	MIAMI (OHIO)	*SS	4	2	3	2	2	1	0	0	0	0
4/29	at Auburn	*SS	4	0	0	0	0	0	0	0	0	0
4/30	at Auburn	*SS	5	0	1	1	0	0	0	0	Ō	1
5/1	at Auburn	PH/SS	1	0	0	0	0	0	0	0	0	0
5/3	EASTERN KENTUCKY	*SS	4	1	1	1	0	0	0	0	0	3
5/6	#2 SOUTH CAROLINA	*SS	4	i	3	3	0	Ö	1	Ö	Ö	1
5/7	#2 SOUTH CAROLINA	*SS	4	1	1	0	n	n	'n	n	1	2

5/8	#2 SOUTH CAROLINA	*SS	5	0	0	0	0	0	0	0	0	2	
5/10	at Indiana	*SS	4	0	2	0	0	0	0	0	0	1	
5/12	at #6 Ole Miss	*SS	4	0	0	0	0	0	0	0	0	3	
5/13	at #6 Ole Miss	SS	1	1	1	0	1	0	0	0	0	0	
5/14	at #6 Ole Miss	*SS	4	1	2	0	1	0	0	0	0	0	
5/17	MURRAY STATE	*SS	4	1	2	0	0	0	0	0	0	0	
5/19	MISSOURI	*SS	4	0	1	0	0	0	0	0	0	2	
5/20	MISSOURI	*SS	3	0	1	1	0	0	0	0	1	0	
5/21	MISSOURI	*SS	4	0	2	0	1	0	0	0	0	1	
5/2/	va Alahama	*00	2	Λ	2	4	4	Λ	Λ	Λ	Λ	Λ	

2015 Batting Game-by-Game

Date	Opponent	GS	AB	R	Н	RBI	2B	3B	HR	ВВ	SB	K
2/13	vs. Ball State	PH/SS	1	0	0	0	0	0	0	0	0	0
2/14	vs. Richmond	PH/SS	1	0	0	0	0	0	0	0	0	1
2/19	at Southern Cal	PH	1	0	0	0	0	0	0	0	0	0
2/20	at #16 UC Santa Barbara		2	0	1	0	0	0	0	0	0	0
2/22	at #16 UC Santa Barbara		4	2	1	0	1	0	0	0	0	1
2/27	vs. NebOmaha	*SS	6	0	0	0	0	0	0	0	0	3
2/28	vs. Northeastern	SS	2	0	1	0	0	0	0	0	0	0
3/1	vs. Mount St. Mary's	*DH	3	1	2	2	0	1	0	1	0	1
3/3	MURRAY STATE	*DH	4	1	1	0	0	0	0	0	0	0
3/3	MURRAY STATE	*DH	4	0	3	0	0	0	0	0	1	0
3/7	NORTHERN KENTUCKY		3	2	1	1	1	0	0	0	0	0
3/8	NORTHERN KENTUCKY		4	1	1	0	0	0	0	0	0	0
3/8	NORTHERN KENTUCKY		4	2	1	2	1	0	0	1	0	0
3/11	at Cincinnati	*3B	4	0	2	1	0	0	0	1	0	0
3/13	at #7 South Carolina	*DH	3	0	0	0	0	0	0	1	0	3
3/14	at #7 South Carolina	PH	1	0	0	0	0	0	0	0	0	1
3/15	at #7 South Carolina	PH/SS	2	1	1	0	1	0	0	0	0	0
3/17	OHIO	*DH	5	1	1	0	0	0	0	0	0	1
3/20	#20 MISS. STATE	*DH	4	0	0	1	0	0	0	0	0	2
3/21	#20 MISS. STATE	*DH	3	2	2	0	0	0	0	0	0	0
3/22	#20 MISS. STATE	PR/3B	1	0	0	0	0	0	0	0	0	0
3/24	at Western Kentucky	PH/SS	1	0	0	0	0	0	0	0	0	0
3/25	MOREHEAD STATE	*DH	3	0	0	0	0	0	0	0	0	1
3./27	at #1 LSU	PR/3B	0	0	0	0	0	0	0	0	0	0
3/28	at #1 LSU	*3B	3	0	1	0	0	0	0	0	0	2
3/29	at #1 LSU	PH/SS	1		1	1	0	0	1	0	0	0
3/31	INDIANA	PH/SS	1	0	0	0	0	0	0	0	0	0
4/4	#1 TEXAS A&M #1 TEXAS A&M	PH/SS *SS	1	0	0	0	0	0	0	0	0	0
4/4			2	0	0	0	0	-	0	0	0	0
4/11	at Arkansas	PH/3B	0	0	-	•	-	0	0	0	•	
4/14	WESTERN KENTUCKY	*SS	3	0	0	0	0	0	0	0	0	2
4/17 4/21	TENNESSEE XAVIER	*3B	-	•	•	0	•	0	0	0	0	2
		PH	1	0	0	•	0	-	•	•	•	
4/26 5/1	at #5 Florida #6 VANDERBILT	3B SS	1	0	0	0	0	0	0	0	0	1
				-	0	0	-		•	0	0	
5/6	#2 LOUISVILLE	*DH	3	0	•	•	0	0	0	•	•	2
5/9	GEORGIA	3B	1	0	0	0	0	0	0	0	0	0
5/16	at Missouri	*3B		1	_	0	1	0	0	1	0	
5/19	vs. Auburn	*3B	3	0	0	0	0	0	0	1	0	2

#12 • Alec Maley 6-1 • 185 • Jr. • R/R • RHP

Round Rock, Texas (Colleyville Heritage/Howard College)

Outlook

Junior college transfer who will slot in as a bullpen piece this season...Tall, lanky right-handed sidearm action that can be extremely difficult matchup for right-handed hitters...Coaches consider his arsenal as some of the best pure stuff on the pitching staff...Sweeping breaking ball that runs away from right-handers... Fastball sits 88 to 91 MPH...Confident presence on the mound.

Junior College

Played two seasons at Howard College (Texas) in the Division I of the NJCAA...In 2016, the sophomore made 15 appearances for the Hawks...Posted a 1-1 record with a 7.94 earned run average and two saves in the offensive-heavy league...Pitched 17.0 innings, yielding 30 hits, 22 runs, 15 earned runs and 14 walks...Struck

WE ARE 👯



out 14 batters for a 7.41 strikeouts per nine innings mark...Had eight scoreless outings...In 2015, the freshman made 19 appearances, going 4-2 with a 8.80 ERA and three saves...In 30.2 innings pitched gave up 39 hits, 40 runs and 30 earned runs...Struck out 38 batters and walked just six...Posted a dominant 11.2 strikeouts per nine innings rate.

High School

Led team to district championship and named First-Team All-District as a senior ... Coached by Alan McDougal ... Earned three letters in baseball.

Personal

Full name is Alec Charles Maley...Major is pre-Finance...Last name pronounced "Mal-E"...Son of Charles and Suzanna Graham...Born in Fort Worth, Texas... Has two older sisters, Jessica (29) and Whitney (26) Graham, and older brother, Grady Graham (25)...Favorite MLB team and first MLB hat is the Texas Rangers...First MLB game attended was Texas Rangers vs. Oakland A's in Arlington...Wears No. 12 because it's closest to No. 11.





#24 • Brett Marshall

6-3 • 225 • Fr. • R/R • RHP Louisville, Ky. (Trinity)

Outlook

One of the best pitchers in the state of Kentucky last year who will slot in as one of the Wildcats' mid-week starters along with fellow freshman

Zack Thompson...Fastball sits in the upper-80s but looks faster thanks to a three-pitch arsenal...Really understands how to pitch... Even-keeled demeanor that doesn't lend itself to being rattled or sped up on the mound...Brother, Tyler, is an infielder/outfielder on the team.

High School

Named USA Today All-Area First Team, First-Team All-State, and First-Team All-Region as a senior ... Led team to three district championships in a row from 2014-16 ... First-Team All-Region and Second-Team All-State as a junior ... Two-time 7th Region Player of the Year runner-up following his junior and senior seasons ... Two-time KHSAA first-team All-American ... Earned three letters in baseball ... Coached by Rick Arnold ... Has volunteered with the St. John's Center and the Special Olympics.

Personal

Full name is Brett Baron Marshall...Major is undergraduate studies...Son of John and Lynne Marshall...Older brother, Tyler, is an infielder on the UK Baseball team...Father, John, played professional baseball with the Philadelphia Phillies and Texas Rangers organizations and played baseball at Kentucky from 1986-88... Both parents attended UK...Has worked as a volunteer with the Special Olympics and other organizations...Favorite MLB team is the Boston Red Sox...Wears No. 24 in honor of favorite player Ken Griffey Jr.



#3 • Tyler Marshall

6-1 • 200 • R-Jr. • L/R • IF Louisville, Ky. (Trinity)

Outlook

Perhaps the most versatile position player on the team, having played second base, third base and right field in 2016...Spent the fall working mostly

at third base and right field...Has battled some knee issues but is expected to be healthy for the season...Coaches believe his bat has improved and he will hit when given the opportunity.

Summer

Appeared in 12 games with the DeLand Suns of the Florida Collegiate League...Raked during his short stint with the team, hitting .419 with a double, nine runs scored, six runs batted in, six walks and a stolen base in only 31 at bats.

WE ARE 👯



2016

Appeared in 23 games with 11 starts...Was extremely versatile player, starting games at designated hitter (4), third base (3), second base (3) and right field (1)...Batted No. 6, 7 or 8 in all 11 of his starts...Batted .233 with seven runs scored, one double, one home run and one RBI...Smacked his first career home run against USC Upstate on 3/12...Went 3-of-4 with a stolen base against Arkansas on 4/22...Served as the Wildcats' first base coach five times, all in the first 10 games of the season...Did not make an error in the field.

2015

Played in three games as a reserve ... Was called on to pinch hit in the season opener for his collegiate debut vs. Ball State ... Also pinch hit vs. Nebraska-Omaha and Murray State ... Played first base defensively in relief vs. Murray State.

2014

Redshirted season.

High School

Third-team all-state selection as a senior ... First-team all-region junior and senior years...Named first-team all-district tournament team as a junior ... Tabbed as all-region honorable mention by Perfect Game ... Batted .381 with 20 RBI and 23 stolen bases as a senior ... Helped lead team to district championships his sophomore and junior seasons.

Personal

Full name is John Tyler Marshall ... Born in Louisville, Ky. ... Son of John and Lynne Marshall, who both attended Kentucky ... Has a younger brother, Brett, who is a freshman pitcher for the Wildcats ... Major is Communications...Father played for the Phillies organization in 1988-89, playing in the Appalachian League, the South Atlantic League and the Florida State League ... Played in 128 minor league games, with a .266 average (115-for-465) with 14 doubles, one triple, 11 homers and 62 RBI...Favorite MLB team is the Boston Red Sox... Has worn No. 3 since childhood, when his friends wore No. 4 and No. 5.

Care	er Sto	ats										
All Ga	mes											
Year	GP-GS	Avg.	. AF	B R	Н	2B	3B	HR	RBI	BB	SO	SB-A
2015	3-0	.000) 3	0	0	0	0	0	0	0	1	0-0
2016	23-11	.233	43	7	10	1	0	1	1	3	16	1-1
Totals	26-11	.217	46	7	10	1	0	1	1	3	16	1-1
SEC G	ames											
Year	GP-GS	Avg.	. AF	8 R	Н	2B	3B	HR	RBI	BB	SO	SB-A
2015	0-0	.000	0	0	0	0	0	0	0	0	0	0-0
2016	12-7	.250) 24	4	6	1	0	0	0	2	19	1-1
Totals	12-7	.250	24	4	6	1	0	0	0	2	18	1-1
Misce	llaneou	ıs										
Year	SAC	SF	HBP	OBP	SLG	PC)	Α	Е	FLD	1	
2015	0	0	0	.000	.000	1		0	0	1.000)	
2016	0	0	2	.313	.326	14		22	0	1.000)	

Career Highs

Hits	2, vs. USC Upstate (3/12/16)
RBI	1, vs. USC Upstate (3/12/16)
Runs Scored	1, 5x, last vs. Florida (4/10/16)

2016 Batting Game-by-Game

Date	Opponent	GS	AB	K	н	KBI	28	3B	HK	RR	SB	K
2/21	vs. Dayton	PH/2B	0	1	0	0	0	0	0	1	0	0
2/26	vs. UC Santa Barbara	SS	0	0	0	0	0	0	0	0	0	0
3/5	BUFFALO	PH/2B	2	0	0	0	0	0	0	0	0	1
3/9	MURRAY STATE	PR/3B	1	0	0	0	0	0	0	0	0	0
3/11	USC UPSTATE	*3B	3	1	1	0	0	0	0	0	0	1
3/12	USC UPSTATE (1)	*3B	4	1	2	1	0	0	1	0	0	1
3/12	USC UPSTATE (2)	*3B	3	0	1	0	0	0	0	0	0	1
3/15	WESTERN KENTUCKY	3B	0	0	0	0	0	0	0	0	0	0
3/22	MOREHEAD STATE	PH/3B	1	0	0	0	0	0	0	0	0	1
3/25	#1 FLORIDA	PR	0	0	0	0	0	0	0	0	0	0
3/27	#1 FLORIDA	PR	0	1	0	0	0	0	0	0	0	0
4/10	ALABAMA	PR	0	1	0	0	0	0	0	0	0	0
4/22	ARKANSAS	*2B	4	0	3	0	0	0	0	0	1	1
4/23	ARKANSAS (1)	*2B	2	0	0	0	0	0	0	1	0	1
4/23	ARKANSAS (2)	*2B	3	1	0	0	0	0	0	1	0	0
4/27	MIAMI (OHIO)	PH/OF	1	0	0	0	0	0	0	0	0	1
5/6	#2 SOUTH CAROLINA	1B	1	0	0	0	0	0	0	0	0	1
5/7	#2 SOUTH CAROLINA	*DH	3	1	0	0	0	0	0	0	0	1
5/8	#2 SOUTH CAROLINA	*DH	2	0	0	0	0	0	0	0	0	2
5/10	at Indiana	*DH	4	0	0	0	0	0	0	0	0	0
5/13	at #6 Ole Miss	1B	1	0	1	0	1	0	0	0	0	0
5/14	at #6 Ole Miss	*OF	4	0	1	0	0	0	0	0	0	1
5/19	MISSOURI	*DH	4	0	1	0	0	0	0	0	0	3

2015 Batting Game-by-Game

	Opponent	GS	AB	R	Н	RBI	2B	3B	HR	BB	SB	K	
2/13	vs. Ball State	PH	1	0	0	0	0	0	0	0	0	1	
2/27	vs. NebOmaha	PH	1	0	0	0	0	0	0	0	0	0	
3/3	MURRAY STATE	PH/1B	1	0	0	0	0	0	0	0	0	0	



#25 • Gunnar McNeill

6-2 • 230 • Sr. • R/R • 1B/RHP Orlando, Fla. (West Orange/FIU/Chipola CC)

- SEC First-Year Academic Honor Roll (2016)
- 2014 Valley League All-Star (1B)
- 2014 Valley League Hitter of the Year

Outlook

Began the 2016 scorching hot before falling into a slump the second half of the season...Coaches feel like he tried to do too much during the slump and struggled to find his way out of it but were impressed with his mental approach during the fall...Absolutely loves to hit... Takes every at bat seriously...A very smart player who coaches see as a grinder...A productive offensive player...Could flash more power in his second season in the SEC...With Evan White the everyday first baseman likely slotted back in the DH role he occupied in 2016.

Summer

Played in 52 games with the Kenosha Kingfish of the Northwoods League...Batted .281 with nine doubles, a home run and 16 walks...Scored 22 runs, had 18 runs batted in and stole three bases.

2016

Appeared in 56 games with 55 starts...Batted .249 in 221 at bats with 25 runs scored, eight doubles, five home runs, 38 runs batted in, 11 walks and 41 strikeouts...Had a 23-game hitting streak from 2/28 to 4/3...Had a hit in 32 of the team's first 35 games...Was batting .405 as late as 3/25...Recorded 14 multi-hit games and 11 multi-RBI games...Hit in the middle of the Wildcats' order with 16 starts as the No. 3 hitter, 20 as the cleanup hitter and 14 as the

0 1.000



WE ARE **!**



No. 5 hitter...Had five hits with four RBI on opening weekend... Was 4-of-4 against Buffalo on 3/5...Went 7-of-16 with two runs, six RBI, a double and a home run in a three-game series victory at Georgia...Snacked five hits, including a home run, in a three-game series victory at Tennessee...Started 50 games at designated hitter and four at first base.

Junior College

Coached by Jeff Johnson at Chipola Junior College ... Led team to the conference championship in 2015 ... Played in 52 games, hitting .362 (67-for-185) with six homers, 48 RBI, 34 runs and six steals ... Had 15 walks and 23 strikeouts with a .407 on-base percentage and a .551 slugging mark ... On the mound, had a 3-1 record with four saves with a 2.12 ERA in 34 innings, walking five and striking out 37.

2014 (FIU)

Played in 41 games with 14 starts in 2014 for FIU at the plate, also appearing in 15 games on the mound in relief, with a 1-2 record, one save and a 2.05 ERA ... Hit .280 (14-for-50) with 10 runs, three doubles and one homer, owning seven walks and seven strikeouts with 10 RBI ... Worked in 26.1 innings, allowing 18 hits and 10 walks, striking out 19 ... During the 2014 summer, led the Valley League with a .402 average, six homers and 50 RBI, earning all-star honors ... Was named the Valley League's top hitter by the circuit coaches.

High School

Attended West Orange High School and played for coach Jesse Marlo...Was named team MVP in 2012 and 2013...Also earned All-Metro honors in 2012 and 2013...Won two district titles with West Orange...Was named to the 2013 Rawlings All-Florida Region second team...Was also recruited by Florida, Clemson, Auburn, Florida Atlantic and High Point.

Personal

Full name is Gunnar Cole McNeill ... Son of Carl and Ronda McNeill ... Born in Orlando, Fla. ... Major is Communications... Father is a PGA professional...Favorite MLB team is the St. Louis Cardinals...Wears No. 25 in honor of former San Francisco Giants star Barry Bonds.

Career Stats

All Games (Hitting)													
Year	GP-GS	Avg.	AB	R	Η	2B	3B	HR	RBI	BB	SO	SB-A	
*2014	41-14	.280	50	10	14	3	0	1	10	7	7	0-0	
2016	56-55	.249	221	25	55	8	0	5	38	11	41	1-1	
Totals	97-69	.255	271	35	69	11	0	6	48	18	48	1-1	
*at Flor	*at Florida International												

SEC Games

Totals	29-28	.222	117	10	26	4	0	2	15	5	28	0-0
2016	29-28	.222	117	10	26	4	0	2	15	5	28	0-0
Year	GP-GS	Avg.	AB	R	Н	2B	3B	HK	KBI	BB	SO	SB-A

Miscellaneous

Year	SAC	SF	HBP	OBP	SLG	PO	A	Е	FLD
*2014	1	0	1	.379	.400	99	11	4	.965
2016	1	1	2	.289	.353	38	1	0	1.000
Totals	2	1	3	.308	.362	137	12	4	.973

All Games (Pitching)

									_			
Year	G-GS	W-L	ERA	SV	CG	SH	IP	Н	R	ER	BB	SO
*2014	15-0	1-2	2.05	1	0	0	26.1	18	10	6	10	19
2016	1-0	0-0	0.00	0	0	0	1.0	0	0	0	0	1
Totals	16-0	1-2	1.98	1	0	0	27.1	18	10	6	10	20
*at Florida International												

Career Highs

4, vs. Buffalo (3/15/16)
3, 5x, last at Georgia (3/19/16)
2. 4x, last at Tennessee (4/3/16)
23 (2/28/16-4/3/16)

2016 Batting Game-by-Game

Date	Opponent	GS	AB	R	Н	RBI	2B	3B	HR	ВВ	SB	K
2/19	at Wofford	*DH	4	0	1	0	0	0	0	0	0	2
2/20	vs. George Mason	*DH	5	1	2	3	0	0	1	0	0	0
2/21	vs. Dayton	*DH	4	1	2	1	0	0	0	0	0	0
2/26	vs. UC Santa Barbara	*DH	5	1	1	0	0	0	0	0	0	1
2/27	at San Diego State	*DH	3	0	0	0	0	0	0	0	0	2
2/28	vs. Bryant	*DH	4	0	1	0	0	0	0	0	0	0
3/2	AUSTIN PEAY	*DH	4	1	2	2	0	0	1	0	0	1
3/4	BUFFALO	*DH	3	0	1	0	0	0	0	1	0	0
3/5	BUFFALO	*DH	4	1	4	1	0	0	0	0	1	0
3/6	BUFFALO	*DH	5	1	1	2	1	0	0	0	0	0
3/8	CINCINNATI	*DH	4	i	i	3	i	0	0	0	0	1
3/9	MURRAY STATE	*DH	3	1	1	1	0	0	0	0	0	0
3/11	USC UPSTATE	*DH	3	1	1	Ó	0	0	0	0	0	0
3/12	USC UPSTATE (1)	*DH	3	0	2	1	0	0	0	1	0	0
3/12		*DH	2	1	1	3	0	0	1	1	0	0
	USC UPSTATE (2)	*DH	4	1	1	0	0	0	0	1	0	0
3/15	WESTERN KENTUCKY			0			0	0	0		•	
3/18	at Georgia	*DH	5		2	2	-		-	0	0	0
3/19	at Georgia	*DH	5	2	3	3	0	0	1	1	0	1
3/20	at Georgia	*DH	6	0	2	1	1	0	0	0	0	1
3/22	MOREHEAD STATE	*DH	4	2	3	1	0	0	0	0	0	0
3/25	#1 FLORIDA	*DH/P	4	1	2	2	0	0	0	0	0	0
3/26	#1 FLORIDA	*DH	5	0	1	0	0	0	0	0	0	1
3/27	#1 FLORIDA	*DH	5	0	1	0	0	0	0	0	0	1
3/29	NORTHERN KENTUCKY	*DH	4	1	1	1	0	0	0	0	0	0
3/30	XAVIER	*DH	4	1	1	1	1	0	0	0	0	0
4/1	at Tennessee	*DH	4	1	2	2	0	0	1	0	0	0
4/2	at Tennessee	*DH	4	0	1	1	0	0	0	0	0	0
4/3	at Tennessee	*DH	4	2	2	0	1	0	0	1	0	1
4/8	ALABAMA	*DH	4	0	0	0	0	0	0	0	0	0
4/9	ALABAMA	*DH	4	1	1	0	0	0	0	1	0	0
4/10	ALABAMA	*DH	4	0	1	0	1	0	0	0	0	0
4/13	#6 LOUISVILLE	*DH	5	0	1	0	0	0	0	0	0	2
4/15	at #4 Vanderbilt	*DH	4	0	0	0	0	0	0	0	0	2
4/16	at #4 Vanderbilt	*DH	4	0	1	0	0	0	0	0	0	1
4/17	at #4 Vanderbilt	*DH	4	0	Ó	0	0	0	0	0	0	2
4/19	at #3 Louisville	*DH	5	0	0	1	0	0	0	0	0	0
4/22	ARKANSAS	*DH	4	0	0	0	0	0	0	0	0	1
4/23	ARKANSAS (1)	*DH	3	0	0	0	0	0	0	0	0	2
4/23	ARKANSAS (2)	*DH	4	0	2	0	0	0	0	0	0	1
4/26	DAYTON	*1B	3	0	0	1	0	0	0	1	0	0
4/27	MIAMI (OHIO)	*DH	4	0	0	0	0	0	0	1	0	2
4/29	at Auburn	*DH	4	0	1	0	0	0	0	0	0	2
4/29	at Auburn	*DH	4	1	0	0	0	0	0	1	0	1
5/1	at Auburn	*DH	5	0	0	0	0	0	0	0	0	2
5/3	EASTERN KENTUCKY	*DH	3	0	0	0	0	0	0	0	0	0
5/6	#2 SOUTH CAROLINA	*DH	4	1	1	0	0	0	0	0	0	2
		*1B	4	0	0	0	0	0	0	0	0	3
5/7	#2 SOUTH CAROLINA	*1B	4 5	-	0	0	0	0	0	-	0	
5/8	#2 SOUTH CAROLINA		-	0		-	-			0	-	2
5/10	at Indiana	*1B	4	0	0	0	0	0	0	0	0	1
5/12	at #6 Ole Miss	*DH	4	0	0	0	0	0	0	0	0	1
5/13	at #6 Ole Miss	*DH	4	0	2	2	0	0	0	0	0	0
5/14	at #6 Ole Miss	*DH	4	0	1	0	0	0	0	0	0	0
5/17	MURRAY STATE	*DH	4	0	1	1	1	0	0	0	0	0
5/20	MISSOURI	*DH	3	0	0	0	0	0	0	0	0	1
5/21	MISSOURI	PH	1	0	0	0	0	0	0	0	0	0
5/24	vs. Alabama	*DH	4	0	0	0	0	0	0	0	0	1

2014 Batting Game-by-Game (at FIU)

Date	Opponent	GS	AB	R	Н	RBI	2B	3B	HR	ВВ	SB	K	
2/14	RUTGERS	*1B	2	0	0	0	0	0	0	0	0	1	_
2/16	RUTGERS	PH	1	0	0	0	0	0	0	0	0	0	
2/19	STETSON	1B	1	0	0	0	0	0	0	0	0	0	
2/22	STONY BROOK	1B	1	0	0	0	0	0	0	0	0	1	
2/25	FLORIDA MEMORIAL	PH/1B	1	2	0	0	0	0	0	1	0	0	
2/28	DARTMOUTH	*DH	3	0	2	3	2	0	0	0	0	0	
3/1	DARTMOUTH	*DH	2	0	0	0	0	0	0	0	0	0	
3/5	at Bethune-Cookman	*1B	3	1	1	1	0	0	0	1	0	0	
3/8	at Charlotte	PH/1B	1	1	1	1	0	0	0	0	0	0	
3/9	at Charlotte	PH	2	1	1	0	0	0	0	0	0	1	
3/12	at South Florida	PH/1B	0	1	0	1	0	0	0	2	0	0	
3.15	RICE	*1B	3	0	1	0	0	0	0	0	0	1	
3/19	FLORIDA MEMORIAL	PH	1	1	1	0	0	0	0	0	0	0	



3/21	MARSHALL	PH/1B	1	0	0	0	0	0	0	0	0	0	
3/22	MARSHALL	1B	0	0	0	0	0	0	0	0	0	0	
3/23	MARSHALL	PH/1B	1	0	0	0	0	0	0	0	0	0	
3/29	at UAB	*1B	3	0	0	0	0	0	0	0	0	0	
4/1	BETHUNE-COOKMAN	*1B	4	0	0	0	0	0	0	0	0	0	
4/4	OILD DOMINION	*1B	4	0	0	0	0	0	0	0	0	0	
4/18	FLORIDA ATLANTIC	*1B	3	1	1	1	0	0	1	1	0	1	
4/19	FLORIDA ATLANTIC	PH/1B	0	0	0	0	0	0	0	1	0	0	
4/20	FLORIDA ATLANTIC	Р	0	0	0	0	0	0	0	0	0	0	
4/25	SAINT PETER'S	*1B	3	1	2	2	0	0	0	0	0	0	
4/26	SAINT PETER'S	Р	0	0	0	0	0	0	0	0	0	0	
4/27	SAINT PETER'S	*1B	4	1	2	1	0	0	0	0	0	0	
5/2	at East Carolina	*1B	3	0	0	0	0	0	0	0	0	0	
5/7	SOUTH FLORIDA	Р	0	0	0	0	0	0	0	0	0	0	
5/9	MIDDLE TENNESSEE	*1B	3	0	1	0	0	0	0	0	0	2	
5/10	MIDDLE TENNESSEE	Р	0	0	0	0	0	0	0	0	0	0	
5/21	vs. Rice	PH	1	0	1	0	1	0	0	0	0	0	
5/22	vs. Old Dominion	*1R	1	Λ	Ω	Λ	Ω	Ω	Λ	1	Λ	Ω	

2016 Pitching Game-by-Game

Date	Opponent	GS	ΙP	Н	R	ER	BB	SO	2B	3B	HR	W-L	SV	ERA	NP	
3/25	#1 FLORIDA		1.0	0	0	0	0	1	0	0	0	0-0	0	0.00	- 8	

2014 Pitching Game-by-Game (at FIU)

Date	Opponent	GS	IP	Н	R	ER	ВВ	SO	2B	3B	HR	W-L	SV	ERA	NP
2/16	RUTGERS		1.0	0	0	0	0	0	0	0	0	0-0	1	0.00	12
2/21	STONY BROOK		2.0	2	0	0	2	1	0	0	0	0-0	1	0.00	39
2/23	STONY BROOK		1.1	0	0	0	0	2	0	0	0	0-0	1	0.00	15
3/14	RICE		1.0	1	0	0	0	1	0	0	0	0-0	1	0.00	11
3/16	RICE		2.1	0	0	0	1	0	0	0	0	0-0	1	0.00	31
3/25	at South Florida		3.0	0	0	0	1	1	0	0	0	0-0	1	0.00	36
3/30	at UAB		0.1	0	0	0	1	0	0	0	0	0-0	1	0.00	10
4/9	at Louisiana-Monroe		1.2	2	1	1	2	2	0	0	0	0-0	1	0.71	38
4/20	FLORIDA ATLANTIC		4.0	0	0	0	1	3	0	0	0	0-0	1	0.54	51
4/26	SAINT PETER'S		1.0	1	1	1	0	0	0	1	0	0-0	1	1.02	16
5/3	at East Carolina		1.1	4	2	2	0	1	1	0	1	1-0	1	1.89	28
5/7	SOUTH FLORIDA		2.1	1	1	1	1	3	0	0	0	1-0	1	2.11	42
5.10	MIDDLE TENNESSEE		1.2	5	1	1	0	2	2	0	0	1-0	1	2.35	40
5/13	at Florida Atlantic		1.1	1	3	0	1	1	0	0	0	1-1	1	2.22	32
5/17	at Tulane		2.0	1	1	0	0	2	0	0	0	1-2	1	2.05	24



#6 • Tristan Pompey

6-4 • 200 • So. • S/R • OF Toronto, Ontario, Canada (Jean Vanier Catholic)

- SEC No. 21 2018 draft prospect (D1 Baseball)
- SEC First-Year Academic Honor Roll (2016)
- 2016 SEC Co-Freshman of the Week (2/22/16)
- 31st round draft pick in 2015 (Twins)

Outlook

Comes from a tremendous baseball pedigree with his brother, Dalton, having reached the major leagues with the Toronto Blue Jays as a centerfielder...Coaches believe he may be the most physically gifted athlete on the team...Teammates voted him the second-best player on the roster behind All-American Evan White, with some giving him first-place votes...Flashed some power as a freshman that coaches expect will continue to become more consistent as he matures and gains experience...Showed willingness and aptitude for two-strike adjustments at the plate in the fall, impressing coaches... Considered a very smart player...Can play all three outfield positions, although he's expected to be the starting centerfielder...Very good defender who makes it look easy...Ranked as the SEC's No. 21 2018 draft prospect by D1Baseball.com.

Appeared in 49 games with 43 starts...Batted .233 in 150 at bats with 25 runs scored, 8 doubles, one triple, seven home runs, 29 runs batted in and two stolen bases...Walked 20 times and struck out 48...Had seven multi-hit games...Knocked in at least two runs eight times...Had three game-winning RBI...Started the season hot, hitting three home runs on opening weekend, including two vs. Dayton on 2/21...In that Dayton game finished 4-of-5 with three runs, four RBI, two home runs, a double and a triple, falling just a single short of hitting for the cycle...Earned SEC co-Freshman of the Week honors for Week 1...Started 19 of the Wildcats' final 20 games...Had a six-game hitting streak from 3/15 to 3/25... Homered in a critical victory over South Carolina on 5/7...Homered twice and tripled in three-game series at Ole Miss...Hit .239 with seven extra base hits and a .423 slugging percentage in 23 SEC games...Played each of the outfield positions, starting 22 games in left field, 15 in centerfield and five in right field...Made just one error on the season and owned a .988 fielding percentage.

Pre-College

Led the Canadian Junior National Team to the World Championships in 2015 ... Played basketball and volleyball for two seasons at Jean Vanier ... Played for the Toronto Baseball Club ... Mother Val helped him develop as a switch hitter ... Ranked as the fifthbest Canadian prospect by Baseball America entering the 2015 MLB Draft ... Canadian Baseball Network says, "The younger brother of Blue Jays outfielder Dalton Pompey, Tristan shows more tools than Dalton did at the same age. He is a long way from reaching his ceiling, but the younger Pompey has an intriguing skill set. Pompey has a physically imposing 6-foot-4, 200-pound frame, with broad shoulders and wide hips. He has plus speed and has the potential to stick in center field. Pompey shows above-average bat speed and some feel for the barrel.".

Personal

Full name is Tristan Gabriel Pompey ... Born in New Westminister, British Columbia ... Son of Ken and Valerie Pompey ... Major is Communications...Has an older brother, Dalton (23), who was the opening-day centerfielder for the Toronto Blue Jays in 2015... Favorite MLB team is the Toronto Blue Javs...Wears No. 6 as a tribute to the nickname for his hometown of Toronto, 'The 6'.

All Ga	mes											
Year	GP-GS	Avg.	AB	R	Н	2B	3B	HR	RBI	BB	SO	SB-A
2016	49-43	.233	150	25	35	8	1	7	29	20	48	2-2
Totals	49-43	.233	150	25	35	8	1	7	29	20	48	2-2
SEC G	ames											
Year	GP-GS	Avg.	AB	R	Н	2B	3B	HR	RBI	BB	SO	SB-A
2016	23-19	.239	71	11	17	4	0	3	9	6	22	0-0
Totals	23-19	.239	71	11	17	4	0	3	9	6	22	0-0
Misce	llaneou	ıs										
Year	SAC	SF :	HBP	OBP	SLG	PO		A	E	FLD		
2016	1	4	3	.328	.440	84		0	2	.977		
Totals	2	7	10	.395	.474	1013	;	60	2	.998		



Hits	4, vs. Dayton (2/21/16)
RBI	4. vs. Dayton (2/21/16)



WE ARE 👯



Runs Scored Hitting Streak 3, vs. Dayton (2/21/16) 6 (3/15/16-3/25/16)

2016 Batting Game-by-Game

Date	Opponent	GS	AB	R	Н	RBI	2B	3B	HR	ВВ	SB	K	
2/19	at Wofford	PH	1	0	0	0	0	0	0	0	0	0	_
2/20	vs. George Mason	*OF	4	1	1	2	0	0	1	1	0	1	
2/21	vs. Dayton	*OF	5	3	4	4	1	1	2	0	0	0	
2/26	vs. UC Santa Barbara	*OF	5	0	0	0	0	0	0	0	0	4	
2/27	at San Diego State	*OF	3	0	0	0	0	0	0	1	0	1	
2/28	vs. Bryant	*OF	3	0	1	2	0	0	0	0	0	1	
3/2	AUSTIN PEAY	*OF	4	1	1	0	0	0	0	0	0	0	
3/4	BUFFALO	*OF	3	0	0	1	0	0	0	0	0	1	
3/5	BUFFALO	*OF	4	1	2	3	0	0	1	1	1	2	
3/6	BUFFALO	PH/OF		0	0	0	0	0	0	1	0	1	
3/8	CINCINNATI	*OF	1	2	0	1	0	0	0	1	1	1	
3/9	MURRAY STATE	*OF	4	0	1	2	1	0	0	0	0	0	
3/11	USC UPSTATE	*OF	2	1	0	0	0	0	0	2	0	1	
3/12	USC UPSTATE (1)	*OF	3	0	0	0	0	0	0	1	0	1	
3/12	USC UPSTATE (2)	*OF	3	0	0	0	0	0	0	0	0	2	
3/15	WESTERN KENTUCKY	*OF	5	1	1	1	0	0	0	0	0	0	
3/18	at Georgia	*OF	4	0	2	0	0	0	0	0	0	2	
3/19	at Georgia	*OF	5	0	1	1	0	0	0	0	0	0	
3/20	at Georgia	*OF	4	1	1	0	1	0	0	1	0	1	
3/22	MOREHEAD STATE	*OF	4	1	2	2	1	0	0	0	0	1	
3/25	#1 FLORIDA	*OF	4	0	1	1	0	0	0	0	0	2	
3/26	#1 FLORIDA	*OF	3	0	0	0	0	0	0	0	0	3	
3/30	XAVIER	*OF	3	1	2	2	1	0	0	0	0	1	
4/9	ALABAMA	PH/OF	_	0	1	0	0	0	0	0	0	0	
4/10	ALABAMA	PH	1	0	0	0	0	0	0	0	0	1	
4/13	#6 LOUISVILLE	*OF	3	1	1	0	0	0	0	1	0	1	
4/15	at #4 Vanderbilt	PH/OF		0	0	0	0	0	0	0	0	0	
4/17	at #4 Vanderbilt	*OF	3	1	1	0	1	0	0	1	0	1	
4/19	at #3 Louisville	*OF	2	0	0	0	0	0	0	0	0	1	
4/23	ARKANSAS (1)	*OF	3	0	0	0	0	0	0	0	0	0	
4/23	ARKANSAS (2)	*OF	3	0	2	1	1	0	0	0	0	0	
4/26	DAYTON	*OF	2	0	0	0	0	0	0	1	0	1	
4/27	MIAMI (OHIO)	*OF	3	0	0	0	0	0	0	1	0	1	
4/29	at Auburn	*OF	3	0	0	1	0	0	0	0	0	0	
4/30	at Auburn	PH/OF		0	0	0	0	0	0	0	0	1	
5/1	at Auburn	*OF	3	2	1	0	0	0	0	1	0	1	
5/3	EASTERN KENTUCKY	*OF	2	0	0	0	0	0	0	1	0	1	
5/6	#2 SOUTH CAROLINA	*OF	3	0	1	1	0	0	0	0	0	2	
5/7	#2 SOUTH CAROLINA	*OF	2	2	1	1	0	0	1	1	0	0	
5/8	#2 SOUTH CAROLINA	*OF	4	0	0	0	0	0	0	0	0	1	
5/10	at Indiana	*OF	3	1	1	0	0	0	0	1	0	1	
5/12	at #6 Ole Miss	*OF	4	1	1	1	0	0	1	0	0	2	
5/13	at #6 Ole Miss	*OF	4	0	0	0	0	0	0	0	0	1	
5/14	at #6 Ole Miss	*OF	3	1	2	2	0	0	1	1	0	0	
5/17	MURRAY STATE	*OF	3	0	1	0	0	0	0	1	0	1	
5/19	MISSOURI	*OF	2	1	1	0	0	0	0	1	0	0	
5/20	MISSOURI	*OF	3	0	0	0	0	0	0	0	0	2	
5/21	MISSOURI	*OF	4	2	1	0	1	0	0	0	0	2	
5/24	vs. Alabama	*OF	3	0	0	0	0	0	0	0	0	1	



#52 • Zach Pop

6-4 • 220 • Jr. • R/R • RHP Brampton, Ontario, Canada (Notre Dame Catholic)

- Preseason Top 100 College Prospects, No. 74 (Baseball America)
- Preseason Top 100 College Prospects, No. 69 (D1 Baseball)
- SEC No. 19 2017 draft prospect (D1 Baseball)
- SEC Academic Honor Roll (2016)
- SEC First-Year Academic Honor Roll (2015)

Outlook

Big-time arm talent who has caught the attention of scouts with a mid-to-upper 90s fastball...Coaches like his heavy two-seam fastball and the way he attacks hitters mostly with that pitch...Improving slider that plays well off the fastball...Considered a Top 75 college prospect by both Baseball America and D1 Baseball so talent level is unquestioned...Likely commissioned for a late-inning role in the

Wildcats' bullpen...D1Baseball.com also listed him as the No. 19 draft-eligible prospect in the SEC.

Summer

Appeared in nine games with the Wareham Gatemen of the Cape Cod League...Had another strong summer to catch scouts' eyes... Started six games and appeared out of the bullpen in three...Finished with a 2-3 record and 4.45 earned run average in 31.2 innings of work, giving up 31 hits and striking out 26...Struck out at least three batters in six of nine appearances...Team made the CCL playoffs.

2016

Appeared in 19 games...Started six midweek games for the Wildcats, five of them before the calendar turned to April...Was 0-2 with a 5.09 earned run average in 35.1 innings pitched...Gave up 35 hits, 23 runs (20 earned), walked 16 and struck out 21 on the season...Batters hit .273 against him...Settled in as a reliever the second half of the season...Had a 4.35 ERA in 10.1 innings against SEC competition...Allowed just one of seven inherited runners to score...Set career-high for innings (4.0) and strikeouts (4) against Northern Kentucky on 3/29...Season statistics skewed by rough outing against Western Kentucky on 3/15 when he allowed six earned runs in 1.1 innings...Allowed just one home run on the season.

2015

Pitched in 11 games with two midweek starts in his collegiate debut, owning a 0-0 record and a 4.50 ERA in 16 innings ... Allowed 20 hits and nine walks, striking out seven ... Inherited eight runners, allowing six to score ... Made collegiate debut at No. 16 UC Santa Barbara in week two ... Worked four consecutive outings without allowing an earned run, including getting a key strikeout vs. No. 20 Mississippi State ... Made first career start vs. Morehead State in midweek action, allowing two earned runs in 3.2 innings ... Started



WE ARE T



the following week vs. Indiana, allowing three runs – one earned – in 2.2 innings ... Finished the year strong, with 1.2 shutout innings vs. Georgia and three innings, with one run surrendered, vs. NKU in the home finale.

Pre-College

Member of the Canadian Junior National Team and coach Greg Hamilton ... Played with the Toronto Mets (coach Ryan McBride) and the Ontario Blue Jays (coach Doug Mathieson) ... Coached on Team Canada by pitching coach Chris Reitsma ... "Zach's come a long way," Reitsma said. "He's done really well. He's got a power arm – he's 91 to 93 [miles per hour] down there consistently and he's got a power sinker, pretty good slider, and the makings of a half-decent changeup." ... Participated in the Major League Scouting Bureau's pre-draft workout in Ontario and in mid-May of 2014 was up to 93 mph with his fastball at Perfect Game's National Pre-Draft Showcase ... Started pitching late in his youth career after growing up as a senior baseman.

Personal

Born in Brampton, Canada ... Son of Sheldon and Judy ... Has a younger sister, Hailey (16)....Major is Finance...Also played golf, volleyball and hockey in high school...Favorite MLB team is the Toronto Blue Jays...Favorite MLB player is former New York Yankees closer Mariano Rivera...Favorite SEC road venue is LSU.

Career Stats

	463										
mes											
G-GS	W-L	ERA	SV	CG	SH	IP	Н	R	ER	BB	SO
11-2	0-0	4.50	0	0	0	16.0	20	14	8	9	7
19-6	0-2	5.21	0	0	0	38.0	36	25	22	17	24
30-8	0-2	5.00	0	0	0	54.0	56	39	30	26	31
ames											
G-GS	W-L	ERA	SV	CG	SH	IP	Н	R	ER	BB	SO
3-0	0-0	3.00	0	0	0	3.0	3	1	1	2	3
6-0	0-0	4.35	0	0	0	10.1	7	5	5	6	5
9-0	0-0	4.05	0	0	0	13.1	10	6	6	8	8
	mes G-GS 11-2 19-6 30-8 ames G-GS 3-0 6-0	G-GS W-L 11-2 0-0 19-6 0-2 30-8 0-2 ames G-GS W-L 3-0 0-0 6-0 0-0	mes G-GS W-L ERA 11-2 0-0 4.50 19-6 0-2 5.21 30-8 0-2 5.00 ames G-GS W-L ERA 3-0 0-0 3.00 6-0 0-0 4.35	mes G-GS W-L ERA SV 11-2 0-0 4.50 0 19-6 0-2 5.21 0 30-8 0-2 5.00 0 ames G-GS W-L ERA SV 3-0 0-0 3.00 0 6-0 0-0 4.35 0	mes G-GS W-L ERA SV CG 11-2 0-0 4.50 0 0 19-6 0-2 5.21 0 0 30-8 0-2 5.00 0 0 ames G-GS W-L ERA SV CG 3-0 0-0 3.00 0 0 6-0 0-0 4.35 0 0	mes G-GS W-L ERA SV CG SH 11-2 0-0 4.50 0 0 0 19-6 0-2 5.21 0 0 0 30-8 0-2 5.00 0 0 0 ames G-GS W-L ERA SV CG SH 3-0 0-0 3.00 0 0 0 6-0 0-0 4.35 0 0 0	mes G-GS W-L ERA SV CG SH IP 11-2 0-0 4.50 0 0 0 16.0 19-6 0-2 5.21 0 0 0 38.0 30-8 0-2 5.00 0 0 0 54.0 The state of the control	Mes G-GS W-L ERA SV CG SH IP H 11-2 0-0 4.50 0 0 0 16.0 20 19-6 0-2 5.21 0 0 0 38.0 36 30-8 0-2 5.00 0 0 0 54.0 56 The state of the sta	Mes G-GS W-L ERA SV CG SH IP H R 11-2 0-0 4.50 0 0 0 16.0 20 14 19-6 0-2 5.21 0 0 0 38.0 36 25 30-8 0-2 5.00 0 0 54.0 56 39 CHARTARY G-GS W-L ERA SV CG SH IP H R 3-0 0-0 3.00 0 0 0 3.0 3 1 6-0 0-0 4.35 0 0 0 10.1 7 5	mes G-GS W-L ERA SV CG SH IP H R ER 11-2 0-0 4.50 0 0 0 16.0 20 14 8 19-6 0-2 5.21 0 0 0 38.0 36 25 22 30-8 0-2 5.00 0 0 0 54.0 56 39 30 ames G-GS W-L ERA SV CG SH IP H R ER 3-0 0-0 3.00 0 0 3.0 3 1 1 6-0 0-0 4.35 0 0 0 10.1 7 5 5	mes G-GS W-L ERA SV CG SH IP H R ER BB 11-2 0-0 4.50 0 0 0 16.0 20 14 8 9 19-6 0-2 5.21 0 0 0 38.0 36 25 22 17 30-8 0-2 5.00 0 0 0 54.0 56 39 30 26 The state of the state o

Career Bests

Innings	4.0, 2x, last vs. Northern Kentucky (3/29/16)
Strikeouts	4, 2x, last vs. Northern Kentucky (3/29/16)
Pitches Thrown	65, vs. Northern Kentucky (3/29/16)

2016 Pitching Game-by-Game

Date	Opponent	GS	IP	Н	R	ER	ВВ	SO	2B	3B	HR	W-L	SV	ERA	NP
2/20	vs. George Mason		1.0	1	2	0	0	1	0	0	0	0-0	0	0.00	23
3/2	AUSTIN PEAY	*	3.1	3	0	0	2	2	0	0	0	0-0	0	0.00	54
3/9	MURRAY STATE	*	4.0	5	1	1	1	4	2	0	0	0-0	0	1.08	61
3/15	WESTERN KENTUCKY	*	1.2	5	6	6	2	0	0	0	0	0-1	0	6.30	49
3/22	MOREHEAD STATE	*	2.0	4	1	1	1	1	0	0	0	0-1	0	6.00	34
3/25	#1 FLORIDA		2.0	1	2	2	2	1	0	0	0	0-1	0	6.43	41
3/29	NORTHERN KENTUCKY	*	4.0	4	2	2	0	4	0	0	0	0-1	0	6.00	65
4/13	#6 LOUISVILLE		1.1	0	0	0	0	2	0	0	0	0-1	0	5.59	17
4/19	at #3 Louisville		1.0	1	2	2	1	0	0	0	0	0-1	0	6.20	18
4/23	ARKANSAS (2)		0.2	0	0	0	0	1	0	0	0	0-1	0	6.00	9
4/26	DAYTON	*	3.0	1	0	0	2	0	0	0	0	0-1	0	5.25	35
4/29	at Auburn		2.0	1	0	0	1	0	0	0	0	0-1	0	4.85	18
5/3	EASTERN KENTUCKY		1.0	2	2	2	1	0	1	0	0	0-2	0	5.33	23
5/6	#2 SOUTH CAROLINA		1.0	1	1	1	1	0	1	0	0	0-2	0	5.46	18
5/10	at Indiana		1.2	1	1	0	0	0	0	0	0	0-2	0	5.16	14
5/12	at #6 Ole Miss		2.0	2	1	1	0	1	1	0	0	0-2	0	5.12	17
5/13	at #6 Ole Miss		2.0	2	1	1	2	2	0	0	0	0-2	0	4.98	41
5/17	vs. Murray State		1.0	1	1	1	0	2	0	0	0	0-2	0	5.09	19
5/24	vs. Alabama		2.2	1	2	2	1	3	0	0	1	0-2	0	5.21	43

2015 Pitching Game-by-Game

Date	Opponent	GS	IP	Н	R	ER	ВВ	SO	2B	3B	HR	W-L	SV	ERA	NP
2/21	at #16 UC Santa Barbara		1.0	3	4	3	1	1	0	1	0	0-0	0	27.00	27
3/1	vs. Mount St. Mary's		0.1	0	0	0	0	0	0	0	0	0-0	0	20.25	3
3/8	NORTHERN KENTUCKY		0.1	1	1	0	1	0	0	0	0	0-0	0	16.20	20
3/17	OHIO		1.0	1	0	0	1	1	0	0	0	0-0	0	10.12	13
3/22	#20 MISS. STATE		0.1	1	0	0	0	1	0	0	0	0-0	0	9.00	5
3/25	MOREHEAD STATE	*	3.2	5	4	2	2	1	0	0	2	0-0	0	6.75	54
3/31	INDIANA	*	2.2	4	3	1	1	0	0	0	0	0-0	0	5.79	40
4/11	at Arkansas		1.0	2	1	1	1	0	1	0	0	0-0	0	6.10	26
4/21	XAVIER		1.0	0	0	0	0	0	0	0	0	0-0	0	5.56	11
5/9	GEORGIA		1.2	0	0	0	1	2	0	0	0	0-0	0	4.85	24
5/12	NORTHERN KENTUCKY		3.0	3	1	1	1	1	2	0	0	0-0	0	4.50	31

The state of the s

#40 • Zach Reks

6-2 • 190 • Sr. • L/R • OF Orland, III. (Carl Sandburg/Air Force Academy)

Outlook

Began his career at Air Force before walking on at Kentucky after a meeting of chance with a

player...Hit all over the lineup in 2016 but is expected to settle near the top of the order this season...Coaching staff loves his approach and believes his breakout performance last year was legitimate and will be repeated in his senior season...Has mostly been a line drive hitter but did hit seven home runs in 2016 and the staff feels he will flash more power...Will be an everyday outfielder for the Cats, likely in left field...Coaches and teammates speak highly of his work ethic and no-nonsense attitude...Could be an All-SEC player with a step forward in 2017.

Summer

Appeared in 36 games with the DeLand Suns of the Florida Collegiate League...Hit .256 with five doubles, one triple, one home run and 15 walks...Had 11 of the Suns' 36 team steals...Scored 25 runs and knocked in 14 RBI...Team made the FCL playoffs.

2016

Appeared in 53 with 42 starts...Batted .331 in 154 at bats with 27 runs scored, five doubles, seven home runs and 22 runs batted in... Finished second on the team in batting for the season ...Slugged .500 and had an on-base percentage of .425...Showed a great eye at the plate, walking 22 times against just 20 strikeouts...Stole three bases...Started 30 of the team's final 32 games as he settled into the full-time left-field role...Had 11 multi-hit games...Notched a hit in 12 consecutive games started from 4/30 to 5/19...Had three hits three times...Went 3-of-5 with two runs and two RBI at Tennessee on 4/3...Went 5-of-9 with a run, home run and four RBI in consecutive games at Auburn on 4/30 and 5/1...Smacked a home run as part of a 3-of-4 effort at Indiana on 5/10...Hit .316 in SEC play, second-highest on the team...Had 20 two-strike hits on the season...Had eighth sacrifices... Started 33 games in left field and nine in right field...Had just one error and a .989 fielding percentage.

2013 (Air Force Academy)

Played in 37 games with 21 starts at the Air Force Academy, batting .210 (21-for-100) with 10 runs, five doubles, one triple and eight RBI.



WE ARE T



High School

Lettered four years in baseball and one in golf ... All-state as a junior and senior ... Set a conference record with a .609 batting average in his career in league play ... All-conference and all-area both years as well ... Batted .495 with four homers and 46 RBI as a senior ... Batted .537 with four homers and 27 RBI as a junior ... National Honors Society member ... High school baseball coach was Jim Morsovillo ... Played summer ball for Upper Deck, coached by Chuck Williams and Keith Bauer.

Personal

Full name is Zachary Joseph Reks ... Son of Todd and Yolanda Reks ... Born in Chicago ... Has a younger sister, Haley (18) ... Major is Mechanical Engineering... Father swam collegiately at Northern Illinois...Favorite MLB team is the Chicago Cubs...Wears the No. 40 because of the rapper E-40...Favorite SEC road venue is Ole Miss.

Career Stats

Care	er Sto	ats										
All Ga	mes											
Year	GP-GS	Avg	. AB	R	Н	2B	3B	HR	RBI	BB	SO	SB-A
*2013	37-21	.210	100	10	21	5	1	0	8	2	18	2-3
2016	53-42	.331	1 154	í 27	51	5	0	7	22	22	20	3-5
Totals	110-99	.283	3 254	4 37	72	10	1	7	30	24	38	5-8
SEC G	ames											
Year	GP-GS	Avg	. AB	R	Н	2B	3B	HR	RBI	BB	SO	SB-A
2016	30-27	.316	5 95	16	30	1	0	5	12	13	13	2-3
Totals	30-27	.310	5 95	16	30	1	0	5	12	13	13	2-3
Misce	llaneou	IS										
Year	SAC	SF	HBP	OBP	SLG	PO		A	E	FLD		
*2013	1	1	1	.231	.280	18		2	1	.952		
2016	8	1	4	.425	.500	83		4	1	.989		
Totals	9	2	5	.349	.413	101		6	1	.980		
*at Air	Force Aca	demy										

Career Highs (at Kentucky)

 Hits
 3, 3x, last at Tennessee (4/3/16)

 RBI
 2, at Tennessee (4/3/16)

 Runs Scored
 3, vs. Morehead State (3/22/16)

 Hitting Streak
 10 (4/30/16-5/20/16)

2016 Batting Game-by-Game

Date	Opponent	GS	AB	R	Н	RBI	2B	3B	HR	ВВ	SB	K
2/19	at Wofford	PH/OF	2	0	0	0	0	0	0	0	0	0
2/20	vs. George Mason	PH/OF	3	1	3	0	0	0	0	0	0	0
2/21	vs. Dayton	*OF	4	0	1	1	0	0	0	0	0	1
2/26	vs. UC Santa Barbara	*OF	4	0	1	1	0	0	0	1	0	0
2/27	at San Diego State	*OF	3	1	1	0	0	0	0	0	0	1
2/28	vs. Bryant	*OF	3	0	0	0	0	0	0	0	0	2
3/4	BUFFALO	*OF	0	0	0	0	0	0	0	1	0	0
3/5	BUFFALO	PH/OF	2	0	1	0	1	0	0	0	0	0
3/6	BUFFALO	*OF	5	0	2	1	0	0	0	0	0	0
3/8	CINCINNATI	*OF	1	0	0	0	0	0	0	2	0	0
3/11	USC UPSTATE	*OF	2	0	0	0	0	0	0	0	0	0
3/15	WESTERN KENTUCKY	PH	1	0	1	0	0	0	0	0	0	0
3/18	at Georgia	PR	0	0	0	0	0	0	0	0	0	0
3/19	at Georgia	*OF	2	1	1	1	0	0	1	0	0	0
3/20	at Georgia	PH/OF	2	1	1	0	0	0	0	1	0	0
3/22	MOREHEAD STATE	*OF	2	3	2	1	1	0	0	1	1	0
3/25	#1 FLORIDA	*OF	3	1	0	0	0	0	0	1	0	2
3/26	#1 FLORIDA	PH/OF	2	0	1	0	0	0	0	0	0	0
3/27	#1 FLORIDA	*OF	4	1	3	0	1	0	0	0	0	0
3/29	NORTHERN KENTUCKY	/ *0F	3	0	1	0	0	0	0	0	0	0
3/30	XAVIER	PH/OF	2	1	1	0	0	0	0	0	0	0
4/1	at Tennessee	*OF	4	0	0	0	0	0	0	0	0	0
4/2	at Tennessee	*OF	2	0	1	1	0	0	0	0	0	1
4/3	at Tennessee	*OF	5	2	3	2	0	0	0	0	0	0
4/8	ALABAMA	*OF	3	0	0	0	0	0	0	0	0	1
4/9	ALABAMA	*OF	3	2	2	0	0	0	0	2	1	0
4/10	ALABAMA	*OF	3	0	0	0	0	0	0	0	0	0
4/13	#6 LOUISVILLE	*OF	4	1	1	0	0	0	0	0	0	1
4/15	at #4 Vanderbilt	*OF	4	0	1	0	0	0	0	0	0	0

at #4 Vanderbilt	*OF	4	0	1	0	0	0	0	0	0	2	
at #4 Vanderbilt	*OF	3	1	2	0	0	0	0	1	0	0	
at #3 Louisville	*OF	3	1	1	1	1	0	0	1	0	0	
ARKANSAS	*OF	4	0	0	0	0	0	0	0	0	0	
ARKANSAS (1)	*OF	3	0	0	0	0	0	0	0	0	1	
ARKANSAS (2)	*OF	3	0	0	0	0	0	0	1	0	1	
DAYTON	PH	1	0	1	1	1	0	0	0	0	0	
MIAMI (OHIO)	*OF	1	1	0	1	0	0	0	3	0	0	
at Auburn	*OF	4	0	0	0	0	0	0	0	0	1	
at Auburn	*OF	5	1	3	2	0	0	1	0	0	0	
at Auburn	*OF	4	0	2	2	0	0	0	0	0	0	
	PH/OF	2	0	0	0	0	0	0	0	0	0	
		3	1	1	1	0	0	1	1	0	1	
		3	0	1	0	0	0	0	1	0	0	
#2 SOUTH CAROLINA	*OF	4	2	1	1	0	0	1	1	0	0	
at Indiana		4	1	3	2	0	0	1	0	0	0	
		•	0	1	0	0	0	0	1	0	1	
at #6 Ole Miss	*OF	3	0	1	0	0	0	0	0	1	0	
at #6 Ole Miss	*OF	3	1	1	0	0	0	0	1	0	1	
		3	1	1	1	0	0	1	0	0	1	
		4	1	2	2	0	0	1	0	0	0	
		4	1	1	0	0	0	0	0	0	1	
		1	0	0	0	0	0	0	2	0	0	
vs. Alabama	*OF	4	0	0	0	0	0	0	0	0	1	
	at #4 Vanderbilt at #3 Louisville ARKANSAS ARKANSAS (1) ARKANSAS (2) DAYTON MIAMI (OHIO) at Aubum at Boum at Bou	at #4 Vanderbilt at #3 Louisville orat#3 Louisville orat#4 Orathor orat#4 Orathor orat#4 Louisville orat#4 Louisville orat#4 Louisville orat#4 Louisville orat#4 Louisville orat#4 Louisville orat#6 Ole Miss at #6 Ole Miss orat#6 Ole Miss orat#fe O	at #4 Vanderbilt 'OF 3 at #3 Louisville 'OF 3 ARKANSAS 'OF 4 ARKANSAS (1) 'OF 3 ARKANSAS (2) 'OF 3 DAYTON PH 1 MIAMI (OHIO) 'OF 1 at Aubum 'OF 5 at Aubum 'OF 4 EASTERN KENTUCKY PHIOF 2 #2 SOUTH CAROLINA 'OF 3 #2 SOUTH CAROLINA 'OF 4 at Hodiana 'OF 4 at #6 Ole Miss 'OF 3 at #6 Ole Miss 'OF 3 MISSOURI 'OF 4 MISSOURI 'OF 6	at #4 Vanderbilt								

#28 • Logan Salow

6-1 • 185 • Sr. • L/L • LHP Ashland, Ky. (Paul G. Blazer)

• SEC Academic Honor Roll (2016, 2015)

Outlook

Had a tremendous summer that saw his velocity increase a few ticks...Coaches view him as a fierce competitor who has experience and won't back down on the mound...Has good feel for three pitches, including a breaking ball that often serves as his out pitch...Understands the game...Respected player in the Wildcats' locker room.

Summer

Appeared in 11 games with the St. Cloud Rox of the Northwoods League as a teammate of fellow Wildcat Marcus Carson...Started 10 games...Posted a 4-3 record with a 3.99 earned run average in 56.1 innings pitched...Peripheral statistics were terrific, as opponents hit just .208 and he struck out 70...Pitched 6.0 innings, gave up five hits, one walk and struck out nine in a victory in the NWL playoffs...Appeared in both the NWL All-Star Game and MLB Dreams Game.

2016

Appeared in 18 games as a key bullpen weapon...Posted a 1-1 record with a 3.22 earned run average in 22.1 innings of work...Held opponents to a .204 batting average and struck out 26...Was absolutely dominant against Buffalo on 3/6, striking out a career-high nine batters and yielding just one hit in 4.2 innings...Pitched three scoreless innings to earn the victory against Xavier on 3/30...Finished the season with five consecutive scoreless outings, including 3.0 total innings against No. 1 South Carolina.

2015

Kentucky's primary left-handed reliever, appearing in 23 games with two starts, with one weekend start at No. 16 UC Santa Barbara and one midweek start at No. 2 Louisville ... Had a 1-1 record and a 5.32 ERA, with three saves in 23.2 innings, allowing 26 hits – 21 singles – and 11 walks, striking out 27 ... Ranked second on the

WE ARE 👯



team in appearances and saves, leading the club with relief strikeouts ... Inherited a staff-leading 24 runners, allowing only nine to score ... Didn't all a run over his last 11 outings, a span of eight innings ... Over the season's final two months, allowed only two runs in 12 innings, fanning 14 ... In nine night games, had a 2.79 ERA with two saves and 11 strikeouts in 9.2 innings ... Had a 7.50 ERA in Feb. (6 IP), an 11.12 ERA in March (5.2 IP), a 2.08 ERA in April (8.2 IP), and a 0.00 ERA in May (3.1 IP) ... Made his season debut in the opener, walking two and striking out one to finish off the game vs. Ball State ... Started the following week in a win at No. 16 UC Santa Barbara, working 3.1 innings and allowing three runs with four strikeouts ... Worked in relief for his next 15 outings, including strong appearances at No. 7 South Carolina and Florida ... Picked up his first save with two shutout innings in midweek action vs. Murray State ... Got the final out for the save at No. 5 Florida to even the series ... Then earned third save of the year to clinch the series win over the Gators, working around a pair of hits to get an out ... Earned his first win of the year with 1.1 shutout innings vs. Northeastern ... Was called on to start rivalry game at No. 3 Louisville, firing four shutout, one-hit innings. ... Pitched in seven games with six starts in the Perfect Game Collegiate League ... Owned a 3-2 record and a 4.13 ERA in 28.1 innings ... Allowed only 17 hits and 15 walks, striking out 24 ... Teamed with Balake Oyler on the Elmira Pioneers.

2014

Emerged as a go-to reliever for the Wildcats during his collegiate debut ... Appeared in 23 games with two starts, with a 2-4 record and a 4.65 ERA, saving one game ... Both of his starts came in the postseason, vs. No. 7 Florida in the SEC Tournament Quarterfinals and vs. No. 8 Louisville in the NCAA Louisville Regional Championship ... Worked 31 innings on the year, allowing 35 hits and 13 walks, striking out 27 ... Turned in a heroic start at Louisville in the regional final, making his second career start and putting on a bulldog effort to keep UK in the game, allowing one run in six innings as a hard-luck loser ... Inherited 23 runners, allowing just three to score ... Worked in 10 SEC games, with a 0-2 record and a 9.00 ERA in seven innings, allowing 10 hits, walking three and striking out three ... Appeared in 13 non-SEC games, with a 3.38 ERA and a 2-2 record in 24 innings ... Pitched in 13 games that UK won, with a 2-0 record and a 2.40 ERA in 15 innings ... Worked six innings without an earned run in February, had a 2.45 ERA in 3.2 innings in March, owned a 6.00 ERA in 12 innings in April, and a 16.20 ERA in 3.1 innings in May ... Worked 2.1 innings without allowing an earned run in his collegiate debut, stranding the bases loaded in his first chance ... Struck out five of his seven outs recorded in his NCAA debut vs. UNC Wilmington ... Worked shutout frames vs. St. John's and Wright State in the home opener ... Worked 1.2 shutout innings vs. EMU, striking out four ... Got an out vs. Ball State, before suffering his first career loss at Alabama in the 10th inning ... Got one of the biggest outs of the year vs. No. 1 South Carolina, coming on to face Max Schrock to get a one-out save and clinch the series win ... Worked three strong innings vs. Morehead State, allowing one run and striking out three ... Picked up his second career win with 3.2 shutout innings at No. 8 Louisville, allowing five singles and striking out three ... Made first career start vs. No. 7 Florida in the SEC Tournament Quarterfinals as UK had a heavily taxed pitching staff ... Was called on a week later in an elimination game vs. No. 8 Louisville in the NCAA Tournament, working six strong innings and allowing just one run in a bulldog effort.

High School


Led his team to the region championship and 2013 district champion at Paul Blazer High School ... Named 16th Region Player of the Year as junior and senior ... Was named all-area, and second-team all-state senior year ... Earned four varsity letters ... Was also a part of the four-time district championship basketball team, earning all-area in 2013 ... Was part of the 2011 district championship football team, also earning all-area honors in 2013.

Personal

Full name Logan Ryan Salow ... Born in Ashland Ky. ... Son of Mike and Val ... Has two brothers Corey (24) and Eric (33) ... Major is Kinesiology...Father, Mike attended UK...Favorite MLB team is the Cincinnati Reds...Favorite MLB player is Hall of Fame outfielder Ken Griffey Jr. ... Favorite SEC road trip is Texas A&M.

Career Stats

23-2 23-2	2-4 1-1	ERA 4.65 5.32	SV 1	CG 0	SH 0	IP	Н	R	ER	BB	SO
23-2 23-2	2-4 1-1	4.65						R	ER	BB	SO
23-2	1-1		1	0	Λ	210					
		5.32			U	31.0	35	20	16	13	27
18-0	1 1		3	0	0	23.2	26	14	14	11	27
	1-1	3.22	0	0	0	22.1	16	11	8	15	26
54-4	3-5	4.44	4	0	0	77.0	77	45	38	39	80
nes											
G-GS V	W-L	ERA	SV	CG	SH	IP	Н	R	ER	BB	SO
10-0	0-2	9.00	1	0	0	7.0	10	8	7	3	3
12-0	0-1	7.04	2	0	0	7.2	11	6	6	4	11
7-0	0-0	3.00	0	0	0	6.0	4	4	2	6	5
, •		6.53	3	0	0						19
1	G-GS V .0-0 .2-0 7-0	G-GS W-L 0-0 0-2 2-0 0-1	G-GS W-L ERA 0-0 0-2 9.00 2-0 0-1 7.04 7-0 0-0 3.00	G-GS W-L ERA SV 0-0 0-2 9.00 1 2-0 0-1 7.04 2 7-0 0-0 3.00 0	G-GS W-L ERA SV CG 0-0 0-2 9.00 1 0 2-0 0-1 7.04 2 0 7-0 0-0 3.00 0 0	A-GS W-L ERA SV CG SH 0-0 0-2 9.00 1 0 0 2-0 0-1 7.04 2 0 0 7-0 0-0 3.00 0 0 0	A-GS W-L ERA SV CG SH IP 0-0 0-2 9.00 1 0 0 7.0 2-0 0-1 7.04 2 0 0 7.2 7-0 0-0 3.00 0 0 0 6.0	A-GS W-L ERA SV CG SH IP H 0-0 0-2 9.00 1 0 0 7.0 10 2-0 0-1 7.04 2 0 0 7.2 11 7-0 0-0 3.00 0 0 0 6.0 4	A-GS W-L ERA SV CG SH IP H R 0-0-0 0-2 9.00 1 0 0 7.0 10 8 2-0 0-1 7.04 2 0 0 7.2 11 6 7-0 0-0 3.00 0 0 0 6.0 4 4	A-GS W-L ERA SV CG SH IP H R ER 0-0 0-2 9.00 1 0 0 7.0 10 8 7 2-0 0-1 7.04 2 0 0 7.2 11 6 6 7-0 0-0 3.00 0 0 0 6.0 4 4 2	A-GS W-L ERA SV CG SH IP H R ER BB 0-0-0 0-2 9.00 1 0 0 7.0 10 8 7 3 2-0 0-1 7.04 2 0 0 7.2 11 6 6 4 7-0 0-0 3.00 0 0 0 6.0 4 4 2 6





WE ARE 👯



Career Bests

Innings 6.0 vs. Louisville (6/1/14)
Strikeouts 9 vs. Buffalo (3/6/16)
Pitches Thrown 94 vs. Louisville (6/1/14)

2016 Pitching Game-by-Game

Date	Opponent	GS	IP	Н	R	ER	ВВ	SO	2B	3B	HR	W-L	SV	ERA	NP
2/19	vs. Wofford		1.0	0	0	0	0	1	0	0	0	0-0	0	0.00	10
2/28	vs. Bryant		1.2	3	3	3	2	2	0	0	1	0-0	0	10.12	36
3/6	BUFFALO		4.2	1	0	0	1	9	0	0	0	0-0	0	3.68	76
3/12	USC UPSTATE (2)		0.0	2	0	0	0	0	0	0	0	0-0	0	3.68	5
3/22	MOREHEAD STATE		1.0	1	1	0	0	0	0	0	0	0-0	0	3.24	10
3/25	#1 FLORIDA		2.1	2	2	0	2	2	0	0	0	0-0	0	2.53	52
3/30	XAVIER		3.0	0	0	0	2	2	0	0	0	1-0	0	1.98	54
4/10	ALABAMA		0.1	0	0	0	0	0	0	0	0	1-0	0	1.93	2
4/13	#6 LOUISVILLE		1.0	1	2	2	1	0	0	0	0	1-0	0	3.00	21
4/19	at #3 Louisville		0.1	1	1	1	1	1	0	0	0	1-1	0	3.52	16
4/23	ARKANSAS (2)		0.0	1	0	0	0	0	1	0	0	1-1	0	3.52	5
4/26	DAYTON		1.2	1	0	0	1	4	0	1	0	1-1	0	3.18	39
4/30	at Auburn		0.0	0	2	2	2	0	0	0	0	1-1	0	4.24	8
5/6	#2 SOUTH CAROLINA		2.2	0	0	0	2	1	0	0	0	1-1	0	3.66	38
5/8	#2 SOUTH CAROLINA		0.1	1	0	0	0	1	0	0	0	1-1	0	3.60	6
5/10	at Indiana		1.1	0	0	0	0	2	0	0	0	1-1	0	3.38	19
5/14	at #6 Ole Miss		0.1	0	0	0	0	1	0	0	0	1-1	0	3.32	11
5/17	vs. Murray State		0.2	2	0	0	1	0	0	0	0	1-1	0	3.22	18

2015 Pitching Game-by-Game

Date	Opponent	GS	IP	Н	R	ER	ВВ	so	2B	3B	HR	W-L	sv	ERA	NP	
2/13	vs. Ball State		1.0	0	0	0	2	1	0	0	0	0-0	0	0.00	18	_
2/22	at #16 UC Santa Barbara	*	3.1	5	3	3	2	4	0	0	0	0-0	0	6.23	79	
2/27	vs. NebOmaha		0.1	2	2	2	0	0	0	0	0	0-0	0	9.64	15	
2/28	vs. Northeastern		0.1	2	0	0	0	1	0	0	0	1-0	0	7.50	13	
3/3	MURRAY STATE		2.0	1	0	0	0	2	0	0	0	1-0	1	5.62	23	
3/8	NORTHERN KENTUCKY		0.2	0	1	1	0	2	0	0	0	1-0	1	6.23	12	
3/14	at #7 South Carolina		1.0	0	0	0	0	2	0	0	0	1-0	1	5.59	10	
3/15	at #7 South Carolina		1.0	0	1	1	1	1	0	0	0	1-1	1	5.91	26	
3/25	MOREHEAD STATE		0.1	1	0	0	0	0	0	0	0	1-1	1	5.73	14	
3/27	at #1 LSU		0.0	0	0	0	0	0	0	0	0	1-1	1	5.73	6	
3/28	at #1 LSU		0.0	3	3	3	0	0	0	0	1	1-1	1	8.18	4	
3/31	INDIANA		0.2	2	2	2	0	0	0	0	1	1-1	1	9.26	13	
4/14	WESTERN KENTUCKY		1.1	0	0	0	1	1	0	0	0	1-1	1	8.31	24	
4/16	TENNESSEE		1.2	0	0	0	0	3	0	0	0	1-1	1	7.36	28	
4/18	TENNESSEE		1.0	2	2	2	0	2	1	0	0	1-1	1	8.04	27	
4/24	at #7 Florida		0.1	0	0	0	0	1	0	0	0	1-1	2	7.88	4	
4/25	at #7 Florida		0.1	2	0	0	0	0	0	0	0	1-1	3	7.71	6	
4/28	at #3 Louisville	*	4.0	1	0	0	1	3	1	0	0	1-1	3	6.20	54	
5/3	#6 VANDERBILT		0.2	1	0	0	2	0	1	0	0	1-1	3	6.00	21	
5/6	#2 LOUISVILLE		1.0	1	0	0	1	2	0	0	0	1-1	3	5.73	24	
5/8	GEORGIA		1.0	1	0	0	1	1	0	0	0	1-1	3	5.48	17	
5/10	GEORGIA		0.2	1	0	0	0	1	0	0	0	1-1	3	5.32	12	
5/16	at Missouri		0.0	1	0	0	0	0	0	0	0	1-1	3	5.32	3	

2014 Pitching Game-by-Game

Date	Opponent	GS	IP	Н	R	ER	ВВ	SO	2B	3B	HR	W-L	SV	ERA	NP
2/15	at UNC Wilmington		2.1	3	2	0	1	5	0	0	0	0-0	0	0.00	44
2/23	vs. St. John's		1.0	0	0	0	1	0	0	0	0	0-0	0	0.00	12
2/25	WRIGHT STATE		1.0	0	0	0	1	0	0	0	0	1-0	0	0.00	14
2/28	EASTERN MICHIGAN		1.2	0	0	0	1	4	0	0	0	1-0	0	0.00	28
3/7	BALL STATE		0.1	0	0	0	0	1	0	0	0	1-0	0	0.00	3
3/15	at Alabama		1.0	1	1	1	0	1	0	0	0	1-1	0	1.23	13
3/18	WESTERN KENTUCKY		1.0	1	1	0	0	1	0	0	0	1-1	0	1.08	16
3/22	#1 SOUTH CAROLINA		0.1	0	0	0	0	0	0	0	0	1-1	1	1.04	5
3/30	at #5 Vanderbilt		1.0	0	0	0	1	1	0	0	0	1-1	1	0.93	11
4/1	#8 LOUISVILLE		0.1	0	0	0	1	0	0	0	0	1-1	1	0.90	7
4/8	MOREHEAD STATE		3.0	3	1	1	0	3	1	0	0	1-1	1	1.38	38
4/11	MISSOURI		0.1	1	1	1	0	0	0	0	0	1-1	1	2.03	5
4/12	MISSOURI		0.2	0	0	0	0	0	0	0	0	1-1	1	1.93	2
4/15	at #9 Louisville		3.2	5	0	0	0	3	0	0	0	2-1	1	1.53	63
4/19	at Texas A&M		1.1	0	0	0	0	1	0	0	0	2-1	1	1.42	17
4/22	TENNESSEE TECH		1.1	4	4	4	1	2	1	0	1	2-1	1	3.10	32
4/27	#12 OLE MISS		1.1	6	3	2	0	0	2	0	0	2-2	1	3.74	31
5/3	at Tennessee		0.2	2	3	3	1	0	1	0	0	2-2	1	4.84	23
5/9	AUBURN		0.0	0	0	0	1	0	0	0	0	2-2	1	4.84	5
5/11	AUBURN		0.1	0	0	0	0	0	0	0	0	2-2	1	4.76	3
5/13	at Murray State		0.0	1	1	1	0	0	0	0	0	2-3	1	5.16	2
5/24	vs. #7 Florida	*	2.1	3	2	2	1	1	1	0	0	2-3	1	5.40	48
6/1	vs. #8 Louisville	*	6.0	5	1	1	3	4	3	0	0	2-4	1	4.65	94

#42 • Brad Schaenzer 6-2 • 205 • Jr. • R/L • LHP Oxford, Mich.

Oxford, Mich. (Lake Orion Community)

Outlook

Left-hander with good frame...Big-time strike thrower...Will throw three pitches for a strike in

any count...Fastball sits 87 to 90 MPH...Was very good in the fall after mixed results his first two seasons...Will work out of the bullpen and could be a key piece to bridging the gap between the starters and back end of the bullpen...Had a good summer, particularly at the end of summer season, and continued with an impressive fall under the new coaching staff.

Summer

Appeared in 11 games as a member of the Willmar Stingers of the Northwoods League...Was teammate of fellow Wildcats Luke Becker and Kole Cottam...Started eight games and came out of the bullpen in three...Finished the summer 4-1 with a 4.32 earned run average and 35 strikeouts in 50.0 IP...Was lights out over his final four starts: 4-0, 1.73 ERA...Statistics skewed by one bad start early in the summer.

2016

Appeared in 11 games, all as a reliever...Was 0-1 with a 6.10 earned run average in 10.1 innings pitched...Yielded 14 hits, nine runs and seven earned runs, while walking seven batters...Struck out 13, giving him more than a strikeout per inning (1.3)...Recorded a season-high three strikeouts against Miami (Ohio) on 4/27...Pitched a season-high 3.0 innings against Northern Kentucky on 3/29...Did not allow a run in seven of his 11 appearances...Threw 1.1 innings vs. Louisville on 4/13, striking out two and giving up only one hit...Stranded five of the nine runners he inherited.

2015

Appeared in 14 games with one midweek starts in his collegiate debut, earning a 1-0 record and a 4.50 ERA in 24 innings ... Allowed 24 hits and eight walks, striking out 18 ... Held opponents to a .273 average, allowing one homer ... Inherited 14 runners in relief, allowing six to score ... Did not allow a hit through his first 5.2 collegiate innings and allowed only two runs in his first six outings (16.1 innings) ... Was strong in non-SEC play, working 21.1 innings with a 2.11 ERA ... Was perfect in three outings and four innings on the road ... Was also scoreless in three neutral site innings ... In games UK won, had a 0.75 ERA in 12 innings ... Had a 0.00 ERA (6 IP) in Feb., a 4.38 ERA (12.1 IP) in March, a 27.00 ERA (0.1 IP) in April and a 8.44 ERA (5.1 IP) in May ... Made his collegiate debut with three shutout innings, allowing just one walk, at No. 16 UC Santa Barbara ... Worked three innings in relief vs. Nebraska-Omaha, allowing just a two-out double in his final frame ... Made first career start in the home-opening doubleheader vs. Murray State, allowing one run over a career-long five innings ... Got a pair of outs at No. 7 South Carolina in his SEC debut ... Allowed just a run over 3.2 innings in midweek play vs. Ohio ... Tossed 1.1 shutout frames vs. No. 2 Louisville, striking out two and



allowing just a walk ... Earned his first career win with three shutout innings in relief vs. Northern Kentucky in UK's home finale.

High School

Set the school record with 266 career strikeouts ... Had a 8-2 record and a 1.47 ERA as a junior, striking out 77 in 57 innings ... Was called up to the varsity roster as a freshman ... As a junior, led Lake Orion to a 32-10 record, winning league, district and regional titles ... Batted .396 with 31 hits, four homers and 47 RBI ... Played with the Midwest Elite travel program ... Played football all four years and basketbal as a freshman ... Was a preseason All-America selection in 2012 and 2013.

Personal

Born in Rochester, N.Y. ... Son of Tom and Denise ... Has an older brother, Cole (23) ... Major is pre-Marketing...Mother swam at the University of Illinois...Favorite MLB team is the Detroit Tigers... Favorite MLB player is Tigers slugger Miguel Cabrera...Favorite SEC road trip is LSU.

Career Stats

		463										
All Ga	mes											
Year	G-GS	W-L	ERA	SV	CG	SH	IP	Н	R	ER	BB	SO
2015	14-1	1-0	4.50	0	0	0	24.0	24	13	12	8	18
2016	11-0	0-1	6.10	0	0	0	10.1	14	9	7	7	13
Totals	25-1	1-1	4.98	0	0	0	34.1	38	22	19	15	31
SEC G	ames											
Year	G-GS	W-L	ERA	SV	CG	SH	IP	Н	R	ER	BB	SO
2015	5-0	0-0	23.62	0	0	0	2.2	7	7	7	4	2
2016	2-0	0-0	18.00	0	0	0	1.0	3	2	2	1	1
Totals	7-0	0-0	22.09	0	0	0	3.2	10	9	9	5	3

Career Bests

6.0 vs. Louisville (6/1/14) Innings 5 at UNC Wilmington (2/15/14) Strikeouts Pitches Thrown 94 vs. Louisville (6/1/14)

2016 Pitching Game-by-Game

Date	Opponent	GS	IP	Н	R	ER	ВВ	SO	2B	3B	HR	W-L	SV	ERA	NP	
2/21	vs. Dayton		0.2	0	0	0	0	1	0	0	0	0-0	0	0.00	10	
2/26	vs. UC Santa Barbara		0.0	2	2	2	1	0	0	0	0	0-0	0	27.00	14	
3/4	BUFFALO		1.0	0	0	0	1	1	0	0	0	0-0	0	10.80	17	
3/8	CINCINNATI		0.0	0	0	0	1	0	0	0	0	0-0	0	10.80	5	
3/9	MURRAY STATE		0.1	0	0	0	0	1	0	0	0	0-0	0	9.00	4	
3/22	MOREHEAD STATE		1.0	2	2	2	0	1	0	0	0	0-0	0	12.00	19	
3/29	NORTHERN KENTUCKY		3.0	4	3	1	1	3	1	0	1	0-1	0	7.50	38	
4/13	#6 LOUISVILLE		1.1	1	0	0	0	2	0	0	0	0-1	0	6.14	34	
4/27	MIAMI		2.0	2	0	0	2	3	1	0	0	0-1	0	4.82	38	
5/13	at #6 Ole Miss		0.0	2	2	2	1	0	0	1	0	0-1	0	6.75	18	
E/40	MICCOLIDI		1.0	4	0	0	0	4	0	0	0	0.4	٨	6.40	0	

2015 Pitching Game-by-Game

Date	Opponent	GS	IP	Н	R	ER	BB	SO	2B	3B	HR	W-L	SV	ERA	NP
2/20	at #16 UC Santa Barbara		3.0	0	0	0	1	1	0	0	0	0-0	0	0.00	38
2/27	vs. NebOmaha		3.0	1	0	0	0	4	1	0	0	0-0	0	0.00	38
3/3	MURRAY STATE	*	5.0	5	1	1	1	3	1	0	1	0-0	0	0.82	70
3/8	NORTHERN KENTUCKY		1.0	0	1	0	1	1	0	0	0	0-0	0	0.75	15
3/14	at #7 South Carolina		0.2	0	0	0	1	0	0	0	0	0-0	0	0.71	15
3/17	OHIO		3.2	4	1	1	0	1	1	0	0	0-0	0	1.10	52
3/22	#20 MISS. STATE		0.2	2	2	2	1	0	1	0	0	0-0	0	2.12	17
3/31	INDIANA		1.1	2	2	2	0	0	0	0	0	0-0	0	2.95	24
4/10	at Arkansas		0.1	0	0	0	0	1	0	0	0	0-0	0	2.89	9
4/14	WESTERN KENTUCKY		0.0	2	1	1	0	0	1	1	0	0-0	0	3.38	8
5/1	#6 VANDERBILT		0.2	2	3	3	1	0	0	0	0	0-0	0	4.66	20
5/6	#2 LOUISVILLE		1.1	0	0	0	1	2	0	0	0	0-0	0	4.35	29
5/9	GEORGIA		0.1	3	2	2	1	1	1	0	0	0-0	0	5.14	22
5/12	NORTHERN KENTUCKY		3.0	3	0	0	0	4	0	0	0	1-0	0	4.50	38

#9 • Josh Smith

6-5 • 230 • So. • L/L • LHP Saline, Mich. (Saline)

Outlook

Physically imposing left-hander with a low-90s fastball and good breaking ball...Coaches really like his potential...Struggled to throw strikes as

a freshman but delivery improved during the offseason... Has an opportunity to really help out of the bullpen...Must find more consistency in the strike zone...Improved steadily throughout the fall and winter.

Summer

Was a double threat with the Brockton Rox of the the Futures League...Appeared in eight games as a pitcher, striking out 15 batters in just 10.1 innings of work...He also appeared in seven games as a hitter, posting a .214 average with a double and a run batted in.

2016

Arrived at Kentucky as a two-way player, but saw only two at bats on the season, both in the Wildcats' win over Buffalo on 3/5...Appeared in four games a reliever out of the bullpen...Tossed 2.1 innings, giving up two hits, two runs (both earned), walking four and striking out two...Threw a perfect inning of relief against Murray State on 3/9, striking out a pair...Did not see action after 3/15.

High School

Earned four letters for coach Scott Thersen at Saline High School ... Had Tommy John surgery as a senior and did not pitch, but hit .380 with 19 doubles, four homers, 29 RBI and nine steals at the plate in 2015 ... As a junior, went 5-0 with a 0.72 ERA, striking out 62 in 28 innings with four saves ... Hit .429 over 52 hits as a junior with 26 doubles, five homers and 38 RBI, stealing 12 bases ... On the mound as a sophomore, had a 1-0 record and a 1.83 ERA with 17 strikeouts in 18 innings ... Hit .591 with two doubles as a sophomore ... Had a 2-0 record with a 2.41 ERA in 21 innings as a freshman, hitting .582 with a double and RBI ... Led team to four straight district championships, regional championships as a sophomore and junior and a state runner-up finish as a sophomore ... First-team all-conference twice and second-team all-state as a senior.

Personal

Full name is Joshua David Smith ... Son of David and Patricia ... Has an older brother, Michael (25) ... Born in Dearborn, Mich ... Dad played basketball at the University of Michigan-Dearborn... Favorite MLB team is the Washington Nationals...Favorite MLB player is Cleveland Indians reliever Andrew Miller.

Caracr Ditching State

care	er Pit	cning	g Sto	JTS									
All Ga	mes												_
Year	G-GS	W-L	ERA	SV	CG	SH	IP	Н	R	ER	BB	SO	
2016	4-0	0-0	7.71	0	0	0	2.1	2	2	2	4	2	
Totals	4-0	0-0	7.71	0	0	0	2.1	2	2	2	4	2	
SEC G	iames												
Year	G-GS	W-L	ERA	SV	CG	SH	IP	Н	R	ER	BB	SO	
2016	DNP												



WE ARE **!**



2016 Pitching Game-by-Game

Date	Opponent	GS	IΡ	Н	R	ER	BB	SO	2B	3B	HR	W-L	SV	ERA	NP	
2/21	vs. Dayton		0.1	1	1	1	0	0	0	0	1	0-0	0	27.00	6	
2/26	vs. UC Santa Barbara		0.2	0	0	0	1	0	0	0	0	0-0	0	9.00	13	
3/9	MURRAY STATE		1.0	0	0	0	0	2	0	0	0	0-0	0	4.50	16	
3/15	WESTERN KENTUCKY		0.1	1	1	1	3	0	0	0	0	0-0	0	7.71	21	

Career Bests

Innings1.0 vs. Murray State (3/9/16)Strikeouts2 vs. Murray State (3/9/16)Pitches Thrown21 vs. Western Kentucky (3/15/16)



#16 • Troy Squires

5-11 • 195 • R-Jr. • L/R • IF/C Elizabethtown, Ky. (Central Hardin)

• SEC Academic Honor Roll (2016, 2015)

Outlook

Was limited by a wrist injury during the fall, only performing catching duties as he recovered...Cleared to hit during the offseason...

Was an infielder in high school...Good athlete who blocks and moves well...Has a good arm...Pitchers love throwing to him...Has garnered tons of respect from his teammates...Coaches refer to him as a winner who knows who he is on the field...Not a significant power threat at the plate but will spray the ball to all fields.

Summer

Was a member of the Matsu Miners of the Alaska Baseball League...Injured his wrist in his first game with the team to end his summer.

2016

Appeared in 35 games with 31 starts at catcher as a sophomore... Batted .205 with three doubles, 10 RBI and seven runs scored... Stole his only career base against Cincinnati on 3/8...Four of his 10 RBI were of the game-winning variety...Went 2-of-4 with three RBI in the Wildcats' lone win at Vanderbilt on 4/17...Had three RBI in a win at Tennessee on 4/3...Hit much better once conference play started, batting .255 with a .308 on-base percentage in 20 games (17 starts)...Threw out 7-of-20 stolen base attempts...Had a six-game hitting streak from 4/3 to 4/17.

2015

Served as UK's No. 3 catcher, playing in 14 games off the bench ... Was 0-for-8 at the plate, but scored a run and was hit by a pitch ... Came off the bench to play third base seven times, serving as catcher five times ... Was called on to pinch run once and pinch hit six times ... Was hit by a pitch at Arkansas.

2014

Redshirted season ... Served a vital role as a bullpen catcher ... Earned spots on postseason trips due to his value as an extra catcher.

High School

Helped lead team to a state championship sophomore year ... Fourtime regional champion ... Also won the district championship all five seasons ... Tabbed second-team all-state senior year...Named to the East/West All-Star Game as a junior and senior ... Named first-team all-region for three seasons ... Holds the school record in career hits, career RBI, career assists, and career games played ... Named to the Honor Roll and Academic All-State ... Played basketball all four years in high school.

Personal

Full name is Troy Allen Squires ... Born in Louisville, Ky. ... Son of Mary Ann and Scott Squires ... Has an older brother, Ryan (23), and a younger sister, Erika (20) ... Major is Communications...Father played baseball at Lindsey Wilson College ... Brother played baseball at Campbellsville University ... Grandfather played baseball for the White Sox organization...Favorite MLB player is San Francisco Giants catcher Buster Posey...Favorite SEC road venue is Ole Miss.

Career Stats

cuie	:EI JU	acs										
All Ga	mes											
Year	GP-GS	Avg	g. AF	3 R	Н	2B	3B	HR	RBI	BB	SO	SB-A
2015	14-0	.00	0 8	1	0	0	0	0	1	0	3	0-0
2016	35-31	.20	5 83	7	17	3	0	0	10	4	10	1-1
Totals	49-31	.18	7 91	8	17	3	0	0	11	4	13	1-1
SEC G	ames											
Year	GP-GS	Avg	g. AF	3 R	Н	2B	3B	HR	RBI	BB	SO	SB-A
2015	5-0	.00	0 3	0	0	0	0	0	0	0	1	0-0
2016	20-17	.25	5 47	3	12	2	0	0	7	3	6	0-0
Totals	25-17	.24	0 50	3	12	2	0	0	7	3	7	0-0
Misce	llaneou	ıs										
Year	SAC	SF	HBP	OBP	SLG	PO		A	E	FLD)	
2015	0	0	1	.111	.000	7		5	0	1.00	0	
2016	8	1	3	.264	.241	188	;	33	2	.991		
Totals	8	1	4	.250	.220	195	;	38	2	.991	l	

Career Highs

Hits	2, at Vanderbilt (4/17/16)
RBI	3, 2x, last at Vanderbilt (4/17/16)
Runs Scored	2, vs. Miami (Ohio) (4/27/16)
Hitting Streak	6 (4/3/16-4/17/16)

2016 Batting Game-by-Game

Date	Opponent	GS	AB	R	Н	RBI	2B	3B	HR	ВВ	SB	K	
2/19	at Wofford	*C	1	0	0	0	0	0	0	0	0	1	_
2/21	vs. Dayton	*C	2	0	1	0	1	0	0	1	0	0	
2/26	vs. UC Santa Barbara	*C	2	0	0	0	0	0	0	0	0	1	
3/4	BUFFALO	*C	3	0	0	1	0	0	0	0	0	0	
3/8	CINCINNATI	*C	2	1	0	0	0	0	0	0	1	0	
3/11	USC UPSTATE	*C	3	1	1	1	0	0	0	0	0	0	
3/12	USC UPSTATE (2)	*C	3	0	0	0	0	0	0	0	0	0	
3/15	WESTERN KENTUCKY	*C	1	0	0	0	0	0	0	0	0	0	
3/18	at Georgia	*C	2	0	0	0	0	0	0	1	0	1	
3/22	MOREHEAD STATE	*C	1	0	0	0	0	0	0	0	0	0	
3/26	#1 FLORIDA	PH/C	2	0	1	0	0	0	0	0	0	0	
3/27	#1 FLORIDA	*C	1	0	0	0	0	0	0	0	0	0	
3/29	NORTHERN KENTUCKY	*C	2	0	0	0	0	0	0	0	0	0	
4/1	at Tennessee	С	1	0	1	0	0	0	0	0	0	0	
4/2	at Tennessee	С	0	0	0	0	0	0	0	0	0	0	
4/3	at Tennessee	*C	2	0	1	3	1	0	0	1	0	0	
4/9	ALABAMA	*C	2	0	1	0	0	0	0	0	0	1	
4/10	ALABAMA	*C	3	0	1	0	0	0	0	0	0	0	
4/13	#6 LOUISVILLE	*C	3	0	1	0	0	0	0	0	0	0	
4/15	at #4 Vanderbilt	*C	3	0	1	0	0	0	0	0	0	1	
4/17	at #4 Vanderbilt	*C	4	0	2	3	1	0	0	0	0	0	
4/19	at #3 Louisville	*C	4	0	0	0	0	0	0	0	0	2	
4/22	ARKANSAS	*C	4	0	0	0	0	0	0	0	0	1	
4/23	ARKANSAS (2)	*C	3	1	2	1	0	0	0	1	0	0	

4/27	MIAMI (OHIO)	*C	4	2	1	1	0	0	0	0	0	0	
4/29	at Auburn	*C	3	0	0	0	0	0	0	0	0	0	
5/1	at Auburn	*C	3	1	0	0	0	0	0	0	0	0	
5/3	EASTERN KENTUCKY	С	2	0	1	0	0	0	0	0	0	0	
5/6	#2 SOUTH CAROLINA	*C	3	0	0	0	0	0	0	0	0	0	
5/8	#2 SOUTH CAROLINA	*C	2	0	0	0	0	0	0	0	0	0	
5/10	at Indiana	*C	3	0	0	0	0	0	0	0	0	0	
5/12	at #6 Ole Miss	*C	3	0	0	0	0	0	0	0	0	1	
5/14	at #6 Ole Miss	*C	2	0	0	0	0	0	0	0	0	1	
5/19	MISSOURI	*C	2	0	0	0	0	0	0	0	0	0	
5/21	MISSOURI	*C	2	1	2	0	0	0	0	0	0	0	

2015 Batting Game-by-Game

Date	Opponent	GS	AB	R	Н	RBI	2B	3B	HR	ВВ	SB	K	
2/14	vs. Richmond	3B	1	0	0	0	0	0	0	0	0	1	•
2/20	at #16 UC Santa Barbara	С	1	0	0	1	0	0	0	0	0	0	
2/28	vs. NebOmaha	PH	1	0	0	0	0	0	0	0	0	1	
3/1	vs. Mount St. Mary's	PH/3B	1	0	0	0	0	0	0	0	0	0	
3/3	MURRAY STATE	PR/3B	0	1	0	0	0	0	0	0	0	0	
3/8	NORTHERN KENTUCKY	C	0	0	0	0	0	0	0	0	0	0	
3/11	at Cincinnati	С	0	0	0	0	0	0	0	0	0	0	
3/21	#20 MISS. STATE	PH	1	0	0	0	0	0	0	0	0	1	
3/22	#20 MISS. STATE	С	0	0	0	0	0	0	0	0	0	0	
3/24	at Western Kentucky	3B	0	0	0	0	0	0	0	0	0	0	
4/11	at Arkansas	PH/3B	0	0	0	0	0	0	0	0	0	0	
4/21	XAVIER	PH/3B	1	0	0	0	0	0	0	0	0	0	
5/1	#6 VANDERBILT	PH/3B	1	0	0	0	0	0	0	0	0	1	
5/9	GEORGIA	С	1	0	0	0	0	0	0	0	0	0	



#14 • Zack Thompson

6-2 • 220 • Fr. • L/L • LHP Selma, Ind. (Wapahani)

• SEC No. 13 Impact Freshman (D1 Baseball)

Coaches looking at him as a midweek starter to open the season...Expected to play for the Brewster Whitecaps of the prestigious Cape Cod League during the summer of 2017...Has impressive fastball sitting between 90-95 MPH...Very good fastball command...Coaches have been very impressed with his presence on the mound, especially for a freshman...Teammates have noted how he doesn't get sped up on the mound...Secondary pitches are developing...D1 Baseball lists him as the No. 13 impact freshman in the SEC.

High School

Ranked the No. 23 left-handed pitcher and No. 134 overall player in the high school class of 2016 by PerfectGame.org... Boasted a 0.98 ERA over 185.2 innings for his entire varsity career ... Owns a career record of 23-2, going undefeated on the mound over his sophomore (13-0) and junior (6-0) seasons ... Won the 2A State Championship as a sophomore ... Hit .500 with 39 hits, 36 RBI, 36 runs, 15 doubles, 8 home runs ... Held a 1.88 ERA during his senior year in 56 total innings where he racked up 114 strikeouts and, ultimately, nabbed four wins ... Named First-Team All-State three consecutive years ranging from his sophomore to senior year ... Held a 0.64 ERA over 87 innings his sophomore year while he struck out 152 of those that stepped up to the plate ... His lowest single-season ERA of 0.49 came his junior year where he also accumulated 95 strikeouts ... Set school record for strikeouts in a career with 405 ... Set school records during his senior season for strikeouts in a game (20), triples in a season (6), doubles in a season (15), and season slugging percentage (1.154) ... Has four baseball letters ... Coached by Brian Dudley ... Member of the National Honor Society.

Full name is Zachary David Thompson...Major is undergraduate studies...Son of Bill and Jan Thompson...Born in Anderson, Ind.... Has an older brother, Nick (25)...Member of the National Honor Society...Favorite MLB team is the Chicago Cubs...Drafted by the Tampa Bay Rays in the 11th round of the 2016 MLB Draft.



#19 • Evan White

6-3 • 205 • Jr. • R/L • 1B/OF Gahanna, Ohio (Gahanna Lincoln)

- Preseason Second-Team All-America (Collegiate Baseball)
- Preseason Second-Team All-America (Perfect Game)
- Preseason Third-Team All-America (NCBWA)
- Preseason Third-Team All-America (D1 Baseball)
- Preseason First-Team All-SEC (Coaches)
- Preseason Top 100 College Prospects, No. 33 (Baseball America)
- Preseason Top 100 College Prospects, No. 29 (D1 Baseball)
- SEC No. 11 2017 draft prospect (D1 Baseball)
- 2016 USA Baseball Collegiate National Team
- 2016 Rawlings Gold Glove (1B)
- 2016 Second-Team All-SEC (1B)
- 2016 All-SEC Defensive Team (1B)
- Two-time 2016 SEC Player of the Week (3/7/16; 3/28/16)
- 2015 Freshman All-SEC (1B)
- 2015 All-SEC Defensive Team (1B)
- SEC Academic Honor Roll (2016)
- SEC First-Year Academic Honor Roll (2015)

Outlook

One of the nation's top two-way players at first base...Incredibly talented defender, having been voted All-SEC Defensive Team each of the past two seasons and Rawlings Gold Glove winner in 2016 for his glove work...Enters the season with the longest current hitting streak among SEC players at 16 games...Will likely hit third in lineup...Line drive hitter with more potential for more power... Considered one of the top Major League Baseball Draft-eligible college prospects in the country...Will primarily remain at first base but could see time in the outfield if situation dictates such a move... Picked up invaluable experience playing for USA Baseball over the summer...Already been named to several preseason All-America teams.

Summer

Spent the summer as a member of USA Baseball's Collegiate National Team...Started 15 of the team's 19 games around the globe, primarily at first base with spot starts in the outfield...Hit .250 in 52 at bats with a triple and three runs batted in...Scored eight runs, walked three times and had a perfect fielding percentage.

Started all 54 games in which he appeared...Batted a team-high .376 in 226 at bats, the 11th-best mark in school history...Scored 44 and drove in 40 runs...Had 15 doubles, three triples and five home runs...Stole a team-high 10 bases (in 13 attempts)...His 85 hits were tied for the 8th-most in a single season in school history... Slugged .535 with an on-base percentage of .419...His .376 batting average ranked No. 3 in the SEC last season and his 85 total hits tied for sixth...Of the leading hitters in the league he led the conference in hits per game at 1.57...Had a 21-game hitting streak from 3/4 to 4/3...Finished the season with a 16-game hitting streak, which is the longest current streak in the SEC entering the 2017 season...Had 24 multi-hit games and 10 multi-RBI games...Had 28 two-strike hits...In crucial series against Missouri to close the regular season went 6-of-12 with four RBI...Had six hits in series at Auburn...Went 4-of-8 in two games against Louisville...Went 7-of-14 with four runs, two RBI, a double and a home run in series win over No. 1 Florida, earning SEC Player of the Week honors... Also was named SEC Player of the Week after going 9-of-12 with six runs scored and eight RBI in three-game sweep of Buffalo 3/5 to 3/7...Hit leadoff or No. 2 in all 54 games he played...Hit .364 in SEC play with 22 runs, eight doubles, two triples, a home run and 15 RBI...Made just one error in 54 games, finishing with a .998 fielding percentage.

2015

Started 52 games in his collegiate debut, earning Freshman All-SEC honors and was named the first baseman on the SEC All-Defensive Team ... Hit .318 (69-for-217) with 12 doubles, one triple, two homers and 28 RBI ... Had a .410 slugging and a .369 on-base percentage ... Stole 3-of-4 bases ... Had four sac flies and laid down a sac bunt ... Scored 27 runs and had a 15-33 walk-strikeout ratio, getting hit by five pitches ... Reached base safely in 47 of 52 games ... Was removed from a start vs. Northern Kentucky in March due to



a minor injury, missing the ensuing three games ... In SEC play, hit .296 (37-for-125) with 16 runs, eight doubles, one triple, one homer and 15 RBI, with a .758 OPS ... Had 20 multi-hit games and five multi-RBI games ... Ran up a 13 game hitting streak and finished the year on a three-game stretch ... Primarily hit second in the order (41 times), also hitting leadoff once ... Hit .330 with runners on base, .500 with the bases loaded and .362 with runners in scoring position ... Had 18 two-out hits and 10 two-out RBI ... Had a hit in his first 11 NCAA games ... Batted .319 in home games with 10 doubles and 11 RBI ... Hit each of his homers on the road, with a .302 average in 22 road games ... In games UK won, batted .397 with 19 RBI ... Hit .316 (12-for-38) in Feb., .329 (23-for-70) in March, .328 (20-for-61) in April, and .292 (14-for-48) in May ... Had a .292 (7-for-24) with two doubles and a triple in five games vs. No. 1 ranked teams ... Went 3-for-5 in his NCAA debut in the season opener vs. Ball State ... belted his first career homer at Southern California (vs. Tyler Gilbert) ... Had a career-high three walk game vs. Murray State in the first end of a doubleheader ... Was removed from the second game of the doubleheader after suffering a minor injury, snapping his 11game hitting streak with an 0-for-2 outing ... Returned four games later to go 2-for-4 against Cincinnati in the Queen City ... Went a career-high 4-for-7 in an 11-inning marathon at No. 1 LSU in the series finale rubber match win ... Also went 3-for-7 at Arkansas ... Had seven consecutive two-hit games spanning the Tennessee and Florida series ... Went 3-for-4 in the regular-season finale at Missouri with three RBI and his second homer, in a must-win game ... Was 1-for-4 in the SEC Tournament.

High School

The All-Ohio Baseball Player of the Year ... Set school records for hits in a season (50), career doubles and RBI ... Rated as the 13th best Ohio prospect available in the 2014 MLB Draft ... Played for coach Mike Shade at Gahanna Lincoln ... Earned first-team All-State, All-Region and All-District honors as a junior and senior ... Also earned all-district and all-conference honors as a sophomore and honorable mention accolades as a freshman ... Led team to the regional championship as a junior and senior and three district championships ... Played basketball as a freshman.

Personal

Full name is Evan McKee White ... Son of Joe and Erin ... Has a brother, Jarod (17) and a sister, Kendall (13) ... Born in Columbus, Ohio ... Major is pre-Integrated Strategic Communciations...Grandfather and uncle played in the Cincinnati Reds organization...Both parents played basketball in college...Father also played baseball... Favorite MLB team in the Cincinnati Reds...Wears No. 19 because his father wore the same number in high school and Reds star first baseman Joey Votto wears it.

Care	er Sto	its										
All Go	imes											
Year	GP-GS	Avg.	AB	R	Η	2B	3B	HR	RBI	BB	SO	SB-A
2015	52-52	.318	217	27	69	12	1	2	28	15	33	3-4
2016	54-54	.376	226	44	85	15	3	5	40	14	42	10-13
Totals	106-106	.348	443	71	154	2 7	4	7	68	29	75	13-17
SEC C	iames											
Year	GP-GS	Avg.	AB	R	Η	2B	3B	HR	RBI	BB	SO	SB-A
2015	29.29	296	125	16	37	Q	1	1	15	Q	22	0.0

.....

WE ARE **!**

NORTHERN KENTUCKY



2016	28-28	.364	121	22	44	8	2	1	15	4	24	3-5
Totals	57-57	.329	246	38	81	16	3	2	30	12	46	3-5

Miscellaneous

Totals	2	7	10	.395	.474	1013	60	2	.998	
2016	1	3	5	.419	.535	501	31	1	.998	
2015	1	4	5	.369	.410	512	29	1	.998	
Year	SAC	SF	HBP	OBP	SLG	PO	Α	Е	FLD	

Career Highs

Hits	4, 3x, last vs. Miami (Ohio) (4/27/16)
RBI	4, vs. Buffalo (3/5/16)

Runs Scored 5, at Georgia (3/20/16) Hitting Streak 21 (3/4/16-4/3/16)

2016 Batting Game-by-Game

219 at Wolfford	Date	Opponent	GS	AB	R	Н	RBI	2B	3B	HR	ВВ	SB	K	
2216 vs. Daylon														
2/26 vs. UC Santa Barbara					-		-	-	-	-	-	-		
2/27 at San Diego State														
2/28 vs. Bryant														
3/2 AUSTÍN PEAY					-		_		-	-	-	-	-	
SUFFALO		. ,							-					
3/5 BUFFALO														
316 BUFFALO														
3/8														
319 MURRAY STATE														
3/11 USC UPSTATE 11B								•	-	-				
3112 USC UPSTATE (1)									-					
3/12 USC UPSTATE (2)														
3/15 WESTERN KENTUCKY *1B								•						
3/18 at Georgia *1B 5 1 1 0 0 0 0 0 0 0 2				-	-		-	-	-	-	-	-		
3/19 at Georgia *1B 6 1 3 2 1 0 0 0 0 1														
3/20 at Georgia *1B 4 5 1 1 0 0 0 2 0 0 0 3/22 MOREHEAD STATE *1B 5 1 1 0 0 0 0 0 0 0 1 0 3/25 MOREHEAD STATE *1B 5 1 1 0 0 0 0 0 0 0 1 0 0 3/25 HI FLORIDA *1B 5 1 1 2 1 1 0 0 0 0 0 0 0 0 0 0 0 0 0 0 0		at Georgia						-						
MOREHEAD STATE *18 5 1 1 0 0 0 0 0 0 1 0	3/19	at Georgia		6		3		1	0					
3/25														
3/26 #1 FLORIDA	3/22	MOREHEAD STATE	*1B				0	0	0					
3/29	3/25	#1 FLORIDA	*1B	5	1	2	1	1	0	0	0	0	0	
3/29 NORTHERN KENTUCKY *1B	3/26	#1 FLORIDA	*1B	3	2		1	0	0	1	1	1		
3/30 XAVIER	3/27	#1 FLORIDA	*1B	6	1	2	0	0	0	0	0	0	2	
4/1 at Tennessee *1B 5 1 1 2 1 0 0 0 1 0 4/2 at Tennessee *1B 4 0 1 0 <t< td=""><td>3/29</td><td>NORTHERN KENTUCKY</td><td>*1B</td><td>4</td><td>0</td><td>1</td><td>0</td><td>0</td><td>0</td><td>0</td><td>0</td><td>0</td><td>1</td><td></td></t<>	3/29	NORTHERN KENTUCKY	*1B	4	0	1	0	0	0	0	0	0	1	
4/2 at Tennessee *1B 4 0 1 0	3/30	XAVIER	*1B	3	0	1	0	1	0	0	0	0	0	
4/3 at Tennessee *1B 5 1 2 0 0 1 0	4/1	at Tennessee	*1B	5	1	1	2	1	0	0	0	1	0	
ALABAMA	4/2	at Tennessee	*1B	4	0	1	0	0	0	0	0	0	0	
4/9 ALABAMA *1B 5 0 2 0 0 0 0 0 1 1 4/10 ALABAMA *1B 4 0 1 1 0 0 0 0 0 0 1 1 1 0	4/3	at Tennessee	*1B	5	1	2	0	0	1	0	0	0	0	
Al-ABAMA	4/8	ALABAMA	*1B	4	1	0	0	0	0	0	0	0	2	
Horizon Hori	4/9	ALABAMA	*1B	5	0	2	0	0	0	0	0	0	1	
4/15 at #4 Vanderbilt *1B 4 0 2 0 2 0 0 0 2 4/16 at #4 Vanderbilt *1B 5 0 1 0	4/10	ALABAMA	*1B	4	0	1	1	0	0	0	0	0	1	
4/16 at #4 Vanderbilt *1B 5 0 1 0 0 0 0 0 3 4/17 at #3 Vanderbilt *1B 4 0	4/13	#6 LOUISVILLE	*1B	4	0	2	0	1	0	0	0	0	0	
4/17 at #4 Vanderbilt *1B 4 0	4/15	at #4 Vanderbilt	*1B	4	0	2	0	2	0	0	0	0	2	
4/19 at #3 Louisville *1B 4 2 2 1 0 0 0 1 0 1 0 1 0 1 0	4/16	at #4 Vanderbilt	*1B	5	0	1	0	0	0	0	0	0	3	
4/22 ARKANSAS *1B 4 0 1 0 <	4/17	at #4 Vanderbilt	*1B	4	0	0	0	0	0	0	0	0	2	
4/23 ARKANSAS (1) *1B 3 0	4/19	at #3 Louisville	*1B	4	2	2	1	0	0	0	1	0	1	
4/23 ARKANSAS (2) *1B 4 0 1 0 0 0 0 0 0 1 1 4/26 DAYTON *0F 3 1 1 1 1 0 0 0 0 0 0 1 0 1 0 0 1 0 0 1 0 0 1 0 0 1 0 0 1 0 0 1 0<	4/22	ARKANSAS	*1B	4	0	1	0	0	0	0	0	0	0	
4/26 DAYTON *OF 3 1 1 1 0 0 1 0 1 0 1 0 0 1 0 0 1 0 0 1 0 0 1 0 0 1 0 0 1 0 <t></t>	4/23	ARKANSAS (1)	*1B	3	0	0	0	0	0	0	0	0	0	
4/27 MIAMI (OHIO) *1B 5 2 4 1 0 0 1 0	4/23	ARKANSAS (2)	*1B	4	0	1	0	0	0	0	0	0	1	
4/29 at Aubum *1B 4 1 2 0 0 1 0 0 0 0 4/30 at Aubum *1B 5 2 2 0 0 0 0 0 0 1 5/1 at Aubum *1B 4 1 2 3 0 0 0 0 0 1 0	4/26	DAYTON	*OF	3	1	1	1	1	0	0	1	0	1	
4/29 at Aubum *1B 4 1 2 0 0 1 0 0 0 0 4/30 at Aubum *1B 5 2 2 0 0 0 0 0 0 0 1 5/1 at Aubum *1B 4 1 2 3 0	4/27	MIAMI (OHIO)	*1B	5	2	4	1	0	0	1	0	0	0	
5/1 at Aubum *1B 4 1 2 3 0 0 0 1 0 1 5/3 EASTERN KENTUCKY *1B 5 0 1 0 1 <t< td=""><td>4/29</td><td></td><td>*1B</td><td>4</td><td>1</td><td>2</td><td>0</td><td>0</td><td>1</td><td>0</td><td>0</td><td>0</td><td>0</td><td></td></t<>	4/29		*1B	4	1	2	0	0	1	0	0	0	0	
5/3 EASTERN KENTUCKY *1B 5 0 1 0	4/30	at Auburn	*1B	5	2	2	0	0	0	0	0	0	1	
5/6 #2 SOUTH CAROLINA *1B 3 1 2 0 0 0 0 0 0 0 0 0 5/12 at #6 Ole Miss *1B 5 0 3 0 2 0 0 0 0 0 2 5/13 at #6 Ole Miss *1B 3 0 1 0 0 0 0 0 0 1 0 5/14 at #6 Ole Miss *1B 5 1 2 0 0 0 0 0 0 1 0 5/14 at #6 Ole Miss *1B 5 1 2 0 0 0 0 0 0 1 0 5/14 mt/6 Ole Miss *1B 5 1 2 0 0 0 0 0 0 0 1 5/19 MISSOURI *1B 4 1 1 1 0 0 0 1 2 0 0 0 5/19 MISSOURI *1B 4 1 1 1 0 0 0 0 0 0 0 1 5/19 MISSOURI *1B 4 0 2 0 0 0 0 0 0 0 1 5/19 MISSOURI *1B 4 1 3 3 3 1 0 0 0 0 0 0	5/1	at Auburn	*1B	4	1	2	3	0	0	0	1	0	1	
5/12 at #6 Ole Miss *1B 5 0 3 0 2 0 0 0 0 2 5/13 at #6 Ole Miss *1B 3 0 1 0	5/3	EASTERN KENTUCKY	*1B	5	0	1	0	0	0	0	0	0	0	
5/13 at #6 Ole Miss *1B 3 0 1 0 0 0 0 0 1 0 5/14 at #6 Ole Miss *1B 5 1 2 0 <td>5/6</td> <td>#2 SOUTH CAROLINA</td> <td>*1B</td> <td>3</td> <td>1</td> <td>2</td> <td>0</td> <td>0</td> <td>0</td> <td>0</td> <td>0</td> <td>0</td> <td>0</td> <td></td>	5/6	#2 SOUTH CAROLINA	*1B	3	1	2	0	0	0	0	0	0	0	
5/14 at #6 Ole Miss *1B 5 1 2 0 0 0 0 0 0 0 1 5/17 MURRAY STATE *1B 2 1 1 1 1 0 0 1 2 0 0 5/19 MISSOURI *1B 4 1 1 1 0 0 0 0 0 0 0 1 5/19 MISSOURI *1B 4 0 2 0 0 0 0 0 0 0 1 5/19 MISSOURI *1B 4 1 3 3 1 0 0 0 0 0 0 0	5/12	at #6 Ole Miss	*1B	5	0	3	0	2	0	0	0	0	2	
5/17 MURRAY STATE *1B 2 1 1 1 0 0 1 2 0 0 5/19 MISSOURI *1B 4 1 1 1 0 0 0 0 0 0 1 5 5/20 MISSOURI *1B 4 0 2 0	5/13		*1B		0		0	0	0	0	0	1		
5/17 MURRAY STATE *1B 2 1 1 1 0 0 1 2 0 0 5/19 MISSOURI *1B 4 1 1 1 0 0 0 0 0 0 1 5 5/20 MISSOURI *1B 4 0 2 0	5/14	at #6 Ole Miss	*1B	5	1	2	0	0	0	0	0	0	1	
5/19 MISSOURI *1B 4 1 1 0 0 0 0 0 1 5/20 MISSOURI *1B 4 0 2 0 0 0 0 0 0 1 5/21 MISSOURI *1B 4 1 3 3 1 0 0 0 0 0							-							
5/20 MISSOURI *1B 4 0 2 0 0 0 0 0 0 1 5/21 MISSOURI *1B 4 1 3 3 1 0 0 0 0 0					1			-						
5/21 MISSOURI *1B 4 1 3 3 1 0 0 0 0					-			-	-	-	-	-		
					-									

2015 Batting Game-by-Game

Date	Opponent	GS	AB	R	Н	RBI	2B	3B	HR	ВВ	SB	K	
2/13	vs. Ball State	*1B	5	0	3	0	0	0	0	0	0	0	
2/14	vs. Richmond	*1B	4	0	2	1	0	0	0	0	0	1	
2/19	at Southern Cal	*1B	4	1	1	1	0	0	1	0	0	2	
2/20	at #16 UC Santa Barbara	*1B	3	1	1	1	0	0	0	0	0	0	
2/21	at #16 UC Santa Barbara	*1B	4	0	1	0	0	0	0	0	0	1	
2/22	at #16 UC Santa Barbara	*1B	5	0	1	2	0	0	0	0	0	0	
2/27	vs. NebOmaha	*1B	5	1	1	0	0	0	0	1	0	0	
2/28	vs. NebOmaha	*1B	4	0	1	0	0	0	0	0	1	1	
2/28	vs. Northeastern	*1B	4	1	1	1	0	0	0	0	0	0	
3/1	vs. Mount St. Mary's	*1B	4	1	2	1	0	0	0	0	0	0	
3/3	MURRAY STATE	*1B	2	0	1	1	1	0	0	3	1	0	
3/3	MURRAY STATE	*1B	2	0	0	0	0	0	0	0	0	1	
3/7	NORTHERN KENTUCKY			D١	IP (inju	red)							

3/8	NORTHERN KENTUCKY				P (injui P (injui								
3/11	at Cincinnati	*DH	4	0	2	1	0	0	0	0	0	0	
3/13	at #7 South Carolina	*1B	3	0	0	0	0	0	0	1	0	1	
3/13 3/14	at #7 South Carolina	*1B	ა 5	1	1	0	0	0	0	0	0	0	
			5 5	0	1	1	0		0	0	0	2	
3/15	at #7 South Carolina	*1B	3	-			-	0	-	1	-		
3/17	OHIO	*1B *1B	ა 5	0	1 2	1	0	0	0	0	0	0	
3/20	#20 MISS. STATE		5 4	0	_	1		-	•	•	-	2	
3/21	#20 MISS. STATE	*1B	-	•	1		0	0	0	0	0		
3/22	#20 MISS. STATE	*1B	4	0	1 2	1	1	0	0	1	0	0	
3/24	at Western Kentucky	*1B	4		_	0	0	0	0	0	0	0	
3/25	MOREHEAD STATE	*1B	5	1	1	0	0	0	0	0	0	2	
3/27	at #1 LSU	*1B	5	1	1	0	0	1	0	0	0	0	
3/28	at #1 LSU	*1B	4	0	1	0	0	0	0	1	0	1	
3/29	at #1 LSU	*1B	7	1	4	2	1	0	0	0	0	2	
3/31	INDIANA	*1B	4	0	2	1	0	0	0	0	0	0	
1/4	#1 TEXAS A&M	*1B	4	1	1	0	1	0	0	0	0	1	
1/4	#1 TEXAS A&M	*1B	4	0	0	0	0	0	0	0	0	1	
1/10	at Arkansas	*1B	3	0	0	0	0	0	0	2	0	0	
1/11	at Arkansas	*1B	7	2	3	0	0	0	0	0	0	1	
1/12	at Arkansas	*1B	4	1	1	0	0	0	0	0	0	0	
1/14	WESTERN KENTUCKY	*1B	5	1	2	0	0	0	0	0	0	1	
1/16	TENNESSEE	*1B	4	0	2	2	1	0	0	0	0	0	
1/17	TENNESSEE	*1B	4	1	2	1	1	0	0	0	0	0	
1/18	TENNESSEE	*1B	4	2	2	0	1	0	0	0	0	0	
1/28	at #3 Louisville	*1B	5	0	1	1	0	0	0	0	0	0	
5/1	#6 VANDERBILT	*1B	5	0	0	0	0	0	0	0	0	1	
5/2	#6 VANDERBILT	*1B	4	1	2	1	0	0	0	1	0	0	
5/3	#6 VANDERBILT	*1B	4	1	1	0	0	0	0	0	0	1	
5/6	#2 LOUISVILLE	*1B	4	0	1	1	1	0	0	0	0	0	
5/8	GEORGIA	*1B	3	0	1	0	0	0	0	1	0	1	
5/9	GEORGIA	*1B	5	0	0	1	0	0	0	0	0	0	
5/10	GEORGIA	*1B	4	0	2	0	0	0	0	0	0	0	
5/12	NORTHERN KENTUCKY	*1B	3	2	2	0	1	0	0	2	1	0	
5/14	at Missouri	*1B	4	0	0	0	0	0	0	0	0	1	
5/15	at Missouri	*1B	4	2	3	3	0	0	1	1	0	0	
5/16	at Missouri	*1B	4	2	3	3	0	0	1	1	0	0	
5/19	vs. Auburn	*1B	4	0	1	0	0	0	0	0	0	2	

DNP (injured)



#8 • Storm Wilson

5-11 • 190 • R-Sr. • L/R • OF Science Hill, Ky. (Somerset)

- 2017 UK Frank Ham Society of Character inductee
- 2015 Northwoods League All-Star
- SEC Academic Honor Roll (2016, 2015,

2014)

• 2013 Prospect League Summer All-Star

Outlook

The most experienced player on Kentucky's roster, having played in 131 career games with 110 starts...Started slow in the fall but impressed coaches with how he came on the second half of camp...A career .263 hitter in 63 SEC games...Will work counts and get on base however necessary...Doesn't try to do too much and sprays the ball to all fields...Very good defensive player...Teammates love his toughness and team-first attitude.

Summer

Joined UK teammates Sean Hjelle and Zeke Lewis on the Elmira Pioneers of the Perfect Game League...Played in 25 games, batting .292 with five doubles, a triples and 13 walks...Scored 21 runs, drove in 10 runs and was hit by eight pitches...Team made the PGL playoffs.

2016

Appeared in 40 games with 37 starts on the season...Batted .267 with 23 runs scored, 11 doubles, a home run and 10 RBI in 131 at bats...Was 4-of-6 on stolen base attempts...On-base percentage

WE ARE 👯



was .382...Was hit by nine pitches, pushing his career total to 35... Started 34 of the team's first 36 games before injuries cut his season short...Did not appear in the final 11 games...All 37 of his starts came in centerfield...Walked a career-high three times at Georgia on 3/19...Had nine multi-hit games and eight two-strike hits on the season...Went 3-of-3 with three doubles and three runs scored against Buffalo on 3/5.

2015

Played in 46 games with 39 starts as a sophomore, hitting .242 (32-for-132) with 21 runs, six doubles, two triples, one homer and 16 RBI ... Had a .341 slugging percentage and a .379 on-base percentage ... Had a 21-24 walk-strikeout ratio and has been hit by 11 pitches ... Hung five sacrifice flies and laid down a team-high five sac bunts ... Stole 8-of-12 bases ... Added two outfield assists ... Reached base safely in 32 of his 39 starts ... In SEC play, batted .214 (12-for-56) with five runs, three doubles, one triple and seven RBI, stealing three bases ... Collected nine multi-hit games and four multi-RBI games ... Ran up a streak of reaching base safely in 11 straight games, including four consecutive to end the year ... Made 37 starts in rightfield and two as the DH ... Had a .233 average with runners on base and a .139 average with runners in scoring position ... Was 1-for-5 as a pinch hitter ... Started the first 13 games of the year ... Scored four runs in UK's second game of the year, despite an 0-for-1 game, drawing a walk, getting hit by two pitches and stealing four bases ... Went 4-for-5 in the series finale at No. 16 UC Santa Barbara ... Had a three-hit, one-walk game vs. Nebraska-Omaha ... Had three straight two-hit games, vs. No. 12 South Carolina, Ohio and No. 20 Ole Miss ... Ripped first homer of the year vs. Morehead State ... Went 2-for-2 with a double off the bench vs. Indiana ... Had a .226 average with a homer and eight RBI at Cliff Hagan Stadium and a .263 average on the road ... In Feb., hit .278 (10-for-36), .234 (11-for-47) in March, .238 (5-for-21) in April and .214 (6-for-28) in May. ... Played in 36 games for the Valley Blue Sox in the New England Collegiate Baseball League, teaming with Zach Strecker ... Hit .254 (30-for-118) with three doubles, one triple and four RBI, stealing eight bases.

2014

Had a strong freshman season after redshirting the 2013 season, ranking tied with Alabama's Casey Hughston and UK second baseman JaVon Shelby for the home run lead among SEC freshman (four) ... Played in 45 games with 34 starts, hitting .289 (37-for-128) with 25 runs, six doubles, four homers and 20 RBI ... Had a 16-20 walk-strikeout ratio, getting plunked by 15 pitches ... Had a .420 on-base percentage - third-best on the team - slugging .430 ... Was better in SEC play than against non-conference competition, hitting .329 (24-for-73) in 24 games and 19 starts, with six doubles, three homers and 11 RBI ... Reached base safely in 31 of his 34 starts, including a stretch of 19 consecutive in April and May ... Reached base safely in 39 of his 45 games ... Hit .349 (15for-43) in 18 games at Cliff Hagan Stadium, with three homers ... Hit .269 (14-for-52) with two doubles, one homer and seven RBI in 17 road games ... Had UK's second-best average in night games, hitting .356 (16-for-45) with three homers and 12 RBI ... Hit .333 (3-for-9) in February, .226 (7-for-31) in March, .409 (9for-22) in April, .305 (18-for-59) in May and was 0-for-7 in two

June games in the NCAA Tournament ... Was 5-for-17 in the SEC Tournament, drawing two walks and stealing a base ... Was 1-for-13 in the NCAA Tournament, with three runs, three walks and a hit by pitch ... Collected first career hit off the bench in UK's win over St. Joe's ... Earned first start the following day and drove in the game-winning runs with a two-out, two-RBI knock in the late innings at Old Dominion ... Was hit by a pitch in five consecutive games ... Came off the bench to score three runs in a rout of Ball State ... With Ka'ai Tom nursing a hamstring injury during UK's series at Alabama, made his first three career SEC starts, collecting three hits in the series, including a 2-for-5 game in the series finale ... Hit a pinch-hit homer in the ninth inning vs. Morehead State, the first ninth-inning, pinch-hit homer for the Wildcats since Gunner Glad at Coastal Carolina in 2009 ... Is one of just four players since 2004 in UK history to hit ninth-inning, pinch-hit homers ... Had a great series in UK's sweep at the hands of No. 12 Ole Miss, going 5-for-8 with solo homers in the opener and finale ... In UK's series opener at Tennessee, the SEC ESPNU Thursday Night Game of the Week, had a four-RBI outing, with a double and an insidethe-park homer after the ball got behind a diving leftfielder, motoring home for his third homer in his last four games ... Ran up a 12-game hitting streak from April 19-May 15 at Georgia that ended with a two-walk outing ... Went 2-for-5 in UK's 12-inning thriller vs. No. 21 Mississippi State in the SEC Tournament Semifinals ... Had a breakout summer in earning all-star honors in the Prospect League for the Slippery Rock Sliders, teaming with UK righty Zach Strecker ... Played in 55 games, hitting .288 (61-for-212) with 33 runs, 10 doubles, two triples, 17 RBI and a 16-21 walk-strikeout ratio ... Stole 15-of-18 bases ... Came off the bench in the all-star game, getting an at bat and adding a walk ... Average was over .300 all summer until dropping below in the last two games of the year ... Had a 4-for-5 game vs. Chillicothe and stole two bases twice.

2013

Redshirted season.

High School

The Commonwealth Journal/Clear Channel Baseball Player of the Year ... Earned all-county honors ... Led the team with a .557 average as a senior, adding three homers, 13 triples, 24 RBI and 38 runs ... Stole 25-of-28 bases as a senior ... Earned four letters under coach Phil Grundy ... Played football all four years ... Ran track junior year ... Named first-team all-state in football as a senior.

Persona

Full name is Austin Storm Wilson ... Born in Somerset, Ky. ... Son of Reggie and Denise Wilson ... Brother is Macon (15)... In 2017, was inducted into UK's Frank Ham Society of Character, which honors student-athletes who have shown an extraordinary commitment to academic excellence, athletic participation, personal development, career preparation and serving as a role model ... Took mission trip to the Bahamas in Dec. 2016... Working on Masters Degree in Business Administration... Favorite MLB team is the Atlanta Braves... Favorite MLB player is Derek Jeter... Favorite road trips in the SEC are LSU, South Carolina and Texas A&M... Has worn the No. 8 since childhood.

WE ARE !



Career Stats

All Ga	mes											
Year	GP-GS	Avg.	AB	R	Н	2B	3B	HR	RBI	BB	SO	SB-A
2014	45-34	.289	128	25	37	6	0	4	20	16	20	3-4
2015	46-39	.242	132	21	32	6	2	1	16	21	24	8-12
2016	40-37	.267	131	23	35	11	0	1	10	16	15	4-6
Totals	131-110	.266	391	69	104	23	2	6	46	53	59	15-22
SEC G	ames											
Year	GP-GS	Avg.	AB	R	Н	2B	3B	HR	RBI	BB	SO	SB-A
2014	24-19	.329	73	11	24	6	0	3	11	7	11	0-1
2015	21-18	.214	56	5	12	3	1	0	7	9	14	3-5
2016	18-17	.230	61	8	14	1	0	0	1	7	10	0-0
Totals	63-54	.263	190	24	50	10	1	3	19	23	35	3-6
Misce	llaneou	S										
Year	SAC	SF F	HBP	OBP	SLG	PO)	A	E	FLD)	
2014	5	3	15	.420	.430	66		1	1	.985		

67

201

2

4

0 1.000

1 .986

1 .990

Career Highs

17

2015

2016

Totals

 Hits
 4 at UC Santa Barbara (2/22/15)

 RBI
 4 at Tennessee (5/1/14)

11 .379 .341

35 .393 .381

.382 .374

Runs Scored 3, twice, last at UC Santa Barbara (2/22/15)

Hitting Streak 12 (4/19/14 - 5/15/14)

9

2016 Batting Game-by-Game

Date	Opponent	GS	AB	R	Н	RBI	2B	3B	HR	ВВ	SB	K
2/19	at Wofford	*OF	5	1	1	2	0	0	1	0	0	2
2/20	vs. George Mason	*OF	2	1	0	0	0	0	0	0	1	0
2/27	at San Diego State	*OF	3	1	0	0	0	0	0	1	0	0
2/28	vs. Bryant	*OF	3	2	1	0	0	0	0	1	0	1
3/2	AUSTIN PEAY	*OF	4	0	2	0	0	0	0	0	0	0
3/4	BUFFALO	*OF	4	0	0	0	0	0	0	1	0	0
3/5	BUFFALO	*OF	3	3	3	0	3	Ō	0	Ó	1	Ō
3/6	BUFFALO	*OF	2	1	0	1	0	0	0	2	2	0
3/8	CINCINNATI	*OF	2	1	0	0	0	0	0	1	0	0
3/9	MURRAY STATE	*OF	5	1	1	0	0	0	0	ò	0	0
3/11	USC UPSTATE	*OF	4	0	3	0	2	0	0	1	0	0
3/12	USC UPSTATE (1)	*OF	4	1	1	0	1	0	0	ò	0	1
3/12	USC UPSTATE (2)	*OF	4	0	2	0	1	0	0	0	0	Ö
3/15	WESTERN KENTUCKY	*OF	5	1	1	0	Ó	0	0	0	0	0
3/18	at Georgia	*OF	4	0	0	0	0	0	0	1	0	0
3/19	at Georgia	*OF	3	2	0	0	0	0	0	3	0	0
3/20	at Georgia	*OF	2	0	0	0	0	0	0	0	0	1
3/22	MOREHEAD STATE	*OF	4	1	2	1	1	0	0	0	0	0
3/25	#1 FLORIDA	*OF	3	1	0	0	0	0	0	0	0	1
3/26	#1 FLORIDA #1 FLORIDA	*OF	4	1	1	0	0	0	0	0	0	1
			5	0	0	0	0	0	0	0	0	1
3/27 3/29	#1 FLORIDA	*OF		0	0	0	0		-	0	0	0
	NORTHERN KENTUCKY		3	-	-	-	-	0	0	1	-	
3/30	XAVIER	*OF	2	0	0	1	0	0	0		0	0
4/1	at Tennessee	*OF	5	1	1	0	0	0	0	0	0	1
4/2	at Tennessee	*OF	5	0	2	0	0	0	0	0	0	
4/3	at Tennessee	*OF	4	0	0	1	0	0	0	1	0	1
4/8	ALABAMA	*OF	4	1	2	0	0	0	0	0	0	1
4/9	ALABAMA	*OF	5	0	2	0	1	0	0	0	0	0
4/10	ALABAMA	*OF	2	0	1	0	0	0	0	1	0	0
4/13	#6 LOUISVILLE	*OF	4	0	1	1	0	0	0	0	0	0
4/15	at #4 Vanderbilt	*OF	3	0	0	0	0	0	0	0	0	2
4/16	at #4 Vanderbilt	*OF	4	0	1	0	0	0	0	0	0	0
4/17	at #4 Vanderbilt	*OF	4	0	2	0	0	0	0	0	0	0
4/19	at #3 Louisville	*OF	4	0	2	1	1	0	0	0	0	0
4/23	ARKANSAS (2)	PR	0	1	0	0	0	0	0	0	0	0
4/26	DAYTON	PR	0	1	0	0	0	0	0	0	0	0
4/27	MIAMI (OHIO)	*OF	3	0	1	2	1	0	0	1	0	1
4/29	at Auburn	*OF	3	0	1	0	0	0	0	0	0	0
4/30	at Auburn	*OF	1	1	1	0	0	0	0	0	0	0
5/3	EASTERN KENTUCKY	PR	0	0	0	0	0	0	0	0	0	0

2015 Batting Game-by-Game

Date	Opponent	GS	AB	R	Н	RBI	2B	3B	HR	ВВ	SB	K
2/13	vs. Ball State	*OF	3	1	0	0	0	0	0	2	0	- 1
2/14	vs. Richmond	*OF	1	4	0	0	0	0	0	1	4	0
2/19	at Southern Cal	*OF	5	0	1	0	0	0	0	0	0	1
2/20	at #16 UC Santa Barbara	*OF	4	0	0	0	0	0	0	0	0	1
2/21	at #16 UC Santa Barbara	*OF	3	0	0	0	0	0	0	0	0	1
2/22	at #16 UC Santa Barbara	*OF	5	3	4	2	0	0	0	0	0	1
2/27	vs. NebOmaha	*OF	6	1	3	1	0	0	0	1	1	0
2/28	vs. NebOmaha	*OF	5	1	1	0	0	0	0	0	0	0

2/28	vs. Northeastern	*OF	4	0	1	0	0	0	0	0	0	0	
3/1	vs. Mount St. Mary's	*OF	3	1	0	0	0	0	0	1	0	0	
3/3	MURRAY STATE	*OF	3	0	1	0	0	0	0	1	0	1	
3/3	MURRAY STATE	*OF	4	0	0	0	0	0	0	0	0	2	
3/7	NORTHERN KENTUCKY	*OF	3	0	0	0	0	0	0	0	0	1	
3/8	NORTHERN KENTUCKY	PH	1	0	0	0	0	0	0	0	0	0	
3/8	NORTHERN KENTUCKY	PH	1	1	0	0	0	0	0	0	0	0	
3/11	at Cincinnati	*OF	3	1	1	0	0	1	0	1	0	0	
3/13	at #7 South Carolina	*OF	3	0	0	0	0	0	0	0	0	1	
3/14	at #7 South Carolina	*OF	2	0	0	1	0	0	0	0	0	0	
3/15	at #7 South Carolina	*OF	4	0	2	2	1	0	0	0	1	0	
3/17	OHIO	*OF	4	0	2	2	1	0	0	0	1	0	
3/20	#20 MISS. STATE	*OF	4	1	2	1	1	1	0	0	0	0	
3/21	#20 MISS. STATE	*OF	2	0	0	0	0	0	0	1	0	0	
3/24	at Western Kentucky	*OF	3	0	0	0	0	0	0	0	0	0	
3/25	MOREHEAD STATE	*OF	2	2	1	2	0	0	1	1	0	0	
3/28	at #1 LSU	*DH	2	1	0	0	0	0	0	1	0	2	
3/29	at #1 LSU	PH	1	0	0	0	0	0	0	0	0	0	
4/4	#1 TEXAS A&M	PH/OF	0	0	0	1	0	0	0	1	0	0	
4/4	#1 TEXAS A&M	*OF	1	0	0	0	0	0	0	1	0	0	
4/10	at Arkansas	*OF	4	0	1	0	0	0	0	0	0	2	
4/11	at Arkansas	*OF	3	0	1	1	0	0	0	2	0	0	
4/14	WESTERN KENTUCKY	*OF	3	0	0	1	0	0	0	0	0	0	
4/16	TENNESSEE	PH	1	0	0	0	0	0	0	0	0	0	
4/17	TENNESSEE	*DH	2	0	0	0	0	0	0	1	0	2	
4/21	XAVIER	*OF	2	0	0	2	0	0	0	1	0	1	
4/26	at #7 Florida	*OF	3	1	2	0	0	0	0	0	0	0	
4/28	at #3 Louisville	*OF	2	0	1	0	1	0	0	2	0	0	
5/1	#6 VANDERBILT	*OF	4	0	0	0	0	0	0	1	0	1	
5/3	#6 VANDERBILT	*OF	3	0	0	0	0	0	0	0	0	1	
5/6	#2 LOUISVILLE	PH	0	0	0	0	0	0	0	1	0	0	
5/8	GEORGIA	*OF	3	1	2	0	0	0	0	0	0	0	
5/10	GEORGIA	*OF	4	0	0	0	0	0	0	0	0	1	
5/12	NORTHERN KENTUCKY	*OF	4	1	2	0	1	0	0	0	0	0	
5/14	at Missouri	*OF	3	1	1	Ō	1	Ō	Ō	Ō	Ō	1	
5/15	at Missouri	*OF	4	Ó	1	1	0	Ō	Ō	Ō	2	1	
5/16	at Missouri	*OF	3	Ō	0	0	0	Ō	Ō	1	0	2	

2014 Batting Game-by-Game

Date	Opponent	GS	AB	R	Н	RBI	2B	3B	HR	ВВ	SB	K
2/15	at UNC Wilmington	LF	1	0	0	0	0	0	0	0	0	0
2/21	vs. St. Joe's	LF	1	1	1	0	0	0	0	0	0	0
2/22	at Old Dominion	*DH	5	0	1	2	0	0	0	0	0	2
2/23	vs. St. John's	*DH	2	0	1	2	0	0	0	0	0	0
3/1	EASTERN MICHIGAN	*DH	3	0	1	1	0	0	0	0	1	1
3/5	CINCINNATI	*DH	2	0	0	0	0	0	0	0	0	0
3/8	BALL STATE	PH/LF	1	1	0	0	0	0	0	0	0	0
3/9	BALL STATE	PH/LF	0	3	0	0	0	0	0	1	0	0
3/14	at Alabama	*LF	3	0	1	0	0	0	0	0	0	0
3/15	at Alabama	*LF	4	0	0	0	0	0	0	0	0	1
3/15	at Alabama	*LF	5	0	2	0	0	0	0	0	0	1
3/18	WESTERN KENTUCKY	*LF	4	2	1	2	0	0	0	1	0	0
3/23	#1 SOUTH CAROLINA	*DH	4	0	1	1	1	0	0	0	0	1
3/29	at #5 Vanderbilt	PH/LF	1	0	1	0	0	0	0	0	0	0
3/30	at #5 Vanderbilt	*DH	4	0	0	0	0	0	0	0	0	1
4/1	#8 LOUISVILLE	*LF	1	1	0	0	0	0	0	0	0	0
4/5	#12 FLORIDA	PH	0	0	0	0	0	0	0	1	0	0
4/8	MOREHEAD STATE	PH	1	1	1	1	0	0	1	0	0	0
4/11	MISSOURI	PH/LF	0	0	0	1	0	0	0	0	0	0
4/12	MISSOURI	*LF	4	2	2	0	1	0	0	0	0	1
4/13	MISSOURI	*LF	4	0	0	0	0	0	0	0	0	2
4/15	at #9 Louisville	PH	0	0	0	0	0	0	0	1	0	0
4/18	at Texas A&M	PH/LF	0	0	0	0	0	0	0	1	0	0
4/19	at Texas A&M	*RF	4	0	1	1	0	0	0	1	0	Ō
4/25	#12 OLE MISS	PH/RF	1	1	1	2	0	0	1	0	0	0
4/26	#12 OLE MISS	*RF	2	Ó	2	0	0	0	0	1	0	0
4/27	#12 OLE MISS	*RF	5	2	2	1	0	0	1	0	0	1
5/1	at Tennessee	*RF	4	2	2	4	1	0	1	0	0	1
5/2	at Tennessee	*RF	4	0	1	Ö	Ò	0	0	0	0	0
5/3	at Tennessee	*RF	3	0	1	0	Ô	0	0	0	Ö	1
5/9	AUBURN	*RF	3	0	1	0	0	0	0	0	0	0
5/10	AUBURN	*RF	4	0	2	1	2	0	0	0	0	0
5/11	AUBURN	*RF	4	1	1	0	0	0	0	0	0	1
5/13	at Murray State	*RF	4	ò	1	0	Ô	0	0	1	1	0
5/15	at Georgia	*RF	4	0	1	0	Ô	0	0	Ö	Ö	0
5/16	at Georgia	*RF	3	1	0	0	0	0	0	2	0	0
5/17	at Georgia	*RF	3	2	2	0	1	0	0	1	0	0
5/20	vs. Alabama	*RF	4	2	2	0	Ò	0	0	i	0	0
5/21	vs. #7 Florida	*RF	3	0	1	0	0	0	0	i	1	1
5/22	vs. #21 Mississippi State	*RF	5	0	2	1	0	0	0	Ó	Ö	i
5/24	vs. #7 Florida	*RF	5	0	0	0	0	0	0	Ö	0	2
5/30	vs. Kansas	*RF	3	1	1	0	0	0	0	1	0	1
5/31	vs. Kent State	*RF	3	1	0	0	0	0	0	1	0	0
6/1	vs. Kansas	*RF	4	0	0	0	0	0	0	1	0	0
6/1	vs. #8 Louisville	*RF	3	1	0	0	0	0	0	0	0	2
U/ I	va. #0 LUUISVIIIE	RΓ	J	- 1	U	U	U	U	U	U	U	4



2017 OPPONENTS

















Andrew Zellner

Jim Sherman Jordan Glover

Ben Fisher

Kevin O'Sullivan Alex Faedo

Cincinnati

at Cincinnati; Lexinaton, Ky.



March 8 • 4:00 pm March 28 • 6:30 pm

University

Location: Cincinnati, Ohio Enrollment: 44.251 Nickname: Bearcats Colors: Red and Black Conference: American Athletic President: Dr. Santa J. Ono Director of Athletics: Mike Bohn Stadium: Marge Schott Stadium

Capacity: 3,085

Dimensions: 325-370-400-370-325

Sports Information

E-mail: alex.lange@uc.edu

Baseball contact: Alex Lange

Website: www.gobearcats.com

at Norfolk, Va.

Delaware



February 26 • 11:00 am

University

Location: Newark, Del. Enrollment: 18.353 Nickname: Blue Hens Colors: Royal Blue and Gold Conference: Colonial Athletic President: Dr. Dennis Assanis Director of Athletics: Chrissi Rawak Stadium: Bob Hannah Stadium

Capacity: 1,300

Dimensions: 320-410-330

Sports Information

Baseball contact: Andrew Stern E-mail: anwstern@udel.edu Office: 302.831.6519 Cell: 914.589.9666 Fax: 302.831.7206

Coaching Staff

Office: 513.556.5145

Cell: 859.802.4867

Head coach: Ty Neal Alma mater: Miami (Ohio), 1999 Record at UC: 63-102-1, 3 years Career record: same Assistant coaches: John Lackaff, Ted Tom, Dustin Coffman

Baseball Information

2016 Record: 26-30-1 Conference Record: 13-10-1 2016 Postseason: N/A

Letterwinners returning/lost: 22/9 Position starters returning/lost: 9/1 Starting pitchers returning/lost: 4/0

Series Information

Series: UK leads 60-29-2 Last year: UK won in Lexington, 8-4

Website: www.BlueHens.com

Coachina Staff

Head coach: Jim Sherman Alma mater: Delaware, 1982 Record at UD: 475-394,16 years Career record: 693-522, 22 years Assistant coaches: Dan Hammer, Troy O'Neal, Andrew Amaro

Baseball Information

2016 Record: 32-22 Conference Record: 10-14 2016 Postseason: N/A

Letterwinners returning/lost: N/A Position starters returning/lost: 8/0 Pitchers returning/lost: 10/2

Series Information

Series: Delaware leads 1-0

Last year: DNP

Eastern Kentucky

at Lexington, Ky.



February 28 • 4:00 pm

University

Location: Richmond, Ky. Enrollment: 16,954 Nickname: Colonels Colors: Maroon and White Conference: Ohio Valley President: Dr. Michael T. Benson **Director of Athletics: Steve**

Lochmueller

Stadium: Turkey Hughes Field **Dimensions:** 340-410-330

Sports Information

Baseball contact: Don Hawkins E-mail: donald hawkins25@mymail.

eku.edu Cell: 859.200.9847 Fax: 859.622.5108 Press Box: 859.358.8359 Website: www.ekusports.com

Coaching Staff

Head coach: Edwin Thompson Alma mater: Webber University, 2003 Record at EKU: 24-31,1 year Career record: 61-64, 3 years Assistant coaches: Tyler Hanson, Adam Revellette. Tristan Toorie

Baseball Information

2016 Record: 24-31 Conference Record: 13-17 Postseason: N/A

Letterwinners returning/lost: 18/15 Position starters returning/lost: 6/3 Pitchers returning/lost: 10/7

Series Information

Series: UK leads 66-26-1

Last year: EKU won in Lexington, 5-4

Florida

at Gainesville, Fla.



May 18 • 6:30 pm May 19 • 6:30 pm May 20 • 1:00 pm

University

Location: Gainseville, Fla. Enrollment: 53.744 Nickname: Gators Colors: Orange and Blue Conference: Southeastern President: Dr. J. Bernard Machen Director of Athletics: Scott Stricklin Stadium: McKethan Stadium

Capacity: 5,500

Dimensions: 326-365-400-375-325

Sports Information

Baseball contact: Dan Apple E-mail: DanielA@gators.ufl.edu Office: 352.375.4683

Cell: 352.339.8155 Fax: 352.375.4809

Press Box: 352.375.4683 X 4355 Website: www.FloridaGators.com

Coaching Staff

Head coach: Kevin O'Sullivan Alma mater: Virginia, 1991 Record at UF: 396-189, 9 years

Career record: same

Assistant coaches: Craig Bell, Brad

Weitzel, Lars Davis

Baseball Information

2016 Record: 52-16 Conference Record: 19-10 Postseason: College World Series

Series Information

Series: Florida leads 136-66-1 Last year: UK won 2 of 3 games in

Lexington

WE ARE 🕏



















Scott Stricklin

Michael Curry

Chris Lemonis Logan Sowers

Scott Jackson

Will Shepherd

Paul Mainieri Kramer Robertson

Georgia

at Lexington, Ky.



May 5 • 6:30 pm May 6 • 6:30 pm May 7 • 1:00 pm

University

Location: Athens, Ga.
Enrollment: 36,130
Nickname: Bulldogs
Colors: Red and Black
Conference: Southeastern
President: Jere W. Morehead
Director of Athletics: Greg McGarity

Stadium: Foley Field Capacity: 2,760

Dimensions: 350-370-404-365-314

Sports Information

Baseball contact: Christopher Lakos E-mail: clakos@sports.uga.edu Office: 706.542.1621 Cell: 706.714.2934 Fax: 706.542.9339

Fax: 706.542.9339
Press Box: 706.542.6161
Website: www.georgiadogs.com

Coaching Staff

Head coach: Scott Stricklin
Alma mater: Kent State, 1995
Record at UGA: 79-87-1, 3 years
Career record: 429-275-1, 12 years
Assistant coaches: Fred Corral,
Scott Daeley, Jimmy Rider

Baseball Information

2016 Record: 26-28 Conference Record: 10-19

Postseason: N/A

Letterwinners returning/lost: 17/15 Position starters returning/lost: 5/4 Pitchers returning/lost: 9/7

Series Information

Series: Georgia leads 132-95-1 Last year: UK won 2 of 3 in Athens Indiana

at Lexington, Ky.



May 9 • 7:00 pm

University

Location: Bloomington, Ind. Enrollment: 48,514 Nickname: Hoosiers Colors: Cream and Crimson Conference: Big Ten

President: Michael A. McRobbie Director of Athletics: Fred Glass Stadium: Bart Kaufman Field

Capacity: 4,000

Dimensions: 330-370-400-380-340

Sports Information

Baseball contact: Greg Kincaid E-mail: grkincai@indiana.edu Office: 812.855.4770 Cell: 786.972.1299 Fax: 812.855.9401 Press Box: 812.855.4787 Website: www.iuhoosiers.com

Coaching Staff

Head coach: Chris Lemonis Alma mater: The Citadel, 1992 Record at IU: 67-48, 2 years Career record: same

Assistant coaches: Kyle Bunn, Kyle Cheesebrough, Matt Reida

Baseball Information

2016 Record: 32-24 Conference Record: 15-9 2016 Postseason: N/A

Letterwinners returning/lost: 19/11 Position starters returning/lost: 7/2 Pitchers returning/lost: 7/9

Series Information

Series: UK leads 19-18 Last year: Indiana won in Blooming-

ton, 3-2

Liberty

at Lynchburg, Va.



February 22 • 3:00 pm

University

Location: Lynchburg, Va.
Enrollment: 15,000
Nickname: Flames
Colors: Blue and Red
Conference: Big South
President: Jerry Falwell

Director of Athletics: lan McCaw Stadium: Liberty Baseball Stadium

Capacity: 2,500

Dimensions: 325-371-395-371-325

Sports Information

Baseball contact: Ryan Bomberger E-mail: rbomberger@liberty.edu Office: 434.582.2292

Cell: 434.221.5576

Website: www.libertyflames.com

Coaching Staff

Head coach: Scott Jackson
Alma mater: Campbell, 1998
Record at LU: First season
Career record: First season
Assistant coaches: Tyler Cannon,
Bryant Gaines, Blake Hunt

Baseball Information

2016 Record: 31-28 Conference Record: 12-12

Postseason: N/A

Position starters returning/lost: 4/4 Pitchers returning/lost: 9/6

Newcomers: 13

Series Information

Series: First Meeting

LSU

at Lexington, Ky.



April 21 • 6:30 pm April 22 • 6:30 pm April 23 • 1:00 pm

University

Location: Baton Rouge, La.
Enrollment: 31,414
Nickname: Tigers
Colors: Purple and Gold
Conference: Southeastern
President: Dr. F. King Alexander
Director of Athletics: Joe Alleva
Stadium: Alex Box Stadium

Capacity: 10.326

Dimensions: 330-365-405-365-330

Sports Information

Baseball contact: Bill Franques E-mail: wfranqu@lsu.edu Office: 225.578.8226 Cell: 225.241.4359 Fax: 225.578.1861 Press Box: 225.578.4149 Website: www.lsusports.net

Coachina Staff

Head coach: Paul Mainieri Alma mater: FIU. 1980

Record at LSU: 460-674-8, 10 years Career record: 1324-674-8, 34 years Assistant coaches: Alan Dunn, Nolan Cain, Micah Gibbs

Baseball Information

2016 Record: 45-21 Conference Record: 19-11 Postseason: NCAA Baton Rouge

Super Regional

Letterwinners returning/lost: 21/12 Position starters returning/lost:

11/4

Pitchers returning/lost: 10/6

Series Information

Series: LSU leads 69-41-1

Last year: DNP






Dan McDonnell















Jake Mangum

Louisville



April 4 • 6:00 pm April 18 • 7:00 pm

University

Location: Louisville, Ky. Enrollment: 22.000 Nickname: Cardinals Colors: Red and Black Conference: Atlantic Coast

President: TBD

Director of Athletics: Tom Jurich Stadium: Jim Patterson Stadium

Capacity: 4,000

Dimensions: 330-375-402-377-330

Sports Information

Baseball contact: Garett Wall E-mail: g.wall@louisville.edu Office: 502.852.3088 Fax: 502.852.7401 Press Box: 502.852.3700 Website: www.gocards.com

Coaching Staff

Head coach: Dan McDonnell Alma mater: The Citadel, 1992 Record at UL: 456-191, 10 years

Career record: same

Assistant coaches: Roger Williams, Eric Snider. Adam Vrable

Baseball Information

2016 Record: 50-14 Conference Record: 22-8 Postseason: NCAA Louisville Super

Regional

Letterwinners returning/lost: 19/11 Position starters returning/lost: 4/5 Pitchers returning/lost: 8/6

Series Information

Series: UK leads 69-41-1 Last year: Louisville won both meetings (In Lexington and Louisville)

Miami (Ohio)

at Lexington, Ky.



Danny Hayden

March 10 • 4:00 pm March 11 • 1:00 pm March 12 • 1:00 pm

University

Location: Oxford, Ohio Enrollment: 16.981 Nickname: Redhawks Colors: Red and White Conference: Mid-American President: Dr. Gregory Crawford **Director of Athletics:** David Sayler

Stadium: Hayden Park Capacity: 1,000

Dimensions: 332-400-343

Sports Information

Baseball contact: Caleb Saunders E-mail: saundecr@miamioh.edu Office: 513.529.2159 Cell: 440.821.0753 Fax: 513.529.4651

Press Box: 513.529.4331 Website: www.miamiredhawks.com

Coaching Staff

Head coach: Danny Hayden Alma mater: Xavier, 2008 Record at MU: 73-95, 3 years

Career record: same

Assistant coaches: Jeremy Ison, Matt Davis, Joe Forney

Baseball Information

2016 Record: 27-29 Conference Record: 14-10 2016 Postseason: N/A

Letterwinners returning/lost: 23/10 Position starters returning/lost: 6/2 Starting Pitchers returning/lost:

12/4

Series Information

Series: UK leads 23-15

Last year: UK won in Lexington, 11-1

Mississippi State

at Starkville, Miss.



April 7 • 7:00 pm April 8 • 7:00 pm April 9 • 2:00 pm

University

Location: Starkville, Miss. Enrollment: 20.365 Nickname: Bulldogs Colors: Maroon and White Conference: Southeastern President: Dr. Mark Keenum Director of Athletics: John Cohen Stadium: Dudy Noble Field, Polk-De-Ment Stadium

Capacity: 7,200

Dimensions: 330-376-390-374-326

Sports Information

Baseball contact: Andrew Piper E-mail: apiper@athletics.msstate.edu Office: 662.325.8040

Cell: 662.418.9183 Fax: 662.325.3600 Press Box: 662.325.3776 Website: www.hailstate.com

Coaching Staff

Head coach: Andy Cannizaro Alma mater: Tulane, 2001 Record at MSU: First season Career record: First season Assistant coaches: Gary Henderson, Will Coggin, Mike Brown

Baseball Information

2016 Record: 44-18-1 Conference Record: 21-9 Postseason: NCAA Starkville Super Regional

Letterwinners returning/lost: 17/13 Position starters returning/lost: 4/5 Pitchers returning/lost: 14/10

Series Information

Series: Miss. State leads 57-37

Last year: DNP

Missouri

at Columbia, Mo.



April 14 • 7:30 pm April 15 • 8:00 pm April 16 • 1:00 pm

University

Location: Columbia, Mo. Enrollment: 35.441 Nickname: Tigers

Colors: Old Gold and Black Conference: Southeastern President: Hank C. Foley Director of Athletics: Jim Sterk Stadium: Taylor Stadium

Capacity: 3,031

Sports Information

Baseball contact: Shawn Davis E-mail: davisshaw@missouri.edu

Office: 573.882.0711 Cell: 573.268.4275 Fax: 573.882.4720 Press Box: 573.884.8912 Website: www.mutigers.com

Coachina Staff

Head coach: Steve Bieser Alma mater: Southeast Missouri, 1989 Record at MU: First season Career record: 138-97, 4 years Assistant coaches: Patrick Hallmark, Lance Rhodes. Dillon Lawson

Baseball Information

2016 Record: 26-30 Conference Record: 9-21 Postseason: N/A

Letterwinners returning/lost: 19/9 Position starters returning/lost: 6/4

Pitchers returning/lost: 4/1

Series Information

Series: UK leads 7-6

Last year: UK won 2 of 3 in Lexing-



















Kevin Moulder Ramsey Scott

Will Hauter

Chris Finwood Zach Rutherford

Murray State

at Lexington, Ky.



March 14 • 7:00 pm

University

Location: Murray, Ky. Enrollment: 10,495 Nickname: Thoroughbreds Colors: Navy and Gold Conference: Ohio Valley President: Dr. Bob Davies Director of Athletics: Allen Ward

Stadium: Reagan Field

Capacity: 800

Sports Information

Baseball contact: Kevin DeVries E-mail: kdevries@murraystate.edu Office: 270.809.7044

Cell: 641.512.1847 Fax: 270.809.6814 Press Box: 270.809.5650 Website: www.goracers.com

Coaching Staff

Head coach: Kevin Moulder Alma mater: Murrary State, 2004 Record at MSU: 43-69, 2 years Career record: Same

Assistant coaches: Andy Morgan, Adam Lairamore, Grayson Craw-

ford

Baseball Information

2016 Record: 27-29 Conference Record: 15-15

Postseason: N/A

Letterwinners returning/lost: 20/9 Position starters returning/lost: 9/0 Pitchers returning/lost: 9/5

Series Information

Series: UK leads 18-6

Last year: UK won both meetings (in Lexington and Paducah, Ky.)

North Carolina

at Chapel Hill, N.C.



February 17 • 3:00 pm February 18 • 2:00 pm February 19 • 1:00 pm

University

Location: Chapel Hill, N.C. Enrollment: 18.415 Nickname: Tar Heels

Colors: Carolina Blue and White Conference: Atlantic Coast Chancellor: Carol L. Folt Director of Athletics: Bubba Cun-

ningham

Stadium: Boshamer Stadium

Capacity: 5,000

Sports Information

Baseball contact: Bobby Hundley E-mail: bhundlev@unc.edu Office: 919.843.5678 Cell: 919.428.0893 Press Box: 919.962.3509 Website: www.goheels.com

Coachina Staff

Head coach: Mike Fox Alma mater: North Carolina, 1978 Record at UNC: 796-346-1, 18 years Career record: 1,336-487-5, 33 years Assistant coaches: Scott Forbes, Jesse Wierzbicki. Robert Woodard

Baseball Information

2016 Record: 34-21 Conference Record: 13-17 Postseason: N/A

Letterwinners returning/lost: 19/14 Position starters returning/lost: 8/2 Pitchers returning/lost: 9/10

Series Information

Series: UNC leads 1-0 Last year: DNP

Northern Kentucky

at Lexington, Ky.



May 16 • 6:30 pm

University

Location: Highland Heights, Ky.

Enrollment: 15.200 Nickname: Norse

Colors: Gold. Black and White Conference: Horizon League President: Geoffrey S. Mearns Director of Athletics: Ken Bothof Stadium: Bill Aker Baseball Complex

Capacity: 300

Sports Information

Baseball contact: Melissa Powell E-mail: powellm11@nku.com Office: 859.572.7850 Cell: 440.665.8934 Fax: 859.572.6089

Website: www.nkunorse.com

Coaching Staff

Head coach: Todd Asalon Alma mater: Northern Kentucky. 1994 Record at NKU: 493-424-1, 16 years **Career record:** 637-516-1, 22 years Assistant coaches: Pat Hyde, Dizzy Peyton, Brad Gschwind

Baseball Information

2016 Record: 20-34 Conference Record: 9-21 Postseason: N/A

Letterwinners returning/lost: 16/11 Position starters returning/lost: 8/2 Starting Pitchers Returning/lost:

1/3

Series Information

Series: UK leads 11-1

Last year: NKU won in Lexington, 5-4

Old Dominion

at Norfolk, Va.



February 25 • 4:00 pm

University

Location: Norfolk, Va. Enrollment: 24.672 Nickname: Monarchs

Colors: Slate Blue. Silver and Light

Blue

Conference: Conference USA President: John R. Broderick Director of Athletics: Dr. Wood Selig

Stadium: Bud Metheny Complex

Capacity: 2,500

Sports Information

Baseball contact: Tim Wentz E-mail: twentz@odu.edu **Office:** 757.683.3372 Cell: 609.617.7948 Fax: 757.683.3119 Press Box: 757.683.5596 Website: www.odusports.com

Coaching Staff

Head coach: Chris Finwood Alma mater: VMI. 1988

Record at ODU: 144-137, 5 years Career record: 386-388, 14 years Assistant coaches: Krl Nonemaker, Mike Marron, Tony Guzzo

Baseball Information

2016 Record: 32-24 Conference Record: 15-15

Postseason: N/A

Letterwinners returning/lost: 18/11 Starters returning/lost: 8/5

Series Information

Series: UK leads 2-1 Last year: DNP




















Mike Bianco

Colby Bortles

Fritz Hamburg Deon Stafford Jr.

Chad Holbrook

Alex Destino

Dave Serrano

Jordan Rodgers

Ole Miss

at Lexington, Ky.



March 23 • 7:00 pm March 24 • 6:30 pm March 25 • Noon

University

Location: Oxford, Miss. Enrollment: 24.250 Nickname: Rebels

Colors: Cardinal Red and Navy Blue Conference: Southeastern Chancellor: Jeffrey S. Vitter Director of Athletics: Ross Bjork

Stadium: Swayze Field Capacity: 10.323

Dimensions: 330-365-390-365-330

Sports Information

Baseball contact: Adam Kuffner E-mail: kuffner@olemiss.edu Office: 662.915-7031 Cell: 662.816.0497 Fax: 662.915.7006 Press Box: 662.915.7858

Website: www.olemisssports.com

Coachina Staff

Head coach: Mike Bianco Alma mater: LSU, 1989

Record at OM: 630-370-1, 17 years Career record: 730-441-1, 18 years Assistant coaches: Carl Lafferty, Mike Clement, Marc MacMillan

Baseball Information

2016 Record: 43-19 Conference Record: 18-12 Postseason: NCAA Oxford Regional Letterwinners returning/lost: 17/13 Position starters returning/lost: 5/4 Pitchers returning/lost: 9/5

Series Information

Series: Ole Miss leads 50-31 Last year: Ole Miss swept the series in Oxford

Saint Joseph's

at Norfolk, Va.



February 24 • Noon

University

Location: Philadelphia. Pa. Enrollment: 4.560 Nickname: Hawks Colors: Crimson and Gray Conference: Atlantic 10 President: Dr. Mark C. Reed Director of Athletics: Don DiJulia Stadium: John W. Smithson Field Dimensions: 327-400-331

Sports Information

Baseball contact: Joe Greenwich E-mail: jgreenwi@sju.edu Office: 610.660.1738 Website: www.sjuhawks.com

Coaching Staff

Head coach: Fritz Hamburg Alma mater: Ithaca, 1989

Record at SJU: 193-215-1, 8 years Career record: same

Assistant coaches: Matt Allison, Nick Hill, Ryan Wheeler

Baseball Information

2016 Record: 31-23 Conference Record: 17-9 Postseason: N/A

Letterwinners returning/lost: 23/8 Position starters returning/lost: 7/2 Starting pitchers returning/lost: 4/1

Series Information

Series: UK leads 2-1

South Carolina

at Columbia, S.C.



April 28 • 7:00 pm April 29 • 4:00 pm April 30 • 1:30 pm

University

Location: Columbia, S.C. Enrollment: 33.724 Nickname: Gamecocks Colors: Garnett and Black Conference: Southeastern President: Dr. Harris Pastides **Director of Athletics: Ray Tanner** Stadium: Carolina Stadium

Capacity: 8.242

Dimensions: 325-375-400-375-325

Sports Information

Baseball contact: Andrew Kitick E-mail: kitick@mailbox.sc.edu Office: 803.777.5257 Cell: 803.240.4150 Fax: 803.777.2967 Press Box: 803.777.6648

Website: www.gamecocksonline.com

Coachina Staff

Head coach: Chad Holbrook Alma mater: North Carolina, 1994 Record at SC: 165-81, 4 years

Career record: same

Assistant coaches: Jerry Meyers, Sammy Esposito, Brian Buscher

Baseball Information

2016 Record: 46-18 Conference Record: 20-9 Postseason: NCAA Columbia Super

Regional

Letterwinners returning/lost: 29/12 Position starters returning/lost: 7/4 Pitchers returning/lost: 15/6

Series Information

Series: S. Carolina leads 49-36 Last year: UK won 2 of 3 in Lexing-

ton

Tennessee

at Lexington, Ky.



May 12 • 6:30 pm May 13 • 2:00 pm May 14 • 1:00 pm

University

Location: Knoxville, Tenn. Enrollment: 27.854 Nickname: Volunteers Colors: Orange and White Conference: Southeastern President: Dr. Joe DiPietro **Director of Athletics:** Dave Hart Stadium: Lindsey Nelson Stadium

Capacity: 4.283

Dimensions: 320-3404-330

Sports Information

Baseball contact: MJ Burns E-mail: MJBurns@utk.edu Office: 865.974.8876 Cell: 713.419.4583 Fax: 865.974.9496 Press Box: 865.974.3376 Website: www.utsports.com

Coaching Staff

Head coach: Dave Serrano

Alma mater: n/a

Record at UT: 130-138, 5 years Career Record: 419-278-1, 12 years Assistant coaches: Larry Simcox, Aric Thomas. Chase Sain

Baseball Information

2016 Record: 29-28 Conference Record: 9-21 2016 Postseason: N/A

Letterwinners returning/lost: 17/12 Position starters returning/lost: 5/7 Pitchers returning/lost: 10/4

Series Information

Series: UT leads 154-148

Last year: UK won 2 of 3 in Knoxville









Austin Homan



Andrew Checketts



Clay Fisher



Rick Robinson



Ryan Helgren



Tim Corbin



Jeren Kendall

Texas A&M

at College Station, Texas



March 17 • 7:00 pm March 18 • 3:00 pm March 19 • 2:00 pm

University

Location: College Station, Texas

Enrollment: 66.190 Nickname: Aggies Colors: Maroon and White Conference: Southeastern President: Dr. R. Bowen Loftin **Director of Athletics:** Eric Hyman

Stadium: Blue Bell Park

Capacity: 6,100

Dimensions: 330-375-400-375-330

Sports Information

Baseball contact: Thomas Dick E-mail: tddick@athletics.tamu.edu Office: 979.862.5486

Cell: 512.784.2153 Fax: 979.845.6825 Press Box: 979.458.3604 Website: www.12thman.com

Coaching Staff

Head coach: Rob Childress Alma mater: Northwood, 1990 Record at TAMU: 458-238-2, 11

years

Career record: same

Assistant coaches: Justin Seely, Will

Bolt. Jake Carlson

Baseball Information

2016 Record: 49-16 Conference Record: 20-10 Postseason: NCAA College Station

Super Regional

Letterwinners returning/lost: 14/17 Position starters returning/lost: 4/6 Pitchers returning/lost: 7/7

Series Information

Series: Texas A&M leads 5-3

Last year: DNP

UC Santa Barbara

at Lexinaton, Kv.



March 3 • 4:00 pm March 4 • 1:00 pm March 5 • Noon

University

Location: Santa Barbara, Calif. Enrollment: 23.397 Nickname: Gauchos Colors: Blue and Gold Conference: Big West President: Henry T. Yang **Director of Athletics:** John McCutcheon Stadium: Caesar Uvesaka

Capacity: 1.000

Dimensions: 335-385-400-385-335

Sports Information

Baseball contact: Andrew Wagner E-mail: andrew.wagner@ucsb.edu

Office: 805.893.8603 Website: www.ucsbquachos.com

Coaching Staff

Head coach: Andrew Checketts Alma mater: Oregon State, 1998 **Record at UCSB:** 180-107-3 Career record: same

Assistant coaches: Neil Walton. Eddie Cornejo, Matt Harvey

Baseball Information

2016 Record: 43-20-1 Conference Record: 13-11 2016 Postseason: College World

Series

Letterwinners returning/lost: 17/13 Position starters returning/lost: 8/8 Pitchers returning/lost: 8/4

Series Information

Series: UCSB leads 3-1

Last year: UCSB won in San Diego,

11-4

UT Martin

at Lexington, Ky.



April 12 • 6:30 pm

University

Location: Martin, Tenn. Enrollment: 7.042 Nickname: Skyhawks Colors: Navy Blue and Orange Conference: Ohio Vallev

President: Joe DiPietro Director of Athletics: Kevin McMillan

Stadium: Skyhawk Field Capacity: 500

Dimensions: 330-365-385-365-330

Sports Information

Baseball contact: Justin Jefferies E-mail: jjeffe23@utm.edu Office: 731.881.7632 Cell: 256.762.7360 Fax: 731.881.7624

Website: www.UTMsports.com

Coaching Staff

Head coach: Rick Robinson Alma mater: Appalachian St., 1985 Record at UTM: 36-70, 2 years Career record: 735-341, 19 years Assistant coaches: Rick Guarno, Jason Stowers, Geoff Murphy

Baseball Information

2016 Record: 19-35 Conference Record: 9-21 Postseason: N/A

Letterwinners returning/lost: 13/20

2017 KENTUCKY BASEBALL MEDIA GUIDE

Series Information

Series: UK leads 5-0 Last year: DNP

Vanderbilt

at Lexington, Ky.



March 31 • 6:30 pm April 1 • 2:00 pm April 2 • 1:00 pm

University

Location: Nashville, Tenn. Enrollment: 6,812 Nickname: Commodores Colors: Black and Gold Conference: Southeastern President: Nicholas Zeppos **Director of Athletics:** David Williams Stadium: Charles Hawkins Field

Capacity: 3,626

Dimensions: 310-375-400-375-330

Sports Information

Baseball contact: Kyle Parkinson E-mail: kyle.parkinson@vanderbilt.

edu

Office: 615.343.0020 Cell: 479.871.0817 Fax: 615.343.7064 Press Box: 615.320.0436 Website: www.vucommodores.com

Coaching Staff

Head coach: Tim Corbin Alma mater: Ohio Wesleyan, 1984 Record at VU: 610-290, 14 years Career record: 716-428, 19 years Assistant coaches: Scott Brown, D.J. Svihlik, Aaron Gershenfeld

Baseball Information

2016 Record: 43-19 Conference Record: 18-12 Postseason: NCAA Nashville

Regional

Letterwinners returning/lost: 19/14 Position starters returning/lost:

Pitchers returning/lost: 8/7

Series Information

Series: UK leads 145-143-5 Last year: VU won 2 of 3 in Lexington

65









John Pawlowski Kaleb Duckworth



Jeff Mercer



Gabe Snyder



Scott Googins

Joe Gellenbeck

Western Kentucky

at Lexington; Bowling Green, Ky.



March 1 • 4:00 pm March 21 • 7:00 pm

University

Location: Bowling Green, Ky. Enrollment: 20.178 Nickname: Hilltoppers Colors: Red and White Conference: Conference USA President: Dr. Gary Ransdell **Director of Athletics:** Todd Stewart Stadium: Nick Denes Field

Capacity: 1,500

Sports Information

Baseball contact: Bryan Fyalkowski E-mail: brian.fyalkowski@wku.edu Office: 270.745.5388 Cell: 412.335.2675

Website: www.wkusports.com

Coaching Staff

Head coach: John Pawlowski Alma mater: Clemson, 1996 Record at WKU: 24-30, 1 year Career record: 529-348, 15 years Assistant coaches: Ty Megahee,

Rob Reinstetle

Baseball Information

2016 Record: 24-30 Conference Record: 10-20 Postseason: N/A

Letterwinners returning/lost: 16/12 Position starters returning/lost: 9/7 Pitchers returning/lost: 7/5

Series Information

Series: UK leads 32-28 Last year: WKU won in Lexington,

14-6

Wright State

at Lexington, Ky.



March 7 • 4:00 pm

University

Location: Dayton, Ohio Enrollment: 18.786 Nickname: Raiders

Colors: Hunter Green and Gold Conference: Horizon League President: Dr. David Hopkins **Director of Athletics:** Bob Grant Stadium: Nischwitz Stadium

Capacity: 750

Sports Information

Baseball contact: Matt Zircher E-mail: matt.zircher@wright.edu Office: 937.775.2831

Cell: 937.304.6586 Fax: 937.775.2368

Website: www.wsuraiders.com

Coaching Staff

Head coach: Jeff Mercer Alma mater: Wright State, 2009 Record at WSU: First season Career record: First season Assistant coaches: Matt Talarico. Nate Metzger, Alex Sogard

Baseball Information

2016 Record: 46-17 Conference Record: 23-6 Postseason: NCAA Louisville

Regional

Letterwinners returning/lost: 16/11 Position starters returning/lost: 4/4

Series Information

Series: UK leads 12-7 Last year: DNP

Xavier

at Lexington, Ky.



April 26 • 7:00 pm

University

Location: Cincinnati, Ohio Enrollment: 6.650 Nickname: Musketeers

Colors: Navy Blue, Gray and White

Conference: Big East President: Michal Graham Director of Athletics: Greg Chris-

topher

Stadium: Hayden Field Capacity: 500

Sports Information

Baseball contact: Brendan Bergen E-mail: bergenb@xavier.edu Office: 513.745.3388 Website: www.goxavier.com

Coaching Staff

Head coach: Scott Googins Alma mater: Ohio Wesleyan, 1992 Record at XU: 307-330. 11 years

Career record: same

Assistant coaches: Nick Otte, Billy O'Conner, Kyle Sprague

Baseball Information

2016 Record: 32-30 Conference Record: 14-4

2016 Postseason: NCAA Nashville

Letterwinners returning/lost: 26/7 Position starters returning/lost: 6/3 Pitchers returning/lost: 13/2

Series Information

Series: UK leads 31-8

Last year: UK won in Lexington, 6-2



W, 5-4

5/17/1942

SERIES HISTORY VS. OPPONENTS, SEC

Δ	LA	R	Δ	M	Δ
_					_

ALABAM	1A	
(UK trails 4	-	
4/29/1914	Α	W, 2-1
4/30/1914 5/4/1925	A H	L, 2-5 L, 3-9
5/5/1925	Н.	L, 5-10
5/11/1925	A	1 4-5
5/12/1925	Α	L, 2-8
4/29/1931	A	L, 3-18
4/30/1931 4/20/1941	A A	W, 7-3
4/21/1941	A	L, 1-7 L, 3-7
5/22/1950	A	L, 1-4
5/23/1950	A	L, 0-13
5/26/1950	Н	W, 14-3
5/27/1950	Н	L, 1-9
4/28/1952	H	L, 2-3 (10)
4/29/1952 3/18/1975	Н	W, 9-6
3/18/1975		W, 5-4 W, 4-2
3/19/1975		L, 4-5
3/19/1975		I 1-2
3/6/1980	Α	L, 5-7
1981	N	W, 3-2
3/16/1982	Α	L, 8-12
3/30/1985	H	W, 12-8
3/31/1985	H	L, 6-8 L, 7-19
3/15/1986	H	L, 7-19 L, 12-14
3/16/1986	H	L, 5-8
3/18/1986	Α	L, 2-8
3/21/1987	Α	W, 7-4
3/21/1987	Α	W, 11-9
3/22/1987	A	L, 5-7
3/26/1988	H	L, 4-6
3/27/1988	H	W, 3-2 W, 9-5
3/25/1989	A	L, 4-5
3/25/1989	A	W, 6-4
3/26/1989	Α	W, 9-6
5/5/1990	Н	L, 6-12
5/5/1990	<u>H</u>	L, 5-75
5/6/1990 5/4/1991	H A	L, 2-6 W, 4-3
5/4/1991	A	W, 4-3 W, 9-5
3/21/1992	H	W, 6-4
3/21/1992	Н	W, 6-5
3/22/1992	Н	W, 6-5
3/27/1993	A	W, 6-3
3/28/1993	A	W, 7-4
3/30/1993 4/5/1996	H	L, 7-8 L, 4-17
4/6/1996	H	W, 3-2
4/7/1996	H	L, 1-4
5/16/1996	N	L, 2-3
5/19/1996	N	L, 8-16
4/4/1997	A	L, 3-10
4/5/1997	A	W, 9-2
4/6/1997 5/14/1998	N N	L, 5-9 L, 3-8
3/11/2000	A	L, 4-5
3/11/2000	A	L. 5-6
3/12/2000	Α	W, 11-10
3/16/2001	Н	L, 1-3
3/17/2001	Н	L, 1-15
3/18/2001	H	L, 7-26
4/12/2002 4/13/2002	H	L, 9-11 L, 1-10
4/14/2002	H	L, 1-10 L, 4-15
4/11/2003	A	L, 7-8
4/12/2003	Α	W, 5-3
4/13/2003	Α	L, 1-4
5/14/2004	Н	L, 2-6
5/15/2004	H	W, 9-8
5/16/2004 3/18/2005	H A	L, 11-12 (12) L, 3-5
3/18/2005	A	L, 3-5 L, 3-5
3/20/2005	A	L, 4-10
3/14/2008	H	W, 7-5
3/15/2008	Н	W, 15-2
3/16/2008	Н	W, 5-1
5/21/2008	N	W, 9-3
5/23/2008 4/24/2009	N A	L, 4-13 L, 6-13
4/25/2009	A	W, 11-1
		,

4/26/2009

4/10/2010

4/11/2010

4/12/2010 3/25/2011

3/26/2011

3/27/2011	Α	L, 3-8
5/11/2012	Н	W, 4-2
5/12/2012	Н	W, 7-6
5/12/2012	Н	W, 8-1
3/14/2014	A	L, 0-3
3/15/2014	A	W, 7-2
3/15/2014	A	L, 3-5 (10)
5/20/2014	N	W, 7-1
4/8/2016	Н	W, 3-2
4/9/2016	Н	W, 6-2
4/10/2016	Н	L, 1-2
5/24/2016	N	L, 2-5
at Lexington: U	JK trails 20-24	

at Tuscaloosa: UK trails 15-30 Neutral: UK trails 3-5 _____

ARKAN!	5AS	
(UK trails 2	5-38)	
2/28/1989	N	L, 4-8
3/1/1989	N	W, 6-2
4/4/1992	Н	L, 9-10
4/41992	H	W, 14-6
4/5/1992	W	W, 10-7
4/10/1993 4/10/1993	A	L, 0-1
	A A	W, 9-3
4/13/1993 3/23/1996	H	L, 4-8 L, 9-16
3/24/1996	H	W, 6-5
3/26/1996	H	L, 5-7
5/15/1996	N	W, 7-5
3/21/1997	A	W, 11-5
3/22/1997	A	L, 8-9
3/23/1997	A	L, 4-11
4/24/1998	Н	L, 1-17
4/25/1998	Н	W, 15-5
4/26/1998	Н	W, 4-3
4/9/1999	Α	L. 2-15
4/10/1999	Α	L, 1-10
4/11/1999	Α	L, 5-9
5/19/1999	N	L, 4-6
4/28/2000	Α	W, 7-6
4/29/2000	Α	L, 10-12
4/30/2000	Α	L, 5-8
4/27/2001	Н	W, 5-4
4/28/2001	Н	L, 11-16
4/29/2001	Н	L, 5-9
5/3/2002	A	L, 1-5
5/4/2002	Α .	W, 5-2
5/5/2002	A	W, 1-0
3/28/2003	Н	L, 2-9
3/29/2003 3/30/2003	H	L, 1-2 L, 9-10
4/23/2004	A	L, 9-10 L, 4-9
4/24/2004	A	L, 4-9 L, 4-5
4/25/2004	A	L, 10-11 (7)
4/30/2005	H	L, 10-11 (7)
4/30/2005	Н	W, 11-8
5/1/2005	H	W, 7-1
4/14/2006	A	L, 9-10
4/15/2006	Α	L, 6-10
4/16/2006	A	W, 7-5
3/16/2007	Н	L, 2-10
3/17/2007	Н	W, 7-5
3/18/2007	Н	L, 14-5
4/2/2010	Α	W, 12-8
4/3/2010	Α	L, 1-10
4/4/2010	Α	L, 16-17
4/23/2011	Н	W, 3-2
4/23/2011	Н	W, 3-1
4/24/2011	Н	L, 1-5
4/13/2012	Α	L, 7-8
4/14/2012	A	W, 5-4
4/14/2012	A	W, 2-1
5/3/2013	H	L, 1-2
5/4/2013	H	L, 3-5
5/4/2013	H	W, 4-3
4/10/2015	Α	L, 3-5
4/11/2015	A A	W, 16-4 L, 3-7
4/12/2015 4/22/2016	H	
4/23/2016	H	L, 0-1 (10) L, 0-2
4/24/2016	H	W, 5-4
at Lexington: Ul		
9.0 01		-

at Lexington: UK trails 18-29 at Fayetteville: UK trails 16-29

L, 2-3 W, 7-6

W, 8-2

L, 9-11

L. 0-4

L, 5-6

3/30/1996

3/31/1996

3/28/1997

3/29/1997

3/30/1997

5/1/1998

5/2/1998

Α

Α

Neutral: UK trails 2-4

AUBURN		
(UK trails 43		
4/20/1956	Н	L, 6-25
4/21/1956	Н	L, 10-19 (7)
4/21/1956	H	L, 5-10 (7)
4/19/1957 4/20/1957	A A	L, 5-12 L, 0-1
4/20/1957	A	L, 0-1
4/29/1960	Н	L, 2-7
4/30/1960	Н	L, 5-7
4/7/1961	Α	L. 4-17
4/8/1961	Α	L, 5-7
4/27/1962	<u>H</u>	L, 0-5
4/28/1962 4/12/1963	H A	W, 7-4 L, 6-13
4/13/1963	A	L, 0-13
4/24/1964	Н	W, 2-1
4/25/1964	Н	W, 5-4
3/19/1965	Α	L, 4-5
3/20/1965	A	L, 6-11
4/29/1966 4/10/1967	H A	W, 2-1 L, 1-4
4/10/1967	A	W, 3-2
4/11/1967	A	L, 0-2
4/19/1968	Н	W, 5-4
4/19/1968	Н	W, 16-9
4/20/1968	Н	W, 3-0
4/28/1969 4/29/1969	A	W, 4-2
4/25/1969	A H	L, 2-12 L, 0-1
4/25/1970		L, 2-4
4/9/1971	A	L, 0-2
4/9/1971	Α	W, 6-5
4/10/1971	Α	W, 14-13
4/8/1972	H	L, 2-5
4/8/1972 4/6/1973	H A	W, 5-4
4/6/1973	A	L, 1-5 L, 1-2
4/5/1974	H	L, 2-15
4/5/1974	Н	W, 7-6
4/6/1974	Н	L, 2-5
4/4/1975	A	L, 4-9
4/4/1975	Α	W, 4-1
4/5/1975 5/16/1976	A N	L, 7-15 L, 0-6
5/16/1976	N	W, 7-6
5/17/1976	N	L, 6-14
4/12/1986	Α	L, 0-1
4/12/1986	Α	L, 5-16
4/13/1986	A H	L, 4-5
4/18/1987 4/18/1987	H	L, 7-12 W, 6-5
4/19/1987	H	W, 11-4
5/15/1987	N	L, 4-5
4/16/1988	Α	L, 1-9
4/16/1988	Α	L, 0-2
4/17/1988	A	W, 2-1
4/15/1989 4/15/1989	H	L, 3-5
4/16/1989	H	W, 7-5 W, 9-4
4/28/1990	A	L, 6-9
4/28/1990	Α	W, 5-1
4/29/1990	Α	W, 7-4
4/27/1991	H	L, 3-10
4/27/1991 4/28/1991	H	W, 11-10
5/17/1991	H N	L, 1-3 L, 5-8
3/28/1992	A	W, 6-3
3/28/1992	Α	W, 8-4
3/29/1992	Α	W, 12-5
4/3/1993	Н	L, 4-10
4/4/1993	Н	L, 3-7
4/6/1993 3/29/1996	H A	L, 8-16 L, 10-16
3/30/1996	A	W 7-4

5/3/1998	Α	L, 2-15
5/7/1999	Н	W, 10-1
5/8/1999	Н	L, 4-7
5/9/1999	Н	L, 4-5
3/15/2002	Α	W, 3-1
3/16/2002	Α	L, 3-4
3/17/2002	Α	L, 0-5
3/21/2003	Н	L, 10-14
3/22/2003	Н	L, 3-10
3/23/2003	Н	L, 3-10
3/19/2004	Α	W, 8-0
3/20/2004	Α	W, 4-3
3/21/2004	Α	L, 2-3 (10)
4/15/2005	Н	L, 4-8
4/16/2005	Н	W, 6-2
4/17/2005	Н	L, 3-4
3/31/2006	Α	W, 8-7
4/1/2006	Α	L, 1-5
4/2/2006	Α	L, 6-12
5/17/2007	Н	L, 7-18
5/18/2007	Н	L, 6-13
5/19/2007	Н	W, 8-7
3/21/2008	Α	L, 0-2
3/22/2008	Α	L, 5-7
3/23/2008	Α	W, 9-8
5/9/2009	Н	W, 6-5
5/9/2009	Н	W, 6-3
5/10/2009	Н	L, 5-7
4/23/2010	Α	L, 6-13
4/25/2010	Α	W, 8-7
4/26/2010	A	L, 5-6
4/8/2011	Н	L, 9-12
4/9/2011	Н	L, 8-15
4/10/2011	Н	L, 2-8
5/9/2014	Н	W, 6-3
5/10/2014	Н	L, 1-8
5/11/2014	Н	W, 6-5 (10)
5/19/2015	N	L, 3-6
4/29/2016	Α	L, 2-5
4/30/2016	Α	L, 6-10
5/1/2016	Α	W, 9-6

at Lexington: UK trails 22-34 at Auburn: UK trails 20-38 Neutral: UK trails 1-5

CINCINNATI

(UK leads 60-29-2)

(OK IEUUS	90-53-51	
5/9/1903	Н	W, 3-1
4/22/1904	Н	W, 4-0
5/7/1904	Α	L, 7-10
3/29/1907	Н	W, 5-4
3/30/1907	Н	W, 22-2
4/16/1909	Н	L, 1-8
4/27/1910	Н	W, 15-3
4/27/1911	Н	W, 7-6
5/6/1911	Α	W, 10-3
4/26/1912	Α	W, 7-2
5/16/1914	Н	W, 8-2
5/1/1919	Α	W, 11-8
5/12/1919	Н	W, 7-4
5/3/1920	Н	W, 5-2
5/6/1920	Α	L, 2-6
4/14/1921	Н	L, 0-13
4/16/1921	Α	n/a
5/21/1921	Α	W, 8-2
4/29/1922	Α	L, 10-18
5/2/1922	Н	L, 12-14
4/21/1923	Α	L, 0-2
4/19/1924	Н	W, 5-3
4/27/1926	Н	T, 10-10
5/24/1929	Α	W, 4-3
5/25/1929	Н	W, 5-3
4/30/1930	Α	T, 3-3 (13)
5/22/1930	Н	W, 7-2
5/5/1934	Н	L, 0-3
5/11/1934	Α	L, 2-3
4/29/1939	Н	W, 8-4
5/9/1939	A	L, 5-8
5/16/1940	Н	W, 9-1
5/6/1941	Α	L, 5-6
5/20/1941	Н	W, 5-3

5/17/1942	А	W, 5-4
4/22/1947	Н	L, 3-6
5/14/1947	Α	L, 5-6
4/10/1950	Α	W, 8-6
5/9/1950	Н	W, 12-2
4/21/1951	А	L, 2-18
5/7/1951	Н	W, 12-7
3/26/1968	H	L, 0-1
4/14/1970	A	W, 3-0
3/27/1971	Н	W, 4-1
3/27/1971	Н	W, 6-3
4/5/1971	A	L, 1-7
4/12/1972	A	L, 1-7
5/4/1972	H	W, 7-5 L, 3-4
4/26/1973	A	L, 3-4
		L, 3-6
3/28/1974	H	W, 5-2
3/28/1974	Н	W, 6-4
4/22/1975		L, 6-7
4/22/1975		W, 9-1
1979	A	W, 17-12
4/23/1980	Н	W, 19-16
3/25/1982	Н	L, 1-6
3/24/1983	Н	W, 12-3
3/24/1983	Н	W, 25-0
4/26/1983	Α	W, 7-5
4/26/1983	Α	W, 8-5
4/11/1984	Α	W, 10-3
4/24/1984	Н	W, 8-6
4/9/1985	A	L, 5-6
4/23/1985	Н	W, 10-4
4/8/1986	Н	W, 19-1
4/5/1989	А	W, 9-4
4/23/1991	Н	W, 17-6
4/10/1996	Н	W, 16-7
4/17/1996	Н	W, 7-6
4/30/1997	Н	W, 8-1
5/6/1998	Н	W, 22-6
4/20/1999	A	L, 5-7
5/5/1999	H	L, 2-3
4/18/2000	H	W, 12-2
4/24/2001	A	L, 2-3
4/25/2001	H	L, 4-11
4/2/2003	Н Н	W, 10-9
4/7/2004	H	W, 10-3
4/20/2005	A	L, 2-7
	H	L, Z-1
3/1/2006		L, 9-10
3/7/2007	Н	W, 21-7
4/15/2008	A	W, 9-4
3/25/2009	H .	L, 6-12
3/30/2010	Α	W, 11-2
3/22/2011	Н	W, 4-2
3/21/2012	Α	W, 10-7
4/17/2012	Н	W, 7-0
3/5/2014	Н	W, 7-0
3/5/2014	Н	W, 11-4
3/11/2015	Α	W, 9-1

3/8/2016 at Lexington: UK leads 40-13-1 at Cincinnati: UK leads 17-15-1

DELAWARE

ιυ	k trails o	.T)	
3/2	0/1974	N	L, 3-5
Ne	utral: UK trail	s 0-1	

Н

EASTERN KENTUCKY

(UK leads 66-26-1)		
6/4/2006	Н	L, 4-7
5/12/1928	Н	W, 21-0
1/21/1934	Н	W, 14-5
1/28/1934	Α	L, 2-4
1/19/1939	Н	L, 4-6
5/5/1939	Α	L, 5-6
5/7/1940	Н	W, 11-10
5/2/1941	Α	W, 11-6
5/23/1941	Н	W, 6-5
5/2/1942	Α	W, 3-1
5/16/1942	Н	W, 10-8
5/8/1946	Α	L, 1-4
1/28/10/17	Н	I /L-13

Н

5/4/1942

L, 8-20

W, 7-4

L, 0-5

W, 6-5

W, 10-7

L, 3-14

W, 8-4





Α

Α

L, 9-13

W, 12-11

4/13/1960

4/14/1960

5/28/1947	Α	W, 12-2
4/11/1953	H	L, 10-11 (10)
5/12/1953	Н	L, 4-5
4/2/1954	A	W, 8-7
5/12/1954	Н	W, 7-3
4/4/1955	Н	
5/9/1956	Н Н	W, 5-4 L, 3-7
5/12/1956	Α	W, 6-1
5/7/1957	Н	W, 6-4
4/15/1958	A	L, 0-12
5/17/1958	Н	L, 5-10
4/7/1959	Н	W, 7-4
4/28/1959	Α	W, 14-9
3/30/1960	Н	W, 7-5
5/13/1960	Α	W, 7-2
4/25/1961	A	W, 15-3
4/3/1962	Α	W, 6-3
4/17/1962	Н	W, 9-4
4/1/1963	Н	
		W, 6-1
4/14/1964	H	W, 8-1
4/28/1964	A	W, 6-1
3/30/1965	Н	W, 11-4
4/13/1965	A	W, 13-12
3/29/1966	Α	L, 6-13
4/6/1966	Н	W, 5-0
4/25/1967	Α	W, 5-0
4/9/1968	Н	L, 2-14
4/19/1973	Н	W, 4-3
5/2/1973	Н	W, 4-2
4/18/1974	A	W, 21-13
5/1/1974	H	W, 8-3
	- 11	
4/8/1975		W, 6-1
1976		W, 7-0
1977		W, 23-7
1978		W, 30-11
1979	Α	W, 11-6
3/26/1980	Α	W, 4-3
4/2/1980	Н	W, 16-2
4/16/1980	Α	L, 7-8
4/29/1980	Н	W, 14-6
3/31/1981	Н	W, 6-4
4/15/1981	Α	W, 9-7
3/31/1982	A	L, 1-10
4/13/1982	Н	W, 14-6
4/22/1982	A	L, 7-8
4/27/1982	H	W, 21-4
4/18/1983	Н	W, 20-6
4/5/1984	Н	L, 2-15
3/6/1985	Н	W, 17-16
3/29/1985	Α	L, 5-8
3/11/1986	Α	W, 5-4
3/26/1986	Н	L, 6-8
4/1/1987	Α	W, 19-9
4/30/1987	Н	W, 9-6
3/30/1988	A	L, 2-3
4/20/1988	Н	W, 10-4
3/28/1989	A	T, 8-8
3/28/1990	A	
		W, 7-6
4/10/1991	A	W, 13-8
5/1/1991	Н	W, 11-9
5/7/1992	Н	L, 5-7
1992	Α	W, 15-6
4/3/1993	Α	W, 8-0
4/27/1993	Н	W, 3-2
4/18/1994	Α	L, 7-14
5/10/1994	Н	W, 15-0
4/26/1995	Α	L, 5-11
4/24/1996	H	W, 10-2
3/26/1997	Н	L, 1-6
4/22/1998		
	H	W, 8-7
3/30/1999	Α	L, 8-9
4/6/1999	H	W, 8-3
3/15/2000	A	W, 13-5
3/7/2001	Н	W, 12-1
4/3/2002	Н	W, 13-4
4/30/2003	Н	W, 18-8
5/10/2005	Н	W, 15-6
3/8/2011	Н	W, 8-1
2/27/2013	Н	W, 6-2
5/3/2016	Н	L, 4-5
at Lexington: III		

at Lexington: UK leads 39-12 at Richmond: UK leads 23-13

EI ODIDA

FLORID/	4	
(UK trails 6	6-136-1)	
4/3/1953	Α	L, 0-10
4/4/1953	Α	L, 3-9
4/13/1953	H	L, 7-10
4/14/1953	H	L, 2-12
3/30/1956	Α	L, 1-7 (7)
3/30/1956 3/31/1956	A A	L, 5-16 L, 1-7
3/29/1957	H	L, 1-7
3/30/1957	Н	W, 6-5
3/30/1957	Н	W, 4-0
5/2/1960	Н	W, 6-5
5/3/1960	Н	L, 5-13
4/5/1961	Α	W, 8-1
4/6/1961	Α	L, 4-6
4/25/1962	Н	L, 1-5
4/26/1962	H	L, 1-9
4/9/1963	A	L, 2-7
4/10/1963	A	L, 4-9 W, 5-4
4/22/1964 4/23/1964	H	L, 5-6
3/16/1965	A	L, 0-2
3/17/1965	A	L, 1-25
4/25/1966	Н	L, 5-9
3/13/1967	A	L, 0-1
3/13/1967	A	L, 0-1
3/14/1967	А	L, 3-8
5/3/1968	Н	L, 1-2
5/3/1968	Н	L, 2-3
5/4/1968	Н	L, 3-13
4/18/1969	A	L, 1-6
4/18/1969	A	L, 2-6
4/19/1969	Α	L, 2-9
4/17/1970	H	L, 0-10
4/17/1970 4/18/1970	H	L, 0-4
4/16/1971	A	L, 3-5 L, 6-9
4/16/1971	A	W, 8-3
4/17/1971	A	L, 3-8
3/19/1973	A	W, 2-1
3/19/1973	Α	W, 3-0
3/20/1973	А	L, 0-9
4/12/1974	Н	W, 3-0
4/12/1974	Н	W, 8-0
4/13/1974	Н	L, 1-2
4/12/1975	A	W, 4-2
4/12/1975	Α	W, 6-2
4/13/1975	Α	W, 6-5
3/20/1976 3/20/1976	A A	L, 2-3 L, 2-4
3/21/1976	A	L, 2-4 L, 1-5
4/16/1976	H	W, 5-1
4/16/1976	H	W, 6-5
4/17/1976	H	W, 1-0
4/1/1977	A	L, 4-5
4/1/1977	Α	L, 11-12
4/2/1977	А	L, 4-6
4/22/1977	Н	W, 12-3
4/23/1977	Н	W, 4-1
3/17/1978	A	L, 0-7
3/17/1978	A	L, 1-3
3/18/1978	A	L, 0-1
4/22/1978	Н	L, 3-5
4/23/1978	H	W, 4-0
1979 1979	N H	L, 6-13 L, 10-12
1979	Н	W, 6-1
1979	Н	W, 3-2
1979	A	L, 5-12
1979	A	L, 13-19
1979	A	W, 7-4
3/22/1980	Α	L, 2-4
3/22/1980	Α	L, 4-5
3/23/1980	Α	L, 11-16
4/19/1980	Н	L, 2-4
4/19/1980	H	L, 1-4
4/20/1980	H	W, 12-5
3/21/1981	Α Α	L, 4-5
3/21/1981 4/18/1981	A H	L, 1-2
4/18/1981	H	W, 8-4 W, 5-4
4/10/1301 //10/1081	Н Н	I 3-10

3/6/1982	Α	W, 8-5
3/7/1982	Α	L, 11-12
4/10/1982	H	L, 4-6
4/10/1982	Н	W, 6-4
4/11/1982	Н	W, 13-9
4/4/1983	Н	L, 4-11
4/4/1983	Н	W, 5-0
5/7/1983	Н	L, 4-9
5/7/1983	Н	L, 4-7
5/8/1983	Н	L, 5-7
3/24/1984	Н	L, 3-11
3/24/1984	H	L, 2-9
		L, Z-9
3/25/1984	Н	W, 7-6
4/28/1984	Α	L, 0-2
4/28/1984	Α	L, 1-5
4/29/1984	A	L, 2-9
3/2/1985	A	L, 0-3
		L, U-3
3/2/1985	A	L, 1-12
3/3/1985	Α	L, 3-15
4/6/1985	Н	L, 0-10
4/6/1985	Н	W, 8-6
4/7/1985	Н	
		L, 2-5
3/29/1986	Н	L, 0-5
3/29/1986	Н	L, 2-3
3/30/1986	Н	L, 6-7
4/4/1987	A	L, 2-12
		1 2 42
4/4/1987	A	L, 3-10
4/5/1987	Α	L, 3-10
5/14/1987	N	W, 5-4
3/5/1988	Н	L, 1-3
3/6/1988	Н	\/\ 7.1
		W, 7-1
3/6/1988	Н	W, 11-10
3/3/1989	Α	L, 9-10
3/4/1989	Α	L, 6-12
3/4/1989	Α	W, 7-4
5/12/1990	H	L, 9-15
5/12/1990	Н	W, 8-6
5/11/1991	Α	L, 0-5
5/11/1991	Α	W, 6-1
5/12/1991	A	L, 2-14
4/18/1992	Н	L, 0-7
4/18/1992	Н	W, 10-5
4/19/1992	Н	L, 4-9
4/24/1993	Α	W, 5-3
4/24/1993	A	W, 7-6
		VV, 7-0
4/25/1993	Α	W, 7-4
5/20/1993	N	W, 7-1
4/22/1994	Н	L, 15-16
4/23/1994	Н	W, 11-5
4/24/1994	Н	W, 6-1
4/21/1995	A	L, 1-5
4/22/1995	Α	L, 3-7
4/23/1995	Α	L, 4-8
4/19/1996	Н	W, 7-4
4/20/1996	Н	L, 5-10
4/21/1996	Н	L, 3-10
4/18/1997	Α	L, 3-8
4/19/1997	Α	L, 4-8
4/20/1997	Α	L, 6-18
4/3/1998		L, 10-20
	H	L, 10-20
4/4/1998	Н	L, 10-32
4/5/1998	Н	L, 2-12
5/13/1998	N	L, 4-6
4/16/1999	A	W, 5-0
4/17/1999	A	W, 9-2
4/18/1999	Α	L, 3-10
4/7/2000	Н	L, 2-7
4/8/2000	Н	L, 0-18
4/9/2000	Н	T, 6-6
5/18/2000		1,00
	N	L, 7-8
4/6/2001	A	L, 6-7
4/7/2001	Α	L, 9-10
4/8/2001	A	L, 8-9
5/18/2002	H	L, 4-14
5/18/2002	H	L, 6-18
5/19/2002	Н	L, 4-5
5/16/2003	Α	L, 0-19
5/17/2003	Α	L, 4-13
5/18/2003	A	W, 7-5
3/26/2004	H	L, 4-8
3/27/2004	Н	L, 6-17
3/28/2004	Н	L, 1-8
4/1/2005	Α	L, 9-10
4/2/2005	A	L, 11-20
71414000	^	∟, 11-20

4/7/2006	Н	W, 8-7
4/8/2006	Н	L, 4-6
4/9/2006	Н	W, 8-6
4/20/2007	А	W, 9-2
4/21/2007	Α	L, 7-10
4/22/2007	Α	L, 4-5
4/18/2008	Н	W, 11-7
4/19/2008	Н	L, 13-7
4/20/2008	Н	W, 3-2
5/14/2009	А	L, 3-10
5/15/2009	Α	W, 8-7
5/16/2009	Α	L, 9-13
4/16/2010	Н	L, 8-10
4/17/2010	Н	L. 3-6
4/18/2010	Н	W, 6-5
5/19/2011	А	L, 6-9
5/20/2011	Α	W, 14-1
5/21/2011	Α	L, 3-19
5/3/2012	Н	L, 3-5
5/4/2012	Н	L, 1-5
5/5/2012	Н	W, 2-1
3/15/2013	Α	L, 1-4
3/16/2013	Α	W, 11-5
3/17/2013	Α	W, 6-2
4/4/2014	Н	W, 17-1
4/5/2014	Н	L, 10-11
4/6/2014	Н	W, 9-8
5/21/2014	N	W, 4-2
5/24/2014	N	L, 5-6
4/24/2015	А	W, 3-0
4/25/2015	Α	W, 7-6
4/26/2015	A	L, 1-10
3/25/2016	Н	L, 5-12
3/26/2016	Н	W, 7-4
3/27/2016	Н	W, 5-4 (10)
at Landautana I	II/ 4	

at Lexington: UK trails 32-55-1 at Gainesville: UK trails 21-64 Neutral: UK trails 3-5

GEORGIA

(UK trails 95-132-1)			
5/29/1921	Н	n/a	
5/30/1921	Н	L, 1-11	
5/8/1922	Α	L, 0-1	
5/9/1922	Α	L, 7-11	
5/28/1926	Н	L, 7-11	
5/29/1926	Н	L, 2-16	
4/13/1927	Α	W, 15-6	
4/14/1927	Α	W, 7-6	
4/2/1928	Α	L, 0-9	
4/3/1928	Α	L, 1-6	
4/23/1948	Н	W, 12-10	
4/24/1948	Н	L, 2-26	
5/19/1948	Α	L, 9-13	
5/20/1948	Α	W, 11-6	
4/22/1949	Н	W, 3-2	
4/23/1949	Н	L, 12-13	
5/18/1949	Α	L, 0-15	
5/19/1949	Α	L, 7-13	
4/3/1950	Α	L, 2-5	
4/4/1950	Α	L, 4-6	
5/3/1950	Н	T, 3-3 (13)	
5/4/1950	Н	W, 8-7	
4/2/1951	Α	L, 3-5 (7)	
4/3/1951	Α	L, 0-9*	
4/11/1951	Н	W, 8-4 (7)	
4/12/1951	Н	L, 10-13 (7)	
4/16/1952	Α	W, 6-3	
4/17/1952	Α	L, 5-9	
4/6/1953	Α	L, 1-7	
4/7/1953	Α	L, 4-11	
4/9/1954	Н	L, 6-7	
4/10/1954	Н	L, 3-12	
4/19/1954	Α	L, 5-6	
4/20/1954	Α	L, 0-5	
4/3/1956	Α	L, 0-9 (7)	
4/3/1956	Α	L, 0-15	
4/4/1956	Α	L, 5-13	
4/26/1957	Н	L, 3-17	
4/27/1957	Н	L, 5-12	
4/27/1957	Н	L, 0-8	
4/4/1958	Α	L, 4-7	
4/3/1959	Н	W, 5-4	
4/4/1959	Н	L, 2-4	
4/4/1959	Н	W, 5-2	

4/14/1960	Α	W, 12-11
4/26/1961	Н	W, 5-2
4/27/1961	H	W, 5-2
4/10/1962	A	W, 8-6
4/26/1963	Н	W, 10-9
4/27/1963	Н	L, 2-6
3/17/1964	Α	L, 2-3 (7)
3/17/1964	A	
		W, 9-8 (7)
4/28/1965	Н	W, 10-3
4/29/1965	Н	W, 11-3
3/25/1966	Α	L, 6-7 (10)
3/26/1966	Α	W, 5-4
4/28/1967	H	L, 1-4
		L, 1-4
4/28/1967	Н	W, 6-1
4/29/1967	Н	W, 3-1
3/22/1968	Α	L, 1-5
5/2/1969	Н	W, 3-1
		W, J-1
5/2/1969	Н	W, 4-3
5/3/1969	Н	L, 4-12
3/27/1970	Α	L, 3-4
3/28/1970	A	L, 7-9
4/30/1971	Н	W, 6-4
		VV, U-4
4/30/1971	Н	W, 4-1
5/1/1971	Н	L, 5-9
4/28/1972	Α	W, 4-2
4/28/1972	Α	W, 9-2
4/29/1972	A	L, 3-7
		L, 3-1
4/27/1973	Н	L, 2-5
4/28/1973	Н	W, 8-5
4/26/1974	Α	W, 9-1
4/26/1974	Α	W, 6-3
4/27/1974	A	
		L, 6-7
4/26/1975	Н	L, 6-9
4/26/1975	Н	L, 4-5
1976	A	W, 6-4
1976	A	W, 5-3
1976	A	
		W, 7-6
1976	Н	W, 3-2
1976	Н	W, 16-8
1976	Н	L, 5-9
1977	Α	L, 0-5
1977	A	L, 8-10
1977	Α	L, 0-5
1977	Н	W, 8-5
1977	Н	W, 5-4
1977		W, 2-0
	Α.	
1978	A	L, 4-5
1978	Α	L, 0-1
1978	Α	L, 2-5
1978	Н	L, 12-15
1978	Н	L, 3-6
		L, J-0
1978	Н	W, 3-2
1979	Н	L, 2-3
1979	Н	W, 4-2
1979	Н	W, 11-4
1979	A	
1979	A	L, 9-20
1979	Α	W, 9-0
4/5/1980	Α	W, 10-2
4/5/1980	Α	W, 6-2
4/6/1980	Α .	L, 3-12
4/4/1981	Α	L, 2-4
4/4/1981	Α	W, 7-6
4/5/1981	А	W, 8-6
5/2/1981	Н	L, 2-6
		L, Z-0
5/2/1981	Н	W, 12-3
5/3/1981	Н	W, 10-4
4/3/1982	Α	L, 6-7
4/3/1982	А	W, 7-4
4/4/1982	A	L, 11-12
7/4/1302	A	∟, II-IZ
5/8/1982	Н	I 4-10

L, 4-10 L, 7-15

L, 2-13

L, 0-1

W, 1-0

L, 7-10

L, 2-4

W, 7-2

L, 2-6

L, 7-8

W, 14-2

L, 6-7

W, 7-5

W, 20-11

5/8/1982

5/8/1982

5/9/1982

3/5/1983

3/5/1983

3/6/1983

3/31/1984

3/31/1984

4/1/1984

5/5/1984

5/5/1984

5/6/1984

3/23/1985

3/23/1985

Н

Н

Н

Α

Α

Α

Α

Α

Н

Н

Н

Α

L, 3-10

L, 5-11

L, 0-3

4/3/2005

L, 6-11

Н

Ν

Α

4/19/1981

3/6/1982

1981

Н

4/18/1972



L, 1-3



3/24/1985	A	L, 10-11
4/28/1985	Н	L, 0-3
4/28/1985	H	L, 4-10
5/3/1986	H	L, 7-8
5/3/1986	H	W, 11-2
5/4/1986	H	W, 12-2
5/9/1987	A	L, 3-6
5/9/1987	A	W, 3-2
5/10/1987	Α	W, 7-2
5/7/1988	H	W, 11-0
5/7/1988	H	W, 7-2
5/8/1988	Н	L, 2-9
5/14/1988	N	L, 4-5
5/6/1989	A	L, 3-7
5/6/1989	A	L, 4-11
5/7/1989	A	L, 8-10
3/17/1990	Н	L, 2-4
3/17/1990	Н	L, 2-3
3/18/1990	<u>H</u>	W, 7-2
3/16/1991	A	L, 3-4
3/16/1991	Α	L, 2-4
3/17/1991	A	W, 7-4
5/2/1992	Α	L, 4-6
5/2/1992	Α	L, 4-5
5/3/1992	A	L, 1-12
5/8/1993	Н	L, 5-8
5/8/1993	Н	W, 14-2
5/9/1993	Н	W, 6-5
5/22/1993	N	W, 13-3
5/7/1994	Α	L, 2-25
5/8/1994	Α	W, 12-6
5/9/1994	Α	L, 4-5
5/20/1994	Н	L, 5-17
5/5/1995	Н	W, 13-3
5/6/1995	Н	L, 4-8
5/7/1995	Н	L, 5-7
5/19/1995	N	W, 9-8
5/4/1996	A	W, 11-9
5/5/1996	Α	W, 11-8
4/25/1997	Н	L, 0-15
4/26/1997	H	W, 9-8
4/27/1997	Н	L, 6-16
4/17/1998	A	L, 3-12
4/18/1998	A	W, 8-7
4/19/1998	A	W, 9-4
4/2/1999	Н	W, 3-1
4/3/1999	Н	L, 8-9
4/4/1999	Н	W, 6-4
4/14/2000	A	L, 3-5
4/15/2000	A	W, 7-1
4/16/2000	A	W, 5-4
5/11/2001	H	L, 3-7
5/12/2001	Н Н	W, 4-3
5/13/2001	H	L, 6-10
4/19/2002	A	L, 0-10 L, 4-5
4/20/2002	A	L, 4-5 L, 5-6
	A	
4/21/2002		L, 6-7
4/25/2003	H	W, 8-1
4/26/2003	H	W, 9-4
4/27/2003	H	L, 0-12
4/30/2004 5/1/2004	A A	L, 3-5 L, 2-7
		L, Z-1
5/2/2004	A	L, 1-5
3/25/2005	<u>H</u>	L, 2-6
3/26/2005	Н	L, 11-14
5/18/2006	A	L, 9-10
5/19/2006	Α	W, 8-3
5/20/2006	A	L, 0-4
5/25/2006	N	L, 10-16
4/27/2007	H	W, 8-7
4/28/2007	H	L, 3-9
4/29/2007	Н .	W, 13-5
4/11/2008	Α	L, 3-2
4/12/2008	A	L, 13-4
4/13/2008	A	L, 6-4
4/11/2009	Н	L, 4-7
4/11/2009	Н	L, 4-7
4/12/2009	Н	L, 4-5
5/20/2010	Α	L, 6-8
5/21/2010	Α	L, 0-20
5/22/2010	Α	W, 14-11
5/13/2011	Н	W, 7-4
5/14/2011	Н	W, 12-5
5/15/2011	Н	L, 6-7
3/31/2012	Α	L, 6-7

3/31/2012	Α	W, 9-8
4/1/2012	Α	W, 11-2
3/29/2013	Н	W, 3-2 (10)
3/30/2013	Н	L, 6-7
3/31/2013	Н	W, 5-0
5/15/2014	Α	W, 13-0
5/16/2014	Α	W,10-0
5/17/2014	Α	L, 10-11
5/8/2015	Н	W, 6-2
5/9/2015	Н	L, 3-12
5/10/2015	Н	L, 1-6 (10)
3/18/2016	Α	L, 2-5
3/19/2016	Α	W, 11-4
3/20/2016	Α	W, 14-6
at Levington: 11	K trails 11-50-1	

at Lexington: UK trails 44-50-1 at Athens: UK trails 38-67 Neutral: tied 2-2

INDIANA

(UK leads 19-18)

LUK leads	12-18)	
5/2/1904	Α	W
5/6/1905	Α	L, 1-3
5/27/1917	Н	W, 3-1
5/10/1920	A	L, 5-14
4/10/1924	Н	W, 6-2
4/23/1974	Н	L, 10-12
4/23/1974	Н	L, 1-3
4/1/1975	Н	L, 1-2
4/1/1975	Н	L, 5-12
1977	Н	W, 4-3
1978	Н	W, 4-2
1978	Н	L, 5-7
1979	Α	W, 2-1
1979	Α	W, 3-2
4/22/1981	Н	W, 7-3
4/28/1982	Α	L, 5-7
4/12/1983	Н	L, 1-3
3/3/1987	Н	W, 4-1
3/7/1990	Α	W, 10-0
3/6/1992	N	W, 9-7
3/5/1993	Н	L, 3-4
3/7/1993	Н	W, 4-1
3/4/1994	N	W, 5-4
3/6/1994	N	L, 8-9
3/17/1995	N	L, 0-3
3/19/1995	N	L, 11-15
3/2/1996	N	W, 4-3
3/7/1999	Н	L, 2-7
2/28/2004	N	W, 10-2
3/11/2009	Н	W, 8-7
5/11/2010	Α	L, 17-18
5/10/2011	Н	W, 8-5
5/8/2012	Α	W, 6-5
5/14/2013	Н	W, 5-3
3/11/2014	Α	L, 2-7
3/31/2015	Н	L, 7-11
5/10/2016	Α	L, 2-3
at Lexington:	I IK leads 11-9	

at Lexington: UK leads 11-9 at Bloomington: UK trails 4-6 Neutral: UK leads 4-3

LIBERTY

First Meeting

LOUISVILLE

(UK leads 69-41-1)		
4/13/1925	Α	W, 8-2
5/2/1927	Α	W, 12-2
5/11/1927	Н	L, 4-8
5/1/1928	Α	W, 12-4
5/9/1928	Н	W, 13-2
4/13/1929	Н	W, 3-0
5/16/1929	Α	T, 0-0 (15)
4/25/1934	Н	L, 0-6
5/19/1934	Α	L, 6-7
4/23/1958	Н	L, 2-3
5/15/1958	Α	L, 4-10
4/20/1970	Α	L, 6-7
4/21/1970	Н	L, 4-9
4/19/1971	Α	L, 7-10
4/20/1971	Н	W, 10-6
4/17/1972	Α	W. 2-1

4/18/1972	Н	L, 1-3
4/16/1973	Α	L, 3-6
4/17/1973	Н	W, 6-0
4/15/1974	Α	L, 3-6
4/16/1974	Н	W, 4-2
3/9/1975		L, 0-1
3/9/1975		W, 7-0
4/15/1975		L, 3-6
4/16/1975		W, 6-5
1976		L, 15-22
1976		W, 21-5
1976		W, 17-14
1976		W, 13-1
1977		L, 2-6
1977		W, 15-7
1977		W, 3-0
1977		W, 7-2
1978		L, 12-15
1978		W, 6-4
1978		W, 14-13
1978		W, 12-8
1979	Α	L, 3-15
1979	Н	L, 4-7
1979	Н	W, 7-0
4/20/1982	Α	L, 0-10
4/20/1982	A	W, 5-0
5/2/1982	Н	W, 7-1
5/2/1982	Н	W. 13-6
4/19/1983	-:-	L, 8-10
4/16/1985	A	W, 8-5
4/24/1985	Н	W, 9-6
4/21/1986	A	W, 4-3
4/23/1986	H	W, 18-3
3/7/1987	Н	W, 8-2
3/8/1987	Н.	W, 8-5
4/15/1987	A	W, 12-4
4/21/1987	A	W, 16-4
3/1/1988	A	W, 15-5
4/27/1988	- A	W, 13-5 W, 14-5
4/28/1988	A	W, 14-5
5/2/1989	H	W, 13-6 W, 9-4
5/2/1989		W 5 0
	A	W, 6-0
3/8/1990		W, 11-4
5/4/1990	H	W, 10-3
3/5/1991	A	W, 17-9
4/24/1991	H	L, 6-10
3/7/1992	Α	L, 4-15
4/21/1992	A	L, 11-12
4/28/1992	H	W, 20-2
3/6/1993	H	W, 10-2
4/20/1993	A	L, 1-2
4/28/1993	H	W, 5-4
3/5/1994	Α	W, 18-9
4/26/1994	Α	W, 18-7
5/11/1994	Н	W, 9-8
3/18/1995	Α	W, 11-3
4/25/1995	Α	W, 15-6
5/10/1995	Н	W, 10-8
5/8/1996	Н	W, 11-5
4/12/1997	A	L, 7-8
5/5/1997	H	W, 13-11
5/5/1998	Н	L, 5-10
4/13/1999	Н	L, 8-10
4/12/2000	Н	W, 10-3
4/25/2000	Α	W, 13-7
4/10/2001	Н	W, 8-3
4/22/2003	Α	L, 5-7
5/7/2003	Н	W, 9-5
4/14/2004	Α	W, 5-1
5/5/2004	Н	L, 6-9
3/30/2005	Α	W, 12-11
4/13/2005	Н	W, 4-3 (10)
4/5/2006	Н	W, 5-4
4/19/2006	Α	W, 5-4
4/11/2007	Α	L, 1-8
4/25/2007	Н	W, 9-5
4/08/2008	Н	W, 7-6 (12)
4/22/2008	Α	L, 5-6
4/14/2009	Α	W, 8-7
4/28/2009	Н	L, 2-11
4/6/2010	Н	W, 5-0
4/28/2010	Α	L, 9-10
4/12/2011	Α	W, 3-2
110010011		
4/26/2011 4/10/2012	H	W, 7-1 L, 0-12

4/24/2012	Α	L, 2-10
4/2/2013	Α	W, 5-4 (10)
4/16/2013	Н	L, 5-12
4/1/2014	Н	W, 8-3
4/15/2014	Α	W, 4-2
6/1/2014	N	L, 1-4
4/28/2015	Α	L, 1-2 (10)
5/6/2015	Н	L, 2-5
4/13/2016	Н	L, 6-9
4/19/2016	Α	L, 6-7
at Lavinaton: I	IV loado 22 16	

at Lexington: UK leads 33-16 at Louisville: UK leads 25-19-1 Neutral: UK trails 0-1

LSU

LIIK	traile	27-4	47-1°

(UK trails	27-47-1)	
3/16/1975	Н	L, 0-1
3/16/1975	Н	L, 1-6
3/8/1986	A	L, 7-8
3/8/1986	A	L, 1-5
3/9/1986	Α	L, 10-12
3/14/1987	Н	L, 4-8
3/14/1987	Н	W, 7-2
3/15/1987	Н	L, 0-5
5/16/1987	N	L, 1-4
3/19/1988	А	L, 1-3
3/19/1988	А	L, 1-2
3/20/1988	Α	W, 3-1
5/12/1988	N	W, 9-7
3/18/1989	Н	L, 7-11
3/18/1989	H	L, 0-15
3/19/1989	Н	W, 12-9
4/21/1990	A	L, 1-8
4/21/1990	A	L, 1-0
4/22/1990	A	L, 0-9
	H	L, 3-9
4/20/1991		W, 17-7
4/20/1991	H	W, 11-7
4/21/1991	H	W, 7-3
5/16/1991	A	L, 7-8
4/8/1994	Н	W, 9-6
4/9/1994	Н	W, 13-3
4/7/1995	A	L, 0-11
4/8/1995	Α	L, 7-16
4/9/1995	Α	L, 5-6
5/18/1996	N	W, 12-11
3/27/1998	Н	L, 3-7
3/28/1998	Н	L, 2-7
3/29/1998	Н	L, 6-11
5/14/1999	Α	L, 2-7
5/15/1999	A	W, 13-8
5/16/1999	A	L, 4-6
5/20/1999	N N	L, 0-10
5/5/2000	H	L, 0-10
5/6/2000	H	L, 0-3
	H	
5/7/2000		W, 7-4
3/30/2001	Α	L, 2-6
3/31/2001	A	L, 5-9
4/1/2001	Α	W, 9-5
5/7/2004	Н	W, 10-3
5/8/2004	Н	L, 8-11
5/9/2004	Н	L, 4-15
5/6/2005	Α	L, 5-6
5/7/2005	Α	W, 7-1
5/8/2005	Α	L, 3-8
3/17/2006	Н	W, 8-2
3/18/2006	Н	W, 6-3
3/19/2006	Н	L, 2-5
3/23/2007	А	W, 16-2
3/24/2007	А	W, 6-5
3/25/2007	Α	T, 9-9
5/3/2008	Н	L, 1-3
5/3/2008	H	L, 5-12
5/4/2008	Н	L, 8-9
3/13/2009	A	L, 3-5
	A	
3/15/2009		W, 5-2 (7)
3/15/2009	A	L, 1-3 (7)
5/14/2010	H	W, 11-9
5/15/2010	H	W, 9-4
5/16/2010	Н.	W, 6-4
4/28/2011	A	L, 5-9
4/29/2011	А	L, 4-12
4/30/2011	A	L, 4-8
4/20/2012	Н	L, 4-5
4/21/2012	Н	W, 8-1

4/22/2012	Н	W, 7-6
4/5/2013	Α	L, 1-11
4/6/2013	Α	L, 1-9
4/7/2013	Α	L, 4-11
3/27/2015	Α	W, 5-4 (12)
3/28/2015	Α	L, 3-7
3/29/2015	Α	W, 12-10 (11)
11 1 1 1	07 1 45 47	

at Lexington: UK trails 15-17 at Baton Rouge: UK trails 9-27-1 Neutral: tied 2-2

MIAMI (OHIO)

(UK leads 23-15)

LOK leads 5	3-T2)	
5/6/1904	Α	L, 3-4
5/12/1904	Н	W, 5-3
4/19/1906	Н	W, 12-6
5/28/1907	Н	W, 2-1
5/27/1909	Н	W, 3-1
4/16/1914	Н	W, 8-7
4/23/1915	Н	W, 7-6
4/24/1915	Н	L, 1-2
4/6/1917	Н	W, 5-1
4/27/1918	Α	n/a
4/25/1919	Н	L, 0-4
1919 H		W, 7-5
4/16/1920	Н	W, 11-2
5/7/1920	Α	W, 4-0
4/14/1922	Н	W, 10-3
3/31/1930	Н	W, 3-2
4/29/1930	Α	L, 3-8
4/23/1931	Α	L, 6-7
4/1/1968	Α	L, 0-2
4/1/1969	Α	L, 1-4
3/31/1971	A	L, 1-9
3/19/1974	N	W, 6-3
3/22/1974	N	L, 3-4
4/30/1974	Н	W, 6-0
4/29/1975		L, 0-2
4/29/1975		L, 1-2
4/7/1981	Н	W, 6-5
4/7/1981	Н	W, 6-2
3/6/1987	Н	W, 4-1
3/6/1987	Н	W, 5-3
4/6/1989	Н	W, 6-5
3/16/1999	Н	W, 13-2
3/7/2000	Н	W, 9-3
4/11/2001	Α	L, 10-11
3/1/2002	Н	L, 2-3
3/2/2002	Н	W, 6-3
3/15/2005	N	L, 5-6
2/20/2011	N	L, 1-3
4/27/2016	H	W, 11-1
and the section of a rest of the	I/ I I- O4 O	

at Lexington: UK leads 21-3 at Oxford: UK trails 1-7 Neutral: Miami leads 2-1

MISSISSIPPI STATE

5/3/1987

(UK trails :	37-57)	
3/19/1984	Н	W, 11-4
5/13/1925	Α	L, 0-9
5/14/1925	Α	L, 3-9
5/17/1926	Н	W, 6-2
5/18/1926	Н	W, 12-1
5/1/1931	Α	L, 3-6
5/2/1931	Α	L, 3-17
4/13/1934	А	L, 7-9
4/14/1934	Α	L, 4-11
5/27/1949	Α	L, 3-6
5/28/1949	А	L, 2-7
5/31/1949	Н	W, 4-3
1949	N	W, 2-0
6/1/1949	Н	L, 5-7
1979	Α	L, 5-6
3/4/1980	Α	W, 9-4
3/5/1980	А	L, 0-10
1981	Α	W, 3-2
1981	Α	L, 2-3
4/26/1986	Α	L, 2-10
4/26/1986	Α	L, 6-13
4/26/1986	Α	W, 6-3
5/2/1987	Н	W, 2-1
5/2/1987	Н	W, 10-7
5/3/1987	Н	W, 5-3

4/30/1988	Α	L, 6-8
4/30/1988	А	W, 10-4
5/1/1988	Α	L, 7-10
5/13/1988	A	L, 5-6
4/29/1989	Н	L, 8-12
4/29/1989	Н	W, 6-3
4/30/1989	H .	L, 16-28
3/24/1990	Α .	L, 0-3
3/24/1990	A	L, 2-9
3/25/1990	A	L, 0-8
3/30/1991	H	W, 21-9 W, 4-1
3/31/1991	H H	L, 3-4
4/1/1994	H	L, 3-4
4/2/1994	Н Н	L, 12-13
4/3/1994	Н	L, 13-16
3/31/1995	A	W, 5-3
4/1/1995	A	L, 5-7
4/2/1995	A	L, 7-13
3/16/1996	A	L, 5-9
3/17/1996	Α	L, 11-18
3/23/1996	Α	L, 5-7
5/17/1996	N	W, 4-1
3/14/1997	Н	L, 5-6
3/15/1997	Н	L, 4-14
3/16/1997	Н	W, 14-10
4/10/1998	Α	L, 2-3
4/11/1998	Α	W, 3-2
4/12/1998	Α	W, 12-9
3/26/1999	Н	W, 12-6
3/27/1999	Н	L, 5-10
3/28/1999	Н	L, 6-11
3/17/2000	Н	L, 6-9
3/18/2000	H .	L, 6-7
4/20/2001	A	L, 4-10
4/21/2001	A	L, 4-9
4/22/2001	A	L, 7-8
3/23/2002	H	L, 2-4
3/24/2002	H H	W, 8-7 L, 3-13
4/4/2003	A	L, 3-13
4/5/2003	A	W, 8-2
4/9/2004	Н	W, 10-9
4/10/2004	Н	L, 8-10
4/11/2004	H	L, 3-12
4/22/2005	A	L, 4-12
4/23/2005	A	W, 12-5
4/24/2005	A	L, 2-3
5/12/2006	Н	W, 18-5
5/13/2006	Н	W, 3-2
5/14/2006	Н	W, 10-9
3/30/2007	Α	L, 7-10
3/31/2007	Α	W, 10-6
4/1/2007	Α	L, 4-5
4/17/2009	Α	W, 5-4
4/18/2009	Α	L, 3-4
4/19/2009	Α	VV, 22-17
5/17/2012	A	L, 1-3
5/18/2012	A	L, 3-4
5/19/2012	A	L, 3-11
5/22/2012	N	W, 5-1
5/24/2012	N N	L, 1-2
3/22/2013	H	L, 4-8
3/23/2013	H	W, 3-2
3/24/2013 5/22/2014	H	W,4-3 W, 7-6 (12)
3/20/2015	N H	
3/20/2015	H H	W, 10-2 W, 9-7
3/22/2015	H	L, 5-12
at Lavington: I	IV loade 20 10	

at Lexington: UK leads 20-19 at Starkville: UK trails 12-37 Neutral: UK leads 4-1

MISSOURI

(UK leads 7-6)

3/19/1984	Н	W, 11-4
5/16/2013	Α	L, 2-4
5/17/2013	Α	L, 3-4
5/18/2013	Α	W, 5-1
4/11/2014	Н	L, 7-8
4/12/2014	Н	W, 12-0
4/13/2014	Н	L, 3-8
5/14/2015	Α	W, 1-0
5/15/2015	Α	L, 3-6

5/16/2015	Α	W, 8-2
5/19/2016	Н	L, 3-9
5/20/2016	Н	W, 2-1
5/21/2016	Н	W, 7-2
at Lexington: t	ied 4-3	

MURRAY STATE

at Columbia: tied 3-3

DIA	16
-6)	
Н	L, 8-9
Α	L, 7-9
Α	L, 2-5
Α	W, 21-9
Н	W, 7-5
Α	L, 7-12
Н	W, 20-3
Н	W, 10-9
Н	W, 9-1
Н	W, 8-1
Н	W, 9-3
Н	W, 3-2
Н	W, 8-5
Α	W, 4-3
Α	W, 6-3
Н	W, 7-6
Н	W, 2-1
Α	L, 3-7
Н	W, 11-5
Α	L, 3-4 (12)
Н	W, 4-1
Н	W, 4-3
Н	W, 11-1
Α	W, 4-1
	H A A A H H H H A A H H H H H H H H H H

at Lexington: UK leads 14-1 at Murray: UK trails 2-4 at Paducah: UK leads 3-1

NORTH CAROLINA

LUK trails (J-1J	
4/19/1910	Α	L, 0-1
at Chapel Hilli:	UK trails 0-1	

NORTH. KENTUCKY

(UK leads 11-1)

for leads 1	J	
4/26/1972	Α	W, 8-0
5/3/1972	Н	W, 5-1
4/4/1974	Н	W, 8-0
1979	Α	W, 10-2
1979	Н	W, 3-2
1979	Н	W, 16-8
1980	Н	W, 9-5
4/19/2005	Н	W, 10-4
3/7/2015	Н	W, 6-0
3/8/2015	Н	W, 7-6
3/8/2015	Н	W, 9-4
5/12/2015	Н	W, 9-1
3/29/2016	Н	L, 4-5
and the color of a section of the	11/11-04	

at Lexington: UK leads 9-1 at Highland Heights: UK leads 2-0

OLD DOMINION

(UK leads 2	:-1J	
2/25/1996	N	W, 12-8
2/20/1999	N	L, 3-6
2/22/2014	Α	W, 7-5
at Norfolk: UK	leads 1-0	
Neutral: Tied 1	-1	

OLE MISS

(UK trails 31-50)

5/15/1925	Α	L, 0-2
4/23/1941	Α	L, 2-28
4/19/1986	Н	L, 9-11
4/19/1986	Н	L,3-10
4/20/1986	Н	L, 4-5
4/25/1987	Α	L, 5-6
4/25/1987	Α	L, 3-7
4/26/1987	Α	W, 14-8
4/22/1988	Н	W, 9-5
4/22/1988	Н	W, 7-6

4/23/1988	Н	W, 9-4
4/22/1989	A	L, 3-4
4/23/1989	A	W, 9-5
4/24/1989	Α	L, 4-6
4/14/1990	Н	W, 5-4
4/14/1990	H	W, 10-2
4/15/1990	Н	L, 2-9
4/13/1991	A	L, 0-9
	A	
4/14/1991		L, 3-4
3/25/1994	A	W, 6-3
3/26/1994	A	L, 2-13
3/24/1995	Н	L, 0-5
3/25/1995	Н	W, 15-9
3/26/1995	Н	L, 12-14
3/10/1996	Н	W, 2-1
3/11/1996	Н	W, 5-3
3/12/1996	Н	W, 8-0
3/7/1997	A	W, 1-0
3/8/1997	A	L, 2-8
3/9/1997	A	L, 4-10
3/13/1998	H	
		L, 1-8
3/14/1998	H	W, 7-6
3/15/1998	H	L, 8-21
3/19/1999	Α	L, 6-7
3/20/1999	A	L, 1-9
3/21/1999	Α	L, 2-3
3/31/2000	Н	W, 6-5
4/1/2000	Н	L, 5-8
4/2/2000	Н	W, 3-0
3/9/2001	A	W, 6-0
3/10/2001	A	L, 3-5
3/11/2001	A	W, 7-6
3/30/2002	Н	
3/30/2002	H	L, 4-5
3/31/2002	H	L, 2-12
3/14/2003	Α	L, 2-3 (10)
3/15/2003	A	L, 2-9
3/16/2003	A	L, 5-7
5/5/2006	Н	W, 8-3
5/6/2006	Н	W, 3-2
5/7/2006	Н	W, 6-1
5/11/2007	A	W, 8-1
5/12/2007	Α	L, 2-9
5/13/2007	A	W, 9-7
5/15/2008	H	W, 12-4
5/16/2008	H	W, 9-0
5/17/2008	H	L, 5-9
5/22/2008	N	L, 7-8
4/3/2009	A	L, 3-4
4/4/2009	A	L, 3-10
4/5/2009	Α	L, 0-8
3/19/2010	Н	L, 0-9
3/20/2010	Н	L, 6-7
3/21/2010	Н	W, 12-3
4/15/2011	A	L, 2-3
4/16/2011	A	L, 10-12
4/17/2011	A	L, 10-12 L, 5-6
		L, 3-0
4/6/2012	H	W, 3-2
4/7/2012	H	L, 3-9
4/8/2012	Н	W, 8-3
5/22/2012	N	W, 2-0
4/25/2013	Α	W, 3-2
4/26/2013	Α	L, 5-11
4/27/2013	Α	W, 5-4
5/21/2013	N	L, 1-4
4/25/2014	H	L, 4-12
4/26/2014	Н	L, 5-18
4/27/2014	H	L, 6-9
5/12/2016	Α	L, 1-3
5/13/2016	A	L, 2-14
5/14/2016	Α	L, 5-7
at Levinaton	· cariae tiad 18-18	

at Lexington: series tied 18-18 at Oxford: UK trails 10-29 Neutral: UK trails 1-2

SOUTH CAROLINA

(UK trails 36-49)

3/25/1959	Α	W, 12-7
3/26/1959	Α	L, 1-2
3/19/1964	N	L, 1-8 (8)
3/15/1967	Α	L, 0-4
3/15/1977		L, 5-14
5/9/1992	Α	L, 4-11
5/9/1992	Α	L, 3-4

5/10/1992	Α	L, 5-16
5/15/1993	Н	L, 1-3
5/15/1993	Н	W, 4-2
5/16/1993	Н	L, 8-10
5/13/1994	A	W, 2-0
5/14/1994	Α	L, 8-9
5/15/1994	Α	W, 4-2
5/19/1994	Н	W, 6-5
5/12/1995	Н	L, 3-4
	Н	W, 12-10
5/13/1995		VV, 12-10
5/14/1995	Н	W, 22-11
5/18/1995	N	W, 6-2
5/10/1996	Н	W, 8-3
5/11/1996	Н	W, 6-1
5/12/1996	Н	W, 4-2
5/9/1997	A	W, 7-5
5/10/1997	A	L, 5-12
5/11/1997	Α	W, 5-0
5/8/1998	Н	W, 8-7
5/9/1998	Н	W, 15-14
5/10/1998	Н	L, 6-17
5/1/1999	A	W, 11-10
5/2/1999	Α	W, 5-4
5/2/1999	A	W, 7-4
4/22/2000	H	L, 5-15
4/22/2000	H	L, 10-11
4/23/2000	Н	L, 6-18
5/17/2000	N	W, 6-4
5/19/2000	N	L, 5-12
5/4/2001	A	L, 0-11
5/5/2001	A	L, 0-10
5/6/2001	Α	L, 3-12
4/26/2002	Н	L, 4-6 (10)
4/28/2002	Н	L, 4-6
4/28/2002	H	L, 6-12
5/2/2003	A	L, 4-5
5/3/2003	Α	L, 2-7
5/4/2003	Α	L, 0-5
4/16/2004	Н	W, 6-3
4/17/2004	Н	W, 11-6
4/18/2004	Н	L, 3-5
5/20/2005	Α	L, 7-9
5/21/2005	Α	L, 9-12
5/22/2005	Α	L, 1-12
	Н	W, 10-9
4/21/2006		
4/22/2006	Н	W,15-12
4/23/2006	Н	W, 12-9
5/24/2006	N	L, 2-4
5/4/2007	Α	L, 1-8
5/5/2007	A	W, 8-4
5/6/2007	A	L, 6-13
3/28/2008	Α	W, 15-3
3/29/2008	Α	L, 13-7
3/30/2008	Α	L, 6-2
3/28/2009	Н	L, 19-20
		L, 13-20
3/28/2009	H	W, 5-4
3/29/2009	Н	L, 2-4
5/7/2010	Н	L, 9-13
5/8/2010	Н	W, 2-1
5/9/2010	H	W, 9-3
		1,40
4/1/2011	A	L, 1-3
4/2/2011	Α	L, 3-4
4/3/2011	Α	L, 1-4
3/16/2012	Н	W, 4-3
3/17/2012	Н	W, 4-3
	Н	
3/18/2012		W, 6-3
4/20/2013	A	L, 2-5
4/20/2013	Α	L. 6-7 (11)
4/21/2013	Α	L, 1-3
3/21/2014	Н	W, 13-5
3/22/2014	H	W, 2-1
3/23/2014	Н	L, 3-8
3/13/2015	Α	L, 1-10
3/14/2015	Α	L, 3-4
3/15/2015	A	L, 4-6 (10)
	Н	
5/6/2016		L, 5-10
5/7/2016	Н	W, 6-0
5/8/2016	Н	W, 5-4 (12)
		;

at Lexington: UK leads 24-16 at Columbia: UK trails 10-29 Neutral: UK trails 2-3

ST. JOSEPH'S

(UK leads 2-1)

4/11/1968	Н	L, 12-13
4/3/1969	Н	W, 4-2
2/21/2014	N	W, 16-2
at Lexington: T	ied 1-1	
Neutral: UK lea	ads 1-0	

L, 1-6

TENNESSEE

(UK trails 148-154)

5/22/1909	A	L, 1-6
5/22/1909	Α	L, 4-9
4/22/1910	Α	L, 12-15
4/23/1910	Α	L, 1-5
4/23/1910	A	W, 6-4
		VV, U-4
4/8/1914	Н	W, 7-0
5/1/1914	Α	W, 10-1
5/2/1914	A	L, 2-6
4/16/1915	Α	W, 12-0
		VV, 12-0
4/17/1915	Α	L, 7-8
4/30/1915	Н	W, 7-4
5/1/1915	Н	W, 15-2
4/28/1916	A	L, 4-7
4/29/1916	A	W, 7-4
4/4/1917	Н	W, 1-0
4/19/1918	Н	L, 3-8
5/25/1918	Α	n/a
5/26/1918	Α	n/a
4/18/1919	Н	W, 10-3
4/19/1919	Н	W, 11-0
5/21/1919	Α	W, 11-3
5/22/1919	Α	W, 13-10
4/30/1920	Н	W, 3-0
5/1/1920		W, 0 0
	Н .	W, 7-1
5/13/1921	A	L, 7-8
5/18/1922	Н	W, 10-7
5/19/1922	Н	W, 7-3
5/7/1923	A	W, 6-3
5/8/1923	Α	W, 6-1
5/12/1924	A	L, 1-5
5/13/1924	Α	W, 5-1
5/5/1927	Н	L, 0-6
5/6/1927	Α	W, 9-5
4/6/1928		VV, 3-5
	Α	L, 3-5
5/10/1929	Н	W, 11-1
5/11/1929	Н	W, 5-4 (10)
0/11/1020	П	
4/22/1939		
4/22/1939	Н	W, 18-5
4/22/1939 5/20/1939	H A	W, 18-5 L, 6-7
4/22/1939 5/20/1939 4/26/1940	H A H	W, 18-5 L, 6-7 W, 9-8
4/22/1939 5/20/1939 4/26/1940 4/27/1940	H A H H	W, 18-5 L, 6-7 W, 9-8 L, 4-17
4/22/1939 5/20/1939 4/26/1940	H A H	W, 18-5 L, 6-7 W, 9-8
4/22/1939 5/20/1939 4/26/1940 4/27/1940	H A H H	W, 18-5 L, 6-7 W, 9-8 L, 4-17 W, 8-7
4/22/1939 5/20/1939 4/26/1940 4/27/1940 5/21/1940 5/22/1940	H A H H A	W, 18-5 L, 6-7 W, 9-8 L, 4-17 W, 8-7 W, 19-5
4/22/1939 5/20/1939 4/26/1940 4/27/1940 5/21/1940 5/22/1940 4/26/1941	H A H H A A	W, 18-5 L, 6-7 W, 9-8 L, 4-17 W, 8-7 W, 19-5 L, 1-8
4/22/1939 5/20/1939 4/26/1940 4/27/1940 5/21/1940 5/22/1940 4/26/1941 4/26/1941	H A H A A A A	W, 18-5 L, 6-7 W, 9-8 L, 4-17 W, 8-7 W, 19-5 L, 1-8 W, 4-2
4/22/1939 5/20/1939 4/26/1940 4/27/1940 5/21/1940 5/22/1940 4/26/1941	H A H A A A A H	W, 18-5 L, 6-7 W, 9-8 L, 4-17 W, 8-7 W, 19-5 L, 1-8
4/22/1939 5/20/1939 4/26/1940 4/27/1940 5/21/1940 5/22/1940 4/26/1941 4/26/1941	H A H A A A A	W, 18-5 L, 6-7 W, 9-8 L, 4-17 W, 8-7 W, 19-5 L, 1-8 W, 4-2 L, 6-15 W, 6-3
4/22/1939 5/20/1939 4/26/1940 4/27/1940 5/21/1940 5/22/1940 4/26/1941 4/26/1941 5/16/1941	H A H A A A A H	W, 18-5 L, 6-7 W, 9-8 L, 4-17 W, 8-7 W, 19-5 L, 1-8 W, 4-2 L, 6-15 W, 6-3
4/22/1939 5/20/1939 4/26/1940 4/27/1940 5/21/1940 5/22/1940 4/26/1941 4/26/1941 5/16/1941 5/17/1941 4/24/1942	H A H A A A A H H H H	W, 18-5 L, 6-7 W, 9-8 L, 4-17 W, 8-7 W, 19-5 L, 1-8 W, 4-2 L, 6-15 W, 6-3 L, 5-11
4/22/1939 5/20/1939 4/26/1940 4/27/1940 5/21/1940 5/22/1940 4/26/1941 4/26/1941 5/16/1941 5/17/1941 4/24/1942 4/25/1942	H A H A A A A H H H H H H H	W, 18-5 L, 6-7 W, 9-8 L, 4-17 W, 8-7 W, 19-5 L, 1-8 W, 4-2 L, 6-15 W, 6-3 L, 5-11 W, 3-2
4/22/1939 5/20/1939 4/26/1940 4/27/1940 5/22/1940 5/22/1940 4/26/1941 4/26/1941 5/16/1941 5/17/1941 4/24/1942 4/25/1942 5/9/1947	H A H A A A A H H H A A A A A A A A A A	W, 18-5 L, 6-7 W, 9-8 L, 4-17 W, 8-7 W, 19-5 L, 1-8 W, 4-2 L, 6-15 W, 6-3 L, 5-11 W, 3-2 L, 2-12
4/22/1939 5/20/1939 4/26/1940 4/27/1940 5/22/1940 4/26/1941 4/26/1941 5/16/1941 5/16/1941 5/17/1941 4/24/1942 4/25/1942 5/9/1947 5/10/1947	H A H H A A A H H H H A A A A A A A A A	W, 18-5 L, 6-7 W, 9-8 L, 4-17 W, 8-7 W, 19-5 L, 1-8 W, 4-2 L, 6-15 W, 6-3 L, 5-11 W, 3-2 L, 2-12 L, 2-12
4/22/1939 5/20/1939 4/26/1940 4/27/1940 5/22/1940 5/22/1940 4/26/1941 4/26/1941 5/16/1941 5/17/1941 4/24/1942 4/25/1942 5/9/1947	H A H A A A A H H H A A A A A A A A A A	W, 18-5 L, 6-7 W, 9-8 L, 4-17 W, 8-7 W, 19-5 L, 1-8 W, 4-2 L, 6-15 W, 6-3 L, 5-11 W, 3-2 L, 2-12
4/22/1939 5/20/1939 4/26/1940 4/27/1940 5/22/1940 4/26/1941 4/26/1941 5/16/1941 5/16/1941 5/17/1941 4/24/1942 4/25/1942 5/9/1947 5/10/1947	H A H H A A A H H H H A A A A A A A A A	W, 18-5 L, 6-7 W, 9-8 L, 4-17 W, 8-7 W, 19-5 L, 1-8 W, 4-2 L, 6-15 W, 6-3 L, 5-11 W, 3-2 L, 2-12 L, 2-2 L, 2-3 L, 5-6
4/22/1939 5/20/1939 4/26/1940 4/27/1940 5/22/1940 5/22/1940 4/26/1941 5/16/1941 5/17/1941 4/24/1942 4/25/1942 5/9/1947 5/10/1947 5/23/1947 5/24/1947	H A H A A A H H H A A A H H H H	W, 18-5 L, 6-7 W, 9-8 L, 4-17 W, 19-5 L, 1-8 W, 4-2 L, 6-15 W, 6-3 L, 5-11 W, 3-2 L, 2-12 L, 2-2 L, 2-6 W, 6-2
4/22/1939 5/20/1939 4/26/1940 4/27/1940 5/22/1940 5/22/1940 4/26/1941 5/16/1941 5/16/1941 4/26/1941 4/26/1941 4/26/1942 4/25/1942 5/9/1947 5/10/1947 5/23/1947 5/23/1947 5/23/1947	H A H A A A A H H H H H H H H H H H H H	W, 18-5 L, 6-7 W, 9-8 L, 4-17 W, 8-7 W, 19-5 L, 1-8 W, 4-2 L, 6-15 W, 6-3 L, 5-11 W, 3-2 L, 2-12 L, 2-3 L, 5-6 W, 6-2 W, 6-3 W,
4/22/1939 5/20/1939 4/26/1940 4/26/1940 5/22/1940 5/22/1940 5/22/1940 4/26/1941 5/16/1941 5/17/1941 5/17/1941 5/17/1947 5/10/1947 5/23/1947 5/24/1947 5/24/1948 5/15/1948	H A H A A A A A A A A A A A A A A A A A	W, 18-5 L, 6-7 W, 9-8 L, 4-17 W, 8-7 W, 19-5 L, 1-8 W, 4-2 L, 6-15 W, 6-3 L, 5-11 W, 3-2 L, 2-12 L, 2-3 L, 5-6 W, 6-2 W, 6-2 W, 6-2 W, 6-2 W, 6-2 W, 6-2 W, 6-2 W, 6-1
4/22/1939 5/20/1939 4/26/1940 4/27/1940 5/22/1940 5/22/1940 4/26/1941 5/16/1941 5/16/1941 5/16/1941 5/16/1941 5/16/1942 5/16/1941 5/16/1942 5/16/1942 5/16/1942 5/16/1943 5/16/1943 5/16/1943 5/16/1943 5/16/1943 5/16/1943 5/16/1943 5/16/1943 5/16/1943 5/16/1943 5/16/1943 5/16/1943	H A H H H H H H H H A A	W, 18-5 L, 6-7 W, 9-8 L, 4-17 W, 8-7 W, 19-5 L, 1-8 W, 4-2 L, 6-15 W, 6-3 L, 5-11 W, 3-2 L, 2-12 L, 2-2 U, 2-3 U, 14-1 W, 14-1 W, 14-1 W, 14-1
4/22/1939 5/20/1939 4/26/1940 4/27/1940 5/22/1940 5/22/1940 4/26/1941 5/16/1941 5/16/1941 5/16/1941 5/19/1947 5/10/1947 5/10/1947 5/10/1947 5/10/1947 5/10/1947 5/10/1947 5/10/1947 5/10/1947 5/10/1947 5/10/1948 5/15/1948 5/15/1948 5/15/1948	H A H A A A A A A A A A A A A A A A A A	W, 18-5 L, 6-7 W, 9-8 L, 4-17 W, 8-7 W, 19-5 L, 1-8 W, 4-2 L, 6-15 W, 6-3 L, 5-11 W, 3-2 L, 2-12 L, 2-3 L, 5-6 W, 6-2 W, 14-1 W, 6-1 W, 15-7 W, 11-3
4/22/1939 5/20/1939 4/26/1940 4/27/1940 5/22/1940 5/22/1940 4/26/1941 5/16/1941 5/16/1941 5/16/1941 5/19/1947 5/10/1947 5/10/1947 5/10/1947 5/10/1947 5/10/1947 5/10/1947 5/10/1947 5/10/1947 5/10/1947 5/10/1948 5/15/1948 5/15/1948 5/15/1948	H A H A A A H H H H H H A A A A A A A A	W, 18-5 L, 6-7 W, 9-8 L, 4-17 W, 8-7 W, 19-5 L, 1-8 W, 4-2 L, 6-15 W, 6-3 L, 5-11 W, 3-2 L, 2-12 L, 2-3 L, 5-6 W, 6-2 W, 14-1 W, 6-1 W, 15-7 W, 11-3
4/22/1939 5/20/1939 4/26/1940 4/27/1940 5/22/1940 5/22/1940 4/26/1941 5/16/1941 5/16/1941 5/16/1942 4/25/1942 5/9/1947 5/10/1947 5/10/1947 5/10/1947 5/10/1947 5/10/1947 5/10/1947 5/10/1948 5/15/1948 5/15/1948 5/15/1948 5/15/1948	H A H A A A A H H H H H A A A H H H A A H	W, 18-5 L, 6-7 W, 9-8 L, 4-17 W, 8-7 W, 19-5 L, 1-8 W, 4-2 L, 6-15 W, 6-3 L, 5-11 W, 3-2 L, 2-12 L, 2-3 L, 5-6 W, 6-2 W, 14-1 W, 6-1 W, 15-7 W, 11-3 W, 5-4
4/22/1939 5/20/1939 4/26/1940 4/26/1940 5/22/1940 5/22/1940 5/22/1940 5/26/1941 5/16/1941 5/16/1941 5/17/1941 5/16/1947 5/10/1947 5/23/1947 5/23/1947 5/24/1947 5/24/1947 5/24/1949 5/24/1948 5/24/1948 5/24/1948 5/24/1949 5/13/1949	H A A A A A H H H A A A H H H A A A H H H A A A H H H A A A H H H A A A H H H A A A A H H H H A A A A H H H H A A A A H H H H A A A A H H H H A A A A A H H H H A A A A A H H H H H A A A A A A H H H H H A	W, 18-5 L, 6-7 W, 9-8 L, 4-17 W, 8-7 W, 19-5 L, 1-8 W, 4-2 L, 6-15 W, 6-3 L, 5-11 W, 3-2 L, 2-12 L, 2-3 L, 5-6 W, 6-2 W, 14-1 W, 6-1 W, 15-7 W, 11-3 W, 5-4 W, 8-3
4/22/1939 5/20/1939 4/26/1940 4/26/1940 5/22/1940 5/22/1940 5/22/1940 5/26/1941 5/16/1941 5/16/1941 5/16/1941 5/16/1941 5/16/1941 5/10/1947 5/23/1947 5/24/1948 5/22/1948 5/22/1948 5/13/1949 5/20/1949	H A A A A H H H A A A H H H A A A H H A A A A H H A	W, 18-5 L, 6-7 W, 9-8 L, 4-17 W, 8-7 W, 19-5 L, 1-8 W, 4-2 L, 6-15 W, 6-3 L, 5-11 W, 3-2 L, 2-12 L, 2-3 L, 5-6 W, 6-2 W, 14-1 W, 15-7 W, 11-3 W, 5-4 W, 8-3 W, 4-2
4/22/1939 5/20/1939 4/26/1940 4/27/1940 5/22/1940 5/22/1940 4/26/1941 5/16/1941 5/16/1941 5/16/1941 5/16/1941 5/16/1942 5/21/1942 5/21/1942 5/21/1943 5/22/1943 5/22/1948 5/22/1948 5/22/1948 5/22/1949 5/22/1949 5/22/1949 5/22/1949	H A A A A A A A A A A A A A A A A A A A	W, 18-5 L, 6-7 W, 9-8 L, 4-17 W, 8-7 W, 19-5 L, 1-8 W, 4-2 L, 6-15 W, 6-3 L, 5-11 W, 3-2 L, 2-12 L, 2-3 L, 5-6 W, 6-2 W, 14-1 W, 15-7 W, 11-3 W, 5-4 W, 8-3 W, 4-2 L, 8-10
4/22/1939 5/20/1939 4/26/1940 4/26/1940 5/22/1940 5/22/1940 5/22/1940 5/26/1941 5/16/1941 5/16/1941 5/16/1941 5/16/1941 5/16/1941 5/10/1947 5/23/1947 5/24/1948 5/22/1948 5/22/1948 5/13/1949 5/20/1949	H A A A A H H H A A A H H H A A A H H A A A A H H A	W, 18-5 L, 6-7 W, 9-8 L, 4-17 W, 8-7 W, 19-5 L, 1-8 W, 4-2 L, 6-15 W, 6-3 L, 5-11 W, 3-2 L, 2-12 L, 2-3 L, 5-6 W, 6-2 W, 14-1 W, 15-7 W, 11-3 W, 5-4 W, 8-3 W, 4-2
4/22/1939 5/20/1939 4/26/1940 4/27/1940 5/22/1940 5/22/1940 4/26/1941 5/16/1941 5/16/1941 5/16/1941 5/16/1941 5/16/1942 5/21/1942 5/21/1942 5/21/1943 5/22/1943 5/22/1948 5/22/1948 5/22/1948 5/22/1949 5/22/1949 5/22/1949 5/22/1949	H A A A A A A A A A A A A A A A A A A A	W, 18-5 L, 6-7 W, 9-8 L, 4-17 W, 8-7 W, 19-5 L, 1-8 W, 4-2 L, 6-15 W, 6-3 L, 5-11 W, 3-2 L, 2-12 L, 2-3 L, 5-6 W, 6-2 W, 14-1 W, 15-7 W, 11-3 W, 5-4 W, 8-3 W, 4-2 L, 8-10
4/22/1939 5/20/1939 4/26/1940 4/27/1940 5/22/1940 4/27/1940 5/22/1940 4/26/1941 5/16/1941 5/16/1941 5/17/1941 4/24/1942 4/25/1942 5/9/1947 5/10/1947 5/10/1947 5/10/1947 5/10/1949 5/10/1950 5/13/1950	H A H H A A A H H H H H A A H H H H H H	W, 18-5 L, 6-7 W, 9-8 L, 4-17 W, 8-7 W, 19-5 L, 1-8 W, 4-2 L, 6-15 W, 6-3 L, 5-11 W, 3-2 L, 2-12 L, 2-3 L, 5-6 W, 6-2 W, 14-1 W, 6-1 W, 15-7 W, 11-3 W, 5-4 W, 8-3 W, 4-2 L, 8-10 W, 11-10 W, 7-6
4/22/1939 5/20/1939 4/26/1940 4/26/1940 5/22/1940 5/22/1940 5/22/1940 5/22/1941 5/16/1941 5/16/1941 5/16/1941 5/16/1942 5/20/1942 5/9/1947 5/10/1947 5/23/1947 5/23/1947 5/23/1948 5/22/1948 5/23/1949 5/23/19	H A A A A A A A A A A A A A A A A A A A	W, 18-5 L, 6-7 W, 9-8 L, 4-17 W, 8-7 W, 19-5 L, 1-8 W, 4-2 L, 6-15 W, 6-3 L, 5-11 W, 3-2 L, 2-12 L, 2-3 L, 5-6 W, 6-2 W, 14-1 W, 6-1 W, 15-7 W, 11-3 W, 5-4 W, 8-3 W, 4-2 L, 8-10 W, 11-10 W, 11-7 W, 11-7
4/22/1939 5/20/1939 4/26/1940 4/26/1940 5/21/1940 5/22/1940 5/22/1940 4/26/1941 5/16/1941 5/16/1941 5/16/1941 5/16/1941 5/16/1941 5/16/1941 5/16/1942 5/26/1942 5/9/1947 5/10/1947 5/12/1948 5/22/1948 5/22/1948 5/22/1948 5/22/1949 5/21/1949 5/22/1949 5	H A A A A H H A A A A A A A A A A A A A	W, 18-5 L, 6-7 W, 9-8 L, 4-17 W, 8-7 W, 19-5 L, 1-8 W, 4-2 L, 6-15 W, 6-3 L, 5-11 W, 3-2 L, 2-12 L, 2-3 L, 5-6 W, 6-2 W, 14-1 W, 15-7 W, 11-3 W, 5-4 W, 8-3 W, 4-2 L, 8-10 W, 11-10 W, 71-6 W, 7-5 W, 9-5
4/22/1939 5/20/1939 4/26/1940 4/27/1940 5/22/1940 5/22/1940 4/26/1941 5/17/1941 5/17/1941 5/17/1941 4/24/1942 4/25/1942 5/19/1947 5/19/1947 5/19/1947 5/19/1948 5/19/1949 5/19/1949 5/19/1949 5/19/1949 5/19/1949 5/19/1950 5/19/1950 5/19/1950	H A A A A H H A A A A H H A A A A H H H A	W, 18-5 L, 6-7 W, 9-8 L, 4-17 W, 8-7 W, 19-5 L, 1-8 W, 4-2 L, 6-15 W, 6-3 L, 5-11 W, 3-2 L, 2-12 L, 2-3 L, 5-6 W, 6-2 W, 14-1 W, 6-1 W, 15-7 W, 11-3 W, 5-4 W, 8-3 W, 4-2 L, 8-10 W, 11-10 W, 7-6 W, 5-4 W, 9-5 L, 0-8
4/22/1939 5/20/1939 4/26/1940 4/26/1940 5/21/1940 5/22/1940 5/22/1940 4/26/1941 5/16/1941 5/16/1941 5/16/1941 5/16/1941 5/16/1941 5/16/1941 5/16/1942 5/26/1942 5/9/1947 5/10/1947 5/12/1948 5/22/1948 5/22/1948 5/22/1948 5/22/1949 5/21/1949 5/22/1949 5	H A A A A H H A A A A A A A A A A A A A	W, 18-5 L, 6-7 W, 9-8 L, 4-17 W, 8-7 W, 19-5 L, 1-8 W, 4-2 L, 6-15 W, 6-3 L, 5-11 W, 3-2 L, 2-12 L, 2-3 L, 5-6 W, 6-2 W, 14-1 W, 6-1 W, 15-7 W, 8-3 W, 4-2 L, 8-10 W, 11-10 W, 7-6 W, 5-4 W, 9-5 L, 0-8 L, 2-9 L, 0-8 L, 2-9
4/22/1939 5/20/1939 4/26/1940 4/27/1940 5/22/1940 5/22/1940 4/26/1941 5/17/1941 5/17/1941 5/17/1941 4/24/1942 4/25/1942 5/19/1947 5/19/1947 5/19/1947 5/19/1948 5/19/1949 5/19/1949 5/19/1949 5/19/1949 5/19/1949 5/19/1950 5/19/1950 5/19/1950	H A A A A H H A A A A H H A A A A H H H A	W, 18-5 L, 6-7 W, 9-8 L, 4-17 W, 8-7 W, 19-5 L, 1-8 W, 4-2 L, 6-15 W, 6-3 L, 5-11 W, 3-2 L, 2-12 L, 2-3 L, 5-6 W, 6-2 W, 14-1 W, 6-1 W, 15-7 W, 11-3 W, 5-4 W, 8-3 W, 4-2 L, 8-10 W, 11-10 W, 7-6 W, 5-4 W, 9-5 L, 0-8
4/22/1939 5/20/1939 4/26/1940 4/26/1940 5/22/1940 5/22/1940 5/22/1940 5/22/1940 5/26/1941 5/16/1941 5/16/1941 5/16/1941 5/16/1947 5/10/1947 5/23/1947 5/23/1947 5/23/1947 5/23/1948 5/22/1948 5/12/1948 5/12/1949 5/12/1949 5/12/1949 5/12/1949 5/12/1949 5/12/1949 5/12/1949 5/12/1949 5/12/1949 5/12/1949 5/12/1949 5/12/1949 5/12/1950	H A H H A A A H H H H H A A A H H H H H	W, 18-5 L, 6-7 W, 9-8 L, 4-17 W, 8-7 W, 19-5 L, 1-8 W, 4-2 L, 6-15 W, 6-3 L, 5-11 W, 3-2 L, 2-12 L, 2-3 L, 5-6 W, 6-2 W, 14-1 W, 15-7 W, 11-3 W, 5-4 W, 8-3 W, 4-2 L, 8-10 W, 11-10 W, 7-6 W, 5-4 W, 9-5 L, 0-8 L, 0-9 L, 1-2
4/22/1939 5/20/1939 4/26/1940 4/26/1940 5/22/1940 5/22/1940 5/22/1940 5/22/1941 5/16/1941 5/16/1941 5/16/1941 5/16/1941 5/16/1941 5/10/1947 5/20/1945 5/22/1948 5/12/1948 5/22/1948 5/12/1949 5/22/1949 5/22/1949 5/22/1949 5/22/1949 5/22/1949 5/22/1949 5/22/1949 5/22/1949 5/22/1949 5/22/1949 5/22/1949 5/22/1949 5/22/1949 5/22/1949 5/22/1949 5/22/1950	H A A A A H H A A A A H H A A A A A A A	W, 18-5 L, 6-7 W, 9-8 L, 4-17 W, 8-7 W, 19-5 L, 1-8 W, 4-2 L, 6-15 W, 6-3 L, 5-11 W, 3-2 L, 2-12 L, 2-3 L, 5-6 W, 6-2 W, 14-1 W, 15-7 W, 11-3 W, 5-4 W, 8-3 W, 4-2 L, 8-10 W, 71-6 W, 7-6 W, 7-6 L, 0-8 L, 2-9 L, 1-2 L, 2-11
4/22/1939 5/20/1939 4/26/1940 4/26/1940 5/22/1940 5/22/1940 5/22/1940 4/26/1941 5/17/1941 5/17/1941 5/17/1941 5/17/1941 5/17/1947 5/10/1947 5/10/1947 5/10/1947 5/10/1947 5/10/1949 5/10/1949 5/10/1949 5/10/1949 5/10/1949 5/10/1949 5/10/1949 5/10/1949 5/10/1949 5/10/1949 5/10/1949 5/10/1949 5/10/1949 5/10/1949 5/10/1949 5/10/1950 5/10/1950 5/10/1950 5/11/1951 5/11/1951 5/11/1952	H A A A A A A A A A A A A A A A A A A A	W, 18-5 L, 6-7 W, 9-8 L, 4-17 W, 8-7 W, 19-5 L, 1-8 W, 4-2 L, 6-15 W, 6-3 L, 5-11 W, 3-2 L, 2-12 L, 2-3 L, 5-6 W, 6-2 W, 14-1 W, 15-7 W, 11-3 W, 5-4 W, 8-3 W, 4-2 L, 8-10 W, 11-10 W, 7-6 W, 5-4 W, 9-5 L, 0-8 L, 2-9 L, 1-12 L, 2-11 L, 1-1
4/22/1939 5/20/1939 4/26/1940 4/27/1940 5/21/1940 5/21/1940 5/22/1940 4/26/1941 5/16/1941 5/16/1941 5/16/1941 5/16/1941 5/16/1942 5/16/1942 5/16/1942 5/10/1947 5/23/1947 5/23/1947 5/24/1948 5/21/1948 5/21/1948 5/21/1949 5/21/1950 5/21/1951 5/21/1951 5/3/1952	H A H H A A A H H H H H A A A H H H H H	W, 18-5 L, 6-7 W, 9-8 L, 4-17 W, 8-7 W, 19-5 L, 1-8 W, 4-2 L, 6-15 W, 6-3 L, 5-11 W, 3-2 L, 2-12 L, 2-3 L, 5-6 W, 6-2 W, 14-1 W, 6-1 W, 15-7 W, 11-3 W, 5-4 W, 8-3 W, 4-2 L, 8-10 W, 11-10 W, 7-6 W, 5-4 W, 9-5 L, 0-8 L, 2-9 L, 1-12 L, 2-11 L, 1-14 W, 10-3
4/22/1939 5/20/1939 4/26/1940 4/26/1940 5/22/1940 5/22/1940 5/22/1940 5/22/1941 5/16/1941 5/16/1941 5/17/1941 5/17/1941 5/12/1942 5/23/1947 5/23/1947 5/23/1947 5/23/1948 5/23/1948 5/23/1948 5/23/1949 5/23/1950	H A A A A A A A A A A A A A A A A A A A	W, 18-5 L, 6-7 W, 9-8 L, 4-17 W, 8-7 W, 19-5 L, 1-8 W, 4-2 L, 6-15 W, 6-3 L, 5-11 W, 3-2 L, 2-12 L, 2-3 L, 5-6 W, 6-2 W, 14-1 W, 15-7 W, 11-3 W, 5-4 W, 9-5 L, 0-8 L, 0-12 L, 1-2 L, 1-2 L, 1-1 L, 1-4 W, 10-3 L, 5-14
4/22/1939 5/20/1939 4/26/1940 4/27/1940 5/21/1940 5/21/1940 5/22/1940 4/26/1941 5/16/1941 5/16/1941 5/16/1941 5/16/1941 5/16/1942 5/16/1942 5/16/1942 5/10/1947 5/23/1947 5/23/1947 5/24/1948 5/21/1948 5/21/1948 5/21/1949 5/21/1950 5/21/1951 5/21/1951 5/3/1952	H A H H A A A H H H H H A A A H H H H H	W, 18-5 L, 6-7 W, 9-8 L, 4-17 W, 8-7 W, 19-5 L, 1-8 W, 4-2 L, 6-15 W, 6-3 L, 5-11 W, 3-2 L, 2-12 L, 2-3 L, 5-6 W, 6-2 W, 14-1 W, 6-1 W, 15-7 W, 11-3 W, 5-4 W, 8-3 W, 4-2 L, 8-10 W, 11-10 W, 7-6 W, 5-4 W, 9-5 L, 0-8 L, 2-9 L, 1-12 L, 2-11 L, 1-14 W, 10-3
4/22/1939 5/20/1939 4/26/1940 4/26/1940 5/22/1940 5/22/1940 5/22/1940 5/22/1941 5/16/1941 5/16/1941 5/17/1941 5/17/1941 5/12/1942 5/23/1947 5/23/1947 5/23/1947 5/23/1948 5/23/1948 5/23/1948 5/23/1949 5/23/1950	H A A A A A A A A A A A A A A A A A A A	W, 18-5 L, 6-7 W, 9-8 L, 4-17 W, 8-7 W, 19-5 L, 1-8 W, 4-2 L, 6-15 W, 6-3 L, 5-11 W, 3-2 L, 2-12 L, 2-3 L, 5-6 W, 6-2 W, 14-1 W, 15-7 W, 11-3 W, 5-4 W, 9-5 L, 0-8 L, 0-12 L, 1-2 L, 1-2 L, 1-1 L, 1-4 W, 10-3 L, 5-14





Н

W, 10-7 (11)

W, 4-3

4/21/1953

5/6/1953

5/5/1953	Α	W, 2-0
5/4/1954 5/4/1954	H	L, 6-10 (7) W, 4-2 (7)
5/7/1954	A	L, 1-6
5/8/1954	Α	W, 4-0
4/12/1955	A	L, 0-10
4/12/1955 4/13/1956	A A	L, 2-21 L, 3-6
4/14/1956	A	L, 1-7
5/4/1956	Н	L, 2-3
5/5/1956	H	W, 12-11
4/12/1957 4/12/1957	H	L, 1-12 L, 0-7
5/3/1957	A	L, 0-9
5/4/1957	Α	L, 7-11
4/12/1958	A	W, 2-1
4/12/1958 5/3/1958	A H	W, 7-3 L, 0-1
5/3/1958	Н	W, 15-5
4/10/1959	Н	L, 3-5
4/11/1959	Н	W, 2-0
5/1/1959 5/2/1959	A A	L, 1-8 W, 9-2
4/1/1960	Ĥ	W, 9-8
4/2/1960	Н	W, 11-3
4/22/1960	Α	W, 6-5
4/23/1960	A A	W, 6-5
4/23/1960 4/21/1961	H	W, 4-1 W, 3-0
4/21/1961	Н	W, 4-3
5/3/1961	Α	L, 1-3
5/4/1961 4/20/1962	Α	L, 3-11
4/21/1962	H	W, 12-8 L, 2-10
4/30/1962	A	W, 5-4 (11)
5/1/1962	Α	L, 3-4 (7)
5/1/1962	A	L, 1-6 (7)
4/5/1963 4/6/1963	A A	W, 9-3 L, 7-12
4/19/1963	Н	L, 7-12
4/20/1963	Н	W, 5-3
4/20/1963	Н	W, 10-2
4/3/1964 4/4/1964	H	W, 10-4 (8) W, 18-7
4/17/1964	A	W, 16-7
4/18/1964	Α	L, 1-3 (7)
4/18/1964	Α	L, 1-2 (8)
4/2/1965 4/3/1965	A A	L, 1-4 L, 0-7 (6)
4/16/1965	H	W, 5-0
4/17/1965	Н	W, 4-3
4/1/1966	Н	L, 8-11
4/2/1966 4/15/1966	H A	L, 4-13 L, 2-3
4/15/1966	A	L, 2-3 L, 4-9
3/31/1967	Α	W, 4-1
4/1/1967	Α	W, 3-1
4/14/1967	<u>H</u>	L, 6-7
4/15/1967 3/29/1968	H	L, 0-2 L, 3-4
3/30/1968	Н	L, 3-8
4/12/1968	Н	L, 0-6
4/13/1968	H	L, 2-6
3/28/1969 4/11/1969	A H	L, 3-8 L, 0-7
4/12/1969	Н	W, 5-4
4/10/1970	Α	L, 0-7
4/11/1970	A	L, 5-11
5/1/1970 4/24/1971	H A	L, 2-3 L, 4-5
4/24/1971	A	L, 4-3 L, 2-7
4/22/1972	Н	L, 2-4
4/22/1972	Н	L, 2-3
5/5/1972	A A	L, 2-9
5/6/1972 4/20/1973	A	W, 4-1 L, 0-6
4/21/1973	A	L, 5-14
5/4/1973	Н	L, 10-12
5/5/1973	H	L, 6-13
4/19/1974 4/20/1974	H	W, 5-4 L, 5-15
5/3/1974	A	L, 3-13
5/4/1974	Α	L, 1-2
4/19/1975	Н	W, 2-1
4/20/1975	Н	L, 2-5

		الناكا
5/4/1975	Α	L, 2-4
5/4/1975	Α	W, 8-0
4/12/1976 4/12/1976	A A	L, 4-5 (7) W, 7-2 (7)
4/13/1976	A	L, 1-8
4/27/1976	Н	W, 6-2 (7)
4/27/1976	H	W, 1-0 (7)
4/28/1976 5/10/1976	H N	L, 6-9 W, 8-5
3/13/1977	A	L, 5-6 (7)
3/13/1977	A	W, 7-4 (7)
4/26/1977 4/26/1977	H	L, 2-8 (7) W, 4-3 (7)
4/27/1977	H	W, 8-1
3/11/1978	A	L, 1-4 (7)
3/11/1978 4/18/1978	A H	L, 2-3 (7) L, 4-6 (7)
4/18/1978	Н	W, 5-3
4/19/1978	Н	W, 3-2 (5)
3/16/1979 3/16/1979	A A	L, 2-11 W, 4-3
3/17/1979	A	W, 7-0
4/7/1979	Н	L, 6-7
4/7/1979 4/8/1979	H	L, 2-6 W, 7-1
3/8/1980	A	L, 2-3
3/8/1980	Α	W, 7-4
3/15/1980 3/15/1980	H	W, 4-3
3/15/1980	H	W, 4-2 L, 4-11
3/28/1981	Н	W, 4-1
3/28/1981	Н	W, 6-5
3/29/1981 4/11/1981	H A	L, 2-5 L, 5-6
4/11/1981	A	W, 10-5
4/12/1981	Α	L, 3-4
3/20/1982 3/20/1982	A A	L, 1-6 L, 2-3
4/24/1982	Ĥ	L, 7-9
4/24/1982	Н	W, 5-4
4/25/1982 3/19/1983	H	L, 7-8 L, 5-6
3/19/1983	H	L, 5-6 L. 1-2
4/25/1983	Α	L, 3-4
4/25/1983	A	W, 11-3
3/10/1984 3/10/1984	H	L, 2-5 W, 5-1
3/11/1984	Н	W, 8-4
4/14/1984	A	L, 2-3
4/14/1984 4/15/1984	A A	L, 6-7 W, 2-0
3/9/1985	Н	L, 5-6
3/9/1985	Н	W, 2-0
3/10/1985 4/13/1985	H A	W, 9-3 W, 7-5
4/13/1985	A	W, 9-5
4/14/1985	A	W, 14-1
3/22/1986 3/22/1986	A A	L, 0-6 W, 6-4
3/23/1986	A	L, 4-5
3/28/1987	Н	L, 5-7
3/28/1987 3/29/1987	H	W, 10-9 W, 11-5
4/2/1988	A	W, 11-5 W, 10-2
4/2/1988	Α	W, 9-2
4/3/1988 4/1/1989	A H	W, 6-4
4/1/1989	H	L, 6-13 W, 7-4
4/2/1989	Н	L, 4-10
3/24/1990	Α	L, 0-11
3/24/1990 3/25/1990	A A	W, 19-3 L, 5-12
3/23/1991	Н	L, 1-7
3/23/1991	Н	W, 1-0
3/24/1991 4/11/1992	H A	W, 7-4 L, 2-3
4/11/1992	A	L, 1-2
4/12/1992	A	L, 5-13
4/17/1993 4/17/1993	H	L, 3-14 L, 3-4
4/18/1993	H	L, 5-4 L, 5-8
5/21/1993	N	W, 9-7
5/23/1993 5/23/1993	N N	L, 6-7 L, 4-6
4/16/1994	A	L, 4-0 L, 1-3

4/16/1994	A	W, 12-7
4/17/1994	A H	L, 4-9
4/14/1995 4/15/1995	H	L, 6-7
4/16/1995	H	L, 4-7 L, 10-12
5/21/1995	A	L, 5-22
5/21/1995	Α	L, 2-7
4/12/1996	Α	W, 4-3
4/13/1996	Α	W, 5-4
4/14/1996	A	L, 2-12
4/11/1997	H	W, 14-1
4/12/1997	H	L, 6-7
4/13/1997 3/20/1998	H A	L, 4-11 L, 5-13
3/21/1998	A	L, 5-15
3/22/1998	A	W, 13-10
4/23/1999	Н	W, 15-12
4/24/1999	Н	L, 4-8
4/25/1999	Н	W, 11-4
3/24/2000	Α	W, 7-5
3/25/2000	A	W, 7-6
3/26/2000	A	L, 3-12
3/23/2001	H	L, 3-5
3/24/2001	H H	L, 5-10
3/25/2001 4/5/2002	A	L, 0-6 L, 7-12
4/6/2002	A	L, 10-16
4/7/2002	A	W, 6-1
4/18/2003	Н	W, 1-0
4/19/2003	Н	W, 4-1
4/20/2003	Н	L, 8-9
4/2/2004	Α	L, 2-3
4/3/2004	A	L, 1-7
4/4/2004	A	L, 9-15
4/8/2005	H	L, 2-18
4/9/2005 4/10/2005	H H	W, 5-4 L, 9-10 (10)
3/24/2006	A	L, 9-10 (10) L, 6-7
3/25/2006	A	W, 6-1
3/26/2006	A	W, 4-1
4/7/2007	Н	L, 2-12
4/7/2007	Н	L, 5-11
4/8/2007	Н	W, 3-1
5/9/2008	A	W, 5-3
5/10/2008	A	W, 5-2
5/11/2008 5/1/2009	A H	W, 20-5
5/2/2009	H	W, 6-4 L, 2-8
5/3/2009	Н	W, 17-11
5/1/2010	A	W, 12-8
5/2/2010	A	L, 6-8
5/3/2010	А	L, 1-3
3/18/2011	Н	W, 5-3
3/19/2011	Н	L, 8-12
3/20/2011	Н	W, 7-3
3/23/2012	A	L, 1-4
3/24/2012	Α	W, 6-2
3/25/2012	A H	W, 6-0
4/12/2013 4/13/2013	H	W, 5-4 L, 9-10
4/14/2013	Н	L, 0-5
5/1/2014	A	W, 15-1
5/2/2014	А	L, 2-8
5/3/2014	А	L, 1-5
4/16/2015	Н	W, 5-0
4/17/2015	Н	W, 3-1
4/18/2015	Н	W, 5-3
4/1/2016	A	L, 5-14
4/2/2016	A	W, 5-4
4/3/2016	A	W, 10-2
	UK leads 76-7	U
	JK trails 68-90	
Neutral: tied 2		

TEXAS A&M

(UK trails 3-5)

3/12/1989	Α	L, 2-3
3/13/1989	A	L, 4-11
2/25/2002	Α	W, 3-1
4/18/2014	Α	W, 6-3
4/19/2014	A	W, 11-4
4/20/2014	Α	L, 2-14
4/4/2015	Н	L, 2-5 (7)
4/4/2015	Н	L. 3-6 (7)

at College Station: tied 3-3 at Lexington: UK trails, 0-2

UC SANTA BARBARA

(UK trails 1-3)

2/20/2015	Α	L, 3-10
2/21/2015	Α	L, 0-11
2/22/2015	Α	W, 12-7
2/26/2016	N	L, 4-11

at Santa Barbara: UK trails 1-3

UT MARTIN

(UK leads 5-0)

3/13/2001	Н	W, 11-3
3/14/2001	Н	W, 8-1
3/9/2007	Н	W, 6-4
3/10/2007	Н	W, 27-0
3/11/2007	Н	W, 16-7

at Lexington: UK leads 5-0

VANDERBILT

(UK leads 145-143-5)

		•
4/20/1905	Α	L, 2-7
4/21/1905	Α	L, 6-8
4/22/1905	Α	L, 4-8
5/23/1919	Α	L, 0-1
5/24/1919	A	W, 13-1
5/4/1921	Н	L, 4-9
5/16/1921	A	W, 7-5
5/17/1921	A	W, 6-5
5/5/1922	A	L, 6-10
		L, 0-10
5/16/1924	A	L, 9-11
5/17/1924	A	L, 2-7
4/30/1926	A	L, 7-9
5/1/1926	Α	L, 6-9
4/28/1928	Н	L, 4-6
4/26/1929	Α	W, 16-11
4/27/1929	Α	L, 3-8
4/25/1930	Н	W, 8-4
4/26/1930	Н	L, 5-13
4/27/1931	Α	L, 7-8
4/28/1931	A	W, 2-1
5/8/1931	H	L, 5-6
5/9/1931	Н	W, 14-7
4/14/1939	A	L, 3-10
		L, 3-10
4/15/1939	A	L, 6-7
5/12/1939	Н	W, 5-4
5/13/1939	Н	W, 4-2
5/3/1940	Α	L, 2-5
5/4/1940	Α	L, 6-9
5/10/1940	Н	L, 6-7
5/11/1940	Н	L, 3-16
4/18/1941	Α	W, 13-10
4/19/1941	А	L, 3-9
5/9/1941	Н	W, 5-2
5/10/1941	Н	L, 6-8
4/8/1942	A	W, 9-6
4/9/1942	A	L, 5-19
5/8/1942	H	L, 3-19 L, 4-5
		L, 4-3
5/9/1942	H	W, 10-8
5/3/1947	A	L, 2-3
5/3/1947	A	W, 5-3
5/17/1947	Н	W, 8-0
5/17/1947	Н	W, 5-0
4/16/1948	Н	L, 1-5
4/17/1948	Н	L. 6-12
4/26/1948	Α	L, 9-10
4/27/1948	Α	W, 7-0
4/15/1949	A	W, 4-2
4/16/1949	А	W, 10-8
4/25/1949	Н	W, 7-2
4/26/1949	H	W, 11-6
4/14/1950	A	W, 14-6
	A	W, 14-0
4/15/1950		W, 2-1
5/5/1950	H	W, 8-7
3/30/1951	A	T, 10-10 (9)
3/31/1951	A	W, 15-13
4/6/1951	Н	W, 17-5
4/11/1952	Н	W, 11-8
4/12/1952	Н	W, 8-6
4/23/1952	Α	W, 8-7 (7)
4/20/1953	Α	W, 9-6
_		

5/6/1953	Н	W, 4-3
4/12/1954	Α	L, 0-9
4/13/1954	Α	W, 11-7
4/26/1954	Н	L, 5-7
4/27/1954	Н	L, 4-8
4/22/1955	Α	L, 3-17
4/23/1955	A	L, 8-14
4/23/1955	A	L, 8-9
5/6/1955	Н	L, 3-9
5/7/1955	 H	L, 4-12
5/7/1955	Н	L, 4-8
4/22/1957	A	L, 3-9
4/23/1957		
4/18/1958	A H	L, 4-8 L, 4-8
		L, 4-0
4/19/1958	Н	W, 7-6
4/17/1959	Α	W, 14-7
4/18/1959	A	W, 4-3
5/8/1959	Н	W, 9-0
5/8/1959	Н	W, 4-0
4/16/1960	Α	L, 8-9
4/16/1960	Α	L, 3-4
5/6/1960	Н	W, 3-1
4/14/1961	Н	W, 4-1
4/15/1961	Н	W, 6-3
5/5/1961	A	L, 8-9
5/6/1961	A	W, 9-2
4/13/1962	A	T, 12-12
4/14/1962	A	
5/4/1962	H	W, 15-9 W, 17-2
5/5/1962	H	W, 7-4
5/5/1962	Н	W, 10-4
3/29/1963	H	W, 4-3
3/30/1963	Н	W, 2-1 (5)
5/3/1963	A	L, 2-8
5/4/1963	Α	L, 4-9
5/4/1963	Α	W, 5-0
3/27/1964	A	W, 9-2
5/1/1964	Н	W, 8-3
5/2/1964	Н	L, 2-3 (7)
5/2/1964	Н	W, 2-1 (7)
3/27/1965	A	L, 0-3 (7)
3/27/1965	A	W, 6-5 (7)
4/30/1965	H	W, 1-0
5/1/1965	H	W, 12-3
4/9/1966	A	W, 9-3 (7)
4/9/1966	A	W, 7-1 (7)
4/22/1966	Н	L, 2-4
4/23/1966	Н	W, 14-4
4/7/1967	A	W, 7-2
4/8/1967	A	L, 4-6
4/22/1967	Н	W, 3-0
4/22/1967	Н	W, 11-3
4/5/1968	A	L, 1-2
4/6/1968	Α	W, 4-3
4/26/1968	Н	W, 6-0
4/27/1968	Н	W, 8-3
4/4/1969	Н	W, 4-1
4/5/1969	Н	W, 3-1
4/25/1969	A	W, 4-2
4/26/1969	A	L, 1-5
3/20/1969		L, I-0
	A	L, 6-18
3/21/1970	A	W, 3-2
4/3/1970	H	W, 3-0
4/4/1970	H	L, 2-6
3/29/1971	Н	W, 13-5
3/30/1971	Н	L, 6-8
4/2/1971	Α	L, 3-6
4/3/1971	Α	W, 4-3
3/23/1972	Α	L, 1-15
3/24/1972	А	T, 8-8
3/31/1972	Н	L, 3-4
3/23/1973	Α	L, 2-5
3/24/1973	A	L, 0-22
4/2/1973	H	W, 3-1
4/3/1973	Н	L, 3-7
3/29/1974	A	
3/30/1974	A	L, 7-8 L, 2-4
	A	L, 2-4
3/22/1975		L, 3-5
3/30/1975		L, 0-3
3/30/1975		W, 9-4
1976	A	L, 9-13
1976	Α	L, 3-4
1976	Α	W, 14-7
	Н	W, 6-1
1976	- 11	





1976	Н	W, 14-0
1976	H	W, 4-0
1977 1977	A A	L, 1-2 L, 1-2
1977	A	L, 0-3
1977	Н	L, 1-2
1977 1977	H	W, 7-6 W, 5-3
1978	Н Н	L, 3-8
1978	Н	L, 1-4
1978	H	L, 2-4
1978 1978	A A	W, 6-4 W, 4-3
1979	Н	W, 6-1
1979	Α	L, 3-5
1979 1979	A A	W, 10-5 W, 16-6
1979	H	L, 9-12
1979	Н	W, 7-6
3/29/1980	Н	L, 0-6
3/29/1980 5/3/1980	H A	W, 6-0 L, 2-4
5/3/1980	A	W, 6-5
5/4/1980	Α	L, 5-8
3/14/1981	A	L, 5-8
3/14/1981 3/15/1981	A A	W, 11-5 W, 16-4
5/9/1981	H	W, 7-5
5/9/1981	Н	W, 4-1 T, 1-1
5/10/1981	Н	
3/13/1982	H	L, 3-10 W, 2-1
3/13/1902	H	L, 4-14
4/17/1982	A	L, 4-6
4/17/1982	Α	L, 3-12
4/18/1982	Α	L, 0-4
3/26/1983	A A	W, 4-3 L, 6-9
3/27/1983	A	L, 3-4
4/30/1983	Н	W, 5-0
4/30/1983	H	W, 4-2
3/18/1984 3/18/1984	A A	W, 8-5 W, 10-1
4/23/1984	Н	L, 1-12
4/23/1984	Н	L, 1-4
3/16/1985	Α	L, 1-4
3/16/1985 3/17/1985	A A	L, 7-8 W, 7-4
4/20/1985	Н	L, 3-5
4/20/1985	Н	W, 17-2
4/21/1985	H	W, 4-2
4/5/1986 4/5/1986	H	W, 4-2 W, 6-2
4/6/1986	H	W, 10-8
4/11/1987	Α	W, 9-6
4/11/1987	A	W, 11-3
4/12/1987 4/9/1988	A H	W, 5-1 W, 7-3
4/9/1988	Н	W, 12-10
4/10/1988	Н	W, 6-4
4/8/1989	A	L, 1-4
4/8/1989 4/9/1989	A A	W, 9-5 L, 1-5
4/7/1990	H	L, 3-4
4/7/1990	Н	W, 14-2
4/8/1990	H	L, 2-6
4/6/1991 4/6/1991	A A	L, 7-9 L, 4-8
4/7/1991	A	W, 10-4
4/25/1992	Н	L, 6-8
4/25/1992	Н	L, 4-6
4/26/1992	H A	W, 13-2 W, 11-5
5/1/1993 5/2/1993	A	T, 4-4
5/2/1993	A	W, 24-8
4/30/1994	Н	L, 3-4
4/30/1994	H	L, 5-10
5/1/1994 5/21/1994	H	W, 11-10 L, 6-15
4/28/1995	A	W, 9-5
4/29/1995	Α	L, 2-8
4/30/1995	A	W, 8-5
5/20/1995 4/26/1996	N A	W, 9-6 L, 0-11
4/27/1996	A	L, 0-11
		,

4/28/1996	Α	W, 17-7
5/2/1997	Н	L, 10-11
5/4/1997	Н	L, 4-7
5/5/1997	Н	W, 3-2
3/6/1998	Α	L, 2-14
3/7/1998	A	L, 5-7
3/8/1998	Α	W, 13-9
3/12/1999	Н	L, 2-3
3/13/1999	Н	L. 4-9
3/13/1999	Н	W, 4-1
5/12/2000	Α	W, 9-5
5/13/2000	Α	W, 7-3
5/14/2000	Α	W, 11-1
4/13/2001	Н	W, 6-4
4/14/2001	Н	L, 8-10
4/15/2001	Н	W, 7-1
5/10/2002	Α	L, 1-3
5/11/2002	Α	W, 19-7
5/12/2002	А	L, 4-17
5/9/2003	Н	L, 5-7 (10)
5/10/2003	Н	W, 5-1
5/11/2003	Н	W, 6-5 (10)
5/21/2004	A	L, 1-9
5/22/2004	A	L, 6-8
5/23/2004	A	L, 5-11
5/13/2005	H	L, 0-8
5/15/2005	H	W, 6-5 (7)
5/15/2005	H	L, 7-11 (9)
4/28/2006 4/29/2006	A A	L, 6-8
4/30/2006	A	W, 11-9 W, 12-9
4/13/2007	H	L, 8-10
4/14/2007	Н.	L, 0-10
4/15/2007	Н Н	W, 8-6
4/25/2008	A	L, 2-3
4/26/2008	A	W, 6-2
4/27/2008	A	W, 3-1
3/20/2009	Н	W, 3-1
3/21/2009	Н	W, 6-4
3/22/2009	Н	L, 2-4
3/26/2010	Α	L, 0-7
3/27/2010	Α	L, 1-2
3/27/2010	Α	L, 8-9
5/6/2011	Н	W, 2-0
5/7/2011	Н	L, 3-10
5/8/2011	Н	L, 3-6
4/27/2012	Α	W, 5-2
4/28/2012	Α	L, 3-4
4/29/2012	Α	L, 1-6
5/11/2013	Н	L, 3-11
5/11/2013	Н	L, 3-5
5/12/2013	Н	L, 5-10
3/28/2014	Α	W, 4-2
3/29/2014	Α	L, 3-9
3/30/2014	Α	L, 2-6
5/1/2015	Н	L, 3-13
5/2/2015	H	W, 11-5
5/3/2015	H	L, 3-7
4/15/2016	A	L, 0-3
4/16/2016	A	L, 2-3
4/17/2016	A	W, 3-0
at Lexington: Uk		
at Nashville: LIK	trails 63-7	/-Δ

at Lexington: UK leads 72-54-1 at Nashville: UK trails 63-77-4 Neutral: UK leads 1-0

WESTERN KENTUCKY

UK leads 3	2-28)
------------	-------

(OK ledus 3	E-E01	
4/18/1967	Н	L, 7-9
4/2/1975	Н	W, 6-2
4/2/1975	Н	W, 2-1
1978	Н	L, 12-15
1979	Α	W, 2-1
4/22/1980	Н	W, 3-0
4/22/1980	Н	W, 6-5
4/30/1980	Α	L, 6-10
3/24/1981	Н	W, 8-3
4/21/1981	Α	W, 6-4
4/21/1981	Α	W, 7-1
5/3/1985	Α	W, 7-4
5/4/1985	N	W, 5-4
5/5/1985	Н	W, 4-3
4/7/1988	Α	W, 7-3
4/21/1988	Н	L, 5-18
3/16/1989	Δ	Ι Δ-7

4/13/1989	Н	W, 8-6
4/4/1990	A	W, 2-1
4/19/1990	Н	L, 1-5
4/18/1991	Α	L, 9-10
5/9/1991	Н	L, 2-3
4/9/1992	Н	W, 10-9
4/13/1993	Н	W, 15-9
5/12/1993	Α	W, 7-6
4/12/1994	Н	W, 8-4
4/19/1994	А	W, 12-5
3/21/1995	Α	W, 8-7
4/27/1995	Н	W, 8-3
4/1/1996	A	L, 16-17
5/8/1996	Н	L, 5-7
4/8/1997	Н	W, 9-8
4/29/1997	A	L, 7-10
4/14/1998	Н	L, 6-8
4/28/1998	A	W, 13-3
4/27/1999	Н	L, 5-7
4/19/2000	Α	L, 4-8
8/9/2000	Н	W, 3-1
3/27/2001	A	L, 2-9
4/18/2001	Н	W, 9-5
4/17/2002	Н	L, 1-5
5/14/2002	A	L, 6-9
4/16/2003	A	L, 2-3
5/13/2003	H	L, 3-10
3/10/2004	A	W, 18-6
5/11/2004	Н	W, 10-5
3/7/2006	H	L, 6-7
3/21/2007	H	W, 12-5
4/2/2008	Н	W, 7-3
4/23/2008	A	W, 2-1
4/8/2009	H H	L, 9-10
3/31/2010	Н	L, 3-6
4/20/2010	A	L, 8-24
4/19/2011	A	L, 8-11
3/27/2012	H	W, 7-4
4/23/2013	A .	L, 2-3 (18)
3/18/2014	H	W, 10-3
3/24/2015	<u>п</u> А	L, 3-12
4/14/2015	H	L, 3-12 L, 3-5 (10)
3/15/2016	H	L, 3-5 (10) L, 6-14
at Lexington: U		
at Lexitiutoff. (JIN 18405 19-13	,

at Lexington: UK leads 19-15 at Bowling Green: tied 12-12 Neutral: UK leads 1-0

WRIGHT STATE

(UK leads 12-7)

4/7/1988	Н	W, 6-3
4/18/1989	Н	L, 1-8
4/18/1990	Н	L, 1-5
5/9/1990	Α	L, 3-4
5/9/1990	Α	L, 0-5
4/16/1991	Н	W, 5-4
4/16/1991	Н	W, 4-2
5/5/1991	Α	L, 1-3
3/31/1992	Н	L, 3-10
4/29/1992	Α	W, 6-5
4/8/2003	Н	W, 4-2
3/6/2004	Н	W, 7-6
3/6/2004	Н	L, 4-7
3/7/2004	Н	W, 21-4
5/6/2008	Н	W, 21-3
4/1/2009	Н	W, 6-3
3/13/2012	Н	W, 9-1
5/7/2013	Н	W, 4-1
2/25/2014	Н	W, 7-1
at Lexington: I	IK leads 11-4	

at Lexington: UK leads 11-4 at Dayton: UK trails 1-3

XAVIER

(UK leads 31-8)

	,	
5/5/1930	Н	W, 16-4
4/18/1931	Α	W, 8-4
5/16/1931	Н	L, 3-4
5/3/1939	Α	L, 8-9
5/16/1939	Н	W, 24-9
4/24/1940	Н	W, 9-8
5/27/1940	Α	L, 0-4
4/15/1947	Н	L, 15-18
3/25/1961	Н	W, 3-2 (7)
3/25/1961	Н	W, 5-1 (7)
4/6/1965	Н	I 1-4

3/22/1966	Н	L, 2-3 (12)
4/27/1970	Α	W, 4-3
4/26/1971	Н	L, 4-6
4/10/1972	Н	W, 4-3
1979	Н	W, 6-0
1979	Н	W, 9-7
4/12/1989	Н	W, 12-2
3/14/1990	Н	W, 8-4
3/23/1993	Н	W, 14-1
3/30/1994	Н	W, 18-2
3/28/1995	Н	W, 9-7
4/20/1995	Н	W, 9-7
4/2/1996	Н	W, 16-0
4/1/1997	Α	W, 14-7
4/1/1998	Н	L, 5-11
3/31/1999	Α	W, 8-7
3/29/2000	Н	W, 15-5
3/28/2001	Α	W, 13-4
3/22/2006	Н	W, 13-3
2/28/2007	Н	W, 6-2
2/23/2008	N	W, 10-1
3/20/2008	Н	W, 5-2
3/23/2010	Н	W, 11-6
4/5/2011	Н	W, 15-2
2/29/2012	Н	W, 9-2
3/6/2013	Н	W, 6-3
4/21/2015	Н	W, 5-3
3/30/2016	Н	W, 6-2
at Lexington: U	IK leads 23-6	

at Lexington: UK leads 23-6 at Cincinnati: UK leads 7-2 Neutral: UK leads 1-0

2017 SEC COMPOSITE SCHEDULE



(*All times Eastern)

February

17 (Friday)

George Washington at Auburn 3 p.m.

Kentucky at North Carolina 3 p.m.

Miami Univ. at Arkansas

UNC Greensboro at S. Carolina 4 p.m.

College of Charleston at Georgia 5 p.m.

East Carolina at Ole Miss 5 p.m.

Texas Tech at Mississippi State 5 p.m.

Tennessee at Memphis 5 p.m.
Presbyterian at Alabama

6 p.m. William & Mary at Florida 6:30 p.m.

Bowling Green at Texas A&M 7:30 p.m.

Air Force at LSU 8 p.m.

Missouri vs. Eastern Michigan (Fort Myers, Fla.) 8 p.m.

Vanderbilt at San Diego 9 p.m.

18 (Saturday)

George Washington at Auburn (DH) 12 p.m. / to follow Miami Univ. at Arkansas 1 p.m. College of Charleston at Georgia 1 p.m.

Kentucky at North Carolina 2 p.m.

Missouri vs. Eastern Michigan (Fort Myers, Fla.) [DH] 2 p.m. / 5 p.m. UNC Greensboro at South Carolina 2 p.m. Bowling Green at Texas A&M

2 p.m. East Carolina at Ole Miss

East Carolina at Ole Miss 2:30 p.m.

Presbyterian at Alabama 3 p.m. Tennessee at Memphis 3 p.m. William & Mary at Florida 4 p.m.

Southern at LSU 5 p.m. Western Illinois at Mississippi State

5 p.m. Vanderbilt at San Diego 9 p.m.

19 (Sunday)

1 p.m.

Missouri vs. Eastern Michigan (Fort Myers, Fla.)12 p.m. George Washington at Auburn 1 p.m. William & Mary at Florida

~~~~

College of Charleston at Georgia 1 p.m. Kentucky at North Carolina

1 p.m.
East Carolina at Ole Miss

1 p.m. Western Illinois at Mississippi State

1 p.m. Bowling Green at Texas A&M

1 p.m. UNC Greensboro at South Caroli-

na 1:30 p.m.
Presbyterian at Alabama 2 p.m.
Miami Univ. at Arkansas 2 p.m.
Air Force at LSU 2 p.m.

Tennessee at Memphis 2 p.m. Texas Tech at Mississippi State 4 p.m.

Vanderbilt at San Diego 9 p.m.

#### 21 (Tuesday)

Jacksonville State at Auburn 4 p.m. Georgia at Mercer 4 p.m.

Charlotte at South Carolina 4 p.m.

Arkansas State at Ole Miss 5 p.m.

Morehead State at Mississippi State 5 p.m.
Florida at Jacksonville 6 p.m.

Southern Miss at Alabama 7 p.m.

LSU at New Orleans 7:30 p.m. Stephen F. Austin at Texas A&M 7:30 p.m.

#### 22 (Wednesday)

Kentucky at Liberty 3 p.m. Florida A&M at Auburn 4 p.m. Evansville at Vanderbilt Jacksonville at Florida 6:30 p.m.

Hofstra at LSU 7:30 p.m. Tennessee at Loyola Marymount 9 p.m.

#### 23 (Thursday)

Kansas State at South Carolina 4 p.m.

Missouri at Texas A&M-Corpus Christi 7:30 p.m.

#### 24 (Friday)

Kentucky vs. St. Joseph's (Norfolk, Va.) 12 p.m.
Holy Cross at Auburn 3 p.m.
Missouri vs. Houston (Corpus Christi, Texas) 3 p.m.
Bryant at Arkansas 4 p.m.
Wright State at South Carolina 4 p.m.
UNC Wilmington at Ole Miss

5 p.m. Indiana State at Mississippi State

5 p.m. Illinois-Chicago at Vanderbilt

Oral Roberts at Alabama 6 p.m. Miami (FL) at Florida 6:30 p.m. Georgia at Georgia Southern

6:30 p.m. Pepperdine at Texas A&M 7:30 p.m.

Maryland at LSU 8 p.m.
Tennessee at Tony Gwynn Classic
(San Diego, Calif.) TBA

#### 25 (Saturday)

Holy Cross at Auburn 1 p.m. UNC Wilmington at Ole Miss 1 p.m.

Illinois-Chicago at Vanderbilt 1 p.m.

Marist at Mississippi State 2 p.m.

Wright State at South Carolina 2 p.m.

Oral Roberts at Alabama 3 p.m.

Bryant at Arkansas 3 p.m. Georgia at Georgia Southern 3 p.m.

Maryland at LSU 3 p.m. Pepperdine at Texas A&M 3 p.m.

Kentucky at Old Dominion 4 p.m.

Indiana State at Mississippi State 5 p.m.

Miami (FL) at Florida 6:30 p.m. Missouri at Texas A&M-Corpus Christi 7 p.m. Tennessee at Tony Gwynn Classic (San Diego, Calif.) TBA

#### 26 (Sunday)

Kentucky vs. Delaware (Norfolk, Va.) 11 a.m.

Maryland at LSU 12 p.m.

Missouri vs. Illinois (Corpus Christi, Texas) 12 p.m.

Holy Cross at Auburn 1 p.m.

Miami (FL) at Florida 1 p.m.

Georgia at Georgia Southern 1 p.m.

UNC Wilmington at Ole Miss 1 p.m.

Wright State at South Carolina 1:30 p.m.

Oral Roberts at Alabama 2 p.m. Bryant at Arkansas 2 p.m. Pepperdine at Texas A&M 2 p.m.

Illinois-Chicago at Vanderbilt 2 p.m.

Marist at Mississippi State 3 p.m.

Tennessee at Tony Gwynn Classic (San Diego, Calif.) TBA

#### 28 (Tuesday)

Samford at Auburn 4 p.m. Eastern Kentucky at Kentucky 4 p.m.

Appalachian State at South Carolina 4 p.m.

Kennesaw State at Georgia 5 p.m.

Memphis at Ole Miss 5 p.m.

Southeastern Louisiana at Vanderbilt 5 p.m.

UCF at Florida 6:30 p.m.

Jacksonville State at Alabama 7 p.m.

Arkansas at Louisiana Tech 7 p.m.

Nicholls at LSU 7:30 p.m. Prairie View at Texas A&M 7:30 p.m.

#### March

#### 1 (Wednesday)

Western Kentucky at Kentucky 4 p.m.
Southeastern Louisiana at Vanderbilt 5 p.m.
Florida at UCF 6:30 p.m.
Arkansas at Louisiana Tech 7 p.m.
Incarnate Word at Texas A&M 7:30 p.m.

#### 3 (Friday)

Ole Miss vs. Baylor (Houston, Texas) Lipscomb at Auburn 3 p.m. UC Santa Barbara at Kentucky 4 p.m. Texas A&M vs. Texas Tech (Hous-4:30 p.m. ton, Texas) Arkansas vs. Arizona (Frisco, Texas) 5 p.m. UAB at Georgia 5 p.m. Cal State Northridge at Vanderbilt 5 p.m. Norfolk State at Tennessee 6 p.m. Columbia at Florida 6:30 p.m. South Carolina at Clemson 6:30 p.m. ULM at Alabama 7 p.m. Illinois-Chicago at Missouri 7:30 p.m. LSU vs. TCU (Houston, Texas)

#### 4 (Saturday)

Mississippi State at Oregon

8 p.m.

9 p.m.

Lipscomb at Auburn 1 p.m. UAB at Georgia 1 p.m. UC Santa Barbara at Kentucky 1 p.m. Ole Miss vs. Texas Tech (Houston, Texas) 1 p.m. Norfolk State at Tennessee 1 p.m. ULM at Alabama 3 p.m. Illinois-Chicago at Missouri 3 p.m. Columbia at Florida LSU vs. Baylor (Houston, Texas) 4:30 p.m. Mississippi State at Oregon 5 p.m. Cal State Northridge at Vanderbilt

5 p.m.
Cal State Northridge at Vanderb
5 p.m.
Texas A&M vs. TCU (Houston,
Texas) 8 p.m.

Arkansas vs. Nebraska (Frisco, Texas) 8:30 p.m. South Carolina vs. Clemson (Greenville, S.C.) TBA

#### 5 (Sunday)

LSU vs. Texas Tech (Houston,
Texas) 11 a.m.
UC Santa Barbara at Kentucky
12 p.m.
Lipscomb at Auburn 1 p.m.
Columbia at Florida 1 p.m.
UAB at Georgia 1 p.m.
Clemson at South Carolina
1:30 p.m.
ULM at Alabama 2 p.m.

Illinois-Chicago at Missouri 2 p.m. Cal State Northridge at Vanderbilt 2 p.m. Ole Miss vs. TCU (Houston, Texas)

2:30 p.m. Mississippi State at Oregon

3 p.m. Arkansas vs. Oklahoma State (Frisco, Texas) 4:30 p.m.

Norfolk State at Tennessee
1 p.m.
Teyas A&M vs. Baylor (Houston

Texas A&M vs. Baylor (Houston, Texas) 6 p.m.

#### 7 (Tuesday)

Louisiana-Monroe at Arkansas 4 p.m. South Alabama at Auburn 4 p.m.

4 p.m. Wright State at Kentucky

4 p.m.
Eastern Illinois at Missouri

5 p.m. Central Arkansas at Vanderbilt 5 p.m.

5 p.m. Florida at Florida Gulf Coast 6 p.m.

Xavier at Georgia 6 p.m.
Tennessee at ETSU 6:30 p.m.
Troy at Alabama 7 p.m.
Citadel at South Carolina 7 p.m.
San Diego at LSU 7:30 p.m.
Georgia State at Ole Miss 7:30 p.m.

Louisiana Tech at Mississippi State 7:30 p.m.

UTRGV at Texas A&M 7:30 p.m.

#### 8 (Wednesday)

Louisiana-Monroe at Arkansas 4 p.m.

Kennesaw State at Auburn 4 p.m.

Kentucky at Cincinnati 4 p.m. Georgia State at Ole Miss 4 p.m. UTRGV at Texas A&M 4 p.m. Western Carolina at Missouri 5 p.m.

Central Arkansas at Vanderbilt 5 p.m.

Xavier at Georgia 6 p.m. Florida Gulf Coast at Florida 6:30 p.m.

LSU at McNeese State 7 p.m. Winthrop at South Carolina 7 p.m.

#### 9 (Thursday)

Arkansas-Pine Bluff at Alabama 7 p.m.

#### 10 (Friday)

Presbyterian at Auburn 3 p.m. Rhode Island at Arkansas 4 p.m. Miami (Ohio) at Kentucky 4 p.m.

St. Mary's at Vanderbilt 5 p.m.
Rider at Georgia 6 p.m.
Cincinnati at Tennessee 6 p.m.
Seton Hall at Florida 6:30 p.m.
Arkansas-Pine Bluff at Alabama

7 p.m. Michigan State at South Carolina

Furman at Ole Miss 7:30 p.m. South Alabama at Mississippi State 7:30 p.m.

## \*\*\*\*\*\*\*\*





Appalachian State at Missouri 7:30 p.m.

Brown at Texas A&M 7:30 p.m. Wichita State at LSU 8 p.m

#### 11 (Saturday)

Presbyterian at Auburn 1 p.m. Rider at Georgia 1 p.m. Miami (Ohio) at Kentucky

Columbia at Mississippi State 2 p.m.

Cincinnati at Tennessee 2 p.m. Furman at Ole Miss 2:30 p.m. Arkansas-Pine Bluff at Alabama 3 p.m.

Rhode Island at Arkansas 3 p.m. Appalachian State at Missouri 3 p.m.

Brown at Texas A&M 3 p.m. St. Mary's at Vanderbilt 3 p.m. Seton Hall at Florida 4 p.m. Michigan State at South Carolina 4 p.m.

South Alabama at Mississippi State 5 p.m.

Wichita State at LSU 7:30 p.m.

#### 12 (Sunday)

Presbyterian at Auburn 1 p.m. 1 p.m. Seton Hall at Florida Rider at Georgia 1 p.m. Miami (Ohio) at Kentucky 1 p.m.

Brown at Texas A&M 1 p.m. Cincinnati at Tennessee 1 p.m. Michigan State at South Carolina 1:30 p.m.

Arkansas-Pine Bluff at Alabama 2 p.m.

Rhode Island at Arkansas 2 p.m. Appalachian State at Missouri 2 p.m.

St. Mary's at Vanderbilt 2 p.m. Furman at Ole Miss 2:30 p.m. Wichita State at LSU 3 p.m. Columbia at Mississippi State 3 p.m.

#### 14 (Tuesday)

UAB at Auburn 4 p.m. Mercer at Georgia 6 p.m. Florida State at Florida 6:30 p.m.

Eastern Illinois at Alabama 7 p.m.

Murray State at Kentucky 7 p.m. (SEC Network)

South Carolina at Furman (Fluor Field - Greenville, S.C.) 7 p.m. Tennessee at Middle Tennessee 7 p.m.

Texas A&M at Texas Alcorn State at Arkansas 7:30 p.m.

UAPB at Mississippi State 7:30 p.m.

Chicago State at Missouri 7:30 p.m.

Western Kentucky at Vanderbilt 7:30 p.m.

Ole Miss vs. Nicholls (Biloxi, Miss.) 8 p.m.

#### 15 (Wednesday)

Alcorn State at Arkansas 4 p.m. Presbyterian at Georgia 6 p.m. Austin Peay at Tennessee 6 p.m. Samford at Alabama 7 p.m. New Orleans at LSU 7:30 p.m.

Chicago State at Missouri 7:30 p.m. (SEC Network)

#### 17 (Friday)

Florida at Auburn

(SEC Network Bases Loaded) Kentucky at Texas A&M 7 p.m. (SEC Network Bases Loaded) South Carolina at Tennessee 7 p.m. (SEC Network Bases Loaded) Missouri at Alabama 7:30 p.m. (SEC Network Bases Loaded) Mississippi State at Arkansas 7:30 p.m. (SEC Network Bases Loaded) Georgia at LSU (SEC Network Bases Loaded) Vanderbilt at Ole Miss 8 p.m.

#### 18 (Saturday)

Missouri at Alabama 2 p.m. (SEC Network) Vanderbilt at Ole Miss 2:30 p.m. Florida at Auburn 3 p.m. Kentucky at Texas A&M 3 p.m. Georgia at LSU 7:30 p.m. Mississippi State at Arkansas 8 p.m. (SEC Network) South Carolina at Tennessee

(SEC Network Bases Loaded)

#### 19 (Sunday)

Missouri at Alabama 1 p.m. (SEC Network) Mississippi State at Arkansas 2 p.m. Florida at Auburn 2 p.m. Georgia at LSU 2 p.m. Kentucky at Texas A&M 2 p.m. South Carolina at Tennessee 2 p.m. (ESPNU) Vanderbilt at Ole Miss 4 p.m. (SEC Network)

#### 21 (Tuesday)

Georgia at Kennesaw State 5 p.m. Auburn at Georgia Tech 6 p.m. 6:30 p.m. Stetson at Florida Kentucky at Western Kentucky 7 p.m. Rice at Texas A&M 7 p.m. (SEC Network) Alabama at UAB 7:30 p.m. Mississippi State vs. Southern Miss (Pearl, Miss.) 7:30 p.m. Ole Miss at Memphis 7:30 p.m. UALR at Missouri 7:30 p.m.

#### Marshall at Tennessee 22 (Wednesday)

7:30 p.m.

Vanderbilt at Belmont

New Orleans at Arkansas 7 p.m. Charleston Southern at South Caro-7 p.m. Southeastern Louisiana at LSU 7:30 p.m.

#### 23 (Thursday)

Ole Miss at Kentucky 7 p.m. (SEC Network)

#### 24 (Friday)

Ole Miss at Kentucky 6:30 p.m.

Alabama at South Carolina 7 p.m. Auburn at Georgia 7 p.m. LSU at Florida 7 p.m. (SEC Network)

Arkansas at Missouri 7:30 p.m. Tennessee at Mississippi State 7:30 p.m.

Texas A&M at Vanderbilt 7:30 p.m.

#### 25 (Saturday)

Ole Miss at Kentucky 12 p.m. (SEC Network) Auburn at Georgia 2 p.m. Arkansas at Missouri 3 p.m. (SEC Network) LSU at Florida 3 p.m. (ESPN2) Tennessee at Mississippi State

3 p.m. Alabama at South Carolina

4 p.m. Texas A&M at Vanderbilt 8 p.m. (SEC Network)

#### 26 (Sunday)

Auburn at Georgia 1 p.m. LSU at Florida 1 p.m. (SEC Network) Alabama at South Carolina 1:30 p.m. Arkansas at Missouri 2 p.m. Tennessee at Mississippi State 2:30 p.m.

Texas A&M at Vanderbilt 4 p.m.

#### (SEC Network) 28 (Tuesday)

Little Rock at Ole Miss 12 p.m. SEMO at Missouri 4 p.m. Florida vs. Florida State (Jacksonville, Fla.) 6 p.m. Savannah State at Georgia 6 p.m. (SEC Network) Cincinnati at Kentucky 6:30 p.m. South Carolina at The Citadel 7 p.m.

Texas A&M at Texas State 7 p.m. Tulane at LSU 7:30 p.m. Mississippi State at Memphis

Vanderbilt vs. Lipscomb (First Tennessee Park) 7:30 p.m. Alabama vs. Auburn (Capital City Classic-Montgomery, Ala.) 8 p.m. (ESPNU)

Tennessee Tech at Tennessee

#### 29 (Wednesday)

Grambling State at Arkansas 7:30 p.m.

#### 30 (Thursday)

Texas A&M at LSU 7 p.m. (SEC Network) Mississippi State at Ole Miss 8 p.m. (ESPNU)

#### 31 (Friday)

Florida at Missouri

Georgia at Tennessee 6:30 p.m. Vanderbilt at Kentucky 6:30 p.m. Arkansas at Alabama 7 p.m. South Carolina at Auburn 7 p.m.

7:30 p.m.

Mississippi State at Ole Miss 7:30 p.m.

Texas A&M at LSU 9 p.m. (ESPNU)

#### **April**

#### 1 (Saturday)

Georgia at Tennessee 2 p.m. Vanderbilt at Kentucky 2 p.m. Mississippi State at Ole Miss 2:30 p.m. Florida at Missouri 3 p.m. Texas A&M at LSU 3:30 p.m. (ESPN2) South Carolina at Auburn 6 p.m. (SEC Network) Arkansas at Alabama 8 p.m. (SEC Network)

#### 2 (Sunday)

Georgia at Tennessee Vanderbilt at Kentucky South Carolina at Auburn 2 p.m. Florida at Missouri 2 p.m. Arkansas at Alabama 4 p.m. (SEC Network)

#### 4 (Tuesday)

Kentucky at Louisville 6 p.m. Middle Tennessee at Tennessee 6 p.m. Stetson at Florida 6:30 p.m. Alabama at Troy 7 p.m. Georgia Tech at Auburn 7 p.m. Clemson at Georgia 7 p.m. (SEC Network) Furman at South Carolina 7 p.m. Grand Canyon at Arkansas 7:30 p.m. Grambling at LSU 7:30 p.m.

Ole Miss vs. Southern Miss (Pearl, Miss.) 7:30 p.m. Florida International at Mississippi State 7:30 p.m. Missouri vs. Illinois (Sauget, Ill.)

7:30 p.m. Dallas Baptist at Texas A&M 7:30 p.m.

UT-Martin at Vanderbilt 7:30 p.m.

#### 5 (Wednesday)

Grand Canyon at Arkansas Florida International at Mississippi 7:30 p.m. State

#### 6 (Thursday)

Vanderbilt at South Carolina 7 p.m. (SEC Network) Missouri at Georgia 7:30 p.m. (ESPNU)

#### 7 (Friday)

Tennessee at Florida 5 p.m. Missouri at Georgia 7 p.m. Kentucky at Mississippi State 7 p.m. Vanderbilt at South Carolina 7 p.m. (ESPNU) Alabama at Ole Miss 7:30 p.m. LSU at Arkansas 7:30 p.m. Auburn at Texas A&M 7:30 p.m.

#### 8 (Saturday)

Vanderbilt at South Carolina 12 p.m. (ESPN2) Missouri at Georgia 1 p.m. Auburn at Texas A&M 3 p.m. Alabama at Ole Miss 5 p.m. Tennessee at Florida 6 p.m. (SEC Network) LSU at Arkansas 7 p.m. Kentucky at Mississippi State 7 p.m.

#### 9 (Sunday)

Tennessee at Florida 1 p.m. (SEC Network) LSU at Arkansas 2 p.m. Auburn at Texas A&M 2 p.m. Kentucky at Mississippi State 2 p.m. Alabama at Ole Miss (SEC Network)

#### 11 (Tuesday)

Florida at Florida State 6 p.m. East Tennessee State at Tennessee 6 p.m. UAB at Alabama 7 p.m. Auburn at Samford 7 p.m. Georgia Tech at Georgia 7 p.m. (SEC Network) South Carolina vs. North Carolina (Charlotte, N.C.) 7 p.m. Ole Miss at Southern Miss 7:30 p.m. Mississippi Valley State at Mississippi State 7:30 p.m. Arkansas Pine Bluff at Missouri 7:30 p.m.

Abilene Christian at Texas A&M 7:30 p.m.

Tennessee Tech at Vanderbilt 7:30 p.m.

Arkansas at Missouri State 7:35 p.m.

LSU vs. UL-Lafayette (Zephry Field - Matairie, La.) 8 p.m.

#### 12 (Wednesday)

Arkansas Pine Bluff at Missouri 5 p.m. UT Martin at Kentucky 6:30 p.m.

#### 13 (Thursday)

Texas A&M at Alabama 7 p.m. Auburn at Tennessee 7 p.m. (SEC Network) Georgia at Arkansas 7:30 p.m. Ole Miss at LSU 7:30 p.m. Florida at Vanderbilt 9 p.m. (ESPNU)

#### 14 (Friday)

Texas A&M at Alabama 7 p.m. Mississippi State at South Carolina 7 p.m. Georgia at Arkansas 7:30 p.m. Florida at Vanderbilt 7:30 p.m. Kentucky at Missouri 7:30 p.m. Ole Miss at LSU 8 p.m. Auburn at Tennessee TBA

#### 15 (Saturday)

Georgia at Arkansas 2 p.m. Texas A&M at Alabama 3 p.m. Florida at Vanderbilt 3 p.m. (ESPN2) Ole Miss at LSU 3 p.m. Mississippi State at South Carolina 4 p.m. Kentucky at Missouri 8 p.m. (SEC Network) Auburn at Tennessee TBA

## \*\*\*\*\*\*



#### 16 (Sunday)

Kentucky at Missouri 1 p.m. (SEC Network) Mississippi State at South Carolina 4 p.m. (SEC Network)

#### 18 (Tuesday)

Memphis at Arkansas 2 p.m. Auburn at Kennesaw State 6 p.m. North Florida at Florida 6:30 p.m. Alcorn State at Alabama 7 p.m. Louisville at Kentucky 7 p.m. (SEC Network) Davidson at South Carolina 7 p.m. Vanderbilt at Middle Tennessee 7 p.m.

Lamar at LSU 7:30 p.m. Mississippi State at South Alabama 7:30 p.m.

Missouri State at Missouri 7:30 p.m. Texas A&M at UT Arlington

#### 19 (Wednesday)

7:30 p.m.

UNC Asheville at Tennessee 6 p.m. Georgia at Clemson 6:30 p.m. Arkansas vs. Memphis (Little Rock, Ark.) 7:30 p.m. Arkansas-Pine Bluff at Ole Miss 7:30 p.m.

#### 20 (Thursday)

Alabama at Mississippi State 7 p.m. (SEC Network) South Carolina at Florida 7:30 p.m. (ESPNU)

#### 21 (Friday)

Tennessee at Texas A&M 3 p.m. South Carolina at Florida 6:30 p.m. LSU at Kentucky 6:30 p.m. Arkansas at Auburn 7 p.m. Vanderbilt at Georgia 7 p.m. (ESPNU) Alabama at Mississippi State

7:30 p.m. Missouri at Ole Miss 7:30 p.m.

#### 22 (Saturday) South Carolina at Florida

12 p.m. (ESPN2) Arkansas at Auburn 2 p.m. Alabama at Mississippi State 3 p.m. Tennessee at Texas A&M 3 p.m

Missouri at Ole Miss 5 p.m. 6 p.m. Vanderbilt at Georgia 6:30 p.m. LSU at Kentucky

#### 23 (Sunday)

Vanderbilt at Georgia LSU at Kentucky 1 p.m. Tennessee at Texas A&M 2 p.m. Missouri at Ole Miss 2:30 p.m. Arkansas at Auburn 4 p.m. (SEC Network)

#### 25 (Tuesday)

Jacksonville State at Alabama 7 p.m. Troy at Auburn 7 p.m Georgia at Georgia Tech 7 p.m. Missouri at Missouri State 7:30 p.m.

A&M Corpus Christi at Texas A&M 7:30 p.m. LSU at Tulane 8 p.m. Ole Miss vs. Mississippi State (Pearl, Miss.) 8 p.m. (SEC Network) Arkansas vs. Kansas State (Kansas City, Mo.) TBA

#### 26 (Wednesday)

Tennessee vs. East Tennessee State (Kodak, Tenn.) 6 p.m. Xavier at Kentucky 7 p.m. (SEC Network)

#### 27 (Thursday)

Ole Miss at Arkansas 7 p.m. (SEC Network) LSU at Alabama 7:30 p.m. (ESPN2)

#### 28 (Friday)

LSU at Alabama 7 p.m. Ole Miss at Arkansas 7 p.m. (SEC Network) Florida at Georgia 7 p.m. Kentucky at South Carolina 7 p.m. Auburn at Mississippi State 7:30 p.m. Texas A&M at Missouri 7:30 p.m. Tennessee at Vanderbilt

#### 7:30 p.m. 29 (Saturday)

Florida at Georgia 2 p.m. LSU at Alabama 3 p.m. Texas A&M at Missouri 3 p.m. Kentucky at South Carolina 4 p.m. Ole Miss at Arkansas Tennessee at Vanderbilt 5 p.m. (SEC Network) Auburn at Mississippi State 8 p.m. (SEC Network)

#### 30 (Sunday)

Auburn at Mississippi State 1 p.m. (SEC Network) Florida at Georgia Kentucky at South Carolina 1:30 p.m. Texas A&M at Missouri 2 p.m. Tennessee at Vanderbilt 4 p.m. (SEC Network)

#### May

#### 2 (Tuesday)

Florida A&M at Florida 6:30 p.m. Murray State at Missouri 7 p.m. (SEC Network) Louisiana-Monroe at Ole Miss Houston Baptist at Texas A&M 7:30 p.m. Austin Peay at Vanderbilt 7:30 p.m.

#### 3 (Wednesday)

Wofford at South Carolina 7 p.m. Louisiana-Monroe at Ole Miss 7:30 p.m.

#### 4 (Thursday)

Arkansas at Tennessee 7 p.m. (SEC Network)

Mississippi State at Texas A&M 7:30 p.m. (ESPNU)

#### 5 (Friday)

Ole Miss at Florida

6:30 p.m. Georgia at Kentucky Alabama at Auburn 7 p.m. Mississippi State at Texas A&M 7:30 p.m. Missouri at Vanderbilt 7:30 p.m. South Carolina at LSU 8 p.m. Arkansas at Tennessee TBA

6:30 p.m.

#### 6 (Saturday)

Arkansas at Tennessee 1 p.m. (SEC Network) Mississippi State at Texas A&M 2 p.m. (ESPNU) Alabama at Auburn Missouri at Vanderbilt 3 p.m. Ole Miss at Florida 6:30 p.m. 6:30 p.m. Georgia at Kentucky South Carolina at LSU 8 p.m. (SEC Network)

#### 7 (Sunday)

Georgia at Kentucky 1 p.m. Ole Miss at Florida 2 p.m. (SEC Network) Missouri at Vanderbilt 2 p.m. South Carolina at LSU 3 p.m. (ESPN) Alabama at Auburn 5 p.m. (SEC Network)

#### 9 (Tuesday)

Vanderbilt at Louisville USF at Florida 6:30 p.m. Alabama at Samford 7 p.m. Georgia vs. Georgia Tech (SunTrust Park - Atlanta, Ga.) 7 p.m. Indiana at Kentucky 7 p.m. (SEC Network) Auburn at UAB (Regions Field) 7:30 p.m. South Alabama at LSU

7:30 p.m. Presbyterian at South Carolina 7 p.m. Belmont at Tennessee TBA

#### 10 (Wednesday)

Tennessee at Eastern Kentucky 6:30 p.m. Grambling at Alabama 7 p.m.

#### 11 (Thursday)

Auburn at LSU 7:30 p.m. (ESPNU)

12 (Friday) Tennessee at Kentucky 6:30 p.m. Florida at Alabama Mississippi State at Georgia 7 p.m. Vanderbilt at Arkansas 7:30 p.m. Texas A&M at Ole Miss 7:30 p.m. South Carolina at Missouri 7:30 p.m. Auburn at LSU 8 p.m.

#### 13 (Saturday)

Auburn at LSU 1 p.m. (SEC Network) Tennessee at Kentucky 2 p.m. South Carolina at Missouri 3 p.m.

Mississippi State at Georgia 4 p.m. (SEC Network) Florida at Alabama 7 p.m. Vanderbilt at Arkansas 7 p.m. Texas A&M at Ole Miss 7 p.m. (SEC Network)

#### 14 (Sunday)

Mississippi State at Georgia 1 p.m. Tennessee at Kentucky 1 p.m. Texas A&M at Ole Miss 1 p.m. (SEC Network) Vanderbilt at Arkansas 2 p.m. South Carolina at Missouri 2 p.m. Florida at Alabama 4 p.m. (SEC Network)

#### 16 (Tuesday)

Eastern Kentucky at Missouri 5 p.m. Furman at Georgia 6 p.m. (SEC Network) Morehead State at Tennessee 6 p.m. Northern Kentucky at Kentucky 6:30 p.m. USC Upstate at South Carolina 7 p.m. Northwestern State at LSU 7:30 p.m. Ole Miss at Arkansas State 7:30 p.m. Troy at Mississippi State 7:30 p.m. Sam Houston State at Texas A&M 7:30 p.m.

Middle Tennessee at Vanderbilt

#### 7:30 p.m. 18 (Thursday)

Kentucky at Florida 6:30 p.m. Ole Miss at Auburn 7 p.m. Georgia at South Carolina 7 p.m. Missouri at Tennessee Alabama at Vanderbilt 7:30 p.m. Arkansas at Texas A&M 7:30 p.m. LSU at Mississippi State 7:30 p.m.

#### 19 (Friday)

Kentucky at Florida 6:30 p.m. Ole Miss at Auburn 7 p.m. Georgia at South Carolina 7 p.m. Missouri at Tennessee Alabama at Vanderbilt 7:30 p.m. Arkansas at Texas A&M 7:30 p.m. LSU at Mississippi State 7:30 p.m.

#### 20 (Saturday)

Arkansas at Texas A&M 12 p.m. (SEC Network) Kentucky at Florida Alabama at Vanderbilt 2 p.m. Ole Miss at Auburn 2 p.m. Missouri at Tennessee 2 p.m. Georgia at South Carolina 3 p.m. (SEC Network) LSU at Mississippi State 4:30 p.m. (ESPNU)

#### 23-28 (Tuesday-Sunday)

SEC Tournament Hoover Metropolitan Stadium -Hoover, Ala.

#### June

Postseason 2-5 (Friday-Monday) NCAA Regionals Campus Sites

#### 9-12 (Friday-Monday)

NCAA Super Regionals Campus Sites

#### 17-28 (Saturday-Wednesday)

College World Series TD Ameritrade Park - Omaha, Neb.

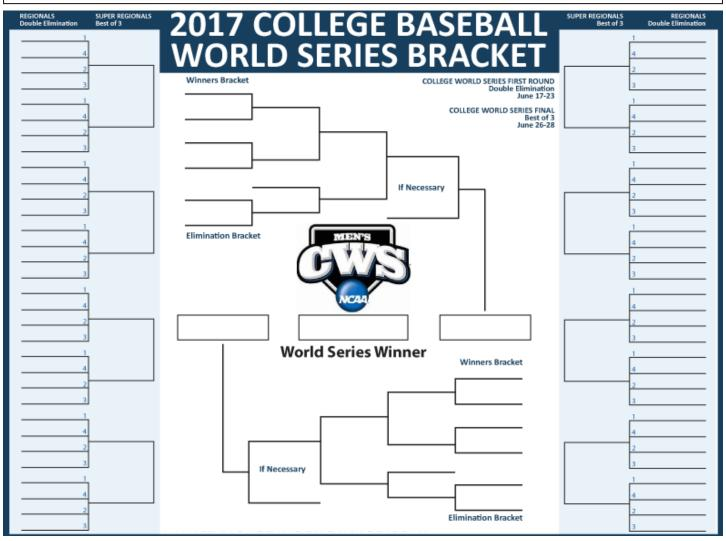




# WE ARE 🕏







WE ARE K.







## **2016 RESULTS**

| Record:            | 32-25 <b>Home:</b>      | : 22-10 Av            | vay: 7-18 | 2          |   | SEC           | : 15-1 | 5 |      | Home:        | 9-6                                    | <b>Away:</b> 6-9 |              |
|--------------------|-------------------------|-----------------------|-----------|------------|---|---------------|--------|---|------|--------------|----------------------------------------|------------------|--------------|
|                    |                         |                       | UK        |            |   | Орр           | onent  |   |      |              |                                        |                  |              |
| Date               | Opponent                | Results               | R         | Н          | Ε | R             | Н      | Ε | Inn  | Rec          | Pitcher of Record                      | Att.             | Tim          |
| Feb. 19            | at Wofford              | L, 4-5                | 4         | 8          | 1 | 5             | 12     | 1 | 9    | 0-1          | Brown (L, 0-1)                         | 519              | 3:06         |
| Feb. 20            | vs. George Mason        | W, 8-6                | 8         | 13         | 2 | 6             | 6      | 1 | 9    | 1-1          | Beggs (W, 1-0)                         | 550              | 3:10         |
| Feb. 21            | vs. Dayton              | W, 15-2               | 15        | 20         | 1 | 2             | 6      | 0 | 9    | 2-1          | Cody (W, 1-0)                          | 240              | 2:40         |
| Feb. 26            | vs. UC Santa Barbara    | L, 4-11               | 4         | 10         | 2 | 11            | 14     | 1 | 9    | 2-2          | Brown (L, 0-2)                         | 576              | 4:01         |
| Feb. 27            | at San Diego State      | W, 6-0                | 6         | 4          | 1 | 0             | 2      | 3 | 9    | 3-2          | Beggs (W, 2-0)                         | 876              | 2:16         |
| Feb. 28            | vs. Bryant              | L, 4-7                | 4         | 9          | 2 | 7             | 11     | 0 | 9    | 3-3          | Cody (L, 1-1)                          | 546              | 3:10         |
| March 2            | Austin Peay             | W, 3-2                | 3         | 8          | 1 | 2             | 8      | 1 | 9    | 4-3          | Strecker (W, 1-0)                      | 1572             | 3:03         |
| March 4            | Buffalo                 | W, 5-1                | 5         | 9          | 1 | 1             | 3      | 1 | 9    | 5-3          | Brown (W, 1-2)                         | 1571             | 2:24         |
| March 5            | Buffalo<br>Buffalo      | W, 14-3               | 14<br>9   | 21<br>11   | 2 | <u>3</u><br>8 | 9      | 0 | 9 10 | 6-3<br>7-3   | Beggs (W, 3-0)                         | 1501<br>1731     | 2:48<br>3:16 |
| March 6<br>March 8 | Cincinnati              | W, 9-8 (10)<br>W, 8-4 | 8         | 5          | 0 | 4             | 11     | 1 | 9    | 8-3          | J. Lewis (W, 1-0)<br>Strecker (W, 2-0) | 2062             | 2:58         |
| March 9            |                         | W, 11-1               | o<br>11   | 12         | 0 | 1             | 7      | 1 | 9    | 9-3          |                                        | 1879             | 2:55         |
| March 11           | Murray State            | W, 5-3                | 5         | 8          | 1 | 3             | 6      | 0 | 9    | 10-3         | Dwyer (W, 1-0)                         | 1591             | 2:33         |
| March 12           | USC Upstate USC Upstate | W, 3-0                | 3         | 8          | 1 | 0             | 7      | 0 | 9    | 11-3         | J. Lewis (W, 2-0)<br>Beggs (W, 4-0)    | - 1091           | 2:46         |
| March 12           | USC Upstate             | W, 3-1                | 3         | 7          | 1 | 1             | 5      | 0 | 9    | 12-3         | Cody (W, 2-1)                          | 1712             | 2:31         |
| March 15           | Western Kentucky        | L, 6-14               | 6         | 9          | 2 | 14            | 15     | 2 | 9    | 12-3         | Pop (L, 0-1)                           | 1862             | 3:36         |
| March 18           | at Georgia              | L, 0-14<br>L, 2-5     | 2         | <u>9</u> 5 | 0 | 5             | 8      | 2 | 9    | 12-4         | Brown (L, 1-3)                         | 3183             | 2:52         |
| March 19           | at Georgia              | W, 11-4               | 11        | 14         | 1 | 4             | 7      | 2 | 9    | 13-5. 1-1    | Beggs (W, 5-0)                         | 2285             | 3:07         |
| March 20           | at Georgia              | W, 14-6               | 14        | 13         | 0 | 6             | 11     | 4 | 9    | 14-5, 2-1    | Loque (W, 1-0)                         | 2130             | 3:28         |
| March 22           | Morehead State          | W, 10-5               | 10        | 14         | 4 | 5             | 10     | 0 | 9    | 15-5         | Dwyer (W, 2-0)                         | 2219             | 3:36         |
| March 25           | No. 1 Florida           | L, 5-12               | 5         | 6          | 2 | 12            | 10     | 1 | 9    | 15-6, 2-2    | Brown (L, 1-4)                         | 2364             | 3:33         |
| March 26           | No. 1 Florida           | W, 7-4                | 7         | 9          | 0 | 4             | 10     | 0 | 9    | 16-6, 3-2    | Beggs (W, 6-0)                         | 3071             | 2:48         |
| March 27           | No. 1 Florida           | W, 5-4 (10)           | 5         | 13         | 3 | 4             | 7      | 1 | 10   | 17-6, 4-2    | Hjelle (W, 1-0)                        | 2247             | 3:33         |
| March 29           | Northern Kentucky       | L, 4-5                | 4         | 7          | 2 | 5             | 10     | 1 | 9    | 17-7         | Schaenzer (L, 0-1)                     | 2179             | 2:24         |
| March 30           | Xavier                  | W, 6-2                | 6         | 9          | 1 | 2             | 4      | 0 | 9    | 18-7         | Salow (W, 1-0)                         | 2712             | 2:57         |
| April 1            | at Tennessee            | L, 5-14               | 5         | 8          | 1 | 14            | 15     | 1 | 9    | 18-8. 4-3    | Brown (L, 1-5)                         | 2675             | 2:56         |
| April 2            | at Tennessee            | W, 5-4                | 5         | 13         | 1 | 4             | 8      | 1 | 9    | 19-8, 5-3    | Beggs (W, 7-0)                         | 2827             | 2:47         |
| April 3            | at Tennessee            | W, 10-2               | 10        | 13         | 1 | 2             | 6      | 1 | 9    | 20-8, 6-3    | Cody (W, 3-1)                          | 2670             | 2:57         |
| April 8            | Alabama                 | W, 3-2                | 3         | 5          | 0 | 2             | 7      | 1 | 9    | 21-8, 7-3    | Brown (W, 2-5)                         | 1765             | 2:16         |
| April 9            | Alabama                 | W, 6-2                | 6         | 13         | 2 | 2             | 7      | 0 | 9    | 22-8, 8-3    | Hjelle (W, 2-0)                        | 1918             | 3:15         |
| April 10           | Alabama                 | L, 1-2                | 1         | 5          | 1 | 2             | 4      | 0 | 9    | 22-9, 8-4    | Cody (L, 3-2)                          | 2012             | 2:18         |
| April 13           | No. 6 Louisville        | L, 6-9                | 6         | 12         | 2 | 9             | 10     | 2 | 9    | 22-10        | Logue (L, 1-1)                         | 3511             | 3:35         |
| April 15           | at No. 4 Vanderbilt     | L, 0-3                | 0         | 5          | 2 | 3             | 9      | 1 | 9    | 22-11, 8-5   | Brown (L, 2-6)                         | 3388             | 2:27         |
| April 16           | at No. 4 Vanderbilt     | L, 2-3                | 2         | 7          | 2 | 3             | 7      | 4 | 9    | 22-12, 8-6   | Strecker (L, 2-1)                      | 3626             | 2:40         |
| April 17           | at No. 4 Vanderbilt     | W, 3-0                | 3         | 7          | 0 | 0             | 5      | 1 | 9    | 23-12, 9-6   | Cody (W, 4-2)                          | 3626             | 3:03         |
| April 19           | at No. 3 Louisville     | L, 6-7                | 6         | 8          | 0 | 7             | 12     | 1 | 9    | 23-13        | Salow (L, 1-1)                         | 4642             | 3:22         |
| April 22           | Arkansas                | L, 0-1 (10)           | 0         | 5          | 0 | 1             | 7      | 1 | 10   | 23-14, 9-7   | Brown (L, 2-7)                         | 2508             | 3:00         |
| April 23           | Arkansas                | L, 0-2                | 0         | 2          | 2 | 2             | 5      | 1 | 7    | 23-15, 9-8   | Beggs (L, 7-1)                         | -                | 1:54         |
| April 23           | Arkansas                | W, 5-4                | 5         | 10         | 2 | 4             | 5      | 0 | 7    | 24-15, 10-8  | Hjelle (W, 3-0)                        | 2319             | 2:42         |
| April 26           | Dayton                  | W, 5-3                | 5         | 7          | 1 | 3             | 7      | 0 | 9    | 25-15        | Strecker (W, 3-1)                      | 1704             | 4:56         |
| April 27           | Miami (Ohio)            | W, 11-1               | 11        | 10         | 0 | 1             | 6      | 3 | 9    | 26-15        | Logue (W, 2-1)                         | 1629             | 2:38         |
| April 29           | at Auburn               | L, 2-5                | 2         | 5          | 1 | 5             | 13     | 1 | 9    | 26-16, 10-9  | Brown (L, 2-8)                         | 3260             | 2:27         |
| April 30           | at Auburn               | L, 6-10               | 6         | 13         | 0 | 10            | 10     | 2 | 9    | 26-17, 10-10 | Dwyer (L, 2-1)                         | 3398             | 3:12         |
| May 1              | at Auburn               | W, 9-6                | 9         | 9          | 1 | 6             | 12     | 1 | 9    | 27-17, 11-10 | Cody (W, 5-2)                          | 2846             | 3:19         |
| May 3              | Eastern Kentucky        | L, 4-5                | 4         | 6          | 1 | 5             | 8      | 1 | 9    | 27-18        | Pop (L, 0-2)                           | 1764             | 2:43         |
| May 6              | No. 2 South Carolina    | L, 5-10               | 5         | 9          | 2 | 10            | 11     | 0 | 9    | 27-19, 11-11 | Brown (L, 2-9)                         | 2395             | 3:10         |
| May 7              | No. 2 South Carolina    | W, 6-0                | 6         | 7          | 1 | 0             | 3      | 1 | 9    | 28-19, 12-11 | Beggs (W, 8-1)                         | 2233             | 2:16         |
| May 8              | No. 2 South Carolina    | W, 5-4 (12)           | 5         | 5          | 1 | 4             | 14     | 0 | 12   | 29-19, 13-11 | Hjelle (W, 4-0)                        | 2028             | 4:05         |
| May 10             | at Indiana              | L, 2-3                | 2         | 8          | 2 | 3             | 7      | 0 | 9    | 29-20        | Strecker (L, 3-2)                      | 1786             | 2:49         |
| May 12             | at No. 6 Ole Miss       | L, 1-3                | 11        | 9          | 2 | 3             | 11     | 0 | 9    | 29-21, 13-12 | Brown (L, 2-10)                        | 8013             | 2:57         |
| May 13             | at No. 6 Ole Miss       | L, 2-14               | 2         | 8          | 0 | 14            | 21     | 0 | 9    | 29-22, 13-13 | Beggs (L, 8-2)                         | 9142             | 3:06         |
| May 14             | at No. 6 Ole Miss       | L, 5-7                | 5         | 10         | 3 | 7             | 11     | 1 | 9    | 29-23, 13-14 | Hjelle (L, 4-1)                        | 8704             | 3:28         |
| May 17             | vs. Murray State        | W, 4-1                | 4         | 10         | 1 | 1             | 8      | 0 | 9    | 30-23        | Logue (W, 3-1)                         | 610              | 2:38         |
| May 19             | Missouri                | L, 3-9                | 3         | 8          | 0 | 8             | 14     | 0 | 9    | 30-24, 13-15 | Brown (L, 2-11)                        | 2328             | 2:17         |
| May 20             | Missouri                | W, 2-1                | 2         | 6          | 1 | 1             | 7      | 0 | 9    | 31-24, 14-15 | Beggs (W, 9-2)                         | 1676             | 2:05         |
| May 21             | Missouri                | W, 7-2                | 7         | 13         | 3 | 2             | 8      | 1 | 9    | 32-24, 15-15 | Cody (W, 6-2)                          | 2157             | 2:29         |
| May 24             | vs. Alabama             | L, 2-5                | 2         | 3          | 3 | 5             | 9      | 1 | 9    | 32-25        | Logue (L, 3-2)                         | -                | 2:53         |







### **2016 INDIVIDUAL STATS**

|    |                 |      |       |      | В   | ATI | ΓINC | <b>5</b> 51 | ΓΑΤ | IST | ICS | - ALL | GAN | 1E5 |     |     |      |    |    |        |
|----|-----------------|------|-------|------|-----|-----|------|-------------|-----|-----|-----|-------|-----|-----|-----|-----|------|----|----|--------|
| No | Player          | AVG  | GP-S  | AB   | R   | Н   | 2B   | 3B          | HR  | RBI | ТВ  | SLG%  | ВВ  | HBP | SO  | GDP | OB%  | SF | SH | SB-Att |
| 19 | Evan White      | .376 | 54-54 | 226  | 44  | 85  | 15   | 3           | 5   | 40  | 121 | .535  | 14  | 5   | 42  | 2   | .419 | 3  | 1  | 10-13  |
| 40 | Zach Reks       | .331 | 53-42 | 154  | 27  | 51  | 5    | 0           | 7   | 22  | 77  | .500  | 22  | 4   | 20  | 3   | .425 | 1  | 8  | 3-5    |
| 2  | Riley Mahan     | .316 | 56-50 | 196  | 30  | 62  | 13   | 3           | 5   | 32  | 96  | .490  | 11  | 0   | 51  | 1   | .348 | 3  | 3  | 8-11   |
| 44 | Dorian Hairston | .280 | 42-31 | 100  | 12  | 28  | 4    | 0           | 5   | 16  | 47  | .470  | 11  | 6   | 27  | 4   | .381 | 1  | 1  | 1-4    |
| 26 | Kole Cottam     | .278 | 40-23 | 90   | 11  | 25  | 6    | 0           | 1   | 15  | 34  | .378  | 6   | 2   | 18  | 2   | .337 | 0  | 1  | 0-0    |
| 8  | Storm Wilson    | .267 | 40-37 | 131  | 23  | 35  | 11   | 0           | 1   | 10  | 49  | .374  | 16  | 9   | 15  | 0   | .382 | 1  | 7  | 4-6    |
| 25 | Gunnar McNeill  | .249 | 56-55 | 221  | 25  | 55  | 8    | 0           | 5   | 38  | 78  | .353  | 11  | 2   | 41  | 5   | .289 | 1  | 1  | 1-1    |
| 10 | Luke Becker     | .241 | 52-47 | 170  | 29  | 41  | 10   | 0           | 1   | 12  | 54  | .318  | 21  | 3   | 33  | 2   | .330 | 3  | 3  | 4-6    |
| 6  | Tristan Pompey  | .233 | 49-43 | 150  | 25  | 35  | 8    | 1           | 7   | 29  | 66  | .440  | 20  | 3   | 48  | 2   | .328 | 4  | 1  | 2-2    |
| 5  | JaVon Shelby    | .212 | 54-54 | 198  | 42  | 42  | 11   | 2           | 12  | 35  | 93  | .470  | 29  | 8   | 67  | 2   | .335 | 1  | 0  | 6-6    |
|    |                 |      |       |      |     |     |      |             |     |     |     |       |     |     |     |     |      |    |    |        |
| 35 | Zach Arnold     | .259 | 17-5  | 27   | 4   | 7   | 0    | 0           | 0   | 5   | 7   | .259  | 0   | 1   | 3   | 2   | .267 | 2  | 0  | 0-0    |
| 3  | Tyler Marshall  | .233 | 23-11 | 43   | 7   | 10  | 1    | 0           | 1   | 1   | 14  | .326  | 3   | 2   | 16  | 0   | .313 | 0  | 0  | 1-1    |
| 16 | Troy Squires    | .205 | 35-31 | 83   | 7   | 17  | 3    | 0           | 0   | 10  | 20  | .241  | 4   | 3   | 10  | 0   | .264 | 1  | 8  | 1-1    |
| 7  | Connor Heady    | .186 | 21-15 | 43   | 6   | 8   | 1    | 1           | 0   | 1   | 11  | .256  | 4   | 1   | 10  | 1   | .271 | 0  | 0  | 0-0    |
| 15 | Marcus Carson   | .167 | 32-15 | 60   | 11  | 10  | 0    | 0           | 2   | 8   | 16  | .267  | 5   | 3   | 13  | 1   | .257 | 2  | 1  | 0-0    |
| 9  | Josh Smith      | .000 | 1-0   | 2    | 1   | 0   | 0    | 0           | 0   | 0   | 0   | .000  | 0   | 0   | 1   | 0   | .000 | 0  | 0  | 0-0    |
| 24 | Dylan Dwyer     | .000 | 3-0   | 0    | 1   | 0   | 0    | 0           | 0   | 0   | 0   | .000  | 0   | 0   | 0   | 0   | .000 | 0  | 0  | 0-0    |
|    | Totals          | .270 | 57    | 1894 | 305 | 511 | 96   | 10          | 52  | 274 | 783 | .413  | 177 | 52  | 417 | 27  | .345 | 23 | 35 | 41-56  |
|    | Opponents       | .254 | 57    | 1925 | 259 | 489 | 89   | 13          | 35  | 239 | 709 | .368  | 180 | 31  | 418 | 29  | .326 | 13 | 26 | 24-38  |

LOB - Team (404), Opp (421). DPs turned - Team (38), Opp (34). CI - Team (1), Squires (1). IBB - Team (2), Reks 1, Pompey 1, Opp (2). Picked off - Becker 3, Hairston 2, Shelby 1, White 1, Arnold 1, S. Wilson 1, McNeill 1.

|    |                |       |       |     |    | PIT | CHING   | ST | ATIS  | TIC | :s - | ALL | GAN | 1ES |    |    |    |       |    |    |     |
|----|----------------|-------|-------|-----|----|-----|---------|----|-------|-----|------|-----|-----|-----|----|----|----|-------|----|----|-----|
| No | Player         | ERA   | W-L   | APP | GS | CG  | SHO/CBO | sv | IP    | Н   | R    | ER  | ВВ  | SO  | 2B | 3B | HR | B/Avg | WP | НВ | PBK |
| 14 | Dustin Beggs   | 3.01  | 9-2   | 14  | 14 | 2   | 1/2     | 0  | 98.2  | 78  | 34   | 33  | 16  | 80  | 16 | 3  | 8  | .215  | 3  | 3  | 1   |
| 23 | Kyle Cody      | 3.35  | 6-2   | 14  | 14 | 1   | 0/1     | 0  | 83.1  | 78  | 41   | 31  | 30  | 75  | 15 | 0  | 3  | .239  | 13 | 4  | 1   |
| 33 | Zack Brown     | 6.08  | 2-11  | 14  | 14 | 1   | 0/0     | 0  | 84.1  | 106 | 63   | 57  | 34  | 62  | 24 | 5  | 7  | .312  | 9  | 6  | 0   |
|    |                |       |       |     |    |     |         |    |       |     |      |     |     |     |    |    |    |       |    |    |     |
| 25 | Gunnar McNeill | 0.00  | 0-0   | 1   | 0  | 0   | 0/0     | 0  | 1.0   | 0   | 0    | 0   | 0   | 1   | 0  | 0  | 0  | .000  | 0  | 0  | 0   |
| 29 | Zach Strecker  | 1.84  | 3-2   | 22  | 0  | 0   | 0/1     | 0  | 29.1  | 25  | 7    | 6   | 6   | 20  | 4  | 0  | 2  | .231  | 3  | 1  | 0   |
| 27 | Justin Lewis   | 2.08  | 2-0   | 21  | 0  | 0   | 0/1     | 4  | 30.1  | 25  | 7    | 7   | 10  | 25  | 3  | 0  | 3  | .221  | 6  | 1  | 0   |
| 39 | Zach Logue     | 2.68  | 3-2   | 17  | 9  | 0   | 0/0     | 0  | 50.1  | 48  | 20   | 15  | 14  | 38  | 9  | 0  | 2  | .241  | 2  | 6  | 0   |
| 28 | Logan Salow    | 3.22  | 1-1   | 18  | 0  | 0   | 0/0     | 0  | 22.1  | 16  | 11   | 8   | 15  | 26  | 1  | 1  | 1  | .205  | 1  | 2  | 1   |
| 34 | Sean Hjelle    | 3.74  | 4-1   | 21  | 0  | 0   | 0/3     | 8  | 21.2  | 25  | 11   | 9   | 11  | 29  | 3  | 0  | 2  | .278  | 7  | 2  | 0   |
| 52 | Zach Pop       | 5.21  | 0-2   | 19  | 6  | 0   | 0/0     | 0  | 38.0  | 36  | 25   | 22  | 17  | 24  | 5  | 0  | 1  | .263  | 7  | 4  | 0   |
| 42 | Brad Schaenzer | 6.10  | 0-1   | 11  | 0  | 0   | 0/0     | 0  | 10.1  | 14  | 9    | 7   | 7   | 13  | 2  | 1  | 1  | .311  | 2  | 1  | 0   |
| 24 | Dylan Dwyer    | 6.60  | 2-1   | 8   | 0  | 0   | 0/0     | 0  | 15.0  | 13  | 12   | 11  | 8   | 14  | 3  | 0  | 2  | .224  | 3  | 0  | 0   |
| 12 | Daniel Tillo   | 7.36  | 0-0   | 9   | 0  | 0   | 0/0     | 0  | 7.1   | 13  | 8    | 6   | 5   | 7   | 2  | 2  | 1  | .361  | 2  | 0  | 0   |
| 9  | Josh Smith     | 7.71  | 0-0   | 4   | 0  | 0   | 0/0     | 0  | 2.1   | 2   | 2    | 2   | 4   | 2   | 0  | 0  | 1  | .250  | 0  | 0  | 0   |
| 30 | Bo Wilson      | 12.46 | 0-0   | 8   | 0  | 0   | 0/1     | 0  | 4.1   | 10  | 9    | 6   | 3   | 2   | 2  | 1  | 1  | .455  | 1  | 1  | 0   |
|    | Totals         | 3.97  | 32-25 | 57  | 57 | 4   | 4/3     | 12 | 498.2 | 489 | 259  | 220 | 180 | 418 | 89 | 13 | 35 | .254  | 59 | 31 | 3   |
|    | Opponents      | 5.08  | 25-32 | 57  | 57 | 6   | 3/0     | 10 | 490.2 | 511 | 305  | 277 | 177 | 417 | 96 | 10 | 52 | .270  | 47 | 52 | 7   |

PB - Team (13), Cottam 6, Squires 6, Arnold 1, Opp (3). Pickoffs - Team (20), Beggs 9, Brown 5, Squires 2, Cody 1, Logue 1, Cottam 1, Hjelle 1, Opp (12). SBA/ATT - Squires (13-20), Cottam (9-13), Brown (6-12), Cody (5-7), Pop (3-5), Arnold (2-3), Logue (3-3), Beggs (0-3), Salow (2-2), Hjelle (2-2), B. Wilson (1-1), Schaenzer (1-1), J. Lewis (0-1), Dwyer (1-1).







## **2016 SEC INDIVIDUAL STATS**

|    |                 |      |       |      | В   | ATT | TINC | <b>i</b> 51 | ГАТ | IST | ICS | - SEC | GAI | MES |     |     |      |    |    |        |
|----|-----------------|------|-------|------|-----|-----|------|-------------|-----|-----|-----|-------|-----|-----|-----|-----|------|----|----|--------|
| No | Player          | AVG  | GP-S  | AB   | R   | Н   | 2B   | 3B          | HR  | RBI | ТВ  | SLG%  | ВВ  | HBP | SO  | GDP | OB%  | SF | SH | SB-Att |
| 19 | Evan White      | .364 | 28-28 | 121  | 22  | 44  | 8    | 2           | 1   | 15  | 59  | .488  | 4   | 0   | 24  | 0   | .381 | 1  | 1  | 3-5    |
| 40 | Zach Reks       | .316 | 30-27 | 95   | 16  | 30  | 1    | 0           | 5   | 12  | 46  | .484  | 13  | 3   | 13  | 2   | .411 | 1  | 5  | 2-3    |
| 26 | Kole Cottam     | .314 | 23-13 | 51   | 5   | 16  | 6    | 0           | 0   | 7   | 22  | .431  | 4   | 2   | 13  | 0   | .386 | 0  | 0  | 0-0    |
| 2  | Rlley Mahan     | .257 | 30-25 | 101  | 12  | 26  | 6    | 0           | 3   | 14  | 41  | .406  | 3   | 1   | 6   | 0   | .290 | 1  | 2  | 3-4    |
| 16 | Troy Squires    | .255 | 20-17 | 47   | 3   | 12  | 2    | 0           | 0   | 7   | 14  | .298  | 3   | 1   | 6   | 0   | .308 | 1  | 4  | 0-0    |
| 6  | Tristan Pompey  | .239 | 23-19 | 71   | 11  | 17  | 4    | 0           | 3   | 9   | 30  | .423  | 6   | 1   | 22  | 1   | .304 | 1  | 0  | 0-0    |
| 44 | Dorian Hairston | .239 | 23-20 | 67   | 7   | 16  | 2    | 0           | 3   | 10  | 27  | .403  | 6   | 1   | 20  | 2   | .311 | 0  | 1  | 0-0    |
| 8  | Storm Wilson    | .230 | 18-17 | 61   | 8   | 14  | 1    | 0           | 0   | 1   | 15  | .246  | 7   | 2   | 10  | 0   | .329 | 0  | 3  | 0-0    |
| 25 | Gunnar McNeill  | .222 | 29-28 | 117  | 10  | 26  | 4    | 0           | 2   | 15  | 36  | .308  | 5   | 0   | 28  | 1   | .254 | 0  | 0  | 0-0    |
| 10 | Luke Becker     | .211 | 26-24 | 90   | 12  | 19  | 5    | 0           | 0   | 4   | 24  | .267  | 8   | 3   | 18  | 1   | .294 | 1  | 1  | 1-2    |
| 5  | JaVon Shelby    | .188 | 30-30 | 117  | 20  | 22  | 4    | 1           | 6   | 24  | 46  | .393  | 12  | 3   | 45  | 1   | .280 | 0  | 0  | 3-3    |
|    |                 |      |       |      |     |     |      |             |     |     |     |       |     |     |     |     |      |    |    |        |
| 3  | Tyler Marshall  | .250 | 12-7  | 24   | 4   | 6   | 1    | 0           | 0   | 0   | 7   | .292  | 2   | 0   | 10  | 0   | .308 | 0  | 0  | 1-1    |
| 7  | Connor Heady    | .217 | 9-8   | 23   | 5   | 5   | 1    | 1           | 0   | 1   | 8   | .348  | 2   | 0   | 4   | 1   | .280 | 0  | 0  | 0-0    |
| 15 | Marcus Carson   | .077 | 16-6  | 26   | 2   | 2   | 0    | 0           | 0   | 1   | 2   | .077  | 1   | 2   | 10  | 0   | .172 | 0  | 1  | 0-0    |
| 35 | Zach Arnold     | .000 | 6-1   | 7    | 0   | 0   | 0    | 0           | 0   | 1   | 0   | .000  | 0   | 0   | 1   | 1   | .000 | 1  | 0  | 0-0    |
| 24 | Dylan Dwyer     | .000 | 2-0   | 0    | 0   | 0   | 0    | 0           | 0   | 0   | 0   | .000  | 0   | 0   | 0   | 0   | .000 | 0  | 0  | 0-0    |
|    | Totals          | .250 | 30    | 1018 | 137 | 255 | 45   | 4           | 23  | 121 | 377 | .370  | 78  | 18  | 254 | 10  | .313 | 7  | 18 | 13-18  |
|    | Opponents       | .267 | 30    | 1023 | 145 | 273 | 52   | 10          | 20  | 134 | 405 | .396  | 84  | 13  | 196 | 15  | .328 | 9  | 12 | 13-21  |

LOB - Team (212), Opp (210). DPs turned - Team (18), Opp (13). CI - Team (1), Squires (1). IBB - Team (1), Reks 1, Opp (2). Picked off - Marshall 1, Hairston 1, Shelby 1, White 1, McNeill 1.

|    |                                                                 |       |       |     |    | PIT | CHING   | ST. | ATIS  | TIC | S - | SEC | GAI | MES |    |    |    |       |    |    |     |
|----|-----------------------------------------------------------------|-------|-------|-----|----|-----|---------|-----|-------|-----|-----|-----|-----|-----|----|----|----|-------|----|----|-----|
| No | Player                                                          | ERA   | W-L   | APP | GS | CG  | SHO/CBO | SV  | IP    | Н   | R   | ER  | ВВ  | so  | 2B | 3B | HR | B/Avg | WP | НВ | РВК |
| 23 | Kyle Cody                                                       | 2.77  | 4-1   | 10  | 10 | 1   | 0/1     | 0   | 65.0  | 60  | 28  | 20  | 22  | 55  | 12 | 0  | 3  | .237  | 10 | 2  | 1   |
| 14 | Dustin Beggs                                                    | 3.86  | 5-2   | 10  | 10 | 2   | 1/0     | 0   | 70.0  | 64  | 31  | 30  | 12  | 50  | 13 | 3  | 7  | .242  | 3  | 1  | 0   |
| 33 | Zack Brown                                                      | 6.44  | 1-9   | 10  | 10 | 1   | 0/0     | 0   | 64.1  | 84  | 49  | 46  | 23  | 46  | 19 | 4  | 6  | .323  | 4  | 5  | 0   |
|    | 9 Zach Logue 0.00 1-0 3 0 0 0/0 0 2.1 2 0 0 0 2 0 0 0.222 0 0 0 |       |       |     |    |     |         |     |       |     |     |     |     |     |    |    |    |       |    |    |     |
| 39 | Zach Logue                                                      | 0.00  | 1-0   | 3   | 0  | 0   | 0/0     | 0   | 2.1   | 2   | 0   | 0   | 0   | 2   | 0  | 0  | 0  | .222  | 0  | 0  | 0   |
| 25 | Gunnar McNeill                                                  | 0.00  | 0-0   | 1   | 0  | 0   | 0/0     | 0   | 1.0   | 0   | 0   | 0   | 0   | 1   | 0  | 0  | 0  | .000  | 0  | 0  | 0   |
| 27 | Justin Lewis                                                    | 0.73  | 0-0   | 8   | 0  | 0   | 0/1     | 2   | 12.1  | 8   | 1   | 1   | 3   | 8   | 0  | 0  | 0  | .182  | 3  | 1  | 0   |
| 29 | Zach Strecker                                                   | 3.00  | 0-1   | 11  | 0  | 0   | 0/0     | 0   | 12.0  | 9   | 4   | 4   | 3   | 3   | 1  | 0  | 1  | .209  | 2  | 0  | 0   |
| 28 | Logan Salow                                                     | 3.00  | 0-0   | 7   | 0  | 0   | 0/0     | 0   | 6.0   | 4   | 4   | 2   | 6   | 5   | 1  | 0  | 0  | .190  | 1  | 0  | 0   |
| 52 | Zach Pop                                                        | 4.35  | 0-0   | 6   | 0  | 0   | 0/0     | 0   | 10.1  | 7   | 5   | 5   | 6   | 5   | 2  | 0  | 0  | .206  | 1  | 1  | 0   |
| 34 | Sean Hjelle                                                     | 5.79  | 4-1   | 12  | 0  | 0   | 0/1     | 4   | 14.0  | 20  | 10  | 9   | 7   | 15  | 3  | 0  | 2  | .323  | 4  | 2  | 0   |
| 24 | Dylan Dwyer                                                     | 18.00 | 0-1   | 2   | 0  | 0   | 0/0     | 0   | 3.0   | 6   | 6   | 6   | 1   | 4   | 1  | 0  | 1  | .400  | 0  | 0  | 0   |
| 42 | Brad Schaenzer                                                  | 18.00 | 0-0   | 2   | 0  | 0   | 0/0     | 0   | 1.0   | 3   | 2   | 2   | 1   | 1   | 0  | 1  | 0  | .600  | 1  | 1  | 0   |
| 12 | Daniel Tillo                                                    | 36.00 | 0-0   | 2   | 0  | 0   | 0/0     | 0   | 1.0   | 6   | 5   | 4   | 0   | 1   | 0  | 2  | 0  | .667  | 0  | 0  | 0   |
|    | Totals                                                          | 4.43  | 15-15 | 30  | 30 | 4   | 2/1     | 6   | 262/1 | 273 | 145 | 129 | 84  | 196 | 52 | 10 | 20 | .267  | 29 | 13 | 1   |
|    | Opponents                                                       | 4.27  | 15-15 | 30  | 30 | 6   | 3/0     | 5   | 263.1 | 255 | 137 | 125 | 78  | 254 | 45 | 4  | 23 | .250  | 30 | 18 | 3   |

PB - Team (9), Cottam 5, Squires 4, Opp (2). Pickoffs - Team (14), Beggs 7, Brown 3, Cody 1, Hjelle 1, Cottam 1, Squires 1, Opp (5). SBA/ATT - Squires (4-9), Cottam (5-7), Cody (5-6), Hjelle (2-2), Beggs (0-2), Pop (2-2).







|     |                 |      | FI   | ELDIN | G STA | TISTICS | - ALL | GAMES |     |       |    |    |
|-----|-----------------|------|------|-------|-------|---------|-------|-------|-----|-------|----|----|
| No. | Player          | С    | РО   | Α     | Е     | FLD%    | DP    | SBA   | CSB | SBA%  | РВ | CI |
| 15  | Marcus Carson   | 42   | 41   | 1     | 0     | 1.000   | 0     | 0     | 0   |       | 0  | 8  |
| 25  | Gunnar McNeill  | 39   | 38   | 1     | 0     | 1.000   | 4     | 0     | 0   |       | 0  | 0  |
| 35  | Zach Arnold     | 37   | 31   | 6     | 0     | 1.000   | 0     | 2     | 1   | .667  | 1  | 0  |
| 3   | Tyler Marshall  | 36   | 14   | 22    | 0     | 1.000   | 1     | 0     | 0   |       | 0  | 0  |
| 29  | Zach Strecker   | 6    | 2    | 4     | 0     | 1.000   | 0     | 0     | 0   |       | 0  | 0  |
| 27  | Justin Lewis    | 6    | 1    | 5     | 0     | 1.000   | 0     | 0     | 1   | .000  | 0  | 0  |
| 34  | Sean Hjelle     | 5    | 3    | 2     | 0     | 1.000   | 0     | 2     | 0   | 1.000 | 0  | 0  |
| 24  | Dylan Dwyer     | 4    | 2    | 2     | 0     | 1.000   | 0     | 1     | 0   | 1.000 | 0  | 0  |
| 30  | Bo Wilson       | 1    | 0    | 1     | 0     | 1.000   | 0     | 1     | 0   | 1.000 | 0  | 0  |
| 19  | Evan White      | 533  | 501  | 31    | 1     | .998    | 30    | 0     | 0   |       | 0  | 0  |
| 26  | Kole Cottam     | 191  | 169  | 21    | 1     | .995    | 1     | 9     | 4   | .692  | 6  | 0  |
| 16  | Troy Squires    | 223  | 188  | 33    | 2     | .991    | 2     | 13    | 7   | .650  | 6  | 1  |
| 40  | Zach Reks       | 88   | 83   | 4     | 1     | .989    | 2     | 0     | 0   |       | 0  | 0  |
| 8   | Storm Wilson    | 72   | 67   | 4     | 1     | .986    | 0     | 0     | 0   |       | 0  | 0  |
| 44  | Dorian Hairston | 57   | 56   | 0     | 1     | .982    | 0     | 0     | 0   |       | 0  | 0  |
| 6   | Tristan Pompey  | 86   | 84   | 0     | 2     | .977    | 0     | 0     | 0   |       | 0  | 0  |
| 7   | Connor Heady    | 67   | 21   | 44    | 2     | .970    | 6     | 0     | 0   |       | 0  | 0  |
| 33  | Zack Brown      | 30   | 9    | 20    | 1     | .967    | 1     | 6     | 6   | .500  | 0  | 0  |
| 23  | Kyle Cody       | 24   | 3    | 20    | 1     | .958    | 2     | 5     | 2   | .714  | 0  | 0  |
| 10  | Luke Becker     | 210  | 66   | 133   | 11    | .948    | 25    | 0     | 0   |       | 0  | 0  |
| 14  | Dustin Beggs    | 27   | 6    | 19    | 2     | .926    | 0     | 0     | 3   | .000  | 0  | 0  |
| 39  | Zach Logue      | 13   | 4    | 8     | 1     | .923    | 1     | 3     | 0   | 1.000 | 0  | 0  |
| 52  | Zach Pop        | 11   | 6    | 4     | 1     | .909    | 1     | 3     | 2   | .600  | 0  | 0  |
| 5   | JaVon Shelby    | 125  | 26   | 87    | 12    | .904    | 3     | 0     | 0   |       | 0  | 0  |
| 2   | Riley Mahan     | 254  | 75   | 149   | 30    | .882    | 21    | 0     | 0   |       | 0  | 0  |
| 28  | Logan Salow     | 0    | 0    | 0     | 0     | .000    | 0     | 2     | 0   | 1.000 | 0  | 0  |
| 42  | Brad Schaenzer  | 0    | 0    | 0     | 0     | .000    | 0     | 1     | 0   | 1.000 | 0  | 0  |
|     | Totals          | 2187 | 1496 | 621   | 70    | .968    | 38    | 24    | 14  | .632  | 13 | 1  |
|     | Opponents       | 2026 | 1472 | 504   | 50    | .975    | 34    | 41    | 15  | .732  | 3  | 0  |





## **2016 SITUATIONAL STATS**

|     |                 |          |         |      |     |          |      | BA       | ГТП    | NG    |       |     |      |     |     |      |
|-----|-----------------|----------|---------|------|-----|----------|------|----------|--------|-------|-------|-----|------|-----|-----|------|
| NI- | Discour         |          | nners O |      |     | es Empty | ,    |          | s Load |       | as Le |     | D-4  | Fly | Gnd | Fly/ |
| No  | Player          | <u>H</u> | AB      | Avg  | H   | AB       | Avg  | <u>H</u> | AB     | Avg   | Rch   | Ops | Pct  | Out | Out | Gnd  |
| 35  | Zach Arnold     | 4        | 17      | .235 | 3   | 10       | .300 | 0        | 0      |       | 1     | 4   | .250 | 11  | 7   | 1.6  |
| 10  | Luke Becker     | 19       | 70      | .271 | 22  | 100      | .220 | 0        | 6      | .000  | 14    | 50  | .280 | 55  | 43  | 1.3  |
| 15  | Marcus Carson   | 4        | 23      | .174 | 6   | 37       | .162 | 0        | 0      |       | 2     | 20  | .100 | 26  | 12  | 2.2  |
| 26  | Kole Cottam     | 15       | 45      | .333 | 10  | 45       | .222 | 0        | 2      | .000  | 4     | 21  | .190 | 25  | 22  | 1.1  |
| 44  | Dorian Hairston | 13       | 44      | .295 | 15  | 56       | .268 | 0        | 3      | .000  | 10    | 28  | .357 | 15  | 31  | 0.5  |
| 7   | Connor Heady    | 4        | 13      | .308 | 4   | 30       | .133 | 0        | 1      | .000  | 3     | 11  | .273 | 16  | 9   | 1.8  |
| 2   | Riley Mahan     | 33       | 93      | .355 | 29  | 103      | .282 | 2        | 8      | .250  | 14    | 44  | .318 | 51  | 36  | 1.4  |
| 3   | Tyler Marshall  | 2        | 19      | .105 | 8   | 24       | .333 | 0        | 1      | .000  | 3     | 9   | .333 | 11  | 6   | 1.8  |
| 25  | Gunnar McNeill  | 31       | 111     | .279 | 24  | 110      | .218 | 3        | 5      | .600  | 13    | 46  | .283 | 79  | 46  | 1.7  |
| 6   | Tristan Pompey  | 18       | 76      | .237 | 17  | 74       | .230 | 1        | 4      | .250  | 15    | 34  | .441 | 38  | 32  | 1.2  |
| 40  | Zach Reks       | 24       | 64      | .375 | 27  | 90       | .300 | 1        | 1      | 1.000 | 18    | 41  | .439 | 56  | 34  | 1.6  |
| 5   | JaVon Shelby    | 22       | 104     | .212 | 20  | 94       | .213 | 0        | 2      | .000  | 18    | 48  | .375 | 54  | 29  | 1.9  |
| 9   | Josh Smith      | 0        | 2       | .000 | 0   | 0        |      | 0        | 0      |       | 0     | 0   |      | 0   | 1   | 0.0  |
| 16  | Troy Squires    | 6        | 37      | .162 | 11  | 46       | .239 | 1        | 3      | .333  | 4     | 17  | .235 | 25  | 34  | 0.7  |
| 19  | Evan White      | 32       | 97      | .330 | 53  | 129      | .411 | 5        | 8      | .625  | 31    | 58  | .534 | 45  | 52  | 0.9  |
| 8   | Storm Wilson    | 16       | 46      | .348 | 19  | 85       | .224 | 0        | 1      | .000  | 24    | 68  | .353 | 46  | 41  | 1.1  |
| _   | Totals          | 243      | 861     | .282 | 268 | 1033     | .259 | 13       | 45     | .289  | 174   | 499 | .349 | 553 | 435 | 1.3  |
|     | Opponents       | 231      | 886     | .261 | 258 | 1039     | .248 | 13       | 39     | .333  | 174   | 504 | .345 | 457 | 545 | 8.0  |

|     |                 | Р  | inch F | litting |     | h Runn<br>ring Po |      | With Ru<br>A | nner o |       |     | W   | / 2 out |           |     | cess<br>ancing | Runners | # of<br>Rns Adv |     |     |    |     |
|-----|-----------------|----|--------|---------|-----|-------------------|------|--------------|--------|-------|-----|-----|---------|-----------|-----|----------------|---------|-----------------|-----|-----|----|-----|
| No. | Player          | Н  | AB     | Avg.    | Н   | ΑB                | Avg. | RBI          | Ops.   | Pct.  | Н   | AB  | Avg.    | 2-out RBI | Adv | Ops            | Pct     | w/Out           | LOB | Err | FC | KL  |
| 35  | Zach Arnold     | 1  | 8      | .125    | 2   | 9                 | .222 | 3            | 3      | 1.000 | 1   | 10  | .100    | 1         | 8   | 19             | .421    | 3               | 11  | 0   | 3  | 0   |
| 10  | Luke Becker     | 1  | 3      | .333    | 7   | 43                | .163 | 5            | 12     | .417  | 10  | 57  | .175    | 5         | 39  | 82             | .476    | 14              | 41  | 3   | 3  | 12  |
| 15  | Marcus Carson   | 2  | 7      | .286    | 4   | 19                | .211 | 4            | 6      | .667  | 2   | 12  | .167    | 3         | 16  | 28             | .571    | 12              | 6   | 0   | 0  | 2   |
| 26  | Kole Cottam     | 2  | 9      | .222    | 4   | 19                | .211 | 4            | 7      | .571  | 10  | 32  | .313    | 8         | 26  | 50             | .520    | 6               | 24  | 1   | 5  | 4   |
| 44  | Dorian Hairston | 3  | 9      | .333    | 10  | 29                | .345 | 3            | 6      | .500  | 8   | 32  | .250    | 4         | 28  | 51             | .549    | 12              | 24  | 1   | 4  | 8   |
| 7   | Connor Heady    | 0  | 3      | .000    | 2   | 8                 | .250 | 0            | 1      | .000  | 1   | 15  | .067    | 0         | 5   | 14             | .357    | 0               | 9   | 0   | 1  | 3   |
| 2   | Riley Mahan     | 1  | 5      | .200    | 20  | 59                | .339 | 10           | 18     | .556  | 18  | 66  | .273    | 12        | 51  | 103            | .495    | 16              | 37  | 0   | 6  | 5   |
| 3   | Tyler Marshall  | 0  | 3      | .000    | 1   | 8                 | .125 | 0            | 1      | .000  | 4   | 14  | .286    | 0         | 7   | 21             | .333    | 3               | 9   | 0   | 2  | 5   |
| 25  | Gunnar McNeill  | 0  | 1      | .000    | 18  | 70                | .257 | 11           | 16     | .688  | 18  | 79  | .228    | 12        | 47  | 118            | .398    | 15              | 52  | 3   | 4  | 6   |
| 6   | Tristan Pompey  | 1  | 6      | .167    | 10  | 47                | .213 | 10           | 15     | .667  | 11  | 49  | .224    | 11        | 45  | 90             | .500    | 21              | 34  | 2   | 4  | 18  |
| 40  | Zach Reks       | 5  | 9      | .556    | 10  | 31                | .323 | 4            | 5      | .800  | 14  | 45  | .311    | 7         | 45  | 84             | .536    | 14              | 24  | 2   | 0  | 3   |
| 5   | JaVon Shelby    | 0  | 0      |         | 12  | 66                | .182 | 6            | 16     | .375  | 13  | 65  | .200    | 12        | 48  | 120            | .400    | 10              | 38  | 7   | 4  | 19  |
| 9   | Josh Smith      | 0  | 1      | .000    | 0   | 1                 | .000 | 0            | 0      |       | 0   | 0   |         | 0         | 0   | 2              | .000    | 0               | 0   | 0   | 1  | 0   |
| 16  | Troy Squires    | 0  | 1      | .000    | 5   | 27                | .185 | 3            | 7      | .429  | 6   | 35  | .171    | 7         | 23  | 48             | .479    | 10              | 24  | 4   | 3  | 3   |
| 19  | Evan White      | 0  | 0      |         | 23  | 70                | .329 | 13           | 18     | .722  | 11  | 60  | .183    | 5         | 52  | 105            | .495    | 14              | 41  | 6   | 5  | 11  |
| 8   | Storm Wilson    | 0  | 0      |         | 5   | 28                | .179 | 2            | 4      | .500  | 8   | 29  | .276    | 7         | 42  | 63             | .667    | 16              | 18  | 2   | 3  | 4   |
|     |                 |    |        |         |     |                   |      |              |        |       |     |     |         |           |     |                |         |                 |     |     |    |     |
|     | Totals          | 16 | 65     | .246    | 135 | 542               | .249 | 78           | 135    | .578  | 135 | 600 | .225    | 94        | 482 | 998            | .483    | 166             | 404 | 31  | 48 | 103 |
|     | Opponents       | 5  | 31     | .161    | 141 | 532               | .265 | 65           | 117    | .556  | 173 | 644 | .269    | 95        | 434 | 976            | .445    | 142             | 421 | 50  | 64 | 115 |

Success Advancing Runners = percentage of times the batter advanced at least one runner during a plate appearance; #Rnrs Adv w/Out = TOTAL number of runners advanced when the player made an out

|                   |     |         |      |       |      |      | PI  | ТСН    | IING |     |         |      |     |     |      |   |
|-------------------|-----|---------|------|-------|------|------|-----|--------|------|-----|---------|------|-----|-----|------|---|
|                   |     | lunners |      | w/Bas |      |      |     | y Lead |      |     | w/2 Out |      | Fly | Gnd | Fly/ |   |
| No Player         | Н   | AB      | Avg  | H     | AB   | Avg  | Rch | Ops    | Pct  | Н   | AB      | Avg  | Out | Out | Gnd  |   |
| 14 Dustin Beggs   | 30  | 128     | .234 | 48    | 234  | .205 | 27  | 101    | .267 | 27  | 116     | .233 | 114 | 86  | 1.3  |   |
| 33 Zack Brown     | 57  | 162     | .352 | 49    | 178  | .275 | 32  | 88     | .364 | 37  | 112     | .330 | 65  | 107 | 0.6  |   |
| 23 Kyle Cody      | 36  | 148     | .243 | 42    | 178  | .236 | 30  | 89     | .337 | 27  | 107     | .252 | 74  | 94  | 0.8  |   |
| 24 Dylan Dwyer    | 7   | 32      | .219 | 6     | 26   | .231 | 5   | 15     | .333 | 7   | 22      | .318 | 14  | 16  | 0.9  |   |
| 34 Sean Hjelle    | 13  | 53      | .245 | 12    | 37   | .324 | 7   | 19     | .368 | 10  | 31      | .323 | 14  | 19  | 0.7  |   |
| 27 Justin Lewis   | 12  | 52      | .231 | 13    | 61   | .213 | 8   | 27     | .296 | 9   | 41      | .220 | 37  | 26  | 1.4  |   |
| 39 Zach Logue     | 19  | 93      | .204 | 29    | 106  | .274 | 17  | 51     | .333 | 16  | 63      | .254 | 57  | 51  | 1.1  |   |
| 25 Gunnar McNeill | 0   | 1       | .000 | 0     | 2    | .000 | 0   | 0      |      | 0   | 1       | .000 | 2   | 0   | 99.0 |   |
| 52 Zach Pop       | 16  | 60      | .267 | 20    | 77   | .260 | 20  | 42     | .476 | 12  | 41      | .293 | 21  | 57  | 0.4  |   |
| 28 Logan Salow    | 7   | 40      | .175 | 9     | 38   | .237 | 8   | 20     | .400 | 4   | 29      | .138 | 21  | 15  | 1.4  |   |
| 12 Brad Schaenzer | 7   | 27      | .259 | 7     | 18   | .389 | 6   | 11     | .545 | 3   | 13      | .231 | 9   | 7   | 1.3  |   |
| Josh Smith        | 1   | 3       | .333 | 1     | 5    | .200 | 0   | 1      | .000 | 2   | 5       | .400 | 3   | 2   | 1.5  |   |
| 29 Zach Strecker  | 11  | 56      | .196 | 14    | 52   | .269 | 9   | 27     | .333 | 11  | 43      | .256 | 19  | 47  | 0.4  |   |
| 12 Daniel Tillo   | 8   | 21      | .381 | 5     | 15   | .333 | 4   | 8      | .500 | 3   | 11      | .273 | 5   | 10  | 0.5  |   |
| 30 Bo Wilson      | 7   | 10      | .700 | 3     | 12   | .250 | 1   | 5      | .200 | 5   | 9       | .556 | 2   | 8   | 0.2  | _ |
| Totals            | 231 | 886     | .261 | 258   | 1039 | .248 | 174 | 504    | .345 | 173 | 644     | .269 | 457 | 545 | 0.8  |   |
| Opponents         | 243 | 861     | .282 | 268   | 1033 | .259 | 174 | 499    | .349 | 135 | 600     | .225 | 553 | 435 | 1.3  |   |









### **2016 GAME-BY-GAME BATTING**

| Date    | Opponent             | AB   | R   | Н  | RBI | 2B | 3B | HR | BB  | SB | CS | HBP | SAC | SF | GDP | K   | PO   | Α   | Ε  | LOB | Avg  |
|---------|----------------------|------|-----|----|-----|----|----|----|-----|----|----|-----|-----|----|-----|-----|------|-----|----|-----|------|
| Feb. 19 | at Wofford           | 33   | 4   | 8  | 2   | 1  | 0  | 1  | 3   | 0  | 0  | 0   | 1   | 0  | 1   | 15  | 24   | 7   | 6  | 6   | .242 |
| Feb. 20 | vs. George Mason     | 38   | 8   | 13 | 8   | 4  | 0  | 2  | 4   | 1  | 0  | 3   | 1   | 0  | 1   | 7   | 27   | 12  | 2  | 11  | .296 |
| Feb. 21 | vs. Dayton           | 43   | 15  | 20 | 15  | 3  | 2  | 7  | 4   | 1  | 0  | 0   | 0   | 0  | 1   | 6   | 27   | 14  | 1  | 8   | .360 |
| Feb. 26 | vs. UC Santa Barbara | 37   | 4   | 10 | 4   | 1  | 0  | 0  | 3   | 1  | 0  | 0   | 0   | 1  | 0   | 12  | 27   | 10  | 2  | 10  | .338 |
| Feb. 27 | at San Diego State   | 28   | 6   | 4  | 5   | 2  | 0  | 1  | 6   | 1  | 1  | 1   | 0   | 0  | 0   | 7   | 27   | 6   | 1  | 5   | .307 |
| Feb. 28 | vs. Bryant           | 33   | 4   | 9  | 4   | 2  | 1  | 0  | 1   | 0  | 0  | 1   | 0   | 1  | 2   | 10  | 24   | 12  | 2  | 5   | .302 |
| Mar. 2  | AUSTIN PEAY          | 32   | 3   | 8  | 3   | 1  | 0  | 1  | 0   | 0  | 0  | 1   | 0   | 0  | 0   | 2   | 27   | 10  | 1  | 6   | .295 |
| Mar. 4  | BUFFALO              | 31   | 5   | 9  | 4   | 2  | 0  | 1  | 4   | 2  | 0  | 1   | 0   | 2  | 0   | 4   | 27   | 19  | 1  | 9   | .295 |
| Mar. 5  | BUFFALO              | 42   | 14  | 21 | 13  | 4  | 1  | 2  | 5   | 6  | 0  | 5   | 0   | 1  | 1   | 6   | 27   | 13  | 0  | 15  | .322 |
| Mar. 6  | BUFFALO              | 37   | 9   | 11 | 9   | 2  | 0  | 1  | 6   | 5  | 2  | 1   | 0   | 1  | 0   | 6   | 30   | 8   | 2  | 7   | .319 |
| Mar. 8  | CINCINNATI           | 24   | 8   | 5  | 8   | 1  | 0  | 0  | 7   | 3  | 0  | 4   | 3   | 2  | 0   | 4   | 27   | 7   | 0  | 8   | .312 |
| Mar. 9  | MURRAY STATE         | 35   | 11  | 12 | 10  | 2  | 0  | 1  | 4   | 2  | 1  | 0   | 0   | 1  | 0   | 3   | 27   | 10  | 0  | 5   | .315 |
| Mar. 11 | USC UPSTATE          | 30   | 5   | 8  | 4   | 3  | 0  | 0  | 3   | 0  | 0  | 4   | 1   | 0  | 0   | 6   | 27   | 15  | 1  | 9   | .312 |
| Mar. 12 | USC UPSTATE          | 30   | 3   | 8  | 3   | 1  | 0  | 1  | 5   | 0  | 0  | 0   | 0   | 0  | 0   | 5   | 27   | 12  | 1  | 8   | .309 |
| Mar. 12 | USC UPSTATE          | 29   | 3   | 7  | 3   | 1  | 0  | 1  | 1   | 0  | 1  | 1   | 0   | 1  | 0   | 7   | 27   | 11  | 1  | 5   | .305 |
| Mar. 15 | WESTERN KENTUCKY     | 35   | 6   | 9  | 4   | 2  | 0  | 1  | 7   | 0  | 0  | 1   | 1   | 1  | 1   | 3   | 27   | 15  | 2  | 12  | .302 |
| Mar. 18 |                      | 33   | 2   | 5  | 2   | 0  | 0  | 0  | 7   | 0  | 0  | 0   | 1   | 0  | 0   | 13  | 24   | 12  | 0  | 12  | .293 |
| Mar. 19 | at Georgia           | 42   | 11  | 14 | 9   | 3  |    | 2  |     | 0  |    | 1   |     | 0  | 0   | 5   | 27   | 15  |    | 14  | .293 |
|         | at Georgia           |      |     |    |     | 3  | 1  |    | 9   |    | 0  |     | 1   |    | -   |     |      | 4   | 1  |     | .296 |
| Mar. 20 | at Georgia           | 43   | 14  | 13 | 11  |    |    | 2  | 4   | 0  | 0  | 2   |     | 0  | 0   | 10  | 27   |     | 0  | 9   |      |
| Mar. 22 | MOREHEAD STATE       | 34   | 10  | 14 | 10  | 3  | 0  | 0  | 3   | 3  | 0  | 1   | 1   | 1  | 0   | 6   | 27   | 16  | 4  | 6   | .302 |
| Mar. 25 | FLORIDA              | 33   | 5   | 6  | 5   | 1  | 0  | 0  | 4   | 0  | 0  | 2   | 0   | 0  | 0   | 10  | 27   | 12  | 2  | 7   | .296 |
| Mar. 26 | FLORIDA              | 32   | 7   | 9  | 7   | 1  | 0  | 2  | 3   | 1  | 0  | 1   | 0   | 0  | 1   | 8   | 27   | 10  | 0  | 5   | .296 |
| Mar. 27 | FLORIDA              | 41   | 5   | 13 | 3   | 3  | 0  | 1  | 2   | 0  | 0  | 4   | 0   | 0  | 0   | 11  | 30   | 13  | 3  | 14  | .297 |
| Mar. 29 | NO. KENTUCKY         | 32   | 4   | 7  | 4   | 0  | 1  | 1  | 0   | 0  | 0  | 2   | 0   | 0  | 1   | 6   | 27   | 16  | 2  | 3   | .294 |
| Mar. 30 | XAVIER               | 28   | 6   | 9  | 6   | 3  | 0  | 0  | 4   | 2  | 1  | 2   | 1   | 1  | 2   | 4   | 27   | 8   | 1  | 6   | .295 |
| Apr. 1  | at Tennessee         | 35   | 5   | 8  | 5   | 1  | 0  | 1  | 2   | 1  | 0  | 1   | 0   | 0  | 1   | 4   | 24   | 6   | 1  | 6   | .292 |
| Apr. 2  | at Tennessee         | 35   | 5   | 13 | 5   | 3  | 0  | 0  | 1   | 0  | 1  | 1   | 2   | 0  | 0   | 5   | 27   | 6   | 1  | 7   | .295 |
| Apr. 3  | at Tennessee         | 36   | 10  | 13 | 10  | 2  | 1  | 0  | 3   | 0  | 0  | 1   | 1   | 3  | 1   | 6   | 27   | 11  | 1  | 7   | .298 |
| Apr. 8  | ALABAMA              | 30   | 3   | 5  | 2   | 1  | 0  | 0  | 1   | 0  | 0  | 0   | 0   | 0  | 0   | 10  | 27   | 16  | 0  | 4   | .294 |
| Apr. 9  | ALABAMA              | 36   | 6   | 13 | 5   | 1  | 0  | 1  | 4   | 2  | 0  | 1   | 2   | 0  | 0   | 8   | 27   | 5   | 2  | 12  | .296 |
| Apr. 10 | ALABAMA              | 32   | 1   | 5  | 1   | 1  | 0  | 0  | 1   | 0  | 0  | 0   | 0   | 0  | 0   | 5   | 27   | 17  | 1  | 5   | .292 |
| Apr. 13 | LOUISVILLE           | 37   | 6   | 12 | 3   | 2  | 0  | 1  | 1   | 0  | 0  | 1   | 2   | 0  | 0   | 9   | 27   | 6   | 2  | 8   | .293 |
| Apr. 15 | at Vanderbilt        | 30   | 0   | 5  | 0   | 2  | 0  | 0  | 2   | 0  | 1  | 0   | 0   | 0  | 1   | 14  | 24   | 11  | 2  | 5   | .290 |
| Apr. 16 | at Vanderbilt        | 35   | 2   | 7  | 0   | 1  | 0  | 0  | 2   | 0  | 0  | 1   | 2   | 0  | 1   | 11  | 24   | 11  | 2  | 11  | .287 |
| Apr. 17 | at Vanderbilt        | 31   | 3   | 7  | 3   | 2  | 0  | 0  | 4   | 0  | 0  | 0   | 1   | 0  | 2   | 8   | 27   | 8   | 0  | 6   | .285 |
| Apr. 19 | at Louisville        | 31   | 6   | 8  | 6   | 2  | 0  | 0  | 4   | 0  | 0  | 0   | 2   | 2  | 1   | 4   | 25   | 9   | 0  | 6   | .285 |
| Apr. 22 | ARKANSAS             | 34   | 0   | 5  | 0   | 0  | 0  | 0  | 0   | 2  | 0  | 0   | 1   | 0  | 0   | 10  | 30   | 14  | 0  | 5   | .281 |
| Apr. 23 | ARKANSAS             | 23   | 0   | 2  | 0   | 1  | 0  | 0  | 3   | 1  | 0  | 0   | 0   | 0  | 0   | 8   | 21   | 10  | 2  | 5   | .277 |
| Apr. 23 | ARKANSAS             | 30   | 5   | 10 | 5   | 1  | 0  | 1  | 5   | 0  | 0  | 0   | 0   | 0  | 0   | 6   | 21   | 8   | 2  | 10  | .279 |
| Apr. 26 | DAYTON               | 27   | 5   | 7  | 5   | 2  | 0  | 1  | 4   | 0  | 1  | 0   | 0   | 1  | 1   | 4   | 24   | 14  | 1  | 4   | .278 |
| Apr. 27 | MIAMI (OHIO)         | 31   | 11  | 10 | 8   | 4  | 1  | 1  | 9   | 0  | 0  | 0   | 0   | 0  | 1   | 6   | 22   | 4   | 0  | 8   | .279 |
| Apr. 29 | at Auburn            | 32   | 2   | 5  | 1   | 0  | 1  | 0  | 0   | 1  | 0  | 0   | 1   | 0  | 0   | 3   | 24   | 12  | 1  | 4   | .276 |
| Apr. 30 | at Auburn            | 41   | 6   | 13 | 6   | 3  | 1  | 1  | 1   | 0  | 0  | 0   | 0   | 0  | 0   | 7   | 24   | 11  | 0  | 9   | .278 |
| May 1   | at Auburn            | 34   | 9   | 9  | 9   | 0  | 0  | 2  | 3   | 0  | 0  | 0   | 1   | 1  | 0   | 6   | 27   | 13  | 1  | 3   | .277 |
| May 3   | EASTERN KENTUCKY     | 28   | 4   | 6  | 4   | 0  | 0  | 1  | 4   | 0  | 1  | 3   | 2   | 0  | 0   | 7   | 27   | 12  | 1  | 6   | .276 |
| May 6   | SOUTH CAROLINA       | 34   | 5   | 9  | 5   | 0  | 0  | 2  | 2   | 0  | 0  | 0   | 1   | 1  | 0   | 10  | 27   | 13  | 2  | 6   | .276 |
| May 7   | SOUTH CAROLINA       | 31   | 6   | 7  | 4   | 2  | 0  | 1  | 2   | 1  | 1  | 0   | 0   | 0  | 0   | 12  | 27   | 5   | 1  | 3   | .275 |
| May 8   | SOUTH CAROLINA       | 38   | 5   | 5  | 4   | 1  | 0  | 3  | 4   | 0  | 0  | 0   | 0   | 0  | 0   | 11  | 36   | 14  | 1  | 4   | .271 |
| May 10  | at Indiana           | 33   | 2   | 8  | 2   | 0  | 0  | 1  | 1   | 0  | 1  | 1   | 1   | 0  | 0   | 7   | 25   | 11  | 2  | 7   | .271 |
| May 12  | at Ole Miss          | 35   | 1   | 9  | 1   | 3  | 0  | 1  | 2   | 0  | 0  | 0   | 0   | 0  | 1   | 11  | 24   | 10  | 2  | 9   | .271 |
| May 13  | at Ole Miss          | 33   | 2   | 8  | 2   | 3  | 0  | 0  | 1   | 2  | 0  | 1   | 0   | 0  | 1   | 8   | 24   | 8   | 0  | 6   | .270 |
| May 14  | at Ole Miss          | 37   | 5   | 10 | 5   | 1  | 0  | 2  | 2   | 0  | 1  | 0   | 1   | 0  | 0   | 11  | 25   | 8   | 3  | 8   | .270 |
| May 17  | vs. Murray State     | 28   | 4   | 10 | 4   | 2  | 0  | 2  | 4   | 0  | 1  | 1   | 1   | 0  | 3   | 2   | 22   | 8   | 1  | 6   | .271 |
| May 19  | MISSOURI             | 33   | 3   | 8  | 3   | 1  | 0  | 1  | 1   | 0  | 0  | 0   | 0   | 0  | 0   | 10  | 27   | 15  | 0  | 4   | .271 |
| May 20  | MISSOURI             | 30   | 2   | 6  | 1   | 0  | 0  | 0  | 0   | 2  | 0  | 0   | 0   | 0  | 0   | 8   | 27   | 10  | 1  | 4   | .270 |
| May 21  | MISSOURI             | 29   | 7   | 13 | 7   | 4  | 0  | 0  | 3   | 0  | 1  | 2   | 3   | 2  | 1   | 5   | 27   | 12  | 3  | 8   | .273 |
| May 24  | vs. Alabama          | 30   | 2   | 3  | 2   | 1  | 0  | 1  | 2   | 1  | 0  | 0   | 0   | 0  | 1   | 5   | 27   | 16  | 3  | 3   | .270 |
| Totals  |                      | 1894 | 305 |    | 274 | 96 | 10 | 52 | 177 | 41 | 15 | 52  | 35  | 23 | 27  | 417 | 1496 | 621 | 70 | 404 | .270 |
|         |                      |      |     |    |     |    |    |    |     |    |    |     |     |    |     |     |      |     |    |     |      |







## **2016 GAME-BY-GAME PITCHING**

| Date               | Opponent             | IP    | Н   | R   | ER  | ВВ  | so  | 2B | 3B | HR | WP       | HBP | DP | Score  | W-L    | sv | ERA          |
|--------------------|----------------------|-------|-----|-----|-----|-----|-----|----|----|----|----------|-----|----|--------|--------|----|--------------|
| Feb. 19            | at Wofford           | 8.0   | 12  | 5   | 5   | 2   | 9   | 3  | 0  | 1  | 2        | 1   | 1  | 4-5    | 0-1    | 0  | 5.62         |
| Feb. 20            | vs. George Mason     | 9.0   | 6   | 6   | 4   | 2   | 6   | 1  | 0  | 1  | 0        | 1   | 0  | 8-6    | 1-1    | 1  | 4.76         |
| Feb. 21            | Dayton               | 9.0   | 6   | 2   | 1   | 1   | 12  | 2  | 0  | 1  | 2        | 0   | 0  | 15-2   | 2-1    | 1  | 3.46         |
| Feb. 26            | vs. UC Santa Barbara | 9.0   | 14  | 11  | 8   | 6   | 9   | 4  | 1  | 1  | 5        | 0   | 0  | 4-11   | 2-2    | 1  | 4.63         |
| Feb. 27            | at San Diego State   | 9.0   | 2   | 0   | 0   | 2   | 11  | 0  | 0  | 0  | 0        | 1   | 2  | 6-0    | 3-2    | 1  | 3.68         |
| Feb. 28            | vs. Bryant           | 8.0   | 11  | 7   | 6   | 4   | 7   | 0  | 0  | 1  | 2        | 2   | 1  | 4-7    | 3-3    | 1  | 4.15         |
| Mar. 2             | AUSTIN PEAY          | 9.0   | 8   | 2   | 2   | 8   | 5   | 1  | 0  | 1  | 0        | 0   | 2  | 3-2    | 4-3    | 2  | 3.84         |
| Mar. 4             | BUFFALO              | 9.0   | 3   | 1   | 0   | 5   | 7   | 1  | 0  | 0  | 1        | 1   | 0  | 9-8    | 7-3    | 2  | 3.34         |
| Mar. 5             | BUFFALO              | 9.0   | 3   | 3   | 3   | 3   | 12  | 1  | 0  | 2  | 1        | 1   | 0  | 14-3   | 6-3    | 2  | 3.30         |
| Mar. 6             | BUFFALO              | 10.0  | 9   | 8   | 8   | 5   | 14  | 1  | 0  | 0  | 1        | 1   | 0  | 9-8    | 7-3    | 2  | 3.74         |
| Mar. 8             | CINCINNATI           | 9.0   | 11  | 4   | 4   | 1   | 8   | 2  | 1  | 1  | 0        | 0   | 1  | 8-4    | 8-3    | 2  | 3.77         |
| Mar. 9             | MURRAY STATE         | 9.0   | 7   | 1   | 1   | 2   | 10  | 2  | 0  | 0  | 1        | 0   | 1  | 11-1   | 9-3    | 2  | 3.53         |
| Mar. 11            | USC UPSTATE          | 9.0   | 6   | 3   | 3   | 5   | 8   | 0  | 0  | 1  | 2        | 1   | 0  | 5-3    | 10-3   | 3  | 3.49         |
| Mar. 12            | USC UPSTATE          | 9.0   | 7   | 0   | 0   | 3   | 9   | 1  | 0  | 0  | 0        | 0   | 1  | 3-0    | 11-3   | 4  | 3.24         |
| Mar. 12            | USC UPSTATE          | 9.0   | 5   | 1   | 0   | 3   | 9   | 0  | 0  | 0  | 0        | 0   | 2  | 3-1    | 12-3   | 5  | 3.02         |
| Mar. 15            | WESTERN KENTUCKY     | 9.0   | 15  | 14  | 11  | 10  | 5   | 2  | 0  | 0  | 1        | 0   | 1  | 6-14   | 12-4   | 5  | 3.52         |
| Mar. 18            | at Georgia           | 8.0   | 8   | 5   | 5   | 1   | 7   | 2  | 0  | 0  | 0        | 0   | 0  | 2-5    | 12-5   | 5  | 3.64         |
| Mar. 19            | at Georgia           | 9.0   | 7   | 4   | 4   | 0   | 2   | 2  | 0  | 2  | 0        | 0   | 0  | 11-4   | 13-5   | 5  | 3.66         |
| Mar. 20            | at Georgia           | 9.0   | 11  | 6   | 6   | 4   | 8   | 0  | 0  | 1  | 2        | 0   | 0  | 14-6   | 14-5   | 6  | 3.78         |
| Mar. 22            | MOREHEAD STATE       | 9.0   | 10  | 5   | 3   | 3   | 7   | 1  | 0  | 0  | 1        | 2   | 3  | 105    | 15-5   | 6  | 3.74         |
| Mar. 25            | FLORIDA              | 9.0   | 10  | 12  | 9   | 10  | 7   | 1  | 1  | 2  | 2        | 2   | 0  | 5-12   | 15-6   | 6  | 3.99         |
| Mar. 26            | FLORIDA              | 9.0   | 10  | 4   | 4   | 3   | 6   | 0  | 2  | 1  | 0        | 0   | 0  | 7-4    | 16-6   | 7  | 3.99         |
| Mar. 27            | FLORIDA              | 10.0  | 7   | 4   | 3   | 4   | 5   | 2  | 0  | 0  | 3        | 0   | 0  | 5-4    | 17-6   | 7  | 3.93         |
| Mar. 29            | NO. KENTUCKY         | 9.0   | 10  | 5   | 3   | 1   | 7   | 1  | 0  | 1  | 0        | 1   | 1  | 4-5    | 17-7   | 7  | 3.89         |
| Mar. 30            | XAVIER               | 9.0   | 4   | 2   | 2   | 4   | 9   | 1  | 0  | 1  | 0        | 0   | 0  | 6-2    | 18-7   | 7  | 3.82         |
| Apr. 1             | at Tennessee         | 8.0   | 15  | 14  | 13  | 2   | 9   | 4  | 2  | 1  | 0        | 2   | 0  | 5-14   | 18-8   | 7  | 4.19         |
| Apr. 2             | at Tennessee         | 9.0   | 8   | 4   | 4   | 0   | 9   | 4  | 0  | 0  | 0        | 0   | 0  | 5-4    | 19-8   | 8  | 4.18         |
| Apr. 3             | at Tennessee         | 9.0   | 6   | 2   | 2   | 2   | 8   | 1  | 0  | 0  | 1        | 0   | 1  | 10-2   | 20-8   | 8  | 4.10         |
| Apr. 8             | ALABAMA              | 9.0   | 7   | 2   | 2   | 1   | 5   | 3  | 0  | 0  | 0        | 0   | 1  | 3-2    | 21-8   | 9  | 4.03         |
| Apr. 9             | ALABAMA              | 9.0   | 7   | 2   | 1   | 1   | 12  | 1  | 0  | 1  | 1        | 0   | 0  | 6-2    | 22-8   | 9  | 3.93         |
| Apr. 10            | ALABAMA              | 9.0   | 4   | 2   | 1   | 2   | 4   | 1  | 0  | 0  | 1        | 0   | 0  | 1-2    | 22-9   | 9  | 3.83         |
| Apr. 13            | LOUISVILLE           | 9.0   | 10  | 9   | 6   | 4   | 10  | 2  | 0  | 0  | 2        | 3   | 0  | 6-9    | 22-9   | 9  | 3.90         |
| Apr. 15            | at Vanderbilt        | 8.0   | 9   | 3   | 3   | 1   | 6   | 1  | 1  | 0  | 1        | 0   | 0  | 0-9    | 22-10  | 9  | 3.89         |
|                    |                      | 8.0   | 7   | 3   | 3   | 2   | 6   | 1  | 0  | 1  | 0        | 0   | 0  | 2-3    | 22-11  | 9  | 3.87         |
| Apr. 16<br>Apr. 17 | at Vanderbilt        | 9.0   | 5   | 0   | 0   | 5   | 10  | 1  | 0  | 0  | 3        | 1   | 0  | 3-0    | 23-12  | 10 | 3.76         |
|                    | at Vanderbilt        | 8.1   | 12  | 7   | 7   | 4   | 5   | 3  |    | 1  | <u> </u> | 0   | 1  | 6-7    | 23-12  | 10 | 3.86         |
| Apr. 19            | at Louisville        |       |     |     |     |     |     | -  | 0  |    |          |     |    |        |        |    |              |
| Apr. 22            | ARKANSAS             | 10.0  | 7   | 1   | 1   | 2   | 6   | 0  | 0  | 1  | 0        | 0   | 0  | 0-1    | 23-14  | 10 | 3.77         |
| Apr. 23            | ARKANSAS             | 7.0   | 5   | 2   | 2   | 1   | 1   | 1  | 0  | 0  | 0        | 0   | 1  | 0-2    |        | 10 | 3.75<br>3.75 |
| Apr. 23            | ARKANSAS             |       | 5   | 4   | 3   | 1   | 6   | 2  |    | 1  | 2        | 0   | 0  | 5-4    | 24-15  | 10 |              |
| Apr. 26            | DAYTON               | 8.0   | 7   | 3   | 2   | 4   | 6   | 1  | 1  | 1  | 1        | 0   | 1  | 5-3    | 25-15  | 11 | 3.71         |
| Apr. 27            | MIAMI (OHIO)         | 7.1   | 6   | 1   | 1   | 4   | 10  | 2  | 0  | 0  | 1        | 1   | 0  | 11-1   | 26-15  | 11 | 3.66         |
| Apr. 29            | at Auburn            | 8.0   | 13  | 5   | 5   | 3   | 3   | 1  | 0  | 1  | 0        | 0   | 1  | 2-5    | 26-16  | 11 | 3.71         |
| Apr. 30            | at Auburn            | 8.0   | 10  | 10  | 10  | 7   | 4   | 2  | 1  | 1  | 1        | 0   | 1  | 6-10   | 26-17  | 11 | 3.87         |
| May 1              | at Auburn            | 9.0   | 12  | 6   | 5   | 4   | 6   | 0  | 0  | 0  | 1        | 2   | 2  | 9-6    | 27-17  | 11 | 3.89         |
| May 3              | EASTERN KENTUCKY     | 9.0   | 8   | 5   | 4   | 4   | 6   | 3  | 0  | 0  | 2        | 1   | 0  | 4-5    | 27-18  | 11 | 3.90         |
| May 6              | SOUTH CAROLINA       | 9.0   | 11  | 10  | 8   | 7   | 6   | 3  | 0  | 2  | 0        | 2   | 2  | 5-10   | 27-19  | 11 | 3.99         |
| May 7              | SOUTH CAROLINA       | 9.0   | 3   | 0   | 0   | 1   | 7   | 1  | 0  | 0  | 0        | 1   | 1  | 6-0    | 28-19  | 11 | 3.90         |
| May 8              | SOUTH CAROLINA       | 12.0  | 14  | 4   | 3   | 6   | 10  | 3  | 0  | 1  | 2        | 0   | 2  | 5-4    | 29-19  | 11 | 3.85         |
| May 10             | at Indiana           | 8.1   | 7   | 3   | 2   | 1   | 6   | 1  | 0  | 0  | 0        | 1   | 0  | 2-3    | 29-20  | 11 | 3.82         |
| May 12             | at Ole Miss          | 8.0   | 11  | 3   | 3   | 2   | 5   | 1  | 1  | 0  | 0        | 0   | 0  | 1-3    | 29-21  | 11 | 3.81         |
| May 13             | at Ole Miss          | 8.0   | 21  | 14  | 14  | 3   | 7   | 3  | 2  | 2  | 4        | 1   | 2  | 2-14   | 29-22  | 11 | 4.03         |
| May 14             | at Ole Miss          | 8.1   | 11  | 7   | 4   | 2   | 10  | 2  | 0  | 2  | 2        | 1   | 1  | 5-7    | 29-23  | 11 | 4.03         |
| May 17             | vs. Murray State     | 7.1   | 8   | 1   | 1   | 1   | 9   | 1  | 0  | 0  | 0        | 0   | 0  | 4-1    | 30-23  | 11 | 3.99         |
| May 19             | MISSOURI             | 9.0   | 14  | 9   | 9   | 4   | 5   | 6  | 0  | 0  | 2        | 0   | 2  | 3-9    | 30-24  | 11 | 4.08         |
| May 20             | MISSOURI             | 9.0   | 7   | 1   | 1   | 2   | 7   | 1  | 0  | 0  | 1        | 1   | 1  | 2-1    | 31-24  | 12 | 4.03         |
| May 21             | MISSOURI             | 9.0   | 8   | 2   | 1   | 1   | 9   | 2  | 0  | 0  | 0        | 0   | 0  | 7-2    | 32-24  | 12 | 3.97         |
| May 24             | vs. Alabama          | 9.0   | 9   | 5   | 4   | 4   | 6   | 0  | 0  | 1  | 0        | 0   | 0  | 2-5    | 32-25  | 12 | 3.97         |
| Totals             |                      | 498.2 | 489 | 259 | 220 | 180 | 418 | 89 | 13 | 35 | 59       | 31  | 38 | 305-25 | 932-25 | 12 | 3.97         |







### **2016 SUPERLATIVES**

#### **TEAM SUPERLATIVES**

#### **Batting**

At bats: 43 - vs Dayton (Feb. 21, 2016 at Spartanburg, S.C.), at Georgia

(Mar. 20, 2016)

Runs scored: 15 - vs Dayton (Feb. 21, 2016 at Spartanburg, S.C.)

Hits: 21 - vs. Buffalo (Mar. 5, 2016)

RBI: 15 - vs Dayton (Feb. 21, 2016 at Spartanburg, S.C.)

Doubles: 4 - (4 games)

Triples: 2 - vs Dayton (Feb. 21, 2016 at Spartanburg, S.C.) Home runs: 7 - vs Dayton (Feb. 21, 2016 at Spartanburg, S.C.) Total bases: 48 - vs Dayton (Feb. 21, 2016 at Spartanburg, S.C.)

Walks: 9 - at Georgia (Mar. 19, 2016), vs. Miami (Ohio) (Apr. 27, 2016)

Strikeouts: 15 - at Wofford (Feb. 19, 2016)

Sac hits: 3 - vs. Cincinnati (Mar. 8, 2016), vs. Missouri (May 21, 2016)

Sac flies: 3 - at Tennessee (Apr. 3, 2016) Stolen bases: 6 - vs. Buffalo (Mar. 5, 2016) Hit by pitch: 5 - vs. Buffalo (Mar. 5, 2016) Caught stealing: 2 - vs. Buffalo (Mar. 6, 2016) Runners LOB: 15 - vs. Buffalo (Mar. 5, 2016)

Hit into DP: 3 - at Vanderbilt (Apr. 17, 2016), vs. Murray State (May 17, 2016

at Paducah, Ky.)

#### **Pitching**

Innings pitched: 12.0 - vs. South Carolina (May 8, 2016)

Runs allowed: 14 - (3 games)

Earned runs: 14 - at Ole Miss (May 13, 2016)

Walks allowed: 10 - vs. Western Kentucky (Mar. 15, 2016), vs. Florida

(Mar. 25, 2016)

Strikeouts: 14 - vs. Buffalo (Mar. 6, 2016) Hits allowed: 21 - at Ole Miss (May 13, 2016) Doubles allowed: 6 - vs. Missouri (May 19, 2016) Triples allowed: 2 - (3 games)

Homers allowed: 2 - (3 games)

Wild pitches: 5 - vs. UC Santa Barbara (Feb. 26, 2016 at San Diego),

at Louisville (Apr. 19, 2016)

Hit batters: 3 - vs. Louisville (Apr. 13, 2016)



The Wildcats set 2016 season-highs in hits (21), stolen bases (6) and hit by pitch (5) in their 14-3 victory over Buffalo on Mar. 5 at Cliff Hagan Stadium.

#### **INDIVIDUAL SUPERLATIVES**

#### **Batting**

At bats: 6 - (6 games)

Runs scored: 5 - Evan White at Georgia (Mar. 20, 2016)

Hits: 4 - (4 games)

RBI: 7 - JaVon Shelby at Georgia (Mar. 20, 2016) Doubles: 3 - Storm Wilson vs. Buffalo (Mar. 5, 2016)

Triples: 1 - (10 games)
Home runs: 2 - (4 games)

Total bases: 13 - Tristan Pompey vs. Dayton (Feb. 21, 2016 at Spartanburg,

S.C.)

Walks: 3 - (4 games) Strikeouts: 4 - (3 games)

Sac hits: 2 - Riley Mahan vs Alabama (Apr. 9, 2016), Troy Squires vs. Mis-

souri (May 21, 2016) Sac flies: 1 - (23 games)

Stolen bases: 2 - Evan White vs. Buffalo (Mar. 6, 2016), Storm Wilson vs.

Buffalo (Mar. 6, 2016)

Hit by pitch: 3 - Dorian Hairston vs. Eastern Kentucky (May 3, 2016)

Caught stealing: 1 - (15 games)

Runners LOB: 6 - Evan White vs. George Mason (Feb. 20, 2016 at Spartan-

burg, S.C.), Riley Mahan at Ole Miss (May 12, 2016)

#### **Fielding**

Putouts: 15 - Evan White vs Alabama (Apr. 10, 2016), vs. Arkansas (Apr. 22,

2016

Assists: 8 - Riley Mahan vs. Buffalo (Mar. 5, 2016), Connor Heady vs. Dayton

(Apr. 26, 2016) Errors: 2 - (5 games) Passed balls: 1 - (13 games)

#### **Pitching**

Innings pitched: 9.2 - Zack Brown vs Arkansas (Apr. 22, 2016)

Runs allowed: 9 - (3 games)

Earned runs: 9 - Dustin Beggs at Ole Miss (May 13, 2016) Walks allowed: 6 - Zack Brown vs. Florida (Mar. 25, 2016)

Strikeouts: 10 - Dustin Beggs vs. San Diego State (Feb. 27, 2016), vs. Ala-

bama (Apr. 9, 2016)

Hits allowed: 14 - Dustin Beggs at Ole Miss (May 13, 2016) Doubles allowed: 5 - Zack Brown vs. Missouri (May 19, 2016)

Triples allowed: 2 - Dustin Beggs vs. Florida (Mar. 26, 2016), Zack Brown at

Tennessee (Apr. 1, 2016) Homers allowed: 2 - (4 games) Wild pitches: 2 - (12 games)

Hit batters: 3 - Zach Logue vs. Louisville (Apr. 13, 2016)







## **2016 MISCELLANEOUS STATS**

|                   |     |       | SEI | RIES | STAT | 5  |    |     |                |    |
|-------------------|-----|-------|-----|------|------|----|----|-----|----------------|----|
| Batting           | W-L | Avg.  | R   | Н    | 2B   | 3B | HR | RBI | BB             | SO |
| Alabama           | 2-2 | .203  | 12  | 26   | 4    | 0  | 2  | 10  | 8              | 28 |
| Arkansas          | 1-2 | .195  | 5   | 17   | 2    | 0  | 1  | 5   | 8              | 24 |
| Auburn            | 1-2 | .260  | 19  | 27   | 3    | 2  | 3  | 16  | 4              | 16 |
| Austin Peay       | 1-0 | .250  | 3   | 8    | 1    | 0  | 1  | 3   | 0              | 2  |
| Bryant            | 0-1 | .273  | 9   | 4    | 2    | 1  | 0  | 4   | 1              | 10 |
| Buffalo           | 3-0 | .373  | 28  | 41   | 8    | 1  | 4  | 26  | 15             | 16 |
| Cincinnati        | 1-0 | .208  | 8   | 5    | 1    | 0  | 0  | 8   | 7              | 4  |
| Dayton            | 2-0 | .386  | 20  | 27   | 5    | 2  | 8  | 20  | 8              | 10 |
| Eastern Kentucky  | 0-1 | .214  | 4   | 6    | 0    | 0  | 1  | 4   | 4              | 7  |
| Florida           | 2-1 | .264  | 17  | 28   | 5    | 0  | 3  | 15  | 9              | 29 |
| George Mason      | 1-0 | .342  | 8   | 13   | 4    | 0  | 2  | 8   | 4              | 7  |
| Georgia           | 2-1 | .271  | 27  | 32   | 6    | 1  | 4  | 22  | 20             | 28 |
| Indiana           | 0-1 | .242  | 2   | 8    | 0    | 0  | 1  | 2   | 1              | 7  |
| Louisville        | 0-2 | .294  | 12  | 20   | 4    | 0  | 1  | 9   | 5              | 13 |
| Miami (Ohio)      | 1-0 | .323  | 11  | 10   | 4    | 1  | 1  | 8   | 9              | 6  |
| Missouri          | 2-1 | .293  | 12  | 27   | 5    | 0  | 1  | 11  | 4              | 23 |
| Morehead State    | 1-0 | .412  | 10  | 14   | 3    | 0  | 0  | 10  | 3              | 6  |
| Murray State      | 2-0 | .349  | 15  | 22   | 4    | 0  | 3  | 14  | 8              | 3  |
| Northern Kentucky | 0-1 | .219  | 4   | 7    | 0    | 1  | 1  | 4   | 0              | 6  |
| Ole Miss          | 0-3 | .257  | 8   | 27   | 7    | 0  | 3  | 8   | 5              | 30 |
| San Diego State   | 1-0 | .143  | 6   | 4    | 2    | 0  | 1  | 5   | 6              | 7  |
| South Carolina    | 2-1 | .204  | 16  | 21   | 3    | 0  | 6  | 13  | 8              | 33 |
| Tennessee         | 2-1 | .321  | 20  | 34   | 6    | 1  | 1  | 20  | 6              | 15 |
| UC Santa Barbara  | 0-1 | .270  | 4   | 10   | 1    | 0  | 0  | 4   | 3              | 12 |
| USC Upstate       | 3-0 | .232  | 11  | 23   | 5    | 0  | 2  | 10  | 9              | 18 |
| Vanderbilt        | 1-2 | .198  | 5   | 19   | 5    | 0  | 0  | 3   | 8              | 33 |
| Western Kentucky  | 0-1 | .257  | 6   | 9    | 2    | 0  | 1  | 4   | 7              | 3  |
| Wofford           | 0-1 | .242  | 4   | 8    | 1    | 0  | 1  | 2   | 3              | 15 |
| Xavier            | 1-0 | .321  | 6   | 9    | 3    | 0  | 0  | 6   | 4              | 4  |
| Pitching          | W-L | ERA   | Н   | R    | ER   | BB | so | SV  | Score          |    |
| Alabama           | 2-2 | 2.00  | 27  | 11   | 8    | 8  | 27 | 1   | 12-11          |    |
| Arkansas          | 1-2 | 2.25  | 17  | 7    | 6    | 4  | 13 | 0   | 5-7            |    |
| Auburn            | 1-2 | 7.20  | 35  | 21   | 20   | 14 | 13 | 0   | 17-21          |    |
| Austin Peay       | 1-0 | 2.00  | 8   | 2    | 2    | 8  | 5  | 1   | 3-2            |    |
| Bryant            | 0-1 | 6.75  | 11  | 7    | 6    | 4  | 7  | 0   | 4-7            |    |
| Buffalo           | 3-0 | 3.54  | 15  | 12   | 11   | 13 | 33 | 0   | 28-12          |    |
| Cincinnati        | 1-0 | 4.00  | 11  | 4    | 4    | 1  | 8  | 0   | 8-4            |    |
| Dayton            | 2-0 | 1.59  | 13  | 5    | 3    | 5  | 18 | 1   | 20-5           |    |
| Eastern Kentucky  | 0-1 | 4.00  | 8   | 5    | 4    | 4  | 6  | 0   | 4-5            |    |
| Florida           | 2-1 | 5.14  | 27  | 20   | 16   | 17 | 18 | 1   | 17-20          |    |
| George Mason      | 1-0 | 4.00  | 6   | 6    | 4    | 2  | 6  | 1   | 8-6            |    |
| Georgia           | 2-1 | 5.19  | 26  | 15   | 15   | 5  | 17 | 1   | 27-15          |    |
| Indiana           | 0-1 | 2.16  | 7   | 3    | 2    | 1  | 6  | 0   | 2-3            |    |
| Louisville        | 0-2 | 6.75  | 22  | 16   | 13   | 8  | 15 | 0   | 12-16          |    |
| Miami (Ohio)      | 1-0 | 1.23  | 6   | 1    | 1    | 4  | 10 | 0   | 11-1           |    |
| Missouri          | 2-1 | 3.67  | 29  | 12   | 11   | 7  | 21 | 1   | 12-12          |    |
| Morehead State    | 1-0 | 3.00  | 10  | 5    | 3    | 3  | 7  | 0   | 10-5           |    |
| Murray State      | 2-0 | 1.10  | 15  | 2    | 2    | 3  | 19 | 0   | 15-2           |    |
| Northern Kentucky | 0-1 | 3.00  | 10  | 5    | 3    | 1  | 7  | 0   | 4-5            |    |
| Ole Miss          | 0-3 | 7.77  | 43  | 24   | 21   | 7  | 21 | 0   | 8-24           |    |
| San Diego State   | 1-0 | 0.00  | 2   | 0    | 0    | 2  | 11 | 0   | 6-0            |    |
| South Carolina    | 2-1 | 3.30  | 28  | 14   | 11   | 14 | 23 | 0   | 16-14          |    |
| Tennessee         | 2-1 | 6.58  | 29  | 20   | 19   | 4  | 26 | 1   | 19-21          |    |
| UC Santa Barbara  | 0-1 | 8.00  | 14  | 11   | 8    | 6  | 9  | 0   | 4-11           |    |
| USC Upstate       | 3-0 | 1.00  | 18  | 4    | 3    | 3  | 11 | 3   | 11-4           |    |
| Vanderbilt        | 1-2 | 2.16  | 21  | 6    | 6    | 8  | 22 | 1   | 5-6            |    |
| Western Kentucky  | 0-1 | 11.00 | 15  | 14   | 11   | 10 | 5  | 0   | 6-14           |    |
|                   |     |       | 40  | E    | E    | 2  | 9  | 0   | 4-5            |    |
| Wofford           | 0-1 | 5.62  | 12  | 5    | 5    | 2  |    | 0   | <del>4-0</del> |    |

| MISCELLA           | NEU | US | BA | ш  | NG  |
|--------------------|-----|----|----|----|-----|
| Multiple Hit Games | 2   | 3  | 4  | 5+ | Tot |
| Evan White         | 15  | 7  | 2  | 0  | 24  |
| Riley Mahan        | 16  | 3  | 0  | 0  | 19  |
| Gunnar McNeill     | 11  | 2  | 1  | 0  | 14  |
| Luke Becker        | 11  | 2  | 0  | 0  | 13  |
| Zach Reks          | 6   | 5  | 0  | 0  | 11  |
| JaVon Shelby       | 6   | 4  | 0  | 0  | 10  |
| Storm Wilson       | 8   | 2  | 0  | 0  | 10  |
| Tristan Pompey     | 6   | 0  | 1  | 0  | 7   |
| Kole Cottam        | 6   | 0  | 0  | 0  | 6   |
| Dorian Hairston    | 6   | 0  | 0  | 0  | 6   |
| Troy Squires       | 3   | 0  | 0  | 0  | 3   |
| Connor Heady       | 2   | 0  | 0  | 0  | 2   |
| Tyler Marshall     | 1   | 1  | 0  | 0  | 2   |
| Zach Arnold        | 0   | 1  | 0  | 0  | 1   |
| Marcus Carson      | 1   | 0  | 0  | 0  | 1   |
| Total              | 98  | 27 | 4  | 0  | 129 |
| Multiple RBI Games | 2   | 3  | 4  | 5+ | Tot |
| Gunnar McNeill     | 7   | 4  | 0  | 0  | 11  |
| Evan White         | 4   | 5  | 1  | 0  | 10  |
| Riley Mahan        | 5   | 2  | 1  | 0  | 8   |
| Tristan Pompey     | 6   | 1  | 1  | 0  | 8   |
| JaVon Shelby       | 5   | 1  | 1  | 1  | 8   |
| Zach Reks          | 5   | 0  | 0  | 0  | 5   |
| Kole Cottam        | 3   | 1  | 0  | 0  | 4   |
| Dorian Hairston    | 1   | 2  | 0  | 0  | 3   |
| Troy Squires       | 0   | 2  | 0  | 0  | 2   |
| Storm Wilson       | 2   | 0  | 0  | 0  | 2   |
| Zach Arnold        | 1   | 0  | 0  | 0  | 1   |
| Luke Becker        | 1   | 0  | 0  | 0  | 1   |
| Marcus Carson      | 0   | 1  | 0  | 0  | 1   |
| Total              | 40  | 19 | 4  | 1  | 64  |

| Hitting Streaks | Longest | Current |
|-----------------|---------|---------|
| Gunnar McNeill  | 23      | -       |
| Evan White      | 21      | 16      |
| Zach Reks       | 10      | -       |
| Riley Mahan     | 7       | 7       |
| Troy Squires    | 7       | 1       |
| Storm Wilson    | 6       | 6       |
| Tristan Pompey  | 6       | -       |
| Luke Becker     | 4       | -       |
| JaVon Shelby    | 4       | -       |
| Kole Cottam     | 4       | -       |
| Tyler Marshall  | 3       | 3       |
| Marcus Carson   | 3       | -       |
| Dorian Hairston | 3       | -       |
| Connor Heady    | 2       | -       |
| Zach Arnold     | 2       | -       |
|                 |         |         |

| BULLPEN STATS  |         |        |      |  |  |  |
|----------------|---------|--------|------|--|--|--|
| Pitcher        | In. Run | Scored | Pct. |  |  |  |
| Dylan Dwyer    | 6       | 0      | .000 |  |  |  |
| Sean Hjelle    | 9       | 5      | .556 |  |  |  |
| Justin Lewis   | 17      | 8      | .471 |  |  |  |
| Zach Logue     | 8       | 3      | .375 |  |  |  |
| Zach Pop       | 7       | 1      | .143 |  |  |  |
| Logan Salow    | 17      | 8      | .471 |  |  |  |
| Brad Schaenzer | 9       | 4      | .445 |  |  |  |
| Daniel Tillo   | 7       | 5      | .714 |  |  |  |
| Bo Wilson      | 5       | 3      | .600 |  |  |  |







### **2016 WILDCAT HOME RUN CHART**

Kentucky's Home Runs (52)
Solo (28): Shelby 6, Reks 5, White 5, Pompey 4, Mahan 3, Hairston 2, Becker 1, Carson 1, Marshall 1, McNeill 1
2-Run (16): McNeill 4, Pompey 3, Shelby 3, Hairston 2, Reks 2, Cottam 1, S. Wilson 1
3-Run (7): Shelby 3, Mahan 2, Carson 1, Hairston 1

Grand-Slam (1): Mahan 1 Dlavor

|     | <b>D</b> I          | <b>D</b> ( |                    | B'' I (B I)      |         |      |      | • .   |             |
|-----|---------------------|------------|--------------------|------------------|---------|------|------|-------|-------------|
| No. | Player              | Date       | Opponent           | Pitcher (R or L) | On Base | lnn. | Outs | Count | Final       |
| 1.  | Storm Wilson (1)    | 2/19       | at Wofford         | Accetta (R)      | 1       | 7    | 2    | 1-0   | L, 4-5      |
| 2.  | Tristan Pompey (1)  | 2/20       | vs. George Mason   | Williams (L)     | 1       | 3    | 2    | 3-1   | W, 8-6      |
| 3.  | Gunnar McNeill (1)  | 2/20       | vs. George Mason   | Tobin (R)        | 1       | 9    | 1    | 1-2   | W, 8-6      |
| 4.  | JaVon Shelby (1)    | 2/21       | vs. Dayton         | Sakamoto (R)     | *0      | 7    | 0    | 0-0   | W, 15-2     |
| 5.  | Tristan Pompey (2)  | 2/21       | vs. Dayton         | Sakamoto (R)     | 0       | 7    | 1    | 3-2   | W, 15-2     |
| 6.  | Marcus Carson (1)   | 2/21       | vs. Dayton         | Piersol (R)      | 2       | 7    | 2    | 2-1   | W, 15-2     |
| 7.  | JaVon Shelby (2)    | 2/21       | vs. Dayton         | Dant (R)         | *0      | 8    | 0    | 0-0   | W, 15-2     |
| 8.  | Tristan Pompey (3)  | 2/21       | vs. Dayton         | Dant (R)         | 1       | 8    | 0    | 0-0   | W, 15-2     |
| 9.  | Dorian Hairston (1) | 2/21       | vs. Dayton         | Dant (R)         | 0       | 8    | 0    | 2-1   | W, 15-2     |
| 10. | Kole Cottam (1)     | 2/21       | vs. Dayton         | Cline (R)        | 1       | 8    | 1    | 0-0   | W, 15-2     |
| 11. | Riley Mahan (1)     | 2/27       | at San Diego State | Thompson (R)     | 2       | 4    | 2    | 1-0   | W, 6-0      |
| 12. | Gunnar McNeill (2)  | 3/2        | Austin Peay        | Rye (L)          | 0       | 4    | 2    | 0-0   | L, 4-7      |
| 13. | Evan White (1)      | 3/4        | Buffalo            | Tuohy (R)        | 0       | 1    | 1    | 1-0   | W, 5-1      |
| 14. | Tristan Pompey (4)  | 3/5        | Buffalo            | Lasko (R)        | *0      | 5    | 0    | 1-1   | W, 14-3     |
| 15. | Riley Mahan (2)     | 3/5        | Buffalo            | Lasko (R)        | *0      | 7    | 0    | 1-0   | W, 14-3     |
| 16. | JaVon Shelby (3)    | 3/6        | Buffalo            | Sobieraski (R)   | 0       | 3    | 2    | 0-1   | W, 9-8 (10) |
| 17. | JaVon Shelby (4)    | 3/9        | Murray State       | Watson (R)       | *0      | 5    | 0    | 1-0   | W, 11-1     |
| 18. | Tyler Marshall (1)  | 3/12       | USC Upstate        | Birklund (R)     | 0       | 2    | 1    | 2-1   | W, 3-0      |
| 19. | Gunnar McNeill (3)  | 3/12       | USC Upstate        | Carpenter (R)    | 1       | 1    | 2    | 3-1   | W, 3-1      |
| 20. | Marcus Carson (2)   | 3/15       | Western Kentucky   | Coll (R)         | 0       | 2    | 1    | 1-1   | L, 6-14     |
| 21. | Zach Reks (1)       | 3/19       | at Georgia         | Holder (R)       | *0      | 4    | 0    | 2-2   | W, 11-4     |
| 22. | Gunnar McNeill (4)  | 3/19       | at Georgia         | Gist (L)         | 1       | 6    | 0    | 0-0   | W, 11-4     |
| 23. | JaVon Shelby (5)    | 3/20       | at Georgia         | Jones (L)        | 2       | 3    | 1    | 1-2   | W, 14-6     |
| 24. | JaVon Shelby (6)    | 3/20       | at Georgia         | Tucker (Ĺ)       | 1       | 6    | 0    | 0-0   | W, 14-6     |
| 25. | Evan White (2)      | 3/26       | Florida            | Puk (L)          | 0       | 1    | 1    | 1-2   | W, 7-4      |
| 26. | Dorian Hairston (2) | 3/26       | Florida            | Puk (L)          | 2       | 4    | 1    | 2-2   | W, 7-4      |
| 27. | Riley Mahan (3)     | 3/27       | Florida            | Dunning (R)      | 0       | 10   | 1    | 1-2   | W, 5-4 (10) |
| 28. | Luke Becker (1)     | 3/29       | Northern Kentucky  | Miller (R)       | 0       | 4    | 1    | 1-1   | L, 4-5      |
| 29. | Gunnar McNeill (5)  | 4/1        | at Tennessee       | Freeman (R)      | 1       | 8    | 1    | 3-1   | L. 5-14     |
| 30. | Riley Mahan (4)     | 4/9        | Alabama            | Keller (L)       | 3       | 9^   | 1    | 1-0   | W. 6-2      |
| 31. | Dorian Hairston (3) | 4/13       | Louisville         | Burdi (R)        | 1       | 8    | 2    | 1-1   | L, 6-7      |
| 32. | Dorian Hairston (4) | 4/23       | Arkansas           | McKinney (R)     | 1       | 4    | 1    | 0-0   | W, 5-4      |
| 33. | JaVon Shelby (7)    | 4/26       | Dayton             | Kutruff (Ř)      | 0       | 2    | 0    | 1-2   | W, 5-3      |
| 34. | Evan White (3)      | 4/27       | Miami (Ohio)       | Almquist (R)     | 0       | 5    | 0    | 1-2   | W, 11-1     |
| 35. | Zach Reks (2)       | 4/30       | at Auburn          | Camp (R)         | 1       | 2    | 2    | 2-1   | L. 6-10     |
| 36. | JaVon Shelby (8)    | 5/1        | at Auburn          | Braymer (L)      | 0       | 2    | 0    | 1-0   | W. 9-6      |
| 37. | JaVon Shelby (9)    | 5/1        | at Auburn          | Robert (R)       | 2       | 7    | 2    | 0-1   | W, 9-6      |
| 38. | JaVon Shelby (10)   | 5/3        | Eastern Kentucky   | Cumpston (L)     | 1       | 3    | 2    | 3-2   | L, 4-5      |
| 39. | Riley Mahan (5)     | 5/6        | South Carolina     | Schmidt (R)      | 2       | 1    | 2    | 3-1   | L, 5-10     |
| 40. | Zach Reks (3)       | 5/6        | South Carolina     | Schmidt (R)      | 0       | 5    | 1    | 1-1   | L, 5-10     |
| 41. | Tristan Pompey (5)  | 5/7        | South Carolina     | Webb (R)         | 0       | 7    | 1    | 2-0   | W. 6-0      |
| 42. | JaVon Shelby (11)   | 5/8        | South Carolina     | Hill (R)         | 1       | 3    | 2    | 1-0   | W, 5-4 (12) |
| 43. | Zach Reks (4)       | 5/8        | South Carolina     | Reagan (L)       | 0       | 8    | 1    | 3-2   | W, 5-4 (12) |
| 44. | Dorian Hairston (5) | 5/8        | South Carolina     | Johnson (R)      | 0       | 12^  | 0    | 2-1   | W, 5-4 (12) |
| 45. | Zach Reks (5)       | 5/10       | at Indiana         | Sabol (L)        | Ö       | 6    | Ö    | 0-0   | L, 2-3      |
| 46. | Tristan Pompey (6)  | 5/12       | at Ole Miss        | Bramlett (R)     | 0       | 3    | 0    | 3-1   | L, 1-3      |
| 47. | Tristan Pompey (7)  | 5/14       | at Ole Miss        | McArthur (R)     | 1       | 2    | 2    | 1-1   | L, 5-7      |
| 48. | JaVon Shelby (12)   | 5/14       | at Ole Miss        | McArthur (R)     | 2       | 3    | 1    | 0-0   | L, 5-7      |
| 49. | Evan White (4)      | 5/17       | vs. Murray State   | Hranec (L)       | 0       | 3    | 1    | 1-0   | W, 4-1      |
| 50. | Zach Reks (6)       | 5/17       | vs. Murray State   | Hranec (L)       | 0       | 3    | 1    | 0-1   | W, 4-1      |
| 51. | Zach Reks (7)       | 5/19       | Missouri           | Houck (R)        | 1       | 8    | 1    | 1-0   | L, 3-9      |
| 52. | Evan White (5)      | 5/24       | vs. Alabama        | Eicholtz (R)     | *0      | 4    | 0    | 1-1   | L, 2-5      |
| ŭ,  | L van vvinc (o)     |            |                    |                  | •       |      | •    |       | _, _ 0      |

<sup>\* -</sup> leadoff home run; ^ - walk-off home run







### **2016 SEC IN REVIEW**

|                    | SEC FINAL STANDINGS |      |      |         |      |       |      |       |          |
|--------------------|---------------------|------|------|---------|------|-------|------|-------|----------|
| Eastern Divisio    | n                   |      |      |         |      |       |      |       |          |
| School             | SEC                 | Pct. | GB   | ALL     | Pct. | Home  | Away | Neu.  | vs. Div. |
| %South Carolina    | 20-9                | .690 | -    | 46-18   | .719 | 34-7  | 12-7 | 0-4   | 10-7     |
| Florida            | 19-10               | .655 | 1.0  | 52-16   | .765 | 34-5  | 13-7 | 5-4   | 11-6     |
| Vanderbilt         | 18-12               | .600 | 2.5  | 43-19   | .694 | 31-7  | 9-10 | 3-2   | 12-6     |
| Kentucky           | 15-15               | .500 | 5.5  | 32-25   | .561 | 22-10 | 7-12 | 3-3   | 11-7     |
| Georgia            | 11-19               | .367 | 9.5  | 27-30   | .474 | 19-15 | 8-12 | 0-2   | 7-12     |
| Missouri           | 9-21                | .300 | 11.5 | 26-30   | .464 | 15-13 | 4-13 | 7-4   | 5-13     |
| Tennessee          | 9-21                | .300 | 11.5 | 29-28   | .509 | 16-13 | 9-11 | 4-4   | 6-12     |
| Western Division   | on                  |      |      |         |      |       |      |       |          |
| School             | SEC                 | Pct. | GB   | ALL     | Pct. | Home  | Away | Neu.  | vs. Div. |
| #Mississippi State | 21-9                | .700 | -    | 44-18-1 | .706 | 27-11 | 13-5 | 4-2-1 | 12-6     |
| &Texas A&M         | 20-10               | .667 | 1.0  | 49-16   | .754 | 33-7  | 12-8 | 4-1   | 13-5     |
| LSU                | 19-11               | .633 | 2.0  | 45-21   | .682 | 28-13 | 13-7 | 4-1   | 9-9      |
| Ole Miss           | 18-12               | .600 | 3.0  | 43-19   | .694 | 26-8  | 11-9 | 6-2   | 11-7     |
| Alabama            | 15-15               | .500 | 6.0  | 32-26   | .552 | 19-12 | 9-10 | 4-4   | 11-7     |
| Auburn             | 8-22                | 267  | 13.0 | 23-33   | 411  | 19-16 | 3-14 | 1-3   | 3-15     |

#### **SEC HONORS**

26-29

.233

14 0

# - SEC Regular-Season Champion; % - SEC Divisional Champion; & - SEC Tournament Champion

7-23

| ~ |    | -6 | <br> | Vear |
|---|----|----|------|------|
| _ | 00 | СП | THE  | YPDE |

Arkansas

**Coach of the Year** John Cohen, Mississippi State

#### Player of the Year

Boomer White, Texas A&M

#### Pitcher of the Year

Logan Shore, Florida

#### Freshman of the Year

Jake Mangum, Mississippi State

#### Scholar-Athlete of the Year

Derek Lance, Tennessee

#### **First Team**

|        | Culli                             |
|--------|-----------------------------------|
| С      | Henri Lartique, Ole Miss          |
| 1B     | Nathaniel Lowe, Mississippi State |
| 2B     | Ryne Birk, Texas A&M              |
| 3B     | Boomer White, Texas A&M           |
| SS     | Kramer Robertson, LSU             |
| OF     | Jake Mangum, Mississippi State    |
| OF     | J.B. Woodman, Ole Miss            |
| OF     | Gene Cone, South Carolina         |
| DH/UT* | Jack Kruger, Texas A&M            |
| DN/UT* | Bryce Jordan, LSU                 |
| SP     | Logan Shore, Florida              |
| SP     | Dakota Hudson, Mississippi State  |
| RP     | Shaun Anderson, Florida           |
|        |                                   |

#### **Second Team**

| С     | Mike Rivera, Florida            |
|-------|---------------------------------|
| 1B*   | Evan White, Kentucky            |
| 1B*   | Peter Alonso, Florida           |
| 2B    | Tate Blackman, Ole Miss         |
| 3B    | Nick Senzel, Tennessee          |
| SS    | Dalton Guthrie, Florida         |
| OF    | Anfernee Grier, Auburn          |
| OF    | Bryan Reynolds, Vanderbilt      |
| OF    | Jeren Kendall, Vanderbilt       |
| DH/UT | Brent Rooker, Mississippi State |
| SP    | Kyle Wright, Vanderbilt         |
| SP    | Clarke Schmidt, South Carolina  |
| RP    | Mark Ecker, Texas A&M           |
|       |                                 |

#### All-Freshman Team

.473

| C*    | Chris Cullen, South Carolina   |
|-------|--------------------------------|
| C*    | Michael Curry, Georgia         |
| 1B    | LT Tolbert, South Carolina     |
| 2B    | Deacon Liput, Florida          |
| 3B    | Jonathan İndia, Florida        |
| SS    | Connor Kaiser, Vanderbilt      |
| OF    | Jake Mangum, Mississippi State |
| OF    | Antoine Duplantis, LSU         |
| OF    | Chandler Taylor, Alabama       |
| DH/UT | Ethan Paul, Vanderbilt         |
| SP    | Braden Webb, South Carolina    |
| SP    | Adam Hill, South Carolina      |
| SP    | Sean Hjelle, Kentucky          |
|       |                                |

20-14

3-15

#### All-Defensive Team

| AII-D | etensive i eam               |
|-------|------------------------------|
| С     | Mike Rivera, Florida         |
| 1B    | Evan White, Kentucky         |
| 2B*   | Cole Freeman, LSU            |
| 2B*   | Ryne Birk, Texas A&M         |
| 3B    | Nick Senzel, Tennessee       |
| SS    | Dalton Guthrie, Florida      |
| OF    | Anfernee Grier, Auburn       |
| OF    | J.B. Woodman, Ole Miss       |
| OF    | Buddy Reed, Florida          |
| P*    | Jordan Sheffield, Vanderbilt |
| P*    | Dustin Beggs, Kentucky       |
| P*    | Kyle Simonds, Texas A&M      |

#### Pitcher of the Week

| FICCILE | OI CITE MACEN                    |
|---------|----------------------------------|
| Week 1  | Alex Lange, LSU                  |
| Week 2  | Logan Shore, Florida             |
| Week 3  | Clarke Schmidt, South Carolina   |
| Week 4  | Alex Faedo, Florida              |
|         | Jordan Sheffield, Vanderbilt     |
| Week 5  | Dakota Hudson, Mississippi State |
| Week 6  | Tanner Houck, Missouri           |
| Week 7  | Dakota Hudson, Mississippi State |
|         | Robert Tyler, Georgia            |
| Week 8  | Tanner Houck, Missouri           |
| Week 9  | Justin Camp, Auburn              |
|         | Jordan Sheffield, Vanderbilt     |
| Week 10 | Logan Shore, Florida             |
|         | Dominic Taccolini, Arkansas      |
| Week 11 | Jordan Sheffield, Vanderbilt     |
| Week 12 | Kyle Simonds, Texas A&M          |
|         |                                  |

#### **SEC TOURNEY RESULTS**

| Tuesdo | ıy, May 24                      |
|--------|---------------------------------|
| Game 1 | #6 Vanderbilt 7, #11 Missouri 0 |
| Game 2 | #7 Ole Miss 5, #10 Georgia 1    |
| Game 3 | #9 Alabama 5, #8 Kentucky 2     |
| Game 4 | #5 LSU 5, #12 Tennessee 4       |
|        |                                 |

#### Nednesday, May 25

| Game 5 | #6 Vanderbilt 6, #3 Texas A&M 5     |
|--------|-------------------------------------|
| Game 6 | #7 Ole Miss 10, #2 South Carolina 4 |
| Game 7 | #1 Miss. State 4, #9 Alabama 1      |
| Game 8 | #5 LSU 5, #4 Florida 3              |

#### Thursday, May 26

| Game 9  | Texas A&M 4, South Carolina 1 |
|---------|-------------------------------|
| Game 10 | Florida 5, Alabama 4          |
| Game 11 | Ole Miss 12, Vanderbilt 9     |
| Game 12 | LSU 6, Miss, State 2          |

#### Friday, May 27

4-14

3-0

Game 13 Texas A&M 13, Vanderbilt 3 Game 14 Florida 12, Miss. State 2

#### Saturday, May 28

Game 15 Texas A&M 12, Ole Miss 8 Game 16 Florida 1, LSU 0

## Sunday, May 29 Game 17 Texas A&M 12, Florida 5

Week 13 Kyle Wright, Vanderbilt Week 14 Dakota Hudson, Mississippi State

Week 1 Jeren Kendall, Vanderbilt

#### Player of the Week

|         | coron tonacing contactor          |
|---------|-----------------------------------|
| Week 2  | Michael Bernall, Arkansas         |
|         | John Jones, South Carolina        |
| Week 3  | Evan White, Kentucky              |
| Week 4  | Brent Rooker, Mississippi State   |
| Week 5  | John Jones, South Carolina        |
| Week 6  | Evan White, Kentucky              |
| Week 7  | Jordan Rodgers, Tennessee         |
| Week 8  | Hunter Melton, Texas A&M          |
| Week 9  | Nick Banks, Texas A&M             |
| Week 10 | Gene Cone, South Carolina         |
| Week 11 | J.B. Woodman, Ole Miss            |
| Week 12 | Nathaniel Lowe, Mississippi State |
| Week 13 | Ryne Birk, Texas A&M              |
| Week 14 | Nick Senzel, Tennessee            |
|         |                                   |

#### £ 41- - 141--1-

| an of the Week                 |
|--------------------------------|
| Tristan Pompey, Kentucky       |
| Kevin Smith, Georgia           |
| Connor Brumfield, Missouri     |
| Brian Sharp, Missouri          |
| Adam Hill, South Carolina      |
| Chandler Taylor, Alabama       |
| Braden Webb, South Carolina    |
| Braden Webb, South Carolina    |
| Jake Mangum, Mississippi State |
| Michael Curry, Georgia         |
| James McArthur, Ole Miss       |
| Braden Webb, South Carolina    |
| Sean Hjelle, Kentucky          |
| Brennan Beaux, LSU             |
| Michael Curry, Georgia         |
| Antoine Duplantis, LSU         |
|                                |

(\*indicates a tie in voting)







## **2016 SEC TEAM STATS (FINAL)**

|                   | BATTING STATISTICS |    |      |     |     |     |    |    |     |      |      |     |     |     |     |      |    |    |        |
|-------------------|--------------------|----|------|-----|-----|-----|----|----|-----|------|------|-----|-----|-----|-----|------|----|----|--------|
| Team              | AVG                | GP | AB   | R   | Н   | 2B  | 3B | HR | RBI | ТВ   | SLG% | ВВ  | НВР | so  | GDP | OB%  | SF | SH | SB-Att |
| Texas A&M         | .311               | 65 | 2287 | 471 | 712 | 129 | 20 | 62 | 439 | 1067 | .467 | 261 | 46  | 423 | 42  | .388 | 32 | 37 | 73-97  |
| Mississippi State | .308               | 63 | 2216 | 405 | 682 | 132 | 17 | 47 | 376 | 989  | .446 | 235 | 62  | 378 | 32  | .385 | 27 | 35 | 51-63  |
| LSU               | .295               | 66 | 2283 | 426 | 674 | 110 | 21 | 46 | 374 | 964  | .422 | 271 | 78  | 316 | 38  | .385 | 26 | 36 | 95-137 |
| Auburn            | .294               | 56 | 1976 | 346 | 581 | 102 | 14 | 37 | 310 | 822  | .416 | 241 | 62  | 416 | 43  | .384 | 21 | 9  | 61-89  |
| South Carolina    | .291               | 64 | 2195 | 402 | 638 | 116 | 8  | 45 | 370 | 905  | .412 | 270 | 66  | 454 | 31  | .381 | 25 | 44 | 69-93  |
| Tennessee         | .287               | 57 | 1932 | 347 | 555 | 111 | 18 | 21 | 306 | 765  | .396 | 217 | 62  | 419 | 10  | .372 | 30 | 23 | 95-124 |
| Florida           | .278               | 68 | 2281 | 408 | 634 | 121 | 20 | 53 | 371 | 954  | .418 | 299 | 50  | 408 | 49  | .370 | 28 | 26 | 76-105 |
| Ole Miss          | .277               | 62 | 2091 | 382 | 580 | 108 | 9  | 46 | 344 | 844  | .404 | 243 | 48  | 427 | 31  | .361 | 34 | 13 | 51-74  |
| Arkansas          | .275               | 55 | 1870 | 324 | 515 | 90  | 13 | 49 | 288 | 778  | .416 | 222 | 39  | 413 | 34  | .360 | 24 | 26 | 39-53  |
| Vanderbilt        | .274               | 62 | 2076 | 416 | 568 | 115 | 26 | 43 | 376 | 864  | .416 | 268 | 65  | 530 | 20  | .369 | 31 | 38 | 88-126 |
| Kentucky          | .270               | 57 | 1894 | 305 | 511 | 96  | 10 | 52 | 274 | 783  | .413 | 177 | 52  | 417 | 25  | .345 | 23 | 35 | 41-57  |
| Georgia           | .252               | 57 | 1911 | 264 | 482 | 74  | 7  | 41 | 244 | 693  | .363 | 224 | 29  | 461 | 41  | .336 | 25 | 22 | 44-63  |
| Alabama           | .249               | 58 | 1925 | 256 | 480 | 91  | 6  | 30 | 233 | 673  | .350 | 205 | 52  | 446 | 32  | .337 | 6  | 32 | 43-59  |
| Missouri          | .249               | 56 | 1841 | 290 | 459 | 87  | 15 | 31 | 265 | 669  | .363 | 235 | 46  | 455 | 41  | .345 | 21 | 13 | 64-92  |
| 01 10111 1 1 1    | 4 14 4 1           |    |      |     |     |     |    |    |     |      |      |     |     |     |     |      |    |    |        |

CI - LSU 1, Arkansas 1, Kentucky 1, Texas A&M 1.

|                   | PITCHING STATISTICS |       |    |    |        |      |       |     |     |     |     |     |     |    |    |       |     |     |    |
|-------------------|---------------------|-------|----|----|--------|------|-------|-----|-----|-----|-----|-----|-----|----|----|-------|-----|-----|----|
| Team              | ERA                 | W-L   | G  | CG | SHO/CB | o sv | IP    | Н   | R   | ER  | ВВ  | SO  | 2B  | 3B | HR | B/Avg | WPI | НВР | ВК |
| Florida           | 2.91                | 52-16 | 68 | 4  | 8/6    | 19   | 613.1 | 514 | 221 | 198 | 166 | 671 | 111 | 12 | 31 | .226  | 34  | 69  | 1  |
| Texas A&M         | 3.05                | 49-16 | 65 | 3  | 9/8    | 19   | 581.0 | 504 | 233 | 197 | 200 | 594 | 69  | 8  | 32 | .232  | 57  | 44  | 2  |
| Vanderbilt        | 3.25                | 43-19 | 62 | 2  | 9/7    | 19   | 551.1 | 473 | 249 | 199 | 211 | 593 | 87  | 6  | 26 | .232  | 52  | 52  | 2  |
| South Carolina    | 3.29                | 46-18 | 64 | 3  | 5/5    | 22   | 574.0 | 484 | 242 | 210 | 213 | 619 | 74  | 5  | 44 | .227  | 39  | 43  | 7  |
| Mississippi State | 3.35                | 44-18 | 63 | 5  | 9/6    | 19   | 567.0 | 525 | 249 | 211 | 208 | 576 | 78  | 4  | 29 | .245  | 49  | 59  | 6  |
| Alabama           | 3.46                | 32-26 | 58 | 0  | 5/5    | 18   | 514.1 | 484 | 237 | 198 | 188 | 452 | 88  | 6  | 24 | .250  | 45  | 34  | 3  |
| Ole Miss          | 3.53                | 43-19 | 62 | 0  | 2/2    | 20   | 545.2 | 546 | 261 | 214 | 206 | 497 | 113 | 6  | 32 | .260  | 42  | 39  | 6  |
| Kentucky          | 3.97                | 32-25 | 57 | 4  | 4/3    | 12   | 498.2 | 489 | 259 | 220 | 180 | 418 | 89  | 13 | 35 | .254  | 58  | 31  | 3  |
| LSU               | 3.97                | 45-21 | 66 | 2  | 3/3    | 15   | 591.0 | 564 | 296 | 261 | 246 | 540 | 111 | 11 | 44 | .252  | 63  | 38  | 1  |
| Tennessee         | 4.07                | 29-28 | 57 | 0  | 1/1    | 8    | 500.1 | 524 | 274 | 226 | 222 | 373 | 96  | 11 | 30 | .274  | 52  | 48  | 1  |
| Missouri          | 4.34                | 26-30 | 56 | 6  | 5/2    | 11   | 493.2 | 552 | 298 | 238 | 142 | 422 | 92  | 9  | 33 | .281  | 43  | 41  | 6  |
| Auburn            | 4.57                | 23-33 | 56 | 2  | 4/3    | 5    | 496.1 | 525 | 304 | 252 | 196 | 397 | 84  | 16 | 42 | .269  | 54  | 28  | 2  |
| Georgia           | 4.62                | 27-30 | 57 | 1  | 2/2    | 10   | 512.0 | 467 | 307 | 263 | 261 | 489 | 84  | 13 | 51 | .241  | 70  | 39  | 9  |
| Arkansas          | 5.02                | 26-29 | 55 | 2  | 4/2    | 9    | 484.0 | 504 | 317 | 270 | 238 | 452 | 91  | 8  | 38 | .273  | 49  | 49  | 2  |

PB - Auburn 14, Ole Miss 13, Kentucky 13, Georgia 12, Vanderbilt 10, Miss. State 9, Alabama 8, Texas A&M 7, S. Carolina 7, Arkansas 6, LSU 6, Tennessee 6, Florida 6, Missouri 5. Pickoffs - Kentucky 20, Alabama 18, Tennessee 16, Arkansas 13, Georgia 11, Florida 10, Texas A&M 8, Ole Miss 8, S. Carolina 8, Missouri 7, LSU 6, Vanderbilt 5, Miss. State 3.

|                   |      |      |     | FIEL | DING ST | ATIST | 'ICS |     |      |    |    |  |
|-------------------|------|------|-----|------|---------|-------|------|-----|------|----|----|--|
| Team              | С    | РО   | Α   | Е    | FLD%    | DPS   | SBA  | CSB | SBA% | РВ | CI |  |
| Florida           | 2610 | 1840 | 724 | 46   | .982    | 46    | 41   | 30  | .577 | 6  | 0  |  |
| South Carolina    | 2295 | 1722 | 523 | 50   | .978    | 42    | 47   | 20  | .701 | 7  | 0  |  |
| Texas A&M         | 2475 | 1743 | 675 | 57   | .977    | 36    | 51   | 24  | .680 | 7  | 1  |  |
| LSU               | 2463 | 1773 | 631 | 59   | .976    | 41    | 75   | 35  | .682 | 6  | 1  |  |
| Mississippi State | 2444 | 1701 | 682 | 61   | .975    | 55    | 36   | 14  | .720 | 9  | 0  |  |
| Vanderbilt        | 2315 | 1654 | 602 | 59   | .975    | 57    | 25   | 27  | .481 | 10 | 0  |  |
| Ole Miss          | 2304 | 1637 | 604 | 63   | .973    | 51    | 49   | 23  | .681 | 13 | 0  |  |
| Arkansas          | 2134 | 1452 | 620 | 62   | .971    | 49    | 60   | 38  | .612 | 6  | 1  |  |
| Georgia           | 2151 | 1536 | 550 | 65   | .970    | 36    | 75   | 19  | .798 | 12 | 0  |  |
| Alabama           | 2229 | 1543 | 618 | 68   | .969    | 48    | 37   | 21  | .638 | 8  | 0  |  |
| Tennessee         | 2212 | 1501 | 641 | 70   | .968    | 58    | 46   | 23  | .667 | 8  | 0  |  |
| Kentucky          | 2188 | 1496 | 621 | 71   | .968    | 38    | 26   | 14  | .650 | 13 | 1  |  |
| Missouri          | 2182 | 1481 | 620 | 81   | .963    | 47    | 53   | 22  | .707 | 5  | 0  |  |
| Auburn            | 2155 | 1489 | 581 | 85   | .961    | 46    | 68   | 18  | .791 | 14 | 0  |  |



# WE ARE tt.



## **DRAFTED/GRADUATED PLAYER STATS**



| Zach / | ach Arnold, C |      |     |    |    |    |    |    |     |       |    |    |      |      |  |
|--------|---------------|------|-----|----|----|----|----|----|-----|-------|----|----|------|------|--|
| Year   | GP-GS         | Avg. | AB  | R  | Н  | 2B | 3B | HR | RBI | Slug. | BB | SO | OBP  | SB-A |  |
| 2013   | 8-1           | .143 | 7   | 1  | 1  | 0  | 0  | 0  | 1   | .143  | 0  | 0  | .143 | 0-0  |  |
| 2014   | 18-3          | .542 | 24  | 5  | 13 | 3  | 0  | 0  | 8   | .667  | 3  | 2  | .593 | 0-1  |  |
| 2015   | 36-29         | .283 | 106 | 15 | 30 | 16 | 0  | 0  | 10  | .340  | 2  | 19 | .330 | 0-0  |  |
| 2016   | 17-5          | .259 | 27  | 4  | 7  | 0  | 0  | 0  | 5   | .259  | 0  | 3  | .267 | 0-0  |  |
| Totals | 79-38         | .311 | 164 | 25 | 51 | 9  | 0  | 0  | 24  | .366  | 5  | 24 | .331 | 0-1  |  |



| Dustin Beggs, RHP |       |      |      |    |    |       |     |    |    |    |     |
|-------------------|-------|------|------|----|----|-------|-----|----|----|----|-----|
| Year              | G/GS  | W-L  | ERA  | SV | CG | IP    | Н   | R  | ER | BB | SO  |
| 2015              | 14-14 | 7-4  | 3.65 | 0  | 0  | 93.2  | 82  | 45 | 38 | 20 | 75  |
| 2016              | 14-14 | 9-2  | 3.01 | 0  | 2  | 98.2  | 78  | 34 | 33 | 16 | 80  |
| Totals            | 28-28 | 16-6 | 3.32 | 0  | 2  | 192.1 | 160 | 79 | 71 | 36 | 155 |



| Zack Brown, RHP |       |      |      |    |    |       |     |     |     |    |     |
|-----------------|-------|------|------|----|----|-------|-----|-----|-----|----|-----|
| Year            | G/GS  | W-L  | ERA  | SV | CG | IP    | Н   | R   | ER  | BB | SO  |
| 2014            | 19-5  | 1-1  | 5.65 | 0  | 0  | 28.2  | 42  | 20  | 18  | 11 | 18  |
| 2015            | 15-14 | 6-6  | 3.48 | 0  | 2  | 93.0  | 87  | 41  | 36  | 38 | 71  |
| 2016            | 14-14 | 2-11 | 6.08 | 0  | 1  | 84.1  | 106 | 63  | 57  | 34 | 62  |
| Totals          | 48-33 | 9-18 | 4.85 | 0  | 3  | 206.0 | 235 | 124 | 111 | 83 | 151 |



| Kyle C | .ody, R | HP   |      |    |    |       |     |     |     |    |     |
|--------|---------|------|------|----|----|-------|-----|-----|-----|----|-----|
| Year   | G/GS    | W-L  | ERA  | SV | CG | IP    | Н   | R   | ER  | BB | SO  |
| 2013   | 15/10   | 3-3  | 4.84 | 0  | 0  | 57.2  | 57  | 35  | 31  | 20 | 47  |
| 2014   | 18/6    | 4-0  | 2.84 | 5  | 0  | 38.0  | 36  | 19  | 12  | 13 | 20  |
| 2015   | 14/12   | 4-4  | 4.91 | 0  | 0  | 66.0  | 63  | 40  | 36  | 17 | 63  |
| 2016   | 14/14   | 6-2  | 3.35 | 0  | 1  | 83.1  | 78  | 41  | 31  | 34 | 61  |
| Totals | 61/42   | 17-9 | 4.04 | 5  | 1  | 245.0 | 234 | 135 | 110 | 84 | 191 |



| Dylan Dwyer, LHP |       |      |      |    |    |       |     |    |    |    |    |
|------------------|-------|------|------|----|----|-------|-----|----|----|----|----|
| Year             | G/GS  | W-L  | ERA  | SV | CG | IP    | Н   | R  | ER | BB | SO |
| 2013             | 14/0  | 1-0  | 3.86 | 0  | 0  | 16.1  | 20  | 10 | 7  | 7  | 7  |
| 2014             | 14/4  | 5-3  | 5.46 | 0  | 1  | 56.0  | 56  | 38 | 34 | 22 | 47 |
| 2015             | 16/0  | 2-0  | 3.03 | 0  | 0  | 29.2  | 27  | 14 | 10 | 11 | 26 |
| 2016             | 8/0   | 2-1  | 6.60 | 0  | 0  | 15.0  | 13  | 12 | 11 | 8  | 14 |
| Totals           | 52/10 | 10-4 | 4.77 | 0  | 1  | 117.0 | 116 | 74 | 62 | 48 | 94 |



| Doria  | n Hairs | iton, | OF  |    |    |    |    |    |     |       |    |    |      |      |
|--------|---------|-------|-----|----|----|----|----|----|-----|-------|----|----|------|------|
| Year   | GP-GS   | Avg.  | AB  | R  | Н  | 2B | 3B | HR | RBI | Slug. | BB | SO | OBP  | SB-A |
| 2013   | 6-1     | .286  | 7   | 1  | 2  | 0  | 0  | 0  | 1   | .286  | 1  | 3  | .375 | 0-0  |
| 2014   | 17-4    | .400  | 25  | 8  | 10 | 1  | 2  | 0  | 7   | .600  | 3  | 4  | .500 | 1-1  |
| 2015   | 42-32   | .281  | 128 | 19 | 36 | 6  | 0  | 4  | 21  | .422  | 6  | 33 | .345 | 5-6  |
| 2016   | 42-31   | .280  | 100 | 12 | 28 | 4  | 0  | 5  | 16  | .470  | 11 | 27 | .381 | 1-4  |
| Totals | 107-68  | .292  | 260 | 40 | 76 | 11 | 2  | 9  | 45  | .454  | 21 | 67 | .373 | 7-11 |
|        |         |       |     |    |    |    |    |    |     |       |    |    |      |      |



| JaVoi  | JaVon Shelby, 3B |      |     |     |     |    |    |    |     |       |    |     |      |       |
|--------|------------------|------|-----|-----|-----|----|----|----|-----|-------|----|-----|------|-------|
| Year   | GP-GS            | Avg. | AB  | R   | Н   | 2B | 3B | HR | RBI | Slug. | BB | SO  | OBP  | SB-A  |
| 2014   | 56-52            | .250 | 180 | 38  | 45  | 6  | 2  | 4  | 21  | .372  | 23 | 42  | .351 | 0-2   |
| 2015   | 55-55            | .312 | 202 | 29  | 63  | 12 | 2  | 9  | 44  | .525  | 38 | 51  | .442 | 4-4   |
| 2016   | 54-54            | .212 | 198 | 42  | 42  | 11 | 2  | 12 | 35  | .470  | 29 | 67  | .335 | 6-6   |
| Totals | 165-161          | .352 | 580 | 109 | 150 | 29 | 6  | 25 | 100 | .459  | 90 | 160 | .414 | 10-10 |



# WE ARE TR.



## DRAFTED/GRADUATED PLAYER STATS



| Zach   | Zach Strecker, RHP |     |      |    |    |      |     |    |    |    |    |
|--------|--------------------|-----|------|----|----|------|-----|----|----|----|----|
| Year   | G/GS               | W-L | ERA  | SV | CG | IP   | Н   | R  | ER | BB | SO |
| 2013   | 16-0               | 1-1 | 2.35 | 0  | 0  | 15.1 | 15  | 7  | 4  | 5  | 15 |
| 2014   | 18-0               | 0-1 | 3.80 | 0  | 0  | 21.1 | 30  | 15 | 9  | 10 | 21 |
| 2015   | 25-0               | 2-2 | 4.45 | 0  | 0  | 30.1 | 32  | 17 | 15 | 8  | 26 |
| 2016   | 22-0               | 3-2 | 1.84 | 0  | 0  | 29.1 | 25  | 7  | 6  | 6  | 20 |
| Totals | 81-0               | 6-6 | 3.18 | 0  | 0  | 96.1 | 102 | 46 | 34 | 29 | 82 |



| <b>Bo Wil</b> | son, R    | RHP |       |    |    |      |     |    |    |    |    |
|---------------|-----------|-----|-------|----|----|------|-----|----|----|----|----|
| Year          | G/GS      | W-L | ERA   | SV | CG | IP   | Н   | R  | ER | BB | SO |
| 2013*         | 21-0      | 1-0 | 5.40  | 2  | 0  | 25.0 | 36  | 17 | 15 | 3  | 17 |
| 2014*         | 27-7      | 5-3 | 4.92  | 0  | 0  | 56.2 | 68  | 37 | 31 | 13 | 43 |
| 2015          | 11-0      | 0-0 | 0.82  | 1  | 0  | 11.0 | 10  | 3  | 1  | 6  | 8  |
| 2016          | 8-0       | 0-0 | 12.46 | 0  | 0  | 4.1  | 10  | 9  | 6  | 3  | 2  |
| *at Air Force | e Academy |     |       |    |    |      |     |    |    |    |    |
| Totals        | 67-7      | 6-3 | 4.92  | 3  | 0  | 97.0 | 124 | 66 | 53 | 25 | 70 |







Dustin Beggs (left), Zack Brown (center) and Kyle Cody (right) combined to start all 30 Southeastern Conference games for Kentucky in 2016. The trio pitched 266.1 innings and started 42 of the Wildcats' 57 games.







### **2016 INSIDE THE NUMBERS**

#### **SAVES** No. Date Opponent Pitcher (SV#) IP (H, R-ER, B, SO) Geo. Mason Justin Lewis (1) 0.2 (0, 0-0, 0, 0) 1. 2/20 2. Austin Peay Sean Hjelle (1) 1.0 (1, 0-0, 0, 1) 3/2 USC Upstate Sean Hjelle (2) 1.0 (0, 0-0, 0, 1) 3. 3/11 USC Upstate Sean Hjelle (3) 4. 3/12 1.0 (1, 0-0, 1, 2) USC Upstate Justin Lewis (2) 5. 3/12 0.2(0, 0-0, 0, 0)6. 3/20 Georgia Justin Lewis (3) 4.0 (1, 0-0, 1, 3) Florida Justin Lewis (4) 7. 3/27 3.1 (2, 0-0, 0, 3) 8. 4/2 Tennessee Sean Hjelle (4) 1.0 (1, 0-0, 0, 1) 9. 4/8 Alabama Sean Hjelle (5) 1.0 (1, 0-0, 0, 1) Sean Hjelle (6) 1.0 (1, 0-0, 1, 1) 10. 4/17 Vanderbilt 11. 4/26 Dayton Sean Hjelle (7) 0.1 (0, 0-0, 1, 0) Missouri Sean Hjelle (8) 12. 5/20 1.0 (1, 1-1, 0, 1)

#### **QUALITY PITCHING STARTS**

| No. | Date | Opponent    | Pitcher (QS #)   | IP (H, R-ER, BB, K) |
|-----|------|-------------|------------------|---------------------|
| 1.  | 2/20 | Geo. Mason  | Dustin Beggs (1) | 6.0 (4, 1-1, 1, 5)  |
| 2.  | 2/21 | Dayton      | Kyle Cody (1)    | 7.0 (3, 0-0, 1, 8)  |
| 3.  | 2/26 | UCSB        | Dustin Beggs (2) | 8.0 (2, 0-0, 1, 10) |
| 4.  | 3/4  | Buffalo     | Zach Brown (1)   | 7.0 (3, 1-0, 4, 6)  |
| 5.  | 3/5  | Buffalo     | Dustin Beggs (3) | 7.0 (2, 2-2, 1, 8)  |
| 6.  | 3/12 | USC Upstate | Dustin Beggs (4) | 7.2 (6, 0-0, 1, 7)  |
| 7.  | 3/12 | USC Upstate | Kyle Cody (2)    | 6.0 (2, 1-0, 3, 7)  |
| 8.  | 3/27 | Florida     | Kyle Cody (3)    | 6.0 (3, 3-3, 4, 3)  |
| 9.  | 4/3  | Tennessee   | Kyle Cody (4)    | 7.0 (5, 2-2, 2, 8)  |
| 10. | 4/8  | Alabama     | Zach Brown (2)   | 7.0 (6, 2-2, 1, 3)  |
| 11. | 4/9  | Alabama     | Dustin Beggs (5) | 7.0 (4, 1-0, 1, 10) |
| 12. | 4/10 | Alabama     | Kyle Cody (5)    | 7.1 (4, 2-1, 2, 3)  |
| 13. | 4/15 | Vanderbilt  | Zach Brown (3)   | 6.2 (7, 3-3, 1, 6)  |
| 14. | 4/16 | Vanderbilt  | Dustin Beggs (6) | 7.0 (4, 1-1, 0, 5)  |
| 15. | 4/17 | Vanderbilt  | Kyle Cody (6)    | 7.0 (4, 0-0, 3, 8)  |
| 16. | 4/22 | Arkansas    | Zach Brown (4)   | 9.2 (6, 1-1, 2, 6)  |
| 17. | 4/23 | Arkansas    | Dustin Beggs (7) | 7.0 (5, 2-2, 1, 1)  |
| 18. | 5/1  | Auburn      | Kyle Cody (7)    | 7.1 (7, 3-2, 3, 6)  |
| 19. | 5/7  | S. Carolina | Dustin Beggs (8) | 9.0 (3, 0-0, 1, 7)  |
| 20. | 5/12 | Ole Miss    | Zach Brown (5)   | 6.0 (9, 2-2, 2, 4)  |
| 21. | 5/14 | Ole Miss    | Kyle Cody (8)    | 6.2 (7, 4-1, 1, 7)  |
| 22. | 5/20 | Missouri    | Dustin Beggs (9) | 8.0 (6, 0-0, 2, 6)  |
| 23. | 5/21 | Missouri    | Kyle Cody (9)    | 9.0 (8, 2-1, 1, 9)  |

#### **UK RECORD WHEN...**

| Playing at Cliff Hagan Stadium:22-10                                                                                                                                             |
|----------------------------------------------------------------------------------------------------------------------------------------------------------------------------------|
| Playing away:                                                                                                                                                                    |
| Playing at a neutral site:3-2                                                                                                                                                    |
| Vs. SEC overall:                                                                                                                                                                 |
| Vs. SEC opponents                                                                                                                                                                |
| Vs. SEC at home:9-6                                                                                                                                                              |
| Vs. SEC away: 6-9                                                                                                                                                                |
| Vs. Non-Conference:                                                                                                                                                              |
| Vs. Non-Conference at home: 13-4                                                                                                                                                 |
| Vs. Non-conference away:                                                                                                                                                         |
| Playing a day game:                                                                                                                                                              |
| Playing a night game: 7-16                                                                                                                                                       |
| In one-run games: 8-8                                                                                                                                                            |
| In two-run games: 4-3                                                                                                                                                            |
| In five+-run games:                                                                                                                                                              |
| In extra-inning games:                                                                                                                                                           |
| In shutouts:                                                                                                                                                                     |
| When scoring first:                                                                                                                                                              |
| When opponent scores first: 6-15                                                                                                                                                 |
| When scoring 10 or more runs: 8-0                                                                                                                                                |
| When allowing 10 or more runs:0-7                                                                                                                                                |
| When scoring five runs or less: 14-19                                                                                                                                            |
| When allowing five runs or less: 28-12                                                                                                                                           |
| When hitting at least one home run: 22-12                                                                                                                                        |
| When allowing at least one home run:14-14                                                                                                                                        |
| When out-hitting an opponent: 24-4                                                                                                                                               |
| When out-hit by opponent:6-19                                                                                                                                                    |
| When matching opponents hits: 2-1                                                                                                                                                |
| When facing starting LHP: 12-3                                                                                                                                                   |
| When facing starting RHP: 20-21                                                                                                                                                  |
| When leading after the seventh inning: 25-2                                                                                                                                      |
| When trailing after the seventh inning: 1-18                                                                                                                                     |
| When tied after the seventh inning: 5-3                                                                                                                                          |
| Games decided in the last at bat: 5-3                                                                                                                                            |
| When not committing an error: 8-5                                                                                                                                                |
| When committing two or more errors: 7-11                                                                                                                                         |
| Vs. top-25 ranked opponents: 5-10                                                                                                                                                |
| Vs. teams ranked in the top 10:55-9                                                                                                                                              |
|                                                                                                                                                                                  |
| On Sunday: 8-2                                                                                                                                                                   |
| On Monday:                                                                                                                                                                       |
| On Tuesday:4-6                                                                                                                                                                   |
| on racoday                                                                                                                                                                       |
| On Wednesday:                                                                                                                                                                    |
| On Wednesday:                                                                                                                                                                    |
| On Wednesday:         4-0           On Thursday:         0-2                                                                                                                     |
| On Wednesday:         4-0           On Thursday:         0-2           On Friday:         4-10                                                                                   |
| On Wednesday:       4-0         On Thursday:       0-2         On Friday:       4-10         On Saturday:       12-4                                                             |
| On Wednesday:       4-0         On Thursday:       0-2         On Friday:       4-10         On Saturday:       12-4         In February:       3-3                              |
| On Wednesday:       4-0         On Thursday:       0-2         On Friday:       4-10         On Saturday:       12-4         In February:       3-3         In March:       15-4 |
| On Wednesday:       4-0         On Thursday:       0-2         On Friday:       4-10         On Saturday:       12-4         In February:       3-3                              |



### **2016 GAME-WINNING RBI**

| No. | Date | Opponent         | Player (#GWRBI)     | RBI | Inning | Play   |
|-----|------|------------------|---------------------|-----|--------|--------|
| 1.  | 2/20 | George Mason     | Luke Becker (1)     | 2   | 9      | 2B RC  |
| 2.  | 2/21 | Dayton           | Tristan Pompey (1)  | 1   | 5      | 3B RL  |
| 3.  | 2/26 | UC Santa Barbara | Riley Mahan (1)     | 3   | 4      | HR RF  |
| 4.  | 3/2  | Austin Peay      | Luke Becker (2)     | 1   | 8      | 1B RS  |
| 5.  | 3/4  | Buffalo          | Troy Squires (1)    | 1   | 2      | E6T FC |
| 6.  | 3/5  | Buffalo          | Evan White (1)      | 2   | 2      | 3B RC  |
| 7.  | 3/6  | Buffalo          | Zach Arnold (1)     | 1   | 10     | 1B LS* |
| 8.  | 3/8  | Cincinnati       | Gunnar McNeill (1)  | 3   | 7      | 2B LL  |
| 9.  | 3/9  | Murray State     | Gunnar McNeill (2)  | 1   | 1      | 1B RF  |
| 10. | 3/11 | USC Upstate      | Evan White (2)      | 2   | 6      | 1B LF  |
| 11. | 3/12 | USC Upstate      | Riley Mahan (2)     | 1   | 1      | 43     |
| 12. | 3/12 | USC Upstate      | Gunnar McNeill (3)  | 2   | 1      | HR LF  |
| 13. | 3/19 | Georgia          | Evan White (3)      | 2   | 4      | 2B RC  |
| 14. | 3/20 | Georgia          | JaVon Shelby (1)    | 2   | 4      | 3B CF  |
| 15. | 3/22 | Morehead State   | Tristan Pompey (2)  | 2   | 3      | 2B RF  |
| 16. | 3/26 | Florida          | JaVon Shelby (2)    | 1   | 5      | 1B MI  |
| 17. | 3/30 | Xavier           | Tristan Pompey (3)  | 2   | 6      | 2B RL  |
| 18. | 4/2  | Tennessee        | Zach Reks (1)       | 1   | 8      | HBP    |
| 19. | 4/3  | Tennessee        | Storm Wilson (1)    | 1   | 4      | BB     |
| 20. | 4/8  | Alabama          | JaVon Shelby (3)    | 2   | 6      | 2B LL  |
| 21. | 4/9  | Alabama          | Riley Mahan (3)     | 4   | 9      | HR RF* |
| 22. | 4/17 | Vanderbilt       | Troy Squires (2)    | 3   | 7      | 2B RF  |
| 23. | 4/23 | Arkansas         | Troy Squires (3)    | 1   | 7      | 1B RF* |
| 24. | 4/26 | Dayton           | Luke Becker (3)     | 1   | 2      | SF LF  |
| 25. | 4/27 | Miami (Ohio)     | Troy Squires (4)    | 1   | 2      | 1B RF  |
| 26. | 5/1  | Auburn           | JaVon Shelby (4)    | 3   | 7      | HR LF  |
| 27. | 5/7  | South Carolina   | Dorian Hairston (1) | 1   | 2      | 1B RF  |
| 28. | 5/8  | South Carolina   | Dorian Hairston (2) | 1   | 12     | HR RF* |
| 29. | 5/17 | Murray State     | Zach Reks (2)       | 1   | 3      | HR RF  |
| 30. | 5/20 | Missouri         | Zach Arnold (2)     | 1   | 3      | SF CF  |



Riley Mahan reacts after hitting a game-tying home run in the 10th inning against No. 1 Florida. The Cats won 5-4 in 10 innings.

<sup>\*</sup> A game-winning RBI is defined as the RBI that forced in the winning run. I.E., Kentucky wins a game 7-6 in nine innings, with the seventh UK run of the game serving as the game-winning RBI, regardless of the inning it occured.



Evan White (left) and Zach Reks were Kentucky's top two hitters in 2016 and combined for five game-winning runs batted in. White (40) and Reks (22) had a combined 62 RBI on the season.



Dorian Hairston celebrates as his game-winning walk-off home run clears the fence to beat No. 2 South Carolina on May 8 at Cliff Hagan Stadium.

<sup>\*</sup> denotes a walk-off RBI.

\*\*\*\*\*\*\*

# WE ARE **!**











# WE ARE **!**



### **ALL-TIME COACHING RECORDS**

| Year  | Record     | Pct.      | Coach          |
|-------|------------|-----------|----------------|
| 1896  | 1-2        | .333      | not available  |
| 1897  | 0-3        | .000      | not available  |
| 1898  | no records | available |                |
| 1899  | no records | available |                |
| 1900  | no records | available |                |
| 1901  | no records | available |                |
| 1902  | no records | available |                |
| 1903  | 9-4        | .692      | G.L. Byroade   |
| 1904  | 7-10-1     | .417      | A.A. Gordon    |
| 1905  | 10-8       | .556      | W.C. Kelly     |
| 1906  | 12-2-1     | .833      | H.E. Reed      |
| 1907  | 12-3       | .800      | F.C. Paullin   |
| 1908  | 12-5-1     | .694      | C.M. Leaphart  |
| 1909  | 9-8-0      | .529      | not available  |
| 1910  | 12-8-1     | .595      | not available  |
| 1911  | 11-2       | .769      | Frank Engel    |
| 1912  | 12-5-1     | .694      | Frank Engel    |
| 1913  | 3-5-1      | .389      | Frank Engel    |
| 1914  | 9-5        | .643      | Alpha Brummage |
| 1915  | 7-8-1      | .469      | Alpha Brummage |
| 1916  | 7-4        | .636      | Bill Tuttle    |
| 1917  | 6-1        | .857      | J.B. Fledge    |
| 1918* | 4-1        | .800      | not available  |
| 1919  | 12-3       | .800      | not available  |
| 1920  | 11-3       | .786      | Andrew Gill    |
| 1921* | 7-5        | .583      | Andrew Gill    |
| 1922  | 7-9        | .438      | Jim Park       |
| 1923  | 4-7        | .364      | C.E. Barger    |
| 1924  | 8-5        | .615      | C.E. Barger    |
| 1925  | 4-9        | .308      | Fred J. Murphy |
| 1926  | 5-5-2      | .500      | Fred J. Murphy |
| 1927  | 7-6        | .462      | John Devereaux |
| 1928  | 7-6-1      | .536      | Fred Major     |
| 1929  | 9-1-1      | .864      | John Devereaux |
| 1930  | 6-5-1      | .542      | John Devereaux |



Keith Madison compiled a school-record 735 wins as Kentucky's skipper from 1979-2003. During his 25-year tenure, UK averaged 29 wins a season and advanced to the NCAA Tournament twice (in 1988 and 1993).

| 1021 | 5-9       | 257     | John Davaragus  |
|------|-----------|---------|-----------------|
| 1931 |           | .357    | John Devereaux  |
| 1932 | no team   |         |                 |
| 1933 | no team   | 001     | 1.1. D          |
| 1934 | 1-10      | .091    | John Devereaux  |
| 1935 | no team   |         |                 |
| 1936 | no team   |         |                 |
| 1937 | no team   |         |                 |
| 1938 | no team   |         |                 |
| 1939 | 5-7       | .417    | Frank Moseley   |
| 1940 | 6-8       | .429    | Frank Moseley   |
| 1941 | 8-11      | .421    | Frank Moseley   |
| 1942 | 7-6       | .538    | Bill Black      |
| 1943 | no team - | World W | Var II          |
| 1944 | no team - | World W | Var II          |
| 1945 | no team - | World W | Var II          |
| 1946 | 1-5       | .167    | Frank Moseley   |
| 1947 | 7-9       | .441    | Harry Lancaster |
| 1948 | 9-7       | .563    | Frank Moseley   |
| 1949 | 15-10     | .600    | Frank Moseley   |
|      |           |         |                 |
| 1950 | 16-7-1    | .688    | Frank Moseley   |
| 1951 | 8-10-1    | .447    | Harry Lancaster |
| 1951 | 8-10-1    | .447    | Harry Lancaster |
| 1951 | 8-10-1    | .447    | Harry Lancaster |
| 1952 | 8-7       | .533    | Harry Lancaster |
| 1953 | 7-11      | .389    | Harry Lancaster |
| 1954 | 9-10      | .474    | Harry Lancaster |
| 1955 | 2-13      | .133    | Harry Lancaster |
| 1956 | 4-18      | .182    | Harry Lancaster |
| 1957 | 6-17      | .250    | Harry Lancaster |
| 1958 | 8-9       | .471    | Harry Lancaster |
| 1959 | 18-8      | .692    | Harry Lancaster |
| 1960 | 18-8      | .692    | Harry Lancaster |
| 1961 | 17-8      | .680    | Harry Lancaster |
| 1962 | 12-7-1    | .625    | Harry Lancaster |
| 1963 | 11-11     | .500    | Harry Lancaster |
| 1964 | 16-7      | .696    | Harry Lancaster |
| 1965 | 12-10     | .545    | Harry Lancaster |
| 1966 | 8-10      | .444    | Abe Shannon     |
|      |           |         | Abe Shannon     |
| 1967 | 14-16     | .467    |                 |
| 1968 | 9-16      | .360    | Abe Shannon     |
| 1969 | 14-18     | .441    | Abe Shannon     |
| 1970 | 8-18      | .296    | Dick Parsons    |
| 1971 | 18-15     | .545    | Dick Parsons    |
| 1972 | 16-10-1   | .611    | Dick Parsons    |
| 1973 | 16-19-1   | .458    | Jordan Horne    |
| 1974 | 21-21     | .500    | Jordan Horne    |
| 1975 | 20-23     | .465    | Jordan Horne    |
| 1976 | 28-18     | .609    | Jordan Horne    |
| 1977 | 22-20     | .524    | Jordan Horne    |
| 1978 | 20-25     | .444    | Jordan Horne    |
| 1979 | 29-18     | .617    | Keith Madison   |
| 1980 | 25-21     | .543    | Keith Madison   |
| 1981 | 38-17-1   | .688    | Keith Madison   |
| 1982 | 21-34     | .382    | Keith Madison   |
| 1983 | 31-14     | .689    | Keith Madison   |
| 1984 | 25-22     | .522    | Keith Madison   |
| 1985 | 28-24     | .538    | Keith Madison   |
|      |           |         |                 |
| 1986 | 25-28     | .472    | Keith Madison   |
| 1987 | 40-15     | .727    | Keith Madison   |

| 1988 | 38-25   | .603 | Keith Madison  |
|------|---------|------|----------------|
| 1989 | 28-25-1 | .528 | Keith Madison  |
| 1990 | 27-29   | .482 | Keith Madison  |
| 1991 | 41-20   | .672 | Keith Madison  |
| 1992 | 33-23   | .589 | Keith Madison  |
| 1993 | 38-23-1 | .621 | Keith Madison  |
| 1994 | 32-25   | .561 | Keith Madison  |
| 1995 | 29-32   | .475 | Keith Madison  |
| 1996 | 35-24   | .593 | Keith Madison  |
| 1997 | 20-34-1 | .373 | Keith Madison  |
| 1998 | 26-31   | .456 | Keith Madison  |
| 1999 | 25-32   | .439 | Keith Madison  |
| 2000 | 38-20-1 | .653 | Keith Madison  |
| 2001 | 22-34   | .393 | Keith Madison  |
| 2002 | 17-36   | .321 | Keith Madison  |
| 2003 | 24-32   | .429 | Keith Madison  |
| 2004 | 24-30   | .444 | John Cohen     |
| 2005 | 29-27   | .518 | John Cohen     |
| 2006 | 44-17   | .721 | John Cohen     |
| 2007 | 34-19-1 | .630 | John Cohen     |
| 2008 | 44-19   | .699 | John Cohen     |
| 2009 | 28-26   | .519 | Gary Henderson |
| 2010 | 31-25   | .554 | Gary Henderson |
| 2011 | 25-30   | .454 | Gary Henderson |
| 2012 | 45-18   | .714 | Gary Henderson |
| 2013 | 30-25   | .545 | Gary Henderson |
| 2014 | 37-25   | .597 | Gary Henderson |
| 2015 | 30-25   | .545 | Gary Henderson |
| 2016 | 32-25   | .561 | Gary Henderson |
|      | _       |      |                |

\*records not complete

| OVERALL RECORD  |                           |           |      |  |
|-----------------|---------------------------|-----------|------|--|
| Coach           | Years                     | Record    | Pct. |  |
| G.L. Byroade    | 1                         | 9-4       | .692 |  |
| A.A Gordon      | 1                         | 7-10-1    | .417 |  |
| W.C. Kelly      | 1                         | 10-8      | .556 |  |
| H.E. Reed       | 1                         | 12-2-1    | .833 |  |
| F.C. Paullin    | 1                         | 12-3      | .800 |  |
| C.M. Leaphart   | 1                         | 12-5-1    | .694 |  |
| Frank Engel     | 3                         | 26-12-2   | .675 |  |
| Alpha Brummage  | 2                         | 16-13-1   | .550 |  |
| Bill Tuttle     | 1                         | 7-4       | .636 |  |
| J.B. Fledge     | 1                         | 6-1       | .857 |  |
| Andrew Gill*    | 2                         | 18-8      | .692 |  |
| Jim Park        | 1                         | 7-9       | .438 |  |
| C.E. Barger     | 2                         | 12-12     | .500 |  |
| Fred J. Murphy  | 2                         | 9-14-2    | .400 |  |
| John Deveraux   | 5                         | 28-31-2   | .475 |  |
| Fred Major      | 1                         | 7-6-1     | .536 |  |
| Frank Moseley   | 7                         | 60-55-1   | .522 |  |
| Bill Black      | 1                         | 7-6       | .538 |  |
| Harry Lancaster | 16                        | 163-163-3 | .500 |  |
| Abe Shannon     | 4                         | 45-60-0   | .429 |  |
| Dick Parsons    | 3                         | 42-43-1   | .494 |  |
| Jordan Horne    | 6                         | 127-126-1 | .502 |  |
| Keith Madison   | 25                        | 735-638-5 | .535 |  |
| John Cohen      | 4                         | 175-112-1 | .610 |  |
| Gary Henderson  | 8                         | 258-199   | .564 |  |
| Nick Mingione   | ick Mingione First Season |           |      |  |







### **SEC HISTORY**

| Year | Champion          | Record | UK      | Place     |
|------|-------------------|--------|---------|-----------|
| 1933 | Georgia           | 8-1    | no team |           |
| 1934 | Alabama           | 13-3   | 0-2     | t8th      |
| 1935 | Alabama           | 8-2    | no team |           |
| 1936 | Alabama           | 7-3-1  | no team |           |
| 1937 | Auburn            | 8-1    | no team |           |
| 1938 | Alabama           | 10-1   | no team |           |
| 1939 | LSU               | 10-2   | 3-3     | t7th      |
| 1940 | Alabama           | 12-1   | 3-5     | 6th       |
| 1941 | Alabama           | 13-2   | 3-10    | 12th      |
| 1942 | Alabama           | 9-1    | 2-4     | t9th      |
| 1943 | LSU               | 11-3   | 1-3     | t7th      |
| 1944 | No season         |        |         |           |
| 1945 | No season         |        |         |           |
| 1946 | LSU               | 10-5   | 0-0     |           |
| 1947 | Alabama           | 11-3   | 4-4     | t5th      |
| 1948 | Mississippi State | 12-5   | 9-7     | 6th       |
| 1949 | Mississippi State | 13-3   | 11-5    | 2nd*      |
| 1950 | Alabama           | 12-4   | 11-2    | 2nd*      |
| 1951 | Tennessee         | 16-1   | 5-9-1   | 10th      |
| 1952 | Florida           | 12-2   | 6-6     | 6th       |
| 1953 | Georgia           | 12-3   | 5-9     | 10th      |
| 1954 | Georgia           | 11-4   | 4-10    | t11th     |
| 1955 | Alabama           | 16-2   | 0-12    | 12th      |
| 1956 | Florida           | 13-3   | 1-12    | 12th      |
| 1957 | Georgia Tech      | 13-3   | 2-14    | 12th      |
| 1958 | Auburn            | 12-3   | 5-4     | t6th      |
| 1959 | Ole Miss          | 10-3   | 9-5     | 4th (E)   |
| 1960 | Ole Miss          | 12-2   | 9-7     | t3rd (E)  |
| 1961 | LSU               | 11-4   | 10-6    | 2nd (E)   |
| 1962 | Florida           | 14-3   | 9-7     | t3rd (E)  |
| 1963 | Auburn            | 15-3   | 8-10    | t4th (E)  |
| 1964 | Ole Miss          | 11-1   | 10-5    | 3rd (E)   |
| 1965 | Mississippi State | 11-4   | 7-7     | 4th (E)   |
| 1966 | Mississippi State | 11-4   | 5-7     | 5th (E)   |
| 1967 | Auburn            | 15-2   | 8-9     | t3rd (E)  |
| 1968 | Alabama           | 10-8   | 6-9     | 5th (E)   |
| 1969 | Ole Miss          | 11-5   | 7-9     | 4th (E)   |
| 1970 | Mississippi State | 11-4   | 2-12    | 6th (E)   |
| 1971 | Mississippi State | 13-5   | 7-8     | 5th (E)   |
| 1972 | Ole Miss          | 15-3   | 4-8     | 5th (E)   |
| 1973 | Vanderbilt        | 11-5   | 4-11    | 6th (E)   |
| 1974 | Vanderbilt        | 11-4   | 6-9     | 5th (E)   |
| 1975 | LSU               | 19-3   | 7-8     | 3rd (E)   |
| 1976 | Auburn            | 12-7   | 15-9    | ^1st (E)* |
| 1977 | Ole Miss          | 15-9   | 10-12   | 4th (E)   |
| 1978 | Auburn            | 15-8   | 6-15    | 5th (E)   |
| 1979 | Mississippi State | 17-2   | 13-11   | 2nd (E)   |
| 1980 | Vanderbilt        | 13-9   | 8-11    | 4th (E)   |
| 1981 | Florida           | 16-7   | 13-9-1  | 2nd (E)   |
| 1982 | Florida           | 14-8   | 6-17    | 5th (E)   |
| 1983 | Alabama           | 14-7   | 6-11    | 4th (E)   |
| 1984 | Florida           | 18-4   | 9-13    | 4th (E)   |
| 1985 | Mississippi State | 16-8   | 10-13   | t3rd (E)  |
| 1986 | LSU               | 22-5   | 7-21    | 10th      |
| 1987 | Mississippi State | 13-13  | 16-11   | 4th       |
| 1988 | Florida           | 21-6   | 18-9    | 2nd       |
| 1989 | Mississippi State | 20-5   | 10-17   | 9th       |
| 1990 | LSU               | 20-7   | 8-18    | 10th      |
| 1991 | LSU               | 19-7   | 13-12   | 6th       |
| 1992 | LSU               | 18-6   | 10-14   | t5th (E)  |
| 1993 | LSU               | 18-8-1 | 14-14-1 | 3rd (E)   |
| 1994 | Tennessee         | 24-5   | 11-14   | 3rd (E)   |
| 1995 | Tennessee         | 22-8   | 10-19   | 5th (E)   |
| 1996 | Alabama           | 20-10  | 15-14   | 3rd (E)   |
|      | Florida           | 20-10  |         |           |
|      | LSU               | 20-10  |         |           |
|      |                   |        |         |           |

| 1997   | LSU               | 22-7   | 10-20     | 5th (E)  |
|--------|-------------------|--------|-----------|----------|
| 1998   | Florida           | 21-8   | 12-18     | 3rd (E)  |
| 1999   | Arkansas          | 22-8   | 13-17     | t2nd (E) |
| 2000   | South Carolina    | 25-5   | 12-16-1   | 4th (E)  |
| 2001   | South Carolina    | 20-10  | 7-23      | 6th (E)  |
| 2002   | South Carolina    | 21-8   | 6-24      | 6th (E)  |
| 2003   | LSU               | 20-9-1 | 9-20      | 6th (E)  |
| 2004   | Arkansas          | 19-11  | 7-23      | 6th (E)  |
|        | Georgia           | 19-11  |           |          |
| 2005   | Florida           | 20-10  | 7-22      | 6th (E)  |
| 2006   | Kentucky          | 20-10  | 20-10     | 1st      |
|        | Alabama           | 20-10  |           |          |
| 2007   | Vanderbilt        | 22-8   | 13-16-1   | 5th (E)  |
| 2008   | Georgia           | 20-9-1 | 16-14     | 3rd (E)  |
| 2009   | LSU               | 20-10  | 12-18     | 5th (E)  |
|        | Ole Miss          | 20-10  |           |          |
| 2010   | Florida           | 22-8   | 13-17     | 4th (E)  |
| 2011   | Florida           | 22-8   | 8-22      | 4th (E)  |
|        | South Carolina    | 22-8   |           |          |
|        | Vanderbilt        | 22-8   |           |          |
| 2012   | LSU               | 19-11  | 18-12     | 3rd (E)  |
| 2013   | Vanderbilt        | 26-3   | 11-19     | 4th (E)  |
| 2014   | Florida           | 21-9   | 14-16     | 4th (E)  |
| 2015   | LSU               | 21-8   | 14-15     | 4th (E)  |
| 2016   | Mississippi State | 21-9   | 15-15     | 4th (E)  |
| Totals |                   |        | 690-922-8 | (.428)   |
|        |                   |        |           |          |

**Notes:** The SEC was split into two divisions from 1959-85 and 1992-present. From 1948-50 and 1953-76, the division leaders met in a playoff for the SEC Championship. From 1977-87, the SEC Tournament champion was declared the SEC Champion.\* denotes lost in SEC Championship playoff

#### **KENTUCKY IN SEC CHAMPIONSHIP SERIES**

#### 1949 - Lost to Mississippi State, 3-1

- May 27 Mississippi State 6, Kentucky 3 (Starkville, Miss.)
- May 28 Mississippi State 7, Kentucky 2 (Starkville, Miss.)
- May 31 Kentucky 4, Mississippi State 3 (Lexington, Ky.)
- June 1 Mississippi State 7, Kentucky 5 (Lexington, Ky.)

#### 1950 - Lost to Alabama, 3-1

- May 22 Alabama 4, Kentucky 1 (Tuscaloosa, Ala.)
- May 23 Alabama 13, Kentucky 0 (Tuscaloosa, Ala.)
- May 26 Kentucky 14, Alabama 3 (Lexington, Ky.)
- May 27 Alabama 9, Kentucky 1 (Lexington, Ky.)

### 1976 - Def. Tennessee, 1-0 (Eastern Division playoff)

May 10 Kentucky 8, Tennessee 5 (Knoxville, Tenn.)

#### 1976 - Lost to Auburn, 2-1

- May 16 Kentucky 7, Auburn 6
- May 16 Auburn 6, Kentucky 0
- May 17 Auburn 14, Kentucky 6

<sup>^</sup> denotes won SEC Eastern Division playoff



### **UK POSTSEASON HISTORY**

#### **SEC TOURNAMENT RESULTS**

Appearances: 16 Best finish (current format): t3rd (2012, 2014)

Overall record: 21-32 (.396)

#### 1979

East No 2 seed Starkville, Miss. • May 11-13 Mississippi State 6, Kentucky 5 Florida 7, Kentucky 1

#### 1981

East No. 2 seed
Starkville, Miss. • May 15-17
Miss. State 3, Kentucky 2
Kentucky 3, Alabama 2
Kentucky 3, Miss. State 2
Florida 11, Kentucky 5

#### 1987

No. 4 seed Athens, Ga. • May 14-17 Kentucky 5, Florida 4 Aub. 5, Kentucky 4 (10 innings) LSU 4, Kentucky 1

#### 1988

No. 2 seed Starkville, Miss. • May 12-15 Kentucky 9, LSU 7 Mississippi State 6, Kentucky 5 Georgia 5, Kentucky 4 (11 innings)

#### 1991

No. 6 seed

Baton Rouge, La. • May 16-19

LSU 8, Kentucky 7

Auburn 8, Kentucky 5

#### 1993

No. 3 seed Eastern Division Tournament Columbia, S.C. • May 20-23 Kentucky 7, Florida 1 Kentucky 9, Tennessee 7 Kentucky 13, Georgia 3 Tennessee 7, Kentucky 6 Tennessee 6, Kentucky 4

#### 1994

No. 4 seed
Eastern Division Tournament
Lexington, Ky. • May 18-21
Kentucky 6, South Carolina 5
Georgia 17, Kentucky 5
Vanderbilt 15, Kentucky 6

#### 1995

No. 5 seed
Eastern Division Tournament
Knoxville, Tenn. • May 18-21
Kentucky 6, South Carolina 2
Kentucky 9, Georgia 8
Kentucky 9, Vanderbilt 6
Tennessee 22, Kentucky 5
Tennessee 7, Kentucky 2

#### 1996

No. 6 seed

Birmingham, Ala. • May 15-19

Kentucky 7, Arkansas 5

Alabama 3, Kentucky 2

Kentucky 4, Miss. State 1

Alabama 16, Kentucky 8

#### 1998

No. 8 seed. Birmingham, Ala. • May 13-17 Florida 6, Kentucky 4 Alabama 8, Kentucky 3

#### 1999

No. 8 seed

Birmingham, Ala. • May 19-23

Arkansas 6, Kentucky 4

LSU 10, Kentucky 0

#### 2000

No. 8 seed Birmingham, Ala. • May 17-21 Kentucky 6, South Carolina 4 Florida 8, Kentucky 7 South Carolina 12, Kentucky 5

#### 2006

No. 2 seed Birmingham, Ala. • May 24-28 South Carolina 4, Kentucky 2 Georgia 16, Kentucky 10

#### 2008

No. 4 seed Birmingham, Ala. • May 21-25 Kentucky 9, Alabama 3 Ole Miss 8, Kentucky 7 Alabama 13, Kentucky 4

#### 2012

No. 4 seed Birmingham, Ala. • May 22-27 Kentucky 2, Ole Miss 0 Kentucky 5, Mississippi State 1 Miss. State 2, Kentucky 1

#### 2013

No. 9 seed

Birmingham, Ala. • May 21-26
Ole Miss 4, Kentucky 1

#### 2014

No. 9 seed Birmingham, Ala. • May 20-25 Kentucky 7, Alabama 1 Kentucky 4, Florida 2 Kentucky 7, Miss. State 6 (12 innings) Florida 6, Kentucky 5

#### 2015

No. 8 seed Birmingham, Ala. • May 19-24 Auburn 6, Kentucky 3

#### 2016

No. 8 seed Birmingham, Ala. • May 24-29 Alabama 5, Kentucky 2

#### **NCAA TOURNAMENT**

Appearances: eight Best finish:

Regional runner-up (1988, 2006, 2008, 2012, 2014)

**Overall record:** 14-16 (.467)

#### 1949-District III

at Charlotte, N.C. Wake Forest 5, Kentucky 3 Kentucky 2, Richmond 0 Kentucky 2, Mississippi State 0 Wake Forest 8, Kentucky 0

#### 1950-District III

at Kannapolis, N.C. Wake Forest 9, Kentucky 4 Kentucky 4, Clemson 2 Wake Forest 9, Kentucky 2

#### 1988–Northeast Regional

at New Britain, Conn.
Kentucky 6, Rutgers 2
Kentucky 12, St. John's 5
Kentucky 8, Clemson 7
Stanford 6, Kentucky 5
Stanford 16, Kentucky 2

#### 1993-Central Regional II

at Austin, TexasSouthern Cal. 7, Kentucky 1Texas 8, Kentucky 3

#### 2006–Lexington Regional II

at Lexington, Ky.
Ball State 3, Kentucky 1
Kentucky 10, Notre Dame 4
Kentucky 12, Ball State 9
Coll. of Charleston 7, Kentucky 4

#### **2008-Ann Arbor Regional**

at Ann Arbor, Mich. Michigan 7, Kentucky 5 Kentucky 4, E. Michigan 3 Kentucky 12, Michigan 6 Arizona 5, Kentucky 3

#### 2012-Gary Regional

at Gary, Ind. (hosted by Purdue) Kent State 7, Kentucky 6 (21 innings) Kentucky 8, Valparaiso 1 Kentucky 6, Purdue 3 Kent State 3, Kentucky 2

#### 2014–Louisville Regional

at Louisville, Ky.
Kansas 10, Kentucky 6
Kentucky 4, Kent State 2
Kentucky 8, Kansas 3
Louisville 4, Kentucky 1

#### **SEC TOURNAMENT FORMATS**

#### 1977-86

Top two teams from each division earned bids in a double-elimination draw. East No. 1 faced West No. 2 and West No. 1 faced East No. 2 in first round.

#### 1987-92

Top six teams overall earned bids in a double-elmination draw.

#### 1993-95

Each division played its own tournament with all six teams earning bids in a six-team double-elimination draw.

#### 1996-97

Nos. 5-8 squared off in two playin games to earn final two spots in six-team double-elimination draw. The top four seeds were awarded automatic bids.

#### 1998-2011

Top eight teams overall earn bids into two four-team double-elimination draws. First-round match ups include No. 1 vs. No. 8 and No. 4 vs. No. 5 in one group with No. 2 vs. No. 7 and No. 3 vs. No. 6 in the other. There is a championship game between the winner

of each group.

#### 2012

Top 10 teams overall earn bids into the field, with the division winners earning the No. 1-2.

#### 2013-16

Top 12 teams overall earn bids into the field. Seeds 5-12 meet in a single-elimination format on Tuesday, followed by traditional double-elimination play Wednesday-Friday. The tournament will return to single elimination on Saturday.

## \*\*\*\*\*\*\*\*\*

### **ALL-AMERICAN SAWYER CARROLL**

OF/1B • 6-4 • 210 Henryetta, Okla. (Seminole CC)

- Third round draft pick in 2008 (Padres)
- 2008 First Team All-America (Rivals.com)
- 2008 First Team All-America (Louisville Slugger)
- 2008 First Team All-America (Baseball America)
- 2008 First Team All-America (NCBWA)
- 2008 First Team All-SEC (Coaches)
- 2008 All-SEC Tournament Team
- 2008 Dick Howser Semifinalist
- 2008 Brooks Wallace Semifinalist
- 2008 USA Baseball Golden Spikes Semifinalist
- SEC Player of the Week (March 5, 2008)
- CBN National Hitter of the Week (March 5, 2008)
- 19th round draft pick in 2007 (Nationals)

#### 2008

The first consensus first-team All-American in program history ... Alltime leader in career batting average, hitting .386 in two seasons with the Wildcats ... Ranks in the top-10 in career doubles and RBI with 45 and 139 respectfully ... Ranks sixth all time in career slugging percentage with .656 mark ... His .483 on-base percentage is good for second all time in career on-base percentage ... His SEC-leading .419 batting average is the highest in the SEC since 2001 ... Started 62 games for Kentucky, good for a tie for fourth place in most games started in a single season ... Also played in 63 games, which ties the single season games played record ... His .419 batting average is good for fifth all time at UK in a single season ... Finished second on the single season hit list with 98 ... Tied for eight in most home runs in a single season with 19 ... Hold the record for most RBI in a single season with 83 ... Ranks second all-time in slugging percentage in a single season ... Tied for fifth in on-base percentage for a single season ... Had a .377 batting average in the SEC with nine homers and a team leading 37 RBI ... Crushed non-conference pitching posting a .458 batting average with 10 home runs and 46 RBI ... Loved hitting at Cliff Hagan Stadium hitting an impressive .477 at home games gathering in 53 RBI and posting a slugging percentage of .836 ... Hit .462 in games that Kentucky won with 72 RBI and a .899 slugging percentage ... Hit .417 in the SEC Tournament with two doubles, a triple and a .750 slugging percentage ... Had a great NCAA Tournament hitting .462 with three homers, five RBI and an incredible 1.231 slugging percentage ... Hit .833 with the bases loaded recording 27 two-out RBI ... Had 31 multiple hit games recording two hits 20 times, three hits 10 times and four hits once ... Recorded a 16-game hitting streak ... Hit .475 with runners in scoring position with 38 hits ... Hit a impressive .731 with a runner on third and least than two outs ... When hitting in the cleanup spot for the Wildcats he hit .453 with a slugging percentage of .787 ... His best SEC weekend of the season came on the last weekend of the regular season when the Wildcats took two game out of three against Mississippi when he went 7-for-12 with eight RBI scoring five runs.

#### 2007

Reached safely in 51 of Kentucky's 54 games ... Saw time at first base, designated hitter, and right field this season ... Ranked second on the team in RBI with 56, including six game-winning RBI ... Third on the team in batting average, reaching at a .350 clip ... Started all 54 games ... Tallied the second most hits on the team, reaching with a hit 75 times ... Led the SEC in doubles with 23 two-baggers ... Ripped two triples and three home runs ... Slugged for a .519 percentage and reached base at a .449 clip ... Stole 4-of-7 bases and fielded for a .980 percentage ... Incredibly disciplined at the plate, drawing 39 walks and striking out a team-low 25 times ... With runners in scoring posi-

tion, reached for a .394 (52-for-132) average ... Hit .394 (13-for-33) as a leadoff hitter ... Led the team with a staggering .806 (25-for-31) batting average with runners on third and less than two out ... Tallied 10 two-out RBI ... Struck out looking only 12 times ... Had a teamhigh tying 24 multi-hit games, 20 multi-RBI games, and an 11-game hit streak ... Began his UK career with a six-game hit streak, driving in RBI in his first five games ... Doubled twice in a game four times ... Drew three walks in a game twice ... Got intentionally walked for the first two times of his career against Georgia ... Went 3-for-3 with four RBI, two walks, and two doubles in a win against UT Martin ... In the series finale win against No. 1 Vanderbilt, Carroll went 2-for-2, with two runs scored, two RBI, and one walk ... Went hitless in only five SEC games ... In a win over Louisville, Carroll batted 3-for-4 with two RBI, two runs scored, and a walk ... Had a three-hit game eight times ... Had a hit in every game against LSU, Vanderbilt, Florida, Georgia, and Auburn ... Carroll broke through with a home run in front of over 10,000 fans at Mississippi State (off Josh Johnson), a towering shot over the right field lounge ... Hit final two home runs of the season at Florida (off Bryan Augenstein) and against No. 1 Vanderbilt (off Cody Crowell) ... Had the most success in the second and fifth inning, as Carroll batted .563 (9-for-16, 6 R, 7 RBI, 2 2B, 1 3B) in the second and .474 (9-for-19, 8 R, 9 RBI, 5 2B, 1 HR) in the fifth inning ... Best SEC series of the season came against Mississippi State, where Carroll batted 6-for-12, with three runs, two doubles, one homer, four RBI, and two walks.



## \*\*\*\*\*\*

# WE ARE **T**.



### **ALL-AMERICAN SEAN COUGHLIN**

C•6-1•215 Morrison, Colo. (Central Arizona)

- 13th round draft pick in 2007 (Diamondbacks)
- 2007 NCBWA First-Team All-American
- 2007 ABCA All-South District team
- SEC Player of the Week (March 4, 2007)
- Drafted in the 42nd Round of the 2006 MLB Draft (Diamondbacks)
- SEC Player of the Week (March 6/April 10, 2006)
- Drafted in the 32nd Round of the 2004 MLB Draft (Pirates)



#### 2007

Senior leader and first-team All-America (NCBWA) catcher ... Named second-team catcher of the ABCA All-South Region team ... Led UK with  $13\ home\ runs\ and\ 73\ RBI\dots$  Batted for a .344 average and a .620 slugging percentage ... Doubled 16 times and ripped his first three career triples ... 73 RBI ranks second all-time in UK single season history, just four shy of the school record, set by Ryan Strieby in 2006 ... Started all 54 games, seeing time as the catcher (37 starts) and as the designated hitter (17 starts) ... Led the team in at bats with 221 ... Committed only four errors on the season, good for a .985 fielding percentage ... Ran up a team-high 17-game hit streak ... During 17-game hit streak, batted 35-for-74 (.473) ... Tallied three five-RBI games, including a five-RBI game against Georgia on Sunday ... Led team with 24 multi-hit games, notching two four hit games and four three hit performances ... Also paced club with 21 multi-RBI games and a team-high 29 two-out RBI ... Batted 7-for-14 with bases loaded, including one grand slam against Georgia on Sunday ... With runners on third and less than two out, Coughlin hit for an excellent .646 (20-for-31) average ... Threw out six would-be base stealers ... Began season riding a six-game hit streak ... Drew three walks in a game against Georgia, part of a season total of 33 walks ... Earned SEC Player of the Week for the week of February 27-March 4 after batting .500 (9-for-18), driving in 12 runs, scoring nine times, and reaching on seven extra-base hits ... Hit two home runs on Friday night at Florida, part of a 2-for-3 day ... Was intentionally walked a team-high three times.

#### 2006

Powerful left-handed hitting backstop, finished season batting .325 ... Third on the team with 17 home runs, which led all SEC catchers ... His 55 RBI and .640 slugging percentage were also best among league backstops ... Solid defensively, fielding with a .973 clip ... Started 53 games and appeared in 58 ... Has homered at least once in seven consecutive series ... Named SEC Player of the Week after hitting three home runs and driving in five in series sweep of Northwestern ... Slugged 1.500 that weekend ... Hit .727 with four doubles, a home run and seven RBI against Florida to earn second SEC Player of the Week award ... Had a hit in eight straight at bats against the Gators ... Scored game-winning run in ninth inning of game one win over Florida ... Launched game-tying home run in seventh inning of SEC Championship clinching game at Georgia ... Started strong going 3-for-4 with two RBI in the first game of season ... Homered twice in a game on two occasions (Northwestern, Mississippi State) ... Hit three home runs in sweep of Mississippi State ... Typically batted third or fourth in the lineup ... Blasted home run against South Carolina in game one of the SEC Tournament ... Selected in the 42nd round by the Arizona Diamondbacks in the 2006 MLB draft.

#### Junior College

Played for Clint Meyers at Central Arizona College in a wood bat league ... Batted .338 with five home runs and 37 RBIs as a sophomore ... Slugged .514 and reached base at a .412 clip ... Led team in homers, RBIs and slugging ... As a freshman, led team to conference and Region I championships.

#### High School

Played for coach Brad Madden at Golden High School ... Captained team to Class 4A state championship as a senior after reaching final four each of two previous seasons ... Earned first-team all-state honors as a junior and senior while garnering all-conference honors in final three seasons ... Was invited to play in "Best of the West" as a junior and in the World Wood Bat Tournament as a senior ... Holds Golden HS school record with a career .529 batting average ... Drafted out of high school in the 32nd round by the Pittsburgh Pirates ... Also played golf, lettering two years.



## **ALL-AMERICAN COLLIN COWGILL**

OF • 5-9 • 195 Lexington, Ky. (Henry Clay HS)

- Fifth round draft pick in 2008 (Diamondbacks)
- 2008 First Team All-America (NCBWA)
- 2008 Second Team All-America (Rivals.com)
- 2008 Second Team All-America (Baseball America)
- 2008 CoSIDA Academic All-American
- 2008 First Team All-SEC (Coaches)
- 2008 All-SEC Defensive Team
- SEC Player of the Week (April 7, 2008)
- 2008 Dick Howser Trophy Semifinalist
- Coca-Cola Classic MVP
- 2008 Wallace Award Watch List
- 29th round draft pick in 2007 (Athletics)
- 2007 Cape Cod League All-Star
- 2006 ABCA All-South Region
- 2006 CoSIDA Academic All-American
- SEC Academic Honor Roll (2006,07)
- SEC Freshmen Academic Honor Roll (2005)

#### 2008

Finished in the top-12 in several categories in the SEC, including ninth in batting average, fifth in slugging percentage, sixth in on-base percentage, second in runs scored, 11th in RBI, tied for fifth in home runs, tied for eight in total bases and fourth in stolen bases ... Tied for first on the UK single season games played and games started list with 63 ... His 80 runs scored shatters the single season record of 74 ... Tied for eighth on the single season home run list with 19 ... Seventh place on the total bases list with an impressive 160 total bases ... Tied for second place on the single season walks list with 49 walks ... Places in the top ten for on-base percentage in a single season ... Ranks fourth on Kentucky career runs scored list with 166 runs ... His 37 homers in his career is good for a tie for third on the career records list .. Places ninth with 140 RBI on the most RBI in a career ... Showed great discipline at the plate during his career at Kentucky by walking 116 times in his career good for third all-time in Kentucky history ... Seventh on the career on-base percentage list with an .441 mark during his career ... Recorded 11 sacrifice flies during his career which places him in a tie for fourth place on the career records list ... Led the team in stolen bases with 23 in just 27 attempts ... Posted a .333 batting average in SEC play with 36 hits, five doubles, eight home runs and 25 RBI ... Posted a team high on-base percentage in SEC play with a .493 mark ... Stole eight bases for the Wildcats during SEC play, also a team high ... Hit .384 in non-conference games with 48 hits, 10 doubles, two triples, 11 homers and 35 RBI ... Stole 15 bases in non-conference games on 15 attempts ... Hit extremely well at Cliff Hagan Stadium posting a .395 batting average with 49 runs scored and 11 home runs ... Hit 16 home runs rounding in 52 RBI with a .418 batting average in games Kentucky won last season ... Best month came in April where he hit .394 posting eight homers and 16 RBI ... Hit .375 with six hits, one of which was a home run in the NCAA Tournament ... Was an inning-starter for the Wildcats with a .579 batting average when leading off an inning ... Had a .407 batting average with two outs ... Hit an impressive .750 with the bases loaded ... Recorded 22 twoout RBI on the season ... Longest hitting streak of the year was 11 games ... Had 24 multi-hit games, including 16 games with two hits and eight games with three hits ... Also had 12 multi-RBI games with two RBI in three games, three RBI in five games and four RBI in four games ... Kentucky was 18-6 in games that Cowgill hit cleanup ... Best SEC weekend of the year came at home against Mississippi State where he recorded six hits, five RBI and six runs scored ... Named National Player of the Week after belting four homers and hitting for a .696 average (9-for-13), reaching base safely in 16 of 20 appearances ... Named Coca-Cola Classic MVP, first-team All-SEC, first-team All-America.

#### 2007

Redshirted season.

#### 2006

The No. 2 batter in the order all season long ... Finished season ranked second on the team in runs scored and RBI with 62 and 61, respectively ... Fourth on team with 16 home runs ... Ranked tied for seventh place in UK single season record books with 61 RBI in 2006 ... Batted .298 for the year ... Kentucky's most clutch performer at the plate with an astounding .380 batting average with two outs ... Opened season with nine game hitting streak ... Doubled twice against Cleveland State ... Homered in three straight series and six of last eight, including two at Georgia ... Tied for second on the team with eight sacrifices ... Drew 41 walks en route to a .426 on-base percentage ... Ranked in the top 10 in the SEC in both on-base and slugging ... One of only three league players to bat at least .300 with 15 home runs, 50 RBI and 50 runs scored ... Younger brother Michael Cowgill, ranked second in the nation with 23 homers at James Madison before being drafted in the 2006 MLB Draft ... Kentucky's most improved player after batting just .200 with two home runs a year ago ... Possesses great speed, swiping six bases in 10 attempts ... Hit a home run in SEC Tournament vs. Georgia.

#### 2005

Started 31 games and played in 41 ... Started 21 games in the outfield and 10 at designated hitter ... Batted .200 with a pair of home runs and 19 RBI ... Both homers came in clutch situations in SEC play ... First was a three-run shot and tied the game at Alabama ... Second was a grand slam that broke a tie in the eighth at South Carolina ... Drove in a career-high five against the Gamecocks ... Had four multi-hit and two multi-RBI games ... Showed patience at the plate with 26 walks ... Committed just one error in the field.



## \*\*\*\*\*\*\*\*\*\*

### **ALL-AMERICAN RYAN STRIEBY**

1B • 6-6 • 225 Brier, Wash. (Edmonds CC)

- Fourth round draft pick in 2006 (Tigers)
- 2006 SEC Player of the Year
- 2006 NCBWA District III Player of the Year
- 2006 First-team All-American (Baseball America)
- 2006 NCBWA First-Team All-American
- 2006 All-American (College Baseball Foundation)
- 2006 Second-team All-American (Pro-Line Cap)
- 2006 First-team All-American (Louisville Slugger)
- 2006 First-Team All-SEC
- 2006 ABCA All-South District team
- 2006 SEC Player of the Week (May 20)



#### 2006

Mr. Everything for Kentucky in 2006, earning SEC Player of the Year while starting all 61 games ... Led team in doubles (22), home runs (20), RBI (77), total bases (164), on-base percentage (.473) and slugging (.704) ... Ranks in the school single-season record books in each category, including setting the school mark with 77 RBI ... First in SEC in RBI, slugging, on-base and doubles while ranking third in homers and seventh in runs scored ... Hit game-winning three-run homer in eighth inning against South Carolina ... Followed that up a week later with game-winning homer in eighth inning at Vanderbilt that landed on top of Memorial Gym ... Named SEC Player of the Week after leading UK to series win over LSU with a home run and five RBI ... Hit at least two home runs in four of final six SEC series ... Leads team with 23 multiple-RBI games ... Had home run streaks in three games and five games ... Hit two home runs against Morehead State ... Recorded four or more RBI in seven games ... Went 9-for-14 with seven RBI in series with North Dakota State ... Hit by three pitches vs. Xavier ... Doubled twice in four games ... Hit at least .350 in five of 10 SEC series ... Finished SEC Tournament 4-for-9 with one home run and one double ... Fourth round draft choice by the Detroit Tigers in the 2006 MLB draft.



# WE ARE K





#### **#18 • AJ Reed**

6-4 • 240 • L/L • LHP/1B Terre Haute, Ind. (Terre Haute South)

- 2nd round pick in 2014 MLB Draft (Astros)
- 2014 Golden Spikes Award

(From USA Baseball to Nation's Top Amateur Player)

- 2014 Dick Howser Trophy (NCBWA)
- 2014 Baseball America College Player of the Year
- 2014 Perfect Game USA National Player of the Year
- 2014 ABCA National Player of the Year
- 2014 Collegiate Baseball/Louisville Slugger

National Player of the Year

- 2014 John Olerud Trophy (College Baseball Hall of Fame)
- 2014 SEC Player of the Year (coaches)
- 2014 SEC Male Athlete of the Year (SEC ADs)
- 2014 Baseball America first-team All-America
- 2014 NCBWA first-team All-America
- 2014 Collegiate Baseball/Louisville Slugger first-team All-America
- 2014 Perfect Game USA first-team All-America
- 2014 ABCA first-team All-America
- 2014 NCBWA District III Player of the Year
- 2014 first-team All-SEC DH (coaches)
- SEC Pitcher of the Week (5/19/14)
- NCBWA National Hitter of the Week (4/8/14)
- Louisville Slugger National Player of the Week (4/7/14)
- SEC Player of the Week (4/7/14)
- NCBWA National Hitter of the Week (2/26/14)
- SEC Player of the Week (2/24/14)
- Louisville Slugger National Player of the Week (2/24/14)
- 2013 USA Collegiate National Team trial roster
- SEC Academic Honor Roll (2013)
- 2013 first-team All-SEC DH (coaches)
- NCBWA National Hitter of the Week (3/5/13)
- SEC Player of the Week (3/4/13)
- Louisville Slugger National Player of the Week (3/4/13)
- 2012 No. 34 prospect in the Cape Cod League (Perfect Game)
- 2012 All-SEC Freshman DH and 1B (coaches)
- 2012 Baseball America first-team Freshman All-America
- 2012 Louisville Slugger first-team Freshman All-America
- 2012 NCBWA first-team Freshman All-America
- 2012 Perfect Game USA first-team Freshman All-America
- 2012 John Olerud Two-Way Player of the Year semifinalist
- SEC Freshman of the Week (4/2/12)
- College Baseball Hall of Fame National All-Star Lineup (4/2/12)
- 25th round draft pick in 2011 MLB Draft (Mets)

#### 2014

Became the third unanimous national player of the year in SEC history (David Price, 2007; Dave Magadan, 1983), sweeping every national award given, earning consensus first-team All-America honors ... Had arguably the second-best individual season in the history of college baseball, with only John Olerud's final season

at Washington State making a case for competition ... Led the NCAA in homers (23), slugging (.735) and OPS (1.211) ... Hit more homers than 185 teams hit in college baseball, including more homers than six SEC schools ... Belted 15 homers in SEC play alone, more than three other schools combined to hit in their 30 SEC games ... All 23 homers came in 42 games against weekend opponents, not homering in midweek action during the year ... 23 homers ties a UK single-season record, equaling him with John Wilson (1999) and Jeff Abbott (1994) and marking the most for a UK player in 16 years ... Is the first SEC play to hit 20 or more homers in the BBCOR era and is the sixth player in SEC history to lead the NCAA in homers, joining Bruce Castoria (1981), Eddy Furniss (21996, Matt LaPorta (2005), Gordon Beckham (2008) and Matt Clark (2008) ... Became the first player in SEC history to lead the conference in homers and pitching victories ... Hit .336 (75-for-223) with 60 runs, 18 doubles, one triple, 23 homers and 73 RBI, owning a 49-48 walk-strikeout ratio and getting plunked by 14 pitches ... Had a .735 slugging and a .476 on-base percentage ... 73 RBI marked the third-most in UK season history ... In UK single-season history, ranked first in homers, second in pitching wins, second in walks (49), third in RBI, fifth in total bases (164), sixth in slugging, 13th in on-base percentage, and third in innings pitched (112) and third in starts (16) ... In UK career history, finished ranked second in homers (40) and RBI (168), third in ERA (2.83), 10th in wins (19) and 11th in innings pitched (248.0). Also ranked eighth in total bases (356), 12th in at-bats (637), 12th in walks (99), 11th in sac flies (nine) and 10th in hit by pitches (26) ... Finished just shy of the second triple-crown in SEC history, and the first since Rafael Palmerio (1984), leading the league in homers and RBI and ending the regular season .0002 points shy in average ... Hit 12 of his 23 homers away from the short porch at Cliff Hagan Stadium, with 17 homers going out to leftfield, left-center, centerfield or right-centerfield ... Hit a homer and earned a win on the mound a nation-leading four times, belting six homers in his 16 pitching starts ... Picked up pitching victories over No. 1 Virginia, No. 1 South Carolina, No. 5 Vanderbilt, No. 12 Florida, No. 23 Alabama, at Texas A&M, at Tennessee, vs. Auburn, at Georgia and vs. Kent State in the NCAA Tournament ... Worked his first career complete game in a 4-2 comeback win over Kent State in an elimination game in the NCAA Tournament ... Homered in three consecutive SEC games twice, including a school-record streak of five consecutive league games ... Hit homers in consecutive games six times and had three two-homer games ... Became the first player in school history to hit two homers in a single inning, with his second homer of a big inning vs. St. Joseph's going as a grand slam, with Reed also getting the win on the mound ... Struck out a career-high 10 in a win over Missouri ... Worked 12 quality starts in 16 starting assignments, working at least six innings in 13 starts and at least seven innings in 12 starts ... Made 31 consecutive series-opening, or SEC/NCAA Tournament, starts on the mound ... In his 16 starts on the mound in 2014, hit .462/.588/.962, with eight doubles, six homers and 22 RBI, owning an 11-6 walk-strikeout ratio ... Reached base safely in 57 of 62 games ... Hit .294 (35-for-119) with two strikes, .352 with runners on base and .377 with runners in scoring position ... Led UK with 29 two-out hits and 26 twoout RBI, batting .387 with two outs ... Tied his career highs with

## \*\*\*\*\*\*\*

# WE ARE 👯

\*\*\*\*\*\*\*\*\*

a six RBI game and two four-hit games, finishing with 19 multi-hit and 21 multi-RBI games ... In the SEC stats, ranked as the leader in slugging (.735), on-base percentage (.476), RBI (73), homers (23), total bases (164), walks (49) and pitching wins (12) ... Also ranked sixth in the SEC in average (.336), fourth in runs (60), 14th in hits (75), sixth in doubles (18), eighth in HBP (14), sixth in ERA (2.09), fourth in innings pitched (112.0), 11th in strikeouts (71) and fifth in starts (16) ... In 30 SEC games, hit .372 (42-for-113) with 31 runs, eight doubles, 15 homers and 37 RBI, with a .841 slugging and a .486 on-base percentage ... On the mound in SEC play, had a 7-2 record and a 2.38 ERA in 10 starts, tossing 72 innings, allowing 65 hits and 18 walks, striking out 52 ... Hit .300 (33-for-110) in 32 non-SEC games, with 10 doubles, eight homers and 36 RBI, going 5-0 with a 1.58 ERA in his six non-SEC pitching starts ... Started 11 games on the mound vs. SEC foes, going 8-2 with a 2.34 ERA ... Hit .357 in his 34 total games vs. SEC opponents, with 11 doubles, 15 homers and 37 RBI ... In 29 home games, hit .371 (36-for-97) with 33 runs, eight doubles, one triple, 11 homer and 35 RBI, going 4-1 with a 2.68 ERA in his seven starts at Cliff Hagan Stadium ... On the road, hit .333 (28for-84) in 21 games, with five doubles, eight homers and 26 RBI, owning a 4-1 record and a 1.62 ERA in his five road pitching starts ... Made four pitching starts in neutral-site games, going 4-0 with a 1.73 ERA, also hitting four homers with five doubles and 12 RBI in 12 neutral-site games at the plate ... Led UK with a .386 average (51-for-132) in games UK won, with 15 doubles, 15 homers and 49 RBI ... In his 12 pitching wins, had a 1.55 ERA in 87 innings, allowing just 70 hits and 21 walks ... Pitched in four games that UK lost, going 0-2 with a 3.96 ERA in 25 innings ... Hit .264 in the 25 games UK lost, with eight homers and 24 RBI ... Hit .347 with 16 homers in day games, going 5-0 with a 1.58 ERA in his six day starts ... Was 7-2 with a 2.38 ERA in his 10 starts at night, hitting .316 with seven homers and 23 RBI in night games ... In nine February games, hit .417 with six homers and 17 RBI, going 3-0 with a 1.00 ERA in his three February starts ... In March, hit .323 (20-for-62) with three homers and 16 RBI in 19 games, going 2-1 with a 2.90 ERA in his four pitching starts in March ... In 16 April games, hit .400 (26-for-65) with seven doubles, 10 homers and 26 RBI ... On the mound in April, went 2-1 with a 2.52 ERA in four pitching starts ... In May, hit .259 (14-for-54) with six doubles, four homers and 12 RBI, going 5-0 with a 1.66 ERA in his five May pitching starts ... Had six homers in his first 10 games, eight homers in his first 15 games and nine homers through 20 games played ... Was 5-1 with a 2.25 ERA in his six starts vs. top-25 foes, hitting six homers with 12 RBI in 21 games vs. top-25 foes ... Was 3-0 with a 2.57 ERA vs. top-10 teams, with wins over No. 1 Virginia, No. 1 South Carolina, No. 5 Vanderbilt ... In SEC series openers, when he was also the starting pitcher, hit .462 (18-for-39) with five doubles, five homers and 14 RBI ... Finished with 19 multi-hit games and 21 multi-RBI games ... Set a program record with 83.12 runs created, sporting a 1.18 WHIP (walks+hits/ innings pitched) ... Hit .313 (15-for-48) in games playing first base and .293 (36-for-123) in games as the DH, with 12 homers ... Hit No. 3 36 times in the order and No. 4 26 times ... Started the summer with the Harwich Mariners in the Cape Cod League, before switching over to the USA National Team's trials ... After narrowly missing the USA National Team final 22-man roster,



moved back to the Harwich Mariners ... Played in 20 games at the plate in the Cape,

batting .224 (15-for-67) with four runs, five doubles, one triple, two homers and 12 RBI ... Sported a 6-23 walk-strikeout ratio and a .583 slugging percentage ... On the mound, went 1-2 with a 3.60 ERA in five starts, tossing 25 innings, allowing 22 hits and seven walks, striking out 21 ... Worked six one-run innings in his CCBL summer debut on June 15 ... Did not appear regularly in the everyday lineup until August in the CCBL ... Had a great trial run with the USA National Team, batting .364 in five games with two starts (4-for-11) with a double and three RBI ... Drew two walks and struck out four times ... Made one start on the mound for USA, working five shutout, one-hit innings, walking one and striking out five, allowing just a single and a .059 opponent average ... Started the summer with the Harwich Mariners in the Cape Cod League, before switching over to the USA National Team's trials ... After narrowly missing the USA National Team final 22-man roster, moved back to the Harwich Mariners ... Played in 20 games at the plate in the Cape, batting .224 (15-for-67) with four runs, five doubles, one triple, two homers and 12 RBI ... Sported a 6-23 walk-strikeout ratio and a .583 slugging percentage ... On the mound, went 1-2 with a 3.60 ERA in five starts, tossing 25 innings, allowing 22 hits and seven walks, striking out 21 ... Worked six one-run innings in his CCBL summer debut on June 15 ... Did not appear regularly in the everyday lineup until August in the CCBL ... Had a great trial run with the USA National Team, batting .364 in five games with two starts (4-for-11) with a double and three RBI ... Drew two walks and struck out four times ... Made one start on the mound for USA, working five shutout, one-hit innings, walking one and striking out five, allowing just a single and a .059 opponent

## \*\*\*\*\*\*\*\*\*

# WE ARE 👯



average.

#### 2013

Named first-team DH by the SEC coaches ... Played and started all 55 games at the plate, making 14 series-opening starts on the mound ... Batted .280 (60-for-214) with 30 runs, eight doubles, two triples, 13 homers and 52 RBI ... Slugged .519, with a .378 on-base percentage, stealing one base ... Had a 26-41 walk-strikeout ratio, getting plunked by nine pitches and hanging two sac flies ... On the mound, went 2-8 with a 4.04 ERA, tossing 82.1 innings, allowing 100 hits and 15 walks, striking out 52 ...Reached base safely in 48 of 55 games ... In 31 games vs. SEC foes (including SEC Tournament), batted .244 (29-for-119) with four doubles, one triple, six homers and 20 RBI, slugging .445 and working an 11-22 walk-strikeout ratio ... On the mound vs. the SEC, went 0-7 with a 4.35 ERA in 10 starts, working 60 innings, allowing 76 hits and 11 walks, striking out 36 ... Hit .323 (32-for-99) in non-SEC games, with four doubles, one triple, seven homers and 32 RBI ... On the mound vs. non-conference foes, went 2-1 with a 3.22 ERA in four starts, allowing 24 hits and four walks in 22.1 innings ... Hit .291 (34-for-117) at Cliff Hagan Stadium, with nine homers and 30 RBI ... Was 1-3 with a 3.77 ERA in seven starts at home ... Hit .235 (19-for-81) with three homers and 15 RBI on the road, owning a 0-4 record with a 3.90 ERA in five starts on the road ... In games UK won, hit .307 (35-for-114) with



seven homers and 29 RBI, with a 2-0 record and a 1.59 ERA in his six starts ... In games that UK lost, hit .250 (25-for-100) with six homers and 23 RBI, owning an 0-8 record and a 6.33 ERA in his eight starts that UK lost ... Hit .311 with 10 homers in day games with a 2-3 record and a 5.79 ERA in six day game starts ... Batted .228 (18-for-79) in night games, with three homers and 16 RBI, going 0-5 with a 2.90 ERA in eight starts on the mound in night games ... Month-by-month splits: Feb. (.313, 2 HR, 11 RBI; 1-1, 5.79 ERA), March (.352, 4 HR, 17 RBI; 1-2, 1.65 ERA), April (.262, 4 HR, 18 RBI; 0-2, 3.42 ERA), May (.174, HR, 3 RBI; 0-3, 8.64 ERA) ... Had 16 multiple-hit games and 14 multiple-RBI games ... Ran up a season-long nine-game hitting streak and had a streak of 12 straight games reaching safely ... UK went 6-8 in his starts on the mound ... Made 43 starts as the No. 3 hitter and 12 starts at cleanup ... Made 32 starts at first base and 23 starts as the DH ... Batted .292 with 11 homers and 40 RBI at No. 3 in the order and .239 with two homers and 12 RBI at cleanup ... Belted homers against Kansas State closer Tanner Witt, Murray State, Akron, Xavier, Mississippi State's Kendall Graveman, Louisville righty Kyle Funkhouser, LSU right-hander Nick Rumbelow, Tennessee, Arkansas first-round righty Ryne Stanek, Vanderbilt's T.J. Pecoraro and Indiana lefty Will Coursen-Carr ... Batted .343 with runners on base, with eight homers and 47 RBI ... Batted .375 with runners in scoring position with five homers and 40 RBI ... Hit .366 with runners on and two outs, with three homers and 20 RBI ... Batted .462 with runners in scoring position and two outs, with two homers and 18 RBI ... Hit .400 (4-for-10) with the bases loaded, with one homer and 14 RBI ... In his 14 starts, UK averaged a staff-low 4.43 runs per game, with the UK defense fielding .969 ... Had a rocky last two starts as fatigue from his dual role began to show, seeing his ERA inflated from 2.84 to 4.04 over two starts ... Without his four starts that saw him allow at least four earned runs, would have had a 2-4 record and a 2.12 ERA in 63.2 innings ... Worked seven quality starts, owning a 1-2 record and a 1.49 ERA in those starts, tossing 48.1 innings ... In his 14 starts on the mound, hit .293 at the plate with two homers and 12 RBI ... Made his season debut on the mound in the season-opener, working five innings, allowing two runs, also going 4-for-5 with a triple at the plate ... Took the loss vs. eventual NCAA Tournament team Kansas State, allowing four runs in 4.1 innings ... Worked a quality start in a 21-2 win over Akron in his 2013 home debut ... Rebounded with seven shutout, five-hit innings in a series-opening win over Michigan State ... Suffered a tough loss at Florida in the SEC opener, working a 1-1 game into the seventh, before UK third baseman Paul McConkey made three errors in the inning to allow three unearned runs to score and give Reed a 4-1 loss ... Took another hard-luck loss as UK allowed three unearned runs to score in a setback vs. No. 14 Mississippi State ... Worked a career-long 8.1 innings in a series-opening start vs. Georgia, allowing just one run ... Had the best start among UK's starters during a huge series at No. 2 LSU, allowing four earned runs in five innings ... Worked a quality start in a no-decision vs. Tennessee, allowing two runs in 6.2 frames ... Had a 2-1 lead in the series opener at No. 16 South Carolina, before Joey Pankake and LB Dantzler hit back-to-back solo homers in the sixth to give SC a lead and end his outing at 5.1 innings ... Worked 6.2 innings without allowing an earned run to snap a seven-game losing streak in

## \*\*\*\*\*\*\*

# WE ARE K



a 5-2 win at No. 16 Ole Miss during the ESPNU Thursday Night SEC Game of the Week ... Worked 7.2 innings in a hard-luck loss vs. No. 14 Arkansas, allowing two runs in 7.1 innings ... Had the worst start of his career vs. No. 1 Vanderbilt, allowing 12 hits and 10 runs in five innings ... Took a loss in a 4-2 series-opener at Missouri that saw UK in a must-win situation, allowing nine hits and four runs in 4.1 innings ... Had a 2-for-4 game with three RBI and his first homer of the year vs. Kansas State ... Belted second homer and drove in four RBI in UK's home opener vs. Murray State ... Went 4-for-5 with five RBI and a homer vs. Akron ... Homered in consecutive games in the second game of the series vs. Akron, going 3-for-4 with three RBI ... Was named SEC Player of the Week after the Akron series, where he finished with 15 RBI in a five-game week ... Notched second triple of the year at Florida ... Belted a homer and added a double in the series-evening win over No. 14 Mississippi State ... Hit homer at No. 9 Louisville to get the scoring started in the first inning ... Broke out of a mini-slump with a three-run homer at No. 2 LSU in the finale ... Had a homer in a four-RBI game in a win over Tennessee ... Went 2-for-4 with three RBI and a double vs. No. 9 Louisville ... Belted a homer in a 3-hit game at No. 14 South Carolina ... Had a double in a two-hit game during UK's 18-inning marathon at Western Kentucky ... Homered in consecutive games vs. No. 1 Vanderbilt and No. 15 Indiana ... Had a breakout summer on the mound in the Cape Cod League, owning a 2.32 ERA and a 3-1 record in eight starts ... Tossed 42.2 innings, allowing 10 walks and 37 hits, striking out 41 ... At the plate, batted .176 (6-for-34) in 11 games, with two RBI and a 7-13 walk-strikeout ratio ... In a July 12 win, worked seven shutout innings with four hits allowed and eight strikeouts ... Allowed seven earned runs over his final six starts ... Had the third-best ERA in the CCBL.

#### 2012

The first consensus first-team freshman All-America selection in program history ... Was a semifinalist for the John Olerud Two-Way Player of the Year Award, given to the top two-way player in college baseball by the College Baseball Hall of Fame ... Played in 55 games with 51 starts ... Batted .300 (60-for-200) with nine doubles, four homers and 43 RBI at the plate ... Was 5-3, 2.52 ERA on the mound in 16 games and five starts ... Tossed 53.2 innings, allowing 54 hits and nine walks, striking out 51 ... Ranked second on the club with 43 RBI and 11th in the SEC ... Among UK's all-time freshman record holders, ranked seventh in hits, 15th in average, 13th in runs and second in RBI ... Hit .289 (26-for-90) in 26 SEC games, with three doubles, one homer and 12 RBI ... Played in 29 games against SEC opponents, batting .324 (33-for-102) with three doubles, two homers and 15 RBI ... Inherited 16 runners on the mound, allowing only four to score ... Without his five-runs allowed vs. Louisville in his final non-conference start before the SEC Tourney, had a 1.76 ERA with a 5-2 record in 51 innings, allowing 45 hits and nine walks, striking out 47 ... Batted .309 (34-for-110) with six doubles, three homers and 31 RBI in non-conference action ... Batted .295 (31-for-105) in home games, with six doubles, three homers and 30 RBI ... Hit .281 (18-for-64) in away games, with two doubles and six RBI ... Pitched in five games in relief in SEC play, with a 1-0 record and a 3.38 ERA, striking out nine in eight innings ... Appeared in 11 games with five starts in non-conference action, with a 4-3

record and a 2.36 ERA, tossing 45.2 innings with 42 strikeouts ... Was 4-1 with a 3.51 ERA in eight appearances at home with four starts, striking out 25 in 25.2 innings ... Was 0-1 with a 2.03 ERA on the road ... Pitched in nine games that UK won, with a 5-0 record and a 1.36 ERA ... In 10 day games, had a 5-1 record and a 1.66 ERA, allowing 40 hits and eight walks in 43.1 innings ... Led UK in hitting in March, with a .400 average (30-for-75) ... Was 4-1 with a 3.20 ERA in his five starts ... Was 1-2 with a 1.91 ERA in relief, with 29 strikeouts, five walks and 25 hits allowed in 28.1 innings ... Launched a homer in his first career at bat at Cliff Hagan Stadium ... Hit .302 (42-for-116) with runner on base, .325 (13-for-40) with runners on and two outs and .299 (23-for-77) with runners in scoring position ... Allowed eight of his 17 runs in the first three innings ... Had a heroic outing in the NCAA Tournament opener vs. Kent State, a 21-inning marathon ... Started the game and played the first nine innings of the game as the DH, before moving to first base for the 10-12th innings and then taking the mound to toss the final nine innings of the game ... Allowed seven hits and two runs with eight strikeouts in his outing vs. the Flashes, accumulating nine at bats with a double ... Had a chance to be the walk-off run in the bottom of the 19th inning, trying to score from first base on a Michael Williams double, cramping between third base and home and getting thrown out as the walk-off run ... Collected 18 multi-hit games and 11 multi-RBI games ... Made collegiate pitching debut by coming into a bases-loaded, one-out jam in the season opener at Wofford, getting a strikeout and an out to get out of the jam ... Made first career start vs. Morehead State, tossing six innings with one run allowed ... Worked five innings with two runs and seven strikeouts in a start vs. Marshall ... Third start came with one run and six strikeouts in six innings vs. Wright State ... Made SEC debut in a winning effort with two shutout innings vs. No. 2 South Carolina on Saturday ... Worked 1.2 innings with one earned run allowed at Tennessee, his road SEC debut ... Allowed a run on four hits at No. 18 Georgia ... Worked a shutout inning vs. Dayton ... Worked 2.1 innings with one run allowed with two strikeouts vs. No. 10 Ole Miss ... Suffered first career loss vs. No. 19 Louisville, allowing nine hits and five runs in 2.2 innings ... Rebounded with 1.1 shutout innings at No. 20 Louisville ... Got two outs vs. No. 5 Florida ... Came on in relief at Indiana, with 5.1 innings without allowing an earned run in relief of midweek starter Chandler Shepherd ... Worked three innings with one run allowed at Murray State ... Made SEC starting debut vs. Ole Miss as the winner of the opener of the SEC Tournament, with 5.2 shutout innings, allowing five hits and one walk, striking out three, also going 4-for-4 at the plate with a solo homer off Bobby Wahl ... Drew a walk and hung a sacrifice fly in the opener vs. Wofford ... Had two hits and three RBI vs. Eastern Michigan ... Launched a grand slam in his first home at bat, going for a career-high six RBI ... Had three-RBI games vs. UIC, Canisius and Wright State ... Had a three-hit game vs. Wright State ... Ran up a season-long 16-game hitting streak (March 9-April 1), the longest for a UK player in 2012 ... Had a 3-for-4 game with two RBI and a homer vs. No. 10 Ole Miss ... Launched homers vs. Buffalo, Wright State, No. 10 Ole Miss and Ole Miss in the SEC Tourney.



### **High School**

Star two-way player for coach Kyle Kraemer at Terre Haute South High School ... The 2011 Indiana High School Player of the Year ... Named the MVP of the Indiana North/South All-Star series ... A two-time first-team all-state honoree and a three-time all-conference performer ... Finished his career with a .425 average, owning 159 hits, 110 runs, 31 doubles, 41 homers and 150 RBI ... On the mound in his career, totaling a 26-10 record with a 1.88 ERA, striking out 390 with 70 walks in 260 innings ... As a senior in 2011, totaled a .585 average with 48 hits, 45 runs, 10 doubles, 16 homers and 48 RBI, charting a 8-1 record with a 1.06 ERA on the mound, fanning 109 in 66 innings with 11 walks ... Set single-season records for homers (18), RBI (57), walks (47), average (.585), slugging (1.294) and career school records for games started (41), innings pitched (260), complete games (25) and strikeouts (390) ...In 2010, batted .478 with 43 hits, 30 runs, 10 doubles, 18 homers and 57 RBI, posting a 7-2 record and a 2.27 ERA with 98 strikeouts and 21 walks in 58.2 innings ... In 2009, batted .343 with 34 hits, eight doubles, two homers and 18 RBI, charting a 6-3 record and a 1.15 ERA with 115 strikeouts and nine walks in 73 innings ... As a freshman in 2008, posted a .330 average with five homers and 27 RBI, with a 5-4 record and a 3.26 ERA, striking out 69 in 62.1 innings ... Led Terre Haute to the state final four as a senior.

### **Career Stats**

### **All Games**

| Totals | 46-35 | 19-13 | 2.83 | 0  | 1  | 0  | 248.0 | 252 | 103 | <b>78</b> | 53 | 174 |
|--------|-------|-------|------|----|----|----|-------|-----|-----|-----------|----|-----|
| 2014   | 16-16 | 12-2  | 2.09 | 0  | 1  | 0  | 112.0 | 98  | 39  | 26        | 29 | 71  |
| 2013   | 14-14 | 2-8   | 4.04 | 0  | 0  | 0  | 82.1  | 100 | 47  | 37        | 15 | 52  |
| 2012   | 16-5  | 5-3   | 2.52 | 0  | 0  | 0  | 53.2  | 54  | 17  | 15        | 9  | 51  |
| Year   | G-GS  | W-L   | ERA  | SV | CG | SH | IP    | Н   | R   | ER        | BB | SO  |

### SEC Games

C.CS

| rear   | G-G2    | W-L  | EKA   | 5 V | CG   | SП | Π     | П   | K     | EK | ВВ  | 30   |
|--------|---------|------|-------|-----|------|----|-------|-----|-------|----|-----|------|
| 2012   | 5-0     | 1-0  | 3.38  | 0   | 0    | 0  | 8.0   | 11  | 4     | 3  | 3   | 9    |
| 2013   | 10-10   | 0-7  | 4.35  | 0   | 0    | 0  | 60.0  | 76  | 39    | 29 | 11  | 36   |
| 2014   | 10-10   | 7-2  | 2.38  | 0   | 0    | 0  | 72.0  | 65  | 29    | 19 | 18  | 52   |
| Totals | 25-20   | 8-9  | 3.28  | 0   | 0    | 0  | 140   | 152 | 72    | 51 | 32  | 97   |
| All Ga | mes     |      |       |     |      |    |       |     |       |    |     |      |
| Year   | GP-GS   | Avg. | AB    | R   | Н    | 2B | 3B    | HR  | RBI   | BB | SO  | SB-A |
| 2012   | 55-51   | .300 | 200   | 29  | 60   | 9  | 0     | 4   | 43    | 24 | 51  | 0-1  |
| 2013   | 55-55   | .280 | 214   | 30  | 60   | 8  | 2     | 13  | 52    | 26 | 41  | 1-2  |
| 2014   | 62-62   | .336 | 223   | 60  | 75   | 18 | 1     | 23  | 73    | 49 | 48  | 0-1  |
| Totals | 172-168 | .306 | 637   | 119 | 195  | 35 | 3     | 40  | 168   | 99 | 140 | 1-4  |
| SEC G  | ames    |      |       |     |      |    |       |     |       |    |     |      |
| Year   | GP-GS   | Avg. | AB    | R   | Н    | 2B | 3B    | HR  | RBI   | BB | SO  | SB-A |
| 2012   | 26-24   | .289 | 90    | 9   | 26   | 3  | 0     | 1   | 12    | 12 | 26  | 0-1  |
| 2013   | 30-30   | .243 | 115   | 13  | 28   | 4  | 1     | 6   | 20    | 11 | 22  | 1-2  |
| 2014   | 30-30   | .372 | 113   | 31  | 42   | 8  | 0     | 15  | 37    | 20 | 25  | 0-0  |
| Totals | 86-84   | .302 | 318   | 53  | 96   | 15 | 1     | 22  | 69    | 43 | 73  | 1-3  |
|        |         |      |       |     |      |    |       |     |       |    |     |      |
|        | llaneou |      | IDD ( | 200 | 07.0 |    |       | D.  | DI DO |    |     | EL D |
| Year   | SAC     |      |       |     |      |    | :H 2- |     |       |    | E   | FLD  |
|        |         |      |       |     |      |    |       |     |       |    |     |      |

W.I. FRA SV CG SH

| Totals | 0   | 9  | 26  | .415 | .559 | 69      | 60        | 538 | 69 | 9 | .985 |
|--------|-----|----|-----|------|------|---------|-----------|-----|----|---|------|
| 2014   | 0   | 4  | 14  | .476 | .735 | 29      | 26        | 104 | 23 | 1 | .992 |
| 2013   | 0   | 2  | 9   | .378 | .519 | 22      | 22        | 320 | 26 | 3 | .991 |
| 2012   | 0   | 3  | 3   | .378 | .405 | 18      | 12        | 114 | 20 | 5 | .964 |
| Year   | SAC | SF | HBP | OBP  | SLG  | 2-out H | 2-out RBI | PO  | A  | E | FLD  |

### **Career Highs**

Innings Strikeouts Pitches Thrown Hits RBI Runs Scored

Hitting Streak

9.0, twice, last vs. Kent State (5/31/14) 10 vs. Missouri (4/11/14) 119 vs. Florida (4/4/14) 4, five times, last at Georgia (5/15/14) 6, twice, last vs. St. Joe's (2/21/14) 3 vs. Ball State (3/9/14) 18 (5/18/2013 - 3/9/2014)





## **KENTUCKY VS. ALL OPPONENTS**

| Team                                            | W-L-T      | First        | Last         |
|-------------------------------------------------|------------|--------------|--------------|
| Adrian                                          | 1-0        | 1968         | 1968         |
| Air Force<br>Akron                              | 2-0<br>4-0 | 1995<br>1971 | 2004         |
| Alabama                                         | 40-61      | 1914         | 2016         |
| Appalachain State                               | 2-1        | 2001         | 2005         |
| Arizona                                         | 1-2        | 1991         | 2008         |
| Arkansas                                        | 25-39      | 1989         | 2016         |
| Arkansas State                                  | 0-1        | 2006         | 2006         |
| Armstrong State                                 | 3-1        | 1990         | 1993         |
| Army                                            | 3-0        | 1995         | 2006         |
| Auburn                                          | 43-77      | 1956         | 2016         |
| Augusta College                                 | 2-0        | 1990         | 1991         |
| Austin Peay                                     | 12-2       | 1980         | 2016         |
| Ball State<br>Barrow Unit 40                    | 5-6<br>1-0 | 1985<br>1919 | 2015<br>1919 |
| Bellarmine                                      | 24-7       | 1919         | 1919         |
| Belmont                                         | 4-0        | 1998         | 2006         |
| Berea                                           | 5-0        | 1903         | 1909         |
| Birmingham-Southern                             | 2-1        | 1994         | 2002         |
| Boston Americans                                | 0-2        | 1903         | 1903         |
| Boston College                                  | 1-0        | 2003         | 2003         |
| Bowling Green                                   | 4-0        | 1992         | 2010         |
| Bradley                                         | 2-2        | 1978         | 1987         |
| Brigham Young                                   | 0-1        | 2001         | 2001         |
| Bryant University                               | 0-1        | 2016         | 2016         |
| Buffalo                                         | 9-0        | 2005         | 2016         |
| Butler                                          | 7-0<br>6-0 | 1908         | 2008         |
| Canisius<br>Carson-Newman                       | 1-3        | 2007<br>1964 | 2012<br>1967 |
| Central                                         | 12-7-1     | 1904         | 1912         |
| Central Michigan                                | 1-0        | 1995         | 1995         |
| Centre                                          | 34-5       | 1896         | 1968         |
| Charleston Southern                             | 2-1        | 2000         | 2005         |
| Chattanooga                                     | 0-3        | 1969         | 1973         |
| Cincinnati                                      | 60-29-2    | 1903         | 2016         |
| Cincinnati Law School                           | 1-0        | 1912         | 1912         |
| The Citadel                                     | 3-3        | 1994         | 2003         |
| Clemson                                         | 3-6        | 1950         | 1997         |
| Cleveland State                                 | 4-2        | 1982         | 2007         |
| Clifton Forge                                   | 1-0        | 1906         | 1906         |
| Coastal Carolina                                | 3-4        | 1991         | 2013         |
| Columbus College                                | 2-1<br>0-2 | 1970<br>2006 | 1974<br>2011 |
| College of Charleston Culver Military Institute | 1-0        | 1912         | 1912         |
| Cumberland (Ky.)                                | 3-2        | 1905         | 2005         |
| Cumberland (Tenn.)                              | 5-2-1      | 1915         | 1987         |
| Davidson                                        | 1-0        | 1961         | 1961         |
| Dayton                                          | 10-2       | 1969         | 2016         |
| Delaware                                        | 0-1        | 1974         | 1974         |
| Depauw                                          | 8-2        | 1904         | 1920         |
| Duke                                            | 0-1-1      | 1910         | 1910         |
| Earlham                                         | 1-0        | 1908         | 1908         |
| East Carolina                                   | 0-1        | 1996         | 1996         |
| East Tennessee State                            | 2-1        | 1988         | 2004         |
| Eastern Connecticut                             | 1-0<br>1-1 | 1983         | 1983         |
| Eastern Illinois Eastern Kentucky               | 66-26-1    | 2000<br>1928 | 2003         |
| Eastern Michigan                                | 22-6       | 1968         | 2014         |
| Eckerd                                          | 0-2        | 1977         | 1981         |
| Elon                                            | 1-0        | 2013         | 2013         |
| Evansville                                      | 7-10       | 1982         | 2010         |
| Fairfield                                       | 1-0        | 2008         | 2008         |
| Florida                                         | 66-136-1   | 1953         | 2016         |
| Florida Atlantic                                | 2-4        | 1996         | 1999         |
| Florida Junior College                          | 1-0        | 1978         | 1978         |
| Florida Southern                                | 2-3        | 1973         | 1985         |
| Florida State                                   | 1-2        | 1965         | 1977         |
| Fort Knox                                       | 0-1        | 1952         | 1952         |
| Franklin College                                | 1-2        | 1904         | 1908         |
| Fresno State<br>Furman                          | 0-1<br>4-2 | 1994<br>1967 | 1994         |
| George Mason                                    | 2-0        | 2005         | 2007         |
| George Washington                               | 1-0        | 2003         | 2003         |
| Georgetown (Ky.)                                | 63-11      | 1903         | 2005         |
| Georgia Georgia                                 | 95-131-1   | 1921         | 2016         |
| Georgia Southern                                | 5-13       | 1956         | 1995         |
| Georgia State                                   | 6-0        | 1971         | 1992         |
| Georgia Tech                                    | 22-30      | 1923         | 1982         |
| Grand Canyon                                    | 1-0        | 1991         | 1991         |
| Hanover                                         | 1-0        | 1913         | 1913         |
| Hawaii                                          | 0-3        | 1913         | 1915         |
| Heildelberg                                     | 1-0        | 1913         | 1913         |
| Houston                                         | 0-1        | 2011         | 2011         |

| •••••                               |                |              |              |
|-------------------------------------|----------------|--------------|--------------|
| Howard                              | 5-0            | 1991         | 2000         |
| Illinois                            | 3-3            | 1914<br>2011 | 2001         |
| Illinois-Chicago<br>Illinois State  | 5-1<br>2-1     | 1975         | 2012         |
| Indiana                             | 19-18          | 1905         | 2016         |
| Indiana State                       | 7-4            | 1920         | 2009         |
| IPFW                                | 3-0<br>1-1     | 2010<br>1989 | 2010<br>1989 |
| Iowa<br>IUPU-Fort Wayne             | 1-0            | 1998         | 1998         |
| IUPUI                               | 1-0            | 1997         | 1997         |
| IU-Southeast                        | 2-0            | 1982         | 1982         |
| Jacksonville<br>Jacksonville NAS    | 3-5<br>1-1     | 1961<br>1956 | 2000<br>1956 |
| Jacksonville State                  | 0-1            | 1974         | 1974         |
| James Madison                       | 1-0            | 2009         | 2009         |
| Kansas                              | 1-1            | 2014         | 2014         |
| Kansas State<br>Kent State          | 0-1<br>6-2     | 2013         | 2013         |
| Kentucky Military Institute         | 3-0            | 1905         | 1906         |
| Kentucky State                      | 16-1           | 1975         | 1993         |
| Kentucky Wesleyan                   | 12-4           | 1896         | 1996         |
| Ky. School for Deaf                 | 2-0            | 1910         | 1914         |
| Lamar<br>Lee                        | 2-0<br>1-0     | 1997<br>2000 | 2006         |
| Lexington AC                        | 2-0            | 1906         | 1907         |
| Lincoln Memorial                    | 5-0            | 1990         | 2000         |
| Lipscomb                            | 1-7            | 1971         | 2010         |
| Long Beach State                    | 0-3            | 1998         | 1998         |
| Louisiana MTHS<br>Louisville        | 1-0<br>69-41-1 | 1910<br>1925 | 1910<br>2016 |
| Louisville AC                       | 0-1            | 1897         | 1897         |
| Louisville HS                       | 4-1            | 1904         | 1912         |
| Louisville Male HS                  | 1-0            | 1909         | 1909         |
| Louisville Manual HS                | 4-0            | 1910         | 1913         |
| LSU<br>Maine                        | 27-47-1<br>3-1 | 1975<br>1989 | 2015<br>1995 |
| Marietta College                    | 1-0            | 1914         | 1914         |
| Marshall                            | 30-11          | 1934         | 2013         |
| Maryland                            | 3-0            | 1983         | 2003         |
| Maryville                           | 2-3-1          | 1908         | 1959         |
| Memphis<br>Mercer                   | 2-3            | 1995<br>1922 | 2004<br>1992 |
| Miami (Ohio)                        | 23-15          | 1904         | 2016         |
| Michigan                            | 4-13-1         | 1909         | 2008         |
| Michigan State                      | 2-2            | 1913         | 2013         |
| Middle Tennessee St. Millersburg AC | 10-11          | 1981<br>1907 | 2011<br>1907 |
| Minnesota                           | 5-1            | 1927         | 1999         |
| Mississippi                         | 31-50          | 1925         | 2016         |
| Mississippi College                 | 1-0            | 1980         | 1980         |
| Mississippi State                   | 37-57          | 1925         | 2015         |
| Missouri<br>MMI                     | 7-6<br>1-1     | 1984<br>1906 | 2016<br>1907 |
| The Mohawks                         | 1-0            | 1903         | 1903         |
| Monmouth                            | 1-0            | 2010         | 2010         |
| Mount St. Mary's                    | 1-0            | 2015         | 2015         |
| Morehead State                      | 46-26          | 1934         | 2016         |
| Morris Harvey<br>Murray State       | 2-0<br>18-6    | 1906<br>1946 | 1973<br>2016 |
| Navy                                | 3-0            | 1995         | 2000         |
| Nebraska                            | 0-1            | 1994         | 1994         |
| Nebraska-Omaha                      | 2-0            | 2015         | 2015         |
| New Mexico                          | 1-1            | 1991<br>1998 | 1994<br>1998 |
| New Mexico State New Orleans        | 1-0            | 2009         | 2009         |
| New York Tech                       | 3-1            | 1983         | 1986         |
| Niagara                             | 4-0            | 2013         | 2013         |
| NKSC                                | 2-0            | 1972         | 1972         |
| Northeastern<br>North Carolina      | 1-0<br>0-1     | 2015<br>1910 | 2015<br>1910 |
| North Carolina State                | 1-3            | 1906         | 1993         |
| North Dakota State                  | 3-0            | 2006         | 2006         |
| North Florida                       | 0-1            | 1995         | 1995         |
| Northern Kentucky                   | 11-1           | 1972         | 2016         |
| Northern Iowa<br>Northwestern       | 1-0<br>5-0     | 2005<br>1991 | 2005         |
| Notre Dame                          | 7-3            | 1912         | 2006         |
| Oakland                             | 3-0            | 2007         | 2008         |
| Oberlin                             | 0-1            | 1913         | 1913         |
| Oglethorpe                          | 4-4-1          | 1923         | 1971         |
| Ohio<br>Ohio Dominican              | 9-8<br>2-0     | 1915<br>1986 | 2015<br>1987 |
| Ohio State                          | 4-9            | 1916         | 1999         |
| Ohio Wesleyan                       | 3-1            | 1911         | 1916         |

|                                          | _            |              |              |
|------------------------------------------|--------------|--------------|--------------|
| Oklahoma State                           | 1-2          | 1988         | 1998         |
| Old Dominion                             | 2-1          | 1996         | 2014         |
| Oral Roberts                             | 0-1          | 1988         | 1988         |
| Penn State                               | 2-1          | 1989         | 1989         |
| Pepperdine<br>Port Huron                 | 1-1          | 2002<br>1968 | 2002<br>1968 |
| Pressman Home                            | 1-0          | 1908         | 1908         |
| Purdue                                   | 6-1          | 2003         | 2012         |
| Rice                                     | 0-1          | 2011         | 2011         |
| Richmond                                 | 2-3          | 1906         | 2015         |
| Rhode Island                             | 1-1          | 2005         | 2005         |
| Rochester League                         | 0-1          | 1905         | 1905         |
| Rose Polytechnic                         | 0-1          | 1904         | 1904         |
| Rutgers                                  | 2-1          | 1969         | 1988         |
| Samford                                  | 2-2          | 1991         | 2002         |
| San Diego<br>San Diego State             | 1-0<br>1-1   | 2010         | 2010         |
| Seton Hall                               | 1-0          | 1983         | 1983         |
| Sewanee                                  | 2-2          | 1909         | 1914         |
| Shorter College                          | 0-1          | 1974         | 1974         |
| South Alabama                            | 1-7          | 1984         | 2008         |
| South Carolina                           | 33-46        | 1959         | 2016         |
| South Florida                            | 2-3          | 1978         | 1992         |
| South Kentucky College                   | 3-0          | 1903         | 1903         |
| Southeast Massachusetts                  | 2-0          | 1983         | 1984         |
| Southern California<br>Southern Illinois | 0-2          | 1983         | 2015         |
| Southern Miss                            | 10-7         | 1977<br>1998 | 1994<br>1998 |
| Southern Railway                         | 1-0          | 1998         | 1998         |
| Spring Hill                              | 0-1          | 1984         | 1984         |
| St. John's                               | 2-0          | 1988         | 2014         |
| St. Joseph's                             | 2-1          | 1968         | 2014         |
| St. Leo                                  | 1-2          | 1978         | 1978         |
| St. Xavier                               | 4-0          | 1983         | 1983         |
| Stanford                                 | 0-2          | 1988         | 1988         |
| Stephen F. Austin                        | 0-1          | 1988         | 1988         |
| Stetson                                  | 0-9-1        | 1965         | 2003         |
| SW Presbyterian College<br>Tampa         | 7-2          | 1903<br>1976 | 1915<br>1988 |
| Tennessee                                | 148-154      | 1909         | 2016         |
| Tennessee Tech                           | 10-1         | 1949         | 2014         |
| Tennessee Wesleyan                       | 0-1          | 1982         | 1982         |
| Tennessee-Martin                         | 5-0          | 2001         | 2007         |
| Texas                                    | 0-1          | 1993         | 1993         |
| Texas A&M                                | 3-6          | 1989         | 2015         |
| Texas San-Antonio                        | 1-0          | 2006         | 2006         |
| Toledo                                   | 6-0          | 1967         | 2005         |
| Transylvania<br>Troy                     | 29-8<br>3-1  | 1896<br>1996 | 1959<br>2009 |
| Tusculum                                 | 1-0          | 2005         | 2005         |
| UAB                                      | 4-3          | 1991         | 2003         |
| UC Santa Barbara                         | 1-3          | 2015         | 2016         |
| UNC Asheville                            | 1-0          | 2013         | 2013         |
| UNC-Wilmington                           | 2-0          | 1996         | 2014         |
| Utah                                     | 0-1          | 2011         | 2011         |
| USC Upstate                              | 5-1          | 2013         | 2016         |
| Union                                    | 1-0          | 1991         | 1991         |
| Valparaiso<br>Valdosta State             | 1-0<br>0-2-1 | 2012<br>1971 | 2012<br>1973 |
| Vanderbilt                               | 145-143-5    | 1905         | 2016         |
| Virginia                                 | 1-1          | 1906         | 2014         |
| Virginia Tech                            | 3-2          | 1924         | 2010         |
| VMI                                      | 0-1          | 2014         | 2014         |
| Wake Forest                              | 0-4          | 1949         | 1950         |
| Washington                               | 0-1          | 2001         | 2001         |
| Washington & Lee                         | 0-0-1        | 1906         | 1906         |
| Washington State                         | 0-3          | 1994         | 2002         |
| West Florida                             | 5-2          | 1984         | 1987         |
| West Virginia<br>West Virginia Wesleyan  | 0-1          | 1981<br>1912 | 2010<br>1912 |
| Western Carolina                         | 0-1          | 1912         | 1912         |
| Western Kentucky                         | 32-28        | 1926         | 2016         |
| Western Michigan                         | 13-4         | 1973         | 2009         |
| Wilmington College                       | 0-0-1        | 1913         | 1913         |
| Winthrop                                 | 1-2          | 2001         | 2001         |
| Wisconsin                                | 0-2          | 1931         | 1931         |
| Wisconsin Milwaukee                      | 3-0          | 2007         | 2007         |
| Wofford<br>Wright State                  | 2-2          | 1959         | 2016         |
| Wright State<br>Xavier                   | 12-7<br>34-8 | 1987<br>1930 | 2014         |
| Yale                                     | 1-0          | 2000         | 2000         |
| Youngstown State                         | 2-1          | 1988         | 2004         |
|                                          |              |              |              |







## **YEAR-BY-YEAR RESULTS**

| 1896         |                                     |                   | 4/6          | MMI                                     | L, 3-5            |              |                                     |                   | 4/6         | Georgetown College          | W, 12-5             |
|--------------|-------------------------------------|-------------------|--------------|-----------------------------------------|-------------------|--------------|-------------------------------------|-------------------|-------------|-----------------------------|---------------------|
| 4/3          | Centre                              | L, 6-12           | 4/13         | at Georgetown College                   | W, 1-0            |              | (12-5-1)                            | _                 | 4/12        | Hanover                     | n/a                 |
| 4/11         | Kentucky University                 | W, 13-9           | 4/17         | Kentucky University                     | W, 14-4           | 4/6          | Michigan                            | T, 7-7            | 4/15        | at Kentucky Wesleyan        | W, 16-3             |
| 4/25         | at Kentucky Wesleyan                | L, 7-27           | 4/20         | Central                                 | L, 2-4            | 4/13         | Georgetown College                  | W, 10-3           | 4/19        | Tennessee                   | L, 3-8              |
|              |                                     |                   | 4/25         | Millersburg AC                          | W, 3-0            | 4/15         | Cincinnati Law School               | W, 4-3            | 4/27        | at Miami (Ohio)             | n/a                 |
| 1897         |                                     |                   | 5/11         | Georgetown College                      | W, 1-0            | 4/17         | at Central                          | L, 4-5            | 5/1         | at Georgetown               | W, 5-1              |
| 3/31         | Louisville AC                       | L, 11-18          | 5/16         | Kentucky University                     | W, 8-1            | 4/20         | at Louisville Manual HS             | W, 4-0            | 5/14        | Kentucky Wesleyan           | W, 7-1              |
| 4/4          | at Kentucky Wesleyan                | L                 | 5/18         | Georgetown College                      | W, 1-0            | 4/20         | at Louisville HS                    | W, 5-1            | 5/11        | Gerogetown College          | n/a                 |
| 4/11         | Kentucky University                 | L, 9-13           | 5/22         | Kentucky University                     | W, 8-1            | 4/22         | at Culver Military Inst.            | W, 6-2            | 5/15        | at Maryville                | n/a                 |
|              |                                     |                   | 5/25         | at Central                              | L, 3-4            | 4/23         | at Notre Dame                       | L, 2-15           | 5/16        | at Maryville                | n/a                 |
| 1898-        | <b>1902</b> — records not available |                   | 5/28         | Miami (Ohio)                            | W, 2-1            | 4/24         | at Michigan                         | L, 4-6            | 5/25        | at Tennessee                | n/a                 |
|              |                                     |                   | 6/1          | at Central                              | W, 2-1            | 4/25         | at Ohio Wesleyan                    | W, 5-2            | 5/26        | at Tennessee                | n/a                 |
| 1903         |                                     |                   |              |                                         |                   | 4/26         | at Cincinnati                       | W, 7-2            |             |                             |                     |
| 4/4          | Kentucky University                 | W, 15-9           |              | (12-5-1)                                |                   | 5/6          | at Transylvania                     | W, 6-4            |             | (12-3)                      |                     |
| 4/8          | Boston Americans                    | L, 3-25           | 4/7          | Maryville                               | T, 3-3            | 5/9          | West Virginia Wesleyan              | L, 0-5            |             | Champions                   |                     |
| 4/9          | Boston Americans                    | L, 2-17           | 4/9          | Maryville                               | L, 1-3            | 5/13         | Georgetown College                  | W, 22-3           | 4/11        | Georgetown College          | W, 8-3              |
| 4/10         | Central                             | W, 7-3            | 4/15         | Transylvania                            | W, 4-0            | 5/18         | Transylvania                        | L, 7-9            | 4/18        | Tennessee                   | W, 10-3             |
| 4/19         | at Berea                            | W, 6-1            | 4/21         | at Georgetown College                   | W, 6-0            | 5/23         | Central                             | W, 9-0            | 4/19        | Tennessee                   | W, 11-0             |
| 4/20         | at Georgetown College               | W, 7-1            | 4/27         | at Earlham                              | W, 1-0            | 5/27         | Georgetown College                  | W, 7-4            | 4/25        | Miami (Ohio)                | L, 0-4              |
| 4/23         | The Mohawks                         | W, 12-2           | 4/28         | at Butler                               | W, 9-0            | 5/31         | at Transylvania                     | W, 14-5           | 5/1         | at Cincinnati               | W, 11-8             |
| 4/25         | at S. Kentucky Coll.                | W, 12-9           | 4/29         | at Depauw                               | L, 0-4            |              | ·                                   |                   |             | Miami (Ohio)                | W, 7-5              |
| 4/26         | at S. Kentucky Coll.                | W, 15-14          | 4/30         | at Franklin                             | W, 4-1            |              | (3-5-1)                             |                   | 5/12        | Cincinnati                  | W, 7-4              |
| 4/27         | at S. Kentucky Coll.                | W, 15-5           | 5/5          | Central                                 | L, 0-9            | 4/5          | Michigan                            | L, 3-10           |             | Georgetown College          | W, 12-6             |
| 4/29         | at SW Presbyterian                  | L, 2-9            | 5/8          | Berea                                   | W, 9-5            | 4/12         | Louisville Manual HS                | W, 9-0            | 5/15        | Barrow Unit 40 Team         | W, 6-1              |
| 4/30         | at SW Presbyterian                  | L, 3-14           | 5/12         | Depauw                                  | W, 9-5            | 4/18         | Hanover                             | W, 18-3           | 5/21        | at Tennessee                | W, 11-3             |
| 5/9          | Cincinnati                          | W, 3-1            | 5/14         | Depauw                                  | W, 9-1            | 4/25         | Oberlin                             | L, 2-3            | 5/22        | at Tennessee                | W, 13-10            |
| /            | ~ · · · · ·                         |                   | 5/16         | Georgetown College                      | W, 17-3           | 4/29         | at Michigan                         | L, 1-11           | 5/23        | at Vanderbilt               | L, 0-1              |
|              | (7-10-1)                            |                   | 5/20         | Transylvania                            | W, 8-1            | 4/30         | at Michigan Agricutural             | L, 2-6            | 5/24        | at Vanderbilt               | W, 13-1             |
| 4/8          | Central                             | W, 6-2            | 5/21         | Translyvania                            | L, 4-6            | 5/1          | at Heidelberg                       | W, 8-0            | 5/29        | Centre                      | W, 6-3              |
| 4/14         | Southern Railway                    | W, 13-1           | 5/23         | at Central                              | W, 4-0            | 5/2          | at Wilmington                       | T, 4-4            |             | Centre                      | L, 3-4              |
| 4/16         | Franklin College                    | L, 4-10           | 5/27         | at Georgetown College                   | L, 4-5            | 5/23         | Hawaii                              | L, 3-7            |             |                             |                     |
| 4/22         | Cincinnati                          | W, 4-0            | 5/30         | Transylvania                            | W, 7-0            | /            | (m. m)                              |                   |             | (11-3)                      |                     |
| 4/29         | at Louisville HS                    | W, 7-0            |              |                                         |                   | 1914         |                                     |                   | 4/10        | Michigan                    | L, 3-8              |
| 4/30         | at Louisville HS                    | L, 5-6            | 1909         |                                         |                   | 4/3          | Kentucky Sch. for Deaf              | W, 13-3           | 4/16        | Miami (Ohio)                | W, 11-2             |
| 5/2          | at Indiana                          | W                 | 4/3          | Louisville Male HS                      | W, 5-1            | 4/4          | Michigan                            | L, 1-7            | 4/17        | Centre                      | W, 12-2             |
| 5/3          | at Depauw                           | L, 6-7 (12)       | 4/7          | at Kentucky Wesleyan                    | W, 7-5            | 4/8          | Tennessee                           | W, 7-0            | 4/20        | Depauw                      | W, 4-2              |
| 5/4          | at Rose Polytechnic                 | L, 6-7            | 4/10         | Michigan                                | L, 0-10           | 4/14         | Illinois                            | W, 14-2           | 4/30        | Tennessee                   | W, 3-0              |
| 5/5          | at Franklin                         | L, 2-6            | 4/16         | Cincinnati                              | L, 1-8            | 4/16         | Miami (Ohio)                        | W, 8-7            | 5/1         | Tennessee                   | W, 7-1              |
| 5/6          | at Miami (Ohio)                     | L, 3-4            | 4/22         | Transylvania                            | W, 11-6           | 4/27         | at Sewanee                          | W, 5-0            | 5/3         | Cincinnati                  | W, 5-2              |
| 5/7          | at Cincinnati                       | L, 7-10           | 4/24         | Central                                 | L, 0-1            | 4/28         | at Sewanee                          | L, 2-11           | 5/6         | at Cincinnati               | L, 2-6              |
| 5/10         | Georgetown College                  | L, 1-7            | 4/26         | Transylvania                            | W, 8-1            | 4/29         | at Alabama                          | W, 2-1            | 5/7         | at Miami (Ohio)             | W, 4-0              |
| 5/12         | Miami (Ohio)                        | W, 5-3            | 5/5          | at Georgetown College                   | L, 3-4            | 4/30         | at Alabama                          | L, 2-5            | 5/8         | at Depauw                   | W, 14-6             |
| 5/14         | at Kentucky University              | W, 5-4            | 5/8          | Georgetown College                      | W, 5-3            | 5/1          | at Tennessee                        | W, 10-1           | 5/9         | at Indiana State Normal     | W, 14-2             |
| 5/18         | Kentucky University                 | L, 9-11           | 5/12         | at Central                              | L, 2-5            | 5/2          | at Tennessee                        | L, 2-6            | 5/10        | at Indiana                  | L, 5-14             |
| 5/21         | at Central                          | T, 6-6 (8)        | 5/14         | Berea                                   | W, 7-2            | 5/16         | Cincinnati                          | W, 8-2            | 5/15        | Georgetown College          | W, 6-3              |
| 5/25         | Kentucky University                 | L, 3-15           | 5/18         | at Sewanee                              | L, 4-5            | 5/19         | Hawaii                              | L, 2-4            | 5/25        | at Centre                   | W, 6-1              |
|              |                                     |                   | 5/18         | at Sewanee                              | W, 5-3            | 5/20         | Marietta College                    | W, 3-2            |             |                             |                     |
| 1905         |                                     |                   | 5/22         | at Tennessee                            | L, 1-6            |              |                                     |                   | 1921        | _                           |                     |
| 3/8          | Central                             | W, 6-2            | 5/22         | at Tennessee                            | L, 4-9            |              | (7-8-1)                             | _                 | 4/2         | Georgetown                  | W, 5-2              |
| 3/28         | KMI                                 | W, 7-4            | 5/27         | Miami (Ohio)                            | W, 3-1            | 4/7          | Ohio University                     | L, 5-7            | 4/5         | Kentucky Wesleyan           | W, 9-2              |
| 3/31         | KMI                                 | W, 9-5            | 5/29         | Central                                 | W, 6-1            | 4/10         | Michigan                            | L, 2-8            | 4/14        | Cincinnati                  | L, 0-13             |
| 4/5          | Rochester League                    | L, 1-8            |              | ()                                      |                   | 4/16         | at Tennessee                        | W, 12-0           | 4/16        | at Cincinnati               | n/a                 |
| 4/8          | at Central                          | W, 3-0            |              | (12-8-1)                                | ***               | 4/17         | at Tennessee                        | L, 7-8            | 4/22        | Centre                      | W, 9-8              |
| 4/12         | Kentucky University                 | L, 7-13           | 4/9          | Manual HS                               | W, 11-4           | 4/23         | Miami (Ohio)                        | W, 7-6            | 5/29        | Georgia                     | n/a                 |
| 4/14         | Central                             | W, 8-3            | 4/9          | Louisville HS                           | W, 8-2            | 4/24         | Miami (Ohio)                        | L, 1-2            | 5/30        | Georgia                     | L, 1-11             |
| 4/17         | Cumberland                          | L, 4-10           | 4/11         | at Transylvania                         | W, 18-4           | 4/30         | Tennessee                           | W, 7-4            | 5/4         | Vanderbilt                  | L, 4-9              |
| 4/18         | Cumberland                          | W, 10-8           | 4/13         | at Kentucky Wesleyan                    | W, 6-1            | 5/1          | Tennessee                           | W, 15-2           | 5/13        | at Tennessee                | L, 7-8              |
| 4/19         | Cumberland                          | L, 2-3            | 4/16         | Central                                 | W, 10-4           | 5/3          | at Cumberland                       | T, 2-2            | 5/16        | at Vanderbilt               | W, 7-5              |
| 4/20         | at Vanderbilt                       | L, 2-7            | 4/19         | at N. Carolina A&M                      | L, 3-5            | 5/4          | at Cumberland                       | L, 6-7            | 5/17        | at Vanderbilt               | W, 6-5              |
| 4/21         | at Vanderbilt                       | L, 6-8            | 4/19         | at North Carolina                       | L, 0-1            | 5/5          | at Cumberland                       | W, 4-0            | 5/21        | at Cincinnati               | W, 8-2              |
| 4/22         | at Vanderbilt                       | L, 4-8            | 4/20         | at Trinity College                      | L, 2-5            | 5/6          | at SW Presbyterian Coll.            | L, 2-3            | 5/23        | at Kentucky Wesleyan        | L, 6-7              |
| 4/28         | Kentucky University                 | W, 15-2           | 4/21         | at Trinity College                      | T, 2-2            | 5/7          | at SW Presbyterian Coll.            | L, 0-3            | 5/24        | at Georgetown College       | W, 8-3              |
| 4/29         | at Berea                            | W, 12-4           | 4/22         | at Tennessee                            | L, 12-15          | 5/8          | at SW Presbyterian Coll.            | W, 1-0            | 1022        | (7.0)                       |                     |
| 5/6<br>5/13  | at Indiana<br>Kentucky University   | L, 1-3<br>W, 8-3  | 4/23<br>4/23 | at Tennessee<br>at Tennessee            | L, 1-5<br>W, 6-4  | 5/14<br>5/21 | Hawaii<br>Depauw                    | L, 4-6<br>W, 3-2  | 1922<br>4/1 | (/-9)<br>Georgetown College | W, 8-2              |
|              |                                     |                   |              |                                         |                   | 5/21         | Depauw                              | W, 3-2            |             | 0                           |                     |
| 5/18         | Kentucky University                 | W, 5-2            | 4/27         | Cincinnati                              | W, 15-3           | 1916         | (7.4)                               |                   | 4/8         | Michigan<br>Miami (Ohio)    | L, 1-9              |
| 100/         | (12.2.1)                            |                   | 4/29         | Louisiana MTHS<br>at Georgetown College | W, 9-3            |              |                                     | XA7 6 2           | 4/14        | Miami (Ohio)                | W, 10-3             |
|              | (12-2-1)                            | TAT 6 2           | 4/30         |                                         | W, 3-2            | 4/13         | Ohio Wesleyan<br>Ohio Wesleyan      | W, 6-2            | 4/15        | Ohio State                  | W, 10-6             |
| 4/5          | Lexington AC                        | W, 6-3            | 5/11         | Central                                 | L, 2-3            | 4/14<br>4/18 | ,                                   | L, 3-4            | 4/22        | at Centre                   | W, 10-9             |
| 4/7          | KMI                                 | W, 7-6            | 5/12         | Kentucky Sch. for Deaf                  | W, 4-3<br>L, 1-5  |              | at Georgetown College<br>Ohio State | W, 7-6            | 4/29<br>5/2 | at Cincinnati               | L, 10-18            |
| 4/14<br>4/19 | Georgetown<br>Miami (Ohio)          | W, 5-0<br>W, 12-6 | 5/13<br>5/18 | Georgetown College<br>Depauw            | L, 1-5<br>W, 4-3  | 4/21<br>4/22 | Ohio State                          | L, 4-16<br>L, 4-9 | 5/5         | Cincinnati<br>at Vanderbilt | L, 12-14<br>L, 6-10 |
|              |                                     |                   |              | Georgetown College                      | L, 1-2            |              | at Tennessee                        |                   |             |                             |                     |
| 4/21<br>4/25 | MMI<br>at Georgetown College        | W, 3-0<br>W, 12-4 | 5/25<br>5/28 | Central                                 | W, 4-0            | 4/28<br>4/29 | at Tennessee                        | L, 4-7<br>W, 7-4  | 5/8<br>5/9  | at Georgia<br>at Georgia    | L, 0-1<br>L, 7-11   |
| 4/27         | Central                             | W, 12-4<br>W, 5-4 | 3/40         | Cultial                                 | VV , 4-U          | 5/8          | Georgetown College                  | W, 8-6            | 5/10        | at Mercer                   | L, 7-11<br>L, 0-9   |
| 4/2/         | at Virginia                         | L, 2-7            | 1011         | (11-2)                                  |                   | 5/18         | Depauw Conege                       | W, 9-1            | 5/10        | at Mercer                   | L, 0-9<br>L, 5-6    |
| 5/1          | at Richmond                         | L, 2-7<br>L, 2-3  | 4/1          | (11-2)<br>Kentucky Wesleyan             | W, 4-3            | 5/18         | Depauw                              | W, 4-2            | 5/11        | Centre                      | W, 10-1             |
| 5/1          | at N. Carolina A&M                  | U, 2-3<br>W, 2-0  | 4/10         | Michigan                                | VV, 4-3<br>L, 1-3 | 5/20         | Centre                              | W, 4-2<br>W, 3-1  | 5/16        | at Georgetown College       | L, 3-5              |
| 5/4          | Washington & Lee                    | T, 5-5            | 4/10         | at Transylvania                         | L, 1-3<br>L, 1-3  | 3/20         | Senire                              | vv , J-1          | 5/16        | Tennessee                   | L, 3-5<br>W, 10-7   |
| 5/4<br>5/5   | at Clifton Forge                    | 1, 5-5<br>W, 6-4  | 4/14         | at Georgetown College                   | L, 1-3<br>W, 4-3  | 1917         | (6-1)                               |                   | 5/18        | Tennessee                   | W, 10-7<br>W, 7-3   |
| 5/5<br>5/9   | Morris Harvey                       | W, 6-4<br>W, 8-4  |              | Cincinnati                              | W, 4-3<br>W, 7-6  | 4/4          |                                     | W, 1-0            | 3/19        | 1 CHIICOOCE                 | vv, /-3             |
| 5/9<br>5/12  | at Georgetown College               | W, 8-4<br>W, 8-0  | 4/27<br>4/29 | at Manual HS                            | W, 7-6<br>W       | 4/4          | Tennessee<br>Miami (Ohio)           | W, 1-0<br>W, 5-1  | 1923        | (4-7)                       |                     |
| 5/12         | at Berea                            | W, 8-0<br>W, 8-2  | 4/29         | at Louisville HS                        | W                 | 4/9          | Illinois                            | L, 0-2            | 4/6         | Notre Dame                  | W, 4-2              |
| 3/17         | at Derea                            | vv, 0-2           | 5/4          | at Ohio Wesleyan                        | W                 | 4/21         | at Centre                           | W, 3-1            | 4/6         | Michigan                    | L, 6-23             |
| 1907         | (12-3)                              |                   | 5/6          | at Cincinnati                           | W, 10-3           | 4/24         | at Georgetown College               | W, 3-0            | 4/12        | Oglethorpe                  | L, 0-23<br>L, 1-9   |
|              | Champions                           |                   | 5/17         | Transylvania                            | W, 10-3<br>W, 9-0 | 4/24         | Centre                              | W, 5-3            | 4/12        | at Cincinnati               | L, 1-9<br>L, 0-2    |
| 3/23         | Lexington AC                        | W, 5-2            | 5/20         | Georgetown College                      | W, 9-0<br>W, 9-0  | 5/27         | Indiana                             | W, 3-3<br>W, 3-1  | 5/7         | at Tennessee                | W, 6-3              |
| 3/29         | Cincinnati                          | W, 5-2<br>W, 5-4  | 5/20         | Georgetown College                      | W, 6-0            | 3/4/         | maiana                              | VV , J-1          | 5/8         | at Tennessee                | W, 6-3<br>W, 6-1    |
| 3/30         | Cincinnati                          | W, 22-2           | 5/29         | Transylvania                            | W, 5-3            | 1918         |                                     |                   | 5/9         | at Oglethorpe               | L, 2-8              |
| 3/30         | CCillinuti                          | ***, 44-4         | 3149         | uno y 1 v uni u                         | 11, 5-5           | 1)10         |                                     |                   | 519         | a. Ogicinorpe               | 1., 2-0             |



# WE ARE K



| 5/10         | at Oglethorpe                            | L, 6-7             | 4/4          | Ohio State                               | W, 8-6                | 5/23           | Eastern Kentucky                                                | W, 6-5             | 4/4          | at Georgia                                 | L, 4-6                                  |
|--------------|------------------------------------------|--------------------|--------------|------------------------------------------|-----------------------|----------------|-----------------------------------------------------------------|--------------------|--------------|--------------------------------------------|-----------------------------------------|
| 5/11         | at Georgia Tech                          | L, 5-9             | 4/5          | Ohio State                               | L, 6-7                |                |                                                                 |                    | 4/5          | at Georgia Tech                            | W, 10-6                                 |
| 5/19         | Centre                                   | L, 5-6             | 4/14         | at Ohio State                            | L, 0-5                |                | (7-6, 2-4 SEC)                                                  | 1 7 10             | 4/6          | at Georgia Tech                            | W, 14-9                                 |
| 5/22         | at Georgetown College                    | W, 8-3             | 4/15<br>4/21 | at Ohio State<br>Illinois                | L, 5-10 (7)<br>W, 2-1 | 4/6<br>4/7     | at Georgia Tech<br>at Georgia Tech                              | L, 7-10<br>L, 5-6  | 4/10<br>4/14 | at Cincinnai<br>at Vanderbilt              | W, 8-6<br>W, 14-6                       |
| 1924 (       | (8-5)                                    |                    | 4/25         | Vanderbilt                               | W, 8-4                | 4/8            | at Vanderbilt                                                   | W, 9-6             | 4/15         | at Vanderbilt                              | W, 2-1                                  |
| 4/10         | Indiana                                  | W, 6-2             | 4/26         | Vanderbilt                               | L, 5-13               | 4/9            | at Vanderbilt                                                   | L, 5-19            | 4/22         | at Centre                                  | W, 5-3                                  |
| 4/12         | Michigan                                 | W, 9-8             | 4/29         | at Miami (Ohio)                          | L, 3-8                | 4/20           | at Ohio State                                                   | W, 12-9            | 4/28         | Georgia Tech                               | W, 7-2                                  |
| 4/19         | Cincinnati                               | W, 5-3             | 4/30         | at Cincinnati                            | T, 3-3 (13)           | 4/24           | Tennessee                                                       | L, 5-11            | 5/3          | Georgia                                    | T, 3-3 (13)                             |
| 4/24<br>4/24 | Maryville<br>Maryville                   | L, 0-3<br>W, 13-10 | 5/5<br>5/22  | Xavier<br>Cincinnati                     | W, 16-4<br>W, 7-2     | 4/25<br>5/2    | Tennessee<br>at Eastern Kentucky                                | W, 3-2<br>W, 3-1   | 5/4<br>5/5   | Georgia<br>Vanderbilt                      | W, 8-7<br>W, 8-7                        |
| 5/2          | VPI                                      | W, 8-2             | 3122         | Cincinnati                               | VV, 7-2               | 5/4            | Cincinnati                                                      | L, 8-20            | 5/9          | Cincinnati                                 | W, 12-2                                 |
| 5/3          | VPI                                      | W, 4-2             | 1931         | (5-9)                                    |                       | 5/8            | Vanderbilt                                                      | L, 4-5             | 5/12         | Tennessee                                  | W, 11-10                                |
| 5/12         | at Tennessee                             | L, 1-5             | 4/13         | Wisconsin                                | L, 2-9                | 5/9            | Vanderbilt                                                      | W, 10-8            | 5/13         | Tennessee                                  | W, 7-6                                  |
| 5/13         | at Tennessee                             | W, 5-1             | 4/14         | Wisconsin                                | L, 4-12               | 5/16           | Eastern Kentucky                                                | W, 10-8            | 5/19         | at Tennessee                               | W, 5-4                                  |
| 5/15         | at Maryville                             | L, 1-7             | 4/16<br>4/18 | Michigan<br>at Xavier                    | W, 10-5               | 5/17           | at Cincinnati                                                   | W, 5-4             | 5/20<br>5/22 | at Tennessee                               | W, 9-5                                  |
| 5/16<br>5/17 | at Vanderbilt<br>at Vanderbilt           | L, 9-11<br>L, 2-7  | 4/18         | at Mami (Ohio)                           | W, 8-4<br>L, 6-7      | 10/3           | -45 — no team fielded due to WWII                               |                    | 5/22         | (1) at Alabama<br>(1) at Alabama           | L, 1-4<br>L, 0-13                       |
| 5/31         | Centre                                   | W, 7-0             | 4/27         | at Vanderbilt                            | L, 7-8                | 1745           | — no teum fietaeu aue to w w 11                                 |                    | 5/26         | (1) Alabama                                | W, 14-3                                 |
|              |                                          |                    | 4/28         | at Vanderbilt                            | W, 2-1                | 1946           | (1-5)                                                           |                    | 5/27         | (1) Alabama                                | L, 1-9                                  |
| 1925 (       |                                          |                    | 4/29         | at Alabama                               | L, 3-18               | 4/27           | Georgetown                                                      | W, 19-0            |              | (2) vs. Wake Forest                        | L, 4-9                                  |
| 4/9          | at Georgetown College                    | W, 11-1            | 4/30         | at Alabama                               | W, 7-3                | 5/8            | at Eastern Kentucky                                             | L, 1-4             |              | (2) vs. Clemson                            | W, 4-2                                  |
| 4/11<br>4/13 | Michigan<br>at Louisville                | L, 5-18<br>W, 8-2  | 5/1<br>5/2   | at Mississippi A&M<br>at Mississippi A&M | L, 3-6<br>L, 3-17     | 5/11<br>5/24   | Murray State<br>Ohio University                                 | L, 8-9<br>L, 2-9   | (1) CE       | (2) vs. Wake Forest C Championship Playoff | L, 2-9                                  |
| 4/13         | Georgetown College                       | W, 22-4            | 5/8          | Vanderbilt                               | L, 5-6                | 5/24           | Ohio University                                                 | L, 2-9<br>L, 4-12  |              | CAA Tournament District III                | I. Charlotte N.C                        |
| 4/30         | Georgia Tech                             | L, 3-4             | 5/9          | Vanderbilt                               | W, 14-7               | 5/26           | at Ohio University                                              | L, 0-21            | (2) 111      | 221 10000000000000000000000000000000000    | , 0,,,,,,,,,,,,,,,,,,,,,,,,,,,,,,,,,,,, |
| 5/4          | Alabama                                  | L, 3-9             | 5/16         | Xavier                                   | L, 3-4                |                | •                                                               |                    | 1951         | (8-10-1, 5-9-1 SEC)                        |                                         |
| 5/5          | Alabama                                  | L, 5-10            |              |                                          |                       |                | (7-9, 4-4 SEC)                                                  |                    | 3/30         | at Vanderbilt                              | T, 10-10 (9)                            |
| 5/11         | at Alabama                               | L, 4-5             | 1932         | -33 — no team fielded                    |                       | 4/15           | Xavier                                                          | L, 15-18           | 3/31         | at Vanderbilt                              | W, 15-13                                |
| 5/12<br>5/13 | at Alabama                               | L, 2-8<br>L, 0-9   | 102/         | (1-10, 0-2 SEC)                          |                       | 4/22<br>4/28   | Cincinnati<br>Eastern Kentucky                                  | L, 3-6<br>L, 4-13  | 4/2<br>4/3   | at Georgia<br>at Georgia                   | L, 3-5 (7)<br>L, 0-9*                   |
| 5/13         | at Mississippi A&M<br>at Mississippi A&M | L, 3-9             | 4/13         | at Mississippi State                     | L, 7-9                | 5/2            | at Murray State                                                 | L, 4-13<br>L, 7-9  | 4/6          | Vanderbilt                                 | W, 17-5                                 |
| 5/15         | at Mississippi                           | L, 0-2             | 4/14         | at Mississippi State                     | L, 4-11               | 5/3            | at Vanderbilt                                                   | W, 5-3             | 4/11         | Georgia                                    | W, 8-4 (7)                              |
| 5/22         | Centre                                   | W, 8-0             | 4/21         | Eastern Normal                           | W, 14-5               | 5/3            | at Vanderbilt                                                   | L, 2-3             | 4/12         | Georgia                                    | L, 10-13 (7)                            |
|              |                                          |                    | 4/25         | Louisville                               | L, 0-6                | 5/6            | Georgetown College                                              | W, 12-2            | 4/13         | Georgia Tech                               | W, 4-3 (8)                              |
| 1926 (       |                                          | I 0 12             | 4/28         | at Eastern Normal                        | L, 2-4                | 5/9            | at Tennessee                                                    | L, 2-12            | 4/14         | Georgia Tech                               | L, 4-5 (8)                              |
| 4/10<br>4/17 | Michigan<br>Georgetown College           | L, 8-13<br>W, 10-0 | 5/2<br>5/3   | at Marshall<br>at Morehead Normal        | L, 4-10<br>L, 9-10    | 5/10<br>5/14   | at Tennessee<br>at Cincinnati                                   | L, 2-3<br>L, 5-6   | 4/20<br>4/21 | Centre<br>at Cincinnati                    | W, 13-0<br>L, 2-18                      |
| 4/17         | Cincinnati                               | T, 10-10           | 5/5          | Cincinnati                               | L, 0-3                | 5/17           | Vanderbilt                                                      | W, 8-0             | 4/28         | at Centre                                  | W, 19-2                                 |
| 4/29         | at Western Normal                        | T, 9-9             | 5/11         | at Cincinnati                            | L, 2-3                | 5/17           | Vanderbilt                                                      | W, 5-0             | 5/4          | Tennessee                                  | L, 0-8                                  |
| 4/30         | at Vanderbilt                            | L, 7-9             | 5/17         | Marshall                                 | L, 2-6                | 5/20           | at Georgetown                                                   | W, 6-2             | 5/5          | Tennessee                                  | L, 2-9                                  |
| 5/1          | at Vanderbilt                            | L, 6-9             | 5/19         | at Louisville                            | L, 6-7                | 5/23           | Tennessee                                                       | L, 5-6             | 5/7          | Cincinnati                                 | W, 12-7                                 |
| 5/8          | at Centre                                | W, 9-0             | *005         | 0.11.1                                   |                       | 5/24           | Tennessee                                                       | W, 6-2             | 5/11         | at Tennessee                               | L, 1-2                                  |
| 5/17<br>5/18 | Mississippi A&M<br>Mississippi A&M       | W, 6-2<br>W, 12-1  | 1935         | -38 — no team fielded                    |                       | 5/28           | at Eastern Kentucky                                             | W, 12-2            | 5/12<br>5/14 | at Tennessee<br>Georgia Tech               | L, 2-11<br>L, 11-16                     |
| 5/22         | Centre                                   | W, 19-5            | 1939         | (5-7, 3-3 SEC)                           |                       | 1948           | (9-7, 9-7 SEC)                                                  |                    | 5/15         | Georgia Tech                               | W, 9-8                                  |
| 5/28         | Georgia                                  | L, 7-11            | 4/14         | at Vanderbilt                            | L, 3-10               | 4/16           | Vanderbilt                                                      | L, 1-5             |              | Game forfeited by Kentucky.                | ,.                                      |
| 5/29         | Georgia                                  | L, 2-16            | 4/15         | at Vanderbilt                            | L, 6-7                | 4/17           | Vanderbilt                                                      | L, 6-12            |              |                                            |                                         |
|              | /c =\                                    |                    | 4/19         | Eastern Kentucky                         | L, 4-6                | 4/23           | Georgia                                                         | W, 12-10           |              | (8-7, 6-6 SEC)                             | ***                                     |
| 1927 (       |                                          | L, 0-7             | 4/22<br>4/29 | Tennessee<br>Cincinnati                  | W, 18-5               | 4/24           | Georgia<br>at Vanderbilt                                        | L, 2-26            | 4/8<br>4/11  | Centre<br>Vanderbilt                       | W, 10-7<br>W, 11-8                      |
| 4/4<br>4/11  | Kentucky Wesleyan<br>at Georgia Tech     | W, 3-2             | 5/3          | at Xavier                                | W, 8-4<br>L, 8-9      | 4/26<br>4/27   | at Vanderbilt                                                   | L, 9-10<br>W, 7-0  | 4/11         | Vanderbilt                                 | W, 8-6                                  |
| 4/12         | at Georgia Tech                          | W, 7-5             | 5/5          | at Eastern Kentucky                      | L, 5-6                | 5/1            | at Georgia Tech                                                 | W, 8-5             | 4/16         | at Georgia                                 | W, 6-3                                  |
| 4/13         | at Georgia                               | W, 15-6            | 5/9          | at Cincinnati                            | L, 5-8                | 5/2            | at Georgia Tech                                                 | L, 6-18            | 4/17         | at Georgia                                 | L, 5-9                                  |
| 4/14         | at Georgia                               | W, 7-6             | 5/12         | Vanderbilt                               | W, 5-4                | 5/7            | Georgia Tech                                                    | W, 5-4             | 4/18         | at Georgia Tech                            | L, 11-25                                |
| 4/23         | Notre Dame                               | W, 3-2 (10)        | 5/13         | Vanderbilt                               | W, 4-2                | 5/8            | Georgia Tech                                                    | L, 8-12            | 4/19         | at Georgia Tech                            | L, 5-6                                  |
| 4/25<br>5/2  | Minnesota<br>at Louisville               | L, 1-6<br>W, 12-2  | 5/16<br>5/20 | Xavier<br>at Tennessee                   | W, 24-9<br>L, 6-7     | 5/14<br>5/15   | Tennessee<br>Tennessee                                          | W, 14-1<br>W, 6-1  | 4/23<br>4/26 | at Vanderbilt<br>Fort Knox                 | W, 8-7 (7)<br>L, 3-5                    |
| 5/5          | Tennessee                                | L, 0-6             | 3/20         | at remiessee                             | L, 0-7                | 5/19           | at Georgia                                                      | L, 9-13            | 4/28         | Alabama                                    | L, 2-3 (10)                             |
| 5/6          | at Tennessee                             | W, 9-5             | 1940         | (6-8, 3-5 SEC)                           |                       | 5/20           | at Georgia                                                      | W, 11-6            | 4/29         | Alabama                                    | W, 9-6                                  |
| 5/9          | at Centre                                | L, 4-11            | 4/5          | Ohio State                               | L, 1-9                | 5/21           | at Tennessee                                                    | W, 15-7            | 5/2          | at Tennessee                               | L, 1-4                                  |
| 5/11         | Louisville                               | L, 4-8             | 4/6          | Ohio State                               | L, 4-10               | 5/22           | at Tennessee                                                    | W, 11-3            | 5/3          | at Tennessee                               | W, 10-3                                 |
| 5/16         | Centre                                   | L, 4-10            | 4/24<br>4/26 | Xavier<br>Tennessee                      | W, 9-8<br>W, 9-8      | 10/0           | (15-10, 11-5 SEC)                                               |                    | 5/9          | Tennessee                                  | L, 5-14<br>W, 9-6                       |
| 1928 (       | (7-6-1)                                  |                    | 4/27         | Tennessee                                | L, 4-17               | 4/9            | at Georgia Tech                                                 | W, 14-7            | 5/13         | vs. Georgetown                             | W, 9-0                                  |
| 4/2          | at Georgia                               | L, 0-9             | 5/3          | at Vanderbilt                            | L, 2-5                | 4/9            | at Georgia Tech                                                 | W, 9-8             | 1953         | (7-11, 5-9 SEC)                            |                                         |
| 4/3          | at Georgia                               | L, 1-6             | 5/4          | at Vanderbilt                            | L, 6-9                | 4/15           | at Vanderbilt                                                   | W, 4-2             | 4/3          | at Florida                                 | L, 0-10                                 |
| 4/4          | at Oglethorpe                            | L, 5-7             | 5/7          | Eastern Kentucky                         | W, 11-10              | 4/16           | at Vanderbilt                                                   | W, 10-8            | 4/4          | at Florida                                 | L, 3-9                                  |
| 4/5          | at Oglethorpe                            | T, 4-4             | 5/10         | Vanderbilt                               | L, 6-7                | 4/18           | at Tennessee Tech                                               | W, 10-7            | 4/6          | at Georgia                                 | L, 1-7                                  |
| 4/6<br>4/9   | at Tennessee<br>Illinois                 | L, 3-5<br>L, 4-7   | 5/11<br>5/16 | Vanderbilt<br>Cincinnati                 | L, 3-16<br>W, 9-1     | 4/22<br>4/23   | Georgia<br>Georgia                                              | W, 3-2<br>L, 12-13 | 4/7<br>4/11  | at Georgia<br>Eastern Kentucky             | L, 4-11<br>L, 10-11 (10)                |
| 4/14         | Centre                                   | W, 13-0            | 5/21         | at Tennessee                             | W, 8-7                | 4/25           | Vanderbilt                                                      | W, 7-2             | 4/13         | Florida                                    | L, 7-10                                 |
| 4/24         | Minnesota                                | W, 3-2             | 5/22         | at Tennessee                             | W, 19-5               | 4/26           | Vanderbilt                                                      | W, 11-6            | 4/14         | Florida                                    | L, 2-12                                 |
| 4/28         | Vanderbilt                               | L, 4-6             | 5/27         | at Xavier                                | L, 0-4                | 5/6            | Georgia Tech                                                    | L, 14-18           | 4/20         | at Vanderbilt                              | W, 9-6                                  |
| 5/1          | at Louisville                            | W, 12-4            |              |                                          |                       | 5/7            | Georgia Tech                                                    | W, 9-1             | 4/21         | at Vanderbilt                              | W, 10-7 (11)                            |
| 5/5          | at Pressman Home                         | W, 10-6            |              | (8-11, 3-10 SEC)                         | T 5 12                | 5/13           | Tennessee                                                       | W, 5-4             | 4/24         | Tennessee                                  | L, 0-3                                  |
| 5/9<br>5/12  | Louisville<br>Eastern Normal             | W, 13-2<br>W, 21-0 | 4/11<br>4/12 | Georgia Tech<br>Georgia Tech             | L, 5-12<br>L, 5-17    | 5/14<br>5/18   | Tennessee<br>at Georgia                                         | W, 8-3<br>L, 0-15  | 4/28<br>5/1  | Georgetown College<br>Georgia Tech         | W, 7-1<br>W, 14-3                       |
| 5/12         | Centre                                   | W, 8-0             | 4/18         | at Vanderbilt                            | W, 13-10              | 5/19           | at Georgia                                                      | L, 7-13            | 5/2          | Georgia Tech                               | L, 3-14                                 |
| 1929 (       |                                          | ,                  | 4/19         | at Vanderbilt                            | L, 3-9                | 5/20           | at Tennessee                                                    | W, 4-2             | 5/4          | at Tennessee                               | L, 0-1                                  |
| 4/13         | Louisville                               | W, 3-0             | 4/20         | at Alabama                               | L, 1-7                | 5/21           | at Tennessee                                                    | L, 8-10            | 5/5          | at Tennessee                               | W, 2-0                                  |
| 4/18         | Minnesota                                | W, 5-1             | 4/21         | at Alabama                               | L, 3-7                | 5/27           | (1) at Mississippi State                                        | L, 3-6             | 5/6          | Vanderbilt                                 | W, 4-3                                  |
| 4/20         | at Centre                                | W, 10-3            | 4/23         | at Mississippi                           | L, 2-28               | 5/28           | (1) at Mississippi State                                        | L, 2-7             | 5/9          | Transylvania                               | W, 16-0                                 |
| 4/26<br>4/27 | at Vanderbilt<br>at Vanderbilt           | W, 16-11<br>L, 3-8 | 4/26<br>4/26 | at Tennessee<br>at Tennessee             | L, 1-8<br>W, 4-2      | 5/31<br>6/1    | (1) Mississippi State<br>(1) Mississippi State                  | W, 4-3<br>L, 5-7   | 5/12         | Eastern Kentucky                           | L, 4-5                                  |
| 5/1          | Centre                                   | W, 7-3             | 5/2          | at Eastern Kentucky                      | W, 11-6               | J/ 1           | (2) vs. Wake Forest                                             | L, 3-7<br>L, 3-5   | 1954         | (9-10, 4-10 SEC)                           |                                         |
| 5/10         | Tennessee                                | W, 11-1            | 5/6          | at Cincinnati                            | L, 5-6                |                | (2) vs. Richmond                                                | W, 2-0             | 4/2          | at Eastern Kentucky                        | W, 8-7                                  |
| 5/11         | Tennessee                                | W, 5-4 (10)        | 5/9          | Vanderbilt                               | W, 5-2                |                | (2) vs. Mississppi State                                        | W, 2-0             | 4/3          | at Transylvania                            | W, 11-0                                 |
| 5/16         | at Louisville                            | T, 0-0 (15)        | 5/10         | Vanderbilt                               | L, 6-8                | (1) (1)        | (2) vs. Wake Forest                                             | L, 0-8             | 4/9          | Georgia                                    | L, 6-7                                  |
| 5/24<br>5/25 | at Cincinnati<br>Cincinnati              | W, 4-3<br>W, 5-3   | 5/12<br>5/14 | at Ohio State<br>at Ohio State           | L, 3-4<br>W, 6-2      |                | EC Championship Playoff<br>CAA Tournament District III; Charloi | te NC              | 4/10<br>4/12 | Georgia<br>at Vanderbilt                   | L, 3-12<br>L, 0-9                       |
| 3/23         | Cincinnati                               | vv, 5-3            | 5/14         | Tennessee                                | W, 6-2<br>L, 6-15     | ( <i>∠)</i> 1V | an 1 ournament District 111; Charlot                            | n, 14.U.           | 4/12         | at Vanderbilt                              | L, 0-9<br>W, 11-7                       |
| 1930 (       | (6-5-1)                                  |                    | 5/17         | Tennessee                                | W, 6-3                | 1950           | (16-7-1, 11-2 SEC)                                              |                    | 4/17         | at Georgia Tech                            | L, 0-9                                  |
| 3/31         | Miami (Ohio)                             | W, 3-2             | 5/20         | Cincinnati                               | W, 5-3                | 4/3            | at Georgia                                                      | L, 2-5             | 4/17         | at Georgia Tech                            | W, 4-3                                  |



| 4/19       | at Georgia            | L, 5-6             | 5/17  | Eastern Kentucky         | L, 5-10           | 4/17 | Eastern Kentucky    | W, 9-4      | 4/2  | Tennessee                     | L, 4-13          |
|------------|-----------------------|--------------------|-------|--------------------------|-------------------|------|---------------------|-------------|------|-------------------------------|------------------|
| 4/20       | at Georgia            | L, 0-5             | 5/19  | at Georgetown College    | L, 7-8 (11)       | 4/20 | Tennessee           | W, 12-8     | 4/4  | Bellarmine                    | W, 4-3           |
| 4/26       | Vanderbilt            | L, 5-7             |       |                          | _,, - (,          | 4/21 | Tennessee           | L, 2-10     | 4/6  | Eastern Kentucky              | W, 5-0           |
| 4/27       | Vanderbilt            | L, 4-8             | 1959  | (18-8, 9-5 SEC)          |                   | 4/25 | Florida             | L, 1-5      | 4/9  | at Vanderbilt                 | W, 9-3 (7)       |
| 4/30       | at Centre             | W, 7-4             | 3/23  | at Georgia Teachers      | L, 2-3            | 4/26 | Florida             | L, 1-9      | 4/9  | at Vanderbilt                 | W, 7-1 (7)       |
| 5/4        | Tennessee             | L, 6-10 (7)        | 3/24  | at Georgia Teachers      | W, 8-0            | 4/27 | Auburn              | L, 0-5      | 4/15 | at Vanderbitt<br>at Tennessee | L, 2-3           |
| 5/4        | Tennessee             | W, 4-2 (7)         | 3/25  | at South Carolina        | W, 12-7           | 4/28 | Auburn              | W, 7-4      | 4/15 | at Tennessee                  | L, 2-3<br>L, 4-9 |
| 5/7        |                       | L, 1-6             | 3/26  | at South Carolina        | L, 1-2            |      | at Tennessee        |             | 4/21 | at Centre                     |                  |
|            | at Tennessee          |                    |       | at Wofford               |                   | 4/30 |                     | W, 5-4 (11) |      |                               | W, 4-0           |
| 5/8        | at Tennessee          | W, 4-0             | 3/27  |                          | L, 9-14           | 5/1  | at Tennessee        | L, 3-4 (7)  | 4/22 | Vanderbilt                    | L, 2-4           |
| 5/10       | Translyvania          | W, 10-3            | 3/28  | at Maryville             | W, 6-2            | 5/1  | at Tennessee        | L, 1-6 (7)  | 4/23 | Vanderbilt                    | W, 14-4          |
| 5/12       | Eastern Kentucky      | W, 7-3             | 3/31  | Transylvania             | W, 16-4           | 5/4  | Vanderbilt          | W, 17-2     | 4/25 | Florida                       | L, 5-9           |
|            |                       |                    | 4/3   | Georgia                  | W, 5-4            | 5/5  | Vanderbilt          | W, 7-4      | 4/29 | Auburn                        | W, 2-1           |
|            | (2-13, 0-12 SEC)      |                    | 4/4   | Georgia                  | L, 2-4            | 5/5  | Vanderbilt          | W, 10-4     |      |                               |                  |
| 4/1        | Georgetown            | W, 15-8            | 4/4   | Georgia                  | W, 5-2            |      |                     |             |      | (14-16, 8-9 SEC)              |                  |
| 4/4        | Eastern Kentucky      | W, 5-4             | 4/7   | Eastern Kentucky         | W, 7-4            |      | (11-11, 8-10 SEC)   |             | 3/11 | at Carson-Newman              | L, 4-5           |
| 4/8        | at Georgia Tech       | L, 0-17            | 4/10  | Tennessee                | L, 3-5            | 3/29 | Vanderbilt          | W, 4-3      | 3/11 | at Carson-Newman              | L, 5-8           |
| 4/9        | at Georgia Tech       | L, 3-21            | 4/11  | Tennessee                | W, 2-0            | 3/30 | Vanderbilt          | W, 2-1 (5)  | 3/13 | at Florida                    | L, 0-1           |
| 4/12       | at Tennessee          | L, 0-10            | 4/17  | at Vanderbilt            | W, 14-7           | 4/1  | Eastern Kentucky    | W, 6-1      | 3/13 | at Florida                    | L, 0-1           |
| 4/12       | at Tennessee          | L, 2-21            | 4/18  | at Vanderbilt            | W, 4-3            | 4/2  | Centre              | W, 5-0      | 3/14 | at Florida                    | L, 3-8           |
| 4/16       | Bellarmine            | L, 10-19           | 4/24  | at Georgia Tech          | W, 4-1            | 4/2  | Centre              | W, 6-3      | 3/15 | at South Carolina             | L, 0-4           |
| 4/22       | at Vanderbilt         | L, 3-17            | 4/25  | at Georgia Tech          | L, 4-5            | 4/5  | at Tennessee        | W, 9-3      | 3/16 | at Furman                     | W, 4-3           |
| 4/23       | at Vanderbilt         | L, 8-14            | 4/25  | at Georgia Tech          | L, 1-15           | 4/6  | at Tennessee        | L, 7-12     | 3/17 | at Clemson                    | L, 1-4           |
| 4/23       | at Vanderbilt         | L, 8-9             | 4/28  | at Eastern Kentucky      | W, 14-9           | 4/8  | at Georgia Southern | L, 3-4      | 3/18 | at Clemson                    | L, 0-9           |
| 4/29       | Georgia Tech          | L, 3-13            | 4/29  | Bellarmine               | W, 14-0           | 4/9  | at Florida          | L, 2-7      | 3/24 | Georgetown College            | W, 2-1           |
| 4/30       | Georgia Tech          | L, 2-10            | 5/1   | at Tennessee             | L, 1-8            | 4/10 | at Florida          | L, 4-9      | 3/25 | Toledo                        | W, 5-4           |
| 5/6        | Vanderbilt            | L, 3-9             | 5/2   | at Tennessee             | W, 9-2            | 4/12 | at Auburn           | L, 6-13     | 3/27 | Ohio University               | L, 2-4           |
| 5/7        | Vanderbilt            | L, 4-12            | 5/4   | at Bellarmine            | W, 6-3            | 4/13 | at Auburn           | L, 2-14     | 3/31 | at Tennessee                  | W, 4-1           |
| 5/7        | Vanderbilt            | L, 4-12<br>L, 4-8  | 5/6   | Transylvania             | W, 10-3           | 4/19 | Tennessee           | L, 5-7      | 4/1  | at Tennessee                  | W, 3-1           |
| 3//        | v anderbiit           | L, 4-0             | 5/8   | Vanderbilt               | W, 9-0            | 4/20 | Tennessee           | W, 5-3      | 4/4  | Bellarmine                    | W, 7-0           |
| 1056       | (4 10 1 12 SEC)       |                    |       | Vanderbilt               |                   |      | Tennessee           |             |      |                               |                  |
|            | (4-18, 1-12 SEC)      | T = 0              | 5/8   | vanderblit               | W, 4-0            | 4/20 |                     | W, 10-2     | 4/5  | Centre                        | W, 15-2          |
| 3/26       | at Georgia Teachers   | L, 5-8             | *0.50 | (10.0.0.7.000.0.7.000)   |                   | 4/24 | Georgia Tech        | W, 13-10    | 4/7  | at Vanderbilt                 | W, 7-2           |
| 3/27       | at Georgia Teachers   | L, 5-14            |       | (18-8, 9-7 SEC, 9-7 SEC) |                   | 4/25 | Georgia Tech        | L, 3-5      | 4/8  | at Vanderbilt                 | L, 4-6           |
| 3/28       | at Jacksonville NAS   | L, 0-12 (7)        | 3/30  | Eastern Kentucky         | W, 7-5            | 4/26 | Georgia             | W, 10-9     | 4/10 | at Auburn                     | L, 1-4           |
| 3/29       | at Jacksonville NAS   | W, 7-3 (5)         | 4/1   | Tennessee                | W, 9-8            | 4/27 | Georgia             | L, 2-6      | 4/10 | at Auburn                     | W, 3-2           |
| 3/30       | at Florida            | L, 1-7 (7)         | 4/2   | Tennessee                | W, 11-3           | 5/3  | at Vanderbilt       | L, 2-8      | 4/11 | at Auburn                     | L, 0-2           |
| 3/30       | at Florida            | L, 5-16            | 4/4   | Centre                   | W, 10-5           | 5/4  | at Vanderbilt       | W, 5-0      | 4/14 | Tennessee                     | L, 6-7           |
| 3/31       | at Florida            | L, 1-7             | 4/6   | Georgetown               | W, 6-2            | 5/4  | at Vanderbilt       | L, 4-9      | 4/15 | Tennessee                     | L, 0-2           |
| 4/2        | at Mercer             | L, 3-4             | 4/8   | at Georgia Tech          | W, 11-10          |      |                     |             | 4/18 | Western Kentucky              | L, 7-9           |
| 4/3        | at Georgia            | L, 0-9 (7)         | 4/9   | at Georgia Tech          | L, 3-4            | 1964 | (16-7, 10-5 SEC)    |             | 4/22 | Vanderbilt                    | W, 3-0           |
| 4/3        | at Georgia            | L, 0-15            | 4/11  | at Georgia Southern      | L, 8-15           | 3/17 | at Georgia          | W, 9-8 (7)  | 4/22 | Vanderbilt                    | W, 11-3          |
| 4/4        | at Georgia            | L, 5-13            | 4/12  | at Georgia Southern      | W, 8-7            | 3/17 | at Georgia          | L, 2-3 (7)  | 4/25 | at Eastern Kentucky           | W, 5-0           |
| 4/10       | Transylvania          | L, 4-7 (8)         | 4/13  | at Georgia               | L, 9-13           | 3/18 | vs. Carson-Newman   | W, 7-0 (7)  | 4/28 | Georgia                       | W, 6-1           |
| 4/13       | at Tennessee          | L, 3-6             | 4/14  | at Georgia               | W, 12-11          | 3/19 | vs. South Carolina  | L, 1-8 (8)  | 4/28 | Georgia                       | L, 1-4           |
| 4/14       | at Tennessee          | L, 1-7             | 4/16  | at Vanderbilt            | L, 8-9            | 3/20 | vs. Carson-Newman   | L, 1-8 (8)  | 4/29 | Gerogia                       | W, 3-1           |
| 4/20       | Auburn                | L, 6-25            | 4/16  | at Vanderbilt            | L, 3-4            | 3/27 | at Vanderbilt       | W, 9-2      | 1/2/ | Gerogia                       | ,51              |
| 4/21       | Auburn                | L, 10-19 (7)       | 4/18  | Morehead State           | W, 13-5           | 4/3  | Tennessee           | W, 10-4 (8) | 1968 | (9-16, 6-9 SEC)               |                  |
| 4/21       | Auburn                | L, 5-10 (7)        | 4/22  | at Tennessee             | W, 6-5            | 4/4  | Tennessee           | W, 18-7     | 3/22 | at Georgia                    | L, 1-5           |
| 4/27       |                       | W, 14-7            | 4/23  | at Tennessee             | W, 6-5            | 4/11 | at Centre           |             | 3/26 | Cincinnati                    | L, 0-1           |
|            | at Transylvania       |                    | 4/23  |                          |                   |      | at Centre           | W, 7-0 (7)  | 3/27 | at Centre                     | W, 17-4          |
| 5/4<br>5/5 | Tennessee             | L, 2-3<br>W, 12-11 | 4/26  | at Tennessee             | W, 4-1            | 4/11 |                     | W, 8-0 (7)  | 3/29 | Tennessee                     |                  |
|            | Tennessee             |                    |       | Transylvania             | W, 24-3           | 4/14 | Eastern Kentucky    | W, 8-1      |      |                               | L, 3-4           |
| 5/9        | Eastern Kentucky      | L, 3-7             | 4/29  | Auburn                   | L, 2-7            | 4/15 | Georgetown College  | W, 12-2     | 3/30 | Tennessee                     | L, 3-8           |
| 5/12       | at Eastern Kentucky   | W, 6-1             | 4/30  | Auburn                   | L, 5-7            | 4/17 | at Tennessee        | W, 5-2      | 4/1  | at Miami (Ohio)               | L, 0-2           |
|            |                       |                    | 5/2   | Florida                  | W, 6-5            | 4/18 | at Tennessee        | L, 1-3 (7)  | 4/5  | at Vanderbilt                 | L, 1-2           |
|            | (6-18, 2-14 SEC)      |                    | 5/3   | Florida                  | L, 5-13           | 4/18 | at Tennessee        | L, 1-2 (8)  | 4/6  | at Vanderbilt                 | W, 4-3           |
| 3/29       | Florida               | L, 0-22            | 5/4   | at Morehead State        | W, 13-6           | 4/22 | Florida             | W, 5-4      | 4/9  | Eastern Kentucky              | L, 2-14          |
| 3/30       | Florida               | W, 6-5             | 5/6   | Vanderbilt               | W, 3-1            | 4/23 | Florida             | L, 5-6      | 4/11 | St. Joseph's                  | L, 12-13         |
| 3/30       | Florida               | W, 4-0             | 5/9   | at Centre                | W, 7-0            | 4/24 | Auburn              | W, 2-1      | 4/12 | Tennessee                     | L, 0-6           |
| 4/5        | at Georgia Tech       | L, 5-6             | 5/13  | at Eastern Kentucky      | W, 7-2            | 4/25 | Auburn              | W, 5-4      | 4/13 | Tennessee                     | L, 2-6           |
| 4/6        | at Georgia Tech       | L, 4-13            |       |                          |                   | 4/28 | at Eastern Kentucky | W, 6-1      | 4/16 | Eastern Michigan              | L, 7-10 (10)     |
| 4/6        | at Georgia Tech       | L, 7-9             | 1961  | (17-8, 10-6 SEC)         |                   | 5/1  | Vanderbilt          | W, 8-3      | 4/17 | Port Huron                    | W, 5-0           |
| 4/12       | Tennessee             | L, 1-12            | 3/25  | Xavier                   | W, 3-2 (7)        | 5/2  | Vanderbilt          | L, 2-3 (7)  | 4/18 | Adrian                        | W, 13-3          |
| 4/12       | Tennessee             | L, 0-7             | 3/25  | Xavier                   | W, 5-1 (7)        | 5/2  | Vanderbilt          | W, 2-1 (7)  | 4/19 | Auburn                        | W, 5-4           |
| 4/19       | at Auburn             | L, 5-12            | 3/27  | Morehead                 | W, 12-0           |      |                     |             | 4/19 | Auburn                        | W, 16-9          |
| 4/20       | at Auburn             | L, 0-1             | 4/1   | at Georgia Southern      | W, 3-1 (7)        | 1965 | (12-10, 7-7 SEC)    |             | 4/20 | Auburn                        | W, 3-0           |
| 4/20       | at Auburn             | L, 8-10            | 4/1   | at Georgia Southern      | L, 1-2 (7)        | 3/15 | at Stetson          | L, 4-7      | 4/23 | Marshall                      | L, 2-5           |
| 4/22       | at Vanderbilt         | L, 3-9             | 4/3   | (1) vs. Davidson         | W, 18-6 (6)       | 3/16 | at Florida          | L, 0-2      | 4/26 | Vanderbilt                    | W, 6-0           |
| 4/23       | at Vanderbilt         | L, 4-8             | 4/4   | at Jacksonville          | L, 1-8            | 3/17 | at Florida          | L, 1-25     | 4/27 | Vanderbilt                    | W, 8-3           |
| 4/26       | Georgia               | L, 3-17            | 4/5   | at Florida               | W, 8-1            | 3/18 | at Florida State    | L, 0-2 (6)  | 4/30 | Georgetown                    | L, 4-5           |
| 4/27       | Georgia               | L, 5-12            | 4/6   | at Florida               | L, 4-6            | 3/19 | at Auburn           | L, 4-5      | 5/3  | Florida                       | L, 1-2           |
| 4/27       | Georgia               | L, 0-8             | 4/7   | at Auburn                | L, 4-17           | 3/20 | at Auburn           | L, 6-11     | 5/3  | Florida                       | L, 2-3           |
| 4/30       | Georgetown College    | W, 6-5             | 4/8   | at Auburn                | Ĺ, 5-7            | 3/27 | at Vanderbilt       | W, 6-5 (7)  | 5/4  | Florida                       | L, 3-13          |
| 5/3        | at Tennessee          | L, 0-9             | 4/14  | Vanderbilt               | W, 4-1            | 3/27 | at Vanderbilt       | L, 0-3 (7)  |      |                               | ,                |
| 5/4        | at Tennessee          | L, 7-11            | 4/15  | Vanderbilt               | W, 6-3            | 3/30 | Eastern Kentucky    | W, 11-4     | 1969 | (15-19, 7-9 SEC)              |                  |
| 5/7        | Eastern Kentucky      | W, 6-4             | 4/20  | at Centre                | W, 7-1            | 4/2  | at Tennessee        | L, 1-4      | 3/15 | at Chattanooga                | L, 0-4           |
| 5/9        | at Transylvania       | W, 11-7            | 4/21  | Tennessee                | W, 3-0            | 4/3  | at Tennessee        | L, 0-7 (6)  | 3/17 | at Oglethorpe                 | W, 8-2           |
| 5/14       | Transylvania          | W, 19-2            | 4/21  | Tennessee                | W, 4-3            | 4/6  | Xavier              | L, 1-4      | 3/19 | vs. VPI                       | L, 1-5           |
| 5/17       | at Georgetown College | L, 4-7             | 4/25  | at Eastern Kentucky      | W, 15-3           | 4/8  | Bellarmine          | W, 11-4     | 3/19 | at Georgia Southern           | L, 1-7           |
| 3/1/       | at Georgetown Conege  | L, 4-/             | 4/25  | Georgia                  | W, 15-3<br>W, 5-2 | 4/8  | Centre              | W, 24-0 (7) | 3/19 | vs. VPI                       | L, 1-7<br>L, 2-9 |
| 1050       | (8 0 5 / SEC)         |                    |       |                          |                   |      |                     |             |      |                               |                  |
|            | (8-9, 5-4 SEC)        | 147 0 2            | 4/27  | Georgia<br>Coorgia Tach  | W, 5-2            | 4/10 | Centre              | W, 3-2 (7)  | 3/20 | at Georgia Southern           | W, 2-1           |
| 3/29       | Georgetown College    | W, 9-3             | 4/28  | Georgia Tech             | W, 16-15 (10)     | 4/13 | at Eastern Kentucky | W, 13-12    | 3/21 | vs. Rutgers                   | W, 5-1           |
| 4/1        | Georgetown College    | W, 12-4            | 4/29  | Georgia Tech             | W, 15-0           | 4/16 | Tennessee           | W, 5-0      | 3/21 | at Georgia Southern           | L, 4-7           |
| 4/4        | at Georgia            | L, 4-7             | 5/3   | at Tennessee             | L, 1-3            | 4/17 | Tennessee           | W, 4-3      | 3/22 | vs. Rutgers                   | L, 2-3           |
| 4/12       | at Tennessee          | W, 2-1             | 5/4   | at Tennessee             | L, 3-11           | 4/28 | Georgia             | W, 10-3     | 3/22 | at Georgia Southern           | L, 1-15          |
| 4/12       | at Tennessee          | W, 7-3             | 5/5   | at Vanderbilt            | L, 8-9            | 4/29 | Georgia             | W, 11-3     | 3/28 | at Tennessee                  | L, 3-8           |
| 4/15       | at Eastern Kentucky   | L, 0-12            | 5/6   | at Vanderbilt            | W, 9-2            | 4/30 | Vanderbilt          | W, 1-0      | 4/1  | at Miami (Ohio)               | L, 1-4           |
| 4/18       | Vanderbilt            | L, 4-8             |       |                          |                   | 5/1  | Vanderbilt          | W, 12-3     | 4/3  | St. Joseph's                  | W, 4-2           |
| 4/19       | Vanderbilt            | W, 7-6             | 1962  | (12-7-1, 9-7 SEC)        |                   |      |                     |             | 4/4  | Vanderbilt                    | W, 4-1           |
| 4/23       | Louisville            | L, 2-3             | 4/3   | at Eastern Kentucky      | W, 6-3            | 1966 | (8-10, 5-7 SEC)     |             | 4/5  | Vanderbilt                    | W, 3-1           |
| 4/25       | Georgia Tech          | L, 2-3             | 4/7   | at Georgia Tech          | W, 4-3 (8)        | 3/12 | at Georgia Southern | L, 0-8      | 4/7  | Eastern Michigan              | W, 3-1           |
| 4/26       | Georgia Tech          | W, 7-5 (7)         | 4/7   | at Georgia Tech          | L, 4-6 (7)        | 3/22 | Xavier              | L, 2-3 (12) | 4/8  | Georgetown College            | L, 2-4           |
| 5/3        | Tennessee             | W, 15-5            | 4/9   | at Oglethorpe            | W, 6-0            | 3/25 | at Georgia          | L, 6-7 (10) | 4/11 | Tennessee                     | L, 0-7           |
| 5/3        | Tennessee             | L, 0-1             | 4/10  | at Georgia               | W, 8-6            | 3/26 | at Georgia          | W, 5-4      | 4/12 | Tennessee                     | W, 5-4           |
| 5/12       | Transylvania          | W, 6-1             | 4/13  | at Vanderbilt            | T, 12-12          | 3/29 | at Eastern Kentucky | L, 6-13     | 4/15 | Kentucky Wesleyan             | W, 4-2           |
| 5/15       | at Louisville         | L, 4-10            | 4/14  | at Vanderbilt            | W, 15-9           | 4/1  | Tennessee           | L, 8-11     | 4/18 | at Florida                    | L, 1-6           |
|            |                       | ,                  |       |                          | ,                 |      |                     | ,           |      |                               | -,               |

## \*\*\*\*\*\*\*

# WE ARE 👯



| 4/18           | at Florida                         | L, 2-6              | 4/22         | Tennessee                                    | L, 2-3             | from 1       | 1975-78 in UK records. No date | es are given from   | 5/10   | vs. Tennessee                        | W, 8-5                |
|----------------|------------------------------------|---------------------|--------------|----------------------------------------------|--------------------|--------------|--------------------------------|---------------------|--------|--------------------------------------|-----------------------|
| 4/19           | at Florida                         | L, 2-9              | 4/24         | Bellarmine                                   | W, 10-1            | 1976-        | 79 in most games.              | 3 7                 | 5/16   | Auburn                               | W, 7-6                |
| 4/21           | Dayton                             | W, 9-2              | 4/26         | at NKSC                                      | W, 8-0             |              |                                |                     | 5/16   | Auburn                               | L, 0-6                |
| 4/22           | at Marshall                        | L, 1-4              | 4/28         | at Georgia                                   | W, 4-2             |              | (20-23, 7-8 SEC)               | X17 = 0             | 5/17   | Auburn                               | L, 6-14               |
| 4/25<br>4/26   | at Vanderbilt<br>at Vanderbilt     | W, 4-2<br>L, 1-5    | 4/28<br>4/29 | at Georgia<br>at Georgia                     | W, 9-2<br>L, 3-7   | 3/9<br>3/9   | Louisville<br>Louisville       | W, 7-0<br>L, 0-1    | 1077   | (22-20, 10-12 SEC)                   |                       |
| 4/28           | at Auburn                          | W, 4-2              | 5/3          | NKSC                                         | W, 5-1             | 3/15         | Illinois State                 | L, 0-1<br>L, 3-4    | 19// ( | Louisville                           | W, 15-7               |
| 4/29           | at Auburn                          | L, 2-12             | 5/4          | Cincinnati                                   | L, 3-4             | 3/16         | LSU                            | L, 0-1              |        | Louisville                           | W, 3-0                |
| 5/2            | Georgia                            | W, 3-1              | 5/5          | at Tennessee                                 | L, 2-9             | 3/16         | LSU                            | L, 1-6              |        | Georgetown College                   | W, 10-1               |
| 5/2            | Georgia                            | W, 4-3              | 5/6          | at Tennessee                                 | W, 4-1             | 3/18         | Alabama                        | W, 5-4              | 3/13   | at Tennessee                         | L, 5-6 (7)            |
| 5/3            | Georgia                            | L, 4-12             |              |                                              |                    | 3/18         | Alabama                        | W, 4-2              | 3/13   | at Tennessee                         | W, 7-4 (7)            |
| *050           | (0.10.0.10.000)                    |                     |              | (16-19-1, 4-11 SEC)                          | Y = 4              | 3/19         | Alabama                        | L, 4-5              |        | South Carolina                       | L, 5-14               |
| 1970 (<br>3/14 | (8-18, 2-12 SEC)                   | T 1.2               | 3/16         | at Florida Southern<br>at Florida Southern   | L, 5-6<br>L, 5-7   | 3/19<br>3/22 | Alabama<br>Vanderbilt          | L, 1-2<br>L, 3-5    |        | Eckerd<br>Florida State              | L, 2-5<br>W, 14-0     |
| 3/14           | at Chattanooga<br>at Columbus      | L, 1-2<br>L, 0-5    | 3/17<br>3/19 | at Florida                                   | L, 5-7<br>W, 2-1   | 3/30         | Vanderbilt                     | L, 3-3<br>W, 9-4    |        | Florida State                        | VV, 14-0<br>L, 4-6    |
| 3/17           | at Columbus                        | W, 14-6             | 3/19         | at Florida                                   | W, 3-0             | 3/30         | Vanderbilt                     | L, 0-3              |        | Georgia                              | W, 8-5                |
| 3/18           | at Oglethorpe                      | W, 10-7             | 3/20         | at Florida                                   | L, 0-9             | 4/1          | Indiana                        | L, 1-2              |        | Georgia                              | L, 0-5                |
| 3/20           | at Vanderbilt                      | L, 6-18             | 3/21         | Valdosta State                               | L, 2-6             | 4/1          | Indiana                        | L, 5-12             |        | Georgia                              | L, 8-10               |
| 3/21           | at Vanderbilt                      | W, 3-2              | 3/21         | Valdosta State                               | T, 1-1             | 4/2          | Western Kentucky               | W, 6-2              |        | Vanderbilt                           | L, 1-2                |
| 3/27           | at Georgia                         | L, 3-4              | 3/22         | David Lipscomb                               | L, 0-2             | 4/2          | Western Kentucky               | W, 2-1              |        | Vanderbilt                           | L, 1-2                |
| 3/28<br>4/3    | at Georgia<br>Vanderbilt           | L, 7-9<br>W, 3-0    | 3/22<br>3/23 | David Lipscomb<br>at Vanderbilt              | L, 0-4<br>L, 2-5   | 4/4<br>4/4   | Auburn<br>Auburn               | W, 4-1<br>L, 4-9    |        | Vanderbilt<br>Western Michigan       | L, 0-3<br>W, 6-5      |
| 4/4            | Vanderbilt                         | L, 2-6              | 3/24         | at Vanderbilt                                | L, 0-22            | 4/5          | Auburn                         | L, 4-9<br>L, 7-15   |        | Western Michigan                     | L, 6-8                |
| 4/7            | Bellarmine                         | W, 12-0             | 3/26         | at Morris Harvey                             | W, 6-1             | 4/8          | Eastern Kentucky               | W, 6-1              |        | Western Michigan                     | W, 6-3                |
| 4/8            | at Dayton                          | L, 1-2              | 4/2          | Vanderbilt                                   | W, 3-1             | 4/9          | Bellarmine                     | W, 3-2              |        | Florida                              | L, 4-5                |
| 4/10           | at Tennessee                       | L, 0-7              | 4/3          | Vanderbilt                                   | L, 3-7             | 4/9          | Bellarmine                     | W, 6-4              |        | Florida                              | L, 11-12              |
| 4/11           | at Tennessee                       | L, 5-11             | 4/5          | at UT-Chattanooga                            | L, 5-6             | 4/12         | Florida                        | W, 4-2              |        | Florida                              | W, 12-3               |
| 4/14           | at Cincinnati                      | W, 3-0              | 4/6          | at Auburn                                    | L, 1-5             | 4/12         | Florida                        | W, 6-2              |        | Vanderbilt                           | W, 7-6                |
| 4/17<br>4/17   | Florida<br>Florida                 | L, 0-10<br>L, 0-4   | 4/6<br>4/11  | at Auburn<br>at Morehead                     | L, 1-2<br>W, 4-3   | 4/13<br>4/15 | Florida<br>Louisville          | W, 6-5<br>L, 3-6    |        | Vanderbilt<br>Vanderbilt             | L, 1-2<br>W, 5-3      |
| 4/17           | Florida                            | L, 0-4<br>L, 3-5    | 4/11         | at Morehead                                  | W, 2-1             | 4/15         | Louisville                     | W, 6-5              |        | Bellarmine                           | L, 2-5                |
| 4/20           | at Louisville                      | L, 6-7              | 4/12         | at Bellarmine                                | W, 4-0             | 4/17         | Bellarmine                     | L, 6-7              |        | Bellarmine                           | W, 7-3                |
| 4/21           | Louisville                         | L, 4-9              | 4/13         | Northern Kentucky                            | W, 10-5            | 4/17         | Bellarmine                     | L, 2-5              |        | Louisville                           | L, 2-6                |
| 4/25           | Auburn                             | L, 0-1              | 4/16         | at Louisville                                | L, 3-6             | 4/18         | Kentucky State                 | W, 13-11            |        | Georgia                              | W, 5-4                |
| 4/25           | Auburn                             | L, 2-4              | 4/17         | Louisville                                   | W, 6-0             | 4/19         | Tennessee                      | W, 2-1              |        | Georgia                              | W, 2-0                |
| 4/27           | at Xavier                          | W, 4-3              | 4/19         | Eastern Kentucky                             | W, 4-3             | 4/20         | Tennessee                      | L, 2-5              |        | Georgia                              | L, 0-5                |
| 4/29<br>4/30   | Marshall<br>Bellarmine             | W, 7-2<br>L, 2-3    | 4/20<br>4/21 | at Tennessee<br>at Tennessee                 | L, 0-6<br>L, 5-14  | 4/22<br>4/22 | Cincinnati<br>Cincinnati       | L, 6-7<br>W, 9-1    |        | Indiana<br>Louisville                | W, 4-3<br>W, 7-2      |
| 5/1            | Tennessee                          | L, 2-3              | 4/26         | at Cincinnati                                | L, 3-14<br>L, 3-6  | 4/26         | Georgia                        | L, 6-9              |        | Eastern Kentucky                     | W, 23-7               |
| 5/1            | Termessee                          | 2,23                | 4/27         | Georgia                                      | L, 2-5             | 4/26         | Georgia                        | L, 4-5              |        | Florida                              | W, 4-1                |
| 1971 (         | 18-15, 7-8 SEC)                    |                     | 4/28         | Georgia                                      | W, 8-5             | 4/28         | Morehead                       | L, 4-8              |        | Florida                              | L, 4-6                |
| 3/16           | at Georgia State                   | W, 3-1              | 4/30         | Western Michigan                             | W, 5-3             | 4/28         | Morehead                       | W, 6-5              |        | Bellarmine                           | W, 15-13              |
| 3/16           | at Georgia State                   | W, 22-2             | 5/1          | Western Michigan                             | W, 14-13           | 4/29         | Miami (Ohio)                   | L, 0-2              | 4/26   | Tennessee                            | W, 4-3 (7)            |
| 3/17           | at Valdosta State                  | L, 1-4              | 5/1          | Western Michigan                             | W, 4-3             | 4/29         | Miami (Ohio)                   | L, 1-2              | 4/26   | Tennessee                            | L, 2-8 (7)            |
| 3/18<br>3/20   | at Oglethorpe<br>at David Lipscomb | W, 10-2<br>W, 6-4   | 5/2<br>5/3   | Eastern Kentucky<br>Kentucky Wesleyan        | W, 4-2<br>W, 12-2  | 5/1<br>5/4   | Kentucky State<br>at Tennessee | W, 3-2<br>W, 8-0    | 4/27   | Tennessee<br>Southern Illinois       | W, 8-1<br>L, 4-5      |
| 3/20           | at David Lipscomb                  | L, 1-10             | 5/4          | Tennessee                                    | L, 10-12           | 5/4          | at Tennessee                   | L, 2-4              |        | Southern Illinois                    | W, 5-4                |
| 3/27           | Cincinnati                         | W, 4-1              | 5/5          | Tennessee                                    | L, 6-13            | -,-          |                                | -,                  |        | Southern Illinois                    | L, 0-18               |
| 3/27           | Cincinnati                         | W, 6-3              |              |                                              |                    | 1976         | (28-18, 15-9 SEC)              |                     |        |                                      |                       |
| 3/29           | Vanderbilt                         | W, 13-5             |              | (21-21, 6-9 SEC)                             |                    | SEC I        | Eastern Division Champions     |                     |        | (20-25, 6-15 SEC)                    |                       |
| 3/30           | Vanderbilt                         | L, 6-8              | 3/15         | at Shorter College                           | L, 0-7             |              | Louisville                     | W, 21-5             | 3/11   | at Tennessee                         | L, 1-4 (7)            |
| 3/31<br>4/2    | at Miami (Ohio)<br>at Vanderbilt   | L, 1-9<br>L, 3-6    | 3/15<br>3/17 | at Jacksonville State<br>at Columbus College | L, 2-3<br>W, 13-6  |              | Louisville<br>Tampa            | W, 17-14<br>L, 6-11 | 3/11   | at Tennessee<br>St. Leo              | L, 2-3 (7)<br>L, 6-12 |
| 4/2            | at Vanderbilt                      | W, 4-3              | 3/18         | at Stetson                                   | L, 6-7             |              | Tampa                          | W, 9-2              |        | St. Leo                              | W, 11-2               |
| 4/5            | at Cincinnati                      | L, 1-7              | 3/19         | vs. Miami (Ohio)                             | W, 6-3             |              | Florida                        | L, 2-3              |        | Tampa                                | L, 12-18              |
| 4/9            | at Auburn                          | W, 6-5              | 3/20         | vs. Delaware                                 | L, 3-5             |              | Florida                        | L, 2-4              |        | St. Leo                              | L, 3-18               |
| 4/9            | at Auburn                          | L, 0-2              | 3/21         | at Stetson                                   | L, 2-10            |              | Florida                        | W, 5-1              |        | South Florida                        | L, 3-6                |
| 4/10           | at Auburn                          | W, 14-13            | 3/22         | vs. Miami (Ohio)                             | L, 3-4             |              | Georgia Southern               | W, 19-9             |        | Florida                              | L, 0-7                |
| 4/12           | Eastern Michigan                   | W, 6-5              | 3/26         | Ohio University                              | W, 6-0             |              | Georgia Southern               | L, 3-4              |        | Florida                              | W, 4-0                |
| 4/13<br>4/16   | Bellarmine<br>at Florida           | W, 9-8<br>W, 8-3    | 3/26<br>3/28 | Ohio University<br>Cincinnati                | W, 2-1<br>W, 5-2   |              | Georgia Southern<br>Vanderbilt | L, 2-4<br>W, 14-7   |        | Florida<br>Jacksonville              | L, 1-3<br>L, 7-12     |
| 4/16           | at Florida                         | L, 6-9              | 3/28         | Cincinnati                                   | W, 6-4             |              | Vanderbilt                     | W, 6-1              |        | Florida JC                           | W, 5-3                |
| 4/17           | at Florida                         | L, 3-8              | 3/29         | at Vanderbilt                                | L, 7-8             |              | Vanderbilt                     | L, 9-13             |        | Georgia                              | L, 4-5                |
| 4/19           | at Louisville                      | L, 7-10             | 3/30         | at Vanderbilt                                | L, 2-4             |              | Bellarmine                     | L, 2-6              |        | Georgia                              | L, 0-1                |
| 4/20           | Louisville                         | W, 10-6             | 4/4          | Northern Kentucky                            | W, 8-0             |              | Bellarmine                     | W, 4-0              |        | Georgia                              | L, 2-5                |
| 4/22           | Georgetown College                 | W, 12-2             | 4/5          | Auburn                                       | W, 7-6             |              | Kentucky State                 | W, 15-9             |        | Bradley                              | L, 6-7                |
| 4/24<br>4/24   | at Tennessee<br>at Tennessee       | L, 4-5<br>L, 2-7    | 4/5<br>4/6   | Auburn<br>Auburn                             | L, 2-15<br>L, 2-5  |              | Georgia<br>Georgia             | W, 6-4<br>L, 5-9    |        | Bradley<br>Bradley                   | W, 4-1<br>W, 14-7     |
| 4/24           | Xavier                             | L, 2-7<br>L, 4-6    | 4/9          | Bellarmine                                   | L, 2-5<br>W, 7-1   |              | Georgia                        | W, 5-3              |        | Vanderbilt                           | W, 6-4                |
| 4/28           | at Bellarmine                      | L, 9-11             | 4/10         | Morehead                                     | L, 5-7             | 4/12         | at Tennessee                   | L, 4-5 (7)          |        | Vanderbilt                           | W, 4-3                |
| 4/29           | Akron                              | W, 4-0              | 4/10         | Morehead                                     | W, 3-0             | 4/12         | at Tennessee                   | W, 7-2 (7)          |        | Vanderbilt                           | L, 3-8                |
| 4/30           | Georgia                            | W, 6-4              | 4/12         | Florida                                      | W, 3-0             | 4/13         | at Tennessee                   | L, 1-8              |        | Louisville                           | W, 6-4                |
| 4/30           | Georgia                            | W, 4-1              | 4/12         | Florida                                      | W, 8-0             |              | Louisville                     | W, 13-1             |        | Louisville                           | W, 14-13              |
| 5/1            | Georgia                            | L, 5-9              | 4/13         | Florida                                      | L, 1-2             |              | Florida                        | W, 6-5              |        | Louisville                           | W, 12-8               |
| 1972 (         | (16-10-1, 4-8 SEC)                 |                     | 4/15<br>4/16 | at Louisville<br>Louisville                  | L, 3-6<br>W, 4-2   |              | Florida<br>Florida             | W, 1-0<br>L, 1-5    |        | Morehead<br>Bellarmine               | W, 19-3<br>W, 4-2     |
| 3/20           | at Georgia State                   | W, 4-0              | 4/17         | Bellarmine                                   | W, 17-2            |              | Eastern Kentucky               | W, 7-0              |        | Indiana                              | W, 4-2<br>W, 4-2      |
| 3/21           | at Georgia State                   | W, 19-8             | 4/18         | at Eastern Kentucky                          | W, 21-13           |              | Bellarmine                     | W, 15-2             |        | Indiana                              | L, 5-7                |
| 3/22           | at Georgia State                   | W, 3-0              | 4/19         | Tennessee                                    | W, 5-4             |              | Bellarmine                     | W, 14-2             |        | Louisville                           | L, 12-15              |
| 3/23           | at Vanderbilt                      | L, 1-15             | 4/20         | Tennessee                                    | L, 5-15            |              | Louisville                     | L, 15-22            |        | Georgetown                           | W, 14-9               |
| 3/24           | at Vanderbilt                      | T, 8-8              | 4/23         | Indiana                                      | L, 10-12           |              | Vanderbilt                     | W, 14-0             |        | Georgia                              | W, 3-2                |
| 3/31<br>4/1    | Vanderbilt<br>at Eastern Michigan  | L, 3-4<br>L, 10-11  | 4/23<br>4/25 | Indiana<br>at Georgia Tech                   | L, 1-3<br>L, 12-13 |              | Vanderbilt<br>Vanderbilt       | W, 4-0<br>L, 3-4    |        | Georgia<br>Georgia                   | L, 12-15<br>L, 3-6    |
| 4/1            | Georgetown College                 | L, 10-11<br>W, 10-1 | 4/25         | at Georgia Tech<br>at Georgia                | L, 12-13<br>W, 6-3 |              | Western Michigan               | L, 5-4<br>L, 5-6    |        | Kentucky State                       | L, 3-6<br>W, 14-0     |
| 4/5            | Georgetown College                 | W, 10-1<br>W, 10-1  | 4/26         | at Georgia                                   | W, 9-1             |              | Western Michigan               | W, 13-12            | 4/18   | Tennessee                            | W, 5-3                |
| 4/8            | Auburn                             | L, 2-5              | 4/27         | at Georgia                                   | L, 6-7             | 4/27         | Tennessee                      | W, 6-2 (7)          | 4/18   | Tennessee                            | L, 4-6 (7)            |
| 4/8            | Auburn                             | W, 5-4              | 4/29         | Morehead                                     | L, 4-5             | 4/27         | Tennessee                      | W, 1-0 (7)          | 4/19   | Tennessee                            | W, 3-2 (5)            |
| 4/10           | Xavier                             | W, 4-3              | 4/29         | Morehead                                     | W, 6-5             | 4/28         | Tennessee                      | L, 6-9              |        | Florida                              | L, 0-1                |
| 4/11           | at Bellarmine                      | W, 8-1              | 4/30         | Miami (Ohio)                                 | W, 6-0             |              | Kentucky State                 | L, 5-10             |        | Florida                              | L, 3-5                |
| 4/12<br>4/17   | at Cincinnati<br>at Louisville     | W, 7-5<br>W, 2-1    | 5/1<br>5/3   | Eastern Kentucky<br>at Tennessee             | W, 8-3<br>L, 3-6   |              | Georgia<br>Georgia             | W, 7-6<br>W, 3-2    |        | Western Kentucky<br>Eastern Kentucky | L, 12-15<br>W, 30-11  |
| 4/17           | Louisville                         | L, 1-3              | 5/4          | at Tennessee                                 | L, 3-6<br>L, 1-2   |              | Georgia                        | W, 16-8             |        | Vanderbilt                           | VV, 50-11<br>L, 1-4   |
| 4/22           | Tennessee                          | L, 2-4              |              | home and away is not designated fo           |                    |              | - o ··                         | ,                   |        | Vanderbilt                           | L, 2-4                |
|                |                                    |                     |              |                                              |                    |              |                                |                     |        |                                      |                       |





|              | N 1 1                              | X17 6 2            | 4.10.5       | v 1: 0: .                              | THY 0.5            | 4/10         | 71 - 1                                 | 7.16               | 2/25         | 71 . 1                                           | TV 5 4              |
|--------------|------------------------------------|--------------------|--------------|----------------------------------------|--------------------|--------------|----------------------------------------|--------------------|--------------|--------------------------------------------------|---------------------|
|              | Morehead<br>Morehead               | W, 6-3<br>L, 3-6   | 4/27<br>4/29 | Indiana State<br>Eastern Kentucky      | W, 9-5<br>W, 14-6  | 4/10<br>4/11 | Florida<br>Florida                     | L, 4-6<br>W, 13-9  | 3/25<br>3/27 | Florida<br>Morehead State                        | W, 7-6<br>W, 8-3    |
|              | Worchcad                           | L, 5-0             | 4/30         | at Western Kentucky                    | L, 6-10            | 4/12         | at Morehead State                      | L, 3-4             | 3/27         | Morehead State                                   | W, 6-1              |
| 1979 (       | (29-18, 13-11 SEC)                 |                    | 5/3          | at Vanderbilt                          | L, 2-4             | 4/12         | at Morehead State                      | L, 2-4             | 3/29         | Kentucky State                                   | W, 8-4              |
|              | Georgetown (Ky.)                   | W, 11-1            | 5/3          | at Vanderbilt                          | W, 6-5             | 4/13         | Eastern Kentucky                       | W, 14-6            | 3/31         | at Georgia                                       | L, 2-4              |
|              | Kentucky State                     | W, 15-10           | 5/4          | at Vanderbilt                          | L, 5-8             | 4/14         | at Southern Illinois                   | L, 3-5             | 3/31         | at Georgia                                       | W, 7-2              |
|              | at Vanderbilt                      | W, 10-5            |              | (                                      |                    | 4/14         | at Southern Illinois                   | L, 1-7             | 4/1          | at Georgia                                       | W, 20-11            |
|              | at Vanderbilt<br>at Vanderbilt     | L, 3-5<br>W, 16-6  | 1981<br>3/9  | (38-17-1, 13-9-1 SEC)                  | W, 14-3            | 4/17<br>4/17 | at Vanderbilt<br>at Vanderbilt         | L, 4-6<br>L, 3-12  | 4/5<br>4/6   | Eastern Kentucky<br>Morehead State               | L, 2-15<br>W, 23-12 |
|              | at Louisville                      | L, 3-15            | 3/10         | Georgetown (Ky.)<br>Bellarmine         | W, 7-2             | 4/17         | at Vanderbilt                          | L, 0-4             | 4/7          | Middle Tenn. St.                                 | L, 0-1              |
|              | at Tennessee                       | W, 4-3             | 3/11         | West Virginia                          | W, 13-7            | 4/20         | at Louisville                          | W, 5-0             | 4/7          | Middle Tenn. St.                                 | W, 15-3             |
|              | at Tennessee                       | W, 7-0             | 3/12         | West Virginia                          | W, 2-0             | 4/20         | at Louisville                          | L, 0-10            | 4/11         | at Cincinnati                                    | W, 10-3             |
|              | at Tennessee                       | L, 2-11            | 3/12         | West Virginia                          | W, 8-2             | 4/22         | at Eastern Kentucky                    | L, 7-8             | 4/12         | Cumberland                                       | W, 6-2              |
|              | at Tampa                           | W, 4-3             | 3/14         | at Vanderbilt                          | L, 5-8             | 4/24         | Tennessee                              | L, 7-9             | 4/14         | at Tennessee                                     | L, 2-3              |
|              | at Florida Southern                | L, 3-4             | 3/14         | at Vanderbilt                          | W, 11-5            | 4/24         | Tennessee                              | W, 5-4             | 4/14         | at Tennessee                                     | L, 6-7              |
|              | at Florida Southern                | W, 7-3             | 3/15         | at Vanderbilt                          | W, 16-4            | 4/25         | Tennessee                              | L, 7-8             | 4/15         | at Tennessee                                     | W, 2-0              |
|              | at Stetson<br>at Florida           | L, 3-12<br>L, 5-12 | 3/16<br>3/17 | at Tampa<br>at Tampa                   | W, 11-8<br>W, 8-5  | 4/27<br>4/28 | Eastern Kentucky<br>at Indiana         | W, 21-4<br>L, 5-7  | 4/18<br>4/18 | at Evansville<br>at Evansville                   | W, 6-3<br>L, 0-1    |
|              | at Florida                         | W, 7-4             | 3/17         | at South Florida                       | W, 3-1             | 4/29         | Marshall                               | W, 4-1             | 4/19         | Marshall                                         | L, 6-15             |
|              | at Florida                         | L, 13-19           | 3/19         | at Eckerd                              | L, 9-10            | 4/29         | Marshall                               | W, 8-7             | 4/19         | Marshall                                         | W, 6-3              |
|              | at Georgia                         | L, 1-8             | 3/21         | at Florida                             | L, 1-2             | 4/30         | at Evansville                          | L, 7-8             | 4/23         | Vanderbilt                                       | L, 1-12             |
|              | at Georgia                         | W, 9-0             | 3/21         | at Florida                             | L, 4-5             | 4/30         | at Evansville                          | L, 1-9             | 4/23         | Vanderbilt                                       | L, 1-4              |
|              | at Georgia                         | L, 9-20            | 3/24         | Western Kentucky                       | W, 8-3             | 5/2          | Louisville                             | W, 7-1             | 4/24         | Cincinnati                                       | W, 8-6              |
|              | at Northern Kentucky               | W, 10-2            | 3/25         | Morehead State                         | L, 0-10            | 5/2          | Louisville                             | W, 13-6            | 4/25         | Evansville                                       | L, 0-4              |
|              | Morehead State                     | W, 6-4             | 3/26         | Eastern Michigan                       | W, 9-4             | 5/6          | IU-Southeast                           | W, 6-3             | 4/25         | Evansville                                       | L, 2-3              |
|              | at Morehead State<br>Tennessee     | L, 19-20<br>L, 6-7 | 3/26<br>3/27 | Eastern Michigan<br>Eastern Michigan   | W, 3-2<br>L, 5-10  | 5/6<br>5/8   | IU-Southeast<br>Georgia                | W, 8-4<br>L, 4-10  | 4/28<br>4/28 | at Florida<br>at Florida                         | L, 0-2<br>L, 1-5    |
|              | Tennessee                          | W, 7-1             | 3/28         | Tennessee                              | W, 4-1             | 5/8          | Georgia                                | L, 7-15            | 4/29         | at Florida                                       | L, 2-9              |
|              | Tennessee                          | L, 2-6             | 3/28         | Tennessee                              | W, 6-5             | 5/9          | Georgia                                | L, 2-13            | 5/5          | Georgia                                          | L, 2-6              |
|              | at Indiana                         | W, 2-1             | 3/29         | Tennessee                              | L, 2-5             |              | Ü                                      |                    | 5/5          | Georgia                                          | L, 7-8              |
|              | at Indiana                         | W, 3-2             | 3/31         | Eastern Kentucky                       | W, 6-4             | 1983         | (31-14, 6-11 SEC)                      |                    | 5/6          | Georgia                                          | W, 14-2             |
|              | Florida                            | W, 6-1             | 4/1          | Morehead State                         | W, 13-2            | 2/26         | St. Xavier                             | W, 6-2             |              |                                                  |                     |
|              | Florida                            | W, 3-2             | 4/3          | at Georgia Tech                        | L, 1-9             | 2/26         | St. Xavier                             | W, 6-3             |              | (28-24, 10-13 SEC)                               | *.*                 |
|              | Florida<br>Northern Kentucky       | L, 10-12<br>W, 3-2 | 4/4<br>4/4   | at Georgia                             | L, 2-4<br>W, 7-6   | 2/27<br>2/27 | St. Xavier<br>St. Xavier               | W, 14-4<br>W, 2-1  | 2/23<br>2/24 | (1) at Florida Southern<br>(1) vs. Eastern Mich. | W, 5-3<br>W, 5-0    |
|              | Northern Kentucky                  | W, 16-8            | 4/4          | at Georgia<br>at Georgia               | W, 8-6             | 3/2          | at Kentucky State                      | W, 15-0            | 2/24         | (1) vs. Eastern Mich.                            | L, 6-12             |
|              | Vanderbilt                         | W, 6-1             | 4/7          | Miami (Ohio)                           | W, 6-5             | 3/5          | at Georgia                             | W, 1-0             | 2/26         | (1) at South Florida                             | L, 3-5              |
|              | Vanderbilt                         | W, 7-6             | 4/7          | Miami (Ohio)                           | W, 6-2             | 3/5          | at Georgia                             | L, 0-1             | 2/27         | (1) vs. Western Mich.                            | W, 13-7             |
|              | Vanderbilt                         | L, 9-12            | 4/8          | at Marshall                            | W, 3-2             | 3/6          | at Georgia                             | L, 7-10            | 2/28         | (1) vs. Western Mich.                            | L, 3-15             |
|              | at Cincinnati                      | W, 17-12           | 4/8          | at Marshall                            | W, 4-0             | 3/12         | West Virginia                          | W, 5-4             | 3/2          | at Florida                                       | L, 0-3              |
|              | Xavier                             | W, 6-0             | 4/11         | at Tennessee                           | L, 5-6             | 3/13         | West Virginia                          | W, 13-7            | 3/2          | at Florida                                       | L, 1-12             |
|              | Xavier                             | W, 9-7             | 4/11         | at Tennessee                           | W, 10-5            | 3/14         | Eastern Connecticut                    | W, 10-1            | 3/3          | at Florida                                       | L, 3-15             |
|              | Louisville<br>Louisville           | L, 4-7<br>W, 7-0   | 4/12<br>4/15 | at Tennessee<br>at Eastern Kentucky    | L, 3-4<br>W, 9-7   | 3/15<br>3/16 | Seton Hall<br>Maryland                 | W, 15-6<br>W, 13-0 | 3/5<br>3/6   | Ball State<br>Eastern Kentucky                   | L, 5-6<br>W, 17-16  |
|              | at Eastern Kentucky                | W, 11-6            | 4/13         | Florida                                | W, 8-4             | 3/16         | Maryland                               | W, 4-2             | 3/9          | Tennessee                                        | W, 2-0              |
|              | at Western Kentucky                | W, 2-1             | 4/18         | Florida                                | W, 5-4             | 3/17         | SE Massachusetts                       | W, 15-2            | 3/9          | Tennessee                                        | L, 5-6              |
|              | Georgia                            | L, 2-3             | 4/19         | Florida                                | L, 3-10            | 3/18         | Dayton                                 | W, 6-4             | 3/10         | Tennessee                                        | W, 9-3              |
|              | Georgia                            | W, 4-2             | 4/20         | at Middle Tenn. St.                    | L, 2-4             | 3/19         | Tennessee                              | L, 5-6             | 3/13         | Georgetown (Ky.)                                 | W, 6-0              |
|              | Georgia                            | W, 11-4            | 4/21         | at Western Kentucky                    | W, 6-4             | 3/19         | Tennessee                              | L, 1-2             | 3/16         | at Vanderbilt                                    | L, 1-4              |
|              | (1) at Mississippi State           | L, 5-6             | 4/21         | at Western Kentucky                    | W, 7-1             | 3/24         | Cincinnati                             | W, 12-3            | 3/16         | at Vanderbilt                                    | L, 7-8              |
| (1) CE       | (1) vs. Florida                    | L, 6-13            | 4/22         | Indiana                                | W, 7-3             | 3/24         | Cincinnati                             | W, 25-0            | 3/17         | at Vanderbilt                                    | W, 7-4              |
| (1) SE       | C Tournament; Starkville, Miss.    |                    | 4/25<br>4/25 | Southern Illinois<br>Southern Illinois | W, 14-3<br>L, 3-4  | 3/26<br>3/27 | at Vanderbilt<br>at Vanderbilt         | W, 4-3<br>L, 6-9   | 3/18<br>3/20 | at Cumberland<br>at Clemson                      | L, 8-9<br>L, 3-4    |
| 1980         | (25-21, 8-11 SEC)                  |                    | 4/26         | Southern Illinois                      | W, 4-3             | 3/27         | at Vanderbilt                          | L, 3-4             | 3/20         | at Clemson                                       | W, 7-3              |
| 3/3          | at Mississippi Coll.               | W, 4-0             | 5/2          | Georgia                                | L, 2-6             | 3/30         | Morehead State                         | W, 11-0            | 3/23         | at Georgia                                       | L, 6-7              |
| 3/4          | at Mississippi State               | W, 9-4             | 5/2          | Georgia                                | W, 12-3            | 4/4          | Florida                                | L, 4-11            | 3/23         | at Georgia                                       | W, 7-5              |
| 3/5          | at Mississippi State               | L, 0-10            | 5/3          | Georgia                                | W, 10-4            | 4/4          | Florida                                | W, 5-0             | 3/24         | at Georgia                                       | L, 10-11            |
| 3/6          | at Alabama                         | L, 5-7             | 5/9          | Vanderbilt                             | W, 7-5             | 4/6          | New York Tech                          | W, 7-3             | 3/29         | at Eastern Kentucky                              | L, 5-8              |
| 3/8          | at Tennessee                       | L, 2-3             | 5/9          | Vanderbilt                             | W, 4-1             | 4/12         | Indiana                                | L, 1-3             | 3/30         | Alabama                                          | W, 12-8             |
| 3/8<br>3/10  | at Tennessee                       | W, 7-4<br>W, 9-8   | 5/10         | Vanderbilt<br>(1) at Mississippi State | T, 1-1<br>L, 2-3   | 4/16<br>4/16 | Southern Illinois<br>Southern Illinois | W, 7-2<br>W, 6-3   | 3/31<br>4/2  | Alabama<br>at Morehead State                     | L, 6-8<br>W, 8-7    |
| 3/15         | Georgetown<br>Tennessee            | W, 4-3             |              | (1) vs. Alabama                        | W, 3-2             | 4/17         | Southern Illinois                      | W, 14-5            | 4/4          | Austin Peay                                      | W, 12-4             |
| 3/15         | Tennessee                          | W, 4-2             |              | (1) at Mississippi State               | W, 3-2             | 4/18         | Eastern Kentucky                       | W, 20-6            | 4/6          | Florida                                          | L, 0-10             |
| 3/16         | Tennessee                          | L, 4-11            |              | (1) vs. Florida                        | L, 5-11            | 4/19         | Louisville                             | L, 8-10            | 4/6          | Florida                                          | W, 8-6              |
| 3/17         | at Stetson                         | L, 3-4             | (1) SE       | C Tournament; Starkville, Miss.        |                    | 4/21         | Kentucky State                         | W, 16-1            | 4/7          | Florida                                          | L, 2-5              |
| 3/17         | at Stetson                         | L, 5-9             |              |                                        |                    | 4/25         | at Tennessee                           | L, 3-4             | 4/9          | at Cincinnati                                    | L, 5-6              |
| 3/18         | at Jacksonville                    | W, 4-2             |              | (21-34, 6-17 SEC)                      | ¥47 *              | 4/25         | at Tennessee                           | W, 11-3            | 4/11         | Cumberland                                       | W, 14-8             |
| 3/19         | at Jacksonville                    | L, 4-5<br>W, 13-5  | 3/2<br>3/4   | Georgetown (Ky.)                       | W, 13-1            | 4/26<br>4/26 | at Cincinnati                          | W, 7-5<br>W, 8-5   | 4/13         | at Tennessee                                     | W, 7-5<br>W, 9-5    |
| 3/20<br>3/22 | at Austin Peay<br>at Florida       | W, 13-5<br>L, 2-4  | 3/4          | at Jacksonville<br>at Florida          | L, 4-11<br>L, 0-3  | 4/26<br>4/27 | at Cincinnati<br>Marshall              | W, 8-5<br>W, 4-3   | 4/13<br>4/14 | at Tennessee<br>at Tennessee                     | W, 9-5<br>W, 14-1   |
| 3/22         | at Florida                         | L, 4-5             | 3/6          | at Florida                             | W, 8-5             | 4/27         | Marshall                               | L, 1-2             | 4/16         | at Louisville                                    | W, 8-5              |
| 3/23         | at Florida                         | L, 11-16           | 3/7          | at Florida                             | L, 11-12           | 4/30         | Vanderbilt                             | W, 5-0             | 4/17         | Evansville                                       | W, 15-4             |
| 3/26         | at Eastern Kentucky                | W, 4-3             | 3/12         | West Virginia                          | W, 4-3             | 4/30         | Vanderbilt                             | W, 4-2             | 4/20         | Vanderbilt                                       | L, 3-5              |
| 3/27         | Marshall                           | L, 3-6             | 3/12         | West Virginia                          | W, 10-3            | 5/7          | Florida                                | L, 4-9             | 4/20         | Vanderbilt                                       | W, 17-2             |
| 3/27         | Marshall                           | W, 3-0             | 3/13         | Vanderbilt                             | L, 3-10            | 5/7          | Florida                                | L, 4-7             | 4/21         | Vanderbilt                                       | W, 4-2              |
| 3/29         | Vanderbilt                         | W, 6-0             | 3/13         | Vanderbilt                             | W, 2-1             | 5/8          | Florida                                | L, 5-7             | 4/23         | Cincinnati                                       | W, 10-4             |
| 3/29         | Vanderbilt                         | L, 0-6<br>W, 19-3  | 3/14         | Vanderbilt<br>at Alabama               | L, 4-14            | 1004         | (25-22, 9-13 SEC)                      |                    | 4/24         | Louisville                                       | W, 9-6<br>L, 0-3    |
| 4/1<br>4/2   | Morehead State<br>Eastern Kentucky | W, 19-3<br>W, 16-2 | 3/16<br>3/18 | at Tennessee Wesleyan                  | L, 8-12<br>L, 5-6  | 3/2          | at Spring Hill                         | L, 7-9             | 4/28<br>4/28 | Georgia<br>Georgia                               | L, 0-3<br>L, 4-10   |
| 4/2          | at Georgia                         | W, 10-2<br>W, 10-2 | 3/20         | at Tennessee Wesleyan                  | L, 5-6<br>L, 1-6   | 3/2          | at Spring rill<br>at South Alabama     | L, 7-9<br>L, 1-5   | 4/28         | at Evansville                                    | L, 4-10<br>L, 0-1   |
| 4/5          | at Georgia                         | W, 6-2             |              |                                        | -,                 | 3/3          | at West Florida                        | W, 4-3             | 5/1          | Morehead St.                                     | L, 1-4              |
| 4/6          | at Georgia                         | L, 3-12            | 3/20         | at Tennessee                           | L, 2-3             | 3/3          | at West Florida                        | W, 4-0             | 5/2          | at Middle Tenn. St.                              | W, 6-4              |
|              | at Morehead State                  | L, 6-7             | 3/24         | Morehead State                         | L, 3-8             | 3/4          | at West Florida                        | W, 12-3            | 5/3          | at Western Kentucky                              | W, 7-4              |
|              | Northern Kentucky                  | W, 9-5             | 3/24         | Morehead State                         | W, 6-5             | 3/10         | Tennessee                              | L, 2-5             | 5/4          | vs. Western Kentucky                             | W, 5-4              |
| 4/16         | at Eastern Kentucky                | L, 7-8             | 3/25         | Cincinnati                             | L, 1-6             | 3/10         | Tennessee                              | W, 5-1             | 5/5          | Western Kentucky                                 | W, 4-3              |
| 4/19<br>4/19 | Florida<br>Florida                 | L, 2-4<br>L, 1-4   | 3/27<br>3/27 | Cleveland State<br>Cleveland State     | L, 8-10<br>W, 13-1 | 3/11<br>3/15 | Tennessee<br>SE Massachusetts          | W, 8-4<br>W, 13-4  | (1) Ta       | mpa, Fla.                                        |                     |
| 4/19         | Florida                            | W, 12-5            | 3/28         | Cleveland State                        | L, 3-5             | 3/15         | at Cumberland                          | W, 13-4<br>W, 13-3 | 1986         | (25-28, 7-21 SEC)                                |                     |
| 4/22         | Western Kentucky                   | W, 3-0             | 3/31         | at Eastern Kentucky                    | L, 1-10            | 3/18         | at Vanderbilt                          | W, 8-5             | 2/28         | at West Florida                                  | L, 4-5              |
| 4/22         | Western Kentucky                   | W, 6-5             | 4/2          | at Georgia Tech                        | W, 10-4            | 3/18         | at Vanderbilt                          | W, 10-1            | 3/1          | at South Alabama                                 | L, 2-6              |
| 4/23         | Cincinnati                         | W, 19-16           | 4/3          | at Georgia                             | W, 7-4             | 3/19         | Missouri                               | W, 11-4            | 3/2          | at West Florida                                  | L, 9-10             |
| 4/25         | at Southern Illinois               | W, 8-4             | 4/3          | at Georgia                             | L, 6-7             | 3/19         | at Murray State                        | L, 2-5             | 3/8          | at LSU                                           | L, 7-8              |
| 4/26         | at Southern Illinois               | L, 3-6             | 4/4          | at Georgia                             | L, 11-12           | 3/24         | Florida                                | L, 2-9             | 3/8          | at LSU                                           | L, 1-5              |
| 4/26         | at Southern Illinois               | W, 3-2             | 4/10         | Florida                                | W, 6-4             | 3/24         | Florida                                | L, 3-11            | 3/9          | at LSU                                           | L, 10-12            |
|              |                                    |                    |              |                                        |                    | -            | ENTUCKY DAG                            |                    |              |                                                  | 117                 |



| 3/11   | at Eastern Kentucky  | W, 5-4   | 5/2 Mississippi State            | W, 10-7          | 3/14   | (2) vs. Maine           | W, 6-4   | 5/5    | Alabama                        | L, 6-12  |
|--------|----------------------|----------|----------------------------------|------------------|--------|-------------------------|----------|--------|--------------------------------|----------|
| 3/12   | Kentucky Wesleyan    | W, 14-1  | 5/3 Mississippi State            | W, 5-3           | 3/14   | (2) vs. Iowa            | W, 12-4  | 5/5    | Alabama                        | L, 5-7   |
| 3/13   | Marshall             | W, 6-1   | 5/6 at Morehead State            | W, 13-4          | 3/16   | at Western Kentucky     | L, 4-7   | 5/6    | Alabama                        | L, 2-6   |
| 3/14   | Ohio Dominican       | W, 12-8  | 5/6 at Morehead State            | W, 11-7          | 3/18   | LSU                     | L, 7-11  | 5/8    | Georgetown (Ky.)               | L, 4-5   |
| 3/15   | Alabama              | L, 12-14 | 5/9 at Georgia                   | L, 3-6           | 3/18   | LSU                     | L, 0-15  | 5/9    | at Wright State                | L, 3-4   |
| 3/15   | Alabama              | L, 7-19  | 5/9 at Georgia                   | W, 3-2           | 3/19   | LSU                     | W, 12-9  | 5/9    | at Wright State                | L, 0-5   |
| 3/16   | Alabama              | L, 5-8   | 5/10 at Georgia                  | W, 7-2           | 3/22   | Indiana State           | W, 7-6   | 5/12   | Florida                        | W, 8-6   |
| 3/18   | at Alabama           | L, 2-8   | 5/14 (1) vs. Florida             | W, 5-4           | 3/23   | Middle Tenn. St.        | W, 13-6  | 5/12   | Florida                        | L, 9-15  |
| 3/20   | Middle Tenn. St.     | W, 12-7  | 5/15 (1) vs. Auburn              | L, 4-5           | 3/25   | at Alabama              | W, 6-4   | (1) Sa | vannah, Ga.                    |          |
| 3/22   | at Tennessee         | W, 6-4   | 5/16 (1) vs. LSU                 | L, 1-4           | 3/25   | at Alabama              | L, 4-5   |        | (/                             |          |
| 3/22   | at Tennessee         | L, 0-6   | (1) SEC Tournament; Athens, Ga.  |                  | 3/26   | at Alabama              | W, 9-6   |        | (41-20, 13-12 SEC)             | *** = 1  |
| 3/23   | at Tennessee         | L, 4-5   | * forfeit win                    |                  | 3/28   | at Eastern Kentucky     | T, 8-8   | 2/15   | (1) vs. Augusta College        | W, 7-1   |
| 3/26   | Eastern Kentucky     | L, 6-8   |                                  |                  | 4/1    | Tennessee               | L, 6-13  | 2/16   | (1) at Armstrong State         | W, 10-9  |
| 3/27   | Dayton               | W, 10-7  | 1988 (38-25, 18-9 SEC)           | *.*              | 4/1    | Tennessee               | W, 7-4   | 2/17   | (1) vs. Howard                 | W, 15-2  |
| 3/29   | Florida              | L, 0-5   | 2/26 at Tampa                    | W, 10-8          | 4/2    | Tennessee               | L, 4-10  | 2/23   | (2) vs. Coastal Carolina       | W, 5-1   |
| 3/29   | Florida              | L, 2-3   | 2/27 at Tampa                    | W, 10-6          | 4/5    | at Cincinnati           | W, 9-4   | 2/24   | (2) vs. West Virginia          | W, 3-2   |
| 3/30   | Florida              | L, 6-7   | 2/28 at Tampa                    | W, 10-4          | 4/6    | Miami (Ohio)            | W, 6-5   | 3/1    | at UAB                         | W, 9-5   |
| 4/1    | Kentucky State       | W, 15-2  | 2/28 at South Florida            | L, 6-7           | 4/8    | at Vanderbilt           | W, 9-5   | 3/2    | at Samford                     | L, 4-5   |
| 4/2    | Morehead State       | W, 11-8  | 3/1 at Louisville                | W, 15-5          | 4/8    | at Vanderbilt           | L, 1-4   | 3/5    | at Louisville                  | W, 17-9  |
| 4/3    | Bellarmine           | W, 10-6  | 3/5 Florida                      | L, 1-3           | 4/9    | at Vanderbilt           | L, 1-5   | 3/7    | Lincoln Memorial               | W, 19-1  |
|        | Middle Tennessee St. | W, 7-6   | 3/6 Florida                      | W, 7-1           | 4/12   | Xavier                  | W, 12-2  | 3/8    | Indiana State                  | W, 8-4   |
| 4/5    | Vanderbilt           | W, 4-2   | 3/6 Florida                      | W, 11-10         | 4/13   | Western Kentucky        | W, 8-6   | 3/10   | (3) vs. New Mexico             | W, 11-3  |
| 4/5    | Vanderbilt           | W, 6-2   | 3/9 at Middle Tenn St.           | W, 5-1           | 4/15   | Auburn                  | W, 7-5   | 3/11   | (3) at Grand Canyon            | W, 16-12 |
| 4/6    | Vanderbilt           | W, 10-8  | 3/13 at Oral Roberts             | L, 5-7           | 4/15   | Auburn                  | L, 3-5   | 3/12   | at Arizona                     | W, 5-4   |
| 4/8    | Cincinnati           | W, 19-1  | 3/14 at Oklahoma State           | L, 3-12          | 4/16   | Auburn                  | W, 9-4   | 3/13   | at Arizona                     | L, 0-24  |
| 4/9    | Evansville           | L, 7-13  | 3/15 at Oklahoma State           | L, 0-4           | 4/18   | Wright State            | L, 1-8   | 3/16   | at Georgia                     | L, 3-4   |
| 4/10   | Georgetown           | W, 8-3   | 3/16 (1) vs. Stephen F. Austin   |                  | 4/19   | Morehead State          | W, 5-4   | 3/16   | at Georgia                     | L, 2-4   |
| 4/12   | at Auburn            | L, 0-1   | 3/19 at LSU                      | L, 1-3           | 4/20   | Marshall                | W, 14-10 | 3/17   | at Georgia                     | W, 7-4   |
| 4/12   | at Auburn            | L, 5-16  | 3/19 at LSU                      | L, 1-2           | 4/22   | at Ole Miss             | L, 3-4   | 3/20   | at Marshall                    | W, 13-3  |
| 4/13   | at Auburn            | L, 4-5   | 3/20 at LSU                      | W, 3-1           | 4/23   | at Ole Miss             | W, 9-5   | 3/21   | Union                          | W, 10-3  |
| 4/16   | at Evansville        | W, 11-7  | 3/22 at Morehead State           | L, 4-5           | 4/24   | at Ole Miss             | L, 4-6   | 3/23   | Tennessee                      | L, 1-7   |
| 4/19   | Ole Miss             | L, 9-11  | 3/24 at Marshall                 | W, 14-5          | 4/26   | at Middle Tenn. St.     | L, 2-7   | 3/23   | Tennessee                      | W, 1-0   |
| 4/19   | Ole Miss             | L, 3-10  | 3/25 Youngstown State            | L, 6-10          | 4/27   | at Middle Tenn. St.     | W, 12-3  | 3/24   | Tennessee                      | W, 7-4   |
| 4/20   | Ole Miss             | L, 4-5   | 3/26 Alabama                     | W, 3-2           | 4/28   | Georgetown (Ky.)        | W, 11-8  | 3/26   | Northwestern                   | W, 8-7   |
| 4/21   | at Louisville        | W, 4-3   | 3/26 Alabama                     | L, 4-6           | 4/29   | Mississippi State       | W, 6-3   | 3/27   | Northwestern                   | W, 6-4   |
| 4/23   | Louisville           | W, 18-3  | 3/27 Alabama                     | W, 9-5           | 4/29   | Mississippi State       | L, 8-12  | 3/28   | Georgetown (Ky.)               | W, 11-3  |
| 4/24   | at Morehead State    | L, 9-13  | 3/30 at Eastern Kentucky         | L, 2-3           | 4/30   | Mississippi State       | L, 16-28 | 3/30   | Mississippi State              | W, 21-9  |
| 4/26   | at Mississippi State | W, 6-3   | 4/2 at Tennessee                 | W, 10-2          | 5/2    | Louisville              | W, 9-4   | 3/30   | Mississippi State              | W, 4-1   |
| 4/26   | at Mississippi State | L, 2-10  | 4/2 at Tennessee                 | W, 9-2           | 5/2    | Louisville              | W, 6-0   | 3/31   | Mississippi State              | L, 3-4   |
| 4/26   | at Mississippi State | L, 6-13  | 4/3 at Tennessee                 | W, 6-4           | 5/6    | at Georgia              | L, 3-7   | 4/2    | Kentucky State                 | W, 9-2   |
| 4/29   | New York Tech        | W, 14-9  | 4/5 at Indiana State             | L, 9-13          | 5/6    | at Georgia              | L, 4-11  | 4/3    | Marshall                       | W, 10-4  |
| 4/30   | New York Tech        | W, 19-3  | 4/7 at Western Kentucky          | W, 7-3           | 5/7    | at Georgia              | L, 8-10  | 4/4    | Bellarmine                     | W, 10-3  |
| 5/1    | New York Tech        | L, 9-11  | 4/8 Youngstown State             | W, 16-7          | (1) La | ıkeland, Fla.           |          | 4/6    | at Vanderbilt                  | L, 7-9   |
|        | at Kentucky State    | W, 12-7  | 4/9 Vanderbilt                   | W, 7-3           | (2) Co | ollege Station, Texas   |          | 4/6    | at Vanderbilt                  | L, 4-8   |
| 5/3    | Georgia              | L, 7-8   | 4/9 Vanderbilt                   | W, 12-10         |        |                         |          | 4/7    | at Vanderbilt                  | W, 10-4  |
| 5/3    | Georgia              | W, 11-2  | 4/10 Vanderbilt                  | W, 6-4           | 1990   | (27-29, 8-18 SEC)       |          | 4/8    | Middle Tenn. St.               | W, 6-3   |
| 5/4    | Georgia              | W, 12-2  | 4/12 West Virginia               | L, 10-12         | 3/2    | (1) vs. Mercer          | W, 6-5   | 4/10   | at Eastern Kentucky            | W, 13-8  |
|        | 5                    |          | 4/13 Ball State                  | L, 7-15          | 3/3    | (1) at Armstrong State  | L, 10-11 | 4/11   | at Middle Tenn. St.            | W, 12-6  |
| 1987 ( | (40-15, 16-11 SEC)   |          | 4/14 at Morehead State           | W, 22-6          | 3/4    | (1) vs. Augusta College | W, 12-6  | 4/13   | at Ole Miss                    | L, 0-9   |
| 3/1    | at West Florida      | W, 11-9  | 4/16 at Auburn                   | L, 1-9           | 3/6    | Eastern Michigan        | W, 7-2   | 4/14   | at Ole Miss                    | L, 3-4   |
| 3/1    | at West Florida      | W, 6-4   | 4/16 at Auburn                   | L, 0-2           | 3/6    | Eastern Michigan        | W, 8-2   | 4/16   | Wright State                   | W, 5-4   |
| 3/3    | Indiana              | W, 4-1   | 4/17 at Auburn                   | W, 2-1           | 3/7    | at Indiana              | W, 10-0  | 4/16   | Wright State                   | W, 4-2   |
| 3/6    | Miami (Ohio)         | W, 4-1   | 4/19 Morehead State              | W, 21-4          | 3/8    | at Louisville           | W, 11-4  | 4/17   | Austin Peay                    | W, 11-5  |
| 3/6    | Miami (Ohio)         | W, 5-3   | 4/19 Morehead State              | W, 14-3          | 3/10   | Ohio                    | W, 5-2   | 4/18   | at Western Kentucky            | L, 9-10  |
| 3/7    | Louisville           | W, 8-2   | 4/20 Eastern Kentucky            | W, 10-4          | 3/10   | Ohio                    | W, 9-0   | 4/20   | LSU                            | W, 17-7  |
| 3/8    | Louisville           | W, 8-5   | 4/21 Western Kentucky            | L, 5-18          | 3/11   | Kentucky State          | W, 8-4   | 4/20   | LSU                            | W, 11-7  |
| 3/11   | Cumberland (Tenn.)   | W, 6-4   | 4/22 Ole Miss                    | W, 9-5           | 3/12   | Kentucky Wesleyan       | W, 7-2   | 4/21   | LSU                            | W, 7-3   |
| 3/12   | Bradley              | L, 0-6   | 4/22 Ole Miss                    | W, 7-6           | 3/14   | Xavier                  | W, 8-4   | 4/23   | Cincinnati                     | W, 17-6  |
| 3/14   | LSU                  | W, 7-2   | 4/23 Ole Miss                    | W, 9-4           | 3/17   | Georgia                 | L, 2-4   | 4/24   | Louisville                     | L, 6-10  |
| 3/14   | LSU                  | L, 4-8   | 4/27 Louisville                  | W, 14-5          | 3/17   | Georgia                 | L, 2-3   | 4/27   | Auburn                         | W, 11-10 |
| 3/15   | LSU                  | L, 0-5   | 4/28 at Louisville               | W, 15-6          | 3/18   | Georgia                 | W, 7-2   | 4/27   | Auburn                         | L, 3-10  |
| 3/17   | Morehead State       | W, 14-0  | 4/30 at Mississippi State        | W, 10-4          | 3/20   | Lincoln Memorial        | W, 3-0   | 4/28   | Auburn                         | L, 1-3   |
| 3/17   | Morehead State       | W, 5-4   | 4/30 at Mississippi State        | L, 6-8           | 3/21   | at Indiana State        | L, 7-8   | 5/1    | Eastern Kentucky               | W, 11-9  |
| 3/21   | at Alabama           | W, 7-4   | 5/1 at Mississippi State         | L, 7-10          | 3/22   | Butler                  | W, 5-0   | 5/4    | at Alabama                     | W, 4-3   |
| 3/21   | at Alabama           | W, 11-9  | 5/3 Austin Peay                  | W, 16-5          | 3/24   | at Tennessee            | W, 19-3  | 5/4    | at Alabama                     | W, 9-5   |
| 3/22   | at Alabama           | L, 5-7   | 5/4 East Tennessee State         | W, 12-9          | 3/24   | at Tennessee            | L, 0-11  | 5/5    | at Wright State                | L, 1-3   |
| 3/24   | Ohio Dominican       | W, 8-5   | 5/7 Georgia                      | W, 11-0          | 3/25   | at Tennessee            | L, 5-12  | 5/9    | Western Kentucky               | L, 2-3   |
| 3/28   | Tennessee            | W, 10-9  | 5/7 Georgia                      | W, 7-2           | 3/27   | at Morehead State       | W, 21-6  | 5/11   | at Florida                     | W, 6-1   |
| 3/28   | Tennessee            | L, 5-7   | 5/8 Georgia                      | L, 2-9           | 3/28   | at Eastern Kentucky     | W, 7-6   | 5/11   | at Florida                     | L, 0-5   |
| 3/29   | Tennessee            | W, 11-5  | 5/12 (2) vs. LSU                 | W, 9-7           | 3/24   | at Mississippi State    | L, 0-3   | 5/12   | at Florida                     | L, 2-14  |
| 4/1    | at Eastern Kentucky  | W, 19-9  | 5/13 (2) at Mississippi State    | L, 5-6           | 3/24   | at Mississippi State    | L, 2-9   | 5/16   | (4) at LSU                     | L, 7-8   |
| 4/4    | at Florida           | L, 2-12  | 5/14 (2) vs. Georgia             | L, 4-5           | 3/25   | at Mississippi State    | L, 0-8   | 5/17   | (4) vs. Auburn                 | L, 5-8   |
| 4/4    | at Florida           | L, 3-10  | 5/27 (3) vs. Rutgers             | W, 6-2           | 4/4    | at Western Kentucky     | W, 2-1   | (1) Sa | vannah, Ga.                    |          |
| 4/5    | at Florida           | L, 3-10  | 5/28 (3) vs. St. John's          | W, 12-5          | 4/7    | Vanderbilt              | W, 14-2  | (2) Ma | acon, Ga.                      |          |
| 4/7    | Wright State         | W, 6-3   | 5/30 (3) vs. Clemson             | W, 8-7           | 4/7    | Vanderbilt              | L, 3-4   | (3) Ph | oenix, Ariz.                   |          |
| 4/9    | Marshall             | W, 12-1  | 5/30 (3) vs. Stanford            | L, 5-6           | 4/8    | Vanderbilt              | L, 2-6   | (4) SE | C Tournament; Baton Rouge, La. |          |
| 4/11   | at Vanderbilt        | W, 9-6   | 5/31 (3) vs. Stanford            | L, 2-16          | 4/12   | Middle Tenn. St.        | L, 10-11 |        |                                |          |
| 4/11   | at Vanderbilt        | W, 11-3  | (1) Stillwater, Okla.            |                  | 4/14   | Ole Miss                | W, 5-4   | 1992   | (33-23, 10-14 SEC)             |          |
| 4/12   | at Vanderbilt        | W, 5-1   | (2) SEC Tournament Starkville, N | Aiss.            | 4/14   | Ole Miss                | W, 10-2  | 2/14   | (1) vs. N.C. State             | L, 0-1   |
| 4/15   | Kentucky State       | W, 8-1   | (3) NCAA Northeast Regional; Ne  | w Britain, Conn. | 4/15   | Ole Miss                | L, 2-9   | 2/15   | (1) at Armstrong State         | W, 11-7  |
| 4/15   | Kentucky State       | W, 14-4  | ~                                |                  | 4/17   | Morehead State          | L, 6-8   | 2/16   | (1) vs. Howard                 | W, 13-3  |
| 4/15   | at Louisville        | W, 12-4  | 1989 (28-25-1, 10-17 SEC)        |                  | 4/18   | Wright State            | L, 1-5   | 2/21   | (2) vs. Georgia State          | W, 18-3  |
| 4/18   | Auburn               | L, 7-12  | 2/26 (1) vs. Penn St.            | W, 8-5           | 4/19   | Western Kentucky        | L, 1-5   | 2/22   | (2) at Mercer                  | W, 16-4  |
| 4/18   | Auburn               | W, 6-5   | 2/26 (1) vs. Penn St.            | W, 7-2           | 4/21   | at LSU                  | L, 1-8   | 2/28   | (3) vs. South Alabama          | L, 3-9   |
| 4/19   | Auburn               | W, 11-4  | 2/27 (1) vs. Penn St.            | L, 9-12          | 4/21   | at LSU                  | L, 0-9   | 2/29   | (3) at South Florida           | W, 6-5   |
| 4/21   | at Louisville        | W, 16-4  | 2/28 (1) vs. Arkansas            | L, 4-8           | 4/22   | at LSU                  | L, 3-9   | 3/1    | (3) vs. Eastern Michigan       | W, 3-0   |
| 4/22   | Middle Tenn. St.     | L, 3-5   | 3/1 (1) vs. Arkansas             | W, 6-2           | 4/24   | Austin Peay             | L, 10-17 | 3/4    | Lincoln Memorial               | W, 5-4   |
| 4/23   | Georgetown           | W, 15-9  | 3/3 at Florida                   | L, 9-10          | 4/25   | West Virginia           | W, 7-0   | 3/6    | (4) vs. Indiana                | W, 9-7   |
| 4/25   | at Ole Miss          | L, 5-6   | 3/4 at Florida                   | L, 6-12          | 4/25   | West Virginia           | W, 8-6   | 3/7    | (4) vs. Notre Dame             | W, 8-1   |
| 4/25   | at Ole Miss          | L, 3-7   | 3/4 at Florida                   | W, 7-4           | 4/26   | at Middle Tenn. St.     | L, 7-9   | 3/7    | (4) at Louisville              | L, 4-15  |
| 4/26   | at Ole Miss          | W, 14-8  | 3/11 (2) vs. Iowa                | L, 6-17          | 4/28   | at Auburn               | L, 6-9   | 3/8    | (4) vs. Notre Dame             | L, 2-6   |
| 4/29   | Cumberland (Ky.)     | W*, 9-0  | 3/12 (2) vs. Maine               | W, 8-7           | 4/28   | at Auburn               | W, 5-1   | 3/13   | Western Michigan               | W, 5-2   |
| 4/30   | Eastern Kentucky     | W, 9-6   | 3/12 (2) at Texas A&M            | L, 2-3           | 4/29   | at Auburn               | W, 7-4   | 3/14   | Western Michigan               | W, 12-4  |
| 5/2    | Mississippi State    | W, 2-1   | 3/13 (2) at Texas A&M            | L, 4-11          | 5/4    | Louisville              | W, 10-3  | 3/15   | Eastern Michigan               | W, 16-6  |
|        |                      |          |                                  |                  |        |                         |          |        | ~                              |          |





| 3/16       | Eastern Michigan               | W, 6-5             | 5/8 Georgia                                      | L, 5-8           | 3/13         | (3) vs. Maine                                | L, 3-4             | 4/17         | Cincinnati                           | W, 7-6             |
|------------|--------------------------------|--------------------|--------------------------------------------------|------------------|--------------|----------------------------------------------|--------------------|--------------|--------------------------------------|--------------------|
| 3/21       | Alabama                        | W, 6-4             | 5/9 Georgia                                      | W, 6-5           | 3/14         | (3) at Jacksonville                          | L, 2-8             | 4/19         | Florida                              | W, 7-4             |
| 3/21       | Alabama                        | W, 6-5             | 5/11 Middle Tenn. St.                            | W, 8-7           | 3/17         | (4) vs. Indiana                              | L, 0-3             | 4/20         | Florida                              | L, 5-10            |
| 3/22       | Alabama                        | W, 6-5             | 5/12 at Western Kentucky                         | W, 7-6           | 3/18         | (4) vs. Navy                                 | W, 4-3             | 4/21         | Florida                              | L, 3-10            |
| 3/24       | Minnesota                      | W, 11-8            | 5/15 South Carolina                              | L, 1-3           | 3/18         | (4) at Louisville                            | W, 11-3            | 4/24         | Eastern Kentucky                     | W, 10-2            |
| 3/25       | Minnesota                      | W, 5-4             | 5/15 South Carolina                              | W, 4-2           | 3/19         | (4) vs. Indiana                              | L, 11-15           | 4/26         | at Vanderbilt                        | L, 0-11            |
| 3/26       | Bowling Green                  | W, 5-1             | 5/16 South Carolina                              | L, 8-10          | 3/21         | at Western Kentucky                          | W, 8-7             | 4/27         | at Vanderbilt                        | L, 2-7             |
| 3/28       | at Auburn                      | W, 6-3             | 5/20 (1) vs. Florida                             | W, 7-1           | 3/24         | Ole Miss                                     | L, 0-5             | 4/28         | at Vanderbilt                        | W, 17-7            |
| 3/28       | at Auburn                      | W, 8-4             | 5/20 (1) vs. Florida<br>5/21 (1) vs. Tennessee   | W, 9-7           | 3/24         | Ole Miss                                     | W, 15-9            | 5/4          | at Georgia                           | W, 11-9            |
| 3/28       | at Auburn                      |                    | * *                                              |                  | 3/25         | Ole Miss                                     |                    |              |                                      |                    |
| 3/29       |                                | W, 12-5            |                                                  | W, 13-3          | 3/28         | at Xavier                                    | L, 12-14           | 5/5<br>5/8   | at Georgia                           | W, 11-8<br>L, 5-7  |
|            | Wright State                   | L, 3-10            | * *                                              | L, 6-7           |              |                                              | W, 6-2             |              | Western Kentucky                     |                    |
| 4/4        | Arkansas                       | W, 14-6            | 5/23 (1) vs. Tennessee                           | L, 4-6           | 3/29         | at Marshall                                  | W, 12-7            | 5/8          | Louisville                           | W, 11-5            |
| 4/4        | Arkansas                       | L, 9-10            | 5/28 (2) vs. Southern Cal                        | L, 1-7           | 3/31         | at Mississippi State                         | W, 5-3             | 5/10         | South Carolina                       | W, 8-3             |
| 4/5        | Arkansas                       | W, 10-7            | 5/29 (2) at Texas                                | L, 3-8           | 4/1          | at Mississippi State                         | L, 5-7             | 5/11         | South Carolina                       | W, 6-1             |
| 4/7        | Kentucky State                 | W, 16-5            | (1) SEC Tournament; Columbia, S.C.               |                  | 4/2          | at Mississippi State                         | L, 7-13            | 5/12         | South Carolina                       | W, 4-2             |
| 4/9        | Western Kentucky               | W, 10-9            | (2) NCAA Central Regional; Austin, Texas         | s .              | 4/5          | at Morehead State                            | L, 2-7             | 5/15         | (3) vs. Arkansas                     | W, 7-5             |
| 4/11       | at Tennessee                   | L, 2-3             |                                                  |                  | 4/7          | at LSU                                       | L, 0-11            | 5/16         | (3) vs. Alabama                      | L, 2-3             |
| 4/11       | at Tennessee                   | L, 1-2             | 1994 (32-25, 11-14 SEC)                          |                  | 4/8          | at LSU                                       | L, 7-16            | 5/17         | (3) vs. Mississippi State            | W, 4-1             |
| 4/12       | at Tennessee                   | L, 5-13            | 2/18 at The Citadel                              | L, 2-4           | 4/9          | at LSU                                       | L, 5-6             | 5/18         | (3) vs. LSU                          | W, 12-11           |
| 4/14       | Southern Illinois              | W, 24-11           | 2/19 at The Citadel                              | W, 5-4           | 4/11         | Marshall                                     | W, 4-1             | 5/19         | (3) vs. Alabama                      | L, 8-16            |
| 4/15       | at Middle Tenn. St.            | L, 3-8             | 2/20 at The Citadel                              | W, 11-2          | 4/12         | Bellarmine                                   | W, 17-5            |              | elston-Purina Baseball Challenge;    |                    |
| 4/18       | Florida                        | W, 10-5            | 2/25 at B'ham-Southern                           | W, 6-2           | 4/14         | Tennessee                                    | L, 6-7             | Wil          | lmington, N.C.                       |                    |
| 4/18       | Florida                        | L, 0-7             | 2/26 at Samford                                  | L, 2-5           | 4/15         | Tennessee                                    | L, 4-7             | (2) Biz      | g 10 Tires Classic; Montgomery, Ala. |                    |
| 4/19       | Florida                        | L, 4-9             | 2/27 at UAB                                      | W, 7-4           | 4/16         | Tennessee                                    | L, 10-12           | (3) SE       | CC Tournament; Birmingham, Ala.      |                    |
| 4/21       | at Louisville                  | L, 11-12           | 3/4 (1) vs. Indiana                              | W, 5-4           | 4/18         | at Middle Tenn. St.                          | L, 2-8             |              |                                      |                    |
| 4/22       | Austin Peay                    | W, 20-5            | 3/5 (1) vs. Tennessee Tech                       | W, 9-4           | 4/20         | Xavier                                       | W, 9-7             | 1997         | (20-34-1, 10-20 SEC)                 |                    |
|            | at Eastern Kentucky            | W, 15-6            | 3/5 (1) at Louisville                            | W, 18-9          | 4/21         | at Florida                                   | L, 1-5             | 2/14         | at Stetson                           | L, 5-6             |
| 4/25       | Vanderbilt                     | L, 6-8             | 3/6 (1) vs. Indiana                              | L, 8-9           | 4/22         | at Florida                                   | L, 3-7             | 2/15         | at Stetson                           | L, 6-9             |
| 4/25       | Vanderbilt                     | L, 4-6             | 3/12 (1) vs. Eastern Michigan                    | W, 7-5           | 4/23         | at Florida                                   | L, 4-8             | 2/16         | at Stetson                           | T, 7-7             |
| 4/26       | Vanderbilt                     | W, 13-2            | 3/12 (1) vs. Eastern Michigan                    | W, 4-2           | 4/25         | at Louisville                                | W, 15-6            | 2/22         | at Clemson                           | L, 6-7             |
| 4/28       | Louisville                     | W, 20-2            | 3/14 (2) at Fresno State                         | L, 3-8           | 4/26         | at Eastern Kentucky                          | L, 5-11            | 2/22         | at Clemson                           | L, 3-4             |
| 4/29       | at Wright State                | W, 6-5             | 3/15 (2) vs. Illinois State                      | W, 12-5          | 4/27         | Western Kentucky                             | W, 8-3             | 2/23         | at Clemson                           | L, 3-10            |
| 4/30       | Middle Tenn. St.               | L, 7-8             | 3/16 (2) vs. Maine                               | W, 11-3          | 4/28         | at Vanderbilt                                | W, 9-5             | 3/1          | (1) vs. South Alabama                | L, 8-11            |
| 5/2        | at Georgia                     | L, 4-6             | 3/17 (2) vs. New Mexico                          | L, 4-5           | 4/29         | at Vanderbilt                                | L, 2-8             | 3/2          | (1) vs. Lamar                        | W, 9-2             |
| 5/2        | at Georgia                     | L, 4-5             | 3/18 (2) vs. Washington St.                      | L, 5-13          | 4/30         | at Vanderbilt                                | W, 8-5             | 3/2          | (1) vs. Troy State                   | L, 2-7             |
| 5/3        | at Georgia                     | L, 1-12            | 3/19 (2) vs. Washington St.                      | L, 5-6           | 5/5          | Georgia                                      | W, 13-3            | 3/7          | at Ole Miss                          | W, 1-0             |
| 5/7        | Eastern Kentucky               | L, 1-12<br>L, 5-7  | 3/22 Marshall                                    | W, 9-5           | 5/6          | Georgia                                      | L, 4-8             | 3/8          | at Ole Miss                          | L, 2-8             |
|            | ,                              |                    | 3/25 at Ole Miss                                 |                  |              |                                              |                    |              |                                      |                    |
| 5/9        | at South Carolina              | L, 4-11            |                                                  | W, 6-3           | 5/7          | Georgia                                      | L, 5-7             | 3/9          | at Ole Miss                          | L, 4-10            |
| 5/9        | at South Carolina              | L, 3-4             | 3/26 at Ole Miss                                 | L, 2-13          | 5/10         | Louisville                                   | W, 10-8            | 3/10         | at Murray State                      | L, 7-12            |
| 5/10       | at South Carolina              | L, 5-16            | 3/29 Marshall                                    | L, 6-8           | 5/12         | South Carolina                               | L, 3-4             | 3/11         | Austin Peay                          | W, 14-0            |
|            | annah, Ga.                     |                    | 3/30 at Xavier                                   | W, 9-5           | 5/13         | South Carolina                               | W, 12-10           | 3/12         | Ohio                                 | L, 4-15            |
|            | scon, Ga.                      |                    | 4/1 Mississippi State                            | L, 3-4           | 5/14         | South Carolina                               | W, 22-11           | 3/14         | Mississippi State                    | L, 5-6             |
|            | mpa, Fla.                      |                    | 4/2 Mississippi State                            | L, 12-13         | 5/18         | (5) vs. South Carolina                       | W, 6-2             | 3/15         | Mississippi State                    | L, 4-14            |
| (4) Loi    | iisville, Ky.                  |                    | 4/3 Mississippi State                            | L, 13-16         | 5/19         | (5) vs. Georgia                              | W, 9-8             | 3/16         | Mississippi State                    | W, 14-10           |
|            |                                |                    | 4/5 Southern Illinois                            | L, 14-15         | 5/20         | (5) vs. Vanderbilt                           | W, 9-6             | 3/19         | at Morehead State                    | L, 14-16           |
| 1993 (     | (38-23-1, 14-14-1 SEC)         |                    | 4/7 Morehead State                               | L, 7-10          | 5/21         | (5) at Tennessee                             | L, 5-22            | 3/21         | at Arkansas                          | W, 11-5            |
| 2/19       | vs. N.C. State                 | L, 2-3             | 4/8 LSU                                          | W, 9-6           | 5/21         | (5) at Tennessee                             | L, 2-7             | 3/22         | at Arkansas                          | L, 8-9             |
| 2/20       | at Armstrong State             | W, 3-0             | 4/9 LSU                                          | W, 13-3          | (1) Soi      | uthern Challenge; Charleston, S.C.           |                    | 3/23         | at Arkansas                          | L, 4-11            |
| 2/21       | vs. Howard                     | W, 8-2             | 4/12 Western Kentucky                            | W, 8-4           | (2) Ser      | rvice Academy Classic; Millington, T         | enn.               | 3/25         | Georgetown (Ky.)                     | W, 10-4            |
| 2/26       | at UAB                         | L, 1-3             | 4/13 at Morehead State                           | W, 20-6          | (3) Jac      | ksonville Greyhound Racing Classic;          |                    | 3/26         | Eastern Kentucky                     | L, 1-6             |
| 2/27       | at UAB                         | W, 8-1             | 4/16 at Tennessee                                | W, 12-7          | Jack         | rsonville, Fla.                              |                    | 3/28         | Auburn                               | L, 0-5             |
| 2/28       | Tennessee Tech                 | L, 1-6             | 4/16 at Tennessee                                | L, 1-3           | (4) Big      | Four Classic; Louisville, Ky.                |                    | 3/29         | Auburn                               | W, 6-5             |
| 3/5        | Indiana                        | L, 3-4             | 4/17 at Tennessee                                | L, 4-9           | (5) SE       | C East Tournament; Knoxville, Ten            | 7.                 | 3/30         | Auburn                               | L, 3-18            |
| 3/6        | Dayton                         | W, 12-10           | 4/18 at Eastern Kentucky                         | L, 7-14          |              |                                              |                    | 4/1          | at Xavier                            | W, 14-7            |
| 3/6        | Louisville                     | W, 10-2            | 4/19 at Western Kentucky                         | W, 12-5          | 1996         | (35-24, 15-14 SEC)                           |                    | 4/2          | Birmingham-Southern                  | L, 3-4             |
| 3/7        | Indiana                        | W, 4-1             | 4/20 Xavier                                      | W, 18-2          | 2/16         | at Florida Atlantic                          | L, 7-8             | 4/4          | at Alabama                           | L, 3-10            |
| 3/10       | Dayton                         | W, 9-1             | 4/22 Florida                                     | L, 15-16         | 2/17         | at Florida Atlantic                          | W, 3-1             | 4/5          | at Alabama                           | W, 9-2             |
| 3/11       | Georgetown (Ky.)               | W, 18-2            | 4/23 Florida                                     | W, 11-5          | 2/18         | at Florida Atlantic                          | W, 7-2             | 4/6          | at Alabama                           | L, 5-9             |
| 3/19       | Notre Dame                     | L, 6-7             | 4/24 Florida                                     | W, 6-1           | 2/23         | (1) at UNC-Wilm.                             | W, 6-3             | 4/8          | Marshall                             | W, 9-4             |
| 3/20       | Notre Dame                     | W, 13-10           | 4/26 at Louisville                               | W, 18-7          | 2/24         | (1) vs. East Carolina                        | L, 4-5             | 4/8          | Western Kentucky                     | W, 9-8             |
| 3/21       | Notre Dame                     | W, 8-7             | 4/27 at Murray State                             | W, 21-9          | 2/25         | (1) vs. Old Dominion                         | W, 12-8            | 4/11         | Tennessee                            | W, 14-1            |
| 3/21       | Notre Dame                     | W, 9-6             | 4/30 Vanderbilt                                  | L, 3-4           | 3/1          | (2) vs. Troy State                           | W, 9-2             | 4/12         | Tennessee                            | L, 6-7             |
| 3/23       | Xavier                         | W, 14-1            | 4/30 Vanderbilt                                  | L, 5-10          | 3/2          | (2) vs. Iroy state<br>(2) vs. Indiana        | W, 4-3             | 4/13         | Tennessee                            | L, 4-11            |
| 3/24       | Morehead State                 | W, 8-3             | 5/1 Vanderbilt                                   | W, 11-10         | 2/3          | (2) vs. Samford                              | W, 16-5            | 4/15         | IUPUI                                | W, 18-4            |
| 3/27       | at Alabama                     | W, 6-3             | 5/7 at Georgia                                   | L, 2-25          | 3/5          | Kentucky Wesleyan                            | W, 19-5            | 4/18         | at Florida                           | L, 3-8             |
| 3/28       | at Alabama                     | W, 7-4             | 5/8 at Georgia                                   | W, 12-6          | 3/6          | Georgetown (Ky.)                             | W, 16-7            | 4/19         | at Florida                           | L, 4-8             |
| 3/30       | at Alabama                     | L, 7-8             | 5/9 at Georgia                                   | L, 4-5           | 3/10         | Ole Miss                                     | W, 2-1             | 4/20         | at Florida                           | L, 6-18            |
| 4/3        | at Eastern Kentucky            | W, 8-0             | 5/10 Eastern Kentucky                            | W, 15-0          | 3/10         | Ole Miss                                     | W, 5-3             | 4/22         | Morehead State                       | W, 8-7             |
| 4/3        | Auburn                         | L, 4-10            | 5/10 Lastern Rentucky<br>5/11 Louisville         | W, 9-8           | 3/11         | Ole Miss                                     | W, 8-0             | 4/12         | at Louisville                        | L, 7-8             |
| 4/3        | Auburn                         | L, 4-10<br>L, 3-7  | 5/11 Louisville<br>5/13 at South Carolina        | W, 2-0           | 3/12         | Toledo                                       | W, 7-2             | 4/12         | Georgia                              | L, 7-8<br>L, 0-15  |
|            |                                |                    | 5/14 at South Carolina                           |                  | 3/15         |                                              |                    |              |                                      |                    |
| 4/6<br>4/7 | Auburn<br>at Southern Illinois | L, 8-16<br>W, 7-5  | 5/14 at South Carolina<br>5/15 at South Carolina | L, 8-9<br>W, 4-2 | 3/15         | at Austin Peay                               | L, 8-19<br>L, 5-9  | 4/26<br>4/27 | Georgia                              | W, 9-8<br>L, 6-16  |
| 4/7        | Marshall                       | W, 7-5<br>W, 12-11 | 5/19 (3) South Carolina                          | W, 4-2<br>W, 6-5 | 3/16         | at Mississippi State<br>at Mississippi State | L, 5-9<br>L, 11-18 | 4/27         | Georgia<br>at Western Kentucky       | L, 6-16<br>L, 7-10 |
|            |                                |                    |                                                  |                  |              | 11                                           |                    |              |                                      |                    |
| 4/10       | at Arkansas                    | L, 0-1             | 5/20 (3) Georgia                                 | L, 5-17          | 3/23         | at Mississippi State                         | L, 5-7             | 4/30         | Cincinnati                           | W, 8-1             |
| 4/10       | at Arkansas<br>at Arkansas     | W, 9-3             | 5/21 (3) Vanderbilt (1) Louisville, Ky.          | L, 6-15          | 3/23<br>3/24 | Arkansas                                     | L, 9-16            | 5/2          | Vanderbilt                           | L, 10-11           |
| 4/13       |                                | L, 4-8             |                                                  |                  |              | Arkansas                                     | W, 6-5             | 5/4          | Vanderbilt                           | L, 4-7             |
| 4/13       | Western Kentucky               | W, 15-9            | (2) Fresno, Calif.                               |                  | 3/26         | Arkansas                                     | L, 5-7             | 5/5          | Vanderbilt                           | W, 3-2             |
| 4/14       | Kentucky Wesleyan              | W, 8-5             | (3) SEC Tournament; Lexington, Ky.               |                  | 3/27         | at Morehead State                            | L, 6-9             | 5/5          | Louisville                           | W, 13-11           |
| 4/15       | Morehead State                 | L, 4-7             |                                                  |                  | 3/27         | at Marshall                                  | W, 15-1            | 5/9          | at South Carolina                    | W, 7-5             |
| 4/17       | Tennessee                      | L, 3-14            | 1995 (29-32, 10-19 SEC)                          |                  | 3/29         | at Auburn                                    | L, 10-16           | 5/10         | at South Carolina                    | L, 5-12            |
| 4/17       | Tennessee                      | L, 3-4             | 2/10 (1) vs. The Citadel                         | W, 3-2           | 3/30         | at Auburn                                    | W, 7-4             | 5/11         | at South Carolina                    | W, 5-0             |
| 4/18       | Tennessee                      | L, 5-8             | 2/12 (1) vs. Ga. Southern                        | L, 3-5           | 3/31         | at Auburn                                    | L, 6-12            | (1) Bl       | ue-Gray Classic; Montgomery, Ala.    |                    |
| 4/20       | at Louisville                  | L, 1-2             | 2/17 at South Alabama                            | L, 5-6           | 4/1          | at Western Kentucky                          | L, 16-17           |              |                                      |                    |
| 4/22       | Austin Peay                    | W, 13-2            | 2/18 at South Alabama                            | L, 0-6           | 4/2          | Xavier                                       | W, 16-0            | 1998         | (26-31, 12-18 SEC)                   |                    |
| 4/24       | at Florida                     | W, 5-3             | 2/19 at South Alabama                            | L, 1-11          | 4/3          | Morehead State                               | L, 9-10            | 2/6          | New Mexico State                     | W, 8-6             |
| 4/24       | at Florida                     | W, 7-6             | 2/24 (2) vs. Army                                | W, 8-6           | 4/5          | Alabama                                      | L, 4-17            | 2/7          | Oklahoma State                       | W, 5-4             |
| 4/25       | at Florida                     | W, 7-4             | 2/24 (2) vs. Navy                                | W, 3-2           | 4/6          | Alabama                                      | W, 3-2             | 2/14         | at Coastal Carolina                  | L, 6-11            |
| 4/27       | Eastern Kentucky               | W, 3-2             | 2/25 (2) vs. Air Force                           | W, 4-1           | 4/7          | Alabama                                      | L, 1-4             | 2/15         | at Coastal Carolina                  | L, 7-8             |
| 4/28       | Louisville                     | W, 5-4             | 2/26 (2) vs. Memphis                             | W, 8-2           | 4/9          | Marshall                                     | W, 26-5            | 2/21         | at Southern Mississippi              | L, 10-15           |
| 4/29       | Kentucky State                 | W, 19-4            | 3/1 Murray State                                 | W, 7-5           | 4/10         | Cincinnati                                   | W, 16-7            | 2/22         | at Southern Mississippi              | W, 10-6            |
| 5/1        | at Vanderbilt                  | W, 11-5            | 3/4 Ohio University                              | W, 9-5           | 4/12         | at Tennessee                                 | W, 4-3             | 2/27         | at Long Beach State                  | L, 4-6             |
| 5/2        | at Vanderbilt                  | W, 24-8            | 3/5 Ohio University                              | L, 3-4           | 4/13         | at Tennessee                                 | W, 5-4             | 2/28         | at Long Beach State                  | L, 2-19            |
| 5/2        | at Vanderbilt                  | T, 4-4             | 3/11 (3) vs. Cent. Michigan                      | W, 7-6           | 4/14         | at Tennessee                                 | L, 2-12            | 3/1          | at Long Beach State                  | L, 1-13            |
| 5/8        | Georgia                        | W, 14-2            | 3/12 (3) at North Florida                        | L, 3-6           | 4/14         | Middle Tenn. St.                             | L, 2-12<br>L, 2-11 | 3/3          | Lincoln Memorial                     | W, 11-10           |
| 5,0        | <u></u>                        | ***, 17-2          | -,12 (5) at 1101th 1101th                        | 1, 5-0           | 1,10         |                                              | 11 نه رند          | 515          |                                      | , 11 10            |

## \*\*\*\*\*\*\*\*

# WE ARE **!**.



| 3/4          | Ohio                           | W, 16-4            | 5/1          | at South Carolina                                                           | W, 11-10          | 2/25         | (2) vs. Illinois                   | W, 6-2             | 4/28         | South Carolina                                 | L, 6-12           |
|--------------|--------------------------------|--------------------|--------------|-----------------------------------------------------------------------------|-------------------|--------------|------------------------------------|--------------------|--------------|------------------------------------------------|-------------------|
| 3/6          | at Vanderbilt                  | L, 2-14            | 5/2          | at South Carolina                                                           | W, 5-4            | 3/2          | Kent State                         | W, 4-2             | 5/3          | at Arkansas                                    | L, 1-5            |
| 3/7          | at Vanderbilt                  | L, 5-7             | 5/2          | at South Carolina                                                           | W, 7-4            | 3/3          | Kent State                         | W, 10-7            | 5/4          | at Arkansas                                    | W, 5-2            |
| 3/8          | at Vanderbilt                  | W, 13-9            | 5/5          | Cincinnati                                                                  | L, 2-3            | 3/7          | Eastern Kentucky                   | W, 12-1            | 5/5          | at Arkansas                                    | W, 1-0            |
| 3/13         | Ole Miss                       | L, 1-8             | 5/7          | Auburn                                                                      | W, 10-1           | 3/9          | at Ole Miss                        | W, 6-0             | 5/7          | Morehead State                                 | L, 1-3 (11)       |
| 3/14         | Ole Miss                       | W, 7-6             | 5/8          | Auburn                                                                      | L, 4-7            | 3/10         | at Ole Miss                        | L, 3-5             | 5/10         | at Vanderbilt                                  | L, 1-3            |
| 3/15         | Ole Miss                       | L, 8-21            | 5/9          | Auburn                                                                      | L, 4-5            | 3/11         | at Ole Miss                        | W, 7-6             | 5/11         | at Vanderbilt                                  | W, 19-7           |
| 3/17         | Marshall                       | L, 9-13            | 5/12         | Murray State                                                                | W, 10-9           | 3/13         | Tennessee-Martin                   | W, 11-3            | 5/12         | at Vanderbilt                                  | L, 4-17           |
| 3/18         | Toledo<br>at Tennessee         | W, 8-2             | 5/12         | Butler<br>at LSU                                                            | W, 8-7            | 3/14         | Tennessee-Martin<br>Alabama        | W, 8-1             | 5/14<br>5/18 | at Western Kentucky                            | L, 6-9            |
| 3/20<br>3/21 | at Tennessee                   | L, 5-13<br>L, 5-16 | 5/14<br>5/15 | at LSU                                                                      | L, 2-7<br>W, 13-8 | 3/16<br>3/17 |                                    | L, 1-3             | 5/18         | Florida<br>Florida                             | L, 4-14           |
| 3/21         | at Tennessee<br>at Tennessee   |                    | 5/15         | at LSU                                                                      |                   | 3/17         | Alabama<br>Alabama                 | L, 1-15<br>L, 7-26 | 5/18         | Florida<br>Florida                             | L, 6-18<br>L, 4-5 |
|              | IUPU-Fort Wayne                | W, 13-10<br>W, 8-4 | 5/16         | (3) vs. Arkansas                                                            | L, 4-6            | 3/21         |                                    |                    |              | ntinental Express Aggie Baseba                 |                   |
| 3/24<br>3/25 | Austin Peay State              | W, 8-4<br>W, 8-5   | 5/20         | (3) vs. LSU                                                                 | L, 4-6<br>L, 0-10 | 3/23         | at Austin Peay<br>Tennessee        | W, 5-2<br>L, 3-5   |              | ntinentat Express Aggie Baseva<br>ion, Texas   | u Ciassic; Couege |
| 3/23         | LSU                            | L, 3-7             |              | anklin-Life Shootout; Charleston, S.C.                                      |                   | 3/24         | Tennessee                          | L, 5-10            |              | ion, 1 exas<br>oliday Inn North Classic; Lexin | ston Vu           |
| 3/28         | LSU                            | L, 3-7<br>L, 2-7   |              | unkun-Lije Shootoui; Charleston, S.C.<br>lue-Gray Classic; Montgomery, Ala. |                   | 3/24         | Tennessee                          | L, 0-6             | (2) 110      | niauy inn ivorin Ciassic; Lexin                | gion, Ky.         |
| 3/29         | LSU                            | L, 6-11            |              | EC Tournament; Birmingham, Ala.                                             |                   | 3/27         | at Western Kentucky                | L, 2-9             | 2003         | (24-32, 9-20 SEC)                              |                   |
| 3/31         | Belmont                        | W, 10-9            | (3) 31       | C 1 ournament; Birmingnam, Ata.                                             |                   | 3/28         | at Xavier                          | W, 13-4            | 2/13         | (1) at Stetson                                 | L, 5-8            |
| 4/1          | Xavier                         | L, 5-11            | 2000         | (38-20-1, 12-16-1 SEC)                                                      |                   | 3/30         | at LSU                             | L, 2-6             | 2/14         | (1) vs. Maryland                               | W, 6-4            |
| 4/3          | Florida                        | L, 10-20           | 2/11         | at Charleston So.                                                           | W, 6-3            | 3/31         | at LSU                             | L, 5-9             | 2/15         | (1) vs. George Wash.                           | W, 3-2 (11)       |
| 4/4          | Florida                        | L, 10-32           | 2/12         | at Charleston So.                                                           | W, 13-2           | 4/1          | at LSU                             | W, 9-5             | 2/21         | (2) at The Citadel                             | L, 1-3            |
| 4/5          | Florida                        | L, 2-12            | 2/13         | (1) vs. Howard                                                              | W, 4-3            | 4/4          | Tennessee Tech                     | W, 23-2            | 2/22         | (2) vs. Boston College                         | W, 5-4            |
| 4/7          | Morehead State                 | W, 11-3            | 2/13         | (1) vs. Howard                                                              | W, 11-0           | 4/6          | at Florida                         | L, 6-7             | 2/23         | (2) vs. Richmond                               | L, 10-11          |
| 4/8          | Western Carolina               | L, 5-6             | 2/18         | at Jacksonville                                                             | W, 10-2           | 4/7          | at Florida                         | L, 9-10            | 2/28         | Marshall                                       | W, 9-6            |
| 4/10         | at Mississippi State           | L, 2-3             | 2/19         | at Jacksonville                                                             | W, 6-3            | 4/8          | at Florida                         | L, 8-9             | 3/1          | Eastern Illinois                               | L, 3-4 (10)       |
| 4/11         | at Mississippi State           | W, 3-2             | 2/20         | (2) Navy                                                                    | W, 11-2           | 4/10         | Louisville                         | W, 8-3             | 3/2          | at UAB                                         | L, 2-3 (11)       |
| 4/12         | at Mississippi State           | W, 12-9            | 2/25         | at UAB                                                                      | W, 4-3            | 4/11         | at Miami (Ohio)                    | L, 10-11           | 3/5          | East Tennessee State                           | W, 3-0            |
| 4/14         | Western Kentucky               | L, 6-8             | 2/26         | (3) Eastern Illinois                                                        | W, 5-2            | 4/13         | Vanderbilt                         | W, 6-4             | 3/7          | Purdue                                         | L, 3-16           |
| 4/17         | at Georgia                     | L, 3-12            | 2/27         | Belmont                                                                     | W, 6-4            | 4/14         | Vanderbilt                         | L, 8-10            | 3/8          | Purdue                                         | W, 2-1            |
| 4/18         | at Georgia                     | W, 8-7             | 3/3          | Dayton                                                                      | W, 9-6            | 4/15         | Vanderbilt                         | W, 7-1             | 3/9          | Purdue                                         | W, 7-1            |
| 4/19         | at Georgia                     | W, 9-4             | 3/4          | Dayton                                                                      | W, 9-3            | 4/18         | (3) Western Kentucky               | W, 9-5             | 3/11         | Indiana State                                  | L, 0-9            |
| 4/21         | Murray State                   | W, 20-3            | 3/5          | Dayton                                                                      | W, 11-0           | 4/20         | at Mississippi State               | L, 4-10            | 3/12         | Indiana State                                  | L, 3-7            |
| 4/22         | Eastern Kentucky               | W, 8-7             | 3/7          | Miami (Ohio)                                                                | W, 9-3            | 4/21         | at Mississippi State               | L, 4-9             | 3/14         | at Ole Miss                                    | L, 2-3 (10)       |
| 4/24         | Arkansas                       | L, 1-17            | 3/8          | Yale                                                                        | W, 17-0           | 4/22         | at Mississippi State               | L, 7-8             | 3/15         | at Ole Miss                                    | L, 2-9            |
| 4/25         | Arkansas                       | W, 15-5            | 3/11         | at Alabama                                                                  | L, 4-5            | 4/24         | at Cincinnati                      | L, 2-3             | 3/16         | at Ole Miss                                    | L, 5-7            |
| 4/26         | Arkansas                       | W, 4-3             | 3/11         | at Alabama                                                                  | L, 5-6            | 4/25         | Cincinnati                         | L, 4-11            | 3/18         | Marshall                                       | W, 14-1           |
| 4/28         | at Western Kentucky            | W, 13-3            | 3/12         | at Alabama                                                                  | W, 11-10          | 4/27         | Arkansas                           | W, 5-4             | 3/21         | Auburn                                         | L, 10-14          |
| 5/1          | at Auburn                      | W, 10-7            | 3/14         | Lincoln Memorial                                                            | W, 10-4           | 4/28         | Arkansas                           | L, 11-16           | 3/22         | Auburn                                         | L, 3-10           |
| 5/2          | at Auburn                      | L, 3-14            | 3/15         | at East. Kentucky                                                           | W, 13-5           | 4/29         | Arkansas                           | L, 5-9             | 3/23         | Auburn                                         | L, 3-10           |
| 5/3          | at Auburn                      | L, 2-15            | 3/17         | Mississippi State                                                           | L, 6-9            | 5/1          | Morehead State                     | W, 14-5            | 3/25         | Kent State                                     | W, 3-2            |
| 5/5          | Louisville                     | L, 5-10            | 3/18         | Mississippi State                                                           | L, 6-7            | 5/4          | at South Carolina                  | L, 0-11            | 3/26         | Kent State                                     | W, 14-1           |
| 5/6          | Cincinnati                     | W, 22-6            | 3/21         | Lee University                                                              | W, 7-6            | 5/5          | at South Carolina                  | L, 0-11<br>L, 0-10 | 3/28         | Arkansas                                       | L, 2-9            |
| 5/8          | South Carolina                 | W, 8-7             | 3/24         | at Tennessee                                                                | W, 7-5            | 5/6          | at South Carolina                  | L, 3-12            | 3/29         | Arkansas                                       | L, 1-2            |
| 5/9          | South Carolina                 | W, 15-14           | 3/25         | at Tennessee                                                                | W, 7-6            | 5/8          | Winthrop                           | W, 3-12            | 3/30         | Arkansas                                       | L, 9-10           |
| 5/10         | South Carolina                 | L, 6-17            | 3/26         | at Tennessee                                                                | L, 3-12           | 5/11         | Georgia                            | L, 3-7             | 4/2          | Cincinnati                                     | W, 10-9           |
| 5/10         | (1) vs. Florida                | L, 6-17<br>L, 4-6  | 3/29         | Xavier                                                                      | W, 15-5           | 5/11         |                                    | L, 3-7<br>W, 4-3   | 4/4          |                                                | L, 1-8            |
|              |                                |                    |              |                                                                             |                   |              | Georgia                            |                    |              | at Mississippi State                           |                   |
| 5/14         | (1) vs. Alabama                | L, 3-8             | 3/31         | Ole Miss                                                                    | W, 6-5            | 5/13         | Georgia                            | L, 6-10            | 4/5          | at Mississippi State                           | W, 8-2            |
| (1) SE       | C Tournament; Birmingham, Ala. |                    | 4/1          | Ole Miss                                                                    | L, 5-8            |              | inthrop Tournament; Rock Hill, S.C | ,                  | 4/8          | Wright State                                   | W, 4-2            |
| 1000         | (25 22 12 17 CEC)              |                    | 4/2          | Ole Miss                                                                    | W, 3-0            |              | ini Desert Classic; Tucson, Ariz.  |                    | 4/11         | at Alabama                                     | L, 7-8            |
|              | 25-32, 13-17 SEC)              | Y 2 10             | 4/5          | Tennessee Tech                                                              | W, 6-0            | (3) Ap       | plebees Park; Lexington, Ky.       |                    | 4/12         | at Alabama                                     | W, 5-3            |
| 2/12         | at Florida Atlantic            | L, 2-18            | 4/7          | Florida                                                                     | L, 2-7            |              | (                                  |                    | 4/13         | at Alabama                                     | L, 1-4            |
| 2/13         | at Florida Atlantic            | L, 10-11           | 4/8          | Florida                                                                     | L, 0-18           |              | (17-36, 6-24 SEC)                  | *.*                | 4/16         | at Western Kentucky                            | L, 2-3            |
| 2/14         | at Florida Atlantic            | L, 6-19            | 4/9          | Florida                                                                     | T, 6-6            | 2/15         | at Samford                         | W, 9-1             | 4/18         | Tennessee                                      | W, 1-0            |
| 2/19         | at The Citadel                 | L, 1-4             | 4/12         | Louisville                                                                  | W, 10-3           | 2/16         | at B'ham-Southern                  | W, 5-4             | 4/19         | Tennessee                                      | W, 4-1            |
| 2/20         | (1) vs. Old Dominion           | L, 3-6             | 4/14         | at Georgia                                                                  | L, 3-5            | 2/17         | at UAB                             | L, 1-3             | 4/20         | Tennessee                                      | L, 8-9            |
| 2/21         | (1) vs. Richmond               | W, 2-1             | 4/15         | at Georgia                                                                  | W, 7-1            | 2/22         | (1) at Texas A&M                   | L, 0-4             | 4/22         | at Louisville                                  | L, 5-7            |
| 2/26         | (2) vs. Ohio State             | L, 6-9             | 4/16         | at Georgia                                                                  | W, 5-4            | 2/23         | (1) vs. Pepperdine                 | W, 5-4             | 4/25         | Georgia                                        | W, 8-1            |
| 2/27         | (2) vs. Minnesota              | W, 12-8            | 4/18         | Cincinnati                                                                  | W, 12-2           | 2/23         | (1) vs. Wash. State                | L, 3-7             | 4/26         | Georgia                                        | W, 9-4            |
| 2/28         | (2) vs. Troy State             | W, 9-8             | 4/19         | at West. Kentucky                                                           | L, 4-8            | 2/24         | (1) vs. Pepperdine                 | L, 17-18           | 4/27         | Georgia                                        | L, 0-12           |
| 3/6          | Illinois                       | L, 7-15            | 4/22         | South Carolina                                                              | L, 5-15           | 2/25         | (1) vs. Wash. State                | L, 8-9 (8)         | 4/29         | Lipscomb                                       | L, 7-9            |
| 3/7          | Indiana                        | L, 2-7             | 4/22         | South Carolina                                                              | L, 10-11          | 2/25         | at Texas A&M                       | W, 3-1             | 4/30         | Eastern Kentucky                               | W, 18-8           |
| 3/12         | Vanderbilt                     | L, 2-3             | 4/23         | South Carolina                                                              | L, 6-18           | 3/1          | (2) Miami (Ohio)                   | L, 2-3             | 5/2          | at South Carolina                              | L, 4-5            |
| 3/13         | Vanderbilt                     | L, 4-9             | 4/25         | at Louisville                                                               | W, 13-7           | 3/2          | (2) Miami (Ohio)                   | W, 6-3             | 5/3          | at South Carolina                              | L, 2-7            |
| 3/13         | Vanderbilt                     | W, 4-1             | 4/28         | at Arkansas                                                                 | W, 7-6            | 3/5          | Western Michigan                   | W, 14-6            | 5/4          | at South Carolina                              | L, 0-5            |
| 3/16         | Miami (Ohio)                   | W, 13-2            | 4/29         | at Arkansas                                                                 | L, 10-12          | 3/6          | Western Michigan                   | L, 5-9             | 5/7          | Louisville                                     | W, 9-5            |
| 3/19         | at Ole Miss                    | L, 6-7             | 4/30         | at Arkansas                                                                 | L, 5-8            | 3/8          | Ball State<br>Ball State           | W, 3-2             | 5/9          | Vanderbilt                                     | L, 5-7 (10)       |
| 3/20         | at Ole Miss                    | L, 1-9             | 5/2          | Morehead State                                                              | L, 11-12          | 3/9          |                                    | L, 5-22            | 5/10         | Vanderbilt                                     | W, 5-1            |
| 3/21         | at Ole Miss                    | L, 2-3             | 5/5          | LSU                                                                         | L, 0-9            | 3/10         | Ball State                         | W, 6-5 (10)        | 5/11         | Vanderbilt                                     | W, 6-5 (10)       |
| 3/24         | at Morehead State              | W, 10-5            | 5/6          | LSU                                                                         | L, 3-6            | 3/13         | Austin Peay                        | W, 4-3             | 5/13         | Western Kentucky                               | L, 3-10           |
| 3/26         | Mississippi State              | W, 12-6            | 5/7          | LSU                                                                         | W, 7-4            | 3/15         | at Auburn                          | W, 3-1             | 5/14         | Morehead State                                 | W, 10-4           |
| 3/27         | Mississippi State              | L, 5-10            | 8/9          | West. Kentucky                                                              | W, 3-1            | 3/16         | at Auburn                          | L, 3-4             | 5/16         | at Florida                                     | L, 0-19           |
| 3/28         | Mississippi State              | L, 6-11            | 5/10         | Ohio University                                                             | W, 8-5            | 3/17         | at Auburn                          | L, 0-5             | 5/17         | at Florida                                     | L, 4-13           |
| 3/30         | at Eastern Kentucky            | L, 8-9             | 5/12         | at Vanderbilt                                                               | W, 9-5            | 3/23         | Mississippi State                  | L, 2-4             | 5/18         | at Florida                                     | W, 7-5            |
| 3/31         | at Xavier                      | W, 8-7             | 5/13         | at Vanderbilt                                                               | W, 7-3            | 3/23         | Mississippi State                  | W, 8-7             |              | ntrak Invitational; DeLand, Fl                 |                   |
| 4/2          | Georgia                        | W, 3-1             | 5/14         | at Vanderbilt                                                               | W, 11-1           | 3/24         | Mississippi State                  | L, 3-13            |              | arleston Crab House Challenge                  | ?;                |
| 4/3          | Georgia                        | L, 8-9             | 5/17         | (3) vs. South Carolina                                                      | W, 6-4            | 3/30         | Ole Miss                           | L, 5-9             | Cha          | erleston, S.C.                                 |                   |
| 4/4          | Georgia                        | W, 6-4             | 5/18         | (3) vs. Florida                                                             | L, 7-8            | 3/30         | Ole Miss                           | L, 4-5             |              | (2/ 20 = 5 - 2 = 5                             |                   |
| 4/6          | Eastern Kentucky               | W, 8-3             | 5/19         | (3) vs. South Carolina                                                      | L, 5-12           | 3/31         | Ole Miss                           | L, 2-12            |              | (24-30, 7-23 SEC)                              |                   |
| 4/7          | at Ohio                        | W, 12-6            |              | harleston, S.C.                                                             |                   | 4/3          | Eastern Kentucky                   | W, 13-4            | 2/13         | (1) vs. Kent State                             | W, 3-2            |
| 4/9          | at Arkansas                    | L, 2-15            |              | cksonville, Fla.                                                            |                   | 4/5          | at Tennessee                       | L, 7-12            | 2/18         | Georgetown College                             | W, 8-4            |
| 4/10         | at Arkansas                    | L, 1-10            |              | irmingham, Ala.                                                             |                   | 4/6          | at Tennessee                       | L, 10-16           | 2/20         | Eastern Michigan                               | L, 5-14           |
| 4/11         | at Arkansas                    | L, 5-9             | (4) SE       | EC Tournament; Birmingham, Ala.                                             |                   | 4/7          | at Tennessee                       | W, 6-1             | 2/21         | Eastern Michigan                               | L, 13-17          |
| 4/13         | Louisville                     | L, 8-10            |              |                                                                             |                   | 4/9          | Marshall                           | W, 14-4            | 2/22         | Eastern Michigan                               | W, 18-7           |
| 4/14         | Belmont                        | W, 7-6             |              | (22-34, 7-23 SEC)                                                           |                   | 4/12         | Alabama                            | L, 9-11            | 2/24         | Eastern Michigan                               | W, 8-6            |
| 4/16         | at Florida                     | W, 5-0             | 2/9          | at Furman                                                                   | L, 3-4            | 4/13         | Alabama                            | L, 1-10            | 2/27         | (2) vs. Air Force                              | W, 11-1 (8)       |
| 4/17         | at Florida                     | W, 9-2             | 2/10         | at Wofford                                                                  | W, 15-11          | 4/14         | Alabama                            | L, 4-15            | 2/28         | (2) vs. Indiana                                | W, 10-2           |
| 4/18         | at Florida                     | L, 3-10            | 2/11         | at Furman                                                                   | L, 2-9            | 4/16         | Lipscomb                           | L, 2-6             | 2/29         | (2) vs. Memphis                                | W, 2-1 (12)       |
| 4/20         | at Cincinnati                  | L, 5-7             | 2/16         | (1) vs Appalachian St.                                                      | W, 8-3            | 4/17         | Western Kentucky                   | L, 1-5             | 3/3          | East Tennessee State                           | L, 7-12           |
| 4/21         | Morehead State                 | W, 10-3            | 2/16         | (1) at Winthrop                                                             | L, 0-3            | 4/19         | at Georgia                         | L, 4-5             | 3/6          | Wright State                                   | W, 7-6            |
| 4/23         | Tennessee                      | W, 15-12           | 2/17         | (1) at Winthrop                                                             | L, 7-10           | 4/20         | at Georgia                         | L, 5-6             | 3/6          | Wright State                                   | L, 4-7            |
| 4/24         | Tennessee                      | L, 4-8             | 2/18         | (1) vs. Appalachian St.                                                     | L, 4-6            | 4/21         | at Georgia                         | L, 6-7             | 3/7          | Wright State                                   | W, 21-4           |
| 4/25         | Tennessee                      | W, 11-4            | 2/24         | (2) vs. Brigham Young                                                       | L, 2-4            | 4/26         | South Carolina                     | L, 4-6 (10)        | 3/10         | at Western Kentucky                            | W, 18-6           |
| 4/27         | Western Kentucky               | L, 5-7             | 2/24         | (2) vs. Washington                                                          | L, 2-3            | 4/28         | South Carolina                     | L, 4-6             | 3/12         | at Youngstown State                            | W, 7-6            |
|              |                                |                    |              |                                                                             |                   |              |                                    |                    |              |                                                |                   |



# WE ARE TE.



| 3/13         | Michigan                                     | W, 15-14               | 5/15         | Vanderbilt                                | L, 7-11 (9)        | 3/13         | Canisius                               | W, 13-2            | 5/16         | Ole Miss                                       | W, 9-0              |
|--------------|----------------------------------------------|------------------------|--------------|-------------------------------------------|--------------------|--------------|----------------------------------------|--------------------|--------------|------------------------------------------------|---------------------|
| 3/14         | Dayton                                       | L, 9-17                | 5/17         | Murray State                              | W, 8-1             | 3/14         | Canisius                               | W, 12-10           | 5/17         | Ole Miss                                       | L, 5-7              |
| 3/19         | at Auburn                                    | W, 8-0                 | 5/18         | Tennessee Tech                            | W, 7-3             | 3/16         | Arkansas                               | L, 2-10            | 5/21         | (2) vs. Alabama                                | W, 9-3              |
| 3/20<br>3/21 | at Auburn                                    | W, 4-3                 | 5/20<br>5/21 | at South Carolina<br>at South Carolina    | L, 7-9<br>L, 9-12  | 3/17         | Arkansas<br>Arkansas                   | W, 7-5<br>L, 5-14  | 5/22<br>5/23 | (2) vs. Ole Miss<br>(2) vs. Alabama            | L, 7-8<br>L, 4-13   |
| 3/21         | at Auburn<br>Marshall                        | L, 2-3 (10)<br>L, 2-6  | 5/22         | at South Carolina<br>at South Carolina    | L, 9-12<br>L, 1-12 | 3/18<br>3/21 | Western Kentucky                       | W, 12-5            | 5/30         | (3) vs. Michigan                               | L, 4-13<br>L, 5-7   |
| 3/24         | Florida                                      | L, 4-8                 |              | harlston, S.C.                            | 1, 1 12            | 3/23         | at LSU                                 | W, 16-2            | 5/31         | (3) vs. Eastern Michigan                       | W, 4-3              |
| 3/27         | Florida                                      | L, 6-17                |              | radenton, Fla.                            |                    | 3/24         | at LSU                                 | W, 6-5             | 6/1          | (3) vs. Michigan                               | W, 12-6             |
| 3/28         | Florida                                      | L, 1-8                 | (3) A        | oplebee's Park Lexington, Ky.             |                    | 3/25         | at LSU                                 | T, 9-9             | 6/1          | (3) vs. Arizona                                | L, 3-5              |
| 4/2          | at Tennessee                                 | L, 2-3                 | -            |                                           |                    | 3/30         | at Mississippi State                   | L, 7-10            | (1) Ce       | oca-Cola Classic; Mobile, Ala.                 |                     |
| 4/3          | at Tennessee                                 | L, 1-7                 |              | (44-17, 20-10 SEC)                        |                    | 3/31         | at Mississippi State                   | W, 10-6            |              | EC Tournament; Hoover, Ala.                    |                     |
| 4/4          | at Tennessee                                 | L, 9-15                | 2/17         | Army                                      | W, 9-0             | 4/1          | at Mississippi State                   | L, 4-5             | (3) N        | CAA Ann Arbor Regional; Ann                    | ı Arbor, Mich.      |
| 4/7          | Cincinnati                                   | W, 8-4                 | 2/17         | UT-San Antonio                            | W, 10-4            | 4/7          | Tennessee                              | L, 2-12            | 2000         | (20.2C 12.10.CEC)                              |                     |
| 4/9<br>4/10  | Mississippi State                            | W, 10-9<br>L, 8-10     | 2/18<br>2/24 | Army<br>Arkansas State                    | W, 9-2<br>L, 3-7   | 4/7<br>4/8   | Tennessee<br>Tennessee                 | L, 5-11<br>W, 3-1  | 2/20         | (28-26, 12-18 SEC)<br>(1) vs. Troy             | W, 8-3              |
| 4/10         | Mississippi State<br>Mississippi State       | L, 8-10<br>L, 3-12     | 2/24         | at Lamar                                  | L, 3-7<br>W, 6-1   | 4/8          | at Louisville                          | L, 1-8             | 2/20         | (1) vs. Iroy<br>(1) vs. James Madison          | W, 8-3              |
| 4/14         | at Louisville                                | W, 5-1                 | 2/26         | Michigan State                            | W, 9-2             | 4/13         | Vanderbilt                             | L, 8-10            | 2/21         | (1) at Coastal Carolina                        | L, 1-4              |
| 4/16         | South Carolina                               | W, 6-3                 | 2/28         | Evansville                                | W, 6-3             | 4/14         | Vanderbilt                             | L, 4-9             | 2/22         | (1) at Coastal Carolina                        | L, 5-14             |
| 4/17         | South Carolina                               | W, 11-6                | 3/1          | Cincinnati                                | L, 9-10            | 4/15         | Vanderbilt                             | W, 8-6             | 2/27         | Western Michigan                               | W, 16-5             |
| 4/18         | South Carolina                               | L, 3-5                 | 3/3          | Northwestern                              | W, 19-3            | 4/18         | Morehead State                         | L, 6-9             | 3/1          | Western Michigan                               | W, 15-4             |
| 4/23         | at Arkansas                                  | L, 4-9                 | 3/4          | Northwestern                              | W, 12-7            | 4/20         | at Florida                             | W, 9-2             | 3/3          | Western Michigan                               | W, 12-6             |
| 4/24         | at Arkansas                                  | L, 4-5                 | 3/5          | Northwestern                              | W, 10-3            | 4/21         | at Florida                             | L, 7-10            | 3/4          | Eastern Kentucky                               | W, 9-8              |
| 4/25         | at Arkansas                                  | L, 10-11 (7)           | 3/7          | Western Kentucky                          | L, 6-7             | 4/22         | at Florida                             | L, 4-5             | 3/6          | Indiana State                                  | W, 12-4             |
| 4/28         | Morehead State                               | W, 8-0                 | 3/8          | Marshall                                  | W, 7-6             | 4/25         | Louisville                             | W, 9-5             | 3/7          | Indiana State                                  | W, 5-0              |
| 4/30<br>5/1  | at Georgia<br>at Georgia                     | L, 3-5<br>L, 2-7       | 3/10<br>3/11 | North Dakota State<br>North Dakota State  | W, 19-1<br>W, 8-0  | 4/27<br>4/28 | Georgia<br>Georgia                     | W, 8-7<br>L, 3-9   | 3/8<br>3/10  | Indiana State<br>Georgetown College            | W, 9-6<br>W, 12-5   |
| 5/1          | at Georgia                                   | L, 2-7<br>L, 1-5       | 3/11         | North Dakota State                        | W,9-5              | 4/28         | Georgia                                | W, 13-5            | 3/10         | Indiana                                        | W, 12-5<br>W, 8-7   |
| 5/5          | Louisville                                   | L, 6-9                 | 3/14         | Cleveland State                           | W, 15-2            | 5/4          | at South Carolina                      | L, 1-8             | 3/13         | at LSU                                         | L, 3-5              |
| 5/7          | LSU                                          | W, 10-3                | 3/15         | Cleveland State                           | W, 20-3            | 5/5          | at South Carolina                      | W, 8-4             | 3/15         | at LSU                                         | W, 5-2              |
| 5/8          | LSU                                          | L, 8-11                | 3/17         | LSU                                       | W, 8-2             | 5/6          | at South Carolina                      | L, 6-13            | 3/15         | at LSU                                         | L, 1-3              |
| 5/9          | LSU                                          | L, 4-15                | 3/18         | LSU                                       | W, 6-3             | 5/9          | at Evansville                          | L, 4-5             | 3/17         | at New Orleans                                 | W, 5-4              |
| 5/11         | Western Kentucky                             | W, 10-5                | 3/19         | LSU                                       | L,2-5              | 5/11         | at Ole Miss                            | W, 8-1             | 3/20         | Vanderbilt                                     | W, 3-1              |
| 5/14         | Alabama                                      | L, 2-6                 | 3/22         | Xavier                                    | W, 13-3            | 5/12         | at Ole Miss                            | L, 2-9             | 3/21         | Vanderbilt                                     | W, 6-2              |
| 5/15         | Alabama                                      | W, 9-8                 | 3/24         | at Tennessee                              | L, 6-7             | 5/13         | at Ole Miss                            | W, 9-7             | 3/22         | Vanderbilt                                     | L, 2-4              |
| 5/16         | Alabama                                      | L, 11-12 (12)          | 3/25         | at Tennessee                              | W, 6-1             | 5/17         | Auburn                                 | L, 7-18            | 3/24         | (2) vs. West Virginia                          | L, 7-10             |
| 5/19<br>5/21 | Murray State<br>at Vanderbilt                | W, 9-1<br>L, 1-9       | 3/26<br>3/29 | at Tennessee<br>Morehead State            | W, 4-1<br>W, 15-4  | 5/18<br>5/19 | Auburn<br>Auburn                       | L, 6-13<br>W, 8-7  | 3/25<br>3/28 | Cincinnati<br>South Carolina                   | L, 6-12<br>L, 19-20 |
| 5/21         | at Vanderbilt                                | L, 1-9<br>L, 6-8       | 3/31         | at Auburn                                 | W, 15-4<br>W, 8-7  | 5/19         | Auburn                                 | VV , 6-/           | 3/28         | South Carolina South Carolina                  | L, 19-20<br>W, 5-4  |
| 5/23         | at Vanderbilt                                | L, 5-11                | 4/1          | at Auburn                                 | L, 1-5             | 2008         | (44-19, 16-14 SEC)                     |                    | 3/29         | South Carolina                                 | L, 2-4              |
|              | ck Hill, S.C.                                | 1, 5 11                | 4/2          | at Auburn                                 | L, 6-12            | 2/23         | (1) vs. Xavier                         | W, 10-1            | 3/31         | Marshall                                       | W, 2-0              |
|              | llington, Tenn.                              |                        | 4/5          | Louisville                                | W, 5-4             | 2/24         | (1) vs. Fairfield                      | W, 13-3            | 4/1          | Wright State                                   | W, 6-3              |
|              |                                              |                        | 4/7          | Florida                                   | W, 8-7             | 2/24         | (1) at South Alabama                   | W, 10-3            | 4/3          | at Ole Miss                                    | L, 3-4              |
|              | (29-27, 7-22 SEC)                            |                        | 4/8          | Florida                                   | L, 4-6             | 2/26         | Oakland                                | W, 15-5            | 4/4          | at Ole Miss                                    | L, 3-10             |
| 2/18         | (1) vs. Appalachian State                    | W, 6-1                 | 4/9          | Florida                                   | W, 8-6             | 2/28         | Oakland                                | W, 12-2            | 4/5          | at Ole Miss                                    | L, 0-8              |
| 2/19         | (1) at Charleston Southern                   | L, 2-3                 | 4/14         | at Arkansas                               | L, 9-10            | 2/29         | Butler                                 | W, 14-1            | 4/8          | Western Kentucky                               | L, 9-10             |
| 2/20         | (1) vs. George Mason                         | W, 15-4                | 4/15         | at Arkansas                               | L, 6-10            | 3/1          | Butler                                 | W, 14-0            | 4/11         | Georgia                                        | L, 4-7              |
| 2/23<br>2/25 | Cumberland (Ky.)<br>Buffalo                  | W, 11-10               | 4/16<br>4/19 | at Arkansas<br>at Louisville              | W, 7-5             | 3/1<br>3/2   | Butler<br>Butler                       | W, 21-2            | 4/11         | Georgia                                        | L, 4-7              |
| 2/25         | Buffalo                                      | W, 4-3 (10)<br>W, 10-7 | 4/19         | South Carolina                            | W, 3-1<br>W, 10-9  | 3/5          | Evansville                             | W, 12-4<br>W, 15-1 | 4/12<br>4/14 | Georgia<br>at Louisville                       | L, 4-5<br>W, 8-7    |
| 2/20         | Buffalo                                      | W, 11-9                | 4/22         | South Carolina<br>South Carolina          | W, 15-12           | 3/9          | Purdue                                 | W, 3-2             | 4/17         | at Mississippi State                           | W, 5-4              |
| 3/4          | Toledo                                       | W, 7-0                 | 4/23         | South Carolina                            | W, 12-9            | 3/10         | Purdue                                 | W, 6-1             | 4/18         | at Mississippi State                           | L, 3-4              |
| 3/5          | Toledo                                       | W, 15-4                | 4/26         | Murray State                              | W, 9-3             | 3/10         | Purdue                                 | W, 4-3             | 4/19         | at Mississippi State                           | W, 22-17            |
| 3/6          | Toledo                                       | W, 14-12               | 4/26         | Murray State                              | W, 3-2             | 3/11         | Eastern Michigan                       | W, 18-5            | 4/21         | Lipscomb                                       | L, 7-8              |
| 3/10         | Morehead State                               | L, 5-12                | 4/28         | at Vanderbilt                             | L, 6-8             | 3/11         | Eastern Michigan                       | W, 8-6             | 4/22         | Evansville                                     | L, 7-11             |
| 3/11         | (2) vs. Northern Illinois                    | W, 17-5                | 4/29         | at Vanderbilt                             | W, 11-9            | 3/14         | Alabama                                | W, 7-5             | 4/24         | at Alabama                                     | L, 6-11             |
| 3/12         | (2) vs. Illinois State                       | W, 7-1                 | 4/30         | at Vanderbilt                             | W, 12-9            | 3/15         | Alabama                                | W, 15-2            | 4/25         | at Alabama                                     | W, 11-1             |
| 3/13         | (2) vs. Rhode Island                         | W, 8-5                 | 5/5          | Ole Miss                                  | W, 8-3             | 3/16         | Alabama                                | W, 5-1             | 4/26         | at Alabama                                     | L, 2-3              |
| 3/13<br>3/15 | (2) vs. Rhode Island<br>(2) vs. Miami (Ohio) | L, 5-7 (7)<br>L, 5-6   | 5/6<br>5/7   | Ole Miss<br>Ole Miss                      | W, 3-2<br>W, 6-1   | 3/20<br>3/21 | Xavier<br>at Auburn                    | W, 12-1<br>L, 0-2  | 4/28<br>5/1  | Louisville<br>Tennessee                        | L, 2-11<br>W, 6-4   |
| 3/13         | at Alabama                                   | L, 3-5                 | 5/12         | Mississippi State                         | W, 18-5            | 3/22         | at Auburn                              | L, 0-2<br>L, 5-7   | 5/2          | Tennessee                                      | L, 2-8              |
| 3/19         | at Alabama                                   | L, 3-5                 | 5/13         | Mississippi State                         | W, 3-2             | 3/23         | at Auburn                              | W, 9-8             | 5/3          | Tennessee                                      | W, 17-11            |
| 3/20         | at Alabama                                   | L, 4-10                | 5/14         | Mississippi State                         | W, 10-9            | 3/25         | Xavier                                 | W, 5-2             | 5/9          | Auburn                                         | W, 6-5              |
| 3/25         | (3) Georgia                                  | L, 2-6                 | 5/15         | Belmont                                   | W, 7-2             | 3/28         | at South Carolina                      | W, 15-3            | 5/9          | Auburn                                         | W, 6-3              |
| 3/26         | (3) Georgia                                  | L, 11-14               | 5/18         | at Georgia                                | L, 9-10            | 3/29         | at South Carolina                      | L, 7-13            | 5/10         | Auburn                                         | L, 5-7              |
| 3/29         | Georgetown College                           | W, 6-4                 | 5/19         | at Georgia                                | W, 8-3             | 3/30         | at South Carolina                      | L, 2-6             | 5/12         | Morehead State                                 | W, 18-10            |
| 3/30         | at Louisville                                | W, 12-11               | 5/20         | at Georgia                                | L, 0-4             | 4/2          | Western Kentucky                       | W, 7-3             | 5/14         | at Florida                                     | L, 3-10             |
| 4/1<br>4/2   | at Florida<br>at Florida                     | L, 9-10<br>L, 11-20    | 5/24<br>5/25 | (1) vs. South Carolina<br>(1) vs. Georgia | L, 2-4<br>L, 10-16 | 4/5<br>4/5   | Mississippi State<br>Mississippi State | L, 5-6<br>W, 13-4  | 5/15<br>5/16 | at Florida<br>at Florida                       | W, 8-7<br>L, 9-13   |
| 4/2          | at Florida                                   | L, 11-20<br>L, 6-11    | 6/2          | (2) vs. Ball State                        | L, 10-10<br>L, 1-3 | 4/6          | Mississippi State                      | W, 9-8             |              | at Florida<br>aravelle Resort Invitational, My |                     |
| 4/6          | Evansville                                   | W, 17-1                | 6/3          | (2) vs. Notre Dame                        | W, 10-4            | 4/8          | Louisville                             | W, 7-6             |              | ountaineer Power Classic, Cha                  |                     |
| 4/8          | Tennessee                                    | L, 2-18                | 6/4          | (2) vs. Ball State                        | W, 12-9            | 4/11         | at Georgia                             | L, 2-3             | (=/          |                                                |                     |
| 4/9          | Tennessee                                    | W, 5-4                 | 6/4          | (2) vs. College of Charleston             | L, 4-7             | 4/12         | at Georgia                             | L, 4-13            | 2010         | (31-25, 13-17 SEC)                             |                     |
| 4/10         | Tennessee                                    | L, 9-10 (10)           | (1) SI       | EC Tournament; Hoover, Ala.               |                    | 4/13         | at Georgia                             | L, 4-6             | 2/19         | (1) vs. Virginia Tech                          | W, 15-6             |
| 4/13         | Louisville                                   | W, 4-3 (10)            | (2) N        | CAA Lexington Regional                    |                    | 4/15         | at Cincinnati                          | W, 9-4             | 2/18         | (1) vs. West Virginia                          | W, 6-0              |
| 4/15         | (3) Auburn                                   | L, 4-8                 |              |                                           |                    | 4/16         | Morehead State                         | W, 6-5             | 2/19         | (1) at Coastal Carolina                        | W, 3-2              |
| 4/16         | (3) Auburn                                   | W, 6-2                 |              | (34-19-1, 13-16-1 SEC)                    | *.*                | 4/18         | Florida                                | W, 11-7            | 2/26         | Bowling Green                                  | W, 6-4              |
| 4/17<br>4/19 | (3) Auburn<br>Northern Kentucky              | L, 3-4<br>W, 10-4      | 2/16<br>2/17 | at Furman<br>at Furman                    | W, 12-1<br>W, 16-3 | 4/19<br>4/20 | Florida<br>Florida                     | L, 7-13<br>W, 3-2  | 2/27<br>2/28 | Bowling Green<br>Bowling Green                 | W, 4-3<br>W, 10-4   |
| 4/19         | at Cincinnati                                | VV, 10-4<br>L, 2-7     | 2/17         | at Furman                                 | W, 16-3<br>W, 13-4 | 4/20         | at Louisville                          | L, 5-6             | 3/2          | Morehead State                                 | W, 10-4<br>W, 5-2   |
| 4/22         | at Mississippi State                         | L, 4-12                | 2/10         | Murray State                              | W, 8-5             | 4/23         | at Western Kentucky                    | W, 2-1             | 3/4          | at San Diego State                             | L, 4-12             |
| 4/23         | at Mississippi State                         | W, 12-5                | 2/23         | Tennessee Tech                            | W, 10-2            | 4/25         | at Vanderbilt                          | L, 2-3             | 3/5          | at San Diego State                             | W, 6-0              |
| 4/24         | at Mississippi State                         | L, 2-3                 | 2/24         | Tennessee Tech                            | W, 6-4             | 4/26         | at Vanderbilt                          | W, 6-2             | 3/6          | (2) vs. Monmouth                               | W, 14-13            |
| 4/27         | Marshall                                     | W, 3-1                 | 2/25         | Tennessee Tech                            | W, 10-3            | 4/27         | at Vanderbilt                          | W, 3-1             | 3/9          | Evansville                                     | W, 7-1              |
| 4/30         | Arkansas                                     | L, 5-8                 | 2/27         | Oakland                                   | W, 9-3             | 4/30         | Marshall                               | W, 9-6             | 3/10         | Evansville                                     | L, 4-8              |
| 4/30         | Arkansas                                     | W, 11-8                | 2/28         | Xavier                                    | W, 6-2             | 5/3          | LSU                                    | L, 1-3             | 3/12         | IPFW                                           | W, 10-1             |
| 5/1          | Arkansas                                     | W, 7-1                 | 3/2          | Wisconsin Milwaukee                       | W, 16-3            | 5/3          | LSU                                    | L, 5-12            | 3/13         | IPFW                                           | W, 11-2             |
| 5/6          | at LSU<br>at LSU                             | L, 5-6                 | 3/3          | Wisconsin Milwaukee                       | W, 7-3             | 5/4          | LSU<br>Wright State                    | L, 8-9             | 3/14         | IPFW<br>Murroy State                           | W, 9-3              |
| 5/7<br>5/8   | at LSU<br>at LSU                             | W, 7-1<br>L, 3-8       | 3/4<br>3/7   | Wisconsin Milwaukee<br>Cincinnati         | W, 18-2<br>W, 21-7 | 5/6<br>5/9   | Wright State<br>at Tennessee           | W, 21-3<br>W, 5-3  | 3/15<br>3/17 | Murray State<br>Wright State                   | L, 5-7<br>W, 11-1   |
| 5/10         | Eastern Kentucky                             | U, 3-8<br>W, 15-6      | 3/9          | Tennessee-Martin                          | W, 6-4             | 5/10         | at Tennessee                           | W, 5-3<br>W, 5-2   | 3/17         | Ole Miss                                       | L, 0-9              |
| 5/11         | Tusculum                                     | W, 7-1                 | 3/10         | Tennessee-Martin                          | W, 27-0            | 5/10         | at Tennessee                           | W, 20-5            | 3/20         | Ole Miss                                       | L, 6-7              |
| 5/13         | Vanderbilt                                   | L, 0-8                 | 3/11         | Tennessee-Martin                          | W, 16-7            | 5/12         | at Murray State                        | W, 4-3             | 3/21         | Ole Miss                                       | W, 12-3             |
| 5/15         | Vanderbilt                                   | W, 6-5 (7)             | 3/12         | Cleveland State                           | W, 8-0             | 5/15         | Ole Miss                               | W, 12-4            | 3/23         | Xavier                                         | W, 11-6             |
|              |                                              |                        |              |                                           |                    |              |                                        |                    |              |                                                |                     |

## \*\*\*\*\*\*\*

# WE ARE **!**.



| 3/26   | at Vanderbilt                         | L, 0-7      | 5/20 at Florida                           | W, 14-1     | 3/17   | at Florida                        | W, 6-2       | 5/13 at Murray State                  | L, 3-4 (12)   |
|--------|---------------------------------------|-------------|-------------------------------------------|-------------|--------|-----------------------------------|--------------|---------------------------------------|---------------|
| 3/27   | at Vanderbilt                         | L, 1-2      | 5/21 at Florida                           | L, 3-19     | 3/19   | Western Kentucky                  | L, 3-6       | 5/15 at Georgia                       | W, 13-0       |
| 3/27   | at Vanderbilt                         | L, 8-9      | (1) College of Charleston Invitational; C |             | 3/22   | Mississippi State                 | L, 4-8       | 5/16 at Georgia                       | W, 10-0       |
| 3/30   | at Cincinnati                         | W, 11-2     | (2) Houston College Classic at Minute N   |             | 3/23   | Mississippi State                 | W, 3-2       | 5/17 at Georgia                       | L, 10-11      |
|        |                                       |             |                                           | tata r'ark; |        |                                   |              | Ü                                     |               |
| 3/31   | Western Kentucky                      | L, 3-6      | Houston Texas                             |             | 3/23   | Mississippi State                 | W, 4-3       | 5/20 (3) vs. Alabama                  | W, 7-1        |
| 4/2    | at Arkansas                           | W, 12-8     | (3) at Bowling Green Ballpark; Bowling    | Green, Ky.  | 3/27   | Marshall                          | W, 8-2       | 5/21 (3) vs. Florida                  | W, 4-2        |
| 4/3    | at Arkansas                           | L, 1-10     |                                           |             | 3/29   | Georgia                           | W, 3-2 (10)  | 5/22 (3) vs. Mississippi State        | W, 7-6 (12)   |
| 4/4    | at Arkansas                           | L, 16-17    | 2012 (45-18, 18-12 SEC)                   |             | 3/30   | Georgia                           | L, 6-7       | 5/24 (3) vs. Florida                  | L, 5-6        |
| 4/6    | Louisville                            | W, 5-0      | 2/17 at Wofford                           | W, 10-4     | 3/31   | Georgia                           | W, 5-0       | 5/30 (4) vs. Kansas                   | L, 6-10       |
| 4/9    | Alabama                               | W, 7-6      | 2/18 (1) vs. Eastern Michigan             | W, 10-2     | 4/2    | at Louisville                     | W, 5-4 (10)  | 5/31 (4) vs. Kent State               | W, 4-2        |
| 4/10   | Alabama                               | W, 7-6      | 2/20 (1) at USC Upstate                   | W, 6-0      | 4/5    | at LSU                            | L, 1-11      | 6/1 (4) vs. Kansas                    | W, 8-3        |
|        |                                       |             | 1                                         |             |        | at LSU                            |              | . ,                                   | L, 1-4        |
| 4/11   | Alabama                               | L, 9-11     |                                           | W, 13-4     | 4/6    |                                   | L, 1-9       | 6/1 (4) vs. Louisville                |               |
| 4/16   | Florida                               | L, 8-10     | 2/25 Buffalo                              | W, 9-5      | 4/7    | at LSU                            | L, 4-11      | (1) UNC Wilmington Invite; Wilmin     |               |
| 4/17   | Florida                               | L, 3-6      | 2/26 Buffalo                              | W, 7-6      | 4/9    | Austin Peay                       | W, 6-3       | (2) Old Dominion Invite; Norfolk, V.  | a.            |
| 4/18   | Florida                               | W, 6-5      | 2/28 Morehead State                       | W, 3-2      | 4/12   | Tennessee                         | W, 5-4       | (3) SEC Tournament; Hoover, Ala.      |               |
| 4/20   | (3) at Western Kentucky               | L, 8-24     | 2/29 Xavier                               | W, 9-2      | 4/13   | Tennessee                         | L, 9-10      | (4) NCAA Louisville Regional; Louist  | ille, Ky.     |
| 4/23   | at Auburn                             | L, 6-13     | 3/3 UIC                                   | W, 4-3      | 4/14   | Tennessee                         | L, 0-5       |                                       |               |
| 4/25   | at Auburn                             | W, 8-7      | 3/4 UIC                                   | W, 8-2      | 4/16   | Louisville                        | L, 5-12      | 2015 (30-25, 14-15 SEC)               |               |
|        |                                       |             |                                           |             |        | at South Carolina                 |              |                                       | W 11 7        |
| 4/25   | at Auburn                             | L, 5-6      | 3/5 UIC                                   | W, 20-0     | 4/20   |                                   | L, 2-5       | 2/13 (1) vs. Ball State               | W, 11-7       |
| 4/28   | at Louisville                         | L, 9-10     | 3/6 Tennessee Tech                        | W, 10-6     | 4/20   | at South Carolina                 | L, 6-7 (11)  | 2/14 (1) vs. Richmond                 | W, 10-1       |
| 4/30   | at Tennessee                          | W, 12-8     | 3/7 Marshall                              | W, 7-3      | 4/21   | at South Carolina                 | L, 2-3       | 2/19 at Southern California           | L, 2-5        |
| 5/1    | at Tennessee                          | L, 6-8      | 3/9 Canisius                              | W, 19-9     | 4/23   | at Western Kentucky               | L, 2-3 (18)  | 2/20 at UC Santa Barbara              | L, 3-10       |
| 5/2    | at Tennessee                          | L, 1-3      | 3/10 Canisius                             | W, 7-5      | 4/25   | at Ole Miss                       | W, 3-2       | 2/21 at UC Santa Barbara              | L, 0-11       |
| 5/7    | South Carolina                        | L, 9-13     | 3/11 Canisius                             | W, 5-4      | 4/26   | at Ole Miss                       | L, 5-11      | 2/22 at UC Santa Barbara              | W, 12-7       |
| 5/8    | South Carolina                        | W, 2-1      | 3/13 Wright State                         | W, 9-1      | 4/27   | at Ole Miss                       | W, 5-4       | 2/27 (2) vs. Nebraska-Omaha           | W, 6-5 (14)   |
|        |                                       |             | o .                                       |             |        |                                   |              | . ,                                   |               |
| 5/9    | South Carolina                        | W, 9-3      | 3/14 Murray State                         | W, 2-1      | 5/3    | Arkansas                          | L, 1-2       | ,                                     | W, 5-1        |
| 5/11   | at Indiana                            | L, 17-18    | 3/16 South Carolina                       | W, 4-3      | 5/4    | Arkansas                          | L, 3-5       | 2/28 (2) vs. Northeastern             | W, 5-4        |
| 5/12   | Lipscomb                              | L, 8-10     | 3/17 South Carolina                       | W, 4-3      | 5/4    | Arkansas                          | W, 4-3       | 3/1 (2) vs. Mount St. Mary's          | W, 8-2        |
| 5/14   | LSU                                   | W, 11-9     | 3/18 South Carolina                       | W, 6-3      | 5/7    | Wright State                      | W, 4-1       | 3/3 Murray State                      | W, 4-1        |
| 5/15   | LSU                                   | W, 9-4      | 3/21 at Cincinnati                        | W, 10-7     | 5/11   | Vanderbilt                        | L, 3-11      | 3/3 Murray State                      | W, 4-3        |
| 5/16   | LSU                                   | W, 6-4      | 3/23 at Tennessee                         | L, 1-4      | 5/11   | Vanderbilt                        | L, 3-5       | 3/7 Northern Kentucky                 | W, 6-0        |
|        |                                       |             |                                           |             |        |                                   |              |                                       |               |
| 5/18   | at Murray State                       | W, 6-3      | 3/24 at Tennessee                         | W, 6-2      | 5/12   | Vanderbilt                        | L, 5-10      |                                       | W, 7-6        |
| 5/20   | at Georgia                            | L, 6-8      | 3/25 at Tennessee                         | W, 6-0      | 5/14   | Indiana                           | W, 5-3       | 3/8 Northern Kentucky                 | W, 9-4        |
| 5/21   | at Georgia                            | 0-20        | 3/27 Western Kentucky                     | W, 7-4      | 5/16   | at Missouri                       | L, 2-4       | 3/11 at Cincinnati                    | W, 9-1        |
| 5/22   | at Georgia                            | W, 14-11    | 3/31 at Georgia                           | L, 6-7      | 5/17   | at Missouri                       | L, 3-4       | 3/13 at South Carolina                | L, 1-10       |
| (1) Ca | ravelle Resort Invitational, Myrtle E | Beach, S.C. | 3/31 at Georgia                           | W, 9-8      | 5/18   | at Missouri                       | W, 5-1       | 3/14 at South Carolina                | L, 3-4        |
|        | University of San Diego; San Diego    |             | 4/1 at Georgia                            | W, 11-2     | 5/21   | (4) vs. Ole Miss                  | L, 1-4       | 3/15 at South Carolina                | L, 4-6 (10)   |
|        |                                       |             |                                           |             |        |                                   |              | 3/17 Ohio                             | L, 7-10       |
| (3) at | Bowling Green Ballpark; Bowling (     | sreen, Ky.  |                                           | W, 19-6     |        | SC Upstate Invite; Spartanburg    |              |                                       |               |
|        |                                       |             | 4/6 Ole Miss                              | W, 3-2      |        | SC Upstate Invite;Spartanburg,    |              | 3/20 Mississippi State                | W, 10-2       |
| 2011   | (25-30, 8-22 SEC)                     |             | 4/7 Ole Miss                              | L, 3-8      |        | ırravelle Resort Invite; Myrtle E | Beach, S.C.  | 3/21 Mississippi State                | W, 9-7        |
| 2/18   | (1) at College of Charleston          | L, 6-11     | 4/8 Ole Miss                              | W, 8-3      | (4) SE | C Tournament; Hoover, Ala.        |              | 3/22 Mississippi State                | L, 5-12       |
| 2/19   | (1) vs. Marshall                      | L, 4-6      | 4/10 at Louisville                        | L, 2-10     |        |                                   |              | 3/24 at Western Kentucky              | L, 3-12       |
| 2/20   | (1) vs. Miami (Ohio)                  | L, 1-3      | 4/13 at Arkansas                          | L, 7-8      | 2014   | (37-25, 14-16 SEC)                |              | 3/25 Morehead State                   | W, 9-4        |
| 2/22   | at Morehead State                     | W, 12-3     | 4/14 at Arkansas                          | W, 5-4      | 2/14   | (1) vs. Virginia                  | W, 8-3       | 3/27 at LSU                           | W, 5-4 (12)   |
| 2/23   |                                       | W, 5-2      | 4/14 at Arkansas                          |             |        |                                   |              | 3/28 at LSU                           |               |
|        | Eastern Michigan                      |             |                                           | W, 2-1      | 2/15   | (1) at UNC Wilmington             | W, 10-4      |                                       | L, 3-7        |
| 2/25   | Illinois-Chicago                      | L, 8-10     | 4/17 Cincinnati                           | W, 7-0      | 2/16   | (1) vs. VMI                       | L, 9-10      | 3/29 at LSU                           | W, 12-10 (11) |
| 2/26   | Illinois-Chicago                      | W, 13-3     | 4/20 LSU                                  | L, 4-5      | 2/17   | at USC Upstate                    | L, 6-8       | 3/31 Indiana                          | L, 7-11       |
| 2/27   | Illinois-Chicago                      | W, 3-1      | 4/21 LSU                                  | W, 8-1      | 2/21   | (2) vs. St. Joe's                 | W, 16-2      | 4/4 Texas A&M                         | L, 2-5        |
| 3/4    | (2) vs. Rice                          | L, 7-8      | 4/22 LSU                                  | W, 7-6      | 2/22   | (2) at Old Dominion               | W, 7-5       | 4/4 Texas A&M                         | L, 3-6        |
| 3/5    | (2) vs. Houston                       | L, 5-8      | 4/24 at Louisville                        | L, 2-10     | 2/23   | (2) vs. St. John's                | W, 13-0      | 4/10 at Arkansas                      | L, 3-5        |
|        |                                       |             |                                           |             |        |                                   |              |                                       |               |
| 3/6    | (2) vs. Utah                          | W, 2-1      | 4/27 at Vanderbilt                        | W, 5-2      | 2/25   | Wright State                      | W, 7-1       | 4/11 at Arkansas                      | W, 16-4       |
| 3/8    | Eastern Kentucky                      | W, 8-1      | 4/28 at Vanderbilt                        | L, 3-4      | 2/28   | Eastern Michigan                  | W, 8-2       | 4/12 at Arkansas                      | L, 3-7        |
| 3/9    | Middle Tennessee State                | L, 4-9      | 4/29 at Vanderbilt                        | L, 1-6      | 3/1    | Eastern Michigan                  | W, 9-5       | 4/14 Western Kentucky                 | L, 3-5 (10)   |
| 3/11   | Niagara                               | W, 9-2      | 5/3 Florida                               | L, 3-5      | 3/1    | Eastern Michigan                  | W, 13-2      | 4/16 Tennessee                        | W, 5-0        |
| 3/12   | Niagara                               | W, 4-0      | 5/4 Florida                               | L, 1-5      | 3/5    | Cincinnati                        | W, 7-0       | 4/17 Tennessee                        | W, 3-1        |
| 3/13   | Niagara                               | W, 2-1      | 5/5 Florida                               | W, 2-1      | 3/5    | Cincinnati                        | W, 11-4      | 4/18 Tennessee                        | W, 5-3        |
|        |                                       | W, 7-6      |                                           |             |        |                                   |              |                                       | W, 6-1        |
| 3/15   | Murray State                          |             |                                           | W, 6-5 (12) | 3/7    | Ball State                        | L, 8-10 (10) | 4/21 Xavier                           |               |
| 3/18   | Tennessee                             | W, 5-3      | 5/11 Alabama                              | W, 4-2      | 3/8    | Ball State                        | W, 24-1      | 4/24 at Florida                       | W, 3-0        |
| 3/19   | Tennessee                             | L, 8-12     | 5/12 Alabama                              | W, 7-6      | 3/9    | Ball State                        | W, 26-3      | 4/25 at Florida                       | W, 7-6        |
| 3/20   | Tennessee                             | W, 7-3      | 5/12 Alabama                              | W, 8-1      | 3/11   | at Indiana                        | L, 2-7       | 4/26 at Florida                       | L, 1-10       |
| 3/22   | Cincinnati                            | W, 4-2      | 5/15 at Murray State                      | L, 3-7      | 3/14   | at Alabama                        | L, 0-3       | 4/28 at Louisville                    | L, 1-2        |
| 3/23   | Canisius                              | W, 12-4     | 5/17 at Mississippi State                 | L, 1-3      | 3/15   | at Alabama                        | W, 7-2       | 5/1 Vanderbilt                        | L, 3-13       |
| 3/25   | at Alabama                            | L, 0-4      | 5/18 at Mississippi State                 | L, 3-4      | 3/15   | at Alabama                        | L, 3-5 (10)  | 5/2 Vanderbilt                        | W, 11-5       |
|        |                                       |             |                                           |             |        |                                   |              |                                       |               |
| 3/26   | at Alabama                            | L, 5-6      | 5/19 at Mississippi State                 | L, 3-11     | 3/18   | Western Kentucky                  | W, 10-3      | 5/3 Vanderbilt                        | L, 3-7        |
| 3/27   | at Alabama                            | L, 3-8      | 5/22 (2) vs. Ole Miss                     | W, 2-0      | 3/21   | South Carolina                    | W, 13-5      | 5/6 Louisville                        | L, 2-5        |
| 3/29   | Tennessee Tech                        | W, 11-8     | 5/24 (2) vs. Mississippi State            | W, 5-1      | 3/22   | South Carolina                    | W, 2-1       | 5/8 Georgia                           | W, 6-2        |
| 4/1    | at South Carolina                     | L, 1-3      | 5/26 (2) vs. Mississippi State            | L, 1-2      | 3/23   | South Carolina                    | L, 3-8       | 5/9 Georgia                           | L, 3-12       |
| 4/2    | at South Carolina                     | L, 3-4      | 6/1 (3) vs. Kent State                    | L, 6-7 (21) | 3/26   | Xavier                            | W, 9-6       | 5/10 Georgia                          | L, 1-6 (10)   |
| 4/3    | at South Carolina                     | L, 1-4      | 6/2 (3) vs. Valparaiso                    | W, 8-1      | 3/28   | at Vanderbilt                     | W, 4-2       | 5/12 Northern Kentucky                | W, 5-1        |
| 4/5    | Xavier                                | W, 15-2     | 6/3 (3) at Purdue                         | W, 6-3      | 3/29   | at Vanderbilt                     | L, 3-9       | 5/14 at Missouri                      | W, 1-0        |
| 4/8    | Auburn                                | L, 9-12     | 6/3 (3) vs. Kent State                    | L, 2-3      | 3/30   | at Vanderbilt                     | L, 2-6       | 5/15 at Missouri                      | L, 3-6        |
|        |                                       |             | * /                                       |             |        | Louisville                        |              |                                       |               |
| 4/9    | Auburn                                | L, 8-15     | (1) USC Upstate Invite; Spartanburg, S.   | . · · ·     | 4/1    |                                   | W, 8-2       | 5/16 at Missouri                      | W, 8-2        |
| 4/10   | Auburn                                | L, 2-8      | (2) SEC Tournament; Hoover, Ala.          |             | 4/4    | Florida                           | W, 17-1      | 5/19 (3) vs. Auburn                   | L, 3-6        |
| 4/12   | at Louisville                         | W, 3-2      | (3) NCAA Gary Regional; Gary, Ind.        |             | 4/5    | Florida                           | L, 10-11     | (1) Buffalo Wild Wings Battle at the  | Beach         |
| 4/15   | at Ole Miss                           | L, 2-3      |                                           |             | 4/6    | Florida                           | W, 9-8       | (Wilmington, N.C.)                    |               |
| 4/16   | at Ole Miss                           | L, 10-12    | 2013 (30-25, 11-19 SEC)                   |             | 4/8    | Morehead State                    | L, 4-6       | (2) Snowbird Classic (Port Charlotte, | Fla.)         |
| 4/17   | at Ole Miss                           | L, 8-11     | 2/15 (1) vs. UNC Asheville                | W, 9-2      | 4/11   | Missouri                          | L, 7-8       | (3) SEC Tournament; Hoover, Ala.      |               |
| 4/19   | (3) at Western Kentucky               | L, 8-11     | 2/17 (2) vs. Niagara                      | W, 20-3     | 4/12   | Missouri                          | W, 12-0      | (C) 020 10m/mm/mm, 11000cm, 1100.     |               |
|        |                                       |             |                                           |             |        |                                   |              | 2016 (22 25 15 15 25 25               |               |
| 4/23   | Arkansas                              | W, 3-2      | 2/18 at USC Upstate                       | W, 11-10    | 4/13   | Missouri                          | L, 3-8       | 2016 (32-25, 15-15 SEC)               |               |
| 4/23   | Arkansas                              | W, 3-1      | 2/21 (3) vs. Kansas State                 | L, 5-7      | 4/15   | at Louisville                     | W, 4-2       | 2/19 at Wofford                       | L, 4-5        |
| 4/24   | Arkansas                              | L, 1-5      | 2/22 (3) vs. Elon                         | W, 6-1      | 4/18   | at Texas A&M                      | W, 6-3       | 2/20 (1) vs. George Mason             | W, 8-6        |
| 4/26   | Louisville                            | W, 7-1      | 2/24 (3) at Coastal Carolina              | W, 8-2      | 4/19   | at Texas A&M                      | W, 11-4      | 2/21 (1) vs. Dayton                   | W, 15-2       |
| 4/28   | at LSU                                | L, 5-9      | 2/27 Eastern Kentucky                     | W, 6-2      | 4/20   | at Texas A&M                      | L, 2-14      | 2/26 (2) vs. UC Santa Barbara         | L, 4-11       |
|        |                                       |             |                                           |             | 4/20   |                                   | W, 15-13     |                                       |               |
| 4/29   | at LSU                                | L, 4-12     | 3/1 Akron                                 | W, 21-2     |        | Tennessee Tech                    |              | 2/27 (2) at San Diego State           | W, 6-0        |
| 4/30   | at LSU                                | L, 4-8      | 3/2 Akron                                 | W, 7-0      | 4/25   | Ole Miss                          | L, 4-12      | 2/28 (2) vs. Bryant                   | L, 4-7        |
| 5/6    | Vanderbilt                            | W, 2-0      | 3/3 Akron                                 | W, 9-2      | 4/26   | Ole Miss                          | L, 5-18      | 3/2 Austin Peay                       | W, 3-2        |
| 5/7    | Vanderbilt                            | L, 3-10     | 3/6 Xavier                                | W, 6-3      | 4/27   | Ole Miss                          | L, 6-9       | 3/4 Buffalo                           | W, 5-1        |
| 5/8    | Vanderbilt                            | L, 4-8      | 3/8 Michigan State                        | W, 2-1      | 5/1    | at Tennessee                      | W, 15-1      | 3/5 Buffalo                           | W, 14-3       |
| 5/10   | Indiana                               | W, 8-5      | 3.9 Michigan State                        | L, 1-6      | 5/2    | at Tennessee                      | L, 2-8       | 3/6 Buffalo                           | W, 9-8 (10)   |
| 5/13   | Georgia                               | W, 7-4      | 3/10 Michigan State                       | W, 3-1      | 5/3    | at Tennessee                      | L, 1-5       | 3/9 Murray State                      | W, 11-1       |
| 5/13   |                                       | W, 12-5     | 3/12 Ohio                                 | W, 6-3      | 5/9    | Auburn                            | W, 6-3       | 3/11 USC Upstate                      | W, 5-3        |
|        | Georgia                               |             |                                           |             |        |                                   |              |                                       |               |
| 5/15   | Georgia                               | L, 6-7      | 3/15 at Florida                           | L, 1-4      | 5/10   | Auburn                            | L, 1-8       | 3/12 USC Upstate                      | W, 3-0        |
| 5/19   | at Florida                            | L, 6-9      | 3/16 at Florida                           | W, 11-5     | 5/11   | Auburn                            | W, 6-5 (10)  | 3/13 USC Upstate                      | W, 3-1        |





| 3/15    | Western Kentucky             | L, 6-14     |
|---------|------------------------------|-------------|
| 3/18    | at Georgia                   | L, 2-5      |
| 3/19    | at Georgia                   | W, 11-4     |
| 3/20    | at Georgia                   | W, 14-6     |
| 3/22    | Morehead State               | W, 10-5     |
| 3/25    | Florida                      | L, 5-12     |
| 3/26    | Florida                      | W, 7-4      |
| 3/27    | Florida                      | W, 5-4 (10) |
| 3/29    | Northern Kentucky            | L, 4-5      |
| 3/30    | Xavier                       | W, 6-2      |
| 4/1     | at Tennessee                 | L, 5-14     |
| 4/2     | at Tennessee                 | W, 5-4      |
| 4/3     | at Tennessee                 | W, 10-2     |
| 4/8     | Alabama                      | W, 3-2      |
| 4/9     | Alabama                      | W, 6-2      |
| 4/10    | Alabama                      | L, 1-2      |
| 4/13    | Louisville                   | L, 6-9      |
| 4/15    | at Vanderbilt                | L, 0-3      |
| 4/16    | at Vanderbilt                | L, 2-3      |
| 4/17    | at Vanderbilt                | W, 3-0      |
| 4/19    | at Louisville                | L, 6-7      |
| 4/22    | Arkansas                     | L, 0-1 (10) |
| 4/23    | Arkansas                     | L, 0-2      |
| 4/23    | Arkansas                     | W, 5-4      |
|         | Dayton                       | W, 5-3      |
| 4/27    | Miami (Ohio)                 | W, 11-1     |
| 4/29    | at Auburn                    | L, 2-5      |
| 4/30    | at Auburn                    | L, 6-10     |
| 5/1     | at Auburn                    | W, 9-6      |
| 5/3     | Eastern Kentucky             | L, 4-5      |
| 5/6     | South Carolina               | L, 5-10     |
| 5/7     | South Carolina               | W, 6-0      |
| 5/8     | South Carolina               | W, 5-4 (12) |
| 5/10    | at Indiana                   | L, 2-3      |
| 5/12    | at Ole Miss                  | L, 1-3      |
| 5/13    | at Ole Miss                  | L, 2-14     |
| 5/14    | at Ole Miss                  | L, 5-7      |
| 5/17    | (3) vs. Murray State         | W, 4-1      |
| 5/19    | Missouri                     | L, 3-9      |
| 5/20    | Missouri                     | W, 2-1      |
| 5/21    | Missouri                     | W, 7-2      |
| 5/24    | (4) vs. Alabama              | L, 2-5      |
| (1) Spa | rtanburg, S.C.               |             |
|         | m Gumma Classic (San Diago ( | alif)       |

- (1) Spartanburg, S.C.. (2) Tony Gwynn Classic (San Diego, Calif.) (3) Paducah, Ky. (4) SEC Tournament; Hoover, Ala. sadasdf



The Wildcats celebrated their 10th inning walk-off victory over No. 1 Florida on Mar. 27, 2016.



The players took a moment to salute the Cliff Hagan Stadium crowd after a hard-fought victory.



# WE ARE !



## **YEAR-BY-YEAR STATS**

|              |      |          |              |            |            |            |          |          |            | В          | ATTI | NG         |          |            |      |          |          |     |          |      |            |           |      |
|--------------|------|----------|--------------|------------|------------|------------|----------|----------|------------|------------|------|------------|----------|------------|------|----------|----------|-----|----------|------|------------|-----------|------|
| Year         | AVG  | GP       | AB           | R          | Н          | 2B         | 3B       | HR       | RBI        | ТВ         | SLG% | BB         | HBP      | so         | OB%  | SF       | SH       | SB  | ATT      | PO   | A          | Е         | Fld  |
| 1979         | .314 | 47       | 1399         | 316        | 439        | 71         | 15       | 50       | 286        | 690        |      | 287        |          | 136        |      |          | 27       | 55  | 79       | 1068 | 437        | 65        | .959 |
| 1980         | .284 | 46       | 1445         | 285        | 410        | 66         | 9        | 51       | 270        | 647        |      | 261        |          | 183        |      |          | 34       | 39  | 55       | 1121 | 511        | 60        | .965 |
| 1981         | .293 | 56       | 1743         | 355        | 511        | 90         | 11       | 60       | 301        | 803        |      | 260        |          | 233        |      |          | 52       | 72  | 91       | 1340 | 607        | 90        | .956 |
| 1982         | .289 | 55       | 1683         | 329        | 486        | 108        | 2        | 50       | 296        | 748        |      | 246        |          | 220        |      |          | 26       | 64  | 76       | 1230 | 564        | 111       | .942 |
| 1983         | .318 | 45       | 1363         | 339        | 434        | 83         | 5        | 40       | 302        | 647        |      | 227        |          | 199        |      |          | 18       | 54  | 69       | 992  | 451        | 75        | .951 |
| 1984         | .280 | 47       | 1438         | 285        | 402        | 71         | 5        | 62       | 251        | 669        | .465 | 208        | 14       | 235        |      |          | 22       | 49  | 68       | 1084 | 467        | 78        | .952 |
| 1985         | .298 | 52       | 1797         | 334        | 536        | 90         | 9        | 64       | 292        | 836        | .465 | 200        |          | 269        |      |          |          | 66  | 91       | 1295 | 572        | 92        | .953 |
| 1986         | .302 | 53       | 1856         | 404        | 561        | 118        | 15       | 65       | 358        | 904        | .487 | 235        |          | 280        |      |          | 35       | 71  | 103      | 1325 | 557        | 95        | .952 |
| 1987         | .312 | 55       | 1731         | 396        | 540        | 107        | 10       | 88       | 339        | 931        | .538 | 216        | 12       | 293        | .384 | 23       | 15       | 69  | 89       |      |            |           |      |
| 1988         | .321 | 63       | 2143         | 482        | 687        | 132        | 11       | 72       | 427        | 1057       | .793 | 327        | 24       | 360        | .412 | 27       | 22       | 93  | 123      | 1554 | 681        | 92        | .960 |
| 1989         | .294 | 54       | 1821         | 367        | 535        | 99         | 7        | 51       | 320        | 801        | .440 | 257        | 20       | 326        | .383 | 21       | 24       | 58  | 89       | 1365 | 640        | 80        | .962 |
| 1990         | .271 | 56       | 1821         | 338        | 494        | 86         | 17       | 33       | 302        | 713        | .392 | 259        | 23       | 361        | .416 | 23       | 26       | 88  | 111      | 1391 | 648        | 93        | .956 |
| 1991         | .300 | 61       | 2050         | 459        | 616        | 122        | 16       | 86       | 396        | 1028       | .501 | 333        | 25       | 415        | .444 | 25       | 31       | 52  | 64       | 1524 | 610        | 83        | .963 |
| 1992         | .303 | 56       | 1929         | 440        | 585        | 118        | 10       | 68       | 381        | 927        | .481 | 315        | 37       | 362        | .438 | 29       | 26       | 45  | 53       | 1471 | 580        | 102       | .953 |
| 1993         | .307 | 62       | 2098         | 445        | 644        | 109        | 16       | 79       | 389        | 1022       | .487 | 262        |          | 418        | .397 | 25       | 40       | 82  | 119      | 1617 | 698        | 97        | .960 |
| 1994         | .304 | 57       | 2057         | 463        | 626        | 135        | 19       | 110      | 409        | 1129       | .549 | 236        | 32       | 403        | .385 | 24       | 17       | 59  | 87       | 1503 | 584        | 126       | .943 |
| 1995         | .280 | 61       | 2078         | 386        | 581        | 117        | 12       | 55       | 325        | 887        | .427 | 302        | 51       | 490        | .384 | 24       | 48       | 135 | 187      | 1617 | 650        | 143       | .941 |
| 1996         | .308 | 59       | 2087         | 462        | 642        | 128        | 15       | 83       | 400        | 1049       | .503 | 293        | 39       | 454        | .404 | 21       | 19       | 142 | 199      | 1556 | 663        | 111       | .952 |
| 1997         | .285 | 55       | 1906         | 360        | 543        | 101        | 10       | 64       | 308        | 856        | .449 | 241        | 44       | 370        | .376 | 10       | 28       | 80  | 124      | 1422 | 649        | 114       | .948 |
| 1998         | .313 | 57       | 2041         | 418        | 639        | 148        | 9        | 86       | 387        | 1063       | .521 | 241        | 26       | 360        | .390 | 17       | 22       | 53  | 87       | 1505 | 680        | 112       | .951 |
| 1999         | .285 | 57       | 2030         | 352        | 579        | 96         | 7        | 84       | 316        | 941        | .464 | 228        | 35       | 441        | .365 | 16       | 30       | 77  | 109      | 1530 | 632        | 113       | .950 |
| 2000         | .304 | 59       | 2103         | 427        | 639        | 124        | 14       | 68       | 383        | 995        | .473 | 232        | 40       | 353        | .379 | 28       | 21       | 97  | 124      | 1576 | 639        | 91        | .961 |
| 2001         | .287 | 56       | 2008         | 332        | 577        | 116        | 7        | 62       | 297        | 893        | .445 | 164        | 30       | 331        | .347 | 17       | 19       | 61  | 88       | 1484 | 609        | 80        | .963 |
| 2002         | .251 | 53<br>56 | 1790         | 274        | 449<br>521 | 87         | 12       | 47<br>38 | 253<br>254 | 701<br>738 | .392 | 184        | 45       | 389        | .333 | 18       | 18       | 34  | 50<br>74 | 1369 | 555<br>703 | 100       | .951 |
| 2003         | .273 | 54       | 1908<br>1862 | 283<br>372 | 537        | 93         | 5        | 52       | 343        | 847        | .387 | 167<br>239 | 42       | 312        |      | 18       | 43       | 40  | 34       | 1479 | 674        | 73        | .959 |
| 2004<br>2005 | .288 | 56       | 1882         | 397        | 564        | 128<br>114 | 13<br>19 | 39       | 345        | 833        | .455 | 294        | 71<br>65 | 384<br>430 | .386 | 25<br>30 | 53<br>56 | 72  | 95       | 1434 | 698        | 89<br>109 | .959 |
| 2005         | .299 | 61       | 2057         | 500        | 615        | 146        | 9        | 99       | 456        | 1076       | .523 | 337        | 80       | 428        | .411 | 34       | 67       | 52  | 74       | 1625 | 797        | 88        | .952 |
| 2008         | .320 | 54       | 1854         | 461        | 594        | 124        | 22       | 44       | 421        | 894        | .482 | 317        | 93       | 371        | .437 | 35       | 66       | 64  | 79       | 1445 | 622        | 87        | .960 |
| 2007         | .318 | 63       | 2157         | 510        | 685        | 152        | 13       | 83       | 461        | 1112       | .516 | 283        | 88       | 468        | .412 | 38       | 75       | 76  | 102      | 1687 | 149        | 66        | .974 |
| 2008         | .297 | 54       | 1860         | 372        | 553        | 80         | 7        | 56       | 336        | 815        | .438 | 206        | 71       | 377        | .385 | 20       | 51       | 71  | 87       | 1425 | 553        | 70        | .966 |
| 2009         | .302 | 56       | 1926         | 409        | 582        | 101        | 9        | 83       | 372        | 950        | .493 | 206        | 106      | 358        | .400 | 24       | 40       | 120 | 146      | 1423 | 658        | 87        | .961 |
| 2010         | .299 | 55       | 1854         | 313        | 555        | 113        | 12       | 49       | 288        | 839        | .453 | 177        | 85       | 336        | .383 | 17       | 49       | 72  | 95       | 1428 | 533        | 68        | .966 |
| 2011         | .299 | 63       | 2177         | 383        | 641        | 123        | 5        | 56       | 351        | 942        | .433 | 226        | 91       | 425        | .380 | 28       | 49       | 52  | 69       | 1710 | 672        | 59        | .976 |
| 2012         | .255 | 55       | 1836         | 284        | 469        | 69         | 9        | 36       | 254        | 664        | .362 | 226        | 86       | 372        | .359 | 26       | 43       | 57  | 79       | 1486 | 630        | 58        | .978 |
| 2013         | .255 | 62       | 2193         | 472        | 655        | 121        | 11       | 60       | 422        | 978        | .446 | 268        | 109      | 406        | .398 | 26       | 30       | 67  | 86       | 1670 | 691        | 77        | .968 |
| 2014         | .288 | 55       | 1897         | 289        | 546        | 93         | 10       | 31       | 264        | 752        | .396 | 188        | 84       | 359        | .374 | 20       | 24       | 53  | 72       | 1479 | 630        | 68        | .969 |
| 2015         | .270 | 57       | 1894         | 305        | 511        | 95         | 10       | 52       | 274        | 783        | .413 | 177        | 52       | 417        | .345 | 23       | 35       | 41  | 56       | 14/9 | 621        | 70        | .969 |
| 2010         | .2/0 | 3/       | 1094         | 303        | 211        | 90         | 10       | 52       | 2/4        | /00        | .415 | 1//        | 52       | 41/        | .343 | 23       | 22       | 41  | 20       | 1490 | 021        | 70        | .908 |

| PITCHING |      |      |    |    |    |      |      |         |     |     |     |      |     |      |     |     |           |     |                                                                                                                                                                                                                                                                                                                                                                                                                                                                                                                                                                                                                                                                                                                                                                                                                                                                                                                                                                                                                                                                                                                                                                                                                                                                                                                                                                                                                                                                                                                                                                                                                                                                                                                                                                                                                                                                                                                                                                                                                                                                                                                                |     |    |
|----------|------|------|----|----|----|------|------|---------|-----|-----|-----|------|-----|------|-----|-----|-----------|-----|--------------------------------------------------------------------------------------------------------------------------------------------------------------------------------------------------------------------------------------------------------------------------------------------------------------------------------------------------------------------------------------------------------------------------------------------------------------------------------------------------------------------------------------------------------------------------------------------------------------------------------------------------------------------------------------------------------------------------------------------------------------------------------------------------------------------------------------------------------------------------------------------------------------------------------------------------------------------------------------------------------------------------------------------------------------------------------------------------------------------------------------------------------------------------------------------------------------------------------------------------------------------------------------------------------------------------------------------------------------------------------------------------------------------------------------------------------------------------------------------------------------------------------------------------------------------------------------------------------------------------------------------------------------------------------------------------------------------------------------------------------------------------------------------------------------------------------------------------------------------------------------------------------------------------------------------------------------------------------------------------------------------------------------------------------------------------------------------------------------------------------|-----|----|
| ,        | ED 4 | XXII | Ţ  |    |    | 0770 | ON I | ***     |     |     |     | D.D. | 0.0 | a.P. | a D | *** | 4 D D / 4 |     | THE PARTY OF THE P |     | DV |
| Vo.      | ERA  | W    | L  | GS | CG | SHO  | SV   | IP      | H   | R   | ER  | BB   | SO  | 2B   | 3B  | HK  | AB B/A    | vg  | WP                                                                                                                                                                                                                                                                                                                                                                                                                                                                                                                                                                                                                                                                                                                                                                                                                                                                                                                                                                                                                                                                                                                                                                                                                                                                                                                                                                                                                                                                                                                                                                                                                                                                                                                                                                                                                                                                                                                                                                                                                                                                                                                             | HBP | BK |
| 979      | 6.14 | 29   | 18 | 47 | 20 | 5    | 11   | 363 1/3 | 390 | 285 | 248 | 254  | 250 |      |     |     |           |     |                                                                                                                                                                                                                                                                                                                                                                                                                                                                                                                                                                                                                                                                                                                                                                                                                                                                                                                                                                                                                                                                                                                                                                                                                                                                                                                                                                                                                                                                                                                                                                                                                                                                                                                                                                                                                                                                                                                                                                                                                                                                                                                                |     |    |
| 980      | 4.95 | 25   | 21 | 46 | 17 | 3    | 6    | 374 2/3 | 355 | 242 | 206 | 237  | 245 |      |     |     |           |     |                                                                                                                                                                                                                                                                                                                                                                                                                                                                                                                                                                                                                                                                                                                                                                                                                                                                                                                                                                                                                                                                                                                                                                                                                                                                                                                                                                                                                                                                                                                                                                                                                                                                                                                                                                                                                                                                                                                                                                                                                                                                                                                                |     |    |
| 981      | 3.97 | 39   | 16 | 56 | 10 | 1    | 10   | 446 2/3 | 395 | 243 | 197 | 263  | 310 |      |     |     |           |     |                                                                                                                                                                                                                                                                                                                                                                                                                                                                                                                                                                                                                                                                                                                                                                                                                                                                                                                                                                                                                                                                                                                                                                                                                                                                                                                                                                                                                                                                                                                                                                                                                                                                                                                                                                                                                                                                                                                                                                                                                                                                                                                                |     |    |
| 982      | 5.86 | 23   | 32 | 55 | 15 | 2    | 2    | 410     | 464 | 346 | 367 | 276  | 260 |      |     |     |           |     |                                                                                                                                                                                                                                                                                                                                                                                                                                                                                                                                                                                                                                                                                                                                                                                                                                                                                                                                                                                                                                                                                                                                                                                                                                                                                                                                                                                                                                                                                                                                                                                                                                                                                                                                                                                                                                                                                                                                                                                                                                                                                                                                |     |    |
| 983      | 3.37 | 31   | 14 | 44 | 15 | 4    | 5    | 330 2/3 | 299 | 163 | 124 | 201  | 248 |      |     |     | 1441 0    | 160 |                                                                                                                                                                                                                                                                                                                                                                                                                                                                                                                                                                                                                                                                                                                                                                                                                                                                                                                                                                                                                                                                                                                                                                                                                                                                                                                                                                                                                                                                                                                                                                                                                                                                                                                                                                                                                                                                                                                                                                                                                                                                                                                                |     |    |
| 984      | 4.38 | 25   | 22 | 47 | 13 | 2    | 7    | 361 1/3 | 374 | 232 | 176 | 193  | 253 |      |     |     | 1441 .2   | 260 |                                                                                                                                                                                                                                                                                                                                                                                                                                                                                                                                                                                                                                                                                                                                                                                                                                                                                                                                                                                                                                                                                                                                                                                                                                                                                                                                                                                                                                                                                                                                                                                                                                                                                                                                                                                                                                                                                                                                                                                                                                                                                                                                |     |    |
| 985      | 5.02 | 28   | 24 | 52 | 9  | 1    | 9    | 431 2/3 | 447 | 299 | 241 | 220  | 392 |      |     |     |           |     |                                                                                                                                                                                                                                                                                                                                                                                                                                                                                                                                                                                                                                                                                                                                                                                                                                                                                                                                                                                                                                                                                                                                                                                                                                                                                                                                                                                                                                                                                                                                                                                                                                                                                                                                                                                                                                                                                                                                                                                                                                                                                                                                |     |    |
| 986      | 5.54 | 25   | 28 | 53 | 8  |      | 7    | 442     | 491 | 358 | 272 | 248  | 375 |      |     |     | 4.00      |     | - 10                                                                                                                                                                                                                                                                                                                                                                                                                                                                                                                                                                                                                                                                                                                                                                                                                                                                                                                                                                                                                                                                                                                                                                                                                                                                                                                                                                                                                                                                                                                                                                                                                                                                                                                                                                                                                                                                                                                                                                                                                                                                                                                           |     |    |
| 987      | 4.61 | 39   | 15 | 55 | 8  | 0    | 13   | 424     | 434 | 275 | 217 | 218  | 328 | 82   | 8   | 44  | 1636 .2   | 265 | 48                                                                                                                                                                                                                                                                                                                                                                                                                                                                                                                                                                                                                                                                                                                                                                                                                                                                                                                                                                                                                                                                                                                                                                                                                                                                                                                                                                                                                                                                                                                                                                                                                                                                                                                                                                                                                                                                                                                                                                                                                                                                                                                             | 34  | 4  |
| 988      | 5.35 | 38   | 25 | 63 | 9  | 1    | 8    | 516     | 552 | 367 | 307 | 308  | 375 |      |     |     |           |     | 55                                                                                                                                                                                                                                                                                                                                                                                                                                                                                                                                                                                                                                                                                                                                                                                                                                                                                                                                                                                                                                                                                                                                                                                                                                                                                                                                                                                                                                                                                                                                                                                                                                                                                                                                                                                                                                                                                                                                                                                                                                                                                                                             | 43  | 5  |
| 989      | 6.69 | 28   | 25 | 54 | 11 | 1    | 8    | 455     | 545 | 380 | 338 | 293  | 359 | 111  | 8   |     |           | 300 | 55                                                                                                                                                                                                                                                                                                                                                                                                                                                                                                                                                                                                                                                                                                                                                                                                                                                                                                                                                                                                                                                                                                                                                                                                                                                                                                                                                                                                                                                                                                                                                                                                                                                                                                                                                                                                                                                                                                                                                                                                                                                                                                                             | 43  | 2  |
| 990      | 4.83 | 27   | 29 | 56 | 12 | 4    | 5    | 466     | 498 | 309 | 250 | 220  | 359 | 102  | 13  | 20  |           | 271 | 46                                                                                                                                                                                                                                                                                                                                                                                                                                                                                                                                                                                                                                                                                                                                                                                                                                                                                                                                                                                                                                                                                                                                                                                                                                                                                                                                                                                                                                                                                                                                                                                                                                                                                                                                                                                                                                                                                                                                                                                                                                                                                                                             | 38  | 4  |
| 991      | 4.77 | 41   | 20 | 61 | 9  | 1    | 14   | 513 2/3 | 510 | 335 | 272 | 295  | 446 | 94   | 15  |     | 1947 .2   | 262 | 28                                                                                                                                                                                                                                                                                                                                                                                                                                                                                                                                                                                                                                                                                                                                                                                                                                                                                                                                                                                                                                                                                                                                                                                                                                                                                                                                                                                                                                                                                                                                                                                                                                                                                                                                                                                                                                                                                                                                                                                                                                                                                                                             | 37  | 6  |
| 992      | 4.92 | 33   | 23 | 56 | 6  | 0    | 10   | 483     | 541 | 344 | 264 | 219  | 416 | 105  | 13  | 47  |           |     | 53                                                                                                                                                                                                                                                                                                                                                                                                                                                                                                                                                                                                                                                                                                                                                                                                                                                                                                                                                                                                                                                                                                                                                                                                                                                                                                                                                                                                                                                                                                                                                                                                                                                                                                                                                                                                                                                                                                                                                                                                                                                                                                                             | 37  | 4  |
| 993      | 4.34 | 38   | 23 | 62 | 11 | 2    | 17   | 539     | 543 | 318 | 260 | 232  | 471 | 111  | 15  |     |           | 263 |                                                                                                                                                                                                                                                                                                                                                                                                                                                                                                                                                                                                                                                                                                                                                                                                                                                                                                                                                                                                                                                                                                                                                                                                                                                                                                                                                                                                                                                                                                                                                                                                                                                                                                                                                                                                                                                                                                                                                                                                                                                                                                                                | 40  | 1  |
| 994      | 5.54 | 32   | 25 | 57 | 3  | 1    | 7    | 500 1/3 | 585 | 397 | 308 | 241  | 429 | 102  | 10  | 62  | 2374 .2   | 286 | 61                                                                                                                                                                                                                                                                                                                                                                                                                                                                                                                                                                                                                                                                                                                                                                                                                                                                                                                                                                                                                                                                                                                                                                                                                                                                                                                                                                                                                                                                                                                                                                                                                                                                                                                                                                                                                                                                                                                                                                                                                                                                                                                             | 47  | 0  |
| 995      | 5.36 | 29   | 32 | 61 | 7  | 0    | 11   | 539     | 606 | 411 | 321 | 244  | 502 | 109  | 10  | 57  |           |     | 48                                                                                                                                                                                                                                                                                                                                                                                                                                                                                                                                                                                                                                                                                                                                                                                                                                                                                                                                                                                                                                                                                                                                                                                                                                                                                                                                                                                                                                                                                                                                                                                                                                                                                                                                                                                                                                                                                                                                                                                                                                                                                                                             | 58  | 1  |
| 996      | 5.43 | 35   | 24 | 57 | 7  | 2    | 7    | 518 1/3 | 571 | 398 | 313 | 235  | 483 | 101  | 13  | 59  |           |     | 42                                                                                                                                                                                                                                                                                                                                                                                                                                                                                                                                                                                                                                                                                                                                                                                                                                                                                                                                                                                                                                                                                                                                                                                                                                                                                                                                                                                                                                                                                                                                                                                                                                                                                                                                                                                                                                                                                                                                                                                                                                                                                                                             | 43  | 8  |
| 997      | 6.99 | 20   | 34 | 55 | 8  | 3    | 8    | 474     | 632 | 431 | 368 | 228  | 331 | 118  | 13  |     |           | 320 | 40                                                                                                                                                                                                                                                                                                                                                                                                                                                                                                                                                                                                                                                                                                                                                                                                                                                                                                                                                                                                                                                                                                                                                                                                                                                                                                                                                                                                                                                                                                                                                                                                                                                                                                                                                                                                                                                                                                                                                                                                                                                                                                                             | 43  | 2  |
| 998      | 7.86 | 26   | 31 | 57 | 0  | 0    | 11   | 501 2/3 | 691 | 535 | 438 | 274  | 326 | 132  | 10  | 101 |           | 326 | 40                                                                                                                                                                                                                                                                                                                                                                                                                                                                                                                                                                                                                                                                                                                                                                                                                                                                                                                                                                                                                                                                                                                                                                                                                                                                                                                                                                                                                                                                                                                                                                                                                                                                                                                                                                                                                                                                                                                                                                                                                                                                                                                             | 71  | 7  |
| 199      | 5.70 | 25   | 32 | 57 | 11 | 1    | 6    | 510     | 588 | 401 | 323 | 265  | 491 | 115  | 9   |     |           | 286 | 105                                                                                                                                                                                                                                                                                                                                                                                                                                                                                                                                                                                                                                                                                                                                                                                                                                                                                                                                                                                                                                                                                                                                                                                                                                                                                                                                                                                                                                                                                                                                                                                                                                                                                                                                                                                                                                                                                                                                                                                                                                                                                                                            | 51  | 5  |
| 000      | 4.73 | 38   | 20 | 59 | 5  | 5    | 13   | 525 1/3 | 587 | 330 | 276 | 190  | 448 | 109  | 14  | 54  |           | 283 | 45                                                                                                                                                                                                                                                                                                                                                                                                                                                                                                                                                                                                                                                                                                                                                                                                                                                                                                                                                                                                                                                                                                                                                                                                                                                                                                                                                                                                                                                                                                                                                                                                                                                                                                                                                                                                                                                                                                                                                                                                                                                                                                                             | 69  | 3  |
| 001      | 5.26 | 33   | 34 | 56 | 5  | 1    | 8    | 494 2/3 | 572 | 371 | 289 | 231  | 383 | 96   | 10  | 65  | 1973 .2   | 290 | 59                                                                                                                                                                                                                                                                                                                                                                                                                                                                                                                                                                                                                                                                                                                                                                                                                                                                                                                                                                                                                                                                                                                                                                                                                                                                                                                                                                                                                                                                                                                                                                                                                                                                                                                                                                                                                                                                                                                                                                                                                                                                                                                             | 42  | 14 |
| 002      | 5.88 | 16   | 36 | 53 | 5  | 1    | 3    | 456 1/3 | 568 | 373 | 298 | 173  | 397 | 125  | 14  |     |           | 301 | 40                                                                                                                                                                                                                                                                                                                                                                                                                                                                                                                                                                                                                                                                                                                                                                                                                                                                                                                                                                                                                                                                                                                                                                                                                                                                                                                                                                                                                                                                                                                                                                                                                                                                                                                                                                                                                                                                                                                                                                                                                                                                                                                             | 37  | 9  |
| 003      | 4.91 | 24   | 32 | 56 | 4  | 2    | 9    | 493     | 590 | 333 | 269 | 197  | 350 | 121  | 14  | 39  | 1968 .3   | 300 | 47                                                                                                                                                                                                                                                                                                                                                                                                                                                                                                                                                                                                                                                                                                                                                                                                                                                                                                                                                                                                                                                                                                                                                                                                                                                                                                                                                                                                                                                                                                                                                                                                                                                                                                                                                                                                                                                                                                                                                                                                                                                                                                                             | 42  | 10 |
| 004      | 5.86 | 24   | 30 | 54 | 2  | 2    | 3    | 478     | 617 | 386 | 311 | 176  | 370 | 130  | 6   | 51  | 1982 .3   | 311 | 42                                                                                                                                                                                                                                                                                                                                                                                                                                                                                                                                                                                                                                                                                                                                                                                                                                                                                                                                                                                                                                                                                                                                                                                                                                                                                                                                                                                                                                                                                                                                                                                                                                                                                                                                                                                                                                                                                                                                                                                                                                                                                                                             | 39  | 7  |
| )05      | 5.23 | 29   | 27 | 56 | 3  | 1    | 11   | 487 1/3 | 581 | 367 | 283 | 192  | 288 | 106  | 14  | 55  | 1972 .2   | 295 | 26                                                                                                                                                                                                                                                                                                                                                                                                                                                                                                                                                                                                                                                                                                                                                                                                                                                                                                                                                                                                                                                                                                                                                                                                                                                                                                                                                                                                                                                                                                                                                                                                                                                                                                                                                                                                                                                                                                                                                                                                                                                                                                                             | 54  | 2  |
| 006      | 3.95 | 44   | 17 | 61 | 8  | 2    | 13   | 541 2/3 | 641 | 310 | 238 | 140  | 363 | 73   | 7   | 31  | 2164 .2   | 296 | 37                                                                                                                                                                                                                                                                                                                                                                                                                                                                                                                                                                                                                                                                                                                                                                                                                                                                                                                                                                                                                                                                                                                                                                                                                                                                                                                                                                                                                                                                                                                                                                                                                                                                                                                                                                                                                                                                                                                                                                                                                                                                                                                             | 63  | 8  |
| 007      | 4.56 | 34   | 19 | 54 | 2  | 2    | 12   | 481 2/3 | 576 | 330 | 244 | 156  | 369 | 81   | 4   | 43  | 1975 .2   | 292 | 41                                                                                                                                                                                                                                                                                                                                                                                                                                                                                                                                                                                                                                                                                                                                                                                                                                                                                                                                                                                                                                                                                                                                                                                                                                                                                                                                                                                                                                                                                                                                                                                                                                                                                                                                                                                                                                                                                                                                                                                                                                                                                                                             | 49  | 9  |
| 008      | 3.71 | 44   | 19 | 63 | 4  | 1    | 12   | 563     | 580 | 284 | 232 | 193  | 475 | 88   | 5   | 44  | 2165 .2   | 268 | 40                                                                                                                                                                                                                                                                                                                                                                                                                                                                                                                                                                                                                                                                                                                                                                                                                                                                                                                                                                                                                                                                                                                                                                                                                                                                                                                                                                                                                                                                                                                                                                                                                                                                                                                                                                                                                                                                                                                                                                                                                                                                                                                             | 49  | 4  |
| 009      | 5.55 | 28   | 26 | 54 | 4  | 2    | 9    | 475     | 540 | 349 | 293 | 202  | 523 | 87   | 4   | 52  | 1899 .2   | 284 | 65                                                                                                                                                                                                                                                                                                                                                                                                                                                                                                                                                                                                                                                                                                                                                                                                                                                                                                                                                                                                                                                                                                                                                                                                                                                                                                                                                                                                                                                                                                                                                                                                                                                                                                                                                                                                                                                                                                                                                                                                                                                                                                                             | 60  | 10 |
| 010      | 5.85 | 31   | 25 | 56 | 2  | 2    | 11   | 491     | 584 | 378 | 319 | 197  | 394 | 84   | 8   | 55  | 1975 .2   | 296 | 53                                                                                                                                                                                                                                                                                                                                                                                                                                                                                                                                                                                                                                                                                                                                                                                                                                                                                                                                                                                                                                                                                                                                                                                                                                                                                                                                                                                                                                                                                                                                                                                                                                                                                                                                                                                                                                                                                                                                                                                                                                                                                                                             | 88  | 10 |
| )11      | 4.73 | 25   | 30 | 55 | 5  | 2    | 11   | 476     | 569 | 311 | 250 | 170  | 408 | 90   | 9   |     |           | 299 | 49                                                                                                                                                                                                                                                                                                                                                                                                                                                                                                                                                                                                                                                                                                                                                                                                                                                                                                                                                                                                                                                                                                                                                                                                                                                                                                                                                                                                                                                                                                                                                                                                                                                                                                                                                                                                                                                                                                                                                                                                                                                                                                                             | 49  | 5  |
| 012      | 3.41 | 45   | 18 | 63 | 0  | 5    | 22   | 570     | 557 | 248 | 216 | 165  | 502 | 88   | 14  |     |           | 260 | 47                                                                                                                                                                                                                                                                                                                                                                                                                                                                                                                                                                                                                                                                                                                                                                                                                                                                                                                                                                                                                                                                                                                                                                                                                                                                                                                                                                                                                                                                                                                                                                                                                                                                                                                                                                                                                                                                                                                                                                                                                                                                                                                             | 48  | 9  |
| )13      | 3.58 | 30   | 25 | 55 | 0  | 2    | 12   | 495 1/3 | 516 | 248 | 197 | 144  | 373 | 93   | 10  |     |           | 272 | 27                                                                                                                                                                                                                                                                                                                                                                                                                                                                                                                                                                                                                                                                                                                                                                                                                                                                                                                                                                                                                                                                                                                                                                                                                                                                                                                                                                                                                                                                                                                                                                                                                                                                                                                                                                                                                                                                                                                                                                                                                                                                                                                             | 41  | 10 |
| )14      | 4.03 | 37   | 25 | 62 | 2  | 5    | 12   | 556 2/3 | 591 | 319 | 249 | 192  | 375 | 92   | 10  |     |           | 275 | 53                                                                                                                                                                                                                                                                                                                                                                                                                                                                                                                                                                                                                                                                                                                                                                                                                                                                                                                                                                                                                                                                                                                                                                                                                                                                                                                                                                                                                                                                                                                                                                                                                                                                                                                                                                                                                                                                                                                                                                                                                                                                                                                             | 45  | 12 |
| )15      | 4.36 | 30   | 25 | 55 | 3  | 4    | 12   | 493     | 506 | 287 | 239 | 168  | 407 | 85   | 13  | 48  |           | 267 | 44                                                                                                                                                                                                                                                                                                                                                                                                                                                                                                                                                                                                                                                                                                                                                                                                                                                                                                                                                                                                                                                                                                                                                                                                                                                                                                                                                                                                                                                                                                                                                                                                                                                                                                                                                                                                                                                                                                                                                                                                                                                                                                                             | 42  | 10 |
| )16      | 3.97 | 32   | 25 | 57 | 4  | 4    | 12   | 498 2/3 | 489 | 259 | 220 | 180  | 418 | 89   | 13  |     |           | 254 | 59                                                                                                                                                                                                                                                                                                                                                                                                                                                                                                                                                                                                                                                                                                                                                                                                                                                                                                                                                                                                                                                                                                                                                                                                                                                                                                                                                                                                                                                                                                                                                                                                                                                                                                                                                                                                                                                                                                                                                                                                                                                                                                                             | 31  | 3  |







## YEARLY LEADERS

1986

|        | BATTING         |      |
|--------|-----------------|------|
| Battiı | ng Average      |      |
| 1979   | Mike Botkin     | .333 |
| 1980   | Jeff Shartzer   | .341 |
| 1981   | Bill Sandry     | .373 |
| 1982   | Mike Botkin     | .368 |
| 1983   | Brandt Ely      | .422 |
| 1984   | Randy Clark     | .353 |
| 1985   | Randy Clark     | .357 |
| 1986   | Terry Shumpert  | .364 |
| 1987   | Terry Shumpert  | .376 |
| 1988   | Vince Castaldo  | .363 |
| 1989   | Mark Blythe     | .346 |
| 1990   | Mike Harris     | .371 |
| 1991   | Mike Harris     | .389 |
| 1992   | Jeff Abbott     | .376 |
| 1993   | Eddie Brooks    | .342 |
| 1994   | Jeff Abbott     | .445 |
| 1995   | Chad Green      | .350 |
| 1996   | Paul Blandford  | .403 |
| 1997   | Josh Loggins    | .338 |
| 1998   | Josh Loggins    | .384 |
| 1999   | John Wilson     | .360 |
| 2000   | Andy Green      | .368 |
| 2001   | Gordon Tyler    | .343 |
| 2002   | Spencer Graeter | .317 |
| 2003   | Brad Pickrell   | .322 |
| 2004   | Spencer Graeter | .332 |
| 2005   | Shaun Lehmann   | .352 |
| 2006   | Ryan Strieby    | .343 |
| 2007   | Mike Brown      | .369 |
| 2008   | Sawyer Carroll  | .419 |
| 2009   | Chris Bisson    | .360 |
| 2010   | Lance Ray       | .356 |
| 2011   | Thomas McCarthy | .371 |
| 2012   | Austin Cousino  | .319 |
|        | Luke Maile      | .319 |
| 2013   | Kyle Barrett    | .349 |
| 2014   | AJ Reed         | .336 |

| At  | Bats |
|-----|------|
| 197 | 9    |

2015

2016

| At Ba | τς             |     |
|-------|----------------|-----|
| 1979  | Charles Long   | 160 |
| 1980  | Jim Leopold    | 178 |
| 1981  | Mike Botkin    | 211 |
| 1982  | Mike Botkin    | 201 |
| 1983  | Jeff Sikes     | 154 |
| 1984  | Randy Clark    | 173 |
| 1985  | Randy Clark    | 213 |
| 1986  | Terry Shumpert | 217 |
| 1987  | Terry Shumpert | 202 |
| 1988  | Billy White    | 243 |
| 1989  | Roger Gum      | 212 |
| 1990  | Anthony Morrow | 199 |
|       | Rick Norton    | 199 |
| 1991  | Mike Harris    | 239 |
| 1992  | Jeff Abbott    | 210 |
| 1993  | Mark Bragga    | 240 |
| 1994  | Mark Bragga    | 230 |
| 1995  | Chad Green     | 263 |
| 1996  | Chad Green     | 256 |
| 1997  | Andy Green     | 219 |
| 1998  | Josh Loggins   | 242 |
| 1999  | Andy Green     | 244 |
| 2000  | Andy Green     | 242 |
| 2001  | Seth Morris    | 220 |
|       |                |     |

Ka'ai Tom

Evan White

.375

.376

| 2002 | Seth Morris     | 200 |
|------|-----------------|-----|
| 2003 | Spencer Graeter | 221 |
| 2004 | Casey Gilvin    | 207 |
| 2005 | John Shelby     | 224 |
| 2006 | Ryan Strieby    | 233 |
| 2007 | Sean Coughlin   | 221 |
| 2008 | Keenan Wiley    | 254 |
| 2009 | Chris Bisson    | 222 |
| 2010 | Chad Wright     | 225 |
| 2011 | Taylor Black    | 229 |
| 2012 | Austin Cousino  | 260 |
| 2013 | AJ Reed         | 214 |
| 2014 | Austin Cousino  | 259 |
| 2015 | Kyle Barrett    | 237 |
| 2016 | Evan White      | 226 |
|      |                 |     |

| Hits |                 |     |
|------|-----------------|-----|
| 1979 | Mike Botkin     | 52  |
| 1980 | Jeff Shartzer   | 58  |
| 1981 | Bill Sandry     | 79  |
| 1982 | Mike Botkin     | 74  |
| 1983 | Jeff Sikes      | 50  |
| 1984 | Randy Clark     | 61  |
| 1985 | Randy Clark     | 76  |
| 1986 | Terry Shumpert  | 79  |
| 1987 | Terry Shumpert  | 76  |
| 1988 | Vince Castaldo  | 86  |
| 1989 | Mark Blythe     | 71  |
| 1990 | Mike Harris     | 65  |
| 1991 | Mike Harris     | 93  |
| 1992 | Jeff Abbott     | 79  |
| 1993 | Hindersman      | 86  |
| 1994 | Jeff Abbott     | 102 |
| 1995 | Chad Green      | 92  |
| 1996 | Paul Blandford  | 94  |
| 1997 | Josh Loggins    | 66  |
| 1998 | Josh Loggins    | 93  |
| 1999 | John Wilson     | 81  |
| 2000 | Andy Green      | 89  |
| 2001 | Mike Harrison   | 66  |
| 2002 | Caleb Stewart   | 57  |
| 2003 | Mike Breyman    | 64  |
| -    | Spencer Graeter | 64  |
| 2004 | Caleb Stewart   | 72  |
| 2005 | John Shelby     | 77  |
| 2006 | Ryan Strieby    | 80  |
| 2007 | Sean Coughlin   | 76  |
| 2008 | Sawyer Carroll  | 98  |
| 2009 | Chris Bisson    | 80  |
| 2010 | Gunner Glad     | 72  |
| 2011 | Thomas McCarthy | 78  |
|      | Chad Wright     | 78  |
| 2012 | Austin Cousino  | 83  |
| 2013 | A.J. Reed       | 60  |
|      | LT D:44Ia       | CO. |

| Runs |              |    |
|------|--------------|----|
| 1979 | Charles Long | 41 |
| 1980 | Jim Leopold  | 42 |
| 1981 | Mike Botkin  | 50 |
| 1982 | Mike Botkin  | 46 |
| 1983 | Scott Knox   | 33 |
|      | Jeff Sikes   | 33 |
| 1984 | Randy Clark  | 44 |
| 1985 | Clint Arnold | 50 |
|      |              |    |

J.T. Riddle

Max Kuhn Kyle Barrett

Evan White

2014

2015

2016

60

84

84

85

| 1987 | Terry Shumpert  | 64 |
|------|-----------------|----|
| 1988 | Billy White     | 74 |
| 1989 | Mark Blythe     | 47 |
| 1990 | Mike Harris     | 54 |
| 1991 | Mike Harris     | 70 |
| 1992 | Jeff Abbott     | 70 |
| 1993 | Billy Thompson  | 50 |
| 1994 | Jeff Abbott     | 68 |
| 1995 | Chad Green      | 58 |
| 1996 | Chad Green      | 71 |
| 1997 | David Cheatle   | 48 |
| 1998 | Josh Loggins    | 56 |
| 1999 | John Wilson     | 59 |
| 2000 | Andy Green      | 66 |
| 2001 | Seth Morris     | 47 |
| 2002 | Spencer Graeter | 34 |
| 2003 | Mike Breyman    | 39 |
|      | Casey Gilvin    | 39 |
| 2004 | Caleb Stewert   | 50 |
| 2005 | Shaun Lehmann   | 57 |
| 2006 | Antone DeJesus  | 67 |
| 2007 | Mike Brown      | 68 |
| 2008 | Collin Cowgill  | 80 |
| 2009 | Chris Bisson    | 49 |
| 2010 | Gunner Glad     | 49 |
| 2011 | Taylor Black    | 43 |
| 2012 | Austin Cousino  | 61 |
| 2013 | Austin Cousino  | 42 |
| 2014 | Max Kuhn        | 68 |
| 2015 | Kyle Barrett    | 48 |
| 2016 | Evan White      | 44 |
|      |                 |    |

Terry Shumpert

### **Doubles**

| Doubl | <b>C</b> 3      |    |
|-------|-----------------|----|
| 1979  | Mark Hredzak    | 12 |
| 1980  | Jeff Shartzer   | 14 |
| 1981  | Bill Sandry     | 20 |
| 1982  | Mike Botkin     | 24 |
| 1983  | Brandt Ely      | 12 |
| 1984  | Mike Agnich     | 11 |
|       | Randy Clark     | 11 |
| 1985  | Clint Arnold    | 14 |
| 1986  | Terry Shumpert  | 19 |
| 1987  | Terry Shumpert  | 19 |
| 1988  | Vince Castaldo  | 27 |
| 1989  | Mark Blythe     | 15 |
| 1990  | Vince Castaldo  | 11 |
|       | Mike Harris     | 11 |
|       | Rick Norton     | 11 |
|       | Darin Rieman    | 11 |
| 1991  | Steve Phillips  | 16 |
| 1992  | Brad Hindersman | 19 |
| 1993  | Eddie Brooks    | 19 |
| 1994  | Jeff Abbott     | 24 |
| 1995  | Chad Green      | 17 |
| 1996  | Chip Rhea       | 21 |
| 1997  | Josh Loggins    | 17 |
| 1998  | Jason Colemire  | 23 |
| 1999  | John Wilson     | 16 |
| 2000  | Andy Green      | 18 |
| 2001  | Mike Harrison   | 15 |
| 2002  | Spencer Graeter | 15 |
| 2003  | Spencer Graeter | 16 |
| 2004  | Caleb Stewart   | 20 |
| 2005  | Shaun Lehmann   | 20 |
| 2006  | Ryan Strieby    | 22 |
| 2007  | Sawyer Carroll  | 23 |
| 2008  | Chris Wade      | 24 |
|       |                 |    |

| 2009 | Braden Kapteyn  | 11 |
|------|-----------------|----|
| 2010 | Chris Bisson    | 12 |
| 2011 | Thomas McCarthy | 19 |
| 2012 | Austin Cousino  | 20 |
| 2013 | Austin Cousino  | 12 |
| 2014 | AJ Reed         | 18 |
| 2015 | Ka'ai Tom       | 16 |
| 2016 | Evan White      | 15 |

60

| Triple | <b>!</b> S      |                                                                    |
|--------|-----------------|--------------------------------------------------------------------|
| 1979   | Mike Botkin     | 4                                                                  |
|        | Charles Long    | 4                                                                  |
| 1980   | Mark Hredzak    | 2                                                                  |
|        | Jim Leopold     | 2                                                                  |
| 1981   | Mike Botkin     |                                                                    |
|        | Michael Harding | 2<br>2<br>2                                                        |
|        | Jeff Sikes      |                                                                    |
| 1982   | Mike Botkin     | 1                                                                  |
| 1002   | Jeff Sikes      | 1                                                                  |
| 1983   | Tim Anderson    | 1                                                                  |
| 1303   | Brandt Ely      | 1                                                                  |
|        | Kevin Gothard   | 1                                                                  |
|        | Kenneth Jackson | <u>_</u> 1                                                         |
|        |                 | 1                                                                  |
| 4004   | Brad Walls      |                                                                    |
| 1984   | Kevin Gothard   |                                                                    |
| 1985   | Randy Clark     | 2                                                                  |
| 1000   | Russ Schueler   | 2<br>2<br>2<br>5                                                   |
| 1986   | Russ Schueler   | 5                                                                  |
| 1987   | Terry Shumpert  | 4                                                                  |
| 1988   | Chris Estep     | 5                                                                  |
| 1989   | Rick Norton     | 5<br>2<br>5<br>5                                                   |
| 1990   | Rick Norton     | 5                                                                  |
| 1991   | Mike Harris     | 5                                                                  |
| 1992   | Max Reitz       | 3                                                                  |
| 1993   | Billy Thompson  | 4                                                                  |
| 1994   | Mark Bragga     | 5                                                                  |
| 1995   | Chad Green      | 4                                                                  |
| 1996   | Chad Green      | 7                                                                  |
| 1997   | David Cheatle   | 3                                                                  |
|        | Josh Loggins    | 3                                                                  |
| 1998   | Josh Loggins    | 3<br>5<br>2<br>2<br>3                                              |
| 1999   | Aaron McGlone   | 2                                                                  |
|        | John Wilson     |                                                                    |
| 2000   | Andy Green      | 3                                                                  |
|        | John Wilson     | 3                                                                  |
| 2001   | Beau Moore      | 3                                                                  |
| 2002   | Seth Morris     | 3<br>3<br>3<br>3<br>3<br>3<br>5<br>5<br>3<br>3<br>3<br>3<br>5<br>5 |
| 2002   | Mike Breyman    | 2                                                                  |
| 2003   | John Shelby     | 2                                                                  |
| 2004   | Caleb Stewart   | <u>ა</u>                                                           |
| 2005   | Antone DeJesus  | <u>5</u>                                                           |
|        |                 | 2                                                                  |
| 2006   | Antone DeJesus  | 3                                                                  |
|        | Shaun Lehmann   | 3                                                                  |
| 2007   | Jason Kipnis    | 5                                                                  |
| 2008   | Sawyer Carroll  | 3                                                                  |
| 2009   | Chris Bisson    | 3                                                                  |
| 2010   | Andy Burns      | 2 2 3                                                              |
|        | Chad Wright     | 2                                                                  |
| 2011   | Luke Maile      | 3                                                                  |
|        | Chad Wright     | 3                                                                  |
| 2012   | Austin Cousino  | 2                                                                  |
| 2013   | A.J. Reed       | 3<br>2<br>2<br>2                                                   |
|        | J.T. Riddle     | 2                                                                  |
| 2014   | Austin Cousino  | 4                                                                  |
| 2015   | Kyle Barrett    | 3                                                                  |
| 2016   | Fyan White      | 3                                                                  |

Evan White

Riley Mahan

2016

3

3

1994



29

17

Mark Bragga



| Home | Runs            |    |
|------|-----------------|----|
| 1979 | Randy Gipson    | 11 |
|      | Jeff Shartzer   | 11 |
| 1980 | Jeff Shartzer   | 10 |
| 1981 | Jeff Shartzer   | 15 |
| 1982 | Bill Sandry     | 13 |
| 1983 | Jeff Sikes      | 7  |
| 1984 | Randy Clark     | 20 |
| 1985 | Randy Clark     | 17 |
| 1986 | Clint Arnold    | 12 |
| 1987 | Mitch Knox      | 19 |
| 1988 | Chris Estep     | 13 |
| 1989 | Mark Blythe     | 15 |
| 1990 | Vince Castaldo  | 8  |
|      | Darin Rieman    | 8  |
| 1991 | Mike Harris     | 20 |
|      | Rick Norton     | 20 |
| 1992 | Jeff Abbott     | 13 |
| 1993 | Eddie Brooks    | 14 |
| 1994 | Jeff Abbott     | 23 |
| 1996 | Chad Green      | 12 |
| 1997 | Josh Loggins    | 11 |
| 1998 | Jason Colemire  | 15 |
|      | Josh Loggins    | 15 |
| 1999 | John Wilson     | 23 |
| 2000 | John Wilson     | 18 |
| 2001 | Seth Morris     | 14 |
| 2002 | Seth Morris     | 12 |
| 2003 | Mike Breyman    | 13 |
| 2004 | Caleb Stewart   | 10 |
| 2005 | John Shelby     | 10 |
| 2006 | Ryan Strieby    | 20 |
| 2007 | Sean Coughlin   | 13 |
| 2008 | Collin Cowgill  | 19 |
|      | Sawyer Carroll  | 19 |
| 2009 | Marcus Nidiffer | 10 |
| 2010 | Gunner Glad     | 12 |
| 2011 | Luke Maile      | 9  |
| 2012 | Luke Maile      | 12 |
| 2013 | AJ Reed         | 13 |
| 2014 | AJ Reed         | 23 |
| 2015 | JaVon Shelby    | 9  |
| 2016 | JaVon Shelby    | 12 |

| Runs | Batted In       |    |
|------|-----------------|----|
| 1979 | Randy Gipson    | 46 |
| 1980 | Daniel Pototsky | 40 |
| 1981 | Bill Sandry     | 52 |
| 1982 | Mike Botkin     | 56 |
| 1983 | Jeff Sikes      | 42 |
| 1984 | Randy Clark     | 41 |
| 1985 | Randy Clark     | 57 |
| 1986 | Clint Arnold    | 60 |
| 1987 | Mitch Knox      | 61 |
| 1988 | Vince Castaldo  | 57 |
| 1989 | Mark Blythe     | 47 |
| 1990 | Vince Castaldo  | 48 |
| 1991 | Rick Norton     | 72 |
| 1992 | Weisberg        | 57 |
| 1993 | Brad Hindersman | 56 |
| 1994 | Jeff Abbott     | 64 |
| 1995 | Jay Tedesco     | 57 |
| 1996 | Chip Rhea       | 61 |
| 1997 | Jay Tedesco     | 43 |
| 1998 | Josh Loggins    | 63 |
| 1999 | John Wilson     | 56 |
| 2000 | John Wilson     | 65 |
| 2001 | Mike Harrison   | 39 |
| 2002 | Seth Morris     | 42 |
| 2003 | Mike Breyman    | 42 |
| 2004 | Mike Breyman    | 44 |
|      |                 |    |

| 2005 | John Shelby    | 52 |
|------|----------------|----|
| 2006 | Ryan Strieby   | 77 |
| 2007 | Sean Coughlin  | 73 |
| 2008 | Sawyer Carroll | 83 |
| 2009 | Chris Bisson   | 52 |
| 2010 | Gunner Glad    | 45 |
| 2011 | Braden Kapteyn | 42 |
| 2012 | Luke Maile     | 51 |
| 2013 | AJ Reed        | 52 |
| 2014 | AJ Reed        | 73 |
| 2015 | Ka'ai Tom      | 51 |
| 2016 | Evan White     | 40 |

### **Total Bases**

| ocui | Duses           |     |
|------|-----------------|-----|
| 979  | Jeff Shartzer   | 91  |
| 980  | Jeff Shartzer   | 104 |
| 981  | Bill Sandry     | 134 |
| 982  | Mike Botkin     | 124 |
| 983  | Jeff Sikes      | 77  |
| 984  | Steven Clark    | 132 |
| 985  | Steven Clark    | 141 |
| 986  | Terry Shumpert  | 132 |
| 987  | Mitch Knox      | 136 |
| 988  | Vince Castaldo  | 129 |
| 989  | Mark Blythe     | 133 |
| 990  | Mike Harris     | 99  |
| 991  | Mike Harris     | 174 |
| 992  | Jeff Abbott     | 140 |
| 993  | Eddy Books      | 142 |
| 994  | Jeff Abbott     | 203 |
| 995  | Jay Tedesco     | 138 |
| 996  | Chad Green      | 155 |
| 997  | Josh Loggins    | 122 |
| 998  | Josh Loggins    | 168 |
| 999  | John Wilson     | 170 |
| 2000 | John Wilson     | 149 |
| 2001 | Mike Harrison   | 113 |
| 2002 | Seth Morris     | 101 |
| 2003 | Mike Breyman    | 118 |
| 2004 | Caleb Stewart   | 128 |
| 2005 | John Shelby     | 125 |
| 2006 | Ryan Strieby    | 164 |
| 2007 | Sean Coughlin   | 137 |
| 2008 | Sawyer Carroll  | 183 |
| 2009 | Chris Bisson    | 101 |
| 2010 | Gunner Glad     | 121 |
| 2011 | Thomas McCarthy | 122 |
| 2012 | Austin Cousino  | 134 |
| 2013 | AJ Reed         | 111 |
| 2014 | AJ Reed         | 164 |
| 2015 | Ka'ai Tom       | 114 |
| 2016 | Evan White      | 212 |
|      |                 |     |

### Walks

| 1979 | Randy Gipson    | 32 |
|------|-----------------|----|
| 1980 | Mark Hredzak    | 38 |
| 1981 | Mike Botkin     | 35 |
| 1982 | Mike Botkin     | 33 |
|      | Mark Mangione   | 33 |
| 1983 | Wayne Able      | 24 |
| 1984 | Mike Agnich     | 32 |
| 1985 | Clint Arnold    | 32 |
| 1986 | Clint Arnold    | 30 |
| 1987 | Chris Estep     | 40 |
| 1988 | Vince Castaldo  | 45 |
| 1989 | Mike Harris     | 34 |
|      | Darin Rieman    | 34 |
| 1990 | Vince Castaldo  | 36 |
| 1991 | Manny Cervantes | 44 |
| 1992 | Max Reitz       | 42 |
| 1993 | Mark Michael    | 40 |
|      |                 |    |

| 1995 | Paul Blandford  | 43 |
|------|-----------------|----|
| 1996 | Pete Pryor      | 36 |
| 1997 | Jay Tedesco     | 29 |
| 1998 | David Cheatle   | 48 |
| 1999 | Aaron McGlone   | 41 |
| 2000 | John Wilson     | 41 |
| 2001 | Mike Harrison   | 31 |
| 2002 | Spencer Graeter | 28 |
| 2003 | Mike Breyman    | 35 |
| 2004 | Spencer Graeter | 35 |
| 2005 | Michael Bertram | 41 |
| 2006 | Ryan Strieby    | 46 |
| 2007 | Brian Spear     | 53 |
| 2008 | Collin Cowgill  | 49 |
| 2009 | Chris Bisson    | 20 |
| 2010 | Chris Bisson    | 28 |
| 2011 | Chad Wright     | 23 |
| 2012 | Luke Maile      | 34 |
| 2013 | Max Kuhn        | 37 |
| 2014 | AJ Reed         | 49 |
| 2015 | JaVon Shelby    | 38 |
| 2016 | JaVon Shelby    | 29 |
|      |                 |    |

Mark Hredzak

### Strikeouts

1979

| 1980         Jim Leopold         33           1981         Jim Leopold         34           1982         Jeff Sikes         27           1983         Wayne Able         21           1984         Wayne Able         27           1985         Kevin Gothard         33           1986         Clint Arnold         31           1987         Darin Rieman         41           1988         Chris Estep         67           1989         Darin Rieman         45           1990         Darin Rieman         45           1990         Darin Rieman         45           1990         Darin Rieman         48           1991         Steve Phillips         54           1992         Jan Weisberg         36           1993         Pookie Jones         70           1994         Pookie Jones         57           1995         Pete Pryor         63           1997         Josh Loggins         44           1998         Andy Bendix         51           1999         Breck Price         49           2000         Seth Morris         59           2001         Seth Morri                                                     | 1313 | IVIAIN I II GUZAN | 17 |
|--------------------------------------------------------------------------------------------------------------------------------------------------------------------------------------------------------------------------------------------------------------------------------------------------------------------------------------------------------------------------------------------------------------------------------------------------------------------------------------------------------------------------------------------------------------------------------------------------------------------------------------------------------------------------------------------------------------------------------------------------------------------------------------------------------------------------------------------------------------------------------------------------------------------------------------------------------------------------------------------------------------------------------------------------------------------------------------------------------------------------------------------|------|-------------------|----|
| 1982         Jeff Sikes         27           1983         Wayne Able         21           1984         Wayne Able         27           1985         Kevin Gothard         33           1986         Clint Arnold         31           1987         Darin Rieman         41           1988         Chris Estep         67           1989         Darin Rieman         45           1990         Darin Rieman         48           1991         Steve Phillips         54           1992         Jan Weisberg         36           1993         Pookie Jones         70           1994         Pookie Jones         57           1995         Pete Pryor         63           1996         Chip Rhea         65           1997         Josh Loggins         44           1998         Andy Bendix         51           Mark Murphy         51         1999         Breck Price         49           2000         Seth Morris         59           2001         Seth Morris         59           2002         Seth Morris         59           2003         Casey Gilvin         40 <tr< td=""><td></td><td>Jim Leopold</td><td>33</td></tr<> |      | Jim Leopold       | 33 |
| 1983         Wayne Able         21           1984         Wayne Able         27           1985         Kevin Gothard         33           1986         Clint Arnold         31           1987         Darin Rieman         41           1988         Chris Estep         67           1989         Darin Rieman         45           1990         Darin Rieman         48           1991         Steve Phillips         54           1992         Jan Weisberg         36           1993         Pookie Jones         70           1994         Pookie Jones         57           1995         Pete Pryor         63           1996         Chip Rhea         65           1997         Josh Loggins         44           1998         Andy Bendix         51           Mark Murphy         51         1999         Breck Price         49           2000         Seth Morris         59         2001         Seth Morris         59           2001         Seth Morris         59         2003         Casey Gilvin         40           2002         Seth Morris         59         200         Seth Morris                              | 1981 | Jim Leopold       | 34 |
| 1984         Wayne Able         27           1985         Kevin Gothard         33           1986         Clint Arnold         31           1987         Darin Rieman         41           1988         Chris Estep         67           1989         Darin Rieman         45           1990         Darin Rieman         48           1991         Steve Phillips         54           1992         Jan Weisberg         36           1993         Pookie Jones         70           1994         Pookie Jones         57           1995         Pete Pryor         63           1996         Chip Rhea         65           1997         Josh Loggins         44           Jay Tedesco         44           1998         Andy Bendix         51           Mark Murphy         51           1999         Breck Price         49           2000         Seth Morris         59           2001         Seth Morris         59           2002         Seth Morris         59           2003         Casey Gilvin         40           2004         John Shelby         46                                                                    | 1982 | Jeff Sikes        | 27 |
| 1985         Kevin Gothard         33           1986         Clint Arnold         31           1987         Darin Rieman         41           1988         Chris Estep         67           1989         Darin Rieman         45           1990         Darin Rieman         48           1991         Steve Phillips         54           1992         Jan Weisberg         36           1993         Pookie Jones         70           1994         Pookie Jones         57           1995         Pete Pryor         63           1997         Josh Loggins         44           1998         Andy Bendix         51           1997         Josh Loggins         44           1998         Andy Bendix         51           Mark Murphy         51         1999         Breck Price         49           2000         Seth Morris         59           2001         Seth Morris         59           2002         Seth Morris         59           2003         Casey Gilvin         40           2004         John Shelby         46           2005         Billy Grace         52                                                     | 1983 | Wayne Able        |    |
| 1986         Clint Arnold         31           1987         Darin Rieman         41           1988         Chris Estep         67           1989         Darin Rieman         45           1990         Darin Rieman         48           1991         Steve Phillips         54           1992         Jan Weisberg         36           1993         Pookie Jones         70           1994         Pookie Jones         57           1995         Pete Pryor         63           1996         Chip Rhea         65           1997         Josh Loggins         44           4         Jay Tedesco         44           1998         Andy Bendix         51           1999         Breck Price         49           2000         Seth Morris         59           2001         Seth Morris         59           2001         Seth Morris         59           2002         Seth Morris         59           2003         Casey Gilvin         40           2004         John Shelby         46           2005         Billy Grace         52           2006         Collin Cowgill<                                                     | 1984 | Wayne Able        | 27 |
| 1987         Darin Rieman         41           1988         Chris Estep         67           1989         Darin Rieman         45           1990         Darin Rieman         48           1991         Steve Phillips         54           1992         Jan Weisberg         36           1993         Pookie Jones         70           1994         Pookie Jones         57           1995         Pete Pryor         63           1996         Chip Rhea         65           1997         Josh Loggins         44           Jay Tedesco         44           1998         Andy Bendix         51           1998         Ardy Bendix         51           1999         Breck Price         49           2000         Seth Morris         59           2001         Seth Morris         59           2002         Seth Morris         59           2003         Casey Gilvin         40           2004         John Shelby         46           2005         Billy Grace         52           2006         Collin Cowgill         53           2007         Sean Coughlin         4                                                     | 1985 | Kevin Gothard     | 33 |
| 1988         Chris Estep         67           1989         Darin Rieman         45           1990         Darin Rieman         48           1991         Steve Phillips         54           1992         Jan Weisberg         36           1993         Pookie Jones         70           1994         Pookie Jones         57           1995         Pete Pryor         63           1996         Chip Rhea         65           1997         Josh Loggins         44           Jay Tedesco         44           1998         Andy Bendix         51           1998         Ardy Bendix         51           1999         Breck Price         49           2000         Seth Morris         59           2001         Seth Morris         59           2002         Seth Morris         59           2003         Casey Gilvin         40           2004         John Shelby         46           2005         Billy Grace         52           2006         Collin Cowgill         53           2007         Sean Coughlin         45           2008         Brian Spear         62                                                     | 1986 | Clint Arnold      | 31 |
| 1989         Darin Rieman         45           1990         Darin Rieman         48           1991         Steve Phillips         54           1992         Jan Weisberg         36           1993         Pookie Jones         70           1994         Pookie Jones         57           1995         Pete Pryor         63           1996         Chip Rhea         65           1997         Josh Loggins         44           Jay Tedesco         44           1998         Andy Bendix         51           Mark Murphy         51           1999         Breck Price         49           2000         Seth Morris         59           2001         Seth Morris         59           2002         Seth Morris         59           2003         Casey Gilvin         40           2004         John Shelby         46           2005         Billy Grace         52           2006         Collin Cowgill         53           2007         Sean Coughlin         45           2008         Brian Spear         62           2009         Marcus Nidiffer         44                                                              | 1987 | Darin Rieman      | 41 |
| 1990         Darin Rieman         48           1991         Steve Phillips         54           1992         Jan Weisberg         36           1993         Pookie Jones         70           1994         Pookie Jones         57           1995         Pete Pryor         63           1996         Chip Rhea         65           1997         Josh Loggins         44           Jay Tedesco         44           1998         Andy Bendix         51           Mark Murphy         51           1999         Breck Price         49           2000         Seth Morris         59           2001         Seth Morris         59           2002         Seth Morris         59           2003         Casey Gilvin         40           2004         John Shelby         46           2005         Billy Grace         52           2006         Collin Cowgill         53           2007         Sean Coughlin         45           2008         Brian Spear         62           2009         Marcus Nidiffer         44           2010         Andy Burns         44                                                                | 1988 | Chris Estep       | 67 |
| 1991         Steve Phillips         54           1992         Jan Weisberg         36           1993         Pookie Jones         70           1994         Pookie Jones         57           1995         Pete Pryor         63           1996         Chip Rhea         65           1997         Josh Loggins         44           Jay Tedesco         44           1998         Andy Bendix         51           Mark Murphy         51           1999         Breck Price         49           2000         Seth Morris         59           2001         Seth Morris         59           2002         Seth Morris         59           2003         Casey Gilvin         40           2004         John Shelby         46           2005         Billy Grace         52           2006         Collin Cowgill         53           2007         Sean Coughlin         45           2008         Brian Spear         62           2009         Marcus Nidiffer         44           2010         Andy Burns         44           2011         Luke Maile         49 <t< td=""><td>1989</td><td>Darin Rieman</td><td>45</td></t<>     | 1989 | Darin Rieman      | 45 |
| 1992         Jan Weisberg         36           1993         Pookie Jones         70           1994         Pookie Jones         57           1995         Pete Pryor         63           1996         Chip Rhea         65           1997         Josh Loggins         44           Jay Tedesco         44           1998         Andy Bendix         51           Mark Murphy         51           1999         Breck Price         49           2000         Seth Morris         59           2001         Seth Morris         59           2002         Seth Morris         59           2003         Casey Gilvin         40           2004         John Shelby         46           2005         Billy Grace         52           2006         Collin Cowgill         53           2007         Sean Coughlin         45           2008         Brian Spear         62           2009         Marcus Nidiffer         44           2010         Andy Burns         44           2011         Luke Maile         49           2012         A.J. Reed         51                                                                       | 1990 | Darin Rieman      | 48 |
| 1993         Pookie Jones         70           1994         Pookie Jones         57           1995         Pete Pryor         63           1996         Chip Rhea         65           1997         Josh Loggins         44           Jay Tedesco         44           1998         Andy Bendix         51           Mark Murphy         51           1999         Breck Price         49           2000         Seth Morris         59           2001         Seth Morris         59           2002         Seth Morris         59           2003         Casey Gilvin         40           2004         John Shelby         46           2005         Billy Grace         52           2006         Collin Cowgill         53           2007         Sean Coughlin         45           2008         Brian Spear         62           2009         Marcus Nidiffer         44           2010         Andy Burns         44           2011         Luke Maile         49           2012         A.J. Reed         51           2013         Austin Cousino         46                                                                     | 1991 | Steve Phillips    | 54 |
| 1993         Pookie Jones         70           1994         Pookie Jones         57           1995         Pete Pryor         63           1996         Chip Rhea         65           1997         Josh Loggins         44           Jay Tedesco         44           1998         Andy Bendix         51           Mark Murphy         51           1999         Breck Price         49           2000         Seth Morris         59           2001         Seth Morris         59           2002         Seth Morris         59           2003         Casey Gilvin         40           2004         John Shelby         46           2005         Billy Grace         52           2006         Collin Cowgill         53           2007         Sean Coughlin         45           2008         Brian Spear         62           2009         Marcus Nidiffer         44           2010         Andy Burns         44           2011         Luke Maile         49           2012         A.J. Reed         51           2013         Austin Cousino         46                                                                     | 1992 | Jan Weisberg      | 36 |
| 1995         Pete Pryor         63           1996         Chip Rhea         65           1997         Josh Loggins         44           Jay Tedesco         44           1998         Andy Bendix         51           Mark Murphy         51           1999         Breck Price         49           2000         Seth Morris         59           2001         Seth Morris         59           2002         Seth Morris         59           2003         Casey Gilvin         40           2004         John Shelby         46           2005         Billy Grace         52           2006         Collin Cowgill         53           2007         Sean Coughlin         45           2008         Brian Spear         62           2009         Marcus Nidiffer         44           2010         Andy Burns         44           2011         Luke Maile         49           2012         A.J. Reed         51           2013         Austin Cousino         46           2014         Max Kuhn         49           2015         JaVon Shelby         51                                                                         | 1993 |                   | 70 |
| 1996         Chip Rhea         65           1997         Josh Loggins         44           1997         Josh Loggins         44           1998         Andy Bendix         51           Mark Murphy         51           1999         Breck Price         49           2000         Seth Morris         59           2001         Seth Morris         59           2002         Seth Morris         59           2003         Casey Gilvin         40           2004         John Shelby         46           2005         Billy Grace         52           2006         Collin Cowgill         53           2007         Sean Coughlin         45           2008         Brian Spear         62           2009         Marcus Nidiffer         44           2010         Andy Burns         44           2011         Luke Maile         49           2012         A.J. Reed         51           2013         Austin Cousino         46           2014         Max Kuhn         49           2015         JaVon Shelby         51                                                                                                        | 1994 | Pookie Jones      | 57 |
| 1997         Josh Loggins         44           Jay Tedesco         44           1998         Andy Bendix         51           Mark Murphy         51           1999         Breck Price         49           2000         Seth Morris         59           2001         Seth Morris         59           2002         Seth Morris         59           2003         Casey Gilvin         40           2004         John Shelby         46           2005         Billy Grace         52           2006         Collin Cowgill         53           2007         Sean Coughlin         45           2008         Brian Spear         62           2009         Marcus Nidiffer         44           2010         Andy Burns         44           2011         Luke Maile         49           2012         A.J. Reed         51           2013         Austin Cousino         46           2014         Max Kuhn         49           2015         JaVon Shelby         51                                                                                                                                                                  | 1995 | Pete Pryor        | 63 |
| Jay Tedesco         44           1998         Andy Bendix         51           Mark Murphy         51           1999         Breck Price         49           2000         Seth Morris         59           2001         Seth Morris         59           2002         Seth Morris         59           2003         Casey Gilvin         40           2004         John Shelby         46           2005         Billy Grace         52           2006         Collin Cowgill         53           2007         Sean Coughlin         45           2008         Brian Spear         62           2009         Marcus Nidiffer         44           2010         Andy Burns         44           2011         Luke Maile         49           2012         A.J. Reed         51           2013         Austin Cousino         46           2014         Max Kuhn         49           2015         JaVon Shelby         51                                                                                                                                                                                                                 | 1996 |                   | 65 |
| Jay Tedesco         44           1998         Andy Bendix         51           Mark Murphy         51           1999         Breck Price         49           2000         Seth Morris         59           2001         Seth Morris         59           2002         Seth Morris         59           2003         Casey Gilvin         40           2004         John Shelby         46           2005         Billy Grace         52           2006         Collin Cowgill         53           2007         Sean Coughlin         45           2008         Brian Spear         62           2009         Marcus Nidiffer         44           2010         Andy Burns         44           2011         Luke Maile         49           2012         A.J. Reed         51           2013         Austin Cousino         46           2014         Max Kuhn         49           2015         JaVon Shelby         51                                                                                                                                                                                                                 | 1997 | Josh Loggins      | 44 |
| 1998         Andy Bendix         51           Mark Murphy         51           1999         Breck Price         49           2000         Seth Morris         59           2001         Seth Morris         59           2002         Seth Morris         59           2003         Casey Gilvin         40           2004         John Shelby         46           2005         Billy Grace         52           2006         Collin Cowgill         53           2007         Sean Coughlin         45           2008         Brian Spear         62           2009         Marcus Nidiffer         44           2010         Andy Burns         44           2011         Luke Maile         49           2012         A.J. Reed         51           2013         Austin Cousino         46           2014         Max Kuhn         49           2015         JaVon Shelby         51                                                                                                                                                                                                                                                  |      | Jay Tedesco       | 44 |
| Mark Murphy         51           1999         Breck Price         49           2000         Seth Morris         59           2001         Seth Morris         54           2002         Seth Morris         59           2003         Casey Gilvin         40           2004         John Shelby         46           2005         Billy Grace         52           2006         Collin Cowgill         53           2007         Sean Coughlin         45           2008         Brian Spear         62           2009         Marcus Nidiffer         44           2010         Andy Burns         44           2011         Luke Maile         49           2012         A.J. Reed         51           2013         Austin Cousino         46           2014         Max Kuhn         49           2015         JaVon Shelby         51                                                                                                                                                                                                                                                                                                | 1998 |                   | 51 |
| 2000         Seth Morris         59           2001         Seth Morris         54           2002         Seth Morris         59           2003         Casey Gilvin         40           2004         John Shelby         46           2005         Billy Grace         52           2006         Collin Cowgill         53           2007         Sean Coughlin         45           2008         Brian Spear         62           2009         Marcus Nidiffer         44           2010         Andy Burns         44           2011         Luke Maile         49           2012         A.J. Reed         51           2013         Austin Cousino         46           2014         Max Kuhn         49           2015         JaVon Shelby         51                                                                                                                                                                                                                                                                                                                                                                               |      |                   | 51 |
| 2001         Seth Morris         54           2002         Seth Morris         59           2003         Casey Gilvin         40           2004         John Shelby         46           2005         Billy Grace         52           2006         Collin Cowgill         53           2007         Sean Coughlin         45           2008         Brian Spear         62           2009         Marcus Nidiffer         44           2010         Andy Burns         44           2011         Luke Maile         49           2012         A.J. Reed         51           2013         Austin Cousino         46           2014         Max Kuhn         49           2015         JaVon Shelby         51                                                                                                                                                                                                                                                                                                                                                                                                                             | 1999 | Breck Price       | 49 |
| 2002         Seth Morris         59           2003         Casey Gilvin         40           2004         John Shelby         46           2005         Billy Grace         52           2006         Collin Cowgill         53           2007         Sean Coughlin         45           2008         Brian Spear         62           2009         Marcus Nidiffer         44           2010         Andy Burns         44           2011         Luke Maile         49           2012         A.J. Reed         51           2013         Austin Cousino         46           2014         Max Kuhn         49           2015         JaVon Shelby         51                                                                                                                                                                                                                                                                                                                                                                                                                                                                           | 2000 | Seth Morris       | 59 |
| 2003         Casey Gilvin         40           2004         John Shelby         46           2005         Billy Grace         52           2006         Collin Cowgill         53           2007         Sean Coughlin         45           2008         Brian Spear         62           2009         Marcus Nidiffer         44           2010         Andy Burns         44           2011         Luke Maile         49           2012         A.J. Reed         51           2013         Austin Cousino         46           2014         Max Kuhn         49           2015         JaVon Shelby         51                                                                                                                                                                                                                                                                                                                                                                                                                                                                                                                         | 2001 | Seth Morris       | 54 |
| 2004         John Shelby         46           2005         Billy Grace         52           2006         Collin Cowgill         53           2007         Sean Coughlin         45           2008         Brian Spear         62           2009         Marcus Nidiffer         44           2010         Andy Burns         44           2011         Luke Maile         49           2012         A.J. Reed         51           2013         Austin Cousino         46           2014         Max Kuhn         49           2015         JaVon Shelby         51                                                                                                                                                                                                                                                                                                                                                                                                                                                                                                                                                                        | 2002 | Seth Morris       | 59 |
| 2004         John Shelby         46           2005         Billy Grace         52           2006         Collin Cowgill         53           2007         Sean Coughlin         45           2008         Brian Spear         62           2009         Marcus Nidiffer         44           2010         Andy Burns         44           2011         Luke Maile         49           2012         A.J. Reed         51           2013         Austin Cousino         46           2014         Max Kuhn         49           2015         JaVon Shelby         51                                                                                                                                                                                                                                                                                                                                                                                                                                                                                                                                                                        | 2003 | Casey Gilvin      | 40 |
| 2006         Collin Cowgill         53           2007         Sean Coughlin         45           2008         Brian Spear         62           2009         Marcus Nidiffer         44           2010         Andy Burns         44           2011         Luke Maile         49           2012         A.J. Reed         51           2013         Austin Cousino         46           2014         Max Kuhn         49           2015         JaVon Shelby         51                                                                                                                                                                                                                                                                                                                                                                                                                                                                                                                                                                                                                                                                    | 2004 |                   | 46 |
| 2007         Sean Coughlin         45           2008         Brian Spear         62           2009         Marcus Nidiffer         44           2010         Andy Burns         44           2011         Luke Maile         49           2012         A.J. Reed         51           2013         Austin Cousino         46           2014         Max Kuhn         49           2015         JaVon Shelby         51                                                                                                                                                                                                                                                                                                                                                                                                                                                                                                                                                                                                                                                                                                                     | 2005 | Billy Grace       | 52 |
| 2007         Sean Coughlin         45           2008         Brian Spear         62           2009         Marcus Nidiffer         44           2010         Andy Burns         44           2011         Luke Maile         49           2012         A.J. Reed         51           2013         Austin Cousino         46           2014         Max Kuhn         49           2015         JaVon Shelby         51                                                                                                                                                                                                                                                                                                                                                                                                                                                                                                                                                                                                                                                                                                                     | 2006 | Collin Cowgill    | 53 |
| 2009         Marcus Nidiffer         44           2010         Andy Burns         44           2011         Luke Maile         49           2012         A.J. Reed         51           2013         Austin Cousino         46           2014         Max Kuhn         49           2015         JaVon Shelby         51                                                                                                                                                                                                                                                                                                                                                                                                                                                                                                                                                                                                                                                                                                                                                                                                                   | 2007 |                   | 45 |
| 2009         Marcus Nidiffer         44           2010         Andy Burns         44           2011         Luke Maile         49           2012         A.J. Reed         51           2013         Austin Cousino         46           2014         Max Kuhn         49           2015         JaVon Shelby         51                                                                                                                                                                                                                                                                                                                                                                                                                                                                                                                                                                                                                                                                                                                                                                                                                   | 2008 | Brian Spear       | 62 |
| 2011         Luke Maile         49           2012         A.J. Reed         51           2013         Austin Cousino         46           2014         Max Kuhn         49           2015         JaVon Shelby         51                                                                                                                                                                                                                                                                                                                                                                                                                                                                                                                                                                                                                                                                                                                                                                                                                                                                                                                  | 2009 | Marcus Nidiffer   | 44 |
| 2011         Luke Maile         49           2012         A.J. Reed         51           2013         Austin Cousino         46           2014         Max Kuhn         49           2015         JaVon Shelby         51                                                                                                                                                                                                                                                                                                                                                                                                                                                                                                                                                                                                                                                                                                                                                                                                                                                                                                                  | 2010 | Andy Burns        | 44 |
| 2013         Austin Cousino         46           2014         Max Kuhn         49           2015         JaVon Shelby         51                                                                                                                                                                                                                                                                                                                                                                                                                                                                                                                                                                                                                                                                                                                                                                                                                                                                                                                                                                                                           |      |                   | 49 |
| 2013         Austin Cousino         46           2014         Max Kuhn         49           2015         JaVon Shelby         51                                                                                                                                                                                                                                                                                                                                                                                                                                                                                                                                                                                                                                                                                                                                                                                                                                                                                                                                                                                                           | 2012 | A.J. Reed         | 51 |
| 2014         Max Kuhn         49           2015         JaVon Shelby         51                                                                                                                                                                                                                                                                                                                                                                                                                                                                                                                                                                                                                                                                                                                                                                                                                                                                                                                                                                                                                                                            | 2013 | Austin Cousino    |    |
|                                                                                                                                                                                                                                                                                                                                                                                                                                                                                                                                                                                                                                                                                                                                                                                                                                                                                                                                                                                                                                                                                                                                            | 2014 |                   | 49 |
|                                                                                                                                                                                                                                                                                                                                                                                                                                                                                                                                                                                                                                                                                                                                                                                                                                                                                                                                                                                                                                                                                                                                            | 2015 |                   | 51 |
|                                                                                                                                                                                                                                                                                                                                                                                                                                                                                                                                                                                                                                                                                                                                                                                                                                                                                                                                                                                                                                                                                                                                            |      |                   |    |
|                                                                                                                                                                                                                                                                                                                                                                                                                                                                                                                                                                                                                                                                                                                                                                                                                                                                                                                                                                                                                                                                                                                                            |      | •                 |    |

### Stolen Bases

| 1979 | Charles Long | 19 |
|------|--------------|----|
| 1980 | Mark Hredzak | 8  |
| 1981 | Mike Botkin  | 19 |
| 1982 | Bill Barker  | 12 |

| 1983 | Terry Ryan      | 11 |
|------|-----------------|----|
| 1984 | Randy Clark     | 7  |
|      | Brandt Ely      | 7  |
| 1985 | Kevin Gothard   | 15 |
| 1986 | Terry Shumpert  | 28 |
| 1987 | Terry Shumpert  | 32 |
| 1988 | Vince Castaldo  | 19 |
| 1989 | Roger Gum       | 12 |
|      | Anthony Morrow  | 12 |
|      | Billy White     | 12 |
| 1990 | Anthony Morrow  | 35 |
| 1991 | Mike Harris     | 19 |
| 1992 | Mark Michael    | 11 |
| 1993 | Mark Michael    | 26 |
| 1994 | Chad Green      | 17 |
| 1995 | Chad Green      | 54 |
| 1996 | Chad Green      | 55 |
| 1997 | Andy Green      | 20 |
| 1998 | Andy Green      | 13 |
| 1999 | Beau Moore      | 24 |
| 2000 | Andy Green      | 27 |
| 2001 | Beau Moore      | 19 |
| 2002 | Spencer Graeter | 7  |
| 2003 | Joe Naill       | 14 |
| 2004 | John Shelby     | 7  |
| 2005 | John Shelby     | 23 |
| 2006 | John Shelby     | 12 |
| 2007 | Antone DeJesus  | 16 |
| 2008 | Collin Cowgill  | 23 |
| 2009 | Chris Wade      | 14 |
| 2010 | Chris Bisson    | 32 |
| 2011 | Chad Wright     | 16 |
| 2012 | Austin Cousino  | 15 |
| 2013 | Austin Cousino  | 14 |
| 2014 | Austin Cousino  | 19 |
| 2015 | Ka'ai Tom       | 15 |
| 2016 | Evan White      | 10 |
|      |                 |    |

### **PITCHING**

| Earned | Run Average    |      |
|--------|----------------|------|
| 1979   | Joe Georger    | 2.86 |
| 1980   | Jeff Keener    | 3.39 |
| 1981   | Jeff Keener    | 0.51 |
| 1982   | Paul Kilgus    | 3.51 |
| 1983   | Paul Kilgus    | 2.39 |
| 1984   | Jay Ray        | 2.04 |
| 1985   | Jeff Hellman   | 3.05 |
| 1986   | David Voit     | 3.72 |
| 1987   | Steve Culkar   | 2.55 |
| 1988   | David Voit     | 2.48 |
| 1989   | Tom Deller     | 4.55 |
| 1990   | Rodney Bolton  | 2.90 |
| 1991   | Matt Fisher    | 2.86 |
| 1992   | Mark Thompson  | 3.09 |
| 1993   | Troy Trumbo    | 3.45 |
| 1994   | Paul Morse     | 3.08 |
| 1995   | Scott Downs    | 3.30 |
| 1996   | Adam Milburn   | 3.17 |
| 1997   | Scott Downs    | 5.11 |
| 1998   | Josh Paxton    | 5.92 |
| 1999   | Nathan Kent    | 4.79 |
| 2000   | Scott Wade     | 4.00 |
| 2001   | Jon Hooker     | 3.23 |
| 2002   | Bryan Felkel   | 4.46 |
| 2003   | Kalen Gibson   | 3.41 |
| 2004   | Aaron Tennyson | 3.91 |
| 2005   | Aaron Tennyson | 4.59 |
| 2006   | Dewayne Oxford | 2.35 |
| 2007   | Aaron Lovett   | 2.20 |
| 2008   | Mike Kaczmarek | 2.13 |

Chris Rusin

2009





| 2010 | Logan Darnell     | 5.62 |
|------|-------------------|------|
| 2011 | Alex Meyer        | 2.94 |
| 2012 | Corey Littrell    | 2.74 |
| 2013 | Chandler Shepherd | 2.77 |
| 2014 | AJ Reed           | 2.09 |
| 2015 | Zack Brown        | 3.48 |
| 2016 | Dustin Beggs      | 3.01 |
|      |                   |      |

| Wins |                 |    |
|------|-----------------|----|
| 1979 | Joe Georger     | 12 |
| 1980 | Jeff Keener     | 7  |
| 1981 | Jeff Keener     | 13 |
| 1982 | Paul Kilgus     | 6  |
|      | Jay Ray         | 6  |
| 1983 | Paul Kilgus     | 6  |
| 1984 | Jay Ray         | 6  |
| 1985 | Jay Ray         | 6  |
| 1986 | Vince Tyra      | 7  |
| 1987 | Matthew Coleman | 10 |
| 1988 | Doug Sutton     | 8  |
|      | David Voit      | 8  |
| 1989 | Rodney Bolton   | 6  |
|      | Matthew Coleman | 6  |
| 1990 | Rodney Bolton   | 8  |
| 1991 | Scott Smith     | 8  |
| 1992 | Mark Thompson   | 8  |
| 1993 | Lorhn Frazier   | 8  |
| 1994 | Adam Shadburne  | 7  |
| 1995 | Adam Milburn    | 6  |
| 1996 | Adam Shadburne  | 8  |
| 1997 | Scott Downs     | 7  |
| 1998 | Josh Paxton     | 5  |
| 1999 | Josh Paxton     | 6  |
| 2000 | Scott Wade      | 7  |
|      | Brandon Webb    | 7  |
| 2001 | Rob Corrado     | 5  |
| 2002 | Joe Blanton     | 5  |
| 2003 | Scott Wade      | 7  |
| 2004 | Seth Stanley    | 6  |
| 2005 | Aaron Tennyson  | 6  |
| 2006 | Greg Dombrowski | 10 |
| 2007 | Andrew Albers   | 6  |
| 2008 | Andrew Albers   | 7  |
| 2009 | Chris Rusin     | 7  |
| 2010 | Logan Darnell   | 5  |
|      | Alex Meyer      | 5  |
| 2011 | Alex Meyer      | 7  |
| 2012 | Corey Littrell  | 9  |
| 2013 | Corey Littrell  | 6  |
|      | Jerad Grundy    | 6  |
| 2014 | AJ Reed         | 12 |
| 2015 | Dustin Beggs    | 7  |
| 2016 | Dustin Beggs    | 9  |
|      |                 |    |

| Losses |                  |    |
|--------|------------------|----|
| 1979   | Tim Brandenburg  | 7  |
| 1980   | Tim Brandenburg  | 4  |
|        | Jeff Keener      | 4  |
|        | Jeff Parrett     | 4  |
| 1981   | Mark Martin      | 4  |
| 1982   | Jeff Parrett     | 12 |
| 1983   | Paul Kilgus      | 5  |
| 1984   | Paul Kilgus      | 7  |
| 1985   | Jay Ray          | 6  |
| 1986   | Vince Tyra       | 7  |
| 1987   | Tom Deller       | 6  |
| 1988   | Vince Tyra       | 5  |
| 1989   | Matthew Coleman  | 7  |
| 1990   | Larry Luebbers   | 8  |
| 1991   | Mark Thompson    | 5  |
| 1992   | Rodney Henderson | 7  |

| 1993 | Scott Smith       | 9                                                                                      |
|------|-------------------|----------------------------------------------------------------------------------------|
| 1994 | Brian Reed        | 5                                                                                      |
|      | Troy Trumbo       | 5<br>5<br>6<br>5<br>8<br>5<br>8                                                        |
|      | Curtis Whitney    | 5                                                                                      |
| 1995 | Curtis Whitney    | 6                                                                                      |
| 1996 | Aaron Acuff       | 5                                                                                      |
| 1997 | Scott Downs       | 8                                                                                      |
| 1998 | Jason Chaney      | 5                                                                                      |
| 1999 | Brandon Webb      | 8                                                                                      |
| 2000 | Scott Wade        |                                                                                        |
| 2001 | Scott Wade        | 9                                                                                      |
| 2002 | Scott Wade        | 9                                                                                      |
| 2003 | Scott Wade        | 7                                                                                      |
| 2004 | Craig Snipp       | 8                                                                                      |
| 2005 | Andrew Albers     | 6                                                                                      |
| 2006 | Craig Snipp       | 5                                                                                      |
| 2007 | Andrew Albers     | 5                                                                                      |
| 2008 | Andrew Albers     | 4                                                                                      |
|      | Scott Green       | 4                                                                                      |
| 2009 | Logan Darnell     | 6                                                                                      |
| 2010 | Taylor Rogers     | 7                                                                                      |
| 2011 | Taylor Rogers     | 7                                                                                      |
| 2012 | Taylor Rogers     | 4                                                                                      |
| 2013 | AJ Reed           | 8                                                                                      |
| 2014 | Chandler Shepherd | 9<br>9<br>7<br>8<br>6<br>5<br>5<br>4<br>4<br>6<br>7<br>7<br>7<br>4<br>8<br>8<br>5<br>5 |
|      | Andrew Nelson     | 5                                                                                      |
| 2015 | Zack Brown        | 6                                                                                      |
| 2016 | Zack Brown        | 11                                                                                     |
|      |                   |                                                                                        |

### Appearances

| Appe | arances        |    |
|------|----------------|----|
| 1979 | Joe Georger    | 20 |
| 1980 | Jeff Keener    | 16 |
| 1981 | Jeff Keener    | 24 |
| 1982 | Jeff Parrett   | 22 |
| 1983 | Jay Ray        | 16 |
| 1984 | Chris Carroll  | 19 |
| 1985 | Jack Savage    | 21 |
| 1986 | Steve Culkar   | 18 |
| 1987 | Jon Hudson     | 21 |
| 1988 | David Voit     | 34 |
| 1989 | Tom Deller     | 18 |
| 1990 | Lorhn Frazier  | 24 |
| 1991 | Lorhn Frazier  | 26 |
| 1992 | Lorhn Frazier  | 29 |
| 1993 | Brian Reed     | 30 |
| 1994 | Adam Shadburne | 28 |
| 1995 | Adam Milburn   | 27 |
| 1996 | Scott Downs    | 25 |
| 1997 | Aaron Acuff    | 23 |
|      | Matt Borne     | 23 |
| 1998 | Ben Shaffar    | 25 |
| 1999 | Josh Paxton    | 26 |
| 2000 | Jon Hooker     | 28 |
| 2001 | Joe Blanton    | 22 |
|      | Jon Hooker     | 22 |
| 2002 | Mark Galvin    | 22 |
| 2003 | Kalen Gibson   | 26 |
|      | Matt Scott     | 26 |
| 2004 | Matt Scott     | 32 |
| 2005 | Brock Baber    | 27 |
| 2006 | Matt Robinson  | 22 |
| 2007 | James Paxton   | 25 |
| 2008 | Andrew Albers  | 31 |
| 2009 | Logan Darnell  | 28 |
| 2010 | Matt Little    | 24 |
| 2011 | Alex Phillips  | 28 |
| 2012 | Alex Phillips  | 30 |
| 2013 | Walter Wijas   | 27 |
| 2014 | Spencer Jack   | 26 |
| 2015 | Zach Strecker  | 25 |
| 2016 | Zach Strecker  | 22 |
|      |                |    |

| Games | Started          |
|-------|------------------|
| 1979  | Joe Georger      |
| 1980  | Tim Brandenburg  |
| 1981  | Mark Martin      |
| 1982  | Paul Kilgus      |
|       | Jeff Parrett     |
| 1983  | Paul Kilgus      |
| 1984  | Jeff Hellman     |
|       | Jay Ray          |
| 1985  | Jay Ray          |
| 1986  | Vince Tyra       |
| 1987  | Matthew Coleman  |
| 1988  | Doug Sutton      |
| 1989  | Matthew Coleman  |
| 1990  | Rodney Bolton    |
|       | Larry Luebbers   |
| 1991  | Scott Smith      |
| 1992  | Rodney Henderson |
|       | Scott Smith      |
| 1993  | Scott Smith      |
| 1994  | Brian Reed       |
| 1995  | Greg Reid        |
| 1996  | Aaron Acuff      |
|       | Scott Downs      |
| 1997  | Scott Downs      |
| 1998  | Jason Chaney     |
|       | Brandon Webb     |
| 1999  | Nathan Kent      |
| 2000  | Scott Wade       |
| 2001  | Rob Corrado      |
|       | Scott Wade       |
| 2002  | Joe Blanton      |
| 2003  | Scott Wade       |
| 2004  | Seth Stanley     |
|       |                  |

Andrew Albers

Greg Dombrowski

Kalen Gibson

Craig Snipp Aaron Tennyson

Andrew Albers

Chris Rusin

James Paxton

Taylor Rogers

Alex Meyer

Jerad Grundy

Corey Littrell

Corey Littrell

AJ Reed Jerad Grundy

AJ Reed

Zack Brown

Dustin Beggs

**Dustin Beggs** 

Zack Brown Kyle Cody

Greg Dombrowski

### **Complete Games**

| 1979 | Joe Georger     | 11 |
|------|-----------------|----|
| 1980 | Tim Brandenburg | 7  |
| 1981 | Paul Kilgus     | 3  |
| 1982 | Paul Kilgus     | 6  |
| 1983 | Paul Kilgus     | 5  |
| 1984 | Jay Ray         | 5  |
| 1985 | Jay Ray         | 5  |
| 1986 | Doug Sutton     | 3  |
|      | Vince Tyra      | 3  |
| 1987 | Matthew Coleman | 4  |
| 1988 | Doug Sutton     | 5  |
| 1989 | Rodney Bolton   | 6  |
| 1990 | Rodney Bolton   | 8  |

| 1991 | Scott Smith     | 5                   |
|------|-----------------|---------------------|
| 1992 | Mark Thompson   | 4                   |
| 1993 | Scott Smith     | 6                   |
| 1994 | Brian Reed      | 2                   |
| 1995 | Curtis Whitney  | 3                   |
| 1996 | Scott Downs     | 3<br>4<br>7         |
| 1997 | Scott Downs     | 7                   |
| 1998 | none            |                     |
| 1999 | Nathan Kent     | 7                   |
| 2000 | Brandon Webb    | 3                   |
| 2001 | Scott Wade      | 4                   |
| 2002 | Joe Blanton     | 3                   |
| 2003 | Heath Castle    | 2                   |
|      | Scott Wade      | 2                   |
| 2004 | James Rodriquez | 3<br>2<br>2<br>1    |
|      | Seth Stanley    |                     |
| 2005 | Andrew Albers   | 1                   |
|      | Greg Dombrowski | 1 1 3 3 3 2 2 4 4 1 |
|      | Aaron Tennyson  | 1                   |
| 2006 | Greg Dombrowski | 3                   |
|      | Craig Snipp     | 3                   |
| 2007 | Chris Rusin     | 2                   |
| 2008 | Chris Rusin     | 2                   |
| 2009 | Chris Rusin     | 4                   |
| 2010 | Logan Darnell   |                     |
|      | Taylor Rogers   | 1                   |
| 2011 | Alex Meyer      | 4                   |
| 2012 | none            |                     |
| 2013 | none            |                     |
| 2014 | AJ Reed         | 1                   |
| 2015 | Zack Brown      | 2                   |
| 2016 | Dustin Beggs    | 2                   |
|      |                 |                     |

| Saves |                |                                                |
|-------|----------------|------------------------------------------------|
| 1979  | Kerry Jolly    | 4                                              |
| 1980  | Jeff Parrett   | 2                                              |
| 1981  | Bob Silvanik   | 6                                              |
| 1982  | Chris Carroll  | 1                                              |
|       | Jeff Parrett   | 1                                              |
| 1983  | Jay Ray        | 2                                              |
| 1984  | Chris Carroll  | 2<br>2<br>7<br>2<br>2<br>2<br>3<br>3<br>7      |
|       | Jack Savage    | 2                                              |
| 1985  | Jack Savage    | 7                                              |
| 1986  | Darrell Conley | 2                                              |
|       | David Voit     | 2                                              |
| 1987  | Steve Culkar   | 3                                              |
|       | Jon Hudson     | 3                                              |
| 1988  | David Voit     |                                                |
| 1989  | Tom Deller     | 4<br>2<br>3<br>3<br>7                          |
| 1990  | Rodney Bolton  | 2                                              |
| 1991  | Lorhn Frazier  | 3                                              |
|       | Brian Reed     | 3                                              |
| 1992  | Lorhn Frazier  | 7                                              |
| 1993  | Paul Morse     | 8<br>5<br>2<br>2<br>2<br>2<br>2<br>2<br>2<br>5 |
| 1994  | Paul Morse     | 5                                              |
| 1995  | Jason Jenkins  | 2                                              |
|       | Adam Milburn   | 2                                              |
|       | Mike Pozun     | 2                                              |
|       | Adam Shadburne | 2                                              |
|       | Sam Taylor     | 2                                              |
| 1996  | Adam Shadburne |                                                |
| 1997  | Matt Borne     | 4                                              |
| 1998  | David Cheatle  | 3                                              |
| 1999  | Breck Price    | 3<br>3<br>4                                    |
| 2000  | Jon Hooker     |                                                |
| 2001  | Jon Hooker     | 5                                              |
| 2002  | Casey Gilvin   | 1                                              |
|       | Cory Hahn      | 1                                              |
|       | Craig Snipp    | 1                                              |
| 2003  | Kalen Gibson   | 4                                              |

Matt Scott





| 2005 | Brock Baber    | 5      |
|------|----------------|--------|
| 2006 | Andrew Albers  | 7      |
| 2007 | Aaron Lovett   | 7      |
| 2008 | Andrew Albers  | 5      |
| 2009 | Braden Kapteyn | 4      |
| 2010 | Matt Little    | 7      |
| 2011 | Mike Kaczmarek | 9      |
| 2012 | Trevor Gott    | 9      |
| 2013 | Trevor Gott    | 12     |
| 2014 | Kyle Cody      | 5      |
| 2015 | Spencer Jack   | 5<br>8 |
| 2016 | Sean Hjelle    | 8      |

| Innina       | s Pitched       |         |
|--------------|-----------------|---------|
| 1979         | Joe Georger     | 104     |
| 1980         | Jeff Keener     | 77      |
| 1981         | Mark Martin     | 78 2/3  |
| 1982         | Paul Kilgus     | 89 2/3  |
| 1983         | Paul Kilgus     | 75 1/3  |
| 1984         | Jay Ray         | 80      |
| 1985         | Joseph Farmer   | 80 2/3  |
|              | Jay Ray         | 80 2/3  |
| 1986         | Vince Tyra      | 78 1/3  |
| 1987         | Matthew Coleman | 84 2/3  |
| 1988         | Doug Sutton     | 95 1/3  |
| 1989         | Rodney Bolton   | 87      |
| 1990         | Rodney Bolton   | 111 2/3 |
| 1991         | Scott Smith     | 96 1/3  |
| 1992         | Mark Thompson   | 90 1/3  |
| 1993         | Lorhn Frazier   | 103 2/3 |
| 1994         | Brian Reed      | 104 2/3 |
| 1995         | Greg Reid       | 83      |
| 1996         | Adam Shadburne  | 78 1/3  |
| 1997         | Scott Downs     | 105 2/3 |
| 1998         | Josh Paxton     | 73      |
| 1999         | Nathan Kent     | 126     |
| 2000         | Brandon Webb    | 112 2/3 |
| 2001         | Scott Wade      | 103     |
| 2002         | Joe Blanton     | 100     |
| 2003         | Scott Wade      | 89 1/3  |
| 2004         | Kalen Gibson    | 74 2/3  |
| 2005         | Andrew Albers   | 80 2/3  |
| 2006         | Craig Snipp     | 106     |
| 2007         | Chris Rusin     | 86 1/3  |
| 2008         | Chris Rusin     | 83 2/3  |
| 2009         | Chris Rusin     | 94 1/3  |
| 2010         | Taylor Rogers   | 83      |
| 2011         | Alex Meyer      | 101     |
| 2012<br>2013 | Corey Littrell  | 98 2/3  |
|              | Corey Littrell  | 94 1/3  |
| 2014         | AJ Reed         | 93 2/3  |
| 2015         | Dustin Beggs    | 93 2/3  |

| 2016 Dustin Beggs |                 | 90 2/3   |
|-------------------|-----------------|----------|
|                   |                 |          |
| Hits              |                 |          |
| 1979              | Joe Georger     | 95       |
| 1980              | Jeff Keener     | 53       |
|                   | Mark Martin     | 53       |
| 1981              | Mark Martin     | 83       |
| 1982              | Jeff Parrett    | 100      |
| 1983              | Paul Kilgus     | 64       |
| 1984              | Jay Ray         | 74       |
| 1985              | Joseph Farmer   | 90       |
| 1986              | Vince Tyra      | 89       |
| 1987              | Tom Deller      | 88       |
| 1988              | Doug Sutton     | 100      |
| 1989              | Matthew Coleman | 104      |
| 1990              | Rodney Bolton   | 101      |
| 1991              | Scott Smith     | 100      |
| 1992              | Scott Smith     | 104      |
| 1993              | Lorhn Frazier   | 122      |
|                   |                 |          |
| ¬ /               |                 | N - 1/ - |

| 1994 | Brian Reed      | 105 |
|------|-----------------|-----|
| 1995 | Greg Reid       | 102 |
| 1996 | Adam Shadburne  | 94  |
| 1997 | Scott Downs     | 114 |
| 1998 | Brandon Webb    | 95  |
| 1999 | Nathan Kent     | 139 |
| 2000 | Brandon Webb    | 123 |
| 2001 | Scott Wade      | 117 |
| 2002 | Scott Wade      | 99  |
| 2003 | Scott Wade      | 128 |
| 2004 | Seth Stanley    | 108 |
| 2005 | Andrew Albers   | 89  |
|      | Aaron Tennyson  | 89  |
| 2006 | Craig Snipp     | 125 |
| 2007 | Greg Dombrowski | 102 |
| 2008 | Greg Dombrowski | 106 |
| 2009 | Chris Rusin     | 95  |
| 2010 | Taylor Rogers   | 108 |
| 2011 | Taylor Rogers   | 97  |
| 2012 | Corey Littrell  | 104 |
| 2013 | AJ Reed         | 100 |
| 2014 | AJ Reed         | 98  |
| 2015 | Zack Brown      | 87  |
| 2016 | Zack Brown      | 106 |
|      |                 |     |

| Runs |                   |    |
|------|-------------------|----|
| 1979 | Tim Brandenburg   | 53 |
| 1980 | Jeff Keener       | 33 |
| 1981 | Mark Martin       | 52 |
| 1982 | Jeff Parrett      | 91 |
| 1983 | Paul Kilgus       | 35 |
| 1984 | Jeff Hellman      | 41 |
| 1985 | Joseph Farmer     | 61 |
| 1986 | Vince Tyra        | 71 |
| 1987 | Tom Deller        | 58 |
| 1988 | Doug Sutton       | 65 |
| 1989 | Matthew Coleman   | 74 |
| 1990 | Larry Luebbers    | 53 |
| 1991 | Rodney Henderson  | 78 |
| 1992 | Scott Smith       | 72 |
| 1993 | Lorhn Frazier     | 65 |
| 1994 | Troy Trumbo       | 74 |
| 1995 | Greg Reid         | 58 |
| 1996 | Adam Shadburne    | 57 |
| 1997 | Scott Downs       | 71 |
| 1998 | Brandon Webb      | 73 |
| 1999 | Nathan Kent       | 88 |
| 2000 | Brandon Webb      | 68 |
| 2001 | Rob Corrado       | 70 |
| 2002 | Scott Wade        | 76 |
| 2003 | Scott Wade        | 78 |
| 2004 | Seth Stanley      | 73 |
| 2005 | Kalen Gibson      | 61 |
| 2006 | Aaron Tennyson    | 59 |
| 2007 | Chris Rusin       | 58 |
| 2008 | Greg Dombrowski   | 44 |
| 2009 | James Paxton      | 52 |
| 2010 | Taylor Rogers     | 68 |
| 2011 | Corey Littrell    | 63 |
| 2012 | Taylor Rogers     | 49 |
| 2013 | Jerad Grundy      | 50 |
| 2014 | Chandler Shepherd | 44 |
| 2015 | Dustin Beggs      | 45 |
| 2010 | 7-al. Danius      | C2 |

| Earne | ed Runs         |    |
|-------|-----------------|----|
| 1979  | Tim Brandenburg | 44 |
|       | Timothy Terry   | 44 |
| 1980  | Jeff Keener     | 29 |
| 1981  | Mark Martin     | 42 |
| 1982  | Jeff Parrett    | 65 |

Zack Brown

63

| 4000         | I- D-                                   | 04       |
|--------------|-----------------------------------------|----------|
| 1983<br>1984 | Jay Ray<br>Jeff Hellman                 | 21<br>30 |
| 1984         | *************************************** |          |
| 4005         | Paul Kilgus                             | 30       |
| 1985         | Joseph Farmer                           | 50       |
| 1986         | Vince Tyra                              | 51       |
| 1987         | Tom Deller                              | 42       |
| 1988         | Doug Sutton                             | 57       |
| 1989         | Matthew Coleman                         | 66       |
| 1990         | Larry Luebbers                          | 46       |
| 1991         | Rodney Henderson                        | 63       |
| 1992         | Scott Smith                             | 57       |
| 1993         | Lorhn Frazier                           | 56       |
| 1994         | Troy Trumbo                             | 58       |
| 1995         | Greg Reid                               | 52       |
| 1996         | Adam Shadburne                          | 48       |
| 1997         | Scott Downs                             | 60       |
| 1998         | Brandon Webb                            | 65       |
| 1999         | Nathan Kent                             | 67       |
| 2000         | Brandon Webb                            | 57       |
| 2001         | Rob Corrado                             | 61       |
| 2002         | Scott Wade                              | 54       |
| 2003         | Scott Wade                              | 55       |
| 2004         | Seth Stanley                            | 57       |
| 2005         | Andrew Albers                           | 47       |
| 2006         | Aaron Tennyson                          | 45       |
| 2007         | Chris Rusin                             | 47       |
| 2008         | Greg Dombrowski                         | 36       |
| 2009         | James Paxton                            | 51       |
| 2010         | Taylor Rogers                           | 59       |
| 2011         | Corey Littrell                          | 53       |
| 2012         | Taylor Rogers                           | 45       |
| 2013         | Jerad Grundy                            | 45       |
| 2014         | Dylan Dwyer                             | 34       |
| 2015         | Dustin Beggs                            | 38       |
| 2016         | Zack Brown                              | 57       |
|              |                                         |          |

| 2010  | Zack Brown       | 31 |
|-------|------------------|----|
|       |                  |    |
| Walks |                  |    |
| 1979  | Timothy Terry    | 60 |
| 1980  | Jeff Keener      | 54 |
| 1981  | Jeff Keener      | 46 |
| 1982  | Jeff Parrett     | 78 |
| 1983  | Jeff Parrett     | 33 |
| 1984  | Jay Ray          | 34 |
| 1985  | Joseph Farmer    | 49 |
| 1986  | Vince Tyra       | 43 |
| 1987  | Matthew Coleman  | 38 |
| 1988  | Doug Sutton      | 61 |
| 1989  | Matthew Coleman  | 53 |
| 1990  | Rodney Bolton    | 36 |
|       | Rodney Henderson | 36 |
| 1991  | Rodney Henderson | 63 |
| 1992  | Mark Thompson    | 39 |
| 1993  | Troy Trumbo      | 45 |
| 1994  | Brian Reed       | 46 |
| 1995  | Greg Reid        | 56 |
| 1996  | Aaron Acuff      | 43 |
| 1997  | Scott Downs      | 45 |
| 1998  | Matt Borne       | 40 |
| 1999  | Ben Shaffar      | 55 |
| 2000  | Brandon Webb     | 41 |
| 2001  | Joe Blanton      | 37 |
| 2002  | Joe Blanton      | 37 |
| 2003  | Heath Castle     | 40 |
| 2004  | Kalen Gibson     | 38 |
| 2005  | Kalen Gibson     | 37 |
| 2006  | Aaron Tennyson   | 26 |
| 2007  | Chris Rusin      | 35 |
| 2008  | Clint Tilford    | 27 |
| 2009  | Alex Meyer       | 45 |
| 2010  | Alex Meyer       | 36 |
| 2011  | Alex Meyer       | 46 |
|       | -,-              |    |

| 2012 | Jerad Grundy   | 36 |
|------|----------------|----|
| 2013 | Corey Littrell | 35 |
| 2014 | AJ Reed        | 29 |
| 2015 | Zack Brown     | 38 |
| 2016 | Zack Brown     | 34 |

| 2016   | Zack Brown       | 34  |
|--------|------------------|-----|
|        |                  |     |
| Strike |                  |     |
| 1979   | Joe Georger      | 76  |
| 1980   | Jeff Keener      | 74  |
| 1981   | Jeff Keener      | 87  |
| 1982   | Jeff Parrett     | 70  |
| 1983   | Jay Ray          | 58  |
| 1984   | Paul Kilgus      | 55  |
| 1985   | Jay Ray          | 78  |
| 1986   | Vince Tyra       | 60  |
| 1987   | Doug Sutton      | 57  |
| 1988   | Jon Hudson       | 73  |
| 1989   | Rodney Bolton    | 85  |
| 1990   | Rodney Bolton    | 121 |
| 1991   | Rodney Henderson | 75  |
| 1992   | Rodney Henderson | 81  |
| 1993   | Brian Reed       | 112 |
| 1994   | Brian Reed       | 113 |
| 1995   | Scott Downs      | 102 |
| 1996   | Scott Downs      | 92  |
| 1997   | Scott Downs      | 99  |
| 1998   | Matt Borne       | 68  |
| 1999   | Nathan Kent      | 116 |
| 2000   | Brandon Webb     | 123 |
| 2001   | Cory Hahn        | 60  |
| 2002   | Joe Blanton      | 133 |
| 2003   | Scott Wade       | 63  |
| 2004   | Kalen Gibson     | 61  |
|        | James Rodriquez  | 61  |
| 2005   | Kalen Gibson     | 43  |
| 2006   | Craig Snipp      | 83  |
| 2007   | Chris Rusin      | 76  |
| 2008   | Chris Rusin      | 65  |
| 2009   | James Paxton     | 115 |
| 2010   | Alex Meyer       | 63  |
| 2011   | Alex Meyer       | 110 |
| 2012   | Corey Littrell   | 87  |
| 2013   | Corey Littrell   | 77  |
| 2014   | AJ Reed          | 71  |
| 2015   | Dustin Beggs     | 75  |
| 2016   | Dustin Beggs     | 80  |
|        |                  |     |

80

2016

4.

5.

Chad Green, 1996

Andy Green, 1999

Keenan Wiley, 2008



## **SINGLE-SEASON RECORDS**

| Campa Diavad                                  |            | 7. Billy White, 1988                            | 243      | 11. Shaun Lehmann, 2005                | 20                       |
|-----------------------------------------------|------------|-------------------------------------------------|----------|----------------------------------------|--------------------------|
| Games Played                                  | 0          | 8. Andy Green, 2000                             | 243      | Bill Sandry, 1981                      | 20                       |
| Player, Season                                | Games      | Thomas McCarthy, 2012                           | 242      | Austin Cousino, 2012                   | 20                       |
| 1. Vince Castaldo, 1988                       | 63         | 9. Matt Bragga, 1993                            | 242      | Thomas McCarthy, 2012                  | 20                       |
| Billy White, 1988                             | 63         | 9. Mike Harris, 1991                            | 239      | 13. Thomas McCarthy, 2011              | 19                       |
| Collin Cowgill, 2008                          | 63         |                                                 |          | 13. Thomas wccarny, 2011               | - 18                     |
| Chris Wade, 2008                              | 63         | 10. Vince Castaldo, 1988                        | 237      | Triples                                |                          |
| Brian Spear, 2008                             | 63         | Eddie Brooks, 1993                              | 237      | Triples                                | 20                       |
| Sawyer Carroll, 2008                          | 63         | Jay Tedesco, 1995                               | 237      | Player, Season                         | 3E                       |
| Keenan Wiley, 2008                            | 63         | Brian Spear, 2008                               | 237      | 1. Dick Ramsey, 1949                   | 3                        |
| Thomas McCarthy, 2012                         | 63         | Kyle Barrett, 2015                              | 237      | 2. Chad Green, 1996                    | 7                        |
| J.T. Riddle, 2012                             | 63         | 1114                                            |          | Mary Foley, 1974                       | 7                        |
| Matt Reida, 2012                              | 63         | Hits                                            |          | Dave Bait, 1971                        | 7                        |
|                                               |            | Player, Season                                  | Hits     | Allen Feldhaus, 1961                   | 7                        |
| Games Started                                 |            | 1. Jeff Abbott, 1994                            | 102      | 6. Rick Norton, 1990                   | 6                        |
| Player, Season                                | Games      | 2. Sawyer Carroll, 2008                         | 98       | Chris Estep, 1988                      | 6                        |
| 1. Vince Castaldo, 1988                       | 63         | 3. Mike Harris, 1991                            | 93       | Russ Schueler, 1986                    | 6                        |
| Billy White, 1988                             | 63         | 4. Chad Green, 1995                             | 92       |                                        |                          |
| Collin Cowgill, 2008                          | 63         | 5. Paul Blandford, 1996                         | 90       | Home Runs                              | _                        |
| Chris Wade, 2008                              | 63         | 6. Andy Green, 2000                             | 89       | Player, Season                         | HR                       |
| Brian Spear, 2008                             | 63         | Josh Loggins, 1998                              | 89       | 1. John Wilson, 1999                   | 23                       |
| Thomas McCarthy, 2012                         | 63         | 8. Chip Rhea, 1996                              | 86       | Jeff Abbott, 1994                      | 23                       |
| J.T. Riddle, 2012                             | 63         | Brad Hindersman, 1993                           | 86       | AJ Reed, 2014                          | 23                       |
| Matt Reida, 2012                              | 63         | Vince Castaldo, 1988                            | 86       | 4. Chris Gonzalez, 1994                | 20                       |
| 9. Jeff Michael, 1993                         | 62         | 11. Evan White, 2016                            | 85       | Mike Harris, 1991                      | 20                       |
| AJ Reed, 2014                                 | 62         | 12. Collin Cowgill, 2008                        | 84       | Rick Norton, 1991                      | 20                       |
| Max Kuhn, 2014                                | 62         | Austin Cousino, 2014                            | 84       | Randy Clark, 1984                      | 20                       |
| 12. Brad Hindersman, 1993                     | 61         | Kyle Barrett, 2015                              | 84       | Ryan Strieby, 2006                     | 20                       |
| Matt Bragga, 1993                             | 61         | 13. Matt Bragga, 1994                           | 83       | 9. Sawyer Carroll, 2008                | 19                       |
| Eddie Brooks, 1993                            | 61         | Austin Cousino, 2012                            | 83       | Collin Cowgill, 2008                   | 19                       |
| Rick Norton, 1991                             | 61         |                                                 |          | Mitch Knox, 1987                       | 19                       |
| Ryan Strieby, 2006                            | 61         | Runs Scored                                     |          | 12. John Wilson, 2000                  | 18                       |
| Collin Cowgill, 2006                          | 61         | Player, Season                                  | Runs     | John Shelby, 2006                      | 18                       |
|                                               |            | 1. Collin Cowgill, 2008                         | 80       |                                        |                          |
| Batting Average                               |            | 2. Billy White, 1988                            | 74       | Runs Batted In                         |                          |
| (Min. of two plate appearances per team game) |            | 3. Chad Green, 1996                             | 70       | Player, Season                         | RBI                      |
| Player, Season                                | Avg.       | Jeff Abbott, 1992                               | 70       | 1. Sawyer Carroll, 2008                | 83                       |
| 1. Jeff Abbott, 1994                          | .445       | Mike Harris, 1991                               | 70       | 2. Ryan Strieby, 2006                  | 77                       |
| 2. Dom Fucci, 1949                            | .440       | 6. Sawyer Carroll, 2008                         | 69       | 3. Sean Coughlin, 2007                 | 73                       |
| 3. Dicky Parsons, 1967                        | .436       | 7. Jeff Abbott, 1994                            | 68       | AJ Reed, 2014                          | 73                       |
| 4. Brandt Ely, 1983                           | .422       | Jeff Michael, 1993                              | 68       | 5. Rick Norton, 1991                   | 72                       |
| 5. Sawyer Carroll, 2008                       | .419       | Mike Brown, 2007                                | 68       | 6. John Wilson, 2000                   | 65                       |
| 6. Derek Bryant, 1971                         | .408       | Max Kuhn, 2014                                  | 68       | 7. Jeff Abbott, 1994                   | 64                       |
| 7. Paul Blandford, 1996                       | .403       | 10. Antone DeJesus, 2006                        | 67       | 8. Josh Loggins, 1998                  | 63                       |
|                                               | .389       | 11. Andy Green, 2000                            | 66       | 9. Chip Rhea, 1996                     | 61                       |
|                                               |            | 12. Matt Bragga, 1994                           | 64       | Mitch Knox, 1987                       | 61                       |
| 9. Darrell Saunders, 1976                     | .384       | Terry Shumpert, 1987                            | 64       | Collin Cowgill, 2006                   | 61                       |
| 10. Josh Loggins, 1998                        | .380       | Tony Onumpert, 1907                             |          | 12. Collin Cowgill, 2008               | 60                       |
| 11. Evan White, 2016                          | .376       | Doubles                                         |          | Clint Arnold, 1986                     | 60                       |
| Terry Shumpert, 1987                          | .376       | Player, Season                                  | าค       | Cilit Attiolu, 1900                    | 00                       |
| 13. Ka'ai Tom, 2015                           | .375       | -                                               | 2B       | Total Bases                            |                          |
| 14. Ryan Wilkes, 2008                         | .374       | 1. Vince Castaldo, 1988                         | 27       | Total Bases                            | TO                       |
|                                               |            | 2. Chris Wade, 2008                             | 24       | Player, Season                         | TB                       |
| At Bats                                       |            | Jeff Abbott, 1994                               | 24       | 1. Jeff Abbott, 1994                   | 203                      |
|                                               | AB         | Mike Botkin, 1982                               | 24       | <ol><li>Sawyer Carroll, 2008</li></ol> | 183                      |
| • .                                           |            |                                                 |          | 0 100 11 1 1001                        |                          |
| 1. Chad Green, 1995                           | 263        | 5. Jason Colemire, 1998                         | 23       | 3. Mike Harris, 1991                   | 174                      |
| Austin Cousino, 2014                          | 263<br>263 | 5. Jason Colemire, 1998<br>Sawyer Carroll, 2007 | 23<br>23 | 4. John Wilson, 1999                   | 170                      |
| 1. Chad Green, 1995                           | 263        | 5. Jason Colemire, 1998                         | 23       | -                                      | 174<br>170<br>164<br>164 |

Ryan Strieby, 2006

Mark Murphy, 1998

Chip Rhea, 1996

256

254

244

9.

6.

22

21

21

AJ Reed, 2014

Josh Loggins, 1998

Collin Cowgill, 2008

164

161

160



|                                                                        |              |                              | كا لك | 8                                         |           |
|------------------------------------------------------------------------|--------------|------------------------------|-------|-------------------------------------------|-----------|
| 8. Chad Green, 1996                                                    | 155          | 9. Jeff Abbott, 1994         | .486  | Terry Shumpert, 1988                      | 28        |
| 9. Rick Norton, 1991                                                   | 154          | Mike Brown, 2007             | .486  | 10. Andy Green, 2000                      | 27        |
| 10. Paul Blandford, 1996                                               | 150          | 11. Collin Cowgill, 2008     | .483  | 11. Neiko Johnson, 2010                   | 24        |
| 11. John Wilson, 2000                                                  | 149          | 12. Jay Tedesco, 1994        | .477  | Beau Moore, 1999                          | 24        |
| 12. Andy Green, 2000                                                   | 146          | 13. AJ Reed, 2014            | .476  | 13. Collin Cowgill, 2008                  | 23        |
| 12. 7 thay Groom, 2000                                                 | 140          | 14. Ryan Strieby, 2006       | .473  | To. Comm cowgm, 2000                      |           |
| Slugging Percentage                                                    |              | 14. Ttyan onicby, 2000       | .+10  | Stolen Base Attempts                      |           |
| Player, Season                                                         | Pct.         | Sacrifice Flies (Since 1987) |       | Player, Season                            | SBA       |
| 1. Jeff Abbott, 1994                                                   | .886         | Player, Season               | SF    | 1. Chad Green, 1995                       | 70        |
| 2. Sawyer Carroll, 2008                                                | .782         | 1. Jesse Barber. 2004        | 7     | 2. Chad Green, 1996                       | 67        |
| 3. Randy Clark, 1984                                                   | .763         |                              | 7     |                                           |           |
| 4. John Wilson, 1999                                                   | .756         | Eddie Brooks, 1993           |       |                                           | 49        |
| 5. Allen Feldhaus, 1961                                                | .750         | Mark Blythe, 1988            | 7     | 4. Paul Blandford, 1996                   | 45        |
| 6. AJ Reed, 2014                                                       | .735         | Zac Zellers, 2013            | 7     | 5. Chris Bisson, 2010                     | 39        |
| 7. Mike Harris, 1991                                                   | .728         | 5. Chris Gonzalez, 1994      | 6     | Anthony Morrow, 1990                      | 39        |
| 8. Mitch Knox, 1987                                                    | .720         | Ryan Wilkes, 2008            | 6     | 7. Jeff Michael, 1993                     | 34        |
| Lance Ray, 2010                                                        | 720          | Chris Wade, 2008             | 6     | Terry Shumpert, 1987                      | 34        |
| <ul><li>10. Mike Agnich, 1984</li><li>11. Ryan Strieby, 2006</li></ul> | .706<br>.704 | Antone DeJesus, 2006         | 6     | Terry Shumpert, 1986                      | 34        |
| 12. John Wilson, 2000                                                  | .704         | Sawyer Carroll, 2007         | 6     | 10. Andy Green, 2000                      | 33        |
| 12. JOHN WIISON, 2000                                                  | .700         | Cameron Flynn, 2012          | 6     |                                           |           |
| Walks                                                                  |              | J.T. Riddle, 2012            | 6     | Hit By Pitches (Since 1988)               |           |
|                                                                        | DD.          | Ka'ai Tom, 2015              | 6     | Player, Season                            | HBP       |
| Player, Season                                                         | BB           | 12. Jay Tedesco, 1995        | 5     | 1. Tyler Howe, 2008                       | 27        |
| 1. Brian Spear, 2007                                                   | 53           | Jeff Abbott, 1994            | 5     | 2. Zac Zellers, 2012                      | 21        |
| 2. Collin Cowgill, 2008                                                | 49           | Jeff Michael, 1992           | 5     | Austin Cousino, 2013                      | 21        |
| AJ Reed, 2014                                                          | 49           | Billy Thompson, 1992         | 5     | 4. Antone DeJesus, 2007                   | 20        |
| 4. David Cheatle, 1998                                                 | 48           | Manny Cervantes, 1991        | 5     | Taylor Black, 2010                        | 20        |
| 5. Ryan Strieby, 2006                                                  | 46           | Jeff Michael, 1991           | 5     | 6. Braden Kapteyn, 2011                   | 18        |
| 6. Vince Castaldo, 1988                                                | 45           | Collin Cowgill, 2006         | 5     | Micheal Thomas, 2013                      | 18        |
| 7. Sawyer Carroll, 2008                                                | 44           | Michael Bertram, 2006        | 5     | Austin Cousino, 2014                      | 18        |
| Manny Cervantes, 1991                                                  | 44           | Ryan Wilkes, 2006            | 5     | 9. Mike Brown, 2007                       | 16        |
| Billy White, 1988                                                      | 44           | Sawyer Carroll, 2008         | 5     | 10. <b>Storm Wilson, 2014</b>             | 15        |
| 10. Brian Spear, 2008                                                  | 43           | Keenan Wiley, 2010           | 5     | 11. Ryan Strieby, 2006                    | 14        |
| Paul Blandford, 1995                                                   | 43           | Storm Wilson, 2015           | 5     | Keenan Wiley, 2009                        | 14        |
| Max Kuhn, 2014                                                         | 43           |                              |       | Chad Wright, 2011                         | 14        |
| 13. Mark Murphy, 1997                                                  | 42           | Sacrifices                   |       | AJ Reed, 2014                             | 14        |
| Max Reitz, 1992                                                        | 42           | Player, Season               | SH    | 13. Collin Cowgill, 2006                  | 13        |
| Jeff Abbott, 1991                                                      | 42           | 1. Chris Wade, 2008          | 20    | Brian Spear, 2007                         | 13        |
|                                                                        |              | 2. Chris Wade, 2009          | 16    | Austin Cousino, 2012                      | 13        |
| Strikeouts                                                             |              | 3. Ryan Wilkes, 2007         | 13    | Thomas Bernal, 2015                       | 13        |
| Player, Season                                                         | SO           |                              |       | Connor Heady, 2015                        |           |
| 1. Pookie Jones, 1993                                                  | 70           | 4. Mike Brown, 2007          | 12    |                                           | <b>13</b> |
| 2. JaVon Shelby, 2016                                                  | 67           | 5. Ryan Wilkes, 2008         | 11    | 16. Pete Pryor, 1995                      |           |
| Chris Estep, 1988                                                      | 67           | Todd Young, 1995             | 11    | 17. Caleb Stewart, 2004                   | 11        |
| 4. Chip Rhea, 1996                                                     | 65           | 7. Ryan Wilkes, 2006         | 10    | Justin Scutchfield, 2004                  | 11        |
| 5. Pete Pryor, 1995                                                    | 63           | Chad Wright, 2009            | 10    | Matt McKinney, 2007                       | 11        |
| 6. Brian Spear, 2008                                                   | 62           | Matt Reida, 2012             | 10    | Keenan Wiley, 2008                        | 11        |
| 7. Jay Tedesco, 1995                                                   | 60           | 9. Casey Gilvin, 2004        | 9     | Luke Maile, 2012                          | 11        |
| 8. Seth Morris, 2000                                                   | 59           | Antone DeJesus, 2005         | 9     | J.T. Riddle, 2012                         | 11        |
| 9. Seth Morris, 2002                                                   | 59           | Collin Cowgill, 2006         | 9     | Zac Zellers, 2013                         | 11        |
| <u></u>                                                                | 57           | Chris McClendon, 2008        | 9     | Storm Wilson, 2015                        | 11        |
|                                                                        | 56           | Keenan Wiley, 2009           | 9     |                                           |           |
| 11. Chad Green, 1995                                                   |              | Matt Reida, 2013             | 9     | F 1 D 4                                   |           |
| On hand Damentone (0) 4007                                             |              |                              |       | Earned Run Average                        |           |
| On-base Percentage (Since 1987)                                        |              | Stolen Bases                 |       | (Min. of one inning pitched per game)     | ERA       |
| Player, Season                                                         | OBP          | Player, Season               | SB    | Player, Season 1. Jeff Keener, 1981       | 0.51      |
| 1. Jeff Abbott, 1992                                                   | .533         | 1. Chad Green, 1996          | 56    | 1. Jeff Keener, 1981<br>2. Ed McCaw, 1975 | 0.51      |
| 2. Brian Spear, 2007                                                   | .527         | 2. Chad Green, 1995          | 54    | 3. Glen Dietrich, 1968                    | 1.80      |
| 3. Blake Feeney, 1990                                                  | .516         | 3. Paul Blandford, 1995      | 36    | 4. Denny Feldhaus, 1968                   | 1.97      |
| 4. Sawyer Carroll, 2008                                                | .514         | 4. Anthony Morrow, 1990      | 35    | 5. AJ Reed, 2014                          | 2.09      |
| 5. Jeff Abbott, 1991                                                   | .515         | Jimmy Sherrill, 1977         | 35    | 6. Ed McCaw, 1974                         | 2.38      |
| 6. Mike Harris, 1991                                                   | .514         | 6. Chris Bisson, 2010        | 32    | 7. Paul Kilgus, 1983                      | 2.39      |
| 7. Steve Phillips, 1991                                                | .504         | Terry Shumpert, 1987         | 32    | 8. Dave Voit, 1988                        | 2.48      |
| 8 Mike Harris 1990                                                     | 493          |                              |       | 9 Corey Littrell 2012                     | 2 74      |

2.74

9.

Corey Littrell, 2012

28

8.

Mike Harris, 1990

8.

.493

Jeff Michael, 1993

## \*\*\*\*\*\*

# WE ARE tt.



| 10.             | Chandler Shepherd, 2013              | 2.       |
|-----------------|--------------------------------------|----------|
| 11.             | Jay Ray, 1983                        | 2.       |
| 12.             | Greg Dombrowski, 2006                | 2.       |
| 13.             | Tim Graven, 1976                     | 2.       |
| Wi              | ns                                   |          |
| Play            | rer, Season                          |          |
| 1.              | Jeff Keener, 1981                    |          |
| 2.              | Joe Georger, 1979                    |          |
|                 | AJ Reed, 2014                        |          |
| 4.              | Matthew Coleman, 1987                |          |
| _               | Greg Dombrowski, 2006                |          |
| 6.              | Dustin Beggs, 2016                   |          |
| _               | Corey Littrell, 2012                 |          |
| 8.              | 10 players                           |          |
|                 | 55 <b>e</b> 5                        |          |
| Play            | rer, Season<br>Jeff Parrett, 1982    |          |
| 2.              | Zack Brown, 2016                     |          |
| 3.              | Scott Wade, 2002                     |          |
| J.              | Scott Wade, 2002                     |          |
| -               | Scott Smith, 1993                    |          |
| 6.              | Larry Luebbers, 1990                 |          |
| <u> </u>        | Scott Downs, 1997                    |          |
|                 | Brandon Webb, 1999                   |          |
|                 | Cory Hahn, 2002                      |          |
|                 | Craig Snipp, 2004                    |          |
|                 | AJ Reed, 2013                        |          |
| (Min            | n-Loss Percentage . Eight Decisions) |          |
|                 | rer, Season                          | P        |
| <u>1.</u><br>2. | Jeff Keener, 1981                    | .9       |
| 3.              | Joe Georger, 1979  AJ Reed, 2014     | .8<br>8. |
| 4.              | Matthew Coleman, 1987                | .8       |
| ٠.              | Greg Dombrowski, 2006                | .8       |
| 6.              | Dustin Beggs, 2016                   | .8       |
| 7.              | David Voit, 1988                     | .8       |
| <u> </u>        | Corey Littrell, 2012                 | .8       |
| 9.              | Lorhn Frazier, 1991                  | .7       |
| 10.             | Josh Paxton, 1999                    | .7       |
|                 | Brian Reed, 1993                     | .7       |
|                 | Doug Sutton, 1987                    | .7       |
| Αp              | pearances                            |          |
|                 | er, Season                           |          |
| 1.              | Dave Voit, 1988                      |          |
| 2.              | Andrew Albers, 2008                  |          |
|                 | Brian Reed, 1993                     |          |
|                 | Alex Phillips, 2012                  |          |
| 4.              | Lorhn Frazier, 1992                  |          |
| 5.              | Adam Shadburne, 1994                 |          |
|                 | Paul Morse, 1993                     |          |
|                 |                                      |          |

|      | Brock Baber, 2005    | 27 |
|------|----------------------|----|
|      | Walter Wijas, 2013   | 27 |
|      |                      |    |
| Ga   | mes Started          |    |
| Play | rer. Season          | GS |
| 1.   | Nathan Kent, 1999    | 18 |
|      | Scott Wade, 2000     | 18 |
| 3.   | Joe Georger, 1979    | 16 |
|      | Doug Sutton, 1988    | 16 |
|      | Scott Smith, 1993    | 16 |
|      | Scott Downs, 1997    | 16 |
|      | Brandon Webb, 1999   | 16 |
|      | Brandon Webb, 2000   | 16 |
|      | Scott Wade, 2003     | 16 |
|      | Corey Littrell, 2012 | 16 |
|      | Jerad Grundy, 2012   | 16 |
|      | AJ Reed, 2014        | 16 |
| _    |                      |    |
| Co   | mplete Games         |    |
| Play | ver, Season          | CG |
| 1.   | <b>o</b> ,           | 11 |
| 2.   |                      | 10 |
| 3.   | Rod Bolton, 1990     | 8  |

| Play | er, Season            | CG |
|------|-----------------------|----|
| 1.   | Joe Georger, 1979     | 11 |
| 2.   | Charlie Loyd, 1961    | 10 |
| 3.   | Rod Bolton, 1990      | 8  |
|      | Tim Brandenburg, 1979 | 8  |
|      | Ed McCaw, 1975        | 8  |
|      | Ed McCaw, 1974        | 8  |
| 7.   | Nathan Kent, 1999     | 7  |
|      | Scott Downs, 1997     | 7  |
|      | Tim Brandenburg, 1980 | 7  |
|      | Tim Brandenburg, 1978 | 7  |
|      |                       |    |
|      |                       |    |

| Sa   | ves                 |       |
|------|---------------------|-------|
| Play | rer, Season         | Saves |
| 1.   | Trevor Gott, 2013   | 12    |
| 2.   | Trevor Gott, 2012   | 9     |
| 3.   | Sean Hjelle, 2016   | 8     |
|      | Alex Phillips, 2012 | 8     |
| 5.   | Paul Morse, 1993    | 8     |
| 6.   | Matt Little, 2010   | 7     |
|      | Lorhn Frazier, 1992 | 7     |
|      | Dave Voit, 1988     | 7     |
|      | Jack Savage, 1985   | 7     |
|      | Andrew Albers, 2006 | 7     |
|      | Aaron Lovett, 2007  | 7     |
| 12.  | Brock Baber, 2005   | 6     |
|      | Bob Silvanik, 1981  | 6     |
| 14.  | Adam Shadburn, 1996 | 5     |
|      | Paul Morse, 1994    | 5     |
|      | Jon Hooker, 2001    | 5     |
|      | Andrew Albers, 2008 | 5     |
|      | Kyle Cody, 2014     | 5     |
|      | Spencer Jack, 2015  | 5     |
|      |                     |       |

| Inn  | Innings Pitched       |       |  |  |  |
|------|-----------------------|-------|--|--|--|
| Play | Player, Season        |       |  |  |  |
| 1.   | Nathan Kent, 1999     | 126.0 |  |  |  |
| 2.   | Brandon Webb, 2000    | 112.2 |  |  |  |
| 3.   | AJ Reed, 2014         | 112.0 |  |  |  |
| 4.   | Rod Bolton, 1990      | 111.2 |  |  |  |
| 5.   | Craig Snipp, 2006     | 106.0 |  |  |  |
| 6.   | Scott Downs, 1997     | 105.2 |  |  |  |
| 7.   | Brian Reed, 1994      | 104.2 |  |  |  |
| 8.   | Joe Georger, 1979     | 104.0 |  |  |  |
| 9.   | Lorhn Frazier, 1993   | 103.2 |  |  |  |
| 10.  | Scott Wade, 2001      | 103.0 |  |  |  |
| 11.  | Greg Dombrowski, 2006 | 101.2 |  |  |  |
| 12.  | Alex Meyer, 2011      | 101.0 |  |  |  |
|      |                       |       |  |  |  |

28

28

28

28

28

28

27

| Hit  | s/9 innings (Min. 45 Innings) |      |
|------|-------------------------------|------|
| Play | er, Season                    | H/9  |
| 1.   | Jeff Keener, 1981             | 3.93 |
| 2.   | Jeff Keener, 1980             | 6.19 |
| 3.   | Timothy Brandenburg, 1980     | 6.29 |
| 4.   | Dave Voit, 1988               | 6.61 |
| 5.   | Chris Carroll, 1985           | 6.94 |
| 6.   | Alex Meyer, 2011              | 6.95 |
| 7.   | Dustin Beggs, 2016            | 7.11 |
| 8.   | Andrew Albers, 2008           | 7.19 |
| 9.   | Jack Savage, 1985             | 7.42 |
| 10.  | Paul Morse, 1993              | 7.61 |
| 11.  | Paul Kilgus, 1983             | 7.65 |
| 12.  | Timothy Terry, 1979           | 7.74 |
|      |                               |      |
| Wa   | lks                           |      |

| Wa  | ilks                      |    |
|-----|---------------------------|----|
| 1.  | Jeff Parrett, 1982        | 78 |
| 2.  | Rodney Henderson, 1991    | 63 |
| 3.  | Doug Sutton, 1988         | 61 |
| 4.  | Timothy Terry, 1979       | 60 |
| 5.  | Greg Reid, 1995           | 56 |
|     | Timothy Brandenburg, 1979 | 56 |
| 7.  | Ben Shaffar, 1999         | 55 |
| 8.  | Jeff Keener, 1980         | 54 |
| 9.  | Matthew Coleman, 1989     | 53 |
| 10. | Tom Deller, 1988          | 50 |
|     |                           |    |

| Strikeouts     |                      |     |  |
|----------------|----------------------|-----|--|
| Player, Season |                      | so  |  |
| 1.             | Joseph Blanton, 2002 | 133 |  |
| 2.             | Brandon Webb, 2000   | 123 |  |
| 3.             | Rod Bolton, 1990     | 121 |  |
| 4.             | Nathan Kent, 1999    | 116 |  |
| 5.             | James Paxton, 2009   | 115 |  |
| 6.             | Brian Reed, 1994     | 113 |  |
| 7.             | Brian Reed, 1993     | 112 |  |
| 8.             | Alex Meyer, 2011     | 110 |  |
| 9.             | Chris Rusin, 2009    | 108 |  |
|                | Ben Shaffar, 1999    | 108 |  |
| 11.            | Scott Downs, 1995    | 102 |  |
| 12.            | Scott Downs, 1997    | 99  |  |
|                |                      |     |  |

| Hit  | Batsmen (Since 1987)  |     |
|------|-----------------------|-----|
| Play | er, Season            | HBP |
| 1.   | Brandon Webb, 2000    | 20  |
| 2.   | Brian Reed, 1994      | 16  |
| 3.   | Matthew Coleman, 1989 | 13  |
| 4.   | Mark Michael, 2001    | 11  |
|      | Ben Shaffar, 1999     | 11  |
|      | Jason Chaney, 1998    | 11  |
|      | Brian Reed, 1993      | 11  |
|      | Lorhn Frazier, 1993   | 11  |
|      | Taylor Rogers, 2012   | 11  |
| 10.  | seven players         | 10  |

## **NO-HIT GAMES**

Jerry Sharp: 4.11.1959, vs. Tennessee (W, 6-2) Mike Howell: 5.9.1960, vs. Centre (W, 7-0) John Bowling: 4.9.1974, vs. Georgia State (W, 3-0)

Jon Hudson, 1988

Jon Hooker, 2000

Brock Baber, 2008

Alex Phillips, 2011

Tim Peterson, 2012

Adam Milburn, 1995

Logan Darnell, 2009



### DS CA

|             | BAT'                | TING      |     |
|-------------|---------------------|-----------|-----|
| ۸-          |                     |           |     |
|             | erage (Min. 300 at- |           |     |
| 1.          | Sawyer Carroll      | 2007-08   | .38 |
| 2.          | Jeff Abbott         | 1991-94   | .38 |
| 3.          | Mike Harris         | 1989-91   | .36 |
| 4.          | Josh Loggins        | 1997-98   | .36 |
| 5.          | Randy Clark         | 1984-85   | .35 |
| 6.          | Ka'ai Tom           | 2014-15   | .35 |
| <i>7.</i>   | Evan White          | 2015-     | .34 |
|             | John Wilson         | 1998-2000 | .34 |
| 9.          | Paul Blandford      | 1995-96   | .34 |
|             | Bill Sandry         | 1981-82   | .34 |
| 11.         | Chad Wright         | 2009-11   | .33 |
| 12.         | Matt Bragga         | 1991-94   | .33 |
|             | Thomas McCarthy     | 2011-12   | .33 |
| 14.         | Sam Taylor          | 1988-89   | .33 |
|             | Sean Coughlin       | 2006-07   | .33 |
| Gai         | mes                 |           |     |
| 1.          | Andy Green          | 1997-2000 | 22  |
| 2.          | Aaron McGlone       | 1997-2000 | 22  |
| 3.          | Ryan Wilkes         | 2005-08   | 21  |
| 4.          | Keenan Wiley        | 2007-10   | 21  |
|             | Matt Reida          | 2011-14   | 21  |
| 6.          | Darin Rieman        | 1988-90   | 21  |
| 7.          | Spencer Graeter     | 2001-04   | 20  |
| 8.          | Jay Tedesco         | 1994-97   | 20  |
|             | Jeff Michael        | 1990-93   | 20  |
| 0.          | Mike Botkin         | 1979-82   | 20  |
| 1.          | Billy Thompson      | 1990-93   | 19  |
| 2.          | Beau Moore          | 1998-2001 | 19  |
| 3.          | Robert Newton       | 1998-2002 | 18  |
|             |                     |           |     |
| <b>J</b> ai | mes Started         |           |     |
| 1.          | Andy Green          | 1997-2000 | 22  |
| 2.          | Aaron McGlone       | 1997-2000 | 21  |
| 3.          | Ryan Wilkes         | 2005-08   | 20  |
|             | Darin Rieman        | 1988-90   | 20  |
| 5.          | Spencer Graeter     | 2001-04   | 19  |
|             | Matt Reida          | 2011-14   | 19  |
| 7.          | Jay Tedesco         | 1994-97   | 19  |
| 8.          | Keenan Wiley        | 2007-10   | 18  |
|             | Jeff Michael        | 1990-93   | 18  |
| 0.          | Billy Thompson      | 1990-93   | 18  |
| 1.          | Austin Cousino      | 2012-14   | 17  |
| 2.          | AJ Reed             | 2012-14   | 16  |
| 13.         | Rick Norton         | 1988-91   | 16  |
| 4.          | JaVon Shelby        | 2014-16   | 16  |
|             | John Wilson         | 1998-2000 | 16  |
|             | Darka               |           |     |
|             | Bats<br>Andre Corre | 1007 2000 | 0.0 |
| 1.          | Andy Green          | 1997-2000 | 90  |
| 2.          | Aaron McGlone       | 1997-2000 | 84  |
| 3.          | Spencer Graeter     | 2001-04   | 75  |
| 4.          | Keenan Wiley        | 2007-10   | 75  |
| _           | Jay Tedesco         | 1994-97   | 74  |
| 6.          | Darin Rieman        | 1988-90   | 73  |
|             | Mike Botkin         | 1979-82   | 73  |

| 8. Austin Cousino       2012-14         9. Ryan Wilkes       2005-08         10. Billy Thompson       1990-93         11. Matt Reida       2011-14         10. Chad Green       1994-96         11. Jeff Michael       1990-93         12. AJ Reed       2012-14         13. Brad Hindersman       1991-94         Runs         1. Andy Green       1997-2000         2. Jeff Abbott       1991-94         3. Aaron McGlone       1997-2000         4. Collin Cowgill       2005-06, 08         5. Austin Cousino       2012-14         6. Chad Green       1994-96             | 732<br>723<br>676<br>672<br>653<br>652<br>637<br>636<br>199<br>182<br>179<br>166<br>161<br>158<br>158<br>156 |
|---------------------------------------------------------------------------------------------------------------------------------------------------------------------------------------------------------------------------------------------------------------------------------------------------------------------------------------------------------------------------------------------------------------------------------------------------------------------------------------------------------------------------------------------------------------------------------|--------------------------------------------------------------------------------------------------------------|
| 9. Ryan Wilkes         2005-08           10. Billy Thompson         1990-93           11. Matt Reida         2011-14           10. Chad Green         1994-96           11. Jeff Michael         1990-93           12. AJ Reed         2012-14           13. Brad Hindersman         1991-94           Runs           1. Andy Green         1997-2000           2. Jeff Abbott         1991-94           3. Aaron McGlone         1997-2000           4. Collin Cowgill         2005-06, 08           5. Austin Cousino         2012-14           6. Chad Green         1994-96 | 723<br>676<br>672<br>653<br>652<br>637<br>636<br>199<br>182<br>179<br>166<br>161<br>158<br>158<br>156        |
| 10. Billy Thompson     1990-93       11. Matt Reida     2011-14       10. Chad Green     1994-96       11. Jeff Michael     1990-93       12. AJ Reed     2012-14       13. Brad Hindersman     1991-94       Runs       1. Andy Green     1997-2000       2. Jeff Abbott     1991-94       3. Aaron McGlone     1997-2000       4. Collin Cowgill     2005-06, 08       5. Austin Cousino     2012-14       6. Chad Green     1994-96                                                                                                                                          | 676<br>672<br>653<br>652<br>637<br>636<br>199<br>182<br>179<br>166<br>161<br>158<br>158<br>156               |
| 11. Matt Reida     2011-14       10. Chad Green     1994-96       11. Jeff Michael     1990-93       12. AJ Reed     2012-14       13. Brad Hindersman     1991-94       Runs       1. Andy Green     1997-2000       2. Jeff Abbott     1991-94       3. Aaron McGlone     1997-2000       4. Collin Cowgill     2005-06, 08       5. Austin Cousino     2012-14       6. Chad Green     1994-96                                                                                                                                                                               | 672<br>653<br>652<br>637<br>636<br>199<br>182<br>179<br>166<br>161<br>158<br>158<br>156                      |
| 11. Jeff Michael     1990-93       12. AJ Reed     2012-14       13. Brad Hindersman     1991-94       Runs       1. Andy Green     1997-2000       2. Jeff Abbott     1991-94       3. Aaron McGlone     1997-2000       4. Collin Cowgill     2005-06, 08       5. Austin Cousino     2012-14       6. Chad Green     1994-96                                                                                                                                                                                                                                                 | 652<br>637<br>636<br>199<br>182<br>179<br>166<br>161<br>160<br>158<br>158<br>156                             |
| 12. AJ Reed     2012-14       13. Brad Hindersman     1991-94       Runs     1. Andy Green     1997-2000       2. Jeff Abbott     1991-94       3. Aaron McGlone     1997-2000       4. Collin Cowgill     2005-06, 08       5. Austin Cousino     2012-14       6. Chad Green     1994-96                                                                                                                                                                                                                                                                                      | 199<br>182<br>179<br>166<br>161<br>158<br>158<br>156                                                         |
| 13. Brad Hindersman     1991-94       Runs     1. Andy Green     1997-2000       2. Jeff Abbott     1991-94       3. Aaron McGlone     1997-2000       4. Collin Cowgill     2005-06, 08       5. Austin Cousino     2012-14       6. Chad Green     1994-96                                                                                                                                                                                                                                                                                                                    | 199<br>182<br>179<br>166<br>161<br>160<br>158<br>158<br>156<br>155                                           |
| Runs       1. Andy Green     1997-2000       2. Jeff Abbott     1991-94       3. Aaron McGlone     1997-2000       4. Collin Cowgill     2005-06, 08       5. Austin Cousino     2012-14       6. Chad Green     1994-96                                                                                                                                                                                                                                                                                                                                                        | 199<br>182<br>179<br>166<br>161<br>160<br>158<br>158<br>156<br>155                                           |
| 1. Andy Green     1997-2000       2. Jeff Abbott     1991-94       3. Aaron McGlone     1997-2000       4. Collin Cowgill     2005-06, 08       5. Austin Cousino     2012-14       6. Chad Green     1994-96                                                                                                                                                                                                                                                                                                                                                                   | 182<br>179<br>166<br>161<br>160<br>158<br>158<br>156                                                         |
| 2. Jeff Abbott     1991-94       3. Aaron McGlone     1997-2000       4. Collin Cowgill     2005-06, 08       5. Austin Cousino     2012-14       6. Chad Green     1994-96                                                                                                                                                                                                                                                                                                                                                                                                     | 182<br>179<br>166<br>161<br>160<br>158<br>158<br>156                                                         |
| 3. Aaron McGlone     1997-2000       4. Collin Cowgill     2005-06, 08       5. Austin Cousino     2012-14       6. Chad Green     1994-96                                                                                                                                                                                                                                                                                                                                                                                                                                      | 179<br>166<br>161<br>160<br>158<br>158<br>156<br>155                                                         |
| 4. Collin Cowgill     2005-06, 08       5. Austin Cousino     2012-14       6. Chad Green     1994-96                                                                                                                                                                                                                                                                                                                                                                                                                                                                           | 166<br>161<br>160<br>158<br>158<br>156<br>155                                                                |
| 5. Austin Cousino       2012-14         6. Chad Green       1994-96                                                                                                                                                                                                                                                                                                                                                                                                                                                                                                             | 161<br>160<br>158<br>158<br>156<br>155                                                                       |
| 6. Chad Green 1994-96                                                                                                                                                                                                                                                                                                                                                                                                                                                                                                                                                           | 160<br>158<br>158<br>156<br>155                                                                              |
|                                                                                                                                                                                                                                                                                                                                                                                                                                                                                                                                                                                 | 158<br>158<br>156<br>155                                                                                     |
| 7. Jay Tedesco 1994-97                                                                                                                                                                                                                                                                                                                                                                                                                                                                                                                                                          | 158<br>156<br>155                                                                                            |
| Mike Harris 1989-91                                                                                                                                                                                                                                                                                                                                                                                                                                                                                                                                                             | 156<br>155                                                                                                   |
| 9. Jeff Michael 1990-93                                                                                                                                                                                                                                                                                                                                                                                                                                                                                                                                                         | 155                                                                                                          |
| 10. Billy Thompson 1990-93                                                                                                                                                                                                                                                                                                                                                                                                                                                                                                                                                      |                                                                                                              |
| 11. John Wilson 1998-2000                                                                                                                                                                                                                                                                                                                                                                                                                                                                                                                                                       | 154                                                                                                          |
| 12. Ryan Wilkes 2005-08                                                                                                                                                                                                                                                                                                                                                                                                                                                                                                                                                         | 146                                                                                                          |
| Billy White 1988-89                                                                                                                                                                                                                                                                                                                                                                                                                                                                                                                                                             | 146                                                                                                          |
| Mike Botkin 1979-82                                                                                                                                                                                                                                                                                                                                                                                                                                                                                                                                                             | 146                                                                                                          |
| Hits                                                                                                                                                                                                                                                                                                                                                                                                                                                                                                                                                                            |                                                                                                              |
| 1. Andy Green 1997-2000                                                                                                                                                                                                                                                                                                                                                                                                                                                                                                                                                         | 277                                                                                                          |
| 2. Aaron McGlone 1997-2000                                                                                                                                                                                                                                                                                                                                                                                                                                                                                                                                                      | 274                                                                                                          |
| 3. Mike Botkin 1979-82                                                                                                                                                                                                                                                                                                                                                                                                                                                                                                                                                          | 241                                                                                                          |
| 4. Spencer Graeter 2001-04                                                                                                                                                                                                                                                                                                                                                                                                                                                                                                                                                      | 233                                                                                                          |
| 5. Jeff Abbott 1991-94                                                                                                                                                                                                                                                                                                                                                                                                                                                                                                                                                          | 232                                                                                                          |
| 6. Keenan Wiley 2007-10                                                                                                                                                                                                                                                                                                                                                                                                                                                                                                                                                         | 230                                                                                                          |
| Ryan Wilkes 2005-08                                                                                                                                                                                                                                                                                                                                                                                                                                                                                                                                                             | 226                                                                                                          |
| 8. Jay Tedesco 1994-97                                                                                                                                                                                                                                                                                                                                                                                                                                                                                                                                                          | 223                                                                                                          |
| 9. Austin Cousino 2012-14                                                                                                                                                                                                                                                                                                                                                                                                                                                                                                                                                       | 216                                                                                                          |
| 10. Chad Green 1994-96                                                                                                                                                                                                                                                                                                                                                                                                                                                                                                                                                          | 215                                                                                                          |
| 11. Mike Harris 1989-91                                                                                                                                                                                                                                                                                                                                                                                                                                                                                                                                                         | 214                                                                                                          |
| 12. John Wilson 1998-2000                                                                                                                                                                                                                                                                                                                                                                                                                                                                                                                                                       | 212                                                                                                          |
| Brad Hindersman 1991-94  14. Chad Wright 2009-11                                                                                                                                                                                                                                                                                                                                                                                                                                                                                                                                | 211                                                                                                          |
|                                                                                                                                                                                                                                                                                                                                                                                                                                                                                                                                                                                 |                                                                                                              |
| Doubles                                                                                                                                                                                                                                                                                                                                                                                                                                                                                                                                                                         |                                                                                                              |
| 1. Mike Botkin 1979-82                                                                                                                                                                                                                                                                                                                                                                                                                                                                                                                                                          | 65                                                                                                           |
| 2. Spencer Graeter         2001-04           3. Jay Tedesco         1994-97                                                                                                                                                                                                                                                                                                                                                                                                                                                                                                     | 54<br>52                                                                                                     |
| 4. Jeff Abbott 1991-94                                                                                                                                                                                                                                                                                                                                                                                                                                                                                                                                                          | 51                                                                                                           |
| Darin Rieman 1988-90                                                                                                                                                                                                                                                                                                                                                                                                                                                                                                                                                            | 51                                                                                                           |
| 6. Aaron McGlone 1997-2000                                                                                                                                                                                                                                                                                                                                                                                                                                                                                                                                                      | 49                                                                                                           |
| 7. Brad Hindersman 1991-94                                                                                                                                                                                                                                                                                                                                                                                                                                                                                                                                                      | 47                                                                                                           |
| Andy Green 1997-2000                                                                                                                                                                                                                                                                                                                                                                                                                                                                                                                                                            | 47                                                                                                           |
| Austin Cousino 2012-14                                                                                                                                                                                                                                                                                                                                                                                                                                                                                                                                                          | 47                                                                                                           |
| 10. Sawyer Carroll 2007-08                                                                                                                                                                                                                                                                                                                                                                                                                                                                                                                                                      | 45                                                                                                           |
| 11. John Wilson 1998-2000                                                                                                                                                                                                                                                                                                                                                                                                                                                                                                                                                       | 44                                                                                                           |
| Mark Murphy 1995-98                                                                                                                                                                                                                                                                                                                                                                                                                                                                                                                                                             | 44                                                                                                           |
| Triples                                                                                                                                                                                                                                                                                                                                                                                                                                                                                                                                                                         |                                                                                                              |
| 1. Chad Green 1994-96                                                                                                                                                                                                                                                                                                                                                                                                                                                                                                                                                           | 12                                                                                                           |
| 2. Antone DeJesus 2005-07                                                                                                                                                                                                                                                                                                                                                                                                                                                                                                                                                       | 11                                                                                                           |
| 3. Mike Harris 1989-91                                                                                                                                                                                                                                                                                                                                                                                                                                                                                                                                                          | 10                                                                                                           |
| 4. Rick Norton 1988-91                                                                                                                                                                                                                                                                                                                                                                                                                                                                                                                                                          | 9                                                                                                            |

| _                 | I - l W/:1                        | 1000 2000            | 0          |
|-------------------|-----------------------------------|----------------------|------------|
| ).                | John Wilson<br>Josh Loggins       | 1998-2000<br>1997-98 | 8          |
|                   | Mike Botkin                       |                      | 8          |
| 8.                | Russ Schueler                     | 1979-82<br>1985-86   | 7          |
| ٥.                |                                   | 1986-88              | 7          |
|                   | Chad Estep                        |                      |            |
|                   | John Shelby                       | 2004-06              | 7          |
|                   | Austin Cousino                    | 2012-14              | /          |
| Ho                | me Runs                           |                      |            |
| 1.                | John Wilson                       | 1998-2000            | 50         |
| 2.                | AJ Reed                           | 2012-14              | 40         |
| 3.                | Aaron McGlone                     | 1997-2000            | 39         |
| 4.                | Collin Cowgill                    | 2005-06, 08          | 37         |
|                   | Jeff Abbott                       | 1991-94              | 37         |
|                   | Mitch Knox                        | 1986-87              | 37         |
|                   | Randy Clark                       | 1984-85              | 37         |
| 8.                | Jeff Shartzer                     | 1979-81              | 36         |
| 9.                | Mark Blythe                       | 1986-89              | 35         |
| 10.               | Jay Tedesco                       | 1994-97              | 34         |
|                   | Chad Estep                        | 1986-88              | 34         |
| 12.               | John Shelby                       | 2004-06              | 33         |
|                   |                                   |                      |            |
| <b>Ru</b> i<br>1. | <b>ns Batted In</b> Aaron McGlone | 1007 2000            | 177        |
|                   | AJ Reed                           | 1997-2000            | 177<br>168 |
| 2.                | Mike Botkin                       | 2012-14              |            |
| 3.                |                                   | 1979-82              | 162        |
| 4.                | Mitch Knox                        | 1986-87              | 157        |
| 5.                | Jay Tedesco                       | 1994-97              | 155        |
| 7                 | Brad Hindersman                   | 1991-94              | 155        |
| 7.                | Rick Norton                       | 1988-91              | 155        |
| 8.                | John Wilson                       | 1998-2000            | 154        |
| 9.                | Darin Rieman                      | 1988-90              | 151        |
| 10.               | Collin Cowgill                    | 2005-06, 08          | 140        |
| 11.               | Sawyer Carroll                    | 2007-08              | 139        |
| 12.               | Mark Blythe                       | 1986-89              | 134        |
| 13.               | Mike Harris                       | 1989-91              | 133        |
| 14.               | Ryan Wilkes                       | 2005-08              | 132        |
| Tot               | tal Bases                         |                      |            |
| 1.                | Aaron McGlone                     | 1997-2000            | 444        |
| 2.                | John Wilson                       | 1998-2000            | 422        |
| 3.                | Jeff Abbott                       | 1991-94              | 406        |
| 4.                | Andy Green                        | 1997-2000            | 395        |
| 5.                | Mike Botkin                       | 1979-82              | 388        |
| 6.                | Jay Tedesco                       | 1994-97              | 381        |
| 7.                | Mike Harris                       | 1989-91              | 360        |
| 8.                | AJ Reed                           | 2012-14              | 356        |
| 9.                | Mitch Knox                        | 1986-87              | 344        |
| 10.               | Brad Hindersman                   | 1991-94              | 342        |
|                   | Darin Rieman                      | 1988-90              | 342        |
| 5lu               | gging Percentag                   | ie                   |            |
|                   | n. 300 at-bats)                   | •                    |            |
| 1.                | Randy Clark                       | 1984-85              | .707       |
| 2.                | John Wilson                       | 1998-2000            | .693       |
| 3.                | Jeff Abbott                       | 1991-94              | .666       |
| 4.                | Josh Loggins                      | 1997-98              | .664       |
| -                 | C C II                            | 2007.00              | (5)        |

Sawyer Carroll

Sean Coughlin

Steven Clark

2007-08

2006-07 1989-91

.656 .630

.625





| Mike Harris    | 1989-91     | .615                |
|----------------|-------------|---------------------|
| Bill Sandry    | 1981-82     | .611                |
| Chris Gonzalez | 1993-94     | .598                |
|                | Bill Sandry | Bill Sandry 1981-82 |

### Walks

| 1.  | Aaron McGlone   | 1997-2000   | 134 |
|-----|-----------------|-------------|-----|
| 2.  | Darin Rieman    | 1988-90     | 128 |
| 3.  | Ryan Wilkes     | 2005-08     | 119 |
| 4.  | Collin Cowgill  | 2005-06, 08 | 116 |
| 5.  | Jay Tedesco     | 1994-97     | 115 |
| 6.  | Mike Botkin     | 1979-82     | 112 |
| 7.  | Jeff Abbott     | 1991-94     | 108 |
| 8.  | Mike Harris     | 1989-91     | 106 |
| 9.  | Spencer Graeter | 2001-04     | 103 |
| 10. | Robert Buchanan | 1995-88     | 101 |
| 11. | Jeff Michael    | 1990-93     | 100 |
| 12. | AJ Reed         | 2012-14     | 99  |
| 13. | Rick Norton     | 1988-91     | 96  |
|     | JaVon Shelby    | 2014-16     | 96  |

### **Strikeouts**

| 1.  | Jay Tedesco     | 1994-97     | 185 |
|-----|-----------------|-------------|-----|
| 2.  | Seth Morris     | 2000-02     | 172 |
| 3.  | Pookie Jones    | 1992-94     | 162 |
|     | Darin Rieman    | 1988-90     | 162 |
| 5.  | JaVon Shelby    | 2014-16     | 160 |
| 6.  | Chip Rhea       | 1994-96     | 152 |
| 7.  | Billy Thompson  | 1990-93     | 144 |
| 8.  | Ryan Wilkes     | 2005-08     | 143 |
| 9.  | Matt Reida      | 2012-14     | 141 |
| 10. | Rick Norton     | 1988-91     | 140 |
|     | AJ Reed         | 2012-14     | 140 |
| 12. | Collin Cowgill  | 2005-06, 08 | 138 |
| 13. | Chad Green      | 1994-96     | 134 |
|     | John Shelby     | 2004-06     | 134 |
| 15. | Marcus Nidiffer | 2007-10     | 125 |

### On-base pct.

(Min. 300 at-bats - Since 1987)

| 1. | Sawyer Carroll | 2007-08     | .483 |
|----|----------------|-------------|------|
| 2. | Jeff Abbott    | 1991-94     | .473 |
| 3. | Mike Harris    | 1989-91     | .467 |
| 4. | Brian Spear    | 2007-08     | .459 |
| 5. | Vince Castaldo | 1988-90     | .445 |
| 6. | John Wilson    | 1998-2000   | .443 |
| 7. | Collin Cowgill | 2005-06, 08 | .441 |
| 8. | Paul Blandford | 1995-96     | .438 |
| 9. | Pete Pryor     | 1995-96     | .434 |
|    | Sean Coughlin  | 2006-07     | .434 |
|    | Antone DeJesus | 2005-07     | .434 |

### **Sacrifice Flies**

| (Sin | ice 1987)      |             |    |
|------|----------------|-------------|----|
| 1.   | Ryan Wilkes    | 2005-08     | 19 |
| 2.   | Jeff Michael   | 1990-93     | 16 |
| 3.   | Antone DeJesus | 2004-2007   | 14 |
| 4.   | Rick Norton    | 1988-91     | 12 |
| 5.   | Sawyer Carroll | 2007-08     | 11 |
|      | Collin Cowgill | 2005-06, 08 | 11 |
|      | Eddie Brooks   | 1992-94     | 11 |
|      | Sam Taylor     | 1988-89     | 11 |
| 9.   | Darin Rieman   | 1988-90     | 10 |
|      | Mark Blythe    | 1986-89     | 10 |

| 11. | Storm Wilson    | 2014-   | 9 |
|-----|-----------------|---------|---|
|     | Marcus Nidiffer | 2007-10 | 9 |
|     | Jesse Barber    | 2002-05 | 9 |
|     | Jeff Abbott     | 1991-94 | 9 |
|     | Chris Gonzalez  | 1993-94 | 9 |
|     | Michael Bertram | 2003-06 | 9 |
|     | AJ Reed         | 2012-14 | 9 |
|     |                 |         |   |

### Sacrifices

| 1.  | Ryan Wilkes        | 2005-08     | 40 |
|-----|--------------------|-------------|----|
| 2.  | Keenan Wiley       | 2007-10     | 28 |
| 3.  | Matt Reida         | 2011-14     | 27 |
| 4.  | Justin Scutchfield | 2003-06     | 25 |
| 5.  | Andy Green         | 1997-2000   | 24 |
|     | Antone DeJesus     | 2004-07     | 24 |
|     | Matt Reida         | 2011-13     | 24 |
| 8.  | Jeff Michael       | 1990-93     | 23 |
| 9.  | Michael Bertram    | 2003-06     | 23 |
| 10. | Chad Wright        | 2009-11     | 21 |
| 11. | Chris Wade         | 2008-09     | 20 |
| 12. | Storm Wilson       | 2014-       | 17 |
| 13. | Marcus Nidiffer    | 2007-10     | 16 |
|     | Collin Cowgill     | 2005-06, 08 | 15 |
|     | J.T. Riddle        | 2011-13     | 15 |
|     |                    |             |    |

### Hit by Pitch

|     | -                  |             |    |
|-----|--------------------|-------------|----|
| 1.  | Thomas Bernal      | 2012-15     | 39 |
| 2.  | Keenan Wiley       | 2008-11     | 38 |
| 3.  | Antone DeJesus     | 2005-07     | 36 |
| 4.  | Storm Wilson       | 2014-       | 35 |
| 5.  | Austin Cousino     | 2012-13     | 34 |
| 6.  | Braden Kapteyn     | 2009-11     | 33 |
| 7.  | Zac Zellers        | 2012-13     | 32 |
| 8.  | Tyler Howe         | 2007-08     | 31 |
| 9.  | Chad Wright        | 2009-11     | 28 |
| 10. | Taylor Black       | 2010-11     | 27 |
|     | Collin Cowgill     | 2005-06, 08 | 27 |
| 12. | Justin Scutchfield | 2004-06     | 25 |
| 13. | JaVon Shelby       | 2014-16     | 24 |
| 14. | Luke Maile         | 2010-12     | 23 |
| 15. | J.T. Riddle        | 2011-13     | 22 |
|     |                    |             |    |

### Stolen Bases

| 1.  | Chad Green     | 1994-96   | 126 |
|-----|----------------|-----------|-----|
| 2.  | Andy Green     | 1997-2000 | 81  |
| 3.  | Paul Blandford | 1995-96   | 66  |
|     | Terry Shumpert | 1985-87   | 66  |
| 5.  | Beau Moore     | 1998-01   | 56  |
| 6.  | Chris Bisson   | 2008-10   | 48  |
|     | Austin Cousino | 2012-14   | 48  |
| 8.  | Anthony Morrow | 1989-90   | 47  |
| 9.  | Jeff Michael   | 1990-93   | 42  |
| 10. | John Shelby    | 2004-06   | 42  |
| 11. | Chad Wright    | 2009-11   | 38  |
|     | Billy White    | 1988-89   | 38  |
| 13. | Antone DeJesus | 2004-07   | 37  |
| 14. | Mike Harris    | 1989-91   | 36  |
|     | ·              | ·         |     |

### **Stolen Base Attempts**

| 1. | Chad Green     | 1994-96   | 155 |
|----|----------------|-----------|-----|
| 2. | Andy Green     | 1997-2000 | 103 |
| 3. | Paul Blandford | 1995-96   | 94  |
| 4. | Terry Shumpert | 1985-87   | 74  |

| 5.  | Beau Moore     | 1998-01 | 70 |
|-----|----------------|---------|----|
| 6.  | Chris Bisson   | 2008-10 | 60 |
| 7.  | Jeff Michael   | 1990-93 | 56 |
| 8.  | Anthony Morrow | 1989-90 | 54 |
|     | John Shelby    | 2004-06 | 54 |
| 10. | Billy White    | 1988-89 | 53 |
| 11. | Austin Cousino | 2012-14 | 51 |
| 12. | Chad Wright    | 2009-11 | 47 |
| 13. | Mike Harris    | 1989-91 | 45 |
| 14. | Mike Botkin    | 1979-82 | 44 |
|     | Antone DeJesus | 2004-07 | 44 |
|     |                |         |    |

## **PITCHING**

### Earned run average

| (Mir | n. 75 inn.)    |         |      |
|------|----------------|---------|------|
| 1.   | Jeff Keener    | 1980-81 | 2.01 |
| 2.   | Trevor Gott    | 2011-13 | 2.30 |
| 3.   | AJ Reed        | 2012-14 | 2.83 |
| 4.   | Joe Georger    | 1979    | 2.86 |
| 5.   | Alex Phillips  | 2011-12 | 3.08 |
| 6.   | David Voit     | 1986-88 | 3.23 |
| 7.   | Dustin Beggs   | 2015-16 | 3.32 |
| 8.   | Matt Fisher    | 1990-92 | 3.39 |
| 9.   | Aaron Lovett   | 2007-08 | 3.38 |
| 10.  | Paul Kilgus    | 1981-84 | 3.42 |
| 11.  | Heath Castle   | 2003    | 3.54 |
| 12.  | Steve Culkar   | 1986-87 | 3.58 |
| 13.  | Zach Logue     | 2015-   | 3.68 |
|      | Brock Baber    | 2005-08 | 3.68 |
|      | Billy Thompson | 1990-93 | 3.68 |

### Wins

| 1.  | Jay Ray         | 1982-85   | 24 |
|-----|-----------------|-----------|----|
| 2.  | Chris Rusin     | 2006-09   | 23 |
|     | Greg Dombrowski | 2005-08   | 23 |
|     | Lorhn Frazier   | 1990-93   | 23 |
| 5.  | Matthew Coleman | 1986-89   | 22 |
| 6.  | Corey Littrell  | 2011-13   | 21 |
| 7.  | Andrew Albers   | 2005-08   | 20 |
|     | Jeff Keener     | 1980-81   | 20 |
|     | Paul Kilgus     | 1981-84   | 20 |
| 10. | AJ Reed         | 2012-14   | 19 |
| 11. | Doug Sutton     | 1986-88   | 18 |
| 12. | Adam Shadburne  | 1993-96   | 17 |
|     | Scott Downs     | 1995-97   | 17 |
|     | Josh Paxton     | 1996-2000 | 17 |
|     | Scott Wade      | 2000-03   | 17 |
|     | Kyle Cody       | 2013-15   | 17 |

### Losses

| 1. | Scott Wade      | 2000-03   | 32 |
|----|-----------------|-----------|----|
| 2. | Craig Snipp     | 2002-06   | 21 |
| 3. | Paul Kilgus     | 1981-84   | 20 |
| 4. | Jeff Parrett    | 1980-83   | 19 |
|    | Tom Deller      | 1986-89   | 19 |
| 6. | Taylor Rogers   | 2010-12   | 18 |
|    | Zack Brown      | 2014-16   | 18 |
| 8. | Brandon Webb    | 1998-2000 | 16 |
| 9. | Vince Tyra      | 1985-88   | 15 |
|    | Matthew Coleman | 1986-89   | 15 |



# WE ARE **!**



|     | _                 |           |      |
|-----|-------------------|-----------|------|
| Wii | n-loss percenta   | _         |      |
| 1.  | Greg Dombrowski   | 2005-08   | .821 |
| 2.  | Jeff Keener       | 1980-81   | .800 |
| 3.  | Dustin Beggs      | 2015-16   | .727 |
| 4.  | Lorhn Frazier     | 1990-93   | .719 |
| 5.  | Dylan Dwyer       | 2013-16   | .723 |
| 6.  | Chandler Shepherd | 2012-14   | .684 |
| 7.  | Chris Rusin       | 2006-09   | .677 |
| 8.  | Brian Reed        | 1991-94   | .667 |
| 9.  | Josh Paxton       | 1997-2000 | .654 |
| 10. | Doug Sutton       | 1986-88   | .643 |
| 11. | Kyle Cody         | 2013-16   | .611 |
| 12. | Jay Ray           | 1982-85   | .632 |
| 13. | Corey Littrell    | 2011-13   | .618 |
| 14. | Kalen Gibson      | 2002-04   | .600 |
| 15. | Matthew Coleman   | 1986-89   | .595 |
|     |                   |           |      |
| Ap  | pearances         |           |      |
| 1.  | Lorhn Frazier     | 1990-93   | 104  |
| 2.  | Brock Baber       | 2005-08   | 98   |
| 3.  | Josh Paxton       | 1997-2000 | 92   |
| 4.  | Jon Hooker        | 1998-01   | 82   |
| 5.  | Andrew Albers     | 2005-08   | 81   |
|     | Walter Wijas      | 2010-13   | 81   |
| 7.  | Aaron Tennyson    | 2003-06   | 77   |
| 8.  | Scott Smith       | 1990-93   | 73   |
| 9.  | Adam Shadburne    | 1993-96   | 71   |
| 10. | Scott Wade        | 2000-03   | 70   |
|     | Brian Reed        | 1991-94   | 70   |
|     |                   |           |      |

| _     |         |
|-------|---------|
| Games | Started |

13. Craig Snipp

Trevor Gott

| 1.  | Scott Wade      | 2000-03   | 60 |
|-----|-----------------|-----------|----|
| 2.  | Scott Smith     | 1990-93   | 49 |
| 3.  | Brandon Webb    | 1998-2000 | 46 |
| 4.  | Chris Rusin     | 2006-09   | 45 |
|     | Greg Dombrowski | 2005-08   | 45 |
|     | Paul Kilgus     | 1981-84   | 45 |
| 7.  | Corey Littrell  | 2011-13   | 43 |
| 8.  | Taylor Rogers   | 2010-12   | 42 |
|     | Kyle Cody       | 2013-16   | 42 |
| 10. | Jay Ray         | 1982-85   | 40 |
|     | Scott Downs     | 1995-97   | 40 |
| 12. | Tom Deller      | 1986-89   | 39 |
|     | Matthew Coleman | 1986-89   | 39 |
| 14. | Rob Corrado     | 2000-02   | 37 |
|     | Vince Tyra      | 1985-88   | 37 |
|     |                 |           |    |

2011-13

2003-06

69

68

### **Complete Games**

| CUI | ubiere aawes  | 1       |    |
|-----|---------------|---------|----|
| 1.  | Paul Kilgus   | 1981-84 | 18 |
| 2.  | Jay Ray       | 1982-85 | 17 |
| 3.  | Brandenburg   | 1989-90 | 15 |
| 4.  | Rodney Bolton | 1989-90 | 14 |
| 5.  | Scott Downs   | 1995-97 | 13 |
|     | Scott Smith   | 1990-93 | 13 |
| 7.  | Joe Georger   | 1979    | 11 |
| 8.  | Doug Sutton   | 1986-88 | 9  |
|     | Jeff Parrett  | 1980-83 | 9  |
| 10. | Chris Rusin   | 2006-09 | 8  |
|     | Scott Wade    | 2000-03 | 8  |
|     |               |         |    |

### Saves

| Trevor Gott    | 2011-13                                                                                                                                                                                       | 23                                                                                                                                                                                                                                                                                                                                                                                                                                                                                                                                                                                   |
|----------------|-----------------------------------------------------------------------------------------------------------------------------------------------------------------------------------------------|--------------------------------------------------------------------------------------------------------------------------------------------------------------------------------------------------------------------------------------------------------------------------------------------------------------------------------------------------------------------------------------------------------------------------------------------------------------------------------------------------------------------------------------------------------------------------------------|
| Lorhn Frazier  | 1990-93                                                                                                                                                                                       | 15                                                                                                                                                                                                                                                                                                                                                                                                                                                                                                                                                                                   |
| Paul Morse     | 1993-94                                                                                                                                                                                       | 13                                                                                                                                                                                                                                                                                                                                                                                                                                                                                                                                                                                   |
| Andrew Albers  | 2005-08                                                                                                                                                                                       | 12                                                                                                                                                                                                                                                                                                                                                                                                                                                                                                                                                                                   |
| Brock Baber    | 2005-08                                                                                                                                                                                       | 11                                                                                                                                                                                                                                                                                                                                                                                                                                                                                                                                                                                   |
| Jon Hooker     | 1998-01                                                                                                                                                                                       | 11                                                                                                                                                                                                                                                                                                                                                                                                                                                                                                                                                                                   |
| David Voit     | 1986-88                                                                                                                                                                                       | 11                                                                                                                                                                                                                                                                                                                                                                                                                                                                                                                                                                                   |
| Jack Savage    | 1983-85                                                                                                                                                                                       | 10                                                                                                                                                                                                                                                                                                                                                                                                                                                                                                                                                                                   |
| Alex Phillips  | 2011-12                                                                                                                                                                                       | 10                                                                                                                                                                                                                                                                                                                                                                                                                                                                                                                                                                                   |
| Spencer Jack   | 2014-15                                                                                                                                                                                       | 9                                                                                                                                                                                                                                                                                                                                                                                                                                                                                                                                                                                    |
| Sean Hjelle    | 2016-                                                                                                                                                                                         | 8                                                                                                                                                                                                                                                                                                                                                                                                                                                                                                                                                                                    |
| Braden Kapteyn | 2009-11                                                                                                                                                                                       | 8                                                                                                                                                                                                                                                                                                                                                                                                                                                                                                                                                                                    |
| Aaron Lovett   | 2007-08                                                                                                                                                                                       | 8                                                                                                                                                                                                                                                                                                                                                                                                                                                                                                                                                                                    |
| Adam Shadburne | 1993-96                                                                                                                                                                                       | 8                                                                                                                                                                                                                                                                                                                                                                                                                                                                                                                                                                                    |
| Matt Little    | 2010                                                                                                                                                                                          | 7                                                                                                                                                                                                                                                                                                                                                                                                                                                                                                                                                                                    |
| Tom Deller     | 1986-89                                                                                                                                                                                       | 7                                                                                                                                                                                                                                                                                                                                                                                                                                                                                                                                                                                    |
| Breck Price    | 1999-2000                                                                                                                                                                                     | 7                                                                                                                                                                                                                                                                                                                                                                                                                                                                                                                                                                                    |
|                | Lorhn Frazier Paul Morse Andrew Albers Brock Baber Jon Hooker David Voit Jack Savage Alex Phillips Spencer Jack Sean Hjelle Braden Kapteyn Aaron Lovett Adam Shadburne Matt Little Tom Deller | Lorhn Frazier         1990-93           Paul Morse         1993-94           Andrew Albers         2005-08           Brock Baber         2005-08           Jon Hooker         1998-01           David Voit         1986-88           Jack Savage         1983-85           Alex Phillips         2011-12           Spencer Jack         2014-15           Sean Hjelle         2016-           Braden Kapteyn         2009-11           Aaron Lovett         2007-08           Adam Shadburne         1993-96           Matt Little         2010           Tom Deller         1986-89 |

### **Innings** pitched

| 1.  | Scott Wade      | 2000-03   | 357     |
|-----|-----------------|-----------|---------|
| 2.  | Scott Smith     | 1990-93   | 344 1/3 |
| 3.  | Chris Rusin     | 2006-09   | 302 1/3 |
|     | Paul Kilgus     | 1981-84   | 300 1/3 |
| 5.  | Jay Ray         | 1982-85   | 298     |
| 6.  | Greg Dombrowski | 2005-08   | 282     |
| 7.  | Brandon Webb    | 1998-2000 | 277 2/3 |
| 8.  | Tom Deller      | 1986-89   | 261 2/3 |
|     | Corey Littrell  | 2011-13   | 261 2/3 |
| 9.  | Scott Downs     | 1995-97   | 260     |
| 10. | Lorhn Frazier   | 1990-93   | 251     |
| 11. | Taylor Rogers   | 2010-12   | 249 1/3 |
| 12. | Matthew Coleman | 1986-89   | 248 1/3 |
| 13. | AJ Reed         | 2012-14   | 248     |
| 14. | Craig Snipp     | 2003-06   | 247 1/3 |
| 15. | Kyle Cody       | 2013-16   | 245     |
|     |                 |           |         |

### Hits/9 innings

| 1.  | Jeff Keener       | 1980-81 | 5.11 |
|-----|-------------------|---------|------|
| 2.  | Tim Brandenburg   | 1979-80 | 7.42 |
| 3.  | Chris Carroll     | 1982-85 | 7.43 |
| 4.  | Dustin Beggs      | 2015-16 | 7.48 |
| 5.  | David Voit        | 1986-88 | 7.57 |
| 6.  | Jack Savage       | 1983-85 | 7.94 |
| 7.  | Wm. VanLandingham | 1989-91 | 7.97 |
| 8.  | Paul Morse        | 1993-94 | 8.05 |
| 9.  | Alex Meyer        | 2009-11 | 8.10 |
| 10. | Joe Georger       | 1979    | 8.22 |
| 11. | Brian Reed        | 1991-94 | 8.28 |
| 12. | Steve Culkar      | 1986-87 | 8.42 |
|     |                   |         |      |

### Walks

| Jeff Parrett     | 1980-83                                                                                                          | 169                                                                                                                                                                                                                                                                                                                                                |
|------------------|------------------------------------------------------------------------------------------------------------------|----------------------------------------------------------------------------------------------------------------------------------------------------------------------------------------------------------------------------------------------------------------------------------------------------------------------------------------------------|
| Tom Deller       | 1986-89                                                                                                          | 160                                                                                                                                                                                                                                                                                                                                                |
| Greg Reid        | 1994-97                                                                                                          | 153                                                                                                                                                                                                                                                                                                                                                |
| Paul Kilgus      | 1981-84                                                                                                          | 139                                                                                                                                                                                                                                                                                                                                                |
| Vince Tyra       | 1985-88                                                                                                          | 138                                                                                                                                                                                                                                                                                                                                                |
| Rodney Henderson | 1990-92                                                                                                          | 135                                                                                                                                                                                                                                                                                                                                                |
| Matthew Coleman  | 1986-89                                                                                                          | 132                                                                                                                                                                                                                                                                                                                                                |
| Doug Sutton      | 1986-88                                                                                                          | 129                                                                                                                                                                                                                                                                                                                                                |
| Alex Meyer       | 2009-11                                                                                                          | 127                                                                                                                                                                                                                                                                                                                                                |
| Brandon Webb     | 1998-2000                                                                                                        | 120                                                                                                                                                                                                                                                                                                                                                |
| Jay Ray          | 1982-85                                                                                                          | 120                                                                                                                                                                                                                                                                                                                                                |
|                  | Tom Deller Greg Reid Paul Kilgus Vince Tyra Rodney Henderson Matthew Coleman Doug Sutton Alex Meyer Brandon Webb | Tom Deller         1986-89           Greg Reid         1994-97           Paul Kilgus         1981-84           Vince Tyra         1985-88           Rodney Henderson         1990-92           Matthew Coleman         1986-89           Doug Sutton         1986-88           Alex Meyer         2009-11           Brandon Webb         1998-2000 |

### Strikeouts

| 1.  | Scott Downs    | 1995-97   | 293 |
|-----|----------------|-----------|-----|
| 2.  | Chris Rusin    | 2006-09   | 274 |
| 3.  | Brian Reed     | 1991-94   | 271 |
| 4.  | Brandon Webb   | 1998-2000 | 259 |
| 5.  | Alex Meyer     | 2009-11   | 253 |
| 6.  | Scott Smith    | 1990-93   | 242 |
| 7.  | Joe Blanton    | 2000-02   | 231 |
| 8.  | Scott Wade     | 2000-03   | 227 |
| 9.  | Corey Littrell | 2011-13   | 215 |
| 10. | Rodney Bolton  | 1989-90   | 206 |
| 11. | Craig Snipp    | 2003-06   | 203 |
| 12. | Lorhn Frazier  | 1990-93   | 202 |
| 13. | Tom Deller     | 1986-89   | 199 |
|     |                |           |     |

### Hit Batsmen

| 1.  | Brandon Webb    | 1998-2000 | 39 |
|-----|-----------------|-----------|----|
| 2.  | Craig Snipp     | 2003-06   | 30 |
| 3.  | Brian Reed      | 1991-94   | 28 |
| 4.  | Alex Meyer      | 2009-11   | 27 |
|     | Scott Smith     | 1990-93   | 27 |
| 6.  | Greg Dombrowski | 2005-08   | 26 |
| 7.  | Chris Rusin     | 2006-09   | 24 |
| 8.  | Andrew Albers   | 2005-08   | 23 |
|     | Scott Wade      | 2000-03   | 23 |
| 10. | Braden Kapteyn  | 2009-11   | 22 |
|     | Josh Paxton     | 1997-2000 | 22 |
| 12. | Tom Deller      | 1986-89   | 21 |
|     | Lorhn Frazier   | 1990-93   | 21 |
|     | Mark Michael    | 2000-01   | 21 |
|     | Rob Corrado     | 2000-02   | 21 |
|     |                 |           |    |

### **BOLD-Active Player**







## **TEAM RECORDS**

| Longest | Winning | Streaks |
|---------|---------|---------|
|         |         |         |

| Rk _ | Games | Year                          |
|------|-------|-------------------------------|
| 1.   | 22    | 2012                          |
| 2.   | 19    | 2008                          |
|      | 19    | 2007                          |
| 4.   | 15    | 2000                          |
| 5.   | 13    | 1992                          |
| 6.   | 11    | 1959-60                       |
| 7.   | 10    | 1996                          |
|      | 10    | 1990                          |
|      | 10    | 1986-87                       |
|      | 10    | 1965                          |
|      | 10    | 1961                          |
|      | 10    | 1911                          |
| 13.  | 9     | six times (most recent, 2016) |

### **Most Runs Scored**

| Rk  | Opponent          | Date      | Runs |
|-----|-------------------|-----------|------|
| 1.  | Eastern Kentucky  | 1978      | 30   |
| 2.  | Tennessee-Martin  | 2007      | 27   |
| 3.  | Marshall          | 4/9/1996  | 26   |
| 4.  | Cincinnati        | 3/24/1983 | 25   |
| 5.  | Vanderbilt        | 5/2/1993  | 24   |
|     | Southern Illinois | 4/14/1992 | 24   |
|     | Centre            | 4/10/1965 | 24   |
|     | Transylvania      | 4/26/1960 | 24   |
|     | Xavier            | 5/16/1939 | 24   |
| 10. | Tennessee Tech    | 4/4/2001  | 23   |
|     | Morehead State    | 4/6/1984  | 23   |
|     | Eastern Kentucky  | 1977      | 23   |

## **SEASON RECORDS** (SINCE 1979)

| Batting          |      |      |
|------------------|------|------|
| Average          | .321 | 1988 |
| At bats          | 2193 | 2014 |
| Runs             | 510  | 2008 |
| Hits             | 687  | 1988 |
| Doubles          | 152  | 2008 |
| Triples          | 22   | 2007 |
| Home runs        | 110  | 1994 |
| RBI              | 461  | 2008 |
| Total bases      | 1129 | 1994 |
| Slugging pct.    | .549 | 1994 |
| Walks            | 337  | 2006 |
| Hit by pitch     | 109  | 2014 |
| Strikeouts       | 490  | 1995 |
| On-base pct.     | .444 | 1991 |
| Sacrifice flies  | 38   | 2008 |
| Sacrifice hits   | 75   | 2008 |
| Stolen bases     | 142  | 1996 |
| Steal attempts   | 199  | 1996 |
|                  |      |      |
| man and a second |      |      |

### Longest Losing Streaks

| Longest Losing Streaks |       |         |  |
|------------------------|-------|---------|--|
| Rk                     | Games | Years   |  |
| 1.                     | 16    | 1955-56 |  |
| 2.                     | 13    | 1956    |  |
|                        | 13    | 1957    |  |
| 4.                     | 12    | 2002    |  |
| 5.                     | 11    | 1934-39 |  |
| 6.                     | 9     | 1992-93 |  |
|                        | 9     | 1946-47 |  |
| 8.                     | 8     | 2004    |  |
|                        | 8     | 1998-99 |  |
|                        | 8     | 1990    |  |
|                        | 8     | 1925    |  |
|                        |       |         |  |

### **Largest Margin of Victory**

| zargest margin or tretory |                  |           |            |
|---------------------------|------------------|-----------|------------|
| Rk                        | Opponent         | Date      | Margin     |
| 1.                        | Tennessee-Martin | 3/10/2007 | 27 (27-0)  |
| 2.                        | Cincinnati       | 3/24/1983 | 25 (25-0)  |
| 3.                        | Centre           | 4/10/1965 | 24 (24-0)  |
| 4.                        | Tennessee Tech   | 4/4/2001  | 21 (23-2)  |
|                           | Marshall         | 4/9/1996  | 21 (26-5)  |
|                           | Transylvania     | 4/26/1960 | 21 (24-3)  |
|                           | Eastern Normal   | 5/12/1928 | 21 (21-0)  |
| 8.                        | Georgia State    | 3/16/1971 | 20 (22-2)  |
|                           | Cincinnati       | 3/30/1907 | 20 (22-2)  |
| 10.                       | Eastern Kentucky | 1978      | 19 (30-11) |
|                           | Georgetown Coll. | 4/27/1946 | 19 (19-0)  |
|                           | Georgetown Coll. | 5/13/1912 | 19 (22-3)  |
|                           |                  |           |            |

### **Consecutive Games Without Being** Shutout

| Jilac | but   |         |
|-------|-------|---------|
| Rk    | Games | Years   |
| 1.    | 124   | 1997-99 |
| 2.    | 105   | 2003-05 |
| 3.    | 94    | 1993-95 |
|       | 94    | 1958-62 |
| 5.    | 85    | 1903-08 |
| 6.    | 82    | 2015-16 |
| 7.    | 74    | 1995-96 |
| 8.    | 64    | 1983-84 |
| 9.    | 56    | 1978-80 |
|       | 56    | 1989-90 |

| Pitching             |      |      |
|----------------------|------|------|
| Earned-run avg.      | 3.37 | 1983 |
| Complete games       | 20   | 1979 |
| Shutouts             | 5    | 2000 |
|                      | 5    | 1979 |
| Saves                | 22   | 2012 |
| Innings pitched      | 570  | 2012 |
| Hits Allowed         | 299  | 1983 |
| Runs Allowed         | 163  | 1983 |
| Earned Runs          | 124  | 1983 |
| Walks                | 140  | 2006 |
| Strikeouts           | 523  | 2009 |
| Doubles              | 73   | 2006 |
| Triples              | 4    | 2007 |
| Home runs            | 31   | 2006 |
| Batting avg. against | .254 | 2016 |
| Wild pitches         | 26   | 2005 |
| Hit batsmen          | 34   | 1988 |
| Balks                | 0    | 1995 |
|                      |      |      |
| Fielding             |      |      |

1710

797

60

.976

**Putouts** Assists

Errors Fielding pct.

The 2012 team won a school-record 22 consecutive games to start the season on the way to a 45-win campaign.

2012

2006

1980

2012

## **UK AWARDS AND HONORS**

### **Dick Howser Trophy**

2014 AJ Reed, LHP/1B

### USA Baseball Golden Spikes Award

2014 AJ Reed, LHP/1B

### Baseball America College Player of the Year

2014 AJ Reed, LHP/1B

## John Olerud Two-Way Player of the Year

2014 AJ Reed, LHP/1B

## Collegiate Baseball NCAA

Player of the Year

2014 AJ Reed, LHP/1B

## Perfect Game National Player of the Year

2014 AJ Reed, LHP/1B

## ABCA National Player of the Year

2014 AJ Reed, LHP/1B

## SEC Male Athlete of the Year

2014 AJ Reed, LHP/1B

### **SEC Player of the Year**

| 2006 | Ryan Strieby, 1B |  |
|------|------------------|--|
| 2014 | AJ Reed, LHP/1B  |  |

### **All-America**

| 1949 | Dom Fucci, C        |
|------|---------------------|
| 1961 | Dickie Parsons, SS  |
| 1976 | Jimmy Sherrill, OF  |
| 1981 | Jeff Keener, OF     |
| 1987 | Terry Shumpert, 2B  |
| 1988 | Chris Estep, OF     |
| 1991 | Rick Norton, 3B     |
| 1991 | Mike Harris, 1B     |
| 1993 | Brad Hindersman, DH |
| 1994 | Jeff Abbott, OF     |
| 1996 | Chad Green, OF      |
| 1999 | John Wilson, C      |
| 2006 | Ryan Strieby, 1B    |
|      |                     |

| 2007 | Sean Coughlin, C   |  |
|------|--------------------|--|
| 2008 | Sawyer Carroll, OF |  |
| 2008 | Collin Cowgill, OF |  |
| 2014 | A.I.Reed I.HP/1B   |  |

### Honorable Mention All-America

| 1973 | Gerald Belcher   |
|------|------------------|
| 1973 | Sonny Denniston  |
| 1973 | Jimmy Hall       |
| 1973 | Ed McCaw         |
| 1974 | Billy Fouch      |
| 1974 | Darrell Saunders |
| 1974 | John Koenen      |
| 1974 | Ed McCaw         |
| 1976 | Mike Moore       |
| 1976 | Chuck Long       |
| 1977 | Chuck Long       |
| 1979 | Tom Hatfield     |
| 1979 | Kerry Jolly      |
| 1980 | Bob Silvanik     |
| 1980 | Kirk Swigert     |
| 1983 | Dan Whelan       |
| 1996 | Paul Blandford   |
|      |                  |

### Freshman All-America

| 2008 | Chris Wade, SS     |  |
|------|--------------------|--|
| 2012 | Austin Cousino, CF |  |
| 2012 | AJ Reed, LHP/1B    |  |
| 2016 | Sean Hjelle, RHP   |  |
| 2016 | Justin Lewis, RHP  |  |

### First-Team All-SEC

| 1951 | Frank Ramsey, OF     |
|------|----------------------|
| 1952 | Frank Ramsey, OF     |
| 1952 | Charles Keller, 1B   |
| 1953 | Frank Ramsey, OF     |
| 1954 | Miles Willard, SS    |
| 1959 | Dickie Parsons, SS   |
| 1959 | Jerry Sharp, P       |
| 1961 | Dickie Parsons, SS   |
| 1961 | Charlie Loyd, P      |
| 1965 | Randy Embry, 3B      |
| 1965 | Jim Monin, UT        |
| 1966 | Pete Fritsch, C      |
| 1967 | Ron Hicks, C         |
| 1970 | Steve Tingle, 3B     |
| 1971 | Derek Bryant, OF     |
| 1972 | Jim Lett, 3B         |
| 1972 | Derek Bryant, OF     |
| 1973 | Jim Lett, 3B         |
| 1973 | Derek Bryant, OF     |
| 1974 | Marvis Foley, 1B     |
| 1974 | Gerald Belcher, OF   |
| 1975 | Marvis Foley, C      |
| 1975 | Ed McCaw, P          |
| 1976 | Darrell Saunders, OF |
|      |                      |

### **TEAM USA MEMBERS**







In 2016, 1B/OF Evan White became the fourth Kentucky baseball player to wear the Stars and Stripes, playing for the United States Collegiate National Team. White started 15 of 19 games against international competition as the team's primary first baseman.

In 1996, Chad Green represented the US in the Olympic Games, and, in 1999, John Wilson traveled throughout the US and Japan as a national team member. Former UK stars Collin Cowgill and John Shelby also participated in training with Team USA. In 2012, Austin Cousino led USA in hitting while pacing the club to the bronze madal during Honkbal Week in the Netherlands.

Former head coach Gary Henderson served as the pitching coach for the 2015 team, coached by St. John's Ed Blankenmeyer.

| 1976 | Bill Fouch, OF      |
|------|---------------------|
| 1976 | LeRoy Rabbins, DH   |
| 1976 | John Koenen, C      |
| 1977 | Jimmy Shefrill, OF  |
| 1979 | Joe Georger, P      |
| 1979 | Chuck Long, 2B      |
| 1980 | Danny Pototsky, UT  |
| 1981 | Jeff Keener, P      |
| 1981 | Bill Sandry, 1B     |
| 1982 | Mike Botkin, OF     |
| 1983 | Brandt Ely, UT      |
| 1984 | Randy Clark, DH     |
| 1986 | Terry Shumpert, 2B  |
| 1987 | Terry Shumpert, 2B  |
| 1988 | Robbie Buchanan, C  |
| 1988 | Billy White, SS     |
| 1989 | Mark Blythe, OF     |
| 1991 | Rick Norton, C      |
| 1991 | Mike Harris, 1B     |
| 1993 | Brad Hindersman, DH |
| 1994 | Jeff Abbott, OF     |

| 1995 | Todd Young, C       |   |
|------|---------------------|---|
| 1996 | Chad Green, OF      | _ |
| 1997 | Scott Downs, P      |   |
| 2006 | Ryan Strieby, 1B    |   |
| 2008 | Sawyer Carroll, OF  |   |
| 2008 | Collin Cowgill, OF  |   |
| 2008 | Ryan Wilkes, 2B     |   |
| 2008 | Chris Rusin, SP     |   |
| 2011 | Thomas McCarthy, 3B |   |
| 2013 | AJ Reed, DH         |   |
| 2014 | AJ Reed, DH         |   |
| 2014 | Ka'ai Tom, OF       |   |
| 2015 | JaVon Shelby, 2B    |   |
|      |                     |   |

### Second-Team All-SEC

| 1986 | Clint Arnold, OF   |  |
|------|--------------------|--|
| 1987 | Mitch Knox, 1B     |  |
| 1987 | Matthew Coleman, P |  |
| 1988 | Vince Castaldo, 2B |  |





| 1989 | Mike Harris, 1B     |
|------|---------------------|
| 1990 | Mike Harris, 1B     |
| 1990 | Rod Bolton, P       |
| 1990 | Darin Rieman, 2B    |
| 1991 | Manny Cervantes, DH |
| 1992 | Jeff Abbott, CF     |
| 1992 | Brad Hindersman, DH |
| 1993 | Eddie Brooks, 2B    |
| 1993 | Billy Thompson, C   |
| 1995 | Chad Green, OF      |
| 1999 | John Wilson, C      |
| 2000 | John Wilson, C      |
| 2005 | John Shelby, 2B     |
| 2006 | Sean Coughlin, C    |
| 2006 | John Shelby, 2B     |
| 2009 | Chris Bisson, 2B    |
| 2009 | Chris Wade, SS      |
| 2010 | Chris Bisson, 2B    |
| 2011 | Alex Meyer, SP      |
| 2011 | Chad Wright, OF     |
| 2012 | Austin Cousino, OF  |
| 2012 | Corey Littrell, SP  |
| 2012 | Luke Maile, C       |
| 2014 | Max Kuhn, 3B        |
| 2015 | Kyle Barrett, OF    |
| 2016 | Evan White, 1B      |

### All-SEC Eastern Division

| DIVISI      | UII                    |
|-------------|------------------------|
| (chosen fro | om 1961-85 by coaches) |
| 1961        | Dickie Parsons, SS     |
| 1961        | Allen Feldhaus, C      |
| 1961        | Charlie Loyd, P        |
| 1963        | Cotton Nash, IB        |
| 1964        | Jim Monin, UT          |
| 1964        | Steve Calloway, P      |
| 1965        | Randy Embry, 3B        |
| 1965        | Jim Monin, SS          |
| 1965        | Pete Fritsch, C        |
| 1965        | Kenny Lewis, P         |
| 1966        | Pete Fritsch, C        |
| 1967        | Ron Hicks, C           |
| 1968        | Rick Anderson, UT      |
| 1970        | Steve Tingle, 3B       |
| 1971        | Derek Bryant, OF       |
| 1971        | Dave Bait, OF          |
| 1972        | Derek Bryant, OF       |
| 1972        | Jim Lett, 3B           |
| 1972        | Roger Webb, UT         |
| 1973        | Derek Bryant, OF       |
| 1973        | Marvis Foley, 1B       |
| 1973        | Sonny Denniston, 2B    |
| 1973        | Gerald Belcher, OF     |
| 1974        | Marvis Foley, C        |
| 1974        | Sonny Denniston, 2B    |
| 1974        | Gerald Belcher, OF     |
| 1975        | Marvis Foley, C        |
| 1975        | LeRoy Robbins, 1B      |
| 1975        | Ed McCaw, P            |
| 1976        | LeRoy Robbins, DH      |
| 1976        | Darrell Saunders, OF   |
|             |                        |

| 1976 | Billy Fouch, OF    |
|------|--------------------|
| 1976 | John Koenen, C     |
| 1976 | Tim Graven, P      |
| 1977 | LeRoy Robbins, DH  |
| 1977 | Jim Sherrill, OF   |
| 1977 | Steve Pewitt, P    |
| 1978 | Mike Moore, DH     |
| 1979 | Steve Roberts, UT  |
| 1979 | Joe Georger, P     |
| 1979 | Chuck Long, 28     |
| 1980 | Danny Pototsky, 28 |
| 1980 | Jeff Keener, P     |
| 1980 | Greg Ryle, C       |
| 1981 | Jeff Keener, P     |
| 1981 | Bill Sandry, IB    |
| 1981 | Jeff Shartzer, 3B  |
| 1981 | Mike Botkin, OF    |
| 1982 | Mike Botkin, OF    |
| 1983 | Brandt Ely, UT     |
| 1983 | Jay Ray, P         |
| 1984 | Randy Clark, IB    |
| 1984 | Mike Agnich, OF    |
| 1984 | Dan Sehlhorst, C   |
| 1985 | Randy Clark, 1B    |
|      |                    |

### Freshman All-SEC

|      | illiali Ali JEC    |  |
|------|--------------------|--|
| 2005 | Antone DeJesus, OF |  |
| 2005 | Ryan Wilkes, 2B    |  |
| 2012 | Austin Cousino, OF |  |
| 2012 | AJ Reed, DH        |  |
| 2012 | AJ Reed, 1B        |  |
| 2013 | Kyle Barrett, OF   |  |
| 2013 | Greg Fettes, C     |  |
| 2014 | JaVon Shelby, 2B   |  |
| 2015 | Evan White, 1B     |  |
| 2016 | Sean Hjelle, RHP   |  |

### **All-SEC Defensive** Team

| 2012 | Austin Cousino, OF |  |
|------|--------------------|--|
| 2013 | Austin Cousino, OF |  |
| 2014 | Austin Cousino, OF |  |
| 2015 | Evan White, 1B     |  |
| 2016 | Dustin Beggs, RHP  |  |
| 2016 | Evan White, 1B     |  |

### **All-SEC Tournament**

| 1981 | Danny Pototsky, 2B   |  |
|------|----------------------|--|
| 1981 | Mike Botkin, OF      |  |
| 1981 | Greg Ryle, C         |  |
| 1981 | Jeff Keener, P (MVP) |  |
| 1987 | Terry Shumpert, 2B   |  |
| 1988 | Vince Castaldo, 2B   |  |
| 1988 | Darin Rieman, 3B     |  |
| 1996 | Chad Green, OF       |  |
| 1996 | Travis Hayes, 3B     |  |
| 2008 | Sawyer Carroll, OF   |  |
| 2008 | Chris McClendon, 3B  |  |
| 2012 | Thomas McCarthy, 3B  |  |

### **All-SEC Tournament Eastern Division**

| (1993-95) |                     |
|-----------|---------------------|
| 1993      | Matt Bragga, OF     |
| 1993      | Brad Hindersman, DH |
| 1993      | Jeff Michael, SS    |
| 1993      | Tom Thaemert, OF    |
| 1994      | Jeff Abbott, OF     |
| 1995      | Chad Green, OF      |
| 1995      | Todd Young, C       |

### **Rawlings Gold Glove**

|      | _                  |  |
|------|--------------------|--|
| 2008 | Ryan Wilkes, 2B    |  |
| 2012 | Corey Littrell, SP |  |
| 2013 | Austin Cousino, OF |  |
| 2014 | Austin Cousino, OF |  |
| 2016 | Dustin Beggs, RHP  |  |
| 2016 | Evan White, 1B     |  |

### **ABCA All-South Region**

| 2002 | Joe Blanton, P     |
|------|--------------------|
| 2005 | John Shelby, 2B    |
| 2006 | Sean Coughlin, C   |
| 2006 | Ryan Strieby, 1B   |
| 2006 | John Shelby, 2B    |
| 2006 | Collin Cowgill, OF |
| 2006 | Greg Dombrowski, P |
| 2007 | Sean Coughlin, C   |
| 2008 | Sawyer Carroll, OF |
| 2008 | Collin Cowgill, OF |
| 2008 | Ryan Wilkes, 2B    |
| 2014 | AJ Reed, DH        |
| 2014 | Max Kuhn, 3B       |
|      |                    |

## **U.S. Olympic Team** 1996 Chad Green, OF

### **U.S. National Team**

| 1999 | John Wilson, C              |
|------|-----------------------------|
| 2005 | John Cohen, Asst. Coach     |
| 2012 | Austin Cousino, OF          |
| 2013 | Austin Cousino, OF          |
| 2015 | Gary Henderson, Asst. Coach |
| 2015 | Brent Ingram, Press Officer |
| 2016 | Evan White, 1B              |

### **GTE Academic All-Americans**

| First Team           |  |  |
|----------------------|--|--|
| LeRoy Robbins, DH    |  |  |
| Andy Green, 2B       |  |  |
| Second Team          |  |  |
| Darrell Saunders, OF |  |  |
| LeRoy Robbins, OF    |  |  |
| Third Team           |  |  |
| Mark Blythe, OF      |  |  |
|                      |  |  |

### Academic **All-American**

| 2006 | Collin Cowgill |  |
|------|----------------|--|
| 2008 | Collin Cowgill |  |
| 2014 | Austin Cousino |  |
| 2016 | Dustin Beggs   |  |

### **Academic All-SEC**

| (chosen from 1971-83) |                  |  |
|-----------------------|------------------|--|
| 1974                  | Sonny Denniston  |  |
| 1975                  | Ed McCaw         |  |
| 1976                  | Ed McCaw         |  |
| 1976                  | Randy Gipson     |  |
| 1976                  | Jimmy Shefrill   |  |
| 1976                  | Billy Fouch      |  |
| 1976                  | Darrell Saunders |  |
| 1976                  | LeRoy Robbins    |  |
| 1976                  | Steve Pewitt     |  |
| 1977                  | Randy Gipson     |  |
| 1977                  | LeRoy Robbins    |  |
| 1977                  | Steve Pewitt     |  |
| 1979                  | Randy Gipson     |  |
| 1979                  | Chuck Long       |  |
| 1979                  | Jim Leopold      |  |
| 1979                  | Steve Vogel      |  |
| 1980                  | Tom Hatfield     |  |
| 1980                  | James Leopold    |  |
| 1980                  | Steve Vogel      |  |
| 1980                  | Jeff Keener      |  |
| 1981                  | Jeff Shartzer    |  |
| 1981                  | Tom Hatfield     |  |
| 1981                  | Jeff Keener      |  |
| 1982                  | Bill Barker      |  |
| 1983                  | Ken Jackson      |  |

### **SEC Academic** Honor Roll

| HONO      | r Koli        |   |
|-----------|---------------|---|
| (chosen s | since 1984)   |   |
| 1984      | Chris Carroll |   |
|           | Tim Feger     |   |
|           | Dan Whelan    |   |
| 1986      | Mark Blythe   |   |
|           | Scott Weakley |   |
|           | Alan Yankey   |   |
| 1987      | Mark Blythe   |   |
| 1988      | Mark Blythe   |   |
|           | Jim Dill      |   |
|           | Roger Gum     |   |
|           | John Hampton  |   |
|           | Billy White   |   |
|           | Bruce Wise    |   |
| 1989      | Mark Blythe   |   |
|           | Jim Dill      |   |
|           | Roger Gum     |   |
|           | John Hampton  |   |
|           | Joe Welch     |   |
|           | Billy White   |   |
|           | Bruce Wise    |   |
| 1990      | Paul Corum    |   |
|           | Mike Harris   | _ |
|           | Darin Rieman  |   |





|      | Tom Robeson      |
|------|------------------|
| 1991 | Paul Corum       |
|      | Blake Feeney     |
|      | Tom Froning      |
| 1992 | Paul Corum       |
|      | Mark Etter       |
|      | Tom Froning      |
|      | Greg Mercer      |
|      | Jeff Norman      |
|      | Max Reitz        |
|      | Steve Zongor     |
| 1993 | Mark Etter       |
|      | Andy McCord      |
|      | Billy Thompson   |
| 1994 | Matt Bowles      |
|      | Mark Etter       |
|      | Brad Hindersman  |
|      | Andy McCord      |
|      | Brian Reed       |
| 1995 | Andy McCord      |
|      | Janak Talwakar   |
|      | Greg Reid        |
|      | Aaron Acuff      |
| 1996 | Janak Talwalkar  |
| 1330 | Aaron Acuff      |
| 1997 |                  |
| 1997 | Aaron Acuff      |
|      | Greg Reid        |
| 4000 | Janak Talwalkar  |
| 1998 | Andy Green       |
|      | Jeff Meade       |
|      | Josh Paxton      |
|      | Justin Sanders   |
| 1999 | Will Crumbaugh   |
|      | Andy Green       |
|      | Patrick Mahan    |
|      | Jeff Meade       |
|      | Josh Owens       |
|      | Josh Paxton      |
|      | Justin Sanders   |
| 2000 | Andy Green       |
|      | Austin Madison   |
|      | Jeff Meade       |
|      | Josh Paxton      |
|      | Jason Wolfe      |
| 2001 | Andy Green       |
|      | Jeff Meade       |
|      | Jason Wolfe      |
|      | Austin Madison   |
|      | Michael Paxton   |
| 2002 | John Gooch       |
|      | Vincent Harrison |
|      | Austin Madison   |
|      | Lance McKinster  |
|      | Seth Morris      |
|      | Brad Pickrell    |
| 2003 | Mark Fritts      |
| _000 | Mark Galvin      |
|      | Andrew Levenson  |
|      | Brad Pickrell    |
|      |                  |
|      | Gordon Tyler     |
|      | Michael Wade     |
| 0004 | Dave Waespe      |
| 2004 | Matt Fritts      |
|      | Mark Galvin      |
|      | Kalen Gibson     |
|      |                  |

|      | Casey Gilvin                  |
|------|-------------------------------|
|      | Adam Kunkel                   |
|      | Robert Levenson               |
|      | James Rose                    |
|      | Craig Snipp                   |
|      | Seth Stanley                  |
| 2005 | Brock Baber                   |
|      | Steve Deaton                  |
|      | Matt Fritts Kalen Gibson      |
|      | Billy Grace                   |
|      | Adam Revelette                |
|      | Matt Robinson                 |
|      | J.B. Schmidt                  |
| 2006 | Andrew Albers                 |
|      | Mike Brown                    |
|      | Collin Cowgill                |
|      | Greg Dombrowski               |
|      | Troy Ragle                    |
|      | Adam Revelette                |
|      | Matt Robinson                 |
|      | Tommy Warner                  |
| 2007 | Andrew Albers                 |
|      | Brock Baber                   |
|      | Sean Coughlin                 |
|      | Collin Cowgill Antone DeJesus |
|      | Greg Dombrowski               |
|      | Tyler Howe                    |
|      | Marcus Nidiffer               |
|      | Anthony Ottrando              |
|      | Troy Ragle                    |
|      | Dan Reale                     |
|      | Brian Spear                   |
|      | Tommy Warner                  |
|      | Brock Wright                  |
| 2008 | Andrew Albers                 |
|      | Brock Baber                   |
|      | Kevin Bishop                  |
|      | Sawyer Carroll Collin Cowgill |
|      | Greg Dombrowski               |
|      | Tyler Howe                    |
|      | Jonathan Huff                 |
|      | Chris McClendon               |
|      | Marcus Nidiffer               |
|      | James Paxton                  |
|      | Brian Spear                   |
|      | Brian Suerdick                |
|      | Clint Tilford                 |
|      | Tommy Warner                  |
|      | Brock Wright                  |
| 2000 | Jesse Yano                    |
| 2009 | T.J. Daugherty  Jonathan Huff |
|      | Mike Kaczmarek                |
|      | James Paxton                  |
|      | Clint Tilford                 |
|      | Chris Wade                    |
| 2010 | Taylor Black                  |
|      | Sean Bouthilette              |
|      | Andy Burns                    |
|      | T.J. Daugherty                |
|      | Cory Farris                   |
|      | Chase Greene                  |

|      | Kyle Jackson                  |
|------|-------------------------------|
|      | Mike Kaczmarek                |
|      | Braden Kapteyn                |
|      | Alex Meyer                    |
|      | Marcus Nidiffer               |
|      | Keenan Wiley                  |
|      | Chad Wright                   |
| 2011 | Brian Adams                   |
|      | T.J. Daugherty                |
|      | Braden Kapteyn Mike Kaczmarek |
|      | Sam Kidd                      |
|      | Luke Maile                    |
|      | Thomas McCarthy               |
|      | Alex Meyer                    |
|      | Alex Phillips                 |
|      | Micheal Thomas                |
|      | Tyler Townsend                |
|      | Chad Wright                   |
| 2012 | Tyler Dunaway                 |
|      | Cameron Flynn                 |
|      | Chris Garrison                |
|      | Trevor Gott                   |
|      | Jerad Grundy                  |
|      | Luke Maile                    |
|      | Thomas McCarthy               |
| -    | Tyler Raymond                 |
|      | Matt Reida                    |
|      | Walter Wijas                  |
| 2012 | Lucas Witt Thomas Bernal      |
| 2013 | Austin Cousino                |
|      | Jerad Grundy                  |
|      | Max Kuhn                      |
|      | Corey Littrell                |
|      | Sam Mahar                     |
|      | Taylor Martin                 |
|      | Paul McConkey                 |
|      | A.J. Reed                     |
|      | Matt Reida                    |
|      | Jacob Russell                 |
|      | Zach Strecker                 |
|      | Micheal Thomas                |
|      | Lucas Witt                    |
| 2014 | Zach Arnold                   |
|      | Kyle Barrett                  |
|      | Bryce Bastein                 |
|      | Thomas Bernal                 |
|      | Kyle Cody                     |
|      | Ryne Combs                    |
|      | Austin Cousino                |
|      | Dominic D'Souza               |
|      | Greg Fettes                   |
|      | Dorian Hairston               |
|      | Spencer Jack                  |
|      | Max Kuhn                      |
|      | Sam Mahar                     |
|      | Taylor Martin Andrew Nelson   |
|      | Andrew Neison AJ Reed         |
|      | Matt Reida                    |
|      | Zach Strecker                 |
|      | Zauli olieukei                |

Storm Wilson

| 2015 | Zach Arnold     |
|------|-----------------|
|      | Kyle Barrett    |
|      | Bryce Bastien   |
|      | Thomas Bernal   |
|      | Zack Brown      |
|      | Marcus Carson   |
|      | Ryne Combs      |
|      | Dylan Dwyer     |
|      | Greg Fettes     |
|      | Dorian Hairston |
|      | Connor Heady    |
|      | Spencer Jack    |
|      | Taylor Martin   |
|      | Andrew Nelson   |
|      | Blake Oyler     |
|      | Logan Salow     |
|      | Matt Snyder     |
|      | Troy Squires    |
|      | Zach Strecker   |
|      | Ka'ai Tom       |
|      | Storm Wilson    |
|      | Robert Zeigler  |
| 2016 | Zach Arnold     |
|      | Dustin Beggs    |
|      | Zack Brown      |
|      | Marcus Carson   |
|      | Kyle Cody       |
|      | Dylan Dwyer     |
|      | Marshall Gei    |
|      | Dorian Hairston |
|      | Jake Hamilton   |
|      | Connor Heady    |
|      | Zach Logue      |
|      | Riley Mahan     |
|      | Trey Miller     |
|      | Zach Pop        |
|      | Logan Salow     |
|      | Troy Squires    |
|      | Zach Strecker   |
|      | Evan White      |
|      | Bo Wilson       |
|      | Storm Wilson    |

|      | Braden Kapteyn   |
|------|------------------|
|      | Alex Meyer       |
|      | Michael Williams |
|      | Chad Wright      |
| 2010 | Jon Carlson      |
|      | Jordan Cooper    |
|      | Sam Kidd         |
|      | Luke Maile       |
|      | Walter Wijas     |
| 2011 | Dallen Reber     |
|      | Matt Reida       |
|      | Lucas Witt       |
| 2012 | Cole Evans       |
|      | Max Kuhn         |
|      | A.J. Reed        |
| 2013 | Kyle Barrett     |
|      | Kyle Cody        |
|      | Ryne Combs       |
|      | Dylan Dwyer      |
|      | Dorian Hairston  |
|      | Casey Schroeder  |
|      | Zack Storm       |
| 2014 | Zack Brown       |
|      | Marcus Carson    |
|      | Connor Heady     |
|      | JaVon Shelby     |
|      | Robert Zeigler   |
| 2015 | Dustin Beggs     |
|      | Mashall Gei      |
|      | Jacob Hamilton   |
|      | Erich Hartman    |
|      | Zach Logue       |
|      | Trey Miller      |
|      | Zach Pop         |
|      | Evan White       |
|      | Bo Wilson        |
| 2016 | Kole Cottam      |
|      | Joe Dudek        |
|      | Sean Hjelle      |
|      | Austin Keen      |
|      | Zeke Lewis       |
|      | Gunnar McNeill   |
|      | Tristan Pompey   |
|      |                  |

### SEC Freshman/ First-Year **Academic Honor** Roll

(chosen since 2005)

| 1    | ,                |
|------|------------------|
| 2005 | Andrew Albers    |
|      | Collin Cowgill   |
|      | Greg Dombrowski  |
|      | Tommy Warner     |
| 2006 | Marcus Nidiffer  |
|      | Timmy Wimsatt    |
| 2007 | James Paxton     |
|      | Michael Seaborn  |
|      | Clint Tilford    |
| 2008 | Scott Davis      |
| 2009 | Sean Bouthilette |
|      | Andy Burns       |
|      | Chase Greene     |



4/30/2006 at No. 21 Vanderbilt

W, 12-9





## **KENTUCKY VS. RANKED OPPONENTS (Since 2003)**

| 3/21/2003 vs. N | No. 11 Auburn      | L, 10-14             | 5/5/2006               | vs. No. 17 Ole Miss                    | W, 8-3       | 3/13/2009    | at No. 3 LSU           | L, 3-5           |
|-----------------|--------------------|----------------------|------------------------|----------------------------------------|--------------|--------------|------------------------|------------------|
| 3/22/2003 vs. N |                    | * *                  | 5/6/2006               | vs. No. 17 Ole Miss                    | W, 3-2       | 3/14/2009    | at No. 3 LSU           | W, 5-2 (         |
| 3/23/2003 vs. N | No. 11 Auburn      | L, 3-10              | 5/7/2006               | vs. No. 17 Ole Miss                    | W, 6-1       | 3/15/2009    | at No. 3 LSU           | L, 1-3 (7        |
| 4/4/2003 at N   |                    |                      | 5/12/2006              | vs. No. 19 Miss. State                 | W, 18-5      | 3/28/2009    | vs. No. 28 S. Carolina | L, 19-20         |
| 4/5/2003 at N   |                    | *                    | 5/13/2006              | vs. No. 19 Miss. State                 | W, 3-2       | 3/29/2009    | vs. No. 28 S. Carolina | W, 5-4           |
| 4/11/2003 at N  | Io. 23 Alabama     | L, 7-8               | 5/14/2006              | vs. No. 19 Miss. State                 | W, 10-9      | 3/30/2009    | vs. No. 28 S. Carolina | L, 2-4           |
| 4/12/2003 at N  | Vo. 23 Alabama     | W, 5-3               | 5/18/2006              | at No. 11 Georgia                      | L, 9-10      | 4/3/2009     | at No. 15 Ole Miss     | L, 3-4           |
| 4/13/2003 at N  | Io. 23 Alabama     | L, 1-4               | 5/19/2006              | at No. 11 Georgia                      | W, 8-3       | 4/4/2009     | at No. 15 Ole Miss     | L, 3-10          |
| 3/19/2004 vs. N | No. 7 Auburn       | W, 8-0               | 5/20/2006              | at No. 11 Georgia                      | L, 0-4       | 4/5/2009     | at No. 15 Ole Miss     | L, 0-8           |
| 3/20/2004 vs. N | No. 7 Auburn       | W, 4-3               | 5/24/2006              | vs. No. 9 Georgia                      | L, 10-16     | 4/11/2009    | vs. No. 3 Georgia      | L, 4-7           |
| 3/21/2004 vs. N | No. 7 Auburn       | L, 2-3 (10)          | 6/3/2006               | vs. No. 15 Notre Dame                  | W, 10-4      | 4/11/2009    | vs. No. 3 Georgia      | L, 4-7           |
| 3/26/2004 vs. N | No. 14 Florida     | L, 4-8               | 6/4/2006               | vs. No. 23 COC                         | L, 4-7       | 4/12/2009    | vs. No. 3 Georgia      | L, 4-5           |
| 3/27/2004 vs. N | No. 14 Florida     | L, 6-17              | 3/16/2007              | vs. No. 9 Arkansas                     | L, 2-10      | 4/24/2009    | at No. 21 Alabama      | L, 6-11          |
| 3/28/2004 vs. N | No. 14 Florida     | L, 1-8               | 3/17/2007              | vs. No. 9 Arkansas                     | W, 7-5       | 4/25/2009    | at No. 21 Alabama      | W, 11-1          |
| 4/2/2004 at N   |                    |                      | 3/18/2007              | vs. No. 9 Arkansas                     | L, 5-14      | 4/26/2009    | at No. 21 Alabama      | L, 2-3           |
| 4/3/2004 at N   |                    |                      | 4/13/2007              | vs. No. 1 Vanderbilt                   | L, 8-10 (12) | 5/14/2009    | at No. 11 Florida      | L, 3-10          |
|                 |                    |                      |                        | vs. No. 1 Vanderbilt                   | L, 4-9       | 5/15/2009    | at No. 11 Florida      | W, 8-7           |
| 4/16/2004 vs. N |                    |                      |                        | vs. No. 1 Vanderbilt                   | W, 8-6 (7)   |              | at No. 11 Florida      | L, 9-13          |
| 4/27/2004 vs. N |                    |                      |                        | at No. 8 S. Carolina                   | L, 1-8       |              | at No. 12 C. Carolina  | W, 3-2           |
| 4/18/2004 vs. N |                    |                      |                        | at No. 8 S. Carolina                   | W, 8-4       |              | vs. No. 19 Ole Miss    | L, 0-9           |
|                 |                    |                      |                        | at No. 8 S. Carolina                   | L, 6-13      |              | vs. No. 19 Ole Miss    | L, 6-7           |
|                 |                    |                      |                        | at No. 18 Ole Miss                     | W, 8-1       |              | vs. No. 19 Ole Miss    | W, 12-3          |
|                 |                    |                      |                        | at No. 18 Ole Miss                     | L, 2-9       |              | at No. 20 Vanderbilt   | L, 0-7           |
|                 |                    |                      |                        | at No. 18 Ole Miss                     | W, 9-7       |              | at No. 20 Vanderbilt   | L, 0-7<br>L, 1-2 |
|                 |                    |                      |                        |                                        |              |              |                        |                  |
|                 |                    | *                    |                        | at No. 7 S. Carolina                   | W, 15-3      |              | at No. 20 Vanderbilt   | L, 8-9           |
|                 |                    |                      |                        | at No. 7 S. Carolina                   | L, 7-13      |              | vs. No. 18 WKU         | L, 3-6           |
|                 |                    |                      |                        | at No. 7 S. Carolina                   | L, 2-6       | 4/2/2010     | at No. 10 Arkansas     | W, 12-8          |
|                 |                    |                      |                        | at No. 11 Georgia                      | L, 2-3       | 4/3/2010     | at No. 10 Arkansas     | L, 1-10          |
|                 |                    |                      |                        | at No. 11 Georgia                      | L, 4-13      | 4/4/2010     | at No. 10 Arkansas     | L, 16-17         |
|                 |                    |                      |                        | at No. 11 Georgia                      | L, 4-6       | 4/6/2010     | vs. No. 7 Louisville   | W, 5-0           |
|                 |                    |                      |                        | vs. No. 24 Florida                     | W, 11-7      | 4/9/2010     | vs. No. 19 Alabama     | W, 7-6           |
|                 |                    |                      |                        | vs. No. 24 Florida                     | L, 7-13      |              | vs. No. 19 Alabama     | W, 8-2           |
| 4/15/2005 vs. N |                    |                      |                        | vs. No. 24 Florida                     | W, 3-2 (10)  |              | vs. No. 19 Alabama     | L, 9-11          |
| 4/16/2005 vs. N |                    |                      |                        | vs. No. 29 Alabama                     | W, 9-3       |              | vs. No. 7 Florida      | L, 8-10          |
| 4/17/2005 vs. N |                    |                      |                        | vs. No. 29 Alabama                     | L, 4-13      | 4/17/2010    | vs. No. 7 Florida      | L, 3-6           |
| 4/22/2005 at N  |                    |                      | 5/30/2008              | vs. No. 13 Michigan                    | L, 5-7       | 4/18/2010    | vs. No. 7 Florida      | W, 6-5           |
| 4/23/2005 at N  | No. 29 Miss. State | W, 12-5              | 6/1/2008               | vs. No. 13 Michigan                    | W, 12-6      | 4/20/2010    | at No. 26 WKU          | L, 8-24          |
| 4/24/2005 at N  | Io. 29 Miss. State | L, 2-3               | 6/1/2008               | vs. No. 12 Arizona                     | L, 3-5       | 4/23/2010    | at No. 29 Auburn       | L, 6-13          |
| 4/30/2005 vs. N | No. 15 Arkansas    | L, 5-8               | 2/21/2009              | at No. 22 C. Carolina                  | L, 1-4       | 4/25/2010    | at No. 29 Auburn       | W, 8-7           |
| 4/30/2005 vs. N | No. 15 Arkansas    | W, 11-8              | 2/22/2009              | at No. 22 C. Carolina                  | L, 5-14      | 4/26/2010    | at No. 29 Auburn       | L, 5-6           |
| 5/1/2005 vs. N  | No. 15 Arkansas    | W, 7-1               |                        |                                        |              |              |                        |                  |
| 5/6/2005 at N   | lo. 8 LSU          | L, 5-6               |                        | UK V                                   | 5. NO. 1 R   | RANKED       | FOES                   |                  |
| 5/7/2005 at N   | lo. 8 LSU          | W, 7-1               |                        |                                        |              |              |                        |                  |
| 5/8/2005 at N   | lo. 8 LSU          | L, 3-8               | 4/13/2007              | vs. No. 1 Vander                       |              |              | 8-10 (12)              |                  |
| 5/20/2005 at N  | Vo. 23 S. Carolina | L, 7-9               | 4/14/2007              | vs. No. 1 Vande                        |              | L, 4         |                        |                  |
|                 |                    | L, 9-12              | 4/15/2007              | vs. No. 1 Vande                        |              |              | 8-6 (7)                |                  |
|                 |                    | L, 1-12              | 5/6/2011               | vs. No. 1 Vande                        |              |              | 2-0                    |                  |
| 3/17/2006 vs. N |                    | W, 8-2               | 5/7/2011               | vs. No. 1 Vander                       |              |              | 3-10                   |                  |
| 3/18/2006 vs. N |                    | W, 6-3               | 5/8/2011<br>4/20/2012  | vs. No. 1 Vander<br>vs. No. 1 LSU      | DIIL         | L, :<br>L, 4 |                        |                  |
| 3/19/2006 vs. N |                    | L, 2-5               | 4/20/2012              | vs. No. 1 LSU<br>vs. No. 1 LSU         |              |              | 8-1                    |                  |
| 3/24/2006 vs. N |                    | L, 6-7               | 4/22/2012              | vs. No. 1 LSU                          |              |              | 7-6                    |                  |
| 3/25/2006 at N  |                    | W, 6-1               | 5/11/2013              | vs. No. 1 Vander                       | rbilt        |              | 7-0<br>3-11            |                  |
|                 |                    | W, 4-1               | 5/11/2013              | vs. No. 1 Vande                        |              | L, :         |                        |                  |
|                 |                    | W, 4-1<br>W, 8-7     | 5/12/2013              | vs. No. 1 Vande                        |              |              | 5-10                   |                  |
|                 |                    |                      | 3/21/2014              | vs. No. 1 S. Caro                      |              | W,           | 13-5                   |                  |
|                 |                    | L, 4-6               | 3/22/2014              | vs. No. 1 S. Caro                      | olina        | W,           | 2-1                    |                  |
|                 |                    | W, 8-6               | 3/23/2014              | vs. No. 1 S. Caro                      | olina        | L, :         |                        |                  |
|                 |                    | L, 9-10              | 3/27/2015              | at No. 1 LSU                           |              |              | 5-4 (12)               |                  |
| 4/15/2006 at N  |                    | L, 6-10              | 3/28/2015              | at No. 1 LSU                           |              | L, :         |                        |                  |
| 4/16/2006 at N  |                    | W, 7-5               | 3/29/2015              | at No. 1 LSU                           | A 0-3 f      |              | 12-10 (11)             |                  |
| 4/21/2006 vs. N |                    | W, 10-9              | 4/4/2015               | vs. No. 1 Texas                        |              |              | 2-5 (7)                |                  |
| 4/22/2006 vs. N |                    | W, 15-12             | 4/4/2015               | vs. No. 1 Texas A                      |              |              | 3-6 (7)<br>5-12        |                  |
| 4/23/2006 vs. N |                    | W, 12-9              | 3/25/2016<br>3/26/2016 | vs. No. 1 Florida<br>vs. No. 1 Florida |              |              | 5-12<br><i>7-</i> 4    |                  |
| 4/28/2006 at N  |                    | L, 6-8               | 3/27/2016              | vs. No. 1 Florida                      |              |              | 5-4 (10)               |                  |
| 4/29/2006 at N  |                    | W, 11-9              |                        |                                        |              | , vv ,       | (10)                   |                  |
| 4/30/2006 at N  | Io 21 Vanderhilt   | W/ 12 <sub>-</sub> 9 |                        |                                        |              |              |                        |                  |



| 4/28/2010              | at No. 11 Louisville                   | L, 9-10          | 5/21/2013            | vs. No. 21 Ole Miss                 | L, 1-4                 |
|------------------------|----------------------------------------|------------------|----------------------|-------------------------------------|------------------------|
| 5/7/2010               | vs. No. 4 S. Carolina                  | L, 9-13          | 2/14/2014            | vs. No. 1 Virginia                  | W, 8-3                 |
| 5/8/2010               | vs. No. 4 S. Carolina                  | W, 2-1           | 3/11/2014            | · ·                                 | L, 2-7                 |
| 5/9/2010               | vs. No. 4 S. Carolina                  | W, 9-3           | 3/21/2014            |                                     | W, 13-5                |
| 5/14/2010              | vs. No. 20 LSU                         | W, 11-9          | 3/22/2014            | vs. No. 1 S. Carolina               | W, 2-1                 |
| 5/15/2010              | vs. No. 20 LSU                         | W, 9-4           | 3/23/2014            | vs. No. 1 S. Carolina               | L, 3-8                 |
| 5/16/2010              | vs. No. 20 LSU                         | W, 6-4           | 3/28/2014            | at No. 5 Vanderbilt                 | W, 4-2                 |
| 2/18/2011              | at No. 20 COC                          | L, 6-11          | 3/29/2014            | at No. 5 Vanderbilt                 | L, 3-9                 |
| 3/4/2011               | vs. No. 17 Rice                        | L, 7-8           | 3/30/2014            | at No. 5 Vanderbilt                 | L, 2-6                 |
| 4/1/2011               | at No. 3 S. Carolina                   | L, 1-3           | 4/1/2014             | vs. No. 8 Louisville                | W, 8-3                 |
| 4/2/2011               | at No. 3 S. Carolina                   | L, 3-4 (10)      | 4/4/2014             | vs. No. 12 Florida                  | W, 17-1                |
| 4/3/2011               | at No. 3 S. Carolina                   | L, 1-4           | 4/5/2014             | vs. No. 12 Florida                  | L, 10-11               |
| 4/12/2011              | at No. 28 Louisville                   | W, 3-2           | 4/6/2014             | vs. No. 12 Florida                  | W, 9-8                 |
| 4/23/2011              | vs. No. 12 Arkansas                    | W, 3-2           | 4/15/2014            | at No. 9 Louisville                 | W, 4-2                 |
| 4/24/2011              | vs. No. 12 Arkansas                    | W, 3-1           | 4/25/2014            | at No. 12 Ole Miss                  | L, 4-12                |
| 4/25/2011              | vs. No. 12 Arkansas                    | L, 1-5           | 4/26/2014            | at No. 12 Ole Miss                  | L, 5-18                |
| 5/6/2011               | vs. No. 1 Vanderbilt                   | W, 2-0           | 4/27/2014            | at No. 12 Ole Miss                  | L, 6-9                 |
| 5/7/2011               | vs. No. 1 Vanderbilt                   | L, 3-10          | 5/20/2014            | vs. No. 24 Alabama                  | W, 7-1                 |
| 5/8/2011               | vs. No. 1 Vanderbilt                   | L, 3-6           | 5/21/2014            | vs. No. 7 Florida                   | W, 4-2                 |
| 5/19/2011              | at No. 4 Florida                       | L, 6-9           | 5/22/2014            | vs. No. 17 Miss. State              | W, 7-6 (12)            |
| 5/20/2011              | at No. 4 Florida                       | W, 14-1          | 5/24/2014            |                                     | W, 4-2                 |
| 5/21/2011              | at No. 4 Florida                       | L, 3-19          | 6/1/2014             | vs. No. 8 Louisville                | L, 1-4                 |
| 3/16/2012              | vs. No. 2 S. Carolina                  | W, 4-3           | 2/20/2015            | at No. 16 UC Santa Barbara          |                        |
| 3/17/2012              | vs. No. 2 S. Carolina                  | W, 4-3           | 2/21/2015            | at No. 16 UC Santa Barbara          |                        |
| 3/18/2012              | vs. No. 2 S. Carolina                  | W, 6-3           | 2/22/2015            | at No. 16 UC Santa Barbara          |                        |
| 3/31/2012              | at No. 18 Georgia                      | L, 6-7           | 3/13/2015            |                                     | L, 1-10                |
| 3/31/2012              | at No. 18 Georgia                      | W, 9-8           | 3/14/2015            |                                     | L, 3-4                 |
| 4/1/2012               | at No. 18 Georgia                      | W, 11-2          | 3/15/2015            | at No. 7 South Carolina             | L, 4-6 (10)            |
| 4/6/2012               | vs. No. 10 Ole Miss                    | W, 3-2           | 3/20/2015            | vs. No. 20 Miss. State              | W, 10-2                |
| 4/7/2012               | vs. No. 10 Ole Miss                    | L, 3-9           | 3/21/2015            | vs. No. 20 Miss. State              | W, 9-7                 |
| 4/8/2012               | vs. No. 10 Ole Miss                    | W, 8-3           | 3/22/2015            | vs. No. 20 Miss. State              | L, 5-12                |
| 4/10/2012              | vs. No. 19 Louisville                  | L, 0-12          | 3/27/2015            | at No. 1 LSU                        | W, 5-4 (12)            |
| 4/13/2012              | at No. 9 Arkansas                      | L, 7-8           | 3/28/2015            | at No. 1 LSU                        | L, 3-7                 |
| 4/14/2012<br>4/14/2012 | at No. 9 Arkansas<br>at No. 9 Arkansas | W, 5-4<br>W, 2-1 | 3/29/2015            | at No. 1 LSU<br>vs. No. 1 Texas A&M | W, 12-10 (11)          |
| 4/20/2012              | vs. No. 1 LSU                          | w, 2-1<br>L, 4-5 | 4/4/2015<br>4/4/2015 | vs. No. 1 Texas A&M                 | L, 2-5<br>L, 3-6       |
| 4/20/2012              | vs. No. 1 LSU                          | L, 4-)<br>W, 8-1 | 4/24/2015            | at No. 5 Florida                    | W, 3-0                 |
| 4/22/2012              | vs. No. 1 LSU                          | W, 7-6           | 4/25/2015            | at No. 5 Florida                    | W, 7-6                 |
| 4/24/2012              | at No. 20 Louisville                   | L, 2-10          | 4/26/2015            | at No. 5 Florida                    | L, 1-10                |
| 5/3/2012               | vs. No. 5 Florida                      | L, 3-5           | 4/28/2015            | at No. 3 Louisville                 | L, 1-10<br>L, 1-2 (10) |
| 5/4/2012               | vs. No. 5 Florida                      | L, 1-5           | 5/1/2015             | vs. No. 6 Vanderbilt                | L, 3-13                |
| 5/5/2012               | vs. No. 5 Florida                      | W, 2-1           | 5/2/2015             | vs. No. 6 Vanderbilt                | W, 11-5                |
|                        | vs. No. 21 Miss. State                 | W, 5-1           | 5/3/2015             | vs. No. 6 Vanderbilt                | L, 3-7                 |
|                        | vs. No. 21 Miss. State                 | L, 1-2           | 5/6/2015             | vs. No. 2 Louisville                | L, 2-5                 |
| 6/1/2012               | vs. No. 25 Kent State                  | L, 6-7 (21)      | 3/25/2016            | vs. No.1 Florida                    | L, 5-12                |
| 6/3/2012               | vs. No. 14 Purdue                      | W, 6-3           | 3/26/2016            | vs. No. 1 Florida                   | W, 7-4                 |
| 6/3/2012               | vs. No. 25 Kent State                  | L, 2-3           | 3/27/2016            | vs. No. 1 Florida                   | W, 5-4 (10)            |
| 3/22/2013              | vs. No. 14 Miss. State                 | L, 4-8           | 4/13/2016            | vs. No. 6 Louisville                | L, 6-9                 |
| 3/23/2013              | vs. No. 14 Miss. State                 | W, 3-2           | 4/15/2016            | at No. 4 Vanderbilt                 | L, 0-3                 |
| 3/23/2013              | vs. No. 14 Miss. State                 | W, 4-3           | 4/16/2016            | at No. 4 Vanderbilt                 | L, 2-3                 |
| 4/2/2013               | at No. 9 Louisville                    | W, 5-4 (10)      | 4/17/2016            | at No. 4 Vanderbilt                 | W, 3-0                 |
| 4/5/2013               | at No. 2 LSU                           | L, 1-11          | 4/19/2016            | at No. 3 Louisville                 | L, 6-7                 |
| 4/6/2013               | at No. 2 LSU                           | L, 1-9           | 5/6/2016             | vs. No. 2 South Carolina            | L, 5-10                |
| 4/7/2013               | at No. 2 LSU                           | L, 4-11          | 5/6/2016             | vs. No. 2 South Carolina            | W, 6-0                 |
| 4/16/2013              | vs. No. 8 Louisville                   | L, 5-12          | 5/7/2016             | vs. No. 2 South Carolina            | W, 5-4 (12)            |
| 4/20/2013              | at No. 14 S. Carolina                  | L, 2-5           | 5/12/2016            | at No. 6 Ole Miss                   | L, 1-3                 |
| 4/20/2013              | at No. 14 S. Carolina                  | L, 6-7 (11)      | 5/13/2016            | at No. 6 Ole Miss                   | L, 2-14                |
| 4/21/2013              | at No. 14 S. Carolina                  | L, 1-3           | 5/14/2016            | at No. 6 Ole Miss                   | L, 5                   |
| 4/25/2013              | at No. 16 Ole Miss                     | W, 3-2           |                      |                                     |                        |
| 4/26/2013              | at No. 16 Ole Miss                     | L, 5-11          |                      |                                     |                        |
| 4/27/2013              | at No. 16 Ole Miss                     | W, 5-4           |                      |                                     |                        |
| 5/3/2013               | vs. No. 14 Arkansas                    | L, 1-2           |                      |                                     |                        |

### **UK VS. THE RANKED**

All-time record vs. top-30 opponents: 111-160 28-39 All-time record vs. top-five opponents: All-time record vs. a No. 1 ranked foe: 10-13 Last victory over a No. 1 team: vs. Florida (2016) Last road victory over a No. 1 team: at LSU (2015) Last series win over a No. 1 team: vs. Florida (2016) Last road series win over a No. 1: at LSU (2015) Last series win over a ranked foe: No. 2 S. Carolina (2016)Last consecutive series meetings vs. No. 1:

2015 (LSU/TAMU)

Most all-time meetings vs. a ranked team:

39, South Carolina

Most all-time meetings vs. a No. 1 team: 9, Vanderbilt

Most season wins over ranked foes: 20, 2006

### Most Games Played vs. Ranked Foes

South Carolina - 39

Florida - 35

Arkansas -24

LSU - 24

Vanderbilt - 24

Ole Miss - 24

Miss. State - 18

Louisville - 14 Auburn - 12

Alabama - 12

Georgia - 12

Tennessee - 9

UC Santa Barbara - 3

Western Kentucky - 2

Kent State - 2

Michigan - 2

College of Charleston - 2

Texas A&M - 2

Indiana - 2

Coastal Carolina - 1

Rice - 1

Purdue - 1

Arizona - 1

Virginia - 1

Notre Dame - 1

### Top-30 Wins by Season

2003: 2

2004: 5 2005: 6

2006: 20

2007: 5

2008: 5

2009: 4

2010: 13

2012: 14 2013: 6

2014: 12

2015: 8

2016: 5

\* Includes four major polls: (USA Today/ESPN Coaches' top-25, National Collegiate Baseball Writers Association top-30, Collegiate Baseball top-30, Baseball America top-25.)

L, 3-5

W, 4-3

L, 3-11

L, 3-5

L, 5-10

W, 5-3

5/4/2013

vs. No. 14 Arkansas

5/5/2013 vs. No. 14 Arkansas

5/11/2013 vs. No. 1 Vanderbilt

5/11/2013 vs. No. 1 Vanderbilt

5/12/2013 vs. No. 1 Vanderbilt

5/14/2013 vs. No. 15 Indiana




# WE ARE Th.



## **UK IN EXTRA INNING GAMES (SINCE 2003)**

| 2/15/2003 | vs. George Washington    | W, 3-2 (11)   |
|-----------|--------------------------|---------------|
| 3/1/2003  | *vs. Eastern Illinois    | L, 3-4 (10)   |
| 3/2/2003  | *at UAB                  | L, 2-3 (10)   |
| 3/14/2003 | at Ole Miss              | L, 2-3 (10)   |
| 4/27/2003 | vs. Georgia              | L, 0-12 (10)  |
| 5/9/2003  | vs. Vanderbilt           | L, 5-7 (10)   |
| 5/11/2003 | vs. Vanderbilt           | W, 6-5 (10)   |
| 2/29/2004 | vs. Memphis              | W, 2-1 (12)   |
| 3/21/2004 | at No. 7 Auburn          | L, 2-3 (10)   |
| 5/15/2004 | vs. Alabama              | W, 9-8 (12)   |
| 2/25/2005 | vs. Buffalo              | W, 4-3 (10)   |
| 4/10/2005 | vs. No. 25 Tennessee     | L, 9-10 (10)  |
| 4/13/2005 | vs. Louisville           | W, 4-3 (10)   |
| 4/21/2006 | vs. No. 7 S. Carolina    | W, 10-9 (11)  |
| 4/13/2007 | vs. No. 1 Vanderbilt     | L, 8-10 (12)  |
| 4/27/2007 | vs. Georgia              | W, 8-7 (12)   |
| 4/8/2008  | vs. Louisville           | W, 7-6 (12)   |
| 4/20/2008 | vs. No. 24 Florida       | W, 3-2 (10)   |
| 5/3/2008  | vs. LSU                  | L, 1-3 (10)   |
| 5/12/2008 | at Murray State          | W, 4-3 (10)   |
| 5/17/2008 | vs. Ole Miss             | L, 5-7 (11)   |
| 3/17/2009 | at New Orleans           | W, 5-4 (11)   |
| 4/17/2009 | *at Mississippi State    | W, 5-4 (11)   |
| 4/18/2009 | *at Mississippi State    | L, 3-4 (10)   |
| 5/9/2009  | vs. Auburn               | W, 6-5 (10)   |
| 5/11/2010 | at Indiana               | L, 17-18 (10) |
| 4/2/2011  | at No. 3 S. Carolina     | L, 3-4 (10)   |
| 5/8/2012  | at Indiana               | W, 6-5 (12)   |
| 6/1/2012  | ^vs. No. 25 Kent St.     | L, 6-7 (21)   |
| 3/29/2013 | vs. Georgia              | W, 3-2 (10)   |
| 4/2/2013  | at No. 9 Louisville      | W, 5-4 (10)   |
| 4/20/2013 | at No. 14 S. Carolina    | L, 6-7 (11)   |
| 4/23/2013 | at Western Kentucky      | L, 2-3 (18)   |
| 3/7/2014  | vs. Ball State           | L, 8-10 (10)  |
| 3/15/2014 | at Alabama               | L, 3-5 (10)   |
| 5/11/2014 | *vs. Auburn              | W, 6-5 (10)   |
| 5/13/2014 | *at Murray State         | L, 3-4 (12)   |
| 5/22/2014 | &vs. No. 17 Miss. State  | W, 7-6 (12)   |
| 2/27/2015 | vs. Nebraska-Omaha       | W, 6-5 (14)   |
| 3/15/2015 | at No. 7 South Carolina  | L, 4-6 (10)   |
| 3/27/2015 | at No. 1 LSU             | W, 5-4 (12)   |
| 3/29/2015 | at No. 1 LSU             | W, 12-10 (11) |
| 4/14/2015 | vs. Western Kentucky     | L, 3-5 (10)   |
| 4/28/2015 | at No. 3 Louisville      | L, 1-2 (10)   |
| 5/10/2015 | vs. Georgia              | L, 1-6 (10)   |
| 3/6/2016  | vs. Buffalo              | W, 9-8 (10)   |
| 3/27/2016 | vs. No. 1 Florida        | W, 5-4 (10)   |
| 4/22/2016 | vs. Arkansas             | L, 0-1 (10)   |
| 5/8/2016  | vs. No. 2 South Carolina | W, 5-4 (12)   |
|           |                          | . ,           |

<sup>\*:</sup> denotes back-to-back games &: denotes SEC Tournament game



Kentucky's 21-inning affair against Kent State in the 2012 NCAA Tournament is the eighth-longest game in NCAA Division I history.



Matt Reida scored the walk-off run in the bottom of the 12th inning as UK beat No. 17 Miss. State in the 2014 SEC Tournament.

<sup>^:</sup> denotes NCAA Tournament game



## **KEITH MADISON**

Keith Madison, the winningest coach in the history of Kentucky baseball, walked away from Kentucky in 2003 after 25 seasons and 735 career victories. He had coached 85 players who were drafted or signed professional baseball contract, including fifty-one of his players were selected in the top 25 rounds and 14 who eventually reached the major league level. He also spearheaded the grand opening of a new 3,000-seat \$4.2 million Cliff Hagan Stadium.

A native of Brownsville, Ky., Madison became UK's 22nd head baseball coach on June 7, 1978, at the young age of 26. When he left, he was the third-winningest coach in SEC history behind only legends Ron Polk and Skip Bertman.

In 25 seasons Madison certainly left his mark, not only on the Kentucky baseball program, but also on the national college baseball scene. In Lexington, he oversaw and helped raise money for several of the baseball program facilities, including Kentucky baseball's home site, Cliff Hagan Stadium at Shively Field.

On the national scene, Madison was recognized in 1995 for his knowledge, integrity and concern for college baseball at the American Baseball Coaches Association convention when his peers elected him the organization's fourth vice-president. He eventually served as the president in 2000.



That year, he ran the national convention in Atlanta, drawing the largest turnout in history with over 3,500 in attendance. He continues to serve on the ABCA board and is the director of the South Region which is comprised of 36 institutions.

Madison has also worked with USA Baseball, serving as the national team's pitching coach during the summer of 1999.

Furthermore, two Wildcats under Madison's tenure, Chad Green and John Wilson, competed internationally for the United States. Green was a member of the '96 U.S. Olympic Team, while Wilson traveled throughout the country and to Japan as a national team member.

A philosophy of team unity, character building, sportsmanship and integrity was the cornerstone for Madison's long-standing success in the Bluegrass.

He brought his blueprint for building a successful collegiate baseball program to Kentucky's campus and unveiled a philosophy to run a class program by emphasizing academic success and personal responsibility both on and off the field. The desired results were immediate.

Taking over a program that had just finished last in the SEC Eastern Division and had set the school record for most losses in a season, Madison guided his first team to a 29-18 mark in 1979 and set a school record for most wins in a season.

Over his 25 seasons, UK averaged 29 wins a season and advanced to the NCAA Tournament in 1988 and 1993, with the 1988 berth representing the school's first national tournament appearance in 38 years. After setting the school record for wins in his first season, Madison improved that mark from 39 wins in 1981 to 41 in

Through all the success, Madison guided nine All-Americans (10 selections), six Honorable Mention All-Americans, 20 first-team All-SEC players and an impressive 89 SEC academic honors selections. He placed 16 players on SEC All-Tournament teams, including the 1981 MVP, Jeff Keener. Keener also led the nation in lowest earned run average that season, posting a 0.51 ERA. Not just a prominent pitching coach, Madison also coached three .400 hitters and his 1994 team led the nation with 110 home runs.

### BY THE NUMBERS

### Victories

- 735 wins ranks third in SEC history
- 264 SEC victories
- 41 wins in 1991 set the single-season win record
- at Kentucky

### Wildcats in the Pros

- 85 were either drafted or signed professional
- baseball contracts
- 24 were taken in the top 10 rounds
- 12 selected in the top five rounds
- 3 selected in the first round
- 14 reached Major League Baseball

### All-Southeastern Conference


- 44 All-SEC selections
- 18 first-team All-SEC honors
- 16 voted to SEC All-Tournament teams
- 1 SEC Tournament Most Valuable Player, Jeff Keener.

### All-Americans

- 9 All-Americans
- 2 first-team All-Americans, Jeff Abbott and Chad Green
- 6 honorable mention All-America selections
- 1 NCAA statistical champion, Jeff Keener,
- who led the nation with a 0.51 ERA in 1981

### **Academic Honors**

- 2 GTE Academic All-Americans
- 89 Academic All-SEC selections






# WE ARE Th.



## **UK IN THE MLB DRAFT**

| Year       | ftee<br>Rd | Over       | Name                           | Pos      | Team                                    |
|------------|------------|------------|--------------------------------|----------|-----------------------------------------|
| 1965       | 3          | 44         | Jim Monin                      | SS       | Houston Astros                          |
| 1973*      | 9          | 135        | Ron Sciarro                    | P        | Pittsburgh Pirates                      |
| 973        | 8          | 191        | Derek Bryant                   | OF       | Oakland Athletics                       |
| 974        | 20         | 454        | John Bowling                   | P        | Pittsburgh Pirates                      |
| 975^       | 1          | 5          | Everett Murray                 | OF.      | Baltimore Orioles                       |
| 975        | 17         | 395        | Mary Foley                     | C C      | Chicago White Sox                       |
| 975        | 27         | 604        | Steve Bush                     | SS       | Chicago Cubs                            |
| 977        | 11         | 277        | Leroy Robbins                  | OF       | Oakland Athletics                       |
| 978        | 17         | 423        | Steve Roberts                  | OF       | San Francisco Giants                    |
| 979        | 14         | 339        | Joe Georger                    | Р        | Seattle Mariners                        |
| 979        | 21         | 524        | Steven Roberts                 | 3B       | Oakland Athletics                       |
| 981        | 7          | 162        | Jeff Keener                    | Р        | St. Louis Cardinals                     |
| 981        | 27         | 670        | Jim Leopold                    | P-OF     | San Diego Padres                        |
| 982        | 12         | 302        | Mike Botkin                    | OF       | Houston Astros                          |
| 982        | 16         | 410        | Mark Mangione                  | SS       | Los Angeles Dodgers                     |
| 982        | 21         | 537        | Jeff Parrett                   | P        | Montreal Expos                          |
| 982        | 23         | 584        | Bill Sandry                    | 1B       | Chicago White Sox                       |
| 983        | 9          | 236        | Jeff Parrett                   | P        | Milwaukee Brewers                       |
| 984        | 18         | 470        | Dan Sehihorst                  | С        | Chicago White Sox                       |
| 984        | 43         | 821        | Paul Kilgus                    | P        | Texas Rangers                           |
| 985        | 8          | 194        | Jack Savage                    | P        | Los Angeles Dodgers                     |
| 985        | 13         | 332        | Joe Farmer                     | P        | St. Louis Cardinals                     |
| 985        | 15<br>27   | 376        | Jay Ray                        | P<br>P   | Los Angeles Dodgers<br>New York Yankees |
| 985        | 28         | 700        | Chris Carroll                  |          |                                         |
| 985<br>986 | 16         | 706<br>408 | Rick Campbell Russ Schueler    | SS<br>SS | Cincinnati Reds                         |
| 986        | 29         | 707        | Steve Culkar                   | <br>P    | Montreal Expos                          |
| 987        | 29         | 41         |                                | 2B       | Pittsburgh Pirates                      |
| 987        | 14         | 350        | Terry Shumpert<br>Steve Culkar | P        | Kansas City Royals Baltimore Orioles    |
| 987        | 40         | 1008       | Don Ray                        | OF       | Kansas City Royals                      |
| 988        | 7          | 181        | Doug Sutton                    | P        | Minnesota Twins                         |
| 988        | 12         | 304        | Chris Estep                    | OF       | Pittsburgh Pirates                      |
| 988        | 19         | 497        | Dave Voit                      | P        | Milwaukee Brewers                       |
| 988        | 20         | 520        | Jon Hudson                     | P        | New York Mets                           |
| 988        | 33         | 848        | John Marshall                  | 1B-3B    | Philadelphia Phillies                   |
| 989        | 3          | 68         | Billy White                    | SS       | Chicago Cubs                            |
| 989        | 14         | 350        | Sam Taylor                     | OF       | Philadelphia Phillies                   |
| 989        | 39         | 1016       | Matt Coleman                   | P        | Detroit Tigers                          |
| 989        | 40         | 1040       | Tom Deiler                     | P        | Pittsburgh Pirates                      |
| 990        | 8          | 210        | Larry Luebbers                 | P        | Cincinnati Reds                         |
| 990        | 13         | 337        | Rod Bolton                     | P        | Chicago White Sox                       |
| 990        | 18         | 467        | Brandon Wilson                 | SS       | Chicago White Sox                       |
| 990        | 33         | 867        | Vince Castaldo                 | 3B       | Milwaukee Brewers                       |
| 991        | 4          | 105        | Mike Harris                    | 1B       | Milwaukee Brewers                       |
| 991        | 5          | 142        | Billy Vanlandingham            | Р        | San Francisco Giants                    |
| 991        | 18         | 490        | Rick Norton                    | 3B       | Oakland Athletics                       |
| 992        | 2          | 41         | Rod Henderson                  | Р        | Montreal Expos                          |
| 992        | 2          | 65         | Mark Thompson                  | Р        | Colorado Rockies                        |
| 993        | 22         | 613        | Billy Thompson                 | С        | Detroit Tigers                          |
| 993        | 23         | 651        | Jeff Michael                   | SS       | Baltimore Orioles                       |
| 993        | 32         | 899        | Scott Smith                    | Р        | Texas Rangers                           |
| 993        | 32         | 901        | Jeff Abbott                    | OF       | Chicago White Sox                       |
| 994        | 4          | 117        | Jeff Abbott                    | OF       | Chicago White Sox                       |
| 994        | 5          | 130        | Eddie Brooks                   | 2B       | Pittsburgh Pirates                      |
| 994        | 14         | 378        | Pookie Jones                   | OF       | Colorado Rockies                        |
| 994        | 19         | 519        | Paul Morse                     | Р        | Minnesota Twins                         |
| 996        | 1          | 8          | Chad Green                     | OF       | Milwaukee Brewers                       |
| 996        | 10         | 280        | Paul Blandford                 | 2B       | Montreal Expos                          |
| 996        | 19         | 572        | Adam Milbum                    | р        | Atlanta Braves                          |
| 996        | 25         | 736        | Adam Shadburne                 | р        | Philadelphia Phillies                   |
| 996        | 26         | 767        | Pete Pryor                     | 1B       | Chicago White Sox                       |
| 997        | 3          | 94         | Scott Downs                    | Р        | Chicago Cubs                            |
| 997        | 8          | 248        | Matt Borno                     | RHP      | Cincinnati Reds                         |
| 997        | 9          | 270        | Kenny Miller                   | SS       | New York Mets                           |
| 998        | 6          | 179        | John Borne                     | Р        | Chicago White Sox                       |
| 998        | 11         | 322        | Josh Loggins                   | OF       | San Diego Padres                        |
| 999        | 6          | 200        | Benjamin Shaffar               | Р        | Chicago Cubs                            |
| 999        | 15         | 449        | John Wilson                    | С        | Minnesota Twins                         |
| 999        | 49         | 1453       | James Kent                     | Р        | Atlanta Braves                          |
| 2000       | 8          | 249        | Brandon Webb                   | Р        | Arizona Diamondbacks                    |
| 2000       | 11         | 335        | John Wilson                    | С        | New York Mets                           |
| 2000       | 24         | 729        | Andy Green                     | 2B       | Arizona Diamondbacks                    |
| 2000       | 40         | 1205       | Jon Hooker                     | Р        | Cleveland Indians                       |



Former Kentucky southpaw Logan Darnell made his MLB debut with the Minnesota Twins in 2014. Darnell gave UK four lefties in the big leagues in 2014, the most left-handed pitchers of any college in MLB.



Former UK infielder Andy Green was drafted by the Arizona Diamondbacks in 2000 and appeared in 136 games with the club from 2004-06. Green is now the manager of the San Diego Padres.

139

## UK IN THE MLB DRAFT

### **Draftees** Year Rd Over Name Pos Vince Harrison Tampa Bay Devil Rays 2001 379 3B 13 2002 24 Joe Blanton Oakland Athletics OF 2002 21 Seth Morris Chicago White Sox 2002 30 892 Robert Corrado P Texas Rangers Р 2003 16 484 Heath Castle New York Yankees 2004 12 361 Р Shane Boyd Minnesota Twins 2004 22 OF 644 Caleb Stewart New York Mets 2006 112 Ryan Strieby 1B **Detroit Tigers** 2006 165 John Shelby 2B Chicago White Sox 2006 22 Aaron Tennyson P 666 Minnesota Twins 2006 28 840 P Toronto Blue Jays Zach Dials 2006 3B 39 1162 Detroit Tigers Michael Bertram Arizona Diamondbacks 2006 C 42 1257 Sean Coughlin 2007 13 403 Sean Coughlin Arizona Diamondbacks 2007 15 474 Scott Green Boston Red Sox 2007 OF 16 502 Antone DeJesus St. Louis Cardinals 2007 18 550 1B-OF Sawver Carroll Washington Nationals Oakland Athletics 2007 900 Collin Cowgill 29 0F 2008 99 Scott Green Р Detroit Tigers 2008 111 Sawyer Carroll OF-1B San Diego Padres 2008 168 Collin Cowgill OF Arizona Diamondbacks P 2008 10 315 San Diego Padres Andrew Albers 2008 23 694 Chris Rusin Oakland Athletics SS 2008 23 710 Ryan Wilkes New York Yankees 2008 41 1244 Tyler Howe Chicago White Sox James Paxton 2009 37 LHP Toronto Blue Jays LHP 2009 140 Chris Rusin Chicago Cubs 2009 11 338 Chris Wade SS Florida Marlins 2009 931 RHP Colorado Rockies 31 Clint Tilford 2010 124 Chris Bisson 2B San Diego Padres 2010 132 James Paxton LHP Seattle Mariners 2010 195 LHP Logan Darnell Minnesota Twins 2010 265 Lance Ray OF-1B Minnesota Twins 2010 St. Louis Cardinals 28 859 Taylor Black 2010 943 Matt Little RHP Detroit Tigers 2011 23 Alex Meyer RHP Washington Nationals 2011 287 Chad Wright OF Detroit Tigers 2011 15 472 Braden Kapteyn RHP Boston Red Sox Philadelphia Phillies 2011 16 511 Taylor Black SS 2011 23 37 692 RHF Pittsburgh Pirates Jordan Cooper 2011 113 Michael Williams San Francisco Giants 2012 255 Brian Adams OF San Diego Padres 2012 272 Luke Maile Tampa Bay Rays 2012 11 340 Taylor Rogers LHP Minnesota Twins 2012 Thomas McCarthy Chicago White Sox 18 561 3B 2012 20 RHF 620 Tim Peterson New York Mets 2012 21 664 Alex Phillips THP **Detroit Tigers** 2012 23 707 Cameron Flynn OF Miami Marlins 2012 26 LHP 820 Jerad Grundy Minnesota Twins 2012 30 932 Michael Williams Tampa Bay Rays 2013 LHP 143 Corey Littrell Boston Red Sox 2013 178 Trevor Gott RHP San Diego Padres 2013 311 Jerad Grundy THP Oakland Athletics 2013 382 SS 13 J.T. Riddle Miami Marlins 2014 42 AJ Reed 1B Houston Astros 2014 80 Austin Cousino CF Seattle Mariners 2014 13 402 Max Kuhn 3R Oakland Athletics 2014 404 Chandler Shepherd RHP Boston Red Sox 2014 22 670 Micheal Thomas Detroit Tigers 2015 RHP 73 Kyle Cody Minnesota Twins 2015 154 Ka'ai Tom OF Cleveland Indians 2015 446 OF Miami Marlins Kyle Barrett RHP 2015 959 32 Dustin Beggs New York Mets Greg Fettes 2015 39 1178 Oakland Athletics 2016 141 Zack Brown RHP Milwaukee Brewers 2016 142 JaVon Shelby 3B Oakland Athletics 189

473

Kyle Cody

**Dustin Beggs** 



Centerfielder Austin Cousino was a third-round pick in the 2014 MLB Draft by the Seattle Mariners. With AJ Reed picked in the second round it marked the highest drafted duo in Kentucky baseball history.

FREE AGENT SIGNEES

| 1980 | Mark Hredzak    | Montreal Expos       |
|------|-----------------|----------------------|
| 1984 | Scott Knox      | Pittsburgh Pirates   |
| 1985 | Wayne Able      | Montreal Expos       |
| 1985 | Randy Clark     | Pittsburgh Pirates   |
| 1985 | Jeff Hellman    | New York Yankees     |
| 1985 | Jim Leyritz     | New York Yankees     |
| 1986 | Tim Swob        | Cincinnati Reds      |
| 1987 | Lee Upshaw      | Atlanta Braves       |
| 1988 | Robbie Buchanan | Kansas City Royals   |
| 1989 | Roy Bailey      | St. Louis Cardinals  |
| 1991 | Manny Cervantes | Seattle Mariners     |
| 1991 | Steve Phillips  | New York Yankees     |
| 1992 | Tom Froning     | Milwaukee Brewers    |
| 1992 | Jeff Norman     | Kansas City Royals   |
| 1992 | Steve Zonger    | Oakland Athletics    |
| 1993 | Junior Braddy   | Boston Red Sox       |
| 1994 | Matt Bragga     | Cincinnati Reds      |
| 1994 | Brian Reed      | St. Louis Cardinals  |
| 1996 | Chip Rhea       | Arizona Diamondbacks |
| 2001 | Jon Hooker      | Chicago White Sox    |
| 2003 | Caleb Brock     | Cleveland Indians    |
| 2005 | J.P. Lowen      | Kansas City Royals   |
| 2006 | Adam Revelette  | Minnesota Twins      |
| 2006 | Matt Robinson   | Cleveland Indians    |
| 2008 | Greg Dombrowski | Cincinnati Reds      |
| 2010 | Gunner Glad     | Minnesota Twins      |
| 2010 | Marcus Nidiffer | Houston Astros       |
| 0040 |                 |                      |

Houston Astros

Tampa Bay Rays

Minnesota Twins

Neiko Johnson

Zach Strecker

Matt Reida

2016

2016

Texas Rangers

Miami Marlins

RHF

RHP

<sup>16</sup> \* taken in January draft

<sup>^</sup> taken in June secondary draft



# WE ARE TR.



## **WILDCAT CAREER MLB STATS**




|             |                          |          | And | rew | Albe | ers • | Wild | lcat | fron | 1 <b>20</b> ( | 05-0 | 8  |    |     |              |      |
|-------------|--------------------------|----------|-----|-----|------|-------|------|------|------|---------------|------|----|----|-----|--------------|------|
| Position: O | utfield Bats: Right Thro | ws: Left |     |     |      |       |      |      |      |               |      |    |    | Deb | out: Aug. 6, | 2013 |
| Year        | Team                     | W        | L   | G   | GS   | CG    | SHO  | SV   | IP   | Н             | R    | ER | HR | ВВ  | so           | ERA  |
| 2013        | Minnesota Twins          | 2        | 5   | 10  | 10   | 1     | 1    | 0    | 60.0 | 64            | 34   | 27 | 6  | 7   | 25           | 4.05 |
| 2015        | Toronto Blue Jays        | 0        | 0   | 1   | 0    | 0     | 0    | 0    | 2.2  | 1             | 1    | 1  | 1  | 2   | 1            | 3.38 |
| 2016        | Minnesota Twins          | 0        | 0   | 6   | 2    | 0     | 0    | 0    | 17.0 | 27            | 16   | 11 | 5  | 6   | 16           | 5.82 |
| 3 seasons   |                          | 2        | 5   | 17  | 12   | 1     | 1    | 0    | 79.2 | 92            | 51   | 39 | 12 | 15  | 42           | 4.41 |



|             |                            |          | Jeff | Abk | ott | • Wi | ldca | t fro | om 19 | 91- | 92, <u>9</u> | 4  |    |      |             |        |
|-------------|----------------------------|----------|------|-----|-----|------|------|-------|-------|-----|--------------|----|----|------|-------------|--------|
| Position: C | Outfield Bats: Right Throw | ws: Left |      |     |     |      |      |       |       |     |              |    |    | Deb  | ut: June 10 | , 1997 |
| Year        | Team                       | G        | AB   | R   | Н   | 2B   | 3B   | HR    | RBI   | SB  | CS           | ВВ | so | ВА   | OBP         | SLG    |
| 1997        | Chicago White Sox          | 19       | 38   | 8   | 10  | 1    | 0    | 1     | 2     | 0   | 0            | 0  | 6  | .263 | .263        | .368   |
| 1998        | Chicago White Sox          | 89       | 244  | 33  | 68  | 14   | 1    | 12    | 41    | 3   | 3            | 9  | 28 | .279 | .298        | .492   |
| 1999        | Chicago White Sox          | 17       | 57   | 5   | 9   | 0    | 0    | 2     | 6     | 1   | 1            | 5  | 12 | .158 | .222        | .263   |
| 2000        | Chicago White Sox          | 80       | 215  | 31  | 59  | 15   | 1    | 3     | 29    | 2   | 1            | 21 | 38 | .274 | .343        | .395   |
| 2001        | Florida Marlins            | 28       | 42   | 5   | 11  | 3    | 0    | 0     | 5     | 0   | 0            | 3  | 7  | .262 | .326        | .333   |
| 5 seasons   |                            | 233      | 596  | 82  | 157 | 33   | 2    | 18    | 83    | 6   | 5            | 38 | 91 | .263 | .307        | .416   |




| Position: P | tcher Bats: Right Throws | : Right |    |     |     |    |     |    |        |      |     |     |     | Debut | Sept. 21, 2 | 2004 |
|-------------|--------------------------|---------|----|-----|-----|----|-----|----|--------|------|-----|-----|-----|-------|-------------|------|
| Year        | Team                     | W       | L  | G   | GS  | CG | SHO | sv | IP     | Н    | R   | ER  | HR  | ВВ    | so          | ERA  |
| 2004        | Oakland Athletics        | 0       | 0  | 3   | 0   | 0  | 0   | 0  | 8      | 6    | 5   | 5   | 1   | 2     | 6           | 5.62 |
| 2005        | Oakland Athletics        | 12      | 12 | 33  | 33  | 2  | 0   | 0  | 201.1  | 178  | 86  | 79  | 23  | 67    | 116         | 3.53 |
| 2006        | Oakland Athletics        | 16      | 12 | 32  | 31  | 1  | 1   | 0  | 194.1  | 241  | 111 | 104 | 17  | 58    | 107         | 4.82 |
| 2007        | Oakland Athletics        | 14      | 10 | 34  | 34  | 3  | 1   | 0  | 230.0  | 240  | 106 | 101 | 16  | 40    | 140         | 4.82 |
| 2008        | Oakland Athletics        | 5       | 12 | 20  | 20  | 0  | 0   | 0  | 127    | 145  | 74  | 70  | 12  | 35    | 62          | 4.96 |
|             | Philadelphia Phillies    | 4       | 0  | 13  | 13  | 0  | 0   | 0  | 70.2   | 66   | 36  | 33  | 10  | 31    | 49          | 4.20 |
|             | TOT                      | 9       | 12 | 33  | 33  | 0  | 0   | 0  | 197.2  | 81   | 110 | 103 | 22  | 66    | 111         | 4.69 |
| 2009        | Philadelphia Phillies    | 12      | 8  | 31  | 31  | 0  | 0   | 0  | 195.1  | 198  | 89  | 88  | 30  | 59    | 163         | 4.05 |
| 2010        | Philadelphia Phillies    | 9       | 6  | 29  | 28  | 0  | 0   | 0  | 175    | 206  | 104 | 94  | 27  | 43    | 134         | 4.82 |
| 2011        | Philadelphia Phillies    | 1       | 2  | 11  | 8   | 0  | 0   | 0  | 41.1   | 52   | 23  | 23  | 5   | 9     | 35          | 5.01 |
| 2012        | Philadelphia Phillies    | 8       | 9  | 21  | 20  | 2  | 1   | 0  | 133.1  | 141  | 74  | 68  | 22  | 18    | 115         | 4.59 |
|             | Los Angeles Dodgers      | 2       | 4  | 10  | 10  | 0  | 0   | 0  | 57.2   | 66   | 32  | 32  | 7   | 16    | 51          | 4.99 |
|             | TOT                      | 10      | 13 | 31  | 30  | 0  | 0   | 0  | 191    | 207  | 106 | 100 | 29  | 34    | 166         | 4.37 |
| 2013        | Los Angeles Angels       | 2       | 14 | 28  | 20  | 0  | 0   | 0  | 132.2  | 180  | 96  | 89  | 29  | 34    | 108         | 6.04 |
| 2015        | Kansas City Royals       | 2       | 2  | 15  | 4   | 0  | 0   | 2  | 41.2   | 43   | 19  | 18  | 6   | 7     | 40          | 3.89 |
|             | Pittsburgh Pirates       | 5       | 0  | 21  | 0   | 0  | 0   | 0  | 34.1   | 26   | 7   | 6   | 1   | 9     | 39          | 1.57 |
|             | TOT                      | 7       | 2  | 36  | 4   | 0  | 0   | 2  | 76.0   | 69   | 26  | 24  | 7   | 16    | 79          | 2.84 |
| 2016        | Los Angeles Dodgers      | 7       | 2  | 75  | 0   | 0  | 0   | 0  | 80.0   | 55   | 23  | 22  | 7   | 28    | 80          | 2.48 |
| 12 seasons  |                          | 99      | 93 | 376 | 252 | 8  | 3   | 2  | 1723.1 | 1843 | 885 | 832 | 213 | 456   | 1245        | 4.35 |



|              |                     |                   | Rod | ney | Bolt | on• | Wild | lcat | from | 198 | 3 <b>9-9</b> ( | 0  |    |     |               |      |
|--------------|---------------------|-------------------|-----|-----|------|-----|------|------|------|-----|----------------|----|----|-----|---------------|------|
| Position: Pi | tcher Bats: Right 1 | <b>'hrows:</b> Ri | ght |     |      |     |      |      |      |     |                |    |    | Deb | ut: April 10, | 1993 |
| Year         | Team                | W                 | L   | G   | GS   | CG  | SHO  | sv   | IP   | Н   | R              | ER | HR | ВВ  | so            | ERA  |
| 1993         | Chicago White Sox   | 2                 | 6   | 9   | - 8  | 0   | 0    | 0    | 42.1 | 55  | 40             | 35 | 4  | 16  | 17            | 7.44 |
| 1995         | Chicago White Sox   | 0                 | 2   | 8   | 3    | 0   | 0    | 0    | 22.0 | 33  | 23             | 20 | 4  | 14  | 10            | 8.18 |
| 2 seasons    | -                   | 2                 | 8   | 17  | 11   | 0   | 0    | 0    | 64.1 | 88  | 63             | 55 | 8  | 30  | 27            | 7.69 |



|             |                           |           | Der | ek E | 3rya | nt•\ | Wild | cat 1 | from | 197 | 0-73 | 3  |     |              |         |      |
|-------------|---------------------------|-----------|-----|------|------|------|------|-------|------|-----|------|----|-----|--------------|---------|------|
| Position: ( | Outfield Bats: Right Thro | ws: Right |     |      |      |      |      |       |      |     |      |    | Del | out: April 2 | 4, 1979 |      |
| Year        | Team                      | G         | AB  | R    | н    | 2B   | 3B   | HR    | RBI  | SB  | cs   | ВВ | so  | ВА           | OBP     | SLG  |
| 1979        | Oakland Athletics         | 39        | 106 | 8    | 19   | 2    | 1    | 0     | 13   | 0   | 0    | 10 | 10  | .179         | .246    | .217 |
| 1 season    |                           | 39        | 106 | 8    | 19   | 2    | 1    | 0     | 13   | 0   | 0    | 10 | 10  | .179         | .246    | .217 |

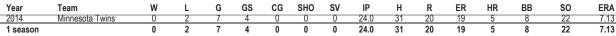


|              |                            |        | Coll | in C | owgi | II • V | Vilde | at f | rom | 200 | 5-08 | 3  |     |      |              |      |
|--------------|----------------------------|--------|------|------|------|--------|-------|------|-----|-----|------|----|-----|------|--------------|------|
| Position: Ou | utfield Bats: Right Throws | : Left |      |      |      |        |       |      |     |     |      |    |     | Debi | ut: July 23, | 2011 |
| Year         | Team                       | G      | AB   | R    | Н    | 2B     | 3B    | HR   | RBI | SB  | cs   | ВВ | so  | BA   | OBP          | SLG  |
| 2011         | Arizona Diamondbacks       | 36     | 92   | 8    | 22   | 3      | 0     | 1    | 9   | 4   | 2    | 8  | 28  | .239 | .300         | .304 |
| 2012         | Oakland Athletics          | 38     | 104  | 10   | 28   | 2      | 0     | 1    | 9   | 3   | 4    | 11 | 27  | .269 | .336         | .317 |
| 2013         | New York Mets              | 23     | 61   | 7    | 11   | 2      | 0     | 2    | 8   | 0   | 0    | 2  | 15  | .180 | .206         | .311 |
|              | Los Angeles Angels         | 50     | 91   | 11   | 21   | 3      | 2     | 2    | 8   | 1   | 0    | 5  | 27  | .231 | .271         | .374 |
|              | TOT                        | 73     | 152  | 18   | 32   | 5      | 2     | 4    | 16  | 1   | 0    | 7  | 42  | .211 | .245         | .349 |
| 2014         | Los Angeles Angels         | 106    | 260  | 37   | 65   | 10     | 1     | 5    | 21  | 4   | 0    | 26 | 74  | .333 | .429         | .500 |
| 2015         | Los Angeles Angels         | 55     | 69   | 10   | 13   | 2      | 1     | 1    | 2   | 2   | 1    | 4  | 19  | .188 | .233         | .290 |
| 2016         | Cleveland Indians          | 9      | 12   | 0    | 1    | 0      | 0     | 0    | 0   | 0   | 0    | 2  | 7   | .083 | .214         | .083 |
| 6 seasons    |                            | 317    | 689  | 83   | 161  | 22     | 4     | 12   | 57  | 14  | 7    | 58 | 197 | .234 | .297         | .329 |



## Logan Darnell • Wildcat from 2008-10

Position: Pitcher Bats: Left Throws: Left **Debut:** May 6, 2014





|             | Steve Dixon • Wildcat in 1988 |              |   |   |    |    |     |    |     |    |    |                             |    |    |    |       |
|-------------|-------------------------------|--------------|---|---|----|----|-----|----|-----|----|----|-----------------------------|----|----|----|-------|
| Position: F | Pitcher Bats: Left            | Throws: Left |   |   |    |    |     |    |     |    |    | <b>Debut:</b> Sept. 7, 1993 |    |    |    |       |
| Year        | Team                          | w            | L | G | GS | CG | SHO | sv | IP  | Н  | R  | ER                          | HR | ВВ | so | ERA   |
| 1993        | St. Louis Cardinals           | 0            | 0 | 4 | 0  | 0  | 0   | 0  | 2.2 | 7  | 10 | 10                          | 1  | 5  | 2  | 33.75 |
| 1994        | St. Louis Cardinals           | 0            | 0 | 2 | 0  | 0  | 0   | 0  | 2.1 | 3  | 6  | 6                           | 0  | 8  | 11 | 23.14 |
| 2 seasons   |                               | 0            | 0 | 6 | 0  | 0  | 0   | 0  | 5.0 | 10 | 16 | 16                          | 1  | 13 | 3  | 28.80 |



| Position: Pit | cher Bats: Left Throws: | Debut: April 9, 2000 |    |     |    |    |     |    |      |     |     |     |    |     |     |       |
|---------------|-------------------------|----------------------|----|-----|----|----|-----|----|------|-----|-----|-----|----|-----|-----|-------|
| Year          | Team                    | W                    | L  | G   | GS | CG | SHO | SV | IP   | Н   | R   | ER  | HR | ВВ  | so  | ERA   |
| 2000          | Chicago Cubs            | 4                    | 3  | 18  | 18 | 0  | 0   | 0  | 94   | 117 | 59  | 54  | 13 | 37  | 63  | 5.17  |
|               | Montreal Expos          | 0                    | 0  | 1   | 1  | 0  | 0   | 0  | 3    | 5   | 3   | 3   | 0  | 3   | 0   | 9.00  |
|               | TOT                     | 4                    | 3  | 19  | 19 | 0  | 0   | 0  | 97   | 122 | 62  | 57  | 13 | 40  | 63  | 5.29  |
| 2003          | Montreal Expos          | 0                    | 1  | 1   | 1  | 0  | 0   | 0  | 3    | 5   | 5   | 5   | 2  | 3   | 4   | 15.00 |
| 2004          | Montreal Expos          | 3                    | 6  | 12  | 12 | 1  | 1   | 0  | 63   | 79  | 47  | 36  | 9  | 23  | 38  | 5.14  |
| 2005          | Toronto Blue Jays       | 4                    | 3  | 26  | 13 | 0  | 0   | 0  | 94   | 93  | 49  | 45  | 12 | 37  | 75  | 4.31  |
| 2006          | Toronto Blue Jays       | 6                    | 2  | 59  | 5  | 0  | 0   | 1  | 77   | 73  | 38  | 35  | 9  | 30  | 61  | 4.09  |
| 2007          | Toronto Blue Jays       | 4                    | 2  | 81  | 0  | 0  | 0   | 1  | 77   | 73  | 38  | 35  | 9  | 30  | 61  | 2.17  |
| 2008          | Toronto Blue Jays       | 0                    | 3  | 66  | 0  | 0  | 0   | 5  | 70.2 | 54  | 15  | 14  | 3  | 27  | 57  | 1.78  |
| 2009          | Toronto Blue Javs       | 1                    | 3  | 48  | 0  | 0  | 0   | 9  | 46.2 | 46  | 18  | 16  | 4  | 13  | 43  | 3.09  |
| 2010          | Toronto Blue Jays       | 5                    | 5  | 67  | 0  | 0  | 0   | 0  | 61   | 47  | 19  | 18  | 3  | 14  | 48  | 2.64  |
| 2011          | Los Angeles Angels      | 6                    | 3  | 60  | 0  | 0  | 0   | 1  | 53.2 | 39  | 3   | 11  | 8  | 15  | 35  | 1.84  |
| 2012          | Los Angeles Angels      | 1                    | 1  | 57  | 0  | 0  | 0   | 9  | 45.2 | 43  | 17  | 16  | 3  | 17  | 32  | 3.15  |
| 2013          | Los Angeles Angels      | 2                    | 3  | 43  | 0  | 0  | 0   | 0  | 29.1 | 26  | 7   | 6   | 1  | 11  | 22  | 1.84  |
|               | Atlanta Braves          | 2                    | 1  | 25  | 0  | 0  | 0   | 0  | 14.0 | 19  | 6   | 6   | 0  | 8   | 15  | 3.86  |
|               | TOT                     | 4                    | 4  | 68  | 0  | 0  | 0   | 0  | 43.1 | 45  | 13  | 12  | 1  | 19  | 37  | 2.49  |
| 2014          | Chicago White Sox       | 0                    | 2  | 38  | 0  | Ō  | 0   | 1  | 23.2 | 24  | 17  | 16  | 1  | 15  | 22  | 6.08  |
| -             | Kansas City Royals      | 0                    | 2  | 17  | 0  | 0  | 0   | 0  | 14.1 | 12  | 7   | 5   | 1  | 5   | 3   | 3.14  |
|               | TOT                     | Ó                    | 4  | 55  | 0  | 0  | 0   | 1  | 38.0 | 36  | 24  | 21  | 2  | 20  | 25  | 4.97  |
| 13 seasons    |                         | 38                   | 40 | 619 | 50 | 1  | 1   | 27 | 752  | 729 | 333 | 297 | 67 | 279 | 575 | 3.55  |



## Doug Flynn • Wildcat in 1969

|                                                | Second base Bats: Right |      | Right |     |     |     |    |    |     | <b>Debut:</b> April 9, 1975 |    |     |     |      |      |      |  |  |  |  |
|------------------------------------------------|-------------------------|------|-------|-----|-----|-----|----|----|-----|-----------------------------|----|-----|-----|------|------|------|--|--|--|--|
| • 1975 World Series Champion (Cincinnati Reds) |                         |      |       |     |     |     |    |    |     |                             |    |     |     |      |      |      |  |  |  |  |
| Year                                           | Team                    | G    | AB    | R   | Н   | 2B  | 3B | HR | RBI | SB                          | cs | ВВ  | so  | ВА   | OBP  | SLG  |  |  |  |  |
| 1975                                           | Cincinnati Reds         | 89   | 127   | 17  | 34  | 7   | 0  | 1  | 20  | 3                           | 0  | 11  | 13  | .268 | .324 | .346 |  |  |  |  |
| 1976                                           | Cincinnati Reds         | 93   | 219   | 20  | 62  | 5   | 2  | 1  | 20  | 2                           | 0  | 10  | 24  | .283 | .312 | .338 |  |  |  |  |
| 1977                                           | Cincinnati Reds         | 36   | 32    | 0   | 8   | 1   | 1  | 0  | 5   | 0                           | 0  | 0   | 6   | .250 | .242 | .344 |  |  |  |  |
|                                                | New York Mets           | 90   | 282   | 14  | 54  | 6   | 1  | 0  | 14  | 1                           | 3  | 11  | 23  | .191 | .220 | .220 |  |  |  |  |
|                                                | TOT                     | 126  | 314   | 14  | 62  | 7   | 2  | 0  | 19  | 1                           | 3  | 11  | 29  | .197 | .223 | .232 |  |  |  |  |
| 1978                                           | New York Mets           | 156  | 532   | 37  | 126 | 12  | 8  | 0  | 36  | 3                           | 5  | 30  | 50  | .237 | .277 | .289 |  |  |  |  |
| 1979                                           | New York Mets           | 157  | 555   | 35  | 135 | 19  | 5  | 4  | 61  | 0                           | 3  | 17  | 46  | .243 | .265 | .317 |  |  |  |  |
| 1980                                           | New York Mets           | 128  | 443   | 46  | 113 | 9   | 8  | 0  | 24  | 2                           | 2  | 22  | 20  | .255 | .288 | .312 |  |  |  |  |
| 1981                                           | New York Mets           | 105  | 325   | 24  | 72  | 12  | 4  | 1  | 20  | 1                           | 2  | 11  | 19  | .222 | .247 | .292 |  |  |  |  |
| 1982                                           | Texas Rangers           | 88   | 270   | 13  | 57  | 6   | 2  | 0  | 19  | 6                           | 2  | 4   | 14  | .211 | .221 | .248 |  |  |  |  |
|                                                | Montreal Expos          | 58   | 193   | 13  | 47  | 6   | 2  | 0  | 20  | 0                           | 2  | 4   | 23  | .244 | .256 | .295 |  |  |  |  |
|                                                | TOT                     | 146  | 463   | 26  | 104 | 12  | 4  | 0  | 39  | 6                           | 4  | 8   | 37  | .225 | .236 | .268 |  |  |  |  |
| 1983                                           | Montreal Expos          | 143  | 452   | 44  | 107 | 18  | 4  | 0  | 26  | 2                           | 1  | 19  | 38  | .237 | .267 | .294 |  |  |  |  |
| 1984                                           | Montreal Expos          | 124  | 366   | 23  | 89  | 12  | 1  | 0  | 17  | 0                           | 0  | 12  | 41  | .243 | .267 | .281 |  |  |  |  |
| 1985                                           | Montreal Expos          | 9    | 6     | 0   | 1   | 0   | 0  | 0  | 0   | 0                           | 0  | 0   | 0   | .167 | .167 | .167 |  |  |  |  |
|                                                | Detroit Tigers          | 32   | 51    | 2   | 13  | 2   | 1  | 0  | 2   | 0                           | 0  | 0   | 3   | .255 | .250 | .333 |  |  |  |  |
|                                                | TOT                     | 41   | 57    | 2   | 14  | 2   | 1  | 0  | 2   | 0                           | 0  | 0   | 3   | .246 | .241 | .316 |  |  |  |  |
| 11 season                                      | S                       | 1308 | 3853  | 288 | 918 | 115 | 39 | 7  | 284 | 20                          | 20 | 151 | 320 | .238 | .266 | .294 |  |  |  |  |



|             | Marv Foley • Wildcat from 1972-75 |          |     |    |    |    |    |    |     |    |    |    |     |             |         |      |
|-------------|-----------------------------------|----------|-----|----|----|----|----|----|-----|----|----|----|-----|-------------|---------|------|
| Position: ( | Catcher Bats: Left Throws         | s: Right |     |    |    |    |    |    |     |    |    |    | Deb | ut: Sept. 1 | 1, 1978 |      |
| Year        | Team                              | G        | AB  | R  | Н  | 2B | 3B | HR | RBI | SB | cs | ВВ | so  | ВА          | ОВР     | SLG  |
| 1978        | Chicago White Sox                 | 11       | 34  | 3  | 12 | 0  | 0  | 0  | 6   | 0  | 1  | 4  | 6   | .353        | .421    | .353 |
| 1979        | Chicago White Sox                 | 34       | 97  | 6  | 24 | 3  | 0  | 2  | 10  | 0  | 0  | 7  | 5   | .247        | .292    | .340 |
| 1980        | Chicago White Sox                 | 68       | 137 | 14 | 29 | 5  | 0  | 4  | 15  | 0  | 0  | 9  | 22  | .212        | .263    | .336 |
| 1982        | Chicago White Sox                 | 27       | 36  | 1  | 4  | 0  | 0  | 0  | 1   | 0  | 0  | 6  | 4   | .111        | .238    | .111 |
| 1984        | Texas Rangers                     | 63       | 115 | 13 | 25 | 2  | 0  | 6  | 19  | 0  | 0  | 15 | 24  | .217        | .306    | .391 |
| 5 seasons   | :                                 | 203      | 419 | 37 | 94 | 10 | Λ  | 12 | 51  | 0  | 1  | 41 | 61  | .224        | .292    | .334 |

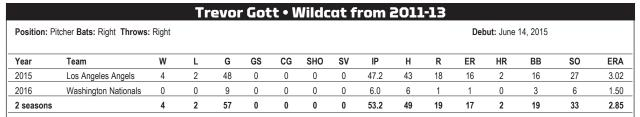




# WE ARE Th.










|              |                         |          | And      | y Gr      | een <sup>,</sup> | • Wil   | dca  | t fro | m 19 | 97-2 | 2000 |    |     |            |         |      |
|--------------|-------------------------|----------|----------|-----------|------------------|---------|------|-------|------|------|------|----|-----|------------|---------|------|
| Position: Se | cond Base/Third Base Ba | ts: Righ | t Throws | : Right   |                  |         |      |       |      |      |      |    | Deb | ut: June 1 | 2, 2004 |      |
| Year         | Team                    | G        | AB       | R         | Н                | 2B      | 3B   | HR    | RBI  | SB   | CS   | ВВ | SO  | BA         | OBP     | SLG  |
| 2004         | Arizona Diamondbacks    | 46       | 109      | 13        | 22               | 2       | 1    | 1     | 4    | 1    | 1    | 5  | 17  | .202       | .241    | .266 |
| 2005         | Arizona Diamondbacks    | 17       | 31       | 5         | 7                | 1       | 0    | 0     | 2    | 0    | 0    | 7  | 3   | .226       | .359    | .258 |
| 2006         | Arizona Diamondbacks    | 73       | 86       | 15        | 16               | 4       | 0    | 1     | 6    | 1    | 0    | 13 | 20  | .186       | .293    | .267 |
| 2009         | New York Mets           | 4        | 4        | 0         | 1                | 0       | 0    | 0     | 0    | 0    | 0    | 1  | 1   | .250       | .400    | .250 |
| 4 seasons    |                         | 140      | 230      | 33        | 46               | 7       | 1    | 2     | 12   | 2    | 1    | 26 | 41  | .200       | .282    | .265 |
| 2016         | San Diego Padres (Mana  | ager)    | 68-9     | 4 (5th-Na | ational Le       | eague W | est) |       |      |      |      |    |     |            |         |      |

|           |                          |           | To | m Gı | rubb | s • V | Vildc | at fi | rom : | 1919 | -50 |    |    |    |             |        |
|-----------|--------------------------|-----------|----|------|------|-------|-------|-------|-------|------|-----|----|----|----|-------------|--------|
| Position: | Pitcher Bats: Right Thro | ws: Right |    |      |      |       |       |       |       |      |     |    |    | De | but: Oct. 3 | , 1930 |
| Year      | Team                     | W         | L  | G    | GS   | CG    | SHO   | SV    | IP    | Н    | R   | ER | HR | BB | SO          | ERA    |
| 1920      | New York Giants          | 0         | 1  | 1    | 1    | 0     | 0     | 0     | 5     | 9    | 4   | 4  | 0  | 0  | 0           | 7.20   |
| 1 season  |                          | 0         | 1  | 1    | 1    | 0     | 0     | 0     | 5     | 9    | 4   | 4  | 0  | 0  | 0           | 7.20.  |



|              |                         |          | Rod | Hen | ders | on• | Wild | lcat | from | 199 | <del>9</del> 0-9 | 2  |    |     |              |        |
|--------------|-------------------------|----------|-----|-----|------|-----|------|------|------|-----|------------------|----|----|-----|--------------|--------|
| Position: Pi | tcher Bats: Right Throw | s: Right |     |     |      |     |      |      |      |     |                  |    |    | Deb | ut: April 19 | , 1994 |
| Year         | Team                    | W        | L   | G   | GS   | CG  | SHO  | SV   | IP   | Н   | R                | ER | HR | BB  | SO           | ERA    |
| 1994         | Montreal Expos          | 0        | 1   | 3   | 2    | 0   | 0    | 0    | 6.2  | 9   | 9                | 7  | 1  | 7   | 3            | 9.45   |
| 1998         | Milwaukee Brewers       | 0        | 0   | 2   | 0    | 0   | 0    | 0    | 3.2  | 5   | 4                | 4  | 2  | 0   | 1            | 9.82   |
| 2 seasons    |                         | 0        | 1   | 5   | 2    | 0   | 0    | 0    | 10.1 | 14  | 13               | 11 | 3  | 7   | 4            | 9.58   |

|              |                            |           | Irv | Jef | fries | • W | ildc | at fr | om 1 | 926 | -28 |    |     |               |         |      |
|--------------|----------------------------|-----------|-----|-----|-------|-----|------|-------|------|-----|-----|----|-----|---------------|---------|------|
| Position: Ir | nfielder Bats: Right Throv | ws: Right |     |     |       |     |      |       |      |     |     |    | Deb | out: April 30 | ), 1930 |      |
| Year         | Team                       | G         | AB  | R   | Н     | 2B  | 3B   | HR    | RBI  | SB  | CS  | ВВ | so  | ВА            | ОВР     | SLG  |
| 1930         | Chicago White Sox          | 40        | 97  | 14  | 23    | 3   | 0    | 2     | 11   | 1   | 2   | 3  | 2   | .237          | .275    | .330 |
| 1931         | Chicago White Sox          | 79        | 223 | 29  | 50    | 10  | 0    | 2     | 16   | 3   | 0   | 14 | 9   | .224          | .270    | .296 |
| 1934         | Philadelphia Phillies      | 56        | 175 | 28  | 43    | 6   | 0    | 4     | 19   | 2   |     | 15 | 10  | .246          | .305    | .349 |
| 1304         |                            |           |     |     |       |     |      |       |      |     |     |    |     |               |         |      |



|              |                         |         | Jei | ff Ke | ene | r•W | /ildc | at f | rom 1 | .980 | -81 |    |    |     |             |        |
|--------------|-------------------------|---------|-----|-------|-----|-----|-------|------|-------|------|-----|----|----|-----|-------------|--------|
| Position: Pi | tcher Bats: Left Throws | : Right |     |       |     |     |       |      |       |      |     |    |    | Del | but: June 8 | , 1982 |
| Year         | Team                    | W       | L   | G     | GS  | CG  | SHO   | sv   | IP    | Н    | R   | ER | HR | ВВ  | so          | ERA    |
| 1982         | St. Louis Cardinals     | 1       | 1   | 19    | 0   | 0   | 0     | 0    | 22.1  | 19   | 8   | 4  | 1  | 19  | 25          | 1.61   |
| 1983         | St. Louis Cardinals     | 0       | 0   | 4     | 0   | 0   | 0     | 0    | 4.3   | 6    | 4   | 4  | 0  | 1   | 4           | 8.31   |
| 2 seasons    |                         | 1       | 1   | 23    | 0   | 0   | 0     | 0    | 26.2  | 25   | 12  | 8  | 1  | 20  | 29          | 2.70   |



|               |                        |        | Pa | ul K | ilgus | • W | ildco | at fi | om 1  | 981 <sup>.</sup> | -84 |     |     |             |        |      |
|---------------|------------------------|--------|----|------|-------|-----|-------|-------|-------|------------------|-----|-----|-----|-------------|--------|------|
| Position: Pit | cher Bats: Left Throws | : Left |    |      |       |     |       |       |       |                  |     |     | Del | out: June 7 | , 1987 |      |
| Year          | Team                   | w      | L  | G    | GS    | CG  | SHO   | sv    | IP    | Н                | R   | ER  | HR  | ВВ          | so     | ERA  |
| 1987          | Texas Rangers          | 2      | 7  | 25   | 12    | 0   | 0     | 0     | 89.1  | 95               | 45  | 41  | 14  | 31          | 42     | 4.13 |
| 1988          | Texas Rangers          | 12     | 15 | 32   | 32    | 5   | 3     | 0     | 203.1 | 190              | 105 | 94  | 18  | 71          | 88     | 4.16 |
| 1989          | Chicago Cubs           | 6      | 10 | 35   | 23    | 0   | 0     | 2     | 145.2 | 164              | 90  | 71  | 9   | 49          | 61     | 4.39 |
| 1990          | Toronto Blue Jays      | 0      | 0  | 11   | 0     | 0   | 0     | 0     | 16.3  | 19               | 11  | 11  | 2   | 7           | 7      | 6.06 |
| 1991          | Baltimore Orioles      | 0      | 2  | 38   | 0     | 0   | 0     | 1     | 62    | 60               | 38  | 35  | 8   | 24          | 32     | 5.08 |
| 1993          | St. Louis Cardinals    | 1      | 0  | 22   | 1     | 0   | 0     | 1     | 28.2  | 18               | 2   | 2   | 1   | 8           | 21     | 0.63 |
| 6 seasons     |                        | 21     | 34 | 163  | 68    | 5   | 3     | 4     | 545.1 | 546              | 291 | 254 | 52  | 190         | 251    | 4.19 |



**Debut:** June 8, 1990

### Jim Leyritz • Wildcat in 1985

Position: Catcher Bats: Right Throws: Right

• 1996 World Series Champion (New York Yankees)

• 1998 World Series (San Diego Padres)

• 1999 World Series Champion (New York Yankees)

| Year       | Team                | G   | AB   | R   | Н   | 2B  | 3B | HR | RBI | SB | CS | BB  | SO  | BA   | OBP  | SLG  |
|------------|---------------------|-----|------|-----|-----|-----|----|----|-----|----|----|-----|-----|------|------|------|
| 1990       | New York Yankees    | 92  | 303  | 28  | 78  | 13  | 1  | 5  | 25  | 2  | 3  | 27  | 51  | .257 | .331 | .356 |
| 1991       | New York Yankees    | 32  | 77   | 8   | 14  | 3   | 0  | 0  | 4   | 0  | 1  | 13  | 15  | .182 | .300 | .221 |
| 1992       | New York Yankees    | 63  | 144  | 17  | 37  | 6   | 0  | 7  | 26  | 0  | 1  | 14  | 22  | .257 | .341 | .444 |
| 1993       | New York Yankees    | 95  | 259  | 43  | 80  | 14  | 0  | 14 | 53  | 0  | 0  | 37  | 59  | .309 | .410 | .525 |
| 1994       | New York Yankees    | 75  | 249  | 47  | 66  | 12  | 0  | 17 | 58  | 0  | 0  | 35  | 61  | .265 | .365 | .518 |
| 1995       | New York Yankees    | 77  | 264  | 37  | 71  | 12  | 0  | 7  | 37  | 1  | 1  | 37  | 73  | .269 | .374 | .394 |
| 1996       | New York Yankees    | 88  | 265  | 23  | 70  | 10  | 0  | 7  | 40  | 2  | 0  | 30  | 68  | .264 | .355 | .381 |
| 1997       | Anaheim Angels      | 84  | 294  | 47  | 81  | 7   | 0  | 11 | 50  | 1  | 1  | 37  | 56  | .276 | .357 | .412 |
|            | Texas Rangers       | 37  | 85   | 11  | 24  | 4   | 0  | 0  | 14  | 1  | 0  | 23  | 22  | .282 | .446 | .329 |
|            | TOT                 | 121 | 379  | 58  | 105 | 11  | 0  | 11 | 64  | 2  | 1  | 60  | 78  | .277 | .379 | .393 |
| 1998       | Boston Red Sox      | 52  | 129  | 17  | 37  | 6   | 0  | 8  | 24  | 0  | 0  | 21  | 34  | .287 | .385 | .519 |
|            | San Diego Padres    | 62  | 143  | 17  | 38  | 10  | 0  | 4  | 18  | 0  | 0  | 21  | 40  | .266 | .384 | .420 |
|            | TOT                 | 114 | 272  | 34  | 75  | 16  | 0  | 12 | 42  | 0  | 0  | 42  | 74  | .276 | .384 | .467 |
| 1999       | San Diego Padres    | 50  | 134  | 17  | 32  | 5   | 0  | 8  | 21  | 0  | 0  | 15  | 37  | .239 | .331 | .455 |
|            | New York Yankees    | 31  | 66   | 8   | 15  | 4   | 1  | 0  | 5   | 0  | 0  | 13  | 17  | .227 | .354 | .318 |
|            | TOT                 | 81  | 200  | 25  | 47  | 9   | 1  | 8  | 26  | 0  | 0  | 28  | 54  | .235 | .339 | .410 |
| 2000       | New York Yankees    | 24  | 55   | 2   | 12  | 0   | 0  | 1  | 4   | 0  | 0  | 7   | 14  | .218 | .317 | .273 |
|            | Los Angeles Dodgers | 41  | 60   | 3   | 12  | 1   | 0  | 1  | 8   | 0  | 0  | 7   | 12  | .200 | .294 | .267 |
|            | TOT                 | 65  | 115  | 5   | 24  | 1   | 0  | 2  | 12  | 0  | 0  | 14  | 26  | .209 | .305 | .270 |
| 11 seasons |                     | 903 | 2527 | 325 | 667 | 107 | 2  | 90 | 387 | 7  | 7  | 337 | 581 | .264 | .362 | .415 |



|           |                        |         | Larr  | y Luc | ebbe | rs • | Wild | lcat | from  | 198 | 8-9 | 0  |    |    |            |         |
|-----------|------------------------|---------|-------|-------|------|------|------|------|-------|-----|-----|----|----|----|------------|---------|
| Position: | Pitcher Bats: Right Th | rows: F | Right |       |      |      |      |      |       |     |     |    |    | D  | ebut: July | 3, 1993 |
| Year      | Team                   | W       | L     | G     | GS   | CG   | SHO  | SV   | IP    | Н   | R   | ER | HR | ВВ | SO         | ERA     |
| 1993      | Cincinnati Reds        | 2       | 5     | 14    | 14   | 0    | 0    | 0    | 77.1  | 74  | 49  | 39 | 7  | 38 | 38         | 4.54    |
| 1999      | St. Louis Cardinals    | 3       | 3     | 8     | 8    | 1    | 0    | 0    | 45.2  | 46  | 27  | 26 | 8  | 16 | 16         | 5.12    |
| 2000      | Cincinnati Reds        | 0       | 2     | 14    | 1    | 0    | 0    | 1    | 20.1  | 27  | 15  | 14 | 1  | 12 | 9          | 6.20    |
| 3 season  | s                      | 5       | 10    | 36    | 23   | 1    | 0    | 1    | 143.1 | 147 | 91  | 79 | 16 | 66 | 63         | 4.96    |



| her <b>Bats</b> : Right <b>1</b> | Throws: | Right<br>AB     | В                   |                        |                           |                             |                               |                                 |                                    |                                      |                                        |                                          |                                             | out: Sept.                                       | ,                                                     |
|----------------------------------|---------|-----------------|---------------------|------------------------|---------------------------|-----------------------------|-------------------------------|---------------------------------|------------------------------------|--------------------------------------|----------------------------------------|------------------------------------------|---------------------------------------------|--------------------------------------------------|-------------------------------------------------------|
| eam                              | G       | ۸D              | ъ.                  |                        |                           |                             |                               |                                 |                                    |                                      |                                        |                                          |                                             |                                                  |                                                       |
| ouiii                            | 9       | AD              | R                   | Н                      | 2B                        | 3B                          | HR                            | RBI                             | SB                                 | CS                                   | BB                                     | SO                                       | BA                                          | OBP                                              | SLG                                                   |
| ampa Bay Rays                    | 15      | 35              | 2                   | 6                      | 3                         | 0                           | 0                             | 2                               | 0                                  | 0                                    | 0                                      | 8                                        | .171                                        | .171                                             | .257                                                  |
| ampa Bay Rays                    | 42      | 119             | 10                  | 27                     | 7                         | 0                           | 3                             | 15                              | 0                                  | 0                                    | 4                                      | 36                                       | .227                                        | .252                                             | .361                                                  |
|                                  | 57      | 154             | 12                  | 333                    | 10                        | 0                           | 3                             | 17                              | 0                                  | 0                                    | 4                                      | 44                                       | .214                                        | .234                                             | .338                                                  |
|                                  |         | npa Bay Rays 42 | mpa Bay Rays 42 119 | mpa Bay Rays 42 119 10 | mpa Bay Rays 42 119 10 27 | mpa Bay Rays 42 119 10 27 7 | mpa Bay Rays 42 119 10 27 7 0 | mpa Bay Rays 42 119 10 27 7 0 3 | mpa Bay Rays 42 119 10 27 7 0 3 15 | mpa Bay Rays 42 119 10 27 7 0 3 15 0 | mpa Bay Rays 42 119 10 27 7 0 3 15 0 0 | mpa Bay Rays 42 119 10 27 7 0 3 15 0 0 4 | mpa Bay Rays 42 119 10 27 7 0 3 15 0 0 4 36 | npa Bay Rays 42 119 10 27 7 0 3 15 0 0 4 36 .227 | npa Bay Rays 42 119 10 27 7 0 3 15 0 0 4 36 .227 .252 |



|           |                         |         | Al    | ех М | leye | r • W | lildco | at fr | om 2 | 009 | -11 |    |     |          |          |       |
|-----------|-------------------------|---------|-------|------|------|-------|--------|-------|------|-----|-----|----|-----|----------|----------|-------|
| Position: | Pitcher Bats: Right Thi | rows: R | Right |      |      |       |        |       |      |     |     |    | Deb | ut: June | 26, 2015 |       |
| Year      | Team                    | W       | L     | G    | GS   | CG    | SHO    | SV    | IP   | Н   | R   | ER | HR  | ВВ       | SO       | ERA   |
| 2015      | Minnesota Twins         | 0       | 0     | 2    | 0    | 0     | 0      | 0     | 2.2  | 4   | 5   | 5  | 2   | 3        | 3        | 16.88 |
| 2016      | Minnesota Twins         | 0       | 1     | 2    | 1    | 0     | 0      | 0     | 3.2  | 8   | 5   | 5  | 1   | 4        | 5        | 12.27 |
|           | Los Angeles Angels      | 1       | 2     | 5    | 5    | 0     | 0      | 0     | 21.2 | 17  | 11  | 11 | 3   | 13       | 24       | 4.57  |
|           | TOT                     | 1       | 2     | 7    | 6    | 0     | 0      | 0     | 25.1 | 25  | 16  | 16 | 4   | 17       | 29       | 5.68  |
| 2 seasons | }                       | 1       | 2     | 9    | 6    | 0     | 0      | 0     | 28.0 | 29  | 21  | 21 | 5   | 20       | 32       | 6.75  |



|                     |                        | Cho    | ırles    | "Cot | ton | " Na | sh• | Wild | lcat 1 | rom | 196 | 1-64 | •  |          |           |      |
|---------------------|------------------------|--------|----------|------|-----|------|-----|------|--------|-----|-----|------|----|----------|-----------|------|
| Position: F<br>1967 | First Base Bats: Right | Throws | s: Right |      |     |      |     |      |        |     |     |      |    | Debut: S | September | 1,   |
| Year                | Team                   | G      | AB       | R    | Н   | 2B   | 3B  | HR   | RBI    | SB  | CS  | BB   | SO | ВА       | OBP       | SLG  |
| 1967                | Chicago White Sox      | 3      | 3        | 1    | 0   | 0    | 0   | 0    | 0      | 0   | 0   | 1    | 0  | .000     | .250      | .000 |
| 1969                | Minnesota Twins        | 6      | 9        | 0    | 2   | 0    | 0   | 0    | 0      | 0   | 0   | 1    | 2  | .222     | .300      | .222 |
| 1970                | Minnesota Twins        | 4      | 4        | 1    | 1   | 0    | 0   | 0    | 2      | 0   | 1   | 1    | 1  | .250     | .400      | .250 |
| 3 seasons           |                        | 13     | 16       | 2    | 3   | 0    | 0   | 0    | 2      | 0   | 1   | 3    | 3  | .187     | .316      | .187 |





# WE ARE 1.





|           |                         |             | Jiı      | m Pa     | ırk•  | Wilc | lcat i | in 19 | <b>911</b> , 1 | 913 | -14 |    |    |           |            |         |
|-----------|-------------------------|-------------|----------|----------|-------|------|--------|-------|----------------|-----|-----|----|----|-----------|------------|---------|
| Position: | Pitcher Bats: Right Thr | ows: Righ   | nt       |          |       |      |        |       |                |     |     |    |    | Debut: Se | eptember 7 | 7, 1915 |
| Year      | Team                    | W           | L        | G        | GS    | CG   | SHO    | sv    | IP             | Н   | R   | ER | HR | BB        | SO         | ERA     |
| 1915      | St. Louis Browns        | 2           | 0        | 3        | 3     | 1    | 0      | 0     | 22.2           | 18  | 8   | 3  | 1  | 9         | 5          | 1.19    |
| 1916      | St. Louis Browns        | 1           | 4        | 26       | 6     | 1    | 0      | 0     | 79             | 69  | 28  | 23 | 2  | 25        | 26         | 2.62    |
| 1917      | St. Louis Browns        | 1           | 1        | 13       | 0     | 0    | 0      | 0     | 20.1           | 27  | 20  | 15 | 1  | 12        | 9          | 6.64    |
| 3 seasons | S                       | 4           | 5        | 42       | 9     | 2    | 0      | 0     | 122            | 114 | 56  | 41 | 4  | 46        | 40         | 3.02    |
| Note: The | St. Louis Browns became | e the Balti | imore Or | ioles in | 1954. |      |        |       |                |     |     |    |    |           |            |         |



|          |                          |         | Jef   | f Pa | rret | t•V | Vildc | at f | rom 1 | .980 | -83 |     |    |     |             |         |
|----------|--------------------------|---------|-------|------|------|-----|-------|------|-------|------|-----|-----|----|-----|-------------|---------|
| Position | : Pitcher Bats: Right Th | rows: F | Right |      |      |     |       |      |       |      |     |     |    | Deb | ut: April 1 | 1, 1986 |
| Year     | Team                     | W       | L     | G    | GS   | CG  | SHO   | sv   | IP    | Н    | R   | ER  | HR | ВВ  | so          | ERA     |
| 1986     | Montreal Expos           | 0       | 1     | 12   | 0    | 0   | 0     | 0    | 20.1  | 19   | 11  | 11  | 3  | 13  | 21          | 4.87    |
| 1987     | Montreal Expos           | 7       | 6     | 45   | 0    | 0   | 0     | 6    | 62    | 53   | 33  | 29  | 8  | 30  | 56          | 4.21    |
| 1988     | Montreal Expos           | 12      | 4     | 61   | 0    | 0   | 0     | 6    | 91.2  | 66   | 29  | 27  | 8  | 45  | 62          | 2.65    |
| 1989     | Philadelphia Phillies    | 12      | 6     | 72   | 0    | 0   | 0     | 6    | 105.2 | 90   | 43  | 35  | 6  | 44  | 98          | 2.98    |
| 1990     | Philadelphia Phillies    | 4       | 9     | 47   | 5    | 0   | 0     | 1    | 81.2  | 92   | 51  | 47  | 10 | 36  | 69          | 5.18    |
|          | Atlanta Braves           | 1       | 1     | 20   | 0    | 0   | 0     | 1    | 27    | 27   | 11  | 9   | 1  | 19  | 17          | 3.00    |
|          | TOT                      | 5       | 10    | 67   | 5    | 0   | 0     | 2    | 108.2 | 119  | 62  | 56  | 11 | 55  | 86          | 4.64    |
| 1991     | Atlanta Braves           | 1       | 2     | 18   | 0    | 0   | 0     | 1    | 21.1  | 31   | 18  | 15  | 2  | 12  | 14          | 6.33    |
| 1992     | Oakland Athletics        | 9       | 1     | 66   | 0    | 0   | 0     | 0    | 98.1  | 81   | 35  | 33  | 7  | 42  | 78          | 3.02    |
| 1993     | Colorado Rockies         | 3       | 3     | 40   | 6    | 0   | 0     | 1    | 73.2  | 78   | 47  | 44  | 6  | 45  | 66          | 5.38    |
| 1995     | St. Louis Cardinals      | 4       | 7     | 59   | 0    | 0   | 0     | 0    | 76.2  | 71   | 33  | 31  | 8  | 28  | 71          | 3.64    |
| 1996     | St. Louis Cardinals      | 2       | 2     | 33   | 0    | 0   | 0     | 0    | 42.1  | 40   | 20  | 20  | 2  | 20  | 42          | 4.25    |
| -        | Philadelphia Phillies    | 1       | 1     | 18   | 0    | 0   | 0     | 0    | 24    | 24   | 5   | 5   | 0  | 11  | 22          | 1.88    |
|          | TOT                      | 3       | 3     | 51   | 0    | 0   | 0     | 0    | 66.1  | 64   | 25  | 25  | 2  | 31  | 64          | 3.39    |
| 10 seaso | ons                      | 56      | 43    | 491  | 11   | 0   | 0     | 22   | 724.2 | 672  | 336 | 306 | 61 | 345 | 616         | 3.80    |



|           |                       |          | Jam | es P | axto | on • ¹ | Wild | cat | from  | 200 | 7-09 | 3   |    |                   |             |      |
|-----------|-----------------------|----------|-----|------|------|--------|------|-----|-------|-----|------|-----|----|-------------------|-------------|------|
| Position: | Pitcher Bats: Left Th | rows: Le | ft  |      |      |        |      |     |       |     |      |     | I  | <b>Debut</b> : Se | ept. 7, 201 | 3    |
| Year      | Team                  | W        | L   | G    | GS   | CG     | SHO  | SV  | IP    | Н   | R    | ER  | HR | BB                | SO          | ERA  |
| 2013      | Seattle Mariners      | 3        | 0   | 4    | 4    | 0      | 0    | 0   | 24.0  | 15  | 5    | 4   | 2  | 7                 | 21          | 1.50 |
| 2014      | Seattle Mariners      | 6        | 4   | 13   | 13   | 0      | 0    | 0   | 74.0  | 60  | 29   | 25  | 3  | 29                | 59          | 3.04 |
| 2015      | Seattle Mariners      | 3        | 4   | 13   | 13   | 0      | 0    | 0   | 67.0  | 67  | 34   | 29  | 8  | 29                | 56          | 3.90 |
| 2016      | Seattle Mariners      | 6        | 7   | 20   | 20   | 0      | 0    | 0   | 121.0 | 134 | 62   | 51  | 9  | 24                | 117         | 3.79 |
| 4 season  | ıs                    | 18       | 15  | 50   | 50   | 0      | 0    | 0   | 286.0 | 276 | 130  | 109 | 22 | 89                | 253         | 3.43 |



|          |                         |                  | P        | IJ Re | eed '       | Wil       | dcat      | fro         | m 20     | 12-1      | 4           |              |              |                   |                 |                    |
|----------|-------------------------|------------------|----------|-------|-------------|-----------|-----------|-------------|----------|-----------|-------------|--------------|--------------|-------------------|-----------------|--------------------|
| Position | : First Baseman Bats: I | _eft <b>Thro</b> | ws: Left |       |             |           |           |             |          |           |             |              | ı            | Debut: Ju         | ne 25, 201      | 16                 |
| Vaar     | Team                    |                  |          |       |             |           |           |             |          |           |             |              |              |                   |                 |                    |
| Year     | Team                    | G                | AB       | R     | Н           | 2B        | 3B        | HR          | RBI      | SB        | CS          | BB           | SO           | BA                | OBP             | SLG                |
| 2016     | Houston Astros          | 45               | 122      | 11    | <b>H</b> 20 | <b>2B</b> | <b>3B</b> | <b>HR</b> 3 | RBI<br>8 | <b>SB</b> | <b>CS</b> 0 | <b>BB</b> 18 | <b>SO</b> 48 | <b>BA</b><br>.164 | <b>OBP</b> .270 | <b>SLG</b><br>.262 |



|           |                        |          | Tay | lor F | Roge | rs • | Wild | cat | from | 201 | .0-12 | 2  |    |                   |             |      |
|-----------|------------------------|----------|-----|-------|------|------|------|-----|------|-----|-------|----|----|-------------------|-------------|------|
| Position: | Pitcher Bats: Left Thi | rows: Le | ft  |       |      |      |      |     |      |     |       |    | I  | <b>Debut</b> : Ap | or.14, 2016 | ;    |
| Year      | Team                   | W        | L   | G     | GS   | CG   | SHO  | SV  | IP   | Н   | R     | ER | HR | BB                | SO          | ERA  |
| 2016      | Minnesota Twins        | 3        | 1   | 57    | 0    | 0    | 0    | 0   | 61.1 | 63  | 29    | 27 | 7  | 16                | 64          | 3.96 |
| 1 season  |                        | 3        | 1   | 57    | 0    | 0    | 0    | 0   | 61.1 | 63  | 29    | 27 | 7  | 16                | 64          | 3.96 |



|             |                       |         | Ch | ris R | usin | • W | ildco | ıt fr | om 2  | 006 | -09 |     |    |                  |            |      |
|-------------|-----------------------|---------|----|-------|------|-----|-------|-------|-------|-----|-----|-----|----|------------------|------------|------|
| Position: F | itcher Bats: Left Thr | ows: Le | ft |       |      |     |       |       |       |     |     |     | I  | <b>Debut:</b> Au | ıg. 21, 20 | 12   |
| Year        | Team                  | W       | L  | G     | GS   | CG  | SHO   | SV    | IP    | Н   | R   | ER  | HR | BB               | SO         | ERA  |
| 2012        | Chicago Cubs          | 2       | 3  | 7     | 7    | 0   | 0     | 0     | 29.2  | 38  | 22  | 21  | 4  | 11               | 21         | 6.37 |
| 2013        | Chicago Cubs          | 2       | 6  | 13    | 13   | 0   | 0     | 0     | 66.1  | 66  | 30  | 29  | 8  | 24               | 36         | 3.93 |
| 2014        | Chicago Cubs          | 0       | 0  | 4     | 0    | 0   | 0     | 0     | 12.2  | 16  | 10  | 10  | 1  | 5                | 8          | 7.11 |
| 2015        | Colorado Rockies      | 6       | 10 | 24    | 22   | 2   | 1     | 0     | 131.2 | 170 | 88  | 78  | 19 | 41               | 86         | 5.33 |
| 2016        | Colorado Rockies      | 3       | 5  | 29    | 7    | 0   | 0     | 0     | 84.1  | 82  | 36  | 35  | 5  | 23               | 69         | 3.74 |
| 5 seasons   |                       | 13      | 24 | 77    | 49   | 2   | 1     | 0     | 324.2 | 372 | 186 | 173 | 37 | 104              | 220        | 4.80 |

# WE ARE K.




|           |                         |        | Jac   | k So | ıvag | e • V | Vildc | at f | rom : | L98 <u>:</u> | 3-85 |    |    |           |          |          |
|-----------|-------------------------|--------|-------|------|------|-------|-------|------|-------|--------------|------|----|----|-----------|----------|----------|
| Position: | Pitcher Bats: Right Thr | ows: F | Right |      |      |       |       |      |       |              |      |    | [  | Debut: Se | eptember | 14, 1987 |
| Year      | Team                    | W      | L     | G    | GS   | CG    | SHO   | SV   | IP    | Н            | R    | ER | HR | ВВ        | SO       | ERA      |
| 1987      | Los Angeles Dodgers     | 0      | 0     | 3    | 0    | 0     | 0     | 0    | 3.1   | 4            | 1    | 1  | 0  | 0         | 0        | 2.70     |
| 1990      | Minnesota Twins         | 0      | 2     | 17   | 0    | 0     | 0     | 1    | 26    | 37           | 26   | 24 | 3  | 11        | 12       | 8.31     |
| 2 seasons | i                       | 0      | 2     | 20   | 0    | 0     | 0     | 1    | 29.1  | 41           | 27   | 25 | 3  | 11        | 12       | 7.67     |



| Position: Se | cond Base Bats: Right Ti | hrows: I | Right |     |     |     |    |    |     |    |    |     | De  | but: May 1 | , 1990 |      |
|--------------|--------------------------|----------|-------|-----|-----|-----|----|----|-----|----|----|-----|-----|------------|--------|------|
| Year         | Team                     | G        | AB    | R   | Н   | 2B  | 3B | HR | RBI | SB | CS | ВВ  | so  | ВА         | OBP    | SLG  |
| 1990         | Kansas City Royals       | 32       | 91    | 7   | 25  | 6   | 1  | 0  | 8   | 3  | 3  | 2   | 17  | .275       | .292   | .363 |
| 1991         | Kansas City Royals       | 144      | 369   | 45  | 80  | 16  | 4  | 5  | 34  | 17 | 11 | 30  | 75  | .217       | .283   | .322 |
| 1992         | Kansas City Royals       | 36       | 94    | 6   | 14  | 5   | 1  | 1  | 11  | 2  | 2  | 3   | 17  | .149       | .175   | .255 |
| 1993         | Kansas City Royals       | 8        | 10    | 0   | 1   | 0   | 0  | 0  | 0   | 1  | 0  | 2   | 2   | .100       | .250   | .100 |
| 1994         | Kansas City Royals       | 64       | 183   | 28  | 44  | 6   | 2  | 8  | 24  | 18 | 3  | 13  | 39  | .240       | .289   | .426 |
| 1995         | Boston Red Sox           | 21       | 47    | 6   | 11  | 3   | 0  | 0  | 3   | 3  | 1  | 4   | 13  | .234       | .294   | .298 |
| 1996         | Chicago Cubs             | 27       | 31    | 5   | 7   | 1   | 0  | 2  | 6   | 0  | 1  | 2   | 11  | .226       | .286   | .452 |
| 1997         | San Diego Padres         | 13       | 33    | 4   | 9   | 3   | 0  | 1  | 6   | 0  | 0  | 3   | 4   | .273       | .324   | .455 |
| 1998         | Colorado Rockies         | 23       | 26    | 3   | 6   | 1   | 0  | 1  | 2   | 0  | 0  | 2   | 8   | .231       | .286   | .385 |
| 1999         | Colorado Rockies         | 92       | 262   | 58  | 91  | 26  | 3  | 10 | 37  | 14 | 0  | 31  | 41  | .347       | .413   | .584 |
| 2000         | Colorado Rockies         | 115      | 263   | 52  | 68  | 11  | 7  | 9  | 40  | 8  | 4  | 28  | 40  | .259       | .340   | .456 |
| 2001         | Colorado Rockies         | 114      | 242   | 37  | 70  | 14  | 5  | 4  | 24  | 14 | 3  | 15  | 44  | .289       | .337   | .438 |
| 2002         | Colorado Rockies         | 106      | 234   | 30  | 55  | 12  | 1  | 6  | 21  | 4  | 1  | 21  | 41  | .235       | .304   | .372 |
| 2003         | Tampa Bay Devil Rays     | 59       | 84    | 14  | 16  | 5   | 2  | 2  | 7   | 1  | 0  | 10  | 17  | .190       | .289   | .369 |
| 14 seasons   |                          | 854      | 1969  | 295 | 497 | 109 | 26 | 49 | 223 | 85 | 29 | 166 | 369 | .252       | .315   | .409 |



|             |                           |          | Mark | Tho | mps | on ' | Wild | dcat | fron  | n 19 | 90-9 | 2   |    |     |              |      |
|-------------|---------------------------|----------|------|-----|-----|------|------|------|-------|------|------|-----|----|-----|--------------|------|
| Position: P | Pitcher Bats: Right Throw | s: Right |      |     |     |      |      |      |       |      |      |     |    | Deb | ut: July 26, | 1994 |
| Year        | Team                      | W        | L    | G   | GS  | CG   | SHO  | sv   | IP    | Н    | R    | ER  | HR | ВВ  | so           | ERA  |
| 1994        | Colorado Rockies          | 1        | 1    | 2   | 2   | 0    | 0    | 0    | 9     | 16   | 9    | 9   | 2  | 8   | 5            | 9.00 |
| 1995        | Colorado Rockies          | 2        | 3    | 21  | 5   | 0    | 0    | 0    | 51    | 73   | 42   | 37  | 7  | 22  | 30           | 6.53 |
| 1996        | Colorado Rockies          | 9        | 11   | 34  | 28  | 3    | 1    | 0    | 169.2 | 189  | 109  | 100 | 25 | 74  | 99           | 5.30 |
| 1997        | Colorado Rockies          | 3        | 3    | 6   | 6   | 0    | 0    | 0    | 29.2  | 40   | 27   | 26  | 8  | 13  | 9            | 7.89 |
| 1998        | Colorado Rockies          | 1        | 2    | 6   | 6   | 0    | 0    | 0    | 23.1  | 36   | 22   | 20  | 8  | 12  | 14           | 7.71 |
| 1999        | St. Louis Cardinals       | 1        | 3    | 5   | 5   | 0    | 0    | 0    | 29.1  | 26   | 12   | 9   | 1  | 17  | 22           | 2.76 |
| 2000        | St. Louis Cardinals       | 1        | 1    | 20  | 0   | 0    | 0    | 0    | 25    | 24   | 21   | 14  | 4  | 15  | 19           | 5.04 |
| 7 seasons   |                           | 18       | 24   | 94  | 52  | 3    | 1    | 0    | 337   | 404  | 242  | 215 | 55 | 161 | 198          | 5.74 |



| Position: Pit | tcher Bats: Right Throws | : Right |    |    |    |    |     |    |       |     |     |     |    | Deb | ut: May 21 | , 1994 |
|---------------|--------------------------|---------|----|----|----|----|-----|----|-------|-----|-----|-----|----|-----|------------|--------|
| Year          | Team                     | W       | L  | G  | GS | CG | SHO | SV | IP    | Н   | R   | ER  | HR | ВВ  | so         | ERA    |
| 1994          | San Francisco Giants     | 8       | 2  | 16 | 14 | 0  | 0   | 0  | 84    | 70  | 37  | 33  | 4  | 43  | 56         | 3.54   |
| 1995          | San Francisco Giants     | 6       | 3  | 18 | 18 | 1  | 0   | 0  | 122.2 | 124 | 58  | 50  | 14 | 40  | 95         | 3.67   |
| 1996          | San Francisco Giants     | 9       | 14 | 32 | 32 | 0  | 0   | 0  | 181.2 | 196 | 123 | 109 | 17 | 78  | 97         | 5.40   |
| 1997          | San Francisco Giants     | 4       | 7  | 18 | 17 | 0  | 0   | 0  | 89    | 80  | 56  | 49  | 11 | 59  | 52         | 4.96   |
| 4 seasons     |                          | 27      | 26 | 84 | 81 | 1  | 0   | 0  | 477.1 | 470 | 274 | 241 | 46 | 220 | 300        | 4.54   |



| Position: Pit | cher Bats: Right Throws | : Right |    |     |     |    |     |    |        |      |     |     | Deb | ut: April 22 | 2, 2003 |       |
|---------------|-------------------------|---------|----|-----|-----|----|-----|----|--------|------|-----|-----|-----|--------------|---------|-------|
| Year          | Team                    | W       | L  | G   | GS  | CG | SHO | sv | IP     | Н    | R   | ER  | HR  | ВВ           | SO      | ERA   |
| 2003          | Arizona Diamondbacks    | 10      | 9  | 29  | 28  | 1  | 1   | 0  | 180.2  | 140  | 65  | 57  | 12  | 68           | 172     | 2.84  |
| 2004          | Arizona Diamondbacks    | 7       | 16 | 35  | 35  | 1  | 0   | 0  | 208    | 194  | 111 | 83  | 17  | 119          | 164     | 3.59  |
| 2005          | Arizona Diamondbacks    | 14      | 12 | 33  | 33  | 1  | 0   | 0  | 229    | 229  | 98  | 90  | 21  | 59           | 172     | 3.54  |
| 2006          | Arizona Diamondbacks    | 16      | 8  | 33  | 33  | 5  | 3   | 0  | 235    | 216  | 91  | 81  | 15  | 50           | 178     | 3.10  |
| 2007          | Arizona Diamondbacks    | 18      | 10 | 34  | 34  | 4  | 3   | 0  | 236.1  | 209  | 91  | 79  | 12  | 72           | 194     | 3.01  |
| 2008          | Arizona Diamondbacks    | 22      | 7  | 34  | 34  | 3  | 1   | 0  | 226.2  | 206  | 95  | 83  | 13  | 65           | 183     | 3.30  |
| 2009          | Arizona Diamondbacks    | 0       | 0  | 1   | 1   | 0  | 0   | 0  | 4.0    | 6    | 6   | 6   | 2   | 2            | 2       | 13.50 |
| 7 seasons     |                         | 87      | 62 | 199 | 198 | 15 | 8   | 0  | 1319.2 | 1200 | 557 | 479 | 92  | 435          | 1065    | 3.27  |





# WE ARE 14.



### **ALL-TIME LETTERWINNERS**

| A<br>Jeff Abbott    | 1991-94 |
|---------------------|---------|
| Wayne Able          | 1983-8  |
| Aaron Acuff         | 1994-9  |
| Brian Adams         | 2010-1  |
| William Adams       | 196     |
| Adrian Adkins       | 1990    |
| Mike Agnich         | 1983-8  |
| Andrew Albers       | 2005-0  |
| Marvin Akers        | 194     |
| Charles Alberts     | 1924-20 |
| W.O. Alden          | 1906-0  |
| Donald Alexander    | 198     |
| Todd Allen          | 1989    |
| Willie Allen        | 194     |
| Ed Allin            | 194     |
| Charles Anderson    | 1952-54 |
| Mayo Anderson       | 1926-2  |
| Richard Anderson    | 1966-6  |
| Tim Anderson        | 1980-8  |
| R. Archdeacon       | 190     |
| Jeff Archer         | 2002-04 |
| Zach Archer         | 2003-04 |
| Clint Arnold        | 1983-8  |
| Zach Arnold         | 2013-1  |
| R.R. Arnold         | 192     |
| R. Van Arsdale      | 1923    |
| Jay Atkerson        | 195     |
| A. Stewart Augustus | 1930-3  |
| В                   |         |
| Brock Baber         | 2005-0  |
| L.E. Bach           | 1926-2  |
| Stanley Baer        | 1906-0  |
| Joey Bailey         | 196     |
| Roy Bailey          | 1987-8  |
| David Bair          | 1970-7  |
| James Baker         | 1975-7  |
| Thomas Ballantine   | 192     |
| Dima Ballard        | 2010    |
| Mark Ballenger      | 1981-8  |
| Thomas Bannon       | 1970-7  |
| Jesse Barber        | 2002-0  |
| Joseph Barber       | 1960-6  |
| Bill Barker         | 1979-8  |
| Clifford Barker     | 1947-4  |
| Kyle Barrett        | 2013-1  |
|                     |         |
| J.D. Barnes         | 1930-3  |
| James Baskett       | 1946-4  |
| Bryce Bastien       | 2019    |
| D. Baugh            | 192     |
| Bryce Bastien       | 2014    |
| Harry Rauction      | 107     |

Harry Baustien

Thomas Bernal Stanley Baer

Kenneth Beard

Ralph Beard

Chad Bazzell

Jerry Beam

1977 1993-95

1921

1905

2012-13

1959-60 1947-48

| Luke Becker           | 2016          |
|-----------------------|---------------|
| Dustin Beggs          | 2015-16       |
| Gerald Belcher        | 1973-74       |
| Scott Belding         | 1985-86       |
| Andy Bendix           | 1996-98       |
| Bob Bennett           | 1955          |
| Thomas Bernal         | 2012-15       |
| Leo Bernat            | 1974          |
| Michael Bertram       | 2003-06       |
| Ron Bertsch           | 1959-60       |
| Bill Bibb             | 1954          |
| Jim Biggerstaff       | 1956          |
| Eric Bishop           | 1996-97       |
| O. Bishop             | 1905          |
| Kevin Bishop          | 2008          |
| Chris Bisson          | 2008-10       |
| Taylor Black          | 2010-11       |
| William Black         | 1940, 1942    |
| Doug Blair            | 1955          |
| Rob Bland             | 2003-04       |
| Paul Blandford        | 1995-96       |
| Joseph Blanton        | 2000-02       |
| B.B. Blasingame       | 1927          |
| Dale Blythe           | 1955          |
| Mark Blythe           | 1986-89       |
| Bruce Boebler         | 1942          |
| Jeff Boehm            | 2012-13       |
| Rodney Bolton         | 1989-90       |
| Matt Borne            | 1995-98       |
| Mike Botkin           | 1979-82       |
| Sean Bouthilette      | 2009-10       |
| Frank Bower           | 1942          |
| Matt Bowles           | 1992-94       |
| John Bowling          | 1971-74       |
| Shane Boyd            | 2001, 2004    |
| Junior Braddy         | 1991          |
| Bradford              | 1903          |
| Matt Bragga           | 1991-94       |
| Timothy Brandenburg   | 1977, 1979-80 |
| Ben Bransom           | 1974          |
| Mike Breyman          | 2003-04       |
| Andrew Bryant         | 2013          |
| Smith Broadbent       | 1934          |
| Caleb Brock           | 2001-03       |
| Eddie Brooks          | 1992-94       |
| A. Brown              | 1920          |
| Frank Brown           | 1957          |
| O. Brown              | 1921-22       |
|                       | 2007          |
| Colby Brown           |               |
| Mike Brown Zack Brown | 2006-07       |
|                       | 2014-16       |
| Derek Bryant          | 1970-73       |
| Robert Buchanan       | 1985-88       |
| Chad Buckman          | 1995          |
| Justin Bunch          | 1995-98       |
| John Burnett          | 1950          |
| J.S. Burnham          | 1920          |
| Lawrence S. Burnham   | 1922-23       |
| Andy Burns            | 2009-10       |
| Burns                 | 1911          |

| 12112                             |                 |
|-----------------------------------|-----------------|
| Burruss                           | 1910-11         |
| Steven Bush                       | 1973-75         |
| Bustin                            | 1918            |
| Gary Butterman                    | 1946-47         |
| <b>C</b>                          |                 |
|                                   | 1072.72         |
| Steve Cain                        | 1972-73         |
| G.C. Caldwell, Jr. Kevin Caldwell | 1940            |
| Steven Callaway                   | 2005<br>1964    |
|                                   | 1954, 1956      |
| Gerry Calvert Joe Cambion         | 1934, 1936      |
| Jared Camp                        | 1994            |
| Rick Campbell                     | 1982-85         |
| William Campbell                  | 2009            |
| Bill Carder                       | 1959-61         |
| W.E. Carnes                       | 1931            |
| Wilce B. Carnes                   | 1939-40         |
| Chris Carroll                     | 1982-85         |
| Dan Carroll                       | 1983            |
| Sawyer Carroll                    | 2007-08         |
| Neil Carstens                     | 1975            |
| Marcus Carson                     | 2014-16         |
| E.D. Carver                       | 1905            |
| Steve Casey                       | 1990-92         |
| Charles Casper                    | 1963-65         |
| Vince Castaldo                    | 1988, 1990      |
| Heath Castle                      | 2003            |
| S.E. Caudill                      | 1907-10         |
| Manny Cervantes                   | 1991            |
| William Chambers                  | 1946            |
| Chanalls                          | 1925            |
| Dan Chandler                      | 1956            |
| Jason Chaney                      | 1998-99         |
| David Allen Chapman               | 1962            |
| Steve Chappell                    | 1972-73         |
| David Cheatle                     | 1995-98         |
| Charles Chism                     | 1958            |
| Randall Clark                     | 1984-85         |
| Steven Clark                      | 1989-91         |
| Frank Clegg                       | 1948, 1950      |
| Mark Clifford                     | 1976            |
| Kyle Cody                         | 2013-16         |
| J.L. Cole                         | 1927            |
| Matthew Coleman                   | 1986-89         |
| Jason Colemire                    | 1995-98         |
| Chris Combs                       | 1993-94         |
| Ryne Combs                        | 2013-15         |
| Darrell Conley                    | 1986            |
| George Larry Conley               | 1965            |
| Mickey Conner                     | 1958-60         |
| Keith Conrad                      | 1989-90         |
| Halton Cook  Jordan Cooper        | 1908<br>2010-11 |
| Paul Cooper                       | 1920-21         |
| Rob Corrado                       | 2000-02         |
| Paul Corum                        | 1954-55         |
| Paul Corum                        | 1990-92         |
| Timothy Costello                  | 1976            |
| Kole Cottam                       | 2016            |
|                                   |                 |



| Sean Coughlin        | 2006-07       |
|----------------------|---------------|
| Austin Cousino       | 2012-14       |
| Collin Cowgill       | 2005-06, 08   |
| Randall Cox          | 1966-68       |
| Tyler Cox            | 2013          |
| Hugh Coy             | 1953-54       |
| John Crabtree, Jr.   | 1975-77       |
| Ben Crain            | 1959          |
| Karl Norman Crandall | 1963          |
| David Cravens        | 1967-69       |
| H.R. Creal           | 1908-11       |
| John Crigler         | 1956          |
| Lysle Croft          | 1924-26       |
| John Crosthwaite     | 1946, 1948-49 |
| John S. Crosthwaite  | 1908          |
| William Crouch       | 1926-27       |
| Tom Crowe            | 1972          |
| William Crumbaugh    | 1968-70       |
| Steve Culkar         | 1986-87       |
| Albert Cummins       | 1947          |
| Jay Cummins          | 1947-49       |
| Josh Cummins         | 1950          |
| Jess Curry           | 1953          |
| Phil Cutchin         | 1941-42       |
| D                    |               |

| п |
|---|
| u |
|   |

| Louie Dampier      | 1965    |
|--------------------|---------|
| H.B. Darling       | 1903-04 |
| Franco Datillo     | 1997    |
| Logan Darnell      | 2008-10 |
| T.J. Daugherty     | 2010-11 |
| Emory Davies       | 2002    |
| Joe Dawson         | 1957-59 |
| James Day          | 1952-55 |
| Forrest Dean       | 1973    |
| Steve Deaton       | 2003-06 |
| Henry Degener, Jr. | 1966-67 |
| Antone DeJesus     | 2005-07 |
| Tom Deller         | 1986-89 |
| John DeMoisey      | 1934    |
| Dempsey            | 1918    |
| Sonny Denniston    | 1973    |
| Frank Derrick      | 1925    |
| Joe Devine         | 2010    |
| Zach Dials         | 2006    |
| Glen Dietrich      | 1968-70 |
| Jim Dill           | 1989    |
| R.R. Dimwiddie     | 1924    |
| Jim Dixon          | 1988    |
| Steve Dixon        | 1988    |
| Mike Dolan         | 1952    |
| A.L. Donan         | 1905-07 |
| Thomas Dornbrook   | 1977    |
| Greg Dombrowski    | 2005-08 |
| Dad Downing        | 1918    |
| Darney Downing     | 1918    |
| Scott Downs        | 1995-97 |
| Patrick L. Doyle   | 1962    |
| Spencer Drake      | 2012    |
| Joe Dudek          | 2016    |
| R. Duffy           | 1903    |
| Tyler Dunaway      | 2012    |
|                    |         |

| Scott Duncan   | 1958    |
|----------------|---------|
| Jeff Dunn      | 1930    |
| Richard Durbin | 1970-71 |
| Michael Durcan | 1964-66 |
| Hunter Durham  | 1960    |
| Dutch          | 1910    |
| Dylan Dwyer    | 2013-16 |
|                |         |

| E                    |         |
|----------------------|---------|
| Robert Eanes         | 1958    |
| James Eckstein       | 1974-75 |
| Aaron Edwards        | 2003-04 |
| Jeff C. Elgin        | 1907    |
| Lincoln R. Ellington | 1939-40 |
| Tom Elliot           | 1973    |
| C.B. Ellis           | 1908-11 |
| Thad Elmore          | 1989-92 |
| Brandt Ely           | 1982-84 |
| Morgan Embry         | 2001    |
| Randy Brown Embry    | 1963-65 |
| Engle                | 1910    |
| E.E. Ericson         | 1926-27 |
| Chad Estep           | 1992-93 |
| Chris Estep          | 1986-88 |
| Mark Etter           | 1991-94 |
| Bill Evans           | 1995    |
|                      |         |

| F                     |               |
|-----------------------|---------------|
| Cory Farris           | 2009-10       |
| Nelson Faris          | 1966          |
| Joseph Farmer         | 1982-85       |
| Mark Farrell          | 1977          |
| Robert Daniel Farrell | 1962-63       |
| Blake Feeney          | 1990-91       |
| Tim Feger             | 1983-84       |
| Allen Feldhaus        | 1960-62       |
| Dennis Feldhaus       | 1967-69       |
| Bryan Felkel          | 2001-02       |
| Daniel Feltrop        | 1983-85       |
| Duran Ferguson        | 2007          |
| W.W. Ferrell          | 1931          |
| Mike Ferris           | 2002          |
| Greg Fettes           | 2013-15       |
| Charles Fightmaster   | 1954          |
| Matt Fisher           | 1990-92       |
| W. Fleahman           | 1922          |
| Cameron Flynn         | 2012          |
| Robert Flynn          | 1955          |
| Robert Flynn          | 1970          |
| Marvis Foley          | 1972-75       |
| Roy Ford              | 1979          |
| Steve Ford            | 1972          |
| Billy Fouch           | 1973-76       |
| James Franceway       | 1927          |
| Glenn Franck          | 1958          |
| Jerry Frantz          | 1973-76       |
| Lorhn Frazier         | 1990-93       |
| Troy Frazier          | 2008-09       |
| Melvin French         | 1939          |
| Peter Fritsch         | 1964-65       |
| William Fritsch       | 1966          |
| Matt Fritts           | 2001-03, 2005 |

| Edward Fritz   | 1939-41 |
|----------------|---------|
| Tom Froning    | 1990-92 |
| Dominic Fucci  | 1948-51 |
| Richard Fuller | 1934    |

| Richard Fuller                    | 1934             |
|-----------------------------------|------------------|
| G                                 |                  |
| William Gabbert                   | 1934             |
| Mark Galvin                       | 2001-04          |
| William Gardner                   | 1946             |
| Chris Garrison                    | 2012             |
| Carlton Gaynor                    | 1987             |
| R. Geary                          | 1903-04          |
| Ronald Geary                      | 1967-69          |
| T. Geary                          | 1903-04          |
| Marshall Gei                      | 2016             |
| Peter Gemmill                     | 1975             |
| Joe Georger                       | 1979             |
| Robert Gibbs, Jr.                 | 1963-65          |
| Brian Gibson                      | 1991-92          |
| Kalen Gibson                      | 2003-05          |
| Elmer Gilb                        | 1927             |
| Gilcen                            | 1910             |
| J.B. Giltner                      | 1908-11          |
| Casey Gilvin                      | 2003-04          |
| Randy Gipson                      | 1976-79          |
| Gunner Glad                       | 2009-10          |
| Goldnamer                         | 1907             |
| Chris Gonzalez                    | 1993-94          |
| Joel Gooch                        | 2001             |
| Sidney Goodman                    | 1926             |
| Larry Gossett                     | 1969-70          |
| Kevin Gothard                     | 1982-85          |
| Trevor Gott                       | 2011-13          |
| Tommy Gower                       | 1970             |
| Billy Grace                       | 2004-07          |
| W.H. Grady                        | 1903-04          |
| Spencer Graeter                   | 2001-04          |
| Charles Graham                    | 1922             |
| Dave Graham                       | 1941             |
| Timothy Graven                    | 1973, 1975-76    |
| Kenneth Reed Gravett              | 1963             |
| Ray Graviss                       | 1941             |
| Kenneth Gravitt                   | 1965             |
| Phil Grawmeyer                    | 1953-54, 1956-57 |
| Andy Green                        | 1997-2000        |
| Chad Green                        | 1994-96          |
| Scott Green                       | 2005, 2007-08    |
| Gus Green                         | 1942             |
| Chase Greene                      | 2009-10          |
| Ed Gregg                          | 1921             |
| Turner W. Gregg                   | 1923, 1925       |
| Gregg                             | 1918             |
| Larry Benton Griffin              | 1962-63          |
| Pete Grigsby                      | 1954             |
|                                   |                  |
| Tom Grubbs  Pohort John Grudonski | 1920             |
| Robert John Grudenski             | 1963<br>2012-13  |
| Jerad Grundy                      |                  |
| Harold Gruner                     | 1952             |
| C.H. Guillon                      | 1903             |
| Roger Gum                         | 1988-89          |
| Knight Gunthrie                   | 1918             |

## \*\*\*\*\*\*

# WE ARE T



| Н                                                                                                                                                                                                                                                                                                                                                                                                                                    |                                                                                                                                                                                  |
|--------------------------------------------------------------------------------------------------------------------------------------------------------------------------------------------------------------------------------------------------------------------------------------------------------------------------------------------------------------------------------------------------------------------------------------|----------------------------------------------------------------------------------------------------------------------------------------------------------------------------------|
| Dan Haas                                                                                                                                                                                                                                                                                                                                                                                                                             | 1955                                                                                                                                                                             |
| Danny Haas                                                                                                                                                                                                                                                                                                                                                                                                                           | 1995                                                                                                                                                                             |
| Bill Hacker                                                                                                                                                                                                                                                                                                                                                                                                                          | 1997-98                                                                                                                                                                          |
| Dick Hagan                                                                                                                                                                                                                                                                                                                                                                                                                           | 1918                                                                                                                                                                             |
| Cory Hahn                                                                                                                                                                                                                                                                                                                                                                                                                            | 2001-02                                                                                                                                                                          |
| Dorian Hairston                                                                                                                                                                                                                                                                                                                                                                                                                      | 2013-16                                                                                                                                                                          |
| Thompson Haley                                                                                                                                                                                                                                                                                                                                                                                                                       | 1934                                                                                                                                                                             |
| Alex Hall                                                                                                                                                                                                                                                                                                                                                                                                                            | 1918                                                                                                                                                                             |
| Jimmy Hall                                                                                                                                                                                                                                                                                                                                                                                                                           | 1972-73                                                                                                                                                                          |
| Navarro Hall                                                                                                                                                                                                                                                                                                                                                                                                                         | 2009-10                                                                                                                                                                          |
| Allen Hamilton                                                                                                                                                                                                                                                                                                                                                                                                                       | 1948-51                                                                                                                                                                          |
| Canter Hamilton                                                                                                                                                                                                                                                                                                                                                                                                                      | 1952                                                                                                                                                                             |
| Jake Hamilton                                                                                                                                                                                                                                                                                                                                                                                                                        | 2016                                                                                                                                                                             |
| Steve Hamilton                                                                                                                                                                                                                                                                                                                                                                                                                       | 1985-86                                                                                                                                                                          |
| Randal Hammer                                                                                                                                                                                                                                                                                                                                                                                                                        | 1942                                                                                                                                                                             |
| Herbert Hammond                                                                                                                                                                                                                                                                                                                                                                                                                      | 1974-75                                                                                                                                                                          |
| John Hampton                                                                                                                                                                                                                                                                                                                                                                                                                         | 1988-89                                                                                                                                                                          |
| Bruce Hanson                                                                                                                                                                                                                                                                                                                                                                                                                         | 1975                                                                                                                                                                             |
| Michael Harding                                                                                                                                                                                                                                                                                                                                                                                                                      | 1980-81                                                                                                                                                                          |
| Jim Harper                                                                                                                                                                                                                                                                                                                                                                                                                           | 1953                                                                                                                                                                             |
| Carson Harreld                                                                                                                                                                                                                                                                                                                                                                                                                       | 1965                                                                                                                                                                             |
| Mike Harris                                                                                                                                                                                                                                                                                                                                                                                                                          | 1989-91                                                                                                                                                                          |
| West Harris                                                                                                                                                                                                                                                                                                                                                                                                                          | 2003                                                                                                                                                                             |
| Vince Harrison                                                                                                                                                                                                                                                                                                                                                                                                                       | 1999-2001                                                                                                                                                                        |
| Rich Hart                                                                                                                                                                                                                                                                                                                                                                                                                            | 1980                                                                                                                                                                             |
| Brian Hastings                                                                                                                                                                                                                                                                                                                                                                                                                       | 2005-06                                                                                                                                                                          |
| Robert Hatchett                                                                                                                                                                                                                                                                                                                                                                                                                      | 1947, 1949-50                                                                                                                                                                    |
| Tom Hatfield                                                                                                                                                                                                                                                                                                                                                                                                                         | 1979-81                                                                                                                                                                          |
| Travis Hayes                                                                                                                                                                                                                                                                                                                                                                                                                         | 1996                                                                                                                                                                             |
|                                                                                                                                                                                                                                                                                                                                                                                                                                      |                                                                                                                                                                                  |
| Elmo Curtis Head, Jr.                                                                                                                                                                                                                                                                                                                                                                                                                | 1963                                                                                                                                                                             |
| Connor Heady                                                                                                                                                                                                                                                                                                                                                                                                                         | 2014-16                                                                                                                                                                          |
| Connor Heady<br>J.G. Heber                                                                                                                                                                                                                                                                                                                                                                                                           | <b>2014-16</b> 1920                                                                                                                                                              |
| J.G. Heber Jeff Hellman                                                                                                                                                                                                                                                                                                                                                                                                              | 2014-16<br>1920<br>1982-85                                                                                                                                                       |
| Connor Heady J.G. Heber Jeff Hellman Bill Helton                                                                                                                                                                                                                                                                                                                                                                                     | 2014-16<br>1920<br>1982-85<br>1956                                                                                                                                               |
| J.G. Heber Jeff Hellman Bill Helton David Hench                                                                                                                                                                                                                                                                                                                                                                                      | 2014-16<br>1920<br>1982-85<br>1956<br>1980                                                                                                                                       |
| J.G. Heber Jeff Hellman Bill Helton David Hench Rodney Henderson                                                                                                                                                                                                                                                                                                                                                                     | 2014-16<br>1920<br>1982-85<br>1956<br>1980<br>1990-92                                                                                                                            |
| J.G. Heber Jeff Hellman Bill Helton David Hench Rodney Henderson Robert Henne                                                                                                                                                                                                                                                                                                                                                        | 2014-16<br>1920<br>1982-85<br>1956<br>1980<br>1990-92                                                                                                                            |
| J.G. Heber Jeff Hellman Bill Helton David Hench Rodney Henderson Robert Henne James Henry                                                                                                                                                                                                                                                                                                                                            | 2014-16<br>1920<br>1982-85<br>1956<br>1980<br>1990-92<br>1948<br>1924-25                                                                                                         |
| J.G. Heber Jeff Hellman Bill Helton David Hench Rodney Henderson Robert Henne James Henry Omar Henry                                                                                                                                                                                                                                                                                                                                 | 2014-16 1920 1982-85 1956 1980 1990-92 1948 1924-25 1996                                                                                                                         |
| J.G. Heber Jeff Hellman Bill Helton David Hench Rodney Henderson Robert Henne James Henry Omar Henry Tyler Henry                                                                                                                                                                                                                                                                                                                     | 2014-16<br>1920<br>1982-85<br>1956<br>1980<br>1990-92<br>1948<br>1924-25                                                                                                         |
| J.G. Heber Jeff Hellman Bill Helton David Hench Rodney Henderson Robert Henne James Henry Omar Henry                                                                                                                                                                                                                                                                                                                                 | 2014-16 1920 1982-85 1956 1980 1990-92 1948 1924-25 1996 2007-09                                                                                                                 |
| J.G. Heber Jeff Hellman Bill Helton David Hench Rodney Henderson Robert Henne James Henry Omar Henry Tyler Henry Bob Herbert                                                                                                                                                                                                                                                                                                         | 2014-16 1920 1982-85 1956 1980 1990-92 1948 1924-25 1996 2007-09                                                                                                                 |
| Connor Heady J.G. Heber Jeff Hellman Bill Helton David Hench Rodney Henderson Robert Henne James Henry Omar Henry Tyler Henry Bob Herbert William Lamar Herrin                                                                                                                                                                                                                                                                       | 2014-16 1920 1982-85 1956 1980 1990-92 1948 1924-25 1996 2007-09 1941 1962-63 1974-77                                                                                            |
| Connor Heady J.G. Heber Jeff Hellman Bill Helton David Hench Rodney Henderson Robert Henne James Henry Omar Henry Tyler Henry Bob Herbert William Lamar Herrin Steven Heuerman Greg Hewitt                                                                                                                                                                                                                                           | 2014-16 1920 1982-85 1956 1980 1990-92 1948 1924-25 1996 2007-09 1941 1962-63                                                                                                    |
| Connor Heady J.G. Heber Jeff Hellman Bill Helton David Hench Rodney Henderson Robert Henne James Henry Omar Henry Tyler Henry Bob Herbert William Lamar Herrin Steven Heuerman                                                                                                                                                                                                                                                       | 2014-16 1920 1982-85 1956 1980 1990-92 1948 1924-25 1996 2007-09 1941 1962-63 1974-77                                                                                            |
| Connor Heady J.G. Heber Jeff Hellman Bill Helton David Hench Rodney Henderson Robert Henne James Henry Omar Henry Tyler Henry Bob Herbert William Lamar Herrin Steven Heuerman Greg Hewitt George Hicks                                                                                                                                                                                                                              | 2014-16 1920 1982-85 1956 1980 1990-92 1948 1924-25 1996 2007-09 1941 1962-63 1974-77 1992 1958                                                                                  |
| Connor Heady  J.G. Heber  Jeff Hellman  Bill Helton  David Hench  Rodney Henderson  Robert Henne  James Henry  Omar Henry  Tyler Henry  Bob Herbert  William Lamar Herrin  Steven Heuerman  Greg Hewitt  George Hicks  Ronald Hicks                                                                                                                                                                                                  | 2014-16 1920 1982-85 1956 1980 1990-92 1948 1924-25 1996 2007-09 1941 1962-63 1974-77 1992 1958 1967-68                                                                          |
| Connor Heady  J.G. Heber  Jeff Hellman  Bill Helton  David Hench  Rodney Henderson  Robert Henne  James Henry  Omar Henry  Tyler Henry  Bob Herbert  William Lamar Herrin  Steven Heuerman  Greg Hewitt  George Hicks  Ronald Hicks  William Hiezer III                                                                                                                                                                              | 2014-16 1920 1982-85 1956 1980 1990-92 1948 1924-25 1996 2007-09 1941 1962-63 1974-77 1992 1958 1967-68                                                                          |
| Connor Heady  J.G. Heber  Jeff Hellman  Bill Helton  David Hench  Rodney Henderson  Robert Henne  James Henry  Omar Henry  Tyler Henry  Bob Herbert  William Lamar Herrin  Steven Heuerman  Greg Hewitt  George Hicks  Ronald Hicks  William Hiezer III  Kenny Hill                                                                                                                                                                  | 2014-16 1920 1982-85 1956 1980 1990-92 1948 1924-25 1996 2007-09 1941 1962-63 1974-77 1992 1958 1967-68 1967                                                                     |
| Connor Heady J.G. Heber Jeff Hellman Bill Helton David Hench Rodney Henderson Robert Henne James Henry Omar Henry Tyler Henry Bob Herbert William Lamar Herrin Steven Heuerman Greg Hewitt George Hicks Ronald Hicks William Hiezer III Kenny Hill Louis E. Hillenmeyer                                                                                                                                                              | 2014-16 1920 1982-85 1956 1980 1990-92 1948 1924-25 1996 2007-09 1941 1962-63 1974-77 1992 1958 1967-68 1967 1956                                                                |
| Connor Heady J.G. Heber Jeff Hellman Bill Helton David Hench Rodney Henderson Robert Henne James Henry Omar Henry Tyler Henry Bob Herbert William Lamar Herrin Steven Heuerman Greg Hewitt George Hicks Ronald Hicks William Hiezer III Kenny Hill Louis E. Hillenmeyer W.W. Hillenmeyer                                                                                                                                             | 2014-16 1920 1982-85 1956 1980 1990-92 1948 1924-25 1996 2007-09 1941 1962-63 1974-77 1992 1958 1967-68 1967 1956 1905-07                                                        |
| Connor Heady J.G. Heber Jeff Hellman Bill Helton David Hench Rodney Henderson Robert Henne James Henry Omar Henry Tyler Henry Bob Herbert William Lamar Herrin Steven Heuerman Greg Hewitt George Hicks Ronald Hicks William Hiezer III Kenny Hill Louis E. Hillenmeyer W.W. Hillenmeyer Brad Hindersman                                                                                                                             | 2014-16 1920 1982-85 1956 1980 1990-92 1948 1924-25 1996 2007-09 1941 1962-63 1974-77 1992 1958 1967-68 1967 1956 1905-07 1908-11 1991-94                                        |
| J.G. Heber Jeff Hellman Bill Helton David Hench Rodney Henderson Robert Henne James Henry Omar Henry Tyler Henry Bob Herbert William Lamar Herrin Steven Heuerman Greg Hewitt George Hicks Ronald Hicks William Hiezer III Kenny Hill Louis E. Hillenmeyer W.W. Hillenmeyer Brad Hindersman Walter Hirsch Sean Hjelle Steven Hoagland                                                                                                | 2014-16 1920 1982-85 1956 1980 1990-92 1948 1924-25 1996 2007-09 1941 1962-63 1974-77 1992 1958 1967-68 1967 1956 1905-07 1908-11 1991-94 1948-51                                |
| Connor Heady  J.G. Heber  Jeff Hellman  Bill Helton  David Hench  Rodney Henderson  Robert Henne  James Henry  Omar Henry  Tyler Henry  Bob Herbert  William Lamar Herrin  Steven Heuerman  Greg Hewitt  George Hicks  Ronald Hicks  William Hiezer III  Kenny Hill  Louis E. Hillenmeyer  W.W. Hillenmeyer  Brad Hindersman  Walter Hirsch  Sean Hjelle  Steven Hoagland  O.R. Hogue                                                | 2014-16 1920 1982-85 1956 1980 1990-92 1948 1924-25 1996 2007-09 1941 1962-63 1974-77 1992 1958 1967-68 1967-68 1996-07 1998-11 1991-94 1948-51 2016 2012                        |
| J.G. Heber Jeff Hellman Bill Helton David Hench Rodney Henderson Robert Henne James Henry Omar Henry Tyler Henry Bob Herbert William Lamar Herrin Steven Heuerman Greg Hewitt George Hicks Ronald Hicks William Hiezer III Kenny Hill Louis E. Hillenmeyer W.W. Hillenmeyer Brad Hindersman Walter Hirsch Sean Hjelle Steven Hoagland                                                                                                | 2014-16 1920 1982-85 1956 1980 1990-92 1948 1924-25 1996 2007-09 1941 1962-63 1974-77 1992 1958 1967-68 1967-68 1996-07 1998-11 1991-94 1948-51 2016 2012 1931                   |
| J.G. Heber Jeff Hellman Bill Helton David Hench Rodney Henderson Robert Henne James Henry Omar Henry Tyler Henry Bob Herbert William Lamar Herrin Steven Heuerman Greg Hewitt George Hicks Ronald Hicks William Hiezer III Kenny Hill Louis E. Hillenmeyer W.W. Hillenmeyer Brad Hindersman Walter Hirsch Sean Hjelle Steven Hoagland O.R. Hogue Kent Hollingsworth Bryon Holloway                                                   | 2014-16 1920 1982-85 1956 1980 1990-92 1948 1924-25 1996 2007-09 1941 1962-63 1974-77 1992 1958 1967-68 1967 1956 1905-07 1908-11 1991-94 1948-51 2016 2012 1931 1947-50 1986    |
| Connor Heady  J.G. Heber  Jeff Hellman  Bill Helton  David Hench  Rodney Henderson  Robert Henne  James Henry  Omar Henry  Tyler Henry  Bob Herbert  William Lamar Herrin  Steven Heuerman  Greg Hewitt  George Hicks  Ronald Hicks  William Hiezer III  Kenny Hill  Louis E. Hillenmeyer  W.W. Hillenmeyer  Brad Hindersman  Walter Hirsch  Sean Hjelle  Steven Hoagland  O.R. Hogue  Kent Hollingsworth  Bryon Holloway  W. Holten | 2014-16 1920 1982-85 1956 1980 1990-92 1948 1924-25 1996 2007-09 1941 1962-63 1974-77 1992 1958 1967-68 1967-68 1996-07 1998-11 1991-94 1948-51 2016 2012 1931 1947-50 1986 1905 |
| J.G. Heber Jeff Hellman Bill Helton David Hench Rodney Henderson Robert Henne James Henry Omar Henry Tyler Henry Bob Herbert William Lamar Herrin Steven Heuerman Greg Hewitt George Hicks Ronald Hicks William Hiezer III Kenny Hill Louis E. Hillenmeyer W.W. Hillenmeyer Brad Hindersman Walter Hirsch Sean Hjelle Steven Hoagland O.R. Hogue Kent Hollingsworth Bryon Holloway                                                   | 2014-16 1920 1982-85 1956 1980 1990-92 1948 1924-25 1996 2007-09 1941 1962-63 1974-77 1992 1958 1967-68 1967 1956 1905-07 1908-11 1991-94 1948-51 2016 2012 1931 1947-50 1986    |

| Michael Horn                | 1971                |
|-----------------------------|---------------------|
| Jordan Horne, Jr.           | 1963-65             |
| William Hornhorst           | 1934                |
| James Host                  | 1957-59             |
| Billy Don House             | 1952-53             |
| Marion Howard               | 1972-74             |
| Michael Howard              | 1972-75             |
| R.C. Howard                 | 1930<br>1959-60     |
| Mike Howell Coleman Howlett | 1964-66             |
| Tyler Howe                  | 2007-08             |
| Mark Hredzak                | 1977-80             |
| John Huber                  | 1961                |
| Jon Hudson                  | 1987-88             |
| Jonathan Huff               | 2008-09             |
| Thomas Huey                 | 1955                |
| C.T. Hughes                 | 1925                |
| Lowell Hughes               | 1958                |
| Herbert Hunt                | 1952-54             |
| Jack Hutchinson             | 1971-72             |
| William Hutchinson          | 1964                |
| I                           |                     |
| Mike Ickowski               | 1979                |
| Chad Imel                   | 1993                |
|                             |                     |
| ,                           |                     |
| Spencer Jack                | 2014-15             |
| Kenneth Jackson             | 1982-85             |
| Kyle Jackson Jason Jenkins  | 2010                |
| Naill Joe                   | 1992, 1995<br>2003  |
| Ellis Johnson               | 1931                |
| Neiko Johnson               | 2008-11             |
| Marshall Johnson            | 1934                |
| Phil Johnson                | 1956                |
| Ryan Johnson                | 1995                |
| J.E.C. Johnson              | 1910                |
| Kerry Jolly                 | 1977, 1979          |
| Harry Jones                 | 1951-53             |
| Larry Jones                 | 1951-53             |
| Otis Jones                  | 1921-22             |
| Pookie Jones                | 1992-94             |
| Vernon Jones Wallace Jones  | 1946<br>1947-48     |
| Alex Jordan                 | 2005                |
| K                           | 2003                |
|                             | 0000 44             |
| Mike Kaczmarek              | 2008-11             |
| Braden Kapteyn              | 2009-11             |
| Roger Keeling  Austin Keen  | 1982<br><b>2016</b> |
| Jeff Keener                 | 1980-81             |
| Charles Keller              | 1951-52             |
| Owen Kelley                 | 1923                |
| William Kelley              | 1930-31             |
| John Kellogg                | 1930                |
| Stafford W. Kelly           | 1940                |
| W.P. Kemper                 | 1906                |
| Ronald Kennett              | 1963-65             |
| Nathan Kent                 | 1997-99             |
| Nick Kennedy                | 2009-11             |

| Kevin Keown      | 1995-96    |
|------------------|------------|
| Doug Kidd        | 1973-74    |
| Sam Kidd         | 2010-11    |
| Paul Kilgus      | 1981-84    |
| William King     | 1922, 1924 |
| Kipping          | 1903       |
| Jason Kipnis     | 2007       |
| E. Kirk          | 1906       |
| Robert D. Kittel | 1960-62    |
| Dennis Knoll     | 1980       |
| Mitch Knox       | 1986-87    |
| Scott Knox       | 1983-84    |
| Steve Kochin     | 1956       |
| John Koenen      | 1974-76    |
| Kohn             | 1918       |
| Lary Korn        | 1976       |
| Spencer Korus    | 2008-09    |
| John Kostrezewa  | 1991       |
| John Kotmel      | 1980       |
| Melvin Kouns     | 1957-58    |
| E.R. Kruger      | 1930-31    |
| John Kuester     | 1984-85    |
| Charles Kuhn     | 1942       |
| David Kuhn       | 1955       |
| Max Kuhn         | 2012-14    |
| Gary Kula        | 1976-79    |
| Steve Kundick    | 1983-84    |
| Jake Kungl       | 2003-04    |
| Adam Kunkel      | 2004       |
| John Kurachik    | 1941-42    |
| L                |            |
| Les Lambert      | 1957       |
| Al Lardo         | 1989-91    |
| Tevis Laudeman   | 1947       |
| Jim Law          | 1987-88    |
| Doug Lawhorn     | 1953-56    |
| Steve Lawson     | 1984-85    |
| L.H. Layman      | 1927       |
| Ken Lehkamp      | 1955-56    |
| Shaun Lehmann    | 2005-06    |
| Donald Lenhof    | 1976-77    |
| Donald Lentz     | 1969-71    |
| Jim Leopold      | 1978-81    |
| Bill Leskovar    | 1949       |
| James Lett       | 1971-73    |
| Andrew Levenson  | 2003-04    |
| Clarence Lewis   | 1967, 1969 |
| Ernie Lewis      | 1974       |
| James Lewis      | 1970-71    |
| Justin Lewis     | 2016       |
| Kenneth Lewis    | 1963-65    |
| Lavon Lewis      | 1956-57    |
| Zeke Lewis       | 2016       |
| Jim Leyritz      | 1985       |
| Nate Linder      | 1998-99    |
| Stanley Line     | 1969-70    |
| Bob Linkner      | 1959-60    |
| Matt Little      | 2010       |
| Corey Littrell   | 2011-13    |
| Bill Livings     | 1956       |
| Josh Loggins     | 1997-98    |

## .....

# WE ARE T



| Charles Long     | 1976-79       |
|------------------|---------------|
| Norman Longworth | 1955          |
| Darrell Lorance  | 1946          |
| George Lord      | 1970-71       |
| Greg Lord        | 1973          |
| Doc Losley       | 1918          |
| Zach Logue       | 2015-16       |
| Jon Love         | 2001          |
| Aaron Lovett     | 2007-08       |
| J.P. Lowen       | 2005          |
| Charles Loyd     | 1960-61       |
| Larry Luebbers   | 1989-90       |
| Tim Luginbuhl    | 1981-82       |
| M                |               |
| Al MacLeod       | 1949-51       |
| Luke Maile       | 2010-12       |
| Riley Mahan      | 2015-16       |
| Sam Mahar        | 2012, 2014    |
| Taylor Martin    | 2012, 2014-15 |
| Paul S. McBrayer | 1930-31       |
| Thomas McCarthy  | 2011-12       |
| Ed McCaw         | 1972-74       |
| James McCaw      | 1975          |
| Else McClelland  | 1918          |
| Chris McClendon  | 2008-09       |
| Andy McCord      | 1993-95       |
| G. McCormick     | 1923          |
| Paul McConkey    | 2011-13       |
| Gary McCreary    | 1954-55       |
| William McCubbin | 1940-41       |
| Erik McDonald    | 1988          |
| Mike McDonald    | 1978          |
| Bob McDowell     | 1954          |
| O. McDowell      | 1905-06       |
| W.F. McGary      | 1927          |
| Aaron McGlone    | 1997-2000     |
| Taylor McInnis   | 1999-2001     |
| McKinney         | 1921          |
| L.W. McMurray    | 1930-31       |
| Austin Madison   | 1998-2001     |
| Patrick Mahan    | 1997-2000     |
| Mark Mangione    | 1982          |
| John Marshall    | 1986-88       |
| Tyler Marshall   | 2015-16       |
| William Marshall | 1970-71       |
| Jack Marston     | 1955          |
| Charles Martin   | 1939-40       |
| James Martin     | 1963-65       |
| Mark Martin      | 1980-81       |
| Rodney Martin    | 1984-85       |
| James Mathewson  | 1940-42       |
| J.E. Matthews    | 1903          |
| Harvey Mattingly | 1934          |
| Harold Mauck     | 1976-77       |
| Kevin Mauck      | 1978          |
| K.E. Mauser      | 1930          |
| Johnny Mayes     | 1949          |
| Keegan McHood    | 2016          |
| Matt McKinney    | 2006-07       |
| Gunnar McNeill   | 2016          |
| Jeff Meade       | 1997-2000     |
|                  |               |

| Giles Meadors   | 1910-11       |
|-----------------|---------------|
| H. Meguiar      | 1920          |
| Greg Mercer     | 1991-92       |
| Alex Meyer      | 2009-11       |
| T.H. Meyer      | 1940          |
| Robert Meyers   | 1961-62       |
| Jeff Michael    | 1990-93       |
| Mark Michael    | 2000-01       |
| Ray Mignerey    | 1948-49       |
| Adam Milburn    | 1995-96       |
| Kenny Miller    | 1996-97       |
| Reed Miller     | 1923-26       |
| Trey Miller     | 2016          |
| Miller          | 1910          |
| Misrach         | 1918          |
| James Mitchell  | 1969          |
| James Monin     | 1964-65       |
| Edwin Monroe    | 1960-62       |
| J.C. Montgomery | 1905          |
| Beau Moore      | 1998-2001     |
| Michael Moore   | 1975-77       |
| Mike Moore      | 1978          |
| Jim Morris      | 1954, 1956-57 |
| Seth Morris     | 2000-02       |
| Anthony Morrow  | 1989-90       |
| Paul Morse      | 1993-94       |
| Doug Moseley    | 1950          |
| Noah Mullins    | 1941          |
| Anthony Murphy  | 1970          |
| James Murphy    | 1985-86       |
| John Murphy     | 1930-31       |
| Mark Murphy     | 1995-98       |
| Al Muth         | 1918-21       |
| Andy Myette     | 2004          |
| N               |               |

| Joe Naill                             | 2003-04   |
|---------------------------------------|-----------|
| Kenneth Nally                         | 1966      |
| Louis Nally                           | 1965-65   |
| Charles Nash                          | 1962-64   |
| Noland Navarre                        | 1939-41   |
| Robert Nayle                          | 1957-58   |
| Andrew Nelson                         | 2014-15   |
| Eugene Neff                           | 1952      |
| Bobby Newsome                         | 1960-61   |
| C.M. Newton                           | 1950-51   |
| Robert Newton                         | 1998-2002 |
| Marcus Nidiffer                       | 2007-10   |
| Robert William Noelker                | 1962      |
| Jeff Norman                           | 1992      |
| Rick Norton                           | 1988-91   |
| Kris Nuss                             | 1989      |
| · · · · · · · · · · · · · · · · · · · |           |

| Kris Nuss        | 1989    |
|------------------|---------|
| 0                |         |
| Kevin O'Connor   | 1979-80 |
| John Ofstun      | 1988    |
| J.W. Ohr         | 1930-31 |
| Joseph Ohr       | 1969-70 |
| Bobby Olinick    | 1986-88 |
| Anthony Ottrando | 2007    |
| Blake Oyler      | 2015    |
| Dewayne Oxford   | 2006-07 |
|                  |         |

| P                 |           |
|-------------------|-----------|
| Walter Jam Pagan  | 1962      |
| Ron Parham        | 1956      |
| Babe Parilli      | 1950      |
| Jeff Parrett      | 1980-83   |
| Steven Parrish    | 1971-72   |
| Tom Parrott       | 1973      |
| Richard Parsons   | 1959-61   |
| Jason Pasero      | 1995-98   |
| Jonathan Paquet   | 2011      |
| James Paxton      | 2007-09   |
| Josh Paxton       | 1997-2000 |
| Tim Peterson      | 2012      |
| Stephen Pewitt    | 1975-77   |
| Alex Phillips     | 2011-12   |
| Randall Phillips  | 1939      |
| Steve Phillips    | 1991      |
| Brad Pickrell     | 2000-03   |
| David Polhill     | 1979      |
| Tristan Pompey    | 2016      |
| Zach Pop          | 2015-16   |
| Shelby Post       | 1908-09   |
| Daniel Pototsky   | 1980-81   |
| Mike Pozun        | 1995      |
| Spencer Preston   | 2001-02   |
| Steve Prewitt     | 1974      |
| B.L. Pribble      | 1922-23   |
| Breck Price       | 1999-2000 |
| William G. Prince | 1931      |
| B. Propps         | 1918-21   |
| Scott Pruitt      | 1988      |
| Pete Pryor        | 1995-96   |
| Pullen            | 1918      |
| Larry Pursiful    | 1961-62   |

| R                   |               |
|---------------------|---------------|
| Joseph Raine        | 1939          |
| Peter Raith         | 1973-74       |
| Troy Ragle          | 2006-07       |
| Dick Ramsey         | 1949          |
| Frank Ramsey        | 1951-53       |
| Pete Rasmusen       | 1999          |
| Rex E. Ratcliffe    | 1963          |
| Allen V. Rathbourne | 1940-41       |
| Jason Ratliff       | 1995-97       |
| Lance Ray           | 2010          |
| David Ray           | 1988          |
| Jay Ray             | 1982-85       |
| Terry Ray           | 1982          |
| Dan Reale           | 2006-07       |
| Dallen Reber        | 2011          |
| Brad Redmon         | 1983          |
| AJ Reed             | 2012-14       |
| Brian Reed          | 1991-94       |
| Reed                | 1907          |
| Dallous Reed, Jr.   | 1959, 1961-62 |
| Jimmy Reese         | 1910-11       |
| Greg Reid           | 1993-97       |
| Matt Reida          | 2011-14       |
| Max Reitz           | 1991-92       |
| Zach Reks           | 2016          |

## \*\*\*\*\*\*\*\*

# WE ARE **!**



| Tim Renfro       | 1981      | Russ Schueler         | 1985-86       | Harry Stille           | 1950-52       |
|------------------|-----------|-----------------------|---------------|------------------------|---------------|
| Adam Revelette   | 2005-06   | Ray Schulte           | 1927          | Robert Stith           | 1955          |
| Jarrod Reynolds  | 1999-2002 | Casey Schroeder       | 2013          | Allison V. Stokes      | 1922          |
| Chip Rhea        | 1994-96   | Adolph Duane Schwartz | 1962-64       | A. Stone               | 1906          |
| William Rhea     | 1966      | David Schwendeman     | 1976-77       | Neville Earl Stone     | 1907-08       |
| Jay Rhoads       | 1959      | Nick Schwendeman      | 1974-75       | John Stough            | 1947-50       |
| Raymond Rhoads   | 1930      | Matt Scott            | 2003-04       | Zack Storm             | 2013          |
| W.L. Richards    | 1927      | Pete Scotti           | 1911          | John Stratman          | 1995          |
| Riddle           | 1918      | Justin Scutchfield    | 2003-06       | Zach Strecker          | 2013-16       |
| Sam Ridgway      | 1921-23   | Dan Selhorst          | 1983-84       | Ryan Strieby           | 2006          |
| J.T. Riddle      | 2011-13   | Ed Sellier            | 1959-60       | Guy Strong             | 1950-51       |
| Skinner Riddle   | 1926      | Evan Settle           | 1934          | Brian Suerdick         | 2008-09       |
| Darin Rieman     | 1988-90   | Adam Shadburne        | 1993-96       | Don Sullivan           | 1952          |
| Jesse Riffe      | 1924-25   | Ben Shaffar           | 1997-99       | Bill Surface           | 1954-55       |
| John Riffe       | 1925-26   | John Shanahan         | 1952-54       | Doug Sutton            | 1986-88       |
| Jack Rigby       | 1956      | Jerry Sharp           | 1958-59       | Scotty Sutton          | 1989          |
| James Ritte      | 1924      | Jeff Shartzer         | 1979-81       | W.R. Swearengin        | 1905-06       |
| James Roach II   | 1970-71   | Lawrence Sheanshang   | 1966-68       | Kirk Swigert           | 1979-81       |
| LeRoy Robbins    | 1975-77   | JaVon Shelby          | 2014          | Kirk Swigert           | 1979-82       |
| Steve Roberts    | 1979      | Jim Server            | 1915-16       | Tim Swob               | 1985          |
| Steven Roberts   | 1977-79   | George Shearer        | 1934          | Till GWOD              | 1303          |
| B.A. Robertson   | 1922      | John Shelby III       | 2004-06       | Т                      |               |
| Tom Robeson      | 1990      | JaVon Shelby          | 2014-16       | Thomas Tabb            | 1947          |
| Steven Robida    | 1966-68   | Chandler Shepherd     | 2012-14       |                        | 1903-04       |
|                  |           |                       |               | K.A. Tally             |               |
| Marc Robinson    | 1991      | Joseph Shepherd       | 1939-41       | Janak Talwalkar        | 1995-96       |
| Matt Robinson    | 2005-06   | James Sherrill        | 1974-77       | Blakely Tanner         | 1961          |
| Rochester        | 1910      | Doug Shively          | 1958-59       | Gilbert Blakely Tanner | 1962          |
| Barry Rodgers    | 1970-72   | Terry Shumpert        | 1985-87       | Mark Tanner            | 2005          |
| James Rodriquez  | 2002-04   | Jeff Sikes            | 1981-82       | Bill Taylor            | 1995          |
| Hugh Roe         | 1952      | John Sikes            | 1982-83       | Jack Taylor            | 1910          |
| William Roebel   | 1975-77   | Michael Sills         | 1967-69       | Ronald Taylor          | 1964, 1996    |
| Lee Rogers       | 1979-80   | Bob Silvanik          | 1980          | Sam Taylor             | 1988-89       |
| Taylor Rogers    | 2010-12   | Tony Simone           | 1934          | Jay Tedesco            | 1994-97       |
| Kenneth Rollins  | 1947      | R.E. Simpson          | 1906          | Aaron Tennyson         | 2003-06       |
| Charles Rose     | 1946      | Skinner               | 1926          | Robert Terrell         | 1951          |
| Jimmy Rose       | 2003      | J.J. Slomer           | 1920-22       | Timothy Terry          | 1976-77, 1979 |
| Paul Rouse       | 1923-24   | Don Smith             | 1977          | Chris Tews             | 1991          |
| Robert Rouse     | 1990      | Eugene Smith          | 1957          | Tom Thaemert           | 1992-93       |
| Bryan Rose       | 2008-09   | Frank Smith           | 1926          | Micheal Thomas         | 2011-14       |
| Tim Rowland      | 1995-98   | Freddie Smith         | 1977-80       | William Thomas         | 1947          |
| Raymond Ruehl    | 1960-62   | Josh Smith            | 2016          | Thomas                 | 1918          |
| Perrin Rule      | 1905-07   | Kerry Smith           | 1972          | Arnold Thompson        | 1934          |
| T.G. Runberger   | 1927      | Marion Smith          | 1947          | Billy Thompson         | 1990-93       |
| Chris Rusin      | 2006-09   | Scott Smith           | 1990-93       | Mark Thompson          | 1990-92       |
| Jacob Russell    | 2013      | William Smithers      | 1950          | William Thompson       | 1990          |
| Russ Rutherford  | 2002-03   | Russ Smithson         | 2005          | Kevin Thulin           | 2008          |
| Terry Ryan       | 1981-84   | Craig Snipp           | 2002, 2004-06 | Milton Ticco           | 1941-42       |
| Greg Ryle        | 1980-81   | Matt Snyder           | 2014-15       | Robert Tice            | 1939          |
|                  |           | R.W. Sower            | 1920          | Clint Tilford          | 2007-09       |
| 5                |           | Brian Spear           | 2007-08       | Daniel Tillo           | 2016          |
| Eric Saar        | 1985      | Foster Spence         | 1942          | Steve Tingle           | 1970-71       |
| Marion Sallee    | 1967-69   | William Spicer        | 1958          | Thomas Tippett         | 1958-59       |
| Logan Salow      | 2014-16   | Troy Squires          | 2015-16       | Scott Tockstein        | 1980-81       |
| Bill Sandry      | 1981-82   | Carl Staker           | 1939-41       | George Tognocchi       | 1939-40       |
| Ray Sauer        | 1922-23   | Edward Stanko, Jr.    | 1966          | Jeff Tolotti           | 2001          |
| Damon Saunders   | 2012      | Seth Stanley          | 2003-04       | Ka'ai Tom              | 2014-15       |
| Darrell Saunders | 1973-76   | Jay Steele            | 1981          | Louis A. Toth          | 1930-31       |
| Jack Savage      | 1983-85   | Frank Steiner         | 1977          | Jeff Townsend          | 1995-96       |
| Brad Schaenzer   | 2015-16   | Brent Stephens        | 2001-02       | Tyler Townsend         | 2011          |
| Jeff Schartzer   | 1981      | Greg Stephens         | 1983-86       | Victor Travis          | 1974          |
| Steve Schlageter | 1981      | Caleb Stewart         | 2002-04       | John Trivitte          | 1946          |
| J.B. Schmidt     | 2002-05   | Eugene Stewart        | 1965          | William D. Trott       | 1930-31       |
| s.s. commut      | 2002-03   | _agono otoman         | 1000          | . man D. Hot           | 1300-01       |

151

## \*\*\*\*\*\*\*\*\*

# WE ARE K



| Troy Trumbo                       | 1993-94                  |
|-----------------------------------|--------------------------|
| Frank Tucci                       | 1949                     |
| G.T. Turner                       | 1924                     |
| Roy Turner                        | 1949-50                  |
| Gordon Tyler                      | 2000-03                  |
| Vince Tyra                        | 1985-88                  |
| U                                 |                          |
|                                   |                          |
| Underwood                         | 1922                     |
| Cecil Urbanick                    | 1930-31                  |
| V                                 |                          |
| Todd Van Laga                     | 1004                     |
| Todd VanHoose Billy Vanlandingham | 1984<br>1989-91          |
| Jack VanMeter                     | 1954                     |
| Steve Vogel                       | 1979-80                  |
| Stever Vogel                      | 1977-80                  |
| Vogliatto                         | 1910-11                  |
| David Voit                        | 1986-88                  |
| E.A. Vossmeyer                    | 1924-26                  |
| L.A. Vossilieyei                  | 1324-20                  |
| W                                 |                          |
| Chris Wade                        | 2008-09                  |
| Scott Wade                        | 2000-03                  |
| David Waespe                      | 2002-03                  |
| Michael Wainscott                 | 1971-72                  |
| Douglas Kent Walfe                | 1963                     |
| Charles Wallace                   | 1957                     |
| Mark Wallace                      | 1982                     |
| Brad Walls                        | 1981-84                  |
| Roger Ward                        | 1992                     |
| Pete Warfel                       | 1998                     |
| Tommy Warner                      | 2005-08                  |
| Scott Weakley                     | 1986                     |
| Brandon Webb                      | 1998-2000                |
| Roger Webb                        | 1970-81                  |
| Keith Webster                     | 1976                     |
| Jan Weisberg                      | 1991-92                  |
| Joe Welch                         | 1988-89                  |
| Richard Wenning                   | 1977                     |
| Charles Wert                      | 1926-27                  |
| Jim Wesch                         | 1955                     |
| Lee Wesley                        | 1999                     |
| Dennis Weston                     | 1969                     |
| Daniel Whelan                     | 1982-84                  |
| Tom Whisman                       | 1950-51                  |
| Billy White                       | 1988-89                  |
| Charles White                     | 1956                     |
| Dale White                        | 1955                     |
| Evan White                        | 2015-16                  |
| Curtis Whitney                    | 1994-95                  |
| Walter Wijas                      | 2010-13                  |
| Shawn Wiglesworth                 | 1992                     |
| Ryan Wilkes                       | 2005-08                  |
| Bill Willard Miles Willard        | 1954, 1956-57<br>1952-54 |
| William Willard                   |                          |
| Jim Willenbrink                   | 1985                     |
| Keenan Wiley                      | 2007-10                  |
| Michael Williams                  | 2007-10                  |
| Steve Williams                    | 1978-81                  |
| H. Emmett Willoughby              | 1939-41                  |
| ii. Lillingt villoughby           | 1303-41                  |

| Brandy Wilson       | 1989-90   |  |
|---------------------|-----------|--|
| Bo Wilson           | 2015-16   |  |
| Darin Wilson        | 1993      |  |
| Earl Wilson         | 1934      |  |
| Ginger Wilson       | 1958      |  |
| John Wilson         | 1998-2000 |  |
| Storm Wilson        | 2014-16   |  |
| Bruce Wise          | 1988-89   |  |
| Roy Wiseman         | 1950      |  |
| Lucas Witt          | 2011-13   |  |
| Jason Wolfe         | 1999-2000 |  |
| Wollno              | 1918      |  |
| O. Wood             | 1920      |  |
| Woodward            | 1907      |  |
| Claude Workman      | 1971      |  |
| William Workman     | 1967-70   |  |
| Charles Worthington | 1931      |  |
| Brock Wright        | 2007-09   |  |
| Chad Wright         | 2009-11   |  |
| William Wright      | 1967-68   |  |
| E.C. Wurtele        | 1903-04   |  |
| Frank Wyatt         | 1953      |  |
| V                   |           |  |

### Y

| Alan Yankey   | 1983-86    |
|---------------|------------|
| Jesse Yano    | 2008       |
| Humsey Yessin | 1946, 1950 |
| John Young    | 1970       |
| Todd Young    | 1993-96    |

### Z

| John Zachem      | 1958-59       |
|------------------|---------------|
| Benjamin Zaranka | 1948, 1950-51 |
| Robert Zeigler   | 2014-15       |
| Zac Zellers      | 2012-13       |
| George Zerfoss   | 1918-20       |
| Karl Zerfoss     | 1915-16       |
| Steve Zongor     | 1989-92       |
|                  |               |



# 



### **ALL-TIME JERSEY NUMBERS (SINCE 1989)**

## Roland Fanning (assistant coach: 2017)

Tom Robeson (1989-1990) Scott Mitchell (graduate assistant: 1991) Michael Seaborn (2007) Brian Green (assistant coach: 2009-14) Trey Miller (2016) J.P. Bitzenhofer (2017)

John Butler (assistant coach:1978-1994) Steve Deaton (2002-06) Brian Suerdick (2007-09) Tyler Townsend (2010-11) Zac Zellers (2012-13) Tyler Tipton (2014) **Riley Mahan (2016-17)** 

John Kostrezwa (1991)
Greg Hewitt (1992)
Chris Gonzalez (1993-1994)
Paul Blandford (1995-1996)
Aaron McGlone (1997-2000)
Spencer Graeter (2001-04)
Antone DeJesus (2005-07)
Neiko Johnson (2008-11)
Andrew Bryant (2012-13)
Riley Mahan (2015)
Tyler Marshall (2016-17)

## Billy White (1987-1989)
Rodney Henderson (1990-1992)
Andy McCord (1993-1996)
Matt Borne (1997-1998)
Brad Pickrell (1999-2002)
Collin Cowgill (2005-08)
Michael Williams (2009-10)
Paul McConkey (2011-13)
Kyle Barrett (2014-15)

Zeke Lewis (2016-17)

Mark Blythe (1986-1989) Max Reitz (1991-1992) Max Reitz (1991-1992)
Darin Wilson (1993)
Josh Burkley (1994)
Kevin Keown (1993-1996)
Dave Cheatle (1997-1998)
Vince Harrison (1999-2001)
Matt Fritts (2001-05) Matt Fritts (2001-05)
Mike Brown (2006-07)
Chris McClendon (2008-09)
Taylor Black (2010-11)
Trevor Gott (2012-13)
JaVon Shelby (2014-16)
T.J. Collett (2017)

Jeff Keener (graduate assistant: 1990)
Shawn Wiglesworth (1992)
Omar Henry (1996-1997)
Austin Madison (1998-2001)
David Waspe (2001-03)
Anthony Ottrando (2006-07)
Spencer Korus (2008-09)
Matt Redia (2011-14)
Jake Hamilton (2014) Jake Hamilton (2014)

Tristan Pompey (2015-16)

Anthony Morrow (1989-1990) Jeff Abbott (1991-1994) Eric Bishop (1996-1997) Beau Moore (1998-2001) Eric Shippy (2002) Casey Gilvin (2003-04)

\*\*\*\*\*

Shaun Lehmann (2005-06) Chris Wade (2007-09) Lucas Witt (2011-13) Connor Heady (2014-17)

8
Paul Corum (1990-1992)
Jason Withrow (1993-1994)
Kenny Miller (1996-1997)
J.R. Stevens (1998)
Kyle Hooker (1999)
Nick Zielke (2000)
Jesse Barber (2001-05)
Timmy Wimsatt (2006)
Tyler Howe (2007-08)
Andy Burns (2009-10)
Walfer Wijas (2011-13) Walter Wijas (2011-13) Storm Wilson (2014-17)

Steve Casey (1990-1992) Paul Morris (1993-1994) Jason Ratliff (1995-1997) Nate Linder (1998-1999) Jason Wolfe (1999-2000) Jason Wolfe (1999-2000)
Morgan Embry (2001)
Russ Rutherford (2002-03)
Jake Kungl (2003-04)
Brian Hastings (2005-06)
Tyler Henry (2008-09)
Sam Kidd (2010-11) Max Kuhn (2012-14)

Josh Smith (2016-17)

Matt Fischer (1990-1992)
Brian Mallory (1993)
Chad Greene (1994-1996)
Jeff Meade (1997-1998)
Pete Rasmusen (1999)
Kendrick Shanklin (2000)
Spencer Preston (2001-2002)
Joe Naiil (2003-04)
J.P Lowen (2005)
Chris Rusin (2006-09)
Lance Ray (2010)
J.T. Riddle (2011-13)
Ryne Combs (2014-15)
Luke Becker (2016-17)

Darin Rieman (1987-1990) Mark Etter (1991-1994) Mark Etter (1991-1994)
John Holbrook (1995)
Joe Giarrante (1997)
John Wilson (1998-2000)
Seth Morris (2000-2002)
John Cohen (head coach: 2004-08)
Gunner Glad (2009-10)
T.J. Daugherty (2011)
Cameron Flynn (2012)
Jacob Russell (2013)
Matt Snyder (2014-15)
Keegan McHood (2016)
Jim Belanger (assistant coach: 2017)

Rodger Gum (1988-1989)
Tom Froning (1990-1992)
Chip Rhea (1994-1996)
Josh Paxton (1997-2000)
Caleb Brock (2001-03)
John Shelby (2004-06)
Marcus Nidiffer (2007-10)
Corey Littrell (2011-12)
Andrew Nelson (2014-15)
Daniel Tillo (2016)
Alec Maley (2017)

Steve Clark (1988-1991)

Rodger Ward (1992)
Will Crumbaugh (1998)
Joey King (1999-2000)
Cory Whitby
(assistant coach: 2002-2003)
Billy Grace (2004-07)
Bryan Rose (2008-09)
Navarro Hall (2010)
Alex Lester (2011)
Keith Vorhoff
(volunteer asst coach: 2012-1 (volunteer asst coach: 2012-16) **Kole Cottam (2017)** 

Jim Dill (1987-1989) Bob Rouse (1990) Chad Johnson (1992) Greg Reid (1993-1997) Nick Zielke (1998) Jason Wolfe (1999) Seth Morris (2000) Taylor McInnis (1999-2001) Kyle Duff (2002) Justin Scutchfield (2003-04) Andrew Albers (2005-08) Nick Kennedy (2009-11) Chandler Shepherd (2012-14) Dustin Beggs (2015-16)

Zack Thompson (2017)

Rick Norton (1988-1991) Matt Bowles (1992-1994) Scott Downs (1995-1997) Jason Wolfe Jason Wolfe
(undergraduate asst.: 2001)
Robert Newton (1998-2002)
Michael Bertram (2003-06)
Jason Kipnis (2007)
Logan Darnell (2008-10)
Jeff Boehm (2012-13)
Marcus Carson (2014-17)

Sam Taylor (1987-1989) Lorhn Frazier (1990-1993) Aaron Acuff (1994-1997) Jeff Meade (1997-2000) Mark Galvin (2001-04) Russ Smithson (2005) Duran Ferguson (2006-09) Brian Adams (2010-12) Zack Storm (2013) **Troy Squires (2014-17)** 

Bob Smith (assistant coach: 1987-1991) Steve Clark (graduate assistant: 1991) Steve Clark (graduate assis Ryan McKenzie (1994) Ryan Johnson (1995-1996) Mark Murphy (1997) Jason Pasero (1997-1998) Taylor McInnis (1999) Mark Michael (2000-2001) Zach Archer (2003-04) Ryan Wilkes (2005-08) Alex Meyer (2009-11) Taylor Martin (2012-15) Jake Hamilton (2016-17)

18

Mike Harris (1989-1991) Chad Imel (1993) Jay Tedesco (1994-1997) Josh Owens (1998-1999) Brent Stevens (2001-2002) Tyler Pittman (2003) Dan Reale (2005-07) Troy Frazier (2008-09) Kyle Jackson (2010) Jordan Williams (2011) AJ Reed (2012-14)

Thad Elmore (1989-1992)
Kevin Keowon (1993)
John Stratman (1994-1995)
Travis Haynes (1996)
Jason Pasero (1997)
Mark Murphy (1997-1998)
Jarrod Reynolds (1999-2002)
Aaron Edwards (2003-04)
Justin Scutchfield (2005-06)
Sawyer Carroll (2007-08)
Sean Bouthilette (2009-10)
Austin Cousino (2012-14)
Evan White (2015-17)

Scotty Sutton (1989) Jeff Michael (1990-1993) Jeff Townsend (1995-1996) Will Crumbaugh (1998-1999) Gordon Tyler (2000-2003) Adam Kunkel (2002-04) Gary Henderson (pitching coach/assocate head coach: 2005-08) Gary Henderson (head coach: 2009-16) **Joey Bellini (2017)** 

John Hampton (1987-1989)
Manuel Cervates (1991)
Tom Thaemert (1992-1993)
Bret Phelps (1994)
Mike Pozun (1995)
Josh Loggins (1997-1998)
Breck Price (1999-2000)
Joel Gooch (2001)
Mike Ferris (2002)
Jeff Archer (2002-04)
Scott Green (2005-08)
William Campbell (2009)
Luke Maile (2010-12)
Corey Littrell (2013)
Robert Zeigler (2014-15)
Justin Lewis (2017)

Brandy Wilson (1989-1990) Chris Tews (1991) Eddie Brooks (1992-1994) Tony Vittorio (assistant coach: 1995-1996) Patrick Mahan (1997-1998) Partick Manan (1997-1998) Chris DeLeenheer (1999) Joseph Blanton (2000-2002) Seth Stanley (2003-04) Adam Revelette (2005-06) James Paxton (2007-09) Dallen Reber (2011) Jerad Grundy (2012) Austin Keen (2017)

Vince Castaldo (1988-1990)
Jan Weisberg (1991-1992)
Todd Young (1993-1996)
Justin Colemire (1997-1998)
Doug Flynn (assistant coach: 1999)
Taylor McInnis (1999-2000)
Craig Snipp (2003-06)
Bryan Rose (2007)
Mike Kaczmarek (2008-11)
Tim Peterson (2012)
Kyle Cody (2013-16)
Brayden Combs (2017)

Al Lardo (1989-1991) Chad Estep (1992-1993) Wes Iler (1994) Danny Hàas (1995)

## \*\*\*\*\*\*\*\*\*\*\*

## 



Brian Campbell (1996)
Justin Bunch (1997-1998)
Jason Graham (1999)
Greg Goff (assistant coach: 2000-2003)
Jeff Tolotti (2001)
Caleb Stewart (2002-04)
Sean Coughlin (2006-07)
Kevin Thulin (2008)
Chad Wright (2009-11)
Spencer Drake (2012)
Dylan Dwyer (2013-16)
Brett Marshall (2017)

Billy Thompson (1990-1993) Travis Haynes
(undergraduate asst: 1997)
Tim Rowland (1997)
Jason Chaney (1998-1999)
Dax O'Daniel (2000)
Shane Boyd (2001)
Emory Davies (2002)
Eric Saffell (2004)
Willie Mays (2005)
Brock Wright (2006-09)
Walter Wijas (2010)
Thomas McCarthy (2011-12)
Ryne Combs (2013)
Ka'ai Tom (2014-15)
Gunnar McNeill (2016-1 Travis Havnes Gunnar McNeill (2016-17)

Matthew Coleman (1986-1989)
Blake Feeney (1990-1991)
Jason Jenkins (1992-1995)
Andy Bendix (1996-1998)
Justin Sanders (1997-1999)
Jon Love (2001)
Chris O'Dell (2002)
Matt Scott (2003-04)
Matt McKinney (2006-07)
Scott Davis (2008)
Matt Little (2009-10)
Jonathan Paquet (2011)
Cole Evans (2012)
Jerad Grundy (2013)
Dominic D'Souza (2014)
Tyler Marshall (2015)
Kole Cottam (2016) 26 Kole Cottam (2016) Luke Heyer (2017)

27
Joe Welch (1987-1989)
Adrian Adkins (1988-1990)
Mike Bragga (1991-1994)
Franko Datillo (1996-1997)
Ben McCauley (1998)
Drew Owen (1999-2000)
Bryan Felkel (2001-2002)
Eric Shippy (2002-03)
Zach Dials (2006)
Kevin Bishop (2007-08)
Joe Devine (2010)
Damon Saunders (2011-12)
Trace Vorbeck (2013)
Justin Lewis (2015-16)
Nick Mingione (head coach: 2017)

Tom Deller (1986-1989)
Scott Smith (1990-1993)
Janak Talwalkar (1995-1997)
Pete Warfel (1998)
Clint Kelly (1999)
Justin Willett (2002)
Brock Baber (2004-08)
Chase Greene (2009-10) Chase Greene (2009-10) Chris Garrison (2012) Logan Salow (2014-17)

Bruce Wise (1988-1989) Jeff Griswold (1990) Greg Mercer (1991-1992)

Chad Bazzell(1993-1996) Andy Green (1997-2000) J.B. Schmidt (2001-05) J.B. Schmidt (2001-05)
Nick Mingione
(assistant coach: 2005-08)
Chris Bisson (2008-10)
Trevor Gott (2011)
Zach Strecker (2012-16)
Todd Guilliams (assistant coach: 2017)

David Phelps (1989)
Jeff Coleman (1988-1990)
Brad Hindersman (1991-1994)
Bill Hacker (1996-1998)
Jon Peacock (1999)
Lance McKinster (2000-2001)
Chris Parsons (2002)
Aaron Tennyson (2003-06)
Brian Spear (2007-08)
Braden Kapteyn (2009-11)
Sam Mahar (2012-14)
Bo Wilson (2015-16)
Sean Hjelle (2017)

Roy Bailey (1986-1989)
Mark Thompson (1990-1992)
Brad Heyerly (1998)
Aaron Wilson (1999-2000)
Brian Schaefer (assistant coach: 2001)
Wes Harris (2003)
Matt Robinson (2005-06)
Colby Brown (2007)
Navarro Hall (2008-09)
Jordan Cooper (2010-11)
Bryce Bastein (2014-15)
Dima Ballard (2016)

Keith Madison (head coach: 1978-2003)

33
Steve Zonger (1989-1992)
Jared Camp (1994)
Pete Pryor (1995-1996)
Jon Hooker (1998-2001)
Jeff Archer (2002)
Mike Breyman (2003-04)
Kevin Caldwell (2005)
Ryan Strieby (2006)
Aaron Lovett (2007-08)
Zack Brown (2014-16)
Chris Machamer (2017)

34
Keith Conrad (1989-1990)
Brian Gibson (1989-1992)
Chris Combs (1992-1994)
Billy Taylor (1995)
Lee Wesley (1997)
Patrick Mahan (1997-2000)
Andrew Levenson (2002-04)
Jan Weisberg (1993-2005)
Clint Tilford (2007-09)
Taylor Rogers (2010-12)
Thomas Weaver (2013)
Spencer Jack (2014-15)
Sean Hjelle (2016)
Carson Coleman (2017)

Todd Allen (1986-1989)
Jeff Norman (1990-1992)
Adam Shadburne (1993-1996)
Tim Rowland (1997-1998)
Micah Plotts (1998-1999)
Cory Hahn (2001-2002)
Kalen Gibson (2003-05)
Dewayne Oxford (2006-07) Jon Carlson (2010) Michael Williams (2011-12) Zach Arnold (2013-16) Alex Bibb (2017)

Larry Luebbers (1989-1990) Nehemiah Braddy (1991) Troy Trumbo (1993-1994)

Jim Hinerman (graduate asst & asst coach: 1990-1993) Omar Henry (1997 &1999) Anthony Kelly (2000) John Merritt (2001) John Merritt (2001) Adam Kunkel (2002) Shane Boyd (2003-04) Greg Dombrowski (2005-08) Steven Hoagland (2011-12) Kyle Barrett (2013) Austin Perry (2014) Austin Keen (2016)

Rod Bolton (1989-1990)
Marcus Robinson (1991)
Jan Weisberg
(undergraduate asst & asst coach: 1993-2005) Brad Bohannon (assistant coach: 2004-15)

Billy VanLandingham (1990-1991)
Chuck Bartlett
(assistant coach: 1992-1997)
Joey King (1998)
Josh Shofner (1999)
Aaron McGlone
(undergraduate asst: 2001)
David Waespe (2001)
John Merritt (2002)
Jason Kipnis (2006)
Jeremy Sheetinger
(graduate assit: 2008-10)
Tyler Dunaway (2011-12)
Casey Schroeder (2013)
Zach Logue (2015-17)

Kris Nuss (1989-1990) Curtis Whitney (1994-1996) Pete Warfel (1997) Daron Schoenrock (assistant coach: 1998-1999) Scott Malone Scott Malone (volunteer assistant: 2000) Mike Smith (2001) Jimmy Rose (2003-04) Michael Ruby (2006) Jonathan Huff (2008-09) Kevin Bein (2011) Greg Fettes (2012-15) Zach Reks (2016-17)

Steve Phillips (1991)
Pookie Jones (1992-1994)
Chad Buckman (1995-1997)
Brandon Webb (1998-2000)
Matt Fritts (2001)
James Rodriguez (2002-04)
Marcus Nidiffer (2006-07)
Blake Oyler (2014-15)
Toby Bicknell (assistant coach: 2016)

Brian Reed (1991-1994)
Adam Milburn (1995-1996)
Jeff Young (volunteer assistant: 1997)
Ben Shaffar (1998-1999)
Rob Corrardo (2000-2002)
Rob Bland (2003-04)
Alex Jordan (2005)
Chris Craycraft (2006-07)
Joshus Woninger (2008) Joshua Weninger (2008) Micheal Thomas (2010-14)

Brad Schaenzer (2015-17)

Justin Sanders (1998) Jon Love (2001-2002) Heath Castle (2003) Miles Noland (administrative asst: 2006-07) Keith Vorhoff (volunteer asst coach: 2008-11)

Ben Shaffar (1998)
Nathan Kent (1999)
Scott Wade (2000-03)
Ryan Dequin (2004)
Tommy Warner (2004-07)
Cory Farris (2009-10)
Alex Phillips (2011-12)
Dorian Hairston (2013-16)
Colton Cleary (2017)

Micah Plotts (1998)
Zak Danks (2001)
Shane Boyd (2001-2002)
Aaron Jackson (2003)
Troy Ragle (2006-07)
Bryce Robinson (2009)
Mark Doerries (2017)

Curtis Whitney (undergraduate asst: 1998) Lee Wesley (1999) Keenan Wiley (2006-10) Thomas Bernal (2011-15)

Jesse Yano (2008) T.J. Daugherty (2009-10) Tyler Raymond (2011-12) Storm Wilson (2013)

Matt McGaha (2006)

Mark Tanner (2005) Matt Holzhuter (2006) Brian Hastings (student asst coach: 2007) Logan Parrett (2014-15) Jared Freilich (2017)

Neiko Johnson (2007) Marshall Gei (2015-17)

Zach Pop (2015-17)



### SHIVELY FIELD AT CLIFF HAGAN STADIUM



The Kentucky baseball team calls Shively Field at Cliff Hagan Stadium home since 1979, with renovations done in 2002 and again following the 2006 Southeastern Conference Championship season that saw the first ever NCAA Lexington Regional played at the facility.

A new era began in Kentucky baseball history in 2002 as then head coach Keith Madison and the Wildcats moved into their new lair, the \$4.2 million Shively Field at Cliff Hagan Stadium. The state-of-the-art baseball complex

replaced the twice-renovated facility that UK baseball had called home since 1969, when it was built as part of the Bernie A Shively Sports Center. In 1990, the facility underwent a \$520,000 renovation to refurbish the stadium.

After the 2006 SEC Championship season, the UK athletic administration decided to invest in exterior improvements of Cliff Hagan. Among the improvements which debuted during the 2007 season, was a new state-of-the-art video board, which enhances the viewing experience for fans.

Also added during the 2007 offseason was a 150 capacity deck in the parking lot behind right field. The outfield fence was also lowered and padded to give fans a clear view of the diamond from anywhere in the outfield parking lot.

While Cliff Hagan Stadium is a beautiful place to call home, in Fall 2018 the Wildcats plan on moving into a new \$49 million state-of-the-art facility on par with its peers in the Southeastern Conference. The new stadium – which is yet to be named – will be located off Alumni Drive between the new Kentucky Football Training Facility and the Wendell and Vickie Bell Soccer Complex, adding to the cluster of UK Athletics facilities in the area.





### UK'S RECORD AT CLIFF HAGAN STADIUM SINCE 1979

| Year  | Overall   | SEC       |
|-------|-----------|-----------|
| 1979  | 14-7      | 7-5       |
| 1980  | 14-5      | 4-4       |
| 1981  | 19-5-1    | 8-3-1     |
| 1982  | 16-10     | 4-8       |
| 1983  | 25-9      | 3-6       |
| 1984  | 14-12     | 4-7       |
| 1985  | 14-9      | 6-7       |
| 1986  | 19-13     | 7-13      |
| 1987  | 24-6      | 8-4       |
| 1988  | 14-6      | 12-3      |
| 1989  | 15-8      | 5-7       |
| 1990  | 17-15     | 5-9       |
| 1991  | 23-6      | 8-4       |
| 1992  | 19-8      | 7-5       |
| 1993  | 18-11     | 3-9       |
| 1994  | 13-9      | 6-6       |
| 1995  | 11-9      | 4-8       |
| 1996  | 17-9      | 9-6       |
| 1997  | 13-13     | 5-10      |
| 1998  | 15-15     | 5-10      |
| 1999  | 13-13     | 7-8       |
| 2000  | 16-11-1   | 3-10-1    |
| 2001  | 14-12     | 4-11      |
| 2002  | 8-20      | 1-14      |
| 2003  | 17-14     | 6-9       |
| 2004  | 15-17     | 5-10      |
| 2005  | 20-6      | 4-5       |
| 2006  | 31-6      | 13-2      |
| 2007  | 24-10     | 6-9       |
| 2008  | 28-6      | 9-6       |
| 2009  | 19-13     | 7-8       |
| 2010  | 20-10     | 9-6       |
| 2011  | 21-10     | 7-8       |
| 2012  | 29-5      | 11-4      |
| 2013  | 19-12     | 6-9       |
| 2014  | 19-10     | 7-8       |
| 2015  | 15-11     | 7-7       |
| 2016  | 22-10     | 9-6       |
| Total | 684-381-2 | 241-274-2 |

### **STADIUM RECORDS**

Longest Winning Streak: 21 (2012)

Most Runs Scored by UK: 27 vs. Tennessee-Martin (March 10, 2007)

Most Runs Scored by Both Teams: 44
- Mississippi State 28, Kentucky 16 (1989)

### **STADIUM FACTS**

Capacity: 3,000

Dimensions: 340-365-390-350-310

Playing Surface: Natural Grass (home plate area and

baselines are synthetic surface)

Year Built: 1969 as the Bernie A. Shively

Sports Center

Renovated: 1990, 2002, 2007

Dedicated: Oct. 2, 1993


### **UK BASEBALL: 2006 SEC CHAMPS**

After a last-place Southeastern Conference finish in 2005 and a preseason expectation to remain in the cellar before the 2006 season, the Kentucky baseball team exploded out of the gates and posted the most successful campaign in the over 100-year history of the Wildcat baseball program.

The 2006 Wildcats ran up a then-school-record 44 wins, claimed the first SEC Championship in school annals, and hosted UK's first NCAA Regional. UK's potent offense set a bevy of school records in the process, including shattering the record for runs scored in a season with 500. UK first baseman Ryan Strieby claimed SEC Player of the Year honors, in addition to earning consensus All-America accolades.

Current head coach Nick Mingione was an assistant coach on the team.










Outfielder Collin Cowgill (above) was the Cats' No. 2 hitter all season, scoring 62 runs. Second baseman John Shelby (below) hit 18 home runs.



(Left) Members of the 2006 championship team returned to campus last fall for a 10-year reunion and were recognized at a Kentucky football game.



2017 KENTUCKY BASEBALL SCHEDULE

| FEBRUARY      |     |                             |               |     |                 |                          |  |
|---------------|-----|-----------------------------|---------------|-----|-----------------|--------------------------|--|
| SUN           | MON | TUE                         | WED           | THU | FRI             | SAT                      |  |
|               |     |                             | 1             | 5   | 3               | 4                        |  |
| 5             | 6   | 7                           | 8             | 9   | 10              | 11                       |  |
| 12            | 13  | 14                          | 15            | 16  | (E)17           | (Z)18                    |  |
| 19<br>1:00 PM | 50  | 21                          | 22<br>3:00 PM | 23  | 3:00 PM 24 NOON | 2:00 PM<br>25<br>4:00 PM |  |
| 26            | 27  | 28<br><b>EKU</b><br>4:00 PM | 3:00 PM       |     | NOON            | 4:00 PM                  |  |

| APRIL          |     |               |          |     |          |          |  |
|----------------|-----|---------------|----------|-----|----------|----------|--|
| SUN            | MON | TUE           | WED      | THU | FRI      | SAT      |  |
|                |     |               |          |     |          | 2:00 PM* |  |
| 1:00 PM* 2     | 3   | 6:00 PM       | 5        | 6   | 7:00 PM* | 7:00 PM* |  |
| 9<br>E:00 PM*  | 10  | 11            | 6:30 PM* | 13  | 7:30 PM* | 8:00 PM* |  |
| 16<br>1:00 PM* | 17  | 18<br>7:00 PM | 19       | 50  | 6:30 PM* | 6:30 PM* |  |
| 1:00 PM*       | 24  | 25            | 7:00 PM* | 27  | 7:00 PM* |          |  |
| 1:30 PM*       |     |               |          |     | ■ но     | ME AWAY  |  |

| MAF                    | RCH |                            |            |          |                        |          |
|------------------------|-----|----------------------------|------------|----------|------------------------|----------|
| SUN                    | MON | TUE                        | WED        | THU      | FRI                    | SAT      |
|                        |     |                            | 4:00 PM    | 5        | 4:00 PM                | 1:00 PM  |
| NOON 5                 | 6   | 7<br>WRIGHTSTON<br>4:00 PM | <b>Č</b> 8 | 9        | 4:00 PM                | 11:00 PM |
| 12<br>MIAMI<br>1:00 PM | 13  | RACERS<br>7:00 PM          | 15         | 16       | 7:00 PM*               | 3:00 PM* |
| 2:00 PM*               | 50  | 7:00 PM                    | 55         | 7:00 PM* | 764<br>764<br>6:30 PM* | 0% 25    |
| 26                     | 27  | <b>Č</b> 28                | 29         | 30       | 31<br>6:30 PM          |          |

| SUN            | MON | TUE           | WED         | THU                                                      | FRI                   | SAT      |
|----------------|-----|---------------|-------------|----------------------------------------------------------|-----------------------|----------|
|                | 1   | 5             | 3           | 4                                                        | <b>©</b> <sup>5</sup> | <b>©</b> |
| 6 7            | 8   | 7:00 PM       | 10          | 11                                                       | 6:30 PM*              | 6:30 PM* |
| 14<br>1:00 PM* | 15  | 16<br>6:30 PM | 17          | 6:30 PM*                                                 | 6:30 PM*              | 1:00 PM* |
| 21             | 55  | <b>1</b> 23   | <b>1</b> 24 | <b>1</b> 25                                              | <b>1</b> 26           | 1        |
| <b>1</b>       | 29  | 30            | 31          | MAY 23-28: SEC TOURNAMENT<br>(HOOVER, ALA.)<br>*SEC GAME |                       |          |

All times Eastern and subject to change For up-to-date game information, visit UKathletics.com

