2016-17 SCHEDULE

Novem	ber 2016		
03	UNION (EXH)	SECN+	W, 78-60
11	#14 MIAMI (FLA.) (N1)	SECN+	W, 82-66
12	ALBANY (N1)	SECN+	W, 70-46
17	NEW HAMPSHIRE	SECN+	W, 92-43
19	at Colorado	Pac12.com	L, 79-69
23	MOREHEAD STATE	SECN+	W, 74-47
27	SAMFORD	SECN+	W, 80-57

December 2016

01	#12 Oklahoma^	SEC Network	W, 82-68
04	at #7 Louisville	ACCNExtra	L, 69-67ot
09	MIDDLE TENNESSEE	SECN+	W, 61-48
11	#23 ARIZONA STATE	SEC Network	L, 73-71ot
18	RADFORD	SECN+	W, 59-36
21	WASHINGTON STATE	SECN+	W, 69-67
29	at No. 15 Duke	ACCNExtra	L, 69-54

January 2017

01	at (rv) Tennessee*	ESPN2	L, 72-65
05	MISSOURI*	SEC Network	W, 64-62
08	(rv) TEXAS A&M*	SEC Network	L, 77-68
12	at (rv) Alabama*	SECN+	W, 71-54
15	GEORGIA*	SEC Network	W, 82-61
19	at (rv) LSU*	SECN+	W, 55-42
22	at Auburn*	SEC Network	W, 64-60
26	OLE MISS*	SECN+	W, 89-57
30	at Missouri*	SEC Network	L, 73-67

February 2017

02	#4 SOUTH CAROLINA	A* SEC Net.	L, 75-63
05	VANDERBILT*	SEC Network	Noon
09	at Georgia*	SECN+	7 p.m.
16	at Arkansas*	SECN+	8 p.m.
19	FLORIDA*	SEC Network	1 p.m.
23	MISSISSIPPI STATE*	SECN+	7 p.m.
26	at South Carolina*	ESPNU/2	2/5 p.m.

March 2017

01-05	SEC Tournament (N2)	TBA
17-20	NCAA First & Second Rounds (N3)	TBA
24-27	NCAA Regionals (N4)	TBA

April 2017

NCAA Final Four (N5) 31-2 TBA

All Times Eastern (ET)

* denotes SEC game; ^ denotes SEC/Big 12 Challenge N1 – Kentucky Classic – Lexington, Ky. (Memorial Coliseum); N2 – SEC Tournament – Greenville, S.C. (Bon Secours Wellness Arena); N3 - NCAA First & Second Rounds - TBA; N4 - NCAA Regionals - Bridgeport, Conn.; Lexington, Ky.; Oklahoma City; Stockton, Calif. N5 - NCAA Final Four - Dallas (American Airlines Arena)

Follow #ONE

TELEVISION - SEC Network

Plav-bv-Plav Bob Picozzi Color Analyst Tamika Catchings

RADIO - UK Sports Network (630 AM) Play-by-Play Neil Price

ONLINE - ESPN3.com

LIVE GAME STATS ON YOUR LAPTOP!

kentucky.statbroadcast.com (home games only)

TICKETS

Tickets are available on ukathletics.com/tickets





SOCIAL MEDIA @KentuckyWBB





Vanderbilt Commodores at No. 25 Kentucky Wildcats

Sunday, Feb. 5, 2017 · Noon ET · SEC Network Lexington, Ky. · Memorial Coliseum (8,000)

UK Media Relations · (859) 257-3838 · www.ukathletics.com

Kentucky WBB Contacts: Evan Crane (wesley.crane@uky.edu) and Karlie Kinneer (karlie.kinneer@uky.edu)

KENTUCKY

Record: 15-8 (6-4 SEC) Home Record: 12-3 Away Record: 3-5 Neutral Record: 0-0 Ranking: 25/rv **RPI: 15** Last Game: L, 75-63 vs.



Coach: Matthew Mitchell (Mississippi St, 1995) Overall: 264-126 (.676) (12th season)

at UK: 234-97 (.706) (10th season)

VANDERBILT

Record: 11-11 (1-8 SEC) Home Record: 7-5 Away Record: 3-6 Neutral Record: 1-0 Ranking: nr/nr **RPI: 107**

Last Game: L, 93-73 vs. Florida (Jan. 29)



Coach: Stephanie White (Purdue, 1999) Overall: 11-11 (.500) (First season) at VU: 11-11 (.500) (First season)

QUICK NOTES

- · Kentucky is in its 43rd season of varsity women's basketball with a 776-512 (.602) all-time record.
- The Wildcats have had great success in Memorial Coliseum, sitting at 427-149 (.741) overall in the historic building, including a 137-21 (.867) mark under head coach Matthew Mitchell. Kentucky is 12-3 at home this season, including an 11-2 mark inside Memorial Coliseum.
- In the latest NCAA RPI listing, Kentucky has the No. 5 strength of schedule in the nation. UK is No. 15 overall in the NCAA RPI. UK has played 11 games against RPI top 35 teams with five wins (#21 Auburn, #22 Oklahoma, #24 Miami (Fla.), #25 LSU and #31 Missouri).
- Although there are several familiar faces on this UK team, the Wildcats are playing with a mostly inexperienced roster as six of UK's 11 players played their first career game as a Wildcat this season. Four of those six players are playing important minutes with Makenzie Cann averaging 28.7 minutes, Jessica Hardin averaging 13.8 minutes, Jaida Roper averaging 13.0 minutes and Paige Poffenberger averaging 6.6 minutes.
- The Wildcats are 6-4 in SEC play, falling to South Carolina, Tennessee, Texas A&M and Missouri, who have each been ranked at some point this season. UK's first win came in its SEC home opener vs. Missouri. UK recently went on a five-game winning streak with wins over Alabama, UGA, LSU, Auburn and Ole Miss before falling at Missouri. For the first time in program history UK has won at Auburn, at Baton Rouge, and at Tuscaloosa in the same season.
- UK is in a difficult stretch of three games in seven days. Vanderbilt's last game was on Jan. 29, while Kentucky has played twice since then at Missouri and vs. top-five ranked South Carolina.











MACI MORRIS

Scored a career-high 29 points with three assists against Arizona State.

- Has scored in double figures 15 times this season and is averaging 12.0 points per game.
- In her last three games, she has a combined 63 points with 16 rebounds and 12 3s.

#13 **EVELYN AKHATOR** F 6-3 Lagos, Nigeria

- Has 25 career double-doubles (12 in 2016-17), sitting as the fourth most in program history.
- Three-time SEC Player of the Week honoree, most recently on Jan. 17.
- Second player in UK history with 24+ points, 15+ rebounds in consecutive games.
- TAYLOR MURRAY G 5-6 Odenton, Md. Career-high 23 points vs. Tennessee with six rebounds and two assists.
- Returned from injury vs. Duke with team-high 18 points, including four rebounds.
- Is averaging 5.4 rebounds per game after a career-high 13 boards against LSU and at Mizzou

MAKAYLA EPPS G 5-10 Sr. Lebanon, Kv.

- Preseason All-America by multiple outlets and on Nancy Lieberman Preseason Watch List.
- Has 1,597 career points, ranking 7th all-time on Kentucky's career scoring list.
- Has nine 20+ point games this season, including 30 vs. No. 12 Oklahoma

6-3 Reynoldsburg, Ohio Jr.

- Tied a career high with 10 points against South Carolina, going 4-of-5 from the charity stripe
- Had nine rebounds and nine points against Radford, tying her career high in rebounds.
- Has played in 83 career games with 33 starts.

NATIONAL POLLS

THE ASSOCIATED PRESS POLL (JAN. 30)

1 2 3	Connecticut (33) Baylor Maryland	20-0 21-1 21-1	825 789 748
4	South Carolina	18-1	737
5	Mississippi State	21-1	689
6	Florida State	20-2	663
7	Notre Dame	20-3	591
8	Stanford	19-3	580
9	Louisville	20-4	543
10	Washington	20-3	522
11	Oregon State	20-2	520
12	Texas	16-4	467
13	UCLA	17-4	442
14	Ohio State	19-5	399
15	Duke	18-4	384
16	Miami	16-5	320
17	DePaul	18-5	235
18	Oklahoma	16-6	199
19	NC State	16-6	177
20	South Florida	17-3	168
21	Green Bay	19-2	164
22	West Virginia	16-6	114
23	Arizona State	14-7	113
24	Syracuse	15-7	109
25	KÉNTUCKY	15-6	74

Other UK opps receiving votes: Tennessee 25, Texas A&M 3

USA TODAY COACHES' POLL (JAN. 31)

1	Connecticut (32)	20-0	800
2	Baylor	21-1	764
3	Maryland	21-1	735
4	Mississippi State	21-1	694
5	Florida State	20-2	655
6	South Carolina	18-2	637
7	Louisville	20-4	573
8	Notre Dame	20-3	563
9	Stanford	19-3	546
10	Washington	20-3	525
11	Oregon State	20-2	494
12	UCLĂ	17-4	461
13	Texas	16-4	418
14	Ohio State	19-5	391
15	Duke	18-4	339
16	Miami	16-5	311
17	DePaul	18-5	268
18	Arizona State	14-7	163
19	NC State	16-6	161
20	South Florida	17-3	159
21	Syracuse	15-7	155
22	Oklahoma	16-6	150
23	West Virginia	16-6	119
24	Green Bay	19-2	102
25	Tennessee	14-7	72

Other UK opps receiving votes: KENTUCKY 2, Texas A&M 1

2016-17 UK Opponents in Bold

	WEEK-BY-WEEK	
DATE	AP	COACHES
Preseason	19	19
Nov. 14/15	15	19
Nov. 21/22	20	24
Nov. 28/29	17	20
Dec. 5/6	15	17
Dec. 12/13	19	23
Dec. 19/20	18	24
Dec. 26/27	17	23
Jan. 2/3	24	RV
Jan. 9/10	RV	NR
Jan. 16/17	RV	NR
Jan. 23/24	RV	NR
Jan. 30/31	25	RV

TELEVISION CHART



LaShae Halsel Soph. / F / 6-0 Bowling Green, Ky.



Maci Morris Soph. / G / 6-0 Pineville, Ky.



Rachel Potter Jr. / G / 5-11 Pikeville, Ky.



Evelyn Akhator Sr. / F / 6-3 Lagos, Nigeria



Jessica Hardin Monticello, Ky.



Fr. / G / 5-8 Morgantown, W.Va.



Paige Poffenberger 21 Ogechi Anyagaligbo 22 Miami, Fla.



Makenzie Cann Jr. / G / 6-1 Lawrenceville, Ky.



Taylor Murray Soph. / G / 5-6 Odenton, Md.



Lebanon, Ky.



Jaida Roper Fr. / G / 5-6 Memphis, Tenn.



Alyssa Rice Jr. / C / 6-3 Reynoldsburg, Ohio



Head Coach Tenth Season



Kyra Elzy Assoc. Head Coach 1st Season/5th Overall



Assistant Coach 1st Season/6th Overall



Lin Dunn Assistant Coach First Season

2016-17 KENTUCKY WOMEN'S BASKETBALL ROSTER

#	Name	Pos.	Yr-Exp.	Ht.	Hometown/Previous School
0	LaShae Halsel	G	SoHS	6-0	Bowling Green, Ky./Warren Central HS
4	Maci Morris	G	So1L	6-0	Pineville, Ky./Bell County HS
11	Rachel Potter	G	Jr.	5-11	Pikeville, Ky./Pikeville HS
13	Evelyn Akhator	F/C	Sr1L	6-3	Lagos, Nigeria /Brano HS/Chipola College
15	Jessica Hardin	G	Sr.	5-8	Monticello, Ky./Wayne Count HS/Bellarmine
20	Paige Poffenberger	G	FrHS	5-8	Morgantown, W.Va./Morgantown HS
21	Ogechi Anyagaligbo*	F	SoTR	6-1	Miami, Fla./Miami Country Day/Stony Brook
22	Makenzie Cann	G	JrTR	6-1	Lawrenceburg, Ky./Anderson County HS/Cincinnati
24	Taylor Murray	PG	So1L	5-6	Odenton, Md./ Annapolis Area Christian School
25	Makayla Epps	G	Sr3L	5-10	Lebanon, Ky./ Marion County HS
32	Jaida Roper	PG	FrHS	5-6	Memphis, Tenn./Houston HS
45	Alyssa Rice	С	Jr2L	6-3	Reynoldsburg, Ohio/ Reynoldsburg HS

* - Will sit out the 2016-17 season due to NCAA transfer rules

Head Coach: Matthew Mitchell (Mississippi State, 1995) – 12th season, 10th at Kentucky Associate Head Coach: Kyra Elzy (Tennessee, 1999, 2001) – 1st season, fifth at Kentucky Assistant Coach: Niya Butts (Tennessee, 2000; Tenn. Tech, 2002) – 1st season, sixth at Kentucky Assistant Coach: Lin Dunn (UT Martin, 1969) - 1st season

Pronunciation Guide: Evelyn Akhator (ack-uh-TOR); Ogechi Anyagaligbo (oh-GECH-ee an-ya-gull-LEEbo); Makayla Epps (ma-KAY-luh); LaShae Halsel (LA-shay hall-sul); Jaida Roper (JAY-duh)

QUICK NOTES CONTINUED...

- Kentucky is one of two teams in the conference to not have an SEC bye yet.
- Kentucky has recorded single-digit turnovers in six games this season, which is the most ever single-digit turnover games in the Matthew Mitchell era.
- Evelyn Akhator is the second different Kentucky player in school history to have consecutive games of at least 24 points and at least 15 rebounds in the same season (Valerie Still accomplished the feat twice Jan. 15 and 16, 1982; Jan. 23 and 26, 1982).
- Akhator is one of three players in school history to have three straight games of at least 20 points and at least 10 rebounds. The others to accomplish that feat were Leslie Nichols (1983-86) and Valerie Still (1980-83). During UK's five-game winning streak, Akhator has four 20-10 games.
- Akhator is the first UK player with 15+ rebounds in consecutive games (15 vs. Alabama, 16 vs. Georgia)
 since Victoria Dunlap in 2009.
- UK's nine 3s against Missouri were the most 3s made in an SEC game since Jan. 26, 2014 vs. Arkansas. It
 was the second-most 3s that Kentucky has made in a game this season.
- Kentucky hit seven 3s against Auburn with Maci Morris hitting four. Morris is the first UK player to hit four or more 3s in an SEC road game since Jennifer O'Neill hit four at Auburn on Jan. 19, 2014.
- UK's setback to South Carolina marked the first time this season UK has hit 6 or more 3-pointers and lost.
- The Wildcats shot a season-best 58.6% from the field against Ole Miss, including 8-of-14 from 3. The high shooting mark was the best field-goal percentage for UK in an SEC game in the Matthew Mitchell era and the highest since 60.7% vs. Arkansas in 2007. UK's 23 assists against Ole Miss were the most in a SEC game under Matthew Mitchell.
- Prior to the Missouri game on Jan. 30, Kentucky held five consecutive SEC opponents to under 40-percent shooting from the field for the first time since the 2011-2012 season.
- Evelyn Akhator (20pts/11rebs) and Taylor Murray (11pts/13rebs) each had double-doubles against LSU, marking the first time since Feb. 28, 2016 at Texas A&M when Akhator and Alexis Jennings.
- Evelyn Akhator and Makayla Epps combined to score the third most points by a Kentucky duo in an SEC road game (at Alabama) in the Matthew Mitchell era (45), and the most since Victoria Dunlap and A'dia Mathies combined to score 49 points at Arkansas on Feb. 7, 2010. Epps and Akhator have scored 20 or more points in the same game twice this season (vs. Texas A&M, vs. Ole Miss).
- The Wildcats put together one of their better performances against Ole Miss, rolling the Rebels 89-57 for its largest margin of victory in an SEC game since beating Auburn 97-53 in January of 2013.
- Kentucky's 13-point win at LSU marked its second-largest margin of victory at LSU as UK limited the Tigers to just 42 points, which was the fewest points the Tigers have ever scored in a game against Kentucky.
- Kentucky outrebounded Alabama 37-33 although the Crimson Tide entered the game with a +9.9
 rebounding margin. UK continued its strong rebounding effort against Georgia, outrebounding the Dogs,
 38-28, including 12 offensive rebounds. UK outrebounded LSU 45-30, including 13-7 on offensive glass. UK
 outrebounded Ole Miss 38-23 and had 14 second-chance points.
- Evelyn Akhator has recorded 12 double-doubles this season, including four straight to start the season.
 Akhator, who had a double-double in UK's final game last season, became the first UK player since Eleia Roddy in 2008-09 to record five or more consecutive double-doubles. Akhator has 25 career double-doubles, which ranks her fourth in program history. The native of Lagos, Nigeria has scored in double figures in 17 games this season with 10+ rebounds in 14 games.
- Akhator ranks top 25 nationally and top three in the SEC in rebounds and rebonds per game, while she also sits 15 in the nation in field-goal percentage at 60.4% and 12th in double-doubles.
- Evelyn Akhator is a rebounding machine with over 27.6% of the team's total rebounds this season. Akhator has 30.3% of the team's offensive rebounds. She is a three-time SEC Player of the Week honoree.
- Makayla Epps is a member of Kentucky's 1,000-point club with 1,597 career points, ranking 7th most in
 program history. Epps is 1 point away from tying Pam Browning for sixth all-time in program history in
 scoring. Epps has scored in double figures in every game but three this season, including nine 20+ games
 and a 30-point game vs. then-No. 12 Oklahoma.
- Kentucky is averaging 70.3 ppg this season, scoring 80 or more points six times. The Wildcats are hitting at a .435 clip from the field, including a .318 mark from 3. Kentucky is out-rebounding opponents by 2.8 rebounds per game and have 54 fewer turnovers this season than its opponents. The Wildcats are averaging 12.9 assists per game this season.
- Defensively, Kentucky has limited opponents to just 38.1% from the field this season. Opponents are averaging just 60.9 ppg against UK this season and hitting 33% from 3. Kentucky is called for just 14.6 fouls per game this season, which ranks 31st nationally and first in the SEC in fewest fouls per game.
- Four Kentucky players are averaging double-digit scoring this season in Makayla Epps (17.0), Evelyn Akhator (14.8), Taylor Murray (12.2) and Maci Morris (12.0). If the season averages stood, it would mark the first time four or more UK players averaged 12.0 or more points in a season since 1986-87.
- Kentucky ranks high in several national categories, sitting 11th in the nation and first in the SEC in turnovers per game with 12.5, 31st in the nation and first in the SEC in fewest personal fouls per game at 14.7, 36th nationally and second in the league in fewest total turnovers and 54th nationally and sixth in the SEC in field goal percentage. A complete breakdown of where UK as a team and individually ranks nationally and in the SEC can be found on page 11.
- The Wildcats have used a balanced scoring attack early this season with seven different players scoring
 in double figures. Five different Wildcats have had 20-point scoring games this season in Epps, Akhator,
 Cann, Murray and Morris. It is the first time that UK has had 5 players post 20+ games since 2013-14.
- Evelyn Akhator and Makayla Epps have been named to the Naismith Preseason Top 50 Watch List.
- Kentucky is taking care of the ball this season significantly better than they were at this time last season.
 Through 23 games last year, Kentucky had 380 turnovers, while the Wildcats have only turned the ball over 287 times in its first 23 games this season.
- Sunday's meeting with Vanderbilt is the 50th all-time in program history with the Commodores leading
 the all-time series 27-22. The series is tied 11-11 in games played in Lexington. Kentucky has won 10 of
 the last 11 meetings in the series. The two teams split the season series last year with each winning on

2016-17 SEC STANDINGS

Team	SEC	Pct.	All	Pct.
South Carolina	9-1	.9000	19-2	.905
Mississippi State	8-1	.889	22-1	.957
Missouri	6-3	.667	16-7	.696
Tennessee	6-3	.667	15-7	.682
Texas A&M	6-3	.667	16-6	.727
Kentucky	6-4	.600	15-8	.652
Auburn	5-4	.556	15-8	.652
LSU	4-5	.444	15-7	.682
Alabama	3-6	.333	15-7	.682
Georgia	3-6	.333	11-11	.500
Ole Miss	3-6	.333	14-8	.636
Arkansas	2-7	.222	13-9	.592
Florida	2-7	.222	11-11	.500
Vanderbilt	1-8	.111	11-11	.500

- # Regular season co-champions
- ^ Tournament champions

QUICK FACTS

Location: Lexington, Ky. Founded: 1865 Enrollment: 30,000 Nickname: Wildcats

Colors: Blue (PMS 286) and White

Conference: Southeastern (Eastern Division) Arena: Memorial Coliseum (8,000) President: Dr. Eli Capilouto

Athletics Director: Mitch Barnhart
Faculty Representative: Dr. Joseph L Fink III

COACHING STAFF

Head Coach: Matthew Mitchell

Assistant Coaches: Kyra Elzy, Niya Butts, Lin Dunn

MEDIA RELATIONS

Asst. Media Relations Dir./WBB Contact

Evan Crane 270-559-8120 · cell wesley.crane@uky.edu Twitter: @EvanCraneKy

Media Relations Assistant (No. 2 WBB Contact)

Karlie Kinneer 515-460-1285 · cell karlie.kinneer@uky.edu Twitter: @KarlieKinneer

WHO'S UP NEXT?



at Georgia Thursday, Feb. 9 7 p.m. ET Stegeman Coliseum (10,523) SEC Network+

UK WBB ON SOCIAL MEDIA

Kentucky women's basketball is one of the most popular programs on Twitter. UK's account ranks second nationally, while head coach Matthew Mitchell has the third-most followers among Division I women's basketball coaches.

@KentuckyWBB - 3rd Nationally with 32,443 followers @UKCoachMitchell - 3rd Nationally with 31,611 followers

KENTUCKY'S RECORD WHEN..

KEN	TUCKY'S	RECORD	WHE	ΞN
			ALL	SEC
	g or tied at half g at halftime	time	14-2 1-6	6-1 0-3
	50 percent or h	igher	4-0	2-0
	60 percent or h		0-0	
	ess than 50 per nigher percenta		11-8 12-3	4-4 5-0
Shoot I	ower percentag	ge than opp	3-4	1-3
	noot worse that noot 50 percent		14-7 1-1	6-3 0-1
	noot 60 percent		0-0	0-0
	ess than 60 poi 60 or more poin		2-1 13-6	1-0 5-3
	0 or more poin		9-1	3-0
	30 or more poin		6-0	2-0
	90 or more poin 100 or more poi		1-0 0-0	0-0 0-0
Opp. so	core 30 or less p	ooints	0-0	0-0
	core 40 or less p core 50 or less p		1-0 6-0	0-0 1-0
Opp. so	core 60 or less	ooints	11-0	4-0
	core 70 or less p core 80 or less p		15-2 15-8	6-0 6-4
	core 60 or more		7-8	3-4
	core 70 or more		0-6	0-4
	core 80 or more core 90 or more		0-0 0-0	0-0 0-0
Outreb	ound or same a	as opponent	12-2	5-0
	ounded by opp		3-6 12-6	1-4 4-4
Commi	t same turnove	ers as opp.	0-0	0-0
	t more turnove t single digit tu		3-2 4-2	2-0 1-2
	20 or more turn		0-1	0-0
	25 or more turn 30 or more turn		0-0 0-0	0-0 0-0
	10 or more turn		0-0	0-0
	or more 3-poi		8-1	4-1
	5 or fewer 3-poi nake 6 or more		7-7 8-6	2-3 2-3
Opp. m	nake 5 or fewer	3-pointers	7-2	4-1
Game of	decided by 10 p decided by 1-5	ots or less: pts:	3-6 3-2	2-3 2-0
Game of	decided by 6-10) pts:	0-3	0-3
Game (decided by 11-1 decided by 16+	l5 pts:	3-2 9-0	1-1 3-0
	ne games:	pts.	0-2	0-0
	ed games: EC Network+		15-5 11-0	6-4 3-0
E:	SPNU		0-0	0-0
	SPN SPN2		0-0 0-1	0-0 0-1
	EC Network		4-4	3-3
	vs. AP ranked ovs. AP Top 10	opponents:	2-3 0-2	0-1 0-1
	following a los	s:	5-2	2-2
	following a wir		10-6	4-2
	oints in the pai		13-3 2-3	5-2 1-1
Same p	oints in the pai	int than opp.:	0-2	0-1
	oints off turno points off turno		13-3 2-4	4-1 2-2
Same p	oints off turno	vers:	0-1	0-1
	ench points the bench points th		4-1 9-7	2-1 3-3
	ench points as		2-0	1-0
	Ind-chance poir		10-1 4-7	4-0 2-4
	2nd-chance poi Ind-chance poir		1-0	0-0
	C player scores		1-0	0-0
	K players score JK players score		2-0 7-7	2-0 3-4
	K players score		4-1	1-0
	(players score : players score 1		0-0 1-0	0-0 0-0
Seven I	UK players scor	e 10+:	0-0	0-0
On Mo	K players score	10+:	0-0 0-1	0-0 0-1
On Tue	sday:		0-0	0-0
On We On Thu	dnesday: ırsday:		2-0 6-2	0-0 4-1
On Frid			2-0	0-0
On Sati	urday:		1-1	0-0
On Sun			4-4 5-1	2-2 0-0
In Dece	ember:		4-3	0-0
In Janu In Febr			6-3 0-1	6-3 0-1
In Mar	ch:		0-0	0-0
In April	1.		0-0	0-0

- the road. Vandy won the last meeting in Memorial Coliseum, 71-69 on Jan. 28, 2016. A complete series breakdown in on page 4.
- Kentucky has held six opponents this season to 50 points or less.
- UK has showed its advantage in the post this season by outscoring opponents 736-578 in points in the paint and out-rebounding teams by 2.8 rebounds per game. Against Morehead State, Kentucky outscored the Eagles 40-6 in points in the paint and followed that with a 34-14 advantage over Samford.
- UK's largest rebounding margin of the season was +22 vs. Middle Tennessee.
- Kentucky has gone on 19 runs of 10-0 or more this season, while the Wildcats have only allowed an opponent to go on five 10-0 runs this season (Oklahoma, Washington State, Duke, Auburn, South Carolina). UK's longest run of the season was 17-0 vs. Mizzou.
- For the seventh straight year, UK began its season ranked inside the top 20 of the USA Today/Coaches' and AP Top 25. Currently, UK is No. 25 in the Associated Press Top 25 and receiving votes in the USA Today/ Coaches Top 25. Kentucky had been ranked in the Associated Press Top 25 since week 13 of the 2009-10 season, which was a program-record streak of 132 weeks before falling out of the rankings on Jan. 9. It was the fifth longest active streak and the eighth-longest overall.
- Kentucky is 2-4 against ranked teams this season and is scheduled to play two more games against teams
 either rank or receiving votes in the latest AP Top 25 and USA Today/Coaches Top 25, including No. 5/4
 Mississippi State and No. 4/6 South Carolina. UK has defeated LSU and Alabama, who were both receiving
 votes in the AP Top 25 when UK played them.
- In 43 years of varsity women's basketball, Kentucky has 86 wins over ranked opponents, including 45 of those wins coming under Mitchell.
- Kentucky has won 65 consecutive regular-season non-conference games in Memorial Coliseum, dating back to Dec. 19, 2008 vs. Alabama A&M. The Wildcats were 8-0 in non-conference games inside Memorial Coliseum this season.
- Last season, UK advanced to the NCAA Tournament Sweet 16 for the fifth time in the last seven seasons one of just seven schools nationally to claim that honor. The Wildcats ended the season ranked No. 15 in the USA Today/Coaches' Top 25 and No. 12 in the Associated Press Top 25.
- Kentucky ended the 2015-16 season with a 25-8 record, marking its seventh straight 20-win season and the sixth 25-win season in the last seven years under head coach Matthew Mitchell. Prior to Mitchell, Kentucky had only won 20+ games 10 times, while only recording one 25+ win season.
- The impressive 2015-16 regular season led Kentucky to a No. 3 seed in the NCAA Tournament as the Wildcats were selected to host the first and second rounds of the event for the third straight season. The top-three seed in the event marked the fifth straight for UK.

SCOUTING VANDERBILT

- Vanderbilt enters Sunday's game with an 11-11 overall record, including 1-8 in conference play.
- The Commodores' roster features just two athletes to average double-digit scoring, but boasts seven players
 posting more than seven points per contest. Vanderbilt is led in scoring by junior guard Rachel Bell who is
 averaging 12.2. Freshman forward Kayla Overbeck is second on the team with 10.0 points per game.
- Senior forward Marqu'es Webb leads the Commodores on the boards, grabbing 9.2 per contest.
- The Commodores are coming off a 93-73 loss to Florida on Sunday. In the outing, Rebekah Dahlman led the team with 18 points and Overbeck recorded her fifth double-double of the season with 14 points and 13 rebounds.
- Vanderbilt's lone conference win came against Alabama last Thursday, Jan. 26, when they earned an 87-80 victory in Nashville. In the game, senior forward Erin Whalen led the charge with a game-high 22 points.
- Vanderbilt is averaging 71.4 points per game this season and 7.5 three-pointers per game. The Commodores are also out-rebounding opponents by a 3.0 margin (39.9-36.9).

SERIES HISTORY VS. VANDERBILT

- Sunday's meeting with Vanderbilt is the 50th all-time in program history with the Commodores leading the all-time series 27-22.
- The series is tied 11-11 in games played in Lexington.
- Kentucky has won 10 of the last 11 meetings in the series. The two teams split the season series last year with each winning on the road.
- Vandy won the last meeting in Memorial Coliseum, 71-69 on Jan. 28, 2016.
- Matthew Mitchell is 11-4 all-time as a head coach against Vanderbilt.

LAST TIME VS. VANDERBILT

Kentucky and Vanderbilt met twice last season with each team earning a win on the other team's home
court. The season series started with Vanderbilt breaking Kentucky's nine-game winning streak against
VU, earning a 71-69 win in Memorial Coliseum on Jan. 28. UK returned the favor by taking down the
Commodores 71-55 at Memorial Gym on Feb. 14.

2016-17 GAME NOTES

CATS SHOW TOUGHNESS VS. GAMECOCKS IN SECOND HALF

It was a rough second quarter for Kentucky against South Carolina, scoring just eight points and shooting 13.3 percent (2-for-15) from the field, while the Gamecocks went 8-of-15 from the field with three 3s in the second quarter. The end result was a 42-23 halftime lead for top-five ranked South Carolina.

But UK did not go away, the Wildcats rallied in the second half and outscored the Gamecocks 17-15 in the third quarter and 23-18 in the fourth quarter. The Wildcats won the second half 40-33.

"I'm proud of the team for battling in there and working hard throughout the entirety of the 40 minutes and finishing the game off with fight and we found some things that could work," Matthew Mitchell said postgame. "Tough loss, but it's one loss and we will get ready for the next one and move forward."

STAT SUPERLATIVES

Here are some UK career statistical superlatives among current players:

Most Games Played:

123 by Makayla Epps

Most Games Started:

78 by Makayla Epps

Consecutive Games Started:

78 by Makayla Epps

Games with Double-Figure Scoring:

	2010-17	Career
Makayla Epps	20	81
Evelyn Akhator	17	41
Maci Morris	15	29
Taylor Murray	13	23
Makenzie Cann	5	5
Jessica Hardin	1	1
Alyssa Rice	2	2

Current Streak of Consecutive Games with Double-Figure Scoring:

4 by Maci Morris

- 4 by Makayla Epps
- 1 by Alyssa Rice

Games with Double-Figure Rebounding:

	2016-17	Career
Evelyn Akhator	14	29
Makayla Epps	1	4
Taylor Murray	2	2

Consecutive Games with Double-Figure Rebounding:

Games with a Double-Double:

	2016-17	Career
Evelyn Akhator	12	25
Makyala Epps	1	4
Taylor Murray	2	2

Consecutive Games with Double-Double:

Games with a Triple-Double: 2016 17 Caraar

1	1
<u>2016-17</u> 0	Career 1
<u>2016-17</u> 1	Career 4
2016-17 9 6 1 2	28 7 1 2
	2016-17 0 2016-17 1 2016-17 9 6

Consecutive 20-point games:

3 by Makayla Epps

Consecutive Games with a 3-pointer:

- 6 by Maci Morris
- 4 by Makayla Epps
- 1 by Makenzie Cann

Consecutive Games with at least one steal:

- 8 by Taylor Murray
- 6 by Evelyn Akhator
- 2 by Jaida Roper

OLE MISS WIN MOVES MITCHELL INTO ELITE SEC COMPANY

Kentucky's dominating 89-57 victory over Ole Miss was an historic one for Kentucky head coach Matthew Mitchell. The win was his 97th all-time in SEC play as a head coach, which ranks him 10th all-time on the SEC's career wins list. Mitchell is currently second amongst active SEC coaches on the list. The complete list can be found on page 8 of the game notes.

Since arriving in Lexington in 2007, Mitchell has led Kentucky to unprecedented success. On top of leading Kentucky to its first SEC Regular Season Championship in 30 years in 2012, Mitchell has four SEC Tournament title game appearances, six top-four finishes in the league and has coached 16 all-conference performances, including four SEC Player of the Year honors. More on Mitchell can be found on page 16 of the notes.

CATS USE TAMU LOSS TO SPARK SEC WIN STREAK

After its disappointing loss against Texas A&M inside Memorial Coliseum to fall to 1-2 in SEC play, Kentucky rallied for five straight wins, including three on the road and two against teams receiving votes in the Associated Press Top 25. The streak started with a 71-54 win at Alabama before returning home and posting a 82-61 victory over Georgia. UK won back-to-back road games to move to 5-2 in the league taking down LSU 55-42 and Auburn 64-60, before a 89-57 rout of Ole Miss.

During the win streak, Kentucky averaged 72.2 points per game and limited opponents to just 54.8 points per game. UK shot 49.3 percent from the field, outrebounded teams by 9.2 rebounds per game. The Wildcats had 23 more assists than opposing teams during the streak. Opponents hit just 36.9 percent from the field during the streak. UK continued its strong defense by holding all five opponents to under 40-percent shooting from the field for the first time since the 2011-2012 season.

CATS RANK HIGH IN LATEST NOAA RPI

The UK women's basketball team has ranked inside the top 25 of the latest NCAA RPI report all season long, currently sitting No. 15 overall in the latest report released Friday. The Wildcats also have the fifth-toughest schedule in the nation according to the latest report having played 11 games against teams ranked inside the RPI top 35. The Wildcats have five wins against top 35 RPI teams with wins over #21 Auburn, #22 Oklahoma, #24 Miami (Fla.), #25 LSU and #31 Missouri. Seven of Kentucky's eight losses have come against teams ranked top 35 in the latest NCAA RPI report.

EPPS COMES UP BIG IN BIG GAMES

Last season against teams either ranked or receiving votes in the national listings, Makayla Epps shined. The guard averaged 19.2 points and 4.8 rebounds in those games, hitting .493 from the field with 54 assists and 13 steals. That trend has continued this season. In Kentucky's six games against ranked opponents (Miami (Fla.), Oklahoma, Louisville, Arizona State, Duke, South Carolina) Epps is averaging 21.7 points, 6.8 rebounds, hitting .480 (49-for-102) from the field with 21 assists

Epps had 29 points with five assists and three steals against No. 14 Miami (Fla.) in the season opener. Epps had just seven points in the first half before 22 in the final 20 minutes, including 18 in the fourth quarter. The senior flipped that script against Oklahoma with 14 points in the first quarter to set the tone, ending the game with 30 points and five assists. Against Louisville, Epps scored a team-high 22 points with a career-high 16 rebounds and six assists. Epps did not score in the first half vs. ASU, but had 14 in the second and added 12 points, three rebounds and two assists vs. Duke. Against South Carolina, Epps led all scorers with 23 points, adding nine rebounds.

DOUBLE-DOUBLES

MAKAYLA EPPS: 4 CAREER (1 SEASON)

2016-17 (1)

22 pts - 16 rebs - at Louisville, 12-4-16

2015-16 (1)

21 pts - 11 rebs - 12 ast vs. Morehead St., 11-18-15 2014-15 (2)

29 pts - 10 rebs vs. Oklahoma, 11-19-14 18 pts - 10 rebs vs. Missouri, 1-25-15

EVELYN AKHATOR: 25 CAREER (12 SEASON)

2016-17 (12)

18 pts - 10 rebounds vs. Miami (Fla.), 11-11-16

28 pts - 13 rebounds vs. Albany, 11-2-16

17 pts - 11 rebounds vs. New Hampshire, 11-17-16

12 pts - 14 rebounds at Colorado, 11-19-16

15 pts - 13 rebounds vs. Samford, 11-27-16

13 pts - 12 rebounds vs. Middle Tenn., 12-9-16

19 pts - 13 rebounds vs. Washington St., 12-21-16

11 pts - 10 rebounds at Tennessee, 1-1-17

29 pts - 15 rebounds at Alabama, 1-12-17 24 pts - 16 rebounds vs. Georgia, 1-15-17

20 pts - 11 rebounds at LSU, 1-19-17

28 pts - 13 rebounds vs. Ole Miss, 1-26-17

2015-16 (13) 12 pts - 16 rebounds vs. Morehead State, 11-18-15

16 pts - 17 rebounds vs. Rice, 11-13-15

20 pts - 13 rebounds vs. Jackson State, 11-29-15 14 pts - 13 rebounds vs. Tennessee State, 12-28-15

12 pts - 11 rebounds at Auburn, 1-3-16

10 pts - 10 rebounds at Georgia, 1-10-16

12 pts - 10 rebounds vs. Auburn, 1-17-16

14 pts - 10 rebounds at Florida, 1-31-16

14 pts - 11 rebounds vs. Arkansas, 2-21-16

15 pts - 18 rebounds at Texas A&M, 2-28-16

15 pts - 11 rebounds vs. LSU, 3-3-16

21 pts - 11 rebounds vs. Florida, 3-4-16

10 pts - 14 rebounds vs. Washington, 3-25-16

TAYLOR MURRAY: 2 CAREER (2 SEASON)

2016-17 (2)

11 pts - 13 rebounds at LSU, 1-19-17

18 pts - 13 rebounds at Missouri, 1-30-17

CAREER 20-POINT GAMES

Makayla Ep	ps	28
20	vs. Illinois	11/27/14
29	vs. Oklahoma	11/28/14
20	vs. Florida	01/15/15
23	vs. Tennessee	01/19/15
42		02/12/15
	vs. Mississippi State	
31	vs. Mississippi State	03/06/15
29	vs. Dayton	03/21/15
20	at Arizona State	11/15/15
21	vs. Morehead State	11/18/15
21	vs. Eastern Michigan	11/25/15
24	vs. Louisville	12/10/15
20	at Auburn	1/3/16
22	at Ole Miss	1/21/16
23	vs. Tennessee	1/25/16
25	vs. Vanderbilt	1/28/16
27	at Florida	1/31/16
22	vs. Florida	3/4/16
24	vs. UNC Asheville	3/19/16
30	vs. Washington	3/25/16
29	vs. Miami (Fla.)	11/11/16
20	vs. Samford	11/27/16
30	vs. Oklahoma	12/1/16
22	at Louisville	12/4/16
20	vs. Washington St.	12/21/16
20	vs. Texas A&M	1/8/17
20	vs. Ole Miss	1/27/17
20	at Missouri	1/30/17
23	vs. South Carolina	2/2/17
20	ron oodan odnomia	-/-/-/
Evelyn Akha	ator	7
20	vs. Jackson State	11/29/15
28	vs. Albany	11/12/16
20	vs. Texas A&M	1/8/17
29	at Alabama	1/12/17
24	vs. Georgia	1/15/17
20	at LSU	1/17/17
28	vs. Ole Miss	1/27/17
20	V3. OIC 141133	1/2//1/
Makenzie C		1
20	vs. New Hampshire	11/17/16
		_
Taylor Muri		2
21	at Louisville	12/4/16
23	at Tennessee	1/1/17
Maci Morris	-1	
29	vs. Arizona State	12/11/16
23	vs. Alizulid State	12/11/10

MATTHEW MITCHELL ERA

MATTHEW MITCHELI	LEKA
(2007-Present)	Tota
Home Games	143-27
Memorial Coliseum	137-21
Rupp Arena Road Games	6-7 63-48
Neutral Sites	
SEC Games:	
Home Road	
Regular season, non-conference	
Home	
Road Neutral	
vs. ranked teams in non-conference	12-13
SEC Tournament	
NCAA Tournament WNIT	
Leading or tied at halftime	189-25
Trailing at halftime	
Shoot 50 percent or higher Shoot less than 50 percent	196-93
Shoot higher percentage than opp	171-15
Shoot lower percentage than opp	
Shooting same percentage as opp Opp. shoots worse than 50 percent	
Opp. shoots 50 percent or higher	7-30
Score fewer than 60 points	
Score 60 or more pointsScore 70 or more points	
Score 80 or more points	
Score 90 or more points	
Score 100 or more points Opp. scores 30 or fewer points	
Opp. scores 40 or fewer points	16-0
Opp. scores 50 or fewer points	
Opp. scores 60 or fewer points Opp. scores 70 or fewer points	
Opp. scores 80 or fewer points	
Opp. scores 60 or more points	
Opp. scores 70 or more points Opp. scores 80 or more points	
Opp. scores 90 or more points	2-7
Outrebounds or same as opponent	
Outrebounded by opponent Commits fewer turnovers than opp	
Commits same turnovers as opp	3-6
Commits more turnovers than opp	
Force 30 or more turnovers Makes 6 or more 3-pointers	
Makes 5 or fewer 3-pointers	117-11
Game decided by 10 pts or fewer:	
Game decided by 1-5 pts:	
Game decided by 16+ pts:	104-15
Overtime games Televised games	
Games vs. ranked opponents	46-50
Games vs. top 10 ranked opponents	15-29
Games following a lossGames following a win	
More points in the paint than opp	171-26
Fewer points in the paint than opp	54-61
Same points in the paint than opp	7-10
More bench points than opp Fewer bench points than opp	
Same bench points as opp	3-1
More 2nd-chance points than opp Fewer 2nd-chance points than opp	
Same 2nd-chance points than opp	18-8
On Monday	11-8
On Tuesday	
On Wednesday On Thursday	
On Friday	32-5
On Sunday	
On Sunday In November	
In December	45-16
In January	
In FebruaryIn March	
In April	

	<u> </u>	TARTIN	NG LINEU	P RECO	RDS	
Team	F	C/G	G	G	G	Result
Miami (Fla.)	Akhator	Rice	Morris	Epps	Murray	W, 82-66
Albany	Akhator	Rice	Morris	Epps	Murray	W, 70-46
N. Hamp.	Akhator	Rice	Morris	Epps	Murray	W, 92-43
Colorado	Akhator	Rice	Morris	Epps	Murray	L, 79-69
MSU	Akhator	Rice	Morris	Epps	Murray	W, 74-47
Samford	Akhator	Rice	Morris	Epps	Murray	W, 80-57
Oklahoma	Akhator	Rice	Morris	Epps	Murray	W, 82-68
UofL	Akhator	Cann	Morris	Epps	Murray	L, 69-67ot
MTSU	Akhator	Cann	Morris	Epps	Murray	W, 61-48
Arizona St.	Akhator	Cann	Morris	Epps	Murray	L, 73-71ot
Radford	Akhator	Rice	Morris	Epps	Roper	W, 59-36
Wash. St.	Akhator	Rice	Morris	Epps	Roper	W, 69-67
Duke	Akhator	Rice	Morris	Epps	Murray	L, 69-54
Tennessee	Akhator	Rice	Morris	Epps	Murray	L, 72-65
Mizzou	Akhator	Rice	Morris	Epps	Murray	W, 64-62
TAMU	Akhator	Rice	Morris	Epps	Murray	L, 77-68
Alabama	Akhator	Rice	Morris	Epps	Murray	W, 71-54
Georgia	Akhator	Rice	Morris	Epps	Murray	W, 82-61
LSU	Akhator	Rice	Morris	Epps	Murray	W, 55-42
Auburn	Akhator	Rice	Morris	Epps	Murray	W, 64-60
Ole Miss	Akhator	Rice	Morris	Epps	Murray	W, 89-57
Mizzou	Akhator	Rice	Morris	Epps	Murray	L, 73-67
USC	Akhator	Rice	Morris	Epps	Murray	L, 75-63
Vandy						
Georgia						
Arkansas						
Florida						
Miss. St.						
USC						
Record by Line	eups:					
1.	Akhator	Rice	Morris	Epps	Murray	12-6
2.	Akhator	Cann	Morris	Epps	Murray	1-1
3.	Akhator	Rice	Morris	Epps	Roper	2-0
bold indicates	last starting lir	neup used				

EPPS JOINING ELITE COMPANY

Makayla Epps is starting to join elite company as one of the best guards in program history. Currently, Epps has 1,597 career points and 374 career assists, which rank top 10 in both categories on UK's career lists. Epps is one of only two players in program history to rank top 10 in points and assists in program history, joining All-American A'dia Mathies.

Epps is 1 point away from tying Pam Browning for sixth all-time in program history in scoring. The native of Lebanon, Ky., needs 4 points to move into the top-five in program history in scoring.

AKHATOR CONTINUES DOUBLE-DOUBLE PACE

There is only one jersey retired in Kentucky women's basketball history and that is of All-American Valerie Still, who had 66 double-doubles in her playing time at Kentucky. And although Evelyn Akhator will not reach her, all other former players on the career double-doubles top-five list better take note of the senior post player. Akhator currently has 25 double-doubles to rank fourth in program history in career double-doubles. She needs six more to tie Victoria Dunlap for third all-time with 31. Akhator's 25 career double-doubles are the most in program history for a two-year player (20 - Samarie Walker (2012-14)). Akhator's 13 double-doubles last season rank as the fourth most in a single season in program history, while her 12 this season are tied for the fifth most. A complete breakdown of the alltime double-doubles list and single-season list can be found on page 10.

Akhator is a rebounding machine with over 27.6% of the team's total rebounds this season. Akhator has 30.3% of the team's offensive rebounds. Akhator ranks top 25 nationally and top three in the SEC in total rebounds and rebounds per game and sits 15 nationally and third in the league in field-goal percentage. She is a three-time SEC Player of the Week honoree. She has recorded 10 or more rebounds in 14 games and has scored in double figures in 17 games.

During SEC play, Akhator scored 20+ points and 10+ rebounds in three straight games becoming only the third player in program history to accomplish that feat and the first since Leslie Nichols in 1984. She joins Valerie Still as the only player in school history to post 24+ points and 15+ rebounds in consecutive games in the same season.

AKHATOR POWERING UK'S CONFIDENCE

Having lost three of its previous four games, the Kentucky women's basketball team needed a shot of confidence to get back on track. They found it in senior post Evelyn Akhator, who had a career game at Alabama with 29 points, 15 rebounds and three assists. Akhator went 12-of-14 from the field in the game, which tied the third best shooting performance in a single game in school history (min. 14 attempts) (85.7%) and the best since Karen Mosley vs. National College on Feb. 22, 1984 (86.7%).

TOP-10 HOME GAMES ATTENDANCES (! INCLUDES RUPP ARENA)

1.	23,705	Duke!	12/22/13
2.	22,075	Baylor!	11/17/14
3.	18,488	DePaul!	12/07/12
4.	17,150	Duke!	12/20/15
5.	14,508	Duke!	12/08/11
6.	14,425	Louisville!	12/10/15
7.	13,689	Tennessee!	01/26/06
8.	13,225	Arizona State!	12/11/16
9.	10,622	Old Dominion	02/05/83
10.	10,390	Rutgers!	01/12/80

TOP-10 MEMORIAL COLISEUM ATTENDANCES

1.	10,622	Old Dominion	02/06/83
2.	8,429	Tennessee	01/29/04
3.	8,223	Auburn	02/18/83
4.	8,200	Tennessee	02/09/83
5.	8,130	Tennessee	01/23/00
6.	7,965	Tennessee	03/03/13
7.	7,963	Louisville	12/11/13
8.	7,961	Tennessee	01/12/12
9.	7,951	Louisville	12/04/11
10.	7,888	Florida	01/22/12

HOME COURT WINNING STREAKS (INCLUDES RUPP ARENA)

	Games	Began	Ended
1.	34	Feb. 13, 2011	Feb. 3, 2013
2	30	Feb. 12, 1980	Jan. 31, 1982
3.	25	March 19, 2009	Jan. 9, 2010
4.	19	Feb. 23, 1982	Feb. 9, 1983
5.	14	Jan. 31, 1990	Jan. 27, 1991
6.	13	Jan. 30, 1984	Jan. 13, 1985
	13	March 2, 2014	Jan. 29, 2015
8.	11	Feb. 7, 1987	Jan. 7, 1988
	11	Feb. 10, 1979	Feb. 2, 1980
10.	. 10	Nov. 19, 2004	Jan. 27, 2005

KENTUCKY ATTENDANCE AVERAGES LAST 13 YEARS

Year	Total	(Games) Rank	Avg. PG		
2003-04	72,533	(14 games) 16th	5,182		
2004-05	90,663	(19 games) 20th	4,772		
2005-06	77,411	(15 games) 20th	5,161		
2006-07	87,943	(15 games) 13th	5,863		
2007-08	85,769	(18 games) 23rd	4,756		
2008-09	75,194	(17 games) 21st	4,423		
2009-10	95,615	(17 games) 14th	5,624		
2010-11	95,453	(15 games) 11th	6,364		
2011-12	113,068	(18 games) 13th	6,282		
2012-13	104,447	(17 games) 11th	6,144		
2013-14	121,089*	(18 games) 9th	6,727*		
2014-15	108,436	(17 games) 8th	6,379		
2015-16	116,164	(18 games) TBD	6,454		
* - SCHOOL RECORD					



Memorial Coliseum (8,000)

- The Cats own a 427-149 (.741) mark in Memorial Coliseum, including a 137-21 (.867) record under Coach Matthew Mitchell.
- The Cats are 121-15 (.889) at home over the last eight seasons (including seven games in Rupp Arena).
- The Cats have ranked in the top 25 nationally, and in the SEC's top four, in average attendance 13 straight seasons. UK ranked eighth nationally in average attendance with 6,454 fans per game, its third straight season in the top 10 and the second highest in program history.
- UK's 13-game home winning streak (the sixth-longest in school history) was snapped on Jan. 29, 2015 vs. Tennessee.



Rupp Arena (23,000)

- The Cats are 25-15 all-time in Rupp Arena (.625), including a 6-7 mark under Matthew Mitchell. (NOTE: UK's game against Washington in the 2016 Sweet 16 did not count as a home game, but does count in UK's record in the all-time building.)
- The second-highest attendance mark in school history was set on Nov. 17, 2014 when 22,075 fans witnessed UK's upset of No. 8/9 Baylor, 74-64.
- For the first time since the women's basketball Final Four in 1986, Rupp Arena and the University of Kentucky have been selected to host the NCAA regional tournament in 2016, 2017 and 2018 for women's basketball.
- Kentucky will only play one game in Rupp Arena this season, squaring off against Arizona State.

	2015-16 NATIONAL				2015-	16 NA	TIONA	\L	
AVERAGE ATTENDANCE			NCE		TOTAL	ATTE	NDAN	CE	
	Team	Total	Avg	Games		Team	Total	Avg	Games
1.	So. Carolina	244,196	14,364	17	1.	So. Carolina	244,196	14,364	17
2.	Tennessee	177,004	10,412	17	2.	Tennessee	177,004	10,412	17
3.	Iowa State	147,493	9,833	15	4.	Louisville	152,049	9,503	16
4.	Louisville	152,049	9,503	16	3.	Iowa State	147,493	9,833	15
5.	UCONN	133,806	8,920	15	6.	Notre Dame	134,991	8,437	16
6.	Notre Dame	134,991	8,437	16	5.	UCONN	133,806	8,920	15
7.	Michigan St.	98,418	6,561	15	9.	Baylor	125,666	6,283	20
8.	Kentucky	116,164	6,454	18	8.	Kentucky	116,164	6,454	18
9.	Baylor	125,666	6,283	20	7.	Nebraska	102,682	5,404	19
10.	Purdue	100,047	6,253	16	10.	Purdue	100,047	6,253	16

MITCHELL TOP 10 SEC WINS

Kentucky women's basketball head coach Matthew Mitchell has had a great tenure with the Wildcats and earned 97 career wins in Southeastern Conference play. That win total ranks him second amongst active coaches in the league in career SEC head coaching wins and 10th all-time. An updated career win list is below.

- 1. 306 Pat Summitt, Tennessee
- 2. 273 Andy Landers, Georgia
- 3. 141 Van Chancellor, Ole Miss/LSU (100 - Ole Miss / 41 - LSU)
- 4. 139 Joe Ciampi, Auburn
- 5. 132 Sue Gunter, LSU
- 6. 120 Sharon Fanning, Kentucky/Miss. State (29 - Kentucky / 96 - Mississippi State)
- 7. 115 Melanie Balcomb, Vanderbilt
- 8. 113 Carol Ross, Florida/Ole Miss (84 - Florida / 29 - Ole Miss)
- 9. 105 Gary Blair, A&M/Arkansas* (51 - A&M / 54 - Arkansas)

10. 97 - MATTHEW MITCHELL, KENTUCKY*

- 11. 96 Rick Moody, Alabama
- 12. 92 Dawn Staley, South Carolina*
- * denotes active coach

Akhator's 29 points were the most by a UK player in an SEC road game in the Matthew Mitchell era.

Akhator followed that performance with 24 points, 16 rebounds, two blocks and two steals against Georgia. For her efforts, Akhator was named the SEC Player of the Week for the third time this season. She is one of only two players to earn that award three or more times this year.

Fellow senior Makayla Epps scored 16 points vs. Alabama and 13 vs. Georgia. After the Alabama game, Epps said Akhator's performance was exactly what UK needed.

"To see Evelyn come out here and have a huge game like this: Huge confidence boost for her and huge confidence boost for the team," said Epps. "We were mobbing her after the game. Real excited for her."

NO SOPHOMORE SLUMP FOR MURRAY

There is a saying in college sports of players having "sophomore slumps" where they struggle to perform their second year in college the way they did as a freshman. That is not the case for Kentucky sophomore guard Taylor Murray, who is playing great basketball for the Wildcats this season.

Last season, Murray averaged 6.8 points and 2.7 rebounds per game with 73 assists and 56 steals. So far this season, Murray is averaging 12.2 points and 5.4 rebounds per game. Last year, Murray scored in double figures 10 times, while she has already scored in double figures 12 times this season, including a career-high 23 points at Tennessee. She has had two double-doubles this season with 11 points and 13 rebounds against LSU before 18 points and 13 rebounds at Missouri. Both rebounding marks were career highs. Murray has been really hitting the glass for a guard her size with five or more rebounds in 10 games this season. Against Ole Miss, Murray had a career-high eight assists.

Murray missed the Radford and Washington State games due to a left-hand injury sustained in UK's loss to Arizona State. She returned against Duke and paced Kentucky with 18 points, four rebounds and one assist in 37 minutes before her career outing at Tennessee. Murray had a great game against Georgia with 14 points, three 8° rebounds, three assists and a steal. She had 14

points, five assists and no turnovers against Auburn, who leads the league in turnovers forced.

CANN, MORRIS LEADING UK FROM OUTSIDE

Janee Thompson led Kentucky with 56 made 3-pointers last season and replacing that production was a question mark heading into the 2016-17 season. Sophomore guard Maci Morris - who hit 49 3s last season at a .392 clip - and junior transfer Makenzie Cann have led UK in that category all season long. Morris is 41-for-123 (.333) from 3 this season, while Cann is 34-for-106 (.321). Jessica Hardin is 11-of-29 from 3 for a .379 clip.

Morris had a career game in Kentucky's loss at Arizona State, scoring 29 points with three assists. She also led Kentucky against Auburn, scoring a team-high 18 points with a career-high eight rebounds. She hit four 3s in the game, the most by any UK player in a SEC road game since Jennifer O'Neill in 2014. Cann scored a career-best 20 points against New Hampshire, going 6-of-8 from 3 with five rebounds and four assists. Kentucky hit six 3s against South Carolina, marking the first time this season UK has hit 6 or more 3s and lost.

MITCHELL CALLS JESSICA HARDIN A "GODSEND"

Matthew Mitchell has not shied away on his feelings about senior Bellarmine transfer Jessica Hardin. The guard, who is a senior but has one year of eligibility left following the 2016-17 season if she chooses, started her college career at Division II Bellarmine before transferring to UK academically. The native of Monticello, Ky., played intramural basketball for several years before trying out for the team this summer and being awarded a scholarship. Hardin has played in 13 games, averaging 13.8 minutes per game with 3.5 points per game. She is shooting 11-of-29 from 3 and 14-of-45 overall. Hardin has missed each of UK's first 10 SEC games as she continues to go through concussion protocol. Mitchell calls Hardin, who came into the program at a time of upheaval, a "Godsend".

RICE PROVIDING LEADERSHIP FOR YOUNG CATS

With six players playing in their first career UK games this season, leadership is a critical component for Kentucky's success and that comes in the form of junior Alyssa Rice. Rice was the team's representative on the Student Athlete Advisory Committee and was selected by her peers in the league as vice chair of the SEC Women's Basketball Leadership Council. The junior has played in all 23 games with 20 starts, averaging 21.6 minutes, 4.5 rebounds and 4.0 points per game this season. Rice has scored 10 or more points twice this season, including most recently against South Carolina.

"She has just improved in every aspect that you could think of," Mitchell said this preseason. "She comes out with a great attitude and an attitude of leadership every day. She has been very vocal when I have asked for that and she gets more consistent with that all the time. She has really worked hard this summer to prepare herself to have a great junior season and I couldn't be happier with where she is right now."

ROPER FITTING RIGHT IN FROM THE START

Watch the Kentucky women's basketball team huddle together right before time expires on the 60-minute pregame clock and you will see freshman guard Jaida Roper in the middle of the huddle getting her teammates pumped up for the game. That is just how the fiery guard operates, never shy and always looking to encourage her teammates. That mentality has spilled over to her development on

MITCHELL IN THE SEC

SEC Record Under Mitchell: 97-52 (.651) Home: 56-18 Away: 41-34

SEC Standings in the Mitchell Era:

2008: 4th (8-6) 4-3 (H) - 4-3 (A) 2009: 10th (5-9) 3-4 (H) - 2-5 (A) 2010: 2nd (11-5) 8-0 (H) - 3-5 (A) 2011: 2nd (11-5) 6-2 (H) - 5-3 (A) 2012: 1st (13-3) 8-0 (H) - 5-3 (A) 2013: 2nd (13-3) 7-1 (H) - 6-2 (A) 2014: 4th (10-6) 5-3 (H) - 5-3 (A) 2015: t4th (10-6) 6-2 (H) - 4-4 (A) 2016: t4th (10-6) 6-2 (H) - 4-4 (A) 2017: 6th (6-4) 3-2 (H) - 3-2 (A)

SEC Championships: 2012

SEC Coach of the Year: 2010, 2012

SEC Player of the Year:

Victoria Dunlap: 2010 and 2011 A'dia Mathies: 2012 and 2013

SEC Freshman of the Year:

A'dia Mathies: 2010 Bria Goss: 2012

SEC Defensive Player of the Year:

Victoria Dunlap: 2011

SEC 6th Woman of the Year:

Keyla Snowden: 2012 (Co-player) Jen O'Neill: 2015 and 2014 (Co-player)

All-SEC First Team Members:

Victoria Dunlap: 2010 and 2011 A'dia Mathies: 2012 and 2013 DeNesha Stallworth: 2013 Makayla Epps: 2015 and 2016

All-SEC Second Team Members:

Sarah Elliott: 2008 Samantha Mahoney: 2008 Victoria Dunlap: 2009 A'dia Mathies: 2010 Samarie Walker: 2013 Jennifer O'Neill: 2014 DeNesha Stallworth: 2014 Linnae Harper: 2015 Janee Thompson: 2016 Evelyn Akhator: 2016

All-SEC Freshman Team:

Victoria Dunlap: 2008 Amber Smith: 2008 A'dia Mathies: 2010 Bernisha Pinkett: 2011 Bria Goss: 2012 Linnae Harper: 2014 Alexis Jennings: 2015 Maci Morris: 2016

SEC All-Defensive Team:

Victoria Dunlap: 2010 and 2011 A'dia Mathies: 2011 and 2012 Linnae Harper: 2015

2016-17 HONORS

Makayla Epps

- Nancy Lieberman Award Watch List
- College Sports Madness Preseason All-America
- The Sporting News Preseason All-America First Team
- Athlon Sports Preseason All-America Second Team
- · Preseason All-SEC by league media/coaches
- Naismith Trophy Top 50 Watch List
- Wade Trophy Watch List
- SEC Player of the Week by league office (12/6)
- John R. Wooden Award Preseason Top 30
- John R. Wooden Award Midseason Top 25

Evelyn Akhator

- The Sporting News Preseason All-America Third
- SEC Player of the Week by league office (11/15)
- SEC Player of the Week by league office (12/27)
- SEC Player of the Week by
- CollegeSportsMadness.com (12/27)
- National Player of the Week by CollegeSportsMadness.com (11/14)
- Naismith Trophy Top 50 Watch List
- Candidate for Senior CLASS Award (1/6/17)
- SEC Player of the Week (1/17/17)

COMEBACK CATS

The Cats are 89-58 (.605) in "close games" (games decided by 10 points or fewer) under Matthew Mitchell, including 3-5 this season.

BIGGEST COMEBACKS

7.

11.

- 1. -19 Miami (Ohio), 53-34, 16:27 in second half, (won, 77-71) 11/21/00
- 2. -18 Miami (Ohio), 14:35 in second half, (won, 108-102, OT) 12/21/02
 - -18 MTSU, 31-13, 3:54 in first half (also down 46-29, 14:29 in 2nd half) (won, 68-66) 1/8/89
- 4. Oregon State, 38-21, 2:29 in first half (won 73-70) 11/25/04 -17
 - WKU, 30-47, 17:09 in second half, (won 76-63) 12/22/03 -17
 - -17 Villanova, 19-2, 11:52 in first half (won 63-54) 12/29/96
 - -16 Louisville, 32-16, 6:44 in first half (won 77-68) 12/7/14
 - -16 South Carolina, 30-46 in second half, (won, 78-74) 2/14/13

 - -16 Vanderbilt, 53-37, 11:19 in second half (won, 74-68) 1/6/89 -16 Ole Miss, 24-8, 6:51 in first half (won, 69-61) 2/8/07
- 11. -15 Mississippi State, 54-39, 15:18 in second half (won, 76-67) 3/6/15
- Baylor, 40-26, 18:31 in the second half (won, 74-64) 11/17/14 12. -14
 - -14 Louisville, 21-7, 11:16 in first half (won 69-64) 12/1/13
 - Louisville, 35-21, 15:08 in second half (won, 48-47) 2/2/12 -14
 - -14 Florida, 20-6, 12:46 in first half (won, 71-67) 3/2/12
 - Mississippi St., 40-26, 18:52 in second half, (won, 76-65) 3/6/10 -14
 - -14 Xavier, 40-26, 18:49 in second half (won, 67-62) 3/24/05
 - -14 Toledo, 32-18, 5:43 in second half (won, 85-76) 3/24/90
 - -14 Auburn, 22-8, 8:36 in first half (won 91-90 2OT) 2/2/86

BIGGEST COMEBACKS IN THE MITCHELL ERA

- Louisville, 32-16, 6:44 in first half (won 77-68) 12/7/14 1. -16
 - -16 South Carolina, 30-46 in second half, (won, 78-74) 2/14/13
- 3. -15 Mississippi State, 54-39, 15:18 in second half (won, 76-67) 3/6/15
- 4. -14 Baylor, 40-26, 18:31 in the second half (won, 74-64) 11/17/14
 - -14 Louisville, 21-7, 11:16 in first half (won 69-64) 12/1/13
 - -14 Louisville, 35-21, 15:08 in second half, (won, 48-47) 12/2/12
 - -14 Florida, 20-6, 12:46 in first half, (won, 71-67) 3/2/12
 - -14 Mississippi St., 40-26, 18:52 in second half, (won, 76-65) 3/6/10
- 9 -13 Auburn, 25-12, 9:52 in first half, (won, 73-71) 1/19/14
- 10. -12 Arizona State, 37-25, 5:01 in second half, (won, 68-64ot) 11/15/15
 - -12 Cincinnati, 18-6, 13:18 in first half, (won, 58-55) 11/17/08
 - -11 Middle Tenn., 52-41, 15:41 in second half, (won 81-72) 12/29/10
 - -11 Ole Miss, 36-25, 00:27 in first half, (won 74-68) 1/27/11
 - -11 Middle Tenn., 23-12, 9:54 in first half (won, 68-66 OT) 3/21/08
 - Arkansas, 30-19 in first half (won, 80-74 OT) 2/7/13 -11
 - DePaul, 21-10 in first half (won, 96-85) 12/12/13 -11

the court as well.

The native of Memphis, Tenn., has played in 22 games this season with two starts. Her best outing came against Middle Tennessee with 18 minutes played, scoring a career-high seven points with a career-high three rebounds and three assists. The 18 minutes were huge for UK in the game as All-American candidate Makayla Epps went out with two fouls in the first quarter.

Roper started her first game against Radford and played 25 minutes with two points, four assists and two steals. Roper had five points against Missouri, including hitting her first career 3-pointer.

Roper gave UK 24 minutes against Georgia with seven points, four assists, two rebounds and just one turnover. Against Ole Miss, Roper scored seven points with five assists. In her last seven games, Roper has scored 29 points with 13 assists is 7-of-8 from the free throw line.

SECOND QUARTER POWERS CATS PAST MIZZOU

After its second lowest scoring performance in a quarter all season with eight points in the first quarter against Mizzou, UK's offense exploded with 26 points in the second quarter to take control of the game against the Tigers. UK went 9-of-14 from the field in the second quarter, including 6-of-8 from 3. The Wildcats held the Tigers to 2-of-12 from the field in the second quarter with both those shots being 3-pointers.

Including a buzzer-beating 3 from Epps to end the first quarter, UK took control of the game because of a 29-3 run between the first and second quarters. The Wildcats hit nine 3s in the game, which was its second most in a game this season. In all, six UK players hit 3s in the game: Maci Morris (2-3), Taylor Murray (2-2), Makayla Epps (2-4), Paige Poffenberger (1-2), Makenzie Cann (1-5), Jaida Roper (1-3).

EPPS NAMED SEC PLAYER OF THE WEEK (12/6)

After scoring 52 points with 19 rebounds and 11 assists combined against two top-15 teams in Oklahoma and Louisville, Makayla Epps was named the SEC

Player of the Week on Dec. 6. It was the first weekly honor of the season for Epps, who has been named SEC Player of the Week by the league office three times in her career.

The senior guard started the week with a season-best 30 points against the Sooners, including 14 points in the first quarter. Epps, who was 12-of-19 from the field against Oklahoma, added five assists, two steals and a block in Kentucky's 82-68 victory.

The native of Lebanon, Ky., played well in Kentucky's nail-biting overtime loss to No. 7 Louisville. Epps scored 22 points, adding a career-high 16 rebounds with six assists and three steals in a career-high 45 minutes played against the in-state rival. Overall on the week, Epps shot at a .526 clip with 52 points, 19 rebounds, 11 assists, one block and five steals.

EPPS GOES FOR 30 IN SEC/BIG 12 CHALLENGE WIN OVER #12 OKLAHOMA

Makayla Epps scored a season-high 30 points in an 82-68 win over #12 Oklahoma. Epps scored 14 of her 30 points in the first quarter alone. The win for UK was its second over an AP top-20 team this season, as UK won its third game over Oklahoma in as many seasons. The Wildcats played much of the game without a post presence, including going with a five-guard lineup due to foul trouble for a majority of the second quarter and Epps playing inside for the first time all season.

The Wildcats trailed 39-37 at the half, and came back to win marking the first time UK has won a game after trailing at halftime since UK was trailing Tennessee, 35-28 at halftime on Jan. 25, 2016 in Memorial Coliseum and came back to win.

REBOUNDING CONTINUES TO IMPROVE

Kentucky was out-rebounded by nine rebounds in its loss at Louisville and head coach Matthew Mitchell said following that the Wildcats would get that corrected. UK responded in its next game against Middle Tennessee. The Blue Raiders entered the game with a +4.0 rebounding margin, but UK doubled

up MT on the glass for a 44-22 advantage. The +22 margin was Kentucky's largest of the season. However, UK regressed against highly ranked Arizona State with the Sun Devils outrebounding UK 41-32, including 14-7 on the offensive glass. But another week of practice on rebounding turned the tables again as UK had a +8 rebounding margin against a much bigger Radford team that entered the game with a +7.9 rebounding margin. UK also won the battle on the glass at Duke. Against Alabama, the Tide entered the game with a +9.9 rebounding margin, but the Wildcats won the battle of the boards 37-33. UK followed that performance by outrebounding Georgia, 38-28, including 12 offensive rebounds for 16 second-chance points. The rebounding improvement continued against LSU as the Wildcats outrebounded the Tigers 45-30 and outscored LSU 40-22 in points in the paint. On the season, UK has a +2.8 rebounding margin, while it has a +8.0 rebounding margin in its last five games.

BALANCED EFFORT LEADS UK PAST NEW HAMPSHIRE

Kentucky earned its third win of the season with a 92-43 victory over New Hampshire. The Wildcats had a balanced performance in the game.

Offensively, Kentucky scored a season-best 92 points and hit 52.2% from the field, including 48% from long distance. Kentucky had 22 assists in the game, the most in a game since November of last season, scored 38 points in the paint and 22 points off turnovers. UK only had five turnovers in the game, which was its fewest since March of 2015 against Dayton.

Six Wildcats were in double figures in the game paced by junior Makenzie Cann, who had a careerhigh 20 points with four assists and five rebounds. Junior Evelyn Akhator had another double-double with 17 points and 11 rebounds, while Alyssa Rice, Maci Morris, Makayla Epps and Jessica Hardin each had 10 or more points. Cann is the first UK player with six or more 3s in a game since A'dia Mathies in

Defensively, the Wildcats limited New Hampshire to 24.2% from the field, including 28.6% from 3. UNH scored only 20 points in the first half, including only nine points in the first and third quarters. New Hampshire scored only 43 points in the game, which at the time was a season low for a UK opponent.

WILDCATS REIGN IN KENTUCKY CLASSIC

Kentucky opened its 2016-17 season in style by defeating then-No. 14 Miami (Fla.) 82-66 and Albany - who went to the NCAA Tournament second round last season and returned three starters - 70-46 as part of the three-team Kentucky Classic at Memorial Coliseum (Nov. 11-13). It marked the first time that Kentucky has won each of their first two games of a season by at least 16 points since 2011-2012.

Senior post Evelyn Akhator led Kentucky by averaging 23.0 points and 11.5 rebounds per game, while fellow senior Makayla Epps averaged 18.5 points per game with 11 assists and three steals. As a team, Kentucky shot .434 from the field in the event averaging 14.5 assists per game and +5 in rebounding margin.

SPECIALTY STATS GIVING UK THE EDGE

Kentucky's strong start could not have come without some impressive numbers in several key stats. Of note, Kentucky has shown its strength inside against in its last two games dominating the rebounding and points in the paint battle vs. Morehead State and Samford.

Below is a detailed look at how UK is winning the 10 key battles in some specialty stats that normally

RECORD BOOK WATCH ...

EVELYN AKHATOR

Career Double-Doubles:

- 1. Valerie Still. 66
- 2. Leslie Nicholas, 35
- 3. Victoria Dunlap, 31
- 4. Evelyn Akhator, 25
- 5. Jocelyn Mills, 22
- 6. Kim Denkins, 20 Samarie Walker, 20

Single-Season Double-Doubles:

- 1. Valerie Still, 26 (1981-82)
- 2. Valerie Still, 20 (1980-81) Valerie Still, 20 (1982-83)
- 4. Evelyn Akhator, 13 (2015-16)
- 5. Evelyn Akhator, 12 (2016-17)

Eleia Roddy, 12 (2008-09) Leslie Nichols, 12 (1984-85) Leslie Nichols, 12 (1983-84)

Career Rebounding Average (min. 50 games):

- 1. Valerie Still, 12.8
- 2. Evelvn Akhator, 9.7
- 3. Victoria Dunlap, 8.3
- 4. Samarie Walker, 8.1

MAKAYLA EPPS

Career Points:

- 1. Valerie Still, 2,763
- 2. A'dia Mathies. 2.014
- 3. Victoria Dunlap, 1,846
- 4. Leslie Nichols, 1,797
- 5. Samantha Mahoney, 1,601
- 6. Pam Browning, 1,598
- 7. Makayla Epps, 1,597
- 8. Sara Potts, 1,563
- 9. Sarah Elliott, 1,502
- 10. Elisabeth Lukschu, 1,488

Career Assists:

- 1. Patty Jo Hedges, 731
- 2. Sandy Harding, 706
- 3. Jodie Whitaker, 464 Lea Wise, 464
- 5. Stacey Reed, 442
- 6. Amber Smith, 425
- 7. Rita Adams, 400
- 8. Makayla Epps 374
- 9. Tracve Davis, 367
- 10. A'dia Mathies, 349

Career FGs Made:

- 1. Valerie Still, 1,118
- 2. Leslie Nichols, 757
- 3. A'dia Mathies, 712
- 4. Victoria Dunlap, 696
- 5. Sarah Elliot, 657
- 6. Makayla Epps, 597
- 7. SeSe Helm, 590
- 8. Elisabeth Lukschu, 586

Career FT Made:

- 1. Valerie Still, 527
- 2. Victoria Dunlap, 445
- 3. A'dia Mathies, 413
- 4. Bria Goss, 398
- 5. Tiffany Wait, 396
- 6. Sam Mahoney, 368
- 7. Makayla Epps, 321
- 8. Kristi Cushenberry, 318
- 9. Elisabeth Lukschu, 316

determine the game:

Points in the Paint UK 736, Opps. 578 Points off Turnovers UK 375, Opps. 276 **Fast Break Points** UK 132, Opps. 58

TOP TO BOTTOM SCORING

Heading into the season, some questioned Kentucky's depth with only five returning letterwinners from last year, but so far UK has shown that depth doesn't always mean experience.

With 11 eligible players on the team - including six that have played in their first career games this season - UK has shown it has a balanced scoring attack. Kentucky has had at least three players score in double figures in every game but two this season, while UK has had four or more players in double figures four times. Against, New Hampshire the Wildcats had six players in double figures.

So far this season, UK has played 11 players with seven scoring in double figures at least once. The Wildcats have four players averaging double figures this season. Kentucky has had five different players score 20 or more points in a game this season.

AKHATOR EARNS SEC PLAYER OF THE WEEK (3X)

A day after being named the National Player of the Week by CollegeSportsMadness.com, Evelyn Akhator was tabbed the Southeastern Conference Player of the Week by the league office (11/15). Akhator also earned SEC Player of the Week on Dec. 27 after her strong performance against Washington State. The honors were the second and third weekly honors by the league office during Akhator's career. The native of Lagos, Nigeria, was also named SEC Player of the Week last year on Feb. 29, 2016.

Akhator had a great start to her senior season in the opening weekend, posting 18 points with 10 rebounds and two blocks against No. 14 Miami (Fla.) in the season opener before a career-high 28 points with 13 rebounds and four blocks against Albany. The senior was the first Kentucky player to record back-to-back double-doubles to start a season since Victoria Dunlap accomplished the feat in 2009-10.

Akhator's second honor came after her strong game vs. Washington State when she went 5-of-11 from the field and 9-of-12 from the free throw line to post 19 points. Akhator paced UK with 13 rebounds, earning her seventh double-double of the season and 20th of her career to move into the top five in program history in career double-doubles.

With the game tied under a minute to go, Akhator hit two clutch free throws to give Kentucky a 69-67 lead it would not relinquish. The senior also had one assist, one block and three steals in the game. Her 9-of-12 mark from the free throw line

UK IN THE SEC/NCAA STATS

Team (as of Feb. 3, 2017)					
Category	NCAA	SEC	Stat		
Ast/TO Ratio	71	5	1.03		
Assists	146	10	296		
Assists/game	196	12	12.9		
Blocks	238	12	57		
Blocks/game	261	12	2.5		
Fewest Fouls	71	3	337		
Fewest TOs	36	2	287		
FG%	54	6	43.5		
FG% defense	99	6	38.1		
FT Attempts	55	9	427		
FT Made	47	8	309		
FT%	88	5	72.4		
Fouls per game	31	1	14.7		
Rebound margin	115	10	2.8		
Rebounds	114	10	852		
Rebounds/game	220	12	37.0		
Scoring Defense	95	7	60.9		
Scoring Margin	60	7	9.4		
Scoring Offense	84	8	70.3		
Steals	230	12	149		
Steals/game	282	12	6.5		
3FG% defense	244	11	33.0		
3FG made	178	7	121		
3FG/game	218	9	5.3		
3FG%	165	9	31.8		
TO margin	72	6	2.35		
TOs Forced	253	10	14.8		
TOs/game	11	1	12.5		
W-L%	99	8	65.2		

Individual	las	of Feb	3	2017)

Category	NCAA	SEC	Stat
Asst-TO ratio- Murray	59	6	2.13
Epps	199	12	1.38
Assists- Epps	143	8	84
Assits/game- Epps	199	10	3.7
Def. Rebs/gm- Akhato	or 24	3	7
Dbls-Dbls-Akhator	12	2	12
FG Attmpts- Epps	64	3	315
FG Made- Epps	35	3	150
Akhator	81	7	134
FG%- Akhator	15	3	60.4
Epps	103	9	47.6
Final pts- Epps	52	5	390
Akhator	129	10	340
FT Attempts- Akhator	71	7	111
FT Made- Akhator	148	15	72
FT%- Murray	76	4	82.7
Epps	245	16	73.7
Minutes- Epps	24	2	813:00
Morris	84	7	763:00
Mins/gm-Epps	64	3	35.35
Pts/game- Epps	84	4	17.0
Akhator	212	14	14.8
Rebs- Akhator	10	3	236
Rebs/game- Akhator	22	3	10.3
Steals/game- Murray	223	10	1.81

tied a career-high for free throws made.

Akhator also won the award after scoring 53 points with 31 rebounds combined against Alabama and Georgia.

EPPS ON NATIONAL PLAYER OF YEAR WATCH LISTS

Add another national player of the year watch list to Makayla Epps' résumé as the senior guard has been named to the John R. Wooden Award®

Women's Midseason Top 25, which annually honors the most outstanding women's college basketball player. Epps has earned lofty praise this preseason after averaging 17.2 points, 4.8 rebounds and 4.4 assists last season. On top of her selection to the Wooden Top 30, Epps has been named to several national player of the year watch lists, including the Nancy Lieberman Award Watch List, Naismith Trophy Top 50 and Wade Trophy Watch List. Epps was named to College Sports Madness' and The Sporting News' Preseason All-America First Team, Athlon Sports Preseason All-America Second Team and was named Preseason All-SEC by league media and league coaches. Last season, Epps earned honorable-mention All-America honors by both The Associated Press and WBCA.

AKHATOR, EPPS NAISMITH TROPHY TOP 50

Evelyn Akhator and Makayla Epps have been named to the Naismith Trophy Top 50 Preseason Watch List after both have started their senior seasons in impressive fashion. The 50-player watch list was compiled by the Atlanta Tipoff Club's Board of Selectors, which based its criteria on player performances from the previous year and expectations for the 2016-17 college basketball season. The list will be cut to 30 in early February with the women's college player of the year being announced during the Final Four. Akhator is making her first career appearance on the prestigious watch list, while Epps was named to the preseason top-50 and midseason top-30 lists last year. The Southeastern Conference had 11 total selections to the list.

RANKINGS STREAK ENDS AT 132 POLLS

With the release of The Associated Press Top 25 this week, Kentucky's streak of being ranked in the Associated Press Top 25 has ended. The Wildcats have been ranked in the AP poll 226 times, including a recent school record 132 consecutive weeks that started on week 13 of the 2009-10 season.

According to the polls, UK is No. 25 in the AP Top 25 and receiving votes in the USA Today/Coaches Top 25. UK began the season No. 19 in both listings. The preseason ranking marked the seventh consecutive season the Wildcats have been ranked inside the top-20 of both major polls to start the season.

KENTUCKY VS. RANKED OPPONENTS

In order to be one of the nation's best, you have to play against the nation's best. This year, Kentucky is 2-4 against ranked opponents and will face several more opponents who are ranked or receiving votes in either the Associated Press Top 25 or USA Today/Coaches Top 25. Currently, UK's strength of schedule ranks No. 3 in the nation in the latest NCAA RPI report.

Kentucky is scheduled to play two more games against teams either rank or receiving votes in the latest AP Top 25 and USA Today/Coaches Top 25, including No. 5/4 Mississippi State and No. 4/6 South Carolina.

Last season, Kentucky went 8-3 against ranked opponents, marking the best winning percentage against ranked foes in program history. In 43 years of varsity women's basketball, Kentucky has 86 wins over ranked opponents, including 45 of those wins coming under Mitchell.

CONTINUED SUCCESS IN 2016-17 ...

When comparing Kentucky's final numbers in 2015-16 to its final numbers from 2014-15, the Wildcats were much improved in several areas. Below is a statistical breakdown, including UK's 2016-17 numbers.

Statistic	2014-15	2015-16	2016-17
FG%	.399	.455	.435
FG% Def.	.403	.372	.381
3FG%	.286	.356	.318
3FG% Def.	.317	.298	.330
FT%	.672	.707	.724
Reb. Margin	-2.3	+5.5	+2.8
Turnovers/gam	e 16.2	15.4	12.5

MITCHELL PUTS TOGETHER EXPERIENCED STAFF

Matthew Mitchell, who is the all-time winningest head coach in program history, is in his 10th season at Kentucky. Mitchell welcomes a new - yet familiar - coaching staff this season in associate head coach Kyra Elzy, assistant coach Niya Butts and assistant coach Lin Dunn.

Combined the staff has compiled over 80 years of experience at the Division I level, including coaching or playing in a combined 34 NCAA Tournaments with eight Final Fours, four national championships and a WNBA Championship. Elzy and Butts are in their second stint in Lexington after serving on Mitchell's staffs before. Butts was an associate head coach on Mitchell's first staff at Kentucky before Elzy joined the staff for four successful seasons. Dunn, who is a Women's Basketball Hall of Famer, has over 40 years of coaching experience, including three decades in the college

MITCHELL TURNS PROGRAM AROUND IN 2009-10

In 2009-10, Coach Mitchell implemented the "40 minutes of dread" style of play. Although UK doesn't play that style as much anymore, it started Kentucky on an impressive run of success.

- Recorded an impressive 201-65 overall record, including a 121-15 mark at home.
- Won 20-plus games every year, averaging 26.5 wins per season over the last seven years.
- Advanced to a school-record seven straight NCAA Tournaments, including three Elite Eight trips during that span with 15 NCAA Tournament wins.
- Seven straight top-four SEC finishes, including winning the SEC regular season title in 2012, its first in 30 years.
- Advanced to the SEC Tournament championship game four times with seven semifinal trips.
- Ranked in the AP poll 132 consecutive weeks
- Defeated 40 ranked teams, including 14 top 10.
- Four SEC Player of the Year Award WinnersTwo SEC Freshman of the Year Award Winners

WILDCATS PICKED TO FINISH TOP 5 IN SEC

The Southeastern Conference announced its Preseason Media Poll on Oct. 18 and Preseason Coaches Poll on Nov. 7. Kentucky was picked to finish fourth in the league in the media poll and fifth in the league in the coaches poll, while 2016 SEC champion South Carolina was tabbed as the top team in the conference in both polls. The media and coaches also named Makayla Epps to its Preseason All-SEC Fist Team. The complete poll is as follows:

SEC Fist	Team. The comple	ete poll is as follows:
1. Sou	uth Carolina	1. South Carolina
2. Mis	ssissippi State	2. Mississippi State
3. Ter	nnessee	3. Tennessee
4. KE	NTUCKY	4. Florida
5. Flo	rida	5. KENTUCKY
6. Tex	as A&M	6. Auburn
7. Aul	burn	7. Missouri
8. Mis	ssouri	8. Texas A&M
9. Var	nderbilt	9. Vanderbilt
10. G	eorgia	10. Arkansas
11. Ar	rkansas	11. LSU
12. LS	SU	12. Georgia
13. Al	abama	13. Alabama
14. 0	le Miss	14. Ole Miss

MEDIA REQUESTS

CREDENTIAL REQUESTS

Requests for media credentials and parking passes for 2016-17 Kentucky WBB home games should be made to Evan Crane at wesley.crane@uky.edu. Requests for UK away games should go to the media relations office of the home team.

UK WEBSITE -- UKATHLETICS.COM

Visit the official University of Kentucky Athletics web site at ukathletics.com. The official Southeastern Conference web site is secsports. com. A more interactive web site can be found at kentuckywomensbasketball.com.

GET LIVE STATS ON YOUR LAPTOP!

The University of Kentucky has partnered with StatBroadcast Systems to provide stats technologies, namely its StatMonitr wireless stat monitors and online media stats, at Kentucky home women's basketball games this season.

To access live game stats on your personal laptop, go to: http://kentucky.statbroadcast.com.

UK MEDIA CONFERENCE

Each game week in the UK Media Room head coach Matthew Mitchell will hold a press conference to discuss the upcoming game. Selected players are available following the press conference. Check with UK media relations for exact times and dates. Selected quotes from the media conference are available via ukathletics.com.

WEEKDAY INTERVIEWS

Media wanting to interview players or coaches during the week must make arrangements through the UK Media Relations Office. Please contact SID Evan Crane at (859) 257-8431 or email at wesley.crane@uky.edu, or Karliee Kinneer at (859) 257-3747 or email at karlie.kinneer@uky.edu.

POST GAME INTERVIEWS

The visiting team coach and select players will be available in the Memorial Coliseum media room following a 10-minute cooling off period. UK's Matthew Mitchell will follow the visiting coach and UK players will be last. A member of the UK Media Relations staff will solicit media requests for players at the final media timeout. After the game, those players will be escorted to the interview area along with their coaches by a member of that school's media relations office as well as a representative of UK Media Relations. Quotes will be available for all working media in the UK Media Relations Office and on the official UK web site, ukathletics.com.

PRACTICE SCHEDULE

Practice usually runs from 3:30 - 6 p.m. ET in the Joe Craft Center. Practices are open to the media. However, we ask you to please call in advance due to changing practice schedules during the season. Player and coaches interviews can be conducted prior to or following each practice. Contact Evan Crane for further information.

UK ENDS 2016 SEASON RANKED HIGH NATIONALLY

Kentucky ended its 2015-16 ranking very high in several national categories, including 16th nationally and second in the SEC in scoring margin (+14.1), 18th nationally and third in the SEC in field goal percentage (.455), 24th nationally and second in the SEC in scoring offense (74.7), and 26th nationally and second in the SEC in 3-point field goal percentage (.356).

Last year's offense ranked as one of the best in program history, as its 2,465 points scored was 10th best in school history. Kentucky's 2015-16 scoring margin of +14.1 was the seventh best margin in program history, while its 934 field goals made were the ninth most by a team in program history. Kentucky's 154 3-pointers made and 475 assists just missed the top 10 by two 3-pointers and five assists.

Although the turnovers and steals didn't come in at the pace they had in the past, the UK defense stayed fundamentally strong, limiting opponents to 60.6 points per game and a .372 mark from the field with 131 blocks, 507 turnovers forced and 222 steals.

THE MAGIC "80"

The Wildcats hold a remarkable 337-22 (.939) record since 1974 when scoring 80 points or more. The last loss came against Dayton on March 22, 2015 when the Cats fell 99-94 in the 2nd round of the NCAA Tournament. UK is 88-4 (.956) under Mitchell when scoring 80 points or more.

UK IN OVERTIME

UK is 28-26 all-time in overtime games, including a 9-3 mark under Matthew Mitchell, who is 11-5 in his 11-year career as a head coach in extra minutes.

KENTUCKY ALL-TIME

Kentucky is 776-512 (.601) in its 43rd year of varsity women's basketball, including 234-97 (.706) in 10 seasons under Matthew Mitchell. Win No. 750 came against Auburn on Jan. 17, 2016 in Memorial.

CATS SIGN NO. 17 RECRUITING CLASS BY ASGR

According to ASGR, Kentucky and Matthew Mitchell signed the No. 16 recruiting class in the country during the early signing period, inking five quality players to NLIs.

The class consists of post Dorie Harrison (Nashville, Tenn.), wing Keke McKinney (Knoxville, Tenn.), guard Amanda Paschal (Brooklyn, N.Y.), guard Kameron Roach (Hopkins, S.C.) and post Tatyana Wyatt (Columbus, Ga.).

Harrison, McKinney, Roach and Wyatt are all top-100 recruits according to ProspectsNation.com and ASGR, while ASGR has Paschal ranked as the No. 56 JUCO player.

CATS EARN HIGH GPA

Kentucky not only excels on the court but in the classroom as well. This fall, Kentucky posted a 3.517 team GPA, which is the highest GPA for a semester in the Matthew Mitchell era.

UK posted a 3.077 GPA during the 2015 fall semester and a 3.463 GPA during the 2016 spring semester. The Wildcats have had a 3.0 team GPA or better seven straight semesters.

In nine seasons under Mitchell, 26 Wildcats have been named to the SEC Academic Honor Roll and 100 percent of his players in their final season of eligibility have received their degree, including all four seniors last year.

A WINNING INSTITUTION

Both the Kentucky men's and women's basketball

team have been national contenders the past few years with great success on the court. UK has tallied a 428-115 combined record between its two programs since 2009-10. That record includes a 248-20 mark in Lexington. UK was one of three schools to have both men's and women's programs as a top four seed in the 2016 NCAA Tournament.

SIX CATS PLAYING OVERSEAS

Kentucky women's basketball currently has five alumnae who signed professional contracts to play overseas for the 2016-17 season.

Azia Bishop took her talents to Poland, where she is playing for the TS Ostrovia Ostrow.

Bria Goss played her first professional year in Finland for Hyvinkään Ponteva and is still with the team.

DeNesha Stallworth bounced around a bit in 2016 and is currently with the Artego Bydgioszcz in Poland.

Recent alum Janee Thompson is playing in Germany with the SV Halle Lions.

Samarie Walker rounds out the list of active professionals out of UK's program. She plays with the Visby Ladies in Sweden.

MATTHEW AND JENNA MITCHELL DONATE \$1 MILLION TO UK ATHLETICS

In June of 2014, Coach Matthew Mitchell and his wife, Jenna, pledged \$1 million over the next 10 years to the University of Kentucky Athletics Department. The donation will provide UK Athletics \$100,000 per year over the next 10 years to be used for a variety of capital projects, including updates and renovations for football. The donation is the largest ever given by a UK athletics employee to the athletics department.

Matthew and Jenna have been very active in the Lexington community since arriving in Lexington. In October 2016, Matthew and Jenna were presented the Community Service Award by the Urban League of Lexington.

RUPP ARENA CHOSEN FOR THREE STRAIGHT NCAA REGIONAL TOURNAMENTS

For the first time since the women's basketball Final Four in 1986, Rupp Arena and the University of Kentucky hosted the NCAA regional tournament in 2016 and will again in 2017 and 2018 for women's basketball.

In 2017, Bridgeport (Webster Bank Arena) and Lexington (Rupp Arena) will again host, joined by Oklahoma City (Chesapeake Energy Arena) and Stockton, Calif. (Stockton Arena) March 24-27.

In 2018, Lexington will again play host at Rupp Arena, joined by Albany, N.Y. (Times Union Center), Kansas City, Mo. (Sprint Center) and Spokane, Wash. (Spokane Veterans Memorial Arena), with regional play taking place Mar. 23-26.

WHEN WAS THE LAST TIME ...

SCORING

A player scored 40+ points: 42, Makayla Epps vs. Miss. State, 1-12-15 A player scored 30+ points: 30, Makayla Epps vs. Oklahoma 12-1-16 A player scored 25+ points: 28, Evelyn Akhator vs. Ole miss, 1-26-17 A player scored 20+ points: 23, Makayla Epps vs. S. Carolina, 2-2-17 Player came off the bench to score 20 or more points: 20, Makenzie Cann vs. New Hampshire, 11-17-16

Two players score 20 or more points in a game: vs. Ole Miss, 1-26-17 (20 Makayla Epps, 28 Evelyn Akhator)

Three players had 20 or more points in a game: vs. Morehead St., 11-18-15 (28, Alexis Jennings; 22, Janee Thompson; 21 Makayla Epps)

Two players score 30 points or more in a game: n/a

A player record five or more consecutive 20-plus point games: 7 by Kim Denkins (27 vs. Indiana, 12-8-95; 22 vs. Florida, 12-16-95; 20 vs. Syracuse, 12-21-95; 24 vs. Miami (OH), 12-32-95; 21 vs. Duke, 12-29-95; 31 vs. N.C. State, 12-30-95; 20 vs. Ole Miss, 1-3-96)

A player record four or more consecutive 20-plus point games: 4 by Evelyn Akhator (20 vs. Texas A&M, 1-8-17; 29 at Alabama, 1-12-17; 24 vs. Georgia, 1-15-17; 20 at LSU, 1-19-17)

A player record three or more consecutive 20-plus point games: 3 by Makayla Epps (20 vs. Ole Miss, 1-26-17; 20 at Missouri, 1-30-17; 23 vs. South Carolina, 2-2-17)

A player record back-to-back 20-plus point games: 3 by Makayla Epps (20 vs. Ole Miss, 1-26-17; 20 at Missouri, 1-30-17; 23 vs. South Carolina, 2-2-17)

A player record back-to-back 30-plus point games: Sara Potts (32 vs. UTC, 3/20/05) and (31 vs. Xavier, 3/24/05)

A player score 15 or more points in the 1st half: 16, Evelyn Akhator vs. Ole Miss, 1-26-17

A player score 15 or more points in the 2nd half and OT: 16, Makayla Epps vs. Morehead State, 11-23-16

A player score 20+ points in the 1st half: 20, Amani Franklin vs. UCSB, 12-21-08

A player score 20+ points in the 2nd half and OT: 21, Evelyn Akhator at Alabama, 1-12-17

A player hit a last-second shot to win the game: Makayla Epps vs. Mississippi State, 1-12-15 (hit the game-winning basket with 0.4 remaining in the contest to put Kentucky up 92-90 in the 2nd OT)

A freshman score 25 points or more: 27, Alexis Jennings vs. Tennessee State, 12-28-14

All five starters in double figures: vs. Oklahoma, 3-21-16 No player scored in double figures: vs. LSU, 1-16-03

DOUBLE-DOUBLES

A player record a double-double: Taylor Murray (18/13rebs), vs. Missouri, 1-30-17

10-20 Game: DeNesha Stallworth (16 pts/20 rbs) at Mississippi State, 2-27-14

20-20 Game: Valerie Still (42 pts/20 rbs) vs. Charleston, 12-19-82

20-10 Game: Evelyn Akhator (28pts/13rebs), vs. Ole Miss, 1-26-17

30-10 Game: Victoria Dunlap (33 pts/18 rbs) vs. Butler, 11-15-09

More than one player with a double-double in the same game: Evelyn Akhator (20 pts/11 rbs) and Taylor Murray (11 pts/13 rbs) at LSU, 1-19-17

Three players with a double-double in the same game: Alexis
Jennings (28pts/13rebs), Evelyn Akhator (12pts, 16rebs),
Makayla Epps (21pts, 11rebs,12asts) vs. Morehead State, 11-18-15

A player record back-to-back double-doubles: Evelyn Akhator (3) (29pts/15rebs) at Alabama, 1-15-17; (24pts/16rebs), vs. Georgia, 1-15-17; at LSU (20pts/11rebs)

More than one player record back-to-back double-doubles: Victoria Dunlap (11 pts/12 rbs) and Eleia Roddy (13 pts/10 rbs) vs. NCAT, 1-1-09; Victoria Dunlap (20 pts/15 rbs) and Eleia Roddy (11 pts/10 rbs) vs. Miami (Ohio), 1-3-09

Double-Double in Points and Rebs: Taylor Murray (18/13rebs), vs. Missouri, 1-30-17

Double-Double in Points and Assists: Janee Thompson (16 pts/10 ast) vs. LSU, 2-7-16

Double-Double in Points and Blocks: n/a

Double-Double in Points and Steals: Leslie Nichols (18 pts/11 steals) vs. Louisville, 2-14-86

A player record four or more consecutive double-doubles: 5 by Evelyn Akhator (10pts/14rebs) vs. Washington, 3-25-16, (18pts/10rebs) vs. Miami, 11-11-16, (28pts/13rebs) vs. Albany, 11-12-16, (17pts/11rebs) vs. New Hampshire, 11-17-16, (12pts/14rebs) at Colorado, 11-19-16

A player record five or more consecutive double-doubles: 5 by Evelyn Akhator (10pts/14rebs) vs. Washington, 3-25-16, (18pts/10rebs) vs. Miami, 11-11-16, (28pts/13rebs) vs. Albany, 11-12-16, (17pts/11rebs) vs. New Hampshire, 11-17-16, (12pts/14rebs) at Colorado, 11-19-16

A player record a triple-double in a game: (2nd in school history)
Makayla Epps, vs. Morehead State, (21pts, 12ast, 11 rebs) 11-18-15

A player record a perfect game (at least five FGs made): Makayla Epps vs. Middle Tennessee, 12-12-14 (6-of-6 FGs)

5 or more players score in double figures: 5 vs. Florida (3-4-16) - Epps (22), Thompson (19), Akhator (12), Camara (12), Morris (10)

6 or more players score in double figures: 6 vs. New Hampshire (11-17-16) - Makenzie Cann (20), Eveyln Akhator (17), Makayla Epps (14), Jessica Hardin (11), Alyssa Rice (10), Maci Morris (10)

7 or more players score in double figures: 8 vs. Lipscomb (11-21-13) - Stallworth (14), Walker (10), Thompson (16), Goss (18), Evans (12), O'Neill (11), Pinkett (15), Harper (12)

FIELD GOALS

Made 12 FG in a game: 12, Evelyn Akhator at Alabama, 1-12-17
Made 13 FG in a game: 13, Makayla Epps vs. Washington, 3-25-16
Made 14 FG in a game: 18, Makayla Epps vs. Mississippi State, 1-12-15
Made 15 FG in a game: 18, Makayla Epps vs. Mississippi State, 1-12-15
Made 16 FG in a game: 18, Makayla Epps vs. Mississippi State, 1-12-15
Made 17 FG in a game: 18, Makayla Epps vs. Mississippi State, 1-12-15
Made 18 FG in a game: 18, Makayla Epps vs. Mississippi State, 1-12-15

FIELD GOALS ATTEMPTED

Attempted 29 FG in a game: 30, Makayla Epps vs. Miss. State, 1-12-15 Attempted 28 FG in a game: 30, Makayla Epps vs. Miss. State, 1-12-15 Attempted 25 FG in a game: 26, Makayla Epps vs. Washington, 3-25-16 Attempted 24 FG in a game: 26, Makayla Epps vs. Washington, 3-25-16 Attempted 23 FG in a game: 26, Makayla Epps vs. Washington, 3-25-16 Attempted 22 FG in a game: 22, Makayla Epps vs. S. Carolina, 2-2-17 Attempted 21 FG in a game: 22, Makayla Epps vs. S. Carolina, 2-2-17 Attempted 20 FG in a game: 22, Makayla Epps vs. S. Carolina, 2-2-17

THREE-POINTERS

A player with 5 in a game: 5, Maci Morris vs. Ole Miss, 1-26-17
A player with 6 in a game: 6, Makenzie Cann, vs. New Hampshire, 11-17-16

A player with 7 in a game: *7, Sara Potts vs. Chattanooga, 3-20-05 (7-14) Attempted 10 or more in a game: 10, Jennifer O'Neill vs. Vandy, 3-5-15

FREE THROWS

Made 10 FT in a game: 10, Taylor Murray at Missouri, 1-30-16
Made 11 FT in a game: 12, Makayla Epps at Ole Miss, 01-21-16
Made 12 FT or more in a game: 12, Makayla Epps at Ole Miss, 01-21-16
Attempted 10 FT in a game: 10, Taylor Murray at Missouri, 1-30-16
Attempted 11 FT in a game: 12, Evelyn Akhator, vs. Wash. St., 12-21-16
Attempted 12 FT in a game: 12, Evelyn Akhator, vs. Wash. St., 12-21-16
Attempted 15 or more FTs in a game: 15, Makayla Epps vs. Miami,

WHEN WAS THE LAST TIME ...

11-11-16

Hit 100% (10 or more attempts): Taylor Murray, 01-30-17 (10-10)

REBOUNDS

A player with 10+ rebounds: 13, Taylor Murray vs. Missouri, 1-30-17 A player with 11+ rebounds: 13, Taylor Murray vs. Missouri, 1-30-17 A player with 12+ rebounds: 13, Taylor Murray vs. Missouri, 1-30-17 A player with 13+ rebounds: 13, Taylor Murray vs. Missouri, 1-30-17 A player with 14+ rebounds: 16, Evelyn Akhator, vs. Georgia, 1-15-17 A player with 15+ rebounds: 16, Evelyn Akhator, vs. Georgia, 1-15-17 A player with 16+ rebounds: 16, Evelyn Akhator, vs. Georgia, 1-15-17 A player with 17+ rebounds: 18, Evelyn Akhator, at Texas A&M, 2-28-16 A player with 18+ rebounds: 18, Evelyn Akhator, at Texas A&M, 2-28-16 A player with 19+ rebounds: 20, DeNesha Stallworth at Miss. State, 2-27-14

A player with 20+ rebounds: 20, DeNesha Stallworth at Miss. State, 2-27-14

A player with 21+ rebounds: 23, Victoria Dunlap vs. Louisville, 12-05-10 A player with 25+ rebounds: *27, Valerie Still vs. National College, 2-9-82 A player with back-to-back games with 15+ rebounds: Evelyn Akhator 15 rebs at Alabama (1-12-17); 16 rebs vs. Georgia (1-15-17)

10+ Rebs in three consecutive games: 3, Evelyn Akhator (1-12-17 to 1-19-17)

10+ Rebs in four consecutive games: 5, Evelyn Akhator (3-25-16 -11-19-16)

10+ Rebs in five consecutive games: 5, Evelyn Akhator (3-25-16 -11-19-16)

10+ Rebs in six consecutive games: 7, Eleia Roddy (2008)

Two players grab 10+ rebounds in a game: 11, Akhator; 13, Murray at LSU, 1-19-17

Three players grab 10+ rebounds in a game: 16, Akhator; 13, Jennings; 11, Epps vs. Morehead State, 11-18-15

A player with 8 or more assists in a game: 8, Taylor Murray vs. Ole Miss, 1-26-17

A player with 9 or more assists in a game: 9, Makayla Epps vs. Morehead State, 11-23-16

A player with 10 or more assists in a game: 10, Janee Thompson vs. LSU, 2-7-16

A player with 11 or more assists in a game: 12, Makayla Epps vs. Morehead State, 11-18-15

A player with 12 or more assists in a game: 12, Makayla Epps vs. Morehead State, 11-18-15

BLOCKS

A player with 5 or more blocks in a game: 6, Alexis Jennings vs. Oklahoma, 3-21-16

A player with 6 or more blocks in a game: 6, Alexis Jennings vs. Oklahoma, 3-21-16

A player with 7 or more blocks in a game: *7, DeNesha Stallworth vs. Texas A&M, 2-18-13

A player with 5 steals in a game: 5, Makenzie Cann at Duke, 12-29-16 A player with 6 steals in a game: 6, Taylor Murray vs. Auburn, 1-17-16 A player with 7 steals in a game: 7, Janee Thompson vs. TSU, 12-28-14 A player with 8 steals in a game: 9, A'dia Mathies vs. Neb.-Omaha, 11-23-11 A player with 9 steals in a game: 9, A'dia Mathies vs. Neb.-Omaha, 11-23-11 A player with 10 steals in a game: 10, Erica Jackson vs. EKU, 2-16-99 A player with 11 or more steals in a game: *11, Leslie Nichols vs. Louisville, 2-14-86

MINUTES

at Louisville, 12-4-16

Played over 40 minutes: 45, Makayla Epps & Makenzie Cann at Louisville, 12-4-16

Played over 45 minutes: 45, Makayla Epps & Makenzie Cann at Louisville, 12-4-16

Played over 50 minutes: 51, Kastine Evans vs. Baylor - 4OT, 12-6-13

FOULS

Four or more UK players foul out in a game: Jennifer Humphrey, Sarah Elliott, Chanté Bowman, Brittany Edelen vs. Louisville, 12-3-06

THE LAST TIME KENTUCKY...

Won a game by 20 or more pts: +32 (89-57) vs. Ole Miss, 1-26-17 Won an SEC game by 20 or more pts: +32 (89-57) vs. Ole Miss, 1-26-17 Won a game by 30 or more pts: +32 (89-57) vs. Ole Miss, 1-26-17 Won an SEC game by 30 or more pts: +32 (89-57) vs. Ole Miss, 1-26-17 Won a game by 40 or more pts: +49 (92-53) vs. UNH, 11-17-16 Won an SEC game by 40 or more points: +44 (97-53) vs. Auburn, 1-20-13 Won a game by 50 or more pts: +54 (85-31) vs. UNC Asheville, 3-19-16 Won an SEC game by 50 or more pts: *+53 (100-47) vs. Miss. State, 1-17-13

Won a game by 60 or more pts: +68 (92-24) vs. Jackson St., 11-29-15 Won a game by 70 or more pts: +75 (100-25) vs. Jacksonville St., 11-15-11

Scored 100 pts or more in a game: 112 vs. Morehead St., 11-18-15 Scored 100 pts or more in an SEC game: 108 vs. Ole Miss, 2-13-14 Scored 90 points or more in a game: 92 vs. New Hampshire, 11-17-16 Scored 90 points or more in three straight games: 96 vs. Wagner, 11-10-13; 103 vs. Georgia Southern, 11-13-13; 96 vs. Central Michigan, 11-17-13

Scored 90 points or more in four straight games: 4 - 96 vs. Wagner, 11-10-13; 103 vs. Georgia Southern, 11-13-13; 96 vs. Central Michigan, 11-17-13, 116 vs. Lipscomb 11-12-13

Scored 80 points or more in a game: 89 vs. Ole Miss, 1-26-17 Scored 50 points or more in the first half: 54 vs. Morehead St., 11-18-15 Scored 50 points or more in the second half: 50 vs. Florida, 3-4-16 Scored 60 points or more in first half: 60 vs. Grambling, 12-29-13 Scored 60 points or more in second half: 60 vs. Ole Miss, 2-13-14 Lost a game by 20 or more points: -30 (93-63) vs. South Carolina, 3-5-16 Lost a game by 30 or more points: -30 (93-63) vs. South Carolina, 3-5-16 **Lost a game by 40 or more points:** -44 (39-83) vs. Tennessee, 1-27-2001 Lost an SEC game by 40 or more pts: -44 (39-83) vs. Tennessee, 1-27-01 Lost a game by 50 or more points: -72 (38-110) vs. Tennessee, 1-21-01 Lost a game by 60 or more points: -72 (38-110) vs. Tennessee, 1-21-01 Lost a game by 70 or more points: -72 (38-110) vs. Tennessee, 1-21-01 **Allowed 100 points:** 130 by Baylor, 12-6-13

Allowed 90 or more points: 93 by South Carolina, 3-5-16 Scored fewer than 50 points: 48 vs. Louisville, 12-2-12 Scored fewer than 40 points: 36 vs. LSU, 12-18-2005

Scored fewer than 25 points in a half: 23 (1st) vs. S. Carolina, 2-2-17 Scored fewer than 20 points in a half: 17 (1st) at Arizona State, 11-15-15

Held opponent to 50 points or fewer: 42 at LSU, 1-9-17 Held opponent to 40 points or fewer: 36 by Radford, 12-18-16 Held opponent to 30 points or fewer: 24 by Jackson St., 11-29-15 Held opponent to 20 pts or fewer in the 1st half: 18 vs. Ole Miss,

Held opponent to 20 pts or fewer in the 2nd half: 17 by Middle Tenn. 12-9-16

Held SEC opp. to 20 pts or fewer in the 1st half: 18 vs. Ole Miss,

Held an opponent to 10 points or fewer in the first half: *9 by Charleston Southern, 12-10-04

Held an opponent to 10 points or fewer in the second half: *7 by Jackson St., 11-29-15

WHEN WAS THE LAST TIME ...

Forced 30 or more turnovers in a game: 37 vs. Jackson State, 11-29-15

Won a game after trailing at the half: vs. Oklahoma, 12-1-16 (39-37)

Had 10 or more blocks in a game: 12 vs. Wright State, 3-22-14 Opponent had 10 or more blocks in a game: 12 by South Carolina, 3-1-15

Had 20 or more steals in a game: 24 vs. Georgia Southern, 11-13-13 Had 25 or more steals in a game: *28 vs. West Virginia, 12-12-93 Opponent had 10 or more steals in a game: 10 by Alabama, 1-12-17

Had 10 or more steals in a game: 15 vs. Duke, 12-29-16

```
Won a game after trailing 10+ at the half: at Arizona St., 11-15-15 (29-17)
                                                                         Forced 30 or more turnovers in an SEC game: 31 vs. Tennessee, 3-3-13
Won an SEC game after trailing at the half: vs. Tennessee, 1-25-16 (35-28)
                                                                         Forced 40 or more turnovers in a game: *49 vs. ARK-Pine Bluff, 12-11-11
Won after trailing at the half at home: vs. Oklahoma, 12-1-16 (39-37)
                                                                         Committed 30 or more turnovers in a game: 30 at Florida, 1-31-16
                                                                         Committed 30 or more turnovers and won: 34 vs. Green Bay, 3-19-12
Won a game after trailing at the half on the road: at NKU, 12-2-15 (41-37)
Scored 100 or more points and lost: n/a
                                                                         Committed five turnovers or fewer: 5 vs. New Hampshire, 11-17-16
Scored 80 points or more and lost: vs. Dayton, 3-21-15 (99-94)
                                                                         Committed 10 turnovers or fewer in a non-con game: 10 vs. Radford,
Scored 50 points or fewer and won: 48 vs. Louisville, 12-2-12
                                                                            12-18-16
Game decided by one point: vs. Tennessee, 1-25-16 (W, 64-63)
                                                                         Committed 10 turnovers or fewer in an SEC game: 8 at Mizzou, 1-30-17
Game decided by two points: vs. Mizzou, 1-5-17 (W, 64-62)
                                                                         Committed more turnovers than the opponent: at Auburn, 19-14,
Game decided by three points: vs. Central Michigan, 11-22-14 (71-68)
Shot 50 percent or better vs. non-conference opponent: 51.9% (27-
                                                                         Opponent committed fewer than 10 turnovers: 9 by Tennessee, 1-1-17
    of-52) vs. Samford, 11-27-16
                                                                         Attempted 40 FT: 42 vs. Tennessee St., 3-20-15
Shot 50% or better vs. SEC opponent: 58.6% (34-58) vs. Ole Miss, 1-26-17
                                                                         Attempted fewer than five FT: 4 vs. South Carolina, 1-13-11
Shot 50 percent or better in consecutive games: two - NKU (55.2%)
                                                                         Made 30 FT: 31 vs. Tennessee St., 3-20-15
    12-2-15; Louisville (51.8%) 12-10-15
                                                                         Made 40 FT: 49* vs. Baylor, 12-6-13
Shot 55 percent or better: 58.6% (34-58) vs. Ole Miss, 1-26-17
                                                                        Hit 100 percent from the free-throw line (min. 10 made): *12-of-12
Shot 60 percent or better: 60.7 vs. Arkansas, 2-18-07
                                                                            vs. Missouri, 1-13-13
Shot 70 percent or higher in a half: 72.2 (2nd half) vs. Liberty, 3-20-10
                                                                         Won an overtime game: at Arizona State, 11-15-15, (68-64) (A) 1OT
Shot 60 percent or higher from 3: 61.1 vs. Colorado, 11-22-15
                                                                         Lost an overtime game: vs. Arizona State, 12-11-16 (73-71) (A) 10T
Shot 30 percent or lower: 30.0 vs. Duke, 12-29-16 (18-of-60)
                                                                         Played a double-overtime game: vs. Miss. State, 2-12-15 (92-90) (H)
Shot 20 percent or lower: 20.0 vs. Georgia, (12-of-60), 3-02-07
                                                                         Played a triple-overtime game: vs. Baylor, 12-6-13 (133-130) (N) 4OT
Shot 15% or lower in a half: 13.6 (1st half) vs. USC (3-of-22), 3-2-08
                                                                         Played a quadruple-overtime game: vs. Baylor, 12-6-13 (133-130) (N) 4OT
Held an opponent to lower than 30 percent: 26.4% (14-of-53) by
                                                                         Started three freshmen in a game: (Evans, Conwright, Drake) vs. UTC,
    Radford, 12-18-16
                                                                             12-11-10
                                                                        Started four freshmen in a game: (Mendeng, Helm, Hawthorne,
Held an opponent to lower than 20 percent: 15.6% (7-of-45)
    by Jackson State, 11-29-15
                                                                             Stoglin) vs. Tennessee, 1-27-2001
Held an opponent to lower than 15 percent in a half: 4.2% (2nd half)
                                                                         Defeated a Top-5 opponent: 3-1-15 - #13/15 UK 67 - #2/2 South
    vs. Jackson State, 11-29-15
                                                                             Carolina 56 (H)
Opponent shot 50 percent or better: 50% by S. Carolina (28-of-56), 2-2-17
                                                                         Defeated a Top-10 opponent: 3-1-15 - #13/15 UK 67 - #2/2 South
Opponent shot 60 percent or better: 61.5 by Okla. (32-of-52), 3-30-10
                                                                            Carolina 56 (H)
Opponent shot 50 percent or better in consecutive games: Two
                                                                         Defeated a Top-25 opponent: 12-1-16 - #17 UK 82 - #12 Oklahoma 68 (H)
    straight - Florida, 58.0% (29-of-50), 1-31-16; South Carolina, 52.0%
                                                                         Defeated a Top-25 non-conference opponent at home: 12-1-16 - #17
    (26-of-50), 2-4-16
                                                                         UK 82 - #12 Oklahoma 68 (H)
Did not hit a 3-pointer: vs. Middle Tenn., 12-9-16 (0-of-9)
                                                                         Defeated a Top-25 non-conference opponent on the road: 11-15-15 -
Held opponent without a 3-pointer: Texas A&M (0-3), 2-28-16
                                                                             #17/18 UK 68 - #15/15 Arizona State 64 (A)
Held consecutive opponents without a 3-pointer: Delaware State,
                                                                         Defeated a Top-25 opponent at a neutral site: 3-4-16 #13/13 UK 92 -
                                                                             #25/24 Florida 69 (N) - SEC Tournament Quarterfinals
    11-10-12 (0-of-0) and Baylor, 11-13-12 (0-3)
Opponent hit 10 or more 3-pointers: 11 by Mizzou, 1-5-17
                                                                         Defeated a Top-10 SEC opponent at home: 3-1-15 - #13/15 UK 67 -
Hit 10 or more 3-pointers: 12 vs. New Hampshire, 11-17-16
                                                                          #2/2 South Carolina 56 (H)
Hit 11 or more 3-pointers: 12 vs. New Hampshire, 11-17-16
                                                                         Defeated a Top-25 SEC opponent at home: 2-28-16 - #15/14 UK 71 -
Hit 12 or more 3-pointers: 12 vs. New Hampshire, 11-17-16
                                                                             #11/11 Texas A&M (A)
Hit 13 or more 3-pointers: *14 vs. Mississippi State, 1-8-12 (14-of-30)
                                                                         Defeated a Top-25 opponent on the road: 2-18-16 - #16/16 UK 83 -
Pulled down 60 or more rebounds: *67 vs. Morehead State, 11-18-15
                                                                            #14/14 Mississippi State 60 (A)
Pulled down 65 or more rebounds: *67 vs. Morehead State, 11-18-15
                                                                         Defeated a Top-25 SEC opponent on the road: 2-18-16 - #16/16 UK 83
Had 20 or more Reb. than Opp: 22 vs. Middle Tenn., 12-9-16 (44-22)
                                                                             - #14/14 Mississippi State 60 (A)
Had 30 or more assists in a game: 32 vs. Morehead St., 11-18-15
                                                                         Defeated a Top-10 opponent on the road: 12-7-14 - UK 77 - #7/7
Had 20 or more assists in a game: 23 vs. Ole Miss, 1-26-17
                                                                            Louisville 68 (A)
Had 20 or more assists in three straight games: 4 - 32 vs. Morhead
                                                                         Defeated a Top-10 SEC opponent on the road: 2-16-14 - UK 75 - #8/8
    St.,11-18-15; 24 vs. Colorado 11-22-15; 26 vs. Eastern Michigan
                                                                            Tennessee 71 (A)
    11-25-15; 22 vs. Jackson State 11-29-15
                                                                         Was defeated by an unranked opp. (while ranked) at home: vs.
Had 20 or more assists in four straight games: 32 vs. Morhead St.,
                                                                            Texas A&M (77-68), 1-8-17 (#24/rv)
    11-18-15; 24 vs. Colorado 11-22-15; 26 vs. Eastern Michigan 11-25-
                                                                         Was defeated by an unranked opp. (while ranked) on the road:
    15; 22 vs. Jackson State 11-29-15
                                                                            at Missouri (73-67), 1-30-17 (#25/nr)
                                                                         Was defeated by an unranked opp. (while ranked) at a neutral site:
Had 20 or more assists in five straight games: 26 vs. Louisville
    (2/23/82); 25 vs. Alabama (2/26/82); 29 vs. LSU (2/27/82), 27 vs.
                                                                            vs. Illinois (77-71), 11-27-14 (#9/10)
    Tennessee (2/28/82) and 24 vs. Illinois (3/14/82)
                                                                         * Denotes a school record
Had 19 or more blocks in a game: *19 vs. North Carolina A&T, 12-6-05
```

Head Coach Matthew Mitchell

UK's All-Time Winningest Coach

10th Season at Kentucky

- Became UK's all-time winningest coach on March 3, 2013 with 139 wins in just six seasons.
- Has 97 career SEC wins, which ranks 10th most in league history
- Two-time AP SEC Coach of the Year (2010 & 2012).
- Led UK to postseason event every season. (2 WNIT, 7 NCAA)
- School-record seven consecutive NCAA Tournament appearances.
- Three NCAA Elite Eight finishes. (2010, 2012 and 2013)
- Five Sweet 16 appearances. (2010, 2012, 2013, 2014, 2016)
- Led UK to its first SEC Regular Season Championship in 30 years during the 2011-12 season.
- Eight top-four finishes in the SEC in his nine seasons.
- Four SEC Tournament title game appearances in the last six years. (2010, 2011, 2013, 2014)
- 132 consecutive appearances in the AP Top 25 poll from 2009-10 to 2016-17 (eighth longest streak in poll history.)
- School-record seven straight 20-win seasons.
- Compiled an impressive 143-27 (.841) mark at home (includes Rupp Arena), including a 121-15 (.889) over the last eight seasons.
- Led UK to a school-record 30 wins in 2012-13.
- Led UK to a school-record 13 SEC wins in 2011-12 and 2012-13.
- Fifteen NCAA Tournament wins.
- Forty-six wins over ranked opponents, including 15 over top 10.
- Seven top-20 recruiting classes, including the nation's fifth-ranked class in 2009-10 and 2012-13 and 16th-ranked class in 2016-17.
- Has coached 16 All-Conference Performers, including two who were named SEC Player of the Year in Victoria Dunlap (twice) and A'dia Mathies (twice), two who were SEC Freshman of the Year win-

ners in A'dia Mathies and Bria Goss, and two SEC (Co) 6th Women of the Year winners in Keyla Snowden and Jennifer O'Neill (2014 and 2015).

- A UK player won the AP SEC Player of the Year 4 straight years, the 1st SEC school to accomplish that feat.
- Under his leadership, 26 different players have been named to the SEC Academic Honor Roll, seven have been All-SEC Freshmen honorees, three were named All-Americans, including just the second State Farm/WBCA All-American in school history in Victoria Dunlap and one player (Chelsea Chowning) was named an Academic All-American, the first in school history.
- Three WNBA draft picks, including two in the first round Dunlap was UK's first WNBA first round draft pick when she was chosen as the 11th overall pick in the 2011 WNBA Draft and A'dia Mathies became UK's highest draft pick in school history when she was selected 10th overall by the Los Angeles Sparks in the 2013 draft.

DID YOU KNOW?

- Coach Mitchell and his three brothers (David, Mark, Stephen) are all Eagle Scouts.
- Named an honorary Rotarian in the Lexington chapter in 2011.
- Has three daughters, Lacy Lea Arant, Saylor Rose and Presley Blue ... Lacy is a 2012 graduate of Mississippi State ... Daughter, Saylor Rose, is named after former Wildcat, Victoria Essence Rose Dunlap.
- Used to be the lead singer of a band called "Coach Mitchell and the B Team" and is now the lead singer of "Matthew Mitchell and the Nashville All-Stars" which played prior to the football team's season opener at The New CWS.
- Gave \$100,000 of his new seven-year contract (May, 2012) back to the University of Kentucky for academic purposes.
- Pledged \$1 million over the next 10 years to UK Athletics through the Mitchell Family Foundation.
- In 2016, Matthew and Jenna were presented the Community Service Award by the Urban League of Lexington.

Year 16-17 15-16 14-15 13-14 12-13 11-12 10-11 09-10 08-09 07-08 06-07 05-06 04-05 03-04 02-03 01-02 2000-01 1999-00	School Kentucky Kentucky Kentucky Kentucky Kentucky Kentucky Kentucky Kentucky Morehead St. Morehead St. Morehead St. Kentucky Florida Florida Florida Tennessee		Record 15-8 25-8 24-10 26-9 30-6 28-7 25-9 28-8 16-16 14-16 16-13 18-16 11-17 9-19 18-11 24-6 33-4	SEC 6-4 10-6 10-6 13-3 13-3 11-5 51-9 8-6	Postseason TBD NCAA Sweet 16/SEC Semifinals NCAA Second Round/SEC Semifinals NCAA Second Round/SEC Semifinals NCAA Sweet 16/SEC Tournament Finals NCAA Elite Eight/SEC Tournament Finals NCAA Elite Eight/SEC Regular Season Champions NCAA Second Round/SEC Tournament Finals NCAA Elite Eight/SEC Tournament Finals WNIT Second Round WNIT Quarterfinals/SEC Tournament Semifinals Third-place OVC finish OVC Tournament Semifinals WNIT final four NCAA Tournament NCAA Tournament NCAA Runner-up
--	--	--	---	---	--

MITCHELL VS. OPPONENTS

UK	Overall
Alabama 10-2 Alabama A&M 2-0	10-2 2-0
Albany	1-0 1-0
Appalachian State 1-0	1-0
Arizona State	1-1 10-1
Arkansas Pine-Bluff 2-0 Auburn 11-3	2-0 11-3
Austin Peay	4-1 2-2
Baylor 2-2 Belmont 1-0	1-0
Binghamton	1-0 1-0
Boston	1-0 1-0
Centenary	1-0 2-0
Chattanooga1-0	1-0
Cincinnati	2-0 1-0
Colorado 1-1 Connecticut 0-2	1-1 0-2
Dayton 1-1 Delaware 1-0	1-1 1-0
Delaware State	1-0
DePaul. 2-0 Duke 2-4	2-0 2-4
East Tennessee State	1-1 3-1
Eastern Kentucky Eastern Michigan	3-1 1-1
Evansville	0-1
Florida	10-5 1-0
Florida A&M	1-0 1-0
Georgia 8-7 Georgia Southern 1-0	8-7 1-0
George Washington1-1	1-1 1-0
Gonzaga	2-0
Green Bay	1-0 1-0
High Point. 1-0 Illinois 0-1	1-0 0-1
IUPUI 1-0 Jackson State 1-0	1-1 1-0
Jacksonville State1-0	4-1
James Madison	1-0 1-0
Liberty	1-0 2-0
Lipscomb. 2-0 Long Island 1-0 LSU 8-8	1-0 8-8
Louisville. 6-4 Marist 2-0	6-4 2-0
Marshall	0-2 0-1
Marquette 0-1 McNeese State 2-0	2-0
Miami (Fla.)	1-0 4-0
Michigan 0-2 Michigan State 1-0	0-2 1-0
Mindel Tennessee 6-2 Minnesota	6-2 0-1
Mississippi State	11-2 2-0
Missouri 5-1 Morehead State 7-0	5-1 7-0
Murray State	2-3
Navy 1-0 Nebraska 1-0 Nebraska Omaha 1-0	1-0 1-0
Nebraska Omaha 1-0 New Hampshire 1-0	1-0 1-0
Nortneastern	1-0 2-0
Northern Kentucky 2-0 North Carolina 0-1 North Carolina A&T 1-0	0-1
Notre Dame	1-0 1-1
Oklahoma 3-1 Ole Miss 8-3	3-1 8-3
Old Dominion 0-1 Pepperdine 1-0	0-1 1-0
Pikeville College	1-0 1-0
Rice	1-0
Samford 2-0 Sam Houston State 1-0	3-3 1-0
South Alabama. 1-0 South Carolina. 10-11	1-0 10-11
South Carolina-Upstate2-0 South Florida1-0	2-0 1-0
Southeast Missouri - Southern Miss 2-0	1-3 2-0
Syracuse	1-0
Tennessee	5-13 2-0
Tennessee-Martin 2-0 Tennessee State 3-0	5-2 3-0
Tennessee Tech 1-0 Texas 0-1	2-4 0-1
Texas A&M	4-3 3-0
UNC Asheville1-0	1-0
Vanderbilt	11-4 0-1
Wagner 1-0 Washington 0-1	1-0 0-1
Washington State 1-0 Western Kentucky 0-2	1-0 0-3
William & Mary 1-0	1-0
Wisconsin 0-1 Wright State 1-0	0-1 1-0
Wofford 1-0 Xavier 0-2	1-0 0-3
Yale	1-0 264-126

		MISCEI	LLAN	EOUS STATS					
LEADING SCORER		SEASON DOUBLE-DOUBLES				ECIALEY (TATC		
Makayla Epps	12	Evelyn Akhator	12	PP - Points in the pai		ECIALTY S		Cocond ob	anco nointe.
Evelyn Akhator	7	Taylor Murray	2	FB - Fast break point			iovers, ziiu -	Second-ci	iance points,
Taylor Murray	5	Makayla Epps	1	T B Tast break point	is, bi bellell	points			
Maci Morris	3	,			KENT	UCKY/OP	PONENT		
Makenzie Cann	1	TECHNICAL FOULS		Opponent	PP	POT	2nd	FB	BP
		Kentucky	2	Miami (Fla.)	32/28	15/13	8/11	4/4	12/17
LEADING REBOUNDER		Matthew Mitchell	2	Albany	28/22	17/6	9/8	4/0	14/19
Eveyln Akhator	16	Opponent	3	New Hampshire	38/8	22/3	11/7	4/0	35/14
Taylor Murray	3			Colorado	36/36	12/17	12/22	10/11	9/18
Makayla Epps	3	UK'S FIRST SUBSTITUTION		MSU	40/6	18/10	8/4	6/0	11/12
Alyssa Rice	2	Makenzie Cann	17	<u>Samford</u> Oklahoma	34/14 28/18	<u>17/3</u> 18/9	16/0 8/8	6/0 0/0	20/26 13/13
Maci Morris	2	Jessica Hardin	6	Louisville	24/32	8/18	4/17	6/2	3/11
		Jaida Roper	6	Middle Tenn.	34/20	19/14	11/5	8/0	11/5
LEADER IN ASSISTS		Alyssa Rice	3	Arizona St.	44/34	20/15	4/17	4/0	0/12
Makayla Epps	14			Radford	26/16	19/13	8/9	4/0	15/18
Taylor Murray	10	FIRST TO SCORE		Wash. St.	22/26	17/15	16/9	0/0	14/19
Maci Morris	3	Makayla Epps	6	Duke	22/30	21/13	8/6	8/5	10/15
Makenzie Cann	2	Evelyn Akhator	6	Tennessee	42/36	13/4	10/13	17/8	2/6
Jaida Roper	1	Maci Morris	5	Mizzou	20/16	16/11	14/18	2/0	11/11
Evelyn Akhator	1	Alyssa Rice	5	TAMU	40/30	8/12	8/22	8/0	7/3
		Taylor Murray	1	Alabama	34/30	16/14	6/2	4/8	11/9
CHARGES DRAWN				Georgia LSU	36/26	24/11	16/4	4/2	18/22 7/11
Kentucky	36	JUMP BALLS CONTROLLED		Auburn	40/22 22/28	14/15 11/23	5/6 10/8	8/4 2/10	6/4
Evelyn Akhator	18	Kentucky	15	Ole Miss	44/36	25/10	14/3	12/0	9/32
Alyssa Rice	7	Evelyn Akhator	15	Mizzou	44/30	23/10	14/3	12/0	
Maci Morris	4	Opponent	10	USC					
Jaida Roper	3	DUNG OF 40 OR RETTER		Vandy					
Mackenzie Cann	3	RUNS OF 10 OR BETTER	10	Georgia					
Makayla Epps	1 13	Kentucky	19 5	Arkansas					
Opponents	13	Opponent	5	Florida					
				Micciccinni C+					
10-SEC BACKCOLIPT VIOLATION	EODCED	LADGEST HALETIME LEAD		Mississippi St.					
10-SEC. BACKCOURT VIOLATION		LARGEST HALFTIME LEAD	30	USC	COC/E14	252/240	206/100	122/54	220/201
Kentucky	0	vs. Georgia	30		686/514	352/249	206/199	122/54	238/281
		vs. Georgia		<u>USC</u> Total	•	•	,	,	
Kentucky Opponent	0	vs. Georgia LARGEST HALFTIME LEAD (S	SEC)	USC Total	FREE THROV	vs - INDIV	'IDUAL/SEA	SON TOTA	LS
Kentucky Opponent SHOT CLOCK VIOLATIONS F	0 0 ORCED	vs. Georgia		USC Total CLUTCH I (final three mi	FREE THROV	VS - INDIV	'IDUAL/SEA	SON TOTA a six-poin	LS
Kentucky Opponent SHOT CLOCK VIOLATIONS F Kentucky	0 0 6	vs. Georgia LARGEST HALFTIME LEAD (S vs. Georgia	30	USC Total	FREE THROV	vs - INDIV	'IDUAL/SEA	SON TOTA	LS
Kentucky Opponent SHOT CLOCK VIOLATIONS F	0 0 ORCED	vs. Georgia LARGEST HALFTIME LEAD (S vs. Georgia LARGEST HALFTIME DEFICIT	30	USC Total CLUTCH I (final three mi	FREE THROV	VS - INDIV ulation and FT-FTA	'IDUAL/SEA	SON TOTA a six-poin Pct.	LS
Kentucky Opponent SHOT CLOCK VIOLATIONS F Kentucky Opponent	0 0 6 13	vs. Georgia LARGEST HALFTIME LEAD (S vs. Georgia	30	USC Total CLUTCH I (final three mi Player Maci Morris Taylor Murray Makayla Epps	FREE THROV	VS - INDIV ulation and FT-FTA 8-12	'IDUAL/SEA	son TotA a six-poin Pct. .666	LS
Kentucky Opponent SHOT CLOCK VIOLATIONS F Kentucky Opponent 20-POINT SCORING GAMES	0 0 6 13	vs. Georgia LARGEST HALFTIME LEAD (S vs. Georgia LARGEST HALFTIME DEFICIT vs. South Carolina	30 19	USC Total CLUTCH I (final three mi Player Maci Morris Taylor Murray Makayla Epps Evelyn Akhator	FREE THROV	VS - INDIV ulation and FT-FTA 8-12 6-9	'IDUAL/SEA	a six-point Pct666	LS
Kentucky Opponent SHOT CLOCK VIOLATIONS F Kentucky Opponent 20-POINT SCORING GAMES Makayla Epps	0 0 6 13	vs. Georgia LARGEST HALFTIME LEAD (S vs. Georgia LARGEST HALFTIME DEFICIT vs. South Carolina LARGEST HALFTIME DEFICIT	30 19	USC Total CLUTCH I (final three mi Player Maci Morris Taylor Murray Makayla Epps	FREE THROV	VS - INDIV ulation and FT-FTA 8-12 6-9 4-4	'IDUAL/SEA	son Total a six-point Pct. .666 .666 1.000	LS
Kentucky Opponent SHOT CLOCK VIOLATIONS F Kentucky Opponent 20-POINT SCORING GAMES Makayla Epps Evelyn Akhator	0 0 6 13	vs. Georgia LARGEST HALFTIME LEAD (S vs. Georgia LARGEST HALFTIME DEFICIT vs. South Carolina	30 19	USC Total CLUTCH I (final three mi Player Maci Morris Taylor Murray Makayla Epps Evelyn Akhator	FREE THROV	VS - INDIV ulation and FT-FTA 8-12 6-9 4-4 9-14	'IDUAL/SEA	a six-poin Pct666 .666 1.000 .642	LS
Kentucky Opponent SHOT CLOCK VIOLATIONS F Kentucky Opponent 20-POINT SCORING GAMES Makayla Epps Evelyn Akhator Taylor Murray	0 0 8 0 13 8 6 3	vs. Georgia LARGEST HALFTIME LEAD (S vs. Georgia LARGEST HALFTIME DEFICIT vs. South Carolina LARGEST HALFTIME DEFICIT	30 19	USC Total CLUTCH I (final three mi Player Maci Morris Taylor Murray Makayla Epps Evelyn Akhator TOTAL	FREE THROW inutes of regu	VS - INDIV ulation and FT-FTA 8-12 6-9 4-4 9-14 27-39	IDUAL/SEA	a six-point Pct. .666 .666 1.000 .642 .692	t game)
Kentucky Opponent SHOT CLOCK VIOLATIONS F Kentucky Opponent 20-POINT SCORING GAMES Makayla Epps Evelyn Akhator	0 0 6 13	vs. Georgia LARGEST HALFTIME LEAD (Svs. Georgia LARGEST HALFTIME DEFICIT vs. South Carolina LARGEST HALFTIME DEFICIT vs. South Carolina LARGEST HALFTIME DEFICIT vs. South Carolina	30 19	USC Total CLUTCH I (final three mi Player Maci Morris Taylor Murray Makayla Epps Evelyn Akhator TOTAL MOST CONSECUTIV	FREE THROW inutes of regu	VS - INDIV ulation and FT-FTA 8-12 6-9 4-4 9-14 27-39	IDUAL/SEA I overtime in	a six-point Pct. .666 .666 1.000 .642 .692	aLS t game)
Kentucky Opponent SHOT CLOCK VIOLATIONS F Kentucky Opponent 20-POINT SCORING GAMES Makayla Epps Evelyn Akhator Taylor Murray Makenzie Cann	0 0 8 0 13 8 6 3 1	vs. Georgia LARGEST HALFTIME LEAD (Svs. Georgia LARGEST HALFTIME DEFICIT vs. South Carolina LARGEST HALFTIME DEFICIT vs. South Carolina	30 19 (SEC)	USC Total CLUTCH I (final three mi Player Maci Morris Taylor Murray Makayla Epps Evelyn Akhator TOTAL	FREE THROW inutes of regu	VS - INDIV ulation and FT-FTA 8-12 6-9 4-4 9-14 27-39	IDUAL/SEA	a six-point Pct. .666 .666 1.000 .642 .692	t game)
Kentucky Opponent SHOT CLOCK VIOLATIONS F Kentucky Opponent 20-POINT SCORING GAMES Makayla Epps Evelyn Akhator Taylor Murray Makenzie Cann	0 0 8 6 13 8 6 3 1 1	vs. Georgia LARGEST HALFTIME LEAD (Svs. Georgia LARGEST HALFTIME DEFICIT vs. South Carolina LARGEST HALFTIME DEFICIT vs. South Carolina LARGEST HALFTIME DEFICIT vs. South Carolina	30 19 (SEC)	USC Total CLUTCH I (final three mi Player Maci Morris Taylor Murray Makayla Epps Evelyn Akhator TOTAL MOST CONSECUTIV vs. South Carolina	FREE THROW inutes of regu	VS - INDIV ulation and FT-FTA 8-12 6-9 4-4 9-14 27-39 ITS LA vs.	RGEST 1ST H	a six-point Pct. .666 .666 1.000 .642 .692	ALS t game) T IN SEC WIN 10
Kentucky Opponent SHOT CLOCK VIOLATIONS F Kentucky Opponent 20-POINT SCORING GAMES Makayla Epps Evelyn Akhator Taylor Murray Makenzie Cann Maci Morris	0 0 8 6 13 8 6 3 1 1	vs. Georgia LARGEST HALFTIME LEAD (Svs. Georgia LARGEST HALFTIME DEFICIT vs. South Carolina LARGEST HALFTIME DEFICIT vs. South Carolina LARGEST UK LEAD vs. New Hampshire	30 19 (SEC)	USC Total CLUTCH I (final three mi Player Maci Morris Taylor Murray Makayla Epps Evelyn Akhator TOTAL MOST CONSECUTIV vs. South Carolina	FREE THROW inutes of regularity of regularity of regularity of the second of the secon	VS - INDIV ulation and FT-FTA 8-12 6-9 4-4 9-14 27-39 ITS LA VS.	RGEST 1ST H Missouri RGEST 2ND H	a six-point Pct. .666 .666 1.000 .642 .692	aLS t game)
Kentucky Opponent SHOT CLOCK VIOLATIONS F Kentucky Opponent 20-POINT SCORING GAMES Makayla Epps Evelyn Akhator Taylor Murray Makenzie Cann Maci Morris 30-POINT SCORING GAMES	0 0 8 6 13 8 6 3 1 1	vs. Georgia LARGEST HALFTIME LEAD (Svs. Georgia LARGEST HALFTIME DEFICIT vs. South Carolina LARGEST HALFTIME DEFICIT vs. South Carolina LARGEST UK LEAD vs. New Hampshire LARGEST UK WIN	30 19 (SEC) 19	USC Total CLUTCH I (final three mi Player Maci Morris Taylor Murray Makayla Epps Evelyn Akhator TOTAL MOST CONSECUTIV vs. South Carolina	FREE THROW inutes of regularity of regularity of regularity of the second of the secon	VS - INDIV ulation and FT-FTA 8-12 6-9 4-4 9-14 27-39 ITS LA VS.	RGEST 1ST H	a six-point Pct. .666 .666 1.000 .642 .692	ALS t game) T IN SEC WIN 10
Kentucky Opponent SHOT CLOCK VIOLATIONS F Kentucky Opponent 20-POINT SCORING GAMES Makayla Epps Evelyn Akhator Taylor Murray Makenzie Cann Maci Morris 30-POINT SCORING GAMES	0 0 8 6 13 8 6 3 1 1	vs. Georgia LARGEST HALFTIME LEAD (Svs. Georgia LARGEST HALFTIME DEFICIT vs. South Carolina LARGEST HALFTIME DEFICIT vs. South Carolina LARGEST UK LEAD vs. New Hampshire LARGEST UK WIN	30 19 (SEC) 19	USC Total CLUTCH I (final three mi Player Maci Morris Taylor Murray Makayla Epps Evelyn Akhator TOTAL MOST CONSECUTIV vs. South Carolina MOST CONSECUTIVE vs. South Carolina	FREE THROW inutes of regularity of the corp. POIN	VS - INDIV ulation and FT-FTA 8-12 6-9 4-4 9-14 27-39 ITS 18 LA vs.	RGEST 1ST H Missouri RGEST 2ND H Auburn	a six-point Pct. .666 .666 1.000 .642 .692 ALF DEFICE	ALS t game) T IN SEC WIN 10 IT IN SEC WIN 7
Kentucky Opponent SHOT CLOCK VIOLATIONS F Kentucky Opponent 20-POINT SCORING GAMES Makayla Epps Evelyn Akhator Taylor Murray Makenzie Cann Maci Morris 30-POINT SCORING GAMES Makayla Epps	0 0 8 6 13 8 6 3 1 1	vs. Georgia LARGEST HALFTIME LEAD (Svs. Georgia LARGEST HALFTIME DEFICIT vs. South Carolina LARGEST HALFTIME DEFICIT vs. South Carolina LARGEST UK LEAD vs. New Hampshire LARGEST UK WIN vs. New Hampshire	30 19 (SEC) 19	USC Total CLUTCH I (final three mi Player Maci Morris Taylor Murray Makayla Epps Evelyn Akhator TOTAL MOST CONSECUTIV vs. South Carolina	FREE THROW inutes of regularity of the copp. POIN ST HALF	VS - INDIV ulation and FT-FTA 8-12 6-9 4-4 9-14 27-39 UTS 18 LA 18 LA at	RGEST 1ST H Missouri RGEST 2ND H	a six-point Pct	ALS t game) T IN SEC WIN 10 IT IN SEC WIN 7
Kentucky Opponent SHOT CLOCK VIOLATIONS F Kentucky Opponent 20-POINT SCORING GAMES Makayla Epps Evelyn Akhator Taylor Murray Makenzie Cann Maci Morris 30-POINT SCORING GAMES Makayla Epps 40-POINT SCORING GAMES	0 0 8 6 13 8 6 3 1 1	vs. Georgia LARGEST HALFTIME LEAD (Svs. Georgia LARGEST HALFTIME DEFICIT vs. South Carolina LARGEST HALFTIME DEFICIT vs. South Carolina LARGEST UK LEAD vs. New Hampshire LARGEST UK WIN vs. New Hampshire LARGEST UK WIN (SEC)	30 19 19 (SEC) 19 53	USC Total CLUTCH I (final three mi Player Maci Morris Taylor Murray Makayla Epps Evelyn Akhator TOTAL MOST CONSECUTIV vs. South Carolina MOST CONSECUTIVE vs. South Carolina LARGEST LEAD IN 13	FREE THROW inutes of regularity of the copp. POIN ST HALF	VS - INDIV ulation and FT-FTA 8-12 6-9 4-4 9-14 27-39 UTS 18 LA 18 LA at	RGEST 1ST H Missouri RGEST 2ND H Auburn	a six-point Pct	T IN SEC WIN 10 IT IN SEC WIN 7
Kentucky Opponent SHOT CLOCK VIOLATIONS F Kentucky Opponent 20-POINT SCORING GAMES Makayla Epps Evelyn Akhator Taylor Murray Makenzie Cann Maci Morris 30-POINT SCORING GAMES Makayla Epps 40-POINT SCORING GAMES	0 0 8 6 13 8 6 3 1 1	vs. Georgia LARGEST HALFTIME LEAD (Svs. Georgia LARGEST HALFTIME DEFICIT vs. South Carolina LARGEST HALFTIME DEFICIT vs. South Carolina LARGEST UK LEAD vs. New Hampshire LARGEST UK WIN vs. New Hampshire LARGEST UK WIN (SEC)	30 19 19 (SEC) 19 53	USC Total CLUTCH I (final three mi Player Maci Morris Taylor Murray Makayla Epps Evelyn Akhator TOTAL MOST CONSECUTIV vs. South Carolina MOST CONSECUTIVE vs. South Carolina LARGEST LEAD IN 13	FREE THROW inutes of regularity in the second secon	VS - INDIV ulation and FT-FTA 8-12 6-9 4-4 9-14 27-39 ITS IRS US IRS US IRS US IRS US IRS US IRS US IRS US IRS US US US US US US US US US U	RGEST 1ST H Missouri RGEST 2ND H Auburn	SON TOTA a six-point Pct666 .666 1.000 .642 .692 ALF DEFICE NNING STI	T IN SEC WIN 10 T IN SEC WIN 7 REAK 5
Kentucky Opponent SHOT CLOCK VIOLATIONS F Kentucky Opponent 20-POINT SCORING GAMES Makayla Epps Evelyn Akhator Taylor Murray Makenzie Cann Maci Morris 30-POINT SCORING GAMES Makayla Epps 40-POINT SCORING GAMES TBD	0 0 8 6 13 8 6 3 1 1	vs. Georgia LARGEST HALFTIME LEAD (Svs. Georgia LARGEST HALFTIME DEFICIT vs. South Carolina LARGEST HALFTIME DEFICIT vs. South Carolina LARGEST UK LEAD vs. New Hampshire LARGEST UK WIN vs. New Hampshire LARGEST UK WIN (SEC) vs. Ole Miss	30 19 19 (SEC) 19 53	USC Total CLUTCH I (final three mi Player Maci Morris Taylor Murray Makayla Epps Evelyn Akhator TOTAL MOST CONSECUTIV vs. South Carolina MOST CONSECUTIVE vs. South Carolina LARGEST LEAD IN 15 vs. Georgia	FREE THROW inutes of regularity in the components of the component	VS - INDIV ulation and FT-FTA 8-12 6-9 4-4 9-14 27-39 ITS IEC) IRS IRS IRS IRS IRS IRS IRS IRS	RGEST 1ST H Missouri RGEST 2ND H Auburn NGEST WIN 1. 12-Jan. 26	a six-point Pct666 .666 1.000 .642 .692 ALF DEFICE	T IN SEC WIN 10 T IN SEC WIN 7 REAK 5
Kentucky Opponent SHOT CLOCK VIOLATIONS F Kentucky Opponent 20-POINT SCORING GAMES Makayla Epps Evelyn Akhator Taylor Murray Makenzie Cann Maci Morris 30-POINT SCORING GAMES Makayla Epps 40-POINT SCORING GAMES TBD DOUBLE-FIGURE SCORING G	0 0 0 6 13 8 6 3 1 1	vs. Georgia LARGEST HALFTIME LEAD (Svs. Georgia LARGEST HALFTIME DEFICIT vs. South Carolina LARGEST HALFTIME DEFICIT vs. South Carolina LARGEST UK LEAD vs. New Hampshire LARGEST UK WIN vs. New Hampshire LARGEST UK WIN (SEC) vs. Ole Miss LARGEST UK DEFICIT	30 19 19 (SEC) 19 53 49	USC Total CLUTCH I (final three mi Player Maci Morris Taylor Murray Makayla Epps Evelyn Akhator TOTAL MOST CONSECUTIV vs. South Carolina MOST CONSECUTIVE vs. South Carolina LARGEST LEAD IN 1: vs. Georgia LARGEST DEFICIT IN	FREE THROW inutes of regularity in the components of the component	VS - INDIV ulation and FT-FTA 8-12 6-9 4-4 9-14 27-39 ITS IEC) 18 LA at LC Jan	RGEST 1ST H Missouri RGEST 2ND H Auburn DNGEST WIN 1. 12-Jan. 26	a six-point Pct666 .666 1.000 .642 .692 ALF DEFICE	ALS t game) T IN SEC WIN 10 T IN SEC WIN 7 REAK 5 G STREAK
Kentucky Opponent SHOT CLOCK VIOLATIONS F Kentucky Opponent 20-POINT SCORING GAMES Makayla Epps Evelyn Akhator Taylor Murray Makenzie Cann Maci Morris 30-POINT SCORING GAMES Makayla Epps 40-POINT SCORING GAMES TBD DOUBLE-FIGURE SCORING G Makayla Epps	0 0 0 6 13 8 6 3 1 1 1	vs. Georgia LARGEST HALFTIME LEAD (Svs. Georgia LARGEST HALFTIME DEFICIT vs. South Carolina LARGEST HALFTIME DEFICIT vs. South Carolina LARGEST UK LEAD vs. New Hampshire LARGEST UK WIN vs. New Hampshire LARGEST UK WIN (SEC) vs. Ole Miss LARGEST UK DEFICIT	30 19 19 (SEC) 19 53 49	USC Total CLUTCH I (final three mi Player Maci Morris Taylor Murray Makayla Epps Evelyn Akhator TOTAL MOST CONSECUTIV vs. South Carolina MOST CONSECUTIVE vs. South Carolina LARGEST LEAD IN 1: vs. Georgia LARGEST DEFICIT IN	FREE THROW inutes of regularity in the second secon	VS - INDIV ulation and FT-FTA 8-12 6-9 4-4 9-14 27-39 ITS LA vs. EC) LA at LC Jan	RGEST 1ST H Missouri RGEST 2ND H Auburn DNGEST WIN 1. 12-Jan. 26	a six-point Pct666 .666 1.000 .642 .692 ALF DEFICE	ALS t game) TIN SEC WIN 10 TIN SEC WIN 7 REAK 5 G STREAK 5
Kentucky Opponent SHOT CLOCK VIOLATIONS F Kentucky Opponent 20-POINT SCORING GAMES Makayla Epps Evelyn Akhator Taylor Murray Makenzie Cann Maci Morris 30-POINT SCORING GAMES Makayla Epps 40-POINT SCORING GAMES TBD DOUBLE-FIGURE SCORING G Makayla Epps Evelyn Akhator	8 6 13 8 6 3 1 1 1	vs. Georgia LARGEST HALFTIME LEAD (Svs. Georgia LARGEST HALFTIME DEFICIT vs. South Carolina LARGEST HALFTIME DEFICIT vs. South Carolina LARGEST UK LEAD vs. New Hampshire LARGEST UK WIN vs. New Hampshire LARGEST UK WIN (SEC) vs. Ole Miss LARGEST UK DEFICIT vs. South Carolina	30 19 19 (SEC) 19 53 49	CLUTCH I (final three mi Player Maci Morris Taylor Murray Makayla Epps Evelyn Akhator TOTAL MOST CONSECUTIV vs. South Carolina MOST CONSECUTIVE vs. South Carolina LARGEST LEAD IN 1: vs. Georgia LARGEST DEFICIT IN vs. South Carolina	FREE THROW inutes of regulation TE OPP. POIN TE OPP. PTS (S ST HALF TO ST HALF TO ST HALF	VS - INDIV ulation and FT-FTA 8-12 6-9 4-4 9-14 27-39 ITS LA vs. EC) LA at LO Jai	RGEST 1ST H Missouri RGEST 2ND H Auburn DNGEST WIN 1. 12-Jan. 26 DNGEST SEC 1. 12-Jan. 26	a six-point Pct666 .666 1.000 .642 .692 ALF DEFICE	ALS t game) TIN SEC WIN 10 TIN SEC WIN 7 REAK 5 G STREAK 5
Kentucky Opponent SHOT CLOCK VIOLATIONS F Kentucky Opponent 20-POINT SCORING GAMES Makayla Epps Evelyn Akhator Taylor Murray Makenzie Cann Maci Morris 30-POINT SCORING GAMES Makayla Epps 40-POINT SCORING GAMES TBD DOUBLE-FIGURE SCORING G Makayla Epps Evelyn Akhator Maci Morris	8 6 13 8 6 3 1 1 1 1 GAMES 20 17 15	vs. Georgia LARGEST HALFTIME LEAD (Svs. Georgia LARGEST HALFTIME DEFICIT vs. South Carolina LARGEST HALFTIME DEFICIT vs. South Carolina LARGEST UK LEAD vs. New Hampshire LARGEST UK WIN vs. New Hampshire LARGEST UK WIN (SEC) vs. Ole Miss LARGEST UK DEFICIT vs. South Carolina LARGEST UK DEFICIT (SEC)	30 19 19 19 53 49 32 27	CLUTCH I (final three mi Player Maci Morris Taylor Murray Makayla Epps Evelyn Akhator TOTAL MOST CONSECUTIV vs. South Carolina MOST CONSECUTIV vs. South Carolina LARGEST LEAD IN 1: vs. Georgia LARGEST DEFICIT IN vs. South Carolina	FREE THROW inutes of regulation TE OPP. POIN TE OPP. PTS (S ST HALF TO ST HALF TO ST HALF	VS - INDIV ulation and FT-FTA 8-12 6-9 4-4 9-14 27-39 ITS LA vs. EC) LA at 18 LC Jai	RGEST 1ST H Missouri RGEST 2ND H Auburn NGEST WIN 1. 12-Jan. 26 NGEST SEC 1. 12-Jan. 26	a six-point Pct666 .666 1.000 .642 .692 ALF DEFICE	T IN SEC WIN 10 IT IN SEC WIN 7 REAK 5 G STREAK 5
Kentucky Opponent SHOT CLOCK VIOLATIONS F Kentucky Opponent 20-POINT SCORING GAMES Makayla Epps Evelyn Akhator Taylor Murray Makenzie Cann Maci Morris 30-POINT SCORING GAMES Makayla Epps 40-POINT SCORING GAMES TBD DOUBLE-FIGURE SCORING G Makayla Epps Evelyn Akhator Maci Morris Taylor Murray	8 6 13 8 6 3 1 1 1 1 GAMES 20 17 15 13	vs. Georgia LARGEST HALFTIME LEAD (Svs. Georgia LARGEST HALFTIME DEFICIT vs. South Carolina LARGEST HALFTIME DEFICIT vs. South Carolina LARGEST UK LEAD vs. New Hampshire LARGEST UK WIN vs. New Hampshire LARGEST UK WIN (SEC) vs. Ole Miss LARGEST UK DEFICIT vs. South Carolina LARGEST UK DEFICIT (SEC) vs. South Carolina LARGEST UK DEFICIT (SEC) vs. South Carolina	5EC) 30 19 19 19 53 49 32 27 27	CLUTCH I (final three mi Player Maci Morris Taylor Murray Makayla Epps Evelyn Akhator TOTAL MOST CONSECUTIV vs. South Carolina MOST CONSECUTIV vs. South Carolina LARGEST LEAD IN 1: vs. Georgia LARGEST DEFICIT IN vs. South Carolina	FREE THROW inutes of regularity TE OPP. POIN TE OPP. PTS (S ST HALF N 1ST HALF	VS - INDIV ulation and FT-FTA 8-12 6-9 4-4 9-14 27-39 ITS LA vs. EC) LA at 18 LC Jai	RGEST 1ST H Missouri RGEST 2ND H Auburn NGEST WIN n. 12-Jan. 26 NGEST SEC n. 12-Jan. 26 NGEST LOS NGEST LOS NGEST LOS NGEST LOS NGEST LOS NGEST LOS	a six-point Pct666 .666 1.000 .642 .692 ALF DEFICE	T IN SEC WIN 10 IT IN SEC WIN 7 REAK 5 S STREAK 5 AK 2
Kentucky Opponent SHOT CLOCK VIOLATIONS F Kentucky Opponent 20-POINT SCORING GAMES Makayla Epps Evelyn Akhator Taylor Murray Makenzie Cann Maci Morris 30-POINT SCORING GAMES Makayla Epps 40-POINT SCORING GAMES TBD DOUBLE-FIGURE SCORING G Makayla Epps Evelyn Akhator Maci Morris Taylor Murray Makenzie Cann	0 0 0 6 13 8 6 3 1 1 1 1 GAMES 20 17 15 13 5	vs. Georgia LARGEST HALFTIME LEAD (Svs. Georgia LARGEST HALFTIME DEFICIT vs. South Carolina LARGEST HALFTIME DEFICIT vs. South Carolina LARGEST UK LEAD vs. New Hampshire LARGEST UK WIN vs. New Hampshire LARGEST UK WIN (SEC) vs. Ole Miss LARGEST UK DEFICIT vs. South Carolina LARGEST UK DEFICIT vs. South Carolina	30 19 19 19 53 49 32 27	CLUTCH I (final three mi Player Maci Morris Taylor Murray Makayla Epps Evelyn Akhator TOTAL MOST CONSECUTIVE vs. South Carolina LARGEST LEAD IN 1: vs. Georgia LARGEST DEFICIT IN vs. South Carolina LARGEST LEAD IN 2: vs. New Hampshire	FREE THROW inutes of regularity E OPP. POIN E OPP. PTS (S ST HALF N 1ST HALF ND HALF	VS - INDIV ulation and FT-FTA 8-12 6-9 4-4 9-14 27-39 ITS LA vs. EC) LA at LC 30 Jai	RGEST 1ST H Missouri RGEST 2ND H Auburn NGEST WIN n. 12-Jan. 26 NGEST SEC n. 12-Jan. 26 NGEST LOS oc. 29-Jan. 1 n. 30-Feb. 2	ALF DEFICE WINNING SON TOTA a six-point Pct666 .666 .606 1.000 .642 .692 ALF DEFICE WINNING WINNING ING STRE	T IN SEC WIN 10 IT IN SEC WIN 7 REAK 5 S STREAK 5 AK 2
Kentucky Opponent SHOT CLOCK VIOLATIONS F Kentucky Opponent 20-POINT SCORING GAMES Makayla Epps Evelyn Akhator Taylor Murray Makenzie Cann Maci Morris 30-POINT SCORING GAMES Makayla Epps 40-POINT SCORING GAMES TBD DOUBLE-FIGURE SCORING G Makayla Epps Evelyn Akhator Maci Morris Taylor Murray Makenzie Cann Alyssa Rice Jessica Hardin	0 0 0 6 13 8 6 3 1 1 1 1 GAMES 20 17 15 13 5 2	LARGEST HALFTIME LEAD (SVS. Georgia) LARGEST HALFTIME DEFICITIVS. South Carolina LARGEST HALFTIME DEFICITIVS. South Carolina LARGEST UK LEAD VS. New Hampshire LARGEST UK WIN VS. New Hampshire LARGEST UK WIN (SEC) VS. Ole Miss LARGEST UK DEFICITIVS. South Carolina LARGEST UK DEFICIT (SEC) VS. South Carolina LARGEST UK DEFICIT (SEC) VS. South Carolina LARGEST UK LOSS at Duke	5EC) 30 19 19 19 53 49 32 27 27	CLUTCH I (final three mi Player Maci Morris Taylor Murray Makayla Epps Evelyn Akhator TOTAL MOST CONSECUTIVE vs. South Carolina LARGEST LEAD IN 1: vs. Georgia LARGEST LEAD IN 2: vs. New Hampshire LARGEST DEFICIT IN LARGEST LEAD IN 2: LARGEST LEAD IN 2: LARGEST LEAD IN 2: Vs. New Hampshire	FREE THROW inutes of regularity E OPP. POIN E OPP. PTS (S ST HALF N 1ST HALF ND HALF	VS - INDIV ulation and FT-FTA 8-12 6-9 4-4 9-14 27-39 UTS 18 LA 18 LC 30 Jai LC 21 Jai LC 21 Jai	RGEST 1ST H Missouri RGEST 2ND H Auburn NGEST WIN n. 12-Jan. 26 NGEST SEC n. 12-Jan. 26 NGEST LOS oc. 29-Jan. 1 n. 30-Feb. 2	a six-point Pct666666666 1.000642692 ALF DEFICE MINING STI	TIN SEC WIN 10 IT IN SEC WIN 7 REAK 5 S STREAK 5 AK 2 2
Kentucky Opponent SHOT CLOCK VIOLATIONS F Kentucky Opponent 20-POINT SCORING GAMES Makayla Epps Evelyn Akhator Taylor Murray Makenzie Cann Maci Morris 30-POINT SCORING GAMES Makayla Epps 40-POINT SCORING GAMES TBD DOUBLE-FIGURE SCORING G Makayla Epps Evelyn Akhator Maci Morris Taylor Murray Makenzie Cann Alyssa Rice Jessica Hardin DOUBLE-FIGURE REBOUND	0 0 0 6 13 8 6 3 1 1 1 1 GAMES 20 17 15 13 5 2 1	vs. Georgia LARGEST HALFTIME LEAD (Svs. Georgia LARGEST HALFTIME DEFICIT vs. South Carolina LARGEST HALFTIME DEFICIT vs. South Carolina LARGEST UK LEAD vs. New Hampshire LARGEST UK WIN vs. New Hampshire LARGEST UK WIN (SEC) vs. Ole Miss LARGEST UK DEFICIT vs. South Carolina LARGEST UK DEFICIT (SEC) vs. South Carolina LARGEST UK LOSS at Duke LARGEST UK LOSS (SEC)	5EC) 30 19 19 19 19 32 27 27 15	CLUTCH I (final three mi Player Maci Morris Taylor Murray Makayla Epps Evelyn Akhator TOTAL MOST CONSECUTIVE vs. South Carolina LARGEST LEAD IN 1: vs. Georgia LARGEST LEAD IN 2: vs. New Hampshire LARGEST DEFICIT IN LARGEST LEAD IN 2: LARGEST LEAD IN 2: LARGEST LEAD IN 2: Vs. New Hampshire	FREE THROW inutes of regularity inutes of regularit	VS - INDIV ulation and FT-FTA 8-12 6-9 4-4 9-14 27-39 UTS 18 LA 18 LC 30 Jai LC 21 Jai LC 21 Jai	RGEST 1ST H Missouri RGEST 2ND H Auburn NGEST WIN 1. 12-Jan. 26 NGEST LOS 1. 12-Jan. 26 NGEST LOS 1. 12-Jan. 1 1. 30-Feb. 2 RGEST MEN	a six-point Pct666666666 1.000642692 ALF DEFICE MINING STI	T IN SEC WIN 10 IT IN SEC WIN 7 REAK 5 STREAK 2 2 OL. CROWD
Kentucky Opponent SHOT CLOCK VIOLATIONS F Kentucky Opponent 20-POINT SCORING GAMES Makayla Epps Evelyn Akhator Taylor Murray Makenzie Cann Maci Morris 30-POINT SCORING GAMES Makayla Epps 40-POINT SCORING GAMES TBD DOUBLE-FIGURE SCORING Makayla Epps Evelyn Akhator Maci Morris Taylor Murray Makenzie Cann Alyssa Rice Jessica Hardin DOUBLE-FIGURE REBOUND Evelyn Akhator	0 0 0 8 6 13 8 6 3 1 1 1 1 GAMES 20 17 15 13 5 2 1	LARGEST HALFTIME LEAD (SVS. Georgia) LARGEST HALFTIME DEFICITIVS. South Carolina LARGEST HALFTIME DEFICITIVS. South Carolina LARGEST UK LEAD VS. New Hampshire LARGEST UK WIN VS. New Hampshire LARGEST UK WIN (SEC) VS. Ole Miss LARGEST UK DEFICITIVS. South Carolina LARGEST UK DEFICIT (SEC) VS. South Carolina LARGEST UK DEFICIT (SEC) VS. South Carolina LARGEST UK LOSS at Duke	5EC) 30 19 19 19 53 49 27 27	CLUTCH I (final three mi Player Maci Morris Taylor Murray Makayla Epps Evelyn Akhator TOTAL MOST CONSECUTIVE vs. South Carolina MOST CONSECUTIVE vs. South Carolina LARGEST LEAD IN 1: vs. Georgia LARGEST LEAD IN 2: vs. New Hampshire LARGEST DEFICIT IN vs. South Carolina	FREE THROW inutes of regularity inutes of regularit	VS - INDIV ulation and FT-FTA 8-12 6-9 4-4 9-14 27-39 ITS 18 Vs. EC) Jai LC 21 Jai LC 53 De Jai	RGEST 1ST H Missouri RGEST 2ND H Auburn NGEST WIN 1. 12-Jan. 26 NGEST LOS 1. 12-Jan. 26 NGEST LOS 1. 12-Jan. 1 1. 30-Feb. 2 RGEST MEN	a six-point Pct666666 1.000642692 ALF DEFICE MINING STI	TIN SEC WIN 10 IT IN SEC WIN 7 REAK 5 STREAK 2 2 OL. CROWD 5,669
Kentucky Opponent SHOT CLOCK VIOLATIONS F Kentucky Opponent 20-POINT SCORING GAMES Makayla Epps Evelyn Akhator Taylor Murray Makenzie Cann Maci Morris 30-POINT SCORING GAMES Makayla Epps 40-POINT SCORING GAMES TBD DOUBLE-FIGURE SCORING Makayla Epps Evelyn Akhator Maci Morris Taylor Murray Makenzie Cann Alyssa Rice Jessica Hardin DOUBLE-FIGURE REBOUND Evelyn Akhator Taylor Murray	0 0 0 8 6 13 8 6 3 1 1 1 1 GAMES 20 17 15 13 5 2 1 1	LARGEST HALFTIME LEAD (SVS. Georgia) LARGEST HALFTIME DEFICITIONS. South Carolina LARGEST HALFTIME DEFICITIONS. South Carolina LARGEST UK LEAD VS. New Hampshire LARGEST UK WIN VS. New Hampshire LARGEST UK WIN (SEC) VS. Ole Miss LARGEST UK DEFICITIONS. South Carolina LARGEST UK DEFICITIONS. South Carolina LARGEST UK LOSS at Duke LARGEST UK LOSS (SEC) VS. South Carolina	5EC) 30 19 19 19 19 32 27 27 25 23	CLUTCH I (final three mi Player Maci Morris Taylor Murray Makayla Epps Evelyn Akhator TOTAL MOST CONSECUTIVE vs. South Carolina MOST CONSECUTIVE vs. South Carolina LARGEST LEAD IN 19 vs. Georgia LARGEST LEAD IN 20 vs. New Hampshire LARGEST DEFICIT IN vs. South Carolina LARGEST LEAD IN 20 vs. South Carolina LARGEST LEAD IN 20 vs. South Carolina LARGEST LEAD IN 19 vs. South Carolina LARGEST DEFICIT IN vs. South Carolina	FREE THROW inutes of regularity inutes of regularit	VS - INDIV ulation and FT-FTA 8-12 6-9 4-4 9-14 27-39 ITS 18 Vs. EC) LA 30 Jai LC 53 De Jai 27 LA vs.	RGEST 1ST H Missouri RGEST 2ND H Auburn NGEST WIN n. 12-Jan. 26 NGEST LOS NG	SON TOTA a six-point Pct666666 1.000642692 ALF DEFICE MINING STI	TIN SEC WIN 10 IT IN SEC WIN 7 REAK 5 STREAK 2 2 OL. CROWD 5,669
Kentucky Opponent SHOT CLOCK VIOLATIONS F Kentucky Opponent 20-POINT SCORING GAMES Makayla Epps Evelyn Akhator Taylor Murray Makenzie Cann Maci Morris 30-POINT SCORING GAMES Makayla Epps 40-POINT SCORING GAMES TBD DOUBLE-FIGURE SCORING Makayla Epps Evelyn Akhator Maci Morris Taylor Murray Makenzie Cann Alyssa Rice Jessica Hardin DOUBLE-FIGURE REBOUND Evelyn Akhator	0 0 0 8 6 13 8 6 3 1 1 1 1 GAMES 20 17 15 13 5 2 1	LARGEST HALFTIME DEFICIT VS. South Carolina LARGEST HALFTIME DEFICIT VS. South Carolina LARGEST HALFTIME DEFICIT VS. South Carolina LARGEST UK LEAD VS. New Hampshire LARGEST UK WIN VS. New Hampshire LARGEST UK WIN (SEC) VS. Ole Miss LARGEST UK DEFICIT VS. South Carolina LARGEST UK DEFICIT VS. South Carolina LARGEST UK LOSS at Duke LARGEST UK LOSS (SEC) VS. South Carolina MOST CONSECUTIVE POINT	5EC) 30 T 19 T (SEC) 19 53 49 27 27 25 S	CLUTCH I (final three mi Player Maci Morris Taylor Murray Makayla Epps Evelyn Akhator TOTAL MOST CONSECUTIVE vs. South Carolina MOST CONSECUTIVE vs. South Carolina LARGEST LEAD IN 19 vs. Georgia LARGEST LEAD IN 20 vs. New Hampshire LARGEST DEFICIT IN vs. South Carolina LARGEST LEAD IN 20 vs. New Hampshire LARGEST DEFICIT IN vs. South Carolina LARGEST LEAD IN 19 vs. Arizona State	FREE THROW inutes of regularity inutes of regularit	VS - INDIV ulation and FT-FTA 8-12 6-9 4-4 9-14 27-39 ITS 18 Vs. EC) LA 30 Jai LC 53 De Jai 27 LA vs.	RGEST 1ST H Missouri RGEST 2ND H Auburn NGEST WIN 1. 12-Jan. 26 NGEST LOS 1. 29-Jan. 1 1. 30-Feb. 2 RGEST MEN Texas A&M RGEST HON	SON TOTA a six-point Pct666666 1.000642692 ALF DEFICE MINING STI	TIN SEC WIN 10 IT IN SEC WIN 7 REAK 5 STREAK 2 2 OL. CROWD 5,669
Kentucky Opponent SHOT CLOCK VIOLATIONS F Kentucky Opponent 20-POINT SCORING GAMES Makayla Epps Evelyn Akhator Taylor Murray Makenzie Cann Maci Morris 30-POINT SCORING GAMES Makayla Epps 40-POINT SCORING GAMES TBD DOUBLE-FIGURE SCORING G Makayla Epps Evelyn Akhator Maci Morris Taylor Murray Makenzie Cann Alyssa Rice Jessica Hardin DOUBLE-FIGURE REBOUND Evelyn Akhator Taylor Murray Makayla Epps	0 0 0 8 6 13 8 6 3 1 1 1 1 GAMES 20 17 15 13 5 2 1 1 GAMES 14 2	LARGEST HALFTIME LEAD (SVS. Georgia) LARGEST HALFTIME DEFICITIONS. South Carolina LARGEST HALFTIME DEFICITIONS. South Carolina LARGEST UK LEAD VS. New Hampshire LARGEST UK WIN VS. New Hampshire LARGEST UK WIN (SEC) VS. Ole Miss LARGEST UK DEFICITIONS. South Carolina LARGEST UK DEFICITIONS. South Carolina LARGEST UK LOSS at Duke LARGEST UK LOSS (SEC) VS. South Carolina	5EC) 30 19 19 19 19 32 27 27 25 23	CLUTCH I (final three mi Player Maci Morris Taylor Murray Makayla Epps Evelyn Akhator TOTAL MOST CONSECUTIVE vs. South Carolina MOST CONSECUTIVE vs. South Carolina LARGEST LEAD IN 19 vs. Georgia LARGEST LEAD IN 20 vs. New Hampshire LARGEST DEFICIT IN vs. South Carolina LARGEST LEAD IN 20 vs. New Hampshire LARGEST DEFICIT IN vs. South Carolina LARGEST LEAD IN 19 vs. Arizona State	FREE THROW inutes of regulation TE OPP. POIN TE OPP. PTS (S ST HALF N 1ST HALF ND HALF ST HALF NO HALF OSS	VS - INDIV ulation and FT-FTA 8-12 6-9 4-4 9-14 27-39 ITS IB LA 18 LC 30 LC Jai LC Jai LC Jai 27 LA vs.	RGEST 1ST H Missouri RGEST 2ND H Auburn NGEST WIN 1. 12-Jan. 26 NGEST LOS 1. 29-Jan. 1 1. 30-Feb. 2 RGEST MEN Texas A&M RGEST HON	SON TOTA a six-point Pct666 .666 1.000 .642 .692 ALF DEFICE MINING STI WINNING ING STRE	T IN SEC WIN 10 IT IN SEC WIN 7 REAK 5 S STREAK 2 2 OL. CROWD 5,669 D 13,225
Kentucky Opponent SHOT CLOCK VIOLATIONS F Kentucky Opponent 20-POINT SCORING GAMES Makayla Epps Evelyn Akhator Taylor Murray Makenzie Cann Maci Morris 30-POINT SCORING GAMES Makayla Epps 40-POINT SCORING GAMES TBD DOUBLE-FIGURE SCORING G Makayla Epps Evelyn Akhator Maci Morris Taylor Murray Makenzie Cann Alyssa Rice Jessica Hardin DOUBLE-FIGURE REBOUND Evelyn Akhator Taylor Murray Makayla Epps	0 0 0 8 6 13 8 6 3 1 1 1 1 GAMES 20 17 15 13 5 2 1 1 GAMES 14 2	LARGEST HALFTIME DEFICIT VS. South Carolina LARGEST HALFTIME DEFICIT VS. South Carolina LARGEST HALFTIME DEFICIT VS. South Carolina LARGEST UK LEAD VS. New Hampshire LARGEST UK WIN VS. New Hampshire LARGEST UK WIN (SEC) VS. Ole Miss LARGEST UK DEFICIT VS. South Carolina LARGEST UK DEFICIT VS. South Carolina LARGEST UK LOSS at Duke LARGEST UK LOSS (SEC) VS. South Carolina MOST CONSECUTIVE POINT VS. Missouri	30	USC Total CLUTCH II (final three mi Player Maci Morris Taylor Murray Makayla Epps Evelyn Akhator TOTAL MOST CONSECUTIVE vs. South Carolina MOST CONSECUTIVE vs. South Carolina LARGEST LEAD IN 1: vs. Georgia LARGEST LEAD IN 2: vs. New Hampshire LARGEST DEFICIT IN vs. South Carolina LARGEST LEAD IN 2: vs. New Hampshire LARGEST DEFICIT IN vs. South Carolina LARGEST LEAD IN 1: vs. Arizona State vs. Texas A&M	FREE THROW inutes of regularity TE OPP. POIN E OPP. PTS (S ST HALF N 1ST HALF N 2ND HALF OSS	VS - INDIV ulation and FT-FTA 8-12 6-9 4-4 9-14 27-39 ITS IRS US IRS IRS IRS IRS IRS IRS IRS IR	RGEST 1ST H Missouri RGEST 2ND H Auburn NGEST WIN n. 12-Jan. 26 NGEST LOS nc. 29-Jan. 1 n. 30-Feb. 2 RGEST MEN Texas A&M RGEST HON Arizona Sta	SON TOTA a six-point Pct666 .666 1.000 .642 .692 ALF DEFICE MINING STI WINNING ING STRE	T IN SEC WIN 10 IT IN SEC WIN 7 REAK 5 S STREAK 2 2 OL. CROWD 5,669 D 13,225
Kentucky Opponent SHOT CLOCK VIOLATIONS F Kentucky Opponent 20-POINT SCORING GAMES Makayla Epps Evelyn Akhator Taylor Murray Makenzie Cann Maci Morris 30-POINT SCORING GAMES Makayla Epps 40-POINT SCORING GAMES TBD DOUBLE-FIGURE SCORING G Makayla Epps Evelyn Akhator Maci Morris Taylor Murray Makenzie Cann Alyssa Rice Jessica Hardin DOUBLE-FIGURE REBOUND Evelyn Akhator Taylor Murray Makayla Epps	0 0 0 8 6 13 8 6 3 1 1 1 1 GAMES 20 17 15 13 5 2 1 1 GAMES 14 2	LARGEST HALFTIME LEAD (SVS. Georgia LARGEST HALFTIME DEFICITIVS. South Carolina LARGEST HALFTIME DEFICITIVS. South Carolina LARGEST UK LEAD VS. New Hampshire LARGEST UK WIN VS. New Hampshire LARGEST UK WIN (SEC) VS. Ole Miss LARGEST UK DEFICITIVS. South Carolina LARGEST UK DEFICITIVS. South Carolina LARGEST UK LOSS at Duke LARGEST UK LOSS (SEC) VS. South Carolina MOST CONSECUTIVE POINTIVS. Missouri	30	CLUTCH II (final three mi Player Maci Morris Taylor Murray Makayla Epps Evelyn Akhator TOTAL MOST CONSECUTIVE vs. South Carolina MOST CONSECUTIVE vs. South Carolina LARGEST LEAD IN 1: vs. Georgia LARGEST LEAD IN 2: vs. New Hampshire LARGEST DEFICIT IN vs. South Carolina LARGEST LEAD IN 2: vs. New Hampshire LARGEST DEFICIT IN vs. South Carolina LARGEST LEAD IN 1: vs. Arizona State vs. Texas A&M LARGEST 1ST HALF	FREE THROW inutes of regularity TE OPP. POIN E OPP. PTS (S ST HALF N 1ST HALF N 2ND HALF OSS	VS - INDIV ulation and FT-FTA 8-12 6-9 4-4 9-14 27-39 ITS IRS US IRS IRS IRS IRS IRS IRS IRS IR	RGEST LOS In . 12-Jan. 26 RGEST LOS In . 30-Feb. 2 RGEST MEN Texas A&M RGEST HON Arizona Sta	SON TOTA a six-point Pct666 .666 1.000 .642 .692 ALF DEFICE MINING STI WINNING ING STRE	T IN SEC WIN 10 T IN SEC WIN 7 REAK 5 S STREAK 2 2 OL. CROWD 5,669 D 13,225
Kentucky Opponent SHOT CLOCK VIOLATIONS F Kentucky Opponent 20-POINT SCORING GAMES Makayla Epps Evelyn Akhator Taylor Murray Makenzie Cann Maci Morris 30-POINT SCORING GAMES Makayla Epps 40-POINT SCORING GAMES TBD DOUBLE-FIGURE SCORING G Makayla Epps Evelyn Akhator Maci Morris Taylor Murray Makenzie Cann Alyssa Rice Jessica Hardin DOUBLE-FIGURE REBOUND Evelyn Akhator Taylor Murray Makayla Epps	0 0 0 8 6 13 8 6 3 1 1 1 1 GAMES 20 17 15 13 5 2 1 1 GAMES 14 2	LARGEST HALFTIME DEFICIT VS. South Carolina LARGEST HALFTIME DEFICIT VS. South Carolina LARGEST HALFTIME DEFICIT VS. South Carolina LARGEST UK LEAD VS. New Hampshire LARGEST UK WIN VS. New Hampshire LARGEST UK WIN (SEC) VS. Ole Miss LARGEST UK DEFICIT VS. South Carolina LARGEST UK DEFICIT VS. South Carolina LARGEST UK LOSS at Duke LARGEST UK LOSS (SEC) VS. South Carolina MOST CONSECUTIVE POINT VS. Missouri	30	CLUTCH II (final three mi Player Maci Morris Taylor Murray Makayla Epps Evelyn Akhator TOTAL MOST CONSECUTIVE vs. South Carolina MOST CONSECUTIVE vs. South Carolina LARGEST LEAD IN 1: vs. Georgia LARGEST LEAD IN 2: vs. New Hampshire LARGEST DEFICIT IN vs. South Carolina LARGEST LEAD IN 2: vs. New Hampshire LARGEST DEFICIT IN vs. South Carolina LARGEST LEAD IN 1: vs. Arizona State vs. Texas A&M LARGEST 1ST HALF	FREE THROW inutes of regularity TE OPP. POIN TE OPP. PTS (S ST HALF N 1ST HALF ND HALF OSS DEFICIT IN V	VS - INDIV ulation and FT-FTA 8-12 6-9 4-4 9-14 27-39 ITS IEC) 18 LA at US. IEC) Jai LC Jai LC Jai VS. VS. VS. VS. VS. VS. VS. VS.	RGEST 1ST H Missouri RGEST 2ND H Auburn DINGEST WIN 1. 12-Jan. 26 DINGEST LOS 1. 12-Jan. 26 DINGEST LOS 1. 29-Jan. 1 1. 30-Feb. 2 RGEST MEN Texas A&M Arizona Star RGEST ROA Louisville RGEST NEU	SON TOTA a six-point Pct666 .666 1.000 .642 .692 ALF DEFICE MINING STI WINNING ING STRE	T IN SEC WIN 10 IT IN SEC WIN 7 REAK 5 S STREAK 2 2 OL. CROWD 5,669 D 13,225 D 12,245

0

LaShae Halsel • 6-0 • Forward • Sophomore

BOWLING GREEN, KY. (WARREN CENTRAL HS)



2016-17 (Sophomore)

- Walked on to the program in the fall of 2016 and has worked hard to improve her game.
- Standout performer at Warren Central High School in Bowling Green, Ky.
- Did not participate in organized basketball last year.

2016-1	l7 Season Highs
POINTS:	-
FGM:	-
FGA:	2 vs. Radford, 12/18/16
FTM:	-
FTA:	-
3FGM:	-
3FGA:	-
O-REBOUNDS:	2 vs. Radford, 12/18/16
D-REBOUNDS:	1, twice, last vs. Radford, 12/18/16
TOTAL REBOUNDS:	3 vs. Radford, 12/18/16
Assists:	-
Вьоскя:	1 vs. Radford, 12/18/16
STEALS:	-
MINUTES:	3 vs. Ole Miss, 01/26/17

C	areer Highs
POINTS:	
FGM:	-
FGA:	2 vs. Radford, 12/18/16
FTM:	-
FTA:	-
3FGM:	-
3FGA:	-
O-REBOUNDS:	2 vs. Radford, 12/18/16
D-REBOUNDS:	1, twice, last vs. Radford, 12/18/16
TOTAL REBOUNDS:	3 vs. Radford, 12/18/16
Assists:	-
BLOCKS:	1 vs. Radford, 12/18/16
STEALS:	-
MINUTES:	3 vs. Ole Miss, 01/26/17

Extras										
	16-17	Career								
Scored 10+ Points	-	-								
Scored 15+ Points	-	-								
Scored 20+ Points	-	-								
Made 3+ 3FG	-	-								
Double-figure Rebounds	-	-								
Double-doubles	-	-								
3+ Assists	-	-								
2+ Steals	-	-								
Led UK in Scoring	-	-								
Led UK in Rebounds	-	-								
Led UK in Assists	-	-								
Led UK in Steals	-	-								
Led UK in Blocks	-	-								

Halsel's 2016-17 Game-by-Game Statistics											
Opponent	Min	FG-A	3PT-A	FT-A	O-D-T	PF	Α	то	BS	ST	PTS
vs. Miami (Fla.)	DNP										
vs. Albany	1	0-0	0-0	0-0	0-0-0	0	0	0	0	0	0
vs. New Hampshire	2	0-0	0-0	0-0	0-0-0	0	0	0	0	0	0
at Colorado	DNP										
vs. MSU	1	0-0	0-0	0-0	0-1-1	0	0	0	0	0	0
vs. Samford	DNP										
vs. Oklahoma	DNP										
at Louisville	DNP										
vs. MTSU	DNP										
vs. Arizona St.	DNP										
vs. Radford	2	0-2	0-0	0-0	2-1-3	0	0	0	1	0	0
vs. Washington St.	DNP										
at Duke	DNP										
at Tennessee	DNP										
vs. Mizzou	DNP										
vs. TAMU	DNP										
at Alabama	DNP										
vs. Georgia	2	0-0	0-0	0-0	0-0-0	0	0	0	0	0	0
at LSU	DNP										
at Auburn	DNP										
vs. Ole Miss	3	0-1	0-0	0-0	0-0-0	1	0	0	0	0	0
at Mizzou	DNP										
vs. USC	DNP										
vs. Vandy											
at Georgia											
at Arkansas											
vs. Florida											
vs. Miss. St.											
at USC											

LaShae Halsel's Career Stats

Year	GP-GS	MIN	FG-FGA	PCT	3FG-FGA	PCT	FT-FTA	PCT	OFF-DEF	TOT-AVG	PF-FO	Α	TO	BLK	ST	PTS-AVG
2016-17	6-0	11-1.8	0-3	.000	0-0	.000	0-0	.000	2-2	4-0.7	1-0	0	0	1	0	0-0.0
TOTAL	6-0	11-1.8	0-3	.000	0-0	.000	0-0	.000	2-2	4-0.7	1-0	0	0	1	0	0-0.0

4

Maci Morris • 6-0 • Guard • Sophomore

PINEVILLE, Ky. (BELL COUNTY HS)



2016-17 (Sophomore)

- Tied her career-high five 3-pointers against Ole Miss on Jan. 26.
- Led the team in scoring against Auburn on Jan. 22 with 18 points, including a clutch floater with 16 seconds left and a made free throw in the final seconds to seal a four-point victory.
- Also led the team in rebounds against Auburn with a career-high 9 boards.
- Made a then season-high four 3-pointers against Auburn.
- Had a career game against Arizona State on Dec. 11, posting a career-high 29 points on 9-of-17 shooting to lead all scorers.
- Her 29-point performance against ASU marked the first 20+ point performance of her career.
 - One of four players on the team to average in double-digit scoring with 12.0 points per game.
- Leads the team in made 3-pointers with 41.
- Leads the team in free throw percentage having made 48-of-55 attempts (.873).
- Has made at least one 3-pointer in 19 of 23 games.
- Recorded a then-career-best 19 points along with a career-high eight rebounds against No. 12 Oklahoma.
- Led UK in rebounds for the first time in her career against Oklahoma.
- Was one-of-three Wildcats to record a double-digit scoring performance against No. 14 Miami in the season opener, adding 11 points.

		Morr	is' 201 6	5-17 G	ame-by-	Game	Statist	ics			
Opponent	Min	FG-A	3PT-A	FT-A	O-D-T	PF	Α	то	BS	ST	PTS
vs. Miami (Fla.)	36*	4-13	3-6	0-0	0-2-2	2	2	3	1	0	11
vs. Albany	35*	3-11	2-6	0-0	1-3-4	1	2	2	1	2	8
vs. New Hampshire	25*	4-8	2-5	0-0	0-1-1	3	1	0	0	1	10
at Colorado	34*	5-11	3-6	1-2	1-3-4	2	2	2	1	1	14
vs. MSU	33*	6-13	0-3	2-2	3-3-6	3	1	1	1	1	14
vs. Samford	29*	3-8	0-1	2-2	1-0-1	2	3	2	0	1	8
vs. Oklahoma	36*	6-12	3-5	4-4	1-7-8	3	1	3	0	1	19
at Louisville	42*	3-9	2-4	2-2	0-3-3	3	0	3	1	0	10
vs. MTSU	36*	1-6	0-3	0-0	1-2-3	2	3	4	1	0	2
vs. Arizona St.	33*	9-17	2-7	9-9	0-1-1	3	3	2	0	1	29
vs. Radford	29*	3-11	1-4	0-0	0-2-2	2	4	2	0	0	7
vs. Washington St.	36*	4-17	2-6	4-7	0-2-2	2	3	6	0	0	14
at Duke	31*	3-15	1-7	4-4	0-3-3	3	0	3	1	1	11
at Tennessee	39*	5-21	2-9	3-3	0-2-2	3	1	3	1	2	15
vs. Mizzou	26*	3-7	2-3	3-4	0-0-0	4	2	1	0	0	11
vs. TAMU	34*	2-9	2-5	0-0	1-1-2	2	1	1	1	0	6
at Alabama	22*	3-7	0-3	2-2	0-0-0	4	1	6	0	1	8
vs. Georgia	35*	3-9	1-4	0-0	0-5-5	1	2	2	2	0	7
at LSU	33*	2-12	1-5	3-3	0-3-3	2	0	2	2	2	8
at Auburn	34*	5-15	4-10	4-6	0-9-9	3	1	6	1	1	18
vs. Ole Miss	35*	6-13	5-9	0-0	1-4-5	3	3	2	1	0	17
at Mizzou	40*	6-15	1-5	1-1	0-1-1	4	1	0	0	0	14
vs. USC	30*	4-16	2-7	4-4	0-1-1	5	2	2	0	0	14
vs. Vandy											
at Georgia											
at Arkansas											
vs. Florida											
vs. Miss. St.											
at USC											
* Started game											

2016-17 Season Highs 29 vs. Arizona St., 12/11/16 POINTS: FGM: 9 vs. Arizona St., 12/11/16 FGA: 21 at Tennessee, 01/01/17 FTM: 9 vs. Arizona St., 12/11/16 9 vs. Arizona St., 12/11/16 FTA: 3FGM: 5 vs. Ole Miss, 01/26/17 3FGA: 10 at Auburn, 01/22/17 O-REBOUNDS: 3 vs. Morehead State, 11/23/16 D-REBOUNDS: 9 at Auburn, 01/22/17 TOTAL REBOUNDS: 9 at Auburn, 01/22/17

4 vs. Radford, 12/18/16

2, twice, last at LSU, 01/19/17

2, 3x, last at LSU, 01/19/17

42 at Louisville, 12/04/16

Assists:

BLOCKS:

STEALS:

MINUTES:

C	areer Highs
POINTS:	29 vs. Arizona St., 12/11/16
FGM:	9 vs. Arizona St., 12/11/16
FGA:	21 at Tennessee, 01/01/17
FTM:	9 vs. Arizona St., 12/11/16
FTA:	9 vs. Arizona St., 12/11/16
3FGM:	5, twice, last vs. Ole Miss, 01/26/17
3FGA:	10 at Auburn, 01/22/17
O-REBOUNDS:	3 vs. Morehead State, 11/23/16
D-REBOUNDS:	9 at Auburn, 01/22/17
TOTAL REBOUNDS:	9 at Auburn, 01/22/17
ASSISTS:	4 vs. Radford, 12/18/16
Вьоскя:	2, 3x, last at LSU, 01/19/17
STEALS:	2, 6x, last at LSU, 01/19/17
MINUTES:	42 at Louisville, 12/04/16

Extras								
	16-17	Career						
Scored 10+ Points	15	30						
Scored 15+ Points	5	8						
Scored 20+ Points	1	1						
Made 3+ 3FG	5	11						
Double-figure Rebounds	-	-						
3+ Assists	6	10						
2+ Steals	2	5						
Led UK in Scoring	3	5						
Led UK in Rebounds	2	2						
Led UK in Assists	3	3						
Led UK in Blocks	8	10						

Maci Morris' Career Stats

Year	GP-GS N	MIN	FG-FGA	PCT	3FG-FGA	PCT	FT-FTA	PCT	OFF-DEF	TOT-AVG	PF-FO	Α	TO	BLK	ST	PTS-AVG
2015-16	33-33 820	0-24.8	101-254	.398	49-125	.392	30-35	.857	8-77	85-2.6	78-4	31	54	7	19	281-8.5
2016-17	23-23 763	3-33.2	93-275	.338	41-123	.333	48-55	.873	10-58	68-3.0	62-1	39	58	15	15	275-12.0
TOTAL	56-56 158	3-28.3	194-529	.367	90-248	.363	78-90	.867	18-135	153-2.7	140-5	70	112	22	34	556-9.9

11

RACHEL POTTER • 5-11 • GUARD • JUNIOR

PIKEVILLE, KY. (PIKEVILLE HS)



2016-17 (Junior)

- Joined the team as a walk-on during the summer of 2016, working out with the team during summer lifting.
- Standout player at Pikeville High School, where she is the school's all-time leading scorer.
- Played in her first career game against New Hampshire with two minutes.

2016-17 Season Highs POINTS: FGM: 2 vs. Radford, 12/18/16 FGA: FTM: FTA: 3FGM: 3FGA: 1 vs. New Hampshire, 11/17/16 O-REBOUNDS: D-REBOUNDS: TOTAL REBOUNDS: Assists: BLOCKS: STEALS: MINUTES: 2, twice, last vs. Radford, 12/18/16

C	areer Highs
POINTS:	-
FGM:	-
FGA:	2 vs. Radford, 12/18/16
FTM:	-
FTA:	-
3FGM:	-
3FGA:	1 vs. New Hampshire, 11/17/16
O-REBOUNDS:	-
D-REBOUNDS:	-
TOTAL REBOUNDS:	-
ASSISTS:	-
Вьоскя:	-
STEALS:	-
MINUTES:	2, twice, last vs. Radford, 12/18/16

E	xtra	5	
	16-17	Career	
Scored 10+ Points	-	-	
Scored 15+ Points	-	-	
Scored 20+ Points	-	-	
Made 3+ 3FG	-	-	
Double-figure Rebounds	-	-	
Double-doubles	-	-	
3+ Assists	-	-	
2+ Steals	-	-	
Led UK in Scoring	-	-	
Led UK in Rebounds	-	-	
Led UK in Assists	-	-	
Led UK in Steals	-	-	
Led UK in Blocks	-	-	

Potter's 2016-17 Game-by-Game Statistics											
Opponent	Min	FG-A	3PT-A	FT-A	O-D-T	PF	Α	то	BS	ST	PTS
vs. Miami (Fla.)	DNP										
vs. Albany	DNP										
vs. New Hampshire	2	0-1	0-1	0-0	0-0-0	1	0	0	0	0	0
at Colorado	DNP										
vs. MSU	DNP										
vs. Samford	DNP										
vs. Oklahoma	DNP										
at Louisville	DNP										
vs. MTSU	DNP										
vs. Arizona St.	DNP										
vs. Radford	2	0-2	0-0	0-0	0-0-0	0	0	0	0	0	0
vs. Washington St.	DNP										
at Duke	DNP										
at Tennessee	DNP										
vs. Mizzou	DNP										
vs. TAMU	DNP										
at Alabama	DNP										
vs. Georgia	DNP										
at LSU	DNP										
at Auburn	DNP										
vs. Ole Miss	DNP										
at Mizzou	DNP										
vs. USC	DNP										
vs. Vandy											
at Georgia											
at Arkansas											
vs. Florida											
vs. Miss. St.											
at USC											

Rachel Potter's Career Stats

Year	GP-GS	MIN	FG-FGA	PCT	3FG-FGA	PCT	FT-FTA	PCT	OFF-DEF	TOT-AVG	PF-FO	Α	TO	BLK	ST	PTS-AVG
2016-17	2-0	4-2.0	0-3	.000	0-1	.000	0-0	.000	0-0	0-0.0	1-0	0	0	0	0	0-0.0
TOTAL	2-0	4-2.0	0-3	.000	0-1	.000	0-0	.000	0-0	0-0.0	1-0	0	0	0	0	0-0.0

13

Evelyn Akhator • 6-3 • Forward • Senior

LAGOS, NIGERIA (CHIPOLA JC/BRANO)



2016-17 (Senior)

- Poured in a career-high 29 points against Alabama on Jan. 12.
- After combining for 53 points and 31 rebounds for two double-doubles against Alabama and Georgia, she earned her third SEC Player of the Week honor.
- Leads the team in total rebounds with 236 (10.3 rpg).
- Is second on the team in scoring, averaging 14.8 points per game to average a doubledouble
- Is the third player in the Matthew Mitchell era to score at least 11 points in each of the first seven games of a season (Jennifer O'Neill, 2014-15 and Victoria Dunlap, 2009-10).
- Including her 12 this season, she has recorded 25 double-doubles in her Kentucky career which ranks fourth-most double-doubles in school history.
- Including her double-double in the final game of the 2015-16 season against Washington,
 Akhator was the first UK player to have five consecutive double-doubles since Eleia Roddy in the 2008-09 sea-
- Posted a then-career-high 28 points against Albany, Nov. 12, to go along with 13 rebounds.
- Grabbed a career-high four steals at Duke on Dec. 29.
- Had a career-high four assists vs. Samford on Nov. 27.
- Leads the team in shooting efficiency, shooting 134-of-222 from the floor for a .604 clip.
- Is first on the team in blocks, with 18.
- Earned SEC Player of the Week honors twice earlier this season, including week one of the season and on Dec.
 27.

		Akhato	or's 201	.6-17	Game-by	/-Game	e Statis	stics			
Opponent	Min	FG-A	3PT-A	FT-A	O-D-T	PF	Α	то	BS	ST	PTS
vs. Miami (Fla.)	24*	8-14	0-0	2-2	4-6-10	3	1	3	2	2	18
vs. Albany	29*	10-15	0-0	8-8	1-12-13	3	0	0	4	1	28
vs. New Hampshire	25*	7-9	0-0	3-4	4-7-11	0	3	1	1	1	17
at Colorado	34*	5-9	0-0	2-6	7-7-14	3	1	4	1	0	12
vs. MSU	29*	5-10	0-0	1-2	2-7-9	0	0	0	0	1	11
vs. Samford	27*	4-7	0-0	7-10	4-9-13	0	4	0	1	1	15
vs. Oklahoma	19*	5-8	0-0	1-2	1-5-6	3	1	2	0	2	11
at Louisville	19*	4-6	0-0	0-0	2-3-5	5	1	4	0	1	8
vs. MTSU	30*	5-8	0-0	3-5	3-9-12	4	0	1	1	1	13
vs. Arizona St.	40*	3-10	0-0	0-0	4-8-12	4	0	2	0	2	6
vs. Radford	25*	6-9	0-0	1-2	2-5-7	2	0	2	1	2	13
vs. Washington St.	29*	5-11	0-0	9-12	6-7-13	2	1	1	1	3	19
at Duke	30*	0-3	0-0	1-2	5-10-15	2	1	3	0	4	1
at Tennessee	25*	5-5	0-0	1-2	4-6-10	3	0	0	0	1	11
vs. Mizzou	30*	4-7	0-0	6-11	4-4-8	4	0	1	0	1	14
vs. TAMU	34*	6-10	0-0	8-8	2-2-4	3	2	2	3	3	20
at Alabama	36*	12-14	0-0	5-6	3-12-15	2	3	1	0	0	29
vs. Georgia	30*	10-15	0-0	4-8	6-10-16	2	0	2	2	2	24
at LSU	33*	10-15	0-0	0-4	4-7-11	4	0	2	0	1	20
at Auburn	33*	3-5	0-0	1-4	2-4-6	4	0	2	1	1	7
vs. Ole Miss	35*	11-15	0-0	6-9	3-10-13	1	0	3	0	3	28
at Mizzou	26*	3-10	0-0	2-2	2-4-6	4	0	1	0	1	8
vs. USC	34*	3-7	0-0	1-2	3-4-7	1	0	4	0	2	7
vs. Vandy											
at Georgia											
at Arkansas											
vs. Florida											
vs. Miss. St.											
at USC											
* Started game											

2016-17 Season Highs

POINTS:	29 at Alabama, 01/12/17
FGM:	12 at Alabama, 01/12/17
FGA:	15, 4x, last vs. Ole Miss, 01/26/17
FTM:	9 vs. Washington St., 12/21/16
FTA:	12 vs. Washington St., 12/21/16
3FGM:	
3FGA:	
O-REBOUNDS:	7 at Colorado, 11/19/16
D-REBOUNDS:	12, twice, last at Alabama, 01/12/17
TOTAL REBOUNDS:	16 vs. Georgia, 01/15/17
Assists:	4 vs. Samford, 11/27/16
Вьоскя:	4 vs. Albany, 11/12/16
STEALS:	4 at Duke, 12/29/16
MINUTES:	40 vs. Arizona State, 12/11/16

Career Highs

POINTS:	29 at Alabama, 01/12/17
FGM:	12 at Alabama, 01/12/17
FGA:	15,4x, last vs. Ole Miss, 01/26/17
FTM:	9, twice, last vs. Washington St., 12/21/16
FTA:	12, twice, last vs. Washington St., 12/21/16
3FGM:	1 vs. Rice 11/13/15
3FGA:	1 vs. Rice 11/13/15
O-REBOUNDS:	10 vs. Texas A&M 02/28/16
D-REBOUNDS:	12, twice, last at Alabama, 01/12/17
TOTAL REBOUN	DS: 18 vs. Texas A&M 02/28/16
Assists:	4 vs. Samford, 11/27/16
BLOCKS:	5 vs. Morehead State 11/18/15
STEALS:	4 at Duke, 12/29/16
MINUTES:	40 vs. Arizona State, 12/11/16

16-17 Career Scored 10+ Points 18 41 Scored 15+ Points 10 17 Scored 20+ Points 6 8 Powble forum Debunds 14 30

Extras

Scored 20+ Points	6	8
Double-figure Rebounds	14	29
Double-doubles	12	25
3+ Assists	3	4
2+ Steals	9	18
Led UK in Scoring	7	13
Led UK in Rebounds	16	16
Led UK in Assists	1	1
Led UK in Steals	7	15
Led UK in Blocks	9	20

Evelyn Akhator's Career Stats

Year	GP-GS	MIN	FG-FGA	PCT	3FG-FGA	PCT	FT-FTA	PCT	OFF-DEF	TOT-AVG	PF-FO	Α	то	BLK	ST	PTS-AVG
2015-16	33-33 88	84-28.6	156-306	.510	1-1	1.000	67-116	.578	121-185	306-9.3	83-3	22	59	32	37	380-11.5
2016-17	23-23 67	76-29.4	134-222	.604	0-0	.000	72-111	.649	78-158	236-10.3	59-1	18	41	18	36	340-14.8
TOTAL	56-56 15	60-27.9	290-528	.549	1-1	1.000	139-227	.612	199-343	542-9.7	142-4	40	100	50	73	720-12.9

15

Jessica Hardin • 5-8 • Guard • Senior

MONTICELLO, KY. (BELLARMINE/WAYNE COUNTY HS)



2016-17 (Senior)

- Saw her first career time for Kentucky in the season opener against Miami, scoring five points with three rebounds.
- Recorded her first double-digit scoring performance against New Hampshire on Nov. 17 with 11 points.
- Has the third-most 3-pointers made on the team with 11, three of which came against New Hampshire on Nov. 17.
- Has the highest 3-point shooting percentage on the team having made 11-of-29 attempts (379)

Hardin's 2016-17 Game-by-Game Statistics											
Opponent	Min	FG-A	3PT-A	FT-A	O-D-T	PF	Α	то	BS	ST	PTS
vs. Miami (Fla.)	19	2-4	1-3	0-0	1-2-3	1	0	0	0	0	5
vs. Albany	21	2-8	2-4	0-1	2-3-5	3	0	1	0	1	6
vs. New Hampshire	18	4-7	3-5	0-0	0-0-0	3	1	0	0	0	11
at Colorado	6	0-2	0-2	0-0	1-1-2	0	0	1	0	0	0
vs. MSU	18	1-3	0-2	0-0	0-0-0	1	0	0	0	0	2
vs. Samford	25	1-5	1-2	5-6	1-3-4	2	1	0	0	1	8
vs. Oklahoma	16	1-5	1-3	0-0	0-1-1	0	1	0	0	0	3
at Louisville	4	1-1	1-1	0-0	0-0-0	1	0	0	0	0	3
vs. MTSU	6	0-0	0-0	0-0	0-2-2	0	0	0	1	0	0
vs. Arizona St.	16	0-3	0-2	0-0	0-1-1	1	1	0	0	0	0
vs. Radford	16	0-3	0-1	2-2	0-1-1	2	1	0	0	0	2
vs. Washington St.	10	1-3	1-3	0-0	0-0-0	1	0	0	0	0	3
at Duke	5	1-1	1-1	0-0	0-0-0	1	0	0	0	0	3
at Tennessee	DNP										
vs. Mizzou	DNP										
vs. TAMU	DNP										
at Alabama	DNP										
vs. Georgia	DNP										
at LSU	DNP										
at Auburn	DNP										
vs. Ole Miss	DNP										
at Mizzou	DNP										
vs. USC	DNP										
vs. Vandy											
at Georgia											
at Arkansas											
vs. Florida											
vs. Miss. St.											
at USC											
* Started game											

2016-17 Season Highs

POINTS:	11 vs. New Hampshire, 11/17/16
FGM:	4 vs. New Hampshire 11/17/16
FGA:	8 vs. Albany, 11/12/16
FTM:	5 vs. Samford, 11/27/16
FTA:	6 vs. Samford, 11/27/16
3FGM:	3 vs. New Hampshire, 11/17/16
3FGA:	5 vs. New Hampshire, 11/17/16
O-REBOUNDS:	2 vs. Albany, 11/12/16
D-REBOUNDS:	3, twice, last vs. Samford, 11/27/16
TOTAL REBOUNDS:	5 vs. Albany, 11/12/16
ASSISTS:	1, 3x, last vs. Radford, 12/18/16
BLOCKS:	-
STEALS:	1, twice, last vs. Samford, 11/27/16
MINUTES:	25 vs. Samford, 11/27/16

Career Highs

POINTS:	19 vs. Quincy , 02/06/14
FGM:	7 vs. Quincy , 02/06/14
FGA:	14, 3x, last vs. Maryville, 03/02/14
FTM:	6, vs North Alabama, 11/17/13
FTA:	7 vs. Truman State, 02/08/14
3FGM:	5, 3x, last vs. Quincy, 02/06/14
3FGA:	11, at Maryville, 03/02/14
O-REBOUNDS:	5, vs. William Jewell, 01/03/14
D-REBOUNDS:	5, vs. Missouri-St. Louis, 02/13/14
TOTAL REBOUNDS	: 7, 2x, last vs. Missouri-St. Louis, 02/13/14
Assists:	3, vs. Indianapolis, 02/22/14
BLOCKS:	1, 4x, last vs. Missouri-St. Louis, 02/13/14
STEALS:	3, vs. Kentucky State, 11/24/13
MINUTES:	29, vs. Southern Indiana, 01/2014

Extras

	16-17	Career
Scored 10+ Points	1	12
Scored 15+ Points	-	4
Scored 20+ Points	-	-
Made 3+ 3FG	1	10
Double-figure Rebounds	-	-
Double-doubles	-	-
3+ Assists	-	1
2+ Steals	-	4
Led UK in Scoring	-	-
Led UK in Rebounds	-	-
Led UK in Assists	-	-
Led UK in Steals	-	-
Led UK in Blocks	1	1

Jessica Hardin's Career Stats

Year	GP-GS	MIN	FG-FGA	PCT	3FG-FGA	PCT	FT-FTA	PCT	OFF-DEF	TOT-AVG	PF-FO	Α	TO	BLK	ST	PTS-AVG
2013-14*	26-16	535-20.5	80-217	.369	52-140	.371	37-54	.685	28-45	73-2.8	74-2	23	33	4	20	249-9.6
2016-17	13-0	180-13.8	14-45	.311	11-29	.379	7-9	.778	5-14	19-1.5	16-0	5	2	1	2	46-3.5
TOTAL	39-16	715-18.3	94-262	.359	63-169	.373	44-63	.698	33-59	92-2.4	90-2	28	35	5	22	295-7.6

^{*} at Bellarmine



Paige Poffenberger • 5-8 • Guard • Freshman

Morgantown, W.Va. (Morgantown HS)



2016-17 (Freshman)

- Played a career-high 18 minutes against Ole Miss on Thursday.
- Recorded a career-high four rebounds at Alabama on Jan. 12.
- Scored a career-high five points against Texas A&M on Jan. 8 in just 10 minutes of action.
- Made her first career 3-pointer in the SEC home opener against Missouri on Jan. 5.
- Saw considerable minutes against New Hampshire, Nov. 17, scoring her first basket and adding three rebounds in 13 minutes.
- Getting more and more playing time due to her strong effort and hustle on the defensive end.

Opponent Min FG-A 3PT-A FT-A O-D-T PF Α то BS ST PTS vs. Miami (Fla.) DNP vs. Albany 3 0-1 0-0 0-0 1-0-1 0 0 1 0 0 0 vs. New Hampshire 13 1-5 0-1 0-0 1-2-3 0 0 0 0 0 2 DNP at Colorado vs. MSU 2 0-0 0-0 0-0 0-0-0 1 0 0 0 0 DNP vs. Samford vs. Oklahoma DNP at Louisville DNP vs. MTSU DNP vs. Arizona St. DNP vs. Radford 16 1-1 0-0 0-0 0-3-3 0 1 2 0 1 2 15 1-2 0-0 0 0 0 0 2 vs. Washington St. 0-1 0-1-1 2 at Duke 1 0-0 0-0 0-0 0-0-0 0 0 0 0 0 0 at Tennessee 3 0-0 0-0 0-0 0-0-0 2 0 0 0 0 0 vs. Mizzou 4 1-3 1-2 0-0 0-0-0 0 0 0 0 0 3 vs. TAMU 10 2-4 1-1 0-0 0-0-0 1 0 2 0 1 5 at Alabama 6 0-1 0-0 0-0 0-4-4 2 0 0 0 0 0 4 0-0 0-0-0 0 0 0 0 vs. Georgia 0-0 0-0 1 1 at LSU 1 0-0 0-0 0-0 0-0-0 0 0 0 0 0 0 at Auburn 2 0-0 0-0 0-0 0-0-0 1 0 1 0 0 0 vs. Ole Miss 18 0-0 0-0 0-2-2 0 0 0 1 2 at Mizzou vs. USC 1 0-0 0-0 0-0 0-0-0 0 0 0 0 0 0 vs. Vandy at Georgia at Arkansas vs. Florida vs. Miss. St. at USC * Started game

Poffenberger's 2016-17 Game-by-Game Statistics

2016-17 Season Highs

POINTS:	5 vs. TAMU, 01/08/17
FGM:	2 vs. TAMU, 01/08/17
FGA:	5 vs. New Hampshire, 11/17/16
FTM:	-
FTA:	-
3FGM:	1, twice, last vs. TAMU, 01/08/17
3FGA:	2 vs. Missouri, 01/05/17
O-REBOUNDS:	1, twice, last vs. New Hampshire, 11/17/16
D-REBOUNDS:	4 at Alabama, 01/12/17
TOTAL REBOUN	DS: 4 at Alabama, 01/12/17
Assists:	1 vs. Radford, 12/18/16
Вьоскя:	-
STEALS:	1, 3x, last vs. Ole Miss, 01/26/17
MINUTES:	18 vs. Ole Miss, 01/26/17

Career Highs

POINTS:	5 vs. TAMU, 01/08/17
FGM:	2 vs. TAMU, 01/08/17
FGA:	5 vs. New Hampshire, 11/17/16
FTM:	-
FTA:	-
3FGM:	1, twice, last vs. TAMU, 01/08/17
3FGA:	2 vs. Missouri, 01/05/17
O-REBOUNDS:	1, twice, last vs. New Hampshire, 11/17/16
D-REBOUNDS:	4 at Alabama, 01/12/17
TOTAL REBOUN	DS: 4 at Alabama, 01/12/17
Assists:	1 vs. Radford, 12/18/16
BLOCKS:	-
STEALS:	1, 3x, last vs. Ole Miss, 01/26/17
MINUTES:	18 vs. Ole Miss, 01/26/17

Extras

	16-17	Career
Scored 10+ Points	-	-
Scored 15+ Points	-	-
Scored 20+ Points	-	-
Made 3+ 3FG	-	-
Double-figure Rebounds	-	-
Double-doubles	-	-
3+ Assists	-	-
2+ Steals	-	-
Led UK in Scoring	-	-
Led UK in Rebounds	-	-
Led UK in Assists	-	-
Led UK in Steals	-	-
Led UK in Blocks	-	-

Paige Poffenberger's Career Stats

						_		_								
Year	GP-GS	MIN	FG-FGA	PCT	3FG-FGA	PCT	FT-FTA	PCT	OFF-DEF	TOT-AVG	PF-FO	Α	TO	BLK	ST	PTS-AVG
2016-17	15-0	99-6.6	7-18	.389	2-5	.400	0-0	.000	2-12	14-0.9	11-0	1	7	0	3	16-1.1
TOTAL	15-0	99-6.6	7-18	.389	2-5	.400	0-0	.000	2-12	14-0.9	11-0	1	7	0	3	16-1.1

21

OGECHI ANYAGALIGBO • 6-1 • FORWARD • SOPHOMORE

MIAMI, FLA. (STONY BROOK/MIAMI COUNTRY DAY)



2016-17 (Sophomore)

- Transfer from Stony Brook that will have to sit out this season due to NCAA transfer rules.
- Was named the America East Conference Rookie of the Year last season at Stony Brook after averaging 10.1 points and 9.0 rebounds per game.

Co	reer Highs
POINTS:	23 vs. LIU, 12/21/15
FGM:	10 vs. LIU, 12/21/15
FGA:	16 vs. LIU, 12/21/15
FTM:	4 vs. Hartford, 03/05/16
FTA:	6 vs. Syracuse, 12/06/15
3FGM:	
3FGA:	-
O-REBOUNDS:	5, 2x, last vs. Hartford, 12/30/15
D-REBOUNDS:	16 vs. Wagner, 12/18/15
TOTAL REBOUNDS:	19 vs. Wagner, 12/18/15
Assists:	3 vs. UMBC, 01/13/16
Вьоскя:	4 vs. New Hampshire, 1/16/16
STEALS:	3 vs. New Hampshire, 1/16/16
MINUTES:	39 vs. St, Bonaventure, 12/01/15

Extras									
	16-17	Career							
Scored 10+ Points	-	16							
Scored 15+ Points	-	4							
Scored 20+ Points	-	1							
Made 3+ 3FG	-	-							
Double-figure Rebounds	-	12							
Double-doubles	-	9							
3+ Assists	-	-							
2+ Steals	-	7							
Led UK in Scoring	-	-							
Led UK in Rebounds	-	-							
Led UK in Assists	-	-							
Led UK in Steals	-	-							
Led UK in Blocks	-	-							

Anyagaligbo's 2016-17 Game-by-Game Statistics													
Opponent	Min	FG-A	3PT-A	FT-A	O-D-T	PF	Α	то	BS	ST	PTS		
vs. Miami (Fla.)													
vs. Albany													
vs. New Hampshire													
at Colorado													
vs. MSU													
vs. Samford													
vs. Oklahoma													
at Louisville													
vs. MTSU													
vs. Arizona St.													
vs. Radford													
vs. Washington St.													
at Duke													
at Tennessee													
vs. Mizzou													
vs. TAMU													
at Alabama													
vs. Georgia													
at LSU													
at Auburn													
vs. Ole Miss													
at Mizzou													
vs. USC													
vs. Vandy													
at Georgia													
at Arkansas													
vs. Florida													
vs. Miss. St.													
at USC													
* Started game													

Ogechi Anyagaligbo's Career Stats

Year	GP-GS	MIN	FG-FGA	PCT	3FG-FGA	PCT	FT-FTA	PCT	OFF-DEF	TOT-AVG	PF-FO	Α	TO	BLK	ST	PTS-AVG
2015-16*	32-31 93	16-28.6	135-243	.556	0-0	.000	54-89	.607	75-214	289-9.0	81-2	23	81	41	26	324-10.1
2016-17	0-0	0	0-0	.000	0-0	.000	0-0	.000	0-0	0-0	0-0	0	0	0	0	0-0.0
TOTAL	32-31 93	16-28.6	135-243	.556	0-0	.000	54-89	.607	75-214	289-9.0	81-2	23	81	41	26	324-10.1

^{*} at Stony Brook

22

Makenzie Cann • 6-1 • Guard • Junior

LAWRENCEBURG, Ky. (CINCINNATI/ANDERSON COUNTY HS)



2016-17 (Junior)

- Is second on the team in made 3s with 34.
- Earned her first career start against No. 7 Louisville on Dec. 4, where she played a careerhigh 45 minutes.
- Posted a game-high 20 points against New Hampshire on Nov. 12, which was only the second time in her collegiate career to post 20+ points.
- Made six 3s against New Hampshire to tie her career high.
- Notched career-highs in steals and offensive rebounds against No. 14 Miami on Nov. 11, with three apiece.
- Is fifth on the team in scoring with 6.6 points per game.
- Averages the fifth-most minutes on the team, playing 28.7 minutes per game.

Cann's 2016-17 Game-by-Game Statistics

Opponent Min FG-A 3PT-A FT-A O-D-T PF A TO BS ST PTS vs. Miami (Fla.) 35 2-4 2-3 1-2 3-4-7 1 2 0 1 3 7 vs. Albamy 27 2-6 1-5 3-3 2-2-4 1 1 0 0 1 8 vs. New Hampshire 25 6-9 6-8 2-3 1-4-5 1 4 0 0 0 20 25 st. Colorado 24 2-6 1-4 0-0 2-5-7 1 1 1 0 0 7 vs. MSU 26 3-6 1-4 0-0 2-5-7 1 1 1 0 0 7 vs. Sanford 32 4-7 1-4 3-4 0-1-1 2 1 1 0 0 10 vs. Malhoma 38 4-7 2-5 0-0 <t< th=""><th></th><th></th><th>Carm</th><th>0 2010</th><th>-, 0</th><th>arric by</th><th>ounie .</th><th>J C C C . J C</th><th></th><th></th><th></th><th></th></t<>			Carm	0 2010	-, 0	arric by	ounie .	J C C C . J C				
vs. Albany 27 2-6 1-5 3-3 2-2-4 1 1 0 0 1 1 8 vs. New Hampshire 25 6-9 6-8 2-3 1-4-5 1 4 0 0 0 0 20 at Colorado 24 2-6 1-4 0-0 0-3-3 2 1 1 0 0 2 5 vs. MSU 26 3-6 1-4 0-0 2-5-7 1 1 1 0 0 0 7 vs. Samford 32 4-7 1-4 3-4 0-1-1 2 1 1 0 0 1 12 vs. Oklahoma 38 4-7 2-5 0-0 1-3-4 0 3 2 1 0 1 0 10 vs. Missolite 45* 1-7 1-6 0-0 1-3-4 3 1 3 0 1 3 vs. MTSU 33* 2-10 0-5 2-3 1-0-1 1 3 3 0 0 6 vs. Arizona St. 33* 2-7 2-6 0-0 0-1-1 3 3 3 2 0 1 6 vs. Radford 27 4-10 3-7 0-0 3-4-7 1 1 0 0 0 0 11 vs. Washington St. 33 3-8 3-6 0-0 3-3-6 2 3 4 0 1 9 at Tennessee 15 0-3 0-2 0-0 0-2-2 2 0 0 0 0 0 0 3 at Tennessee 15 0-3 0-2 0-0 1-1-2 0 1 0 0 0 0 0 0 0 0 0 0 0 0 0 0 0 0 0	Opponent	Min	FG-A	3PT-A	FT-A	O-D-T	PF	Α	то	BS	ST	PTS
vs. New Hampshire	vs. Miami (Fla.)	35	2-4	2-3	1-2	3-4-7	1	2	0	1	3	7
at Colorado	vs. Albany	27	2-6	1-5	3-3	2-2-4	1	1	0	0	1	8
vs. MSU	vs. New Hampshire	25	6-9	6-8	2-3	1-4-5	1	4	0	0	0	20
vs. Samford 32 4-7 1-4 3-4 0-1-1 2 1 1 0 1 12 vs. Oklahoma 38 4-7 2-5 0-0 1-3-4 0 3 2 1 0 10 at Louisville 45* 1-7 1-6 0-0 1-3-4 3 1 3 0 1 3 vs. MTSU 33* 2-10 0-5 2-3 1-0-1 1 3 3 0 0 6 vs. Arizona St. 33* 2-7 2-6 0-0 0-1-1 3 3 2 0 1 6 vs. Radford 27 4-10 3-7 0-0 3-4-7 1 1 0 0 0 11 vs. Washington St. 33 3-8 3-6 0-0 3-3-6 2 3 4 0 1 9 at Duke 32 2-8 1-5 0-0 0-4-4 1 1 1 0 0 5 3 at Tennessee 15 0-3 0-2 0-0 0-2-2 2 0 0 0 0 0 0 vs. Mizzou 21 1-5 1-5 0-0 2-0-2 2 0 0 0 0 0 0 at Alabama 30 3-7 3-6 0-2 2-4-6 1 0 1 0 1 9 vs. Georgia 31 4-10 3-7 0-0 2-3-5 1 3 2 0 0 11 at LSU 25 1-6 0-4 0-0 2-3-5 1 1 0 0 0 0 vs. Ole Miss DNP at Mizzou 21 0-3 0-1 0-0 1-0-1 4 0 1 0 0 0 vs. USC 26 2-7 2-7 0-0 2-1-3 1 0 0 0 0 0 vs. Vs. Vandy at Georgia at Arkansas vs. Florida vs. Miss. St. at USC	at Colorado	24	2-6	1-4	0-0	0-3-3	2	1	1	0	2	5
vs. Oklahoma 38 4-7 2-5 0-0 1-3-4 0 3 2 1 0 10 at Louisville 45* 1-7 1-6 0-0 1-3-4 3 1 3 0 1 3 vs. MTSU 33* 2-10 0-5 2-3 1-0-1 1 3 3 0 0 6 vs. Arizona St. 33* 2-7 2-6 0-0 0-1-1 3 3 2 0 1 6 vs. Radford 27 4-10 3-7 0-0 3-4-7 1 1 0 0 0 0 11 vs. Washington St. 33 3-8 3-6 0-0 3-3-6 2 3 4 0 1 9 at Duke 32 2-8 1-5 0-0 0-4-4 1 1 1 0 0 5 3 at Tennessee 15 0-3 0-2 0-0 0-2-2 2 0 0 0 0 0 0 vs. Mizzou 21 1-5 1-5 0-0 2-0-2 2 0 0 0 0 0 3 vs. TAMU 22 0-3 0-2 0-0 1-1-2 0 1 0 0 0 0 at Alabama 30 3-7 3-6 0-2 2-4-6 1 0 1 0 1 9 vs. Georgia 31 4-10 3-7 0-0 2-3-5 1 3 2 0 0 11 at LSU 25 1-6 0-4 0-0 2-3-5 1 1 0 0 0 0 6 vs. Ole Miss DNP at Mizzou 21 0-3 0-1 0-0 1-0-1 4 0 1 0 0 0 0 vs. Vandy at Georgia at Arkansas vs. Florida vs. Miss. St. at USC	vs. MSU	26	3-6	1-4	0-0	2-5-7	1	1	1	0	0	7
at Louisville 45* 1-7 1-6 0-0 1-3-4 3 1 3 0 1 3	vs. Samford	32	4-7	1-4	3-4	0-1-1	2	1	1	0	1	12
vs. MTSU 33* 2-10 0-5 2-3 1-0-1 1 3 3 0 0 6 evs. Arizona St. 33* 2-7 2-6 0-0 0-1-1 3 3 2 0 1 6 evs. Radford 27 4-10 3-7 0-0 3-4-7 1 1 0 0 0 0 11 evs. Washington St. 33 3-8 3-6 0-0 3-3-6 2 3 4 0 1 9 at Duke 32 2-8 1-5 0-0 0-4-4 1 1 1 0 0 5 3 at Tennessee 15 0-3 0-2 0-0 0-2-2 2 0 0 0 0 0 0 vs. Mizzou 21 1-5 1-5 0-0 2-0-2 2 0 0 0 0 0 3 vs. TAMU 22 0-3 0-2 0-0 1-1-2 0 1 0 0 0 0 at Alabama 30 3-7 3-6 0-2 2-4-6 1 0 1 0 1 0 1 9 vs. Georgia 31 4-10 3-7 0-0 2-3-5 1 3 2 0 0 11 at LSU 25 1-6 0-4 0-0 2-3-5 1 1 0 0 0 0 6 evs. Ole Miss DNP at Mizzou 21 0-3 0-1 0-0 1-0-1 4 0 1 0 0 0 0 0 vs. USC 26 2-7 2-7 0-0 2-1-3 1 0 0 0 0 0 6 evs. Vandy at Georgia at Arkansas vs. Florida vs. Miss. St. at USC	vs. Oklahoma	38	4-7	2-5	0-0	1-3-4	0	3	2	1	0	10
vs. Arizona St. 33* 2-7 2-6 0-0 0-1-1 3 3 2 0 1 6 vs. Radford 27 4-10 3-7 0-0 3-4-7 1 1 0 0 0 0 11 vs. Washington St. 33 3-8 3-6 0-0 3-3-6 2 3 4 0 1 9 at Duke 32 2-8 1-5 0-0 0-4-4 1 1 1 1 0 5 3 at Tennessee 15 0-3 0-2 0-0 0-2-2 2 0 0 0 0 0 0 0 vs. Mizzou 21 1-5 1-5 0-0 2-0-2 2 0 0 0 0 0 3 vs. TAMU 22 0-3 0-2 0-0 1-1-2 0 1 0 0 0 0 at Alabama 30 3-7 3-6 0-2 2-4-6 1 0 1 0 1 9 vs. Georgia 31 4-10 3-7 0-0 2-3-5 1 3 2 0 0 11 at LSU 25 1-6 0-4 0-0 2-3-5 1 1 0 0 0 0 2 at Alaburn 30 2-5 1-4 1-2 0-2-2 1 1 0 0 0 0 6 vs. Ole Miss DNP at Mizzou 21 0-3 0-1 0-0 1-0-1 4 0 1 0 0 0 6 vs. USC 26 2-7 2-7 0-0 2-1-3 1 0 0 0 0 6 vs. Vandy at Georgia at Arkansas vs. Florida vs. Miss. St. at USC	at Louisville	45*	1-7	1-6	0-0	1-3-4	3	1	3	0	1	3
vs. Radford 27 4-10 3-7 0-0 3-4-7 1 1 0 0 0 11 vs. Washington St. 33 3-8 3-6 0-0 3-3-6 2 3 4 0 1 9 at Duke 32 2-8 1-5 0-0 0-4-4 1 1 1 0 0 5 3 at Tennessee 15 0-3 0-2 0-0 0-2-2 2 0 0 0 0 0 0 vs. Mizzou 21 1-5 1-5 0-0 2-0-2 2 0 0 0 0 0 3 vs. TAMU 22 0-3 0-2 0-0 1-1-2 0 1 0 0 0 0 at Alabama 30 3-7 3-6 0-2 2-4-6 1 0 1 0 1 9 vs. Georgia 31 4-10 3-7 0-0 2-3-5 1 3 2 0 0 11 at LSU 25 1-6 0-4 0-0 2-3-5 1 1 0 0 0 2 at Auburn 30 2-5 1-4 1-2 0-2-2 1 1 0 0 0 0 6 vs. Ole Miss DNP at Mizzou 21 0-3 0-1 0-0 1-0-1 4 0 1 0 0 0 vs. USC 26 2-7 2-7 0-0 2-1-3 1 0 0 0 0 6 vs. Vandy at Georgia at Arkansas vs. Florida vs. Miss. St. at USC	vs. MTSU	33*	2-10	0-5	2-3	1-0-1	1	3	3	0	0	6
vs. Washington St. 33 3-8 3-6 0-0 3-3-6 2 3 4 0 1 9 at Duke 32 2-8 1-5 0-0 0-4-4 1 1 1 0 5 3 at Tennessee 15 0-3 0-2 0-0 0-2-2 2 0 0 0 0 0 0 vs. Mizzou 21 1-5 1-5 0-0 2-0-2 2 0 0 0 0 0 3 vs. TAMU 22 0-3 0-2 0-0 1-1-2 0 1 0 0 0 0 at Alabama 30 3-7 3-6 0-2 2-4-6 1 0 1 0 1 0 1 9 vs. Georgia 31 4-10 3-7 0-0 2-3-5 1 3 2 0 0 11 at LSU 25 1-6 0-4 0-0 2-3-5 1 1 0 0 0 2 at Auburn 30 2-5 1-4 1-2 0-2-2 1 1 0 0 0 0 6 vs. Ole Miss DNP at Mizzou 21 0-3 0-1 0-0 1-0-1 4 0 1 0 0 0 vs. USC 26 2-7 2-7 0-0 2-1-3 1 0 0 0 0 6 vs. Vandy at Georgia at Arkansas vs. Florida vs. Miss. St. at USC	vs. Arizona St.	33*	2-7	2-6	0-0	0-1-1	3	3	2	0	1	6
at Duke 32 2-8 1-5 0-0 0-4-4 1 1 1 1 0 5 3 at Tennessee 15 0-3 0-2 0-0 0-2-2 2 0 0 0 0 0 0 0 0 0 vs. Mizzou 21 1-5 1-5 0-0 2-0-2 2 0 0 0 0 0 0 3 vs. TAMU 22 0-3 0-2 0-0 1-1-2 0 1 0 0 0 0 0 at Alabama 30 3-7 3-6 0-2 2-4-6 1 0 1 0 1 0 1 9 vs. Georgia 31 4-10 3-7 0-0 2-3-5 1 3 2 0 0 11 at LSU 25 1-6 0-4 0-0 2-3-5 1 1 0 0 0 0 2 at Alaburn 30 2-5 1-4 1-2 0-2-2 1 1 0 0 0 0 6 vs. Ole Miss DNP at Mizzou 21 0-3 0-1 0-0 1-0-1 4 0 1 0 0 0 0 0 vs. USC 26 2-7 2-7 0-0 2-1-3 1 0 0 0 0 0 6 vs. Vandy at Georgia at Arkansas vs. Florida vs. Miss. St. at USC	vs. Radford	27	4-10	3-7	0-0	3-4-7	1	1	0	0	0	11
at Tennessee	vs. Washington St.	33	3-8	3-6	0-0	3-3-6	2	3	4	0	1	9
vs. Mizzou 21 1-5 1-5 0-0 2-0-2 2 0 0 0 0 0 3 vs. TAMU 22 0-3 0-2 0-0 1-1-2 0 1 0 0 0 0 at Alabama 30 3-7 3-6 0-2 2-4-6 1 0 1 0 1 0 1 9 vs. Georgia 31 4-10 3-7 0-0 2-3-5 1 3 2 0 0 11 at LSU 25 1-6 0-4 0-0 2-3-5 1 1 0 0 0 2 at Auburn 30 2-5 1-4 1-2 0-2-2 1 1 0 0 0 0 6 vs. Ole Miss DNP at Mizzou 21 0-3 0-1 0-0 1-0-1 4 0 1 0 0 0 vs. USC 26 2-7 2-7 0-0 2-1-3 1 0 0 0 0 6 vs. Vandy at Georgia at Arkansas vs. Florida vs. Miss. St. at USC	at Duke	32	2-8	1-5	0-0	0-4-4	1	1	1	0	5	3
vs. TAMU	at Tennessee	15	0-3	0-2	0-0	0-2-2	2	0	0	0	0	0
at Alabama 30 3-7 3-6 0-2 2-4-6 1 0 1 0 1 9 vs. Georgia 31 4-10 3-7 0-0 2-3-5 1 3 2 0 0 11 at LSU 25 1-6 0-4 0-0 2-3-5 1 1 0 0 0 2 at Auburn 30 2-5 1-4 1-2 0-2-2 1 1 0 0 0 0 6 vs. Ole Miss DNP at Mizzou 21 0-3 0-1 0-0 1-0-1 4 0 1 0 0 0 vs. USC 26 2-7 2-7 0-0 2-1-3 1 0 0 0 0 6 vs. Vandy at Georgia at Arkansas vs. Florida vs. Miss. St. at USC	vs. Mizzou	21	1-5	1-5	0-0	2-0-2	2	0	0	0	0	3
vs. Georgia 31 4-10 3-7 0-0 2-3-5 1 3 2 0 0 11 at LSU 25 1-6 0-4 0-0 2-3-5 1 1 0 0 0 2 at Auburn 30 2-5 1-4 1-2 0-2-2 1 1 0 0 0 0 6 vs. Ole Miss DNP at Mizzou 21 0-3 0-1 0-0 1-0-1 4 0 1 0 0 0 vs. USC 26 2-7 2-7 0-0 2-1-3 1 0 0 0 0 6 vs. Vandy at Georgia at Arkansas vs. Florida vs. Miss. St. at USC	vs. TAMU	22	0-3	0-2	0-0	1-1-2	0	1	0	0	0	0
at LSU 25 1-6 0-4 0-0 2-3-5 1 1 1 0 0 2 at Auburn 30 2-5 1-4 1-2 0-2-2 1 1 0 0 0 6 vs. Ole Miss DNP at Mizzou 21 0-3 0-1 0-0 1-0-1 4 0 1 0 0 0 vs. USC 26 2-7 2-7 0-0 2-1-3 1 0 0 0 0 6 vs. Vandy at Georgia at Arkansas vs. Florida vs. Miss. St. at USC	at Alabama	30	3-7	3-6	0-2	2-4-6	1	0	1	0	1	9
at Auburn 30 2-5 1-4 1-2 0-2-2 1 1 0 0 0 6 vs. Ole Miss DNP at Mizzou 21 0-3 0-1 0-0 1-0-1 4 0 1 0 0 0 6 vs. USC 26 2-7 2-7 0-0 2-1-3 1 0 0 0 0 6 vs. Vandy at Georgia at Arkansas vs. Florida vs. Miss. St. at USC	vs. Georgia	31	4-10	3-7	0-0	2-3-5	1	3	2	0	0	11
vs. Ole Miss DNP at Mizzou 21 0-3 0-1 0-0 1-0-1 4 0 1 0 0 0 vs. USC 26 2-7 2-7 0-0 2-1-3 1 0 0 0 0 6 vs. Vandy at Georgia at Arkansas vs. Florida vs. Miss. St. at USC	at LSU	25	1-6	0-4	0-0	2-3-5	1	1	1	0	0	2
at Mizzou 21 0-3 0-1 0-0 1-0-1 4 0 1 0 0 0 0 vs. USC 26 2-7 2-7 0-0 2-1-3 1 0 0 0 0 6 vs. Vandy at Georgia at Arkansas vs. Florida vs. Miss. St. at USC	at Auburn	30	2-5	1-4	1-2	0-2-2	1	1	0	0	0	6
vs. USC 26 2-7 2-7 0-0 2-1-3 1 0 0 0 0 6 vs. Vandy at Georgia at Arkansas vs. Florida vs. Miss. St. at USC	vs. Ole Miss	DNP										
vs. Vandy at Georgia at Arkansas vs. Florida vs. Miss. St. at USC	at Mizzou	21	0-3	0-1	0-0	1-0-1	4	0	1	0	0	0
at Georgia at Arkansas vs. Florida vs. Miss. St. at USC	vs. USC	26	2-7	2-7	0-0	2-1-3	1	0	0	0	0	6
at Arkansas vs. Florida vs. Miss. St. at USC	vs. Vandy											
vs. Florida vs. Miss. St. at USC	at Georgia											
vs. Miss. St. at USC	at Arkansas											
at USC	vs. Florida											
	vs. Miss. St.											
* Started game	at USC											
	* Started game											

2016-17 Season Highs

POINTS:	20 vs. New Hampshire, 11/17/16
FGM:	6 vs. New Hampshire, 11/17/16
FGA:	10, 3x, last vs. Georgia, 01/15/17
FTM:	3, twice, last vs. Samford, 11/27/16
FTA:	4 vs. Samford, 11/27/16
3FGM:	6 vs. New Hampshire, 11/17/16
3FGA:	8 vs. New Hampshire, 11/17/16
O-REBOUNDS:	3, 3x, last vs. Washington St., 12/21/16
D-REBOUNDS:	5 vs. Morehead State, 11/23/16
TOTAL REBOUNDS:	7, 3x, last vs. Radford, 12/18/16
Assists:	4 vs. New Hampshire, 11/17/16
BLOCKS:	1, twice, last vs. Oklahoma, 12/01/16
STEALS:	5 at Duke, 12/29/16
MINUTES:	45 at Louisville, 12/04/16

Career Highs

POINTS:	23 vs. UCF, 03/06/15
FGM:	6, twice, last vs. New Hampshire, 11/17/16
FGA:	12, vs. USF, 02/07/15
FTM:	5, twice, last vs. UCF, 03/06/15
FTA:	6 vs. UCF, 03/06/15
3FGM:	6, twice, last vs. New Hampshire, 11/17/16
3FGA:	12 vs. USF, 02/07/15
O-REBOUNDS:	3, 3x, last vs. Washington St., 12/21/16
D-REBOUNDS:	5, twice, last vs. Morehead State, 11/23/16
TOTAL REBOUN	DS: 7, 3x, last vs. Radford, 12/18/16
Assists:	4 vs. New Hampshire, 11/17/16
BLOCKS:	1, 7x, last vs. Oklahoma, 12/01/16
STEALS:	5 at Duke, 12/29/16
MINUTES:	45 at Louisville, 12/04/16

Extras

Scored 10+ Points Scored 15+ Points Scored 20+ Points Made 3+ 3FG Double-figure Rebounds Double-doubles 3+ Assists 2+ Steals Led UK in Scoring Led UK in Rebounds Led UK in Steals Led UK in Steals Led UK in Steals Led UK in Blocks	16-17 5 1 4 - - 5 2 1 - 2 3 1	Career 14 3 2 9 10 3 1 - 2 3 1
---	---	--------------------------------

Makenzie Cann's Career Stats

Year	GP-GS MIN	FG-FGA	PCT	3FG-FGA	PCT	FT-FTA	PCT	OFF-DEF	TOT-AVG	PF-FO	Α	то	BLK	ST	PTS-AVG
2014-15*	31-1 710-22.9	66-191	.346	51-139	.367	33-39	.846	8-50	58-1.9	36-0	37	21	5	11	216-7.0
2015-16						DI	NP-Transfe	er							
2016-17	22-3 631-28.7	50-144	.347	34-106	.321	12-19	.632	29-53	82-3.7	26-0	30	22	2	15	146-6.6
TOTAL	53-4 1341-25.3	116-335	.346	85-245	.347	45-58	.776	37-103	140-2.6	62-0	67	43	7	26	362-6.8
* at Cincinn	nati														

24

Taylor Murray • 5-6 • Guard • Sophomore

ODENTON, MD. (ANNAPOLIS AREA CHRISTIAN)



2016-17 (Sophomore)

- Posted her second career double-double at Missouri on Monday with 18 points and a career-high tying 13 rebounds, including a career-high eight offensive boards.
- Dished out a career-high eight assists against Ole Miss.
- Recorded her first career double-double against LSU on Jan. 19 with 11 points and a career-high 13 rebounds to lead UK in rebounds, assists and blocks in the game.
- In the SEC opener at Tennessee, she set a career-high in scoring for the third time this season with 23 points, also becoming the second player on the team to score 20+ points in multiple contests this season.
- In her first game back from injury, she posted a team-leading 18 points at Duke on Dec. 29 for her seventh double-figure scoring effort of the season.
- Posted a then-career-high 21 points on 7-of-14 shooting against No. 7 Louisville on Dec. 4, marking her first career game with 20+ points.
- Had a career night against Morehead State on Nov. 23, scoring a then-career-high 18 points and eight rebounds.
- Is one of four Kentucky players averaging double-digit scoring (12.2).
- Has emerged as a more confident leader as the season has progressed.
- Is second on the team in assists this season with 68, adding 38 steals and only 32 turnovers.
- Is also second on the team in rebounding, averaging 5.4 per game.
- Earned her first career start against No. 14 Miami, in which she tallied eight points, three assists and three rebounds.

Murray's 2016-17 Game-by-Game Statistics													
Opponent	Min	FG-A	3PT-A	FT-A	O-D-T	PF	Α	то	BS	ST	PTS		
vs. Miami (Fla.)	26*	3-6	1-2	1-2	1-3-4	3	3	1	0	3	8		
vs. Albany	25*	1-4	0-1	2-2	0-3-3	2	3	3	0	1	4		
vs. New Hampshire	20*	2-4	0-1	2-2	0-3-3	0	2	1	0	1	6		
at Colorado	34*	6-10	1-2	1-2	1-5-6	2	2	1	0	0	14		
vs. MSU	27*	8-13	2-5	0-0	0-8-8	1	2	1	0	2	18		
vs. Samford	33*	5-7	0-1	5-7	1-4-5	2	1	0	0	0	15		
vs. Oklahoma	37*	1-8	0-1	7-8	3-3-6	1	3	1	0	3	9		
at Louisville	44*	7-14	0-3	7-10	0-5-5	4	1	1	0	1	21		
vs. MTSU	34*	6-12	0-1	4-4	4-3-7	1	3	2	0	3	16		
vs. Arizona St.	40*	8-13	0-1	0-1	2-2-4	1	4	3	0	0	16		
vs. Radford	С	NP - Inju	ry										
vs. Washington St.	С	NP - Inju	ry										
at Duke	37*	6-15	2-2	4-4	3-1-4	1	1	2	0	1	18		
at Tennessee	38*	8-11	0-0	7-8	1-5-6	1	2	0	0	2	23		
vs. Mizzou	31*	2-4	2-2	1-2	0-3-3	2	2	1	0	0	7		
vs. TAMU	29*	4-9	0-2	3-3	1-3-4	4	5	0	0	1	11		
at Alabama	30*	2-5	0-2	0-0	1-3-4	2	4	2	0	4	4		
vs. Georgia	23*	4-8	0-1	6-6	1-2-3	2	3	0	0	1	14		
at LSU	37*	3-8	0-3	3-4	2-11-13	0	5	2	1	3	11		
at Auburn	36*	5-11	0-1	4-6	1-2-3	2	5	0	0	3	14		
vs. Ole Miss	32*	4-9	0-1	0-0	1-4-5	1	8	3	0	4	8		
at Mizzou	38*	4-10	0-1	10-10	8-5-13	3	4	3	0	3	18		
vs. USC	38*	1-4	0-0	0-0	2-2-4	2	5	3	0	2	2		
vs. Vandy													
at Georgia													
at Arkansas													
vs. Florida													
vs. Miss. St.													
at USC													
* Started game													

2016-17 Season Highs

POINTS:	23 at Tennessee, 01/01/17
FGM:	8, 3x, last at Tennessee, 01/01/17
FGA:	15 at Duke, 12/29/16
FTM:	10 at Missouri, 01/30/17
FTA:	10, twice, last at Missouri, 01/30/17
3FGM:	2, 3x, last vs. Missouri, 01/05/17
3FGA:	5 vs. Morehead State, 11/23/16
O-REBOUNDS:	8 at Missouri, 01/30/17
D-REBOUNDS:	11 at LSU, 01/19/17
TOTAL REBOUNDS:	13, twice, last at Missouri, 01/30/17
Assists:	8 vs. Ole Miss, 01/26/17
BLOCKS:	1 at LSU, 01/19/17
STEALS:	4, twice, last vs. Ole Miss, 01/26/17
MINUTES:	44 at Louisville, 12/04/16

Career Highs

POINTS:	23 at Tennessee, 01/01/17
FGM:	8, 3x, last at Tennessee, 01/01/17
FGA:	15 at Duke, 12/29/16
FTM:	10 at Missouri, 01/30/17
FTA:	10, twice, last at Missouri, 01/30/17
3FGM:	2, 5x, last vs. Missouri, 01/05/17
3FGA:	6 vs. Morehead State 11/18/15
O-REBOUNDS:	8 at Missouri, 01/30/17
D-REBOUNDS:	11 at LSU, 01/19/17
TOTAL REBOUNDS:	13, twice, last at Missouri, 01/30/17
Assists:	8 vs. Ole Miss, 01/26/17
BLOCKS:	1, twice, last at LSU, 01/19/17
STEALS:	6 vs. Auburn 01/17/16
MINUTES:	44 at Louisville, 12/04/16

Extras

	16-17	Career
Scored 10+ Points	13	23
Scored 15+ Points	8	8
Scored 20+ Points	2	2
Double-Doubles	2	2
Made 3+ 3FG	-	-
Double-figure Rebounds	2	2
5+ Assists	5	7
3+ Steals	8	17
Led UK in Scoring	5	6
Led UK in Rebounds	3	3
Led UK in Assists	9	10
Led UK in Steals	10	25

Taylor Murray's Career Stats

Year	GP-GS MIN	FG-FGA	PCT	3FG-FGA	PCT	FT-FTA	PCT	OFF-DEF	TOT-AVG	PF-FO	Α	TO	BLK	ST	PTS-AVG
2015-16	33-0 757-22.9	81-185	.538	14-52	.269	50-60	.833	20-68	88-2.7	72-0	73	52	1	56	226-6.8
2016-17	21-21 689-32.8	91-185	.492	8-33	.242	67-81	.827	33-80	113-5.4	37-0	68	32	1	38	257-12.2
TOTAL	54-21 1446-26.8	172-370	.465	22-85	.259	117-141	.830	53-148	201-3.7	109-0	141	84	2	94	483-8.9

25

Makayla Epps • 5-10 • Guard • Senior

LEBANON, Ky. (MARION COUNTY HS)



2016-17 (Senior)

- Epps' 374 career assists ranks eighth in school history.
- Is a member of the Wooden Award Midseason Top 25 list, which was released on Jan.
 11 as well as preseason All-America by multiple outlets and on Nancy Lieberman Preseason Watch List
- Her 1,597 career points ranks 7th in UK history and needs just one point to tie for 6th.
- Leads the team in scoring with 17.0 points per game.
- Recorded her first double-double of the season against No. 7 Louisville with 22 points and 16 rebounds.
- Had a season-high scoring performance against No. 12 Oklahoma on Dec. 1, adding 30 points.
- Had a standout performance in the season opener, scoring a game-high 29 points in the victory over Miami.
- Took over late in the game against Miami, scoring 22 points in the second half and 18 in the fourth quarter alone.
- Leads the team in assists with 84.
- Has recorded the most 20+ point games on the team with nine, including the last three contests.
- Has led UK in scoring in 12 of 23 games this season.
- Earned SEC Player of the Week honors on Dec. 6 for her performances against No. 12 Oklahoma and No. 7 Louisville, in which she combined for 52 points, 19 rebounds and 11 assists.

Epps' 2016-17 Game-by-Game Statistics											
Opponent	Min	FG-A	3PT-A	FT-A	O-D-T	PF	Α	то	BS	ST	PTS
vs. Miami (Fla.)	37*	10-19	1-4	8-15	0-3-3	0	5	3	0	3	29
vs. Albany	26*	2-8	0-3	4-4	0-2-2	4	6	2	0	0	8
vs. New Hampshire	23*	6-12	1-4	1-1	0-2-2	1	5	0	0	3	14
at Colorado	37*	4-8	0-2	6-9	0-1-1	0	4	4	0	2	14
vs. MSU	29*	6-17	0-1	6-7	1-2-3	1	9	0	0	1	18
vs. Samford	29*	9-15	0-2	2-2	1-4-5	0	2	1	0	0	20
vs. Oklahoma	39*	12-19	1-2	5-6	0-3-3	2	5	3	1	2	30
at Louisville	45*	8-19	1-3	5-8	0-16-16	3	6	7	0	3	22
vs. MTSU	29*	6-11	0-0	1-1	0-3-3	2	3	3	0	0	13
vs. Arizona St.	41*	6-10	0-0	2-2	0-1-1	1	2	6	0	1	14
vs. Radford	31*	6-12	1-5	0-0	0-5-5	1	1	0	0	0	13
vs. Washington St.	38*	7-17	2-5	4-4	1-4-5	0	3	4	1	0	20
at Duke	38*	5-13	0-0	2-2	2-1-3	2	2	4	0	3	12
at Tennessee	39*	3-13	0-4	2-2	0-4-4	0	2	1	0	0	8
vs. Mizzou	40*	7-18	2-4	1-1	0-5-5	0	5	1	0	1	17
vs. TAMU	36*	9-19	0-2	3-3	2-2-4	3	2	2	0	0	20
at Alabama	38*	5-11	1-2	5-6	1-0-1	3	3	3	0	1	16
vs. Georgia	33*	5-8	2-3	1-2	0-2-2	0	6	2	0	0	13
at LSU	37*	4-8	0-2	1-2	1-5-6	0	1	3	0	1	9
at Auburn	39*	6-9	2-5	3-3	1-6-7	1	4	6	0	0	17
vs. Ole Miss	36*	8-12	2-3	2-4	1-3-4	1	6	2	0	1	20
at Mizzou	38*	8-15	2-4	2-4	1-3-4	4	1	2	0	0	20
vs. USC	36*	8-22	2-4	5-7	2-7-9	2	1	2	0	0	23
vs. Vandy											
at Georgia											
at Arkansas											
vs. Florida											
vs. Miss. St.											
at USC											
* Started game											

2016-17 Season Highs

30 vs. Oklahoma, 12/01/16
12 vs. Oklahoma, 12/01/16
22 vs. South Carolina, 02/02/17
8 vs. Miami, 11/11/16
15 vs. Miami, 11/11/16
2, 7x, last vs. South Carolina, 02/02/17
5, 3x, last at Auburn, 01/22/17
2, 3x, last vs. South Carolina, 02/02/17
16 at Louisville, 12/04/16
s: 16 at Louisville, 12/04/16
9 vs. Morehead State, 11/23/16
1, twice, last vs. Washington St., 12/21/16
3, 4x, last at Duke, 12/29/16
45 at Louisville, 12/04/16

Career Highs

POINTS:	42 vs. Mississippi State 2/12/15
FGM:	18 vs. Mississippi State 2/12/15
FGA:	30 vs. Mississippi State 2/12/15
FTM:	12 vs. Ole Miss 01/21/16
FTA:	15, twice, last vs. Miami, 11/11/16
3FGM:	3, 3x, last vs. UNC Asheville 03/19/16
3FGA:	6 vs. Morehead State 11/18/15
O-REBOUNDS:	4, 4x, last vs. Morehead State, 11/18/15
D-REBOUNDS:	16 at Louisville, 12/04/16
TOTAL REBOUNDS:	16 at Louisville, 12/04/16
Assists:	12 vs. Morehead State 11/18/15
BLOCKS:	1, 7x, last vs. Washington St., 12/21/16
STEALS:	4, thrice, last vs. Georgia 01/10/16
MINUTES:	45 at Louisville, 12/04/16

Extras

	16-17	Career
Scored 10+ Points	20	81
Scored 15+ Points	13	47
Scored 20+ Points	9	28
Double-Doubles	1	4
Triple-Doubles	-	1
Made 3+ 3FG	-	3
5+ Assists	9	30
4+ Rebounds	11	50
3+ Steals	4	21
Led UK in Scoring	12	40
Led UK in Rebounds	3	9
Led UK in Assists	13	47
Led UK in Steals	6	26

Makayla Epps' Career Stats

Year	GP-GS	MIN	FG-FGA	PCT	3FG-FGA	PCT	FT-FTA	PCT	OFF-DEF	TOT-AVG	PF-FO	Α	то	BLK	ST	PTS-AVG
2013-14	34-1	391-11.5	56-116	.483	12-41	.293	31-46	.674	10-37	47-1.4	32-0	46	21	0	11	155-4.6
2014-15	34-22	1102-32.4	184-414	.444	24-76	.316	114-165	.691	47-109	156-4.6	38-0	101	69	6	45	506-14.9
2015-16	32-32	1126-35.2	207-438	.473	26-92	.283	106-146	.726	39-115	154-4.8	40-0	143	77	4	41	546-17.1
2016-17	23-23	813-35.3	150-315	.476	20-64	.313	70-95	.737	14-90	104-4.5	31-0	84	61	2	22	390-17.0
TOTAL	123-78	3432-27.9	597-1283	.465	82-273	.300	321-452	.710	110-351	461-3.7	141-0	374	228	12	119	1597-13.0

^{*} Started game



Jaida Roper • 5-6 • Guard • Freshman

MEMPHIS, TENN. (HOUSTON HS)



2016-17 (Freshman)

- Tied her career-high seven points for the third time at Missouri on Monday.
- Made her first career 3-pointer against Missouri on Jan. 5.
- With Taylor Murray out due to injury against Radford on Dec. 18, Roper earned her first career start for the Wildcats in which she played a career-high 25 minutes to lead the team in assists with four and steals with two.
- Saw a then-career-high 21 minutes against New Hampshire where she earned her first basket of her career.
- Scored a career-high seven points against Middle Tennessee on Dec. 9, along with grabbing a career-high three boards.
- Led Kentucky in assists against New Hampshire with six.

POINTS:	7, 4x, last at Missouri, 01/30/17
FGM:	2, 5x, last at Missouri, 01/30/17
FGA:	7 vs. Missouri, 01/05/17
FTM:	3 vs. MTSU, 12/09/16
FTA:	4 vs. Morehead State, 11/23/16
3FGM:	1, 5x, last at Missouri, 01/30/17
3FGA:	3 vs. Missouri, 01/05/17
O-REBOUNDS:	3 at LSU, 01/19/17
D-REBOUNDS:	2, 3x, last vs. Georgia, 01/15/17
TOTAL REBOUNDS:	3, 4x, last at Missouri, 01/30/17
Assists:	6 vs. New Hampshire, 11/17/16
BLOCKS:	-
STEALS:	2 vs. Radford, 12/18/16
MINUTES:	25 vs. Radford, 12/18/16

2016-17 Season Highs

reer Highs
7, 4x, last at Missouri, 01/30/17
2, 5x, last at Missouri, 01/30/17
7 vs. Missouri, 01/05/17
3 vs. MTSU, 12/09/16
4 vs. Morehead State, 11/23/16
1, 5x, last at Missouri, 01/30/17
3 vs. Missouri, 01/05/17
3 at LSU, 01/19/17
2, 3x, last vs. Georgia, 01/15/17
3, 4x, last at Missouri, 01/30/17
6 vs. New Hampshire, 11/17/16
-
2 vs. Radford, 12/18/16
25 vs. Radford, 12/18/16

Extras									
	16-17	Career							
Scored 10+ Points	-	-							
Scored 15+ Points	-	-							
Scored 20+ Points	-	-							
Made 3+ 3FG	-	-							
Double-figure Rebounds	-	-							
Double-doubles	-	-							
3+ Assists	5	5							
2+ Steals	1	1							
Led UK in Scoring	-	-							
Led UK in Rebounds	-	-							
Led UK in Assists	3	3							
Led UK in Steals	1	1							
Led UK in Blocks	-	-							

Roper's 2016-17 Game-by-Game Statistics											
Opponent	Min	FG-A	3РТ-А	FT-A	O-D-T	PF	Α	то	BS	ST	PTS
vs. Miami (Fla.)	4	0-0	0-0	0-0	0-0-0	0	1	1	0	0	0
vs. Albany	14	0-2	0-0	0-0	0-0-0	1	1	1	0	1	0
vs. New Hampshire	21	1-5	0-0	0-0	0-1-1	0	6	1	0	0	2
at Colorado	10	1-3	0-1	2-2	0-1-1	2	0	3	0	0	4
vs. MSU	9	0-2	0-0	2-4	0-0-0	1	0	3	0	0	2
vs. Samford	4	0-0	0-0	0-0	0-0-0	1	0	0	0	0	0
vs. Oklahoma	2	0-0	0-0	0-0	0-0-0	0	0	0	0	0	0
at Louisville	DNP										
vs. MTSU	18	2-3	0-0	3-4	1-2-3	1	3	1	0	0	7
vs. Arizona St.	5	0-1	0-0	0-0	0-0-0	0	0	0	0	1	0
vs. Radford	25*	1-5	0-2	0-0	0-1-1	1	4	2	0	2	2
vs. Washington St.	16*	0-0	0-0	0-0	0-0-0	2	1	2	0	1	0
at Duke	6	1-2	0-1	0-0	0-0-0	1	0	0	0	1	2
at Tennessee	9	1-3	0-1	0-0	0-0-0	2	1	1	0	0	2
vs. Mizzou	21	2-7	1-3	0-0	1-2-3	1	2	1	0	0	5
vs. TAMU	11	1-3	0-1	0-0	1-0-1	0	0	2	0	1	2
at Alabama	16	1-6	0-2	0-0	1-1-2	2	1	0	0	0	2
vs. Georgia	24	2-4	1-1	2-2	0-2-2	2	4	1	0	0	7
at LSU	16	2-5	1-2	0-0	3-0-3	0	1	3	0	0	5
at Auburn	9	0-2	0-2	0-0	0-1-1	1	1	3	0	0	0
vs. Ole Miss	18	2-4	1-1	2-2	1-0-1	4	5	1	0	0	7
at Mizzou	16	2-4	1-2	2-2	2-1-3	2	0	0	0	1	7
vs. USC	13	0-1	0-1	1-2	0-1-1	1	1	1	0	1	1
vs. Vandy											
at Georgia											
at Arkansas											
vs. Florida											
vs. Miss. St.											
at USC											
* Started game											

* Started game

Jaida Roper's Career Stats

Year	GP-GS I	MIN	FG-FGA	PCT	3FG-FGA	PCT	FT-FTA	PCT	OFF-DEF	TOT-AVG	PF-FO	Α	TO	BLK	ST	PTS-AVG
2016-17	22-2 28	7-13.0	19-62	.306	5-20	.250	14-18	.778	10-13	23-1.0	25-0	32	27	0	9	57-2.6
TOTAL	22-2 28	7-13.0	19-62	.306	5-20	.250	14-18	.778	10-13	23-1.0	25-0	32	27	0	9	57-2.6



ALYSSA RICE • 6-3 • CENTER • JUNIOR

REYNOLDSBURG, OHIO (REYNOLDSBURG HS)



2016-17 (Junior)

- Tied her career-high scoring mark with 10 points against No. 4 South Carolina on Thursday.
- Led UK in blocks for the tenth time in her career when she had a career-high tying three blocks against Ole Miss.
- Posted a near double-double against Radford on Dec. 18 with nine points and nine boards to lead the team in rebounds for the first time in her career.
- Played a career-high 32 minutes against Tennessee in the SEC opener on Jan. 1.
- Is third on the team in rebounds with 103 total.
- Posted her first career double-digit scoring performance against New Hampshire, Nov. 17.
- Recorded a career-high five offensive boards against Radford.

Rice's 2016-17 Game-by-Game Statistics

• Has recorded the second-most blocks on the team with 17.

Opponent	Min	FG-A	3PT-A	FT-A	O-D-T	PF	Α	то	BS	ST	PTS
vs. Miami (Fla.)	19*	2-4	0-0	0-0	1-2-3	2	0	0	0	0	4
vs. Albany	19*	2-3	0-0	4-8	4-3-7	4	2	2	1	0	8
vs. New Hampshire	26*	5-9	0-0	0-0	2-5-7	1	0	2	0	0	10
at Colorado	21*	3-8	0-0	0-0	2-2-4	2	2	1	0	0	6
vs. MSU	26*	1-6	0-0	0-0	3-3-6	1	1	2	2	0	2
vs. Samford	21*	1-3	0-0	0-0	0-5-5	3	0	2	2	0	2
vs. Oklahoma	14*	0-0	0-0	0-0	0-4-4	3	2	0	0	1	0
at Louisville	26	0-1	0-0	0-0	3-2-5	4	0	1	1	2	0
vs. MTSU	14	2-8	0-0	0-0	4-2-6	2	0	1	1	0	4
vs. Arizona St.	17	0-1	0-0	0-0	0-2-2	3	1	0	0	0	0
vs. Radford	27*	3-10	0-0	3-6	5-4-9	3	3	1	2	0	9
vs. Washington St.	23*	1-2	0-0	0-0	2-6-8	3	1	1	0	1	2
at Duke	20*	0-3	0-0	2-6	3-2-5	4	1	5	1	0	2
at Tennessee	32*	3-7	0-0	0-0	4-3-7	4	1	0	0	1	6
vs. Mizzou	27*	2-5	0-0	0-0	1-3-4	1	2	0	1	1	4
vs. TAMU	24*	2-2	0-0	0-0	0-4-4	5	0	2	2	0	4
at Alabama	22*	1-5	0-0	1-2	1-0-1	2	2	1	0	1	3
vs. Georgia	18*	2-4	0-0	2-4	1-1-2	5	0	1	0	2	6
at LSU	18*	0-2	0-0	0-0	0-2-2	3	0	1	0	0	0
at Auburn	17*	1-1	0-0	0-0	1-0-1	1	0	1	1	0	2
vs. Ole Miss	23*	2-3	0-0	3-6	3-5-8	4	1	2	3	0	7
at Mizzou	21*	0-1	0-0	0-2	1-0-1	4	0	1	0	0	0
vs. USC	22*	3-5	0-0	4-5	2-0-2	3	0	1	0	0	10
vs. Vandy											
at Georgia											
at Arkansas											
vs. Florida											
vs. Miss. St.											
at USC											

2016-17 Season Highs

POINTS:	10, twice, last vs. South Carolina, 02/02/17
FGM:	5 vs. New Hampshire, 11/17/16
FGA:	10 vs. Radford, 12/18/16
FTM:	4, twice, last vs. South Carolina, 02/02/17
FTA:	8 vs. Albany, 11/12/16
3FGM:	-
3FGA:	
O-REBOUNDS:	5 vs. Radford, 12/18/16
D-REBOUNDS:	6 vs. Washington St., 12/21/16
TOTAL REBOUN	ps: 9 vs. Radford, 12/18/16
Assists:	3 vs. Radford, 12/18/16
Вьоскя:	3 vs. Ole Miss, 01/26/17
STEALS:	2, twice, last vs. Georgia, 01/15/17
MINUTES:	32 at Tennessee, 01/01/17

Career Highs

POINTS:	10, twice, last vs. South Carolina, 02/02/17
FGM:	5 vs. New Hampshire, 11/17/16
FGA:	10 vs. Radford, 12/18/16
FTM:	4, twice, last vs. South Carolina, 02/02/17
FTA:	8 vs. Albany, 11/12/16
3FGM:	-
3FGA:	2 vs. Morehead State, 11/19/14
O-REBOUNDS:	5 vs. Radford, 12/18/16
D-REBOUNDS:	7, 3x, last vs. New Hampshire, 11/17/16
TOTAL REBOUND	os: 9, twice, last vs. Radford, 12/18/16
Assists:	3 vs. Radford, 12/18/16
BLOCKS:	3, twice, last vs. Ole Miss, 01/26/17
STEALS:	2, 3x, last vs. Georgia, 01/15/17
MINUTES:	32 at Tennessee, 01/01/17

Extras

	16-17	Career
Scored 10+ Points	2	2
Scored 15+ Points	-	-
Scored 20+ Points	-	-
Made 3+ 3FG	-	-
Double-figure Rebounds	-	-
Double-doubles	-	-
3+ Assists	1	1
2+ Steals	-	1
Led UK in Scoring	-	-
Led UK in Rebounds	2	2
Led UK in Assists	-	-
Led UK in Steals	2	11
Led UK in Blocks	9	10

Alyssa Rice's Career Stats

Year	GP-GS	MIN	FG-FGA	PCT	3FG-FGA	PCT	FT-FTA	PCT	OFF-DEF	TOT-AVG	PF-FO	Α	TO	BLK	ST	PTS-AVG
2014-15	34-11	484-14.2	32-89	.360	0-0	.000	36-57	.632	37-54	91-2.7	98-3	7	37	24	9	100-2.9
2015-16	26-2	246-9.5	22-50	.440	0-0	.000	18-32	.563	27-34	61-2.3	54-1	6	23	11	3	62-2.4
2016-17	23-20	497-21.6	36-93	.387	0-0	.000	19-39	.487	43-60	103-4.5	67-2	19	28	17	9	91-4.0
TOTAL	83-33	1227-14.8	90-232	.388	0-0	.000	73-128	.570	107-148	255-3.1	219-6	32	88	52	21	253-3.0



#19 KENTUCKY 78, UNION 60 - FINAL [EXH]

Nov. 3, 2016 • Lexington, Ky. (Memorial Coliseum)





UNION UNIVERSITY 60

## Player FG-FGA FG-FGA FT-FTA Off Def Tot PF TP A TO Bli	0	Min 31
		31
32 Lytle,Sara f 4-12 0-4 0-0 0 0 0 3 8 1 3 0	0	34
on Perkins, Jada g 3-6 2-4 0-0 1 3 4 1 8 6 4 0	2	32
o2 Smith, Jada g 2-10 1-3 0-0 0 2 2 5 5 2 1 (1	24
15 Bodiford, Chelsea g 6-11 3-7 0-0 0 4 4 1 15 2 3	0	37
03 Little,Anna Lea 0-1 0-1 0-0 0 0 0 0 0 0 0		6
11 Lewis, Megan 0-0 0-0 0-0 0 0 0 0 0 0 0 0		1
20 Montgomery, McKenna 0-0 0-0 0-0 0 0 0 0 0 0 0 0		1
21 Rechis, Tiffany 5-7 4-5 1-1 0 5 5 0 15 3 1 0	0	28
24 Lytle,Bethany 0-2 0-0 1-2 0 0 0 2 1 0 0 0	1	6
Team 1 2 3 2		
Totals 24-54 10-24 2-3 4 21 25 17 60 15 14	4 :	200

FG % 1st Half: 13-28 46.4% 2nd half: 11-26 42.3% Game: 24-54 44.4% 3FG % 1st Half: 6-12 50.0% 2nd half: 4-12 33.3% Game: 10-24 41.7% FT % 1st Half: 0-0 0.0% 2nd half: 2-3 66.7% Game: 2-3 66.7%

			Total	3-Ptr		Reb	oun	ds							
##	Player		FG-FGA	FG-FGA	FT-FTA	Off I	Def	Tot	PF	TP	Α	TO	Blk	Stl	Min
13	Akhator, Evelyn	f	5-12	0-0	7-10	12	5	17	1	17	2	- 1	3	2	34
45	Rice, Alyssa	c	0-5	0-0	5-6	6	4	10	1	5	0	2	- 1	0	28
04	Morris, Maci	g	4-11	0-4	0-2	0	3	3	0	8	2	- 1	0	3	34
24	Murray, Taylor	g	2-5	0-2	0-0	3	1	4	1	4	7	2	0	1	27
25	Epps, Makayla	g	12-24	6-9	1-1	1	4	5	1	31	4	0	0	1	33
15	Hardin, Jessica		1-5	1-4	0-0	0	0	0	1	3	0	- 1	0	0	10
21	Poffenberger, Paige		0-0	0-0	0-0	0	0	0	0	0	0	0	0	0	1
22	Cann, Makenzie		3-6	3-5	1-2	1	3	4	0	10	0	0	0	0	18
32	Roper, Jaida		0-3	0-1	0-0	1	1	2	0	0	4	- 1	0	1	15
	Team					1	4	5							
	Totals		27-71	10-25	14-21	25	25	50	5	78	19	8	4	8	200
3F	G % 1st Half: 18-37 48.6% G % 1st Half: 8-14 57.1% T % 1st Half: 5-7 71.4%	2nc	half: 2	34 26.5 11 18.2 14 64.3	% Gan	ne: 1	7-71 0-25 4-21	40	.0% .0% .7%						Deadball Sebounds 5,1

Officials: Dee Kantner, Kylie Galloway, Chaney Muench Technical fouls: UNION UNIVERSITY-None. Kentucky-None Attendance: 1339

Score by periods	1st	2nd	3rd	4th	Total		In	Off	2nd	Fast	
UNION UNIVERSITY	13	19	7	21	60	Points	Paint	T/O	Chance	Break	Be
Kentucky	25	24	14	15	78	UU UK	24	17	28	8	

Last FG - UU 4th-00:59, UK 4th-02:05. Largest lead - UU None, UK by 24 3rd-01:19. UU led for 00:00. UK led for 38:59. Game was tied for 00:35.

Score tied - 0 times. Lead changed - 0 times

Notables: Kentucky opened the game with an 11-0 run, including back-to-back 3s by Makayla Epps forcing a Union timeout ... In the first half alone, Kentucky hit eight 3-pointers, something the Wildcats only accomplished in four games last year let alone in a half. UK's season high for 3s last year was 11 against Colorado on Nov. 22, 2015 ... Epps paced all scorers with 31 points. She also added five rebounds and four assists.

#19 KENTUCKY 70, ALBANY 46 - FINAL

Nov. 12, 2016 • Lexington, Ky. (Memorial Coliseum)



fficial Basketball Box Score -- Game Totals -- Final Statistics **ALBANY vs Kentucky** 11/12/16 7:02 pm at Memorial Coliseum, Lexington, KY



		Total	. 3-Ptr		. Rel	bour	nds							
22	Player	FG-FGA	FG-FGA	FT-FTA	Off	Def	Tot	PF	TP	Α	TO	Blk	Stl	Min
10	Hixson, Bailey	2-9	1-6	0-0	1	5	6	1	5	1	0	1	1	24
15	Fequiere, Jessica	2-6	1-2	0-0	1	0	- 1	2	5	0	1	0	0	22
33	Carter, Tiana-Jo	2-6	0-0	0-0	2	3	5	3	4	1	- 1	0	0	14
00	Trpcic,Mackenzie	1-4	1-3	1-2	0	2	2	1	4	1	2	0	0	26
12	Tate, Imani		1-5	0-0	5	1	6	3	9	4	5	0	1	33
03	Stokes,Khepera	2-9	0-2	0-0	0	1	- 1	2	4	0	- 1	0	0	16
13	Aiyalogbe,Bose	1-5	0-1	0-0	2	5	7	2	2	1	2	2	1	22
22	Forster, Heather	1-4	0-0	3-4	1	3	4	4	5	1	2	2	0	20
24	Schecter, Alexi	1-2	0-0	1-2	0	0	0	0	3	0	0	2	0	5
34	Edwards, Cassandra	1-3	0-0	3-4	1	0	- 1	3	5	0	1	0	0	18
	Team				3	4	7							
	Totals	17-67	4-19	8-12	16	24	40	21	46	9	15	7	3	200

FG % 1st Half: 8-37 21.6% 2nd half: 9-30 30.0% Game: 17-67 25.4% 3FG % 1st Half: 1-10 10.0% 2nd half: 3-9 33.3% Game: 4-19 21.1% FT% 1st Half: 2-2 10.00 2nd half: 6-10 60.0% Game: 8-12 66.7%

Kentucky 70 • 2-0

		. I Otal	3-1-11			boui	lus							
22	Player	FG-FGA	FG-FGA	FT-FTA	Off	Def	Tot	PF	TP	Α	TO	Blk	Stl	Min
13	Akhator, Evelyn f	10-15	0-0	8-8	1	12	13	3	28	0	0	4	1	29
45	Rice, Alyssa c	2-3	0-0	4-8	4	3	7	4	8	2	2	1	0	19
04	Morris, Maci g	3-11	2-6	0-0	1	3	4	1	8	2	2	1	2	35
24	Murray, Taylor g	1-4	0-1	2-2	0	3	3	2	4	3	3	0	1	25
25	Epps, Makayla g	2-8	0-3	4-4	0	2	2	4	8	6	2	0	0	26
00	Halsel, LaShae	0-0	0-0	0-0	0	0	0	0	0	0	0	0	0	1
15	Hardin, Jessica	2-8	2-4	0-1	2	3	5	3	6	0	- 1	0	1	21
20	Poffenberger, Paige	0-1	0-0	0-0	1	0	- 1	0	0	0	- 1	0	0	3
22	Cann, Makenzie	2-6	1-5	3-3	2	2	4	1	8	1	0	0	1	27
32	Roper, Jaida	0-2	0-0	0-0	0	0	0	1	0	1	- 1	0	1	14
	Team				2	3	5							
	Totals	22-58	5-19	21-26	13	31	44	19	70	15	12	6	7	200

Officials: Tina Napier, Gina Cross, Bruce Morris Technical fouls: ALBANY-None. Kentucky-None

Score by periods	1st	2nd	3rd	4th	Total		In	Off	2nd
ALBANY	11	8	15	12	46	Points ALRANY	Paint	T/O	Chance
Kentucky	19	17	17	17	70	UK	22 28	17	9

FG % 1st Half: 12-26 46.2% 2nd half: 10-32 31.3% Game: 22-58 37.9% 3FG % 1st Half: 3-11 27.3% 2nd half: 2-8 25.0% Game: 5-19 26.3% FT % 1st Half: 9-11 81.8% 2nd half: 12-15 80.0% Game: 21-26 80.8%

Last FG - ALBANYW 4th-00:01, UK 4th-03:31. Largest lead - ALBANYW by 2 1st-08:37, UK by 29 4th-04:02. ALBANYW led for 00:48. UK led for 37:02. Game was tied for 02:04.

Notables: After being tied 7-7 early, Kentucky went on a 10-0 run, sparked by 3-pointers from Maci Morris and Jessica Hardin, and Kentucky did not trail again ... Evelyn Akhator posted a career-high 28 points and her fourth consecutive double-double by adding a game-high 13 rebounds ... Akhator's 12 defensive rebounds also marked a career-high ... For the first time in the Matthew Mitchell era, Kentucky had a 28-point scorer in consecutive games.

#19 KENTUCKY 82, #14 MIAMI 66 - FINAL

Nov. 11, 2016 • Lexington, Ky. (Memorial Coliseum)

ницан размециан рох эсоге -- Game Fotals -- Final Statisti **MI AMI vs Kentucky** 11/11/16 7:02 pm at Memorial Coliseum, Lexington, KY



MIAMI 66 • 0-1

		Total	3-Ptr		Rel	oour	nds							
##	Player	FG-FGA	FG-FGA	FT-FTA	Off	Def	Tot	PF	TP	Α	TO	Blk	StI	Min
20	Keyona Hayes f	4-8	0-0	0-0	5	5	10	1	8	4	5	0	1	31
30	Erykah Davenport f	4-7	0-0	2-4	0	5	5	4	10	0	3	1	2	20
01	Laura Cornelius g	1-3	1-2	2-2	1	4	5	3	5	7	3	0	1	27
03	Jessica Thomas g	4-10	2-7	0-0	0	0	0	3	10	1	- 1	0	1	32
23	Adrienne Motley g	6-19	4-11	0-0	1	4	5	3	16	3	- 1	0	0	35
00	Keyanna Harris	2-4	0-1	0-0	2	1	3	2	4	0	3	0	0	17
04	Shaneese Bailey	0-1	0-1	0-0	0	2	2	2	0	0	- 1	0	0	7
05	Nigia Greene	4-8	3-7	0-0	0	0	0	0	11	0	0	0	0	17
12	Sarah Mortensen	0-1	0-1	0-0	0	0	0	0	0	1	0	0	0	5
21	Emese Hof	1-1	0-0	0-0	0	0	0	1	2	0	0	0	0	3
25	Khaila Prather	0-1	0-0	0-0	0	0	0	0	0	0	- 1	0	1	6
	Team				1	2	3							
	Totals	26-63	10-30	4-6	10	23	33	19	66	16	18	1	6	200
3FG	% 1st Half: 5-16 31.3% 2n	d half: 5	5-33 45.5 -14 35.7 2-4 50.0	7% Gan	ne: 1	6-63 0-30 4-6	33	.3% i.3% i.7%						Deadball tebound: 2,2

Kentucky 82 • 1-0

			Total	3-Ptr		Rel	oour	nds .							
##	Player		FG-FGA	FG-FGA	FT-FTA	Off	Def	Tot	PF	TP	Α	TO	Blk	StI	Min
13	Akhator, Evelyn	f	8-14	0-0	2-2	4	6	10	3	18	- 1	3	2	2	24
45	Rice, Alyssa	С	2-4	0-0	0-0	1	2	3	2	4	0	0	0	0	19
04	Morris, Maci	g	4-13	3-6	0-0	0	2	2	2	11	2	3	1	0	36
24	Murray, Taylor	g	3-6	1-2	1-2	1	3	4	3	8	3	- 1	0	3	26
25	Epps, Makayla	g	10-19	1-4	8-15	0	3	3	0	29	5	3	0	3	37
15	Hardin, Jessica		2-4	1-3	0-0	1	2	3	1	5	0	0	0	0	19
22	Cann, Makenzie		2-4	2-3	1-2	3	4	7	1	7	2	0	1	3	35
32	Roper, Jaida		0-0	0-0	0-0	0	0	0	0	0	1	- 1	0	0	4
	Team					2	5	7							
	Totals		31-64	8-18	12-21	12	27	39	12	82	14	11	4	11	200
FC	% 1st Half: 15-35 42.9%	2nd	half: 16	-29 55.2	% Gan	ne: 3	31-64	1 48	1.4%						Deadball

3FG % 1st Half: 4-11 36.4% 2nd half: 4-7 57.1% Game: 8-18 44.4% FT % 1st Half: 4-8 50.0% 2nd half: 8-13 61.5% Game: 12-21 57.1%

Officials: Lisa Mattingly, Ed Sidlasky, Luis Gonzalez Technical fouls: MIAMI-None. Kentucky-None. Attendance: 4471

Score by periods	1st	2nd	3rd	4th	Total		In	Off
MIAMI	13	16	22	15	66	Points	Paint	T/O
Kentucky	12	26	19	25	82	UM UK	28 32	13 15

Notables: Kentucky went on a 13-0 run to close the game as part of a 15-2 overall run in the fourth quarter ... Kentucky had 11 steals in the game, which was its most in a game since having 10 against Auburn on Jan. 17, 2016 ... Makayla Epps led all scorers with 29 points in the contest, 18 of which came in the fourth quarter ... Epps' 29 points are the most by a UK player in a regular season, non-conference home game since Dec. 7, 2010.

#15 KENTUCKY 92, NEW HAMPSHIRE 43 - FINAL

Nov. 17, 2016 • Lexington, Ky. (Memorial Coliseum)



NEW HAMPSHIRE vs Kentucky



N	EW HAMPSHIRE 43 • 0	-2													
			Total	3-Ptr		Reb	oun	ds							
#1	Player		FG-FGA	FG-FGA	FT-FTA	Off	Def	Tot	PF	TP	Α	TO	Blk	StI	Min
35	Fogarty, Kat	f	1-9	0-1	4-4	5	4	9	2	6	1	4	3	0	22
32	Pogue,Carlie	С	3-13	0-0	1-2	0	2	2	4	7	2	1	0	0	29
02	Lai,Brittni	g	3-14	1-5	1-2	0	3		0	8	2	2	1	0	29
10	Simpson, Aliza	g	2-7	1-4	0-0	2	3	5	2	5	0	2	0	0	27
12		g	1-3	1-2	0-0	0	4	4	0	3	1	2	0	0	19
11	Storey, Ashley		1-2	0-0	0-0	0	1	1	2	2	0	0	1	0	13
13	Sabino,Sam		1-2	1-1	0-0	0	1	1	0	3	2	0	0	0	10
21			0-1	0-1	0-0	1	2	3	0	0	0	0	0	0	7
25			0-3	0-3	0-0	0	0	0	1	0	1	0	0	0	14
33			2-5	2-4	0-0	1	1	2	2	6	0	1	0	0	14
50	Bassett-Smith, Morgan		1-3	0-0	1-2	1	1	2	1	3	0	2	0	0	16
_	Team					2	1	3							
	Totals		15-62	6-21	7-10	12	23	35	14	43	9	14	5	0	200
	G % 1st Half: 7-34 20.6%			-28 28.6			5-62		.2%						Deadball ebounds
	G % 1st Half: 3-12 25.0% FT % 1st Half: 3-4 75.0%			-9 33.3 -6 66.7			6-21 7-10		.6%					н	6,1

Kentucky 92 • 3-0

48	Player		FG-FGA	FG-FGA	FT-FTA	Off	Def	Tot	PF	TP	Α	TO	Blk	Stl	Min
13	Akhator, Evelyn	f	7-9	0-0	3-4	4	7	11	0	17	3	1	1	1	25
45	Rice, Alyssa	С	5-9	0-0	0-0	2	5	7	1	10	0	2	0	0	26
04	Morris, Maci	g	4-8	2-5	0-0	0	1	1	3	10	1	0	0	1	25
24	Murray, Taylor	g	2-4	0-1	2-2	0	3	3	0	6	2	1	0	1	20
25	Epps, Makayla	g	6-12	1-4	1-1	0	2	2	1	14	5	0	0	3	23
00	Halsel, LaShae		0-0	0-0	0-0	0	0	0	0	0	0	0	0	0	2
11	Potter, Rachel		0-1	0-1	0-0	0	0	0	1	0	0	0	0	0	2
15	Hardin, Jessica		4-7	3-5	0-0	0	0	0	3	11	1	0	0	0	18
20	Poffenberger, Paige		1-5	0-1	0-0	1	2	3	0	2	0	0	0	0	13
22	Cann, Makenzie		6-9	6-8	2-3	1	4	5	1	20	4	0	0	0	25
32	Roper, Jaida		1-5	0-0	0-0	0	1	1	0	2	6	1	0	0	21
	Team					2	4	6							
	Totals		36-69	12-25	8-10	10	29	39	10	92	22	5	1	6	200
													Deadball bebounds 1,3		

Total 3-Ptr

Notables: Kentucky has recorded seven 10-0 or more runs this season, and have not allowed an an opponent to go on a 10-0 or more run ... Propelled by Makenzie Cann's six 3-pointers, the Wildcats went 12-of-23 from beyond the arc ... Kentucky never trailed in the game ... UK committed only five turnovers in a single game for just the third time in the Matthew Mitchell era Kentucky had six player record double-digit scoring efforts for the first time since Dec. 28, 2015.

#15 KENTUCKY 69, COLORADO 79 - FINAL

Nov. 19, 2016 • Boulder, Colo.



Official Basketball Box Score – Game Totals – Final Statistics **Kentucky vs Colorado** 11/19/16*7*:02 pm MT at Boulder, Colo. (Coors Events Center)



Kentucky	69	٠	3-1

		Total	3-PIF		. Rei	DOUL	ias							
22	Player	FG-FGA	FG-FGA	FT-FTA	Off	Def	Tot	PF	TP	Α	TO	Blk	Stl	Min
13	Akhator, Evelyn r	5-9	0-0	2-6	7	7	14	3	12	1	4	1	0	34
45	Rice, Alyssa c	3-8	0-0	0-0	2	2	4	2	6	2	- 1	0	0	21
04	Morris, Maci g	5-11	3-6	1-2	1	3	4	2	14	2	2	1	1	34
24	Murray, Taylor g	6-10	1-2	1-2	1	5	6	2	14	2	- 1	0	0	34
25	Epps, Makayla g	4-8	0-2	6-9	0	1	- 1	0	14	4	4	0	2	37
15	Hardin, Jessica	0-2	0-2	0-0	1	1	2	0	0	0	1	0	0	6
22	Cann, Makenzie	2-6	1-4	0-0	0	3	3	2	5	1	1	0	2	24
32	Roper, Jaida	1-3	0-1	2-2	0	1	- 1	2	4	0	3	0	0	10
	Team				0	6	6							
	Totals	26-57	5-17	12-21	12	29	41	13	69	12	17	2	5	200

FG % 1st Half: 13-33 93.4% 2nd half: 13-24 54.2% Game: 26-57 45.6% 3fG % 1st Half: 3-9 33.3% 2nd half: 2-8 25.0% Game: 5-17 29.4% FT % 1st Half: 6-10 60.0% 2nd half: 6-11 54.5% Game: 12-21 57.1%

Colorado 79 • 3-0

	Total	3-Ptr		Rel	oour	nds							
	FG-FGA	FG-FGA	FT-FTA	Off	Def	Tot	PF	TP	Α	TO	Blk	Stl	Min
ſ	0-3	0-1	0-0	1	1	2	1	0	0	- 1	1	0	21
f	7-13	4-6	0-0	2	6	8	3	18	0	0	3	3	37
С	4-7	0-0	2-2	3	4	7	3	10	0	0	0	0	29
g	8-16	2-6	1-1	0	2	2	2	19	4	1	1	1	33
g	6-21	1-10	1-2	0	1	- 1	2	14	12	0	0	2	38
	2-6	0-0	1-1	1	2	3	1	5	1	3	0	1	16
	0-2	0-1	1-2	0	1	- 1	0	- 1	1	0	0	0	5
	2-4	0-2	0-0	3	3	6	4	4	1	1	0	3	13
	4-6	0-0	0-0	3	2	5	3	8	0	1	0	- 1	8
				4	0	4							
	33-78	7-26	6-8	17	22	39	19	79	19	7	5	11	200
2nd	half: 4	15 26.7	% Gan	ne:	7-26	26	.9%						Deadball tebounds
	f f c g g	FG-FGA r 0-3 r 7-13 c 4-7 g 8-16 g 6-21 2-6 0-2 2-4 4-6 33-78 3 2nd half: 19 2 2nd half: 44	FG-FGA FG-FGA r 0-3 0-1 r 7-13 4-6 c 4-7 0-0 g 8-16 2-6 g 6-21 1-10 g 6-21 1-10 2-6 0-0 0-2 0-1 2-4 0-2 4-6 0-0 33-78 7-26	FG-FGA FG-FGA FT-FTA T O-3 O-1 O-0 T 7-13 4-6 O-0 O-0 G 4-7 O-0 2-2 G 8-16 2-6 1-1 G C O-0 1-1 O-2 O-1 1-2 C C O-0 1-1 O-2 O-1 1-2 C C O-0 O	FG-FGA FC-FGA FT-FTA OFF 1	FG-FGA FG-FGA FT-FTA Off Def 1 0-3	FG-FGA FG-FGA FT-FTA Off Def Tet 1	FG-FGA FG-FGA FT-FTA Off Def Tot PF F O-3 O-1 O-0 1 1 2 1 7 7.13 4-6 O-0 2 6 8 3 6 4-7 O-0 2-2 3 4 7 3 3 6 4-7 O-0 2-2 3 4 7 3 3 6-21 1-10 1-2 O 1 1 2 2 9 6-21 1-10 1-2 O 1 1 2 2 4 O-0 O-1 1 1 0 2 2 4 O-0 O-0 3 2 5 3 4-6 O-0 O-0 3 2 5 3 4-6 O-0 O-0 3 2 5 3 3 6 4 O-0 O-0 3 2 5 3 3 O-1 3 3 6 4 O-0 O-0 3 2 5 3 3 O-1 3 3 O-1 3 O-1	FG-FGA FG-FGA FT-FTA Off Def Tot PF TP	FG-FGA FG-FGA FT-FTA Off Def Tot PF TP A	FG-FGA FG-FGA FT-FTA Off Def Tot PF TP A TO	FG-FGA FG-FGA FT-FTA Off Def Tot PF TP A TO BIK TO -3 O-1 O-1 T Z T O O T T T O O T T	FG-FGA FG-FGA FT-FTA Off Def Tot PF TP A TO BIK Stl 1 0-3

Officials: Brenda Pantoja (R), In'Fini Robinson, Benny Luna Technical fouls: Kentucky-None. Colorado-None. Attendance: 1507 Kentucky ranked No. 15 in AP poll, No. 19 in USA Today Coaches Poll

Score by periods	1st	2nd	3rd	4th	Total
Kentucky	12	23	16	18	69
Colorado	11	26	25	17	79

Last FG - UK 4th-00:39, COLO 4th-02:56. Largest lead - UK by 8 1st-03:27, COLO by 15 4th-07:22. UK led for 12:51, COLO led for 23:07. Game was tied for 03:50.

Notables: After Kentucky got off to an early 12-4 lead, the Buffaloes went on a 7-0 run to end the first quarter and the Wildcats led by just one point, 12-11 ... UK trailed at halftime for the first time this season, 37-35 ... Kentucky trailed by its largest deficit of the season, as Colorado took a 75-60 lead in the middle of the fourth quarter ... Kentucky had four players post double-digit scoring performances, with three earning 14 points for a team high.

6

#20 KENTUCKY 80, SAMFORD 57 - FINAL

Nov. 27, 2016 • Lexington, Ky. (Memorial Coliseum)



SAMFORD vs Kentucky



SAMFORD	57	٠	2-4	

			Total	3-Ptr		Ret	our	ıds							
22	Player		FG-FGA	FG-FGA	FT-FTA	Off	Def	Tot	PF	TP	Α	TO	Blk	Stl	Min
22	Riggins,Ellen	f	2-9	1-4	0-0	0	0	0	4	5	3	2	0	0	24
35	Fitzgerald, Samantha	f	2-4	1-1	0-0	0	4	4	2	5	0	1	0	0	28
05	Blevins, Kassidy	g	7-13	3-6	1-1	0	3	3	3	18	0	0	0	0	29
12	Brown, Charity	g	1-5	1-2	0-0	0	2	2	4	3	2	3	0	0	28
13	Stevens, Brittany	g	0-1	0-0	0-2	1	1	2	2	0	4	3	0	1	24
02	Nichols, Hannah		6-9	1-4	4-4	0	2	2	3	17	0	2	0	0	27
11	Serup,Paige		0-0	0-0	0-0	0	0	0	1	0	0	0	0	0	5
21	Allen, Katie		1-2	1-1	0-0	0	0	0	0	3	1	- 1	0	1	5
31	Williams, Cassidy		2-5	2-5	0-0	0	0	0	0	6	1	0	0	0	14
32	Crozier,Olivia		0-2	0-1	0-0	0	5	5	3	0	1	1	1	0	16
	Team					1	2	3							
	Totals		21-50	10-24	5-7	2	19	21	22	57	12	13	1	2	200
3FC	FG % 1st Half: 7-26 26.9% 2nd half: 14-24 58.3% Game: 21-50 42.0% Deadball 3FG % 1st Half: 3-11 27.3% 2nd half: 7-13 53.8% Game: 10-24 41.7% Rebounds FT% 1st Half: 0-2 0.0% 2nd half: 5-5 100.0 Game: 5-7 71.4% 1.1														

Kentucky 80 • 5-1

		lotai	3-Ptr		. Re	bour	nas							
##	Player	FG-FGA	FG-FGA	FT-FTA	Off	Def	Tot	PF	TP	Α	TO	Blk	Stl	Min
13	Akhator, Evelyn r	4-7	0-0	7-10	4	9	13	0	15	4	0	- 1	1	27
45	Rice, Alyssa c	1-3	0-0	0-0	0	5	5	3	2	0	2	2	0	21
04	Morris, Maci g	3-8	0-1	2-2	1	0	- 1	2	8	3	2	0	1	29
24	Murray, Taylor g	5-7	0-1	5-7	1	4	5	2	15	1	0	0	0	33
25	Epps, Makayla g	9-15	0-2	2-2	1	4	5	0	20	2	1	0	0	29
15	Hardin, Jessica	1-5	1-2	5-6	1	3	4	2	8	1	0	0	1	25
22	Cann, Makenzie	4-7	1-4	3-4	0	1	- 1	2	12	1	1	0	1	32
32	Roper, Jaida	0-0	0-0	0-0	0	0	0	1	0	0	0	0	0	4
	Team				1	- 1	2							
	Totals	27-52	2-10	24-31	9	27	36	12	80	12	6	3	4	200

FG % 1st Half: 15-30 50.0% 2nd half: 12-22 54.5% Game: 27-52 51.9% 3FG % 1st Half: 2-8 25.0% 2nd half: 0-2 0.0% Game: 2-10 20.0% FT % 1st Half: 9-11 81.8% 2nd half: 15-20 75.0% Game: 24-31 77.4%

Officials: Jennifer Rezac, Angelica Suffren, Eric Baker Technical fouls: SAMFORD-None. Kentucky-None. Attendance: 4569

Last FG - SAM 4th-00:02, UK 4th-02:19. Largest lead - SAM by 2 1st-09:17, UK by 29 3rd-05:29. SAM led for 00:49. UK led for 36:37. Game was tied for 02:34.

Notables: UK held Samford to five points in the second quarter, going on a 13-0 run to end the first half ... The Wildcats held Samford scoreless for 8:18 from the second to the third period ... Kentucky limited the Bulldogs to only 17 first-half points, its lowest opponent first-half total this season ... Six UK players tallied at least eight points in the contest, with four earning double-digit scoring totals showcasing a balanced attack.

#20 KENTUCKY 74, MOREHEAD STATE 47- FINAL

Nov. 23, 2016 • Lexington, Ky. (Memorial Coliseum)

Official Basketball Box Score – Game Totals – Final Statistics MOREHEAD STATE vs Kentucky Total 3-Ptr Rebounds | FG-FGA | FT-FTA | Off Def Tot | PF TP | A TO BIK S | FG-FGA | FT-FTA | Off Def Tot | PF TP | A TO BIK S | FG-FGA | FT-FTA | Off Def Tot | PF TP | A TO BIK S | FG-FGA | FT-FTA | Off Def Tot | PF TP | A TO BIK S | FG-FGA | FT-FGA | FT Player

STEELE, Shay
McKEE, Eriel
CROCKETT, Miranda
McQUEEN, Brianna
WELLS, Aaliyah
JACKSON, Breuna
CAMPBELL, Georgia BYRD, Katelyn TODD, Brooke TATE, KayK BESS, Kendall ST. LOUIS, Dominique FG % 1st Half: 7-28 25.0% 2nd half: 6-29 20.7% Game: 13-57 22.8% 3FG % 1st Half: 5-11 45.5% 2nd half: 3-9 33.3% Game: 8-20 40.0% FT % 1st Half: 0-0 0.0% 2nd half: 13-14 9.29% Game: 13-14 9.29% Kentucky 74 • 4-1

| Total 3-Ptr | Rebounds | FG-FGA | FG-FGA | FT-FA | F Player
Akhator, Evelyn
Rice, Alyssa
Morris, Maci
Murray, Taylor
Epps, Makayla
Halsel, LaShae
Hardin, Jessica
Poffenberger, Palge
Cann, Makenzie
Roper, Jaida
Team | G-FGA| FG-FGA| FT-FA| Off Def Tol| PF TP| AT | 15-10| O-0 | 1-2| 2 7 9 0 11 0 | 1 0 | 1 0 | 1 0 | 1 0 | 1 0 | 1 0 | 1 0 | 1 0 | 1 0 | 1 0 | 1 0 | 1 0 | 1 0 | 1 0 | 1 0 | 1 0 | 1 0 | 1 0 | 1 0 | 1 0 | 1 0 | 1 0 | 1 0 | 1 0 | 1 0 | 1 0 | 1 0 | 1 0 | 1 0 | 1 0 | 1 0 | 1 0 | 1 0 | 1 0 | 1 0 | 1 0 | 1 0 | 1 0 | 1 0 | 1 0 | 1 0 | 1 0 | 1 0 | 1 0 | 1 0 | 1 0 | 1 0 | 1 0 | 1 0 | 1 0 | 1 0 | 1 0 | 1 0 | 1 0 | 1 0 | 1 0 | 1 0 | 1 0 | 1 0 | 1 0 | 1 0 | 1 0 | 1 0 | 1 0 | 1 0 | 1 0 | 1 0 | 1 0 | 1 0 | 1 0 | 1 0 | 1 0 | 1 0 | 1 0 | 1 0 | 1 0 | 1 0 | 1 0 | 1 0 | 1 0 | 1 0 | 1 0 | 1 0 | 1 0 | 1 0 | 1 0 | 1 0 | 1 0 | 1 0 | 1 0 | 1 0 | 1 0 | 1 0 | 1 0 | 1 0 | 1 0 | 1 0 | 1 0 | 1 0 | 1 0 | 1 0 | 1 0 | 1 0 | 1 0 | 1 0 | 1 0 | 1 0 | 1 0 | 1 0 | 1 0 | 1 0 | 1 0 | 1 0 | 1 0 | 1 0 | 1 0 | 1 0 | 1 0 | 1 0 | 1 0 | 1 0 | 1 0 | 1 0 | 1 0 | 1 0 | 1 0 | 1 0 | 1 0 | 1 0 | 1 0 | 1 0 | 1 0 | 1 0 | 1 0 | 1 0 | 1 0 | 1 0 | 1 0 | 1 0 | 1 0 | 1 0 | 1 0 | 1 0 | 1 0 | 1 0 | 1 0 | 1 0 | 1 0 | 1 0 | 1 0 | 1 0 | 1 0 | 1 0 | 1 0 | 1 0 | 1 0 | 1 0 | 1 0 | 1 0 | 1 0 | 1 0 | 1 0 | 1 0 | 1 0 | 1 0 | 1 0 | 1 0 | 1 0 | 1 0 | 1 0 | 1 0 | 1 0 | 1 0 | 1 0 | 1 0 | 1 0 | 1 0 | 1 0 | 1 0 | 1 0 | 1 0 | 1 0 | 1 0 | 1 0 | 1 0 | 1 0 | 1 0 | 1 0 | 1 0 | 1 0 | 1 0 | 1 0 | 1 0 | 1 0 | 1 0 | 1 0 | 1 0 | 1 0 | 1 0 | 1 0 | 1 0 | 1 0 | 1 0 | 1 0 | 1 0 | 1 0 | 1 0 | 1 0 | 1 0 | 1 0 | 1 0 | 1 0 | 1 0 | 1 0 | 1 0 | 1 0 | 1 0 | 1 0 | 1 0 | 1 0 | 1 0 | 1 0 | 1 0 | 1 0 | 1 0 | 1 0 | 1 0 | 1 0 | 1 0 | 1 0 | 1 0 | 1 0 | 1 0 | 1 0 | 1 0 | 1 0 | 1 0 | 1 0 | 1 0 | 1 0 | 1 0 | 1 0 | 1 0 | 1 0 | 1 0 | 1 0 | 1 0 | 1 0 | 1 0 | 1 0 | 1 0 | 1 0 | 1 0 | 1 0 | 1 0 | 1 0 | 1 0 | 1 0 | 1 0 | 1 0 | 1 0 | 1 0 | 1 0 | 1 0 | 1 0 | 1 0 | 1 0 | 1 0 | 1 0 | 1 0 | 1 0 | 1 0 | 1 0 | 1 0 | 1 0 | 1 0 | 1 0 | 1 0 | 1 0 | 1 0 | 1 0 | 1 0 | 1 0 | 1 0 | 1 0 | 1 0 | 1 0 | 1 0 | 1 0 | 1 0 | 1 0 | 1 0 | 1 0 | 1 0 | 1 0 | 1 0 | 1 0 | 1 0 | 1 0 | 1 0 | 1 0 | 1 0 | 1 0 | 1 0 | 1 0 | 1 0 | 1 0 | 1 0 | 1 0 | 1 0 | 1 0 | 1 0 | 1 0 | 1 0 | 1 0 | 1 0 | 1 0 | 1 0 | 1 0 | 1 0 | 1 0 | 1 0 | 1 0 | 1 0 | 1 0 | 1 0 | 1 0 | 1 5 200

FG % 1st Half: 14-35 40.0% 2nd half: 16-35 45.7% Game: 30-70 42.9% 3FG % 1st Half: 3-9 33.3% 2nd half: 0-6 0.0% Game: 3-15 20.0% FT% 1st Half: 2-4 65.00% 2nd half: 9-11 81.8% Game: 11-15 73.3% Officials: Maj Forsberg, Rod Creech, Charlie Hust Technical fouls: MOREHEAD STATE-None. Kentucky-None Attendance: 4706

 1st
 2nd
 3rd
 4th
 Total

 17
 2
 17
 11
 47

 20
 13
 16
 25
 74
 | In Off 2nd Fast | Points Paint T/O Chance Break Bench | MORW 6 10 4 0 12 | UK 40 18 8 6 11

Notables: Kentucky went on an 11-0 run to start the game and never trailed in the contest ...

allowed in a quarter ... UK outscored the Eagles 40-6 in the paint ... This was the third time this season Kentucky has held an opponent to 20 points or less in a first half ... Kentucky limited MSU to five made two-point field goals, the fewest by an opponent since 11/29/15 vs. Jackson State.

MSU's two points scored in the second quarter tied Kentucky's program record for fewest points

#17 KENTUCKY 82, #12 OKLAHOMA 68 - FINAL

Dec. 1, 2016 • Lexington, Ky. (Memorial Coliseum)



etball Box Score – Game Totals – Three Sound OKLAHOMA vs Kentucky 12/01/16 7:0



OKLAHOMA 68 • 5-1

			Total	3-Ptr		Ret	oour	nds							
##	Player		FG-FGA	FG-FGA	FT-FTA	Off	Def	Tot	PF	TP	Α	TO	Blk	Stl	Min
00	Pierre-Louis, Vionise	С	6-11	0-0	3-7	6	7	13	4	15	1	3	0	0	25
02	Edwards, T'ona	g	1-5	0-0	1-2	1	1	2	1	3	4	2	1	0	24
10	Little, Peyton	g	7-15	5-12	0-0	0	2	2	1	19	1	2	2	0	37
23	Manning, Maddie	g	0-3	0-2	0-0	2	3	5	2	0	3	4	1	0	27
25	Carter, Gioya	g	7-12	4-7	0-0	3	1	4	3	18	4	1	0	1	30
21	Ortiz, Gabbi		0-4	0-4	1-2	0	1	- 1	3	1	5	2	0	1	16
24	Odimgbe, Ijeoma		0-1	0-0	0-2	0	2	2	1	0	1	1	1	0	12
32	Mulkey, Nancy		0-0	0-0	0-0	0	0	0	1	0	0	0	1	0	3
33	Dungee, Chelsea		4-10	2-5	2-2	0	4	4	2	12	0	2	0	0	26
	Team					1	1	2							
	Totals		25-61	11-30	7-15	13	22	35	18	68	19	17	6	2	200
1st	- FG %: 8-16 50.0% 2n 3FG %: 4-8 50.0% FT %: 0-2 0.0%	d: 6-15 4-9 3-6	40.0% 44.4% 50.0%	3rd: 6-16 1-5 3-5	37.5% 20.0% 60.0%	4th:	5-1 2-8 1-2	2	5.7% 5.0% 0.0%	Gam	e: 25- 11- 7-	30	41.0% 36.7% 46.7%		Deadball Sebounds 4,1

Kentucky 82 · 6-1

			Total	3-PIF		Rei	boun	ius .							
##	Player		FG-FGA	FG-FGA	FT-FTA	Off	Def	Tot	PF	TP	Α	TO	Blk	Stl	Min
13	Akhator, Evelyn	f	5-8	0-0	1-2	1	5	6	3	11	1	2	0	2	19
45	Rice, Alyssa	c	0-0	0-0	0-0	0	4	4	3	0	2	0	0	1	14
04	Morris, Maci	g	6-12	3-5	4-4	1	7	8	3	19	1	3	0	1	36
24	Murray, Taylor	g	1-8	0-1	7-8	3	3	6	1	9	3	1	0	3	37
25	Epps, Makayla	g	12-19	1-2	5-6	0	3	3	2	30	5	3	1	2	38
15	Hardin, Jessica		1-5	1-3	0-0	0	1	1	0	3	1	0	0	0	16
22	Cann, Makenzie		4-7	2-5	0-0	1	3	4	0	10	3	2	1	0	38
32	Roper, Jaida		0-0	0-0	0-0	0	0	0	0	0	0	0	0	0	2
	Team					2	0	2							
	Totals		29-59	7-16	17-20	8	26	34	12	82	16	11	2	9	200
1st	- FG %: 8-17 47.1% 3FG %: 0-3 0.0% FT %: 3.4 75.0%	2nd: 6-13 4-8	46.2% 50.0%	3rd: 8-16 2-3 8-8	50.0% 66.7% 100.0%	4th	7-1: 1-2 4-6	51	3.8% 0.0% 6.7%	Gam	2: 29- 7-	16	19.2% 13.8%		Deadball ebounds

Officials: Beverly Roberts, Brian Hall, Kevin Pethtel Technical fouls: OKLAHOMA-None. Kentucky-None.

 Score by periods
 1st
 2nd
 3rd
 4th
 Total

 OKLAHOMA
 20
 19
 16
 13
 68

 Kentucky
 19
 18
 26
 19
 82

Off 2nd Fast T/O Chance Break 9 8 0 18 8 0

Last FG - OU 4th-01:10, UK 4th-02:59. Largest lead - OU by 3 2nd-09:10, UK by 18 4th-03:43. OU led for 03:26. UK led for 34:22. Game was tied for 02:12.

Notables: The game featured Kentucky's largest margin of victory against a non-conference opponent ranked in the Top 12 of the AP Poll at home since defeating No. 6 Old Dominion 80-66 on Feb. 5, 1983 ... Makayla Epps became the first UK player in the Matthew Mitchell era to score at least 30 points against a ranked non-conference opponent inside Memorial Coliseum ... UK's 17-of-20 (min. 20) free-throw shooting percentage in Memorial since 12/30/12 (Marist).

9

#19 KENTUCKY 67, #7 LOUISVILLE 69 - FINAL- OT

Dec. 4, 2016 • Louisville, Ky.



Kentucky vs LOUI SVILLE
12/4/16 2:02PM at KFC Yum! Center, Louisville, KY



Kentucky 6	7 • 6-2														
			Total	3-Ptr		Rel	boun	ds							
## Player			FG-FGA	FG-FGA	FT-FTA	Off	Def	Tot	PF	TP	Α	TO	Blk	Stl	Min
13 Akhator,	Evelyn	f	4-6	0-0	0-0	2	3	5	5	8	1	4	0	1	19
04 Morris, N	laci	g	3-9	2-4	2-2	0	3	3	3	10	0	3	1	0	42
22 Cann, Ma	kenzie	g	1-7	1-6	0-0	1	3	4	3	3	1	3	0	1	45
24 Murray,	Taylor	g	7-14	0-3	7-10	0	5	5	4	21	1	- 1	0	1	44
25 Epps, Ma	kayla	g	8-19	1-3	5-8	0	16	16	3	22	6	7	0	3	45
15 Hardin,	essica		1-1	1-1	0-0	0	0	0	1	3	0	0	0	0	4
45 Rice, Aly	ssa		0-1	0-0	0-0	3	2	5	4	0	0	- 1	1	2	26
Team						2	0	2							
Totals			24-57	5-17	14-20	8	32	40	23	67	9	19	2	8	225
1st - FG %: 5-12 3FG %: 1-5 FT %: 0-2	41.7% 2nd: 20.0% 0.0%	6-14 1-3 2-2	42.9% 33.3% 100.0%	3rd: 5-10 1-3 6-8	50.0% 33.3% 75.0%	4th	4-14 1-4 4-5	2	8.6% 5.0% 0.0%	Game:	24- 5- 14-	17 :	42.1% 29.4% 70.0%		Deadball ebounds

LO	UISVILLE 69 • 7-2														
			Total	3-Ptr		Rel	ooun	ds							
##	Player		FG-FGA	FG-FGA	FT-FTA	Off	Def	Tot	PF	TP	Α	TO	Blk	Stl	Min
02	HINES-ALLEN, Myisha	f	13-22	0-1	0-2	3	2	5	5	26	0	5	2	0	27
04	MOORE, Mariya	f	1-10	1-9	5-8	5	4	9	2	8	8	3	0	0	44
13	WALTON, Cortnee	f	2-6	0-0	0-0	4	6	10	4	4	0	- 1	1	0	41
00	JACKSON, Briahanna	g	2-11	0-2	1-2	2	8	10	4	5	8	0	0	5	41
25	DURR, Asia	g	5-18	4-10	1-4	2	3	5	3	15	1	2	0	1	42
15	JOHNSON, Taylor		0-0	0-0	0-0	1	0	1	2	0	1	0	0	1	4
21	SHOOK, Kylee		1-2	1-1	1-2	1	- 1	2	1	4	0	0	0	0	8
23	JONES, Jazmine		3-5	0-0	1-2	3	- 1	4	1	7	1	0	0	1	15
40	JOHNSON, Ciera		0-0	0-0	0-0	0	- 1	1	0	0	0	0	0	0	3
	Team					0	2	2				- 1			
	Totals		27-74	6-23	9-20	21	28	49	22	69	19	12	3	8	225

1st -FG %: 8-18 44.4% 2nd: 5-13 38.5% 3rd: 5-21 23.8% 4th: 5-17 29.4% Game: 27-74 36.5% Deadball 3FG %: 2-7 28.6% 1-5 20.0% 1-5 20.0% 1-5 20.0% 6-23 26.1% Rebounds FT %: 0-0 0.0% 1-2 50.0% 1-2 50.0% 5.0% 1-2 50.0% 5.0% 1-2 50.

Officials: Eric Brewton, Wesley Dean, Pualani Spurlock Technical fouls: Kentucky-None. LOUI SVILLE-None. Attendance: 12245

Score by periods	1st	2nd	3rd	4th	OT	Total		In	Off	2nd	Fast	
Kentucky	11	15	17	13	11	67	Points	Paint	T/O	Chance	Break	Ben
LOUISVILLE	18	12	14	12	13	69	LOU	24 32	18	17	0	11

Last FG - UK OT-00:05, LOU OT-00:23. Largest lead - UK by 4 4th-03:56, LOU by 9 1st-01:47. UK led for 04:47. LOU led for 36:39. Game was tied for 03:34.

Notables: Kentucky took a four-point lead with 3:56 left in the game, but Louisville would tie it up to send the game to UK's first overtime contest of the season ... Kentucky committed a season-high 19 turnovers which UofL scored 18 points off of ... Makayla Epps recorded a career-high 16 rebounds to go along with 22 points for her first double-double of the season ... Taylor Murray also had a career-high scoring performance, adding 21 points for the Blue and White.

Last FG - MT 4th-01:53, UK 4th-01:25. Largest lead - MT by 7 2nd-07:34, UK by 13 4th-07:06. MT led for 10:26. UK led for 25:31. Game was tied for 04:03.

#15 KENTUCKY 61, MTSU 48 - FINAL

Dec. 9, 2016 • Lexington, Ky. (Memorial Coliseum)





			Basketball							S				6	44.
			MIDDLE											7	W
	() ()	12/9/16	7:02 PM a	I MEMORI	AL COLIS	EUM -	LEXII	NGIO	JN, KY						_
MID	DLE TENNESSEE	48 • 2	-4												
			Total	3-Ptr		Reb	ound	ds .							
ss F	Player		FG-FGA	FG-FGA	FT-FTA	Off	Def '	Tot	PF	TP	Α	TO	Blk	Stl	Min
00 J	IOHNSON, Alex	f	8-18	0-0	3-4	2	2	4	3	19	1	0	1	1	38
23 L	YON, Gabby	f	0-1	0-0	0-0	1	2	3	5	0	0	0	1	1	18
	SISSOM, Abbey	g	2-10	1-5	2-2	1	5	6	1	7	4	6	0	0	38
	LOURO, Jess	g	0-3	0-3	0-0	0	3	3	3	0	0	1	0	0	17
	PETTY, Ty	g	5-12	5-10	2-2	0	0	0	2	17	6	3	0	1	40
	ALLISON, Kyla		1-1	0-0	0-0	0	0	0	0	2	0	0	0	0	12
	COLLIER, Katie		0-1	0-1	0-0 1-2	1	1	2	1 2	0	0	1	0	0	13
	REUTER, Rebecca		1-2	0-0	0-0	0	0	0	1	2	0	0	0	2	7
	SAVAGE, Charity Team		1-2	0-0	0-0	2	2	4		-1	U	U	U	ᅦ	,
	Totals		17-49	6-19	8-10	7			18	48	12	14	2	5	200
	FG %: 7-15 46.7%	2nd: 5-11	45.5%	3rd: 4-12	33.3%		1-11		.1%	Game		40 7	4.7%		eadba
38	FG %: 3-6 50.0%	3-7	42.9%	0-1	0.0%	4th:	0-5	0	.0%	Game	6-1	19 3	1.6%		eboun
	FT %: 1-1 100.0%	0-0	0.0%	2-3	66.7%		5-6	83	.3%		8-1	10 8	0.0%		0,1
Ken	tucky 61 • 7-2														
			Total	3-Ptr			ound							٠.	
	Player			FG-FGA			Def '		PF	TP	Α	TO		Stl	Min
	Akhator, Evelyn	f	5-8	0-0	3-5	3	9	12	4	13	0	1	1	1	30
	Morris, Maci	g	1-6	0-3	0-0	1	2	3	2	2	3	4	1	0	36
	Cann, Makenzie	g	2-10 6-12	0-5 0-1	2-3	1 4	0	7	1	16	3	3	0	0	33
	Murray, Taylor Epps, Makayla	g	6-12	0-0	1-1	0	3	3	2	13	3	3	0	0	29
	-pps, wakayia Hardin, Jessica	g	0-0	0-0	0-0	0	2	2	0	0	0	0	1	ő	6
	Roper, Jaida		2-3	0-0	3-4	1	2	3	1	7	3	1	ó	öl	18
	Rice, Alyssa		2-8	0-0	0-0	4	2	6	2	4	0	i	1	0	14
	Team					4	3	7		- 1				-1	
1	Totals		24-58	0-9	13-17	18	26	44	13	61	15	15	4	4	200
1st - I	FG %: 6-12 50.0%	2nd: 8-15	53.3%	3rd: 5-12	41.7%	4th:	5-19	26	.3%	Gamo	: 24-	58 4	1.4%)eadba
	FG %: 0-3 0.0% FT %: 3.4 75.0%	0-0	0.0%	0-4	0.0%		0-2		1.0%		13.		0.0%	R	eboun 4.1
	Is: BOB TRAMMELL. N						0-0				13		0.570		4,1
	ical fouls: MIDDLE TE														
	dance: 4625														
Score	e by periods	1st	2nd 3rd	i 4th	Total				In	Of		2nd	Fas		
MIDD	LE TENNESSEE	18	13 10		48		Point:	s	Paint 20	T/\		hance 5	Bre 0		Bench 5
Kentu	icky	15	20 16	10	61		UK		34	19		11	8		11

Notables: After MTSU took a 23-16 lead early in the second quarter. UK went on an 11-0 run to take a 27-23 lead and the Wildcats wouldn't trail again ... The game marked the first since Nov. 27. 2014 (vs. Illinois) where the Wildcats did not make a 3-pointer ... UK held MTSU to just 17 second-half points, which is the lowest second-half total from a UK opponent this season ... Kentucky outrebounded the Raiders 44-22, its largest rebounding margin of the season (+22).

#15 KENTUCKY 71, #23 ARIZONA ST. 73 - FINAL- OT

Dec. 11, 2016 • Lexington, Ky. (Rupp Arena)



Official Basketball Box Score -- Game Totals -- Final Statistics

ARIZONA STATE vs Kentucky

12/11/16 1:02pm at Rupp Arena, Lexington, KY



Total 3-Ptr Rebounds		
## Player FG-FGA FG-FGA FT-FTA Off Def Tot PF TP A TO	Blk Stl	Min
21 Brunner, Sophie f 7-10 0-0 4-6 2 4 6 3 18 6 1	0 0	36
24 Moos, Kelsey r 3-7 1-4 0-0 3 7 10 2 7 1 0	2 2	36
22 Dornstauder, Quinn c 6-14 0-0 3-4 2 4 6 2 15 1 5	0 0	36
on Richardson, Reili g 4-15 2-6 2-2 0 4 4 2 12 6 2	1 2	40-
03 Haines, Sabrina g 3-6 1-2 2-2 2 4 5 9 2 2	0 2	24
11 Ryan, Robbi 3-7 1-3 0-0 0 0 0 2 7 1 1	0 0	30
13 Goodson, Sydney 1-2 0-1 0-0 0 0 0 2 0 1	0 0	6
33 Johnson-Chapman, Ch 0-0 0-0 0-0 0 0 0 0 0	0 0	1
42 Ibis, Kianna 0-4 0-0 0-0 3 3 6 0 0 0 2	0 0	12
52 Ruden, Jamie 1-2 0-1 1-1 0 0 0 0 3 0 0	0 0	4
Totals 28-67 5-17 12-15 14 27 41 16 73 17 15	3 6	225
1st - FG %: 4-14 28.6% 2nd: 5-15 33.3% 3rd: 7-15 46.7% 4th: 6-15 40.0% Game: 28-67 4	11.8% I	Deadball
	29.4% R	ebounds 2

Ke	ntucky 71 • 7-3														
			Total	3-Ptr		Reb	oun	ds							
##	Player		FG-FGA	FG-FGA	FT-FTA	Off [Def	Tot	PF	TP	Α	TO	Blk	Stl	Min
13	Akhator, Evelyn	f	3-10	0-0	0-0	4	8	12	4	6	0	2	0	2	40-
04	Morris, Maci	g	9-17	2-7	9-9	0	1	1	3	29	3	2	0	1	33
22	Cann, Makenzie	g	2-7	2-6	0-0	0	1	1	0	6	0	- 1	0	0	33
24	Murray, Taylor	g	8-13	0-1	0-1	2	2	4	1	16	4	3	0	0	40-
25	Epps, Makayla	g	6-10	0-0	2-2	0	7	7	1	14	2	6	0	1	41
15	Hardin, Jessica		0-3	0-2	0-0	0	1	1	1	0	1	0	0	0	16
32	Roper, Jaida		0-1	0-0	0-0	0	0	0	0	0	0	0	0	1	5
45	Rice, Alyssa		0-1	0-0	0-0	0	2	2	3	0	1	0	0	0	17
	Team					1	3	4							
	Totals		28-62	4-16	11-12	7	25	32	13	71	11	14	0	5	225
1st	- FG %: 7-16 43.8%	2nd: 6-14	42.9%	3rd: 8-14	57.1%	4th:	5-9	55	5.6%	Gam	e: 28-	62	45.2%		Deadball
	3FG %: 1-5 20.0%	2-5	40.0%	0-2	0.0%		1-4		5.0%		4-1		25.0%	R	ebounds
15 32 45	Epps, Makayla Hardin, Jessica Roper, Jaida Rice, Alyssa Team Totals	g 2nd: 6-14	0-3 0-1 0-1 28-62	0-2 0-0 0-0 4-16	0-0 0-0 0-0 11-12	0 0 0 1	1 0 2 3 25	1 0 2 4 32	13	0 0 0	1 0 1 11 11 e: 28-	0 0 0 14	0 0 0 0	1 0 5	16 5 17 225 Deadba

Officials: Michael Price, Susan Blauch, Ed Sidlasky Technical fouls: ARIZONA STATE-None. Kentucky-None. Attendance: 13225

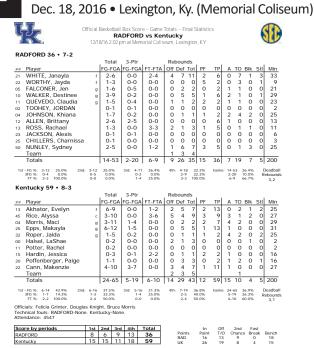
| 1st | 2nd | 3rd | 4th | OT | Total | 10 | 14 | 20 | 17 | 12 | 73 | ASU | UK | 15 | 16 | 17 | 13 | 10 | 71 | UK | Off 2nd Fast T/O Chance Break Bench 15 17 0 12 20 4 4 0

Last FG - ASU OT-00:06, UK OT-00:40. Largest lead - ASU by 4 OT-02:20, UK by 9 2nd-04:36. ASU led for 07:05. UK led for 28:03. Game was tied for 09:27.

Score tied - 12 times. Lead changed - 7 times

Notables: Despite a chance to seal the game in regulation, a 3 from Makenzie Cann would fall short to send UK to its second overtime game of the season \dots Sophomore guard Maci Morris recorded a career-high 29 points in the game to lead all scorers ... UK had zero bench points for the first time during the 2016-17 season ... Kentucky was out-rebounded 41-32 including being out-rebounded 14-7 on the offensive end, giving ASU 17 second-chance points to UK's 4.

#19 KENTUCKY 59, RADFORD 36 - FINAL 11



Notables: Kentucky snapped Radford's seven-game winning streak by holding it to its lowest scoring performance of the season, allowing them to only score 36 points which also represents the lowest scoring total from a UK opponent this season ... The Wildcats also held its opponent to single-digit scoring in three quarters for the first time this season ... Following a 3-pointer from Maci Morris to start the game, the Wildcats never trailed in the game.

#18 KENTUCKY 69, WASHINGTON ST. 67 - FINAL

Dec. 21, 2016 • Lexington, Ky. (Memorial Coliseum)



Official Basketball Box Score – Game Totals – Final Statisti
WASHINGTON STATE vs Kentucky



			Total	3-Ptr		Rel	ooun	nds							
##	Player		FG-FGA	FG-FGA	FT-FTA	Off	Def	Tot	PF	TP	Α	ТО	Blk	Stl	Min
15	Kmetovska, Ivana	ſ	2-3	0-0	0-0	0	2	2	0	4	0	0	0	1	15
20	Kostourkova, Maria	С	1-5	0-0	0-0	1	2	3	3	2	2	- 1	0	0	29
01	Hailey, Caila	g	1-5	0-2	3-5	2	3	5	5	5	2	3	1	1	20
11	Molina, Chanelle	g	7-14	2-5	1-1	2	0	2	2	17	5	2	0	1	35
23	Swedlund, Alexys	g	7-14	6-11	0-0	0	2	2	2	20	0	3	0	3	29
05	Washington, Kayla		2-4	0-0	0-0	0	1	1	3	4	0	3	1	0	11
10	Muzet, Johanna		0-1	0-1	0-0	0	0	0	0	0	1	- 1	1	1	7
12	Fernandez, Cameron		3-5	2-4	0-0	0	0	0	1	8	0	3	0	1	11
21	McClure, Nike		2-5	0-0	1-5	4	5	9	3	5	0	3	2	1	25
22	Pavlopoulou, Pinelopi		1-7	0-3	0-0	1	5	6	1	2	2	0	0	0	18
	Team					2	6	8	1						
	Totals		26-63	10-26	5-11	12	26	38	21	67	12	19	5	9	200

1st - FG %: 2-15 13.3% 2nd: 11-16 68.8% 3nd: 7-15 46.7% 4th: 6-17 35.3% Game: 26-63 41.3% Deadball 3FG %: 2-8 25.0% 3-5 60.0% 2-7 28.6% 3-6 50.0% 10-26 38.5% Rebounds

Ke	ntucky 69 • 9-3														
			Total	3-Ptr		Ret	ooun	ds							
##	Player		FG-FGA	FG-FGA	FT-FTA	Off	Def	Tot	PF	TP	Α	TO	Blk	Stl	Min
13	Akhator, Evelyn	f	5-11	0-0	9-12	6	7	13	2	19	1	- 1	- 1	3	29
45	Rice, Alyssa	С	1-2	0-0	0-0	2	6	8	3	2	1	- 1	0	1	23
04	Morris, Maci	g	4-17	2-6	4-7	0	2	2	2	14	3	6	0	0	36
25	Epps, Makayla	g	7-17	2-5	4-4	1	4	5	0	20	3	4	1	0	38
32	Roper, Jaida	g	0-0	0-0	0-0	0	0	0	2	0	1	2	0	1	16
15	Hardin, Jessica		1-3	1-3	0-0	0	0	0	1	3	0	0	0	0	10
20	Poffenberger, Paige		1-2	0-1	0-0	0	1	1	2	2	0	0	0	0	15
22	Cann, Makenzie		3-8	3-6	0-0	3	3	6	2	9	3	4	0	1	33
	Team					2	0	2							
	Totals		22-60	8-21	17-23	14	23	37	14	69	12	18	2	6	200
1st	- FG %: 10-14 71.4% 2nd: 3FG %: 4-5 80.0% FT %: 2-3 66.7%	4-19 1-8 3-3	21.1% 12.5% 100.0%	3rd: 6-16 2-5 6-7	37.5% 40.0% 85.7%	4th:	2-1 1-3 6-1	3	8.2% 3.3% 0.0%	Gam	8-1 17-	21	36.7% 38.1% 73.9%		Deadball Sebounds 4,2

Officials: Lisa Mattingly, Jesse Dickerson, William Smith Technical fouls: WASHINGTON STATE-TEAM. Kentucky-None. Attendance: 4875

Score by periods	1st	2nd	3rd	4th	Total		In	Off	2nd	Fast	
WASHINGTON STATE	8	28	16	15	67	Points	Paint	T/0	Chance	Break	Be
Kentucky	26	12	20	11	69	WSU UK	26 22	15 17	16	0	

Notables: Despite UK leading by as many as 20 points in the first half, Washington State would come back to tie the game with just 1:12 remaining in the contest ... Two clutch free throws from Evelyn Akhator would give the Wildcats their smallest margin of victory yet this season ... Kentucky controlled the game through trips to the charity stripe, making 17-of-23 attempts from behind the free-throw line, while WSU made just 5-of-11 free-throw attempts.

#18 KENTUCKY 65, TENNESSEE 72 - FINAL

Jan. 1, 2017 • Knoxville, Tenn. (Thompson-Boling Arena)



Official Basketball Box Score - Game Totals - Final Statistics 01/01/17 4:03 p



Ke	ntucky 65 • 9-5 (0-1 SE	C) Total	3-Ptr		0-1	oun								
				l ·					1					
##	Player		FG-FGA						TP	Α		Blk		
13	Akhator, Evelyn	r 5-5	0-0	1-2	4	6	10	3	11	0	0	0	1	25
45	Rice, Alyssa	3-7	0-0	0-0	4	3	7	4	6	1	0	0	- 1	32
04	Morris, Maci	5-21	2-9	3-3	0	2	2	3	15	1	3	- 1	2	39
24	Murray, Taylor	8-11	0-0	7-8	1	5	6	1	23	2	0	0	2	38
25	Epps, Makayla	3-13	0-4	2-2	0	4	4	0	8	2	- 1	0	0	39
20	Poffenberger, Paige	0-0	0-0	0-0	0	0	0	2	0	0	0	0	0	3
22	Cann, Makenzie	0-3	0-2	0-0	0	2	2	2	0	0	0	0	0	15
32	Roper, Jaida	1-3	0-1	0-0	0	0	0	2	2	1	- 1	0	0	9
	Team				0	3	3							
	Totals	25-63	2-16	13-15	9	25	34	17	65	7	5	1	6	200
1st	- FG %: 7-17 41.2% 2nd: 4-19 3FG %: 0-3 0.0% 1-5 FT %: 0-0 0.0% 6-7		3rd: 8-15 1-4 0-0	53.3% 25.0% 0.0%	4th:	6-1 0-4 7-8		7.5% 0.0% 7.5%	Game	25 2- 13-	16	39.7% 12.5% 86.7%		Deadball Sebounds 2
Te	nnessee 72 • 9-4 (1-0 S	EC)												
		Total	3-Ptr		Reb	oun	ds							
22	Player	FG-FGA	FG-FGA	FT-FTA	Off	Def	Tot	PF	TP	Α	то	Blk	Stl	Min
31	Nared, Jaime	5-10	3-4	5-6	0	5	5	3	18	2	0	0	1	32
21	Russell, Mercedes	10-16	0-0	2-2	4	5	9	0	22	3	0	0	0	38
0	Reynolds, Jordan	0-1	0-0	0-0	0	6	6	4	0	4	0	0	1	29
10	Jackson, Meme	2-6	1-4	0-0	1	2	3	2	5	4	3	0	0	36

31	Nared, Jaime	f	5-10	3-4	5-6	0	5	5	3	18	2	0	0	1	32
21	Russell, Mercedes	c	10-16	0-0	2-2	4	5	9	0	22	3	0	0	0	38
0	Reynolds, Jordan	g	0-1	0-0	0-0	0	6	6	4	0	4	0	0	1	29
10	Jackson, Meme	g	2-6	1-4	0-0	1	2	3	2	5	4	3	0	0	36
11	DeShields, Diamond	l g	8-16	1-4	4-5	1	3	4	3	21	2	5	1	0	36
04	Nunn, Schaquilla		2-4	0-0	2-3	4	3	7	0	6	0	0	0	0	9
13	Dunbar, Kortney		0-1	0-1	0-0	0	2	2	0	0	0	0	0	0	4
33	Middleton, Alexa		0-6	0-3	0-0	0	1	-1	1	0	3	- 1	1	0	16
	Team					0	2	2							
	Totals		27-60	5-16	13-16	10	29	39	13	72	18	9	2	2	200
1st	- FG %: 8-15 53.3% 2s 3FG %: 1-3 33.3% FT %: 3-5 60.0%	nd: 7-19 0-6 2-3	36.8% 0.0% 66.7%	3rd: 7-16 2-4 0-0	43.8% 50.0% 0.0%	4th:	5-10 2-3 8-8	6	0.0% 6.7% 0.0%	Gam	e: 27- 5- 13-	16	15.0% 31.3% 31.3%		Deadball Sebounds 1

Officials: Dee Kantner, Luis Gonzalez, Frank Steratore Technical fouls: Kentucky-None. Tennessee-None.

15	17	19	65
16	16	20	72
	16	16 16	16 16 20

Last FG - UK 4th-01:27, UT 4th-01:59. Largest lead - UK by 2 1st-09:30, UT by 12 4th-07:57. UK led for 00:52. UT led for 37:48. Game was tied for 01:20.

Notables: Taylor Murray led the Wildcats in scoring with a career-high 23 points, going 8-of-11 from the floor and 7-of-8 from the free-throw line ... Evelyn Akhator recorded her eighth double-double of the season with 11 points and 10 rebounds ... UK dropped to 0-4 in road games this season ... Kentucky won the battle in the paint, posting 42 points in the paint to UT's 36 ... UK matched its season-low turnovers, committing only five turnovers.

#17 KENTUCKY 54, #15 DUKE 69 - FINAL

Dec. 29, 2016 • Durham, N.C.

Official Basketball Box Score -- Game Totals -- Final Statistics **Kentucky vs Duke** 12-29-16 7:00 PM at Durham, N.C. (Cameron Indoor Stadium)



Ke	ntucky 54 • 9-4															
	•			Total	3-Ptr		Rel	boun	ds							
22	Player			FG-FGA	FG-FGA	FT-FTA	Off	Def	Tot	PF	TP	Α	TO	Blk	Stl	Min
13	Akhator, Evelyn		f	0-3	0-0	1-2	5	10	15	2	1	1	3	0	4	30
45	Rice, Alyssa		c	0-3	0-0	2-6	3	2	5	4	2	1	5	1	0	20
04	Morris, Maci		g	3-15	1-7	4-4	0	3	3	3	11	0	3	1	1	31
24	Murray, Taylor		g	6-15	2-2	4-4	3	- 1	4	- 1	18	1	2	0	1	37
25	Epps, Makayla		g	5-13	0-0	2-2	2	1	3	2	12	2	4	0	3	38
15	Hardin, Jessica			1-1	1-1	0-0	0	0	0	- 1	3	0	0	0	0	5
20	Poffenberger, Paig	е		0-0	0-0	0-0	0	0	0	0	0	0	0	0	0	1
22	Cann, Makenzie			2-8	1-5	0-0	0	4	4	1	5	1	- 1	0	5	32
32	Roper, Jaida			1-2	0-1	0-0	0	0	0	- 1	2	0	0	0	1	6
	Team						2	0	2							
	Totals			18-60	5-16	13-18	15	21	36	15	54	6	18	2	15	200
1st	- FG %: 5-14 35.7%	2nd:	7-12	58.3%	3rd: 3-16	18.8%	4th	3-1	B 1	5.7%	Game	18-	-60	30.0%		Deadball
	3FG %: 1-3 33.3% FT %: 3-4 75.0%		2-4	50.0%	1-4	25.0% 83.3%		1-5		0.0%		5-1		31.3%	R	ebounds
	FT %: 3-4 75.0%		2-4	50.0%	5-6	83.3%		3-4	7	3/UJ.c		13-	-18	72.2%		4
Du	ke 69 • 12-1															

Dι	ike 69 • 12-1														
			Total	3-Ptr		Rel	ooun	ds							
##	Player		FG-FGA	FG-FGA	FT-FTA	Off	Def	Tot	PF	TP	Α	TO	Blk	Stl	Min
05	Leaonna Odom	f	2-5	0-0	0-0	1	3	4	2	4	1	2	2	1	14
22	Oderah Chidom	f	5-6	0-0	1-1	1	2	3	3	11	2	7	2	- 1	33
04	Lexie Brown	g	6-12	4-7	8-8	1	1	2	2	24	1	3	0	5	37
15	Kyra Lambert	g	1-5	1-2	2-2	0	1	- 1	0	5	1	0	0	1	34
23	Rebecca Greenwell	g	3-9	1-4	3-4	0	10	10	2	10	5	5	0	- 1	37
13	Crystal Primm		0-1	0-0	0-0	0	2	2	1	0	0	0	0	2	11
14	Faith Suggs		0-0	0-0	0-0	0	0	0	0	0	0	0	0	0	1
21	Kendall Cooper		5-6	0-0	0-1	0	2	2	2	10	3	1	0	- 1	17
34	Lynee Belton		0-0	0-0	1-2	0	0	0	0	- 1	0	1	0	0	2
35	Erin Mathias		2-6	0-0	0-0	2	4	6	2	4	2	2	0	0	14
	Team					1	3	4							
	Totals		24-50	6-13	15-18	6	28	34	14	69	15	21	4	12	200
1s	:-FG %: 6-16 37.5% 2nd: 3FG %: 1-5 20.0% FT %: 3-4 75.0%	7-11 2-3 5-5	63.6% 66.7% 100.0%	3rd: 4-10 3-5 1-2	40.0% 60.0% 50.0%	4th	7-1: 0-0 6-7		3.8% 0.0% 5.7%	Gam	2: 24- 6- 15-	13 4	48.0% 46.2% 33.3%		Deadball tebounds

Score by periods	1st	2nd	3rd	4th	Total
Kentucky	14	18	12	10	54
Duke	16	21	12	20	69

Last FG - UK 4th-00:30, DU 4th-01:40. Largest lead - UK by 6 1st-06:27, DU by 20 4th-02:13. UK led for 06:22, DU led for 32:08. Same was tied for 01:10.

Notables: UK dropped to 0-3 in non-conference road games this season ... Kentucky was plagued by shooting woes, going just 18-of-60 (30.0 percent) from the floor, which marked the first time the Wildcats have shot 30 percent or lower since April 1, 2013 against UConn in the Elite Eight of the NCAA Tournament where they went 19-of-62 (30.6 percent) ... Defensively, UK limited Duke who entered the game averaging over 80 points - to just 69 points.

#24 KENTUCKY 64, MISSOURI 62 - FINAL

Jan. 5, 2017 • Lexingon, Ky. (Memorial Coliseum)



1/5/17 7:02 pm



MI	ZZOU 62 • 11-5, 1-1														
			Total	3-Ptr		Rel	ooun	ids ,							
22	Player		FG-FGA	FG-FGA	FT-FTA	Off	Def	Tot	PF	TP	Α	TO	Blk	Stl	Min
04	PORTER, Cierra	f	3-12	0-1	1-1	3	7	10	4	7	3	3	0	1	33
01	DOTY, Lianna	g	0-3	0-1	0-0	2	2	4	1	0	3	3	0	0	24
03	CUNNINGHAM, Sophie	g	6-12	2-5	2-4	2	3	5	4	16	2	5	1	2	29
11	CUNNINGHAM, Lindsey	g	2-4	2-4	0-0	0	3	3	3	6	1	0	0	0	37
24	MICHAELIS, Sierra	g	8-18	4-12	2-2	0	7	7	4	22	4	2	- 1	2	35
02	ROUNDTREE, Jordan		0-0	0-0	0-0	0	0	0	1	0	0	0	0	0	1
10	CHAVIS, Jordan		1-3	1-3	0-0	0	1	- 1	0	3	2	0	0	0	22
13	SCHUCHTS, Hannah		0-0	0-0	0-0	0	0	0	0	0	0	0	0	0	1
20	MCDOWELL, Kayla		0-1	0-0	0-0	0	1	- 1	0	0	0	0	0	0	4
23	SMITH, Amber		3-4	2-3	0-0	1	0	- 1	1	8	0	- 1	0	0	14
	Team					1	4	5	1						
	Totals		23-57	11-29	5-7	9	28	37	19	62	15	14	2	5	200
1st		12	16.7%	3rd: 7-13	53.8%	4th:			0.0%	Gam	e: 23-		40.4%		Deadball
		-7 -0	28.6% 0.0%	4-8 1-1	50.0% 100.0%		4-1 2-2		5.4% 0.0%		11- 5-		37.9% 71.4%	R	ebounds 3,1

Κe	entucky 64 • 10-5, 1-1														
			Total	3-Ptr		Rel	boun	ds							
##	Player		FG-FGA	FG-FGA	FT-FTA	Off	Def	Tot	PF	TP	Α	ТО	Blk	Stl	Min
13	Akhator, Evelyn	f	4-7	0-0	6-11	4	4	8	4	14	0	1	0	1	30
45	Rice, Alyssa	С	2-5	0-0	0-0	1	3	4	1	4	2	0	1	1	27
04	Morris, Maci	g	3-7	2-3	3-4	0	0	0	4	11	2	- 1	0	0	26
24	Murray, Taylor	g	2-4	2-2	1-2	0	3	3	2	7	2	3	0	0	31
25	Epps, Makayla	g	7-18	2-4	1-1	0	5	5	0	17	5	- 1	0	- 1	40-
20	Poffenberger, Paige		1-3	1-2	0-0	0	0	0	0	3	0	0	0	0	4
22	Cann, Makenzie		1-5	1-5	0-0	2	0	2	2	3	1	- 1	0	0	21
32	Roper, Jaida		2-7	1-3	0-0	1	2	3	1	5	2	- 1	0	0	21
	Team					0	5	5				1			
	Totals		22-56	9-19	11-18	8	22	30	14	64	14	9	1	3	200
15		9-14	64.3%	3rd: 7-16	43.8%	4th			5.0%	Gam			39.3%		Deadball
	3FG %: 2-5 40.0%	6-8	75.0%	1-4	25.0%		0-2		0.0%		9.		17.4%	F	ebounds

2-3 66.7%

Officials: Susan Blauch, Gina Cross, Brian Garland Technical fouls: MIZZOU-TEAM. Kentucky-None. Attendance: 4280

Score by periods

Notables: Makayla Epps was the bright spot for the Wildcats with 17 points, five rebounds and five assists ... Epps' five assists gave her 350 career assists, ranking 9th most in program history ... Kentucky made their most 3-point field goals in an SEC game (nine) since Jan. 26, 2014 vs. Arkansas (nine) ... For the first time in the Matthew Mitchell era Kentucky had nine or less turnovers in consecutive SEC games.

19

16

#24 KENTUCKY 68, TEXAS A&M 77 - FINAL

Jan. 8, 2017 • Lexington, Ky. (Memorial Coliseum)

	TEX	(AS A&I	M vs Ke	ntu	cky		cs				6		
TEXAS A&M 77 • 12-4, 2-1													
	Total	3-Ptr											
## Player	FG-FGA	FG-FGA	FT-FTA	Off	Def Tot	PF	TP	Α	TO I	Blk :	StI	Min	
5 Howard, Anriel r	3-9	0-0	3-4	6	5 11	2	9	1	1	0	1	37	
21 Lumpkin, Jasmine r	1-4	0-0	2-2	0	3 3	4	4	1	2	0	3	29	
oo Hillsman,Khaalia o	7-12	0-0	2-2	5	7 12	3	16	1	5	2	0	37	
1 Knox.Curtyce a	8-13	3-3	7-8	0	2 2	2	26	9	2	0	4	40	
2 Williams, Danni g	6-17	3-8	4-5	0	4 4	2	19	1	3	0	0	40	
3 Cooper.Taylor	1-4	1-4	0-0	2	2 4	0	3	1	0	0	ol	16	
4 Wright, Walnatia	0-0	0-0	0-0	0	0 0	1	o	0	0	0	0	1	
Team				2	0 2								
Totals	26-59	7-15	18-21	15	23 38	14	77	14	13	2	8 2	200	
1st - FG %: 5-17 29.4% 2nd: 10-18 3FG %: 1-2 50.0% 2-8 FT %: 0-0 0.0% 1-1	55.6% 25.0% 100.0%	3rd: 4-12 1-2 7-8	33.3% 50.0% 87.5%	4th:	3-3 10	0.0%	Game	7-1	5 46	5.7%	Ret		
Kentucky 68 • 10-6, 1-2													
												Min	
13 Akhator, Evelyn r	6-10	0-0	8-8	2			20					34	
	2-2	0-0	0-0	0			4					24	
o4 Morris, Maci g	2-9	2-5	0-0	1				1				34	
24 Murray, Taylor g	4-9	0-2	3-3	1			11	5				29	
Epps, Makayla g	9-19	0-2	2-3			3	20	2		0	0	36	
o Poffenberger, Paige	2-4	1-1	0-0	0		1	5	0	2	0	1	10	
2 Cann, Makenzie	0-3	0-2	0-0	1	1 2	0	0	1	0	0	0	22	
32 Roper, Jaida	1-3	0-1	0-0	1		0	2	0	2	0	1	11	
Team			l	lο	5 5								
ruum													
Totals	26-59	3-13	13-14	8		18	68	11	11	6	6 2	200	
Totals 1st - FG %: 7-13	42.9% 16.7% 100.0%	3rd: 7-16 0-1 2-2		8	18 26 6-16 3 0-2	7.5% D.0%		26-5 3-1	9 4	1.1% 3.1%	De	adball	
Totals 1st FG %: 7-13	42.9% 16.7% 100.0% ts, Eric Ko entucky-Ne	3rd: 7-16 0-1 2-2 ch one.	43.8% 0.0% 100.0%	8	18 26 6-16 3 0-2	7.5% 0.0% 7.5%	Game	26-5 3-1: 13-1	69 44 3 23 14 92	4.1% 3.1% 2.9%	De Ret	adball	
Total 3-Ptr Rebounds Ptr A TO Bik Sti M Rebounds Ptr Rebounds Ptr A TO Bik Sti M Rebounds Ptr R													
Totals	42.9% 16.7% 100.0% ts, Eric Ko entucky-Ne 2nd 3rd 23 16	3rd: 7-16 0-1 2-2 ch one.	43.8% 0.0% 100.0%	8	18 26 6-16 3 0-2 7-8 8	7.5% D.0% 7.5% In Paint	Game	2: 26-5 3-1: 13-1 0 CP	2nd	1.1% 3.1% 2.9% Fas Bres	De Ret	adball sounds 2	

Notables: The loss snapped a 15-game winning streak inside Memorial Coliseum for Kentucky and marked the first loss in the building this season ... Despite leading for a majority of the contest (27:12), a 3-pointer from TAMU's Curtyce Knox with 6:13 remaining in the game would put the Aggies up 60-58 and Kentucky would not lead the remainder of the game ... Kentucky made just two of its' last 10 field goal attempts.

KENTUCKY 82, GEORGIA 61 - FINAL 18

FG - TAMU 4th-00:47, UK 4th-01:45. est lead - TAMU by 9 4th-00:15, UK by 9 2nd-05:56. U led for 10:06, UK led for 27:12. Game was tied for 02:11.

Jan. 15, 2017 • Lexington, Ky. (Memorial Coliseum)

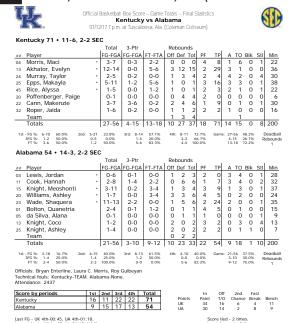
Score tied - 8 times. Lead changed - 13 times

Jan. 13,	201	, .	CAII	1800	٠.,	'')	•	(٠.		′''	uı	_	0113
W.		Basketball GE 5/17 3:02 p	ORGIA	vs Ker	ntucl	ky			:S				(
GEORGIA 61 • 10-8,	2-3													
		Total	3-Ptr		Ret	oun	ds							
## Player		FG-FGA	FG-FGA	FT-FTA	Off	Def	Tot	PF	TP	Α	то	Blk	StI	Min
04 Robinson, Caliya	f	1-5	0-0	0-0	0	2	2	0	2	0	1	0	0	15
12 Clark, Haley	f	0-1	0-0	0-2	ō	0	0	4	ol	2	3	ō	0	21
33 Engram, Mackenzie		1-9	0-2	2-2	2	3	5	3	4	ĩ	o	3	0	19
on Armbrister.Shanea		5-9	3-3	0-0	Ιĩ	4	5	2	13	i	1	o	0	38
11 Roberts Pachis	. 9	8-17	1-3	3-6	5	1	6	2	20	i	i	1	1	39
0a Paul, Stephanie 4-8 1-2 0-0 0 0 3 9 2 0 0 2 2a Washington, Halle 0-2 0-0 3-4 0 4 4 3 1 0 2 1 2a Costa, Simone 3-5 1-1 3-3 1 2 3 2 10 4 6 0 0 23 Team 3-5 1-1 3-3 1 2 3 2 10 4 6 0 0 23														
23 Washington,Halle														
24 Costa,Simone 3-5 1-1 3-3 1 2 3 2 10 4 6 0 0 23 Team Totals 22-56 6-11 11-17 9 19 28 20 61 12 12 6 3 200														
		22-56	6-11	11-17				20	61	12	12	6	3	200
1st - FG %: 2-14 14.3% 3FG %: 0-2 0.0% FT %: 0-2 0.0%	2nd: 4-14 0-0 2-2	28.6% 0.0% 100.0%	3rd: 10-1: 3-5 3-5	3 76.9% 60.0% 60.0%	4th:	3-4	7	5.0%	Game	6-1	1 5	4.5%		
151 - FG %: 2-14 14.3% 2nd: 4-14 28.6% 3rd: 10-13 76.9% 4th: 6-15 40.0% Game: 22-56 39.3% Deadball 3FG %: 0-2 0.0% 0-0 0.0% 3-5 60.0% 3-4 75.0% 6-11 54.5% Rebounds														
		Total	3-Ptr		Ret	ooun	ds							
## Player		FG-FGA	FG-FGA	FT-FTA	Off	Def	Tot	PF	TP	Α	то	Blk	StI	Min
13 Akhator, Evelyn	f	10-15	0-0	4-8	6	10	16	2	24	0	2	2	2	30
45 Rice, Alvssa	c	2-4	0-0	2-4	1	1	2	5	6	0	1	0	2	18
04 Morris, Maci	g	3-9	1-4	0-0	0	5	5	1	7	2	2	2	0	35
24 Murray, Taylor	g	4-8	0-1	6-6	1	2	3	2	14	3	0	0	1	23
25 Epps, Makayla	g	5-8	2-3	1-2	0	2	2	0	13	6	2	0	0	33
oo Halsel, LaShae		0-0	0-0	0-0	0	0	0	0	0	0	0	0	0	2
20 Poffenberger, Paige	е	0-0	0-0	0-0	0	0	0	1	0	0	1	0	0	4
22 Cann, Makenzie		4-10	3-7	0-0	2	3	5	1	11	3	2	0	0	31
32 Roper, Jaida		2-4	1-1	2-2	0	2	2	2	7	4	1	0	0	24
Team					2	1	3							
Totals		30-58	7-16	15-22	12	26	38	14	82	18	11	4	5	200
1st - FG %: 8-14 57.1% 3FG %: 2-3 66.7% FT %: 5-9 55.6%	2nd: 9-15 2-6 1-1	60.0% 33.3% 100.0%	3rd: 9-14 1-2 2-3	64.3% 50.0% 66.7%	4th:	4-15 2-5 7-9	4	6.7% 0.0% 7.8%	Game	7-1 15-2	6 4	1.7% 3.8% 8.2%		Deadball ebounds 3.1
Officials: Beverly Roberts, W. Technical fouls: GEORGIA-N Attendance: 5608	/illiam Sm one. Kent	ith, Brian ucky-None	Garland			7-9	7	7.8%						3,1
Score by periods	1st	2nd 3rd		Total		Point		In Paint	Of T/0		2nd	Fa: Bre		Bench
GEORGIA	4	10 26		61		UGA	s	Paint 26	11		hance 4	: Bre		Bench 22
Kentucky	23	21 21	17	82		UK		36	24		16	4		18
Last FG - UGA 4th-00:03, UK 4t Largest lead - UGA None, UK by UGA led for 00:00. UK led for 3	y 32 3rd-09		for 00:23						ore ti					

Notables: Including six points from Evelyn Akhator, the Wildcats opened the game on a 9-0 run ... UK held Georgia to just four points in the first quarter, and only 14 points in the first half which were both season lows for the Bulldogs ... Kentucky bested its largest margin of victory in conference games this season, winning by 21 points ... Kentucky had its highest number of assists in SEC action this season with 18 dimes

KENTUCKY 71, ALABAMA 54 - FINAL

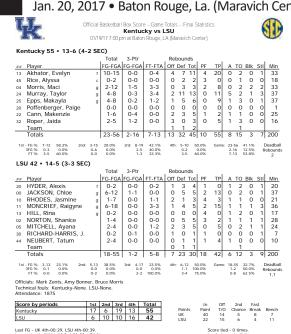
Jan. 12, 2017 • Tuscaloosa, Ala. (Coleman Coliseum)



Notables: With help from Evelyn Akhator's career-high 29 points, the Wildcats earned their first road win of the season to improve to 11-6 overall and 2-2 in SEC play ... Akhator's 29 points are the most scored by a Kentucky player in an SEC road game in the Matthew Mitchell era ... The Wildcats held the Crimson Tide to just 54 points and 33 rebounds, a team which was averaging 76.4 points and 54 rebounds per game.

KENTUCKY 55, LSU 42 - FINAL

Jan. 20, 2017 • Baton Rouge, La. (Maravich Center)



Notables: Kentucky snapped a three-game losing skid to the Lady Tigers in Baton Rouge ... UK opened the game on a 12-0 run, paced by six points from Evelyn Akhator ... In its last three games, Kentucky has held its opponents to just 19 points combined ... The Wildcats held LSU to a season-low 42 points as its previous low was 48 at No. 5 Mississippi State on Jan. 1 ... It was the first game this season UK had two players with a double-double.

20

KENTUCKY 64, AUBURN 60 - FINAL

Jan. 22, 2017 • Auburn, Ala. (Auburn Arena)

Official Basketball Box Score -- Game Totals -- Final Statistics **Kentucky vs Auburn**01/22/17 2:00 p.m. at Auburn Arena -- Auburn, Ala.



Ke	ntucky 64 • 14-6, 5-2	SE	С												
			Total	3-Ptr		Re	bour	ıds .							
22	Player		FG-FGA	FG-FGA	FT-FTA	Off	Def	Tot	PF	TP	Α	TO	Blk	Stl	Min
13	Akhator, Evelyn	f	3-5	0-0	1-4	2	4	6	4	7	0	2	- 1	1	33
45	Rice, Alyssa	С	1-1	0-0	0-0	1	0	1	1	2	0	1	1	0	17
04	Morris, Maci	g	5-15	4-10	4-6	0	9	9	3	18	1	6	1	1	34
24	Murray, Taylor	g	5-11	0-1	4-6	1	2	3	2	14	5	0	0	3	36
25	Epps, Makayla	g	6-9	2-5	3-3	1	6	7	1	17	4	6	0	0	39
20	Poffenberger, Paige		0-0	0-0	0-0	0	0	0	1	0	0	1	0	0	2
22	Cann, Makenzie		2-5	1-4	1-2	0	2	2	1	6	1	0	0	0	30
32	Roper, Jaida		0-2	0-2	0-0	0	1	- 1	1	0	1	3	0	0	9
	Team					3	- 1	4	1						
	Totals		22-48	7-22	13-21	8	25	33	15	64	12	19	3	5	200

1st - FG %: 8-13 61.5% 2nd: 4-14 28.6% 3rd: 3-9 33.3% 4th: 7-12 58.3% Game: 22-48 45.8% Deadball 3FG %: 3-6 50.0% 1-9 11.1% 2-5 40.0% 1-2 50.0% 7-22 31.8% Rebounds FF %: 0.2 0.0% 1-2 50.0% 7-22 31.8% Rebounds

Αι	ıburn 60 • 14-6, 4-2 SE	С													
			Total	3-Ptr		Rel	oour	nds							
22	Player		FG-FGA	FG-FGA	FT-FTA	Off	Def	Tot	PF	TP	Α	TO	Blk	StI	Min
15	Jones, Jazmine	f	3-4	0-0	2-2	2	2	4	3	8	1	0	0	1	28
23	Jones, Jessica	f	1-2	0-0	0-0	4	3	7	5	2	0	3	1	1	20

15	Jones, Jazmine	f	3-4	0-0	2-2	2	2	4	3	8	-1	0	0	1	28
23	Jones, Jessica	f	1-2	0-0	0-0	4	3	7	5	2	0	3	1	1	20
10	Montgomery, Brandy	g	7-14	2-5	6-6	3	5	8	0	22	0	1	0	1	32
13	Frerking, Katie	g	6-17	0-5	4-4	0	3	3	4	16	3	2	2	3	39
33	McKay, Janiah	g	3-12	0-2	2-2	0	2	2	2	8	3	3	0	2	34
00	Alexander, Daisa		1-5	0-2	0-0	0	0	0	2	2	0	- 1	0	2	7
01	Johnson, Tyra		0-1	0-1	0-0	0	0	0	0	0	0	1	0	0	2
03	Sanders, Erica		1-1	0-0	0-0	1	2	3	1	2	2	- 1	0	1	25
05	Jones, Emari		0-1	0-0	0-0	0	0	0	0	0	0	0	0	1	1
14	Lewis, Tiffany		0-2	0-2	0-0	0	1	1	1	0	0	1	0	0	6
40	Dieng, Khady		0-0	0-0	0-0	0	0	0	1	0	0	- 1	0	1	6
	Team					1	2	3							
	Totals		22-59	2-17	14-14	11	20	31	19	60	9	14	3	13	200
1st	- FG %: 6-14 42.9% 2nd		35.7%	3rd: 7-17		4th:	4-14		1.6%	Game			37.3%		Deadball
	3FG %: 0-3 0.0% FT %: 2-2 100.0%	2-9 0-0	22.2%	0-3 5-5	0.0%		0-2		0.0%		2-1		11.8%	R	ebounds
	r i 76: 2-2 100.0%	0-0	0.0%	5-5	100.0%		7-7	100	n.unb		14-	1 11	00.0%		0

Officials: Dee Kantner, Kevin Pethtel, Kelly Johnson Technical fouls: Kentucky-TEAM. Auburn-None. Attendance: 2294

Score by periods	1st	2nd	3rd	4th	Total	1	In
Kentucky	19	10	15	20	64	Points	Pain
Auburn	14	12	19	15	60	UK AU	22 28

Last FG - UK 4th-00:17, AU 4th-01:58. Largest lead - UK by 8 2nd-09:48, AU by 7 3rd-07:52. UK led for 26:53. AU led for 11:57. Game was tied for 01:10. 28 23 8 10 Score tied - 5 times.

Notables: With the win, this UK team became the first in program history to earn road wins in Auburn, Tuscaloosa and Baton Rouge in the same season ... After holding onto a 29-26 lead at halftime, UK improved to 13-1 overall and 5-0 in league play when leading at the half this season ... Maci Morris hit a crucial floater with 16 seconds left a layup in the final seconds to seal the four-point victory for the Wildcats.

22

#25 KENTUCKY 67, MISSOURI 73 - FINAL

Jan. 30, 2017 • Columbia, Mo. (Mizzou Arena)



Official Basketball Box Score -- Game Totals -- Final Statistics **Kentucky vs MI ZZOU 01/30/17 6 p.m. at Mizzou Arena**



				Total	3-Ptr		Ret	our	ıds .							
7.7	Player			FG-FGA	FG-FGA	FT-FTA	Off	Def	Tot	PF	TP	Α	TO	Blk	Stl	Min
13	Akhator, Evelyn		ſ	3-10	0-0	2-2	2	4	6	4	8	0	1	0	1	26
15	Rice, Alyssa		с	0-1	0-0	0-2	1	0	1	4	0	0	1	0	0	21
)4	Morris, Maci		g	6-15	1-5	1-1	0	1	1	4	14	1	0	0	0	40-
24	Murray, Taylor		g	4-10	0-1	10-10	8	5	13	3	18	4	3	0	3	38
25	Epps, Makayla		g	8-15	2-4	2-4	1	3	4	4	20	1	2	0	0	38
22	Cann, Makenzie			0-3	0-1	0-0	1	0	1	1	0	1	0	0	0	21
32	Roper, Jaida			2-4	1-2	2-2	2	- 1	3	2	7	0	0	0	- 1	16
	Team						1	1	2				1			
	Totals			23-58	4-13	17-21	16	15	31	22	67	7	8	0	5	200
1st	FG %: 6-16 37.5% 3FG %: 2-4 50.0% FT %: 0-0 0.0%	2nd:	3-12 0-4 11-12	25.0% 0.0% 91.7%	3rd: 6-12 0-2 2-2	50.0% 0.0% 100.0%	4th:	8-1: 2-3 4-7	66	1.4% 5.7% 7.1%	Game	23- 4- 17-	13	39.7% 30.8% 31.0%		Deadba tebound

			Total	3-Ptr		Rei	oour	ids .							
22	Player		FG-FGA	FG-FGA	FT-FTA	Off	Def	Tot	PF	TP	Α	TO	Blk	Stl	Min
04	PORTER, Cierra	f	3-9	0-1	11-11	4	3	7	4	17	2	4	1	-1	37
01	DOTY, Lianna	g	0-2	0-1	0-0	0	2	2	5	0	3	0	0	0	25
03	CUNNINGHAM, Sophie	g	4-7	0-1	6-9	5	4	9	2	14	1	2	0	- 1	24
11	CUNNINGHAM, Lindsey	g	3-8	2-4	0-0	0	- 1	1	1	8	1	1	0	0	40
24	MICHAELIS, Sierra	g	7-13	3-7	2-2	0	3	3	3	19	2	2	0	3	31
02	ROUNDTREE, Jordan		0-0	0-0	0-0	0	0	0	0	0	0	0	0	0	3
10	CHAVIS, Jordan		0-0	0-0	0-0	0	- 1	1	3	0	0	1	0	0	4
13	SCHUCHTS, Hannah		0-0	0-0	0-0	1	0	1	0	0	0	- 1	0	0	5
20	MCDOWELL, Kayla		0-0	0-0	0-0	0	- 1	1	0	0	0	0	0	0	0+
23	SMITH, Amber		6-10	2-3	1-2	3	5	8	0	15	1	1	0	0	31
	Team					0	0	0				- 1			
	Totals		23-49	7-17	20-24	13	20	33	18	73	10	13	1	5	200
1st		-11 -3	54.5% 100.0%	3rd: 7-14	50.0% 25.0%	4th:	5-9		5.6%	Gam	e: 23-		46.9% 41.2%		Deadball
	FT %: 2-2 100.0% 0	-0	0.0%	3-3	100.0%		15-1	9 7	8.9%		20-	24	33.3%		2

Officials: Beverly Roberts, Mark Zentz, Angelica Suffren Technical fouls: Kentucky-None. MIZZOU-None. Attendance: 3374

Score by periods	1st	2nd	3rd	4th	Total		In	Off	2nd	Fast	
Kentucky	14	17	14	22	67	Points UK	Paint 30	T/O	Chance	Break	E
MIZZOU	15	15	18	25	73	MU-W	30	12	19	2	

Last FG - UK 4th-00:03, MU-W 4th-00:19. Largest lead - UK by 3 1st-07:22, MU-W by 12 4th-02:33. UK led for 09:49. MU-W led for 23:44. Game was tied for 06:27.

Score tied - 10 times. Lead changed - 14 times.

Notables: The Wildcats went 11-of-12 from the free throw line in the second quarter to hold on to a 31-30 lead at halftime ... It was a back-and-forth game that saw 14 lead changes and 10 ties ... The Tigers took a 44-43 lead at the end of the third quarter and did not give up the lead ... Missouri ended Kentucky's five-game win streak, giving UK its first loss in conference play after leading at the half ... Makayla Epps led UK in scoring with her second consecutive 20-point game.

21

KENTUCKY 89, OLE MISS 57 - FINAL

Jan. 27, 2017 • Lexington, Ky. (Memorial Coliseum)

 20 Muhammad, Madinah
 9
 5-16
 3-10
 0-0
 0
 1
 1
 4
 13
 4
 2
 0
 1
 3
 0
 0
 0
 0
 0
 0
 3
 3
 0
 2
 1
 5
 0
 0
 0
 0
 0
 0
 0
 0
 0
 0
 0
 0
 0
 0
 0
 0
 0
 0
 0
 0
 0
 0
 0
 0
 0
 0
 0
 0
 0
 0
 0
 0
 0
 0
 0
 0
 0
 0
 0
 0
 0
 0
 0
 0
 0
 0
 0
 0
 0
 0
 0
 0
 0
 0
 0
 0
 0
 0
 0
 0
 0
 0
 0
 0
 0
 0
 0
 0
 0
 0
 0
 0
 0
 0
 0
 0
 0
 0

Kentucky 89 • 15-6, 6-2

 xx
 Player
 Total
 3-Ptr
 Rebounds
 Rebounds

 13
 Akhator, Evelyn
 r
 11-15
 0-0
 6-9
 3
 10
 13
 1
 28
 0
 3
 0
 3
 3
 3
 3
 3
 3
 3
 3
 3
 3
 3
 3
 3
 3
 3
 3
 3
 3
 3
 3
 3
 3
 3
 3
 3
 3
 3
 3
 3
 3
 3
 3
 3
 3
 3
 3
 3
 3
 3
 3
 3
 3
 3
 3
 3
 3
 3
 3
 3
 3
 3
 3
 3
 3
 3
 3
 3
 3
 3
 3
 3
 3
 3
 3
 3
 3
 3
 3
 3
 3
 3
 3
 3
 3
 3
 3
 3
 3
 3
 3
 3
 3
 3

Officials: Brian Hall, Scott Yarbrough, Frank Steratore Technical fouls: OLE MISS-None. Kentucky-None. Attendance: 4272

Score by periods	1st	2nd	3rd	4th	Total		In	Off	2nd	Fast
OLE MISS	12	6	18	21	57	Points	Paint	T/O	Chance	Break
Kentucky	24	22	25	18	89	OM	36 44	10 25	3 14	12

Last FG - OM 4th-00:08, UK 4th-01:37. Largest lead - OM by 2 1st-09:22, UK by 38 4th-09:38. OM led for 00:31. UK led for 37:46. Game was tied for 01:39. Score tied - 1 time.

Notables: Kentucky improved to 6-0 in league play when leading at the half ... Kentucky's 89 points marked its highest total in SEC play this season and its second highest overall this season (92 vs. New Hampshire, 11/07/16) ... It was the first time Kentucky has won an SEC game by more than 30 points since Feb. 13, 2014, also against the Rebels (108-78) ... Evelyn Akhator posted her 25th career double-double and scored at least 20 points for the fifth time in six games.

53

#25 KENTUCKY 63, #4 SOUTH CAROLINA 75 - FINAL

Feb. 2, 2017 • Lexington, Ky. (Memorial Coliseum)

味

fficial Basketball Box Score – Game Totals – Final Statistics SOUTH CAROLINA vs Kentucky



2nd Chance 11 10

SOUTH CAROLINA 75 • 19-2, 9-1																	
					Total	3-Ptr		Rel	bour	ıds _							
22	Player				FG-FGA	FG-FGA	FT-FTA	Off	Def	Tot	PF	TP	Α	TO	Blk	Stl	Min
22	WILSON,	A'ja		f	8-14	0-0	4-5	4	5	9	2	20	3	3	5	0	33
41	COATES,	Alaina		С	8-9	0-0	4-5	2	16	18	4	20	1	4	- 1	0	30
03	DAVIS, K	aela		g	3-10	1-4	0-0	0	2	2	3	7	0	3	0	3	26
10	GRAY, All	isha		g	3-6	2-5	3-3	2	3	5	0	11	2	1	1	3	28
52	HARRIS,	Tyasha		g	2-5	2-4	1-2	0	- 1	- 1	1	7	5	2	0	0	27
00	PATRICK,	Victoria			0-1	0-1	0-0	0	0	0	0	0	0	0	0	0	2
01	CUEVAS-	MOORE,	Biano	2	1-5	1-3	0-0	0	0	0	3	3	2	1	0	0	22
04	CLINEY, I				1-1	1-1	0-0	0	1	1	2	3	6	1	0	1	17
12	BRADSHA	W, Araid	on		0-0	0-0	0-0	0	0	0	1	0	0	1	0	0	3
21	HERBERT	HARRIC	SAN,		2-5	0-1	0-0	0	2	2	2	4	0	1	1	0	12
	Team							2	0	2							
	Totals				28-56	7-19	12-15	10	30	40	18	75	19	17	8	7	200
1st	- FG %: 7-17 3FG %: 2-5 FT %: 4-6	41.2% 40.0% 66.7%		8-15 3-6 3-3	53.3% 50.0% 100.0%	3rd: 6-11 1-3 2-3	54.5% 33.3% 66.7%	4th	7-1 1-5 3-3	20	3.8% 0.0% 0.0%	Gam	e: 28- 7- 12-	19	50.0% 36.8% 80.0%		Deadball ebounds 3

Kentucky 63 • 15-8, 6-4 Total A TO BIK SII MIN
0 4 0 2 34
0 1 0 0 22
2 2 0 0 36
5 3 0 2 38
1 2 0 0 36
0 0 0 0 1
1 0 0 13 FG-FGA FG-FGA FT-FTA Off Def Tot Player Akhator, Evelyn 3 4 2 0 0 1 2 2 2 7 0 0 2 1 0 1 1-2 4-5 Akhator, Evelyn Rice, Alyssa Morris, Maci Murray, Taylor Epps, Makayla Poffenberger, Paige Cann, Makenzie Roper, Jaida Team 4-16 1-4 8-22 0-0 2-7 0-1 4-5 4-4 0-0 5-7 0-0 0-0 1-2 21-62 12 17 29 15 63 6-19 15-20 1st - FG %: 7-16 43.8% 3FG %: 1-4 25.0% FT %: 0-0 0.0% 2nd: 2-15 13.3% 3rd: 5-16 31.3% 1-4 25.0% 2-4 50.0% 3-5 60.0% 5-6 83.3% 7-15 46.7% 2-7 28.6% 7-9 77.8%

Officials: Lisa Mattingly, Jesse Dickerson, Roy Gulbeyan Technical fouls: SOUTH CAROLINA-COATES, Alaina. Kentucky-None. Attendance: 5533

 Score by periods
 1st
 2nd
 3rd
 4th
 Total

 SOUTH CAROLINA
 20
 22
 15
 18
 75

 Kentucky
 15
 8
 17
 23
 63

Last FG - SC 4th-00:24, UK 4th-00:51.

Largest lead - SC by 27 3rd-02:51, UK by 1 1st-08:44, Lead changed - 4 times

Sc led for 36:22, UK led for 01:17. Game was tied for 02:21.

Notables: Kentucky lost its first game against a ranked opponent inside Memorial Coliseum this season ... Makayla Epps posted her third consecutive 20+ point game to lead all scorers with 23 points ... The game marked UK's largest margin of defeat (12 points) in SEC play this season ... Kentucky went just 21-of-62 (33.9 percent) from the floor, its lowest percentage in an SEC game this season and the second lowest all season.



Kentucky Women's Basketball Kentucky Combined Team Statistics (as of Feb 02, 2017) All games



RECORD:	OVERALL	HOME	AWAY	NEUTRAL
ALL GAMES	15-8	12-3	3-5	0-0
CONFERENCE	6-4	3-2	3-2	0-0
NON-CONFERENCE	9-4	9-1	0-3	0-0

					Total		3-Poir	nt	F-Thro	W		Rebou	ınds									
##	Player	gp-gs	min	avg	fg-fga	fg%	3fg-fga	3fg%	ft-fta	ft%	off	def	tot	avg	pf	dq	а	to	blk	stl	pts	avg
25	Epps, Makayla	23-23	813	35.3	150-315	.476	20-64	.313	70-95	.737	14	90	104	4.5	31	0	84	61	2	22	390	17.0
13	Akhator, Evelyn	23-23	676	29.4	134-222	.604	0-0	.000	72-111	.649	78	158	236	10.3	59	1	18	41	18	36	340	14.8
24	Murray, Taylor	21-21	689	32.8	91-185	.492	8-33	.242	67-81	.827	33	80	113	5.4	37	0	68	32	1	38	257	12.2
04	Morris, Maci	23-23	763	33.2	93-275	.338	41-123	.333	48-55	.873	10	58	68	3.0	62	1	39	58	15	15	275	12.0
22	Cann, Makenzie	22-3	631	28.7	50-144	.347	34-106	.321	12-19	.632	29	53	82	3.7	26	0	30	22	2	15	146	6.6
45	Rice, Alyssa	23-20	497	21.6	36-93	.387	0-0	.000	19-39	.487	43	60	103	4.5	67	2	19	28	17	9	91	4.0
15	Hardin, Jessica	13-0	180	13.8	14-45	.311	11-29	.379	7-9	.778	5	14	19	1.5	16	0	5	2	1	2	46	3.5
32	Roper, Jaida	22-2	287	13.0	19-62	.306	5-20	.250	14-18	.778	10	13	23	1.0	25	0	32	27	0	9	57	2.6
20	Poffenberger, Paige	15-0	99	6.6	7-18	.389	2-5	.400	0-0	.000	2	12	14	0.9	11	0	1	7	0	3	16	1.1
00	Halsel, LaShae	6-0	11	1.8	0-3	.000	0-0	.000	0-0	.000	2	2	4	0.7	1	0	0	0	1	0	0	0.0
11	Potter, Rachel	2-0	4	2.0	0-3	.000	0-1	.000	0-0	.000	0	0	0	0.0	1	0	0	0	0	0	0	0.0
	Team										31	55	86		1			9				
	Total	23	4650		594-1365	.435	121-381	.318	309-427	.724	257	595	852	37.0	337	4	296	287	57	149	1618	70.3
	Opponents	23	4650		519-1362	.381	145-440	.330	218-298	.732	249	539	788	34.3	422	-	304	341	83	138	1401	60.9

TEAM STATISTICS	UK	OPP
SCORING	1618	1401
Points per game	70.3	60.9
Scoring margin	+9.4	-
FIELD GOALS-ATT	594-1365	519-1362
Field goal pct	.435	.381
3 POINT FG-ATT	121-381	145-440
3-point FG pct	.318	.330
3-pt FG made per game	5.3	6.3
FREE THROWS-ATT	309-427	218-298
Free throw pct	.724	.732
F-Throws made per game	13.4	9.5
REBOUNDS	852	788
Rebounds per game	37.0	34.3
Rebounding margin	+2.8	-
ASSISTS	296	304
Assists per game	12.9	13.2
TURNOVERS	287	341
Turnovers per game	12.5	14.8
Turnover margin	+2.3	-
Assist/turnover ratio	1.0	0.9
STEALS	149	138
Steals per game	6.5	6.0
BLOCKS	57	83
Blocks per game	2.5	3.6
ATTENDANCE	80240	37562
Home games-Avg/Game	15-5349	8-4695
Neutral site-Avg/Game	-	0-0

Score by Periods	1st	2nd	3rd	4th	OT	Totals
Kentucky	384	391	422	400	21	1618
Opponents	297	316	384	379	25	1401

	Date	Opponent		Score	Att.
1	11/11/16	MIAMI	W	82-66	4471
1	11/12/16	ALBANY	W	70-46	4667
	11/17/16	NEW HAMPSHIRE	W	92-43	4793
	11/19/16	at Colorado	L	69-79	1507
	11/23/16	MOREHEAD STATE	W	74-47	4706
	11/27/16	SAMFORD	W	80-57	4569
	12/01/16	OKLAHOMA	W	82-68	4400
	12/4/16	at LOUISVILLE	Lot	67-69	12245
	12/9/16	MIDDLE TENNESSEE	W	61-48	4625
	12/11/16	ARIZONA STATE	Lot	71-73	13225
	12/18/16	RADFORD	W	59-36	4547
	12/21/16	WASHINGTON STATE	W	69-67	4875
	12/29/16	at Duke	L	54-69	4121
*	01/01/17	at Tennessee	L	65-72	9709
*	1/5/17	MIZZOU	W	64-62	4280
*	01/08/17	TEXAS A&M	L	68-77	5669
*	01/12/17	at Alabama	W	71-54	2437
*	01/15/17	GEORGIA	W	82-61	5608
*	01/19/17	at LSU	W	55-42	1875
*	01/22/17	at Auburn	W	64-60	2294
*	01/26/17	OLE MISS	W	89-57	4272
*	01/30/17	at MIZZOU	L	67-73	3374
*	02/02/17	SOUTH CAROLINA	L	63-75	5533

^{1 -} Kentucky Classic (Memorial Coliseum - Lexington, Ky.) * = SEC game



Kentucky Women's Basketball Kentucky Combined Team Statistics (as of Feb 02, 2017) Conference games



RECORD:	OVERALL	HOME	AWAY	NEUTRAL
ALL GAMES	6-4	3-2	3-2	0-0
CONFERENCE	6-4	3-2	3-2	0-0
NON-CONFERENCE	0-0	0-0	0-0	0-0

					Total		3-Poi	nt	F-Thro	W		Rebou	ınds									
##	Player	gp-gs	min	avg	fg-fga	fg%	3fg-fga	3fg%	ft-fta	ft%	off	def	tot	avg	pf	dq	а	to	blk	stl	pts	avg
13	Akhator, Evelyn	10-10	316	31.6	67-103	.650	0-0	.000	34-56	.607	33	63	96	9.6	28	0	5	18	6	15	168	16.8
25	Epps, Makayla	10-10	372	37.2	63-135	.467	13-33	.394	24-34	.706	9	37	46	4.6	14	0	31	24	0	4	163	16.3
04	Morris, Maci	10-10	328	32.8	39-124	.315	20-60	.333	20-23	.870	2	26	28	2.8	31	1	14	25	8	6	118	11.8
24	Murray, Taylor	10-10	332	33.2	38-79	.481	2-13	.154	34-39	.872	18	40	58	5.8	19	0	43	16	1	23	112	11.2
45	Rice, Alyssa	10-10	224	22.4	16-35	.457	0-0	.000	10-19	.526	14	18	32	3.2	32	2	6	10	7	5	42	4.2
22	Cann, Makenzie	9-0	221	24.6	13-49	.265	10-38	.263	1-4	.250	12	16	28	3.1	10	0	8	5	0	1	37	4.1
32	Roper, Jaida	10-0	153	15.3	13-39	.333	5-16	.313	7-8	.875	9	8	17	1.7	15	0	16	13	0	3	38	3.8
20	Poffenberger, Paige	9-0	49	5.4	4-9	.444	2-3	.667	0-0	.000	0	6	6	0.7	8	0	0	4	0	2	10	1.1
00	Halsel, LaShae	2-0	5	2.5	0-1	.000	0-0	.000	0-0	.000	0	0	0	0.0	1	0	0	0	0	0	0	0.0
	Team										9	21	30		1			7				
	Total	10	2000		253-574	.441	52-163	.319	130-183	.710	106	235	341	34.1	159	3	123	122	22	59	688	68.8
	Opponents	10	2000		233-568	.410	54-152	.355	113-143	.790	104	228	332	33.2	183	-	128	141	28	65	633	63.3
	ANACTATICTICS			1.112	0.5	ND.			D. I	0									_			A 1.1

TEAM STATISTICS	UK	OPP
SCORING	688	633
Points per game	68.8	63.3
Scoring margin	+5.5	-
FIELD GOALS-ATT	253-574	233-568
Field goal pct	.441	.410
3 POINT FG-ATT	52-163	54-152
3-point FG pct	.319	.355
3-pt FG made per game	5.2	5.4
FREE THROWS-ATT	130-183	113-143
Free throw pct	.710	.790
F-Throws made per game	13.0	11.3
REBOUNDS	341	332
Rebounds per game	34.1	33.2
Rebounding margin	+0.9	-
ASSISTS	123	128
Assists per game	12.3	12.8
TURNOVERS	122	141
Turnovers per game	12.2	14.1
Turnover margin	+1.9	-
Assist/turnover ratio	1.0	0.9
STEALS	59	65
Steals per game	5.9	6.5
BLOCKS	22	28
Blocks per game	2.2	2.8
ATTENDANCE	25362	19689
Home games-Avg/Game	5-5072	5-3938
Neutral site-Avg/Game	-	0-0

Score by Periods	1st	2nd	3rd	4th	Totals
Kentucky	167	152	183	186	688
Opponents	126	135	174	198	633

	Date	Opponent		Score	Att.
*	01/01/17	at Tennessee	L	65-72	9709
*	1/5/17	MIZZOU	W	64-62	4280
*	01/08/17	TEXAS A&M	L	68-77	5669
*	01/12/17	at Alabama	W	71-54	2437
*	01/15/17	GEORGIA	W	82-61	5608
*	01/19/17	at LSU	W	55-42	1875
*	01/22/17	at Auburn	W	64-60	2294
*	01/26/17	OLE MISS	W	89-57	4272
*	01/30/17	at MIZZOU	L	67-73	3374
*	02/02/17	SOUTH CAROLINA	L	63-75	5533

^{1 -} Kentucky Classic (Memorial Coliseum - Lexington, Ky.) * = SEC game



Kentucky Women's Basketball Kentucky Combined Team Statistics (as of Feb 02, 2017) Last 5 Games



RECORD:	OVERALL	HOME	AWAY	NEUTRAL
ALL GAMES	3-2	1-1	2-1	0-0
CONFERENCE	3-2	1-1	2-1	0-0
NON-CONFERENCE	0-0	0-0	0-0	0-0

					Total		3-Poi	nt	F-Thr	WC		Rebou	ınds									
##	Player	gp-gs	min	avg	fg-fga	fg%	3fg-fga	3fg%	ft-fta	ft%	off	def	tot	avg	pf	dq	а	to	blk	stl	pts	avg
25	Epps, Makayla	5-5	186	37.2	34-66	.515	8-18	.444	13-20	.650	6	24	30	6.0	8	0	13	15	0	2	89	17.8
04	Morris, Maci	5-5	172	34.4	23-71	.324	13-36	.361	12-14	.857	1	18	19	3.8	17	1	7	12	4	3	71	14.2
13	Akhator, Evelyn	5-5	161	32.2	30-52	.577	0-0	.000	10-21	.476	14	29	43	8.6	14	0	0	12	1	8	70	14.0
24	Murray, Taylor	5-5	181	36.2	18-42	.429	0-6	.000	17-20	.850	14	24	38	7.6	8	0	27	11	1	15	53	10.6
32	Roper, Jaida	5-0	72	14.4	6-16	.375	3-8	.375	5-6	.833	6	3	9	1.8	8	0	8	8	0	2	20	4.0
45	Rice, Alyssa	5-5	101	20.2	6-12	.500	0-0	.000	7-13	.538	7	7	14	2.8	15	0	1	6	4	0	19	3.8
22	Cann, Makenzie	4-0	102	25.5	5-21	.238	3-16	.188	1-2	.500	5	6	11	2.8	4	0	3	1	0	0	14	3.5
20	Poffenberger, Paige	4-0	22	5.5	1-1	1.000	0-0	.000	0-0	.000	0	2	2	0.5	2	0	0	1	0	1	2	0.5
00	Halsel, LaShae	1-0	3	3.0	0-1	.000	0-0	.000	0-0	.000	0	0	0	0.0	1	0	0	0	0	0	0	0.0
_	Team										6	4	10		1			5				
	Total	5	1000		123-282	.436	27-84	.321	65-96	.677	59	117	176	35.2	78	1	59	71	10	31	338	67.6
	Opponents	5	1000		114-280	.407	22-71	.310	57-70	.814	51	106	157	31.4	95	-	60	75	15	37	307	61.4

TEAM STATISTICS	UK	OPP
SCORING	338	307
Points per game	67.6	61.4
Scoring margin	+6.2	-
FIELD GOALS-ATT	123-282	114-280
Field goal pct	.436	.407
3 POINT FG-ATT	27-84	22-71
3-point FG pct	.321	.310
3-pt FG made per game	5.4	4.4
FREE THROWS-ATT	65-96	57-70
Free throw pct	.677	.814
F-Throws made per game	13.0	11.4
REBOUNDS	176	157
Rebounds per game	35.2	31.4
Rebounding margin	+3.8	-
ASSISTS	59	60
Assists per game	11.8	12.0
TURNOVERS	71	75
Turnovers per game	14.2	15.0
Turnover margin	+0.8	-
Assist/turnover ratio	0.8	0.8
STEALS	31	37
Steals per game	6.2	7.4
BLOCKS	10	15
Blocks per game	2.0	3.0
ATTENDANČE	9805	7543
Home games-Avg/Game	2-4902	3-2514
Neutral site-Avg/Game	-	0-0

Score by Periods	1st	2nd	3rd	4th	Totals
Kentucky	89	63	90	96	338
Opponents	67	65	80	95	307

	Date	Opponent		Score	Att.
*	01/19/17	at LSU	W	55-42	1875
*	01/22/17	at Auburn	W	64-60	2294
*	01/26/17	OLE MISS	W	89-57	4272
*	01/30/17	at MIZZOU	L	67-73	3374
*	02/02/17	SOUTH CAROLINA	L	63-75	5533

^{1 -} Kentucky Classic (Memorial Coliseum - Lexington, Ky.) * = SEC game



Kentucky Women's Basketball Kentucky Team Game-by-Game Comparison (as of Feb 02, 2017) All games





Opponent	1st 2nd	Score	Mar	Total FG	FG Pct	3-Pointers	3FG Pct	Free Throws	FT Pct	Rebo	unds	Assist	T/Over	Block	Steal	Fouls
MIAMI	38/29 44/37	82-66	+16	31-64/26-63	.484/.413	8-18/10-30	.444/.333	12-21/4-6	.571/.667	39/33	+6	14/16	11/18	4/1	11/6	12/19
ALBANY	36/19 34/27	70-46	+24	22-58/17-67	.379/.254	5-19/4-19	.263/.211	21-26/8-12	.808/.667	44/40	+4	15/9	12/15	6/7	7/3	19/21
NEW HAMPSHIRE	44/20 48/23	92-43	+49	36-69/15-62	.522/.242	12-25/6-21	.480/.286	8-10/7-10	.800/.700	39/35	+4	22/9	5/14	1/5	6/0	10/14
Colorado	35/37 34/42	69-79	(10)	26-57/33-78	.456/.423	5-17/7-26	.294/.269	12-21/6-8	.571/.750	41/39	+2	12/19	17/7	2/5	5/11	13/19
MOREHEAD STATE	33/19 41/28	74-47	+27	30-70/13-57	.429/.228	3-15/8-20	.200/.400	11-15/13-14	.733/.929	46/34	+12	14/10	9/16	3/6	5/4	10/20
SAMFORD	41/17 39/40	80-57	+23	27-52/21-50	.519/.420	2-10/10-24	.200/.417	24-31/5-7	.774/.714	36/21	+15	12/12	6/13	3/1	4/2	12/22
OKLAHOMA	37/39 45/29	82-68	+14	29-59/25-61	.492/.410	7-16/11-30	.438/.367	17-20/7-15	.850/.467	34/35	(1)	16/19	11/17	2/6	9/2	12/18
LOUISVILLE	26/30 30/26	67-69	(2)	24-57/27-74	.421/.365	5-17/6-23	.294/.261	14-20/9-20	.700/.450	40/49	(9)	9/19	19/12	2/3	8/8	23/22
MIDDLE TENNESSEE	35/31 26/17	61-48	+13	24-58/17-49	.414/.347	0-9/6-19	.000/.316	13-17/8-10	.765/.800	44/22	+22	15/12	15/14	4/2	4/5	13/18
ARIZONA STATE	31/24 30/37	71-73	(2)	28-62/28-67	.452/.418	4-16/5-17	.250/.294	11-12/12-15	.917/.800	32/41	(9)	11/17	14/15	0/3	5/6	13/16
RADFORD	30/14 29/22	59-36	+23	24-65/14-53	.369/.264	5-19/2-20	.263/.100	6-10/6-9	.600/.667	43/35	+8	15/7	10/19	4/7	5/5	12/15
WASHINGTON STATE	38/36 31/31	69-67	+2	22-60/26-63	.367/.413	8-21/10-26	.381/.385	17-23/5-11	.739/.455	37/38	(1)	12/12	18/19	2/5	6/9	14/21
Duke	32/37 22/32	54-69	(15)	18-60/24-50	.300/.480	5-16/6-13	.313/.462	13-18/15-18	.722/.833	36/34	+2	6/15	18/21	2/4	15/12	15/14
Tennessee	29/36 36/36	65-72	(7)	25-63/27-60	.397/.450	2-16/5-16	.125/.313	13-15/13-16	.867/.813	34/39	(5)	7/18	5/9	1/2	6/2	17/13
MIZZOU	34/21 30/41	64-62	+2	22-56/23-57	.393/.404	9-19/11-29	.474/.379	11-18/5-7	.611/.714	30/37	(7)	14/15	9/14	1/2	3/5	14/19
TEXAS A&M	33/34 35/43	68-77	(9)	26-59/26-59	.441/.441	3-13/7-15	.231/.467	13-14/18-21	.929/.857	26/38	(12)	11/14	11/13	6/2	6/8	18/14
Alabama	27/24 44/30	71-54	+17	27-56/21-56	.482/.375	4-15/3-10	.267/.300	13-18/9-12	.722/.750	37/33	+4	14/9	15/18	0/1	8/10	18/22
GEORGIA	44/14 38/47	82-61	+21	30-58/22-56	.517/.393	7-16/6-11	.438/.545	15-22/11-17	.682/.647	38/28	+10	18/12	11/12	4/6	5/3	14/20
LSU	23/16 32/26	55-42	+13	23-56/18-55	.411/.327	2-16/1-2	.125/.500	7-13/5-8	.538/.625	45/30	+15	8/6	15/12	3/3	7/9	10/18
Auburn	29/26 35/34	64-60	+4	22-48/22-59	.458/.373	7-22/2-17	.318/.118	13-21/14-14	.619/1000	33/31	+2	12/9	19/14	3/3	5/13	15/19
OLE MISS	46/18 43/39	89-57	+32	34-58/23-61	.586/.377	8-14/5-16	.571/.313	13-21/6-9	.619/.667	38/23	+15	23/16	15/19	4/0	9/3	16/22
MIZZOU	31/30 36/43	67-73	(6)	23-58/23-49	.397/.469	4-13/7-17	.308/.412	17-21/20-24	.810/.833	31/33	(2)	7/10	8/13	0/1	5/5	22/18
SOUTH CAROLINA	23/42 40/33	63-75	(12)	21-62/28-56	.339/.500	6-19/7-19	.316/.368	15-20/12-15	.750/.800	29/40	(11)	9/19	14/17	0/8	5/7	15/18

Note: Game totals are displayed in the format TEAM/OPPONENT for each category



Kentucky Women's Basketball Kentucky Team Game-by-Game (as of Feb 02, 2017) All games



TEAM STATISTICS

				Total		3-Point	ers	Free thr	ows		Rebou	nds								
Opponent	Date	Score		fg-fga	pct	3fg-fga	pct	ft-fta	pct	off	def	tot	avg	pf	а	t/o	blk	stl	pts	avg
MIAMI	11/11/16	82-66	W	31-64	.484	8-18	.444	12-21	.571	12	27	39	39.0	12	14	11	4	11	82	82.0
ALBANY	11/12/16	70-46	W	22-58	.379	5-19	.263	21-26	.808	13	31	44	41.5	19	15	12	6	7	70	76.0
NEW HAMPSHIRE	11/17/16	92-43	W	36-69	.522	12-25	.480	8-10	.800	10	29	39	40.7	10	22	5	1	6	92	81.3
at Colorado	11/19/16	69-79	L	26-57	.456	5-17	.294	12-21	.571	12	29	41	40.8	13	12	17	2	5	69	78.2
MOREHEAD STATE	11/23/16	74-47	W	30-70	.429	3-15	.200	11-15	.733	11	35	46	41.8	10	14	9	3	5	74	77.4
SAMFORD	11/27/16	80-57	W	27-52	.519	2-10	.200	24-31	.774	9	27	36	40.8	12	12	6	3	4	80	77.8
OKLAHOMA	12/01/16	82-68	W	29-59	.492	7-16	.438	17-20	.850	8	26	34	39.9	12	16	11	2	9	82	78.4
at LOUISVILLE	12/4/16	67-69	Lot	24-57	.421	5-17	.294	14-20	.700	8	32	40	39.9	23	9	19	2	8	67	77.0
MIDDLE TENNESSEE	12/9/16	61-48	W	24-58	.414	0-9	.000	13-17	.765	18	26	44	40.3	13	15	15	4	4	61	75.2
ARIZONA STATE	12/11/16	71-73	Lot	28-62	.452	4-16	.250	11-12	.917	7	25	32	39.5	13	11	14	0	5	71	74.8
RADFORD	12/18/16	59-36	W	24-65	.369	5-19	.263	6-10	.600	14	29	43	39.8	12	15	10	4	5	59	73.4
WASHINGTON STATE	12/21/16	69-67	W	22-60	.367	8-21	.381	17-23	.739	14	23	37	39.6	14	12	18	2	6	69	73.0
at Duke	12/29/16	54-69	L	18-60	.300	5-16	.313	13-18	.722	15	21	36	39.3	15	6	18	2	15	54	71.5
at Tennessee	01/01/17	65-72	L	25-63	.397	2-16	.125	13-15	.867	9	25	34	38.9	17	7	5	1	6	65	71.1
MIZZOU	1/5/17	64-62	W	22-56	.393	9-19	.474	11-18	.611	8	22	30	38.3	14	14	9	1	3	64	70.6
TEXAS A&M	01/08/17	68-77	L	26-59	.441	3-13	.231	13-14	.929	8	18	26	37.6	18	11	11	6	6	68	70.4
at Alabama	01/12/17	71-54	W	27-56	.482	4-15	.267	13-18	.722	10	27	37	37.5	18	14	15	0	8	71	70.5
GEORGIA	01/15/17	82-61	W	30-58	.517	7-16	.438	15-22	.682	12	26	38	37.6	14	18	11	4	5	82	71.1
at LSU	01/19/17	55-42	W	23-56	.411	2-16	.125	7-13	.538	13	32	45	37.9	10	8	15	3	7	55	70.3
at Auburn	01/22/17	64-60	W	22-48	.458	7-22	.318	13-21	.619	8	25	33	37.7	15	12	19	3	5	64	69.9
OLE MISS	01/26/17	89-57	W	34-58	.586	8-14	.571	13-21	.619	10	28	38	37.7	16	23	15	4	9	89	70.9
at MIZZOU	01/30/17	67-73	L	23-58	.397	4-13	.308	17-21	.810	16	15	31	37.4	22	7	8	0	5	67	70.7
SOUTH CAROLINA	02/02/17	63-75	L	21-62	.339	6-19	.316	15-20	.750	12	17	29	37.0	15	9	14	0	5	63	70.3
Kentucky		1618		594-1365	.435	121-381	.318	309-427	.724	257	595	852	37.0	337	296	287	57	149	1618	70.3
Opponents		1401		519-1362	.381	145-440	.330	218-298	.732	249	539	788	34.3	422	304	341	83	138	1401	60.9

Games played: 23 Points/game: 70.3 FG Pct: 43.5 3FG Pct: 31.8 FT Pct: 72.4 Rebounds/game: 37.0 Assists/game: 12.9 Turnovers/game: 12.5 Assist/turnover ratio: 1.0 Steals/game: 6.5 Blocks/game: 2.5



Kentucky Women's Basketball Kentucky Opponent Game-by-Game (as of Feb 02, 2017) All games



OPPONENT STATISTICS

				Total		3-Point	ers	Free thi	rows		Rebou	nds								
Opponent	Date	Score		fg-fga	pct	3fg-fga	pct	ft-fta	pct	off	def	tot	avg	pf	а	t/o	blk	stl	pts	avg
MIAMI	11/11/16	82-66	W	26-63	.413	10-30	.333	4-6	.667	10	23	33	33.0	19	16	18	1	6	66	66.0
ALBANY	11/12/16	70-46	W	17-67	.254	4-19	.211	8-12	.667	16	24	40	36.5	21	9	15	7	3	46	56.0
NEW HAMPSHIRE	11/17/16	92-43	W	15-62	.242	6-21	.286	7-10	.700	12	23	35	36.0	14	9	14	5	0	43	51.7
at Colorado	11/19/16	69-79	L	33-78	.423	7-26	.269	6-8	.750	17	22	39	36.8	19	19	7	5	11	79	58.5
MOREHEAD STATE	11/23/16	74-47	W	13-57	.228	8-20	.400	13-14	.929	6	28	34	36.2	20	10	16	6	4	47	56.2
SAMFORD	11/27/16	80-57	W	21-50	.420	10-24	.417	5-7	.714	2	19	21	33.7	22	12	13	1	2	57	56.3
OKLAHOMA	12/01/16	82-68	W	25-61	.410	11-30	.367	7-15	.467	13	22	35	33.9	18	19	17	6	2	68	58.0
at LOUISVILLE	12/4/16	67-69	Lot	27-74	.365	6-23	.261	9-20	.450	21	28	49	35.8	22	19	12	3	8	69	59.4
MIDDLE TENNESSEE	12/9/16	61-48	W	17-49	.347	6-19	.316	8-10	.800	7	15	22	34.2	18	12	14	2	5	48	58.1
ARIZONA STATE	12/11/16	71-73	Lot	28-67	.418	5-17	.294	12-15	.800	14	27	41	34.9	16	17	15	3	6	73	59.6
RADFORD	12/18/16	59-36	W	14-53	.264	2-20	.100	6-9	.667	9	26	35	34.9	15	7	19	7	5	36	57.5
WASHINGTON STATE	12/21/16	69-67	W	26-63	.413	10-26	.385	5-11	.455	12	26	38	35.2	21	12	19	5	9	67	58.2
at Duke	12/29/16	54-69	L	24-50	.480	6-13	.462	15-18	.833	6	28	34	35.1	14	15	21	4	12	69	59.1
at Tennessee	01/01/17	65-72	L	27-60	.450	5-16	.313	13-16	.813	10	29	39	35.4	13	18	9	2	2	72	60.0
MIZZOU	1/5/17	64-62	W	23-57	.404	11-29	.379	5-7	.714	9	28	37	35.5	19	15	14	2	5	62	60.1
TEXAS A&M	01/08/17	68-77	L	26-59	.441	7-15	.467	18-21	.857	15	23	38	35.6	14	14	13	2	8	77	61.2
at Alabama	01/12/17	71-54	W	21-56	.375	3-10	.300	9-12	.750	10	23	33	35.5	22	9	18	1	10	54	60.8
GEORGIA	01/15/17	82-61	W	22-56	.393	6-11	.545	11-17	.647	9	19	28	35.1	20	12	12	6	3	61	60.8
at LSU	01/19/17	55-42	W	18-55	.327	1-2	.500	5-8	.625	7	23	30	34.8	18	6	12	3	9	42	59.8
at Auburn	01/22/17	64-60	W	22-59	.373	2-17	.118	14-14	1.000	11	20	31	34.6	19	9	14	3	13	60	59.8
OLE MISS	01/26/17	89-57	W	23-61	.377	5-16	.313	6-9	.667	10	13	23	34.0	22	16	19	0	3	57	59.7
at MIZZOU	01/30/17	67-73	L	23-49	.469	7-17	.412	20-24	.833	13	20	33	34.0	18	10	13	1	5	73	60.3
SOUTH CAROLINA	02/02/17	63-75	L	28-56	.500	7-19	.368	12-15	.800	10	30	40	34.3	18	19	17	8	7	75	60.9
Opponents		1401		519-1362	.381	145-440	.330	218-298	.732	249	539	788	34.3	422	304	341	83	138	1401	60.9
Kentucky		1618		594-1365	.435	121-381	.318	309-427	.724	257	595	852	37.0	337	296	287	57	149	1618	70.3

Games played: 23 Points/game: 60.9 FG Pct: 38.1 3FG Pct: 33.0 FT Pct: 73.2 Rebounds/game: 34.3 Assists/game: 13.2 Turnovers/game: 14.8 Assist/turnover ratio: 0.9 Steals/game: 6.0 Blocks/game: 3.6



Kentucky Women's Basketball

Kentucky Season Schedule/Results & Leaders (as of Feb 02, 2017)





RECORD:	OVERALL	HOME		ΑW	/AY	NEUTRAL	
ALL GAMES	15-8	12-3			-5	0-0	
CONFERENCE		3-2			-2	0-0	
NON-CONFER	RENCE 9-4	9-1		0-	-3	0-0	
Date	Opponent		Score		Att.	High Points	High Rebounds
11/11/16	1MIAMI	W	82-66		4471	(29)Epps, Makayla	(10)Akhator, Evelyn
11/12/16	1ALBANY	W	70-46		4667	(28)Akhator, Evelyn	(13)Akhator, Evelyn
11/17/16	NEW HAMPSHIRE	W	92-43		4793	(20)Cann, Makenzie	(11)Akhator, Evelyn
11/19/16	at Colorado		69-79	L	1507	(14)Murray, Taylor	(14)Akhator, Evelyn
						(14)Epps, Makayla	
						(14)Morris, Maci	
11/23/16	MOREHEAD STATE	W	74-47		4706	(18)Epps, Makayla	(9)Akhator, Evelyn
						(18)Murray, Taylor	
11/27/16	SAMFORD	W	80-57		4569	(20)Epps, Makayla	(13)Akhator, Evelyn
12/01/16	OKLAHOMA	W	82-68		4400	(30)Epps, Makayla	(8)Morris, Maci
12/4/16	at LOUISVILLE		67-69	Lot	12245	(22)Epps, Makayla	(16)Epps, Makayla
12/9/16	MIDDLE TENNESSEE	W	61-48		4625	(16)Murray, Taylor	(12)Akhator, Evelyn
12/11/16	ARIZONA STATE		71-73	Lot	13225	(29)Morris, Maci	(12)Akhator, Evelyn
12/18/16	RADFORD	W	59-36		4547	(13)Epps, Makayla	(9)Rice, Alyssa
						(13)Akhator, Evelyn	
12/21/16	WASHINGTON STATE	W	69-67		4875	(20)Epps, Makayla	(13)Akhator, Evelyn
12/29/16	at Duke		54-69	L	4121	(18)Murray, Taylor	(15)Akhator, Evelyn
01/01/17	*at Tennessee		65-72	L	9709	(23)Murray, Taylor	(10)Akhator, Evelyn
1/5/17	*MIZZOU	W	64-62		4280	(17)Epps, Makayla	(8)Akhator, Evelyn
01/08/17	*TEXAS A&M		68-77	L	5669	(20)Akhator, Evelyn	(4)Murray, Taylor
						(20)Epps, Makayla	(4)Akhator, Evelyn
							(4)Epps, Makayla
01/12/17	*at Alabama	W	71-54		2437	(29)Akhator, Evelyn	(15)Akhator, Evelyn
01/15/17	*GEORGIA	W	82-61		5608	(24)Akhator, Evelyn	(16)Akhator, Evelyn
01/19/17	*at LSU	W	55-42		1875	(20)Akhator, Evelyn	(13)Murray, Taylor
01/22/17	*at Auburn	W	64-60		2294	(18)Morris, Maci	(9)Morris, Maci
01/26/17	*OLE MISS	W	89-57		4272	(28)Akhator, Evelyn	(13)Akhator, Evelyn
01/30/17	*at MIZZOU		67-73	L	3374	(20)Epps, Makayla	(13)Murray, Taylor
02/02/17	*SOUTH CAROLINA		63-75	L	5533	(23)Epps, Makayla	(9)Epps, Makayla

Attendance Summary	Games	Attend	Avg/Game
Home	15	80240	5349
Away	8	37562	4695
Neutral	0	0	0
Total	23	117802	5122

^{1 -} Kentucky Classic (Memorial Coliseum - Lexington, Ky.) * = SEC game



Kentucky Women's Basketball Kentucky Points-Rebounds-Assists (as of Feb 02, 2017) All games



				00	04	11	13	15	20	22
Opponent	Date	Score		HALSEL,LAS	MORRIS,MAC	POTTER,RAC	AKHATOR,EV	HARDIN,JES	POFFENBERG	CANN,MAKEN
MIAMI	11/11/16	82-66	W	DNP	11-2-2	DNP	18-10-1	5-3-0	DNP	7-7-2
ALBANY	11/12/16	70-46	W	0-0-0	8-4-2	DNP	28-13-0	6-5-0	0-1-0	8-4-1
NEW HAMPSHIRE	11/17/16	92-43	W	0-0-0	10-1-1	0-0-0	17-11-3	11-0-1	2-3-0	20-5-4
at Colorado	11/19/16	69-79	L	DNP	14-4-2	DNP	12-14-1	0-2-0	DNP	5-3-1
MOREHEAD STATE	11/23/16	74-47	W	0-1-0	14-6-1	DNP	11-9-0	2-0-0	0-0-0	7-7-1
SAMFORD	11/27/16	80-57	W	DNP	8-1-3	DNP	15-13-4	8-4-1	DNP	12-1-1
OKLAHOMA	12/01/16	82-68	W	DNP	19-8-1	DNP	11-6-1	3-1-1	DNP	10-4-3
at LOUISVILLE	12/4/16	67-69	L	DNP	10-3-0	DNP	8-5-1	3-0-0	DNP	3-4-1
MIDDLE TENNESSEE	12/9/16	61-48	W	DNP	2-3-3	DNP	13-12-0	0-2-0	DNP	6-1-3
ARIZONA STATE	12/11/16	71-73	L	DNP	29-1-3	DNP	6-12-0	0-1-1	DNP	6-1-0
RADFORD	12/18/16	59-36	W	0-3-0	7-2-4	0-0-0	13-7-0	2-1-1	2-3-1	11-7-1
WASHINGTON STATE	12/21/16	69-67	W	DNP	14-2-3	DNP	19-13-1	3-0-0	2-1-0	9-6-3
at Duke	12/29/16	54-69	L	DNP	11-3-0	DNP	1-15-1	3-0-0	0-0-0	5-4-1
at Tennessee	01/01/17	65-72	L	DNP	15-2-1	DNP	11-10-0	DNP	0-0-0	0-2-0
MIZZOU	1/5/17	64-62	W	DNP	11-0-2	DNP	14-8-0	DNP	3-0-0	3-2-1
TEXAS A&M	01/08/17	68-77	L	DNP	6-2-1	DNP	20-4-2	DNP	5-0-0	0-2-1
at Alabama	01/12/17	71-54	W	DNP	8-0-1	DNP	29-15-3	DNP	0-4-0	9-6-0
GEORGIA	01/15/17	82-61	W	0-0-0	7-5-2	DNP	24-16-0	DNP	0-0-0	11-5-3
at LSU	01/19/17	55-42	W	DNP	8-3-0	DNP	20-11-0	DNP	0-0-0	2-5-1
at Auburn	01/22/17	64-60	W	DNP	18-9-1	DNP	7-6-0	DNP	0-0-0	6-2-1
OLE MISS	01/26/17	89-57	W	0-0-0	17-5-3	DNP	28-13-0	DNP	2-2-0	DNP
at MIZZOU	01/30/17	67-73	L	DNP	14-1-1	DNP	8-6-0	DNP	DNP	0-1-1
SOUTH CAROLINA	02/02/17	63-75	L	DNP	14-1-2	DNP	7-7-0	DNP	0-0-0	6-3-0

			24	25	32	45
Date	Score		MURRAY,TAY	EPPS,MAKAY	ROPER,JAID	RICE,ALYSS
11/11/16	82-66	W	8-4-3	29-3-5	0-0-1	4-3-0
11/12/16	70-46	W	4-3-3	8-2-6	0-0-1	8-7-2
11/17/16	92-43	W	6-3-2	14-2-5	2-1-6	10-7-0
11/19/16	69-79	L	14-6-2	14-1-4	4-1-0	6-4-2
11/23/16	74-47	W	18-8-2	18-3-9	2-0-0	2-6-1
11/27/16	80-57	W	15-5-1	20-5-2	0-0-0	2-5-0
12/01/16	82-68	W	9-6-3	30-3-5	0-0-0	0-4-2
12/4/16	67-69	L	21-5-1	22-16-6	DNP	0-5-0
12/9/16	61-48	W	16-7-3	13-3-3	7-3-3	4-6-0
12/11/16	71-73	L	16-4-4	14-7-2	0-0-0	0-2-1
12/18/16	59-36	W	DNP	13-5-1	2-1-4	9-9-3
12/21/16	69-67	W	DNP	20-5-3	0-0-1	2-8-1
12/29/16	54-69	L	18-4-1	12-3-2	2-0-0	2-5-1
01/01/17	65-72	L	23-6-2	8-4-2	2-0-1	6-7-1
1/5/17	64-62	W	7-3-2	17-5-5	5-3-2	4-4-2
01/08/17	68-77	L	11-4-5	20-4-2	2-1-0	4-4-0
01/12/17	71-54	W	4-4-4	16-1-3	2-2-1	3-1-2
01/15/17	82-61	W	14-3-3	13-2-6	7-2-4	6-2-0
01/19/17	55-42	W	11-13-5	9-6-1	5-3-1	0-2-0
01/22/17	64-60	W	14-3-5	17-7-4	0-1-1	2-1-0
01/26/17	89-57	W	8-5-8	20-4-6	7-1-5	7-8-1
01/30/17	67-73	L	18-13-4	20-4-1	7-3-0	0-1-0
02/02/17	63-75	L	2-4-5	23-9-1	1-1-1	10-2-0
	11/11/16 11/12/16 11/17/16 11/19/16 11/23/16 11/27/16 12/01/16 12/4/16 12/9/16 12/11/16 12/11/16 12/21/16 12/21/16 12/29/16 01/01/17 1/5/17 01/08/17 01/12/17 01/12/17 01/12/17 01/12/17 01/22/17 01/26/17 01/30/17	11/11/16 82-66 11/12/16 70-46 11/17/16 92-43 11/19/16 69-79 11/23/16 74-47 11/27/16 80-57 12/01/16 82-68 12/4/16 67-69 12/9/16 61-48 12/11/16 71-73 12/18/16 59-36 12/21/16 69-67 12/29/16 54-69 01/01/17 65-72 1/5/17 64-62 01/08/17 68-77 01/12/17 71-54 01/15/17 82-61 01/19/17 55-42 01/22/17 64-60 01/26/17 89-57 01/30/17 67-73	11/11/16 82-66 W 11/12/16 70-46 W 11/17/16 92-43 W 11/19/16 69-79 L 11/23/16 74-47 W 11/27/16 80-57 W 12/01/16 82-68 W 12/4/16 67-69 L 12/9/16 61-48 W 12/11/16 59-36 W 12/21/16 69-67 W 12/29/16 54-69 L 01/01/17 65-72 L 1/5/17 64-62 W 01/08/17 68-77 L 01/12/17 71-54 W 01/15/17 82-61 W 01/19/17 55-42 W 01/12/17 64-60 W 01/26/17 89-57 W 01/26/17 89-57 W 01/30/17 67-73 L	Date Score MURRAY,TAY 11/11/16 82-66 W 8-4-3 11/12/16 70-46 W 4-3-3 11/17/16 92-43 W 6-3-2 11/19/16 69-79 L 14-6-2 11/23/16 74-47 W 18-8-2 11/27/16 80-57 W 15-5-1 12/01/16 82-68 W 9-6-3 12/4/16 67-69 L 21-5-1 12/9/16 61-48 W 16-7-3 12/11/16 71-73 L 16-4-4 12/18/16 59-36 W DNP 12/29/16 54-69 L 18-4-1 01/01/17 65-72 L 23-6-2 1/5/17 64-69 W 7-3-2 01/08/17 68-77 L 11-4-5 01/12/17 71-54 W 4-4-4 01/15/17 82-61 W 14-3-3 01/19/17 55-42 W	Date Score MURRAY,TAY EPPS,MAKAY 11/11/16 82-66 W 8-4-3 29-3-5 11/12/16 70-46 W 4-3-3 8-2-6 11/17/16 92-43 W 6-3-2 14-2-5 11/19/16 69-79 L 14-6-2 14-1-4 11/23/16 74-47 W 18-8-2 18-3-9 11/27/16 80-57 W 15-5-1 20-5-2 12/01/16 82-68 W 9-6-3 30-3-5 12/4/16 67-69 L 21-5-1 22-16-6 12/9/16 61-48 W 16-7-3 13-3-3 12/11/16 71-73 L 16-4-4 14-7-2 12/18/16 59-36 W DNP 13-5-1 12/21/16 69-67 W DNP 20-5-3 12/29/16 54-69 L 18-4-1 12-3-2 01/01/17 65-72 L 23-6-2 8-4-2 1/5/17 64	Date Score MURRAY,TAY EPPS,MAKAY ROPER,JAID 11/11/16 82-66 W 8-4-3 29-3-5 0-0-1 11/12/16 70-46 W 4-3-3 8-2-6 0-0-1 11/17/16 92-43 W 6-3-2 14-2-5 2-1-6 11/19/16 69-79 L 14-6-2 14-1-4 4-1-0 11/23/16 74-47 W 18-8-2 18-3-9 2-0-0 11/27/16 80-57 W 15-5-1 20-5-2 0-0-0 12/01/16 82-68 W 9-6-3 30-3-5 0-0-0 12/4/16 67-69 L 21-5-1 22-16-6 DNP 12/9/16 61-48 W 16-7-3 13-3-3 7-3-3 12/11/16 71-73 L 16-4-4 14-7-2 0-0-0 12/18/16 59-36 W DNP 13-5-1 2-1-4 12/29/16 54-69 L 18-4-1 12-3-2 2-0-0



Kentucky Women's Basketball Kentucky Game-by-Game Highs (as of Feb 02, 2017) All games



Opponent	Date	Score	Points	Rebounds	Assists	Steals	Blocked shots
MIAMI	11/11/16	82-66	29-Epps, Makayla	10-Akhator, Evelyn	5-Epps, Makayla	3-Epps, Makayla Murray, Taylor Cann, Makenzie	2-Akhator, Evelyn
ALBANY	11/12/16	70-46	28-Akhator, Evelyn	13-Akhator, Evelyn	6-Epps, Makayla	2-Morris, Maci	4-Akhator, Evelyn
NEW HAMPSHIRE	11/17/16	92-43	20-Cann, Makenzie	11-Akhator, Evelyn	6-Roper, Jaida	3-Epps, Makayla	1-Akhator, Evelyn
at Colorado	11/19/16	69-79	14-Morris, Maci Epps, Makayla Murray, Taylor	14-Akhator, Evelyn	4-Epps, Makayla	2-Epps, Makayla Cann, Makenzie	1-Morris, Maci Akhator, Evelyn
MOREHEAD STATE	11/23/16	74-47	18-Murray, Taylor Epps, Makayla	9-Akhator, Evelyn	9-Epps, Makayla	2-Murray, Taylor	2-Rice, Alyssa
SAMFORD	11/27/16	80-57	20-Epps, Makayla	13-Akhator, Evelyn	4-Akhator, Evelyn	1-Cann, Makenzie Akhator, Evelyn Morris, Maci Hardin, Jessica	2-Rice, Alyssa
OKLAHOMA	12/01/16	82-68	30-Epps, Makayla	8-Morris, Maci	5-Epps, Makayla	3-Murray, Taylor	1-Cann, Makenzie Epps, Makayla
at LOUISVILLE	12/4/16	67-69	22-Epps, Makayla	16-Epps, Makayla	6-Epps, Makayla	3-Epps, Makayla	1-Rice, Alyssa Morris, Maci
MIDDLE TENNESSEE	12/9/16	61-48	16-Murray, Taylor	12-Akhator, Evelyn	3-Roper, Jaida Murray, Taylor Cann, Makenzie Morris, Maci Epps, Makayla	3-Murray, Taylor	1-Rice, Alyssa Akhator, Evelyn Morris, Maci Hardin, Jessica
ARIZONA STATE	12/11/16	71-73	29-Morris, Maci	12-Akhator, Evelyn	4-Murray, Taylor	2-Akhator, Evelyn	None
RADFORD	12/18/16	59-36	13-Akhator, Evelyn Epps, Makayla	9-Rice, Alyssa	4-Roper, Jaida Morris, Maci	2-Roper, Jaida Akhator, Evelyn	2-Rice, Alyssa
WASHINGTON STATE	12/21/16	69-67	20-Epps, Makayla	13-Akhator, Evelyn	3-Cann, Makenzie Epps, Makayla Morris, Maci	3-Akhator, Evelyn	1-Epps, Makayla Akhator, Evelyn
at Duke	12/29/16	54-69	18-Murray, Taylor	15-Akhator, Evelyn	2-Epps, Makayla	5-Cann, Makenzie	1-Rice, Alyssa Morris, Maci
at Tennessee	01/01/17	65-72	23-Murray, Taylor	10-Akhator, Evelyn	2-Murray, Taylor Epps, Makayla	2-Morris, Maci Murray, Taylor	1-Morris, Maci
MIZZOU	1/5/17	64-62	17-Epps, Makayla	8-Akhator, Evelyn	5-Epps, Makayla	1-Rice, Alyssa Akhator, Evelyn Epps, Makayla	1-Rice, Alyssa
TEXAS A&M	01/08/17	68-77	20-Epps, Makayla Akhator, Evelyn	4-Rice, Alyssa Epps, Makayla Akhator, Evelyn Murray, Taylor	5-Murray, Taylor	3-Akhator, Evelyn	3-Akhator, Evelyn
at Alabama	01/12/17	71-54	29-Akhator, Evelyn	15-Akhator, Evelyn	4-Murray, Taylor	4-Murray, Taylor	None
GEORGIA	01/15/17	82-61	24-Akhator, Evelyn	16-Akhator, Evelyn	6-Epps, Makayla	2-Akhator, Evelyn Rice, Alyssa	2-Akhator, Evelyn Morris, Maci
at LSU	01/19/17		20-Akhator, Evelyn	13-Murray, Taylor	5-Murray, Taylor	3-Murray, Taylor	2-Morris, Maci
at Auburn	01/22/17	64-60	18-Morris, Maci	9-Morris, Maci	5-Murray, Taylor	3-Murray, Taylor	1-Akhator, Evelyn Morris, Maci Rice, Alyssa
OLE MISS	01/26/17	89-57	28-Akhator, Evelyn	13-Akhator, Evelyn	8-Murray, Taylor	4-Murray, Taylor	3-Rice, Alyssa
at MIZZOU	01/30/17	67-73	20-Epps, Makayla	13-Murray, Taylor	4-Murray, Taylor	3-Murray, Taylor	None
SOUTH CAROLINA	02/02/17	63-75	23-Epps, Makayla	9-Epps, Makayla	5-Murray, Taylor	2-Murray, Taylor Akhator, Evelyn	None



Kentucky Women's Basketball Kentucky Team High/Low Analysis (as of Feb 02, 2017) All games



Kentucky - TEAM GAME HIGHS

POINTS	92 89 82 82 82		NEW HAMPSHIRE (11/17/16) OLE MISS (01/26/17) GEORGIA (01/15/17) OKLAHOMA (12/01/16) MIAMI (11/11/16)
FIELD GOALS MADE	36		NEW HAMPSHIRE (11/17/16)
FIELD GOAL ATTEMPTS	34 70 69		OLE MISS (01/26/17) MOREHEAD STATE (11/23/16) NEW HAMPSHIRE (11/17/16)
FIELD GOAL PERCENTAGE	.586 .522	(34-58) (36-69)	OLE MISS (01/26/17) NEW HAMPSHIRE (11/17/16)
3 PT FIELD GOALS MADE	12	(00 07)	NEW HAMPSHIRE (11/17/16) MIZZOU (1/5/17)
3 PT FG ATTEMPTS	25 22		NEW HAMPSHIRE (11/17/16) at Auburn (01/22/17)
3 PT FG PERCENTAGE	.571	(8-14) (12-25)	OLE MISS (01/26/17) NEW HAMPSHIRE (11/17/16)
FREE THROWS MADE	.480	(12-25)	SAMFORD (11/27/16)
FREE THROW ATTEMPTS	21 31		ALBANY (11/12/16) SAMFORD (11/27/16)
FREE THROW PERCENTAGE	.929		ALBANY (11/12/16) TEXAS A&M (01/08/17)
REBOUNDS	.917 46	(11-12)	ARIZONA STATE (12/11/16) MOREHEAD STATE (11/23/16)
ASSISTS	45 23 22		at LSU (01/19/17) OLE MISS (01/26/17)
STEALS	15 11		NEW HAMPSHIRE (11/17/16) at Duke (12/29/16)
BLOCKED SHOTS	6		MIAMI (11/11/16) TEXAS A&M (01/08/17)
TURNOVERS	6 19		ALBANY (11/12/16) at Auburn (01/22/17)
FOULS	19 23 22		at LOUISVILLE (12/4/16) at LOUISVILLE (12/4/16) at MIZZOU (01/30/17)



Kentucky Women's Basketball Kentucky High/Low Analysis (as of Feb 02, 2017) All games



Opponent - GAME HIGHS

POINTS	79 77 75 73		at Colorado (11/19/16) TEXAS A&M (01/08/17) SOUTH CAROLINA (02/02/17) at MIZZOU (01/30/17)
FIELD GOALS MADE	73 33 28 28		ARIZONA STATE (12/11/16) at Colorado (11/19/16) SOUTH CAROLINA (02/02/17) ARIZONA STATE (12/11/16)
FIELD GOAL ATTEMPTS	78 74		at Colorado (11/19/16) at LOUISVILLE (12/4/16)
FIELD GOAL PERCENTAGE	.500 .480	(28-56) (24-50)	SOUTH CAROLINA (02/02/17) at Duke (12/29/16)
3 PT FIELD GOALS MADE	11	(= : 00)	MIZZOU (1/5/17) OKLAHOMA (12/01/16)
3 PT FG ATTEMPTS	30 30		OKLAHOMA (12/01/16) MIAMI (11/11/16)
3 PT FG PERCENTAGE	.545 .500	(6-11) (1-2)	GEORGIA (01/15/17) at LSU (01/19/17)
FREE THROWS MADE	20 18	` ,	at MIZZOU (01/30/17) TEXAS A&M (01/08/17)
FREE THROW ATTEMPTS	24 21		at MIZZOU (01/30/17) TEXAS A&M (01/08/17)
FREE THROW PERCENTAGE	1.000 .929	(14-14) (13-14)	at Auburn (01/22/17) MOREHEAD STATE (11/23/16)
REBOUNDS	49 41	, ,	at LOUISVILLE (12/4/16) ARIZONA STATE (12/11/16)
ASSISTS	19 19 19 19		SOUTH CAROLINA (02/02/17) at LOUISVILLE (12/4/16) OKLAHOMA (12/01/16) at Colorado (11/19/16)
STEALS	13 12		at Auburn (01/22/17) at Duke (12/29/16)
BLOCKED SHOTS	8 7 7		SOUTH CAROLINA (02/02/17) RADFORD (12/18/16) ALBANY (11/12/16)
TURNOVERS	21 19 19		at Duke (12/29/16) OLE MISS (01/26/17) WASHINGTON STATE (12/21/16)
FOULS	19 22 22 22 22		RADFORD (12/18/16) OLE MISS (01/26/17) at Alabama (01/12/17) at LOUISVILLE (12/4/16) SAMFORD (11/27/16)



Kentucky Women's Basketball Kentucky High/Low Analysis (as of Feb 02, 2017) All games



Kentucky - GAME LOWS

POINTS	54 55 59 61 63		at Duke (12/29/16) at LSU (01/19/17) RADFORD (12/18/16) MIDDLE TENNESSEE (12/9/16) SOUTH CAROLINA (02/02/17)
FIELD GOALS MADE	18 21		at Duke (12/29/16) SOUTH CAROLINA (02/02/17)
FIELD GOAL ATTEMPTS	48 52		at Auburn (01/22/17) SAMFORD (11/27/16)
FIELD GOAL PERCENTAGE	.300 .339	(18-60) (21-62)	at Duke (12/29/16)
3 PT FIELD GOALS MADE	0 2 2		MIDDLE TENNESSEE (12/9/16) SAMFORD (11/27/16) at Tennessee (01/01/17)
3 PT FG ATTEMPTS	2 9 10		at LSU (01/19/17) MIDDLE TENNESSEE (12/9/16) SAMFORD (11/27/16)
3 PT FG PERCENTAGE	.000 .125 .125	(0-9) (2-16) (2-16)	MIDDLE TENNESSEE (12/9/16) at Tennessee (01/01/17) at LSU (01/19/17)
FREE THROWS MADE	6	(2 .0)	RADFORD (12/18/16) at LSU (01/19/17)
FREE THROW ATTEMPTS	10 10		NEW HAMPSHIRE (11/17/16) RADFORD (12/18/16)
FREE THROW PERCENTAGE	.538 .571 .571	(7-13) (12-21) (12-21)	
REBOUNDS	26 29	(12-21)	TEXAS A&M (01/08/17) SOUTH CAROLINA (02/02/17)
ASSISTS	6 7		at Duke (12/29/16) at Tennessee (01/01/17)
STEALS	7 3 4		at MIZZOU (01/30/17) MIZZOU (1/5/17) SAMFORD (11/27/16)
BLOCKED SHOTS	4 0 0 0		MIDDLE TENNESSEE (12/9/16) ARIZONA STATE (12/11/16) at Alabama (01/12/17) at MIZZOU (01/30/17)
TURNOVERS	0 5 5		SOUTH CAROLINA (02/02/17) NEW HAMPSHIRE (11/17/16) at Tennessee (01/01/17)
FOULS	10 10 10		NEW HAMPSHIRE (11/17/16) MOREHEAD STATE (11/23/16) at LSU (01/19/17)



Kentucky Women's Basketball Kentucky High/Low Analysis (as of Feb 02, 2017) All games



Opponent - GAME LOWS

POINTS	36 42 43 46 47		RADFORD (12/18/16) at LSU (01/19/17) NEW HAMPSHIRE (11/17/16) ALBANY (11/12/16) MOREHEAD STATE (11/23/16)
FIELD GOALS MADE	13 14		MOREHEAD STATE (11/23/16) RADFORD (12/18/16)
FIELD GOAL ATTEMPTS	49 49		MIDDLE TENNESSEE (12/9/16) at MIZZOU (01/30/17)
FIELD GOAL PERCENTAGE	.228	(13-57) (15-62)	MOREHEAD STATE (11/23/16) NEW HAMPSHIRE (11/17/16)
3 PT FIELD GOALS MADE	1 2	(13-02)	at LSU (01/19/17) RADFORD (12/18/16)
3 PT FG ATTEMPTS	2 2 10		at Auburn (01/22/17) at LSU (01/19/17) at Alabama (01/12/17)
3 PT FG PERCENTAGE	.100	(2-20) (2-17)	RADFORD (12/18/16) at Auburn (01/22/17)
FREE THROWS MADE	4 5 5 5	(2 17)	MIAMI (11/11/16) SAMFORD (11/27/16) WASHINGTON STATE (12/21/16) MIZZOU (1/5/17)
FREE THROW ATTEMPTS	5 6 7 7		at LSU (01/19/17) MIAMI (11/11/16) SAMFORD (11/27/16) MIZZOU (1/5/17)
FREE THROW PERCENTAGE	.450 .455	(9-20) (5-11)	at LOUISVILLE (12/4/16) WASHINGTON STATE (12/21/16)
REBOUNDS	21 22	(3-11)	SAMFORD (11/27/16) MIDDLE TENNESSEE (12/9/16)
ASSISTS	6 7		at LSU (01/19/17) RADFORD (12/18/16)
STEALS	0 2 2		NEW HAMPSHIRE (11/17/16) SAMFORD (11/27/16) OKLAHOMA (12/01/16)
BLOCKED SHOTS	2 0 1 1		at Tennessee (01/01/17) OLE MISS (01/26/17) MIAMI (11/11/16) SAMFORD (11/27/16) at Alabama (01/12/17)
TURNOVERS	1 7 9		at MIZZOU (01/30/17) at Colorado (11/19/16) at Tennessee (01/01/17)
FOULS	13 14 14 14		at Tennessee (01/01/17) at Tennessee (01/01/17) NEW HAMPSHIRE (11/17/16) at Duke (12/29/16) TEXAS A&M (01/08/17)



Kentucky Women's Basketball Kentucky Player High/Low Analysis (as of Feb 02, 2017) All games



Kentucky - INDIVIDUAL GAME HIGHS

Points	30		Epps, Makayla vs OKLAHOMA (12/01/16)
	29		Akhator, Evelyn at Alabama (01/12/17)
	29		Morris, Maci vs ARIZONA STATE (12/11/16)
	29		Epps, Makayla vs MIAMI (11/11/16)
	28		Akhator, Evelyn vs OLE MISS (01/26/17)
	28		Akhator, Evelyn vs ALBANY (11/12/16)
Field Goals Made	12		Akhator, Evelyn at Alabama (01/12/17)
	12		Epps, Makayla vs OKLAHOMA (12/01/16)
Field Goal Att.	22		Epps, Makayla vs SOUTH CAROLINA (02/02/17)
	21		Morris, Maci at Tennessee (01/01/17)
FG Pct (min 5 made)	1.000	(5-5)	Akhator, Evelyn at Tennessee (01/01/17)
	.857	(12-14)	Akhator, Evelyn at Alabama (01/12/17)
3-Point FG Made	6		Cann, Makenzie vs NEW HAMPSHIRE (11/17/16)
	5		Morris, Maci vs OLE MISS (01/26/17)
3-Point FG Att.	10		Morris, Maci at Auburn (01/22/17)
	9		Morris, Maci vs OLE MISS (01/26/17)
	9		Morris, Maci at Tennessee (01/01/17)
3-Pt FG Pct (min 2 made)	1.000	(2-2)	Murray, Taylor vs MIZZOU (1/5/17)
,	1.000	(2-2)	Murray, Taylor at Duke (12/29/16)
Free Throws Made	10	, ,	Murray, Taylor at MIZZOU (01/30/17)
	9		Akhator, Evelyn vs WASHINGTON STATE (12/21/16)
	9		Morris, Maci vs ARIZONA STATE (12/11/16)
Free Throw Att.	15		Epps, Makayla vs MIAMI (11/11/16)
	12		Akhator, Evelyn vs WASHINGTON STATE (12/21/16)
FT Pct (min 3 made)	1.000	(10-10)	Murray, Taylor at MIZZOU (01/30/17)
Triot (mir o mado)	1.000	(9-9)	Morris, Maci vs ARIZONA STATE (12/11/16)
	1.000	(8-8)	Akhator, Evelyn vs TEXAS A&M (01/08/17)
	1.000	(8-8)	Akhator, Evelyn vs ALBANY (11/12/16)
	1.000	(6-6)	Murray, Taylor vs GEORGIA (01/15/17)
	1.000	(4-4)	Morris, Maci vs SOUTH CAROLINA (02/02/17)
	1.000	(4-4)	Morris, Maci vs 300111 CAROLINA (02/02/17) Morris, Maci at Duke (12/29/16)
	1.000	(4-4)	Murray, Taylor at Duke (12/29/16)
	1.000	(4-4)	Epps, Makayla vs WASHINGTON STATE (12/21/16)
	1.000	(4-4)	Murray, Taylor vs MIDDLE TENNESSEE (12/9/16)
	1.000	(4-4)	Morris, Maci vs OKLAHOMA (12/01/16)
	1.000		Epps, Makayla vs ALBANY (11/12/16)
		(4-4)	• • • • • • • • • • • • • • • • • • • •
	1.000	(3-3)	Epps, Makayla at Auburn (01/22/17)
	1.000	(3-3)	Morris, Maci at LSU (01/19/17)
	1.000	(3-3)	Murray, Taylor vs TEXAS A&M (01/08/17)
	1.000	(3-3)	Morris, Maci at Tennessee (01/01/17)
Doboundo	1.000	(3-3)	Cann, Makenzie vs ALBANY (11/12/16)
Rebounds	16		Akhator, Evelyn vs GEORGIA (01/15/17)
A: - t -	16		Epps, Makayla at LOUISVILLE (12/4/16)
Assists	9		Epps, Makayla vs MOREHEAD STATE (11/23/16)
	8		Murray, Taylor vs OLE MISS (01/26/17)
Steals	5		Cann, Makenzie at Duke (12/29/16)
	4		Murray, Taylor vs OLE MISS (01/26/17)
	4		Murray, Taylor at Alabama (01/12/17)
D	4		Akhator, Evelyn at Duke (12/29/16)
Blocked Shots	4		Akhator, Evelyn vs ALBANY (11/12/16)
	3		Rice, Alyssa vs OLE MISS (01/26/17)
_	3		Akhator, Evelyn vs TEXAS A&M (01/08/17)
Turnovers	7		Epps, Makayla at LOUISVILLE (12/4/16)

	6	Morris, Maci at Auburn (01/22/17)
	6	Epps, Makayla at Auburn (01/22/17)
	6	Morris, Maci at Alabama (01/12/17)
	6	Morris, Maci vs WASHINGTON STATE (12/21/16)
	6	Epps, Makayla vs ARIZONA STATE (12/11/16)
Fouls	5	Morris, Maci vs SOUTH CAROLINA (02/02/17)
	5	Rice, Alyssa vs GEORGIA (01/15/17)
	5	Rice, Alyssa vs TEXAS A&M (01/08/17)
	5	Akhator, Evelyn at LOUISVILLE (12/4/16)
Minutes	45	Epps, Makayla at LOUISVILLE (12/4/16)
	45	Cann, Makenzie at LOUISVILLE (12/4/16)
	44	Murray, Taylor at LOUISVILLE (12/4/16)
	42	Morris, Maci at LOUISVILLE (12/4/16)
	41	Epps, Makayla vs ARIZONA STATE (12/11/16)





Kentucky Women's Basketball Kentucky Opponent High/Low Analysis (as of Feb 02, 2017) All games

OPPONENT INDIVIDUAL GAME HIGHS

Points	26		Knox, Curtyce vs TEXAS A&M (01/08/17)
	26		HINES-ALLEN, Myisha at LOUISVILLE (12/4/16)
	24		Wade, Shaquera at Alabama (01/12/17)
	24		Lexie Brown at Duke (12/29/16)
	22		Montgomery, Brandy at Auburn (01/22/17)
	22		MICHAELIS, Sierra vs MIZZOU (1/5/17)
	22		Russell, Mercedes at Tennessee (01/01/17)
Field Goals Made	13		HINES-ALLEN, Myisha at LOUISVILLE (12/4/16)
	11		Wade, Shaquera at Alabama (01/12/17)
Field Goal Att.	22		HINES-ALLEN, Myisha at LOUISVILLE (12/4/16)
	21		Leonard, Kennedy at Colorado (11/19/16)
FG Pct (min 5 made)	.889	(8-9)	COATES, Alaina vs SOUTH CAROLINA (02/02/17)
	.846	(11-13)	Wade, Shaquera at Alabama (01/12/17)
3-Point FG Made	6		Swedlund, Alexys vs WASHINGTON STATE (12/21/16)
	5		PETTY, Ty vs MIDDLE TENNESSEE (12/9/16)
	5		Little, Peyton vs OKLAHOMA (12/01/16)
3-Point FG Att.	12		MICHAELIS, Sierra vs MIZZOU (1/5/17)
	12		Little, Peyton vs OKLAHOMA (12/01/16)
3-Pt FG Pct (min 2 made)	1.000	(3-3)	Armbrister, Shanea vs GEORGIA (01/15/17)
o i i i o i ci (i i i i z i i ade)	1.000	(3-3)	Knox, Curtyce vs TEXAS A&M (01/08/17)
	1.000	(2-2)	Wade, Shaquera at Alabama (01/12/17)
Free Throws Made	1.000	(2-2)	PORTER, Cierra at MIZZOU (01/30/17)
Free Tillows Made	8		
From Throw Att			Lexie Brown at Duke (12/29/16)
Free Throw Att.	11		PORTER, Cierra at MIZZOU (01/30/17)
FT Dat (mile 2 mands)	9	(11 11)	CUNNINGHAM, Sophie at MIZZOU (01/30/17)
FT Pct (min 3 made)	1.000	(11-11)	PORTER, Cierra at MIZZOU (01/30/17)
	1.000	(8-8)	Lexie Brown at Duke (12/29/16)
	1.000	(6-6)	Montgomery, Brandy at Auburn (01/22/17)
	1.000	(4-4)	Frerking, Katie at Auburn (01/22/17)
	1.000	(4-4)	Nichols, Hannah vs SAMFORD (11/27/16)
	1.000	(4-4)	WELLS, Aaliyah vs MOREHEAD STATE (11/23/16)
	1.000	(4-4)	Fogarty, Kat vs NEW HAMPSHIRE (11/17/16)
	1.000	(3-3)	GRAY, Allisha vs SOUTH CAROLINA (02/02/17)
	1.000	(3-3)	Alston, Alissa vs OLE MISS (01/26/17)
	1.000	(3-3)	MONCRIEF, Raigyne at LSU (01/19/17)
	1.000	(3-3)	Costa, Simone vs GEORGIA (01/15/17)
	1.000	(3-3)	ROSS, Rachael vs RADFORD (12/18/16)
Rebounds	18		COATES, Alaina vs SOUTH CAROLINA (02/02/17)
	13		Pierre-Louis, Vionise vs OKLAHOMA (12/01/16)
Assists	12		Leonard, Kennedy at Colorado (11/19/16)
	9		Knox, Curtyce vs TEXAS A&M (01/08/17)
Steals	5		Lexie Brown at Duke (12/29/16)
	5		JACKSON, Briahanna at LOUISVILLE (12/4/16)
Blocked Shots	5		WILSON, A'ja vs SOUTH CAROLINA (02/02/17)
	4		McKEE, Eriel vs MOREHEAD STATE (11/23/16)
Turnovers	8		McQUEEN, Brianna vs MOREHEAD STATE (11/23/16)
	7		Oderah Chidom at Duke (12/29/16)
	7		WHITE, Janayla vs RADFORD (12/18/16)
Fouls	5		DOTY, Lianna at MIZZOU (01/30/17)
-	5		Gibson, Shelby vs OLE MISS (01/26/17)
	5		Jones, Jessica at Auburn (01/22/17)
	5		Hailey, Caila vs WASHINGTON STATE (12/21/16)
	5		WORTHY, Jayda vs RADFORD (12/18/16)
	J		WORTH, Jayaa va KADI OND (12/10/10)

5	Haines, Sabrina vs ARIZONA STATE (12/11/16)
5	LYON, Gabby vs MIDDLE TENNESSEE (12/9/16)
5	HINES-ALLEN, Myisha at LOUISVILLE (12/4/16)



Kentucky Women's Basketball Kentucky Team High/Low Analysis (as of Feb 02, 2017) Conference games



Kentucky - TEAM GAME HIGHS

POINTS	89 82 71 68 67		OLE MISS (01/26/17) GEORGIA (01/15/17) at Alabama (01/12/17) TEXAS A&M (01/08/17) at MIZZOU (01/30/17)
FIELD GOALS MADE	34 30		OLE MISS (01/26/17) GEORGIA (01/15/17)
FIELD GOAL ATTEMPTS	63 62		at Tennessee (01/01/17) SOUTH CAROLINA (02/02/17)
FIELD GOAL PERCENTAGE	.586 .517	(34-58) (30-58)	OLE MISS (01/26/17) GEORGIA (01/15/17)
3 PT FIELD GOALS MADE	9 8	` ,	MIZZOU (1/5/17) OLE MISS (01/26/17)
3 PT FG ATTEMPTS	22 19 19		at Auburn (01/22/17) SOUTH CAROLINA (02/02/17) MIZZOU (1/5/17)
3 PT FG PERCENTAGE	.571 .474	(8-14) (9-19)	OLE MISS (01/26/17) MIZZOU (1/5/17)
FREE THROWS MADE	17 15 15	,	at MIZZOU (01/30/17) SOUTH CAROLINA (02/02/17) GEORGIA (01/15/17)
FREE THROW ATTEMPTS	22 21 21 21		GEORGIA (01/15/17) at MIZZOU (01/30/17) OLE MISS (01/26/17) at Auburn (01/22/17)
FREE THROW PERCENTAGE	.929 .867	(13-14) (13-15)	TEXAS A&M (01/08/17)
REBOUNDS	45 38 38	(10 10)	at LSU (01/19/17) OLE MISS (01/26/17) GEORGIA (01/15/17)
ASSISTS	23 18		OLE MISS (01/26/17) GEORGIA (01/15/17)
STEALS	9		OLE MISS (01/26/17) at Alabama (01/12/17)
BLOCKED SHOTS	6 4 4		TEXAS A&M (01/08/17) OLE MISS (01/26/17) GEORGIA (01/15/17)
TURNOVERS	19 15 15 15		at Auburn (01/22/17) OLE MISS (01/26/17) at LSU (01/19/17) at Alabama (01/12/17)
FOULS	22 18 18		at Alabama (01/12/17) at Alabama (01/12/17) TEXAS A&M (01/08/17)



Kentucky Women's Basketball Kentucky High/Low Analysis (as of Feb 02, 2017) Conference games



Opponent - GAME HIGHS

POINTS	77 75 73 72 62		TEXAS A&M (01/08/17) SOUTH CAROLINA (02/02/17) at MIZZOU (01/30/17) at Tennessee (01/01/17) MIZZOU (1/5/17)
FIELD GOALS MADE	28 27		SOUTH CAROLINA (02/02/17) at Tennessee (01/01/17)
FIELD GOAL ATTEMPTS	61 60		OLE MISS (01/26/17) at Tennessee (01/01/17)
FIELD GOAL PERCENTAGE	.500 .469	(28-56) (23-49)	SOUTH CAROLINA (02/02/17)
3 PT FIELD GOALS MADE	11 7 7	(20 17)	MIZZOU (1/5/17) SOUTH CAROLINA (02/02/17) at MIZZOU (01/30/17)
	7		TEXAS A&M (01/08/17)
3 PT FG ATTEMPTS	29		MIZZOU (1/5/17)
	19		SOUTH CAROLINA (02/02/17)
3 PT FG PERCENTAGE	.545	(6-11)	
	.500	(1-2)	at LSU (01/19/17)
FREE THROWS MADE	20		at MIZZOU (01/30/17)
	18		TEXAS A&M (01/08/17)
FREE THROW ATTEMPTS	24		at MIZZOU (01/30/17)
	21		TEXAS A&M (01/08/17)
FREE THROW PERCENTAGE	1.000	(14-14)	
	.857	(18-21)	` ,
REBOUNDS	40		SOUTH CAROLINA (02/02/17)
ACCICTO	39		at Tennessee (01/01/17)
ASSISTS	19		SOUTH CAROLINA (02/02/17)
CTEALC	18		at Tennessee (01/01/17)
STEALS	13 10		at Auburn (01/22/17)
BLOCKED SHOTS	8		at Alabama (01/12/17) SOUTH CAROLINA (02/02/17)
BLOCKED SHOTS	6		GEORGIA (01/15/17)
TURNOVERS	19		OLE MISS (01/26/17)
. S. C. V L. C.	18		at Alabama (01/12/17)
FOULS	22 22		OLE MISS (01/26/17) at Alabama (01/12/17)



Kentucky Women's Basketball Kentucky High/Low Analysis (as of Feb 02, 2017) Conference games



Kentucky - GAME LOWS

POINTS FIELD GOALS MADE	55 63 64 64 65 21 22 22		at LSU (01/19/17) SOUTH CAROLINA (02/02/17) MIZZOU (1/5/17) at Auburn (01/22/17) at Tennessee (01/01/17) SOUTH CAROLINA (02/02/17) MIZZOU (1/5/17) at Auburn (01/22/17)
FIELD GOAL ATTEMPTS	48 56 56 56		at Auburn (01/22/17) at Auburn (01/22/17) MIZZOU (1/5/17) at Alabama (01/12/17) at LSU (01/19/17)
FIELD GOAL PERCENTAGE	.339	(21-62) (22-56)	SOUTH CAROLINA (02/02/17)
3 PT FIELD GOALS MADE	2 2	, ,	at Tennessee (01/01/17) at LSU (01/19/17)
3 PT FG ATTEMPTS	13 13		TEXAS A&M (01/08/17) at MIZZOU (01/30/17)
3 PT FG PERCENTAGE	.125 .125	(2-16) (2-16)	at Tennessee (01/01/17) at LSU (01/19/17)
FREE THROWS MADE	7 11	(=)	at LSU (01/19/17) MIZZOU (1/5/17)
FREE THROW ATTEMPTS	13 14		at LSU (01/19/17) TEXAS A&M (01/08/17)
FREE THROW PERCENTAGE	.538 .611	(7-13) (11-18)	at LSU (01/19/17)
REBOUNDS	26 29	(11.10)	TEXAS A&M (01/08/17) SOUTH CAROLINA (02/02/17)
ASSISTS	7 7		at Tennessee (01/01/17) at MIZZOU (01/30/17)
STEALS	, 3 5 5 5 5		MIZZOU (1/5/17) GEORGIA (01/15/17) at Auburn (01/22/17) at MIZZOU (01/30/17) SOUTH CAROLINA (02/02/17)
BLOCKED SHOTS	0 0 0		at Alabama (01/12/17) at MIZZOU (01/30/17) SOUTH CAROLINA (02/02/17)
TURNOVERS	5 8		at Tennessee (01/01/17) at MIZZOU (01/30/17)
FOULS	10 14 14		at LSU (01/19/17) MIZZOU (1/5/17) GEORGIA (01/15/17)



Kentucky Women's Basketball Kentucky High/Low Analysis (as of Feb 02, 2017) Conference games



Opponent - GAME LOWS

POINTS	42 54 57 60		at LSU (01/19/17) at Alabama (01/12/17) OLE MISS (01/26/17) at Auburn (01/22/17)
FIELD GOALS MADE	61 18 21		GEORGIA (01/15/17) at LSU (01/19/17) at Alabama (01/12/17)
FIELD GOAL ATTEMPTS	49 55		at MIZZOU (01/30/17) at LSU (01/19/17)
FIELD GOAL PERCENTAGE	.327	(18-55) (22-59)	at LSU (01/19/17) at Auburn (01/22/17)
3 PT FIELD GOALS MADE	1 2	(== 07)	at LSU (01/19/17) at Auburn (01/22/17)
3 PT FG ATTEMPTS	2 10		at LSU (01/19/17) at Alabama (01/12/17)
3 PT FG PERCENTAGE	.118	(2-17) (3-10)	at Auburn (01/22/17) at Alabama (01/12/17)
FREE THROWS MADE	5 5	(0 .0)	MIZZOU (1/5/17) at LSU (01/19/17)
FREE THROW ATTEMPTS	7 8		MIZZOU (1/5/17) at LSU (01/19/17)
FREE THROW PERCENTAGE	.625 .647	(5-8) (11-17)	at LSU (01/19/17) GEORGIA (01/15/17)
REBOUNDS	23 28	(11 17)	OLE MISS (01/26/17) GEORGIA (01/15/17)
ASSISTS	6		at LSU (01/19/17) at Alabama (01/12/17)
STEALS	9 2 3		at Auburn (01/22/17) at Tennessee (01/01/17) GEORGIA (01/15/17)
BLOCKED SHOTS	3 0 1		OLE MISS (01/26/17) OLE MISS (01/26/17) at Alabama (01/12/17)
TURNOVERS	1 9 12		at MIZZOU (01/30/17) at Tennessee (01/01/17) GEORGIA (01/15/17)
FOULS	12 13 14		at LSU (01/19/17) at Tennessee (01/01/17) TEXAS A&M (01/08/17)