

KENTUCKY WILDCATS (3-1, 1-1 SEC)

9/2	at Southern Miss [CBSSN]	W, 24-17
9/9	Eastern Kentucky [SECN]	W, 27-16
9/16	at South Carolina* [SECN]	W, 23-13
9/23	#20/22 Florida* [SECN]	L, 27-28
9/30	Eastern Michigan [SECN]	4 p.m.
10/7	Missouri* [TBA]	TBA
10/21	at Mississippi State* [TBA]	TBA
10/28	Tennessee* [TBA]	TBA
11/4	Ole Miss* [TBA]	TBA
11/11	at Vanderbilt* [TBA]	TBA
11/18	at Georgia* [TBA]	TBA
11/25	Louisville [TBA]	TBA

All times ET; *SEC game; Home games in bold

E. MICHIGAN EAGLES (2-1, 0-1 MAC)

9/1	vs. Charlotte	W, 24-7
9/9	at Rutgers	W, 16-13
9/23	vs. Ohio*	L, 20-27 (2 OT)
9/30	at Kentucky* [SECN]	4 p.m.
10/7	at Toledo*	TBA
10/14	at Army	Noon
10/21	vs. Western Michigan*	2 p.m.
10/26	at Northern Illinois*	7 p.m.
11/2	vs. Ball State*	7 p.m.
11/8	at Central Michigan*	TBA
11/15	at Miami (Ohio)*	TBA
11/21	vs. Bowling Green*	7 p.m.

All times ET; *MAC game; Home games in bold

ABOUT THE GAME

TV • SEC NETWORK

Play-by-Play	Dave Neal		
Analyst	Matt Stinchcomb		
Reporter	Dawn Davenport		

RADIO • UK SPORTS NETWORK

Play-by-Play	Tom Leach		
Analyst	Jeff Piecoro		
Sideline	Dick Gabriel		

SATELLITE RADIO Channel 191 - XM Channel 138 - Sirius

INTERNET RADIO • www.UKathletics.com Live Audio - free; Live Stats

TICKETS • UKathletics.com

HASHTAG • #EMUvsUK

SATURDAY, SEPT. 30 • 4 P.M. ET • SEC NETWORK LEXINGTON, KY • KROGER FIELD (61,000)

KENTUCKY LOOKS TO BOUNCE BACK IN NON-CONFERENCE TILT

Kentucky takes one week away from the rigors of Southeastern Conference play and will host Eastern Michigan as it looks to get back on the winning track this Saturday. It is the Wildcats' last non-conference game until Louisville comes to Lexington in the regular season finale on Nov. 25.

Both the Wildcats and Eagles will be looking to ease the disappointment of their previous games. UK lost 28-27 to Florida as a 13-point fourth quarter lead slipped away, while the Eagles dropped a double-overtime decision in their first Mid-American Conference tilt of the season. The game will kick off at 4 p.m. ET at Kroger Field and air on the SEC Network.

GAME CENTER - #EMUvsUK

	KENTUCKY WILDCATS		EASTERN MICHIGAN EAGLES	
Record:	3-1 (1-1 SEC)	Record:	2-1 (0-1 MAC)	
Ranking:	AP - NR; Coaches - NR	Ranking:	AP - NR; Coaches - NR	
Coach:	Mark Stoops (Iowa, '89)	Coach:	Chris Creighton (Kenyon, '91)	
Record:	22-31 (Fifth season)	Record:	151-74 (21st season)	
at UK:	22-31 (Fifth season)	at EMU:	12-28 (4th season)	
vs. EMU:	0-0	vs. UK:	0-0	
Last Game:	L, 27-28, vs. Florida (9/23)	Last Game:	L, 20-27 (2 OT), vs. Ohio (9/23)	
Series:	First Meeting	Last Meeting: First Meeting		

QUICK NOTES

- Saturday, Sept. 30, marks the 50th anniversary of Nate Northington breaking the color barrier in the Southeastern Conference. Northington will be honored during the game. (more on page 4)
- Saturday will be Band Day at Kroger Field as approximately 500 high-school band members from around the Commonwealth will join the UK band on the field at halftime.
- For the 10th-consecutive year, American Football Coaches Association (AFCA) members nationwide will join in support of the Coach To Cure MD program. UK coaches will wear the traditional Coach To Cure MD logo patch on the sidelines.
- The Cats have won 10 of their past 14 regular season games dating to last season, including road wins at No. 11 Louisville, South Carolina, Missouri and Southern Miss.
- The Cats rank ninth nationally in rushing defense, allowing just 89.2 yards per game.
- Kentucky allowed its fewest rushing yards through the first four games of a season (357) since 2008 (293).
- UK ranks 15th nationally in fumbles recovered with four.
- The Cats rank third in the SEC and 15th nationally in turnover margin (+5).
- A big reason for the defensive success is due to the DE/LB duo of Josh Allen and Denzil Ware (aka Blitz Bros.). They comprise one of the SEC's top pass rushing pairs, having totaled 162 total tackles, 25 tackles for loss, 16 sacks, nine quarterback hurries and four forced fumbles the past two seasons. Ware was named the SEC Defensive Lineman of the Week after recording two tackles, a tackle for loss, a sack, a forced fumble and

two fumble recoveries, including a scoop and score at Southern Miss.

- Allen is tied for second in the SEC in sacks and tied for fifth in tackles for loss. He ranks 12th nationally in sacks (4.0).
- Cornerbacks **Derrick Baity Jr.** and **Chris Westry** and safety **Mike Edwards** are also key components to the defense. They have combined for 72 career starts, having started the past 18 games since the beginning of 2016 season.
- Sophomore RB **Benny Snell Jr.** has picked up where he left off last season. In the last six SEC games, the workhorse has 139 carries, 674 yards, 4.85 yards per carry and seven touchdowns. Snell, who is on the watch lists for the Maxwell Award and the Doak Walker Award, currently ranks seventh in the SEC in rushing (82.8 ypg).
- Senior QB Stephen Johnson II completed 17 of 25 passes for 196 yards and three touchdowns against Florida. UK is now 10-5 over the last 15 games with Johnson as the starter (8-5) or QB for the majority of the game in a relief role (2-0). Johnson is currently on the watch list for the Johnny Unitas Golden Arm Award.
- Senior wideout Garrett "Juice" Johnson has caught a pass in 15 consecutive games and ranks sixth on the school's all-time career receiving yards list.
- Return man **Charles Walker** is averaging 21.5 yards per punt return, which leads the SEC and ranks fifth nationally.
- According to the NCAA rankings, Kentucky's schedule is currently the 14th toughest in the country.

Continued on page 3

HK.

2017 FOOTBALL GAME NOTES



UK Media Relations Susan Lax WEEKLY MEDIA SCHEDULE - WEEK 5 - EASTERN MICHIGAN GAME						859.608.5019 slax0@uky.edu
Monday - 25	Tuesday - 26	Wednesday - 27	Thursday - 28	Friday - 29	Saturday - 30	Sunday - 1
Weekly news con- ference/luncheon. Lunch 11:15 a.m.; Stoops at Noon	Interview request deadline 5:30 p.m., offensive players/ coaches	Interview request deadline 5:30 p.m., defensive players/ coaches	Coach Stoops post practice approx. 5:30 p.m. ET	No availability	E. Michigan at UK Kroger Field 4 p.m. ET SEC Network	No availability

QUICK FACTS

Location: Lexington, Ky. Founded: 1865 Enrollment: 30,000 Nickname: Wildcats Colors: Blue (PMS 286) and White Conference: Southeastern (Eastern Division) Stadium: Kroger Field (61,000) President: Dr. Eli Capilouto Athletics Director: Mitch Barnhart Faculty Representative: Joseph L. Fink III

COACHING STAFF

Assistant Coaches: Steve Clinkscale, defensive backs Eddie Gran, assistant head coach offense/ running backs

Darin Hinshaw, co-offensive coordinator, OBs

Dean Hood, special teams coordinator, outside linebackers

Matt House, defensive coordinator/inside line backers

Derrick LeBlanc, defensive line Vince Marrow, tight ends, recruiting coord. John Schlarman, offensive line Lamar Thomas, wide receivers

Graduate Assistant Coaches:

Michael Colosimo, offense Evan McKissack, offense Chase Heuke, defense Thomas Wells, defense

Quality Control:

Tommy Mangino, quality control Louie Matsakis, quality control Dillon Sanders, quality control

FOOTBALL MEDIA RELATIONS STAFF DIRECTORY Assistant AD/Media Relations/Stoops Contact

Tony Neely - 859-257-3838 tneely@uky.edu

Associate Media Relations Director/ Football Contact Susan Lax - 859-608-5019 (cell) slax0@uky.edu

Assistant Media Relations Director/ Secondary Football Contact Matt May - 859-806-7463 (cell) matt.may@uky.edu

Associate Media Relations Director/ Credentials and Press Box Coordinator Evan Crane - 859-257-8431 wesley.crane@uky.edu

Office Coordinator Stephanie Guy - 859-257-3838 stephanie.guy@uky.edu

KENTUCKY

MEDIA INFORMATION

CREDENTIAL REQUESTS

Media credentials for the 2017 University of Kentucky football home schedule should be requested online at www.sportssystems.com/kentucky.

Credentials should be requested by the sports editor/director of the media entity. All of the credential requests from a media outlet should go on one credential form. If you have any questions, please contact Evan Crane at 859-257-3838.

Credentials for away games should be requested through the home team media relations director.

UK WEBSITE -- UKATHLETICS.COM

Visit the official University of Kentucky Athletics web site at UKathletics.com. The official Southeastern Conference web site is secsports.com.

UK MEDIA CONFERENCE

Every Monday - excluding bye weeks - head coach Mark Stoops will host a news conference/ luncheon in the Kroger Field Media Room inside Gate 1. Lunch will be served at 11:15 a.m. in the recruiting room by Gate 14 with Coach Stoops talking at Noon in the media room.

UK NEWS CONFERENCE VIDEO

The Mark Stoops news conferences held on Mondays during the season will be available to the media for video download through XOS Video. E-mail Susan Lax for access information.

SEC HEAD COACHES' TELECONFERENCE

The SEC head coaches' teleconference is on Wednesdays from 11 a.m. to 1 p.m. ET. Coach Mark Stoops' time slot is 12:40 p.m. The call-in number is 877-381-5694. A passcode will be issued each week by the SEC office.

INTERVIEWS AT PRACTICE

Interviews will be conducted at the Joe Craft Football Training Center or by telephone at the conclusion of each practice on Tuesdays and Wednesdays.

COLLEGEPRESSBOX.COM

Collegepressbox.com is the official media website for Division I football. Access and download weekly game notes, quotes, statistics, media guides, headshots, logos and more for each conference and its member schools. Login information will be distributed to accredited media or you can apply for a password at collegepressbox.com/password.

FOLLOW KENTUCKY FOOTBALL ON SOCIAL MEDIA



@UKFootball @UKCoachStoops @CoachMHouse @CoachDeanHood @LamarCoachT @DLTough @CoachHinshaw @vincemarrow @CoachSchlarman @CoachGran @coachclink



Kentucky Football

Kentucky Wildcats



ŦŁ

UKFootball



UKStoopsTroops

2017 FOOTBALL GAME NOTES



SEC STANDINGS

EASTERN DIVISION					
Team	SEC	Pct.	All	Pct.	
Florida	2-0	1.000	2-1	.667	
Georgia	1-0	1.000	4-0	1.000	
Kentucky	1-1	.500	3-1	.750	
South Carolina	1-1	.500	3-1	.750	
Vanderbilt	0-1	.000	3-1	.750	
Tennessee	0-1	.000	3-1	.750	
Missouri	0-2	.000	1-3	.250	
WESTERN DIVI	SION				
Team	SEC	Pct.	All	Pct.	
Alabama	1-0	1.000	4-0	1.000	
Auburn	1-0	1.000	3-1	.750	
Texas A&M	1-0	1.000	3-1	.750	
Miss. State	1-1	.500	3-1	.750	
Ole Miss	0-0		2-1	.667	
Arkansas	0-1	.000	1-2	.333	
LSU	0-1	.000	3-1	.750	

WEEK FOUR SCHEDULE

SEPT. 23 EASTERN MICHIGAN AT KENTUCKY 4 p.m.; SEC Network

Vanderbilt at Florida Noon; ESPN New Mexico State at Arkansas Noon; SEC Network Georgia at Tennessee 3:30 p.m.; CBS Mississippi State at Auburn 6 p.m.; ESPN Troy at LSU 7 p.m.; ESPNU South Carolina at Texas A&M 7:30 p.m.; SEC Network Ole Miss at Alabama 9 p.m.; ESPN

All times ET



Quick Notes continued...

- Senior LB Courtney Love was recently named to the Allstate AFCA Good Works Team, just one of 11 FBS student-athlete named to the prestigious award. He is also on the watch lists for the Lott Trophy and Wuerffel Trophy.
- Junior tight end C.J. Conrad is considered one of the nation's top tight ends. He has caught nine passes for 195 yards and three scores in four games so far this season and is on the watch list for the John Mackey Award.
- Senior kicker Austin MacGinnis is on track to become UK's all-time leading scorer. He's just 13 points behind the leader Lones Seiber (305 from 2006-09).
- MacGinnis has been named a semifinalist for the prestigious 2017 Campbell Award, which recognizes the nation's best football scholar-athlete.
- With two field goals against Florida, MacGinnis surpassed Joey Worley (57 from 1984-87) to top the career list for field goals made. MacGinnis is currently on the watch list for the Lou Groza Award.
- MacGinnis' eight field goals on the season are tied for first in the SEC and ranks him sixth nationally in field goals per game.
- Junior safety **Mike Edwards** led all SEC defensive backs in tackles in 2016, recording 100 total tackles. Against Florida, he recorded a season-high 11 tackles. He's on the watch list for the Jim Thorpe Award.

SCOUTING EASTERN MICHIGAN

- Eastern Michigan head coach Chris Creighton has the Eagles on the right trajectory since his arrival in 2014. The Eagles went 2-10 his first season and 1-11 in his second before winning seven games and earning an invite to the Bahamas Bowl last season.
- Creighton has been successful at each of his head coaching stops: He won two conference titles and advanced to the NAIA playoffs twice while at Ottawa (Kan.); won four conference titles and appeared in three Division III playoffs at Wabash; was twice co-champion of the Pioneer Football League (FCS) while at Drake.
- Last season, Creighton led the Eagles to their first bowl appearance in 29 years following one of EMU's most successful seasons in its 125-year history. The Eagles are continuously showing improvement as they continue to better their win total each year.
- Eastern Michigan is coming off a 2016 season that saw the Eagles go 7-6 overall, including 4-4 in the Mid-American Conference.
- The Eagles are currently 2-1 and ranked 5th in MAC West. One of the first two wins of this season included a 16-13 victory over

Rutgers, which was the program's first win against a Power Five school in team history.

- Eastern Michigan's quarterback play has been solid so far in the 2017 season. Senior Brogan Roback is establishing himself as one of the top quarterbacks in the MAC.
- Senior wide receiver Sergio Bailey II has continued to display offensive consistency this season. Bailey had a big game against Rutgers, catching five passes 107 yards.
- Eastern Michigan's defense play has also been extremely dominant as they are allowing just 15.7 points a game.
- Eight defensive starters from the 2016 season have returned, including junior defensive back Brody Hoying and senior defensive back Jason Beck. Hoying is currently leading the team with 21 tackles for the 2017 season while Beck follows with 15. Last season Beck was second on the team in tackles with 104 to go along with 7.0 tackles for loss.

SERIES RECORD VS. EMU

- This is the first meeting between the two programs.
- The Wildcats are 29-7-1 all-time vs. current members of the Mid-American Conference:

Akron: 1-0 Ball State: 1-0 Bowling Green: 2-1 Central Michigan: 6-0 Kent State: 7-0 Miami (Ohio): 8-4-1 Ohio: 4-2

• UK's last meeting against a MAC opponent was in 2014 vs. Ohio. The Wildcats won at home on Sept. 6, 20-3.

UK-EMU CONNECTIONS

- Kentucky does not have a player from Michigan on its roster.
- Eastern Michigan freshman DB Russ Vaden hails from Moore High School in Louisville, Ky. He is the lone player from Kentucky on EMU's roster.
- UK defensive coordinator Matt House coached in the MAC at Buffalo in 2007 and 2007.
- UK defensive backs coach Steve Clinkscale spent a three seasons in the MAC at Toledo, helping lead the Rockets to bowl games in 2010 and 2011.
- UK special teams coordinator and outside linebackers coach Dean Hood coached in the MAC at Ohio in 1999 and 2000.
- Tight ends coach and recruiting coordinator Vince Marrow coached at Toledo in 2008.

🕵 KENTUCKY.

NATIONAL POLLS (WEEK 5)

	Δ	P TOP 25
1	Alabama(52)	4-0
2	Clemson(8)	4-0
3	Oklahoma(1)	4-0
4	Penn State	4-0
5 6	USC	4
6	Washington	4-0
7	Georgia	4-0
8	Michigan	4-0
9	TCU	4-0
	Wisconsin	3-0
11		3-1
12		4-0
13		3-1
14		2-0
15		3-1
16		
17		3-1
	South Florida	4-0
19		4-0
20		4-0
21		2-1
22		3-1
23		3-1
24		3-1
25	LSU	3-1

UK Opponents Receiving Votes: Tennessee 1

	AMWAY	COACHES TOP 25
1	Alabama(59)	4-0
2	Clemson(4)	4-0
2 3 4	Oklahoma	4-0
4	Penn State	4-0
5	USC	4-0
6	Washington	4-0
7	Michigan	4-0
8	Georgia	4-0
9	Ohio State	3-1
10	Wisconsin	3-0
11	TCU	4-0
12	Virginia Tech	4-0
13	Miami	2-0
14	Oklahoma State	3-1
	Auburn	3-1
16	Washington State	e 4-0
17	South Florida	4-0
18	Louisville	3-1
19	Utah	4-0
20	Florida	2-1
21	San Diego State	4-0
22	LSU	3-1
23	West Virginia	3-1
24	Mississippi State	3-1
25	Florida State	0-2

UK Opponents Receiving Votes: Tennessee 7, South Carolina 6

UK Opponents in Bold

4

KENTUCKY IN THE POLLS

DATE Preseason Week 2 Week 3 Week 4 Week 5 Week 5 Week 5 Week 7 Week 7 Week 8 Week 9 Week 10 Week 11 Week 12 Week 13 Week 14 Week 15	AP RV (3) RV (4) NR RV (11) NR	COACHES NR RV (6) RV (1) RV (18) NR	<u>BCS</u> - - -
---	---	--	---------------------------

COMPARISON STATS

KENTUCKY		EMU
3-1	Record	2-1
1-1	Conference Record	0-1
25.2	Scoring/game	
345.8	Total Offense/game	
147.2	Rushing/game	
	Passing/game	
23.9	Kickoff Returns (avg.)	
21.5	Punt Returns (avg.)	
	Punting (avg)	
	Time of Possession	
.365	Third-Down Conv. (pct)	
	Fourth-Down Conv. (pct)	
	Points Allowed/game	
	Total Defense/game	
	Rushing Defense/game	
	Passing Defense/game	

GAME PROMOTIONS / EASTERN MICHIGAN

- Saturday, Sept. 30, marks the 50th anniversary of Nate Northington breaking the color barrier in the Southeastern Conference. He will be an honorary captain and will be recognized during the game. Northington played for the UK freshman team in 1966. He saw his first varsity action on Sept. 23, 1967, vs. Indiana. A week later, he became the first African-American to play in an SEC game when the Wildcats played Ole Miss.
- Saturday will be Band Day at Kroger Field as approximately 500 high-school band members from around the Commonwealth will join the UK band on the field at halftime.
- After the Cat Walk, Paul Childers, of Nashville, Tenn., will headline the concert outside Gate 12 in the plaza between Kroger Field and the Joe Craft Kentucky Football Training Facility.
- The concert will begin after the Cat Walk presented by Chevy, which is slated for 1:45 p.m. ET and will last until 30 minutes prior to the game's 4 p.m. ET kickoff. During the concert, the members of the team will make their way from the JCTF through Gate 12 and into the stadium. Fans are welcome to cheer the Wildcats as they enter Kroger Field.
- Performing the national anthem is the Darian Sanders.

A UK WIN WOULD...

• Give the Cats their first win over Eastern Michigan and ninth consecutive win over a MAC team, dating back to 2006.

- Give the Cats 11 wins in their past 16 regular season games.
- Give the Cats a 6-2 record in non-conference games the past two seasons.
- Give UK a 4-1 start to the season, it's best start since 4-1 in 2015.
 - Improve UK's record at Kroger Field to 155-130-4 overall, including 18-14 under Mark Stoops.
- Be starting QB Stephen Johnson's 11th win since taking over in 2016, ninth as a starter and two • in a relief role.
- Be the Cats' 18th win on the SEC Network since Mark Stoops took over as head coach (18-14).
- Make UK 3-0 in day games this season.

GETTING DEFENSIVE

- Kentucky's defense has had a solid start to the season.
- UK ranks third in the SEC behind Texas A&M and Alabama and are tied for 15th nationally in turnover margin at +5 per game. The Wildcats have recovered four fumbles and charted four interceptions this season.
- The Cats' four fumble recoveries rank 15th nationally in fumbles recovered.
- The Cats rank fourth nationally in rushing defense, allowing just 89.2 yards per game.
- UK's best run defense was in 1949 (2nd in FBS, 71.6 yards per game).
- Perhaps most promising is the defense has been up to the task despite star linebacker Jordan Jones and safety Mike Edwards not accounting for the majority of tackles. Jones also missed the South Carolina and Florida games due to injury.
- One key to the defensive improvement so far this season is improved depth, which has enabled the coaches to play more players than previous seasons. At least 23 defensive players have seen action in each of the first four games.

KENTUCKY BY THE NUMBERS

RENTUCKT	DY	•	NUM	IDERS
			2017	Stoops
Record				
SEC				
West				
East				
Non-Conference				
Road				
Neutral site				
Night				
Day				
TV Games				
CBS		 	0-0 .	0-2
ESPN				
ESPNU				
ESPN2				
ESPNews				
Fox Sports South				
CBS Sports Network				
CDS Sports Network		 • •		
UK scores on 1st posse	ession	 	1-0	
Opp scores on 1st pos				
UK scores first				
Opponent scores first				
UK leads after 1st quar				
Opponent leads after 2				
Teams are tied after 1				
UK leads at halftime . Opponent leads at hal	 ftime o	 • •	2-0	
Teams are tied at halft	time	 • •	1-0 0_1	
UK leads after 3rd qua				
Opponent leads after 3				
Teams are tied after 3				
Game goes to overtim				
U				
Scoring less than 20 pt				
Scoring 20+ points				
Scoring 30+ points				
Allowing less than 20 p				
Allowing 20+ points Allowing 30+ points		 • •	0-1	
Allowing 30+ points		 • •	0-0	
UK has more total yard	łs		1-0	17-3
Opp. has more total yo				
UK has more rushing y				
Opp. has more rushing	gyards .	 	0-1 .	5-26
UK has more passing y	ards	 	0-1 .	15-9
Opp. has more passing				
Rushing for < 100 yds Rushing for over 100 y				
Rushing for 200+ yards				
Passing for 200+ yards				
Passing for 300+ yards				
0 /				
UK has 100-yard rushe	er	 	2-0	
Opp. has 100-yard rus	ner	 	0-0	7-21
No turnovers				
One or two turnovers				
3 or more turnovers . No takeaways				
3 or more takeaways.				
UK has more penalties				
Opp. has more penalti				
Teams have equal pen				
UK has more TOP				
Opp. has more TOP		 • •	1-1 .	8-21
LIK defense score			1.0	E 4
UK defense scores Opponent defense sco				
UK returns KO/Punt fo	r TD	 •••	0-0	
Opp. returns KO/Punt				
opp. returns koji ulit		 		
Playing on natural gras	s	 	1-0 .	
Playing on artificial sur				
In blue uniforms		 	0-0 .	2-2
In white uniforms		 	1-0 .	1-4
In white unis/blue pan				
In blue unis/white pan				
In black uniforms				
In blue uniforms/grey				
In grey uniforms In grey uniforms/blue				
in grey unionity blue	pants	 •••		

MILESTONES TO WATCH IN 2017

- Junior WR **Garrett Johnson** has 1,711 career receiving yards and is sixth all-time on Kentucky's career receiving list. He needs 32 more receiving yards to tie Quentin McCord for fifth.
- Johnson currently has 119 career receptions. He needs 10 more to move into the top 10 on the career list.
- Junior kicker Austin MacGinnis ranks second on the career scoring list with 292 points. He needs 14 more to surpass Lones Seiber as Kentucky's all-time leading scorer.
- MacGinnis has hit 58 career field goals and is now No. 1 on Kentucky's all-time field goals made list, surpassing Joey Worley (57 from 1984-87).
- MacGinnis has attempted 74 field goals which ranks third on the career list. He needs fivee more to move up to No. 2 with Lones Seiber (79 from 2006-09).
- Sophomore RB **Benny Snell Jr.** has 1,422 career rushing yards and is 22nd all-time on Kentucky's career rushing list. He needs 26 more to tie Bobby Cravens for 22nd.
- UK's "Blitz Bros" rush ends/LBs Denzil Ware and Josh Allen have wreaked havoc with their ability to create consistent pressure on opposing quarterbacks, accounting for 7.5 tackles for loss, 5.5 sacks, two forced fumbles, a fumble recovery and a touchdown.

CONRAD CONTINUING BREAKOUT SEASON

- Tight end C.J. Conrad has been a major threat in the first four weeks, catching nine passes for 195 yards and three scores.
- The junior is averaging 21.7 yards per catch, up from 12.1 he has averaged in his career.
- Conrad is already within one score of his 2016 touchdown total and only 67 yards behind his 2016 receiving yardage total. He also has twice been tackled just shy of the end zone.

RECAPPING THE SEC OPENER AT SOUTH CAROLINA

• Kentucky went on the road to open SEC play and knocked off South Carolina for the fourth consecutive season, the first time UK has won four straight games vs. a conference foe since doing so against Vanderbilt from 2004-07.

• Despite giving up a 68-yard scoring strike on the first play of the game, the Cats did not allow another score until midway through the fourth quarter.

• The Cats had two critical 4th-and-1 stops and also picked off two passes, one each by safety Mike Edwards and cornerback Derrick Baity Jr. Baity also had the initial stop on both 4th-and-1's.

• RB Benny Snell Jr. turned in his second straight 100-yard game, churning for 102 yards on 32 carries with two touchdowns.

• QB Stephen Johnson rushed for 74 yards, including a game-sealing 54-yard dash late in the fourth quarter.

• One major difference in the game was the kicking game, where UK's Austin MacGinnis made all three of his field goal attempts and watched South Carolina miss three field goals and an extra point.

• UK held the Gamecocks to just 54 yards rushing on 20 carries, an average of just 2.7 yards per carry.

BAITY, MACGINNIS EARN SEC WEEKLY HONORS FOR PLAY AT USC

- Junior cornerback Derrick Baity Jr. and senior kicker Austin MacGinnis were named SEC Co-Defensive Player of the Week and Special Teams Player of the Week, respectively, for their standout performances in the 23-13 victory at South Carolina. MacGinnis also earned one of the three "Stars of the Week" by the the Palm Beach County Sports Commission Lou Groza Collegiate Place-Kicker Award presented by the Orange Bowl.
- This is the fourth time in school history that Kentucky has had at least two players honored for the same game. In 2007, linebacker Wesley Woodyard was SEC Defensive Player of the Week and guard Jason Leger was SEC Offensive Lineman of the Week following a win at Arkansas, while the Cats earned multiple honors in their 2016 victories over Mississippi State and at Louisville.
- Baity was responsible for three takeaways in the game, including making the initial stop on a pair of critical 4th-and-1's in the second half and an interception on South Carolina's final possession. On the first possession of the third quarter, on 4th-and-1 from the UK 49-yard line, he crashed from the corner to tackle running back A.J. Turner, who was brought down for no gain; the change of possession set up a UK drive for a field goal. Later, he again crashed from the corner to tackle running back Rico Dowdle, who was brought down for no gain to give the ball back to the Wildcats.

🕵 KENTUCKY.

2017 FOOTBALL GAME NOTES



TRACKING KENTUCKY'S OPPONENTS

Opponent	UK vs. Opp	Opp. Record	Last Game	Next Game
at Southern Miss	Sept. 2	2-1	W, at Louisiana-Monroe, 28-17	vs. North Texas - Sept. 30
vs. Eastern Kentucky	Sept. 9	1-2	W, vs. Tennessee Tech, 24-21	at SE Missouri State - Sept. 30
at South Carolina	Sept. 16	3-1	W, vs. Louisiana Tech, 17-16	at Texas A&M - Sept. 30
vs. Florida	Sept. 23	2-1	W, at Kentucky, 28-27	vs. Vanderbilt - Sept. 30
vs. Eastern Michigan	Sept. 30	2-1	L, vs. Ohio, 20-27 (2 OT)	at Kentucky - Sept. 30
vs. Missouri	Oct. 7	1-3	L, vs. Auburn, 14-51	at Kentucky - Oct. 7
at Miss. State	Oct. 21	3-1	L, at Georgia, 3-31	at Auburn - Sept. 30
vs. Tennessee	Oct. 28	3-1	W, vs. UMass, 17-13	vs. Georgia - Sept. 30
vs. Ole Miss	Nov. 4	2-1	L, at California, 16-27	at Alabama - Sept. 30
at Vanderbilt	Nov. 11	3-1	L, vs. Alabama, 0-59	at Florida - Sept. 30
at Georgia	Nov. 18	4-0	W, vs. Mississippi State, 31-3	at Tennessee - Sept. 30
vs. Louisville	Nov. 25	3-1	W, vs. Kent State, 42-3	vs. Murray State - Sept. 30

 MacGinnis drilled three field goals in the win, making him 6-of-7 on the season. Also, his six pinpoint kickoffs kept the ball out of the hands of Gamecock return ace Deebo Samuel and consistently helped the Cats control the field position battle. This is the third time he's been honored as SEC Special Teams Player of the Week.

FRESHMAN CATS DEBUT

• Seven true freshmen have seen action this season. They are: WR Lynn Bowden Jr., DE Josh Paschal, NG Quinton Bohanna, WR Josh Ali, WR Isaiah Epps, WR Clevan Thomas Jr. and DB Cedric Dort.

• Redshirt freshmen debuting this season are: CB Davonte Robinson, RB A.J. Rose, CB Zy'Aire Hughes, LB Jamar Watson, DT Kordell Looney, OG Luke Fortner and C Drake Jackson.

UNRELENTING SCHEDULE

• The Southeastern Conference is no place for the faint of heart and Kentucky will once again have to march through an unforgiving schedule as it seeks a second straight bowl season.

• According to the NCAA rankings, Kentucky's schedule is currently the 14th toughest in the country.

• Only five teams in the country face more than the nine opponents on the Cats' schedule who played in a bowl last season: Notre Dame and Syracuse (11) and Duke, Ole Miss and South Carolina (10).

• Once again, Kentucky will earn everything it gets. Four opponents (Georgia, Louisville, Florida and Miss. State) currently rank in the top 25 of the national polls with Tennessee receiving votes.

UK ADEPT AT HOLDING THIRD-QUARTER LEADS

 Kentucky has won 35 of its past 37 games when staked to a lead at the end of the third quarter, dating back to a 2008 loss vs. South Carolina.

KENTUCKY.

 UK is 18-2 in the Mark Stoops era when holding a third-quarter lead. The only losses were in 2016 vs. Georgia and 2017 vs. Florida.

2016 WAS A HISTORICAL SEASON ON THE GROUND

• Kentucky's dominance on the ground in 2016 ranks as one of the best campaign's in program history:

Most Rushing Yards in a Single Season

1.	3,124 (1974)
2.	3,044 (2016)
3.	2,960 (1976)
4.	2,661 (1975)
5.	2,638 (1979)

Most Rushing TDs in a Single Season

30	(1949)
30	(2016)

3. 28 (1950)

1.

- 4. 26 (2010)
 - 26 (2009)
- Kentucky averaged 5.43 yards per rush, which set a new school record for best average yards per carry in a single season by half a yard per carry. The old record in 4.94 in 1974.

BENNY IN THE RECORD BOOKS

Benny Snell Jr. earned All-SEC Freshman honors last season after rushing a team-high 186 times for 1,091 yards and 13 touchdowns, averaging 5.9 yards per carry.

- The 1,091 rushing yards is a school record for most ever by a freshman in a season for UK. Moe Williams had 928 rushing yards as a freshman in 1993.
- With 13 rushing touchdowns last season, he broke Randall Cobb (2008)'s record for most rushing TDs by a UK freshman (7) and most total touchdowns (9).
- Snell had the most rushing TDs in a single season (13) since Artose Pinner had 13 in 2002.

100-YARD RUSHERS

Player	2017	Career	'17 Opponent
Benny Snell Jr.	2	7	E. Kentucky
			South Carolina

100-YARD RECEIVERS

Player	2017	Career	'17 Opponent
Garrett Johnson		5	
C.J. Conrad		1	

INTERCEPTIONS					
Player 2017 Career					
Mike Edwards	2	6			
Derrick Baity Jr.	1	4			
Chris Westry		3			
Darius West	1	1			

TRACKING SACK LEADERS

Player	2017	Career
Josh Allen	4.0	11.5
Denzil Ware	1.5	8.0
Jordan Jones		4.0
Chris Westry		1.5
Courtney Love		1.0
Naquez Pringle		1.0
Kendall Randolph		1.0
Josh Paschal	0.5	0.5
Mike Edwards		0.5

DOUBLE-FIGURE TACKLERS					
Player 2017 Career					
Mike Edwards	1	5			
Jordan Jones		4			
Darius West	1	1			

STAT LEADERS

PASSING							
UK	COMP-ATT-INT-YDS-TD						
Stephen Johnson	59-92-1-765-5						
	RUSHING						
UK	ATT-YDS-TD						
Benny Snell Jr.	85-331-3						
Sihiem King	24-152-0						
	RECEIVING						
UK	REC-YDS-TD						
Garrett Johnson	12-161-1						
C.J. Conrad	9-195-3						
Charles Walker	9-100-0						
	TACKLES						
ик	TACKLES						
Darius West	32.0-1.5 TFL-INT						
Courtney Love	30.0-2.0 TFL-FR						
Mike Edwards	24.0-2 INT						
Benny Snell Jr. Sihiem King UK Garrett Johnson C.J. Conrad Charles Walker UK Darius West Courtney Love	ATT-YDS-TD 85-331-3 24-152-0 RECEIVING REC-YDS-TD 12-161-1 9-195-3 9-100-0 TACKLES 32.0-1.5 TFL-INT 30.0-2.0 TFL-FR						

STAT SUPERLATIVES

Most Games Played: Garrett Johnson (41), Charles Walker (41), Matt Elam (40), Nick Haynes (40), Blake Bone (37), Kyle Meadows (35), Dorian Baker (32)

Most Games Started: Chris Westry (29), Nick Haynes (27), Kyle Meadows (27), Denzil Ware (26), Garrett Johnson (26), C.J. Conrad (24), Dorian Baker (24), Mike Edwards (22), Derrick Baity (21)

Consecutive Games Started: Chris Westry (29), Kyle Meadows (26), Nick Haynes (24), Mike Edwards (22), Derrick Baity (21), Courtney Love (17), Adrian Middleton (16), C.J. Conrad (14)

Consecutive Games with a Tackle (min. 12): Chris Westry (29), Mike Edwards (25), Josh Allen (17), Courtney Love (17), Naquez Pringle (16), Jordan Jones (16).

Consecutive Games with a Reception: Garrett Johnson (15), C.J. Conrad (8), Dorian Baker (6)

WHERE ARE THE COACHES?

SIDELINE

Mark Stoops, Head Coach Eddie Gran, HC Offense/RBs Vince Marrow, Tight Ends John Schlarman, Offensive Line Lamar Thomas, Wide Receivers Steve Clinkscale, Defensive Backs Derrick LeBlanc, Defensive Line Dean Hood, OLBs, Special Teams

PRESS BOX

Matt House, Defensive Coordinator, ILBs Darin Hinshaw, Co-OC/Quarterbacks

- With 152 yards against Austin Peay, he eclipsed 100 yards on the ground for the fifth time in 2016, setting the school's freshman record for most 100-yard rushing games in a season.
- Snell is the first UK player with a rushing touchdown in three consecutive games since Derrick Locke in 2010 and first freshman with a rushing touchdown in three consecutive games since Randall Cobb in 2008.
- Snell was the first freshman in school history to have 100 rushing yards and a rushing touchdown in three consecutive games.
- His career-high 192 yards rushing vs. Mizzou set a school record for most rushing yards by a freshman in a single game. The previous high was Derick Logan's 186 yards against Mississippi State on Nov. 9, 1996.
- The 192 rushing yards tie for the ninth most in a single game in school history and the most since Rafael Little rushed for 198 yards vs. Vanderbilt on Nov. 12, 2005.
- His 38 carries vs. Mizzou were the most since Derick Logan had 41 attempts vs. Mississippi State in 1996.
- His five rushing TDs in the first four games of 2016 were the most by a UK player in his first four games of his freshman season in school history.
- Snell had one of the best rushing touchdown-to-carry ratios by any Kentucky player since rushing TDs were tracked at UK beginning in 1949 (min. 100 career carries):

Rushing Attempts-To-Rushing Touchdown Ratio (Since 1949, Min. 100 Career Carries)

- 10.4:1, Randall Cobb (2008-2010) (228 carries, 22 touchdowns)
- 12.9:1, Babe Parilli (1949-1951) (103 carries, 8 touchdowns)
- 13.8:1, Bob Hardy (1953-1955) (262 carries, 19 touchdowns)
- 14.3:1, Benny Snell Jr. (2016) (186 carries, 13 touchdowns)
- 14.4:1, Calvin Bird (1958-1960) (202 carries, 14 touchdowns)

Most 100-yard games in a season

1.	8	Artose Pinner	2002
2.	7	Moe Williams	1995
3.	6	Rafael Little	2007
	6	Mark Higgs	1987
	6	George Adams	1984
	6	Sonny Collins	1975
7.	5	Boom Williams	2015
	_	D O U U	0046

5 Benny Snell Jr. 2016

Most Rushing Yards by a Freshman

- 1. 1,057 Benny Snell Jr. 2016
- 2. 928 Moe Williams 1993

Most Rushing Touchdowns by a Freshman

- 1. 13 Benny Snell Jr. 2016
- 2. 7 Randall Cobb 2008

Most Total Touchdowns by a Freshman

- 1. 13 Benny Snell Jr. 2016
- 2. 9 Randall Cobb 2008

Most Rushing Yards by a Freshman in a Single Game

- 1. 192 Benny Snell Jr. vs. Missouri, 2016
- 2. 186 Derick Logan vs. Miss. State, 1996

JOHNSON & JOHNSON

- Explosive senior wide receiver Garrett "Juice" Johnson found a connection with quarterback Stephen Johnson, hooking up for three touchdowns of 40 yards or more over the final two games of 2016.
- Juice hauled in a 75-yard bomb on the Wildcats' first play from scrimmage in the 41-38 upset victory at Louisville. He later added a 63-yarder that looked nearly identical to the first score, as he got behind the Cardinals' defense.
- The duo connected on a critical 30-yard gain in the Cats' win over Eastern Kentucky on Sept. 9 this season. He got his first TD catch of 2017 vs. Florida.
- Juice led the 2016 team with 39 catches for 585 yards and a team-high five touchdowns on the season. Through three games in 2017 he has a team-high eight catches for 105 yards.

H.

• For his career, Juice has five catches of 40-plus yards.

KENTUCKY.



2017 TEAM CAPTAINS

Game captains for the 2017 season will be decided on a week-by-week basis. They are listed below.

Eastern Kentucky South Carolina Florida Eastern Michigan Missouri Mississippi State Tennessee.	Mike Edwards, Nick Haynes, Stephen Johnson, Courtney Love Mike Edwards, Nick Haynes, Stephen Johnson, Courtney Love Mike Edwards, Nick Haynes, Stephen Johnson, Courtney Love Mike Edwards, Nick Haynes, Stephen Johnson, Courtney Love TBD TBD TBD
Tennessee	TBD
	TBD
	TBD
	TBD
Louisville	TBD

KENTUCKY OFFENSE

- Twenty letter winners return on offense from the 2016 season, including eight primary starters.
- Kentucky went through a remarkable transformation a year ago under new offensive coordinator Eddie Gran. Leaning more toward the passing game at the beginning of the season, an injury to the starting quarterback and the emergence of an outstanding freshman running back led Gran to remodel the attack.
- The result was 3,044 rushing yards, second-most in school history; 5.4 yards per carry, shattering the school record by a wide margin; and a pair of 1,000-yard rushers, first time in school history that had been accomplished in one season. And, the record-breaking ground game set up an entertaining big-play passing offense that featured 14 completions of 40 or more yards, 10 of which went for touchdowns. Kentucky scored at least 35 points seven times in 2016, the most since the 2007 season (nine).
- With two veteran quarterbacks, a 1,000-yard rusher, two career 1,000-yard receivers and four starters returning in the line, the UK offense should have balanced firepower again in the coming season.
- This season, the Cats offense has again been very balanced in its ability to run and throw effectively.
- The offense has done a remarkable job of taking care of the football, turning it over just three times (two fumbles, one interception) through four games. The Cats rank third in the SEC and 15th nationally in turnover margin (+5).

Quarterbacks

- Senior Stephen Johnson stepped in as the Kentucky starter after an injury to quarterback Drew Barker just two games into the 2016 season, and provided a veteran and calming presence.
- In 2016, Johnson went 5-4 as a starter in 2016, completing 145-of-265 passes for 2,037 yards and 13 touchdowns. He also carried the ball 97 times for 327 yards and three scores.
- This season, Johnson has led the Cats to a 3-1 start, including road wins at Southern Miss and South Carolina. He has completed 59 of 92 passes for 765 yards with five touchdowns and only one interception.
- The 6-foot-2, 185-pound Californian will forever hold a place in Kentucky fans' hearts in leading UK to a thrilling upset of the 11th-ranked Louisville Cardinals in the regular-season finale (41-38). Also guiding UK to a pair of come-from-behind wins in relief roles, Johnson led the Cats to their best record in seven years and a bowl game for the first time since 2010.
- Barker is currently the backup along with redshirt freshman Gunnar Hoak. The Dublin, Ohio native was a four-star prospect out of Dublin Coffman High School where he threw for 1,798 yards and 14 touchdowns a senior. Also on the roster is junior walk-on Luke Wright who earned a starting spot in the last year's game vs. Austin Peay.

Running Backs

8

KENTUCKY.

- Despite the loss of big-play-maker Stanley "Boom" Williams to the NFL (366 for 2,511 yards and 18 TDs in his career) and senior Jojo Kemp (338 for 1,709 and 19 TDs in his career) to graduation, running backs coach Eddie Gran is able to go four deep.
- Sophomore phenom Benny Snell Jr., burst on the scene three games into last season and never looked back. Although he did not have a carry in the first two games of 2016, Snell went on to break six freshman records on his way to being named a FWAA, ESPN and 247Sports Freshman

HONORING THE CATS IN 2017

Derrick Baity, Junior, DB, #8 - SEC Co-Defensive Player of the Week (9/18)

Quinton Bohanna, Freshman, DL, #95 - Athlon Sports Preseason SEC All-Freshman Third Team

Lynn Bowden, Freshman, WR, #1 - Athlon Sports Preseason SEC All-Freshman First Team (All-Purpose)

C.J. Conrad, Junior, TE, #87 - John Mackey Award Preseason Watch List - Preseason All-SEC Third Team (Coaches)

Mike Edwards, Junior, S, #7

Athlon Sports Preseason All-SEC Second Team
 Jim Thorpe Preseason Watch List
 Preseason All-SEC Third Team (Media)
 Preseason All-SEC Third Team (Coaches)

Luke Fortner, R-Freshman, OL, #79 - Athlon Sports Preseason SEC All-Freshman Third Team

Nick Haynes, Senior, OG, #68 - Athlon Sports Preseason All-SEC Third Team

Drake Jackson, R-Freshman, C, #52 - Athlon Sports Preseason SEC All-Freshman Third Team

Stephen Johnson, Senior, QB, #15

- Johnny Unitas Golden Arm Watch List

Jordan Jones, Junior, LB, #34

- Athlon Sports Preseason All-SEC First Team Athlon Sports Preseason All-America Third Team
- Preseason All-SEC Third Team (Media)
 Preseason All-SEC Second Team (Coaches)
 Southern Pigskin All-SEC Preseason First Team
 Bednarik Award Watch List

Bronko Nagurski Trophy Watch List

Courtney Love, Senior, LB, #51 - Allstate AFCA Good Works Team - Lott Trophy Watch List - Wuerffel Trophy Watch List

Austin MacGinnis, Senior, K, #99

- SEC Special Teams Player of the Week (9/18) - "Star of the Week"by the Lou Groza Collegiate Place-Kicker Award (9/18) - Athlon Sports Preseason All-SEC Fourth Team - Lou Groza Award Watch List - Campbell Trophy Semifinalist - Preseason All-SEC Third Team (Coaches)

Cole Mosier, Junior, OT, #74* - Athlon Sports Preseason All-SEC Fourth Team

Josh Paschal, Freshman, LB, #4 - Athlon Sports Preseason SEC All-Freshman Third Team

A.J. Rose, R-Freshman, RB, #10 - Athlon Sports Preseason SEC All-Freshman Third Team (All-Purpose)

Benny Snell Jr, Sophomore, RB, #26

Athlon Sports Preseason All-SEC Third Team
 Maxwell Award Watch List
 Doak Walker Award Watch List
 Preseason All-SEC Third Team (Coaches)

Denzil Ware, Junior, LB, #35

SEC Defensive Lineman of the Week (9/5)
 Athlon Sports Preseason All-SEC Third Team
 Preseason All-SEC Second Team (Media)
 Preseason All-SEC Second Team (Coaches)

CATS SCRATCHES

JUNIOR • OL • GEORGE ASAFO-ADJEI

- Nickname is "Big George"
- Speaks English and Ghanaian

SENIOR • LB • JOSH ALLEN

• Sister, Myisha Hines-Allen, plays basketball at Louisville

JUNIOR • TE • C.J. CONRAD

• Brother, Austin, is a redshirt freshman defensive end at Ohio

• There will be at least one parent at each of their games this season

SENIOR • OL • NICK HAYNES

- Has bowled a perfect 300 five times
- Started bowling at the age of eight with his family who all bowl in leagues

• Dad, Stephen, retired as a Master Sergeant after 22 years in the Air Force

SENIOR • QB • STEPHEN JOHNSON

• Suffered from Tourette Syndrome until the age of 13

• Sister, Sydney, is a junior forward/midfielder on the women's soccer team at Southern Cal, which won the 2016 NCAA championship with a 3-1 win over West Virginia

SENIOR • LB • COURTNEY LOVE

 Leads the team in community service hours
 Volunteers as a mentor at Amachi Central Kentucky, a program that pairs caring, positive adults with children and youth in the Bluegrass who have one or both parents in state or federal prison or are affected by incarceration in some way

• His mentee, Antonio "Tony" McKinney Jr., is eight years old

RS FRESHMAN • RB • A.J. ROSE

• Earned an Eagle Scout, the highest achievement or rank attainable in the Boy Scouting program of the Boy Scouts of America

• Only four percent of Boy Scouts are granted this rank after a lengthy review process

SOPHOMORE • RB • BENNY SNELL JR.

- Snell family has a legacy of running backs
 His dad, Ben Snell Sr., starred as a running back at Ohio Northern and was drafted by the Baltimore Ravens then played in NFL Europe and the XFL
- His great uncle, Matt Snell, was a running back for the New York Jets from 1964-72

• Matt Snell rushed for 121 yards and a touchdown in the Jets' stunning 16-7 upset of the Baltimore Colts in Super Bowl III

All-American and All-SEC selection. He finished with a UK freshman record 1,091 rushing yards on 186 carries with a freshman-record 13 rushing and total touchdowns.

- Snell is proving his rookie season was no fluke, ranking seventh in the SEC with 82.8 rushing yards per game through four games in 2017.
- Don't sleep on junior Sihiem King, who earned the No. 2 spot behind Snell in fall camp. King had 11 carries for 81 yards last season, seeing most of his time on special teams as UK's kick return specialist. He has proven to be a big play back like Williams was, averaging 6.3 yards per carry through the Cats first four games this season.
- Also looking to make his mark after redshirting last season is freshman Asim "A.J." Rose. Arriving last year at 200 pounds, Rose is now 212 pounds and noticeably bigger and stronger. True freshman running back Bryant Koback enrolled early but was limited in spring practice as he was still rehabbing an injury suffered during his senior season, and some in fall camp due to a hamstring. Koback put up eye-popping numbers prior to his injury, rushing 93 times for 1,096 yards and an impressive 21 total touchdowns (19 rushing and two receiving) in just four games.
- In 2016, the Cats rushed for the second-most yards in school history with 3,044 yards and a school-record 30 rushing touchdowns. UK also averaged 5.4 yards per carry, another school record.

Wide Receivers

- Second-year wide receivers coach Lamar Thomas has almost as many receivers in his meeting room as he has Skittles in his pockets. With the loss of senior Dorian Baker to an ankle injury during preseason camp, the wealth of talent still goes 16 deep.
- Starting WR Garrett "Juice" Johnson leads the returning receiving corps with 115 catches for 1,655 yards and nine TDs. Letter winners returning are Blake Bone, Charles Moushey, Tavin Richardson and Charles Walker.
- Johnson continues to climb the school's all-time receiving chart, ranking sixth in career yardage with 1,711 on 119 catches (14.4 per catch). He also has five catches of at least 40 yards in his career.
- Bone had a career-high 93 yards receiving on three catches vs. EKU, exceeding his season total of 82 yards last season. He followed up with a TD catch vs. Florida.
- Senior Kayaune Ross is 6-foot-6 and looks to make his mark after catching two passes for 10 yards and a score as a sophomore.
- Kentucky had 15 different players catch passes last season and 11 of them return in 2017, including seven wideouts.
- True freshman and mid-year enrollee, Clevan Thomas Jr., was impressive in spring and fall practice. He arrived on campus in January from Miami's Charles W. Flanagan High School as one of the nation's top 100 wide receivers. Kentucky's depth increased with addition of four impact freshmen in Josh Ali, Lynn Bowden Jr., Isaiah Epps and Javonte Richardson.

Tight Ends

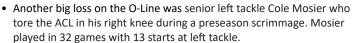
- The tight ends are led by junior C.J. Conrad, who has returned from off-season shoulder surgery to look very impressive. He has caught a touchdown pass in three of four games this season and has caught a touchdown pass in four of his last seven games.
- Conrad is leading the Wildcats in receiving with nine receptions for 195 yards this season. He is also averaging 21.7 yards per reception. The valuable run blocker and pass catcher now has totaled 43 receptions for 606 yards and eight TDs in his career.
- Senior Greg Hart, who caught six passes for 32 yards in his first season as a Wildcat after transferring from Nebraska in 2015, adds depth along with sophomore Justin Rigg, who saw his first action of the season at South Carolina, catching one pass for six yards.
- Redshirt freshman Jaylin Bannerman switched from linebacker to tight end during the preseason and looks to get in the mix as well.

Offensive Line

- Offensive line coach John Schlarman continuously puts together an offensive unit that helps lead the Wildcats to high levels of point production. The offensive line was named a semifinalist in 2016 for the Joe Moore Award which recognizes the nation's Most Outstanding Offensive Line.
- Once again, the offensive line is one of the most experienced positions as it returns 68 career starts, including 47 from 2016.
- Perhaps the biggest task for Coach Schlarman is replacing four-year starting center Jon Toth. The All-SEC center started in a nation-high 48 consecutive games. Junior "Bunchy" Stallings earned a starting spot at right guard in eight games last season but is starting at center after an impressive spring. Redshirt freshman Drake Jackson out of Woodford County High School has also been waiting his turn to replace Toth.

🕵 KENTUCKY.

2017 FOOTBALL GAME NOTES



- Senior Kyle Meadows now has 26 consecutive starts at right tackle, while sophomore Landon Young is a gifted talent who returns after starting at left tackle in three of 12 games played as a true freshman. Junior David Baumer also looks for playing time at that left tackle spot.
- Junior George Asafo-Adjei can play guard or tackle and gives UK a talented option in the line.
- Senior Nick Haynes started at left guard last season but can move over to right guard if Stallings plays at center. Sophomore Logan Stenberg saw his role increase as the backup for Haynes at left guard as the season went along. The true freshman made quite the impression as he was named to the All-SEC Freshman team along with running back Benny Snell Jr. Stenberg started at left guard in the opener at Southern Miss.
- In 2017, Stenberg is the only offensive lineman to have started at the same position all four games.
- Redshirt freshman Luke Fortner provides depth in the rotation as does sophomore Mason Wolfe. True freshmen Naasir Watkins add promising depth.

KENTUCKY SPECIAL TEAMS

- New special teams coordinator Dean Hood brings a wealth of knowledge to the program as he enters his 30th year of college coaching.
- The knowledge was evident in the season opener at Southern Miss as UK had several excellent facets in special teams.
- o Matt Panton averaged 42 yards per punt, including five inside the 20-yard line, two of which were downed at the one-yard line.

o Austin MacGinnis' placement of kickoffs, and the subsequent coverage, was outstanding.

- o Between the kicking and tenacious kick coverage, USM's average starting yard line for the game was its own 17-yard line.
- o MacGinnis made his only field goal attempt and all three extra points.

o Sihiem King's 46-yard kickoff return (also drawing a desperation 15-yard facemask penalty) set up a touchdown drive that only needed to go 37 yards.

- Senior kicker Austin MacGinnis is on pace to become UK's leading scorer. He has already recorded 292 points, which ranks him second on UK's career scoring list.
- MacGinnis has also hit 58 career field goals and has passed Joey Worley (57 from 1984-87) for No. 1 on the all-time field goals made list.
- Junior Miles Butler can also step in at placekicker. He hit 4 of 4 field goals in 2015 with a long kick of 46 yards and was 11 of 12 in PATs.
- Punter Matt Panton, a graduate transfer from Columbia University, has started a punter this season. He ranked No. 42 nationally in punting (40.5 average) last season, and finished with 29 punts inside the 20yard line, four touchbacks, 13 fair catches and three punts of 50 yards or longer.
- Sophomore Grant McKinniss, who was a candidate for the Ray Guy Award as a freshman, averaged 39.2 per punt with 10 downed inside the opponent's 20-yard line. He boomed a career-long 61-yard punt against Alabama.
- Junior Tristan Yeomans handles the long snapping for punts, while sophomore Blake Best is the snapper for field goals and PATs.

KENTUCKY

10

 The kick returns are in the capable hands of senior Charles Walker for punts and junior Sihiem King for kickoffs. Walker returned 15 punts in 2016 for 117 yards, good for a 7.8 average which ranked seventh in

Ŧ

CATS IN THE PROS



CATS IN THE NFL

A total of 10 former Kentucky Wildcats are currently on National Football League rosters, with two additional players in the CFL. Here is the list, along with their years at UK:

<u>Arizona Cardinals</u> #98 Corey Peters, DT (2006-09)

Baltimore Ravens

#90 Za'Darius Smith, OLB (2013-14) #13 Chris Matthews, WR (2009-10)

<u>Chicago Bears</u> #59 Danny Trevathan, LB (2008-11)

Green Bay Packers #18 Randall Cobb, WR (2008-10)

New Orleans Saints #75 Larry Warford, G (2009-12)

Pittsburgh Steelers #48 Bud Dupree, OLB (2011-14) #41 Farrington Huguenin, DL (2012-15)

Tennessee Titans #54 Avery Williamson (2010-13) #59 Wesley Woodyard (2004-07)

CATS IN THE CFL

Cory "C.J." Johnson, DT (2014-15) Winnipeg Blue Bombers

Micah Johnson, LB (2006-09) Calgary Stampeders

the SEC. King is UK's leading kick returner after averaging 21.3 yards on 10 kickoff returns last year. Freshman athlete Lynn Bowden brings excitement to special teams as well.

MacGINNIS No. 2 Scorer in UK History

- Kicker Austin MacGinnis ranks as the No. 2 scorer in Kentucky history with 292 career points. He needs just 13 more to tie Lones Seiber (305 from 2006-09) at No. 1.
- MacGinnis has made 58 of 74 field goals in his career for 78.4 percent.
- With a pair of field goals against Florida on Sept. 23, MacGinnis became the school record holder for most career field goals, surpassing Joey Worley (57 from 1984-87.)

• He entered 2017 with a streak of seven straight made field goals and extended it to nine before his first miss of the season vs. Eastern Kentucky. He already owns the school record with 11 straight.

MacGINNIS PLAYS THE ROLE OF HERO. TWICE.

- Senior kicker Austin MacGinnis' had two game-winning field goals in 2016, making him just the second player in school-history to have two career game-winning kicks in the final minute of regulation. Doug Pelfrey also has two (1990 vs. Georgia, 32 yards, and 1991 vs. Cincinnati, 53 yards).
- MacGinnis' game-winning 51-yard field goal vs. Mississippi State was his longest of the season. He was named one of three Lou Groza Award "Stars of the Week" for his performance. The game-winning field goal on the final play of the game was Kentucky's first since Oct. 17, 1998 when Seth Hanson drilled a 33-yarder to defeat LSU in Baton Rouge.
- The Wedowee, Ala. native drilled a 47-yarder with 12 seconds left to defeat Louisville in the regular season finale.
- MacGinnis is now 5-of-9 on field goals of more than 50 yards in his career. He is the second player in school history to have at least four field goals of 51 yards.
- The 51-yard field goal was the longest made field goal by a UK kicker in an SEC home game since Ryan Tydlacka made a 51-yard field goal against South Carolina on Oct. 11, 2008.
- MacGinnis' 14 points against Mississippi State are the most scored by a kicker in an SEC game since Oct. 31, 1992 (Doug Pelfrey).
- MacGinnis is the sixth player in school history to reach 200 career points (Lones Seiber, Joey Worley, Seth Hanson, Taylor Begley, Randall Cobb), the third player to do so prior to their senior season (Randall Cobb and Lones Seiber). He also tied Randall Cobb for the quickest player to reach 200 career points in school history (29 games played).
- He is once again on the watch list for the Lou Groza Award and he was recently named a semifinalist for the prestigious William V. Campbell Trophy[®], which recognizes an individual as the absolute best football scholar-athlete in the nation.

KENTUCKY DEFENSE

- For the first time in the Mark Stoops era there is a new defensive coordinator taking the reins of the defense. Matt House, who spent the 2016 season as the special teams coordinator and inside linebackers coach, was named D.J. Eliot's successor in January after Eliot left for the same position at Colorado.
- Twenty-one letter winners return, including nine starters.
- UK opponents averaged 44.5 points in the first three games in 2016, but in the last nine regular season games, which included top-ranked Alabama, UK's defense held the opponent to 27.0 ppg.
- The Cats have been stifling against the run so far in 2017, allowing its frewest rushing yards through a season's first four games (357) since 2008 (293).
- The Cats currently rank ninth nationally in rushing yards allowed per game (89.2).

Linebackers

- The linebacking unit runs 14 deep and has a wealth of elite talent and it all begins with All-SEC weakside linebacker Jordan Jones. The junior is the SEC's returning leader in tackles (109) and tackles for loss (15.5). He averaged a team-high 8.4 tackles per game and was a menace to opposing quarterbacks with four sacks and nine QB hurries.
- Jones has missed two games this season due to injury.
- At middle linebacker, senior Courtney Love was third on the team with 76 tackles through 13 games last season and was a proven leader on



COBB INDUCTED INTO UK ATHLETICS HOF

The University of Kentucky Athletics Hall of Fame Class of 2017 was announced, with Randall Cobb (football), Collin Cowgill (baseball), Ralph Hacker (broadcaster), Sherry Hoover Bordner (cross country/ indoor track/outdoor track), Sarah Rumely (volleyball) and John Wall (men's basketball) were inducted during Hall of Fame Weekend, Sept. 22-23, in conjunction with the football home game vs. Florida.

RANDALL COBB, Football (2008-10)

Arguably the most versatile, dynamic playmaker in UK football history as a wide receiver, quarterback, punt returner and kickoff returner ... First-team All-America as a junior ... Two-year first-team All-SEC ... Set SEC single-season record for all-purpose yardage (2,396 yards in 2010) ... Set UK career record for touchdowns (37), although he played only three seasons ... Clutch player who scored five game-winning fourth-quarter touchdowns in his career, vs. Arkansas, Louisville and South Carolina at home, also at Auburn and Georgia ... Left UK after his junior season and was a second-round draft pick by the Green Bay Packers ... Has been a star wide receiver during his six-year career with the Packers, making the 2011 NFL All-Rookie Team and being selected to the Pro Bowl following the 2014 season ... Returned to UK and finished his degree.

and off the field. He's currently second on the team in tackles with 30 in the first four games.

- Strongside linebacker Josh Allen was also a force on the outside as a sophomore last season, totaling 62 tackles with a team-high 8.5 sacks and four forced fumbles, which ranked tied for 14th nationally. He picked up where he left off last season, finishing with five tackles, three of which were for loss (-12 yards), including a seven-yard QB sack at Southern Miss. He also caused a fumble and had a quarterback hurry.
- Also looking to continue contributing quality minutes are junior Jordan Bonner and sophomores Eli Brown and Kash Daniel.
- Jamar "Boogie" Watson is ready for action after redshirting the 2016 season. He has the size and speed to be a versatile weapon against SEC offenses.

Defensive Line

- First-year defensive line coach Derrick LeBlanc replaced Jimmy Brumbaugh in February after being named the co-defensive coordinator at Maryland. LeBlanc, a former defensive lineman at Northwestern State, is known for his toughness. His line features eight returning letter winners, including starting at the weakside defensive end position Denzil Ware, who was second on the team in tackles for loss and sacks last season (70 tackles, 12.0 TFL, 5.5 sacks, 5 QBH). The line also returns defensive tackle Adrian Middleton (35 tackles, 5.5 TFL) and nose guard Naquez Pringle (39 tackles, 2.0 TFL, 1.0 sacks).
- Late in the third quarter vs. Southern Miss, safety Darius West made a

KENTUCKY





GAME-WINNING FIELD GOALS IN UK HISTORY

Below is a list of Kentucky's game-winning field goals in the final minute of regulation or overtime:

<u>Name</u> Austin MacGinnis	<u>Date</u> Nov. 26, 2016	<u>Opponent</u> at Louisville	Distance of FG 47	<u>Time</u> :12	Final Score 41-38
Austin MacGinnis	Oct. 22, 2016	Mississippi State	51	:00	40-38
Seth Hanson	Oct. 17, 1998	at LSU	33	:00	39-36
Brian Johnson	Sept. 21, 1996	Indiana	36	:14	3-0
Nicky Nickels	Nov. 13, 1993	East Carolina	29	:28	6-3
Doug Pelfrey	Nov. 2, 1991	Cincinnati	53	:00	20-17
Doug Pelfrey	Oct. 27, 1990	Georgia	32	:07	26-24
Clarkie Mayfield	Nov. 24, 1962	at Tennessee	19	:16	12-10
Delmar Hughes	Oct. 22, 1955	Florida	20	:34 seconds left	10-7

jolting tackle that caused a fumble, which Ware scooped and scored from 20 yards out. It marked Ware's first collegiate touchdown but his second collegiate score. He also had a fumble return for a 2-point defensive PAT at South Carolina in 2015.

- Ware also recovered a fumble in the first quarter that set up UK's first touchdown and caused a fumble at Southern Miss. He finished with three tackles, featuring 1.5 for loss (-11 yards) and a 10-yard quarterback sack.
- Reserve nose guards Matt Elam and Jacob Hyde add depth and can be counted on to eat up double teams, while junior defensive end Kengera Daniel and sophomore defensive end T.J. Carter are looking to be a productive part of the defense in 2017.
- Sophomore Tymere Dubose got his first game action last season and is another option at tackle. Two redshirt freshmen looking to earn a spot in the rotation are Ja'Quize Cross of New Market, Alabama and Kordell Looney of Springfield, Ohio.

Secondary

12

- Coach Steve Clinkscale is in his second season as the secondary coach.
- Kentucky ranked fifth in the SEC in pass defense for the second straight season, allowing just 206.1 yards per game in the air. Four of his returning letter winners were a big reason for that success, including two returning starters in junior cornerbacks Derrick Baity and Chris Westry. Baity had 42 tackles, three interceptions and seven pass breakups in 2016, while Westry had 43 tackles, one interception and three PBUs. Also seeing time at cornerback and impressing the coaches with his athleticism was freshman Jordan Griffin.

KENTUCKY.

- Two newcomers with size and speed who look to challenge for playing time are redshirt freshman safety Davonte Robinson, a local standout from Henry Clay High School, and junior college transfer cornerback Lonnie Johnson Jr.
- Junior safety Mike Edwards emerged as one of the league's top defensive backs last season, proving strong in run support while being an adept pass defender. He totaled 100 tackles, 5.5 TFL, three interceptions and eight pass breakups, earning second-team All-SEC honors. He already has two interceptions this season (vs. EKU and South Carolina).
- Junior Darius West has returned in full form after suffering a seasonending knee injury during fall camp last season. In addition to causing a fumble at Southern Miss, he made six tackles, including one for loss. West currently leads the team in tackles with 31.
- Showing big-play potential last season at nickelback was Kendall Randolph (15 tackles, 1.0 sacks). He looks to replace the experience and leadership of senior Blake McClain (180 career tackles, 4.5 TFL, 3.0 sacks, 22 PBU, 3 QBH, 2 FF).

2017 SEASON NOTES

SCHEDULE NOTES

- The 2017 Kentucky football schedule features seven home games and five road tilts.
- Kentucky will once again face a challenging schedule as it includes home conference games with Florida, Missouri, Tennessee and Ole





L-R: C.J. Conrad, Denzil Ware and Jordan Bonner with children in the DR.

Miss. UK will travel to South Carolina, Mississippi State, Vanderbilt and Georgia in league play.

- Mixed in the conference schedule is first-time opponent Eastern Michigan at home on Sept. 30. That day, UK Athletics will host high school bands from across the state of Kentucky as part of Band Day.
- After Eastern Michigan, the Wildcats will face seven-straight SEC foes, hosting Missouri (Oct. 7) for Homecoming, along with the annual Ag Roundup and Family Weekend celebrations. The Cats will travel to Starkville, Miss., to face the Bulldogs on Oct. 21 and return home on Oct. 28 vs. Tennessee to recognize former head coach Rich Brooks and his three bowl championship teams (2006, 2007 and 2008).
- When the Wildcats play host to Ole Miss on Nov. 4, UK Athletics will pay special tribute to veterans with its first annual Salute to Veterans. Additionally, it will be Youth Football Day at Kroger Field.
- Back-to-back road games at Vanderbilt (Nov. 11) and Georgia (Nov. 18) will conclude regular-season SEC play before Louisville visits Kroger Field on Nov. 25 for Senior Day.
- The 2017 season will culminate with the first SEC Championship Game to be played in the new Mercedes Benz Stadium in Atlanta on Saturday, Dec. 2. It will be the 26th edition of the game and the 24th in the city of Atlanta.

THREE WILDCATS DO SERVICE WORK IN DOMINICAN REPUBLIC

- In May of 2017, three Wildcats, outside linebackers Jordan Bonner and Denzil Ware and tight end C.J. Conrad, were chosen by the athletic department to participate in a service/educational trip to the Dominican Republic. During the week-long trip, they interacted with residents of impoverished communities, visited an orphanage, constructed park benches in a sugar cane village, distributed food to the hungry and visited a nursing home and a daycare for special needs children.
- UK has taken football student-athletes to Ethiopia on a service trip since 2011. Due to the state department's travel ban to Ethiopia, the Cats visited the DR in 2017.
 - 2011: Stuart Hines, Danny Trevathan
 2012: Mikie Benton, Matt Smith, Larry Warford
 2013: Kevin Mitchell, Jonathan George, Avery Williamson
 2014: Alvin "Bud" Dupree, Landon Foster, Braylon Heard
 2015: Austin MacGinnis, Marcus McWilson, Alex Montgomery
 2016: Greg Hart, De'Niro Laster, Courtney Love
 *2017: Jordan Bonner, C.J. Conrad, Denzil Ware (Dominican Republic)

COACHING CHANGES

 Dean Hood was named special teams coordinator/outside linebackers coach to replace Matt House who was named defensive coordinator/ inside linebackers coach. Hood spent the 2016 season as the assistant head coach/special teams coordinator/tight ends at Charlotte. House, who was UK's special teams coordinator in 2016, replaced D.J. Eliot who left UK for a similar position at Colorado.

 UK defensive line coach, Jimmy Brumbaugh, was hired to be the codefensive coordinator at Maryland in February. Former North Texas defensive line coach, Derrick LeBlanc, was hired to replace Brumbaugh.

MID-YEAR ENROLLEES

٠	Kentucky welcomed seven mid-year enrollees to the program in
	January. One is a junior college transfer and six are true freshmer
D	anny Clark, Quarterback

6-2. 230. Fr.-HS Columbus, Ohio (Archbishop Hoban) Jamin Davis, Linebacker 6-4, 212, Fr.-HS Ludowici, Ga. (Long County) Cedric Dort Jr., Defensive Back 5-11, 170, Fr.-HS Palm Beach Gardens, Fla. (Dwyer) Lonnie Johnson Jr., Defensive Back 6-3, 203, Jr.-JC Gary, Ind. (Garden City CC/Gary West Side) Bryant Koback, Running Back 6-0, 193, Fr.-HS Thornville, Ohio Holland, Ohio (Springfield) Clevan Thomas Jr., Wide Receiver 5-11, 205, Fr.-HS Miami, Fla. (Charles W. Flanagan) Walker Wood, Quarterback 6-0, 181, Fr.-HS Lexington, Ky. (Lafayette)

- In 2016, UK added seven mid-year enrollees, including high school graduates Kash Daniel, Gunnar Hoak, Dakota Holtzclaw and Drake Jackson and three junior college transfers in Tate Leavitt, Naquez Pringle and Stephen Johnson.
- Daniel, Pringle and Johnson were the only players who didn't redshirt. Daniel recorded 19 tackles, mostly on special teams, while Pringle started in five of 12 games as nose guard and totaled 39 tackles, including 2.0 TFL. Johnson became UK's primary starter three games into the season after an injury to Drew Barker. He finished completed 145 of 265 passes for 2,037 yards and 13 TDs.

CWS RENAMED TO KROGER FIELD

- In May of 2017, UK, JMI Sports and Kroger announced a comprehensive and unprecedented partnership that expands Kroger's commitment to UK Athletics and the University of Kentucky, including the renaming of UK's football stadium from Commonwealth Stadium to Kroger Field.
- In order to avoid any confusion and in consultation with the Newton family, the football playing field will be renamed to C.M. Newton Grounds at Kroger Field. The playing field was named C.M. Newton Field in honor of the former UK athletics director in 2000.
- Through this partnership, Kroger also becomes the Official Fuel Partner of the University of Kentucky and the Official Grocery Partner of Move-In at UK while also providing additional engagement opportunities with UK students in discussion now. Per the agreement, Kroger is also the Official Nutrition and Pharmacy Partner of UK Athletics.

🕵 KENTUCKY.



ACADEMIC SUCCESS

• Kentucky currently has nine players on its roster who have already earned their undergraduate degrees and will play football this fall while pursuing graduate school or a second diploma.

Drew Barker - Graduated in May of 2017 with a degree in integrated strategic communication and is currently working on a master's degree in public financial management at the Martin School of Public Administration

Dylan Greenberg - Earned a finance degree in December of 2016 and is currently working on a master's degree in business administration at UK's Gatton College of Business and Economics

Greg Hart - Graduated in May of 2017 with a degree in marketing and is currently working on a second degree in communications

Nick Haynes - Graduated in May of 2017 with a degree in economics and management and is currently working on a second degree in kinesiology

Jacob Hyde- Graduated in May of 2017 with a degree in social work and is currently working on a master's degree in social work

Tate Leavitt- Graduated in August of 2017 with a degree in community and leadership development and is currently working on a second degree in special education with an emphasis in moderate/severe disabilities

Courtney Love – Graduated in May of 2017 with a degree in community and leadership development and is currently working on a second degree in communications

Austin MacGinnis - Graduated in May of 2017 with a degree in finance and is currently working on a master's degree in business administration at UK's Gatton College of Business and Economics

Matt Panton - Graduated in May of 2017 from Columbia with a degree in psychology and is currently working on a master's degree in business administration at UK's Gatton College of Business and Economics

• Last year, UK had 31 players on the 2016 SEC Fall Academic Honor Roll and eight (Jordan Bonner, Luke Fortner, Jordan Griffin, Grant McKinniss, Justin Rigg, Kayaune Ross, Jamar Watson and Landon Young) were named to the SEC First-Year Academic Honor Roll.

• Nine Wildcats (David Baumer, Garrett Johnson, Stephen Johnson, Will Mahone, Kyle Meadows, Cole Mosier, Charles Moushey, Naquez Pringle and Charles Walker) are all expected to graduate in December with their undergraduate degrees.

• Another eight players are on track to graduate in May: Logan Blue, Blake Bone, David Bouvier, Matt Elam, Jacob Hyde (master's in social work), Adrian Middleton, Kendall Randolph and Kayaune Ross.

• Several key UK players have strong cume GPAs over their academic careers, including Miles Butler (4.0), Charles Walker (3.786), Luke Fortner (3.725), Austin MacGinnis (graduated with a 3.672; 3.667 in grad school), and Jacob Hyde (graduated with a 3.085; 4.0 in grad school).

STATUE HONORING SEC TRAILBLAZERS UNVEILED

The statue honoring the four UK players who broke the color barrier in Southeastern Conference football – Nate Northington, Greg Page, Wilbur Hackett and Houston Hogg – was unveiled at an event at the site of the statue on Sept. 2, 2016.

The statue commemorates the playing careers and lives of the first four African-American football players in SEC history. It is located on a pedestal in the plaza between the Joe Craft Football Training Facility and Kroger Field, positioned to remind fans, coaches and players of the incredible contributions made by Northington, Page, Hackett and Hogg to the University of Kentucky, the SEC and college football on a national level.

Cast in bronze, the statue features the four pioneers in uniform standing side by side. It was designed and sculpted by J. Brett Grill over the course of a year and after interviews with the three living trailblazers; Page's brother, Melvin; and teammates of the four. The statue is to scale, with the tallest figure standing approximately seven-and-a-half



feet tall. It is 11 feet wide at its base and four feet in depth, weighing around 3,500 pounds.

Last year was the 50th anniversary of Northington and Page's arrival on the UK campus in 1966. Hackett and Hogg would join them a year later. This year marks the 50th anniversary of Northington integrating the SEC. He made his varsity debut on Sept. 23, 1967 against Indiana before breaking the SEC's color barrier a week later when UK hosted Ole Miss on Sept. 30, 1967. Tragically, Page – Northington's close friend – passed away just a day prior on Sept. 29 after suffering a neck injury in a practice accident. Hackett and Hogg would carry on Northington and Page's legacy, with Hackett becoming the SEC's first African-American team captain in any sport in 1969.

KENTUCKY'S YOUNGSTOWN BOYS

As a neighbor of Pittsburgh, a.k.a. Steel City USA, Youngstown, Ohio has a reputation as a blue collar community defined by hard work and relation ships forged over generations that are stronger than steel. Kentucky's football program is, in many ways, defined by that bond as it creates a southern alumni club from Youngstown, the hometown of head coach Mark Stoops and several other key members of the program. Below is a list of staffers and players from Youngstown, Ohio:

Mark Stoops - Head Coach (Cardinal Mooney)

Vince Marrow - Recruiting Coord./Tight Ends (Cardinal Mooney)

Steve Clinkscale - Defensive Backs (Chaney)

Frank Buffano - Director of Operations (Cardinal Mooney)

- Lynn Bowden Jr. Wide Receiver (Warren Harding)
- Jordan Jones Linebacker (Cardinal Mooney)

Tymere Dubose - Defensive Tackle (Youngstown Christian) Courtney Love - Linebacker (Cardinal Mooney)

DID YOU KNOW?

• This is the 127th season of intercollegiate football for the UK football program.

• Kentucky is in its fifth season under head coach **Mark Stoops**, who has energized the UK fan base with record-setting recruiting classes, facility upgrades and an influx in talent.

• A picture of longevity, UK Equipment Manager **Tom Kalinowski** is in his 40th season in that role. A group of former players, staff members and current UK coaches pitched in this summer to surprise him with a new Ford Escape.

• The Kentucky cheerleaders have won an unprecedented 22 national cheerleading championships, including 18 of the last 22, at the annual Universal Cheerleaders Association championships.

• Kentucky is one of only 10 schools that have won an NCAA men's basketball championship while also having a claim on a national championship in football.



• UK is one of only seven universities in the U.S. that have programs in agriculture, engineering, law, medicine and pharmacy on a single campus.

• The 2017 football roster is comprised of 18 different states and

Australia. UK has 34 players from Ohio, 25 from Kentucky, 14 from Florida and nine from Georgia.

KENTUCKY ANNOUNCES 2018 SCHEDULE

- The 2018 Kentucky football schedule features seven home games, including visits from Mississippi State, South Carolina, Vanderbilt and Georgia, and five road games, the Southeastern Conference announced Tuesday.
- Kentucky opens its season at Kroger Field with Central Michigan on Sept. 1 before traveling to The Swamp to face the Florida Gators in the SEC opener on Sept. 8. The Wildcats close out September with a threegame homestand that includes Murray State (Sept. 15), Mississippi State (Sept. 22) and South Carolina (Sept. 29).
- The Wildcats travel to College Station, Texas for the first time since 1952 to face the Aggies of Texas A&M on Oct. 6. After an open date on Oct. 13, the Wildcats play host to Vanderbilt on Oct. 20 and meet Missouri in Columbia on Oct. 27.
- Two of Kentucky's four games in November are on the road. The Wildcats cap off their conference slate at home on Nov. 3 vs. Georgia before meeting Tennessee in Neyland Stadium on Nov. 10. UK returns to Kroger Field on Nov. 17 for Senior Day vs. Middle Tennessee State.
- The regular-season finale comes on Thanksgiving weekend with a Nov. 24 visit to Louisville at Papa John's Cardinal Stadium in the annual battle for the Governor's Cup.

2018 KENTUCKY FOOTBALL SCHEDULE

Date	Opponent	Location
SEPT. 1	VS. CENTRAL MICHIGAN	LEXINGTON
Sept. 8	at Florida*	Gainesville, Fla.
SEPT. 15	vs. Murray State	LEXINGTON
SEPT. 22	vs. Mississippi State*	LEXINGTON
SEPT. 29	vs. South Carolina*	LEXINGTON
Oct. 6	at Texas A&M*	College Station, Texas
Oct. 13	OFF	-
Ост. 20	vs. Vanderbilt*	LEXINGTON
Oct. 27	at Missouri*	Columbia, Mo.
Nov. 3	VS. GEORGIA*	LEXINGTON
Nov. 10	at Tennessee*	Knoxville, Tenn.
Nov. 17	VS. MIDDLE TENNESSEE	LEXINGTON
Nov. 24	at Louisville	Louisville, Ky.
*SEC game;	Home games in BOLD	

CATS IN THE SEC/NCAA RANKINGS

	INC 30		ARANKINUS	
Category	SEC	NCAA	National Leader	r Stat
Scoring Offense	11-25.3	92	Oregon	50.8
Rushing Offense	10-147.3	3 85	Georgia Tech	393.7
Total Offense	12-345.8	8 103	Oklahoma	605.5
Total Defense	8-358.8	48	Michigan	203.3
Pass Defense	12-269.	5 102	Buffalo	115.5
Pass Efficiency	5-146.59	9 40	Oklahoma	229.85
Interceptions	5-4	35	S. Florida	12
4th-Down Conv.	4-0.500	55	9 teams tied	1.00
Opp. 4th-Down Conv.	10-0.583	3 81	12 teams tied	0.00
Red-Zone %	7-0.818	76	17 teams tied	1.00
Opp. Red-Zone Opp.	7-0.800	54	Penn St/ Virginia	a 0.500
	SEC	NCAA	Stat	
Rushing Yards Per Gan	ne			
Benny Snell	7	55	82.8	
Rushing Yards Per Carr	у			
Benny Snell	13	137	3.89	
Rushing TDs			_	
Benny Snell	14	74	3	
Tatal Offeres				
Total Offense	c	72	224.0	
Stephen Johnson	6 20	72 188	224.8 82.8	
Benny Snell	20	100	02.0	
Scoring				
Austin MacGinnis	9	60	8.8	
	5		0.0	
Pass Efficiency				
Stephen Johnson	5	39	149.7	
Passing Yards Per Com	pletion			
Stephen Johnson	8	48	12.97	
Field Goals				
Austin MacGinnis	3	39	2.00	
Total Tackles				
Darius West	12	86	8.0	
Courtney Love	-	122	7.5	
Solo Tackles				
Darius West	16	67	5.0	
Casha				
Sacks	2	10	1.00	
Josh Allen	2	12	1.00	
Interceptions				
Mike Edwards	7	24	0.5	
	,	24	0.5	



THE MARK STOOPS COACHING FILE

Year	School	Position	W-L	Bowl
1990	lowa	Graduate Assistant	8-4	Rose
1991	lowa	Graduate Assistant	10-1-1	Holiday
1992-95	Nordonia HS	Defensive Backs		
1996	South Florida	Defensive Backs	0-0	
1997	Wyoming	Defensive Backs	7-6	
1998	Wyoming	Defensive Backs	8-3	
1999	Wyoming	Defensive Backs	7-4	
2000	Houston	Co-Defensive Coord., Safeties	3-8	
2001	Miami (Fla.)	Defensive Backs	12-0	Rose
2002	Miami (Fla.)	Defensive Backs	12-1	Fiesta
2003	Miami (Fla.)	Defensive Backs	11-2	Orange
2004	Arizona	Defensive Coordinator, DBs	3-8	
2005	Arizona	Defensive Coordinator, DBs	3-8	
2006	Arizona	Defensive Coordinator, DBs	6-6	
2007	Arizona	Defensive Coordinator, DBs	5-7	
2008	Arizona	Defensive Coordinator, DBs	8-5	Las Vegas
2009	Arizona	Defensive Coordinator, DBs	8-5	Holiday
2010	Florida State	Defensive Coordinator, DBs	10-4	Chick-fil-A
2011	Florida State	Defensive Coordinator, DBs	9-4	Champs Sports
2012	Florida State	Defensive Coordinator, DBs	12-2	Orange
2013	Kentucky	Head Coach	2-10	
2014	Kentucky	Head Coach	5-7	
2015	Kentucky	Head Coach	5-7	
2016	Kentucky	Head Coach	7-6	TaxSlayer
2017	Kentucky	Head Coach	3-1	

ŦŁ.

STOOPS' IMPROVEMENTS AS DEFENSIVE COORDINATOR

* indicates the season before Stoops arrived

ARIZONA - NATIONAL RANKINGS					
	Total Defense	Scoring Defense	Rush Defense	Pass Defense	Pass Efficiency Def.
2003*	109	107	84	112	112
2004	61	55	30	101	83
2005	86	64	93	72	66
2006	49	35	42	69	62
2007	53	59	47	71	33
2008	24	33	39	23	14
2009	25	53	29	33	37

FLORIDA STATE - NATIONAL RANKINGS Total Scoring Rush Pass Pass

	Defense	Defense	Defense	Defense	Efficiency Def.
2009*	108	94	108	77	110
2010	42	20	29	71	37
2011	4	4	2	20	25
2012	2	7	4	6	4



HEAD COACH MARK STOOPS | FIFTH SEASON

* Named the 37th head coach of the Kentucky football program on Nov. 27, 2012

Accomplished major defensive turnarounds at Arizona and Florida State.

* First task as UK coach was to put together a bright and energetic coaching staff. Stoops hired defensive coordinator D.J. Eliot, who has been with the Wildcats in each of the first three seasons of the Stoops era. Recently, Stoops added veteran co-offensive coordinators Eddie Gran and Darin Hinshaw.

* During Stoops' three seasons at FSU, the Seminoles went 10-4, 9-4 and 12-2, including wins over South Carolina in the 2010 Chickfil-A Bowl, Notre Dame in the 2011 Champs Sports Bowl and Northern Illinois in the 2013 Orange Bowl.

* Developed many players to NFL careers, including Alvin "Bud" Dupree, Za'Darius Smith, Antoine Cason, Michael Johnson, Philip Buchanon, Kelly Jennings, Brandon Meriweather, Ed Reed, Antrel Rolle, Mike Rumph, Sean Taylor and Brian Lee.

PERSONAL

Born: July 9, 1967 Hometown: Youngstown, Ohio Alma Mater: Iowa, 1989 Family: Wife, Chantel; Sons, Will and Zack.

STOOPS AND CO. MAKING A HIT IN RECRUITING

In just five seasons at the helm of the Kentucky football program, head coach Mark Stoops and his staff have been making noise on the recruiting trail. Kentucky's five classes under Stoops have ranked in the top 50 by all four major recruiting services. Below is a look at UK's recruiting success under Stoops and Co.

Outlet	2013	2014	2015	2016	2017
Rivals	#29	#17	#35	#29	#26
ESPN	#36	#20	#43	#34	#30
247Sports	#41	#23	#38	#34	#29
Scout.com	#38	#21	#45	#39	#35

STOOPS VS. ALL OPPONENTS

Opponent	Record
Alabama	0-2
Alabama State	1-0
Auburn	0-1
Austin Peay	1-0
Charlotte	
Eastern Kentucky	2-0
Florida	0-5
Georgia	0-4
Georgia Tech	0-1
Louisiana-Lafayette	
Louisiana-Monroe	1-0
Louisville	1-3
LSU	0-1
Miami (Ohio)	
Mississippi State	1-3
Missouri	
New Mexico State	
Ohio	
South Carolina	
Southern Miss	1-1
Tennessee	
Tennessee-Martin	1-0
Vanderbilt	
Western Kentucky	
Totals:	22-31

🕵 KENTUCKY.



Kroger Field

On game day, Kroger Fleld often becomes the third-largest city in Kentucky.



• Since its opening in 1973, Kentucky has played 285 games within the friendly confines of newly-named Kroger Field. UK has a 153-130-4 record (.540), 17-14 under Mark Stoops.

• UK announced its first sellout since 2015 when 62,945 fans attended the Florida game on Sept. 23, 2017.

• Since the 1999 expansion, UK has averaged 62,382 fans per game and ranked in the nation's top 30 teams in attendance in 14 of the last 16 season. Both the single game and season attendance record has been broken in recent years.

• The playing surface is named C.M. Newton Grounds at Kroger Field in honor of the former UK Director of Athletics.

Kroger Field

Commonwealth Stadium was renamed to Kroger Field in May of 2017. The agreement--which is between Kroger and JMI Sports, UK's multimedia rights partner-- begins at approximately \$1.85 million annually with a term of up to 12 years. With the partnership, Kroger becomes the Official Fuel

Partner of the University of Kentucky and the Official Grocery Partner of Move-In at UK while also providing additional engagement opportunities with UK students. Per the agreement, Kroger is also the Official Nutrition and Pharmacy Partner of UK Athletics.

Kroger Field was transformed into a state-of-the-art facility after a \$126-million reinvention which was completed prior to the 2015 season. The project was handled by HNTB. The outside of the stadium underwent a dramatic external facelift, receiving a modern look, but one that remained uniquely Kentucky. Inside, the capacity of Kroger Field was reduced over the course of the two-year project to approximately 61,000, but the value of all remaining seats were increased, from the top of the upper deck to front-row seats at midfield. Concourses were revamped and widened throughout the stadium with improved concessions, restrooms and security. Players and coaches reaped the benefits of the new Kroger Field as well, as home-team facilities were built, and a multi-purpose recruiting room hosts future Wildcats on their on-campus visits.

Facts and Figures

Seating Capacity: 61,000, including the Commonwealth Suites. New bench-back seating has been installed in the South upper level of Kroger Field.

<u>Playing Field:</u> UK switched from natural grass to synthetic turf for the 2015 season. Other SEC schools with a turf surface are: Arkansas, Mississippi State, Missouri and Vanderbilt.

<u>Video Boards</u>: Video boards by Daktronics measuring at 39 by 79 feet, each, bring a total of 6,162 square feet of video capability. The video boards put UK among the nation's leaders in video square footage. The interior seating bowl also has LED ribbon boards.

<u>Sound System:</u> Sportsound system delivers pounding bass energy, smooth mid- and high-range frequencies, and high-impact entertainment. Components of the sound system include a main speaker cluster behind the end zone, under-balcony speakers and concourse speakers.

Game Day Experiences

18

<u>The "Cat Walk" on Talbott Todd Way</u>: With the unveiling of the new \$45 million Kentucky Football Training Facility in August of 2016, the headquarters of the program have moved next door to Kroger Field. That means the Cat Walk presented by Chevy will still begin outside Gate 1 two hours and 15 minutes prior to kickoff, but the team will proceed past Gate 1 and between Kroger Field and Nutter Field House which has been dedicated to former Wildcat Talbott Todd (1963-65). Todd, who passed away from ALS in August of 2017, was an avid supporter of the program. From Talbott Todd Way the team will walk to the locker room in the Joe Craft Kentucky Football Training Facility.

<u>Pregame concerts</u>: The Kentucky Football Pregame Concert Series has returned for the 2017 season. Concerts will begin on the stage outside Gate 12 immediately following the Cat Walk presented by Chevy and last until 30 minutes prior

to kickoff. The Cat Walk takes place two hours and 15 minutes prior to kickoff.

<u>Coca Cola Fan Zone</u>: Fans of all ages, but especially the younger Wildcats, will enjoy playing at the Fan Zone located in Nutter Field House. It will have inflatable games, free posters, face tattoos and more, available two hours before kickoff.

TOP ATTENDANCES FOR KROGER FIELD

- 1. 63,407 Auburn, 2015
- 2. 63,380 EKU, 2015
- 63,040 Florida, 2015
 62,965 Florida, 2017
- 5. 62,933 UL Lafayette, 2015
- KENTUCKY. **1 2017 FOOTBALL** GAME NOTES

KENTUCKY CAREER RECORDS

CAREER RECEIVING YARDAGE LEADERS

# Player Years Rec Yards Aug TD 1. Craig Yeast 1995-98 208 2.89 1.30 2.8 2. Keenan Burton 2000-03 197 2.339 11.9 18 3. Derek Abney 2000-03 197 2.339 11.2 1.74 4. Dicky Lyons, Jr. 2004,2006-08 141 1.752 1.24 18 6. Garrett Johnson 2004-12 1.34 1.706 1.2.7 1.7 8. Randall Cobb 2009-12 1.34 1.706 1.2.7 1.7 9. Anthony White 1996-99 1.4 1.6.8 1.6 1.6 1.4 1.06 1.1 1. Torm Hutchinson 1977-79 9.0 1.508 1.6.8 1.0 1.1 1.4 Jacob Tamme 2004-07 1.31 1.417 1.0.6 1.1 1.4 Jacob Tamme 2004-07 1.31 1.241		CARE	ER RECEIVING YARD	AGE LEAI	JERS		
2. Keen an Burton 2003-07 189 2,376 1.2.6 25 3. Derek Abney 2000-03 197 2,339 11.9 18 4. Dicky Lons, Jr. 2004, 2006-08 141 1,752 1.2.4 18 5. Guentin McCord 1996, 1998-2000 112 1,743 15.6 15 6. Garrett Johnson 2004-12 134 1,706 12.7 17 8. Randall Cobb 2008-10 144 1,661 11.5 13 9. Anthony White 1996-99 194 1,520 7.8 8 10. Felix Wilson 1977-79 90 1,528 1.3 13 13. Larry Seiple 1966-66 72 1,422 1.9.8 10 15. Jaco Tamme 2004-07 131 1,417 1.0 13 13. Larry Seiple 1964-66 72 1,203 1.20 1.6 1.10 1.10 <th>#</th> <th>Player</th> <th>Years</th> <th>Rec</th> <th>Yards</th> <th>Avg</th> <th>TD</th>	#	Player	Years	Rec	Yards	Avg	TD
3. Derek Abney 2000-03 197 2,339 11.9 18 4. Dicky Lyons, Jr. 2004,2006-08 141 1,752 12.4 18 5. Quentin McCord 2014-present 119 1,714 15.6 15 6. Garrett Johnson 2014-present 119 1,743 15.6 15 7. La'Rod King 2009-12 134 1,762 1.5.8 8.6 9. Anthony White 1996-99 194 1,520 7.8.8 8 10. Folk Wilson 1997-79 90 1,70 1,428 1,33 1,31 11. Tom Hutchinson 1960-62 94 1,433 1,57 9 11.4 Jacto Tamme 2004-07 131 1,324 10.1 131 14. Jacto Tamme 2004-07 131 1,324 10.1 131 15. Jeff Badret 2004-07 131 1,324 10.1 132	1.	Craig Yeast	1995-98	208	2,899	13.9	28
3. Derek Abney 2000-03 197 2,33 1.9 18 4. Dicky Lyons, Jr. 2004, 2006-08 141 1,752 12.4 18 6. Garrett Johnson 2014-present 119 1,714 1.4.4 100 7. La"Rod King 2009-12 134 1,705 1.57 13 9. Anthony White 1996-99 194 1,520 7.8.8 8 9. Anthony White 1996-99 194 1,433 1.5.7 9 11. Tom Hutchinson 1960-62 94 1,433 1.5.7 9 12. Kevin Coleman 1995-98 107 1,422 1.8.8 10 13. Jarry Seiple 1964-66 72 1,422 1.8.8 10.1 13 14. Jacob Tamme 2004-07 131 1,324 10.1 13 15. Jeff Badet 2010-1 89 1,224 1.8 9 15	2.	Keenan Burton	2003-07	189	2,376	12.6	25
4. Dicky Lyons, Jr. 2004, 2006-08 141 1,752 12.4 18 5. Guentin McCord 1996, 1998-2000 112 1,743 15.6 15 7. La'Rod King 2009-12 134 1,766 12.7 17 8. Randal Cobb 2008-10 144 1,661 11.5 13 9. Anthony White 1996-99 194 1,820 7.8 8 10. Felix Wilson 1977-79 90 1,428 13.3 13 13. Larry Seiple 1986-66 72 1,422 13.8 10 14. Jacob Tamme 2004-07 133 1,417 10.6 11 15. Jeff Badet 2013-015-16 82 1,280 13.9 12 16. James Whalen 1997-99 120 1,324 11.0 13 18. Chris Matthews 2009-10 93 1,219 14.7 7 23. Steve Meilinger 1951-53 75 1,200 16.6 14 <td< td=""><td>з</td><td></td><td></td><td></td><td></td><td></td><td></td></td<>	з						
5. Quentin McCord 1996, 1998-2000 112 1,743 15.6 15 6. Garrett Johnson 2014-present 119 1,711 14.4 10 7. La'Rod King 2009-12 134 1,706 11.5 13 9. Anthony White 1996-99 194 1,520 7.8 8 10 Felix Wilson 1977-79 90 1,508 16.8 10 11. Tom Hutchinson 1960-62 94 1,483 13.3 13 13. Larry Seiple 1964-66 72 1,422 19.8 10 15. Jeff Badet 2013,2015-16 82 1,385 16.9 7 16. Jares Whalen 1997-99 120 1,324 11.0 13 18. Chris Mathews 2009-10 93 1,229 13.8 9 720. Parati Magan 1937-90 83 1,210 16.1 17 23. Steve Meilinger 1987-90 83 1,210 16.1 17 <td< td=""><td></td><td>,</td><td></td><td></td><td></td><td></td><td></td></td<>		,					
6. Garrett Johnson 2014-present 119 1,711 14.4 1.06 7. La Rod King 2009-12 134 1,706 12.7 17 9. Anthony White 1996-99 1944 1,520 7.8 8 10. Felix Wilson 1977-79 90 1,508 16.8 10 11. Tom Hutchinson 1995-98 107 1,428 13.3 13 13. Larry Seiple 19864-66 72 1,422 10.6 11 15. Jeff Badet 2013,2015-16 82 1,385 16.9 7 116. Rafeel Little 2004-07 131 1,324 10.1 5 15. Jeff Badet 2013,2015-16 82 1,280 13.9 12 120. Derek Smith 1999-2001 83 1,219 14.7 7 210. Derek Smith 1999-2001 129 1,52 1 1.6 121. Jzket Homen 1951-53 75 1,210 16.6 14 25							
7. La'Rod King 2009-12 134 1,706 12.7 17 8. Randall Cobb 2008-10 144 1,661 11.5 13 9. Anthony White 1996-92 194 1,520 7.8 8 10. Felix Wilson 1977-79 90 1,508 16.8 10 11. Tom Hutchinson 1960-62 94 1,483 15.7 9 12. Kevin Coleman 1995-98 107 1,422 19.8 10 14. Jacob Tamme 2004-07 133 1,417 10.6 11 15. Jeff Badet 2013,2015-16 82 1,280 13.9 12 170. Rafael Little 2004-07 131 1,224 11.0 13 18. Chris Matthews 2009-10 93 1,220 1,324 11.2 5 100 Derek Smith 1999-2001 89 1,224 11.3 8 110. Daga 1,277 7,21.0 16.6 14 12. P		-					
8. Randall Cobb 2008-10 144 1,661 11.5 13 9. Anthony White 1996-99 144 1,520 7.8 8 10. Felix Wilson 1967-62 94 1,483 15.7 9 12. Kevin Coleman 1995-98 107 1,422 19.8 10 14. Jacob Tamme 2004-07 131 1,324 10.1 5 15. Jeff Badet 2013,2015-16 82 1,326 16.9 7 16. Arames Whalen 1997-99 120 1,324 10.1 13 19. Rick Kestner 1963-65 82 1,280 13.9 12.2 19. Rick Kestner 1997-90 83 1,219 14.7 7 23. Steve Meilinger 1991-2001 89 1,224 15.8 17 24. Steve Meilinger 1991-2002 1,52 8.2 2 2 25. Javess Blue<			2014-present	119	1,711	14.4	10
9. Anthony White 1996-99 194 1,520 7.8 8 10 Felix Wilson 1977-79 90 1,508 16.8 79 11. Tom Hutchinson 1990-62 94 1,428 13.3 13 12. Kevin Coleman 1995-98 107 1,428 13.3 13 13. Larry Seiple 1964-66 72 1,325 16.9 7 15. Jeff Badet 2004-07 131 1,324 10.0 13 16. Arase Whalen 1997-99 120 1,324 11.0 13 18. Chris Mathews 2009-10 93 1,224 13.8 9 720. Ryan Timmons 2013-16 112 1,224 14.7 7 23. Steve Meilinger 1937-90 83 1,219 14.7 7 24. Steve Johnson 2006-07 72 1,200 16.6 14 25. Javess Blue2	7.	La'Rod King	2009-12	134	1,706	12.7	17
10 Felix Wilson 1977-79 90 1,508 16.8 10 11. Tom Hutchinson 1960-62 94 1,483 15.7 9 13. Larry Seiple 1964-66 72 1,422 19.8 10 14. Jacob Tamme 2004-07 131 1,324 10.1 5 15. Jeff Badet 2013,2015-16 82 1,385 16.9 7 16. Aaraes Whalen 1997-99 120 1,324 10.1 3 18. Chris Matthews 2009-10 93 1,229 13.9 12.2 19. Rick Kestner 1993-65 82 1,200 16.6 14 21. Derek Smith 1999-2001 83 1,219 14.7 7 23. Steve Melinger 1951-53 75 1,210 16.6 14 25. Javess Blue 2013-14 720 1,65 14.5 6 26. Derek Homer	8.	Randall Cobb	2008-10	144	1,661	11.5	13
10 Felix Wilson 1977-79 90 1,508 16.8 10 11. Tom Hutchinson 1960-62 94 1,483 15.7 9 13. Larry Seiple 1964-66 72 1,422 19.8 10 14. Jacob Tamme 2004-07 131 1,324 10.1 5 15. Jeff Badet 2013,2015-16 82 1,385 16.9 7 16. Aaraes Whalen 1997-99 120 1,324 10.1 3 18. Chris Matthews 2009-10 93 1,229 13.9 12.2 19. Rick Kestner 1993-65 82 1,200 16.6 14 21. Derek Smith 1999-2001 83 1,219 14.7 7 23. Steve Melinger 1951-53 75 1,210 16.6 14 25. Javess Blue 2013-14 720 1,65 14.5 6 26. Derek Homer	9.	Anthony White	1996-99	194	1.520	7.8	8
11. Tom Hutchinson 1960-62 94 1,483 15.7 9 12. Kevin Coleman 1995-98 107 1,428 13.3 13 13. Larry Seiple 1964-66 72 1,428 13.8 10.6 11 15. Jeff Badet 2013, 2015-16 82 1,385 16.9 7 16. Arafeel Little 2004-07 131 1,324 10.1 5 1716. James Whalen 1997-99 120 1,324 11.0 13 1720. Derek Smith 1999-2001 89 1,224 13.8 9 202. Phil Logan 1987-90 83 1,219 14.7 7 23. Steve Meilinger 1951-53 75 1,210 16.6 14 24. Steve Johnson 2006-07 72 1,200 16.6 14 25. Javess Blue 2013-14 72 1,111 15.4 9 26. Derek Homer 1997-2000 129 1,052 8.2 2 2							
12. Kevin Coleman 1995-98 107 1,428 13.3 13 13. Larry Seiple 1964-66 72 1,412 19.8 10 14. Jacob Tamme 2004-07 131 1,417 10.6 11 15. Jeff Badet 2013, 2015-16 82 1,324 11.0 13 16. Rafael Little 2004-07 131 1,324 11.0 13 17.6 James Whalen 1997-99 120 1,324 11.0 13 17.0 Rick Kestner 1963-65 82 1,224 13.8 9 17.0 Ryan Timmons 2013-16 112 1,254 11.2 5 2.2 Phil Logan 1987-90 83 1,210 16.6 14 2.5 Javess Blue 2013-14 72 1,11 15.4 9 2.6 Derek Homer 1997-2000 129 1,052 8.2 2 2.7 Dorian Baker 2014-present 84 1,015 11 15.4 2.					'		
13. Larry Seiple 1964-66 72 1,422 19.8 10 14. Jacob Tamme 2004-07 133 1,417 10.6 11 15. Jeff Badet 2013, 2015-16 82 1,332 10.1 5 T16. James Whalen 1997-99 120 1,324 11.0 13 18. Chris Matthews 2009-10 89 1,224 13.8 9 120. Derek Smith 1999-2001 89 1,224 13.8 9 122. Phil Logan 1987-90 83 1,219 14.7 7 23. Steve Meilinger 1951-53 75 1,210 16.6 14 24. Steve Johnson 2006-07 72 1,200 16.6 14 25. Javess Blue 2013-14 72 1,111 15.4 9 26. Derek Homer 1997-2000 129 1,052 8.2 2 27. Dorian Baker 2014-present 88 1,015 115 12 28.							
14. Jacob Tamme 2004-07 133 1,417 10.6 11 15. Jeff Badet 2013, 2015-16 82 1,385 16.9 7 116. James Whalen 1997-99 120 1,324 11.0 13 18. Chris Matthews 2009-10 93 1,289 13.9 12 19. Rick Kestner 1963-65 82 1,280 15.6 10 120. Derek Smith 1999-2001 89 1,214 11.2 5 22. Phil Logan 1987-90 83 1,219 14.7 7 23. Steve Johnson 2006-07 72 1,200 16.6 14 25. Javess Blue 2013-14 72 1,111 15.4 9 26. Derek Homer 1997-2000 129 1,052 8.2 2 1 Sonny Collins 1972-75 777 3,835 4.9 26 2. Mole Williams 1993-95 618 3,333 5.4 26 2. Mo					,		
15. Jeff Badet 2013, 2015-16 82 1,385 16.9 7 T16. Rafael Little 2004-07 131 1,324 11.0 13 18. Chris Matthews 2009-10 93 1,289 13.9 12 19. Rick Kestner 1963-65 82 1,280 15.6 10 20. Derek Smith 1999-2001 89 1,224 13.8 9 720. Ryan Timmons 2013-16 112 1,254 11.2 5 21. Steve Meilinger 1951-53 75 1,210 16.6 14 25. Javess Blue 2013-14 72 1,111 15.4 9 26. Derek Homer 1997-2000 129 1,052 8.2 2 27. Dorian Baker 2014-present 88 1,015 11.5 6 1 Sonny Collins 1972-75 777 3,833 5.4 25 3. Rafael Little 2004-07 580 2,996 5.2 16 4.	13.	Larry Seiple	1964-66	72	1,422	19.8	10
T16. Rafael Little 2004-07 131 1,324 10.1 5 T16. James Whalen 1997-99 120 1,324 11.0 13 18. Chris Matthews 2009-101 93 1,229 13.8 9 19. Rick Kestner 1963-65 82 1,280 13.6 10 720. Derek Smith 1999-2001 89 1,224 11.2 5 22. Phil Logan 1987-90 83 1,219 14.7 7 23. Steve Meilinger 1951-53 75 1,210 16.6 14 24. Steve Johnson 2000-07 72 1,020 16.6 14 25. Jeves Blue 2013-14 72 1,111 15.4 9 26. Derek Homer 1997-2000 129 1,052 8.2 2 27. Dorian Baker 204-07 580 2,996 5.2 16 3. Rafael Little 2004-07 580 2,992 5.4 25 3. G	14.	Jacob Tamme	2004-07	133	1,417	10.6	11
T16. Rafael Little 2004-07 131 1,324 10.1 S T16. James Whalen 1997-99 120 1,324 11.0 13 18. Chris Matthews 2009-10 93 1,224 11.2 5 19. Rick Kestner 1963-65 82 1,280 13.6 10 720. Derek Smith 1999-2001 89 1,224 11.2 5 22. Phil Logan 1987-90 83 1,211 15.4 9 23. Steve Meilinger 1951-53 75 1,210 16.6 14 24. Steve Johnson 2006-07 72 1,002 8.6 14 25. Javess Blue 2013-14 72 1,111 15.4 9 26. Derek Homer 1997-2000 129 1,052 8.2 2 27. Dorian Baker 2040-07 580 2,996 5.2 16 3. Rafael Little 2004-07 580 2,996 5.2 16 4. M	15.	Jeff Badet	2013, 2015-16	82	1,385	16.9	7
T16. James Whalen 1997-99 120 1,324 11.0 13 18. Chris Matthews 2009-10 93 1,280 15.6 10 19. Rick Kestner 1963-65 82 1,224 13.8 9 720. Ryan Timmons 2013-16 112 1,254 11.7 7 23. Steve Meilinger 1951-53 75 1,210 16.1 17 24. Steve Johnson 2006-07 72 1,200 16.6 14 25. Javess Blue 2013-14 72 1,111 15.6 15 25. Javess Blue 2013-14 72 1,111 15.6 16 26. Derek Homer 1997-2000 129 1,052 8.2 2 27. Dorian Baker 2014-present 88 1,015 1.5 6 21. Sonny Collins 1972-75 777 3,835 4.9 26 2. More Williams 1993-95 618 3,333 5.4 26 2.	T16	Rafael Little		131			5
18. Chris Matthews 2009-10 93 1,289 13.9 12 19. Rick Kestner 1963-65 82 1,280 15.6 10 720. Derek Smith 1999-2001 89 1,224 13.8 9 720. Ryan Timmons 2013-16 112 1,224 13.8 9 720. Phil Logan 1987-90 83 1,219 14.7 7 73. Steve Johnson 2006-07 72 1,200 16.6 14 75. Javess Blue 2013-14 72 1,111 15.4 9 76. Derek Homer 1997-2000 129 1,052 8.2 2 77. Dorian Baker 2014-present 88 1,015 15 6 71. Sonny Collins 1972-75 777 3,835 4.9 26 2. Moe Williams 1993-95 618 3,333 5.4 25 15 3. Rafael Little 2004-07 580 2,996 5.2 16 4.							
19. Rick Kestner 1963-65 82 1,280 15.6 10 T20. Derek Smith 1999-2001 89 1,224 13.8 9 T20. Ryan Timmons 2013-16 112 1,254 11.2 5 22. Phil Logan 1987-90 83 1,219 14.7 7 23. Steve Meilinger 1951-53 75 1,210 16.6 14 24. Steve Johnson 2006-07 72 1,200 16.6 14 25. Javess Blue 2013-14 72 1,111 15.4 9 26. Derek Homer 1997-2000 129 1,052 8.2 2 27. Dorian Baker 2014-present 88 1,015 11.5 6 21. More Williams 1993-95 618 3,333 5.4 26 2. More Williams 1984-87 532 2,892 5.4 25 32. George Adams 1981-84 638 2,618 5.1 22 4. <td< td=""><td></td><td></td><td></td><td></td><td></td><td></td><td></td></td<>							
T20. Derek Smith 1999-2001 89 1,224 13.8 9 T20. Ryan Timmons 2013-16 112 1,254 11.2 5 22. Phil Logan 1987-90 83 1,219 14.7 7 23. Steve Johnson 2006-07 72 1,200 16.6 14 25. Javess Blue 2013-14 72 1,111 15.4 9 26. Derek Homer 1997-2000 129 1,052 8.2 2 27. Dorian Baker 2014-present 88 1,015 11.5 6 21. Soony Collins 1972-75 777 3,835 4.9 26 2. Moe Williams 1993-95 618 3,333 5.4 26 3. Rafael Little 2004-07 580 2,996 5.2 16 4. Mark Higgs 1984-87 532 2,892 5.4 25 5. George Adams 1981-84 638 2,168 5.1 12 9. Marc Lo							
T20. Ryan Timmons 2013-16 112 1,254 11.2 5 22. Phil Logan 1987-90 83 1,219 14.7 7 23. Steve Meilinger 1951-53 75 1,210 16.1 17 24. Steve Johnson 2006-07 72 1,111 15.4 9 25. Javess Blue 2013-14 72 1,111 15.4 9 26. Derek Homer 1997-2000 129 1,052 8.2 2 27. Dorian Baker 2014-present 88 1,05 11.5 6 # Player Years Att Yards Avg. TD 1. Sonny Collins 1972-75 777 3,835 4.9 26 2. Moe Williams 193-95 618 3,333 5.4 25 5 George Adams 1981-84 638 2,648 4.2 25 5 George Adams 1981-84 638 2,618 5.11 20 18 11 10 10 Derrick Leokee			1963-65			15.6	
22. Phil Logan 1987-90 83 1,219 14.7 7 23. Steve Meilinger 1951-53 75 1,210 16.6 14 24. Steve Johnson 2006-07 72 1,200 16.6 14 25. Javess Blue 2013-14 72 1,111 15.4 9 26. Derek Homer 1997-2000 129 1,052 8.2 2 27. Dorian Baker 2014-present 88 1,015 11.5 6 27. Sonny Collins 1972-75 777 3,835 4.9 26 2. Moe Williams 1933-95 618 3,333 5.4 26 3. Rafael Little 2004-07 580 2,996 5.2 16 4. Mark Higgs 1984-87 532 2,882 5.4 25 5. George Adams 1981-84 638 2,648 5.1 12 7. Boom Williams 2014-16 366 2,511 6.9 18 8. Artose	T20.	Derek Smith	1999-2001	89	1,224	13.8	9
22. Phil Logan 1987-90 83 1,219 14.7 7 23. Steve Meilinger 1951-53 75 1,210 16.1 17 24. Steve Johnson 2006-07 72 1,200 16.4 9 26. Derek Homer 1997-2000 129 1,052 8.2 2 27. Dorian Baker 2014-present 88 1,015 11.5 6 CAREER RUSHINC LEADERS # Player Years Att Yards Avg. TD 1. Sonny Collins 1972-75 777 3,835 4.9 26 2. Moe Williams 1933-95 618 3,333 5.4 26 3. Rafael Little 2004-07 580 2,996 5.2 16 4. Mark Higgs 1984-87 532 2,882 5.4 25 5. George Adams 1981-84 638 2,648 4.2 25 5. George Matms 1911-16 366 2,511 6.9	T20.	Ryan Timmons	2013-16	112	1,254	11.2	5
23. Steve Meilinger 1951-53 75 1,210 16.1 17 24. Steve Johnson 2006-07 72 1,200 16.6 14 25. Javess Blue 2013-14 72 1,111 15.4 9 26. Derek Homer 1997-2000 129 1,052 8.2 2 27. Dorian Baker 2014-present 88 1,015 11.5 6 2. Moe Williams 1993-95 618 3,333 5.4 26 2. Moe Williams 1993-95 618 3,333 5.4 25 3. Rafael Little 2004-07 580 2,996 5.2 16 4. Mark Higgs 1984-87 532 2,892 5.4 25 5. George Adams 1981-84 638 2,618 5.1 22 7. Boom Williams 2014-16 366 2,511 6.9 18 8. Artose Pinner	22.		1987-90	83			7
24. Steve Johnson 2006-07 72 1,200 16.6 14 25. Javess Blue 2013-14 72 1,111 15.4 9 26. Derek Homer 1997-2000 129 1,052 8.2 2 27. Dorian Baker 2014-present 88 1,052 8.2 2 27. Dorian Baker 2014-present 88 1,052 8.2 2 27. Dorian Baker 1972-75 777 3,835 4.9 26 2. Moe Williams 1993-95 618 3,333 5.4 26 3. Rafael Little 2004-07 580 2,996 5.2 16 4. Mark Higgs 1984-87 532 2,892 5.4 25 5. George Adams 1981-84 638 2,618 5.1 22 7. Boom Williams 2014-16 366 2,511 6.9 18 8. Artose Pinner 1999-2002 438 1,769 4.5 11 10. De							
25. Javess Blue 2013-14 72 1,111 15.4 9 26. Derek Homer 1997-2000 129 1,052 8.2 2 27. Dorian Baker 2014-present 88 1,015 11.5 6 CAREER RUSHING LEADERS # Player Years Att Yards Avg. TD 1. Sonny Collins 1972-75 777 3,835 4.9 26 3. Rafael Little 2004-07 580 2,996 5.2 16 4. Mark Higgs 1981-84 638 2,648 4.2 25 5. George Adams 1981-84 638 2,648 4.2 25 6. Derrick Locke 2007-10 518 2,511 6.9 18 8. Artose Pinner 1999-2002 438 2,105 4.8 17 9. Marc Logan 1983-86 389 1,769 4.5 11 10. Derrick Ramsey 1975-77 446 1,764 3.9 2		0					
26. Derek Homer Dorian Baker 1997-2000 129 1,052 8.2 2 27. Dorian Baker 2014-present 88 1,015 11.5 6 27. Player Years Att Yards Avg. TD 1. Sonny Collins 1972-75 777 3,835 4.9 26 2. Moe Williams 1993-95 618 3,333 5.4 26 3. Rafael Little 2004-07 580 2,996 5.2 16 4. Mark Higgs 1981-84 638 2,648 4.2 25 George Adams 1981-84 638 2,618 5.1 22 7. Boom Williams 2014-16 366 2,511 6.9 18 8. Artose Pinner 1999-2002 438 2,105 4.8 11 10. Derrick Ramsey 1975-77 446 1,769 4.2 21 13. Rotiger Bird 196							
27. Dorian Baker 2014-present 88 1,015 11.5 6 <i>E</i> Player Years Att Yards Avg. TD 1. Sonny Collins 1972-75 777 3,835 4.9 26 2. Moe Williams 1993-95 618 3,333 5.4 26 3. Rafael Little 2004-07 580 2,996 5.2 16 4. Mark Higgs 1984-87 532 2,892 5.4 25 5. George Adams 1981-84 638 2,618 5.1 22 7. Boom Williams 2014-16 366 2,511 6.9 18 8. Artose Pinner 1999-2002 438 2,105 4.8 17 9. Marc Logan 1983-86 389 1,769 4.5 11 10. Derrick Ramsey 1975-77 446 1,764 3.9 25 11. Anthony White <t< td=""><td></td><td></td><td></td><td></td><td>,</td><td></td><td></td></t<>					,		
Player Years Att Yards Avg. TD 1. Sonny Collins 1972-75 777 3,835 4.9 26 2. Moe Williams 1993-95 618 3,333 5.4 26 3. Rafael Little 2004-07 580 2,996 5.2 16 4. Mark Higgs 1984-87 532 2,892 5.4 25 5. George Adams 1981-84 638 2,648 4.2 25 6. Derrick Locke 2007-10 518 2,511 6.9 18 8. Artose Pinner 1999-2002 438 2,105 4.8 17 9. Marc Logan 1983-86 389 1,769 4.5 11 10. Derrick Ramsey 1975-77 446 1,764 3.9 25 1. Anthony White 1963-65 397 1,699 4.2 21 14. Derek Homer 1997-2000 <t< td=""><td>26.</td><td>Derek Homer</td><td>1997-2000</td><td>129</td><td>1,052</td><td>8.2</td><td>2</td></t<>	26.	Derek Homer	1997-2000	129	1,052	8.2	2
# Player Years Att Yards Ayg. TD 1. Sonny Collins 1972-75 777 3,835 4.9 26 2. Moe Williams 1993-95 618 3,333 5.4 26 3. Rafael Little 2004-07 580 2,996 5.2 16 4. Mark Higgs 1984-87 532 2,892 5.4 25 6. Derrick Locke 2007-10 518 2,618 5.1 22 7. Boom Williams 2014-16 366 2,511 6.9 18 8. Artose Pinner 1999-2002 438 2,105 4.8 17 9. Marc Logan 1983-86 389 1,769 4.5 11 10. Derrick Ramsey 1975-77 446 1,764 3.9 25 11. Anthony White 1996-99 364 1,758 4.8 11 12. Jojc Kemp 2013-1	27.	Dorian Baker	2014-present	88	1,015	11.5	6
# Player Years Att Yards Ayg. TD 1. Sonny Collins 1972-75 777 3,835 4.9 26 2. Moe Williams 1993-95 618 3,333 5.4 26 3. Rafael Little 2004-07 580 2,996 5.2 16 4. Mark Higgs 1984-87 532 2,892 5.4 25 6. Derrick Locke 2007-10 518 2,618 5.1 22 7. Boom Williams 2014-16 366 2,511 6.9 18 8. Artose Pinner 1999-2002 438 2,105 4.8 17 9. Marc Logan 1983-86 389 1,769 4.5 11 10. Derrick Ramsey 1975-77 446 1,764 3.9 25 11. Anthony White 1996-99 364 1,758 4.8 11 12. Jojc Kemp 2013-1							
# Player Years Att Yards Ayg. TD 1. Sonny Collins 1972-75 777 3,835 4.9 26 2. Moe Williams 1993-95 618 3,333 5.4 26 3. Rafael Little 2004-07 580 2,996 5.2 16 4. Mark Higgs 1984-87 532 2,892 5.4 25 6. Derrick Locke 2007-10 518 2,618 5.1 22 7. Boom Williams 2014-16 366 2,511 6.9 18 8. Artose Pinner 1999-2002 438 2,105 4.8 17 9. Marc Logan 1983-86 389 1,769 4.5 11 10. Derrick Ramsey 1975-77 446 1,764 3.9 25 11. Anthony White 1996-99 364 1,758 4.8 11 12. Jojc Kemp 2013-1			CAREER RUSHING L	EADERS			
1. Sonny Collins 1972-75 777 3,835 4.9 26 2. Moe Willams 1993-95 618 3,333 5.4 26 3. Rafael Little 2004-07 580 2,996 5.2 16 4. Mark Higgs 1984-87 532 2,892 5.4 25 5. George Adams 1981-84 638 2,648 4.2 25 6. Derrick Locke 2007-10 518 2,618 5.1 22 7. Boom Williams 2014-16 366 2,511 6.9 18 8. Artose Pinner 1997-2002 438 2,105 4.8 17 9. Marc Logan 1983-86 389 1,769 4.5 11 10. Derrick Ramsey 1975-77 446 1,764 3.9 25 11. Anthony White 1996-99 364 1,687 4.7 19 13. Rodger Bird <	#	Plaver			Vards	Δνσ	TD
2. Moe Williams 1993-95 618 3,333 5.4 26 3. Rafael Little 2004-07 580 2,996 5.2 16 4. Mark Higgs 1984-87 532 2,892 5.4 25 5. George Adams 1981-84 638 2,648 4.2 25 6. Derrick Locke 2007-10 518 2,618 5.1 22 7. Boom Williams 2014-16 366 2,511 6.9 18 8. Artose Pinner 1999-2002 438 2,105 4.8 17 9. Marc Logan 1983-86 389 1,769 4.5 11 10. Derrick Ramsey 1975-77 446 1,764 4.8 11 12. Jojo Kemp 2013-16 338 1,709 5.1 19 13. Rodger Bird 1963-65 397 1,699 4.2 21 14. Derek Homer 1997-2000 353 1,689 4.8 11 15. ly Joe Hunt							
3. Rafael Little 2004-07 580 2,996 5.2 16 4. Mark Higgs 1984-87 532 2,892 5.4 25 5. George Adams 1981-84 638 2,648 4.2 25 6. Derrick Locke 2007-10 518 2,618 5.1 22 7. Boom Williams 2014-16 366 2,511 6.9 18 8. Artose Pinner 1999-2002 438 2,105 4.8 17 9. Marc Logan 1983-86 389 1,769 4.5 11 10. Derrick Ramsey 1975-77 446 1,764 3.9 25 11. Anthony White 1996-99 364 1,758 4.8 11 12. Jojo Kemp 2013-16 338 1,709 4.2 21 14. Derek Homer 1997-2000 353 1,689 4.8 11 15. Ivy Joe Hunter 1985-88 361 1,687 4.7 19 16. Bill L							
4. Mark Higgs 1984-87 532 2,892 5.4 25 5. George Adams 1981-84 638 2,648 4.2 25 6. Derrick Locke 2007-10 518 2,618 5.1 22 7. Boom Williams 2014-16 366 2,511 6.9 18 8. Artose Pinner 1999-2002 438 2,105 4.8 17 9. Marc Logan 1983-86 389 1,769 4.5 11 10. Derrick Ramsey 1975-77 446 1,758 4.8 11 12. Jojo Kemp 2013-16 338 1,709 5.1 19 13. Rodger Bird 196-55 397 1,669 4.8 11 15. Ivy Joe Hunter 1985-88 361 1,687 4.7 19 16. Bill Leskovar 1949-51 324 1,664 5.1 9 17. Steve Campassi 1972-75 370 1,609 4.3 8 18. Raymond S							
5. George Adams 1981-84 638 2,648 4.2 25 6. Derrick Locke 2007-10 518 2,618 5.1 22 7. Boom Williams 2014-16 366 2,511 6.9 18 8. Artose Pinner 1999-2002 438 2,105 4.8 17 9. Marc Logan 1983-86 389 1,764 3.9 25 11. Anthony White 1996-99 364 1,758 4.8 11 12. Jojo Kemp 2013-16 338 1,709 5.1 19 13. Rodger Bird 196-65 397 1,699 4.2 21 14. Derek Homer 1997-2000 353 1,689 4.8 11 15. Ivy Joe Hunter 1985-88 361 1,687 4.7 19 16. Bill Leskovar 1949-51 324 1,664 5.1 9 17. Steve Campassi 1972-75 370 1,609 4.3 16 20. Mike							
6. Derrick Locke 2007-10 518 2,618 5.1 22 7. Boom Williams 2014-16 366 2,511 6.9 18 8. Artose Pinner 1999-2002 438 2,105 4.8 17 9. Marc Logan 1983-86 389 1,769 4.5 11 10. Derrick Ramsey 1975-77 446 1,764 3.9 25 11. Anthony White 1996-99 364 1,758 4.8 11 12. Jojo Kemp 2013-16 338 1,709 5.1 19 13. Rodger Bird 1963-65 397 1,699 4.2 21 14. Derek Homer 1997-2000 353 1,689 4.8 11 15. Ivy Joe Hunter 1985-88 361 1,664 5.1 9 17. Steve Campassi 1972-75 370 1,609 4.3 8 18. Raymond Sanders 2010-13 340 1,542 4.5 11 19.	4.	Mark Higgs	1984-87	532	2,892	5.4	25
7. Boom Williams 2014-16 366 2,511 6.9 18 8. Artose Pinner 1999-2002 438 2,105 4.8 17 9. Marc Logan 1983-86 389 1,769 4.5 11 10. Derrick Ramsey 1975-77 446 1,764 3.9 25 11. Anthony White 1996-99 364 1,758 4.8 11 12. Jojo Kemp 2013-16 338 1,709 5.1 19 13. Rodger Bird 1963-65 397 1,689 4.8 11 15. lvy Joe Hunter 1985-88 361 1,687 4.7 19 16. Bill Leskovar 1949-51 324 1,664 5.1 9 17. Steve Campassi 1972-75 370 1,609 4.3 8 18. Raymond Sanders 2010-13 340 1,542 4.5 11 19. Al Baker 1986-90 378 1,534 4.1 15 20. Mike	5.	George Adams	1981-84	638	2,648	4.2	25
7. Boom Williams 2014-16 366 2,511 6.9 18 8. Artose Pinner 1999-2002 438 2,105 4.8 17 9. Marc Logan 1983-86 389 1,769 4.5 11 10. Derrick Ramsey 1975-77 446 1,764 3.9 25 11. Anthony White 1996-99 364 1,758 4.8 11 12. Jojo Kemp 2013-16 338 1,709 5.1 19 13. Rodger Bird 1963-65 397 1,689 4.8 11 15. lvy Joe Hunter 1985-88 361 1,687 4.7 19 16. Bill Leskovar 1949-51 324 1,664 5.1 9 17. Steve Campassi 1972-75 370 1,609 4.3 8 18. Raymond Sanders 2010-13 340 1,542 4.5 11 19. Al Baker 1986-90 378 1,534 4.1 15 20. Mike	6.	Derrick Locke	2007-10	518	2.618	5.1	22
8. Artose Pinner 1999-2002 438 2,105 4.8 17 9. Marc Logan 1983-86 389 1,769 4.5 11 10. Derrick Ramsey 1975-77 446 1,764 3.9 25 11. Anthony White 1996-99 364 1,758 4.8 11 12. Jojo Kemp 2013-16 338 1,709 5.1 19 13. Rodger Bird 1963-65 397 1,689 4.8 11 15. Ivy Joe Hunter 1985-88 361 1,667 4.7 19 16. Bill Leskovar 1949-51 324 1,664 5.1 9 17. Steve Campassi 1972-75 370 1,609 4.3 8 18. Raymond Sanders 2010-13 340 1,542 4.5 11 19. Al Baker 1986-90 378 1,534 4.1 15 20. Mike Fanuzzi 1971-74 344 1,484 4.3 16 21. Bobb	7.	Boom Williams	2014-16	366		6.9	18
9. Marc Logan 1983-86 389 1,769 4.5 11 10. Derrick Ramsey 1975-77 446 1,764 3.9 25 11. Anthony White 1996-99 364 1,758 4.8 11 12. Jojo Kemp 2013-16 338 1,709 5.1 19 13. Rodger Bird 1963-65 397 1,699 4.2 21 14. Derek Homer 1997-2000 353 1,689 4.8 11 15. Ivy Joe Hunter 1985-88 361 1,664 5.1 9 17. Steve Campassi 1972-75 370 1,669 4.3 8 18. Raymond Sanders 2010-13 340 1,542 4.5 11 19. Al Baker 1986-90 378 1,534 4.1 15 20. Mike Fanuzzi 1971-74 344 1,448 4.3 16 21. Bobby Cravens 1956-58 323 1,448 4.5 6 22. Benny					-		
10. Derrick amsey 1975-77 446 1,764 3.9 25 11. Anthony White 1996-99 364 1,758 4.8 11 12. Jojo Kemp 2013-16 338 1,709 5.1 19 13. Rodger Bird 1963-65 397 1,699 4.2 21 14. Derek Homer 1997-2000 353 1,689 4.8 11 15. lvy Joe Hunter 1985-88 361 1,687 4.7 19 16. Bill Leskovar 1949-51 324 1,664 5.1 9 17. Steve Campassi 1972-75 370 1,609 4.3 8 18. Raymond Sanders 2010-13 340 1,542 4.5 11 19. Al Baker 1986-90 378 1,534 4.1 15 20. Mike Fanuzzi 1971-74 344 1,484 4.3 16 21. Bobby Cravens 1956-58 323 1,448 4.5 6 21. Bob							
11.Anthony White1996-993641,7584.81112.Jojo Kemp2013-163381,7095.11913.Rodger Bird1963-653971,6994.22114.Derek Homer1997-20003531,6894.81115.Ivy Joe Hunter1985-883611,6874.71916.Bill Leskovar1949-513241,6645.1917.Steve Campassi1972-753701,6094.3818.Raymond Sanders2010-133401,5424.51119.Al Baker1986-903781,5344.11520.Mike Fanuzzi1971-743441,4844.31621.Bobby Cravens1956-583231,4484.5622.Benny Snell, Jr.2016-present2711,4225.21623.Tony Dixon2004, 2006-083451,3384.01624.Alfred Rawls1988-892861,3704.81625.Randyl Cobb2008-102281,3135.82227.Don Phelps1946-492951,2974.41528.Chris Hill1975-782681,2504.7930.Doug Kotar1971-732931,1673.9531.Damon Hood1991-942811,1444.19		•					
12.Jojo Kemp2013-163381,7095.11913.Rodger Bird1963-653971,6994.22114.Derek Homer1997-20003531,6894.81115.Ivy Joe Hunter1985-883611,6874.71916.Bill Leskovar1949-513241,6645.1917.Steve Campassi1972-753701,6094.3818.Raymond Sanders2010-133401,5424.51120.Mike Fanuzzi1971-743441,4844.31621.Bobby Cravens1956-583231,4484.5622.Benny Snell, Jr.2016-present2711,4225.21623.Tony Dixon2004, 2006-083451,3884.01624.Alfred Rawls1988-892861,3704.81625.Randy Brooks1976-803581,3135.82227.Don Phelps1946-492951,2974.41528.Chris Hill1975-782601,2644.9429.Rod Stewart1971-732931,1673.9530.Doug Kotar1971-732931,1673.9531.Damon Hood1991-942811,1444.1932.Shawn Donigan1978-822641,1204.24 <t< td=""><td></td><td>,</td><td></td><td></td><td></td><td></td><td></td></t<>		,					
13. Rodger Bird 1963-65 397 1,699 4.2 21 14. Derek Homer 1997-2000 353 1,689 4.8 11 15. Ivy Joe Hunter 1985-88 361 1,687 4.7 19 16. Bill Leskovar 1949-51 324 1,664 5.1 9 17. Steve Campassi 1972-75 370 1,609 4.3 8 18. Raymond Sanders 2010-13 340 1,542 4.5 11 19. Al Baker 1986-90 378 1,534 4.1 15 20. Mike Fanuzzi 1971-74 344 1,484 4.3 16 21. Bobby Cravens 1956-58 323 1,448 4.5 6 22. Benny Snell, Jr. 2016-present 271 1,422 5.2 16 23. Tony Dixon 2004, 2006-08 345 1,338 4.0 16 24. Alfred Rawls 1988-89 286 1,370 4.8 16 25.	11.	Anthony White	1996-99	364	1,758	4.8	11
14.Derek Homer1997-20003531,6894.81115.Ivy Joe Hunter1985-883611,6874.71916.Bill Leskovar1949-513241,6645.1917.Steve Campassi1972-753701,6094.3818.Raymond Sanders2010-133401,5424.51119.Al Baker1986-903781,5344.11520.Mike Fanuzzi1971-743441,4484.31621.Bobby Cravens1956-583231,4484.5622.Benny Snell, Jr.2016-present2711,4225.21623.Tony Dixon2004, 2006-083451,3384.01624.Alfred Rawls1988-892861,3704.81625.Randy Brooks1976-803581,3143.7626.Randall Cobb2008-102281,3135.82227.Don Phelps1946-492951,2974.41528.Chris Hill1975-782601,2644.9429.Rod Stewart1971-732931,1673.9531.Damon Hood1991-942811,1144.1932.Shawn Donigan1978-822641,1204.2433.Roger Gann1967-692811,0473.74 <tr< td=""><td>12.</td><td>Jojo Kemp</td><td>2013-16</td><td>338</td><td>1,709</td><td>5.1</td><td>19</td></tr<>	12.	Jojo Kemp	2013-16	338	1,709	5.1	19
14.Derek Homer1997-20003531,6894.81115.Ivy Joe Hunter1985-883611,6874.71916.Bill Leskovar1949-513241,6645.1917.Steve Campassi1972-753701,6094.3818.Raymond Sanders2010-133401,5424.51119.Al Baker1986-903781,5344.11520.Mike Fanuzzi1971-743441,4484.31621.Bobby Cravens1956-583231,4484.5622.Benny Snell, Jr.2016-present2711,4225.21623.Tony Dixon2004, 2006-083451,3884.01624.Alfred Rawls1988-892861,3704.81625.Randy Brooks1976-803581,3143.7626.Randall Cobb2008-102281,3135.82227.Don Phelps1946-492951,2974.41528.Chris Hill1975-782601,2644.9429.Rod Stewart1971-732931,1673.9531.Damon Hood1991-942811,1144.1932.Shawn Donigan1978-822641,1204.2433.Roger Gann1967-692811,0473.74 <tr< td=""><td>13.</td><td>Rodger Bird</td><td>1963-65</td><td>397</td><td>1,699</td><td>4.2</td><td>21</td></tr<>	13.	Rodger Bird	1963-65	397	1,699	4.2	21
15.Ivy Joe Hunter1985-883611,6874.71916.Bill Leskovar1949-513241,6645.1917.Steve Campassi1972-753701,6094.3818.Raymond Sanders2010-133401,5424.51119.Al Baker1986-903781,5344.11520.Mike Fanuzzi1971-743441,4844.31621.Bobby Cravens1956-583231,4484.5622.Benny Snell, Jr.2016-present2711,4225.21623.Tony Dixon2004, 2006-083451,3384.01624.Alfred Rawls1988-892861,3704.81625.Randyl Cobb2008-102281,3135.82227.Don Phelps1946-492951,2974.41528.Chris Hill1975-782601,2644.9429.Rod Stewart1971-732931,1673.9531.Damon Hood1991-942811,1444.1932.Shawn Donigan1978-822641,1204.2433.Roger Gann1967-692811,0473.7434.Dicky Lyons1966-683281,0423.21835.Tom Fillion1951-532081,0174.98 <td></td> <td>0</td> <td></td> <td></td> <td></td> <td></td> <td></td>		0					
16.Bill Leskovar1949-513241,6645.1917.Steve Campassi1972-753701,6094.3818.Raymond Sanders2010-133401,5424.51119.Al Baker1986-903781,5344.11520.Mike Fanuzzi1971-743441,4844.31621.Bobby Cravens1956-583231,4484.5622.Benny Snell, Jr.2016-present2711,4225.21623.Tony Dixon2004, 2006-083451,3384.01624.Alfred Rawls1988-892861,3704.81625.Randyl Cobb2008-102281,3135.82227.Don Phelps1946-492951,2974.41528.Chris Hill1975-782601,2644.9429.Rod Stewart1971-732931,1673.9531.Damon Hood1991-942811,1444.1932.Shawn Donigan1978-822641,1204.2433.Roger Gann1967-692811,0473.7434.Dicky Lyons1966-683281,0423.21835.Tom Fillion1951-532081,0174.98					'		
17.Steve Campassi1972-753701,6094.3818.Raymond Sanders2010-133401,5424.51119.Al Baker1986-903781,5344.11520.Mike Fanuzzi1971-743441,4844.31621.Bobby Cravens1956-583231,4484.5622.Benny Snell, Jr.2016-present2711,4225.21623.Tony Dixon2004, 2006-083451,3184.01624.Alfred Rawls1988-892861,3704.81625.Randy Brooks1976-803581,3143.7626.Randall Cobb2008-102281,3135.82227.Don Phelps1946-492951,2974.41528.Chris Hill1975-782601,2644.9429.Rod Stewart1971-732931,1673.9531.Damon Hood1991-942811,1444.1932.Shawn Donigan1978-822641,1204.2433.Roger Gann1967-692811,0473.7434.Dicky Lyons1966-683281,0423.21835.Tom Fillion1951-532081,0174.98							
18. Raymond Sanders 2010-13 340 1,542 4.5 11 19. Al Baker 1986-90 378 1,534 4.1 15 20. Mike Fanuzzi 1971-74 344 1,484 4.3 16 21. Bobby Cravens 1956-58 323 1,448 4.5 6 22. Benny Snell, Jr. 2016-present 271 1,422 5.2 16 23. Tony Dixon 2004, 2006-08 345 1,370 4.8 16 24. Alfred Rawls 1988-89 286 1,370 4.8 16 25. Randyl Brooks 1976-80 358 1,314 3.7 6 26. Randall Cobb 2008-10 228 1,313 5.8 22 27. Don Phelps 1946-49 295 1,297 4.4 15 28. Chris Hill 1975-78 260 1,264 4.9 4 29. Rod Stewart 1971-73 293 1,167 3.9 5 31. <td< td=""><td></td><td></td><td></td><td></td><td></td><td></td><td></td></td<>							
19.Al Baker1986-903781,5344.11520.Mike Fanuzzi1971-743441,4844.31621.Bobby Cravens1956-583231,4484.5622.Benny Snell, Jr.2016-present2711,4225.21623.Tony Dixon2004, 2006-083451,3884.01624.Alfred Rawls1988-892861,3704.81625.Randy Brooks1976-803581,3143.7626.Randall Cobb2008-102281,3135.82227.Don Phelps1946-492951,2974.41528.Chris Hill1975-782601,2644.9429.Rod Stewart1971-732931,1673.9530.Doug Kotar1971-732931,1673.9531.Damon Hood1991-942811,1204.2432.Shawn Donigan1978-822641,1204.2433.Roger Gann1966-683281,0423.21835.Tom Fillion1951-532081,0174.98							
20. Mike Fanuzzi 1971-74 344 1,484 4.3 16 21. Bobby Cravens 1956-58 323 1,448 4.5 6 22. Benny Snell, Jr. 2016-present 271 1,422 5.2 16 23. Tony Dixon 2004, 2006-08 345 1,388 4.0 16 24. Alfred Rawls 1988-89 286 1,370 4.8 16 25. Randy Brooks 1976-80 358 1,314 3.7 6 26. Randall Cobb 2008-10 228 1,313 5.8 22 27. Don Phelps 1946-49 295 1,297 4.4 15 28. Chris Hill 1975-78 260 1,264 4.9 4 29. Rod Stewart 1971-73 293 1,167 3.9 5 30. Doug Kotar 1971-73 293 1,167 3.9 5 31. Damon Hood 1991-94 281 1,144 4.1 9 32. Shawn	18.	,	2010-13	340	1,542	4.5	11
21. Bobby Cravens 1956-58 323 1,448 4.5 6 22. Benny Snell, Jr. 2016-present 271 1,422 5.2 16 23. Tony Dixon 2004, 2006-08 345 1,388 4.0 16 24. Alfred Rawls 1988-89 286 1,370 4.8 16 25. Randy Brooks 1976-80 358 1,314 3.7 6 26. Randall Cobb 2008-10 228 1,313 5.8 22 27. Don Phelps 1946-49 295 1,297 4.4 15 28. Chris Hill 1975-78 260 1,264 4.9 4 29. Rod Stewart 1971-73 293 1,167 3.9 5 31. Damon Hood 1991-94 281 1,144 4.1 9 32. Shawn Donigan 1978-82 264 1,120 4.2 4 33. Roger Gann 1967-69 281 1,047 3.7 4 34. Dicky	19.	Al Baker	1986-90	378	1,534	4.1	15
21. Bobby Cravens 1956-58 323 1,448 4.5 6 22. Benny Snell, Jr. 2016-present 271 1,422 5.2 16 23. Tony Dixon 2004, 2006-08 345 1,388 4.0 16 24. Alfred Rawls 1988-89 286 1,370 4.8 16 25. Randy Brooks 1976-80 358 1,314 3.7 6 26. Randall Cobb 2008-10 228 1,313 5.8 22 27. Don Phelps 1946-49 295 1,297 4.4 15 28. Chris Hill 1975-78 260 1,264 4.9 4 29. Rod Stewart 1971-73 293 1,167 3.9 5 31. Damon Hood 1991-94 281 1,144 4.1 9 32. Shawn Donigan 1978-82 264 1,120 4.2 4 33. Roger Gann 1967-69 281 1,047 3.7 4 34. Dicky	20.	Mike Fanuzzi	1971-74	344	1,484	4.3	16
22.Benny Snell, Jr.2016-present2711,4225.21623.Tony Dixon2004, 2006-083451,3884.01624.Alfred Rawls1988-892861,3704.81625.Randy Brooks1976-803581,3143.7626.Randall Cobb2008-102281,3135.82227.Don Phelps1946-492951,2974.41528.Chris Hill1975-782601,2644.9429.Rod Stewart1971-732931,1673.9530.Doug Kotar1971-732931,1673.9531.Damon Hood1991-942811,1444.1932.Shawn Donigan1978-822641,204.2433.Roger Gann1967-692811,0473.7434.Dicky Lyons1966-683281,0423.21835.Tom Fillion1951-532081,0174.98					,		
23.Tony Dixon2004, 2006-083451,3884.01624.Alfred Rawls1988-892861,3704.81625.Randy Brooks1976-803581,3143.7626.Randall Cobb2008-102281,3135.82227.Don Phelps1946-492951,2974.41528.Chris Hill1975-782601,2644.9429.Rod Stewart1971-732931,1673.9530.Doug Kotar1971-732931,1673.9531.Damon Hood1991-942811,1444.1932.Shawn Donigan1978-822641,2204.2433.Roger Gann1967-692811,0473.7434.Dicky Lyons1966-683281,0423.21835.Tom Fillion1951-532081,0174.98		'					
24.Alfred Rawls1988-892861,3704.81625.Randy Brooks1976-803581,3143.7626.Randall Cobb2008-102281,3135.82227.Don Phelps1946-492951,2974.41528.Chris Hill1975-782601,2644.9429.Rod Stewart1971-732931,1673.9531.Damon Hood1991-942811,1444.1932.Shawn Donigan1978-822641,2204.2433.Roger Gann1967-692811,0473.7434.Dicky Lyons1966-683281,0423.21835.Tom Fillion1951-532081,0174.98					,		
25. Randy Brooks 1976-80 358 1,314 3.7 6 26. Randall Cobb 2008-10 228 1,313 5.8 22 27. Don Phelps 1946-49 295 1,297 4.4 15 28. Chris Hill 1975-78 260 1,264 4.9 4 29. Rod Stewart 1975-78 268 1,250 4.7 9 30. Doug Kotar 1971-73 293 1,167 3.9 5 31. Damon Hood 1991-94 281 1,144 4.1 9 32. Shawn Donigan 1978-82 264 1,120 4.2 4 33. Roger Gann 1967-69 281 1,047 3.7 4 34. Dicky Lyons 1966-68 328 1,042 3.2 18 35. Tom Fillion 1951-53 208 1,017 4.9 8							
26.Randall Cobb2008-102281,3135.82227.Don Phelps1946-492951,2974.41528.Chris Hill1975-782601,2644.9429.Rod Stewart1975-782681,2504.7930.Doug Kotar1971-732931,1673.9531.Damon Hood1991-942811,1444.1932.Shawn Donigan1978-822641,1204.2433.Roger Gann1966-683281,0423.21835.Tom Fillion1951-532081,0174.98							
27.Don Phelps1946-492951,2974.41528.Chris Hill1975-782601,2644.9429.Rod Stewart1975-782681,2504.7930.Doug Kotar1971-732931,1673.9531.Damon Hood1991-942811,1444.1932.Shawn Donigan1978-822641,1204.2433.Roger Gann1967-692811,0473.7434.Dicky Lyons1966-683281,0423.21835.Tom Fillion1951-532081,0174.98							
27. Don Phelps 1946-49 295 1,297 4.4 15 28. Chris Hill 1975-78 260 1,264 4.9 4 29. Rod Stewart 1975-78 268 1,250 4.7 9 30. Doug Kotar 1971-73 293 1,167 3.9 5 31. Damon Hood 1991-94 281 1,144 4.1 9 32. Shawn Donigan 1978-82 264 1,120 4.2 4 33. Roger Gann 1967-69 281 1,047 3.7 4 34. Dicky Lyons 1966-68 328 1,042 3.2 18 35. Tom Fillion 1951-53 208 1,017 4.9 8	26.	Randall Cobb	2008-10	228	1,313	5.8	22
28. Chris Hill 1975-78 260 1,264 4.9 4 29. Rod Stewart 1975-78 268 1,250 4.7 9 30. Doug Kotar 1971-73 293 1,167 3.9 5 31. Damon Hood 1991-94 281 1,144 4.1 9 32. Shawn Donigan 1978-82 264 1,120 4.2 4 33. Roger Gann 1967-69 281 1,047 3.7 4 34. Dicky Lyons 1966-68 328 1,042 3.2 18 35. Tom Fillion 1951-53 208 1,017 4.9 8	27.	Don Phelps	1946-49	295	1,297	4.4	15
29.Rod Stewart1975-782681,2504.7930.Doug Kotar1971-732931,1673.9531.Damon Hood1991-942811,1444.1932.Shawn Donigan1978-822641,1204.2433.Roger Gann1967-692811,0473.7434.Dicky Lyons1966-683281,0423.21835.Tom Fillion1951-532081,0174.98							
30. Doug Kotar 1971-73 293 1,167 3.9 5 31. Damon Hood 1991-94 281 1,144 4.1 9 32. Shawn Donigan 1978-82 264 1,120 4.2 4 33. Roger Gann 1967-69 281 1,047 3.7 4 34. Dicky Lyons 1966-68 328 1,042 3.2 18 35. Tom Fillion 1951-53 208 1,017 4.9 8							
31. Damon Hood 1991-94 281 1,144 4.1 9 32. Shawn Donigan 1978-82 264 1,120 4.2 4 33. Roger Gann 1967-69 281 1,047 3.7 4 34. Dicky Lyons 1966-68 328 1,042 3.2 18 35. Tom Fillion 1951-53 208 1,017 4.9 8							
32. Shawn Donigan 1978-82 264 1,120 4.2 4 33. Roger Gann 1967-69 281 1,047 3.7 4 34. Dicky Lyons 1966-68 328 1,042 3.2 18 35. Tom Fillion 1951-53 208 1,017 4.9 8		•					
33. Roger Gann 1967-69 281 1,047 3.7 4 34. Dicky Lyons 1966-68 328 1,042 3.2 18 35. Tom Fillion 1951-53 208 1,017 4.9 8			1991-94				
34. Dicky Lyons 1966-68 328 1,042 3.2 18 35. Tom Fillion 1951-53 208 1,017 4.9 8	32.	Shawn Donigan	1978-82	264	1,120	4.2	4
34. Dicky Lyons 1966-68 328 1,042 3.2 18 35. Tom Fillion 1951-53 208 1,017 4.9 8	33.	Roger Gann	1967-69	281	1,047	3.7	4
35. Tom Fillion 1951-53 208 1,017 4.9 8							18
50. TETTY 5dilluels 1330-35 247 1,012 4.1 5							
	50.	reny samuels	1330-33	247	1,012	4.1	J

CAREER SCORING LEADERS

#	Player	Years	TD/FG	PAT	Pts
1.	Lones Seiber	2006-09	0/49	158	305
2.	Austin MacGinnis	2014-present	0/58	118	292
3.	Joey Worley	1984-87	0/57	75	246
4.	Seth Hanson	1997-98, 2000-01	0/35	127	232
5.	Taylor Begley	2002-05	0/36	118	226
	Randall Cobb	2008-10	37/0	2	226
7.	Craig Yeast	1995-98	32/0	0	192
8.	Craig McIntosh	2009-12	0/31	81	174
9.	Doug Pelfrey	1990-92	0/34	6	167
10	George Adams	1981-84	27/0	2	166

Most Field Goals Made, Career

1. 58 Austin MacGinnis (74 att.), 2014-present

- 2. 57 Joey Worley (85 att.), 1984-87
- 3. 49 Lones Seiber (79 att.), 2006-09
- 4. 36 Taylor Begley (53 att.), 2002-05
- 5. 35 Seth Hanson (48 att.), 1997-98, 2000-01
- 6. 34 Doug Pelfrey (52 att.), 1990-92

Most Field Goals Attempted, Career

- 1. 85 Joey Worley (57 made), 1984-87
- 2. 79 Lones Seiber (49 made), 2006-09
- 3. 74 Austin MacGinnis (56 made), 2014-present
- 4. 55 John Pierce (24 made), 1974-76
- 5. 53 Taylor Begley (36 made), 2002-05

Best Field Goal Percentage, Career (min. 10 made)

- 1. .857 Joe Mansour (12/14), 2010-13
- 2. .824 Marc Samuel (14/17), 1997, 99
- 3. .784 Austin MacGinnis (58/74), 2014-present
- 4. .729 Seth Hanson (35/48), 1997-98, 2000-01
- 5. .707 Ken Willis (29/41), 1987-89



KENTUCKY IN OVERTIME GAMES							
Kentucky is 3-6 in overtime all-time, including a 3-4 mark at home and 0-2 record away.							
Date Opponent Home/Away Number of Overtimes Final Score							
Oct. 4, 1997	Alabama	Home	1	W, 40-34			
Sept. 2, 2000	Louisville	Away	1	L, 40-34			
Nov. 1, 2003	Arkansas	Home	7 (NCAA record)	L, 71-63			
Oct. 13, 2007	LSU	Home	3	W, 43-37			
Nov. 24, 2007	Tennessee	Home	4	L, 52-50			
Nov. 28, 2009	Tennessee	Home	1	L, 30-24			
Sept. 15, 2012	Western Kentucky	Home	1	L, 32-31			
Sept. 13, 2014	Florida	Away	3	L, 36-30			
Oct. 3, 2015	Eastern Kentucky	Home	1	W, 34-27			

KENTUCKY'S ALL-TIME COMEBACK WINS

1.	-18	Oct. 16, 2010: Trailed South Carolina 28-10 in the third quarter, went on to win 31-28 (at Kentucky)
2.	-17	Sept. 19, 1998: Trailed Indiana 20-3 in the second quarter, went on to win 31-27 (at Kentucky)
	-17	Oct. 25, 2003: Trailed Mississippi State 17-0 in the second quarter, went on to win 42-17 (at Kentucky)
4.	-14	Nov. 2, 1991: Trailed Cincinnati 14-0 in the second quarter, went on to win 20-17 (at Kentucky)
	-14	Nov. 21, 2009: Trailed Georgia 27-13 in the third quarter, went on to win 34-27 (at Georgia)
	-14	Oct. 4, 2014: Trailed South Carolina 38-24 in the fourth quarter, went on to win 45-38 (at Kentucky)
	-14	Oct. 3, 2015: Trailed Eastern Ky. 27-13 in the fourth quarter, went on to win 34-27 in overtime (at Kentucky)
8.	-13	Oct. 17, 1914: Trailed Mississippi A&M (now Mississippi State) 13-0 in the second quarter, went on to win 19-13
		(at Kentucky)
	-13	Dec. 29, 1984: Trailed Wisconsin 13-0 in the first quarter of the Hall of Fame Bowl, went on to win 20-19
	-13	Sept. 16, 2000: Trailed Indiana 20-7 in the second quarter, went on to win 41-34 (at Kentucky)
	-13	Nov. 13, 2004: Trailed Vanderbilt 13-0 in the fourth quarter, went on to win 14-13 (at Kentucky)
	-13	Sept. 22, 2007: Trailed Arkansas 20-7 in the second quarter, went on to win 42-29 (at Arkansas)
	-13	Oct. 13, 2007: Trailed LSU 27-14 in the third quarter, went on to win 43-37 in three overtimes (at Kentucky)
	-13	Oct. 18, 2008: Trailed Arkansas 20-7 in the fourth quarter, went on to win 21-20 (at Kentucky)
	-13	Jan. 2, 2009: Trailed East Carolina 16-3 in the third quarter of the Liberty Bowl, went on to win 25-19
	-13	Nov. 19, 2016: Trailed Austin Peay 13-0 in the second quarter, went on to win 49-13 (at Kentucky)
16.	-11	Nov. 16, 1974: Trailed Florida 17-6 in the second quarter, went on to win 41-24 (at Kentucky)
	-11	Nov. 9, 1996: Trailed Mississippi State 14-3 in the second quarter, went on to win 24-21 (at Kentucky)
	-11	Nov. 7, 1998: Trailed Mississippi State 29-18 in the third quarter, went on to win 37-35 (at Kentucky)
	-11	Nov. 4, 2006: Trailed Georgia 14-3 in the second quarter, went on to win 24-20 (at Kentucky)
	-11	Oct. 11, 2014: Trailed Louisiana-Monroe 14-3 in the second quarter, went on to win 48-14 (at Kentucky)
	-11	Oct. 22, 2016: Trailed Mississippi State 14-3 in the second quarter, went on to win 40-38 (at Kentucky)
22.	-10	Nov. 1, 1913: Trailed Earlham 10-0 in the second quarter, went on to win 28-10 (at Kentucky)
	-10	Oct. 23, 1965: Trailed Georgia 10-0 in the second quarter, went on to win 28-10 (at Kentucky)
	-10	Nov. 5, 1966: Trailed Vanderbilt 10-0 in the fourth quarter, went on to win 14-10 (at Kentucky)
	-10	Oct. 1, 1977: Trailed Penn State 10-0 in the first quarter, went on to win 24-20 (at Penn State)
	-10	Oct. 14, 1978: Trailed Ole Miss 10-0 in the third quarter, went on to win 24-17 (at Ole Miss)
	-10	Nov. 7, 1981: Trailed Vanderbilt 10-0 in the second quarter, went on to win 17-10 (at Vanderbilt)
	-10	Oct. 12, 1985: Trailed Mississippi State 10-0 in the second quarter, went on to win 33-19 (at Kentucky)
	-10	Oct. 27, 1990: Trailed Georgia 10-0 in the second quarter, went on to win 26-24 (at Kentucky)
	-10	Sept. 23, 1993: Trailed South Carolina 17-7 in the fourth quarter, went on to win 21-17 (at South Carolina)
	-10	Sept. 16, 1995: Trailed Indiana 10-0 in the second quarter, went on to win 17-10 (at Indiana)
	-10	Sept. 10, 2011: Trailed Central Michigan 13-3 in the second quarter, went on to win 27-13 (at Kentucky)
	-10	Nov. 26, 2016: Trailed Louisville 24-14 in the second quarter, went on to win 41-38 (at Louisville)
	-10	Sept. 9, 2017: Trailed Eastern Kentucky 13-3 in the second quarter, went on to win 27-16 (at Kentucky)

Note - Games in bold uner Coach Mark Stoops

K.



WHEN WAS THE LAST TIME ...

KENTUCKY

Scored 40 points: 41 at Louisville, Nov. 26, 2016
Scored 50 points: 62 vs. New Mexico State, Sept. 17, 2016
Scored 60 points: 62 vs. New Mexico State, Sept. 17, 2016
Scored 70 points: 77 vs. Texas El-Paso, Sept. 7, 2002
Scored 80 points: 83 vs. North Dakota, Nov. 18, 1950
Shut Out an Opponent: vs. Miami (42-0), Sept. 5, 2009
Shut Out an Opponent in the 2nd half: vs. Austin Peay, Nov. 19, 2016
Scored on first series: FG vs. Eastern Kentucky, Sept. 9, 2017
Scored on first play from scrimmage of game: at Louisville, Nov. 26, 2016
Scored a TD on first series: at Louisville, Nov. 26, 2016
Had 25 First Downs: 29 vs. Tennessee, Nov. 13, 2016
Had 30 First Downs: 30 vs. Mississippi State, Oct. 25, 2015 Had 250 yards rushing: 281 vs. Austin Peay, Nov. 19, 2016
Had 300 yards rushing: 443 vs. Tennessee, Nov. 13, 2016
Had 400 yards rushing: 443 vs. Tennessee, Nov. 13, 2016
Had below 50 yards rushing: 448 vs. Florida, Sept. 28, 2013
Had 300 yards passing: 352 at Louisville, Nov. 26, 2016
Had 400 yards passing: 401 vs. Mississippi State, Oct. 25, 2014
Had below 50 yards passing: 49 vs. Vanderbilt, Oct. 8, 2016
Had 300 yards rushing and passing: (381/311) vs. New Mexico State, Sept. 17, 2016
Had 500 yards total offense: 581 at Louisville, Nov. 26, 2016
Had 600 yards total offense: 635 vs. Tennessee, Nov. 13, 2016
Had below 200 yards total offense: 161 at Alabama, Oct. 1, 2016
Held opp. below 100 yards rushing: 54 at South Carolina, Sept. 16, 2017
Held opp. below 50 yards rushing: -2 vs. Samford, Nov. 17, 2012
Held opp. below 100 yards passing: 27 vs. Austin Peay, Nov. 19, 2016
Held opp. below 50 yards passing: 27 vs. Austin Peay, Nov. 19, 2016
Held opponent below 200 yards total offense: 139 vs. Vanderbilt, Sept. 27, 2014
Held opp. below 100 yards total offense: 91 vs. Vanderbilt, Nov. 16, 1996
Recorded a safety: at Mississippi State, Nov. 24, 2013
Recorded zero penalties: vs. Auburn, Oct. 17, 2009
Had a player with 30 rush attempts: 32 by Benny Snell at South Carolina,
Sept. 16, 2017
Had a player rush for 100 yards: 103, Benny Snell vs. USC, Sept. 16, 2017
Had 2 players rush for 100 yards: Benny Snell (192) and Boom Williams (182)
vs. Missouri, Oct. 29, 2016
Had 2 players rush for 175 yards or more: Benny Snell (192) and Boom Williams
(182) vs. Missouri, Oct. 29, 2016
Had a player rush for 100 yards in consecutive games: Benny Snell, 2 (9/9-
9/16/17) Had a player rush for 100 yards in four consecutive games: Derrick Locke, 2010
Had a true freshman rush for 100 yards: 152 by Benny Snell vs. Austin Peay, Nov. 19, 2016
Had a player rush for 200 yards: 224 by Artose Pinner vs. Vanderbilt, Nov. 16, 2002
Had 4 players with 50+ yards rushing in the same game: 5 vs. Tennessee, Nov. 12, 2016
Had 4 players with 50+ yards rushing in the same game: 5 vs. Tennessee, Nov. 12, 2016 Had a player with 3 rushing touchdowns: 4 by Benny Snell vs. New Mexico State,
Had 4 players with 50+ yards rushing in the same game: 5 vs. Tennessee, Nov. 12, 2016 Had a player with 3 rushing touchdowns: 4 by Benny Snell vs. New Mexico State, Sept. 17, 2016
 Had 4 players with 50+ yards rushing in the same game: 5 vs. Tennessee, Nov. 12, 2016 Had a player with 3 rushing touchdowns: 4 by Benny Snell vs. New Mexico State, Sept. 17, 2016 Had a player with 4 rushing touchdowns: 4 by Benny Snell vs. NM State, Sept. 17, 2016
 Had 4 players with 50+ yards rushing in the same game: 5 vs. Tennessee, Nov. 12, 2016 Had a player with 3 rushing touchdowns: 4 by Benny Snell vs. New Mexico State, Sept. 17, 2016 Had a player with 4 rushing touchdowns: 4 by Benny Snell vs. NM State, Sept. 17, 2016 Had a player with 50 pass attempts: 60 by Maxwell Smith, vs. WKU, Sept. 15, 2012
 Had 4 players with 50+ yards rushing in the same game: 5 vs. Tennessee, Nov. 12, 2016 Had a player with 3 rushing touchdowns: 4 by Benny Snell vs. New Mexico State, Sept. 17, 2016 Had a player with 4 rushing touchdowns: 4 by Benny Snell vs. NM State, Sept. 17, 2016 Had a player with 50 pass attempts: 60 by Maxwell Smith, vs. WKU, Sept. 15, 2012 Had a player with 60 pass attempts: 60 by Maxwell Smith, vs. WKU, Sept. 15, 2012
 Had 4 players with 50+ yards rushing in the same game: 5 vs. Tennessee, Nov. 12, 2016 Had a player with 3 rushing touchdowns: 4 by Benny Snell vs. New Mexico State, Sept. 17, 2016 Had a player with 4 rushing touchdowns: 4 by Benny Snell vs. NM State, Sept. 17, 2016 Had a player with 50 pass attempts: 60 by Maxwell Smith, vs. WKU, Sept. 15, 2012 Had a player with 60 pass attempts: 60 by Maxwell Smith, vs. WKU, Sept. 15, 2012 Had a player with 30 pass completions: 37 by Maxwell Smith, vs. WKU, Sept. 15, 2012
 Had 4 players with 50+ yards rushing in the same game: 5 vs. Tennessee, Nov. 12, 2016 Had a player with 3 rushing touchdowns: 4 by Benny Snell vs. New Mexico State, Sept. 17, 2016 Had a player with 4 rushing touchdowns: 4 by Benny Snell vs. NM State, Sept. 17, 2016 Had a player with 50 pass attempts: 60 by Maxwell Smith, vs. WKU, Sept. 15, 2012 Had a player with 60 pass attempts: 60 by Maxwell Smith, vs. WKU, Sept. 15, 2012 Had a player with 30 pass completions: 37 by Maxwell Smith, vs. WKU, Sept. 15, 2012 Had a player with 300 passing yards: 338 by Stephen Johnson at Louisville, Nov. 26, 201
 Had 4 players with 50+ yards rushing in the same game: 5 vs. Tennessee, Nov. 12, 2016 Had a player with 3 rushing touchdowns: 4 by Benny Snell vs. New Mexico State, Sept. 17, 2016 Had a player with 4 rushing touchdowns: 4 by Benny Snell vs. NM State, Sept. 17, 2016 Had a player with 50 pass attempts: 60 by Maxwell Smith, vs. WKU, Sept. 15, 2012 Had a player with 60 pass attempts: 60 by Maxwell Smith, vs. WKU, Sept. 15, 2012 Had a player with 30 pass completions: 37 by Maxwell Smith, vs. WKU, Sept. 15, 2012 Had a player with 300 passing yards: 338 by Stephen Johnson at Louisville, Nov. 26, 201 Had 2 players pass for 100 yards: Maxwell Smith (109), Jalen Whitlow (105)
 Had 4 players with 50+ yards rushing in the same game: 5 vs. Tennessee, Nov. 12, 2016 Had a player with 3 rushing touchdowns: 4 by Benny Snell vs. New Mexico State, Sept. 17, 2016 Had a player with 4 rushing touchdowns: 4 by Benny Snell vs. NM State, Sept. 17, 2016 Had a player with 50 pass attempts: 60 by Maxwell Smith, vs. WKU, Sept. 15, 2012 Had a player with 60 pass attempts: 60 by Maxwell Smith, vs. WKU, Sept. 15, 2012 Had a player with 30 pass completions: 37 by Maxwell Smith, vs. WKU, Sept. 15, 2012 Had a player with 300 passing yards: 338 by Stephen Johnson at Louisville, Nov. 26, 2012 Had 2 players pass for 100 yards: Maxwell Smith (109), Jalen Whitlow (105) vs. Louisville, Sept. 14, 2013
 Had 4 players with 50+ yards rushing in the same game: 5 vs. Tennessee, Nov. 12, 2016 Had a player with 3 rushing touchdowns: 4 by Benny Snell vs. New Mexico State, Sept. 17, 2016 Had a player with 4 rushing touchdowns: 4 by Benny Snell vs. NM State, Sept. 17, 2016 Had a player with 50 pass attempts: 60 by Maxwell Smith, vs. WKU, Sept. 15, 2012 Had a player with 60 pass attempts: 60 by Maxwell Smith, vs. WKU, Sept. 15, 2012 Had a player with 30 pass completions: 37 by Maxwell Smith, vs. WKU, Sept. 15, 2012 Had a player with 30 passing yards: 338 by Stephen Johnson at Louisville, Nov. 26, 201 Had 2 players pass for 100 yards: Maxwell Smith (109), Jalen Whitlow (105) vs. Louisville, Sept. 14, 2013 Had a player with 3 or more touchdowns passes: 3 by Stephen Johnson vs.
 Had 4 players with 50+ yards rushing in the same game: 5 vs. Tennessee, Nov. 12, 2016 Had a player with 3 rushing touchdowns: 4 by Benny Snell vs. New Mexico State, Sept. 17, 2016 Had a player with 4 rushing touchdowns: 4 by Benny Snell vs. NM State, Sept. 17, 2016 Had a player with 50 pass attempts: 60 by Maxwell Smith, vs. WKU, Sept. 15, 2012 Had a player with 60 pass attempts: 60 by Maxwell Smith, vs. WKU, Sept. 15, 2012 Had a player with 30 pass completions: 37 by Maxwell Smith, vs. WKU, Sept. 15, 2012 Had a player with 300 passing yards: 338 by Stephen Johnson at Louisville, Nov. 26, 2014 Had 2 players pass for 100 yards: Maxwell Smith (109), Jalen Whitlow (105) vs. Louisville, Sept. 14, 2013 Had a player with 3 or more touchdowns passes: 3 by Stephen Johnson vs.
 Had 4 players with 50+ yards rushing in the same game: 5 vs. Tennessee, Nov. 12, 2016 Had a player with 3 rushing touchdowns: 4 by Benny Snell vs. New Mexico State, Sept. 17, 2016 Had a player with 4 rushing touchdowns: 4 by Benny Snell vs. NM State, Sept. 17, 2016 Had a player with 50 pass attempts: 60 by Maxwell Smith, vs. WKU, Sept. 15, 2012 Had a player with 60 pass attempts: 60 by Maxwell Smith, vs. WKU, Sept. 15, 2012 Had a player with 30 pass completions: 37 by Maxwell Smith, vs. WKU, Sept. 15, 2012 Had a player with 300 passing yards: 338 by Stephen Johnson at Louisville, Nov. 26, 201 Had 2 players pass for 100 yards: Maxwell Smith (109), Jalen Whitlow (105) vs. Louisville, Sept. 14, 2013 Had a player with 3 or more touchdowns passes: 3 by Stephen Johnson vs. Florida, Sept. 23, 2017
 Had 4 players with 50+ yards rushing in the same game: 5 vs. Tennessee, Nov. 12, 2016 Had a player with 3 rushing touchdowns: 4 by Benny Snell vs. New Mexico State, Sept. 17, 2016 Had a player with 4 rushing touchdowns: 4 by Benny Snell vs. NM State, Sept. 17, 2016 Had a player with 50 pass attempts: 60 by Maxwell Smith, vs. WKU, Sept. 15, 2012 Had a player with 60 pass attempts: 60 by Maxwell Smith, vs. WKU, Sept. 15, 2012 Had a player with 30 pass completions: 37 by Maxwell Smith, vs. WKU, Sept. 15, 2012 Had a player with 30 pass completions: 37 by Maxwell Smith, vs. WKU, Sept. 15, 2012 Had a player with 30 passing yards: 338 by Stephen Johnson at Louisville, Nov. 26, 201 Had 2 players pass for 100 yards: Maxwell Smith (109), Jalen Whitlow (105) vs. Louisville, Sept. 14, 2013 Had a player with 3 or more touchdowns passes: 3 by Stephen Johnson vs. Florida, Sept. 23, 2017 Had a player with 2 passing touchdowns and 2 rushing touchdowns: Patrick Towles, vs. Mississippi State, Oct. 25, 2014
 Had 4 players with 50+ yards rushing in the same game: 5 vs. Tennessee, Nov. 12, 2016 Had a player with 3 rushing touchdowns: 4 by Benny Snell vs. New Mexico State, Sept. 17, 2016 Had a player with 4 rushing touchdowns: 4 by Benny Snell vs. NM State, Sept. 17, 2016 Had a player with 50 pass attempts: 60 by Maxwell Smith, vs. WKU, Sept. 15, 2012 Had a player with 60 pass attempts: 60 by Maxwell Smith, vs. WKU, Sept. 15, 2012 Had a player with 30 pass completions: 37 by Maxwell Smith, vs. WKU, Sept. 15, 2012 Had a player with 300 passing yards: 338 by Stephen Johnson at Louisville, Nov. 26, 201 Had a player spass for 100 yards: Maxwell Smith (109), Jalen Whitlow (105) vs. Louisville, Sept. 14, 2013 Had a player with 3 or more touchdowns passes: 3 by Stephen Johnson vs. Florida, Sept. 23, 2017 Had a player with 10 pass receptions: 10 by Ryan Timmons vs. Ohio, Sept. 6, 2014
 Had 4 players with 50+ yards rushing in the same game: 5 vs. Tennessee, Nov. 12, 2016 Had a player with 3 rushing touchdowns: 4 by Benny Snell vs. New Mexico State, Sept. 17, 2016 Had a player with 4 rushing touchdowns: 4 by Benny Snell vs. NM State, Sept. 17, 2016 Had a player with 50 pass attempts: 60 by Maxwell Smith, vs. WKU, Sept. 15, 2012 Had a player with 30 pass attempts: 60 by Maxwell Smith, vs. WKU, Sept. 15, 2012 Had a player with 30 pass completions: 37 by Maxwell Smith, vs. WKU, Sept. 15, 2012 Had a player with 300 passing yards: 338 by Stephen Johnson at Louisville, Nov. 26, 201 Had a player with 3 or more touchdowns passes: 3 by Stephen Johnson vs. Florida, Sept. 23, 2017 Had a player with 10 pass receptions: 10 by Ryan Timmons vs. Ohio, Sept. 6, 2014 Had a player with 100 yards receiving: 164 by Garrett Johnson, at Louisville, Nov. 26, 2016
 Had 4 players with 50+ yards rushing in the same game: 5 vs. Tennessee, Nov. 12, 2016 Had a player with 3 rushing touchdowns: 4 by Benny Snell vs. New Mexico State, Sept. 17, 2016 Had a player with 4 rushing touchdowns: 4 by Benny Snell vs. NM State, Sept. 17, 2016 Had a player with 50 pass attempts: 60 by Maxwell Smith, vs. WKU, Sept. 15, 2012 Had a player with 60 pass attempts: 60 by Maxwell Smith, vs. WKU, Sept. 15, 2012 Had a player with 30 pass completions: 37 by Maxwell Smith, vs. WKU, Sept. 15, 2012 Had a player with 300 passing yards: 338 by Stephen Johnson at Louisville, Nov. 26, 201 Had a player with 30 or more touchdowns passes: 3 by Stephen Johnson vs. Florida, Sept. 23, 2017 Had a player with 10 pass receptions: 10 by Ryan Timmons vs. Ohio, Sept. 6, 2014 Had a player with 100 yards receiving: 164 by Garrett Johnson, at Louisville, Nov. 26, 2016 Had a player with 100 yards receiving: 164 by Garrett Johnson, at Louisville, Nov. 26, 2016
 Had 4 players with 50+ yards rushing in the same game: 5 vs. Tennessee, Nov. 12, 2016 Had a player with 3 rushing touchdowns: 4 by Benny Snell vs. New Mexico State, Sept. 17, 2016 Had a player with 4 rushing touchdowns: 4 by Benny Snell vs. NM State, Sept. 17, 2016 Had a player with 50 pass attempts: 60 by Maxwell Smith, vs. WKU, Sept. 15, 2012 Had a player with 60 pass attempts: 60 by Maxwell Smith, vs. WKU, Sept. 15, 2012 Had a player with 30 pass completions: 37 by Maxwell Smith, vs. WKU, Sept. 15, 2012 Had a player with 300 passing yards: 338 by Stephen Johnson at Louisville, Nov. 26, 201 Had a player with 30 or more touchdowns passes: 3 by Stephen Johnson vs. Florida, Sept. 23, 2017 Had a player with 10 pass receptions: 10 by Ryan Timmons vs. Ohio, Sept. 6, 2014 Had a player with 100 yards receiving: 164 by Garrett Johnson, at Louisville, Nov. 26, 2016 Had a player with 100 yards receiving: 164 by Garrett Johnson, at Louisville, Nov. 26, 2016
 Had 4 players with 50+ yards rushing in the same game: 5 vs. Tennessee, Nov. 12, 2016 Had a player with 3 rushing touchdowns: 4 by Benny Snell vs. New Mexico State, Sept. 17, 2016 Had a player with 4 rushing touchdowns: 4 by Benny Snell vs. NM State, Sept. 17, 2016 Had a player with 50 pass attempts: 60 by Maxwell Smith, vs. WKU, Sept. 15, 2012 Had a player with 60 pass attempts: 60 by Maxwell Smith, vs. WKU, Sept. 15, 2012 Had a player with 30 pass completions: 37 by Maxwell Smith, vs. WKU, Sept. 15, 2012 Had a player with 30 pass completions: 37 by Maxwell Smith, vs. WKU, Sept. 15, 2012 Had a player with 30 pass ing yards: 338 by Stephen Johnson at Louisville, Nov. 26, 201 Had a player spass for 100 yards: Maxwell Smith (109), Jalen Whitlow (105) vs. Louisville, Sept. 14, 2013 Had a player with 3 or more touchdowns and 2 rushing touchdowns: Patrick Towles, vs. Mississippi State, Oct. 25, 2014 Had a player with 10 pass receptions: 10 by Ryan Timmons vs. Ohio, Sept. 6, 2014 Had a player with 100 yards receiving: 164 by Garrett Johnson, at Louisville, Nov. 26, 2016 Had 2 players with 100 yards receiving: 116 by Matt Roark and 102 by La'Rod King, vs. Ole Miss, Nov. 5, 2011
 Had 4 players with 50+ yards rushing in the same game: 5 vs. Tennessee, Nov. 12, 2016 Had a player with 3 rushing touchdowns: 4 by Benny Snell vs. New Mexico State, Sept. 17, 2016 Had a player with 4 rushing touchdowns: 4 by Benny Snell vs. NM State, Sept. 17, 2016 Had a player with 50 pass attempts: 60 by Maxwell Smith, vs. WKU, Sept. 15, 2012 Had a player with 60 pass attempts: 60 by Maxwell Smith, vs. WKU, Sept. 15, 2012 Had a player with 30 pass completions: 37 by Maxwell Smith, vs. WKU, Sept. 15, 2012 Had a player with 300 passing yards: 338 by Stephen Johnson at Louisville, Nov. 26, 201 Had a player with 30 rmore touchdowns passes: 3 by Stephen Johnson vs. Florida, Sept. 23, 2017 Had a player with 10 pass receptions: 10 by Ryan Timmons vs. Ohio, Sept. 6, 2014 Had a player with 100 yards receiving: 164 by Garrett Johnson, at Louisville, Nov. 26, 2016 Had a player with 100 yards receiving: 116 by Matt Roark and 102 by La'Rod King, vs.

Had a player with 100 rushing and 100 receiving yards in the same game: Rafael Little (132 rushing, 114 receiving) vs. Vanderbilt, Nov. 11, 2006

Had a 100-yard rusher and a 100-yard receiver in the same game: Benny Snell (192 rush), Boom Williams (182 rush), Jeff Badet (104 receiving), vs. Missouri, Oct. 29, 2016 Had a player score a TD by rushing and receiving in the same game: Boom Williams vs. Missouri, Oct. 29, 2016

- Had a player throw a TD pass and score a rushing and receiving TD in the same game: Randall Cobb vs. Auburn, Oct. 9, 2010
- Had a player throw at least two TD passes and score a rushing TD in consecutive games: Patrick Towles in 2015
- Had a player throw a TD pass, score a receiving TD and score on a punt return for a TD in the same game: Randall Cobb vs. WKU, Sept. 11, 2010
- Had a player return a kickoff for a TD: Derrick Locke (100 yards) vs. Louisville, Sept. 19, 2009 Had a player return a punt for a TD: Charles Walker (65 yards) vs. New Mexico State, Sept. 17, 2016
- Had a player return an interception for a TD: Marcus McWilson, 45 yards, vs. Mississippi State, Oct. 22, 2016

Had a player recover/return a fumble for a TD: Denzil Ware, at Southern Miss (20 yards), Sept. 2, 2017

Had two defensive TDs in the same game: Mike Douglas (fumble) and Fred Tiller (interception) vs. Louisville, Nov. 29, 2014

lad a player block a punt: Josh Forrest vs. Alabama State, Nov. 2, 2013

lad a player block a field goal: Farrington Huguenin vs. EKU, Oct. 3, 2015

Had a player block a PAT: Lonnie Johnson Jr. vs. E. Kentucky, Sept. 9, 2017 Had a player return a blocked FG for a TD: David Jones (57 yards) vs. Vanderbilt,

Nov. 15, 2008

Had a player return a blocked punt for a TD: Andrew Hopewell (6 yards), vs. Arkansas, Nov. 1, 2006

Had a player score a TD on a fake field goal: Joe Mansour (25 yards), vs. Florida, Sept. 28, 2013

ład a field goal of 50 yards or more: Austin MacGinnis (50 yards) vs. Florida, Sept. 23, 2017

Played an overtime game: vs. EKU, Oct. 3, 2015 - (W, 34-27)

Won an overtime game: vs. EKU, Oct. 3, 2015 - (W, 34-27)

Won a game on the last play of regulation as time expired: vs. Mississippi State, Oct. 22, 2016 (51-yard FG)

OPPONENT

Scored 40 points: 49 by Tennessee, Nov. 12, 2016
Scored 50 points: 52 by Tennessee, Oct. 31, 2015
Scored 10 or less points: 10 by South Carolina, Sept 24, 2016
Shut Out Kentucky: 0-40 by Vanderbilt, Nov. 3, 2012
Shut Out Kentucky in 2nd half: by Southern Miss, Sept. 3, 2016
Rushed for 300 yards: 376 by Tennessee, Nov. 12, 2016
Passed for 300 yards: 304 by South Carolina, Sept. 9, 2017
Had 500 yards of total offense: 561 by Louisville, Nov. 26, 2016
Recorded a safety: Louisville, Aug. 31, 2008
Blocked a Kentucky punt: Southern Miss, Sept. 3, 2016
Blocked a Kentucky field goal: Florida, Sept. 25, 2010
Blocked a Kentucky PAT: at Vanderbilt, Nov. 16, 2013
Had a player with 30 rush attempts: 31, Dedrick Mills (Georgia Tech), Dec. 31, 2016
Had a player with 100 yards rushing: 169, Dedrick Mills (Georgia Tech), Dec. 31, 2016
Had a player with 200 yards rushing: 252 by Anthony Dixon (MSU), Oct. 31, 2009
Had two players with 100 yards rushing: 147, Josh Dobbs, 128 Alvin Kamara
(Tennessee), Nov. 12, 2016
Had a player with 40 pass attempts: 43, Jeff Driskel (Florida), Sept. 13, 2014
Had a player with 25 pass completions: 25 by Dak Prescott (MSU), Oct. 24, 2015
Had a player with 300 yards passing: 304 by Jake Bentley (South Carolina),
Sept. 16, 2017
Had two players with 100 yards passing: 183 by Aaron Murray and 189 by Hutson
Mason (Georgia), Nov. 23, 2013
Had a player with 10 pass receptions: 10, Ryan Markush (EKU), Sept. 9, 2017
Had a player with 100 yards receiving: 110, Tyrie Cleveland (Florida), Sept.
23, 2017
Had a player with 200 yards receiving: 216 by Demarcus Robinson (Florida),
Sept. 13, 2014
Had two players with 100 yards receiving: 111, Korey Robertson and 103,
Quez Watkins (Southern Miss), Sept. 2, 2017
Had a player return a kickoff for a TD: Evan Berry (UT), 100 yards, Oct. 31, 2015
Had a player return a punt for a TD: Cameron Sutton (UT), 84 yards, Oct. 31, 2015
Had a player return a blocked FG for a TD: Neiko Thorpe (69 yards) vs. Auburn, Oct. 17, 2009
Had a player return a blocked punt for a TD: Chris Rainey (23 yards) vs. Florida,

Sept. 26, 2009

Had a player return an interception for a TD: Gunnar Scholato (Austin Peay), 25 yards, Nov. 21, 2016

ŦŁ

Had a player return a fumble for a TD: P.J. Davis (Georgia Tech), 38 yards, Dec. 31, 2016

KENTUCKY

NUMERICAL ROSTER

96*

23*

82

41

64

8

2

45

7*

39

55

23*

27*

53

30*

43

95*

6*

47

33*

32*

95*

90

13*

87

29

93*

33*

56

20*

44

76

27*

61

98

7*

69

81

79

37

17*

94*

62

3

85

68

36*

40

12

22*

92

13*

36*

52

24*

9*

6*

15*

28

34

20*

58

22*

24*

49

ŦŁ

1

- 1 Lynn Bowden Jr., WR, Youngstown, Ohio
- 2 Dorian Baker, WR, Cleveland Heights, Ohio
- 3 Jordan Griffin, CB, Riverdale, Ga.
- 4 Joshua Paschal, OLB, Olney, Md.
- 5 Kendall Randolph, CB, Tallahassee, Fla.
- 6* Lonnie Johnson Jr., CB, Gary, Ind.
- 6* Blake Bone, WR, Woodruff, S.C.
- 7* Mike Edwards, S, Cincinnati, Ohio
- 7* Drew Barker, QB, Burlington, Ky. 8 Derrick Baity Jr., CB, Tampa, Fla.
- 9* Garrett "Juice" Johnson, WR, Winter Garden, Fla.
- 9* Davonte Robinson, CB, Lexington, Ky.
- Asim "A.J." Rose, RB, Cleveland, Ohio 10
- Tavin Richardson, WR, Greer, S.C. 11
- 12 Gunnar Hoak, QB, Dublin, Ohio
- 13* Danny Clark, QB, Columbus, Ohio
- Zy'Aire Hughes, CB, Paducah, Ky. 13*
- Luke Wright, QB, Atlanta, Ga. 14
- 15* Stephen Johnson, QB, Rancho Cucamonga, Calif.
- 15* Jordan Wright, OLB, Fort Lauderdale, Fla.
- Marcus Walker, S, Lake Wales, Fla. 16
- 17* Tobias Gilliam, S, Dayton, Ohio
- 17* Walker Wood, QB, Lexington, Ky.
- 18 Clevan Thomas Jr., WR, Miami, Fla.
- 19 Kayaune Ross, WR, West Chester, Ohio
- 20* Kengera Daniel, DE, Raleigh, N.C.
- 20* Ryan Kendall, WR, Charlotte, N.C.
- 21 Chris Westry, CB, Orange Park, Fla.
- 22* Aamir Holmes, DB, Chicago, Ill.
- 22* Sihiem King, RB, Colquitt, Ga.
- Brayden Berezowitz, WR, Lexington, Ky. 23*
- Tyrell Ajian, DB, Mansfield, Ohio 23*
- Bryant Koback, RB, Holland, Ohio 24*
- 24* Jack Jackson, DB, Lexington, Ky.
- 25* Harold Turks, RB, Nashville, Tenn.
- 25* Darius West, S, Lima, Ohio
- 26* Michael Nesbitt, DB, Fort Lauderdale, Fla.
- 26* Benny Snell Jr., RB, Westerville, Ohio
- 27* Bryan Berezowitz, WR, Lexington, Ky.
- 27* Cedrick Dort Jr., DB, Palm Beach Gardens, Fla.
- 28 Zach Johnson, RB, Cincinnati, Ohio
- 29 Yusuf Corker, DB, McDonough, Ga.
- 30* Spencer Blackburn, DB, Louisville, Ky.
- 30* Donald Smith, RB, Harrodsburg, Ky.
- 31 Jamar "Boogie" Watson, LB, Forestville, Md.
- 32* Eli Brown, LB, Bowling Green, Ky.
- 32* William Mahone, RB, Cincinnati, Ohio
- 33* David Bouvier, WR, Lexington, Ky.
- 33* John Daido, TE, Vienna, Va.
- 34 Jordan Jones, LB, Youngstown, Ohio
- 35 Denzil Ware, DE/LB, Opp, Ala.
- 36* Patrick Henschen, TE, Newport, Ky.
- 36* Jacob Hyde, NG, Manchester, Ky.
- 37 Spencer Foy, LB, Louisville, Ky.
- 38 William Nalty, LB, Metairie, La.
- 39 Elijah Barnett, LB, Lexington, Ky.
- 40 Jackson High, LB, Union, Ky.
- 41 Josh Allen, LB, Montclair, N.J.

KENTUCKY

ALPHABETICAL ROSTER

Abule Abadi-Fitzgerald	DL	6-6	260	Fr-HS	Lakeland, Fla. (Victory Christian Academy)
Tyrell Ajian	DB	6-0	190	Fr-HS	Mansfield, Ohio (Madison Comprehensive)
Josh Ali	WR	6-0	180	Fr-HS	Hollywood, Fla. (Chaminade-Madonna)
Josh Allen	LB	6-5	230	Jr-2L	Montclair, N.J. (Montclair)
George Asafo-Adjei	OT	6-5	315	Jr-2L	West Chester, Ohio (Lakota West)
Derrick Baity Jr.	CB	6-3	186	Jr-2L	Tampa, Fla. (H.B. Plant)
Dorian Baker	WR	6-3	211	Sr-3L	Cleveland Heights, Ohio (Cleveland Heights)
Jaylin Bannerman	TE	6-5	238	Fr-RS	Pickerington, Ohio (Pickerington Central)
Drew Barker	QB	6-3	222	Jr-2L	Burlington, Ky. (Conner)
Elijah Barnett	LB	6-3	235	So-Sq	
David Baumer	OT	6-5	311	Jr-Sq	Cincinnati, Ohio (LaSalle)
Brayden Berezowitz	WR	5-9	170	Fr-RS Fr-RS	Lexington, Ky. (Henry Clay)
Bryan Berezowitz Blake Best	WR LS	5-9 6-1	175 246	So-1L	Lexington, Ky. (Henry Clay) Duluth, Ga. (Peachtree Ridge)
Spencer Blackburn	DB	6-2	180	Fr-HS	Louisville, Ky. (Trinity)
Logan Blue	LB/LS		240	Jr-Sq	Owensboro, Ky. (Owensboro)
Quinton Bohanna	DL DL	6-4	320	Fr-HS	Cordova, Tenn. (Cordova)
Blake Bone	WR	6-5	213	Sr-3L	Woodruff, S.C. (Woodruff)
Jordan Bonner	LB	6-5	222	Jr-1L	Lyndhurst, Ohio (Brush/Northeastern Oklahoma A&M)
David Bouvier	WR	5-9	171	Jr-Sq	Lexington, Ky. (Lexington Catholic)
Lynn Bowden Jr.	WR	6-1	190	Fr-HS	Youngstown, Ohio (Warren Harding)
Eli Brown	LB	6-2	215	So-1L	Bowling Green, Ky. (Warren East)
Miles Butler	К	5-9	171	Jr-1L	Paducah, Ky. (Tilghman)
T.J. Carter	DE	6-4	280	So-1L	
Danny Clark	QB	6-2	230	Fr-HS	Columbus, Ohio (Archbishop Hoban)
C.J. Conrad	TE	6-5	245	Jr-2L	LaGrange, Ohio (Keystone)
Yusuf Corker Ja'Quize Cross	DB DL	6-0 6-3	190 302	Fr-HS Fr-RS	McDonough, Ga. (Woodland) New Market, Ala. (Buckhorn)
John Daido	TE	6-4	200	Fr-HS	Vienna, Va. (Oakton)
Kash Daniel	LB	6-1	200	So-1L	
Kengera Daniel	DE	6-5	260	Jr-2L	Raleigh, N.C. (Millbrook)
Jamin Davis	LB	6-4	212	Fr-HS	Ludowici, Ga. (Long County)
Sebastien Dolcine	OT	6-4	300	Fr-HS	Hollywood, Fla. (Miramar)
Cedrick Dort Jr.	DB	5-11	170	Fr-HS	Palm Beach Gardens, Fla. (Dwyer)
Austin Dotson	OT	6-6	310	Fr-HS	Belfry, Ky. (Belfry)
Tymere Dubose	DT	6-5	320	Jr-2L	Youngstown, Ohio (Youngstown Christian)
Mike Edwards	S	6-0	200	Jr-2L	Cincinnati, Ohio (Winton Woods)
Matt Elam	NG	6-7	360	Sr-3L	Elizabethtown, Ky. (John Hardin)
Isaiah Epps	WR	6-2	185	Fr-HS	Jenks, Okla. (Jenks)
Luke Fortner	OT	6-6	305	Fr-RS	Sylvania, Ohio (Sylvania Northview)
Spencer Foy	LB	6-4	236	Jr-Sq	Louisville, Ky. (St. Xavier/Louisville)
Tobias Gilliam	S		191	Fr-RS	Dayton, Ohio (Wayne)
Colin Goodfellow Dylan Greenberg	P RG	6-2 6-2	190 302	Fr-HS Sr-Sq	Cleveland, Ohio (St. Ignatius) Tucson, Ariz. (Salpointe Catholic/Youngstown St.)
Jordan Griffin	CB	6-2 6-0	302 186	So-1L	
Greg Hart	TE	6-5	245	Sr-1L	Dayton, Ohio (Archbishop Alter/Nebraska)
Nick Haynes	OG	6-3	300	Sr-3L	Niceville, Fla. (Niceville)
Patrick Henschen	TE	6-6	205	Fr-HS	Newport, Ky. (Newport Central Catholic)
Jackson High	LB		225	Fr-HS	Union, Ky. (Ryle)
Gunnar Hoak	QB	6-4	206	Fr-RS	Dublin, Ohio (Dublin Coffman)
Aamir Holmes	DB	6-2	175	Fr-HS	Chicago, III. (Leo Catholic)
Phil Hoskins	DL	6-5	280	So-JC	Toledo, Ohio (Whitmer/Highland CC)
Zy'Aire Hughes	CB	6-1	193	Fr-RS	Paducah, Ky. (McCracken County)
Jacob Hyde	NG	6-2	320	Sr-1L	Manchester, Ky. (Clay County)
Drake Jackson	С	6-2	290	Fr-RS	Versailles, Ky. (Woodford County)
Jack Jackson	DB	5-11		Fr-RS	Lexington, Ky. (Henry Clay)
Garrett "Juice" Johnson	WR	5-11		Sr-3L	Winter Garden, Fla. (West Orange)
Lonnie Johnson Jr.	CB	6-3	203	Jr-JC	Gary, Ind. (Garden City CC/Gary West Side)
Stephen Johnson	QB	6-2	185	Sr-1L	Rancho Cucamonga, Calif. (Los Osos/Grambling/
Zach Johnson	DD	E 10	100	Er DC	College of the Desert)
Zach Johnson Jordan Jones	RB LB	5-10 6-2	221	Fr-RS Jr-2L	Cincinnati, Ohio (Colerain) Youngstown, Ohio (Cardinal Mooney)
Ryan Kendall	WR		196	Jr-Sq	Charlotte, N.C. (Cuthbertson)
Alex King	OLB	6-3	225	Fr-HS	Mason, Ohio (William Mason)
Sihiem King	RB	5-9	172	Jr-2L	Colquitt, Ga. (Colquitt County)
Bryant Koback	RB	6-0	193	Fr-HS	Holland, Ohio (Springfield)
Branden Layne	LB	6-2	220	Fr-HS	Lexington, Ky. (Lafayette)
-					



42	Tristan Yeomans, LS, Waycross, Ga.	59
43	Logan Blue, LB/LS, Owensboro, Ky.	51
44	Jamin Davis, LB, Ludowici, Ga.	99*
45	Jaylin Bannerman, TE, Pickerington, Ohio	32*
46	Drew Schlegel, LB, Parker, Colo.	86
47	Jordan Bonner, LB, Lyndhurst, Ohio	73
48	-	99*
	Brett Slusher, DB, Fort Mitchell, Ky.	74
49	Branden Layne, LB, Lexington, Ky.	84 38
51	Courtney Love, LB, Youngstown, Ohio	26*
52	Drake Jackson, C, Versailles, Ky.	20 91*
53	Blake Best, LS, Duluth, Ga.	93*
55	David Baumer, OT, Cincinnati, Ohio	50
56	Kash Daniel, LB, Paintsville, Ky.	4
58	Alex King, OLB, Mason, Ohio	70
59	Kordell Looney, DT, Springfield, Ohio	77*
61	Austin Dotson, OT, Belfry, Ky.	5
62	Dylan Greenberg, RG, Tucson, Ariz.	80
64	George Asafo-Adjei, OT, West Chester, Ohio	11
65	"Bunchy" Stallings, C, McComb, Miss.	83
66	Naasir Watkins, OL, Laurel, Md.	9*
67	Landon Young, OT, Lexington, Ky.	89
68	Nick Haynes, OG, Niceville, Fla.	10 19
69	Matt Elam, NG, Elizabethtown, Ky.	96*
70	E.J. Price, OT, Lawrenceville, Ga.	46
71	Logan Stenberg, OG, Madison, Ala.	48
73	Kyle Meadows, OT, West Chester, Ohio	30*
74	Cole Mosier, OT, Walton, Ky.	26*
76	Sebastien Dolcine, OT, Hollywood, Fla.	65
77*	Naquez Pringle, DT, Georgetown, S.C.	71
77*	Mason Wolfe, OT, Henderson, Ky.	91*
79	Luke Fortner, OT, Sylvania, Ohio	18 25*
80	Javonte Richardson, WR, Maple Heights, Ohio	88
81	Isaiah Epps, WR, Jenks, Okla.	16
82	Josh Ali, WR, Hollywood, Fla.	35
83	Justin Rigg, TE, Springboro, Ohio	66
84	Charles Moushey, WR, Westerville, Ohio	31
85	Greg Hart, TE, Dayton, Ohio	25*
	o	21
86	Grant McKinniss, P, Findlay, Ohio	97*
87	C.J. Conrad, TE, LaGrange, Ohio	77*
88	Charles Walker, WR, Louisville, Ky.	17* 15*
89	Will Roden, TE, Lexington, Ky.	15
90	T.J. Carter, DE, Mableton, Ga.	42
91*	Calvin Taylor Jr., DE, Augusta, Ga.	
91*	Tyler Pack, K, Paintsville, Ky.	67
92	Phil Hoskins, DL, Toledo, Ohio	
93*	Ja'Quize Cross, DL, 6-3, New Market, Ala.	
93*	Matt Panton, K/P, Melbourne, Aus.	
94	Colin Goodfellow, P, Cleveland, Ohio	
95*	Quinton Bohanna, DL, Cordova, Tenn.	Abul
95*	Miles Butler, K, Paducah, Ky.	Tyre
96*	Abule Abadi-Fitzgerald, DL, Lakeland, Fla.	Geo
96*	Matt Ruffolo, K, Centerville, Ohio	Derr
97	Chris Whittaker, DL, Hollywood, Fla.	Brya
98	Tymere Dubose, DT, Youngstown, Ohio	Davi
99*	Austin MacGinnis, K, Wedowee, Ala.	Lynn
99*	Adrian Middleton, DT, Bowling Green, Ky.	Yusu
		Kana

59	Kordell Looney	DT	6-3	293	Fr-RS	Springfield, Ohio (Springfield)
51	Courtney Love	LB	6-2	242	Sr-1L	Youngstown, Ohio (Cardinal Mooney/Nebraska)
99*	Austin MacGinnis	К	5-10	185	Sr-3L	Wedowee, Ala. (Prattville)
32*	William Mahone	RB	5-9	200	Sr-Sq	Cincinnati, Ohio (Lakota East)
86	Grant McKinniss	Р	6-1	210	So-1L	Findlay, Ohio (Findlay)
73	Kyle Meadows	OT	6-5	300	Sr-3L	West Chester, Ohio (Lakota West)
99*	Adrian Middleton	DT	6-3	275	Jr-2L	Bowling Green, Ky. (South Warren)
74	Cole Mosier	OT	6-6	335	Sr-3L	Walton, Ky. (Walton-Verona)
84	Charles Moushey	WR	6-0	180	Sr-1L	Westerville, Ohio (Westerville Central)
38	William Nalty	LB	6-0	210	Fr-HS	Metairie, La. (Metairie Park Country Day)
26*	Michael Nesbitt	DB	6-0	185	Fr-HS	Fort Lauderdale, Fla. (Boyd Anderson)
91*	Tyler Pack	K	6-4	275	Fr-RS	Paintsville, Ky. (Johnson Central)
93*	Matt Panton	K/P	6-4	230	Sr-TR	Melbourne, Aus. (Melbourne Grammar School/
55	Watt Function	N/ I	0 -	250	51 11	Columbia)
4	Joshua Paschal	OLB	6-3	270	Fr-HS	Olney, Md. (Our Lady of Good Counsel)
4 70	E.J. Price	OLB	6-6	311	So-TR	
70 77*	Naquez Pringle	DT	6-3	320	Sr-1L	Georgetown, S.C. (Carvers Bay/Itawamba CC)
5	Kendall Randolph	CB	6-3 6-0	320 183		Tallahassee, Fla. (Lincoln)
	Javonte Richardson			230	Sr-3L	,
80		WR	6-4		Fr-HS	Maple Heights, Ohio (Maple Heights)
11	Tavin Richardson	WR	6-3	214	So-1L	Greer, S.C. (Byrnes)
83	Justin Rigg	TE	6-6	246	So-1L	Springboro, Ohio (Springboro)
9*	Davonte Robinson	CB	6-2	187	Fr-RS	Lexington, Ky. (Henry Clay)
89	Will Roden	TE	6-3	230	Fr-HS	Lexington, Ky. (Lexington Catholic)
10	Asim "A.J." Rose	RB	6-1	212	Fr-RS	Cleveland, Ohio (Garfield Heights)
19	Kayaune Ross	WR	6-6	225		West Chester, Ohio (Lakota West/Phoenix College)
96*	Matt Ruffolo	К	5-11		Fr-HS	Centerville, Ohio (Archbishop Alter)
46	Drew Schlegel	LB	5-11		Fr-RS	Parker, Colo. (Regis Jesuit)
48	Brett Slusher	DB	6-2	196	Fr-RS	Fort Mitchell, Ky. (Beechwood)
30*	Donald Smith	RB	5-6	170	Fr-HS	Harrodsburg, Ky. (Mercer County)
26*	Benny Snell Jr.	RB	5-11		So-1L	Westerville, Ohio (Westerville Central)
65	"Bunchy" Stallings	С	6-3	315	Jr-1L	McComb, Miss. (Spain Park)
71	Logan Stenberg	OG	6-6	318	So-1L	Madison, Ala. (James Clemens)
91*	Calvin Taylor Jr.	DE	6-9	305	So-Sq	Augusta, Ga. (Augusta Christian)
18	Clevan Thomas Jr.	WR	5-11		Fr-HS	Miami, Fla. (Charles W. Flanagan)
25*	Harold Turks	RB	5-10	182	Fr-RS	Nashville, Tenn. (Montgomery Bell Academy)
88	Charles Walker	WR	5-11	203	Sr-3L	Louisville, Ky. (St. Xavier)
16	Marcus Walker	S	6-1	212	So-1L	Lake Wales, Fla. (Lake Wales)
35	Denzil Ware	DE/L	B 6-2	245	Jr-2L	Opp, Ala. (Senior)
66	Naasir Watkins	OL	6-5	300	Fr-HS	Laurel, Md. (Our Lady of Good Counsel)
31	Jamar "Boogie" Watson	LB	6-3	240	Fr-RS	Forestville, Md. (Bishop McNamara)
25*	Darius West	S	6-0	210	Jr-2L	Lima, Ohio (Central Catholic)
21	Chris Westry	CB	6-4	195	Jr-2L	Orange Park, Fla. (Oakleaf)
97*	Chris Whittaker	DL	6-3	260	Fr-HS	Hollywood, Fla. (Chaminade-Madonna)
77*	Mason Wolfe	OT	6-6	310	So-Sq	Henderson, Ky. (Henderson County)
17*	Walker Wood	QB	6-0	181	Fr-HS	Lexington, Ky. (Lafayette)
15*	Jordan Wright	OLB	6-5	250	Fr-HS	Fort Lauderdale, Fla. (Dillard)
14	Luke Wright	QB	6-4	206	Jr-Sq	Atlanta, Ga. (Holy Innocents' Episcopal/Cincinnati)
42	Tristan Yeomans	LS	6-2	198	Jr-1L	Waycross, Ga. (Ware County/
						New Mexico Military Institute)
67	Landon Young	OT	6-7	305	So-1L	Lexington, Ky. (Lafayette)
	-					,

PRONOUNCIATION GUIDE

HK.

Abule Abadi-Fitzgerald: ah-BOO-lay ah-BODY Tyrell Ajian: a-jun George Asafo-Adjei: ah-SAH-fo ad-JAY Derrick Baity: same as "batey" Bryan and Brayden Berezowitz: BREZ-o-wits David Bouvier: Boo-VEE-ay (long "a" sound) Lynn Bowden: BO-den Yusuf Corker: YOU-suf Kengera Daniel: ken-JAIR-uh Jamin Davis: JAY-min Sebastien Dolcine: dole-SEEN Tymere Dubose: du-BOSE

Zy'Aire Hughes: ZY-air Sihiem King: sah-HEEM Cole Mosier: MO-zher Charles Moushey: Moo-SHAY Javonte Richardson: Jay-VEE-on-tay Tavin Richardson: TAY-vin Kayaune Ross: KAY-juan Jervontius Stallings: jer-VON-tee-us Clevan Thomas: clee-VAN Denzil Ware: den-ZEL Tristan Yeomans: YO-mans

KENTUCKY_®



2017 PLAYER BIOGRAPHIES



JOSH ALLEN

LINEBACKER

6-5 • 230 • Junior-2L Montclair, N.J. (Montclair)

2017 - Junior

- Tied for second in the SEC and 12th nationally in sacks per game (4.0)
- On the season, has 23 tackles, 5.0 tackles for loss, 4.0 sacks, a team-high three QB hurries, a PBU and a forced fumble
- Has a sack in four straight games
- Had 8.5 TFL and 7.0 sacks last season
- 15.0 career TFL, 11.5 career sacks

Personal

- Josh's sister, Myisha Hines-Allen, plays basketball at Louisville
- Major is pre-media arts studies with a minor in digital media and design

AL	ALLEN'S CAREER STATISTICS											
Year	Pos.	G-GS	Tackles	Sacks-Yds.	TFL-Yds.	Int.	FF	QBH				
2015	LB	12-0	4	0.5-2	1.5-4	1	0	1				
2016	LB	13-9	62	7.0-45	8.5-49	0	4	3				
2017	LB	4-4	23	4.0-27	5.0-29	0	1	3				
Totals		29-12	89	11.5-74	15.0-82	1	5	7				

ALLEN'S 2017 GAME-BY-GAME											
Opponent	Tackles	Sacks	TFL-Y	FF	PBU	QBH					
at Southern Miss*	4	1.0-7	2.0-9	1	0	2					
vs. EKU*	8	1.0-15	1.0-15	0	1	0					
at South Carolina*	3	1.0-3	1.0-3	0	0	1					
vs. Florida*	8	1.0-2	1.0-2	0	0	0					
Totals	23	4.0-27	5.0-29	1	1	3					

ALLEN'S SINGLE-GAME HIGHS

Tackles: 9, Southern Miss, Sept 3, 2016 (4-5) Sacks: 1.5, twice, last Vanderbilt, Oct 8, 2016 Tackles for Ioss: 2.0, at Southern Miss, Sept 2, 2017 (2.0-9) Fumbles forced: 1, five times, last at Southern Miss, Sept 2, 2017 Quarterback Hurries: 2, at Southern Miss, Sept 2, 2017 (2.0-9) Pass breakups: 1, twice, last vs EKU, Sept 9, 2017



29 DERRICK

CORNERBACK

6-3 • 186 • Junior-2L <u>Tampa</u>, Fla. (H.B. Plant)

2017 - Junior

- Fifth on the team in tackles (22)
- Responsible for three defensive takeaways in the second half of Kentucky's 23-13 win at South Carolina, including a pair of tackles on 4th-and-1 and a pass interception
- Name SEC Co-Defensive Player of the Week for his play at USC
- Led the Wildcats with eight tackles at USC
- Had eight tackles and one fumble recovery vs. EKU ... The fumble recovery was Baity's first of his career

Personal

- Has a son, Derrick Baity III or "Champ"
- Major is community and leadership development

BAITY'S CAREER STATISTICS

Year	Pos.	G-GS	Tackles	TFL-Yds.	Int.	FC	FR	PBU
2015	СВ	12-4	19	1.0-1	0-0	0	0	2
2016	СВ	13-13	42	2.0-5	3-10	0	0	7
2017	СВ	4-4	22	0.5-1	1-3	1	0	0
Totals		29-21	83	3.5-7	4-13	1	0	9

BAITY'S 2017 GAME-BY-GAME										
Opponent	Tackles	Sacks	TFL-Y	FC	PBU	Int.				
at Southern Miss *	4	0-0	0.5-1	0	0	0				
vs. EKU*	8	0-0	0-0	1	0	0				
at South Carolina*	8	0-0	0-0	0	0	1-3				
vs. Florida*	2	0-0	0-0	0	0	0				
Totals	22	0-0	0.5-1	1	0	1-3				

BAITY'S SINGLE-GAME HIGHS

Tackles: 8, twice, last at South Carolina, Sept 16, 2017 (6-2) Tackles for loss: 1.0, three times, last vs. Georgia Tech, Dec 31, 2016 (1-3) Pass breakups: 2, twice, last vs. South Carolina, Sept 24, 2016 Interceptions: 1, four times, last at South Carolina, Sept 16, 2017 Forced Fumble: 1, vs. EKU, Sept. 10, 2017



7

DREW

BARKER

QUARTERBACK

6-3 • 222 • Junior-2L Burlington, Ky. (Conner)

2017 - Junior

- Saw his first game action vs. EKU
- Missed the final nine games of 2016 with a back injury
- Had surgery in November of 2016

Personal

 Graduated in May of 2017 with a degree in integrated strategic communication and is currently working on a master's degree in public financial management at the Martin School of Public Administration

BA	BARKER'S CAREER STATISTICS											
Year	G-GS	Comp.	Att.	Int.	Pct.	Yds.	TD	Long				
2015	5-2	35	70	2	50.0	364	1	42				
2016	3-3	18	36	5	50.0	334	4	72				
2017	1-0	1	2	0	50.0	5	0	0				
Totals	9-5	54	108	7	50.0	703	5	72				

BARKER'S 2017 GAME-BY-GAME

Opponent	Comp AttInt.	Yds.	TD	Long	Rush	Yards	TD
vs. EKU	2-1-0	5	0	5	2	-15	0
Totals	2-1-0	5	0	5	2	-15	0

BARKER'S SINGLE-GAME HIGHS

Pass attempts: 29, Charlotte, Nov 21, 2015 Pass completions: 16, Charlotte, Nov 21, 2015 Pass yards: 323, Southern Miss, Sept 3, 2016 Pass Tbs: 4, Southern Miss, Sept 3, 2016 Had intercepted: 3, at Florida, Sept 10, 2016 Long pass: 72, Southern Miss, Sept 3, 2016 Total offense plays: 35, Charlotte, Nov 21, 2015 (6 rush,29 pass) Total offense yards: 318, Southern Miss, Sept 3, 2016 (-5 rush,323 pass) All-purpose yards: 26, at Vanderbilt, Nov 14, 2015 Rushing Touchdowns: 1, Louisville, Nov 28, 2015 Rush attempts: 12, Louisville, Nov 24, 2015 Rush yards: 26, at Vanderbilt, Nov 14, 2015 Long rush: 17, at Vanderbilt, Nov 14, 2015



QUINTON BOHANNA

95

DEFENSIVE LINEMAN

6-4 • 320 • Freshman-HS Cordova, Tenn. (Cord<u>ova)</u>

2017 - Freshman

- One of seven true freshmen to see action in the season opener at Southern Miss
- Recorded two tackles in his first collegiate action at Southern Miss
- Athlon Sports Preseason SEC All-Freshman Third Team

Personal

- Major is undecided
- One thing most people don't know is that he is also a good basketball player

BOHANNA'S 2017 GAME-BY-GAME

Opponent	Tackles	Sacks	TFL-Y	FC	QBH	Int.
at Southern Miss	2	0-0	0-0	0	0	0
vs. EKU	0	0-0	0-0	0	0	0
Totals	2	0-0	0.0-0	0	0	0

BOHANNA'S SINGLE-GAME HIGHS

Tackles: 2, at Southern Miss, Sept 2, 2017 (0-2)



BLAKE BONE

6-5 • 213 • Senior-3L Woodruff, S.C. (Woodruff)

2017 - Senior

- Caught a 14-yard touchdown pass in the first quarter vs. Florida, his fourth career touchdown reception and his first since 2015
- Had a career-high 93 yards receiving on three catches vs. EKU ... His 93 yards exceeded his season total of 82 yards last season

BONE'S CAREER STATISTICS

Year	Pos.	G-GS	Rec.	Yds.	Avg.	TD	Long
2014	WR	11-0	14	194	13.9	2	36
2015	WR	11-1	20	210	10.5	1	40
2016	WR	11-0	5	82	16.4	0	37
2017	WR	4-0	5	116	23.2	1	43

Totals	37-1	44 602	13.7	4	43
BONE'S a	2017 G	АМЕ-ВҮ	-GAME		
Opponent	Rec	. Yds.	TD	L	ong
at Southern Miss	0	0	0		0
vs. EKU	3	93	0		43
at South Carolina	1	9	0		9
vs. Florida	1	14	1		14

116

1

JORDAN

BONNER

LINEBACKER

43

BONE'S SINGLE-GAME HIGHS

5

Totals

Receptions: 7, Eastern Kentucky, Oct 3, 2015 Receiving yards: 93, Eastern Kentucky, Sept 9, 2017 (3 receptions) Receiving TDs: 1, four times, last vs Florida, Sept 23, 2017 Long reception: 43, vs. Eastern Kentucky, Sept 9, 2017 All-purpose yards: 93, Eastern Kentucky, Sept 9, 2017



6-5 • 222 • Junior-1L Lyndhurst, Ohio (Brush/ Northeastern Oklahoma A&M)

2017 - Junior

- Charted two tackles at Southern Miss
- SEC First-year Academic Honor Roll (2016-17)

Personal

- Has a son, Joel Bonner
- Major is community and leadership development
- Participated in a one-week service/educational trip with teammates C.J. Conrad and Denzil Ware to the Dominican Republic in May of 2017 where he interacted with residents of impoverished communities, visited an orphanage, constructed park benches in a sugar cane village, distributed food to the hungry and visited a nursing home and a daycare for special needs children

BONNER'S CAREER STATISTICS

Year	Pos.	G-GS	Tackles	TFL-Yds.	Sacks-Yds.	FR	QBH	PBU
2016	LB	11-0	10	1.0-3	0-0	0	0	0
2017	LB	4-0	4	0-0	0-0	0	0	0
Totals		14-0	14	1.0-3	0-0	0	0	0

BONNER'S 2017 GAME-BY-GAME

Opponent	Tackles	Sacks	TFL-Y	FC	QBH	Int.
at Southern Miss	2	0-0	0-0	0	0	0
vs. EKU	1	0-0	0-0	0	0	0
at South Carolina	1	0-0	0-0	0	0	0
vs. Florida	0	0-0	0-0	0	0	0
Totals	4	0-0	0.0-0	0	0	0

BONNER'S SINGLE-GAME HIGHS

Tackles: 4, Austin Peay, Nov 19, 2016 (4-0) Tackles for loss: 1.0, Austin Peay, Nov 19, 2016 (1.0-3)



2017 WILDCATS

1



WIDE RECEIVER

6-1 • 190 • Freshman-HS Youngstown, Ohio (Warren Harding)

2017 - Freshman

- Played quarterback in high school
- Ranked one of the top 100 players in the 2017 class by ESPN and Scout
- Ended his senior season throwing for 1,366 yards, rushing for 2,277 yards and accounting for 57 total TDs

Personal

H.

- Name is pronounced "Bowden (BO-den)"
- Has a son, Lynn Bowden III

BOWDEN'S 2017 GAME-BY-GAME									
Opponent	Att.	Yds.	TD	Rec.	Yds.	TD	KR	Yds	TD
at Southern Miss	0	0	0	0	0	0	0	0	0
vs. EKU	0	0	0	0	0	0	2	51	0
at South Carolina	3	10	0	0	0	0	1	16	0
vs. Florida	2	13	0	0	0	0	0	0	0
Totals	5	23	0	0	0	0	3	67	0

BOWDEN'S SINGLE-GAME HIGHS

Rush attempts: 3, at South Carolina, Sept 16, 2017 Rush yards: 13, vs Florida, Sept 23, 2017 (2 carries) Rush TDs: n/a Long rush: 9, vs Florida, Sept 23, 2017 Receiving yards: n/a Long reception: n/a All-purpose yards: 51, vs EKU, Sept 9, 2017 Kick returns: 2, at South Carolina, Sept 16, 2017 Kick return: 16, at South Carolina, Sept 16, 2017 Long kick return: 16, at South Carolina, Sept 16, 2017

KENTUCKY_®

2017 WILDCATS



ELI BROWN

32

LINEBACKER

6-2 • 215 • Sophomore-1L Bowling Green, Ky. (Warren East)

2017 - Sophomore

- Had six tackles, including 1.0 TFL in the win at South Carolina
- · Started the last three games

Personal

· Major is family science

BROWN'S CAREER STATISTICS

Year	Pos.	G-GS	Tackles	TFL-Yds.	Sacks-Yds.	FR	QBH	PBU
2016	LB	12-0	24	0.5-1	0-0	1	0	0
2017	LB	4-3	11	1.0-1	0-0	0	0	2
Totals		16-3	35	1.5-2	0-0	1	0	2

|--|

Opponent	Tackles	Sacks	TFL-Y	FR	QBH	Int.	PBU
at Southern Miss	1	0-0	0-0	0	0	0	1
vs. EKU*	1	0-0	0-0	0	0	0	0
at South Carolina*	6	0-0	1.0-1	0	0	0	0
vs. Florida*	3	0-0	0-0	0	0	0	1
Totals	11	0-0	1.0-1	0	0	0	2

BROWN'S SINGLE-GAME HIGHS

Tackles: 7, at Alabama, Oct 1, 2016 (6-1) Tackles for loss: 1.0, at South Carolina, Sept 16, 2017 (1.0-1) Fumbles recovered: 1, vs. Vanderbilt, Oct 8, 2016 Pass breakups: 1, twice, last vs. Florida, Sept 23, 2017



T.J. CARTER

DEFENSIVE END

6-4 • 280 • Sophomore-1L Mableton, Ga. (Whitefield Academy)

2017 - Sophomore

- Had a pass breakup at South Carolina
- · Recorded two tackles in the season opener at Southern Miss and vs. EKU

Personal

Major is pre-information communications

CARTER'S CAREER STATISTICS

Year	Pos.	G-GS	Tackles	TFL-Yds.	Sacks-Yds.	FC	QBH	PBU
2016	DE	11-0	11	0.5-0	0-0	0	0	1
2017	DE	4-0	4	0-0	0-0	0	1	1
Totals		15-0	15	0.5-0	0-0	0	1	2

CARTER'S 2017 GAME-BY-GAME Opponent Tackles Sacks TFL-Y FC QBH PBU at Southern Miss 0-0 0-0 0 2 0 0 vs. EKU 0-0 0 0 2 0-0 0 1 at South Carolina 0 0-0 0-0 0 0 vs. Florida 0 0-0 0-0 0 1 0

0-0 0.0-0 0

CARTER'S SINGLE-GAME HIGHS

4

Tackles: 3, Austin Peay, Oct 19, 2016 (1-2) Tackles for loss: 0.5, Austin Peay, Oct 19, 2016 (1-2) Pass breakups: 1, twice, last at South Carolina, Sept 16, 2017 Quarterback Hurry: 1, vs. Florida, Sept 23, 2017



LaGrange, Ohio (Keystone)

. John Mackey Award Preseason Watch List

2017 - Junior

Totals

- Leads Kentucky in receiving this season with nine catches for 195 yards ... Averages 21.7 yards per catch
- Caught two passes for 34 yards and a touchdown against Florida
- Has caught a touchdown pass in three of four games this season and has caught a touchdown pass in four of his last seven games
- Has eight career touchdown catches
- First UK player with a receiving TD in each of the • first two games of the season since La'Rod King in 2012
- First UK tight end with a receiving touchdown in consecutive games since Jacob Tamme on Nov. 24 and Dec. 31, 2007
- Preseason All-SEC Third Team (Coaches)

Personal

- Brother, Austin, is a redshirt freshman defensive end (formerly a tight end) at Ohio
- Participated in a one-week service/educational trip with teammates Denzil Ware and Jordan Bonner to the Dominican Republic in May of 2017 where he interacted with residents of impoverished communities, visited an orphanage, constructed park benches in a sugar cane village, distributed food to the hungry and visited a nursing home and a daycare for special needs children
- Major is pre-communications

C	DNRA	D'S CA	REEF	R STA	TISTI	CS	
Year	Pos.	G-GS	Rec.	Yds.	Avg.	TD	Long
2015	TE	12-9	15	149	9.9	1	28
2016	TE	13-11	19	262	13.9	4	72
2017	TE	4-4	9	195	21.7	3	59

606

14.1

72

43

CONRAD'S 2017 GAME-BY-GAME									
Opponent	Rec.	Yds.	TD	Long					
at Southern Miss *	3	97	1	59					
vs. EKU*	2	28	1	23					
at South Carolina*	2	36	0	20					
vs. Florida*	2	34	1	23					
Totals	9	195	3	59					

CONRAD'S SINGLE-GAME HIGHS

Receptions: 6, at Mississippi State, Oct 24, 2015 Receiving yards: 133, New Mexico State, Sept 17, 2016 (5 receptions) Receiving TDs: 3, New Mexico State, Sept 17, 2016 Long reception: 72, New Mexico State, Sept 17, 2016 All-purpose yards: 133, New Mexico State, Sept 17, 2016





DANIEL

LINEBACKER

6-1 • 248 • Sophomore-1L Paintsville, Ky. (Paintsville)

2017 - Sophomore

Had two tackles in the win at South Carolina

Personal

- Major is health promotions with a minor in communications
- Avid fisherman ... Dad, Scott, is a former professional bass fisherman

KA. DANIEL'S CAREER STATISTICS

Year	Pos.	G-GS	Tackles	TFL-Yds.	Sacks-Yds.	FR	QBH	PBU
2016	LB	13-0	19	0-0	0-0	0	0	0
2017	LB	4-0	4	0-0	0-0	0	0	0
Totals		17-0	24	0-0	0-0	0	0	0

KA. DANIEL'S 2017 GAME-BY-GAME									
Opponent	Tackles	Sacks	TFL-Y	FC	QBH	Int.			
at Southern Miss	1	0-0	0-0	0	0	0			
vs. EKU	0	0-0	0-0	0	0	0			
at South Carolina	2	0-0	0-0	0	0	0			
vs. Florida	1	0-0	0-0	0	0	0			
Totals	4	0-0	0-0	0	0	0			

DANIEL'S SINGLE-GAME HIGHS

Tackles: 7, vs. Austin Peay, Nov 19, 2016 (2-5)

29-24

Totals

1



20 KENGERA

DANIEL

DEFENSIVE END

6-5 • 260 • Junior-2L Raleigh, N.C. (Millbrook)

2017 - Junior

• Had a career-best two tackles in the opener at Southern Miss

Personal


- Name is pronounced "ken-JAIR-ah" (jair like hair with a "j" sound)
- Name is combination of his mom and dad's name
- Major is health promotions with a minor in communications

KEN. DANIEL'S CAREER STATISTICS

Year	Pos.	G-GS	Tackles	Sacks-Yds.	TFL-Yds.	FC	FR	PBU
2015	DE	3-0	1	0-0	0.0-0	0	0	0
2016	DE	8-0	3	0-0	0-0	0	0	0
2017	DE	4-0	2	0-0	0-0	0	0	0
Totals		15-0	6	0-0	0-0	0	0	0

KEN. DANIEL'S 2017 GAME-BY-GAME									
Opponent	Tackles	Sacks	TFL-Y	FC	QBH	Int.			
at Southern Miss	2	0	0	0	0	0			
vs. EKU	0	0	0	0	0	0			
at South Carolina	0	0	0	0	0	0			
vs. Florida	0	0	0	0	0	0			
Totals	2	0-0	0-0	0	0	0			

KEN. DANIEL'S SINGLE-GAME HIGHS Tackles: 2, at Southern Miss, Sept 2, 2017 (2-0)





MIKE EDWARDS

SAFETY

6-0 • 200 • Junior-2L Cincinnati, Ohio (Winton Woods)

• Jim Thorpe Preseason Watch List

2017 - Junior

- Third on the team with 24 tackles
- Had a team-high 11 tackles, adding a pass breakup, vs. Florida
- Seven tackles in the win at South Carolina

- Picked off a deflected pass in the first quarter at South Carolina, his second interception of the season and sixth of his career
- Sealed UK's win over EKU with a late interception in the fourth quarter
- Athlon Sports Preseason All-SEC Second Team
- Preseason All-SEC Third Team (Media)
- Preseason All-SEC Third Team (Coaches)
- Recorded four tackles at Southern Miss

Personal

- His nickname is "The Badger"
- Major is family sciences with a minor in criminology

EDWARDS' CAREER STATISTICS

Year	Pos.	G-GS	Tackles	IntYds.	Sacks	TFL-Y	FC	FR	PBU
2015	S	12-5	39	1-20	0-0	2.0-4	1	0	2
2016	S	13-13	100	3-46	0.5-4	5.5-14	0	0	8
2017	S	4-4	24	2-1	0-0	0-0	0	0	1
Totals		29-22	163	6-67	0.5-4	7.5-18	1	0	11

EDWARDS' 2017 GAME-BY-GAME

Opponent	Tackles	Sacks	TFL-Y	FC	PBU	Int.
at Southern Miss *	4	0-0	0-0	0	0	0-0
vs. EKU*	2	0-0	0-0	0	0	1-0
at South Carolina*	7	0-0	0-0	0	0	1-1
vs. Florida*	11	0-0	0-0	0	1	0-0
Totals	24	0-0	0-0	0	1	1-1

EDWARDS' SINGLE-GAME HIGHS

Tackles: 13, vs Georgia, Nov 5, 2016 (4-9) Tackles for Ioss: 1.0, 7x, last vs Georgia Tech, Dec 31, 2016 (2) Fumbles forced: 1, at Vanderbilt, Nov 14, 2015 Pass breakups: 3, New Mexico State, Sept 17, 2016 Touchdowns: 1, Charlotte, Nov 21, 2015 All-purpose yards: 46, Austin Peay, Nov 19, 2016 Interceptions: 2, at Louisville, Nov 26, 2016 Long interception return: 46, Austin Peay, Nov 19, 2016



6-7 • 360 • Senior-3L Elizabethtown, Ky. (John Hardin)

2017 - Senior

• At Southern Miss, recorded four tackles, including a tackle for loss

Personal

Major is communications

2017 WILDCATS



Year	Pos.	G-GS	Tackles	Sacks-Yds.	TFL-Yds.	FC	FR	PBU
2014	DT	12-0	10	0-0	0-0	0	0	2
2015	DT	12-4	23	0-0	0.5-1	0	0	0
2016	DT	12-5	9	0-0	0-0	0	0	0
2017	DT	4-0	7	0-0	1.0-4	0	0	1
Totals		40-9	49	0-0	1.5-5	0	0	3

ELAM'S 2017 GAME-BY-GAME									
Opponent	Tkls.	TFL-Y	Sacks-Y	FC	FR	PBU	QBH		
at Southern Miss	4	1.0-4	0-0	0	0	0	0		
vs. EKU	0	0-0	0-0	0	0	0	0		
at South Carolina	1	0-0	0-0	0	0	1	0		
vs. Florida	2	0-0	0-0	0	0	0	0		
Totals	6	1.0-4	0-0	0	0	1	0		

ELAM'S SINGLE-GAME HIGHS

Tackles: 6, 2x, last vs. UL Lafayette, Sept 5, 2015 Tackles for loss: 1.0, at Southern Miss, Sept 2, 2016 (1.0-4) Pass breakups: 1, 3x, last at South Carolina, Sept 16, 2017





ISAIAH

EPPS

WIDE RECEIVER

6-2 • 185 • Freshman-HS Jenks, Okla. (Jenks)

2017 - Freshman

- One of seven true freshmen to see action in the season opener at Southern Miss
- · Caught a six-yard pass in the second quarter

Personal

H.

- Older brother, Carson, and cousin, Denver Johnson are currently wide receivers at Iowa State
- Major is psychology

EPPS' 2017 GAME-BY-GAME								
Opponent	Rec.	Yds.	TD	Long				
at Southern Miss	1	6	0	6				
vs. EKU	0	0	0	0				
at South Carolina	0	0	0	0				
vs. Florida	0	0	0	0				
Totals	1	6	0	6				

EPPS' SINGLE-GAME HIGHS

Receptions: 1, at Southern Miss, Sept 2, 2017 Receiving yards: 6, at Southern Miss, Sept 2, 2017 (1 reception) Receiving TDs: n/a Long reception: 6, at Southern Miss, Sept 2, 2017

KENTUCKY

27



ELAM

NOSEGUARD

2017 WILDCATS



JORDAN

CORNERBACK

GRIFFIN

6-0 • 186 • Sophomore-1L Riverdale, Ga. (Jonesboro)

2017 - Sophomore

- Charted a season-high three tackles vs. Florida
- Had two tackles and a PBU in the opener at Southern Miss ... Also had two at South Carolina
- SEC First-year Academic Honor Roll (2016-17)

Personal

• Major is pre-integrated strategic communications

GRIFFIN'S CAREER STATISTICS

Year	Pos.	G-GS	Tackles	TFL-Y	IntYds.	PBU	FR	FC	QBH
2016	DB	8-0	6	0-0	0-0	0	0	0	0
2017	DB	4-0	7	0-0	0-0	1	0	0	0
Totals		12-0	13	0-0	0-0	1	0	0	0

GRIFFIN'S 2017 GAME-BY-GAME

Opponent	Tackles	Sacks	TFL-Y	FR	FC	PBU	Int.
at Southern Miss.	2	0-0	0-0	0	0	1	0
vs. EKU	0	0-0	0-0	0	0	0	0
at South Carolina	2	0-0	0-0	0	0	0	0
vs. Florida	3	0-0	0-0	0	0	0	0
Totals	7	0-0	0.0	0	0	1	0

GRIFFIN'S SINGLE-GAME HIGHS

Tackles: 4, Austin Peay, Nov 19, 2016 (2-2) Pass breakups: 1, at Southern Miss, Sept 2, 2017



85

GREG

TIGHT END

6-5 • 245 • Senior-1L Dayton, Ohio (Archishop Alter/ Nebraska)

2017 - Senior

 Saw action in 12 games in 2016, catching six passes for 32 yards

Personal

- Graduated in May of 2017 with a degree in marketing and is currently working on a second degree in communications
- Participated in a one-week service/educational trip to Ethiopia where he interacted with residents of impoverished communities, visited imprisoned men, helped widows, cared for orphans, and helped renovate houses (2016)

HART'S CAREER STATISTICS										
Year	Pos.	G-GS	Rec.	Yds.	Avg.	TD	Long			
2016	TE	12-0	6	32	5.3	0	11			
2017	TE	4-0	1	3	3.0	0	3			
Totals		16-0	7	35	5.0	0	11			

HART'S 2017 GAME-BY-GAME

Opponent	Rec.	Yds.	TD	Long
at Southern Miss	0	0	0	0
vs. EKU	0	0	0	0
at South Carolina	1	3	0	3
vs. Florida	0	0	0	0
Totals	1	3	0	3

HART'S SINGLE-GAME HIGHS

Receptions: 2, vs New Mexico State, Sept 16, 2016 Receiving yards: 16, vs New Mexico State, Sept 16, 2016 (2 rec.) Receiving TDs: n/a

Long reception: 11, vs New Mexico State, Sept 16, 2016



5-11 • 175 • Senior-3L Winter Garden, Fla. (West Orange)

2017 - Senior

- Leads the team in receptions with 12 (161 yards)
 Led the team in receptions last season with 39
- catches for 585 yards and five touchdowns • Also led the team in 2015 with 694 receiving yards,
- collecting 46 catches for two touchdowns
- Has caught a pass in 15 straight games, dating back to last season
- Caught four passes for 56 yards and a touchdown vs. Florida
- Moved up to sixth all-time in career receiving yards, passing Randall Cobb and La'Rod King with 1,711 yards ... Needs 32 more to tie Quentin McCord (1,743) at No. 5 and 41 more to move up two spots and tie Dicky Lyons Jr. (1,752) at No. 4
- Has 10 career touchdown catches
- Has five career 100-yard receiving games

Personal

ŦŁ

- Nickname is "Juice"
- Major is communications

G. JOHNSON'S CAREER STATISTICS G-GS Yds. Year Pos. Rec. Avg. TD Long 2014 WR 271 12.3 60 12-2 22 2 2015 694 39 WR 12-11 46 15.1 2 2016 W/R 13-9 39 585 15.0 5 75 2017 WR 4-4 12 161 13.4 1 30 Totals 41-26 119 1711 14.4 10 75

G. JOHNSON'S 2017 GAME-BY-GAME									
Opponent	Rec.	Yds.	TD	Long					
at Southern Miss *	2	22	0	14					
vs. EKU*	2	42	0	30					
at South Carolina*	4	41	0	14					
vs. Florida*	4	56	1	27					
Totals	12	161	1	30					

G. JOHNSON'S SINGLE-GAME HIGHS

Receptions: 9, Auburn, Oct 15, 2015 Receiving yards: 164, at Louisville, Nov 26, 2016 (5 receptions) Receiving TDs: 2, three times, last at Louisville, Nov 26, 2016 Long reception: 75, at Louisville, Nov 26, 2016 All-purpose yards: 164, at Louisville, Nov 26, 2016



6-3 • 215 • Junior-JC Gary, Ind. (Garden City CC/Gary West Side)

2017 - Junior

- Had a career-high four tackles in the season opener at Southern Miss
- Also had four tackles, one tackle for loss and one pass breakup vs. EKU
- Blocked an extra point by the Colonels, which was the first blocked kick of his UK career

Personal

• Major is community and leadership development

JOHNSON'S 2017 GAME-BY-GAME

Opponent	Tackles	Sacks	TFL-Y	FR	FC	PBU	Int.	Blks
at Southern Miss.	4	0-0	0-0	0	0	0	0	0
vs. EKU	4	0-0	1.0-2	0	0	1	0	1
at South Carolina	2	0-0	0-0	0	0	0	0	0
vs. Florida	0	0-0	0-0	0	0	0	0	0
Totals	10	0-0	1.0-2	0	0	0	0	1

JOHNSON'S SINGLE-GAME HIGHS

Tackles: 4, at Southern Miss, Sept 3, 2017 (4-0) Tackles for loss: 1.5, vs EKU, Sept. 9, 2017 Blocks: 1, vs. EKU, Sept 9, 2017 (extra point)

28 KENTUCKY

2017 FOOTBALL PLAYER BIOS



STEPHEN JOHNSON II

QUARTERBACK

6-2 • 185 • Senior-1L Rancho Cucamonga, Calif. (Los Osos/Grambling/ College of the Desert)

Johnny Unitas Golden Arm Watch List

2017 - Senior

- UK is 10-5 with Johnson as primary QB, including 8-5 as the starter and 2-0 as the team's primary QB in a relief role
- Ranks sixth in the SEC in total offense (224.8), passing yards per game (191.2), and pass efficiency (149.7)
- Has thrown or rushed for a touchdown in seven of the last eight games
- Finished the Florida game 17-for-25 for 196 yards and three touchdowns
- His three TD passes tied a career high and were the most for a UK quarterback against Florida since Andre' Woodson on Oct. 20, 2007 when he had five TDs
- Completed 16 of 25 passes for 169 yards in the win over South Carolina ... Also had 74 yards rushing on seven carries
- First Kentucky quarterback since 1993 to win four of his first six career true road game starts
- First Kentucky quarterback since 1993 to win eight of his first 11 career regular season starts

Personal

- Suffered from Tourette Syndrome until the age of 13
- Major is agricultural economics with a minor in business

S. JOHNSON'S CAREER STATISTICS

Year	G-GS	Rush	Yds	TD	Comp.	Att.	Int.	Pct.	Yds.	TD	Long
2013*	2-0	0	0	0	0	0	0	0	0	0	0
2014*	9-9	40	91	1	59	105	4	56.2	723	6	75
2016	12-9	97	327	3	145	265	6	54.7	2037	13	75
2017	4-4	28	134	2	59	92	1	64.1	765	5	59
at UK	16-12	125	461	5	204	357	7	57.1	2802	18	75
Totals	27-22	165	552	6	263	462	11	56.9	3525	24	75

* at Grambling

S. JOHNSON'S 2017 GAME-BY-GAME Comp. Opponent Yds. TD Long Rush Yards TD Att.-Int. 11-20-0 at Southern Miss* 176 1 14 5 10 1 vs. EKU* 15-22-0 224 1 43 6 53 1 at South Carolina* 16-25-1 169 0 20 7 74 0 vs. Florida* 17-25-1 196 3 27 10 2 0 Totals 59-92-1 765 5 27 28 134 2

S. JOHNSON'S SINGLE-GAME HIGHS

Pass attempts: 34, Georgia Tech, Dec 31, 2016 Pass completions: 19, Georgia Tech, Dec 31, 2016 Pass yards: 338, at Louisville, Nov 26, 2016 Pass TDs: 3, three times, last vs. Florida, Sept 23, 2017 Long pass: 75, at Louisville, Nov 26, 2016 Total offense plays: 48, Georgia Tech, Dec 31, 2016 (14 rush, 34 pass) Total offense yards: 421, at Louisville, Nov 26, 2016 (83 rush, 338 pass) All-purpose yards: 83 at Louisville, Nov 26, 2016 Rushing Touchdowns: 1, four times, last at Southern Miss, Sept 3, 2017 Rush attempts: 14, Georgia Tech, Dec 31, 2016 Rush yards: 83 at Louisville, Nov 26, 2016 (8 carries)

Long rush: 75 at Tennessee, Nov 12, 2016



6-2 • 221 • Junior-2L Youngstown, Ohio (Cardinal Mooney)

Bednarik Award Watch List

Bronko Nagurski Trophy Watch List

2017 - Junior

- Missed the last two games with an injured shoulder
- Had eight tackles with 0.5 tackles for loss, one fumble forced, one pass breakup and one quarterback hurry in the win over EKU
- Forced two fumbles this season
- Athlon Sports Preseason All-SEC First Team
- Athlon Sports Preseason All-America Third Team
- Preseason All-SEC Third Team (Media)
- Preseason All-SEC Second Team (Coaches)
- Southern Pigskin All-SEC Preseason First Team
- Led the team and ranked third in the SEC in tackles per game with 8.4 (109 total) in 2016
- Led the SEC and ranked 16th nationally in solo tackles per game (5.7) in 2016
- Led the team with nine QB hurries in 2016
- Led the team and ranked sixth in the SEC in tackles for loss with 15.5 in 2016

Personal

• Major is community and leadership development

JONES' CAREER STATISTICS

Year	G-GS	Tackles	TFL-Yds.	Sacks-Yds.	PD	FF	FR	QBH
2015	8-0	10	0-0	0-0	0	0	1	0
2016	13-13	109	15.5-65	4.0-35	4	1	0	9
2017	2-1	13	0.5-2	0-0	1	1	0	1
Totals	23-14	132	16.0-67	4.0-35	5	2	1	10

JONES' 2017 GAME-BY-GAME

Opponent	Tkls.	TFL-Y	Sacks-Y	PBU	FF	FR	Int.	QBH
at Southern Miss *	5	0-0	0-0	0	0	0	0	0
vs. EKU	8	0.5-2	0-0	1	1	0	0	1
at South Carolina		(Injury)	DNP					
vs. Florida		(Injury)	DNP					
Totals	13	0.5-2	0-0	1	1	0	0	1

JONES' SINGLE-GAME HIGHS

Tackles: 19, Southern Miss, Sept 3, 2016 (13-6) Sacks: 1.0, four times, last at Louisville, Nov 26, 2016 (12 yards) Tackles for Ioss: 2.5, vs Georgia, Nov 5, 2016 (2.5-9) Fumbles forced: 1, twice, last vs. EKU, Sept 9, 2017 Fumbles recovered: 1, at Vanderbilt, Nov 14, 2015 QB Hurries: 3, at Alabama, Oct 1, 2016





SIHIEM

RUNNING BACK

5-9 • 172 • Junior-2L Colquitt, Ga. (Colquitt County)

2017 - Junior

- Ran for a season-high 64 yards on five carries vs.
 Florida ... Also caught a pass for a career-high 24yard gain
- Last year, King carried the ball just 11 times for 81 yards

Personal

- Name pronounced "sah-HEEM"
- His nickname is "Sifi"
- Major is community and leadership development
- Writes left-handed

KI	KING'S CAREER STATISTICS										
Year	G-GS	Att.	Yds.	Avg.	TD	LG	Rec.	Yds.	Avg.	TD	LG
2015	12-0	11	127	11.5	1	62	4	6	1.5	0	6
2016	13-0	11	81	7.4	1	24	3	14	4.7	0	11
2017	4-0	24	152	6.3	0	30	5	55	11.0	0	24
Totals	28-0	46	360	7.8	2	62	12	75	6.2	0	11

KIN	IG'S KO	R CARE	ER STA	TISTICS	5
Year	KOR	Yds.	Avg.	TD	Long
2015	23	498	21.7	0	48
2016	10	213	21.3	0	27
2017	3	91	30.3	0	46
Totals	36	802	22.3	0	48

KING'S 2017 GAME-BY-GAME									
Opponent	Att.	Yds.	TD	Rec.	Yds.	TD	KR	Yds	TD
at Southern Miss	8	12	0	0	0	0	2	69	0
vs. EKU	9	63	0	3	13	0	1	22	0
at South Carolina	2	15	0	1	18	0	0	0	0
vs. Florida	5	64	0	1	24	0	0	0	0
Totals	24	152	0	5	55	0	3	91	0

KENTUCKY

H.





KING'S SINGLE-GAME HIGHS

Rush attempts: 6, at Tennessee, Nov 12, 2016 Rush yards: 91, vs Charlotte, Nov 21, 2015 (5 carries) Rush TDs: n/a Long rush: 62, vs Charlotte, Nov 21, 2015 Receptions: 3, vs EKU, Sept 9, 2017 Receiving yards: 24, vs Florida, Sept 23, 2017 Long reception: 24, vs Florida, Sept 23, 2017 All-purpose yards: 118, at Louisville, Nov 26, 2016 Kick returns: 6, at Louisville, Nov 26, 2016 Kick return yards: 118, at Louisville, Nov 26, 2016 (6 returns) Long kick return: 48, vs. Missouri, Sept 26, 2015



KORDELL

59

DEFENSIVE TACKLE

6-3 • 293 • Freshman-RS Springfield, Ohio (Springfield)

2017 - Freshman - RS

Had two tackles in the season opener vs. Southern Miss

Personal

Major is undecided

LOONEY'	LOONEY'S 2017 GAME-BY-GAME									
Opponent	Tkls.	TFL-Y	Sacks-Y	PBU	FF	FR	Int.	QBH		
at Southern Miss	2	0-0	0-0	0	0	0	0	0		
vs. EKU			DNP							
at South Carolina	0	0-0	0-0	0	0	0	0	0		
vs. Florida	0	0-0	0-0	0	0	0	0	0		
Totals	2	0-0	0-0	0	0	0	0	0		

LOONEY'S SINGLE-GAME HIGHS

Tackles: 2, at Southern Miss, Sept 2, 2017 (0-2)



COURTNEY LOVE

51

LINEBACKER

뜏

6-2 • 242 • Senior-1L Youngstown, Ohio (Cardinal Mooney/Nebraska)

- Lott IMPACT Trophy Watch List
- Allstate AFCA Good Works Team Watch List

KENTUCKY

Wuerffel Trophy Watch List

30

2017 - Senior

- Second on the team in tackles with 30
- Recorded seven tackles, including a TFL, along with a PBU vs. Florida
- Had six tackles and a PBU in the win at South Carolina
- Tied his career high with nine tackles, one for loss, and also had a fumble recovery in the season opener at Southern Miss
- Started in all 13 games and named a team captain in 12 games last season
- Ranked third on the team in tackles with 76 in 2016

Personal

- Graduated in May of 2017 with a degree in community and leadership development and is currently working on a second degree in communications
- Recently named to the Allstate AFCA Good Works Team, just one of 11 FBS student-athletes on the prestigious team
- Co-representative on UK football's Student-Athlete Advisory Committee (SAAC)

LOVE'S CAREER STATISTICS

Year	Pos.	G-GS	Tackles	TFL-Yds.	Sacks-Yds	QBH	FC	FR	PBU
2014*	LB	12-0	6	1.0-1	0-0	0	0	0	0
2016	LB	13-13	76	1.0-5	1.0-5	2	1	1	1
2017	LB	4-4	30	2.0-3	0.0	0	0	1	2
Totals	at UK	17-17	106	3.0-8	1.0-5	2	1	2	2
All*		29-17	112	4.0-9	1.0-5	2	1	2	3

LOVE'S 20	LOVE'S 2017 GAME-BY-GAME										
Opponent	Tackles	Sacks	TFL-Y	QBH	PBU	FF/FR	Int.				
at Southern Miss *	9	0-0	1.0-1	0	0	0/1	0				
vs. EKU*	8	0-0	0-0	0	0	0	0				
at South Carolina*	6	0-0	0-0	0	1	0	0				
vs. Florida*	7	0-0	1.0-2	0	1	0	0				
Totals	30	0.0-0	2.0-3	0	2	0/1	0				

LOVE'S SINGLE-GAME HIGHS

Tackles: 9, twice, last at Southern Miss, Sept 2, 2017 (4-5) Sacks: 1.0, at Alabama, Oct 1, 2016 Tackles for loss: 1.0. three times, last vs Florida, Sept 23, 2017 (1.0-2) Fumbles Caused: 1, vs Georgia Tech, Dec. 31, 2016 Fumbles recovered: 1, twice, last at Southern Miss, Sept 2, 2017 QB Hurries: 1, twice, last vs Georgia Tech, Dec. 31, 2016 PBU: 1, twice, last vs Florida, Sept 23, 2017



- Lou Groza Award Watch List .
- **Campbell Trophy Award Semifinalist**

2017 - Senior

- Hit two field goals (42 and 50-yarders) in the Florida game, breaking the school record for career field goals made with 58 ... Previous record was 57 by Joey Worley
- Has 292 career points and needs just 13 more to become UK's all-time leading scorer with Lones Seiber (305 in 2006-09)
- Has made 8-of-11 field goals this season, with the only misses coming from 48, 48 and 57 yards
- Owns the school record with 11 straight made FGs
- Has hit 42 consecutive PATs, dating back to 2016
- Scored all of UK's points in the second half at South Carolina with his trio of field goals, keeping the Gamecocks at bay
- Named SEC Special Teams Player of the Week and earned one of three "Stars of the Week from the Lou Groza Award for his play at USC
- Made a pair of potentially touchdown-saving tackles on long kickoff returns vs. EKU
- Athlon Sports Preseason All-SEC Fourth Team • Preseason All-SEC Third Team (Coaches)

Personal

• Graduated in May of 2017 with a degree in finance and is currently working on a master's degree in business administration at UK's Gatton College of **Business and Economics**

MacGINNIS' CAREER STATISTICS								
Year	FGM/FGA	PAT	Points	Long FG	тв			
2014	21-27	41-41	104	54	25			
2015	13-17	22-23	61	48	14			
2016	16-19	44-45	92	51	24			
2017	8-11	11-11	35	50	8			
Totals	58-74	118-120	292	54	71			

Ma	cGIN	NIS' F	IELD	GOALS	BYD	ISTA	NCE
Year	1-19	20-29	30-39	40-49	50+	Total	Long
2014	0-0	4-5	9-10	5-7	3-5	21-27	54
2015	0-0	5-5	4-5	4-6	0-1	13-17	48
2016	0-0	3-4	8-9	4-5	1-1	16-19	51
2017	0-0	2-2	2-2	3-5	1-2	8-11	50
Totals	0-0	14-16	23-26	16-23	5-9	58-74	54

MacGINNIS' SINGLE-GAME HIGHS

Points scored: 16, at Louisville, Nov 29, 2014 Kick PATs: 8, twice, last vs. New Mexico State, Sept 17, 2016 Points by kicking: 16, at Louisville, Nov 29, 2014 Field goals made: 4, twice, last vs. Mississippi State, Oct 22, 2016 Field goal attempts: 5, vs. Mississippi State, Oct 22, 2016 Longest field goal: 54, at Tennessee, Nov 15, 2014** Kickoffs: 10, twice, last vs. New Mexico State, Sept 17, 2016 Touchbacks: 7 vs. UT Martin, 2014 Consecutive FG made: 11** ** denotes school record

2017 FOOTBALL PLAYER BIOS



ADRIAN

MIDDLETON

DEFENSIVE TACKLE

6-3 • 275 • Junior-2L Bowling Green, Ky. (South Warren)

2017 - Senior

- Had five tackles in the opener vs. Southern Miss
- Played in all 13 games in 2016, earning a starting nod in the final 12 games of the season

Personal

Major is media arts and studies with a minor in digital media and design

МІ	MIDDLETON'S CAREER STATISTICS									
Year	Pos.	G-GS	Tackles	TFL-Yds.	Sacks-Yds.	FC	FR	PBU		
2015	DT	4-0	8	0-0	0-0	0	0	0		
2016	DT	13-12	35	5.5-13	0-0	0	0	0		
2017	DT	4-4	7	0-0	0-0	0	0	0		
Totals	DT	21-16	50	5.5-13	0-0	0	0	0		

MIDDLET	ON'S	5 2 0 1	.7 GAI	4E-I	3Y-	GA	ME	
Opponent	Tkls.	TFL-Y	Sacks-Y	PBU	FF	FR	Int.	QBH
at Southern Miss *	5	0-0	0-0	0	0	0	0	0
vs. EKU*	0	0-0	0-0	0	0	0	0	0
at South Carolina*	2	0-0	0-0	0	0	0	0	0
vs. Florida*	0	0-0	0-0	0	0	0	0	0
Totals	7	0-0	0-0	0	0	0	0	0

MIDDLETON'S SINGLE-GAME HIGHS

Tackles: 6, at Louisville, Nov 26, 2016 (3-3) Tackles for loss: 1.5, at Tennessee, Nov 12, 2016





PANTON **KICKER/PUNTER**

6-4 • 230 • Senior-TR Melbourne, Australia (Melbourne Grammar School/Columbia)

2017 - Senior

- Averaging 41.5 yards per punt on the season which ranks 10th in the SEC
- Averaged 44.5 yards per punt with one inside the 20-yard line in the win over South Carolina
- Averaged 42 yards per punt, including five inside the 20-yard line, two of which were downed at

the one-yard line at Southern Miss in the season opener

Transferred to Kentucky after playing two seasons at Columbia University in New York City

Personal

- Was a member of Columbia's heavyweight rowing program and Sigma Chi Fraternity
- Experienced Australian Rules Football player Graduated with a degree in psychology from
- Columbia in 2017 and is currently working on a master's degree in business administration at UK's Gatton College of Business and Economics

PANTON'S CAREER STATISTICS

Year	G	Punts	Yds.	Avg.	TBs	FC	Inside 20	Long	50+
2015*	9	19	667	35.1	1	9	12	54	33
2016*	10	42	1,073	40.5	4	13	29	70	29
2017	4	22	914	41.5	2	5	9	54	3
at UK	4	22	914	41.5	2	5	9	54	3
Totals*	23	83	2654	32.0	7	27	50	70	65

PANTON'S 2017 GAME-BY-GAME

Opponent	Punts	Yds.	Avg.	Long	Inside 20
at Southern Miss*	9	378	42.0	50	5
vs. EKU*	4	155	38.8	47	0
at South Carolina *	4	178	44.5	54	1
vs. Florida*	5	203	40.6	53	2
Totals	17	711	41.8	54	6

PANTON'S SINGLE-GAME HIGHS

Punts: 9, at Southern Miss, Sept 2, 2017 Single-game Avg: 44.5, at South Carolina, Sept 16, 2017 Long: 54, at South Carolina, Sept 16, 2017



6-3 • 270 • Freshman-HS Olney, Md. (Our Lady of Good Counsel)

JOSHUA

2017 - Freshman

- One of seven true freshmen to see action in the season opener
- Had a tackle for a 3-yard loss in the win at Southern Miss
- Athlon Sports Preseason SEC All-Freshman Third Team

Personal

- Older brother, Travaughn, was a linebacker for the Wildcats from 2011-14
- Major is undecided

2017 WILDCATS

PASCHAL	'5 2(017 (iAME-	BY-	GA	ME		
Opponent	Tkls.	TFL-Y	Sacks-Y	PBU	FF	FR	Int.	QBH
at Southern Miss	1	1.0-3	0-0	0	0	0	0	0
vs. EKU	0	0-0	0-0	0	0	0	0	0
at South Carolina	1	0.5-2	0.5-2	0	0	0	0	0
vs. Florida	1	0-0	0-0	0	0	0	0	0
Totals	2	15.5	0.5.2	0	0	0	0	0





NAQUEZ PRINGLE

DEFENSIVE TACKLE

6-3 • 320 • Senior-1L Georgetown, S.C. (Carvers Bay/Itawamba CC)

2017 - Senior

- Starting nose guard
- Started in five games in 2016
- · Had three tackles, including one for loss vs. EKU
- · Posted two tackles at South Carolina

Personal

• Major is community leadership and development

PR	PRINGLE'S CAREER STATISTICS										
Year	Pos.	G-GS	Tackles	Sacks-Yds.	TFL-Yds.	FC	FR	PBU			
2016	NG	12-5	39	1.0-6	2.0-7	0	0	0			
2017	NG	4-4	7	0-0	0.5-1	0	0	0			
Totals		16-9	45	1.0-6	2.5-8	0	0	0			

PRINGLE'S 2017 GAME-BY-GAME										
Opponent	Tkls.	TFL-Y	Sacks-Y	PBU	FF	FR	Int.	QBH		
at Southern Miss *	1	0-0	0-0	0	0	0	0	0		
vs. EKU*	3	0.5-1	0-0	0	0	0	0	0		
at South Carolina*	2	0-0	0-0	0	0	0	0	0		
vs. Florida*	1	0-0	0-0	0	0	0	0	0		
Totals	7	0.5-1	0-0	0	0	0	0	0		

PRINGLE'S SINGLE-GAME HIGHS

Tackles: 6, vs. Georgia Tech, Dec. 31, 2016 (4-2) Sacks: 0.5, twice, last at Louisville, Nov. 26, 2016 (1.0-5) Tackles for loss: 1.0, at Florida, Sept `19, 2016 (1.0-1

KENTUCKY

H.

2017 WILDCATS



KENDALL RANDOLPH

CORNERBACK

6-0 • 183 • Senior-3L Tallahassee, Fla. (Lincoln)

2017 - Senior

- Had four tackles in the season opener vs. Southern Miss and at South Carolina
- Earned first career start vs. EKU

Personal

• Major is communications

RANDOLPH'S CAREER STATISTICS

Year	Pos.	G-GS	Tackles	TFL-Yds	IntYds.	PBU	FR	FC	QBH
2014	СВ	12-0	16	2.0-5	0-0	1	1	1	3
2015	CB	9-0	11	0.5-6	0-0	1	1	0	0
2016	CB	11-0	15	1.0-3	0-0	0	0	0	0
2017	СВ	4-2	11	1.0-1	0-0	0	0	0	0
Totals		36-2	53	4.5-15	0-0	2	2	1	3

RANDOLPH'S 2017 GAME-BY-GAME

Opponent	Tkls.	TFL-Yds.	Sacks	PBU	FR	FF	QBH
at Southern Miss	4	0-0	0-0	0	0	0	0
vs. EKU*	1	0-0	0-0	0	0	0	0
at South Carolina	4	0-0	0-0	0	0	0	0
vs. Florida*	2	1.0-1	0-0	0	0	0	0
Totals	11	1.0-1	0-0	0	0	0	0

RANDOLPH'S SINGLE-GAME HIGHS

Tackles: 5, New Mexico State, Sept 17, 2016 (1-4) Sacks: 1.0, Mississippi State, Oct 25, 2014 (1-0) Tackles for loss: 1.0, 4x, last vs Florida, Sept 23, 2017 (1-1) Fumbles forced: 1, UT Martin, Aug 30, 2014 Fumbles recovered: 1, twice, last at Georgia, Nov 7, 2015 Pass breakups: 1, twice, last at Vanderbilt, Nov 14, 2015





6-3 • 214 • Sophomore-1L

Greer, S.C. (Byrnes)

2017 - Sophomore

- Recorded a career-high three catches for 21 yards vs. Florida
- · Caught two passes for 29 yards in the win at South Carolina

- Had two catches for 10 yards in the win over EKU
- Personal Name pronounced "TAY-vin"
- · Major is community leadership and development

RICHARDSON'S CAREER STATISTICS

			-			-	
Year	Pos.	G-GS	Rec.	Yds.	Avg.	TD	Long
2016	WR	13-5	9	160	17.8	0	41
2017	WR	4-1	8	65	8.1	0	17
Totals		17-6	17	225	13.1	0	41

RICHARDSON'S 2017 GAME-BY-GAME

Opponent	Rec.	Yds.	TD	Long
at Southern Miss	1	5	0	5
vs. EKU	2	10	0	14
at South Carolina	2	29	0	17
vs. Florida*	3	21	0	12
Totals	8	65	0	17

RICHARDSON'S SINGLE-GAME HIGHS

Receptions: 3, vs. Florida, Sept 23, 2017 Receiving yards: 74, Southern Miss, Sept 3, 2016 (2 receptions) Long reception: 41, Southern Miss, Sept 3, 2016 All-purpose yards: 74, Southern Miss, Sept 3, 2016



6-2 • 187 • Freshman-RS Lexington, Ky. (Henry Clay)

2017 - Freshman-RS

• Had two tackles in the season opener and vs. EKU

Personal

• Major is pre-integrated strategic communications

ROBINSON'S 2017 GAME-BY-GAME

Opponent	Tkls.	TFL-Yds.	Sacks	PBU	FR	FF	QBH
at Southern Miss	2	0-0	0-0	0	0	0	0
vs. EKU	2	0-0	0-0	0	0	0	0
at South Carolina	1	0-0	0-0	0	0	0	0
vs. Florida	0	0-0	0-0	0	0	0	0
Totals	5	0-0	0-0	0	0	0	0



10

ASIM "A.J."

ROSE

RUNNING BACK

6-1 • 200 • Freshman-RS Cleveland, Ohio (Garfield Heights)

2017 - RS Freshman

- Was hampered by an ankle injury in fall camp
- Recorded his first carry in the EKU game

ROSE'S 2017 GAME-BY-GAME												
Opponent	Att.	Yds.	TD	Long	Rec.	Yds.	TD	Long				
at Southern Miss	0	0	0	0	0	0	0	0				
vs. EKU	1	2	0	0	0	0	0	0				
at South Carolina	0	0	0	0	0	0	0	0				
vs. Florida				DNP								
Totals	1	2	0	0	0	0	0	0				



19

KAYAUNE

ROSS

WIDE RECEIVER

6-6 • 225 • Senior-SQ West Chester, Ohio (Lakota West/Phoenix College)

2016 - Junior

- Caught a career-long 21-yard pass vs. Florida • Had two catches for 14 yards in the win at South
- Carolina
- Dean's List (Spring 2017)
- SEC First-year Academic Honor Roll (2016-17)

Personal

- Pronounced KAY-waun
- Major is community and leadership development

RO	ROSS' CAREER STATISTICS											
Year	Pos.	G-GS	Rec.	Yds.	Avg.	TD	Long					
2016	WR	6-0	2	10	5.0	1	9					
2017	WR	4-4	4	43	10.8	0	21					
Totals		10-4	6	53	8.8	1	21					

ROSS' 2017 GAME-BY-GAME											
Opponent	Rec.	Yds.	TD	Long							
at Southern Miss*	1	8	0	8							
vs. EKU*	0	0	0	0							
at South Carolina*	2	14	0	8							

ROSS' 2017 GAME-BY-GAME											
vs. Florida*	1	21	0	21							
Totals	4	43	0	21							

ROSS' SINGLE-GAME HIGHS

Receptions: 2, at South Carolina, Sept 16, 2017 Receiving yards: 21, vs Florida, Sept 23, 2017 (1 reception) Receiving TDs: 1, Southern Miss, Sept 3, 2016 Long reception: 21, vs Florida, Sept 23, 2017 All-purpose yards: 21, vs Florida, Sept 23, 2017





RUNNING BACK

5-11 • 223 • Sophomore-1L Westerville, Ohio (Westerville Central)

- Maxwell Award Watch List
- Doak Walker Award Watch List

2017 - Sophomore

- In just 17 career games has 1,422 rushing yards which already ranks him 22nd all-time in program history ... Needs 26 yards to move up to No. 21 with Bobby Cravens (1,488 from 1956-58) and 62 to jump two spots to No. 20 with Mike Fanuzzi (1,484 from 1971-74)
- Leads Kentucky in rushing this season with 85 carries for 331 yards and three touchdowns
- Ranks seventh in the SEC in rushing ypg (82.8)
- Has seven career 100-yard rushing games
- Rushed 14 times for 59 yards vs. Florida
- A workhorse running back who ran for 102 yards and two touchdowns in the win at South Carolina
- First Wildcat to have two rushing TDs in the first half of an SEC road game since Anthony White vs. LSU in 1998
- First Wildcat to have two rushing TDs in an SEC opener since Curtis Pulley vs. Florida in 2005
- First Wildcat to have two rushing TDs in an SEC road opener since Al Baker at Ole Miss in 1990
- Rushed a game-high 19 times for a game-high 103 yards vs. EKU, including 16 rushes for 100 yards and a touchdown in the second half
- Also led the rushing attack against Southern Miss with 20 carries for 67 yards
- Set six UK freshman records in 2016, including most rushing TDs in a game (4), most rushing yards by a freshman (1,091), most rushing TDs by a freshman (13), most total TDs by a freshman (13), most 100-yard rushing games (5) and most rushing yards by a freshman in a single game (192)
- Athon Sports Preseason All-SEC Third Team
- Preseason All-SEC Third Team (Coaches)

Personal

Major is pre-media arts studies

SNELL'S CAREER STATISTICS

Year	G-GS	Att.	Yds.	Avg.	TD	LG	Rec.	Yds.	Avg.	TD	LG
2016	13-1	186	1,091	5.9	13	48	2	39	19.5	0	28
2017	4-4	85	331	3.9	3	25	5	40	8.0	0	22
Totals	17-5	271	1,422	5.2	16	48	7	79	11.3	0	28

SNELL'S 2017 GAME-BY-GAME

Opponent	Att.	Yds.	TD	Long	Rec.	Yds.	TD	Long
at Southern Miss*	20	67	0	10	1	13	0	13
vs. EKU*	19	105	1	25	2	5	0	4
at South Carolina*	32	102	2	12	0	0	0	0
vs. Florida*	14	59	0	12	2	22	0	22
Totals	85	331	3	25	5	40	0	22

SNELL'S SINGLE-GAME HIGHS

Rush attempts: 38, at Missouri, Oct 29, 2016 Rush vards: 192, at Missouri, Oct 29, 2016 (38 carries) Rush TDs: 4, vs New Mexico State, Sept 17, 2016 Long rush: 48, vs Austin Peay, Nov 21, 2016 Receptions: 1, four times, last vs Florida, Sept 23, 2017 Receiving vards: 28. at Louisville, Nov 26, 2016 Long reception: 28, at Louisville, Nov 26, 2016 Total offense yards: 192, at Missouri, Oct 29, 2016 (192 rush, 0 pass) All-purpose yards: 192, at Missouri, Oct 29, 2016 (192 rush, 0 pass) Kick returns: 2, Tennessee, Nov 12, 2016 Kick return yards: 35, Tennessee, Nov 12, 2016 (2 returns) Long kick return: 32, South Carolina, Sept 24, 2016



91 CALVIN TAYLOR JR.

DEFENSIVE END

6-9 • 305 • Sophomore-SQ Augusta, Ga. (Augusta Christian)

2017 - Sophomore

Recorded a career-high four tackles in the win over Southern Miss

Personal

• Major is agricultural economics

TAYLOR'S CAREER STATISTICS

Year	Pos.	G-GS	Tackles	Sacks-Yds.	TFL-Yds.	FC	FR	PBU
2016	DE	4-0	1	0-0	0-0	0	0	0
2017	DE	2-0	4	0-0	0-0	0	0	0
Totals		6-0	4	0-0	0-0	0	0	0

TAYLOR'S 2017 GAME-BY-GAME

Opponent	Tkls.	TFL-Y	Sacks-Y	PBU	FF	FR	Int.	QBH
at Southern Miss	4	0	0	0	0	0	0	0
vs. EKU	0	0	0	0	0	0	0	0
at South Carolina			DNP					
vs. Florida			DNP					
Totals	4	0	0	0	0	0	0	0

TAYLOR'S SINGLE-GAME HIGHS

Tackles: 4, at Southern Miss, Sept 2, 2017 (1-3)



5-11 • 205 • Freshman-HS Miami, Fla. (Charles W. Flanagan)

- One of seven true freshmen to see action in the
- Had one catch for four yards vs. Southern Miss
- · Graduated a semester early and enrolled at Kentucky in January of 2017

Personal

- Name is pronounced "cle-VAN"
- · Major is pre-integrated strategic communications

THOMAS' a	THOMAS' 2017 GAME-BY-GAME											
Opponent	Rec.	Yds.	TD	Long								
at Southern Miss	1	4	0	4								
vs. EKU	0	0	0	0								
at South Carolina	0	0	0	0								
vs. Florida	0	0	0	0								
Totals	1	4	0	4								



88

CHARLES

WALKER

WIDE RECEIVER

5-11 • 203 • Senior-3L Louisville, Ky. (St. Xavier)

2017 - Senior

- Recorded a career-high four catches for 28 yards vs. Florida
- Was excellent on special teams, charting 87 yards on three punts, including a 57-yard return
- Racked up a career-best 115 all-purpose yards vs. the Gators
- Two catches for 13 yards in the win over South Carolina
- · Former walk-on who earned a scholarship during the 2016 preseason camp

KENTUCKY

- Two-time SEC Academic Honor Roll member
- Dean's List (Spring 2016, Fall 2016)



2017 WILDCATS

Personal

His nickname is "Chuck"

Major is finance and marketing

C. WALKER'S CAREER STATISTICS

Year	G-GS	Rec.	Yds.	Avg.	TD	LG	PR	Yds.	Avg.	TD	LG
2014	12-0	1	4	4.0	0	4	0	0	0	0	0
2015	12-1	5	61	12.2	0	20	3	22	7.3	0	11
2016	13-0	4	34	8.5	0	12	15	117	7.8	1	65
2017	4-2	9	100	11.1	0	27	4	86	21.5	0	52
Totals	41-3	19	199	10.5	0	27	22	225	10.2	1	65

C. WALK	ER'	s 20	017	GA	ME	-BY	GAN	1E	
Opponent	Rec.	Yds.	TD	LG	PR	Yds.	Avg.	TD	LG
at Southern Miss*	1	21	0	21	0	0	0	0	0
vs. EKU*	2	38	0	27	1	-1	-1.0	0	0
at South Carolina	2	13	0	9	0	0	0	0	0
vs. Florida	4	28	0	14	3	87	29.0	0	52
Totals	9	100	0	27	4	86	21.5	0	52

C. WALKER'S SINGLE-GAME HIGHS

Receptions: 4, vs Florida, Sept 23, 2017 Receiving yards: 28, vs Florida, Sept 23, 2017 (4 receptions) Long reception: 28, vs Florida, Sept 23, 2017 All-purpose yards: 115, 28, vs Florida, Sept 23, 2017 Punt returns: 5, New Mexico State, Sept 17, 2016 Punt return yards: 101, New Mexico State, Sept 17, 2016 Long punt return: 65, New Mexico State, Sept 17, 2016 Tackles: 3, at Georgia, Nov 7, 2015 (2-1)



MARCUS WALKER

16

SAFETY

6-1 • 212 • Sophomore-1L Lake Wales, Fla. (Lake Wales)

2017 - Sophomore

• Had one tackle in the opener vs. Southern Miss

Personal

Major is communications

M. WALKER'S CAREER STATISTICS

Year	Pos.	G-GS	Tackles	TFL-Yds.	Sacks-Yds.	FC	FR	PBU
2016	S	9-0	12	0.0	0.0	0	0	0
2017	S	4-0	1	0-0	0-0	0	0	0
Totals		13-0	13	0.0	0.0	0	0	0

M. WALKE	R'S a	2017 0	iAME-B	Y-(5A	ME	
Opponent	Tkls.	TFL-Yds.	Sacks-Yds.	FC	FR	Int.	QBH
at Southern Miss	1	0.0	0.0	0	0	0	0
vs. EKU	0	0.0	0.0	0	0	0	0
at South Carolina	0	0-0	0-0	0	0	0	0
vs. Florida	0	0	0-0	0	0	0	0
Totals	1	0.0-0	0.0	0	0	0	0

KENTUCKY

ŦŁ



Tackles: 7, Austin Peay, Nov 19, 2016 (3-4)

2017 - Junior Has started in 27 of 29 career games played

M. WALKER'S SINGLE-GAME HIGHS

35

DENZIL WARE

· Charted a season-high seven tackles, including a TFL for four vards vs. Florida

6-2 • 245 • Junior-2L

Opp, Ala. (Senior)

- Totaled four tackles, including one-half quarterback sack, and a pass breakup in Kentucky's 23-13 win at South Carolina
- Named SEC Defensive Lineman of the Week in Week 1 after finishing with two tackles, a tackle for loss, a sack, a forced fumble and two fumble recoveries vs. Southern Miss
- Late in the third guarter, Darius West made a jolting tackle that caused a fumble, which Ware scooped and scored from 20 yards out
- Marked his first collegiate touchdown but his second collegiate score ... Also had a fumble return for a 2-point defensive PAT at South Carolina in 2015
- Athlon Sports Preseason All-SEC Third Team
- Preseason All-SEC Second Team (Media)
- Preseason All-SEC Second Team (Coaches)

Personal

- Major is community and leadership development
- Participated in a one-week service/educational trip with teammates Jordan Bonner and C.J. Conrad to the Dominican Republic in May of 2017 where he interacted with residents of impoverished communities, visited an orphanage, constructed park benches in a sugar cane village, distributed

WARE'S CAREER STATISTICS

Year	Pos.	G-GS	Tkls	TFL-Yds.	Sacks-Yds.	FC	FR	PBU	QBH
2015	DE/LB	12-11	39	5.5-13	1.0-4	1	1	0	2
2016	DE/LB	13-13	70	12.0-75	5.5-61	0	0	0	5
2017	DE/LB	4-3	13	2.5-15	1.5-11	1	2-20	1	0
Totals		29-27	122	20.0-103	8.0-76	2	3-20	1	7

WARE'S 2017 GAME-BY-GAME

Opponent	Tkls.	TFL-Yds.	Sacks-Yds.	FC	FR	Int.	PBU	QBH
at USM *	2	1.0-10	1.0-10	1	2	0	0	0
vs. EKU	0	0-0	0-0	0	0	0	0	0
at USC*	4	0.5-1	0.5-1	0	0	0	1	0
vs. Florida*	7	1.0-4	0-0	0	0	0	0	0
Totals	13	2.5-15	1.5-11	1	2	0	1	0

WARE'S SINGLE-GAME HIGHS

Tackles: 9, twice, last vs Georgia Tech, Dec 31, 2016 Sacks: 2.0, South Carolina, Sept 24, 2016 Tackles for loss: 2.5, twice, last at Tennessee, Nov 12, 2016 Fumbles forced: 1, Florida, Sept 19, 2015 Fumbles recovered: 2, at Southern Miss, Sept 2, 2017 (20 yds)





JAMAR WATSON

LINEBACKER

6-3 • 240 • Freshman-RS Forestville, Md. (Bishop McNamara)

2017 - Freshman-RS

SEC First-year Academic Honor Roll (2016-17)

Personal

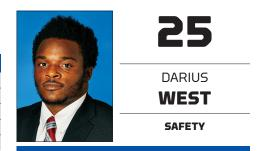
- His nickname is "Boogie"
- · Major is sociology with a minor in criminology
- One thing most people don't know about him is
- that he is great tap dancer

WATSON'S 2017 GAME-BY-GAME

Opponent	Tkls.	TFL-Yds.	Sacks-Yds.	FC	FR	Int.	PBU	QBH
at Southern Miss	0	0.0	0.0	0	0	0	0	0
vs. EKU	0	0.0	0.0	0	0	0	0	0
at South Carolina	1	0.0	00	0	0	0	0	0
vs. Florida	0	0	0	0	0	0	1	0
Totals	1	0.0-0	0.0	0	0	0	1	0

WATSON'S SINGLE-GAME HIGHS

Tackles: 1, at South Carolina, Sept 16, 2017 (0-1) PBU: 1 vs. Florida, Sept 23, 2017



6-0 • 210 • Junior-2L Lima, Ohio (Central Catholic)

2017 - Junior

- Made his first career interception in the third quarter and returned it 21 yards vs. Florida
- · Finished the Florid game with eight tackles
- Had six tackles in the win at South Carolina
- Led the Wildcats in tackles with a career-high 11 stops vs. FKU
- In addition to causing a fumble at Southern Miss, he also made seven tackles, including one for loss

Personal

- Has a son, Keon J. WestMajoring in community and leadership
- development

WE	WEST'S CAREER STATISTICS									
Year	Pos.	G-GS	Tackles	TFL-Y	IntYds.	PBU	FR	FC		
2015	S	10-0	17	0	0-0	0	0	0		
2016	S				DNP					
2017	S	4-3	32	1.5-6	1-21	0	0	1		
Totals		14-3	49	1.5-6	1-21	0	0	1		

WEST'S 2017 GAME-BY-GAME

Opponent	Tackles	Sacks	TFL-Y	FC	PBU	Int.	QBH
at Southern Miss *	7	0-0	1.5-6	1	0	0	0
vs. EKU	11	0-0	0-0	0	0	0	0
at South Carolina*	6	0-0	0-0	0	0	0	0
vs. Florida*	8	0-0	0-0	0	0	1	0
Totals	32	0-0	1.5-6	1	0	1	0

WEST'S SINGLE-GAME HIGHS

Tackles: 11, vs. EKU, Sept 9, 2017

Tackles for loss: 1.5, twice, last at Southern Miss, Sept 2, 2017 Fumbles forced: 1, at Southern Miss, Sept 2, 2017 Interceptions: 1, vs Florida, Sept 23, 2017 Long interception return: 21, vs. Florida, Sept 23, 2017



CHRIS

21

WESTRY



6-4 • 195 • Junior-2L Orange Park, Fla. (Oakleaf)

2017 - Junior

- Has started all 29 games of his career at Kentucky
- Posted four tackles vs. EKU and at South Carolina
- Had two tackles in the opener vs. Southern Miss, along with one forced fumble
- Has three career interceptions

Personal

 Major is pre-media arts studies with a minor in digital media and design

WESTRY'S CAREER STATISTICS Year Pos. G-GS Tackles Int.-Yds. TFL PBU FR FC QBH 2015 CB 12-12 36 2-3 1.5-9 8 0 0 1 2016 CB 13-13 43 1-0 0.5-1 3 1 0 0

Totals		29-29	91	3-3	2.0-10	12	1	1	1
2017	CB	4-4	12	0-0	0-0	1	0	1	0
2016	CB	13-13	43	1-0	0.5-1	3	1	0	0

WESTRY'S 2017 GAME-BY-GAME

Opponent	Tackles	Sacks	TFL-Y	FC/FR	PBU	Int.	QBH
at Southern Miss *	2	0-0	0-0	1/0	0	0	0
vs. EKU*	4	0-0	0-0	0/0	0	0	0
at South Carolina*	4	0-0	0-0	0/0	1	0	0
vs. Florida*	2	0-0	0-0	0/0	0	0	0
Totals	12	0-0	0.0	1/0	1	0	0

WESTRY'S SINGLE-GAME HIGHS

Interceptions: 1, three times, last vs Austin Peay, Nov 19, 2016 Long interception return: 3, at South Carolina, Sept 12, 2015 Tackles: 7, vs. Mississippi State, Oct 22, 2016 Sacks: 1.0, at South Carolina, Sept 12, 2015 (1-0) Tackles for Ioss: 1.0, at South Carolina, Sept 12, 2015 (1-0) Pass breakups: 2, twice, last vs New Mexico State, Sept 17, 2016 Forced fumble: 1, at Southern Miss, Sept 2, 2017

35

KENTUCKY



2017 DEPTH CHART (9/25)

	FENSE	Netes
Lef: 67	t Tackle Landon Young, 6-7, 305, So-1L	Notes
66	Naasir Watkins, 6-5, 300, Fr-HS	True freshman
l of	t Guard	
<u>Lei</u> 71	Logan Stenberg, 6-6, 318, So-1L	Only lineman to start at same
_		position in all four games
79	Luke Fortner, 6-6, 305, Fr-RS	
Cen		
65	Bunchy Stallings, 6-3, 315, Jr-1L	Started in eight games at right guard in 2016
or 68 52	Nick Haynes, 6-3, 300, Sr-3L Drake Jackson, 6-2, 290, Fr-RS	Started at left guard in 2016
	ht Guard	
68	Nick Haynes, 6-3, 300, Sr-3L	Started at left guard in 2016
or 65 77	Bunchy Stallings, 6-3, 315, Jr-1L Mason Wolfe, 6-6, 310, So-Sq	
	ht Tackle	
73	Kyle Meadows, 6-5, 300, Sr-3L	
	George Asafo-Adjei, 6-5, 315, Jr-2L	
	ht End	
87	C.J. Conrad, 6-5, 245, Jr-2L	9 catches for 195 and 3 scores in '17
85	Greg Hart, 6-5, 245, Sr-1L	
Wid	e Receiver (X)	
19	Kayaune Ross, 6-6, 225, Sr-Sq	4 rec. for 43 yards in '17
or 6	Blake Bone, 6-5, 213, Sr-3L	5 rec. for 116 yards and 1 TD in '17
Wid	e Receiver (Y)	
88	Charles Walker, 5-11, 203, Sr-3L	3rd-leading receiver; 9 rec. for 100
18	Clevan Thomas Ir. 5, 11, 205, Er. US	yards in '17; True freshman
10	Clevan Thomas Jr., 5-11, 205, Fr-HS	nue nesimidii
	e Receiver (F)	
9	Garrett Johnson, 5-11, 175, Sr-3L	119 career rec. for 1,711 yards; 6th c UK's all-time receiving yards list
1	Lynn Bowden Jr., 6-1, 190, Fr-HS	True freshman
_		
	e Receiver (Z)	
<u>11</u> 91	Tavin Richardson, 6-3, 214, So-1L	8 rec. for 65 yards in '17
81 or 82	Isaiah Epps, 6-2, 185, Fr-HS 9 Josh Ali, 6-0, 180, Fr-HS	True freshman True freshman
	Irterback	
15	Stephen Johnson, QB, 6-2, 185, Sr-1L	Has an 8-5 record as a starter; 59-92 for 765 yards and 5 TDs in '17
7	Drew Barker, 6-3, 225, Jr-2L	Missed the final nine games in '16
		with a back injury that required
		off-season surgery; Comp. 18 of 36 for 334 yards and four TDs prior
		ioi 554 yaius aliu iour i DS prior
	ning Back	
26	Benny Snell Jr., 5-11, 223, So-1L	Leading rusher with 331 yds and 3
22	Sihiem King, 5-9, 172, Jr-2L	TDs; Two 100-yard rushing games in '17 Ran for a season-high 64 yards on
		five carries vs. Florida
SP	ECIALISTS	
Kick	(er	
99	Austin MacGinnis, 5-10, 185, Sr-3L	Set the school record for career FGs made with 58; Has hit 8 of 11 FGs in '17; Needs 22 points to become UK' all-time leading scorer
95	Miles Butler, 5-9, 171, Jr-1L	מווינווול ובמטווא גנטופו
<u>Pun</u> 93		Averaging 41 Ende services 11
44	Matt Panton, 6-4, 230, SrTR	Averaging. 41.5 yds per punt with
55		

		9 inside 20, 3 punts 50+ yards
80	Grant McKinniss, 6-1, 210, So-1L	Avg. 39.2 yds per punt in 2016, 10 inside 20, 4 punts over 50+ yards
Lor	ng Snapper	,,,,,,,,,,,,,,,,,,,,,,,,,,,,,,,,,,,,,,,
42	Tristan Yeomans, PS, 6-2, 190, Jr-1L	
53	Blake Best, FG, PAT, 6-1, 246, So-1L	
	nt Return	
88	Charles Walker, 5-11, 203, Sr-3L	Avgeraging 21.5 yds per return in '17
1	Lynn Bowden Jr., 6-1, 190, Fr-HS	True freshman
	koff Return	
22	Sihiem King, 5-9, 172, Jr-2L	Averaging 30.3 yds per return in '17
1	Lynn Bowden Jr., 6-1, 190, Fr-HS	True freshman
	der	
42	Tristan Yeomans, PS, 6-2, 190, Jr-1L	
86	Grant McKinniss, 6-1, 210, So-1L	
DE	EFENSE	
C+r	ongside Linebacker	
<u>30</u> 41	Josh Allen, 6-5, 230, Jr-2L	23 tkls, 5.0 TFL, 4.0 sacks, 3 QBH, 1 FF,
		1 PBU in '17
47	Jordan Bonner, 6-5, 222, Jr-1L	4 tackles in '17
	fensive Tackle	
99	Adrian Middleton, 6-3, 275, Jr-2L	7 tackles in '17
59	Kordell Looney, 6-3, 293, Fr-RS	2 tackles in opener
	se Guard	
77 69	Naquez Pringle, 6-3, 320, Sr-1L Matt Elam, 6-7, 360, Sr-3L	7 tackles, 0.5 TFL in '17 7 tackles, 1.0 TFL, 1 PBU in '17
		, ackes, 1.0 m2, 1100 m 17
ve 1 90	f ensive End T.J. Carter, 6-4, 280, So-1L	4 tackles in '17
20	Kengera Daniel, 6-5, 260, Jr-2L	2 tackles in '17
20	Kengera Damer, 0 3, 200, 31 22	
	fensive End/ Outside Lineba	
35	Denzil Ware, 6-2, 245, Jr-2L	13 tkls, 2.5 TFL, 1.5 sacks, 1 FF, 2 FR for 20 yds and a TD in '17
4	Josh Paschal, 6-3, 270, Fr-HS	True freshman; 3 tkls, 1.5 TFL, 0.5
		sacks in '17
Nic	kelback	
5	Kendall Randolph, 6-0, 183, Sr-3L	11 tackles in '17
or 7	Mike Edwards, 6-0, 200, Jr-2L	3rd-leading tackler; 24 tkls, 2 INTs in '17
Mid	ldle Linebacker	
51	Courtney Love, 6-2, 242, Sr-1L	2nd-leading tackler; 23 tkls, 2.0 TFL, 2 PBL
	Kash Daniel, 6-1, 235, So-1L	4 tackles in '17
or 3:	1 Jamar "Boogie" Watson, 6-3, 240, Fr	-RS
	akside Linebacker	
32	Eli Brown, 6-2, 215, So-1L	11 tackles, 1.0 TFL, 2 PBU in '17
31	Jamar "Boogie" Watson, 6-3, 240, Fr	-KS
	nerback	
8	Derrick Baity, 6-3, 186, Jr-2L	22 tackles, 0.5 TFL, 1 FR, 1 INT in '17
6	Lonnie Johnson, 6-3, 203, Jr-JC	Enrolled in January; 10 tkls, 1.0 TFL, 1 PBU, 1 blked kick in '17
C ~~~	morback	
<u>Cor</u> 21	r nerback Chris Westry, 6-4, 195, So-1L	12 tackles, 1 PBU, 1 FF in '17
3	Jordan Griffin, 6-0, 186, So-1L	7 tackles, 1 PBU in '17
Str	ong Safety	
7	Mike Edwards, 6-0, 200, Jr-2L	3rd-leading tackler; 24 tkls, 2 INTs in '17
5	Kendall Randolph, 6-0, 183, Sr-3L	11 tackles, 1.0 TFL in '17
<u>Fre</u>	e Safety	
25	Darius West, 6-0, 210, Jr-2L	Team's leading tackler with 32; 1.5
9	Davonte Robinson, 6-2, 187, Fr-RS	TFL, 1 INT, 1 FF in '17
5	Davonite Noomsoll, 0-2, 107, FI-KS	5 tkls in '17



2017 GAME REVIEWS

KENTUCKY 24, SOUTHERN MISS 17 SEPT. 2, 2017 • HATTIESBURG, MISS. M.M. ROBERTS STADIUM (22,761)



Stephen Johnson threw for 176 yards and a touchdown and Kentucky's defense recovered two crucial fumbles in the second half to lead the Wildcats over Southern Mississippi 24-17.

Kentucky was clinging to a 17-10 lead in the third quarter when Darius West slammed his helmet into Southern Miss quarterback Kwadra Griggs' arm, forcing a fumble that Denzil Ware scooped up and ran 20 yards for the touchdown.

Then with the Wildcats leading 24-17 in the fourth quarter, the Kentucky defense killed another South-ern Miss drive when Chris Westry forced a fumble that was recovered by Courtney Love at midfield. It wasn't a great day for the Kentucky offense, but

coach Mark Stoops refused to do too much complaining. "It was a thing of beauty to me," Stoops said. "I know a lot of people are going to have their own opin-

ions. but I loved it."

Kentucky's offense had some success during the first half over the middle of the field on two pass plays from Johnson to tight end C.J. Conrad. The second completion was a 23-yard touchdown that put the Wildcats ahead 14-3 midway through the second quarter.

Johnson completed 11 of 20 passes and had no interceptions. Benny Snell led

the Wildcats with 67 yards rushing. "As a whole team, we can fight for 60 minutes," Johnson said. "If the offense isn't doing too well or the special teams isn't doing well, the defense can pick us up, which they did today." The Southern Miss offense improved significantly in the second half when

Griggs replaced Keon Howard at quarterback. Griggs hit Korey Robertson for two touchdowns -- one in the third quarter and another in the fourth. The second pulled the Golden Eagles within 24-17 with 12:42 remaining.

Griggs finished with 222 yards passing and two touchdowns, all in the second half

Scoring Summary

UK USM	0	14	10	0	-	24
USM	0	3	7	7	-	17

2nd

14:54 UK - Stephen Johnson 8 yd run (A. MacGinnis kick), 3-14 1:16 7 - 0

08:21 USM - SHAUNFIELD, P. 22 yd field goal, 14-82 6:29 7 - 3 07:01 UK - C.J. Conrad 23 yd pass from Stephen Johnson (A. MacGinnis kick), 3-37 1:09 14 - 3

3rd

10:40 USM - ROBERTSON, K. 42 yd pass from GRIGGS, Kwadra (SHAUNFIELD, P. kick), 6-85 2:12 14 - 10

02:03 ÜK - A. MacGinnis 41 yd field goal, 7-31 3:27 17 - 10

00:49 UK - Denzil Ware 20 yd fumble recovery (A. MacGinnis kick) 24 - 10

4th 12:42 USM - ROBERTSON, K. 26 yd pass from GRIGGS, Kwadra (SHAUNFIELD, P. kick), 11-75 3:07 24 - 17

Team Statistics	UK	USM
First Downs	12	19
Rush Att./Net Rush	35/78	38/55
Passing C/A/I	11/20/0	22/40/0
Offensive Plays	55	78
Total Offense	254	364
Fumbles/Lost	1/1	4/3
Penalties/Yards	8/60	8/69
Punts/Average	9/42.0	6/34.5
Punts/Average	9/42.0	6/34.5
Third-Down Conv.	3 of 13	4 of 17
Time of Possession	29:01	30:59

Individual Statistics

Rushing (Att.-Yd.-TD) USM – Smith 16-37, Howard 10-18, Daniels 3-3, Adams 1-2, Bourgeois 1- (-1), Griggs 7-(-4)

UK – Snell 20-67, King 8-12, S. Johnson 5-10-1

Passing (COMP-ATT-INT-YARDS-TD) USM – Griggs 15-26-0-222-2, Howard 7-14-0-87-0 UK – Johnson 11-20-0-176-1

Receiving (REC-YARDS-TD)

USM – Smith 9-78, Robertson 7-111-2, Watkins 4-103-0, Jones 2-17 UK – Conrad 3-97-1, G. Johnson 2-22, C. Walker 1-21, Snell 1-13, Ross 1-8, Epps 1-6, Richardson 1-5, Thomas 1-4

Tackles

USM - Moore 8, Boothe 7 UK - Love 9, West 6, Allen 5, Jones 5, Middleton 5 **KENTUCKY 27, EASTERN KENTUCKY 16** SEPT. 9, 2017 • LEXINGTON, KY. KROGER FIELD (54.868)

> Kentucky's upside while digging out of yet another double-digit hole against Eastern Kentucky was having time to get things right.

> The Cats took nothing for granted though, and rallied with an urgency that helped them finish better than they started and remain unbeaten despite their flaws.

> "We could've done much better at the beginning of the game, but we picked it up eventually," said quarterback Stephen Johnson, who played perhaps the most critical role in the Wildcats' 27-16 win over the FCS Colonels on Saturday after trailing 13-3 in the second quarter.

> Nearly two years after rallying late to eventually beat EKU 34-27 in overtime, Johnson and Kentucky (2-0) certainly had their work cut for them overcoming ineffective play on both sides of the ball. Johnson threw a 23-yard touchdown pass to C.J.

Conrad for Kentucky's first touchdown before spinning and tip-toeing along the right sideline for the final TD in the fourth quarter. In between was Benny Snell, Jr.'s 25-yard TD run late in the third for a 17-16 lead, a play set up by Johnson's 43-yard completion to Blake Bone.

Johnson - who was briefly replaced by Drew Barker in the second quarter in what he and coach Mark Stoops said was a planned substitution -- finished 15 of 22 passing for 224 yards and rushed for 48 yards. He improved to 10-4 as Kentucky's QB and 8-4 as the starter.

Snell returned from bruising his ribs early on to rush for 103 yards on 19 carries, a big improvement from his 67-yard debut last week at Southern Miss.

Kentucky's defense meanwhile stalled the Colonels (0-2) with two second-half takeaways, the last of which was Mike Edwards' interception of Tim Boyle with 4:13 remaining that shut the door.

The Wildcats outgained EKU 436-318 in their home opener and scored the game's final 17 points. Most important, they showed signs of the team that's expected to build on last year's bowl appearance.

It was better late than never, which coach Mark Stoops will take. "We're 2-0. That feels very good," the coach said. "The nice thing is that we know, and our players know, there are a lot of things we need to improve on. And they'll do that. We'll get better."

Scoring Summary						
EKU	7	6	3	0	-	16
UK	3	7	7	10	-	27

10:31 UK - A. MacGinnis 39 yd field goal, 9-49 4:29 0 - 3 10:31 UK - A. MacGinnis 39 yd field goal, 9-49 4:29 U - 3

06:22 EKU - MARKUSH, Ryan 7 yd pass from BOYLE, Tim (WILLIAMS, Lucas kick), 9-75 4:09 7 - 3

<u>2nd</u> 05:44 EKU - SCOTT, LJ 7 yd run (WILLIAMS, Lucas kick blockd), 12-66 6:39 13 - 3 01:28 UK - C.J. Conrad 23 yd pass from Stephen Johnson (A. MacGinnis kick), 5-75 0:58 13 - 10

3rd

04:08 EKU - WILLIAMS, Lucas 31 yd field goal, 11-64 3:43 16 - 10 02:57 UK - Benny Snell 25 yd run (A. MacGinnis kick), 3-75 1:11 16 - 17 4th

EKU	UK
17	22
20/62	39/207
31/43/1	16/24/0
63	63
318	436
1/1	0/0
11/90	6/60
5/41.0	4/38.8
6 of 14	6 of 13
28:32	31:28
	17 20/62 31/43/1 63 318 1/1 11/90 5/41.0 6 of 14

Individual Statistics

Rushing (Att.-Yd.-TD) EKU - Scott 9-40, Lewis 4-23, Booth 2-4, McCleskey 1-2, Boyle 4-(-7) UK – Snell 19-103, King 9-61, S. Johnson 6-48, G. Johnson 1-11, A.J. Rose 1-2

Passing (COMP-ATT-INT-YARDS-TD)

EKU – Boyle 24-35-1-202-1, Scott 7-8-0-54-0

UK - Johnson 15-22-0-224-1, Barker 1-2-0-5-0

Receiving (REC-YARDS-TD)

EKU – Markush 10-98-1, Creamer 8-82, McCleskey 4-31, Paul 3-6, Scott 2-20, Carter 2-6, Schmerber 1-5, Cabrera 1-(-2)

UK - Bone 3-93, King 3-13, G. Johnson 2-42, Walker 2-38, Conrad 2-28-1, Richardson 2-10, Snell 2-5

Tackles

EKU - Grace 15, Canady 13 UK - West 11, Allen 8, Baity 8, Jones 8, Love 8





KENTUCKY 23, SOUTH CAROLINA 13 SEPT. 16, 2017 • COLUMBIA, S.C. WILLIAMS-BRICE STADIUM (82,493)



Benny Snell, Jr. rushed for two touchdowns and Kentucky's defense held off South Carolina to win its fourth straight over the Gamecocks, 23-13.

Snell, who's status was in doubt earlier in the week due to bruised ribs, rushed for scores of 5 and 1 yard in leading the Wildcats to their first 3-0 start since 2010. Two years ago, Kentucky snapped a 22-game SEC road losing streak at South Carolina. This time, the Wildcats left no doubt about who

was the better team in this one.

It did not start that way, though. South Carolina electrified a sold-out stadium with a 68-yard TD catch by receiver Deebo Samuel on the opening play, then got an interception and a fumble from the Wildcats' first two drives. But Kentucky's defense held the Gamecocks to one touchdown after that.

Kentucky coach Mark Stoops was proud of his players for absorbing South Car-olina fast start and punching back. "Everybody wants to panic because you got to look pretty all the time," he said. "Winning is what matters." Snell and offense took over with two long, first-half scoring drives for a 14-6

lead. Snell ended a 13-play series with two long, inst han sconing unces for a 14-o play sequence with his second touchdown. "This says we've got a little bit of dog in us, I guess," quarterback Stephen John-son said. "Everybody wants to do well on this team. We know what we can do." Kentucky made the critical plays when it needed. Facing fourth-and-goal from the Willow to the fourth or ports.

the Wildcats 1 in the fourth quarter, Gamecock tailback Rico Dowdle was stopped cold by linebacker Jamar Watson and cornerback Derrick Baity. Then when the Gamecocks closed it to 20-13 on OrTre Smith's 9-yard touch-

down grab with 6:26 left, Kentucky quarterback Stephen Johnson scrambled on third down for a 54-yard run that led to Austin MacGinnis' third field goal with two minutes left that sealed the win.

Snell finished with 102 yards on 32 carries.

Samuel had five catches for 122 yards and his sixth touchdown of the season. But he left the game in the third quarter with a broken leg and Gamecocks coach Will Muschamp said he'll miss the rest of the season.

Scoring Summary

Scoring Summary						
UK	7	7	3	6	-	23
USC	6	0	0	7	-	13

14:47 SC - Deebo Samuel 68 yd pass from Jake Bentley (A. Woznick kick failed), 1-68 0:13 0 - 6

01:05 UK - Benny Snell 5 yd run (A. MacGinnis kick), 13-75 6:33 7 - 6

<u>2nd</u> 08:37 UK - Benny Snell 1 yd run (A. MacGinnis kick), 11-67 5:32 14 - 6

<u>3rd</u> 05:25 UK - A. MacGinnis 27 yd field goal, 12-42 5:29 17 - 6

<u>4th</u>

08:59 UK - A. MacGinnis 44 yd field goal, 6-49 3:23 20 - 6 06:26 SC - OrTre Smith 9 yd pass from Jake Bentley (Parker White kick), 7-77 2.33 20 - 13

02:07 UK - A. MacGinnis 21 yd field goal, 9-77 4:19 23 - 13

UK	USC
20	14
47/219	20/61
16/26/1	24/37/2
73	57
353	358
1/1	0-0
4/10	7/45
4/44.5	3/40.7
4/44.5	3/40.7
9 of 16	3 of 12
36:49	23:11
	20 47/219 16/26/1 73 353 1/1 4/10 4/44.5 9 of 16

Individual Statistics

Rushing (Att.-Yd.-TD) USC – Dowlde 8-23, Bentley 7-19, Turner 5-12 UK - Snell 32-102-2, S. Johnson 7-74, 2-15, Bowden 3-10, Team 3-(-17)

Passing (COMP-ATT-INT-YARDS-TD) USC – Bently 24-36-2-304-2

UK – Johnson 16-25-1-169-0, Snell 0-1-0-0-0

Receiving (REC-YARDS-TD)

USC – Samuel 5-122-1, Edwards 5-57, Hurst 4-39, Dowdle 3-25, Williams 2-7, Smith 1-25, Smith 1-9, Davis 1-9, Turner 1-6, Terrell 1-5 UK – G. Johnson 4-41, Conrad 2-36, Richardson 2-29, Ross 2-14, Walker 2-13,

King 1-18, Bone 1-9, Rigg 1-6, Hart 1-3

Tackles

USC - Brunscon 10, Moore 7, Wonnum 7, Lammons 7

UK - Baity 8, Edwards 7, West 6, Brown 6, Love 6

UF - Reece 8, Washington 6, Bryan 6 UK - Edwards 11, Allen 8, West 8, Love 7, Ware 7

FLORIDA 28, KENTUCKY 27

SEPT. 23, 2017 • LEXINGTON, KY. KROGER FIELD (62.945)

Kentucky dropped its first game of the year, falling to Florida 28-27 at Kroger Field. The Wildcats had a chance to win on the game's final play, but Austin MacGinnis came up just short on a 57-yard field goal attempt as time expired. After the teams traded punts to start the game, Kontuchu rat the coreire attrad on its corend drive

The Wildcats had a chance to take the lead into the locker room right before the half, but MacGinnis' 48-yard field goal glanced off the right upright with 16 seconds remaining, and the score remained 14-14 at the break. Florida received the second-half kickoff, but went three-and-out, as the Wildcat defense forced a punt. Kentucky took over on its own 38 and went 62 yards in just four plays. And when Johnson hit tight end C.J. Conrad with a 23-yard scoring pass, the Cats grabbed a 21-14 advantage. Kentucky extended its lead later in the quarter on a 42-yard MacGinnis field goal, giving the Wildcats a 24-14 lead with 5:51 left in the third quarter. In the fourth, MacGinnis added to the lead with a season-long 50-yard strike, giving Kentucky a 27-14 lead with 11:33 left in the game. It was MacGinnis' 58th career field goal, breaking the Kentucky record of 57 previously held by Joe Worley. But Florida was not done. The Gators took the ensuing kickoff and marched 80 yards in seven plays, keyed by a Toney end around pass to Cleveland for 50 yards.

yards in seven plays, keyed by a Toney end around pass to Cleveland for 50 yards. Brandon Powell finished the drive with a six-yard rush out of the wildcat formation to cut Kentucky's lead to 27-21 with 7:58 left in the game.

After a Kentucky put, the Gators mounted what turned out to be the game-winning drive. Florida assembled a 13-play, 58-yard drive that ended with a Luke Del Rio five-yard scoring pass to Freddie Swain. Eddie Pineiro nailed the extra point to give Florida a 28-27 lead with just 43 seconds remaining. UK was able to drive the ball into Florida territory on its final possession of the game.

And with three seconds left, MacGinnis' attempt came up just short, ending the game.

Scoring Summary

UF	0	14	0	14	-	28
UK	7	7	10	3		27
1ct						

05:06 UK - B. Bone 14 yd pass from S. Johnson (A. MacGinnis kick), 8-75 4:39 2nd 14:16 UF - Toney,K. 36 yd run (Pineiro,E. kick), 4-58 1:02 07:24 UK - G. Johnson 9 yd pass from S. Johnson (MacGinnis kick), 2-10 0:39 03:16 UF - Cleveland,T. 45 yd pass from Franks,F. (Pineiro,E. kick), 8-75 4:08

[™] 12:11 UK - C.J. Conrad 23 yd pass from S. Johnson (MacGinnis kick), 4-62 1:48 05:54 UK - A. MacGinnis 42 yd field goal, 8-41 4:51

4th UK - A. MacGinnis 50 yd field goal, 5-16 1:52 07:58 UF - Powell,B. 6 yd run (Pineiro,E. kick), 7-80 3:29 00:43 UF - Swain,F. 5 yd pass from Del Rio,L. (Pineiro,E. kick), 13-58 5:48

Team Statistics	UF	UK
First Downs	20	21
Rush Att./Net Rush	36/186	32/120
Passing C/A/I	17/27/1	18/27/0
Offensive Plays	63	59
Total Offense	395	340
Fumbles/Lost	0/0	0-0
Penalties/Yards	8/72	7/55
Punts/Average	5/52.2	5/40.6
Third-Down Conv.	5 of 14	1 of 10
Time of Possession	30:05	29:55

Individual Statistics

Rushing (Att.-Yd.-TD) UF – Davis 21-93, Toney, 2-39, Perine 5-27, Thompson 3-14, Powell 2-10 UK – King 5-64, Snell 14-59, Bowden, 2-13

Passing (COMP-ATT-INT-YARDS-TD) UF – Del Rio 9-14-1-74-1; Franks 7-12-0-1, Toney 1-1-0-0 UK – S. Johnson 17-25-0-3; Bowden 1-1-0-24-0

Receiving (REC-YARDS-TD) UF - Cleveland 4-110-1, Toney 4-35, Powell 3-24, Goolsby 2-18, Davis 1-11 UK – G. Johnson 4-56-1, C. Walker 4-28, Richardson 3-21, Conrad 2-34-1, Snell 2-22, King 1-24, Ross 1-21, Bone 1-14-1

Tackles

After the teams traded punts to start the game, Kentucky got the scoring started on its second drive. The Wildcats marched 75 yards in eight plays, culmi-nating with a 14-yard touchdown pass from Johnson to Blake Bone. MacGinnis nailed the point after to give Kentucky a 7-0 lead. The Wildcats took that lead into the second quar-ter, but that's when Florida scored its first points. The Gators went 58 yards in just four plays, with Kadarius Toney rushing 36 yards for a touchdown to tie the score at 7-7 with 14:16 left in the second quarter. UK regained the lead later in the second quarter. UK regained the lead later in the second quarter. He vidicats had a chance to take the lead into the locker room right before the half, but MacGinnis' 48-yard field goal glanced off the right upright with 16



2017 GAME-BY-GAME STARTERS

OFFENSIVE STARTERS

Southern Miss Eastern Kentucky South Carolina Florida	TE/WR Conrad Conrad Conrad Conrad	<u>LT</u> Meadows Young Young Young	LG Stenberg Stenberg Stenberg Stenberg	<u>C</u> Stallings Haynes Stallings Stallings	<u>RG</u> Haynes Asafo-Adjei Haynes Haynes	<u>RT</u> Asafo-Adjei Meadows Meadows Meadows	<u>WR</u> Ross Ross Ross Ross	<u>WR/TE</u> Walker Walker Hart Richardson	<u>WR</u> G. Johnson G. Johnson G. Johnson G. Johnson	<u>RB</u> Snell Snell Snell	<u>QB</u> S. Johnson S. Johnson S. Johnson S. Johnson
DEFENSIVE STAR	TERS										
	<u>DE</u>	<u>DE/NICK</u>	<u>NG</u>	DT	<u>SLB</u>	<u>WLB</u>	MLB	<u>CB</u>	<u>SS</u>	<u>FS</u>	<u>CB</u>
Southern Miss	Carter	Ware	Pringle	Middleton	Allen	Jones	Love	Baity	Edwards	West	Westry
Eastern Kentucky	Carter	Randolph	Pringle	Middleton	Allen	E. Brown	Love	Baity	Edwards	D. Robinson	Westry
South Carolina	Carter	Ware	Pringle	Middleton	Allen	E. Brown	Love	Baity	Edwards	West	Westry
Florida	Carter	Randolph	Pringle	Middleton	Allen	E. Brown	Love	Baity	Edwards	West	Westry

2017 Game-by-Game Stats

Game	Score	First Downs	Time of Poss.	Rushing (No-Yds-TD)	Passing (Cmp-Att-Int-Yds-TD	Total Offense) (Plays-Yds-TD)	3rd Down Conv.	Fumbles-Lost
KENTUCKY	24	12	29:01	35-78-1	11-20-0-176-1	55-254-2	3-of-13	1-1
at Southern Miss	17	19	30:59	38-55-0	22-40-0-309-2	78-364-2	4-of-17	4-3
KENTUCKY	26	22	31:28	39-207-2	16-24-0-229-1	63-436-3	6-of-13	0-0
vs. EKU	17	17	28:32	20-62-1	31-43-1-256-1	63-318-2	6-of-14	1-1
KENTUCKY	23	20	36:49	47-184-2	16-26-1-169-0	73-353-2	9-of-16	1-1
at S. Carolina	13	14	23:11	20-54-0	24-37-2-304-2	57-358-2	3-of-12	0-0
KENTUCKY	27	21	29:55	32-120-0	18-27-0-220-3	59-340-3	1-of-10	0-0
vs. Florida	28	20	30:05	36-186-2	17-27-1-209-2	63-395-4	5-of-14	0-0

KENTUCKY vs. E. Michigan

KENTUCKY

vs. Missouri

KENTUCKY at Miss. St.

KENTUCKY

vs. Tennessee

KENTUCKY vs. Ole Miss

KENTUCKY

at Vandy

KENTUCKY at Georgia

KENTUCKY

vs. Louisville

	GAME-BY-GAME RUSHING									
(No-Yds-TD)	Barker	Bowden	Johnson	King	Rose	Snell				
at Southern Miss	DNP	0-0-0	5-10-1	8-12-0	0-0-0	20-67-0				
vs. EKU	2-(-15)-0	0-0-0	6-48-1	9-61-0	1-2-0	19-103-1				
at South Carolina	DNP	3-10-0	7-74-0	2-15-0	0-0-0	32-103-2				
vs. Florida	DNP	2-13-0	10-2-0	5-64-0	0-0-0	14-59-0				
vs. E. Michigan										
vs. Missouri										
at Miss. State										
vs. Tennessee										
vs. Ole Miss										
at Vanderbilt										
at Georgia										
vs. Louisville										

GAME-BY-GAME RECEIVING												
(Rec-Yds-TD)	Bone	Bowden	Conrad	Epps	Hart	G.Johnson	King	T.Richardson	Ross	Snell	Thomas	Walker
at Southern Miss	0-0-0	0-0-0	3-97-1	1-6-0	0-0-0	2-22-0	0-0-0	1-5-0	1-8-0	1-13-0	1-4-0	1-21-0
vs. EKU	3-93-0	0-0-0	2-28-1	0-0-0	0-0-0	2-42-0	3-13-0	2-10-0	0-0-0	2-5-0	0-0-0	2-38-0
at South Carolina	1-9-0	0-0-0	2-36-0	0-0-0	1-3-0	4-41-0	1-18-0	2-29-0	2-14-0	0-0-0	0-0-0	2-13-0
vs. Florida	1-14-0	0-0-0	2-34-1	0-0-0	0-0-0	4-56-1	1-24-0	0-0-0	1-21-0	2-22-0	0-0-0	4-28-0
vs. E. Michigan												
vs. Missouri												
at Miss. State												
vs. Tennessee												
vs. Ole Miss												
at Vanderbilt												
at Georgia												
vs. Louisville												

2017 Game-by-Game Stats



GAM	IE-BY-GAME PASS	ING	GAME-BY-GAME PU	INTING	GAME-BY-GAME FIELD GOALS			
(Cmp-Att-Int-Yds-TD)	Barker	Johnson	(No-Yds-Avg-LG-In20)	Panton	FG Made (Miss)	MacGinnis		
vs. Southern Miss	DNP	11-20-0-176-1	at Southern Miss	9-378-42.0-50-5	at Southern Miss	41		
vs. EKU	1-2-0-5-0	15-22-0-224-1	vs. EKU	4-155-38.8-47-1	vs. EKU	39 (48) 39		
at South Carolina	DNP	16-25-1-169-0	at South Carolina	3-122-40.7-53-1	at South Carolina	27, 44, 21		
vs. Florida	DNP	17-25-0-196-3	vs. Florida	5-203-40.6-53-2	vs. Florida	(48), 42, 50, (57)		
vs. E. Michigan			vs. E. Michigan		vs. E. Michigan			
vs. Missouri			vs. Missouri		vs. Missouri			
at Miss. State			at Miss. State		at Miss. State			
vs. Tennessee			vs. Tennessee		vs. Tennessee			
vs. Ole Miss			vs. Ole Miss		vs. Ohio Miss			
at Vanderbilt			at Vanderbilt		at Vanderbilt			
at Georgia			at Georgia		at Georgia			
vs. Louisville			vs. Louisville		vs. Louisville			

			GAN	/IE-BY-GAME	DEFEN	SIVE LINE					
(Tackles, Tackles-for-Loss, Sacks)	Bohanna	Bonner	Carter	Ke. Daniel	Elam	Looney	Middleton	Paschal	Pringle	Taylor	Ware
at Southern Miss	1-0-0	2-0-0	2-0-0	2-0-0	4-1-0	2-0-0	5-0-0	0-0-0	1-0-0	4-0-0	2-1-1
vs. EKU	0-0-0	1-0-0	2-0-0	0-0-0	0-0-0	0-0-0	0-0-0	0-0-0	3-0.5-0	0-0-0	0-0-0
at South Carolina	0-0-0	1-0-0	0-0-0	0-0-0	1-0-0	0-0-0	2-0-0	1-0.5-0.5	2-0-0	0-0-0	4-0.5-0.5
vs. Florida	1-0-0	0-0-0	0-0-0	0-0-0	2-0-0	0-0-0	0-0-0	1-0-0	1-0-0	0-0-0	7-1.0-0
vs. E. Michigan											
vs. Missouri											
at Miss. State											
vs. Tennessee											
vs. Ole Miss											
at Vanderbilt											
at Georgia											
vs. Louisville											
			GA	ME-BY-GAN	IE LINEB	ACKERS					

			•	•			
(Tackles, Tackles-for-	Loss, Sacks, Pas	ss Breakups)					
	Allen	Bannerman	Brown	Ka. Daniel	Jones	Love	Watson
at Southern Miss	4-2-1-0	0-0-0-0	1-0-0-1	1-0-0-0	5-0-0-0	9-1-0-0	0-0-0-0
vs. EKU	8-1-1-1	0-0-0-0	1-0-0-0	0-0-0-0	8-1-0.5-1	8-0-0-0	0-0-0-0
at South Carolina	3-1-1-0	0-0-0-0	6-1-0-0	2-0-0-0	DNP	6-0-0-1	0-0-0-0
vs. Florida	8-1-1-0	0-0-0-0	3-0-0-1	1-0-0-0	DNP	7-1-0-1	0-0-0-1
vs. E. Michigan							
vs. Missouri							
at Miss. State							
vs. Tennessee							
vs. Ole Miss							
at Vanderbilt							
at Georgia							
vs. Louisville							
			GAME-BY-G	AME DEFENSIVE BA	СКЅ		

(Tackles, Pass Breakups, II	nt.) Baity	Edwards	Griffin	L. Johnson	Randolph	Robinson	Walker	West	Westry			
at Southern Miss	4-0-0	3-0-0	2-1-0	4-0-0	4-0-0	2-0-0	1-0-0	6-0-0	2-0-0			
vs. EKU	8-0-0	2-0-0	0-0-0	4-0-1	0-0-0	2-0-0	0-0-0	11-0-0	4-0-0			
at South Carolina	8-0-1	7-0-1	2-0-0	2-0-0	4-1-0	1-0-0	0-0-0	6-0-0	4-1-0			
vs. Florida	2-0-0	11-1-0	3-0-0	0-0-0	2-0-0	0-0-0	0-0-0	8-0-1	2-0-0			
vs. E. Michigan												
vs. Missouri												
at Miss. State												
vs. Tennessee												
vs. Ole Miss												

at Vanderbilt

at Georgia

vs. Louisville

TURNOVERS

	Forced by UK						Forced b	y Opponer	t	
Opponent	Fum	Int	Tot	Margin	UK Pts off	Fum	Int	Tot	Opp Pts Off	
Southern Miss	3	0	3	+2	14	1	0	1	0	
EKU	1	1	2	+2	3	0	0	0	0	
South Carolina	0	2	2	0	0	1	1	2	0	
Florida	0	1	1	+1	0	0	0	0	0	
E. Michigan										
Missouri										
Miss. State										
Tennessee										
Ole Miss										
Vandy										
Georgia										
Louisville										
TOTALS	4	4	8	+5	17	2	1	3	0	

KENTUCKY BIG PLAYS

	Rushing					Passing			Special	Teams		
Opponent	15+	20+	30+	40+	50+	20+	30+	40+	50+	Block	Return for TD	
Southern Miss	0	0	0	0	0	3	1	1	1	0	0	
EKU	5	4	0	0	0	4	2	1	0	1	0	
South Carolina	3	2	1	1	1	0	0	0	0	0	0	
Florida	2	2	1	0	0	5	0	0	0	0	0	
E. Michigan												
Missouri												
Miss. State												
Tennessee												
Ole Miss												
Vandy												
Georgia												
Louisville												
TOTALS	10	8	2	1	1	12	3	2	1	1	0	

OPPONENT BIG PLAYS

	Rushing						Passing			Spec	Special Teams		
Opponent	15+	20+	30+	40+	50+	20+	30+	40+	50+	Block	Return for TD		
Southern Miss	0	0	0	0	0	6	3	2	0	0	0		
EKU	0	0	0	0	0	1	0	0	0	0	0		
South Carolina	0	0	0	0	0	4	2	1	1	0	0		
Florida	1	1	1	0	0	2	2	2	1	0	0		
E. Michigan													
Missouri													
Miss. State													
Tennessee													
Ole Miss													
Vandy													
Georgia													
Louisville													
TOTALS	1	1	1	0	0	13	7	5	2	0	0		

DRIVE CHART STATISTICS

Opponent	No.	Avg. Plays	Avg. Yds.	Avg. Time	For TD	Avg. Plays	Avg. Yds.	Avg. Time
Southern Miss	14	3.9	18.1	2:04.3	2	3.0	25.5	1:12.5
EKU	11	5.7	39.6	2:51.6	3	5.6	78.3	2:03.6
South Carolina	12	6.1	29.4	3:04.1	2	12.0	71.0	6:02.5
Florida	12	4.9	28.3	2:29.5	3	4.6	49.0	2:02.0
E. Michigan								
Missouri								
Miss. State								
Tennessee								
Ole Miss								
Vandy								
Georgia								
Louisville								



RUNS 10+

King, 26 yards King, 18 yards King, 20 yards King, 21 yards King, 30 yards (5 rush for 115 yards, 23.0 avg., 0 TD) G. Johnson, 11 yards (1 rush for 11 yards, 11.0 avg., 0 TD) S. Johnson, 22 yards S. Johnson, 21 yards* S. Johnson, 22 yards S. Johnson, 54 yards S. Johnson, 12 yards (5 rush for 131 yards, 26.2 avg., 1 TD) Snell, 10 yards Snell, 25 yards* Snell, 16 yards Snell, 12 yards Snell, 12 yards Snell, 12 yards Snell, 11 yards (7 rush for 98 yards, 14.0 avg., 1 TD) Total: 18 rush for 355 yards, 19.7 avg, 2 TD

RECEIVING 20+

Bone, 31 yards Bone, 43 yards (2 rec. for 74 yards, 37.0 avg., 0 TD) Conrad, 54 yards Conrad, 23 yards* Conrad, 23 yards* Conrad, 20 yards Conrad, 23 yards* (5 rec. for 143 yards, 28.6 avg., 3 TD) J. Johnson, 27 yards (1 rec. for 27 yards, 27.0 avg., 0TD) King, 24 yards (1 rec. for 24 yards, 24.0 avg., 0TD) Snell, 22 yards (1 rec. for 22 yards, 22.0 avg., 0 TD) Ross, 21 yards (1 rec. for 21 yards, 21.0 avg., 0 TD) Walker, 21 yards Walker, 27 yards (2 rec. for 48 yards, 24.0 avg., 0 TD) Total: 13 rec. for 359 yards, 27.6 avg., 2 TD)

KICK RETURNS 30+

King, 46 yards (1 return for 46 yards, 46.0 avg.) Bowden, 30 yards (1 return for 30 yards, 30.0 avg.) Total: 2 returns for 76 yards, 38.0 avg, 0 TD

PUNT RETURNS 20+ Walker, 52 yards Total: 1 return for 52 yards, 52.0 avg.

DEFENSIVE RETURNS 20+ Ware, 20 yards* West, 21 yards Total: 2 returns for 41 yards, 20.5 avg.

Total: 36 plays for 883 yards, 24.5 avg. ** denotes a touchdown scoring play*

OPPONENT BIG PLAYS

 Total:
 7 for 100 yds

 Run (10+)
 7 for 100 yds

 Receiving (20+)
 13 for 444 yds

 Kick Returns (30+)
 2 for 65 yds

 Punt Returns (20+)
 0 for 0 yds

 Defensive Returns (20+)
 0 for 0 yds

 TOTAL: 22 for 609 yards (27.6 avg.)

UK LONG PLAYS (20+) BY THE NUMBERS

	-	
20+ Plays By Yards	No.	TD
100+	0	0
90-99	0	0
80-89	0	0
70-79	0	0
60-69	0	0
50-59	2	0
40-49	2	0
30-39	3	0
20-29	17	6
TOTAL	24	6
20+ Plays By Type	No.	TD
Rushing	8	2
Passing	13	3
Punt returns	0	0
Kick returns	2	0
Interceptions	0	0
Fumble returns	1	1
Fumble returns TOTAL	1 24	1 6

	_					
Scoring Play	_		UK	OPP	ONENT	
Johnson 8 yd TD rush	_					
Conrad 23 yd pass from S. Johnson	Game	Res/Pts	Yds.	Res/Pts.	Yds.	_
MacGinnis 41 yd FG MacGinnis 39 yd FG	USM	Punt/0	-3	Punt/0	-2	
Conrad 23 yd pass from S. Johnson	EKU	FG/3	49	TD/7	75	
Snell 25 yd TD rush	S. Carolina	INT/0	16	TD/7	68	
S. Johnson 21 yd rush MacGinnis 39 yd FG	Florida	Punt/0	24	Punt/0	20	
Snell 5 yd rush	E. Michigan					
Snell 1 yd rush MacGinnis 27 yd FG	Missouri					
MacGinnis 44 yd FG	Miss. State					
MacGinnis 21 yd FG Bone 14 yd pass from S. Johnson	Tennessee					
G. Johnson 9 yd pass from S. Johnson	Ole Miss					
Conrad 23 yd pass from S. Johnson	Vandy					
MacGinnis 42 yd FG MacGinnis 50 yd FG	Georgia					
	Louisville					
		2/07	06/21 E	14/3.5	161/40 2	
	Total/Avg	3/0.7	86/21.5	14/3.5	161/40.2	

2ND HALF OPENING DRIVES

		UK	OPPC	NENT
Game	Res/Pts	Yds.	Res/Pts.	Yds.
USM	Punt/0	-4	Punt/0	-7
EKU	Punt/0	47	Fumble/0	44
S. Carolina	Punt/0	2	Downs/0	19
Florida	TD/7	62	Punt/0	3
E. Michigan				
Missouri				
Miss. State				
Tennessee				
Ole Miss				
Vandy				
Georgia				
Louisville				
Total/Avg	7/1.7	107/26.7	0/0	59/14.7

GAME-RV-GAME TO DRIVES

GAME	E-BY-0	GAME TD	DRIVES				DRIVE	ANALYSIS)					
Yds.	TD	Drive	Poss. Time	TDs	Plays	TDs	Game	Total Drive	TD	FG	MFG	Р	то	4DN
1-9	4	-	00:00-00:59	2	1	-				FG			10	
10-19	1	2	01:00-01:59	4	2	1	USM	14	2	1	0	9	1	0-0
20-29	5	-	02:00-02:59	-	3	3	EKU	11	3	2	1	4	0	0-1
30-39	-	1	03:00-03:59	-	4	1	S. Carolina	12	2	3	0	4	2	0-0
40-49	-	-	04:00-04:59	2	5	1					•	-		
50-59	-	-	05:00-05:59	1	6	-	Florida	12	3	2	2	5	0	1-1
60-69	-	2	06:00-06:59	1	7	-	E. Michigar	ו						
70-79	-	4	07:00-07:59	-	8	1	Missouri							
80-89	-	1	08:00-08:59	-	9	1								
90-99	-	-	09:00-09:59	-	10	-	Miss. State							
Total	10	10	10:00-10:59	-	11	1	Tennessee							
			11:00-11:59	-	12	-	Ole Miss							
			12:00-12:59	-	13	1	Vandu							
			13:00-13:59	-	14	-	Vandy							
			14:00-14:59	-	15	-	Georgia							
			15:00 - +	-	16	-	Louisville							
							Totals	49	10	8	3	23	3	1-2

GAME OPENING DRIVES

GAME	-BY-GAM	E SCORIN	G DRIVE	S
Game	Plays/Yards	Time (Poss.)	Qtr./Clock	Res.
USM	3/14	1:16	2/14:54	TD
USM	3/37	1:09	2/7:01	TD
USM	7/31	3:27	3/2:03	FG
FKU	9/49	4.29	1/10.31	FG

EKU

EKU

EKU

EKU

EKU

SC

SC

SC

SC SC

UF

UF UF

UF

UF

7/31	3:27	3/2:03	FG	MacGinnis 41 yd FG
9/49	4:29	1/10:31	FG	MacGinnis 39 yd FG
5/75	0:58	2/1:28	TD	Conrad 23 yd pass from S. Johnson
3/75	1:11	3/2:57	TD	Snell 25 yd TD rush
9/85	4:02	4/10:09	TD	S. Johnson 21 yd rush
7/13	3:50	4/0:23	FG	MacGinnis 39 yd FG
13/75	6:33	1/1:05	TD	Snell 5 yd rush
11/67	5:32	2/8:37	TD	Snell 1 yd rush
12/42	5:29	3/5:25	FG	MacGinnis 27 yd FG
6/49	3:23	4/8:59	FG	MacGinnis 44 yd FG
9/77	4:19	4/2:07	FG	MacGinnis 21 yd FG
8/75	4:39	1/5:06	TD	Bone 14 yd pass from S. Johnson
2/10	0:39	2/7:24	TD	G. Johnson 9 yd pass from S. Johnson
4/62	1:48	3/12:11	TD	Conrad 23 yd pass from S. Johnson
8/41	4:51	3/5:54	FG	MacGinnis 42 yd FG
7/80	3:29	4/11:33	FG	MacGinnis 50 yd FG

The Automated ScoreBook Kentucky Combined Team Statistics (as of Sep 24, 2017) All games



Sept 2, 2017 a Sep 09, 2017 a * Sep 16, 2017 a	Opponent at Southern Miss EASTERN KENTU(at South Carolina #20 FLORIDA	СКҮ	Score W 24-17 W 27-16 W 23-13 L 27-28	Att 2276 5486 8249 6294	1 8 3
Rushing Benny Snell Sihiem King Stephen Johnson Lynn Bowden Jr. Garrett Johnson Asim Rose Total Opponents	gp-gs att 4-4 85 4-0 24 4-4 28 4-0 5 4-4 1 3-0 1 4 153 4 114	23 0 11 0 2 0	net avg 331 3.9 152 6.3 134 4.8 23 4.6 11 11.0 2 2.0 589 3.8 3577 3.1	td lg 3 25 0 30 2 54 0 9 0 11 0 2 5 54 3 36	avg/g 82.8 38.0 33.5 5.8 2.8 0.7 147.2 89.2
Passing Stephen Johnson Drew Barker TEAM Lynn Bowden Jr. Benny Snell Total Opponents	4-4 149. 1-0 71. 4-0 0. 4-0 301.	00 1-2-0 00 0-1-0 60 1-1-0 00 0-1-0 59 61-97-1	64.1 50.0 0.0 100.0 0.0 62.9	yds td 765 5 5 0 0 0 24 0 0 0 794 5 078 7	lg avg/g 59 191.2 5 5.0 0 0.0 24 6.0 0 0.0 59 198.5 68 269.5
Receiving Garrett Johnson C.J. Conrad Charles Walker Tavin Richardson Blake Bone Sihiem King Benny Snell Kayaune Ross Justin Rigg Isaiah Epps Clevan Thomas Jr. Greg Hart Total Opponents	gp-gs no. 4-4 12 4-4 9 4-2 9 4-1 8 4-0 5 4-0 5 4-4 4 4-0 1 4-0 1 3-0 1 4-1 1 4 61 4 94	yds av 161 13 195 21. 100 11. 65 8. 116 23 55 11. 40 8. 43 10 6 6. 6 6. 4 4. 3 3 794 13 1078 11	$ \begin{array}{cccccccccccccccccccccccccccccccccccc$	avg/g 40.2 48.8 25.0 16.2 29.0 13.8 10.0 10.8 1.5 1.5 1.5 1.5 1.3 0.8 198.5 269.5	
Field Goals A. MacGinnis	fg pct . 8-11 72.7	01-19 20-29 0-0 2-2	30-39 40-4 2-2 3-5		lg blk 50 0
Scoring A. MacGinnis C.J. Conrad Benny Snell Stephen Johnson Denzil Ware Blake Bone Garrett Johnson Total Opponents Score by Quarters	td fg - 8-11 3 - 2 - 1 - 1 - 1 - 1 8-11 10 2-5 5 1st 2	kick rusi 11-11 - 11-11 - 8-10 -		dxp saf -	pts 35 18 12 6 6 6 6 101 74
Score by Quarters Kentucky Opponents	17	35 30 1	<u>9</u> 0 280	101 74	

Record: All games	0	verall 3-1		me -1	-	vay -0		e utral 0-0
Conference Non-Conference		1-1 2-0		-1 -0		-0 -0		0-0 0-0
Team Statistics FIRST DOWNS Rushing Passing Penalty RUSHING YARDA Rushing Attempts Average Per Rus Average Per Gan TDS Rushing PASSING YARDA Comp-Att-Int Average Per Cato Average Per Cato Average Per Gan TDS Passing TOTAL OFFENSE Average Per Play Average Per Gan KICK RETURNS: # PUNT RETURNS: # FUMBLES-LOST PENALTIES-YardS PUNTS-AVG TIME OF POSSES 3RD-DOWN Conv	s h ne S ch ne #-Yards s SSION ersion	ds I/Game	5		UK 75 28 37 10 589 153 3.8 147.2 5 794 1-97-1 8.2 13.0 198.5 5 1383 5.5 345.8 7-167 4-86 4-25 2-2 25-185 22-41.5 31:48 19/52 1/2		1	OPP 70 24 42 4 357 114 3.1 89.2 3 1078 147-4 7.3 11.5 269.5 7 1435 5.5 358.8 4-263 5-25 1-17 5-4 4-276 241.8 28:12 18/57 7/12
Interceptions Mike Edwards Darius West Derrick Baity		no. 2 1 1	yds 1 21 3	avg 0.5 21.0 3.0	td 0 0	lg 1 21 3		
Punting Matt Panton		no . 22	yds a 914 41	vg l g 1.5 54		fc 5	i20 50 + 9 3	-
Punt Returns Charles Walker Total Opponents		no. 4 5		avg 21.5 21.5 5.0	td 0 0	Ig 52 52 12		
Kick Returns Sihiem King Lynn Bowden Jr. Asim Rose Total Opponents		no. 3 1 7 14	yds 91 67 9 167 263	avg 30.3 22.3 9.0 23.9 18.8	td 0 0 0 0	lg 46 30 9 46 53		
All Purpose Benny Snell Sihiem King C.J. Conrad Charles Walker Garrett Johnson Total Opponents	g 4 4 4 4 4 4 4	rush 331 152 0 0 11 589 357	rcv 40 55 195 100 161 794 1078		kr 0 91 0 0 167 263	ir 0 0 0 0 25 17	total 371 298 195 186 172 1661 1740	avg/g 92.8 74.5 48.8 46.5 43.0 415.2 435.0
Total Offense Stephen Johnson Benny Snell Sihiem King Lynn Bowden Jr. Garrett Johnson Total Opponents		g 4 4 4 4 4 4 4	plays 120 86 24 6 1 250 261	rush 134 331 152 23 11 589 357	pass 765 0 24 0 794 1078	8 3 1 13	99 22 31 8 52 3 47 1 11 83 34	g/g 4.8 2.8 8.0 1.8 2.8 5.8 8.8
Sacks Pa	ss def	ense	abb	F	umbles		bl ffl vi	

				Та	ackles		Sacks	Pass c	lefense		Fumbles		blkd	
##	Defensive Leaders	gp-gs	ua	а	tot	tfl/yds	no-yds	int-yds	brup	qbh	rcv-yds	ff	kick	saf
25	Darius West	4-3	20	12	32	1.5-6		1-21				1		
51	Courtney Love	4-4	10	20	30	2.0-3			2		1-0			
7E	Mike Edwards	4-4	12	12	24			2-1	1					
41	Josh Allen	4-4	15	8	23	5.0-29	4.0-27		1	3		1		
8	Derrick Baity	4-4	15	7	22	0.5-1		1-3			1-0			
						40 70								



The Automated ScoreBook Kentucky Overall Defensive Statistics (as of Sep 24, 2017) All games



			Tackles		Sacks	Pass o	defens	e	Fumbles	;	blkd			
#	Defensive Leaders	gp-gs	ua	а	tot	tfl/yds	no-yds	int-yds	brup	qbh	rcv-yds	ff	kick	saf
25	Darius West	4-3	20	12	32	1.5-6		1-21				1		
51	Courtney Love	4-4	10	20	30	2.0-3			2		1-0			
7E	Mike Edwards	4-4	12	12	24			2-1	1					
41	Josh Allen	4-4	15	8	23	5.0-29	4.0-27		1	3		1		
8	Derrick Baity	4-4	15	7	22	0.5-1		1-3			1-0			
34	Jordan Jones	2-1	6	7	13	0.5-2			1	1		1		
35	Denzil Ware	4-2	4	9	13	2.5-15	1.5-11		1		2-20	1		
21	Chris Westry	4-4	6	6	12				1			1		
5	Kendall Randolph	4-2	5	6	11	1.0-1								
32	Eli Brown	4-3	5	6	11	1.0-1			2					
6J	Lonnie Johnson Jr.	4-0	9	1	10	1.0-2			1				1	
77	Naquez Pringle	4-4	2	5	7	0.5-1								
69	Matt Elam	4-0	3	4	7	1.0-4			1					
3	Jordan Griffin	4-0	4	3	7				1					
9M	Adrian Middleton	4-4	2	5	7									
84	Charles Moushey	4-0	3	2	5									
9R	Davonte Robinson	4-1	4	1	5									
56	Kash Daniel	4-0	3	1	4									
91	Calvin Taylor	2-0	1	3	4									
90	T.J. Carter	4-4	1	3	4				1	1				
47	Jordan Bonner	4-0	1	3	4									
4	Joshua Paschal	4-0	2	1	3	1.5-5	0.5-2							
9Q	Quinton Bohanna	3-0	1	2	3									
20	Kengera Daniel	4-0	2		2									
59	Kordell Looney	3-0		2	2									
99	A. MacGinnis	4-0	2		2									
16	Marcus Walker	4-0	1		1									
3	Jamar Watson	4-0		1	1				1					
93	Matt Panton	4-0	1		1									
68	Nick Haynes	4-4	1		1									
	Total	4	141	130	271	18-70	6-40	4-25	14	5	4-20	5	1	
	Opponents	4	140	132	272	24-92	9-57	1-17	11	3	2-0	1		



The Automated ScoreBook Kentucky Overall Team Statistics (as of Sep 24, 2017) All games



Team Statistics	UK	OPP
SCORING	101	74
Points Per Game	25.2	18.5
Points Off Turnovers	17	0
FIRST DOWNS	75	70
Rushing	28	24
Passing	37	42
Penalty	10	4
RUSHING YARDAGE	589	357
Yards gained rushing	721	429
Yards lost rushing	132	72
Rushing Attempts	153	114
Average Per Rush	3.8	3.1
Average Per Game	147.2	89.2
TDs Rushing	5	3
PASSING YARDAGE	794	1078
Comp-Att-Int	61-97-1	94-147-4
Average Per Pass	8.2	7.3
Average Per Catch	13.0	11.5
Average Per Game	198.5	269.5
TDs Passing	5	7
TOTAL OFFENSE	1383	1435
Total Plays	250	261
Average Per Play	5.5	5.5
Average Per Game	345.8	358.8
KICK RETURNS: #-Yards	7-167	14-263
PUNT RETURNS: #-Yards	4-86	5-25
INT RETURNS: #-Yards	4-25	1-17
KICK RETURN AVERAGE	23.9	18.8
PUNT RETURN AVERAGE	21.5	5.0
INT RETURN AVERAGE	6.2	17.0
FUMBLES-LOST	2-2	5-4
PENALTIES-Yards	25-185	34-276
Average Per Game	46.2	69.0
PUNTS-Yards	22-914	19-795
Average Per Punt	41.5	41.8
Net punt average	38.6	36.3
KICKOFFS-Yards	23-1351	16-987
Average Per Kick	58.7	61.7
Net kick average	38.6	38.8
TIME OF POSSESSION/Game	31:48	28:12
3RD-DOWN Conversions	19/52	18/57
3rd-Down Pct	37%	32%
4TH-DOWN Conversions	1/2	7/12
4th-Down Pct	50%	58%
SACKS BY-Yards	6-40	9-57
MISC YARDS	0	0
TOUCHDOWNS SCORED	11	10
FIELD GOALS-ATTEMPTS	8-11	2-5
ON-SIDE KICKS	0-0	0-0
RED-ZONE SCORES	(9-11) 82%	(8-10) 80%
RED-ZONE TOUCHDOWNS	(6-11) 55%	(6-10) 60%
PAT-ATTEMPTS	(11-11) 100%	(8-10) 80%
ATTENDANCE	117813	105254
Games/Avg Per Game	2/58906	2/52627
Neutral Site Games		0/0
Score by Quarters 1st 2nd 3rd 4th OT T	otal	
Kentucky 17 35 30 19 0	101	

Score by Quarters	1st	2nd	3rd	4th	от	Total
Kentucky	17	35	30	19	0	101
Opponents	13	23	10	28	0	74



The Automated ScoreBook Kentucky Overall Individual Statistics (as of Sep 24, 2017) All games



Rushing	gp-gs	att	gain	loss	net	avg	td	lg	avg/g
Benny Snell	4-4	85	338	7	331	3.9	3	25	82.8
Sihiem King	4-0	24	165	13	152	6.3	0	30	38.0
Stephen Johnson	4-4	28	182	48	134	4.8	2	54	33.5
Lynn Bowden Jr.	4-0	5	23	0	23	4.6	0	9	5.8
Garrett Johnson	4-4	1	11	0	11	11.0	0	11	2.8
Asim Rose	3-0	1	2	0	2	2.0	0	2	0.7
Drew Barker	1-0	2	0	15	-15	-7.5	0	0	-15.0
TEAM	4-0	7	0	49	-49	-7.0	0	0	-12.2
Total	4	153	721	132	589	3.8	5	54	147.2
Opponents	4	114	429	72	357	3.1	3	36	89.2

Passing	gp-gs	effic	comp-att-int	pct	yds	td	lg	avg/g
Stephen Johnson	4-4	149.74	59-92-1	64.1	765	5	59	191.2
Drew Barker	1-0	71.00	1-2-0	50.0	5	0	5	5.0
TEAM	4-0	0.00	0-1-0	0.0	0	0	0	0.0
Lynn Bowden Jr.	4-0	301.60	1-1-0	100.0	24	0	24	6.0
Benny Snell	4-4	0.00	0-1-0	0.0	0	0	0	0.0
Total	4	146.59	61-97-1	62.9	794	5	59	198.5
Opponents	4	135.82	94-147-4	63.9	1078	7	68	269.5

Receiving	gp-gs	no.	yds	avg	td	lg	avg/g
Garrett Johnson	4-4	12	161	13.4	1	30	40.2
C.J. Conrad	4-4	9	195	21.7	3	59	48.8
Charles Walker	4-2	9	100	11.1	0	27	25.0
Tavin Richardson	4-1	8	65	8.1	0	17	16.2
Blake Bone	4-0	5	116	23.2	1	43	29.0
Sihiem King	4-0	5	55	11.0	0	24	13.8
Benny Snell	4-4	5	40	8.0	0	22	10.0
Kayaune Ross	4-4	4	43	10.8	0	21	10.8
Justin Rigg	4-0	1	6	6.0	0	6	1.5
Isaiah Epps	4-0	1	6	6.0	0	6	1.5
Clevan Thomas Jr.	3-0	1	4	4.0	0	4	1.3
Greg Hart	4-1	1	3	3.0	0	3	0.8
Total	4	61	794	13.0	5	59	198.5
Opponents	4	94	1078	11.5	7	68	269.5

Punt Returns	no.	yds avg	td	lg
Charles Walker	4	86 21.5	0	52
Total	4	86 21.5	0	52
Opponents	5	25 5.0	0	12
Interceptions	no.	yds avg	td	lg
Mike Edwards	2	1 0.5	0	1
Darius West	1	21 21.0	0	21
Derrick Baity	1	3 3.0	0	3
Total	4	25 6.2	0	21
Opponents	1	17 17.0	0	17
Kick Returns	no.	yds avg	td	lg
Sihiem King	3	91 30.3	0	46
Lynn Bowden Jr.	3	67 22.3	0	30
Asim Rose	1	9 9.0	0	9
Total	7	167 23.9	0	46
Opponents	14	263 18.8	0	53

Fumble Returns	no.	yds	avg	td	lg
Denzil Ware	1	20	20.0	1	20
Total	1	20	20.0	1	20
Opponents	0	0	0.0	0	0



The Automated ScoreBook Kentucky Overall Individual Statistics (as of Sep 24, 2017) All games



				PAT					
Scoring	td	fg	kick	rush	rcv	pass	dxp	saf	pts
A. MacGinnis	-	8-11	11-11	-	-	-	-	-	35
C.J. Conrad	3	-	-	-	-	-	-	-	18
Benny Snell	3	-	-	-	-	-	-	-	18
Stephen Johnson	2	-	-	-	-	-	-	-	12
Denzil Ware	1	-	-	-	-	-	-	-	6
Garrett Johnson	1	-	-	-	-	-	-	-	6
Blake Bone	1	-	-	-	-	-	-	-	6
Total	11	8-11	11-11	-	-	-	-	-	101
Opponents	10	2-5	8-10	-	-	-	-	-	74

Total Offense	g	plays	rush	pass	total	avg/g
Stephen Johnson	4	120	134	765	899	224.8
Benny Snell	4	86	331	0	331	82.8
Sihiem King	4	24	152	0	152	38.0
Lynn Bowden Jr.	4	6	23	24	47	11.8
Garrett Johnson	4	1	11	0	11	2.8
Asim Rose	3	1	2	0	2	0.7
Drew Barker	1	4	-15	5	-10	-10.0
TEAM	4	8	-49	0	-49	-12.2
Total	4	250	589	794	1383	345.8
Opponents	4	261	357	1078	1435	358.8

Field Goals	fg	pct. 01-19	20-29	30-39	40-49	50-99	lg	blk
A. MacGinnis	8-11	72.7 0-0	2-2	2-2	3-5	1-2	50	0
FG Sequence	Kentuc	ky		Орро	nents			
Southern Miss	(41)			(22)				
Eastern Kentucky	(39),48	8,(39)		(31)				
South Carolina	(27),(4-	4),(21)		52,54	,42			
Florida	48,(42)	,(50),57		-				

Punting	no.	yds	avg	lg	tb	fc	i20 5	50+	blk
Matt Panton	22	914	41.5	54	2	5	9	3	0
Total	22	914	41.5	54	2	5	9	3	0
Opponents	19	795	41.8	61	1	7	4	6	0
Kickoffs	no.	yds	avg	tb	ob	retn	ne	ety	ydIn
Kickoffs A. MacGinnis		yds 1351		tb 8	ob 0	retn	ne	et y	ydIn
	23		58.7	8	0	retn 18.8			ydIn 26

Numbers in (parentheses) indicate field goal was made.



The Automated ScoreBook Kentucky Overall Individual Statistics (as of Sep 24, 2017) All games



All Purpose	g	rush	rcv	pr	kr	ir	total	avg/g
Benny Snell	4	331	40	0	0	0	371	92.8
Sihiem King	4	152	55	0	91	0	298	74.5
C.J. Conrad	4	0	195	0	0	0	195	48.8
Charles Walker	4	0	100	86	0	0	186	46.5
Garrett Johnson	4	11	161	0	0	0	172	43.0
Stephen Johnso	4	134	0	0	0	0	134	33.5
Blake Bone	4	0	116	0	0	0	116	29.0
Lynn Bowden Jr.	4	23	0	0	67	0	90	22.5
Tavin Richardso	4	0	65	0	0	0	65	16.2
Kayaune Ross	4	0	43	0	0	0	43	10.8
Darius West	4	0	0	0	0	21	21	5.2
Asim Rose	3	2	0	0	9	0	11	3.7
Justin Rigg	4	0	6	0	0	0	6	1.5
Isaiah Epps	4	0	6	0	0	0	6	1.5
Clevan Thomas	3	0	4	0	0	0	4	1.3
Greg Hart	4	0	3	0	0	0	3	0.8
Derrick Baity	4	0	0	0	0	3	3	0.8
Mike Edwards	4	0	0	0	0	1	1	0.2
Drew Barker	1	-15	0	0	0	0	-15	-15.0
TEAM	4	-49	0	0	0	0	-49	-12.2
Total	4	589	794	86	167	25	1661	415.2
Opponents	4	357	1078	25	263	17	1740	435.0



The Automated ScoreBook Kentucky Team Game-by-Game (as of Sep 24, 2017) All games



TEAM STATISTICS

		1	Rushing	g		I	Receivin	g		Pas	ssing			Kio	k Retu	ırns		Pu	nt Retu	ırns		tot
Date	Opponent	no.	yds	td	lg					cmp-att-int	yds	td	lg	no.	yds	td	lg	no.	yds	td	lg	off
Sept 2	at Southern Miss	35	78	1	10	11 176 1 59				11-20-0	176	1	59	3	78	0	46	0	0	0	0	254
Sep 09	EASTERN KENTUCKY	39	207	2	26	11 176 1 59 16 229 1 43				16-24-0	229	1	43	3	73	0	30	1	-1	0	0	436
Sep 16	at South Carolina	47	184	2	54	16	169	0	20	16-26-1	169	0	20	1	16	0	16	0	0	0	0	353
Sep 23	FLORIDA	32	120	0	30	18	220	3	27	18-27-0	220	3	27	0	0	0	0	3	87	0	52	340
Kentucky		153	589	5	54	61	794	5	59	61-97-1	794	5	59	7	167	0	46	4	86	0	52	1383
		114	357	3	36	94	1078	7	68	94-147-4	1078	7	68	14	263	0	53	5	25	0	12	1435

Games: 4 • Avg/rush: 3.8 • Avg/catch: 13.0 • Pass effic: 146.59 • KR avg: 23.9 • PR avg: 21.5 • All purpose avg/game: 415.2 • Total offense avg/gm: 345.8

			Та	ckles	[Sacks	Fun	nble	Pass I	Defens	e	blkd	PAT A	Attempt	S		off	
Date	Opponent	ua	а	total	tfl-yds	no-yds	ff	fr-yds	int-yds	qbh	brup	kick	kick	rush	rcv	saf	t/o	pts
Sept 2	at Southern Miss	35	42	77	8.0-34	2.0-17	4	3-20	0-0	2	2	0	3-3	0	0	0	14	24
Sep 09	EASTERN KENTUCKY	34	32	66	3.0-20	1.0-15	1	1-0	1-0	1	3	1	3-3	0	0	0	3	27
Sep 16	at South Carolina	33	34	67	3.0-7	2.0-6	0	0-0	2-4	1	5	0	2-2	0	0	0	0	23
Sep 23	FLORIDA	39	22	61	4.0-9	1.0-2	0	0-0	1-21	1	4	0	3-3	0	0	0	0	27
Kentuck	Σ γ	141	130	271	18.0-70	6.0-40	5	4-20	4-25	5	14	1	11-11	0	0	0	17	101
	-	140	132	272	24.0-92	9.0-57	1	2-0	1-17	3	11	0	8-10	0	0	0	0	74

				Pur	nting					Field	Goals			Ki	ckoffs		
Date Opponent	no.	yds	avg	long	blkd	tb	fc	50+	i20	md-att	long bl	٨d	no.	yds	avg	tb	ob
Sept 2 at Southern Miss	9	378	42.0	50	0	1	3	1	5	1-1	41	0	5	322	64.4	3	0
Sep 09 EASTERN KENTUCKY	4	155	38.8	47	0	0	0	0	1	2-3	39	0	6	352	58.7	1	0
Sep 16 at South Carolina	4	178	44.5	54	0	0	1	1	1	3-3	44	0	6	287	47.8	0	0
Sep 23 FLORIDA	5	203	40.6	53	0	1	1	1	2	2-4	50	0	6	390	65.0	4	0
Kentucky	22	914	41.5	54	0	2	5	3	9	8-11	50	0	23	1351	58.7	8	0
	19	795	41.8	61	0	1	7	6	4	2-5	31	0	16	987	61.7	8	1



The Automated ScoreBook Kentucky Opponent Game-by-Game (as of Sep 24, 2017) All games



OPPONENT STATISTICS

			Rushing	g		I	Receivir	g		Pas	sing			Kic	k Reti	urns		Pu	nt Retu	urns		tot
Date	Opponent	no.	yds	td	lg					cmp-att-int	yds	td	lg	no.	yds	td	lg	no.	yds	td	lg	off
Sept 2	at Southern Miss	38	55	0	10	22 309 2 47				22-40-0	309	2	47	2	35	0	25	1	7	0	7	364
Sep 09	EASTERN KENTUCKY	20	62	1	11	22 309 2 47 31 256 1 24				31-43-1	256	1	24	4	141	0	53	1	-1	0	0	318
Sep 16	at South Carolina	20	54	0	11	24	304	2	68	24-37-2	304	2	68	6	53	0	21	2	14	0	12	358
Sep 23	FLORIDA	36	186	2	36	17	209	2	50	17-27-1	209	2	50	2	34	0	20	1	5	0	5	395
Opponent	S	114	357	3	36	94	1078	7	68	94-147-4	1078	7	68	14	263	0	53	5	25	0	12	1435
		153	589	5	54	61	794	5	59	61-97-1	794	5	59	7	167	0	46	4	86	0	52	1383

Games: 4 • Avg/rush: 3.1 • Avg/catch: 11.5 • Pass effic: 135.82 • KR avg: 18.8 • PR avg: 5.0 • All purpose avg/game: 435.0 • Total offense avg/gm: 358.8

			Та	ckles	1	Sacks	Fun	nble	Pass I	Defens	e	blkd	PAT A	Attempt	S		off	
Date	Opponent	ua	а	total	tfl-yds	no-yds	ff	fr-yds	int-yds	qbh	brup	kick	kick	rush	rcv	saf	t/o	pts
Sept 2	at Southern Miss	29	30	59	5.0-13	1.0-8	1	1-0	0-0	0	3	0	2-2	0	0	0	0	17
Sep 09	EASTERN KENTUCKY	37	36	73	8.0-33	3.0-20	0	0-0	0-0	0	4	0	1-2	0	0	0	0	16
Sep 16	at South Carolina	44	30	74	4.0-18	1.0-12	0	1-0	1-17	2	1	0	1-2	0	0	0	0	13
Sep 23	FLORIDA	30	36	66	7.0-28	4.0-17	0	0-0	0-0	1	3	0	4-4	0	0	0	0	28
Oppone	nts	140	132	272	24.0-92	9.0-57	1	2-0	1-17	3	11	0	8-10	0	0	0	0	74
		141	130	271	18.0-70	6.0-40	5	4-20	4-25	5	14	1	11-11	0	0	0	17	101

	1			Pur	nting					Field	Goals			Ki	ckoffs		
Date Opponent	no.	yds	avg	long	blkd	tb	fc	50+	i20	md-att	long bl	kd	no.	yds	avg	tb	ob
Sept 2 at Southern Miss	6	207	34.5	44	0	0	3	0	1	1-1	22	0	4	234	58.5	1	0
Sep 09 EASTERN KENTUCKY	5	205	41.0	55	0	1	2	2	1	1-1	31	0	4	248	62.0	1	0
Sep 16 at South Carolina	3	122	40.7	53	0	0	2	1	1	0-3	0	0	3	191	63.7	2	0
Sep 23 FLORIDA	5	261	52.2	61	0	0	0	3	1	0-0	0	0	5	314	62.8	4	1
Opponents	19	795	41.8	61	0	1	7	6	4	2-5	31	0	16	987	61.7	8	1
	22	914	41.5	54	0	2	5	3	9	8-11	50	0	23	1351	58.7	8	0



The Automated ScoreBook Kentucky Team Game-by-Game Comparison (as of Sep 24, 2017) All games



			First I	Downs		Rushing	Passing		Total Offense	Return	Turn-
Opponent	Score	Total	Rush	Pass	Pen	Number-Yards	Comp-Att-Int	Yards	Plays-Yards	Yards	Overs
Southern Miss	24 - 17	12 / 19	5 / 7	5 / 10	2/2	35-78 / 38-55	11-20-0 / 22-40-0	176 / 309	55-254 / 78-364	98 / 42	1/3
EASTERN KENTUCKY	27 - 16	22 / 17	9/5	10 / 11	3 / 1	39-207 / 20-62	16-24-0 / 31-43-1	229 / 256	63-436 / 63-318	72 / 140	0/2
South Carolina	23 - 13	20 / 14	7/3	11 / 11	2/0	47-184 / 20-54	16-26-1 / 24-37-2	169 / 304	73-353 / 57-358	20 / 84	2/2
FLORIDA	27 - 28	21 / 20	7/9	11 / 10	3 / 1	32-120 / 36-186	18-27-0 / 17-27-1	220 / 209	59-340 / 63-395	108 / 39	0 / 1
Totals	101 - 74	75 / 70	28 / 24	37 / 42	10 / 4	153-589 / 114-357	61-97-1 / 94-147-4	794 / 1078	250-1383 / 261-1435	298 / 305	3 / 8

	3rd Down	4th Down	Time of	тор	Avg	Avg	Avg	Punting	Penalties	
Opponent	Conversions	Conversions	Possession	Margin	Yds/Rush	Yds/Pass	Yds/Play	Number-Avg	Number-Yards	Sacks
Southern Miss	3-13 / 4-17	0-0 / 2-4	29:01 / 30:59	-1:58	2.2 / 1.4	8.8 / 7.7	4.6 / 4.7	9-42.0 / 6-34.5	8-60 / 8-69	2 / 1
EASTERN KENTUCKY	6-13 / 6-14	0-1 / 1-1	31:28 / 28:32	2:56	5.3 / 3.1	9.5 / 6.0	6.9 / 5.0	4-38.8 / 5-41.0	6-60 / 11-90	1/3
South Carolina	9-16 / 3-12	0-0 / 1-3	36:49 / 23:11	13:38	3.9 / 2.7	6.5 / 8.2	4.8 / 6.3	4-44.5 / 3-40.7	4-10 / 7-45	2 / 1
FLORIDA	1-10 / 5-14	1-1 / 3-4	29:55 / 30:05	-0:10	3.8 / 5.2	8.1 / 7.7	5.8 / 6.3	5-40.6 / 5-52.2	7-55 / 8-72	1/4
Totals	19-52 / 18-57	1-2 / 7-12	127:13 / 112:47	14:26	3.8 / 3.1	8.2 / 7.3	5.5 / 5.5	22-41.5 / 19-41.8	25-185 / 34-276	6/9

Note: Game totals are displayed in the format TEAM/OPPONENT for each category





INDIVIDUAL GAME HIGHS

Rushes	32	Benny Snell at South Carolina (Sep 16, 2017)
Yards Rushing	103	Benny Snell vs Eastern Kentucky (Sep 09, 2017)
TD Rushes	2	Benny Snell at South Carolina (Sep 16, 2017)
Long Rush	54	Stephen Johnson at South Carolina (Sep 16, 2017)
Pass attempts	25	Stephen Johnson at South Carolina (Sep 16, 2017)
· · · · · · · · · · · ·	25	Stephen Johnson vs Florida (Sep 23, 2017)
Pass completions	17	Stephen Johnson vs Florida (Sep 23, 2017)
Yards Passing	224	Stephen Johnson vs Eastern Kentucky (Sep 09, 2017)
TD Passes	3	Stephen Johnson vs Florida (Sep 23, 2017)
Long Pass	59	Stephen Johnson at Southern Miss (Sept 2, 2017)
Receptions	4	Garrett Johnson at South Carolina (Sep 16, 2017)
	4	Garrett Johnson vs Florida (Sep 23, 2017)
	4	Charles Walker vs Florida (Sep 23, 2017)
Yards Receiving	97	C.J. Conrad at Southern Miss (Sept 2, 2017)
TD Receptions	1	C.J. Conrad at Southern Miss (Sept 2, 2017)
· _ · · · · · · · · · · · · · · · · · ·	1	C.J. Conrad vs Eastern Kentucky (Sep 09, 2017)
	1	Blake Bone vs Florida (Sep 23, 2017)
	1	Garrett Johnson vs Florida (Sep 23, 2017)
	1	C.J. Conrad vs Florida (Sep 23, 2017)
Long Reception	59	C.J. Conrad at Southern Miss (Sept 2, 2017)
Field Goals	3	A. MacGinnis at South Carolina (Sep 16, 2017)
Long Field Goal	50	A. MacGinnis vs Florida (Sep 23, 2017)
Punts	9	Matt Panton at Southern Miss (Sept 2, 2017)
Punting Avg	44.5	Matt Panton at South Carolina (Sep 16, 2017)
Long Punt	54	Matt Panton at South Carolina (Sep 16, 2017)
Punts inside 20	5	Matt Panton at Southern Miss (Sept 2, 2017)
Long Punt Return	52	Charles Walker vs Florida (Sep 23, 2017)
Long Kickoff Return	46	Sihiem King at Southern Miss (Sept 2, 2017)
Tackles	11	Darius West vs Eastern Kentucky (Sep 09, 2017)
	11	Mike Edwards vs Florida (Sep 23, 2017)
Sacks	1.0	Denzil Ware at Southern Miss (Sept 2, 2017)
	1.0	Josh Allen at Southern Miss (Sept 2, 2017)
	1.0	Josh Allen vs Eastern Kentucky (Sep 09, 2017)
	1.0	Josh Allen at South Carolina (Sep 16, 2017)
	1.0	Josh Allen vs Florida (Sep 23, 2017)
Tackles For Loss	2.0	Josh Allen at Southern Miss (Sept 2, 2017)
Interceptions	1	Mike Edwards vs Eastern Kentucky (Sep 09, 2017)
	1	Mike Edwards at South Carolina (Sep 16, 2017)
	1	Derrick Baity at South Carolina (Sep 16, 2017)
	1	Darius West vs Florida (Sep 23, 2017)





TEAM GAME HIGHS

Rushes	47	at South Carolina (Sep 16, 2017)
Yards Rushing	207	vs Eastern Kentucky (Sep 09, 2017)
Yards Per Rush	5.3	vs Eastern Kentucky (Sep 09, 2017)
TD Rushes	2	vs Eastern Kentucky (Sep 09, 2017)
	2	at South Carolina (Sep 16, 2017)
Pass attempts	27	vs Florida (Sep 23, 2017)
Pass completions	18	vs Florida (Sep 23, 2017)
Yards Passing	229	vs Eastern Kentucky (Sep 09, 2017)
Yards Per Pass	9.5	vs Eastern Kentucky (Sep 09, 2017)
TD Passes	3	vs Florida (Sep 23, 2017)
Total Plays	73	at South Carolina (Sep 16, 2017)
Total Offense	436	vs Eastern Kentucky (Sep 09, 2017)
Yards Per Play	6.9	vs Eastern Kentucky (Sep 09, 2017)
Points	27	vs Eastern Kentucky (Sep 09, 2017)
	27	vs Florida (Sep 23, 2017)
Sacks By	2	at Southern Miss (Sept 2, 2017)
	2	at South Carolina (Sep 16, 2017)
First Downs	22	vs Eastern Kentucky (Sep 09, 2017)
Penalties	8	at Southern Miss (Sept 2, 2017)
Penalty Yards	60	at Southern Miss (Sept 2, 2017)
	60	vs Eastern Kentucky (Sep 09, 2017)
Turnovers	2	at South Carolina (Sep 16, 2017)
Interceptions By	2	at South Carolina (Sep 16, 2017)
Punts	9	at Southern Miss (Sept 2, 2017)
Punting Avg	44.5	at South Carolina (Sep 16, 2017)
Long Punt	54	at South Carolina (Sep 16, 2017)
Punts inside 20	5	at Southern Miss (Sept 2, 2017)
Long Punt Return	52	vs Florida (Sep 23, 2017)





OPPONENT INDIVIDUAL GAME HIGHS

Yards Rushing93Davis, M., vs Florida (Sep 23, 2017)TD Rushes1SCOTT, LJ, vs Eastern Kentucky (Sep 09, 2017)1Toney, K., vs Florida (Sep 23, 2017)1Powell, B., vs Florida (Sep 23, 2017)1Powell, B., vs Florida (Sep 23, 2017)20121Powell, B., vs Florida (Sep 23, 2017)23Pass attempts363636Jake Bentley, at South Carolina (Sep 16, 2017)23Pass completions24BOYLE, Tim, vs Eastern Kentucky (Sep 09, 2017)24Jake Bentley, at South Carolina (Sep 16, 2017)Yards Passing304304Jake Bentley, at South Carolina (Sep 16, 2017)24Jake Bentley, at South Carolina (Sep 16, 2017)25CRIGGS, Kwadra, at Southern Miss (Sept 2, 2017)26Jake Bentley, at South Carolina (Sep 16, 2017)27Jake Bentley, at South Carolina (Sep 16, 2017)28BOBERTSON, K., at South Carolina (Sep 16, 2017)29Deebo Samuel, at South Carolina (Sep 16, 2017)20Poebo Samuel, at South Carolina (Sep 16, 2017)21Deebo Samuel, at South Carolina (Sep 16, 2017)23Deebo Samuel, at Southern Miss (Sept 2, 2017)24Deebo Samuel, at Southern Miss (Sept 2, 2017)25CROBERTSON, K., at Southern Miss (Sept 2, 2017)26Deebo Samuel, at South Carolina (Sep 16, 2017)27WILLIAMS, Lucas, vs Eastern Kentucky (Sep 09, 2017)28WILLIAMS, Lucas, vs Eastern Kentucky (Sep 09, 2017)29WRZUSZCZAK, K., vs Eastern K
1Toney, K., vs Florida (Sep 23, 2017)1Powell, B., vs Florida (Sep 23, 2017)Long Rush3636Toney, K., vs Florida (Sep 23, 2017)Pass attempts3636Jake Bentley, at South Carolina (Sep 16, 2017)Pass completions2424BOYLE, Tim, vs Eastern Kentucky (Sep 09, 2017)24Jake Bentley, at South Carolina (Sep 16, 2017)Yards Passing304304Jake Bentley, at South Carolina (Sep 16, 2017)7D Passes22GRIGGS, Kwadra, at Southern Miss (Sept 2, 2017)2Jake Bentley, at South Carolina (Sep 16, 2017)2Long Pass68Jake Bentley, at South Carolina (Sep 16, 2017)20Paceptions10MARKUSH, Ryan, vs Eastern Kentucky (Sep 09, 2017)21Deebo Samuel, at South Carolina (Sep 16, 2017)22Deebo Samuel, at South Carolina (Sep 16, 2017)23ROBERTSON, K., at Southern Miss (Sept 2, 2017)24SHAUNFIELD, P., at Southern Miss (Sept 2, 2017)25WILLIAMS, Lucas, vs Eastern Kentucky (Sep 09, 2017)26WILLIAMS, Lucas, vs Eastern Kentucky (Sep 09, 2017)24WILLIAMS, Lucas, vs Florida (Sep 23, 2017)25Townsend,J., vs Florida (Sep 23, 2017)26Townsend,J., vs Florida (Sep 23, 2017)27Punting Avg52.2Townsend,J., vs Florida (Sep 23, 2017)28Florida29Townsend,J., vs Florida (Sep 23, 2017)20Florida21Townsend,J., vs Florida (Se
1Powell,B., vs Florida (Sep 23, 2017)Long Rush36Pass attempts36Pass attempts36Jake Bentley, at South Carolina (Sep 16, 2017)Pass completions24BOYLE, Tim, vs Eastern Kentucky (Sep 09, 2017)24Jake Bentley, at South Carolina (Sep 16, 2017)Yards Passing304304Jake Bentley, at South Carolina (Sep 16, 2017)TD Passes22GRIGGS, Kwadra, at Southern Miss (Sept 2, 2017)2Jake Bentley, at South Carolina (Sep 16, 2017)Long Pass6836Jake Bentley, at South Carolina (Sep 16, 2017)Receptions10MARKUSH, Ryan, vs Eastern Kentucky (Sep 09, 2017)Yards Receiving122Deebo Samuel, at South Carolina (Sep 16, 2017)TD Receptions2ROBERTSON, K., at Southern Miss (Sept 2, 2017)Long Reception68Deebo Samuel, at South Carolina (Sep 16, 2017)Long Reception68Deebo Samuel, at South Carolina (Sep 16, 2017)Long Field Goal1MILLIAMS, Lucas, vs Eastern Kentucky (Sep 09, 2017)Long Field Goal31WILLIAMS, Lucas, vs Eastern Kentucky (Sep 09, 2017)Punting Avg52.2Townsend,J., vs Florida (Sep 23, 2017)Punting Avg52.2Townsend,J., vs Florida (Sep 23, 2017)Punting Avg52.2Townsend,J., vs Florida (Sep 23, 2017)Punts inside 201EVERETT, Zac, at Southern Miss (Sept 2, 2017)
Long Rush36Toney,K., vs Florida (Sep 23, 2017)Pass attempts36Jake Bentley, at South Carolina (Sep 16, 2017)Pass completions24BOYLE, Tim, vs Eastern Kentucky (Sep 09, 2017)24Jake Bentley, at South Carolina (Sep 16, 2017)Yards Passing304Jake Bentley, at South Carolina (Sep 16, 2017)TD Passes2GRIGGS, Kwadra, at Southern Miss (Sept 2, 2017)2Jake Bentley, at South Carolina (Sep 16, 2017)Long Pass68Jake Bentley, at South Carolina (Sep 16, 2017)Receptions10MARKUSH, Ryan, vs Eastern Kentucky (Sep 09, 2017)Yards Receiving122Deebo Samuel, at South Carolina (Sep 16, 2017)TD Receptions2ROBERTSON, K., at Southern Miss (Sept 2, 2017)Long Reception68Deebo Samuel, at South Carolina (Sep 16, 2017)TD Receptions2ROBERTSON, K., at Southern Miss (Sept 2, 2017)Long Reception68Deebo Samuel, at South Carolina (Sep 16, 2017)Field Goals1SHAUNFIELD, P., at Southern Miss (Sept 2, 2017)Long Field Goal31WILLIAMS, Lucas, vs Eastern Kentucky (Sep 09, 2017)Punts5WRZUSZCZAK, K., vs Eastern Kentucky (Sep 09, 2017)Punting Avg52.2Townsend, J., vs Florida (Sep 23, 2017)Long Punt61Townsend, J., vs Florida (Sep 23, 2017)Punts inside 201EVERETT, Zac, at Southern Miss (Sept 2, 2017)
Long Rush36Toney,K., vs Florida (Sep 23, 2017)Pass attempts36Jake Bentley, at South Carolina (Sep 16, 2017)Pass completions24BOYLE, Tim, vs Eastern Kentucky (Sep 09, 2017)24Jake Bentley, at South Carolina (Sep 16, 2017)Yards Passing304Jake Bentley, at South Carolina (Sep 16, 2017)TD Passes2GRIGGS, Kwadra, at Southern Miss (Sept 2, 2017)2Jake Bentley, at South Carolina (Sep 16, 2017)Long Pass68Jake Bentley, at South Carolina (Sep 16, 2017)Receptions10MARKUSH, Ryan, vs Eastern Kentucky (Sep 09, 2017)Yards Receiving122Deebo Samuel, at South Carolina (Sep 16, 2017)TD Receptions2ROBERTSON, K., at Southern Miss (Sept 2, 2017)Long Reception68Deebo Samuel, at South Carolina (Sep 16, 2017)TD Receptions2ROBERTSON, K., at Southern Miss (Sept 2, 2017)Long Reception68Deebo Samuel, at South Carolina (Sep 16, 2017)Field Goals1SHAUNFIELD, P., at Southern Miss (Sept 2, 2017)Long Field Goal31WILLIAMS, Lucas, vs Eastern Kentucky (Sep 09, 2017)Punts5WRZUSZCZAK, K., vs Eastern Kentucky (Sep 09, 2017)Punting Avg52.2Townsend, J., vs Florida (Sep 23, 2017)Long Punt61Townsend, J., vs Florida (Sep 23, 2017)Punts inside 201EVERETT, Zac, at Southern Miss (Sept 2, 2017)
Pass attempts36Jake Bentley, at South Carolina (Sep 16, 2017)Pass completions24BOYLE, Tim, vs Eastern Kentucky (Sep 09, 2017)24Jake Bentley, at South Carolina (Sep 16, 2017)Yards Passing304Jake Bentley, at South Carolina (Sep 16, 2017)TD Passes2GRIGGS, Kwadra, at Southern Miss (Sept 2, 2017)2Jake Bentley, at South Carolina (Sep 16, 2017)Long Pass68Jake Bentley, at South Carolina (Sep 16, 2017)Receptions10MARKUSH, Ryan, vs Eastern Kentucky (Sep 09, 2017)Yards Receiving122Deebo Samuel, at South Carolina (Sep 16, 2017)TD Receptions2ROBERTSON, K., at Southern Miss (Sept 2, 2017)Long Reception68Deebo Samuel, at South Carolina (Sep 16, 2017)Long Reception68Deebo Samuel, at South Carolina (Sep 16, 2017)Long Reception68Deebo Samuel, at South Carolina (Sep 16, 2017)Long Field Goal1SHAUNFIELD, P., at Southern Miss (Sept 2, 2017)Long Field Goal31WILLIAMS, Lucas, vs Eastern Kentucky (Sep 09, 2017)Punts5WRZUSZCZAK, K., vs Eastern Kentucky (Sep 09, 2017)Formsend,J., vs Florida (Sep 23, 2017)Townsend,J., vs Florida (Sep 23, 2017)Punting Avg52.2Townsend,J., vs Florida (Sep 23, 2017)Punts inside 201EVERETT, Zac, at Southern Miss (Sept 2, 2017)
24Jake Bentley, at South Carolina (Sep 16, 2017)Yards Passing304Jake Bentley, at South Carolina (Sep 16, 2017)TD Passes2GRIGGS, Kwadra, at Southern Miss (Sept 2, 2017)2Jake Bentley, at South Carolina (Sep 16, 2017)Long Pass68Jake Bentley, at South Carolina (Sep 16, 2017)Receptions10MARKUSH, Ryan, vs Eastern Kentucky (Sep 09, 2017)Yards Receiving122Deebo Samuel, at South Carolina (Sep 16, 2017)TD Receptions2ROBERTSON, K., at Southern Miss (Sept 2, 2017)Long Receptions2ROBERTSON, K., at Southern Miss (Sept 2, 2017)Long Reception68Deebo Samuel, at South Carolina (Sep 16, 2017)Field Goals1SHAUNFIELD, P., at Southern Miss (Sept 2, 2017)Long Field Goal31WILLIAMS, Lucas, vs Eastern Kentucky (Sep 09, 2017)Punts5WRZUSZCZAK, K., vs Eastern Kentucky (Sep 09, 2017)Punting Avg52.2Townsend,J., vs Florida (Sep 23, 2017)Punts inside 201EVERETT, Zac, at Southern Miss (Sept 2, 2017)
24Jake Bentley, at South Carolina (Sep 16, 2017)Yards Passing304Jake Bentley, at South Carolina (Sep 16, 2017)TD Passes2GRIGGS, Kwadra, at Southern Miss (Sept 2, 2017)2Jake Bentley, at South Carolina (Sep 16, 2017)Long Pass68Jake Bentley, at South Carolina (Sep 16, 2017)Receptions10MARKUSH, Ryan, vs Eastern Kentucky (Sep 09, 2017)Yards Receiving122Deebo Samuel, at South Carolina (Sep 16, 2017)TD Receptions2ROBERTSON, K., at Southern Miss (Sept 2, 2017)Long Receptions2ROBERTSON, K., at Southern Miss (Sept 2, 2017)Long Reception68Deebo Samuel, at South Carolina (Sep 16, 2017)Field Goals1SHAUNFIELD, P., at Southern Miss (Sept 2, 2017)Long Field Goal31WILLIAMS, Lucas, vs Eastern Kentucky (Sep 09, 2017)Punts5WRZUSZCZAK, K., vs Eastern Kentucky (Sep 09, 2017)Punting Avg52.2Townsend,J., vs Florida (Sep 23, 2017)Punts inside 201EVERETT, Zac, at Southern Miss (Sept 2, 2017)
Yards Passing304Jake Bentley, at South Carolina (Sep 16, 2017)TD Passes2GRIGGS, Kwadra, at Southern Miss (Sept 2, 2017)2Jake Bentley, at South Carolina (Sep 16, 2017)Long Pass68Jake Bentley, at South Carolina (Sep 16, 2017)Receptions10MARKUSH, Ryan, vs Eastern Kentucky (Sep 09, 2017)Yards Receiving122Deebo Samuel, at South Carolina (Sep 16, 2017)TD Receptions2ROBERTSON, K., at Southern Miss (Sept 2, 2017)Long Reception68Deebo Samuel, at South Carolina (Sep 16, 2017)Field Goals1SHAUNFIELD, P., at Southern Miss (Sept 2, 2017)Long Field Goal31WILLIAMS, Lucas, vs Eastern Kentucky (Sep 09, 2017)Punts5WRZUSZCZAK, K., vs Eastern Kentucky (Sep 09, 2017)Punting Avg52.2Townsend,J., vs Florida (Sep 23, 2017)Punts inside 201EVERETT, Zac, at Southern Miss (Sept 2, 2017)
TD Passes2GRIGGS, Kwadra, at Southern Miss (Sept 2, 2017)Long Pass68Jake Bentley, at South Carolina (Sep 16, 2017)Receptions10MARKUSH, Ryan, vs Eastern Kentucky (Sep 09, 2017)Yards Receiving122Deebo Samuel, at South Carolina (Sep 16, 2017)TD Receptions2ROBERTSON, K., at Southern Miss (Sept 2, 2017)Long Reception68Deebo Samuel, at South Carolina (Sep 16, 2017)Long Reception68Deebo Samuel, at South Carolina (Sep 16, 2017)Field Goals1SHAUNFIELD, P., at Southern Miss (Sept 2, 2017)Ung Field Goal31WILLIAMS, Lucas, vs Eastern Kentucky (Sep 09, 2017)Long Field Goal31WILLIAMS, Lucas, vs Eastern Kentucky (Sep 09, 2017)Punts5WRZUSZCZAK, K., vs Eastern Kentucky (Sep 09, 2017)Punting Avg52.2Townsend,J., vs Florida (Sep 23, 2017)Long Punt61Townsend,J., vs Florida (Sep 23, 2017)Punts inside 201EVERETT, Zac, at Southern Miss (Sept 2, 2017)
Long Pass68Jake Bentley, at South Carolina (Sep 16, 2017)Receptions10MARKUSH, Ryan, vs Eastern Kentucky (Sep 09, 2017)Yards Receiving122Deebo Samuel, at South Carolina (Sep 16, 2017)TD Receptions2ROBERTSON, K., at Southern Miss (Sept 2, 2017)Long Reception68Deebo Samuel, at South Carolina (Sep 16, 2017)Field Goals1SHAUNFIELD, P., at Southern Miss (Sept 2, 2017)Image: Septimized Goal1SHAUNFIELD, P., at Southern Miss (Sept 2, 2017)Long Field Goal31WILLIAMS, Lucas, vs Eastern Kentucky (Sep 09, 2017)Punts5WRZUSZCZAK, K., vs Eastern Kentucky (Sep 09, 2017)Funting Avg52.2Townsend,J., vs Florida (Sep 23, 2017)Punts inside 201EVERETT, Zac, at Southern Miss (Sept 2, 2017)
Long Pass68Jake Bentley, at South Carolina (Sep 16, 2017)Receptions10MARKUSH, Ryan, vs Eastern Kentucky (Sep 09, 2017)Yards Receiving122Deebo Samuel, at South Carolina (Sep 16, 2017)TD Receptions2ROBERTSON, K., at Southern Miss (Sept 2, 2017)Long Reception68Deebo Samuel, at South Carolina (Sep 16, 2017)Field Goals1SHAUNFIELD, P., at Southern Miss (Sept 2, 2017)Image: State of the s
Receptions10MARKUSH, Ryan, vs Eastern Kentucky (Sep 09, 2017)Yards Receiving122Deebo Samuel, at South Carolina (Sep 16, 2017)TD Receptions2ROBERTSON, K., at Southern Miss (Sept 2, 2017)Long Reception68Deebo Samuel, at South Carolina (Sep 16, 2017)Field Goals1SHAUNFIELD, P., at Southern Miss (Sept 2, 2017)1WILLIAMS, Lucas, vs Eastern Kentucky (Sep 09, 2017)Long Field Goal31WILLIAMS, Lucas, vs Eastern Kentucky (Sep 09, 2017)Punts5WRZUSZCZAK, K., vs Eastern Kentucky (Sep 09, 2017)5Townsend,J., vs Florida (Sep 23, 2017)Punting Avg52.2Townsend,J., vs Florida (Sep 23, 2017)Long Punt61Townsend,J., vs Florida (Sep 23, 2017)Punts inside 201EVERETT, Zac, at Southern Miss (Sept 2, 2017)
Yards Receiving122Deebo Samuel, at South Carolina (Sep 16, 2017)TD Receptions2ROBERTSON, K., at Southern Miss (Sept 2, 2017)Long Reception68Deebo Samuel, at South Carolina (Sep 16, 2017)Field Goals1SHAUNFIELD, P., at Southern Miss (Sept 2, 2017)1WILLIAMS, Lucas, vs Eastern Kentucky (Sep 09, 2017)Long Field Goal31WILLIAMS, Lucas, vs Eastern Kentucky (Sep 09, 2017)Punts5WRZUSZCZAK, K., vs Eastern Kentucky (Sep 09, 2017)Punting Avg52.2Townsend, J., vs Florida (Sep 23, 2017)Punts inside 201EVERETT, Zac, at Southern Miss (Sept 2, 2017)
TD Receptions2ROBERTSON, K., at Southern Miss (Sept 2, 2017)Long Reception68Deebo Samuel, at South Carolina (Sep 16, 2017)Field Goals1SHAUNFIELD, P., at Southern Miss (Sept 2, 2017)1WILLIAMS, Lucas, vs Eastern Kentucky (Sep 09, 2017)Long Field Goal31WILLIAMS, Lucas, vs Eastern Kentucky (Sep 09, 2017)Punts5WRZUSZCZAK, K., vs Eastern Kentucky (Sep 09, 2017)5Townsend, J., vs Florida (Sep 23, 2017)Punting Avg52.2Townsend, J., vs Florida (Sep 23, 2017)Long Punt61Townsend, J., vs Florida (Sep 23, 2017)Punts inside 201EVERETT, Zac, at Southern Miss (Sept 2, 2017)
Field Goals1SHAUNFIELD, P., at Southern Miss (Sept 2, 2017)1WILLIAMS, Lucas, vs Eastern Kentucky (Sep 09, 2017)Long Field Goal319WILLIAMS, Lucas, vs Eastern Kentucky (Sep 09, 2017)Punts55WRZUSZCZAK, K., vs Eastern Kentucky (Sep 09, 2017)5Townsend,J., vs Florida (Sep 23, 2017)Punting Avg52.25Townsend,J., vs Florida (Sep 23, 2017)1Compend61Townsend,J., vs Florida (Sep 23, 2017)9Punts inside 201EVERETT, Zac, at Southern Miss (Sept 2, 2017)
1WILLIAMS, Lucas, vs Eastern Kentucky (Sep 09, 2017)Long Field Goal319WILLIAMS, Lucas, vs Eastern Kentucky (Sep 09, 2017)95WRZUSZCZAK, K., vs Eastern Kentucky (Sep 09, 2017)5Townsend,J., vs Florida (Sep 23, 2017)91952.21Townsend,J., vs Florida (Sep 23, 2017)9191919191919191101
Long Field Goal31WILLIAMS, Lucas, vs Eastern Kentucky (Sep 09, 2017)Punts5WRZUSZCZAK, K., vs Eastern Kentucky (Sep 09, 2017)5Townsend,J., vs Florida (Sep 23, 2017)Punting Avg52.2Townsend,J., vs Florida (Sep 23, 2017)Long Punt61Townsend,J., vs Florida (Sep 23, 2017)Punts inside 201EVERETT, Zac, at Southern Miss (Sept 2, 2017)
Long Field Goal31WILLIAMS, Lucas, vs Eastern Kentucky (Sep 09, 2017)Punts5WRZUSZCZAK, K., vs Eastern Kentucky (Sep 09, 2017)5Townsend,J., vs Florida (Sep 23, 2017)Punting Avg52.2Townsend,J., vs Florida (Sep 23, 2017)Long Punt61Townsend,J., vs Florida (Sep 23, 2017)Punts inside 201EVERETT, Zac, at Southern Miss (Sept 2, 2017)
Punts5WRZUSZCZAK, K., vs Eastern Kentucky (Sep 09, 2017)5Townsend, J., vs Florida (Sep 23, 2017)Punting Avg52.2Long Punt6161Townsend, J., vs Florida (Sep 23, 2017)Punts inside 201EVERETT, Zac, at Southern Miss (Sept 2, 2017)
Punting Avg52.2Townsend, J., vs Florida (Sep 23, 2017)Long Punt61Townsend, J., vs Florida (Sep 23, 2017)Punts inside 201EVERETT, Zac, at Southern Miss (Sept 2, 2017)
Punting Avg52.2Townsend, J., vs Florida (Sep 23, 2017)Long Punt61Townsend, J., vs Florida (Sep 23, 2017)Punts inside 201EVERETT, Zac, at Southern Miss (Sept 2, 2017)
Punts inside 20 1 EVERETT, Zac, at Southern Miss (Sept 2, 2017)
Joseph Charlton, at South Carolina (Sep 16, 2017)
1 Townsend, J., vs Florida (Sep 23, 2017)
Long Punt Return 12 Chris Lammons, at South Carolina (Sep 16, 2017)
Long Kickoff Return 53 SCOTT, LJ, vs Eastern Kentucky (Sep 09, 2017)
Tackles 15 GRACE, Kobie, vs Eastern Kentucky (Sep 09, 2017)
Sacks 1.5 JEAN LOUIS, L., vs Eastern Kentucky (Sep 09, 2017)
1.5 CANADY, Jeffrey, vs Eastern Kentucky (Sep 09, 2017)
1.5 Jefferson, C., vs Florida (Sep 23, 2017)
Tackles For Loss2.5JEAN LOUIS, L., vs Eastern Kentucky (Sep 09, 2017)
Interceptions 1 Skai Moore, at South Carolina (Sep 16, 2017)





OPPONENT TEAM GAME HIGHS

Rushes	38	at Southern Miss (Sept 2, 2017)
Yards Rushing	186	vs Florida (Sep 23, 2017)
Yards Per Rush	5.2	vs Florida (Sep 23, 2017)
TD Rushes	2	vs Florida (Sep 23, 2017)
Pass attempts	43	vs Eastern Kentucky (Sep 09, 2017)
Pass completions	31	vs Eastern Kentucky (Sep 09, 2017)
Yards Passing	309	at Southern Miss (Sept 2, 2017)
Yards Per Pass	8.2	at South Carolina (Sep 16, 2017)
TD Passes	2	at Southern Miss (Sept 2, 2017)
	2	at South Carolina (Sep 16, 2017)
	2	vs Florida (Sep 23, 2017)
Total Plays	78	at Southern Miss (Sept 2, 2017)
Total Offense	395	vs Florida (Sep 23, 2017)
Yards Per Play	6.3	at South Carolina (Sep 16, 2017)
Points	28	vs Florida (Sep 23, 2017)
Sacks By	4	vs Florida (Sep 23, 2017)
First Downs	20	vs Florida (Sep 23, 2017)
Penalties	11	vs Eastern Kentucky (Sep 09, 2017)
Penalty Yards	90	vs Eastern Kentucky (Sep 09, 2017)
Turnovers	3	at Southern Miss (Sept 2, 2017)
Interceptions By	1	at South Carolina (Sep 16, 2017)
Punts	6	at Southern Miss (Sept 2, 2017)
Punting Avg	52.2	vs Florida (Sep 23, 2017)
Long Punt	61	vs Florida (Sep 23, 2017)
Punts inside 20	1	at Southern Miss (Sept 2, 2017)
	1	vs Eastern Kentucky (Sep 09, 2017)
	1	at South Carolina (Sep 16, 2017)
	1	vs Florida (Sep 23, 2017)
Long Punt Return	12	at South Carolina (Sep 16, 2017)