

MISSISSIPPI STATE FOOTBALL **GAME 7 NOTES**

Dan Mullen Era • Winningest 8-Year Stretch in MSU History • 7 Straight Bowl Games • 22 NFL Draft Picks • 11 All-Americans • 2 National Scholars

October 21, 2017 3 p.m. CT • SEC Network Starkville, Miss. Davis Wade Stadium (61,337)

SC	HEDULE (4-2, 1	-2 SEC)
DAT	E OPPONENT	TV	TIME (CT)
SEP	TEMBER (3-2)		
2	Charleston Southern	SECN	W, 49-0
9	at Louisiana Tech	CBSN	W, 57-21
16	#12/11 LSU *	ESPN	W, 37-7
23	at #11/12 Georgia *	ESPN	L, 3-31
30	at #13/15 Auburn *	ESPN	L, 10-49
OC	ΓOBER (1-0)		
14	BYU	SECN	W, 35-10
21	Kentucky *	SECN	3 p.m.

TBA

TBA

TBA

ESPN

COACHING STAFF

#1/1 Alabama *

at Arkansas *

Ole Miss *

28

4

11

18

23

NOVEMBER

UMass

On the Sideline (Year at MSU)

at RV/#24 Texas A&M * TBA

Dan Mullen, head coach (9th) Brian Baker, defensive line (2nd) Terrell Buckley, cornerbacks (2nd) Billy Gonzales, co-offensive coordinator/WRs (5th) Todd Grantham, defensive coordinator/LBs (1st) John Hevesy, co-offensive coordinator/OL (9th) Greg Knox, running backs/special teams (9th) D.J. Looney, tight ends (1st)

In The Booth (Year at MSU)

Brett Elliott, quarterbacks (1st) Ron English, safeties (1st)

STATISTICAL LEADERS

Passing: Nick Fitzgerald (89-162, 1024 vds, 10 TD, 7 INT) Rushing: Aeris Williams (97 att, 523 yds, 2 TD) Receiving: Donald Gray (17 rec, 155 yds, 2 TD) Tackles: Dez Harris (38 total, 2 TFL, 1 sack, 1 FF) Tackles for Loss: Jeffery Simmons (4.0)

AIRWAVES

MSU Sports Radio Network

Neil Price, play-by-play Learfield Matt Wyatt, analyst Jay Perry, sideline

Satellite Radio

Sirius Channel 145, XM Channel 191

SEC Network

Taylor Zarzour, play-by-play Andre Ware, analyst Olivia Harlan, reporter



GAME 7

Mississippi State Bulldogs

Record 4-2 (1-2 SEC)

Streak

RV Associated Press Ranking

RV Amway Coaches

Head Coach Dan Mullen

Career Record 65-44 (.596)/ninth year

MSU Record same Mullen vs. UK 7-1



Kentucky Wildcats

5-1 (2-1 SEC) Record Streak

Ranking **RV** Associated Press

RV Amway Coaches

Head Coach Mark Stoops Career Record 24-31/fifth year

UK Record same Stoops vs. MSU 1-3



STORYLINES

TBA

TBA

TBA

TBA

6:30 p.m.

MSU Resumes SEC Play With Homecoming Tilt Against 5-1 Kentucky

MSU returns to SEC play as it hosts 5-1 Kentucky for Homecoming at 3 p.m. CT Saturday in Davis Wade Stadium. The Wildcats are the Bulldogs' permanent SEC East opponent. Kentucky, coming off its open week, sits in second place in the SEC East, while State is currently in a tie for fifth in the SEC West.

- ▶ After an open week, State dominated BYU, 35-10, last Saturday in Starkville. Nick Fitzgerald accounted for 344 yards of total offense and four touchdowns. Fitzgerald (103) and Aeris Williams (114) each went over 100 yards rushing in the same game for the second time this season. The Bulldogs racked up 35 first downs, representing the most in the Dan Mullen era. MSU held the Cougars to 176 total yards and 29 yards on the ground.
- ▶ Dan Mullen is tied with College Football Hall of Famer Allyn McKeen for second place in MSU career victories (65). Mullen, who is currently the second-longest tenured coach in the SEC, owns the highest winning percentage (.596) at MSU since McKeen from 1939-48 (.764, min. 3 seasons). Mullen is just 10 wins away from tying Jackie Sherrill's school-record mark. MSU was 32-65 in the eight years prior to Mullen's arrival.
- ▶ Dan Mullen owns a 14-6 record vs. the SEC East, including a 7-2 mark at home with five straight wins.
- ▶ Jr. QB Nick Fitzgerald has accounted for 60 career touchdowns 34 passing, 26 rushing which is second in school history behind only Dak Prescott (114). Fitzgerald is third in the SEC and 17th nationally in TDs responsible this season with 17 (10 pass, 7 rush). Fitzgerald owns 10 school records - five single-game, four singleseason and one career. He overtook Prescott with his 10th career 100-yard rushing game last time out against BYU, representing the most by a QB in MSU history. He has accumulated 5,630 yards of total offense, which is fifth in MSU history. Fitzgerald's 245.0 yards of total offense per game is third in the SEC.
- ▶ The MSU-Kentucky series is tied at 22-22. State has won seven of the last eight meetings, but the Wildcats won on a 51-yard field goal, 40-38, as time expired last season in Lexington. That was Dan Mullen's first loss to UK.
- So. DT Jeffery Simmons is a two-time SEC Defensive Lineman of the Week this season (vs. LA Tech, LSU), becoming the first Bulldog to claim that honor multiple times in a season since Washington Redskin Preston Smith did so in 2014. Simmons is tied for the national lead in blocked punts/kicks (2), and he scored two TDs in Week 2 at LA Tech (punt block/recovery, fumble return). In 2017, Simmons owns 31 tackles, 4.0 TFL, 3.5 sacks and 2 forced fumbles.
- ▶ Defensive coordinator **Todd Grantham** leads an MSU unit that is ranked in the Top 10 nationally in three categories: total defense (8th - 284.8), passing defense (4th - 155.0) and first down defense (1st - 72).
- RS freshman walk-on Jace Christmann leads the SEC in field goal percentage (5-of-5, 100 percent) and he is one of four kickers nationally who are 5-of-5 or better this season. Christmann has made: 30, 45, 27, 26 and 40 this season.
- ▶ Jr. RB Aeris Williams ranks fourth in the SEC in rushing with 87.2 yards per game. He has three 100-yard rushing games this season and five for his career. The "A-Train" is fifth in the SEC in all-purpose yards (100.0).

BY THE NUMBERS

54-21-3

MSU's all-time Homecoming record, including a 7-1 record under Dan Mullen (this is MSU's first SEC opponent for Homecoming since LSU in 1999)

121-17

Outscoring opponents at Davis Wade Stadium this season (won all three home games by at least 25 points)

3

Sacks allowed by MSU this season, the fewest allowed in the SEC and tied for the third-fewest in the FBS

261.7

Rushing yards per game by MSU, which is 14th nationally and third in the SEC (two 300-yard games)

Punting average by Logan Cooke this year, currently the second-best in MSU single-season history (8th in FBS)

Fumbles by MSU on offensive possessions this season (only lost fumble of year came on special teams)











FOOTBALL MEDIA SERVICES

Coach Dan Mullen

Monday Press Conference

Coach Dan Mullen will conduct his weekly press conference at 1 p.m. Monday in the media room at the Leo Seal Jr. Football Complex (third floor). The press conference can also be seen live on SEC Network+ via WatchESPN.com or the WatchESPN app. On-demand video (FTP) and quotes will be available later that afternoon.

SEC Teleconference

Coach Dan Mullen will join the league's other 13 coaches on the SEC's weekly Wednesday teleconference. Mullen's 10-minute segment is scheduled from 11:50 a.m.-12 p.m. CT. The teleconference phone number can be obtained by contacting the SEC.

Postgame

Coach Dan Mullen's postgame press conference for home games will be held on the second floor of the Seal M-Club Center at the south end of Davis Wade Stadium at Scott Field. Mullen's press conference may also be viewed in the press box on the MSU TV Center channel on press box television monitors. For road games, Mullen's postgame press conferences will be held in the visiting interview room or outside the locker room.

"Dawg Talk" Radio Show

Coach Dan Mullen's weekly, one-hour call-in radio show airs live at 7 p.m. CT each Thursday during the season from The Veranda in Starkville. It can be heard on 100.9 FM in Starkville, for free at HailState.com or via the TuneIn app.

MSU Players/Assistant Coaches

Monday Post Practice - Defense

Defensive players and defensive assistant coaches, including defensive coordinator Todd Grantham, are available by request following Monday's practice in the media room at the Seal Football Complex. Please email all player/assistant coach requests to Bill Martin (BMartin@athletics.msstate.edu), Andrew Piper (APiper@athletics.msstate.edu) and Taylor Shirey (tshirey@athletics.msstate.edu) 24 hours in advance.

Tuesday Post Practice - Offense

Offensive players and offensive assistant coaches are available by request following Tuesday's practice in the media room at the Seal Football Complex. Please email all player/assistant coach requests to Bill Martin (BMartin@athletics.msstate.edu), Andrew Piper (APiper@athletics.msstate.edu) and Taylor Shirey (tshirey@athletics.msstate.edu) 24 hours in advance.

Postgame

Player requests for postgame interviews will be taken in the fourth quarter. For home games, players will be available following Coach Dan Mullen's press conference in the Seal M-Club Center. For road games, players will available after Mullen's press conference outside the locker room. The locker room is off limits to the media. MSU players may not be approached on the field following games for interviews.

MSU Athletic Communications

Football Contacts

Bill Martin, Associate Athletic Director/Communications

Email: BMartin@athletics.msstate.edu

Office: (662) 325-0967 • Cell: (662) 418-3821 • Twitter: @MSUBillMartin

Andrew Piper, Assistant Director/Communications

Email: APiper@athletics.msstate.edu

Office: (662) 325-0972 • Cell: (662) 418-9183 • Twitter: @ADPiper7

Taylor Shirey, Assistant Director/Communications

Email: TShirey@athletics.msstate.edu

Other Important Phone Numbers

(662) 325-3776
(662) 325-2534
(662) 325-1262
(662) 325-2600
(662) 325-8082

CollegePressBox.com

CollegePressBox.com serves as a one-stop shop for all needs regarding college football. Members can access player headshots, media guides and more for all FBS schools. Login information will be distributed to accredited media or by applying for a password by sending an email to password@collegepressbox.com.

16 MONDAY

Coach Mullen Press Conference

1 p.m. Seal Media Room SECNetwork+

Requested Defensive Assistant Coaches/ Defensive Players 7:50 p.m. in Seal Media Room

17 TUESDAY

Requested Offensive Assistant Coaches/

Offensive Players 5:45 p.m. in Seal Media Room

18 WEDNESDAY

Coach Mullen on SEC Teleconference 11:50 a.m. Passcode available from SEC

19 THURSDAY

"Dawg Talk" with Dan Mullen Radio Show 7 p.m. at The Veranda 100.9 FM or

HailState.com/plus

20 FRIDAY

no media availability

21

Game 7: MSU vs.
Kentucky
3 p.m. CT • SECN
Davis Wade Stadium

SATURDAY

Coach Mullen and selected players will be available after the game in the M Club Room (access via the Southwest portion of Davis Wade Stadium)

22 SUNDAY

Off Day

no media availability



PERSONAL

Birthdate: April 27, 1972

Age: 45

Hometown: Manchester, N.H.

Education: 1994 – Bachelor's Degree in Exercise and Sport Science from Ursinus College; 1996 – Master's Degree in Education from Wagner College

Wife: Megan

Children: Canon and Breelyn Elisabeth

COACHING EXPERIENCE

2009-р	Mississippi State (Head Coach)
2005-08	Florida (Offensive Coordinator/
	Quarterbacks)
2003-04	Utah (Quarterbacks)
2001-02	Bowling Green (Quarterbacks)
1999-00	Notre Dame (Graduate Assistant
	Offense)
1998	Syracuse (Graduate Assistant
	Offense)

1996-97 Columbia (Wide Receivers)

1994-95 Wagner (Wide Receivers)

BY THE NUMBERS

65	Overall wins (3rd in MSU history)
5	Bowl game victories (MSU record)
7	Straight bowl games (MSU record)
5	Egg Bowl wins (2nd in MSU history)
22	NFL Draft picks since 2010
110	Statistical Records set in Mullen era
4	Wins over Top 10 teams (MSU record)
10	Weeks ranked in Top 10 (MSU record)
4	30-Win Senior Classes (MSU record)
5	Weeks ranked No. 1 (MSU record)
50	MSU players who have reached the NFL
3	OBs coached who are current NFL starters

MSU WINNING PCT. SINCE 1938

Coach (minimum 3 years)	Rec.	Pct.
1. ^Allyn McKeen (1939-48)	65-19-3	.764
2. Dan Mullen (2009-p)	65-44	.596
3. Jackie Sherrill (1991-2003)	75-75-2	.500
^ - College Football Hall of Fa	mer	

MSU BOWL VICTORIES

Coach	App.	Wins
1. Dan Mullen (2009-p)	7	5
2. Jackie Sherrill (1991-2003)	2	2
3.4 coaches	Sev	1

DAN MULLEN

2014 NATIONAL COACH OF THE YEAR • 2014 AP SEC COACH OF THE YEAR NINTH SEASON • • @COACHDANMULLEN

Consistency and longevity are two of the ultimate measures of a successful head coach. Few have personified that more than Dan Mullen, and he's achieved that in college football's toughest division. The 45-year-old is in his ninth season in Starkville after guiding the Bulldogs into unprecedented territory. That includes the fastest ascent from unranked to No. 1 in college football history and a school-record seven straight bowl games.

Mullen has tied College Football Hall of Famer Allyn McKeen (65-19-3) for second in Bulldog all-time wins. In 2017, Mullen also tied McKeen as the second-longest tenured coach in school history. Mullen's winning percentage ranks second in MSU annals among those who have coached six or more years. Only McKeen's .764 from 1939-48 is better.

Mullen has cemented the Bulldogs as one of the best in the SEC West as MSU ranks third in victories since 2014 (29) in college football's toughest division, which has produced a national title game finalist in 10 out of the last 11 years. He is the SEC's second-longest tenured current head coach behind only Alabama's Nick Saban (11th year).

Mullen has produced three seasons of at least nine victories in the last seven years, including the school's first back-to-back ninewin seasons in 2014 and 2015. To put in perspective, there were only four nine-win seasons at State in the 109 years prior to Mullen's arrival.

Bowl games have become the norm at State under Mullen's guidance. Prior to his arrival, the school record for consecutive bowl game appearances was three from 1998-2000. MSU is currently on a stretch of a school-record seven straight bowl appearances with its most recent triumph in the 2016 St. Petersburg Bowl. No other coach has been to more bowl games (seven) or won more bowl games (five) at MSU than Mullen. The Bulldogs are one of five SEC teams to earn a bowl berth every season this decade, and MSU is second in the league in bowl game wins (five) since 2010. Only five teams have held the No. 1 ranking since the start of the 2014 season - Alabama, Clemson, Florida State, Ohio State and Mississippi State.

No coach in school history had ever been a finalist for a national coach of the year honor until Mullen won the Maxwell Football Club's National Coach of the Year award in 2014. He also claimed the Associated Press SEC Coach of the Year award that same fall that MSU reached No. 1. On top of that, Mullen has shined in the Egg Bowl, owning a 5-3 record against Ole Miss. His five wins against the in-state rival ranks second in school history, while his .625 winning percentage against the Rebels is the best by an MSU coach since Sid Robinson's 4-0 mark from 1917-19 (minimum three years).

Player development has been key in Mullen's eight previous seasons. Twenty-two Bulldogs have been chosen in the NFL Draft under Mullen's watch since 2010. What has proven to be even more impressive is how successful those players are when they reach the next level. The 2016 NFL season saw a school-record three Bulldogs – Dak Prescott, Fletcher Cox and K.J. Wright – reach the NFL Pro Bowl in Orlando. All three developed under Mullen at State. Prescott was the fifth SEC player to win NFL Rookie of the Year since its inception in 2002.

Off the field, Mullen's players are constant achievers in the classroom and the community donating countless hours to the Starkville area and state of Mississippi. A school-record 31 Bulldogs were named to the 2016 SEC Fall Academic Honor Roll, which ranked among the top five in the league. During Mullen's entire tenure at MSU, 166 players have earned the distinction of SEC Honor Roll recipient. State is tied for the SEC lead in number of National Football Foundation National Scholar-Athletes produced since 2010 with two.

The Mullen's created the Mullen Family 36 Foundation, raising close to \$500,000 for charity in the last five years. The foundation has impacted the lives of 36 different children's charities throughout the state of Mississippi and annually chooses a deserving student for a college scholarship. In the spring of 2017, the foundation hosted its first golf classic, bringing back former Bulldogs and celebrities that raised over \$100,000 for children's charities.

Mullen crossed a bucket list item off in April 2016. He received a sponsorship exemption through Adidas to run the 120th Boston Marathon, which he completed in 4:28:35. In the process, the Mullen 36 Family Foundation raised over \$60,000 through race donations.

MULLEN'S YEAR-BY-YEAR RECORD

Year	School	Overall Record	SEC Record	Noteable
2009	Mississippi State	5-7	3-5	def. #20 Ole Miss, 41-27
2010	Mississippi State	9-4	4-4	Gator Bowl champs; def. Michigan
2011	Mississippi State	7-6	2-6	Music City Bowl champs
2012	Mississippi State	8-5	4-4	Gator Bowl; won first seven games
2013	Mississippi State	7-6	3-5	Liberty Bowl champs
2014	Mississippi State	10-3	6-2	Orange Bowl, first No. 1 ranking
2015	Mississippi State	9-4	4-4	Belk Bowl champs
2016	Mississippi State	6-7	3-5	St. Petersburg Bowl, Egg Bowl champs
2017	Mississippi State	4-2	1-2	
	TOTALS	65-44 (.596)	30-37 (.448)	

SERIES GAME-BY-GAME

Series tied		
10/17/1914:	UK, 19-13	at Lexington, Ky.
10/16/1915:	MSU, 12-0	at Starkville
11/18/1916:	UK, 13-3	at Lexington, Ky.
11/10/1917:	MSU, 14-0	at Starkville
11/4/1944:	MSU, 26-0	at Memphis, Tenn.
11/11/1950:	UK, 48-21	at Starkville
10/13/1951:	UK, 27-0	at Lexington, Ky.
10/18/1952:	MSU, 27-14	at Starkville
10/17/1953:	UK, 32-13	at Lexington, Ky.
10/15/1955:	MSU, 20-14	at Lexington, Ky.
11/1/1958:	UK, 33-12	at Lexington, Ky.
10/7/1972:	UK, 17-13	at Lexington, Ky.
10/6/1973:	UK, 42-14	at Jackson, Miss.
10/9/1976:	*MSU, 14-7	at Jackson, Miss.
10/8/1977:	UK, 23-7	at Lexington, Ky.
10/13/1984:	UK, 17-13	at Starkville
10/12/1985:	UK, 33-19	at Lexington, Ky.
10/13/1990:	UK, 17-15	at Lexington, Ky.
10/12/1991:	MSU, 31-6	at Starkville
10/31/1992:	MSU, 37-36	at Lexington, Ky.
10/30/1993:	UK, 26-17	at Starkville
10/29/1994:	MSU, 47-7	at Lexington, Ky.
10/28/1995:	MSU, 42-32	at Starkville
11/9/1996:	UK, 24-21	at Lexington, Ky.
9/6/1997:	MSU, 35-27	at Starkville
11/7/1998:	UK, 37-35	at Lexington, Ky.
11/4/1999:	MSU, 23-22	at Starkville
11/4/2000:	MSU, 35-17	at Lexington, Ky.
11/3/2001:	MSU, 17-14	at Starkville
11/2/2002:	UK, 45-24	at Starkville
10/25/2003:	UK, 42-17	at Lexington, Ky.
10/30/2004:	MSU, 22-7	at Starkville
10/29/2005:	UK, 13-7	at Lexington, Ky.
10/28/2006:	UK, 34-31	at Starkville
10/27/2007:	MSU, 31-14	at Lexington, Ky.
11/1/2008:	UK, 14-13	at Starkville
10/31/2009:	MSU, 31-24	at Lexington, Ky.
10/30/2010:	MSU, 24-17	at Starkville
10/29/2011:	MSU, 28-16	at Lexington, Ky.
10/6/2012:	MSU, 27-14	at Lexington, Ky.
10/24/2013:	MSU, 28-22	at Starkville
10/25/2014:	MSU, 45-31	at Lexington, Ky.
10/24/2015:	MSU, 42-16	at Starkville
10/22/2016:	UK, 40-38	at Lexington, Ky.
_0,, _010.	- 10, 10 00	20

at Starkville: MSU, 12-6 at Lexington: UK, 14-9 at Neutral Sites: UK, 2-1

THE SERIES: MSU VS. KENTUCKY

MSU and Kentucky are meeting for the 45th time and the 28th straight year ... With UK's win last year, the series is now tied at 22 apiece ... The Bulldogs have won seven of the last eight meetings and are 7-1 under **Dan Mullen** against UK ... Last year's victory by Kentucky was its first over State since Nov. 1, 2008 in Starkville ... MSU has won three in a row over the Wildcats in Starkville and is 12-6 all-time in Starkville against Kentucky ... Kentucky is Mississippi State's permanent SEC Eastern Division opponent ... The Bulldogs have outscored UK 263-180 in the **Dan Mullen** era ... Since 2011 (last six meetings), MSU has outscored the Wildcats 121-52 in the first half ... The Bulldogs led 14-6 at the half last year in Lexington ... The Bulldogs have held double-digit halftime leads in four of the last six meetings ... Last year's 40-38 Kentucky victory was the largest scoring game (78 points) in series history ... This will be the eighth straight year that MSU defensive coordinator **Todd Grantham** faces Kentucky ... Grantham is 6-1 against the Wildcats (2-1 at Lousville from 2014-16 and 4-0 at Georgia from 2010-13) ... 496 miles seperate the two campuses.

THE LAST MEETING

MSU 38 Oct. 22, 2016 • Davis Wade Stadium Kentucky 40 Starkville, Miss. • 50,414

Austin MacGinnis drilled four field goals, including a 51-yarder as time expired, as Kentucky outlasted MSU in a 40-38 shootout on a cool night in Commonwealth Stadium. It was the Bulldogs' second straight loss on the final play. The tandem of **Nick Fitzgerald** and Fred Ross connected for a 7-yard touchdown pass that gave MSU a 38-37 lead with 1:09 to play. The clutch third down conversion capped a 14-play, 77-yard drive that erased a 10-point fourth-quarter deficit. However, the Wildcats marched 46 yards on six plays into field goal territory. UK looked to pull away early in the fourth quarter, nearly making it a 17-point advantage before a crucial series by a pair of MSU underclassemen. UK played a second down from the MSU 5 before **Jeffery Simmons** forced a fumble of quarterback Stephen Johnson. The ball was then picked up and returned 81 yards for a touchdown by **Mark McLaurin**. The 14-point swing brought the Bulldogs to within 34-31 with 9:33 to go. Fitzgerald finished with his third 100-yard rushing game of the year. DeAndre Ward and **Gerri Green** led the Bulldogs with eight tackles apiece, while Johnathan Calvin added seven tackles, including two for loss and one sack.

STATISTICAL BREAKDOWN

			Conference	e (NCAA) Ranks
Category	MSU	UK	MSU	UK
Scoring Offense:	31.8	27.5	5 (47)	8 (76)
Total Offense:	442.7	349.5	5 (42)	11 (106)
Rushing Offense:	261.7	138.3	3 (14)	10 (91)
Passing Offense:	181.0	211.2	13 (103)	5 (78)
Scoring Defense:	19.7	21.3	6 (28)	7 (44)
Total Defense:	284.8	385.8	3 (8)	11 (67)
Pass Defense:	155.0	288.7	2 (4)	14 (121)
Rushing Defense:	129.8	97.2	5 (40)	3 (10)
Kickoff Return Avg.:	20.75	24.73	12 (69)	3 (18)
Punt Return Avg.:	8.80	20.80	7 (46)	1 (5)
Time of Poss.:	32:00	32:14	5 (33)	4 (29)
3rd Down Conv. Pct.:	0.443	0.395	3 (36)	7 (65)
Opp. 3rd-D Conv. Pct:	0.308	0.337	4 (24)	7 (39)
TO Margin:	0.00	1.33	7 (59)	2 (7)
Net Punting:	42.77	40.06	4 (9)	8 (33)
Fumbles Recovered:	6	7	4 (25)	2 (13)
Passes Intercepted:	2	6	13 (114)	3 (47)
Fumbles Lost:	1	3	1 (4)	5 (27)
Turnovers Lost:	8	5	7 (43)	2 (9)
Passing Efficiency:	116.40	144.80	13 (102)	6 (40)
	130.34	133.37	11 (78)	13 (85)
Fewest Penalties:	37	36	9 (55)	7 (48)
Fewest Yards Penalized:	282	259	8 (35)	4 (24)
Sacks/game:	1.67	2.00	12 (90)	9 (64)
Tackles for Losses:	5.3	4.5	12 (84)	13 (114)
First Downs:	143	75	2 (34)	124
First Down Defense:	72	114	1(1)	7 (47)
Red Zone Offense:	0.759	0.900	13 (105)	6 (29)
Red Zone Defense:	0.818	0.813	6 (63)	5 (56)
* Rold indicates categori			` '	` '

THE NOTEBOOK

MORE NOTABLES

- MSU is one of four Power 5/Independent programs who have a QB-RB duo each averaging over 70.0 yards per game rushing, joining Alabama, Notre Dame and Georgia Tech. **Aeris Williams** is averaging 87.2 yards per game, while **Nick Fitzgerald** is putting up 74.3 ypg.
- The Bulldogs are 234-210-19 (.529) all-time in the month of October. Under **Dan Mullen**, State is 22-11 in October.
- Under **Dan Mullen** (since 2009), State is 58-4 when leading at the half and 59-2 when leading at the end of the third quarter.
- MSU was picked to finish sixth in the SEC West standings at SEC Media Days. The Bulldogs have finished ahead of where they were projected in five straight seasons and six times in eight years under **Dan Mullen**. State is currently in a tie for fifth place in the 2017 SEC West standings.
- The Bulldogs are ranked fifth in the SEC among NCAA Academic Progress Rate (APR) with a score of 974, which is eight points above the national average. MSU's high APR score allowed the Bulldogs to earn a berth to the St. Petersburg Bowl last season.
- MSU is one of five SEC teams who have been to a bowl every season this decade (Alabama, Georgia, LSU and Texas A&M the others).
- MSU produced its first defensive shutout since 2014 in the opener against Charleston Southern. Meanwhile, the Bulldogs' offense hasn't been shutout in 108 consecutive games, the sixth-longest current streak in the SEC. The Bulldogs have scored in every game under head coach **Dan Mullen**.
- The Bulldogs have 30 years of NFL coaching experience on the staff, which is the seventh most in the FBS. Defensive coordinator **Todd Grantham** coached 11 years in the NFL, while defensive line coach **Brian Baker** spent 19 years in the pros.

MULLEN AT 65 WINS, NOW TIED FOR SECOND AT MSU

Dan Mullen tied College Football Hall of Famer Allyn McKeen as the second-winningest coach in school history with his 65th victory in a 35-10 win against BYU last Saturday. Mullen is also tied with McKeen as the second-longest tenured coach in MSU history (by years). Mullen is in his ninth year and is coaching in his 110th game this weekend vs. Kentucky. Only Jackie Sherrill (152) has coached in more MSU games than Mullen. Mullen is just 10 wins shy of tying Sherrill for first place in Bulldog victories. Mullen is the SEC's second-winningest coach among current head coaches behind only Nick Saban. In an era of coaching transactions, Mullen has turned MSU into a winner in college football's toughest division that has produced a national title game finalist in 10 out of the last 11 years.

Top 5 Winningest MSU Coaches (in terms of victories)

	Head Coach	Years	Tenure	Record	Pct.
1.	Jackie Sherrill	13	1991-2003	75-75-2	.500
2.	Allyn McKeen	9	1939-48	65-19-3	.764
	Dan Mullen	9	2009-Present	65-44	.596
4.	Emory Bellard	7	1979-85	37-42	.468
5.	W.D. Chadwick	5	1909-13	29-12-2	.698

Quickest to 65 Wins

(
Head Coach	Years	Tenure	Games to win 65	
Allyn McKeen	9	1939-48	87 (8 of the 87 vs. ranked opponents)	
Dan Mullen	9	2009-Present	109 (41 of the 109 vs. ranked opponents)	
Iackie Sherrill	13	1991-2003	126 (33 of the 126 vs. ranked opponents)	

Top 5 Longest Tenured MSU Coaches (by years)

	Head Coach	Years	Tenure	Record	Pct.
1.	Jackie Sherrill	13	1991-2003	75-75-2	.500
2.	Allyn McKeen	9	1939-48	65-19-3	.764
	Dan Mullen	9	2009-Present	65-44	.596
4.	Emory Bellard	7	1979-85	37-42	.468
5.	W.D. Chadwick	5	1909-13	29-12-2	.698
	Rockey Felker	5	1986-90	21-34	.382

THE TODD GRANTHAM EFFECT

Todd Grantham has made an immediate splash in his first year as defensive coordinator in Starkville. Grantham is in his 11th season as a defensive coordinator and fifth season as a defensive coordinator in the SEC. He spent four years at Georgia. In the spring, he stressed building a "fast, physical and aggressive defense":

• The Bulldogs are allowing only 155.0 yards per game through the air, which is second in the SEC and fourth nationally. Entering Game 7 last season, MSU was issuing 225.0 yards per game passing, which at the time ranked 89th nationally.

QUICK FACTS	
Location	Starkville, Miss.
Founded	February 28, 1878
Nickname	Bulldogs
Enrollment	21,622
President	Dr. Mark Keenum
Athletic Director	John Cohen
Faculty Rep	Dr. Steven Turner
Conference	Southeastern (West)
Colors	Maroon and White
Stadium	Davis Wade Stadium
	at Scott Field
Capacity	61,337
Playing Surface	Hybrid Bermuda
First Year Football	1895
Years of Football	118th
All-Time Record	550-570-40 (.491)
All-Time SEC Record	189-359-12 (.349)
All-Time Bowl Record	12-8 (.600)

2017 HONORS

Dan Mullen • Head Coach

Dodd Trophy National Coach of the Week (vs. LSU)

Logan Cooke • P • Sr.

Ray Guy Award Watch List

Nick Fitzgerald • QB • Jr.

Maxwell Award Watch List Second-Team All-SEC (Coaches, Media) Davey O'Brien Award Watch List Johnny Unitas Golden Arm Award Watch List Maxwell Award National Player of the Week

Davey O'Brien Award QB of the Week (vs. LSU)

Manning Award Star of the Week (vs. LSU) SEC Offensive Player of the Week (vs. LSU)

Gabe Myles • WR • Sr.

Wuerffel Award Watch List AFCA Good Works Team

Martinas Rankin • OT • Sr.

Second-Team All-American (CFN) Second-Team All-SEC (Coaches, Media)

Jeffery Simmons • DT • So.

Bednarik Award Watch List SEC Defensive Lineman of the Week (at LA Tech, vs. LSU)

Second-Team All-SEC (Athlon Sports)

Aeris Williams • RB • Jr.

Doak Walker Award Watch List

Darryl Williams • OL • So.

SEC Offensive Lineman of Week (vs. LSU)

BULLDOG TRENDS			
	2017	Mullen	Strea
August	0-0	1-1	L1
September	3-2	23-12	L2
October	1-0	22-12	W2

0-0 14-18

5-2

0-0

W1

MSU's	Conference	Record

November

December-January

at home	1-0	17-17	W1
on the road	0-2	12-21	L2

MSU's Non-Conference Record...

at home	2-0	21-3	W3
on the road	1-0	9-1	W1
neutral	0-0	5-3	W2

MSU vs. Ranked Opponents...

overall	1-2	8-33	L2
at home	1-0	5-15	W2
on the road	0-1	3-15	L5
neutral	0-0	0-3	L3
vs. Top 10	0-0	4-14	L1

MSU's Record in Games...

decided by 7 pts or less	0-0	16-13	W2
decided by 3 pts or less	0-0	4-4	W1
Road during the day	0-0	8-9	W1
Road at night	1-2	13-13	L2
Home during the day	2-0	17-7	W4
Home at night	1-0	21-12	W1

MSU's Record When Scoring...

less than 20 points	0-2	6-24	L2
20 or more points	4-0	33-14	W5
25 or more points	4-0	53-10	W5

MSU's Record When Allowing...

14 or fewer points	3-0	31-1	W22
24 or fewer points	3-0	53-11	W5
25+ points	0-2	11-33	L4

MSU's Record When...

MSU scores first	3-0	45-10	W5
Opponent scores first	1-2	20-34	L2
Leading after the 1st qtr	3-0	46-7	W6
Trailing after the 1st qtr	0-2	11-28	L2
Leading at halftime	4-0	58-4	W7
Trailing at halftime	0-2	6-37	L2
Leading after the 3rd qtr	4-0	59-2	W9
Trailing after the 3rd qtr	0-2	4-39	L2
Tied going into the 4th qtr	0-0	0-0	L1

MSU's Record With...

less than 300 yards	0-1	0-1	L4
400+ yards total offense	4-0	35-11	W5
500+ yards total offense	2-0	27-6	W3
600+ yards total offense	0-0	4-2	W3
less than 100 yards rush	0-0	4-10	L3
100+ yards rushing	4-2	31-18	W1
150+ yards rushing	4-2	29-15	W1
200+ yards rushing	4-0	34-7	W5
250+ yards rushing	4-0	26-6	W7
less than 200 yards pass	1-2	24-24	L2
300+ yards passing	0-0	15-6	L1
350+ yards passing	0-0	6-1	W5
400+ yards passing	0-0	2-1	W2
450+ yards passing	0-0	1-1	W1

- MSU boasts the nation's eighth-best total defense, allowing 284.8 yards per game. Entering Game 7 last season, the Bulldogs were allowing 361.3 yards per game. The current 284.8 yards per game allowed is the best by a State defense since the stout 1999 defense allowed only 222.5 in 1999.
- MSU leads the nation in first-down defense, allowing only 72 on the year.
- The Bulldogs are issuing only 129.8 yards per game on the ground, which is fifth in the SEC and 40th in the nation. That's the best rushing defense by MSU since **Dan Mullen's** 2010 squad allowed 119.1 yards per game. MSU ranked 70th in the nation last season, allowing 177.5.
- State has allowed only 17 points and two touchdowns in 12 quarters at home this season.

ONE OF THE TOUGHEST SCHEDULES IN THE NATION

MSU is currently the only team in the nation who has faced three straight Top 15 opponents with no open week between. All three of those opponents (LSU, Georgia, Auburn) are all still ranked in the polls. It was the first time since 2014 that the Bulldogs faced three straight Top 15 opponents. It was also only the fourth time in school history that MSU played consecutive weeks on the road against Top 15 opponents. The other times: 2013 (11/2 L at No. 2 South Carolina, 34-16; 11/9 L at No. 11 Texas A&M, 51-41); 2007 (10/20 L at No. 7 West Virginia, 38-13; 10/27 W at No. 14 Kentucky, 31-14); 1991 (9/21 L at No. 6 Tennessee, 26-24; 9/28 L at No. 14 Florida, 29-7). In addition, MSU's next two SEC opponents will both come off open weeks and victories. Kentucky had an open week last week. No. 24 Texas A&M, who hosts State on Oct. 28, defeated Florida last weekend and has its open week this week. Both of Mississippi State's losses occured to ranked teams on the road at night. Both of those losses happened to be the SEC home openers for those teams (Georgia, Auburn).

MULLEN VS. SEC EAST

- State has fared well against the SEC East in the **Dan Mullen** era. The Bulldogs have won five out of their last seven against the East.
- The Bulldogs are 14-6 vs. the SEC East under Mullen (since 2009): Florida (1-1), Georgia (1-2), Kentucky (7-1), Missouri (1-0), South Carolina (1-2), Tennessee (1-0) and Vanderbilt (2-0). Mullen owns perfect records against Missouri, Tennessee and Vanderbilt.
- The Bulldogs are 7-2 vs. the SEC East at home under Mullen with five straight wins. State's last loss to an SEC East team in Davis Wade Stadium was Oct. 11, 2015 to No. 13 South Carolina (14-12). MSU has outscored the SEC East at home during the current-five game win streak 189-83.
- Next year, MSU will travel to Kentucky on Sept. 22 and then host Florida a week later on Sept. 29.

HOMECOMING HISTORY

MSU owns a 54-21-3 all-time record in Homecoming games, including a 7-1 mark under **Dan Mullen**. The Bulldogs have won seven straight Homecoming games, defeating UAB, UT Martin (twice), Middle Tennessee, Bowling Green, Louisiana Tech and Samford last season. MSU has won 10 out of its last 11 Homecoming games. The only loss during that stretch was to Houston on Oct. 10, 2009 by a score of 31-24 in Mullen's first season. This is the first time since Oct. 23, 1999 that State will host an SEC foe for Homecoming. On that date, the Bulldogs defeated LSU 17-16.

PUTTING UP POINTS

State is putting up points an impressive clip, scoring at least 35 points in four of its six games this year and at least 35 points in nine out of its last 13 games dating back to last season's Kentucky game on Oct. 22. The Bulldogs have scored at least 30 points in 52 of the 109 games under Dan Mullen (47.7 percent). MSU is 53-10 when scoring 25 or more points under Mullen.

WINS BY SEC WEST TEAMS SINCE START OF 2014 SEASON

MSU has been a model of consistency in the difficult SEC West as the Bulldogs have won the third-most games in the division since the start of the 2014 season. A look at the list:

1. Alabama - 47 2. LSU - 30

3. Mississippi State - 29 Texas A&M - 29

5. Auburn - 28 6. Ole Miss - 27

7. Arkansas - 24

MSU RB/QB HAVE NOT LOST A FUMBLE THIS SEASON

MSU's quarterbacks and running backs have not lost a fumble this season. The Bulldogs' first lost fumble occured with 0:37 remaining in the Week 6 game against BYU when **Keith Mixon** fumbled on a kickoff. State still has not LOST a fumble on any offensive possession this season, which includes all 275 rushing attempts this year. The Bulldogs have fumbled only once on their 275 carries this season when Keytaon Thompson did late in the fourth quarter at Auburn on Sept. 30. MSU recovered that fumble. The Bulldogs have gone 28 consecutive quarters (seven straight games) without a lost

Consecutive Carries Without A Fumble

Player	Consecutive Carries W/O Fumble	Last Fumble
RB Aeris Williams	208	3Q at BYU, 10/14/16 (recovered it)
QB Nick Fitzgerald	129	4Q vs. Texas A&M, 11/5/16 (recovered it)
RB Kylin Hill	43	never fumbled
RB Dontavian Lee	40	never fumbled
RB Nick Gibson	36	never fumbled

Consecutive Carries Without A Lost Fumble

Player	Consecutive Carries W/O Lost	Last Lost Fumble
RB Aeris Williams	268	3Q at Texas A&M, 10/3/15 (6:05)
QB Nick Fitzgerald	210	2Q vs. Auburn, 10/8/16 (1:45 on clock)
RB Kylin Hill	43	never fumbled
RB Dontavian Lee	40	never lost a fumble
RB Nick Gibson	36	never lost a fumble

500 YARD TOTAL OFFENSE GAMES BY SEC TEAMS SINCE 2014

Mississippi State leads the SEC with 20 500-yard total offense games since 2014. The Bulldogs racked up five 500-yard offense games a season ago and did so again with 555 yards in the season-opening win over Charleston Southern and 546 against BYU in Week 6. The full list since 2014:

1. Mississippi State - 20

2. Ole Miss - 17
3. Texas A&M - 16
Alabama - 16
5. Auburn - 15
6. Tennessee - 10
7. LSU - 9
Missouri - 9
9. Kentucky - 8
Arkansas - 8
11. Georgia - 7
12. Florida - 5
South Carolina - 5

14. Vanderbilt - 4

FITZGERALD ONE OF THE NATIONS BEST SIGNAL CALLERS

Junior Nick Fitzgerald is in his second season as a starter and owns a 10-9 record as a starter.

- At 6-foot-5, 230 pounds, Fitzgerald was Dak Prescott's primary backup in 2015 before taking the reins. He was offered by only two schools coming out of Richmond Hill (Ga.) High School, MSU and Middle Tennessee. Richmond Hill ran an option style offense and threw only 78 passes as a senior. He played wide receiver as a junior before moving to quarterback.
- With his 103 rushing yards against BYU on Oct. 14, Fitzgerald surpassed Dak Prescott (2012-15) for the MSU career record for 100-yard rushing games by a QB with 10. Fitzgerald has rushed for 100 yards in eight of his last 13 games. He's done it twice this season.
- Fitzgerald's 10 100-yard rushing games already rank in a tie for fifth in MSU career history among all positions:

MSU Career 100-Yard Rushing Games

			U
	Player	Games	Years
1	. Anthony Dixon	17	2006-09
2	. Jerious Norwood	13	2002-05
3	. James Johnson	12	1997-98
4	. Walter Packer	12	1973-76
5	. Nick Fitzgerald	10	2015-present
	Vick Ballard	10	2010-11
	Dicenzo Miller	10	1998-01
	Michael Davis	10	1991-94
	Michael Haddix	10	1979-82
1	0.Dak Prescott	9	2012-15
	Don Smith	9	1983-86

• Fitzgerald has been responsible for 60 career touchdowns. Fitzgerald and Dak Prescott are the only two players in school history to rush for 25+ touchdowns and throw for 25+ touchdowns.

CAREER GAM	IES P	LAYF	ED/ST	'AR'I	ſΈD
Player	'14	' 15	'16	' 17	Total
Johnathan Abram			11/0	6/3	6/3
Fletcher Adams Stephen Adegoke			11/0	6/3	17/3 2/0
Joel Baldwin				1/0	1/0
Hunter Bradley	3/0	12/0	13/0	6/0	34/0
Bennie Braswell				1/0	1/0
Tre Brown		12/0	12/10	6/0	6/0
Brandon Bryant Logan Burnett		13/8	13/10	6/4	32/22 1/0
Deion Calhoun		13/1	9/9	6/6	28/16
Korey Charles				2/0	2/0
Jace Christmann				6/0	6/0
Tolando Cleveland*	13/0	13/10	1/0	6/6	44/16
Ronald Cochran Logan Cooke	9/0	4/0 13/0	1/0	6/0	7/0 38/0
Jamal Couch			11/0	6/0	17/0
Cameron Dantzler				6/0	6/0
Tucker Day				3/0	3/0
Malik Dear		11/0	12/9	0/0	23/9
Lashard Durr Greg Eiland			13/7	6/3	19/10 6/0
Nick Fitzgerald		8/0	13/13	6/6	27/19
Willie Gay Jr.				6/0	6/0
Nick Gibson			3/0	6/0	9/0
Donald Gray		13/0	13/13	6/6	32/19
J.T. Gray	6/0	13/0	13/10	6/3	38/13
Farrod Green Gerri Green		13/1	12/8	6/6	18/14 32/7
Aaron Hamaker		3/0	11/0	2/0	16/0
Dez Harris	6/0	7/0	13/0	6/6	32/6
Grant Harris		5/0	6/0	6/0	17/0
Kylin Hill				6/0	6/0
Braxton Hoyett		7/0	13/0	5/4	25/4
Jesse Jackson Elgton Jenkins		12/0	13/1	6/3	31/4 29/14
Justin Johnson		11/0	13/2	6/0	30/2
Dontea Jones				3/0	3/0
Kendell Jones			1/0	3/0	4/0
Kobe Jones				6/0	6/0
Traver Jung		10/0	13/2	4/0	17/2
Dontavian Lee Leo Lewis		10/0	13/0	6/0	29/0 19/18
Mark McLaurin		12/0	13/6	6/6	31/12
Cameron Miller				1/0	1/0
Osirus Mitchell				3/0	3/0
Keith Mixon			13/1	6/6	19/7
Harrison Moon			12/0	6/0	18/0 6/0
C.J. Morgan Alec Murphy			4/0	5/0	9/0
Gabe Myles	13/3	10/0	13/4	3/3	38/9
Travis O'Connor				1/0	1/0
Dareaun Parker				6/0	6/0
Allen Perkins				2/0	2/0
Jamal Peters		12/2	12/2	6/0	30/4
Josiah Phillips Wyatt Powell		1/0	13/0	6/0 2/0	20/0
Martinas Rankin			13/10	5/5	18/15
Chris Rayford		13/0	13/3	6/3	32/6
Chris Redmon				2/0	2/0
Stewart Reese				6/6	6/6
Kody Schexnayder			4/0	1/0	5/0
Jeffery Simmons Maurice Smitherman			12/3 10/0	6/6	18/9 16/0
Marquiss Spencer			12/0	6/0	18/0
Michael Story			8/2	6/0	14/2
Montez Sweat				6/6	6/6
Cory Thomas		8/0	13/4	2/2	23/6
Deddrick Thomas			10/0	6/0	16/0
Jordan Thomas			12/0	6/0	18/0
Erroll Thompson Keytaon Thompson				6/0	6/0
Reggie Todd				6/0	6/0
Brad Wall			7/0	0/0	7/0
Tim Washington			12/0	6/0	18/0
Evans Wilkerson			12/0	6/0	18/0
Aeris Williams		13/0	13/3	6/6	32/9
Darryl Williams * - Tolando Clevelan	 id plav	 ed in 12	7/0 games	6/6 (0 sta	13/6
* - Tolando Clevelan 2014 and received a					1110) III
a			111 4	. 10.	

#HAILSTATE

BULLDOGS ON 1	NFL R	OSTERS (1	7)
Name	Pos.	Team	Year
Denico Autry	DE	Raiders	4
Johnthan Banks	CB	Texans	5
Fred Brown #	WR	Colts	R
Blaine Clausell #	OL	Panthers	3
Fletcher Cox ^\$	DE	Eagles	6
Dillon Day #	С	Broncos	3
Kaleb Eulls %	DL	Chargers	3
Gabe Jackson \$	OG	Raiders	4
Chris Jones \$	DT	Chiefs	2
Kyle Love	DT	Panthers	6
Benardrick McKinney \$	LB	Texans	3
Pernell McPhee \$	OLB	Bears	7
Dak Prescott ^\$	QB	Cowboys	2
Fred Ross %	WR	Panthers	R
Darius Slay \$	CB	Lions	5
Preston Smith \$	LB	Redskins	3
K.J. Wright ^\$	LB	Seahawks	7

- ^ indicates Pro Bowl selection
- \$ indicates regular starter
- % indicates injured reserve
- # indicates on practice squad



2017 UNIFORM COMBINATIONS

Opponent	Helmet	Jersey	Pants
Charleston So.	Maroon	Maroon	White
at LA Tech	Maroon	White	White
#11 LSU	Maroon	Maroon	Grey
at #11 Georgia	White	White	White
at #13 Auburn	Maroon	White	Maroon
BYU	Maroon	Maroon	Grey
Kentucky			
at Texas A&M			
UMass			
Alabama			
at Arkansas			
Ole Miss			

SEC STANDINGS

SEC Fact

Missouri

SEC West			
Team	Conf.	Overall	
Alabama	4-0	7-0	
Auburn	3-1	5-2	
Texas A&M	3-1	5-2	
LSU	2-1	5-2	
Mississippi State	1-2	4-2	
Ole Miss	1-2	3-3	
Arkansas	0-3	2-4	

SEC East			
Team	Conf.	Overall	
Georgia	4-0	7-0	
Kentucky	2-1	5-1	
South Carolina	3-2	5-2	
Florida	3-2	3-3	
Tennessee	0-3	3-3	
Vanderbilt	0-4	3-4	

1-5

0 - 4

MSU Career Touchdowns Responsible

Pl	ayer	Years	Rush	Pass	TDs
1.	Dak Prescott	2012-15	41	70 & 3	rec. 114
2.	Nick Fitzgerald	2015-р	26	34	60
3.	Don Smith	1983-86	21	31	52
4.	Anthony Dixon	2006-09	46	0	46
5	Tyler Duccell	2010 13	3	42	15

- Fitzgerald ranks fourth in the SEC in rushing touchdowns and leads all SEC QBs this season with seven. He has rushed for multiple touchdowns in a game three times this season and 11 times in his career. The BYU game was the seventh time in Fitzgerald's career that he has thrown for multiple TDs and rushed for multiple TDs in the same game. Three times this year he has done that: Louisiana Tech, LSU and BYU.
- Fitzgerald owns 63 rushes of 10 or more yards in his career, including 14 this season which is sixth among all SEC players. Since the start of the 2016 season, Fitzgerald has produced the second-most 10+ yard rushes (59) in the SEC.

10 or more yard rushes since 2016

- 1. Nick Chubb, Georgia 60
- 2. Nick Fitzgerald, MSU 59 Jalen Hurts, Alabama - 59
- 4. Derrius Guice, LSU 47
- 5. Damarea Crockett, Missouri 46
- Fitzgerald also owns 5 50+yard runs, 4 60+ yard runs and 3 70+ yard runs in his career.
- With his 344-yard performance against BYU last game, Fitzgerald jumped from eighth to fifth in MSU career total offensive yards. He has racked up 5,286

MSU Career Total Offense

Player	Years	Plays	Rush	Pass	Total
Dak Prescott	2012-15	1705	2521	9376	11897
Don Smith	1983-86	1223	1868	5229	7097
John Bond	1980-83	1237	2280	4621	6901
Wavne Madkin	1998-01	1121	146	6336	6482
	Dak Prescott Don Smith John Bond	Dak Prescott 2012-15 Don Smith 1983-86 John Bond 1980-83	Dak Prescott 2012-15 1705 Don Smith 1983-86 1223 John Bond 1980-83 1237	Dak Prescott 2012-15 1705 2521 Don Smith 1983-86 1223 1868 John Bond 1980-83 1237 2280	Player Years Plays Rush Pass Dak Prescott 2012-15 1705 2521 9376 Don Smith 1983-86 1223 1868 5229 John Bond 1980-83 1237 2280 4621 Wavne Madkit 1998-01 1121 146 6336

5. Nick Fitzgerald 2015-p 730 1948 3682 5630

• With his two rushing touchdowns against BYU, Fitzgerald took over fifth place in MSU career rushing TDs with 26. Fitzgerald is one of only three QBs in MSU history to rush for 20 TDs and throw for 20 TDs in a career joining Dak Prescott (2012-15) and Don Smith (1983-86).

MSU Career Rushing Touchdowns

	Player	TDs	Years	Att.	Yds.
1.	Anthony Dixon	42	2006-09	910	3994
2.	Dak Prescott	41	2012-15	536	2521
3.	Vick Ballard	29	2010-11	379	2157
4.	Michael Davis	27	1991-94	578	2721
5.	Nick Fitzgerald	26	2015-р	287	1948

- Fitzgerald averages 6.8 yards per rush, which is currently the MSU career record. The previous record was 6.2 yards per carry by Harvey Johnson from 1938-40 (234 rushes for 1,442 yards).
- Fitzgerald moved into a tie for fourth place in MSU career passing touchdowns with his two tosses against BYU. He heads into the Kentucky game with 34 career passing TDs. He has thrown at least two TDs in four of six games this season.

	Player	TDs	Years	Yds.	Int.
1.	Dak Prescott	70	2012-15	9376	23
2.	Tyler Russell	42	2010-13	5441	23
3.	Derrick Taite	38	1993-96	5232	25
4.	Wayne Madkin	34	1998-01	6336	35
	Nick Fitzgerald	34	2015-n	3682	17

• Fitzgerald is in 10th place in MSU career passing yards. He's thrown for 3,682 yards and is 38 yards shy of ninth place.

Pl	ayer	Yds.	Years	Att.	Cmp.	Pct.
1.	Dak Prescott	9376	2012-15	1169	734	.628
2.	Wayne Madkin	6336	1998-01	887	462	.521
3.	Kevin Fant	5631	2000-03	866	461	.532
4.	Tyler Russell	5441	2010-13	699	410	.587
5.	Derrick Taite	5232	1993-96	734	362	.493
6.	Don Smith	5229	1983-86	738	342	.463
7.	John Bond	4621	1980-83	665	307	.462
8.	Tony Shell	4292	1988-90	715	349	.488
9.	Tommy Pharr	3720	1967-69	648	339	.523
10	. Nick Fitzgerald	13682	2015-р	537	296	.550

MSU LEADS SEC IN BLOCKED PUNTS/KICKS SINCE 2014

MSU has made it a priority under **Dan Mullen** to block kicks and punts. The Bulldogs lead the SEC in blocked kicks and punts since 2014 with 14, including two this season by **Jeffery Simmons** at

Louisiana Tech in Week 2. That tally is third in the nation since 2014. Simmons is tied for the national lead this season. A full list of the 25 MSU's blocked punts and kicks since Mullen became coach:

Date	Opponent	Play
9/12/2009	Auburn	Patrick Hanrahan blocked Punt, Recovered by Robert Elliot, TD
10/10/09	Houston	Fletcher Cox blocked 29-yd FG
9/9/10	Auburn	Fletcher Cox blocked 37-yd FG
10/2/10	Alcorn State	Devin Jones blocked 45-yd FG
11/27/10	Ole Miss	Fletcher Cox blocked PAT
11/19/11	#6 Arkansas	Fletcher Cox blocked 32-yd FG
12/30/11	Wake Forest	Fletcher Cox blocked 33-yd FG
9/1/12	Jackson State	Darius Slay blocked Punt
11/3/12	#16 Texas A&M	Josh Boyd blocked 33-yd FG
8/31/13	#13 Oklahoma State	Nikoe Whitley blocked 49-yd FG
9/7/13	Alcorn State	Nelson Adams blocked Punt
8/30/14	Southern Miss	Preston Smith blocked 30-yd FG
9/6/14	UAB	Kivon Coman blocked Punt
9/13/14	South Alabama	Preston Smith blocked 31-yd FG
11/8/14	UT Martin	Nick James blocked PAT
9/5/15	Southern Miss	Beniquez Brown blocked Punt
10/17/15	Louisiana Tech	Donald Gray blocked Punt
11/14/15	#2 Alabama	Tolando Cleveland blocked 32-yd FG
11/21/15	Arkansas	Beniquez Brown blocked 29-yd FG
9/17/16	#20 LSU	Jonathan Calvin blocked PAT
10/29/16	Samford	Nelson Adams blocked PAT
12/26/16	Miami (Ohio)	Jonathan Calvin blocked PAT
12/26/16	Miami (Ohio)	Nelson Adams blocked 37-yd FG
9/9/17	Louisiana Tech	Jeffery Simmons blocked PAT
9/9/17	Louisiana Tech	Jeffery Simmons blocked Punt, TD

Blocked Kicks/Punts Since 2014

1.	Temp	le -	17
----	------	------	----

2. Oklahoma State - 16

3. Mississippi State - 14

BYU - 14

4. Georgia Tech - 13

FITZGERALD, A-TRAIN BEST 100-YARD QB-RB DUO IN MSU HISTORY

No quarterback-running back combo in MSU history has gone over 100 yards rushing more than **Nick Fitzgerald** and **Aeris Williams**. Four times the duo has gone over 100 yards rushing in the same game. Dak Prescott and Josh Robinson did it twice during the 2014 season. Fitzgerald and Williams have done it twice this season and twice in 2016. The duo did it last game against BYU as Williams, nicknamed "A-Train", had 114 and Fitzgerald produced 103. State has won every game in which Fitzgerald and Williams achieved the feat.

Opponent	Date	Yards Rushing
BYU	10/14/17	Williams (114), Fitzgerald (103)
at Louisiana Tech	9/9/17	Fitzgerald (111), Williams (107)
at Ole Miss	11/26/17	Fitzgerald (258), Williams (191)
#4 Texas A&M	11/5/16	Fitzgerald (182), Williams (140)

MULLEN, FITZGERALD EARN NATIONAL HONORS AFTER LSU

Following its largest victory ever over LSU on Sept. 16, head coach **Dan Mullen** was recognized as the Dodd Trophy National Coach of the Week and quarterback **Nick Fitzgerald** earned Maxwell Award National Player of the Week and Davey O'Brien QB of the Week. It's the second straight year that Mullen has won the honor. He was the recipient following the Bulldogs' 35-28 win over No. 4 Texas A&M last season on Nov. 5. Mullen is the only SEC coach to win the honor multiple times since the start of last season. Fitzgerald, who accounted for four touchdowns against the Tigers, became the first MSU player to claim Maxwell Award Player of the Week honors since Dak Prescott did so following a 48-31 win over No. 6 Texas A&M on Oct. 4, 2014.

25 BULLDOGS MAKE DEBUT IN SEASON OPENER

A total of 25 Bulldogs made their career debut in the season-opening victory over Charleston Southern on Sept. 2: S Johnathan Abram, Steven Adegoke, DT Tre Brown, QB Logan Burnett, DB Korey Charles, K Jace Christman, CB Cameron Dantzler, K Tucker Day, OL Greg Eiland, LB Willie Gay Jr., RB Kylin Hill, TE Dontea Jones, DE Kobe Jones, Cameron Miller, WR

CAREER 100-YARD RECEIVING GAMES

Donald Gray • Sr. • WR (2, 0 in 2017)

207, Samford, 2016

140, Northwestern State, 2015

CAREER 100-YARD RUSHING GAMES

Nick Fitzgerald • Jr. • QB (10*, 2 in 2017)

258, at Ole Miss, 2016

195, South Carolina, 2016

182, Texas A&M, 2016

132, Miami (Ohio), St. Petersburg Bowl, 2016

131, Arkansas, 2016

119, Samford, 2016

111, at Louisiana Tech, 2017

110, at UMass, 2016

107, at Kentucky, 2016

103, BYU, 2017

* - denotes school record by a QB

Aeris Williams • Jr. • RB (5, 3 in 2017)

191, at Ole Miss, 2016

146, LSU, 2017

140, Texas A&M, 2016

114, BYU, 2017

107, at Louisiana Tech, 2017

CAREER 300-YARD PASSING GAMES

Nick Fitzgerald • So. • QB (3, 0 in 2017)

417, Samford, 2016 328, Arkansas, 2016 305, at UMass, 2016

MSU MVPs OF THE GAME

Charleston Southern (Sept. 2)

Offense: WR Gabe Myles Defense: DE Fletcher Adams Special Teams: WR Jesse Jackson

at Louisiana Tech (Sept. 9)

Offense: OL Elgton Jenkins/RB Aeris Williams Defense: DT Jeffery Simmons Special Teams: P Logan Cooke

#11/12 LSU (Sept. 16)

Offense: The entire offensive line Defense: S Mark McLaurin Special Teams: PK Jace Christmann

BYU (Oct. 15)

Offense: RB Aeris Williams Defense: S Brandon Bryant Special Teams: LB J.T. Gray

* MSU coaches select the MVPs of the game every Sunday following victories.

Osirus Mitchell, S C.J. Morgan, Travis O'Connor, OL Dareuan Parker, Allen Perkins, OL Stewart Reese, TE Christian Roberson, LB Montez Sweat, LB Erroll Thompson, QB Keytaon Thompson, WR Reggie Todd. Four true freshmen saw their first career action, including Gay, Keytaon Thompson, Hill and Day.

NINE FIRST-TIME STARTERS

MSU has produced nine first-time starters this season - three on offense and six on defense. Five earned their first starts in the season-opener vs. Charleston Southern, including DE Fletcher Adams, LB Montez Sweat, LB Dez Harris, RT Stewart Reese and LG Darryl Williams. S Johnathan Abram got the starting nod at Louisiana Tech in Week 2. Braxton Hoyett started at defensive tackle in place of injured Cory Thomas in the SEC opener against LSU in Week 3. Redshirt freshman Greg Eiland started at left tackle in the win against BYU on Oct. 14, replacing an injured Martinas Rankin.

TEAM CAPTAINS. GRADUATES

MSU players voted for its team captains the week before the season and they included Sr. CB **Tolando Cleveland**, Sr. LB **Dez Harris**, Sr. WR **Donald Gray** and Sr. OT **Martinas Rankin**. Cleveland returns after suffering a torn ACL during 2016 preseason camp. Gray is one of two players on the squad who have already earned their undegraduate degrees, joining snapper **Hunter Bradley**. Gray graduated from MSU in December 2016 with a degree in sociology.

SPREADING THE WEALTH

MSU is known for spreading the wealth among its receivers/backs through the air in **Dan Mullen's** tenure. A total of 11 different players caught a pass in the season-opener, representing the most since 11 did so against Vanderbilt on Nov. 22, 2014. Since **Billy Gonzales** took over as wide receivers coach in 2013, MSU has produced 12 games in which 10 or more players make catches and 34 games in which eight or more players make catches. Eight players caught a pass last game against BYU.

NOTING THE OFFENSIVE LINE

- MSU has a combined 60 starts among its offensive line led by Deion Calhoun's 15.
- Junior **Elgton Jenkins** made his first start at center in the season-opener and has settled into the position, starting all six games there. Jenkins has now started at every position on the line during his career.
- Stewart Reese and Greg Eiland are the newcomers to the group. Reese redshirted last season before seeing his first career action as a starter at right tackle in the opener. Reese played a dominant game against LSU in Week 3. Eiland, filling in for an injured Martinas Rankin, started at left tackle in Week 6 against BYU.
- MSU's two-deep on its offensive line is made up of one senior (Rankin), two juniors, four sophomores and three redshirt freshmen. Against BYU in Week 6, the line was made up of two redshirt freshmen at tackle, two juniors and one sophomore.
- The Bulldogs have allowed only three sacks this season (1 by LSU, 2 by Auburn). That is the fewest amount of sacks allowed by any team in the SEC this year and the third-fewest in the FBS behind only Army and Colorado State. The next closest in the SEC is Missouri with five.
- Left guard **Darryl Williams** was named SEC Offensive Lineman of the Week on Sept. 17 following the Bulldogs' dominant win over No. 11 LSU. Williams graded out the highest for MSU (99%) and had three knockdowns in the start. Williams was the first MSU offensive lineman to earn the honor since **Martinas Rankin** on Nov. 7, 2016 following a win over No. 4 Texas A&M.

MULLEN THE SEC KING OF DEVELOPING NFL QBS

No current SEC head coach has directly coached more current NFL starting quarterbacks than **Dan Mullen**. Three of Mullen's proteges

started in Week 1 of the NFL season, including Dallas' Dak Prescott, Kansas City's Alex Smith and Carolina's Cam Newton. Smith dominated the defending Super Bowl champions, becoming the first quarterback with 300-plus yards, four TDs and no interceptions against coach Bill Belichick. Prescott, a once three-star recruit, became the first MSU QB to start a game under center in the NFL in 2016 since Joe Reed of the Detroit Lions did so on Dec. 2, 1979. Prescott went on to become NFL Rookie of the Year and became the first Cowboys quarterback to reach the Pro Bowl as a rookie. Mullen coached veteran Alex Smith at Utah and Cam Newton for two seasons at Florida.

Current SEC Head Coaches who directly worked with current NFL QB starters:

Bret Bielema – Russell Wilson (2011, HC at Wisconsin)
Gus Malzahn – Cam Newton (2010, OC/QB at Auburn)
Dan Mullen – Alex Smith (2003-04, QB at Utah)
Cam Newton (2007-08, OC/QB at Florida)

Dak Prescott (2011-15, HC at MSU)
Kevin Sumlin – Case Keenum (2008-2011, HC at Houston)

MSU DOMINATES LSU IN SEC OPENER

For the first time since Oct. 23, 1999, MSU beat then-No. 11 LSU in Starkville as the Bulldogs throttled the Tigers in the SEC opener, 37-7.

- It was the largest margin of victory in the 111-year series history for MSU. The previous was +25 in a 25-0 blanking of the Tigers on Nov. 13, 1954 in Baton Rouge.
- It was the most points scored by MSU in a win over LSU since beating the Tigers 45-26 on Nov. 12, 1983 in Baton Rouge. It was also the fewest points allowed by MSU against the Tigers since the Bulldogs won 16-6 on Nov. 15, 1975 in Baton Rouge.
- The 285 rushing yards accumulated by MSU was the most allowed under defensive coordinator Dave Aranda (previous was by Alabama with 218 in 2016).

LARGEST MARGINS OF VICTORY OVER RANKED TEAMS

MSU's 37-7 blowout of then-No. 11 LSU was by a historic margin. It was the largest margin of victory over an Associated Press ranked team since State topped No. 12 Vanderbilt, 33-0, on Oct. 17, 1942. A look at the top three largest margins of victories over ranked teams in MSU history:

+33 - def. No. 12 Vanderbilt, 33-0, on Oct. 17, 1942 in Nashville

+30 - def. No. 11 LSU, 37-7, on Sept. 16, 2017 in Starkville

+28 - def. No. 15 Florida State, 55-27, on Oct. 14, 1978 in Starkville

DEFENSE CRACKS RECORD BOOKS IN SEASON OPENER

In a 49-0 blanking of Charleston Southern, MSU cracked the record books in the process:

- MSU tallied its first shutout since blanking Vanderbilt, 51-0, on Nov. 22, 2014. It was the third shutout of the **Dan Mullen** era. (Vanderbilt and Southern Miss in 2014)
- The Bulldogs allowed the fewest total yards per play in school history (0.7), breaking the previous mark of 1.35 vs. Howard College on Sept. 21, 1963 (a span of 19,705 days from Sept. 2).
- MSU allowed only 33 yards of total offense, the fewest allowed since 26 against Howard on Sept. 21, 1963.
- MSU held Charleston Southern to two first downs, the fewest since that Howard 1963 game. CSU also never crossed the 50-yard line.
- The Bulldogs recorded two safeties in the first half against CSU with **Fletcher Adams** involved in both. It was the first time MSU tallied a safety since Oct. 15, 2011, versus South Carolina and the first time the program had recorded multiple safeties in a game since Sept. 30, 2000 against Florida.
- The MSU defense held CSU to 18 rushing yards, representing the fewest allowed by MSU since Kentucky had two yards on Nov. 3, 2001.

RANKINGS

ACC		CI	١٦	ren	DI	RESS
A 00	1		١		r	$(\Gamma, \mathcal{O}, \mathcal{O})$

RK	TEAM	REC.	POINTS
1.	Alabama (61)	7-0	1525
2.	Penn State	6-0	1432
3.	Georgia	7-0	1417
	TCU	6-0	1322
5.	Wisconsin	6-0	1241
6.	Ohio State	6-1	1184
7.	Clemson	6-1	1117
8.	Miami	5-0	1109
9.	Oklahoma	5-1	1066
10.	Oklahoma State	5-1	900
11.	USC	6-1	886
12.	Washington	6-1	811
13.	Notre Dame	5-1	798
14.	Virginia Tech	5-1	727
15.	Washington State	6-1	578
16.	NC State	6-1	573
	South Florida	6-0	573
18.	Michigan State	5-1	563
19.	Michigan	5-1	558
20.	UCF	5-0	387
21.	Auburn	5-2	303
22.	Stanford	5-2	274
23.	West Virginia	4-2	157
24.	LSU	5-2	108
25.	Memphis	5-1	62

RV: San Diego State 56, Texas A&M 46, Iowa State 16, Virginia 10, Kentucky 8, Utah 4, **Mississippi State 3**, Iowa 2, Navy 2, South Carolina 2, Texas Tech 2

USA TODAY COACHES

\mathbf{c}		COMULIE	10
RK.	TEAM	REC.	POINTS
1.	Alabama (63)	7-0	1575
2.	Penn State	6-0	1483
3.	Georgia	7-0	1450
4.	TCU	6-0	1345
5.	Wisconsin	6-0	1338
6.	Ohio State	6-1	1243
7.	Miami	5-0	1144
8.	Clemson	6-1	1106
9.	Oklahoma	5-1	1079
10.	USC	6-1	930
11.	Oklahoma State	5-1	917
12.	Washington	6-1	914
13.	South Florida	6-0	716
14.	Virginia Tech	5-1	701
15.	Michigan	5-1	657
16.	Notre Dame	5-1	614
17.	NC State	6-1	573
18.	Washington State	6-1	564
19.	Michigan State	5-1	469
20.	UCF	5-0	439
21.	Auburn	5-2	354
22.	Stanford	5-2	286
23.	West Virginia	4-2	144
24.	Texas A&M	5-2	94
25.	LSU	5-2	80
RV	: Kentucky 64, Memph	is 50, Virginia 42,	San

Diego State 39, South Carolina 19, Utah 14, Navy 9,

Mississippi State 6, Boise State 4, Colorado State 4.

BULLDOGS WEEK-BY-WEEK

WK.	AP	COACHES	
Preseason	NR	RV	
Week 2 (9/4)	RV	RV	
Week 3 (9/10)	RV	RV	
Week 4 (9/17)	17	19	
Week 5 (9/24)	24	24	
Week 6 (10/1)	NR	RV	
Week 7 (10/8)	NR	RV	
Week 8 (10/15)	RV	RV	

MISCELLANEOUS STATS

TURNOVER CHART

	Ford	ed by I	MSU			Force	d By C	Opponent	
Opponent	Fun	ı Int	Tot	Pts Off	Margin	Fum		Tot	Pts Off
Charleston Southern	0	0	0	0	-	0	0	0	0
at Louisiana Tech	1	1	2	20	+1	0	1	1	6
LSU	0	0	0	0	-	0	0	0	0
at Georgia	1	0	1	0	-1	0	2	2	10
at Auburn	2	0	2	3	-	0	2	2	7
BYU	1	1	2	14	-1	1	2	3	7
Kentucky									
at Texas A&M									
UMass									
Alabama									
at Arkansas									
Ole Miss									
TOTALS	5	2	7	37	-	1	7	8	30

REDZONE CHART

			MSU	*- in	cludes	OT		01	pponei	ıts	*- inclu	des O	Γ
	Insid	e	Run/			Score		Insid	e	Run/			Score
Opponent	20	TD	Pass	TD Pct.	FG	Pct.	Opponent	20	TD	Pass	TD Pct.	FG	Pc
Charleston Southern	7	6	3/3	.857	0	.857	Charleston Southern	0	0	0/0	.000	0	.00
at Louisiana Tech	5	3	1/2	.600	1	.800	at Louisiana Tech	5	2	1/1	.400	1	.60
LSU	6	3	2/1	.500	2	.833	LSU	1	1	1/0	1.000	0	1.00
at Georgia	3	0	0/0	.000	1	.333	at Georgia	1	1	1/0	1.000	0	1.00
at Auburn	3	1	0/1	.333	1	.667	at Auburn	4	4	3/1	1.000	0	1.00
BYU	5	4	3/1	.800	0	.800	BYU	0	0	0/0	0.000	0	0.00
Kentucky							Kentucky						
at Texas A&M							at Texas A&M						
UMass							UMass						
Alabama							Alabama						
at Arkansas							at Arkansas						
Ole Miss							Ole Miss						
TOTALS	29	17	9/8	.586	5	.759	TOTALS	11	8	6/2	.727	1	.81

REWRITING THE MISSISSIPPI STATE RECORD BOOKS IN THE DAN MULLEN ERA (2009-PRESENT)

110

individual and team single-game, single-season and career statistical records have been broken in the Dan Mullen era.

Individual Single-Game (16 overall)

Rushing Yards - Nick Fitzgerald; 258 at Ole Miss (2016)

Rushing Yards by a Quarterback - Nick Fitzgerald; 258 at Ole Miss (2016)

Yards Per Rush - Nick Fitzgerald; 18.4 at Ole Miss (2016) - 2nd SEC history

Total Offense - Dak Prescott; 554 at Arkansas (2015)

Total Plays - Dak Prescott; 70 at Alabama (2014)

Touchdowns Responsible For - Dak Prescott; 7 at Arkansas (2015) & Nick Fitzgerald; 7 vs. Samford (2016)

Completions - Dak Prescott; 38 at Arkansas (2015)

Completion Percentage - Dak Prescott; .769 vs. Texas A&M (2014)

Passing Yards - Dak Prescott; 508 at Arkansas (2015)

Passing Touchdowns - Dak Prescott; 5 at Arkansas (2015) & Nick Fitzgerald; 5 vs. Samford (2016)

Consecutive Attempts Without an INT - Dak Prescott; 52 vs. LSU (2015)

Receiving Yards - Jameon Lewis; 220 vs. Rice (2013)

Receiving Touchdowns - Chad Bumphis; 3 vs. Troy (2012) & Donald Gray; 3 vs. Samford (2016)

Interceptions - Richie Brown; 3 vs. Texas A&M (2014)

Interception Return Yards - Johnthan Banks; 120 vs. Florida (2009)

Interception Touchdowns - Johnthan Banks; 2 vs. Florida (2009)

Team Single-Game (8 overall)

Yards Per Rush - 9.7 at Ole Miss (2016)

Passing Attempts - 54 vs. LSU (2015)

Passing Completions - 34 vs. LSU (2015)

Completion Percentage - .800 vs. Memphis (2010)

Passing Yards - 508 at Arkansas (2015)

Touchdown Passes - 5 at Arkansas (2015); vs. Georgia Tech (2014); vs. Samford (2016)

Total Plays - 100 vs. Arkansas (2010)

Total Offense - 669 vs. Samford (2016)

Yards Per Play Allowed - 0.7 vs. Charleston Southern (2017)

Individual Single-Season (36 overall)

Rushing Yards – Anthony Dixon; 1,391 (2009)

Yards Per Rush - Nick Fitzgerald; 7.1 (2016)

Rushing Yards by a Quarterback - Nick Fitzgerald; 1,375 (2016)

Rushing Yards Per Game - Anthony Dixon; 126.5 (2009)

100-Yard Rushing Games – Anthony Dixon; 8 (2009) & Nick Fitzgerald; 8 (2016)

100-Yard Rushing Games by a Quarterback - Nick Fitzgerald; 8 (2016)

Rushing Touchdowns - Vick Ballard; 19 (2010)

Total Offense - Dak Prescott; 4,435 (2014)

Total Offense Yards Per Game - Dak Prescott; 341.2 (2014)

Touchdowns Responsible For – Dak Prescott; 41 (2014)

Passing Attempts - Dak Prescott; 477 (2015)

Passing Completions - Dak Prescott; 316 (2015)

Completion Percentage - Dak Prescott; .662 (2015)

Passing Yards - Dak Prescott; 3,793 (2015)

Passing Yards Per Game - Dak Prescott; 291.8 (2015)

200-Yard Passing Games - Dak Prescott; 12 (2014, 2015)

300-Yard Passing Games - Dak Prescott; 7 (2015)

Passing Touchdowns - Dak Prescott; 29 (2015)

Passing Efficiency - Dak Prescott; 151.7 (2014)

Consecutive Attempts Without an INT - Dak Prescott; 239 (2015)

Consecutive Games with a Touchdown Pass - Dak Prescott; 13 (2014)

Receiving Touchdowns – Chad Bumphis; 12 (2012)

Receptions - Fred Ross; 88 (2015)

100-Yard Receiving Games - Fred Ross; 5 (2015)

Points Scored - Vick Ballard; 120 (2010)

Touchdowns Scored - Vick Ballard; 20 (2010)

PAT Kicks Attempted – Evan Sobiesk, 59 (2014)

PAT Kicks Made – Evan Sobiesk; 56 (2014)

Most Kickoff Returns - Leon Berry; 38 (2009)

Kickoff Return Yardage - Leon Berry; 1,015 (2009)

Kickoff Return Touchdowns – Jameon Lewis; 1 (2012) & Brandon Holloway (2015)

Yards Per Kickoff Return - Leon Berry; 26.8 (2010)

Interceptions - Corey Broomfield; 6 (2009)

Return Yards Per Interception – Johnthan Banks; 36.2 (2009)

Interceptions Return Yards - Johnthan Banks; 145 (2009)

Interceptions Returned for a Touchdowns – Johnthan Banks & Corey Broomfield; 2 (2009)

Team Single-Season (18 overall)

Total Offensive Yards - 6,679 (2014)

Total Plays - 1,001 (2014)

Yards Per Play - 6.7 (2014)

Per Game Offense - 513.8 (2014)

Points Scored - 480 (2014)

Points Per Game - 36.9 (2014)

Most Offensive Touchdowns - 60 (2014)

Total First Downs - 334 (2014)

Yards Per Rush - 5.6 (2016)

Passing Yardage - 4,113 (2015)

Passing Yards Per Game - 316.4 (2015)

Completion Percentage - .662 (2015)

Completions - 331 (2015)

Passing Touchdowns - 31 (2014)

Blocked Kicks - 4 (2014, 2015)

Most PAT Kicks Made - 60 (2014)

100-Yard Receiving Games - 8 (2015)

Tackles For Loss - 98 (2015)

Individual Career (31)

Rushing Attempts - Anthony Dixon; 910 (2nd in SEC history)

Rushing Yards - Anthony Dixon; 3,994 (8th in SEC history)

Rushing Yards by a Quarterback - Dak Prescott; 2,521 (3rd in SEC history)

100-Yard Rushing Games – Anthony Dixon; 17

100-Yard Rushing Games by a Quarterback - Nick Fitzgerald; 10

Rushing Touchdowns – Anthony Dixon; 42 (7th in SEC history)

All-Purpose Yards - Anthony Dixon; 4,443

Total Plays – Dak Prescott; 1,709 (4th in SEC history)

Total Offense - Dak Prescott; 11,897 (3rd in SEC history)

Touchdowns Responsible - Dak Prescott; 114 (4th in SEC history)

Passing Attempts - Dak Prescott; 1,169 (19th in SEC history)

Completions - Dak Prescott; 734 (12th in SEC history)

Completion Percentage - Dak Prescott; .628 (12th in SEC history)

Consecutive Attempts Without an INT - Dak Prescott; 288 (3rd in SEC history)

Passing Touchdowns – Dak Prescott; 70 (16th in SEC history)

Passing Yards - Dak Prescott; 9,376 (11th in SEC history)

200-Yard Passing Games - Dak Prescott; 29

300-Yard Passing Games - Dak Prescott; 9

400-Yard Passing Games - Dak Prescott; 2

Passing Efficiency – Dak Prescott, 146.1 (12th in SEC history)

Interception Percentage – Dak Prescott; .0196 (4th in SEC history)

Receptions - Fred Ross; 199 (9th in SEC history)

Receiving Yards - Fred Ross; 2528

Receiving Touchdowns – Chad Bumphis; 24 (15th in SEC history)

100-Yard Receiving Games - Fred Ross; 10

Consecutive Games with a Reception - Fred Ross; 35

Points - Anthony Dixon: 276

Touchdowns Scored - Anthony Dixon; 46 (6th in SEC history)

Yards Per Kickoff Return - Leon Berry; 26.7 (6th in SEC history)

Kickoff Return Yards Per Game – Leon Berry; 84.6

Kickoff Return Touchdowns – Leon Berry; 2

BOLD - denotes current player



GAME 7 DEPTH CHART

OFFENS	E	Ht.	Wt.	ClExp.	Notable
WR (X) 6	Donald Gray 🖛	5-10	200	Sr2L	9 career TD catches and 1,250 yds Averages 15.8 yds per catch Team leader in catches in '17 (17)
17	Jamal Couch	6-4	227	So1L	Combined 4 catches for 103 yds, 1 TD in last 2 games 2 rec., 43 yds, 1 32-yd TD vs. BYU
WR (H) 23		5-8	187	So1L	Second on team in catches (16) Made at least 1 catch in 5 of 6 games 5 rec. for 69 yds vs. BYU
18		5-9	187	So1L	Caught TD pass vs. CSU, LSU 15 career catches and 3 career TDs 2 catches for 22 yds vs. BYU
WR (Z) 5	Gabe Myles	6-0	195	Sr3L	5th-year Sr. w/5 career TDs - 4 rec, 1 rush Missed LSU, UGA, AU games (foot) Returned vs. BYU
86	Jesse Jackson	6-2	210	Jr2L	Started in place of Myles vs. LSU, UGA, AU 2017: 9 rec., 75 yds Seeking first career TD
LT 55	Martinas Rankin	6-5	315	Sr1L	Played in 17 games, 14 starts 1x SEC Off. Lineman of Week Missed the BYU game (ankle)
LG 73	Greg Eiland	6-8	330	RFrRS SoSQ	Made first career start vs. BYU last game and played well
LG 73 56	Darryl Williams Dareuan Parker	6-2	305	RFrRS	Played in 13 career games with 6 starts SEC Offensive Lineman of Week vs. LSU (99% grade, 3 KDs) Played in all 6 games mostly on FG/PAT units Saw significant time at LG in 2nd half vs. BYU
C 74	Elgton Jenkins	6-4	313	Jr2L	Owns starts at C (6), LT (5), LG (2), RT (1) 29 games played Graded out highest, 2 KDs at LA Tech
75	Harrison Moon	6-5	290	So1L	Played in 18 games and saw significant action in second half vs. BYU 2x SEC Honor Roll
RG 61		6-3	315	Jr2L	Second straight year as starter at RG 16 career starts (most OL on team), 29 games played
67	Michael Story	6-4	305	So1L	Played in 13 games with two starts Moved to LG at LA Tech, playing most of the second half
RT 51	Stewart Reese	6-5	333	RFrRS	Dominant performance vs. LSU with 2 KDs First-year starter after redshirting last season
79	Evans Wilkerson	6-5	315	SoSQ	Walk-on offensive lineman who is in third season Played most of second half vs. BYU
TE 82	Farrod Green	6-3	236	So1L	MSU's receiving yards leader in Game 1 with 2 catches for 68 yds Seeking first catch since Week 3
81	Justin Johnson	6-3	247	Jr2L	Career game at Auburn with 3 rec., 1 TD (5 yd TD) 2017: 4 rec., 14 yds, 1 TD
-or- 83	Jordan Thomas	6-5	280	Sr1L	Physically impressive 2nd-year player 2017: 8 catches for 67 yds, 1 TD (17-yd TD catch at LA Tech)
RB 22		6-1	217	Jr2L	Nickname "A-Train" 5 career 100 yd rush games, 3x this season (LATech, LSU, BYU) 114 rush yds last gm
28	Dontavian Lee	6-1	235	Jr2L	Played in 29 games with no starts 2017: 11 carries, 45 yds, 1 TD Nickname "D-Lee" Highest PR signes for MSU since 2002 MSU's 2nd leading much or (42 carries, 224 yds, 1 TD)
-or- 8	Kylin Hill Nick Gibson	5-11 5-11	212	FrHS So1L	Highest RB signee for MSU since 2002 MSU's 3rd-leading rusher (43 carries, 234 yds, 1 TD) Rushed for at least 20 yds last four games 3 carries for 23 yds (7.7 avg) vs. BYU
$\frac{\text{-or- }21}{\text{QB}}$	Nick Fitzgerald	6-5	230	Jr2L	Maxwell National Player of Week vs. LSU Career: 5,630 yds total offense, 60 TDs, 10 100-yd rush gms
	Keytaon Thompson	6-4	222	FrHS	2016 La. Gatorade POY 3x state champ Played 4Q last 3 games at UGA, AU, BYU 2017: 7-18, 1 TD
10	reguent mompoon	0 1		11. 110	2010 Lat. Gallottade 1 0 1 50 State Chairly 1 Myord 1 Q and 5 Qualities at 0 0313/110/2010 2017. 7
DEFENS	E	Ht.	Wt.	ClExp.	Notable
DE 43		6-2	270	So1L	Recorded two safeties in first career start vs. CSU 2017: 9 tackles, 1.5 TFL, 1 FF
52	Kobe Jones	6-4	275	RFrRS	Led all SEC freshmen with 2.5 TFL in Week 1 Made his debut and had six tackles, 1 FF Week 1
NG 94	Jeffery Simmons	6-4	301	So1L	2x SEC Defensive Lineman of Week (vs. LT, LSU) SEC Honor Roll 4 TFL this season, 2 FF, 2 TDs, 1 FR
95	Braxton Hoyett	6-3	304	Jr1L	4 straight starts at DT in place of C. Thomas 2017: 5 tackles, 1 TFL Missed season-opener (injured)
DT 34	Cory Thomas	6-5	303	Jr2L	23 games played and 6 career starts DNP vs. LSU, UGA, AU, BYU (foot) Injured at LA Tech
-or- 95		6-3	304	Jr1L	3 straight starts at DT in place of C. Thomas 2017: 6 tackles, 1 TFL Missed season-opener (injured)
96	Tre Brown	6-4	305	JrRS	At least 3 tackle in all 6 games Season-best 3 tackles, 1 TFL at UGA Forced fumble at Auburn
-or- 90	Grant Harris	6-3	285	JrSQ	Played in 17 career games with no starts At least 1 tackle in all 6 games SEC Honor Roll
OLB 9	Montez Sweat	6-6	240	JrJC	3 straight games with at least 0.5 TFL 1 TFL, 1 fum. recov at AU 5 tackles, 1 TFL last game vs. BYU
MLB 11	Marquiss Spencer Dez Harris	6-4	275 243	So1L Sr3L	2017: 9 tackles, 1.5 TFL, 0.5 sacks 2 tackles, 1 TFL at UGA 1 tackle and fum. recov. vs. BYU Vocal leader of the D Overcome three torn ACLs Team leader in tackles (38) Career-high 12 tackles at UGA
40	Erroll Thompson	6-1	250	RFrRS	Career-high 6 tackle game at UGA 15 tackles on the year 3 tackles last game vs. BYU
MOLB 10	Leo Lewis	6-2	235	So1L	2016 FWAA Freshman AA 8 tackles, 1 forced fum vs. LSU 2017: 21 tackles in 3 straight gms
6	Willie Gay Jr.	6-2	230	FrHS	2017 U.S. Army All-American from Starkville 10 tackles, 1 TFL on the year
OLB 4	Gerri Green	6-4	250	Jr2L	112 career tackles, 7.0 TFL 2017 SEC FB Leadership Council 2 tackles, 1 TFL, 1 QBH vs. BYU
3	Traver Jung	6-4	226	Sr1L	Played in 17 career games with 2 starts DNP at UGA, AU Wears No. 3 to honor his late grandmother
CB 25	Lashard Durr	5-11	195	Sr1L	Starts vs. CSU, LA Tech, UGA 31 career tackles, 0 INT Started 10 career games 5 tackles in '17
-or- 24	Chris Rayford	6-0	202	Jr2L	Season-best 5 tackles, 1 TFL last game vs. BYU Started back-to-back games 6 career starts
S 41		6-2	215	Jr2L	Third on team in tackles (31) 1 INT this year Played in 30 games with 12 starts 3 tackles last game
12	J.T. Gray	6-0	202	Sr3L	MSU's current career tackle (182) and TFL (13) leader At least 6 tackles in 5 of 6 gms Game-high 8 tackles vs. BYU
S 1	Brandon Bryant	6-0	215	Jr2L	Career-best 11 tackles, 0.5 TFL at Auburn First INT of season last game vs. BYU Timed at 4.24 in 40
38	Johnathan Abram	6-0	210	JrJC	No. 1 JUCO safety last year at Jones County, UGA transfer 5th on team in tackles (25)
29 CB 7	C.J. Morgan Tolando Cleveland	6-0	202	RFrRS	5 tackles, 1 TFL on the year Former 4-start recruit out of Parkway HS in Bossier, La. Peturned from torn ACL in left knee in Aug 2016 15 career starts. Started all 6 games this year.
<u>CB</u> / 2	Jamal Peters	6-0	194 218	Sr3L Jr2L	Returned from torn ACL in left knee in Aug. 2016 15 career starts Started all 6 games this year His 2nd year at CB after playing S 30 games played with 4 starts 3 tackles, fum recov at UGA
2	Januar 1 eters	0-2	210)12L	This 2 lid year at GD after playing 5 50 games played with 4 starts 5 tackes, fulli recov at OGA
SPECIAL	TEAMS	Ht.	Wt.	ClExp.	Notable
PK 47	Jace Christmann	6-0	195	RFrRS	Walk-on who leads SEC in FG% (5-5) Season-long: 45 vs. LSU Did not attempt FG last gm 15-15 on PATs
42	Tucker Day	6-0	206	FrHS	'17 U.S. Army All-American who enrolled in summer 2-of-4 FGs, making 40 and 36 8-10 PATs
	Logan Cooke	6-5	230	Sr3L	2017: 64.4 avg, 22 TBs Career: 62.4 avg, 53 TBs 4th straight year as KO specialist
P 43		6-5	230	Sr3L	8th in nation in punting avg (46.2) Career-best 53.0 avg last game vs. BYU Career long is 68 5 straight of 50+
27	Kody Schexnayder	5-10	203	So1L	Preferred walk-on thrust into action last year after Cooke injury Averages 36.5 with long of 52 vs. A&M
KR 6	Donald Gray	5-10	200	Sr2L	6 career returns for 168 yards and 0 TD Career long 52 yd return in season-opener vs. CSU
23	Keith Mixon	5-8	187	So1L	Averages 22.9 yards per return for career 2017: 17.8 avg Had season-long 25 vs. BYU last game
PR 6	Donald Gray 🖛	5-10	200	Sr2L	Career: 7 returns for 77 yds, including career-long 39 in Week 3 vs LSU 2017: 11.5 avg
5	Gabe Myles	6-0	195	Sr3L	Returned the first punts of his career in opener This season, 5 returns for 18 yards
LS 53	Hunter Bradley		240	Sr2L	Third straight year as primary snapper Played in 34 career games with all successful snaps
H 43	Logan Cooke	6-5	230	Sr3L	Fourth straight year as the holder

BOLD - denotes primary starter last year — denotes MSU graduate

🔰 📑 🧓 @HAILSTATEFB

CAREER STARTS BY POSITION

OFFENSE

LT

Martinas Rankin - 15 Elgton Jenkins - 5 Greg Eiland - 1

LG

Darryl Williams - 6 Michael Story - 2 Elgton Jenkins - 2

C

Elgton Jenkins - 6

RG

Deion Calhoun - 16

RT

Stewart Reese - 6 Elgton Jenkins - 1 TE

Farrod Green - 14 Justin Johnson - 2

WR

Donald Gray - 19 Gabe Myles - 10 Malik Dear - 9 Keith Mixon - 7 Jesse Jackson - 4

RB

Aeris Williams - 9

QB

Nick Fitzgerald - 19

DEFENSE

DE

Fletcher Adams - 3 Montez Sweat - 2

DT

Jeffery Simmons - 9 Cory Thomas - 6 Braxton Hoyett - 3 Tre Brown - 1

LB

Leo Lewis - 17 J.T. Gray - 9 Gerri Green - 6 Dez Harris - 6 Montez Sweat - 4 Traver Jung - 2 S

Brandon Bryant - 22 Mark McLaurin - 12 J.T. Gray - 3 Johnathan Abram - 3 Jamal Peters - 2

CB

Tolando Cleveland - 16 Lashard Durr - 9 Chris Rayford - 6 Jamal Peters - 2

OFFENSIVE	OFFENSIVE GAME-BY-GAME STARTERS													
Game	WR (X)	WR (H)	WR (Z)	LT	LG	C	RG	RT	TE	RB	QB			
Charleston So.	Gray	Mixon	Myles	Rankin	Williams	Jenkins	Calhoun	Reese	Green	Williams	Fitzgerald			
at LA Tech	Gray	Mixon	Myles	Rankin	Williams	Jenkins	Calhoun	Reese	Green	Williams	Fitzgerald			
LSU	Gray	Mixon	Jackson	Rankin	Williams	Jenkins	Calhoun	Reese	Green	Williams	Fitzgerald			
at Georgia	Gray	Mixon	Jackson	Rankin	Williams	Jenkins	Calhoun	Reese	Green	Williams	Fitzgerald			
at Auburn	Gray	Mixon	Jackson	Rankin	Williams	Jenkins	Calhoun	Reese	Green	Williams	Fitzgerald			
BYU	Gray	Mixon	Myles	Eiland	Williams	Jenkins	Calhoun	Reese	Green	Williams	Fitzgerald			
Kentucky														
at Texas A&M														
UMass														
Alabama														
at Arkansas														
Ole Miss														

DEFENSIVE	GAME-1	BY-GAME	STARTER	RS							
Game	DE	NG	DT	OLB	MLB	MOLB	OLB	CB	S	S	CB
Charleston So.	Adams	Simmons	Thomas	Sweat	Harris	Lewis	Green	Durr	McLaurin	Bryant	Cleveland
at LA Tech	Sweat	Simmons	Thomas	Green	Harris	Gray (S)	Abram (S)	Durr	McLaurin	Bryant	Cleveland
LSU	Gray (S)	Simmons	Brown	Sweat	Harris	Lewis	Green	Rayford	McLaurin	Bryant	Cleveland
at Georgia	Adams	Simmons	Hoyett	Green	Harris	Lewis	Sweat	Durr	McLaurin	Abram	Cleveland
at Auburn	Sweat	Simmons	Hoyett	Green	Harris	Lewis	Gray (S)	Rayford	McLaurin	Bryant	Cleveland
BYU	Adams	Simmons	Hoyett	Green	Harris	Lewis	Sweat	Rayford	McLaurin	Abram	Cleveland
Kentucky											
at Texas A&M											
UMass											
Alabama											
at Arkansas											
Ole Miss											

PLAYER CAREER HIGHS

UMass, '16

Auburn, '17

Auburn, '17

Three Times LSU, '17 Charleston So., '17

Louisiana Tech, '17 Charleston So., '17

UT Martin, '14

Four Times

3 BYU, '17

Twice

PLAY		K LAI	KEE	K HI	4H5			
RUSHING								
Player	Carries	Opponent	Yards	Opponent	TDs	Opponent	Long	Opponent
Malik Dear	5	Kentucky, '16	77	Kentucky, '16	1	Twice, Last at UK, '16	52	Texas A&M, '15
Nick Fitzgerald	20	Texas A&M, '16	258	Ole Miss, '16	4	Arkansas, '16	74	Twice
Nick Gibson	6	Charleston So., '17	52	Georgia, '17	None		15	Louisiana Tech, '17
Kylin Hill	10	Louisiana Tech, '17	62	Twice	1	Louisiana Tech, '17	19	Charleston So., '17
Dontavian Lee	5	Troy, '15	44	Troy, '15	1	Charleston So., '17	23	Troy, '15
Keith Mixon	5	Samford, '16	38	Samford, '16	None		15	Samford, '16
Alec Murphy	2	Charleston So., '17	9	Charleston So., '17	None		6	Charleston So., '17
Deddrick Thomas	1	Twice	7	Louisiana Tech, '17	None		7	Louisiana Tech, '17
Keytaon Thompson	6	Charleston So., '17	36	Charleston So., '17	None		16	Charleston So., '17
Aeris Williams	25	Ole Miss, '16	191	Ole Miss, '16	2	Ole Miss, '16	36	Ole Miss, '16
PASSING								
Player	Attempts	Opponent	Completions	Opponent	Yan	rds Opponent	TDs	Opponent
Nick Fitzgerald	39	UMass, '16	26	UMass, '16	4	117 Samford, '16	5	Samford, '16
Keytaon Thompson	7	Charleston So., '17	4	Charleston So., '17		35 Charleston So., '17]	Charleston So., '17
RECEIVING								
Player	Receptions	Opponent	Yards	Opponent	T	Ds Opponent	Lo	ng Opponent
Jamal Couch	2	Four Times	60	Auburn, '17		1 Twice		32 Twice
Malik Dear	6	LA Tech, '15	70	LA Tech, '15		2 Ole Miss, '15		27 LA Tech, '15
Nick Gibson	1	Charleston So., '17	4	Charleston So., '17	No	one		4 Charleston So., '17

Reggie Todd
Aeris Williams
PUNTING

Donald Gray

Farrod Green

Jesse Jackson

Justin Johnson

Dontavian Lee Keith Mixon Osirus Mitchell

Jordan Thomas

Deddrick Thomas

Gabe Myles

Player	No.	Opponent	Yards	Opponent	Inside 20	Opponent	Avg. (Min. 3)	Opponent	Long	Opponent
Logan Cooke	7	LSU, '16	271	LSU, '16	5	LSU, '16	53.0	BYU, '17	68	South Carolina, '16
Kody Schexnayd	er 7	Alabama, '16	210	Alabama, '16	2	Alabama, '16	41.0	Texas A&M, '16	52	Texas A&M, '16

KICKING

Player	PAT Opponent	FGs Opponent	Long Opponent	Points Opponent
Tucker Day	5 Charleston So., '17	1 Twice	40 Charleston So., '17	8 Charleston So., '17
Jace Christmann	5 BYU, '17	3 LSU, '17	45 LSU, '17	13 LSU, '17

	_	
TA	CV	TEC
IA	. n	LES

IACKLES		
Player	Tackles	Opponent
Johnathan Abram	7	Louisiana Tech, '17
Fletcher Adams	5	Samford, '16
Stephen Adegoke	3	Louisiana Tech, '17
Hunter Bradley	1	Twice
Tre Brown	4	Louisiana Tech, '17
Brandon Bryant	10	Ole Miss, '15
Korey Charles	1	Twice
Tolando Cleveland	7	Twice
Cameron Dantzler	3	Twice
Lashard Durr	5	Samford, '16
Willie Gay Jr.	4	Georgia, '17
J.T. Gray	10	LA Tech, '15
Gerri Green	11	Troy, '15
Dez Harris	12	Georgia, '17
Grant Harris	2	Four Times
Braxton Hoyett	3	Twice
Kendell Jones	2	Charleston So., '17
Kobe Jones	5	Charleston So., '17
Traver Jung	5	Ole Miss, '16
Leo Lewis	12	BYU, '16
Mark McLaurin	10	Twice
C.J. Morgan	3	Louisiana Tech, '17
Jamal Peters	5	Missouri, '15
Josiah Phillips	1	Four Times
Chris Rayford	7	Samford, '16
Jeffery Simmons	7	LSU, '17
Maurice Smitherman	n 1	Four Times
Marquiss Spencer	5	BYU, '16
Montez Sweat	5	BYU, '17
Cory Thomas	4	Twice
Erroll Thompson	6	Georgia, '17
Tim Washington	3	Louisiana Tech, '17

TACKLES FOR LOSS

207

68

17

22

11

97

9

69

25

34

2.4

Samford, '16

Auburn, '17

LA Tech, '15

LSU, '17

33 BYU, '17

Charleston So., '17

South Alabama, '16

Charleston So., '17 Arkansas, '15

Louisiana Tech, '17 Charleston So., '17 Charleston So., '17

III OILLEO I OI	L	O
Player	TFL	Opponent
Johnathan Abram	0.5	Twice
Fletcher Adams	1.5	Charleston So., '17
Tre Brown	1.0	Twice
Brandon Bryant	1.0	Twice
Tolando Cleveland	1.5	Twice
Cameron Dantzler	1.0	Charleston So., '17
Lashard Durr	0.5	LSU, '16
Willie Gay Jr.	1.0	Charleston So., '17
J.T. Gray	2.0	Arkansas, '16
Gerri Green	2.0	Louisiana Tech, '17
Dez Harris	1.5	Twice
Braxton Hoyett	1.0	Three Times
Kendell Jones	1.0	Charleston So., '17
Kobe Jones	2.5	Charleston So., '17
Traver Jung	2.0	Texas A&M, '16
Leo Lewis	2.0	South Alabama, '16
Mark McLaurin	1.0	Twice
Jamal Peters	1.5	Northwestern State, '15
Jeffery Simmons	1.5	Twice
Marquiss Spencer	1.0	Four Times
Montez Sweat	1.0	Twice
Cory Thomas	1.0	Five Times

SACKS

Samford, '16

Three Times

Three Times

Twice

Twice

UMass, '16

None

None

None

None

None

OI CILO		
Player	Sacks	Opponent
Johnathan Abram	0.5	Louisiana Tech, '17
Brandon Bryant	1.0	Troy, '15
Tolando Cleveland	1.0	Troy, '15
J.T. Gray	1.0	Twice
Gerri Green	2.0	Louisiana Tech, '17
Dez Harris	1.0	Louisiana Tech, '17
Traver Jung	1.0	BYU, '16
Leo Lewis	1.0	Ole Miss, '16
Mark McLaurin	1.0	Texas A&M, 16
Jamal Peters	1.0	Northwestern State, '15
Jeffery Simmons	1.5	LSU, '17
Marquiss Spencer	1.0	Auburn, '16
Montez Sweat	1.0	BYU, '17

74 Samford, '1662 Charleston So., '1715 Charleston So., '17

11 LA Tech, '15 45 Twice

18 South Alabama, '16

9 Charleston So., '17 49 Northwestern State, '15

17 Louisiana Tech, '17

24 Charleston So., '17 11 Twice

28 Louisiana Tech, '17

INTERCEPTIONS

INTERCEI HONG					
Player	INT	Opponent			
Brandon Bryant	1	Five Times			
Tolando Cleveland	1	Twice			
Gerri Green	1	Twice			
Mark McLaurin	1	Three Times			
Jamal Peters	1	Twice			
Maurice Smitherman	1	Samford, '16			
Cory Thomas	1	Kentucky, '15			

THE LAST TIME MSU ...

RUSHING	TURNOVERS
Had 400+ yards rushing: at Ole Miss, 2016 (457)	Committed eight+ turnovers:
Had 300+ yards rushing:	Committed seven+ turnovers:
Had 250+ yards rushing:	Had five+ fumbles:
Had 200+ yards rushing:	Lost four+ fumbles: vs. Georgia Tech, 2009 (4) Lost three+ fumbles: vs. Arkansas, 2010 (3)
Had 70+ rushing attempts: vs. Arkansas, 2010 (70) Had 60+ rushing attempts: at Auburn, 2011 (63)	Did not commit a turnover: vs. LSU, 2017
Had 50+ rushing attempts:	Did not cause a turnover: vs. LSU, 2017
Had seven+ rushing TDs:vs. Middle Tennessee, 2000 (7)	Recorded six+ takeaways:
Had six+ rushing TDs:	Recorded five+ takeaways:
Had five+ rushing TDs:	Returned three+ interceptions for TDs:
Had four+ rushing TDs: at Ole Miss, 2016 (4)	(Walt Harris - 41; Jimmy Lipscomb - 28; Dwayne Curry - 29)
Had three+ rushing TDs: vs. BYU, 2017 (3)	Returned two+ interceptions for TDs: vs. Jackson State, 2012 (Darius Slay - 52, Matthew
Had two+ players with 100 yards rushing: vs. BYU, 2017 (Fitzgerald 114, Williams 103) Had three+ players with 100 yards rushing: vs. NE Louisiana, 1996 (Tony Buckhalter 119,	Wells - 22) Returned one interception for a TD: at Ole Miss, 2016 (74 yards by Cedric Jiles)
Nakia Greer 110, Robert Isaac 103)	Returned a fumble for a TD:
	Two players had 2+ interceptions at Middle Tennessee, 2009 (Corey Broomfield - 2; Johnthan
PASSING	Banks - 2)
Had 450+ yards passing:	
Had 400+ yards passing:	DEFENSE
Had 300+ yards passing:	Held opponent to 10 or fewer first downs:
Had 200+ yards passing: vs. BYU, 2017 (240) Had 40+ pass attempts: at Alabama, 2016 (43)	Held opponent to 0 or fewer yards rushing: vs. Florida, 2000 (-78 yds, 22 att.) Held opponent to 25 or fewer yards rushing: vs. Charleston Southern, 2017 (18 yds, 39 att.)
Had 30+ pass attempts:	Held opponent to 50 or fewer yards rushing: vs. Charleston Southern, 2017 (18 yds, 39 att.) Held opponent to 50 or fewer yards rushing: vs. BYU, 2017 (17 yds, 29 att.)
Had 25+ pass completions: vs. UMass, 2016 (26)	Held opponent to 50 or fewer yards passing: vs. Charleston Southern, 2017 (15)
Had 20+ pass completions:	Held opponent to 100 or fewer yards rushing: vs. Charleston Southern, 2017 (18 yds, 39 att.)
Had five+ passing TDs:	Held opponent to 100 or fewer yards passing: vs. Charleston Southern, 2017 (15)
Had four+ passing TDs:	Held opponent to 100 or fewer yards total offense vs. Charleston Southern, 2017 (33)
Had three+ passing TDs:	Held opponent to 200 or fewer yards total offense:
Had four+ passes intercepted:	Held opponent to 250 or fewer yards total offense: vs. BYU, 2017 (176) Held opponent to 300 or fewer yards total offense: vs. BYU, 2017 (176)
riad tilice+ passes intercepted	Intercepted five+ passes:
RECEIVING	Intercepted four+ passes: at Middle Tennessee, 2009 (4)
Had two players with 100 yards receiving:	Intercepted three+ passes:
(Donald Gray, 207; Fred Ross, 107)	Scored a safety:
Had 10+ different receivers catch a pass vs. Charleston Southern, 2017 (11)	Scored two+ safeties:
Had eight+ different receivers catch a pass	Recorded nine+ sacks:
COMBINATION OFFENSE	Recorded eight+ sacks: vs. Oklahoma State, 1999 (8.0) Recorded six+ sacks: at Kentucky, 2014 (7)
Had one 300-yard passer and one 100-yard rusher in a game: vs. Brigham Young, 2001	Recorded five+ sacks:
(Kevin Fant 346 pass & Dicenzo Miller 119 rush)	Recorded four+ sacks:
Had one 100-yard receiver and one 100-yard rusher in a game:vs. UMass, 2016	Did not record a sack:
(Fred Ross 171 receiving & Nick Fitzgerald 131 rush)	Recorded 10+ tackles for lossvs. Charleston Southern, 2017 (10.0)
TOTAL OFFENCE	Had four players record 10+ tackles: vs. Texas A&M, 2012 (B. McKinney, C. Lawrence, N.
TOTAL OFFENSE Had 600+ yards total offense	Whitley, M. Wells) Had three players record 10+ tackles: vs. Texas A&M, 2012 (B. McKinney, C. Lawrence, N.
Had 550+ yards total offense: vs. Saimord, 2010 (609) Had 550+ yards total offense: vs. Charleston Southern, 2017 (555)	Whitley, M. Wells)
Had 500+ yards total offense:	Had two players record 10+ tackles:vs. Auburn, 2016 (R. Brown, M. McLaurin)
Had 400+ yards total offense:	
Had 85+ plays total offense: vs. Charleston Southern, 2017 (86)	SPECIAL TEAMS
Had 80+ plays total offense:	Returned a punt for a TD:
Had 75+ plays total offense: vs. BYU, 2017 (84)	Returned a blocked punt for a TD:
SCORING	Returned a kickoff for a TD: at Southern Miss, 2015 (Brandon Holloway - 100) Returned a blocked FG for a TD: vs. Southern Miss, 2014 (Jay Hughes - 70)
Scored 60+ points:	Blocked one punt:
Scored 50+ points: at Louisiana Tech, 2017 (57)	Blocked two punts: vs. LSU, 1999 (Robert Bean, Eugene Clinton, Rob Knight)
Scored 40+ points: at Louisiana Tech, 2017 (57)	Blocked three punts: vs. LSU, 1999 (Robert Bean, Eugene Clinton, Rob Knight)
Scored 30+ points:	Punted 10+ times:
Allowed 60+ points: vs. South Carolina, 1995 (65)	Did not punt: vs. Troy, 2013 Rlocked a field goal vs. Miami (Ohio) 2016 (Nelson Adams)
Allowed 50+ points: vs. Arkansas, 2016 (58) Allowed 40+ points: at Auburn, 2017 (49)	Blocked a field goal vs. Miami (Ohio), 2016 (Nelson Adams) Had a punt blocked: at Missouri, 2015 (Kentrell Brothers)
Allowed 30+ points: at Auburn, 2017 (49)	Had a field goal blocked:
Was held scoreless:	Blocked a PAT kick:
Was held scoreless at Scott Field:	Scored on a blocked PAT kick: vs. Texas A&M, 2000 (Julius Griffith)
Was held scoreless on the road: at Ole Miss, 2008 (0-45)	Missed a kicking PAT:at Ole Miss, 2016
Was held scoreless at a non-campus site: vs. Florida, 1989 (21-0 in Tampa, Fla.)	Had a kicking PAT blocked:
Held opponent scoreless: vs. Charleston Southern, 2017 (49-0)	Recovered an onside kick:
Held opponent scoreless at Scott Field:	MISCELLANEOUS
Held opponent scoreless at neutral site:vs. Kansas, 1981 Hall of Fame Bowl (10-0)	MISCELLANEOUS Had 30+ first downs:
Held opponent without a touchdown:	Had 20+ first downs:
Held opponent without an offensive touchdown: vs. Charleston Southern, 2017 (49-0)	Had 20+ penalties:
Held two opponents scoreless in one season:	Had 10+ penalties:
Held three opponents scoreless in one season:	Had 100+ yards in penalties: vs. Gardner-Webb, 2007 (102)
Held an SEC opponent scoreless:	Had 35 minutes+ of possession time:
Held two SEC opponents scoreless in one season:	Was involved in a tie game: vs. Arkansas, 1993 (13-13) Was involved in an overtime game: 2OT at BYU, 2016 (L, 28-21)
Scored a two-point conversion rushing: vs. Arkansas, 2010 (Nick Pringerald to Free Ross) Scored a two-point conversion rushing: at Texas A&M, 2013 (Dak Prescott rush)	201 at D10, 2010 (L, 20-21)
Attempted a two-point conversion: vs. Arkansas, 2016 (2 - pass successful & pass failed)	
	•

THE LAST TIME AN MSU PLAYER ...

RUSHING	
Rushed 40+ times:	
Rushed 35+ times:	
Rushed 30+ times:	Vick Ballard vs. Arkansas, 2010 (3
Rushed 25+ times:	Aeris Williams at Ole Miss, 2016 (2
Rushed for 250+ yards:	Nick Fitzgerald at Ole Miss, 2016 (25
Rushed for 200+ yards:	Nick Fitzgerald at Ole Miss, 2016 (25
Rushed for 175+ yards:	
Rushed for 150+ yards:	
Rushed for 125+ yards:	
Rushed for 100+ yards:	
Rushed for 100+ yards (QB):	
Rushed for four+ touchdowns:	
Rushed for three+ touchdowns:	
Rushed for two+ touchdowns:	
Had a run of 80+ yards:	
Had a run of 70+ yards:	
Had a run of 60+ yards:	
Had a run of 50+ yards:	s Williams at Louisiana Tech, 2017 (5
PASSING	
Passed for 450+ yards:	Dak Prescott at Arkansas, 2015 (50
Passed for 400+ yards:	Nick Fitzgerald vs. Samford, 2016 (41
Passed for 300+ yards:	
Passed for 250+ yardsN	
Passed for 200+ yards:	
Attempted 45+ passes:	
Attempted 35+ passes:	
Completed 30+ passes	
Completed 25+ passes	
Completed 20+ passes:	
Threw four+ touchdown passes:	
Threw three+ touchdown passes: Nicl	
Threw five+ interceptions:	
Threw four+ interceptions:	
Threw three+ interceptions:	
Completed pass for 90+ yards: Kevin Fant to	
Completed pass for 80+ yards: Tyler Russell t	to Jameon Lewis at Memphis, 2011 (8
Completed pass for 70+ yards: Nick Fitzgerald	to Donald Gray vs. Samford, 2016 (7
Completed pass for 60+ yards: . Nick Fitzgerald to Fart	rod Green vs. Charleston So., 2017 (6
Completed pass for 50+ yards: . Nick Fitzgerald to Far	rod Green vs. Charleston So., 2017 (6
RECEIVING	
Caught 15+ passes:	Eric Moulds at Tennessee, 1995 (1
Caught 10+ passes:	Fred Ross vs. Arkansas, 2016 (1
Caught seven+ passes:	Fred Ross vs. Arkansas, 2016 (1
Had 200+ yards receiving:	
Had 175+ yards receiving:	
Had 150+ yards receiving:	
Had 100+ yards receiving:	
Caught three+ TD passes:	
Caught two+ TD passes:	Fred Ross vs. Arkansas, 2016
TOTAL OFFENSE	
Had 450+ yards total offense:	Nick Fitzgerald vs. Arkansas, 2016 (45
Had 400+ yards total offense:	Nick Fitzgerald vs. Arkansas, 2016 (45
Had 350 yards+ total offense:	
Had 300 yards+ total offense:	
Had 100 yards both passing and rushing: N. Fitzge	erald vs. BYU 2017 (111 rush, 124 pa
SCORING	
Accounted for five+ touchdowns Nick Fitzgerald	at Louisiana Tech, 2017 (3 pass 2 rus
Accounted for four+ touchdowns:	
Accounted for three+ touchdowns:	
	-
Scored four+ touchdowns: Nicl	k Fitzgerald vs. Arkansas, 2016 (4 rus k Fitzgerald vs. Arkansas, 2016 (4 rus

Scored three+ touchdowns: Nick Fitzgerald vs. Arkansas, 2016 (4 rush) Scored two+ non-offensive TDs: .. Jeffery Simmons (FR & blkd punt) at Louisiana Tech, 2017

DEFENSE

Intercepted three+ passes:	Richie Brown vs. Texas A&M, 2014 (3)
Intercepted two+ passes:	
Intercepted a pass	Brandon Bryant vs. BYU, 2017 (1)
Recovered three+ fumbles:	Chris Correro vs. Memphis, 1987 (3)
Recovered two+ fumbles:	Kamau Jackson vs. Tennessee, 2002 (2)
Recovered a fumble	Marquiss Spencer vs. BYU, 2017 (1)
Forced two+ fumbles:	Gerri Green at Louisiana Tech, 2017 (2)
Forced a fumble	Jeffery Simmons vs. BYU, 2017 (1)
Recorded five+ sacks:	
Recorded three+ sacks:	Willie Evans vs. Tulane, 2005 (3.0)
Recorded two+ sacks:	Gerri Green at Louisiana Tech, 2017 (2.0)
Recorded five+ tackles for loss:	Deljuan Robinson vs. Auburn, 2006 (5.0)
Recorded three+ tackles for loss	A.J. Jefferson vs. South Alabama, 2016 (4.0)
Recorded 20+ tackles:	Mario Haggan vs. Arkansas, 2000 (20)
Recorded 10+ tackles:	Brandon Bryant at Auburn, 2017 (11)
Recorded 10+ tackles in back-to-back games:	Beniquez Brown, 2015 (Two Straight)
	vs. Alabama (11), at Arkansas (12)
Returned an interception for a touchdown:	DeAndre Ward (35) vs. Samford, 2016

SPECIAL TEAMS	
Scored 10+ points kicking:	Jace Christmann vs. LSU, 2017 (13)
Kicked five+ field goals:	Derek DePasquale vs. UAB, 2010 (5)
Kicked four+ field goals:	Derek DePasquale vs. UAB, 2010 (5)
Kicked two field goals of 50+ yards:	Brian Hazelwood vs. Memphis, 1997 (51, 53)
Kicked one field goal of 50+ yards:	Devon Bell vs. LSU, 2015 (52)
Kicked a punt of 70+ yards:	Devon Bell at South Alabama, 2014 (70)
Kicked a punt of 60+ yards:	Logan Cooke at Georgia, 2017 (67)
Punted 10+ times	Blake McAdams at Ole Miss, 2008 (12)
Totaled 175+ kick return yards:	Jameon Lewis at Ole Miss, 2012 (183, 5 ret.)
Totaled 150+ kick return yards:	Jameon Lewis at Ole Miss, 2012 (183, 5 ret.)
Totaled 100+ kick return yards:	Keith Mixon vs. Arkansas, 2016 (106, 5 ret.)
Totaled 50+ punt return yards:	Fred Ross vs. Troy, 2015 (75, 3 ret.)

#HAILSTATE

THE LAST TIME AN OPPONENT ...

RUSHING	SPECIAL TEAMS
Had 400+ yards rushing:	Returned a punt for a TD:
Had 300+ yards rushing:	Returned a blocked punt for a TD:
Had 200+ yards rushing:	Returned a kickoff for a TD: Tennessee, 2012 (Cordarrelle Patterson - 98)
Had 70+ rushing attempts: Oklahoma State, 1998 (71)	Punted 10+ times:
Had 60+ rushing attempts:	Did not punt:
Had 50+ rushing attempts:	Missed a kicking PAT:
Had six+ rushing TDs:	Missed two kicking PATs:
Had four+ rushing TDs:	Blocked a field goal:
Had two players with 100 yds rushing: Arkansas, 2016 (Williams 205, Whaley 112)	Blocked a punt: Missouri, 2015
PASSING	MISCELLANEOUS
Had 400+ yards passing:	Had 30+ first downs:
Had 300+ yards passing:	Had 10+ penalties:
Had 200+ yards passing:	Had 100+ yards in penalties: LSU, 2017 (112)
Had 60+ pass attempts:	Had 35 minutes+ of possession time: Louisiana Tech, 2017 (36:08)
Had 50+ pass attempts: Samford, 2016 (70)	Had two 100-yard rushers and one 100-yard receiver:
Had 40+ pass attempts:	(Days 171 rush, Thomas 121 rush, Waller 114 rec.)
Had 30+ pass attempts: Louisiana Tech, 2017 (30)	Had one 100-yard rusher and one 100-yard receiver:
Had 40+ pass completions: Samford, 2016 (42)	(Hurts 100 rush, Stewart 156 rec.)
Had 30+ pass completions:	INDIVIDUAL BUCHING
Had 25+ pass completions:	INDIVIDUAL RUSHING
Had 20+ pass completions: Miami (Ohio), 2016 (22)	Rushed 40+ times:
Had five+ passing TDs:	Rushed 35+ times: Kamryn Pettway (Auburn), 2016 (39)
Had four+ passing TDs: Alabama, 2016 (5)	Rushed for 200+ yards:
Had three+ passing TDs:	Rushed for 175+ yards:
DECEIVING	Rushed for 150+ yards:
RECEIVING	Rushed for 125+ yards:
Had two players with 100 yards receiving in a game: Samford, 2016 (Karelc Hamilton 213 and	Rushed for 100+ yards:
Kelvin McKnight 115)	Rushed for five+ touchdowns:
Had four+ players catch five+ passes:	Rushed for four+ touchdowns:
Had three+ players catch five+ passes:	Had a run of 80+ yards:
Had 12+ players catch a pass	Had a run of 70+ yards:
Had eight+ players catch a passBYU, 2017 (10)	Had a run of 60+ yards:
TOTAL OFFENSE	Had a run of 50+ yards:
Had 650+ yards total offense: Arkansas, 2016 (661)	INDIVIDUAL PASSING
Had 600+ yards total offense: Arkansas, 2016 (661)	Passed for 450+ yards:
Had 550+ yards total offense: Arkansas, 2016 (661)	Passed for 400+ yards: Devlin Hodges (Samford), 2016 (468)
Had 500+ yards total offense:	Passed for 300+ yards:
Had 400+ yards total offense:	Attempted 60+ passes:
Had 80+ plays total offense: Louisiana Tech, 2017 (80)	Attempted 50+ passes:
Had 75+ plays total offense:	Completed 30+ passes:
	Completed 20+ passes:
SCORING	Threw five+ touchdown passes:
Scored 60+ points:	Threw four+ touchdown passes:
Scored 50+ points:	Completed a pass for 80+ yards:Jacoby Brisett to Pharoah McKever (NC State), 2015 (82)
Scored 40+ points:	Completed a pass for 70+ yards:Jacoby Brisett to Pharoah McKever (NC State), 2015 (82)
Scored 30+ points:	
Scored a two-point conversion rushing:	INDIVIDUAL RECEIVING
Scored a two-point conversion passing:	Caught 10+ passes: Karel Hamilton (Samford), 2016 (14)
Failed on a two-point conversion attempt	Caught seven+ passes: ArDarius Stewart (Alabama), 2016 (8)
	Had 150+ yards receiving: ArDarius Stewart (Alabama), 2016 (156)
TURNOVERS	Had 100+ yards receiving: Marcus Gaines (Louisiana Tech), 2017 (104)
Had five+ fumbles: Ole Miss, 2011 (6)	Caught three+ TD passes: ArDarius Stewart (Alabama), 2016 (3)
Had four+ fumbles lost: LSU, 2004 (4)	Caught two+ TD passes: Keon Hatcher (Arkansas), 2016 (2)
Had three+ fumbles lost:	NAME AND ASSESSED ASSESSEDA
Committed five+ turnovers:	INDIVIDUAL TOTAL OFFENSE
Did not commit a turnover: LSU, 2017	Had 500+ yards total offense:
Intercepted five+ MSU passes:	Had 400+ yards total offense:
Intercepted four+ MSU passes:	Had 100 yards both passing and rushing: Jalen Hurts (Alabama), 2016, (347 pass/100 rush)
Intercepted three+ MSU passes:	INDIVIDUAL SCORING
Returned an interception for a TD:	Accounted for six+ touchdowns:
Returned a fumble for a TD: LSU, 2014 (Danielle Hunter 25-yd fumble recovery)	Accounted for five+ touchdowns:
DEFENSE	Accounted for four+ touchdowns: Rawleigh Williams III (Arkansas), 2016 (4 rush, 1 pass)
Held MSU to 10 or fewer first downs:	Scored four+ touchdowns:
Recorded 10+ sacks:	Scored three+ touchdowns:
Recorded seven+ sacks:	contact three total and the state of the sta
Scored a safety: Texas A&M, 2013	INDIVIDUAL DEFENSE
Scored two safeties: Florida, 2005	Intercepted three+ passes:
Held MSU to 25 or fewer yards rushing:	Intercepted two+ passes:
Held MSU to 100 or fewer yards passing:	Recorded three+ sacks:
Held MSU to 50 or fewer yards passing: Florida, 2010 (33)	Recorded two+ sacks:
Held MSU to 300 or less yards total offense:	
Held MSU to 200 or less yards total offense:	SPECIAL TEAMS
Held MSU to 100 or fewer yards both rushing & passing: Ole Miss, 2008 (-51 rush, 88 pass)	Scored 10+ points kicking:
	Kicked five+ field goals: Austin MacGinnis (Kentucky), 2016 (5) Kicked four field goals: Austin MacGinnis (Kentucky), 2016 (5)

2017 SUPERLATIVES

	MSU Team Highs	
Points Scored	57 at La. Tech (9/9)	
Total Yards	555 vs. CSU (9/2)	
Rushing Yards	327 at La. Tech (9/9)	
Rushing Attempts	53 vs. BYU (10/14)	
Rushing TDs	3 (3x) last vs. BYU (10/14)	
Passing Yards	274 vs. CSU (9/2)	
Passes Completed	20 (2x) last vs. BYU (10/14)	
Passes Attempted	37 at Auburn (9/30)	
Passing TDs	3 (2x) last at La. Tech (9/9)	
Passes Intercepted	2 (3x) last vs. BYU (10/14)	
First Downs	35 vs. BYU (10/14)	
Penalties	10 at Auburn (9/30)	
Penalty Yards	60 (2x) last vs. BYU (10/14)	
Sacks	4 at La. Tech (9/9)	

	MSU Team Lows
Points Scored	7 at UGA (9/23)
Total Yards	280 at UGA (9/23)
Rushing Yards	177 at UGA (9/23)
Rushing Attempts	37 at UGA (9/23)
Rushing TDs	0 (2x) last at Auburn (9/30)
Passing Yards	103 at UGA (9/23)
Passes Completed	13 (2x) last at Auburn (9/30)
Passes Attempted	20 at La. Tech (9/9)
Passing TDs	0 at UGA (9/23)
Passes Intercepted	0 (2x) last vs. LSU (9/16)
First Downs	15 at UGA (9/23)
Penalties	3 at La. Tech (9/9)
Penalty Yards	35 at UGA (9/23)
Sacks	0 at UGA (9/23)

MSU Individual				
All-Purpose Yds	147 by Aeris Williams vs. BYU (10/14)			
Rushing Yards	146 by Aeris Williams vs. LSU (9/16)			
Rushing Carries	23 (2x) last by Aeris Williams vs. BYU (10/14)			
Rushing TDs	2 (3x) last by Nick Fitzgeraldvs. BYU (10/14)			
Longest Rush	59 by Aeris Williams at La. Tech (9/9)			
Passing Yards	241 by Nick Fitzgerald vs. BYU (10/16)			
Pass Completions	19 by Nick Fitzgerald vs. BYU (10/16)			
Passing Attempts	33 by Nick Fitzgerald at Auburn (9/30)			
Passes Intercepted	2 (3x) last by Nick Fitzgerald vs. BYU (10/16)			
Passing TDs	3 by Nick Fitzgerald at La. Tech (9/9)			
Longest Pass	62 by Nick Fitzgerald vs. CSU (9/2)			
Receiving Yards	97 by Keith Mixon vs. LSU (9/16)			
Receptions	6 by Keith Mixon vs. LSU (9/16)			
Receiving TDs	1 (8x) last by Jamal Couch vs. BYU (10/14)			
Longest Reception	62 by Farrod Green vs. CSU (9/2)			
FG's Made	3 by Jace Christmann vs. LSU (9/16)			
FG's Attempted	3 by Jace Christmann vs. LSU (9/16)			
Longest FG Made	45 by Jace Christmann vs. LSU (9/23)			
PAT's	5 (2x) last by Jace Christmann vs. BYU (10/14)			
Punts	7 by Logan Cooke at UGA (9/23)			
Punts Average	53.0 by Logan Cooke vs. BYU (10/14)			
Longest Punt	67 by Logan Cooke at UGA (9/23)			
Punt Return Yds	24 by Jeffery Simmons at La. Tech (9/9)			
Longest Punt Ret.	35 by Donald Gray vs. LSU (9/16)			
KO Return Yards	52 by Donald Gray vs. CSU (9/2)			
Longest KO Ret.	52 by Donald Gray vs. CSU (9/2)			
Total Tackles	12 by Dez Harris at UGA (9/23)			
Tackles for Loss	2.5 by Kobe Jones vs. CSU (9/2)			
Sacks	2.0 by Gerri Green at La. Tech (9/9)			
Interceptions	1 (2x) last by Brandon Bryant vs. BYU (10/14)			

32 by Mark McLaurin vs. La. Tech (9/9)

Int. Return Yards

Opponent Team Highs				
Points Scored	49 by Auburn (9/30)			
Total Yards	511 by Auburn (9/30)			
Rushing Yards	244 by Auburn (9/30)			
Rushing Attempts	50 by La. Tech (9/9)			
Rushing TDs	4 by Auburn (9/30)			
Passing Yards	267 by Auburn (9/30)			
Passes Completed	17 by BYU (10/14)			
Passes Attempted	30 by La. Tech (9/9)			
Passing TDs	2 (2x) last by Auburn (9/30)			
Passes Intercepted	2 (3x) last by BYU (9/30)			
First Downs	20 by La. Tech (9/9)			
Penalties	9 by LSU (9/16)			
Penalty Yards	112 by LSU (9/16)			
Sacks	2 by Auburn (9/30)			

	Opponent Team Lows	
Points Scored	0 by CSU (9/2)	
Total Yards	33 by CSU (9/2)	
Rushing Yards	18 by CSU (9/2)	
Rushing Attempts	17 by BYU (10/14)	
Rushing TDs	0 (2x) last by BYU (10/14)	
Passing Yards	15 by CSU (9/2)	
Passes Completed	3 by CSU (9/2)	
Passes Attempted	8 by CSU (9/2)	
Passing TDs	0 by CSU (9/2)	
Passes Intercepted	0 by CSU (9/2)	
First Downs	2 by CSU (9/2)	
Penalties	2 by BYU (10/14)	
Penalty Yards	22 by BYU (10/14)	
Sacks	0 (4x) last vs. BYU (10/14)	

	Opponent Individual
All-Purpose Yds	125 yards by K. Johnson for Auburn (9/30)
Rushing Yards	122 yards by K. Johnson for Auburn (9/30)
Rushing Carries	23 by Kerryon Johnson for Auburn (9/30)
Rushing TDs	3 by Kerryon Johnson for Auburn (9/30)
Longest Rush	67 yards by Malik Willis for Auburn (9/30)
Passing Yards	264 yards by Jarrett Stidham for Auburn (9/30)
Pass Completions	16 by Tanner Mangum for BYU (10/14)
Passing Attempts	29 by Danny Etling for LSU (9/16)
Passes Intercepted	1 (2x) last by Tanner Mangum for BYU (10/16)
Passing TDs	2 (2x) last Jarrett Stidham for Auburn (9/30)
Longest Pass	59 by Jake Fromm for UGA (9/23)
Receiving Yards	104 by Marcus Gaines for La. Tech (9/9)
Receptions	6 by Ryan Davis for Auburn (9/30)
Receiving TDs	1 (6x) last by Aleva Hifo for BYU (10/14)
Longest Reception	59 by Terry Godwin for UGA (9/23)
FG's Made	2 by Jonathan Barnes for La. Tech (9/9)
FG's Attempted	2 by Jonathan Barnes for La. Tech (9/9)
Longest FG Made	49 by Rodrigo Balnkenship for UGA (9/23)
PAT's	7 by Daniel Carlson for Auburn (9/30)
Punts	12 by Kyle Reighard for CSU (9/2)
Punts Average	45.5 by Cameron Nizialek for UGA (9/23)
Longest Punt	54 (2x) last by Cameron Nizialek for UGA (9/23)
Punt Return Yds	16 yards by Stephen Roberts for Auburn (9/30)
Longest Punt Ret.	11 yards by Stephen Roberts for Auburn (9/30)
KO Return Yards	49 yards by N. Igbinoghene for Auburn (9/30)
Longest KO Ret.	26 yards by N. Igbinoghene for Auburn (9/30)
Total Tackles	12 (2x) last by Butch Pau'u for BYU (10/14)
Tackles for Loss	1.5 by Devin White for LSU (9/16)
Sacks	1.0 for J. Holland and M. Bryant for Auburn (9/30)
Interceptions	2 by Dayan Ghanwoloku for BYU (10/14)
Int. Return Yards	61 yards by Amik Robertson for La. Tech (9/9)

DRIVE SUPERLATIVES

Longest Drive

No. of Plays 13 (63 yds, 4:40) at Auburn (9/30), results in tournover on downs 15 (90 yds, 6:08) by LA Tech (9/9), results in TD By No. of Yards 89 (10 p, 4:08) vs. BYU (10/14), results in TD 90 (15, 6:08) by LA Tech (9/9), results in TD By Time of Possession 6:35 (12p, 70 yds) vs. BYU (10/14), results in TD 6:08 (15p, 90 yds) by LA Tech (9/9), results in TD

MCII CHADTC

MSU 25

MSU 25

MSU 22

UGA 48

2-0

3-3

11-67

10-46

3rd

3rd

4th

4th

5:48

0:52

12:32

3:00

0:22

1:07

4:12

3:00

Interception

End of Half

Turnover on Downs

Punt]

M	SU	DRI	VE	CH	ARTS	0]	PP	DRI	VE	CH	ARTS
Charl	eston Sou	thern					eston Sou				
Qtr.	Time	Start	Pl-Yds	TOP	Result	Qtr.	Time	Start	Pl-Yds	TOP	Result
1st	15:00	MSU 25	4-75	0:58	TOUCHDOWN	1st	13:56	CSU 23	3-9	2:14	Punt
1st	11:42	MSU 22	15-63	4:53	Missed FG	1st	6:49	CSU 20	3-(-10)	2:15	Punt
1st	4:34	CSU 43	3-43	0:59	TOUCHDOWN	1st	3:30	CSU 16	1-(-16)	0:10	SAFETY
1st	3:09	CSU 40	6-40	1:45	TOUCHDOWN	1st	1:24	CSU 25	3-(-3)	1:35	Punt
2nd	14:49	MSU 36	5-19	2:35	Punt	2nd	12:14	CSU 11	6-15	3:11	Punt
2nd	9:03	MSU 44	7-33	1:55	FIELD GOAL	2nd	7:02	CSU 19	3-2	1:44	Punt SAFETY
2nd	5:18	MSU 38 MSU 45	3-2 4-55	0:47	Punt TOUCHDOWN	2nd	4:31 2:37	CSU 1 CSU 25	2-(-1)	0:37 1:22	
2nd 2nd	3:45 1:15	MSU 14	3-0	1:08 0:21	Punt	2nd 2nd	0:54	CSU 25 CSU 42	3-7 2-6	0:54	Punt Half
3rd	12:44	MSU 22	12-78	4:02	TOUCHDOWN	3rd	15:00	CSU 42	3-6	2:16	Punt
3rd	7:42	MSU 42	8-28	3:45	Missed FG	3rd	8:37	CSU 9	3-0	0:55	Punt
3rd	2:09	MSU 27	3-6	1:13	Punt	3rd	3:57	CSU 30	3-3	1:48	Punt
4th	14:07	MSU 41	3-0	2:14	Punt	3rd	0:56	CSU 27	3-(-22)	1:49	Punt
4th	9:37	MSU 20	10-80	3:39	TOUCHDOWN	4th	11:53	CSU 31	3-2	2:16	Punt
4th	1:51	MSU 13	3-13	1:51	End of Half	4th	5:58	CSU 25	6-19	4:07	Punt
			3 13	1.31	Elia of Hali				0 17	1.07	Tunt
at Lou Qtr.	iisiana Te Time	ch Start	Pl-Yds	TOP	Result	at Lou Qtr.	iisiana Te Time	ech Start	Pl-Yds	TOP	Result
1st	13:21	MSU 25	3-0	0:49	Punt	1st	15:00	LT 25	7-65	1:39	FIELD GOAL
1st	10:02	MSU 24	6-24	2:33	INT	1st	12:32	LT 20	3-0	0:49	Punt
1st	6:46	MSU 22	5-59	1:41	FIELD GOAL	1st	7:29	MSU 2	2-2	0:43	TOUCHDOWN
1st	4:08	MSU 39	3-4	1:21	Punt	1st	5:05	LT 25	3- (-3)	0:57	Punt
1st	1:06	LT 00	0-0	0:00	TOUCHDOWN	1st	2:47	LT 17	3-7	1:41	Punt
1st	0:16	LT 17	1-17	0:06	TOUCHDOWN	1st	1:06	LT 25	2-18	0:50	Interception
2nd	13:39	MSU 26	3-0	1:28	Punt	1st	0:10	LT 25	3-8	1:31	Punt
2nd	11:54	LT 14	2-14	0:27	TOUCHDOWN	2nd	12:11	LT 26	1- (-12)	0:17	Fumble
2nd	8:19	MSU 25	4-75	1:07	TOUCHDOWN	2nd	11:27	LT 25	6-9	3:08	Punt
2nd	4:37	MSU 24	11-76	3:56	TOUCHDOWN	2nd	7:12	LT 25	4-20	2:35	Punt
3rd	15:00	MSU 28	2-72	0:33	TOUCHDOWN	2nd	0:41	LT 25	8-47	0:41	FIELD GOAL
3rd	9:48	MSU 10	0-0	0:00	TOUCHDOWN	3rd	14:27	LT 25	10-65	4:39	Fumble
3rd	7:30	MSU 41	9-59	4:06	TOUCHDOWN	3rd	9:48	LT 25	3-0	2:18	Punt
4th	11:54	MSU 35	11-55	5:30	Turnover on Downs	3rd	3:24	LT 25	9-3	6:30	Punt
4th	0:15	MSU 13	1-(-1)	0:15	End of Half	4th	6:24	LT 10	15-90	6:09	TOUCHDOWN
LSU						LSU					
Qtr.	Time	Start	Pl-Yds	TOP	Result	Qtr.	Time	Start	Pl-Yds	TOP	Result
1st	11:07	MSU 20	5-29	2:27	Punt	1st	15:00	LSU 25	6-16	3:53	Punt
1st	6:23	MSU 13	6-18	3:52	Punt	1st	8:40	LSU 11	7-36	2:17	Punt
1st	0:48	MSU 35	8-65	2:10	TOUCHDOWN	1st	2:31	LSU 19	3-7	1:43	Punt
2nd	9:44	MSU 25	10-63	4:40	FIELD GOAL	2nd	13:38	LSU 35	8-65	3:54	TOUCHDOWN
2nd	3:19	MSU 46	7.40	3:12	TOUCHDOWN	2nd	5:04	LSU 25	3- (-2)	1:45	Punt
3rd	15:00	MSU 25 MSU 21	7-48	4:07	FIELD GOAL	2nd	0:00	LSU 21	0-0	0:00	End of Half
3rd	8:20		6-79	3:10	TOUCHDOWN	3rd	10:53	LSU 25	5-17	2:33	Punt
3rd 3rd	4:09 0:34	LSU 39 MSU 36	5-29 6-64	2:14	FIELD GOAL TOUCHDOWN	3rd 3rd	5:04 1:55	LSU 19 LSU 25	3-3 3-5	0:55 1:21	Punt Punt
4th	10:22	MSU 25	3-2	1:54	Punt	4th	13:01	LSU 25	9-50	2:39	Turnover on Downs
4th	5:36	MSU 35	8-44	5:36	End of Half	4th	8:28	LSU 25	11-40	2:52	Turnover on Downs
at Geo	orgia					at Geo	rgia				
Qtr.	Time	Start	Pl-Yds	TOP	Result	Qtr.	Time	Start	Pl-Yds	TOP	Result
1st	15:00	MSU 25	3- (-3)	2:13	Punt	1st	12:47	UGA 41	1-59	0:10	TOUCHDOWN
1st	12:37	MSU 25	6-17	2:23	Punt	1st	10:14	UGA 22	8-78	3:58	TOUCHDOWN
1st	6:16	MSU 25	3-8	1:06	Punt	1st	5:10	UGA 20	5-24	3:06	Punt
1st	2:04	MSU 10	8-38	3:30	Punt	$\frac{130}{2\text{nd}}$	13:34	UGA 18	6-44	2:55	Fumble
2nd	10:39	MSU 38	6-17	2:53	Punt	2nd	7:46	UGA 10	3-6	2:03	Punt
2nd	5:43	MSU 40	12-51	4:29	FIELD GOAL	$\frac{2nd}{2nd}$	1:08	UGA 25	2-5	1:08	End of Half
3rd	12:24	MSU 25	3-6	1:56	Punt	3rd	15:00	UGA 25	6-75	2:36	TOUCHDOWN
3rd	8:48	MSU 43	4-15	1:30	Interception	3rd	10:28	UGA 17	3-2	1:40	Punt
3rd	5:48	MSII 25		0:22	Interception	3rd	7:18	LIGA 50	3-50	1:30	TOUCHDOWN

3rd

3rd

4th

4th

7:18

5:26

14:45

8:20

UGA 50

MSU 41

UGA 15

UGA 11

3-50

7-10

3-9

8-37

1:30

4:34

12:32

5:20

TOUCHDOWN

Turnover on Downs

FIELD GOAL

Punt

at Auburn						
Qtr.	Time	Start	Pl-Yds	TOP	Result	
1st	12:00	MSU 25	3-6	0:45	Punt	
1st	10:29	AU 32	8-10	3:48	FIELD GOAL	
1st	4:55	MSU 25	6-34	3:25	Punt	
2nd	14:13	MSU 14	3-(-5)	0:27	Punt	
2nd	13:38	MSU 25	4-9	1:20	Turnover on Downs	
2nd	10:28	MSU 34	5-13	2:13	Punt	
2nd	4:53	MSU 23	8-77	3:54	TOUCHDOWN	
3rd	14:49	MSU 23	5-17	2:27	Punt	
3rd	9:02	MSU 25	3-7	1:23	Interception	
3rd	5:37	MSU 10	10-51	3:36	Turnover on Downs	
3rd	1:07	AU 43	4-4	1:46	Turnover on Downs	
4th	12:03	MSU 25	3-5	1:21	Interception	
4th	10:42	MSU 25	13-63	4:40	Turnover on Downs	
4th	3:04	MSU 25	10-41	3:04	End of Half	

BYU					
Qtr.	Time	Start	Pl-Yds	TOP	Result
1st	9:23	MSU 11	10-89	4:08	TOUCHDOWN
1st	3:42	MSU 19	3-7	1:22	Punt
1st	0:27	MSU 19	12-74	4:28	Interception
2nd	10:08	MSU 26	8-74	3:01	TOUCHDOWN
2nd	3:35	MSU 25	12-75	3:13	TOUCHDOWN
3rd	15:00	MSU 25	7-75	3:00	TOUCHDOWN
3rd	9:21	MSU 8	3-5	1:29	Punt
3rd	5:42	MSU 12	10-64	4:44	Interception
3rd	0:44	MSU 29	0-0	0:00	Fumble
4th	13:55	MSU 30	12-70	6:35	TOUCHDOWN
4th	5:47	MSU 45	3-5	2:07	Punt
4th	2:41	MSU 43	4-20	2:41	End of Half

MSU DRIVE CHARTS OPP. DRIVE CHARTS

at Aub	urn				
Qtr.	Time	Start	Pl-Yds	TOP	Result
1st	15:00	AU 25	7-75	3:00	TOUCHDOWN
1st	11:15	AU 39	3-(-7)	0:46	Fumble
1st	6:36	AU 23	5-77	1:41	TOUCHDOWN
1st	1:30	AU 20	6-31	2:17	Punt
2nd	13:46	MSU 47	1-47	0:08	TOUCHDOWN
2nd	12:18	MSU 33	4-0	1:50	Missed FG
2nd	8:15	AU 14	6-21	3:22	Punt
2nd	0:51	AU 26	2-7	0:51	End of Half
3rd	12:22	AU 01	7-99	3:20	TOUCHDOWN
3rd	7:39	AU 49	4-14	2:02	Punt
3rd	2:01	AU 39	2-4	0:54	Fumble
4th	14:21	AU 40	5-60	2:18	TOUCHDOWN
4th	10:42	MSU 00	0-0	0:00	TOUCHDOWN
4th	6:02	AU 13	5-87	2:58	TOUCHDOWN
BYU					
Qtr.	Time	Start	Pl-Yds	TOP	Result
1st	15:00	BYU 25	9-27	5:37	Punt
1st	5:15	BYU 25	3-9	1:33	Punt
1st	2:20	BYU 15	4-24	1:53	Punt
2nd	10:59	MSU 33	2-7	0:51	Fumble
2nd	7:07	BYU 25	7-54	3:32	FIELD GOAL
2nd	0:13	BYU 24	1-(-1)	0:13	End of Half
3rd	11:54	BYU 18	7-34	2:33	Punt
3rd	7:52	BYU 35	3-6	2:10	Punt
3rd	0:58	MSU 42	1-42	0:21	TOUCHDOWN
3rd	0:37	MSU 29	4-(-2)	1:42	Interception
4th	7:12	BYU 12	3-4	1:25	Punt

0:59

Punt

BYU 20 3-2

4th

3:40

DEFENSIVE GAME BY GAME STATISTICS

Tackles (UT-AT-TO Johnathan Abram	T) CSU	LT 6-1-7	LSU 0-4-4	at UGA 2-4-6	at AU 4-2-6	BYU 1-1-2	UK	A&M	UMass	Bama	at Ark	OM	TOTALS 13-12-25
Fletcher Adams	1-1-2	1-1-2	1-2-3	0-1-1		0-1-1							3-6-9
	0-1-1	2-1-3											2-2-4
Stephen Adegoke			1.1.2			0.1.1							
Tre Brown	1-1-2	3-1-4	1-1-2	0-3-3	2-0-2	0-1-1							7-7-14
Brandon Bryant	0-1-1	1-0-1	2-3-5	1-0-1	6-5-11	1-4-5							11-13-24
Korey Charles	1-0-1	0-1-1											1-1-2
Tolando Cleveland	0-1-1		0-2-2	0-4-4		1-0-1							1-7-8
Cameron Dantzler	2-0-2		1-2-3	3-0-3	2-1-3	0-1-1							8-4-12
Lashard Durr	0-1-1		2-0-2	0-1-1		1-0-1							3-2-5
Willie Gay Jr.	1-1-2	1-0-1		1-3-4	0-3-3								3-7-10
J.T. Gray	2-3-5	1-2-3	1-5-6	1-5-6	2-6-8	2-6-8							9-27-36
Gerri Green	2-1-3	2-5-7	0-2-2	1-3-4	1-1-2	1-1-2							7-13-20
Dez Harris	3-3-6	4-2-6	0-6-6	1-11-12	1-1-2	3-4-7							12-27-39
Grant Harris	0-1-1	1-1-2	0-1-1	1-1-2	2-0-2	0-1-1							4-5-9
Braxton Hoyett			1-1-2	0-1-1	2-0-2	0-1-1							3-3-6
Kendell Jones	0-2-2	0-1-1											0-3-3
Kobe Jones	2-3-5	1-1-2		0-3-3	2-1-3	0-1-1							5-9-14
Traver Jung	2-1-3	0-1-1	0-1-1			0-1-1							2-4-6
Leo Lewis	0-1-1	1-2-3	1-7-8	0-3-3	1-2-3	1-2-3							4-17-21
Mark McLaurin		6-4-10	4-5-9	2-4-6	1-2-3	0-3-3							13-18-31
C.J. Morgan	1-1-2	3-0-3											4-1-5
Jamal Peters	1-0-1	0-1-1	0-3-3	1-2-3	2-0-2	0-1-1							4-7-11
Josiah Phillips	0-1-1												0-1-1
Chris Rayford		0-1-1		1-0-1	2-0-2	0-1-1							3-2-5
Jeffery Simmons	2-3-5	3-2-5	1-6-7	1-3-4	3-3-6	1-3-4							11-20-31
Maurice Smitherman	0-1-1				0-1-1	1-0-1							1-2-3
Marquiss Spencer	0-1-1	1-0-1	0-2-2	2-0-2	0-1-1	0-1-1							3-6-9
Montez Sweat	0-2-2	2-1-3	0-2-2	0-3-3	2-1-3	3-2-5							7-11-18
Cory Thomas													
	2-2-4			1.5.6		1.0.0							2-2-4
Erroll Thompson	0-3-3	2-1-3		1-5-6		1-2-3							4-11-15
Tim Washington	0-1-1	1-2-3	0-2-2			0-1-1							1-6-7
TTT 371.	COTT	T 700	T 077			DATE	* * * * * * * * * * * * * * * * * * * *	4035	****			014	TOTAL
TFL-Yards	CSU	LT	LSU	at UGA	at AU	BYU	UK	A&M	UMass	Bama	at Ark	OM	TOTALS
Johnathan Abram		0.5-5		0.5-1									1.0-6
Fletcher Adams	1.5-8												1.5-8
Tre Brown	0.5-0	1.0-2		1.0-5									2.5-7
Brandon Bryant					0.5-1								0.5-1
Cameron Danztler	1.0-8												1.0-8
Willie Gay Jr.	1.0-3												1.0-3
J.T. Gray			1.0-1		0.5-1								1.5-2
Gerri Green		2.0-12			1.0-4	1.0-1							4.0-17
Dez Harris	1.0-1	1.0-2											2.0-3
Braxton Hoyett			1.0-1										1.0-1
Kendell Jones	0.5-2												0.5-2
Kobe Jones	1.5-4				1.0-1								2.5-5
Traver Jung	1.0-2												1.0-2
Leo Lewis		0.5-6											0.5-6
Mark McLaurin					0.5-0								0.5-5
Jeffery Simmons	1.0-7		1.5-6		1.5-14								4.0-27
				1.0.2									1.5-4
Marquiss Spencer Montez Sweat	***	1.0.1	0.5-2	1.0-2	1.0.7	1.0.4							
	***	1.0-1		0.5-2	1.0-7	1.0-4							3.5-14
Chris Rayford					1.0-2								1.0-2
Caalso Van I-	COTT	TOT	T 077		4 4 7 7	DVII	1177	4035	TDA	D	1	014	momito
Sacks-Yards	CSU	LT	LSU	at UGA	at AU	BYU	UK	A&M	UMass	Bama	at Ark	OM	TOTALS
Johnathan Abram		0.5-5											0.5-5
Gerri Green		2.0-12											2.0-12
Dez Harris		1.0-2											1.0-2
Leo Lewis		0.5-6											0.5-6
Jeffery Simmons	1.0-7		1.5-6		1.0-13								3.5-26
Marquiss Spencer			0.5-2										0.5-2

Charleston S	out	her	n ()			., 2017 Wade S	Stadiu	m
MSU			4	19			ille, M		
Mississippi Stat	e								
RUSHING	Att.		Lost		TD	Long	Avg.		
Aeris Williams	16	83	0	83	1	15	5.2		
Kylin Hill	9	64	2	62	0	19	6.9		
Nick Fitzgerald	7	43	2	41	1	19	5.9		
Nick Gibson	6	41	0	41	0	12	6.8		
Keytaon Thompson	6	38	2	36 9	0	16	6.0		
Alec Murphy Dontavian Lee	2	4	0	4	0	3	2.0		
Bennie Braswell	1	4	0	4	0	4	4.0		
Deddrick Thomas	1	1	0	1	0	1	1.0		
PASSING	Com	Att	Int	Yds	TD	Long	Sacks		
Nick Fitzgerald	16	29	0	239	2	62	0		
Keytaon Thompson	4	7	0	35	1	11	0		
RECEIVING	No.	Yds.	TD	Long					
Donald Gray	3	57	0	24					
Reggie Todd	3	24	0	11					
Gabe Myles	3	19	1	8					
Farrod Green Deddrick Thomas	2	68 34	0	62					
Jordan Thomas	2	18	0	24 12					
Keith Mixon	1	15	0	15					
Jesse Jackson	1	15	0	15					
Jamal Couch	1	11	1	11					
Osirus Mitchell	1	9	0	9					
Nick Gibson	1	4	0	4					
PUNTING	No.	Yds.	Avg.	Long	I20	ТВ			
Kody Schexnayder	1	28	28.0	28	0	0			
Logan Cooke	4	177	44.2	59	2	0			
FIELD GOALS	Att.		Long	KICK					
Tucker Day	3	1	40	made	40; m	issed 3	2, 47		
	Punts	3		Kicko	ffs		Interd	epted	
ALL RETURNS	No.	Yds.	Lg.	No.	Yds.	Lg.	No.	Yds.	Lg
Donald Gray	0	0	0	1	52	52	0	0	0
Gabe Myles	3	22	19	1	23	23	0	0	0
Charleston Sou	therr	1							
DITCHING									
	Att.		Lost 0		TD 0	Long 5	Avg. 2.6		
Ronnie Harris	7	18	0	18	0	5	2.6		
Ronnie Harris Robert Mitchell	7		0 4		0	5 8	2.6 3.7		
Ronnie Harris Robert Mitchell Terrance Wilson	7	18 15	0	18 11	0	5	2.6		
Ronnie Harris Robert Mitchell Terrance Wilson Adam Allen	7 3 3	18 15 9	0 4 0	18 11 9	0 0	5 8 5	2.6 3.7 3.0		
Ronnie Harris Robert Mitchell Terrance Wilson Adam Allen Geoffrey Wall	7 3 3 2	18 15 9 8	0 4 0 0	18 11 9 8	0 0 0	5 8 5 5	2.6 3.7 3.0 4.0		
Ronnie Harris Robert Mitchell Terrance Wilson Adam Allen Geoffrey Wall Chanin Hamilton	7 3 3 2 1	18 15 9 8 7	0 4 0 0 0	18 11 9 8 7	0 0 0 0	5 8 5 5 7	2.6 3.7 3.0 4.0 7.0		
Ronnie Harris Robert Mitchell Terrance Wilson Adam Allen Geoffrey Wall Chanin Hamilton London Johnson	7 3 3 2 1 9 4	18 15 9 8 7 16	0 4 0 0 0 0	18 11 9 8 7 4 3	0 0 0 0 0	5 8 5 5 7 6	2.6 3.7 3.0 4.0 7.0 0.4		
Ronnie Harris Robert Mitchell Terrance Wilson Adam Allen Geoffrey Wall Chanin Hamilton London Johnson Ellijah Henry	7 3 3 2 1 9 4 1 3	18 15 9 8 7 16 7	0 0 0 0 12 4 0	18 11 9 8 7 4 3 1	0 0 0 0 0 0	5 8 5 5 7 6 4	2.6 3.7 3.0 4.0 7.0 0.4 0.8		
Ronnie Harris Robert Mitchell Terrance Wilson Adam Allen Geoffrey Wall Chanin Hamilton London Johnson Ellijah Henry Noah Shuler Shane Bucenell	7 3 3 2 1 9 4 1 3 5	18 15 9 8 7 16 7 1 0 6	0 0 0 0 12 4 0 1 23	18 11 9 8 7 4 3 1 -1	0 0 0 0 0 0 0 0	5 8 5 7 6 4 1 0 4	2.6 3.7 3.0 4.0 7.0 0.4 0.8 1.0 -0.3 -3.4		
Ronnie Harris Robert Mitchell Terrance Wilson Adam Allen Geoffrey Wall Chanin Hamilton London Johnson Ellijah Henry Noah Shuler Shane Bucenell	7 3 3 2 1 9 4 1 3	18 15 9 8 7 16 7 1	0 0 0 0 12 4 0	18 11 9 8 7 4 3 1	0 0 0 0 0 0 0	5 8 5 7 6 4 1	2.6 3.7 3.0 4.0 7.0 0.4 0.8 1.0 -0.3		
Ronnie Harris Robert Mitchell Terrance Wilson Adam Allen Geoffrey Wall Chanin Hamilton London Johnson Ellijah Henry Noah Shuler Shane Bucenell TEAM PASSING	7 3 3 2 1 9 4 1 3 5	18 15 9 8 7 16 7 1 0 6	0 0 0 0 12 4 0 1 23	18 11 9 8 7 4 3 1 -1	0 0 0 0 0 0 0 0	5 8 5 7 6 4 1 0 4	2.6 3.7 3.0 4.0 7.0 0.4 0.8 1.0 -0.3 -3.4		
Ronnie Harris Robert Mitchell Terrance Wilson Adam Allen Geoffrey Wall Chanin Hamilton London Johnson Ellijah Henry Noah Shuler Shane Bucenell TEAM PASSING Shane Bucenell	7 3 3 2 1 9 4 1 3 5	18 15 9 8 7 16 7 1 0 6 0	0 4 0 0 0 12 4 0 1 23 25	18 11 9 8 7 4 3 1 -1 -17 -25	0 0 0 0 0 0 0 0 0 0 0 0 0 0 0 0 0 0 0	5 8 5 5 7 6 4 1 0 4 0 Long	2.6 3.7 3.0 4.0 7.0 0.4 0.8 1.0 -0.3 -3.4 -25.0		
RUSHING Ronnie Harris Robert Mitchell Terrance Wilson Adam Allen Geoffrey Wall Chanin Hamilton London Johnson Ellijah Henry Noah Shuler Shane Bucenell TEAM PASSING Shane Bucenell RECEIVING Travay Hatten	7 3 3 2 1 9 4 1 3 5 1 Com	18 15 9 8 7 16 7 1 0 6 0	0 4 0 0 0 12 4 0 1 23 25 Int	18 11 9 8 7 4 3 1 -1 -17 -25 Yds	0 0 0 0 0 0 0 0 0 0 0 0 0 0 0 0 0 0 0	5 8 5 5 7 6 4 1 0 4 0 Long	2.6 3.7 3.0 4.0 7.0 0.4 0.8 1.0 -0.3 -3.4 -25.0		
Ronnie Harris Robert Mitchell Terrance Wilson Adam Allen Geoffrey Wall Chanin Hamilton London Johnson Ellijah Henry Noah Shuler Shane Bucenell TEAM PASSING Shane Bucenell RECEIVING Travay Hatten	7 3 3 2 1 9 4 1 3 5 1 Com 3	18 15 9 8 7 16 7 1 0 6 0 Att 8 Yds. 7	0 4 0 0 0 12 4 0 1 23 25 Int 0	18 11 9 8 7 4 3 1 -1 -17 -25 Yds 15 Long 4	0 0 0 0 0 0 0 0 0 0 0 0 0 0 0 0 0 0 0	5 8 5 5 7 6 4 1 0 4 0 Long	2.6 3.7 3.0 4.0 7.0 0.4 0.8 1.0 -0.3 -3.4 -25.0		
Ronnie Harris Robert Mitchell Terrance Wilson Adam Allen Geoffrey Wall Chanin Hamilton London Johnson Ellijah Henry Noah Shuler Shane Bucenell TEAM PASSING Shane Bucenell RECEIVING	7 3 3 2 1 9 4 1 3 5 1 Com 3	18 15 9 8 7 16 7 1 0 6 0 Att 8 Yds.	0 4 0 0 0 12 4 0 1 23 25 Int 0	18 11 9 8 7 4 3 1 -1 -17 -25 Yds 15 Long 4	0 0 0 0 0 0 0 0 0 0 0 0 0 0 0 0 0 0 0	5 8 5 5 7 6 4 1 0 4 0 Long	2.6 3.7 3.0 4.0 7.0 0.4 0.8 1.0 -0.3 -3.4 -25.0		
Ronnie Harris Robert Mitchell Terrance Wilson Adam Allen Geoffrey Wall Chanin Hamilton London Johnson Ellijah Henry Noah Shuler Shane Bucenell TEAM PASSING Shane Bucenell RECEIVING Travay Hatten Chanin Hamilton Geoffrey Wall PUNTING	7 3 3 2 1 9 4 1 3 5 1 Com 3	18 15 9 8 7 16 7 1 0 6 0 Att 8 Yds. 7	0 4 0 0 0 12 4 0 1 23 25 Int 0 0	18 11 9 8 7 4 4 3 1 -1 -17 -25 Yds 15 Long 4 4 3	0 0 0 0 0 0 0 0 0 0 0 0 0 0 0 0 0 0 0	5 8 5 5 7 6 4 1 0 4 0 Long	2.6 3.7 3.0 4.0 7.0 0.4 0.8 1.0 -0.3 -3.4 -25.0		
Ronnie Harris Robert Mitchell Terrance Wilson Adam Allen Geoffrey Wall Chanin Hamilton London Johnson Ellijah Henry Noah Shuler Shane Bucenell TEAM PASSING Shane Bucenell RECEIVING Travay Hatten Chanin Hamilton Geoffrey Wall	7 3 3 2 1 9 4 4 1 3 5 1 1 Com 3 No. 1 1	18 15 9 8 7 7 16 7 1 0 6 0 0 Att 8 Yds. 7 5 3	0 4 0 0 0 1 23 25 Int 0 0 0 1 23 25 Aug. 44 84 84 84 84 84 84 84 84 84 84 84 84	18 11 9 8 7 4 4 3 1 -1 -17 -25 Yds 15 Long 4 4 3	0 0 0 0 0 0 0 0 0 0 0 0 0 0 0 0 0 0 0	5 8 5 5 7 6 4 1 0 4 0 Long 4	2.6 3.7 3.0 4.0 7.0 0.4 0.8 1.0 -0.3 -3.4 -25.0		

Kickoffs

Yds. Lg.

63 23

No.

4

MSU Dominant in All Phases in Opener, 49-0

MSU turned in one of the most dominant defensive performances in its history in shutting out FCS Charleston Southern, 49-0, in the season-opener. The Todd Grantham era opened with the Bulldogs' first shutout since 2014 as MSU held the Bucs to 0.7 yards per play, representing the fewest allowed in school history. Charleston managed only two first downs and 33 yards of total offense - the fewest allowed by MSU since 1963. The Bulldogs put up 23 points in the first quarter as Nick Fitzgerald capped the first drive with a 2-yard run. Fitzgerald then found Gabe Myles for an 8-yard score. For the first time since 2000, MSU tallied two safeties with both coming in the first half. Fletcher Adams, making his first career start, played a crucial role in both. The Bulldogs led 35-0 at the break when Fitzgerald hit Deddrick Thomas for a 10-yard score. Eleven different MSU players caught passes on the day, while MSU's rushing attack pounded out 281 yards. Fitzgerald accounted for three touchdowns before sitting most of the second half. Redshirt freshman Kobe Jones, playing in his first career game, finished with six tackles, 2.5 tackles for loss and one forced fumble. Jeffery Simmons recorded the first sack of his career, while Adams had 1.5 tackles for loss. Grantham's defense finished with 10 tackles for loss, while Charleston Southern never crossed the 50-yard line.

Miss	issippi	State	23	12	7	7	- 49	
1st	14:02	MSU	Nick !	Fitzgei	ald 2 y	d run (Tucker D	ay kick)
	03:35	MSU	Gabe	Myles	8 yd p	ass fron	n Nick Fi	tzgerald (Tucker Day kick)
	03:20	MSU	TEAN	√l safet	y			
	01:24	MSU	Aeris	Willia	ms 2 y	d run (Tucker Da	ay kick)
2nd	07:08	MSU	Tucke	r Day	40 yd	field go	al	
	03:54	MSU	TEAN	√ safet	y			
	02:37	MSU	Dedd	rick T	homas	10 yd p	ass from	Nick Fitzgerald (Day kick)
3rd	08:42	MSU	Donta	avian I	Lee 3 y	d run (ˈ]	Tucker Da	ay kick)
4th	05:58	MS	Jamal	Coucl	11 yd	pass fr	om K. Th	ompson (Christmann kick)

0

- 0

0

0

Team Stats

Charleston So.

	CSU	MSU
FIRST DOWNS	2	29
Rushing	2	17
Passing	0	11
Penalty	0	1
NET YARDS RUSHING	18	281
Rushing Attempts	39	50
Average Per Rush	0.5	5.6
NET YARDS PASSING	15	274
Completions-Attempts-Int	3-8-0	20-36-0
Average Per Attempt	1.9	7.6
Average Per Completion	5.0	13.7
TOTAL OFFENSE YARDS	33	555
Total offense plays	47	86
Average Gain Per Play	0.7	6.5
Penalties: Number-Yards	4-30	7-60
PUNTS-YARDS	12-537	5-205
KICKOFFS-YARDS	3-180	8-516
Punt returns: Number-Yards-TD	0-0-0	3-22-0
Kickoff returns: Number-Yds-TD	4-63-0	2-75-0
Interceptions: Number-Yds-TD	0-0-0	0-0-0
Fumble Returns: Number-Yds-TD	0-0-0	0-0-0
Possession Time	27:35	32:25
Third-Down Conversions	2 of 14	6 of 15
Fourth-Down Conversions	0 of 0	1 of 1
Red-Zone Scores-Chances	0-0	6-7
Sacks By: Number-Yards	0-0	1-7
PAT Kicks	0-0	6-6

ALL RETURNS

James Allen

Punts

No. Yds. Lg.

0 0

Intercepted

0

Yds. Lg.

No.

0

MSU Louisiana T	'ech		57 21				Sept. 9, 2017 Davis Wade Stadium Starkville, Miss. 28,100			
Mississippi Stat	e									
RUSHING	Att.		Lost		TD	Long	Avg.			
Nick Fitzgerald	10	111	0	111	2	44	11.1			
Aeris Williams	9	108 62	0	107 62	1	59 10	6.2			
Kylin Hill Dontavian Lee	2	15	0	15	0	9	7.5			
Nick Gibson	5	20	5	15	0	11	3.0			
Keytaon Thompson	2	11	0	11	0	7	5.5			
Deddrick Thomas	1	7	0	7	0	7	7.0			
TEAM	1	0	1	-1	0	0	-1.0			
PASSING	Com	A ++	Int	Yds	TD	Long	Sacks			
Nick Fitzgerald	12	18	1	124	3	28	0			
Keytaon Thompson	1	2	0	8	0	8	0			
, 1										
RECEIVING	No.	Yds.	TD	Long						
Donald Gray	4	19	1	8						
Deddrick Thomas	3	20	0	9						
Jordan Thomas Aeris Williams	2	25	0	17 28						
Gabe Myles	1	28	1	21						
Jesse Jackson	1	14	0	14						
Justin Johnson	1	5	0	5						
, uotini joinnoon	-	Ü	Ü							
PUNTING	No.	Yds.	Avg.	Long	I20	TB				
Logan Cooke	3	143	47.7	55	1	0				
PIPI D CO I I C				T/T OT/						
FIELD GOALS	Att.		_	made						
Tucker Day	1	1	36	made	36					
	Punts			Kicko	ffs		Interc	ented		
ALL RETURNS	No.	Yds.	Lg.	No.	Yds.	Lg.	No.	Yds.	Lg.	
Gabe Myles	2	-4	5	0	0	0	0	0	0	
Reggie Todd	0	0	0	1	2	2	0	0	0	
Keith Mixon	0	0	0	3	42	15	0	0	0	
Mark McLaurin	0	0	0	0	0	0	1	32	32	
Jeffery Simmons	1	24	0	0	0	0	0	0	0	
, ,										
Louisiana Tech										
				Mat	TD	Long	Avg.			
RUSHING	Att.	Gain	Lost	Net			11 V 54 *			
RUSHING Boston Scott	Att. 13	Gain 96	Lost 0	96	0	24	7.4			
						24 16	_			
Boston Scott Jarred Craft Jaqwis Dancy	13	96	0	96	0		7.4			
Boston Scott Jarred Craft Jaqwis Dancy Israel Tucker	13 18 7 3	96 83 45 25	0 2 0 0	96 81 45 25	0 0 0	16 14 19	7.4 4.5 6.4 8.3			
Boston Scott Jarred Craft Jaqwis Dancy Israel Tucker Kam McKnight	13 18 7 3 1	96 83 45 25 1	0 2 0 0 0	96 81 45 25 1	0 0 0 0	16 14 19 1	7.4 4.5 6.4 8.3 1.0			
Boston Scott Jarred Craft Jaqwis Dancy Israel Tucker Kam McKnight J'Mar Smith	13 18 7 3 1 7	96 83 45 25 1 24	0 2 0 0 0 0 33	96 81 45 25 1	0 0 0 0 1	16 14 19 1 11	7.4 4.5 6.4 8.3 1.0 -1.3			
Boston Scott Jarred Craft Jaqwis Dancy Israel Tucker Kam McKnight	13 18 7 3 1	96 83 45 25 1	0 2 0 0 0	96 81 45 25 1	0 0 0 0	16 14 19 1	7.4 4.5 6.4 8.3 1.0			
Boston Scott Jarred Craft Jaqwis Dancy Israel Tucker Kam McKnight J'Mar Smith	13 18 7 3 1 7	96 83 45 25 1 24 0	0 2 0 0 0 0 33	96 81 45 25 1	0 0 0 0 1	16 14 19 1 11	7.4 4.5 6.4 8.3 1.0 -1.3 -87.0			
Boston Scott Jarred Craft Jaqwis Dancy Israel Tucker Kam McKnight J'Mar Smith TEAM PASSING J'Mar Smith	13 18 7 3 1 7	96 83 45 25 1 24 0	0 2 0 0 0 33 87	96 81 45 25 1 -9	0 0 0 0 1 0	16 14 19 1 11 0	7.4 4.5 6.4 8.3 1.0 -1.3 -87.0			
Boston Scott Jarred Craft Jaqwis Dancy Israel Tucker Kam McKnight J'Mar Smith TEAM PASSING J'Mar Smith Westin Elliott	13 18 7 3 1 7 1 Com 10-23 3-6-0	96 83 45 25 1 24 0	0 2 0 0 0 33 87 Int. 140 23	96 81 45 25 1 -9 -87 Yds. 0	0 0 0 1 0 0 TD 58	16 14 19 1 11 0 Long 4	7.4 4.5 6.4 8.3 1.0 -1.3 -87.0			
Boston Scott Jarred Craft Jaqwis Dancy Israel Tucker Kam McKnight J'Mar Smith TEAM PASSING J'Mar Smith	13 18 7 3 1 7 1 Com 10-23	96 83 45 25 1 24 0	0 2 0 0 0 33 87 Int.	96 81 45 25 1 -9 -87 Yds. 0	0 0 0 0 1 0 0 0 TD 58	16 14 19 1 11 0 Long 4	7.4 4.5 6.4 8.3 1.0 -1.3 -87.0			
Boston Scott Jarred Craft Jaqwis Dancy Israel Tucker Kam McKnight J'Mar Smith TEAM PASSING J'Mar Smith Westin Elliott TEAM	13 18 7 3 1 7 1 Com 10-23 3-6-0 0-1-0	96 83 45 25 1 24 0 Att.	0 2 0 0 0 33 87 Int. 140 23	96 81 45 25 1 -9 -87 Yds. 0 1	0 0 0 1 0 0 TD 58	16 14 19 1 11 0 Long 4	7.4 4.5 6.4 8.3 1.0 -1.3 -87.0			
Boston Scott Jarred Craft Jaqwis Dancy Israel Tucker Kam McKnight J'Mar Smith TEAM PASSING J'Mar Smith Westin Elliott TEAM RECEIVING	13 18 7 3 1 7 1 Com 10-23 3-6-0 0-1-0	96 83 45 25 1 24 0 Att. 3-1	0 2 0 0 0 33 87 Int. 140 23 0	96 81 45 25 1 -9 -87 Yds. 0 1 0	0 0 0 1 0 0 TD 58	16 14 19 1 11 0 Long 4	7.4 4.5 6.4 8.3 1.0 -1.3 -87.0			
Boston Scott Jarred Craft Jaqwis Dancy Israel Tucker Kam McKnight J'Mar Smith TEAM PASSING J'Mar Smith Westin Elliott TEAM RECEIVING Marcus Gaines	13 18 7 3 1 7 1 10-23 3-6-0 0-1-0 No.	96 83 45 25 1 24 0 Att. 3-1 Yds.	0 2 0 0 0 33 87 Int. 140 23 0	96 81 45 25 1 -9 -87 Yds. 0 1 0 Long 58	0 0 0 1 0 0 TD 58	16 14 19 1 11 0 Long 4	7.4 4.5 6.4 8.3 1.0 -1.3 -87.0			
Boston Scott Jarred Craft Jaqwis Dancy Israel Tucker Kam McKnight J'Mar Smith TEAM PASSING J'Mar Smith Westin Elliott TEAM RECEIVING Marcus Gaines Teddy Veal	13 18 7 3 1 7 1 10-23 3-6-0 0-1-0 No. 3	96 83 45 25 1 24 0 Att. 3-1 104 15	0 2 0 0 0 33 87 Int. 140 23 0 TD 0	96 81 45 25 1 -9 -87 Yds. 0 1 0 Long 58	0 0 0 1 0 0 TD 58	16 14 19 1 11 0 Long 4	7.4 4.5 6.4 8.3 1.0 -1.3 -87.0			
Boston Scott Jarred Craft Jaqwis Dancy Israel Tucker Kam McKnight J'Mar Smith TEAM PASSING J'Mar Smith Westin Elliott TEAM RECEIVING Marcus Gaines	13 18 7 3 1 7 1 10-23 3-6-0 0-1-0 No.	96 83 45 25 1 24 0 Att. 3-1 Yds.	0 2 0 0 0 33 87 Int. 140 23 0	96 81 45 25 1 -9 -87 Yds. 0 1 0 Long 58	0 0 0 1 0 0 TD 58	16 14 19 1 11 0 Long 4	7.4 4.5 6.4 8.3 1.0 -1.3 -87.0			
Boston Scott Jarred Craft Jaqwis Dancy Israel Tucker Kam McKnight J'Mar Smith TEAM PASSING J'Mar Smith Westin Elliott TEAM RECEIVING Marcus Gaines Teddy Veal Cee Jay Powell	13 18 7 3 1 7 1 Com 10-23 3-6-0 0-1-0 No. 3	96 83 45 25 1 24 0 Att. 3-1 Yds. 104 15	0 2 0 0 0 33 87 Int. 140 23 0 TD 0	96 81 45 25 1 -9 -87 Yds. 0 1 0 Long 58 9	0 0 0 1 0 0 TD 58	16 14 19 1 11 0 Long 4	7.4 4.5 6.4 8.3 1.0 -1.3 -87.0			
Boston Scott Jarred Craft Jaqwis Dancy Israel Tucker Kam McKnight J'Mar Smith TEAM PASSING J'Mar Smith Westin Elliott TEAM RECEIVING Marcus Gaines Teddy Veal Cee Jay Powell Kam McKnight	13 18 7 3 1 7 1 Com 10-23 3-6-0 0-1-0 No. 3	96 83 45 25 1 24 0 Att. 3-1 Yds. 104 15 14 13	0 2 0 0 0 33 87 Int. 140 23 0 TD 0 0	96 81 45 25 1 -9 -87 Yds. 0 1 0 Long 58 9 10 7	0 0 0 1 0 0 TD 58	16 14 19 1 11 0 Long 4	7.4 4.5 6.4 8.3 1.0 -1.3 -87.0			
Boston Scott Jarred Craft Jaqwis Dancy Israel Tucker Kam McKnight J'Mar Smith TEAM PASSING J'Mar Smith Westin Elliott TEAM RECEIVING Marcus Gaines Teddy Veal Cee Jay Powell Kam McKnight Boston Scott Zach Cousar	13 18 7 3 1 7 1 1 Com 10-23 3-6-0 0-1-0 No. 3 3 2 2 2	96 83 45 25 1 24 0 Att. 3-1 Yds. 104 15 114 13 8	0 2 0 0 0 0 333 87 Int. 140 23 0 0 0 0 0 0 0 0 0 0 0 0 0 0 0 0 0 0	96 81 45 25 1 -9 -87 Yds. 0 1 0 Long 58 9 10 7	0 0 0 0 1 0 0 0 TD 58 10 0	16 14 19 1 11 0 Long 4 0	7.4 4.5 6.4 8.3 1.0 -1.3 -87.0			
Boston Scott Jarred Craft Jaqwis Dancy Israel Tucker Kam McKnight J'Mar Smith TEAM PASSING J'Mar Smith Westin Elliott TEAM RECEIVING Marcus Gaines Teddy Veal Cee Jay Powell Kam McKnight Boston Scott Zach Cousar	13 18 7 3 1 7 1 1 Com 10-23 3-6-0 0-1-0 No. 3 3 2 2 2 1	96 83 45 25 1 24 0 Att. 3-1 104 15 14 13 8 9	0 2 0 0 0 33 87 Int. 140 23 0 0 0 0 0 0 0 87 Int. 140 0 0 0 0 0 0 0 0 0 0 0 0 0 0 0 0 0 0	96 81 45 25 1 -9 -87 Yds. 0 1 0 Long 58 9 10 7 6	0 0 0 0 1 0 0 0 TD 58 10 0	16 14 19 1 11 0 Long 4 0 0	7.4 4.5 6.4 8.3 1.0 -1.3 -87.0			
Boston Scott Jarred Craft Jaqwis Dancy Israel Tucker Kam McKnight J'Mar Smith TEAM PASSING J'Mar Smith Westin Elliott TEAM RECEIVING Marcus Gaines Teddy Veal Cee Jay Powell Kam McKnight Boston Scott Zach Cousar	13 18 7 3 1 7 1 1 Com 10-23 3-6-0 0-1-0 No. 3 3 2 2 2	96 83 45 25 1 24 0 Att. 3-1 Yds. 104 15 114 13 8	0 2 0 0 0 0 333 87 Int. 140 23 0 0 0 0 0 0 0 0 0 0 0 0 0 0 0 0 0 0	96 81 45 25 1 -9 -87 Yds. 0 1 0 Long 58 9 10 7 6	0 0 0 0 1 0 0 0 TD 58 10 0	16 14 19 1 11 0 Long 4 0	7.4 4.5 6.4 8.3 1.0 -1.3 -87.0			
Boston Scott Jarred Craft Jaqwis Dancy Israel Tucker Kam McKnight J'Mar Smith TEAM PASSING J'Mar Smith Westin Elliott TEAM RECEIVING Marcus Gaines Teddy Veal Cee Jay Powell Kam McKnight Boston Scott Zach Cousar PUNTING Brady Farlow	13 18 7 3 1 7 1 1 Com 10-2:3 3-6-C 0-1-C No. 3 2 2 2 1	96 83 45 25 1 24 0 Att. 3-1 Yds. 104 15 14 13 8 9 Yds. 273	0 2 0 0 0 0 33 87 Int. 140 23 0 0 0 0 0 0 0 0 0 0 0 0 0 0 0 0 0 0	96 81 45 25 1 -9 -87 Yds. 0 1 0 Long 58 9 10 7 6	0 0 0 0 1 0 0 0 TD 58 10 0	16 14 19 1 11 0 Long 4 0 0	7.4 4.5 6.4 8.3 1.0 -1.3 -87.0			
Boston Scott Jarred Craft Jaqwis Dancy Israel Tucker Kam McKnight J'Mar Smith TEAM PASSING J'Mar Smith Westin Elliott TEAM RECEIVING Marcus Gaines Teddy Veal Cee Jay Powell Kam McKnight Boston Scott Zach Cousar PUNTING Brady Farlow FIELD GOALS	13 18 7 3 1 7 1 1 Com 10-23 3-6-0 0-1-0 No. 3 3 2 2 2 1	96 83 45 25 1 24 0 Att. 3-1 Yds. 104 15 14 13 8 9 Yds. 273	0 2 0 0 0 0 33 87 Int. 140 23 0 0 0 0 0 0 0 0 0 0 0 0 0 0 0 0 0 0	96 81 45 25 1 -9 -87 Yds. 0 1 0 Long 58 9 10 7 6 9 Long 47 KICK	0 0 0 0 1 0 0 0 TD 58 10 0	16 14 19 1 11 0 Long 4 0 0	7.4 4.5 6.4 8.3 1.0 -1.3 -87.0			
Boston Scott Jarred Craft Jaqwis Dancy Israel Tucker Kam McKnight J'Mar Smith TEAM PASSING J'Mar Smith Westin Elliott TEAM RECEIVING Marcus Gaines Teddy Veal Cee Jay Powell Kam McKnight Boston Scott Zach Cousar PUNTING Brady Farlow	13 18 7 3 1 7 1 1 Com 10-2:3 3-6-0 0-1-0 No. 3 2 2 2 1 No.	96 83 45 25 1 24 0 Att. 3-1 15 14 13 8 9 Yds. 273 Made	0 2 0 0 0 33 87 Int. 140 23 0 0 0 0 0 0 0 0 33 87 TD 0 0 0 0 0 0 0 0 0 0 0 0 0 0 0 0 0 0	96 81 45 25 1 -9 -87 Yds. 0 1 0 Long 58 9 10 7 6 9 Long 47 KICK	0 0 0 0 1 0 0 0 TD 58 10 0	16 14 19 1 11 0 Long 4 0 0	7.4 4.5 6.4 8.3 1.0 -1.3 -87.0			
Boston Scott Jarred Craft Jaqwis Dancy Israel Tucker Kam McKnight J'Mar Smith TEAM PASSING J'Mar Smith Westin Elliott TEAM RECEIVING Marcus Gaines Teddy Veal Cee Jay Powell Kam McKnight Boston Scott Zach Cousar PUNTING Brady Farlow FIELD GOALS Jonathan Barnes	13 18 7 3 1 7 1 1 Com 10-23 3-6-0 0-1-0 No. 3 3 2 2 2 1 No. 7	96 83 45 25 1 24 0 Att. 3-1 104 15 14 13 8 9 Yds. 273 Made 2	0 2 0 0 0 33 87 Int. 140 23 0 0 0 0 0 0 0 0 0 0 1 4 0 0 0 0 0 0 0 0	96 81 45 25 1 -9 -87 Yds. 0 1 0 Long 58 9 10 7 6 9 Long 47 KICK made	0 0 0 0 1 0 0 58 10 0	16 14 19 1 11 0 Long 4 0 0	7.4 4.5 6.4 8.3 1.0 -1.3 -87.0 Sacks	• .		
Boston Scott Jarred Craft Jaqwis Dancy Israel Tucker Kam McKnight J'Mar Smith TEAM PASSING J'Mar Smith Westin Elliott TEAM RECEIVING Marcus Gaines Teddy Veal Cee Jay Powell Kam McKnight Boston Scott Zach Cousar PUNTING Brady Farlow FIELD GOALS	13 18 7 3 1 7 1 1 Com 10-23 3-6-0 0-1-0 No. 3 3 2 2 2 1 No.	96 83 45 25 1 24 0 Att. 3-1 104 15 14 13 8 9 Yds. 273 Made 2	0 2 0 0 0 33 87 Int. 140 23 0 0 0 0 0 0 0 0 33 87 TD 0 0 0 0 0 0 0 0 0 0 0 0 0 0 0 0 0 0	96 81 45 25 1 -9 -87 Yds. 0 1 0 Long 58 9 10 7 6 9 Long 47 KICK made	0 0 0 0 1 0 0 58 10 0	16 14 19 1 11 0 Long 4 0 0	7.4 4.5 6.4 8.3 1.0 -1.3 -87.0 Sacks	eepted Yds.	Lg. 61	

MSU Scores 36 Unanswered, Beats LA Tech, 57-21

Nick Fitzgerald accounted for five touchdowns as MSU rallied from a 9-0 deficit with 36 unanswered points to run past Louisiana Tech, 57-21, on a Saturday night in Ruston. Tech took advantage of a Fitzgerald interception and went up 9-0 with 6:46 to go in the first quarter. That is until defensive tackle Jeffery Simmons made his presence known with the first of two touchdowns on the night. Simmons skied into the air to block a punt and then recovered his own blocked punt in the endzone. Fitzgerald then found a groove, hitting Jordan Thomas and Donald Gray for touchdown passes on consecutive drives. Fitzgerald got into the scoring act himself with two spectacular touchdown runs to put MSU up 43-14 with 14:27 remaining in the third quarter. Simmons did it again, scooping up a Gerri Green forced fumble and returning it 90 yards for a touchdown on the ensuing drive. It was the longest fumble recovery score for the Bulldogs since 2000. Simmons finished with five tackles and became the first MSU defensive players with multiple scores in a game since Johnthan Banks had two against Florida in 2009. Green tallied two forced fumbles and two sacks, while Mark McLaurin was the Bulldogs' leading tackler with 10.

0	•	
SCO	rın	O
	'I III	۶

Mississippi State	16	20	21	0	- 57
Louisiana Tech	9	5	0	7	- 21

1st	13:21	LT	Jonathan Barnes 27 yd field goal
	06:46	LT	Kam McKnight 1 yd run (Jonathan Barnes kick blockd)
	05:05	MSU	Tucker Day 36 yd field goal
	01:06	MSU	Jeffery Simmons 0 yd blocked punt return (Tucker Day kick)
	00:10	MSU	Jordan Thomas 17 yd pass from N. Fitzgerald (Day kick blockd)
2nd	11:27	MSU	Donald Gray 6 yd pass from Nick Fitzgerald (Tucker Day kick)
	07:12	MSU	Nick Fitzgerald 30 yd run (Tucker Day kick)
	00:41	MSU	Gabe Myles 21 yd pass from Nick Fitzgerald (Day kick blockd)
	00:41	LT	Amik Robertson PAT return
	00:00	LT	Jonathan Barnes 45 yd field goal
3rd	14:27	MSU	Nick Fitzgerald 44 yd run (Jace Christmann kick)
	09:48	MSU	Jeffery Simmons 90 yd fumble recovery (Jace Christmann kick)
	03:24	MSU	Kylin Hill 2 yd run (Jace Christmann kick)
4th	00:15	LT	Zach Cousar 9 yd pass from Westin Elliott (Barnes kick)

Team Stats

	MSU	LT
FIRST DOWNS	21	20
Rushing	15	12
Passing	6	5
Penalty	0	3
NET YARDS RUSHING	327	152
Rushing Attempts	40	50
Average Per Rush	8.2	3.0
NET YARDS PASSING	132	163
Completions-Attempts-Int	13-20-1	13-30-1
Average Per Attempt	6.6	5.4
Average Per Completion	10.2	12.5
TOTAL OFFENSE YARDS	459	315
Total offense plays	60	80
Average Gain Per Play	7.7	3.9
Fumbles: Number-Lost	0-0	3-2
Penalties: Number-Yards	6-70	6-60
PUNTS-YARDS	3-143	8-273
KICKOFFS-YARDS	10-650	4-216
Punt returns: Number-Yards-TD	3-20-1	0-0-0
Kickoff returns: Number-Yds-TD	4-44-0	0-0-0
Interceptions: Number-Yds-TD	1-32-0	1-61-0
Fumble Returns: Number-Yds-TD	1-90-1	0-0-0
Possession Time	23:52	36:08
Third-Down Conversions	5 of 10	4 of 15
Fourth-Down Conversions	0 of 1	1 of 2
Red-Zone Scores-Chances	4-5	3-5
Sacks By: Number-Yards	4-25	0-0

#12/11 LSU MSU			3	7 3 7		Sept. 16, 2017 Davis Wade Stadium Starkville, Miss. 60,596		
Mississippi Stat	e							
RUSHING	Att.		Lost		TD	Long	Avg.	
Aeris Williams	23	147	1	146	2	28	6.3	
Nick Fitzgerald Nick Gibson	3	90	0	23	0	24 14	7.7	
Keytaon Thompson	1	12	0	12	0	12	12.0	
Kylin Hill	2	11	0	11	0	11	5.5	
Dontavian Lee	3	9	2	7	0	5	2.3	
Team	2	0	2	-2	0	0	-1.0	
PASSING	Com	Att.	Int.	Yds.	TD	Long	Sacks	
Nick Fitzgerald	15	23	0	180	2	45	1	
RECEIVING	No. 6	Yds.	TD	Long 45				
Keith Mixon Donald Gray	3	97 19	0	11				
Jordan Thomas	2	13	0	7				
Farrod Green	1	22	0	22				
Deddrick Thomas	1	20	1	20				
Jesse Jackson	1	8	0	8				
Aeris Williams	1	1	0	1				
PUNTING	No.	Yds.	Avø.	Long	120	ТВ		
Logan Cooke	3	138	46.0	50	2	0		
FIELD GOALS	Att.	Made	Long	KICK	s			
Jace Christmann	3	3	45		30, 45	, 27		
ALL RETURNS Donald Gray	Punta No. 2	yds. 49	Lg. 35	Kicko No.	ffs Yds. 0	Lg. 0	Intercepted No. Yds. Lg. 0 0 0	
LSU		<i>a</i> .	T .	NT 4	TTD.			
RUSHING Derrius Guice	Att. 15	Gain 77	Lost 1	Net 76	TD 0	Long 25	Avg. 5.1	
Darrel Williams	5	29	0	29	1	10	5.8	
Derrick Dillon	2	13	1	12	0	13	6.0	
Danny Etling	4	18	8	10	0	11	2.5	
Russell Gage	2	5	0	5	0	5	2.5	
C. Edwards-Helaire	1	1	0	1	0	1	1.0	
PASSING	Com	Att	Int	Yds	TD	Long	Sacks	
Danny Etling	13	29	0	137	0	19	2	
RECEIVING	No.	Yds.	TD	Long				
DJ Chark	3	23	0	12				
Danual Milliana								
Darrel Williams	2	37	0	19				
Derrick Dillon	2	21	0	11				
				11 14				
Derrick Dillon J.D. Moore	2	21 20	0	11				
Derrick Dillon J.D. Moore Foster Moreau	2 2 2	21 20 17	0 0 0	11 14 15				
Derrick Dillon J.D. Moore Foster Moreau Russell Gage	2 2 2 1	21 20 17 16	0 0 0 0	11 14 15 16	120	ТВ		
Derrick Dillon J.D. Moore Foster Moreau Russell Gage Derrius Guice	2 2 2 1	21 20 17 16 3	0 0 0 0	11 14 15 16 3 Long	I20 1	TB 0		
Derrick Dillon J.D. Moore Foster Moreau Russell Gage Derrius Guice	2 2 2 1 1 No.	21 20 17 16 3 Yds. 286	0 0 0 0 0 0 40.9	11 14 15 16 3 Long	1			
Derrick Dillon J.D. Moore Foster Moreau Russell Gage Derrius Guice PUNTING Josh Growden FIELD GOALS	2 2 2 1 1 No. 7	21 20 17 16 3 Yds. 286 Made	0 0 0 0 0 0 40.9	11 14 15 16 3 Long 53	1 S		Intercepted	
Derrick Dillon J.D. Moore Foster Moreau Russell Gage Derrius Guice PUNTING Josh Growden FIELD GOALS	2 2 2 1 1 No. 7	21 20 17 16 3 Yds. 286 Made	0 0 0 0 0 0 40.9	11 14 15 16 3 Long 53	1 S		Intercepted No. Yds. Lg. 0 0 0	

MSU Crushes No. 11 LSU in Most Dominant Win in Series History, 37-7 MSU handed No. 11 LSU its worst loss in the 111-year series history by a score

MSU handed No. 11 LSU its worst loss in the 111-year series history by a score of 37-7 in front of a raucous 60,596 on a Saturday night in Davis Wade Stadium. The win was the Bulldogs' first over the Tigers in Starkville since 1999 and it was MSU's largest margin of victory over a ranked opponent since 1942. Nick Fitzgerald accounted for four touchdowns, and Aeris Williams rushed for 146 yards - his second straight 100-yard game. The Bulldogs pounded out 285 yards on the ground, the most allowed by LSU under defensive coordinator Dave Aranda. MSU scored on seven consecutive drives. Fitzgerald had two first-half rushing scores, including a pivotal 3-yard dive with 0:07 remaining in the second quarter that put the Bulldogs up double digits and capped a 10-play, 54-yard drive. MSU outscored LSU 20-0 in the second half. Todd Grantham's defense held the Tigers to 3-of-13 on third down. LSU punted on three consecutive drives and turned it over on downs twice in the second half. Jeffery Simmons set the tone up front with a career-best seven tackle, 1.5 sacks and two quarter-back hurries. Mark McLaurin collected a team-high nine tackles. Walk-on Jace Christmann also coverted the first field goals of his career.

Scoring

LSU	0	7	0	0	- 7
Mississippi State	0	17	13	7	- 37

2nd	13:38	MSU	Nick Fitzgerald 3 yd run (Jace Christmann kick)
	09:44	LSU	Darrel Williams 10 yd run (Jack Gonsoulin kick)
	05:04	MSU	Jace Christmann 30 yd field goal
	00:07	MSU	Nick Fitzgerald 3 yd run (Jace Christmann kick)
3rd	10:53	MSU	Jace Christmann 45 yd field goal
	05:10	MSU	Keith Mixon 45 yd pass from Nick Fitzgerald (Christmann kick)
	01:55	MSU	Jace Christmann 27 yd field goal
4th	13:01	MSU	Deddrick Thomas 20 yd pass from Fitzgerald (Christmann kick)

Team Stats

	LSU	MSU
FIRST DOWNS	13	25
Rushing	5	12
Passing	6	9
Penalty	2	4
NET YARDS RUSHING	133	285
Rushing Attempts	29	48
Average Per Rush	4.6	5.9
NET YARDS PASSING	137	180
Completions-Attempts-Int	13-29-0	15-23-0
Average Per Attempt	4.7	7.8
Average Per Completion	10.5	12.0
TOTAL OFFENSE YARDS	270	465
Total offense plays	58	71
Average Gain Per Play	4.7	6.5
Fumbles: Number-Lost	1-0	0-0
Penalties: Number-Yards	9-112	5-49
PUNTS-YARDS	7-286	3-138
KICKOFFS-YARDS	2-130	8-515
Punt returns: Number-Yards-TD	0-0-0	2-49-0
Kickoff returns: Number-Yds-TD	2-40-0	0-0-0
Interceptions: Number-Yds-TD	0-0-0	0-0-0
Fumble Returns: Number-Yds-TD	0-0-0	0-0-0
Possession Time	24:05	35:55
Third-Down Conversions	3 of 13	7 of 13
Fourth-Down Conversions	0 of 2	0 of 0
Red-Zone Scores-Chances	1-1	5-6
Sacks By: Number-Yards	1-2	2-8
PAT Kicks	1-1	4-4
Field Goals	0-0	3-3
Points off turnovers	0	0

#17/19 MSU

#17/19 MSU	J		3	3			23, 2017 rd Stadium
#11/12 Geoi	rais	1	2	31			is, Ga.
#11/12 GC01	gra		•	,1		92,74	
Mississiani Ctat	_						
Mississippi State RUSHING	e Att.	Gain	Lost	Not	TD	Long	Avg.
Nick Gibson	5	53	1	52	0	39	10.4
Nick Fitzgerald	10	47	0	47	0	14	4.7
Aeris Williams	11	24	0	24	0	5	2.2
Kylin Hill	7	22	1	21	0	9	3.0
Keytaon Thompson	2	15	0	15	0	13	7.5
Keith Mixon	1	11	0	11	0	11	11.0
Dontavian Lee	1	7	0	7	0	7	7.0
PASSING	Com	Att	Int	Yds	TD	Long	Sacks
Fitzgerald,Nick	14	29	2	83	0	21	0
Keytaon Thompson	1	4	0	20	0	20	0
RECEIVING	No.	Yds.	TD	Long			
Aeris Williams	5	12	0	9			
Keith Mixon	3	12	0	5			
Deddrick Thomas	2	41	0	21			
Jesse Jackson	2	15	0	12			
Donald Gray	2	13	0	7			
Kylin Hill	1	10	0	10			
PUNTING	No.	Yds.	Δνσ	Long	120	ТВ	
Logan Cooke	7	315	45.0	_	4	1	
Logali Cooke	,	313	13.0	07	7	1	
FIELD GOALS	Att.	Made	Long	KICK	S		
Jace Christmann	1	1	26	made			
Jace Christmann	1	1	20	made	20		
	Punts			V: dra	cc.		Intercepted
	runt	8		Kicko	IIS		intercepted
ALL RETURNS	No.		Lg.	No.	иs Yds.	Lg.	No. Yds. Lg.
ALL RETURNS none			Lg.		_	Lg.	
none			Lg.		_	Lg.	
none			Lg.		_	Lg.	
		Yds.	Lg.	No.	_	Lg.	
none Georgia	No.	Yds.		No.	Yds.	_	No. Yds. Lg.
Georgia RUSHING	No.	Yds. Gain	Lost	No.	Yds.	Long	No. Ŷds. Lg.
Georgia RUSHING Nick Chubb D'Andre Swift	No. Att. 15	Yds. Gain 83	Lost 2	No. Net	Yds. TD 2	Long 28	No. Yds. Lg. Avg. 5.4
Georgia RUSHING Nick Chubb	Att. 15 10	Gain 83 72	Lost 2	No. Net 81 69	TD 2	Long 28 20	No. Yds. Lg. Avg. 5.4 6.9
Georgia RUSHING Nick Chubb D'Andre Swift Sony Michel	Att. 15 10 7	Gain 83 72 32	Lost 2 3 0	No. Net 81 69 32	TD 2 0 0	Long 28 20 8	No. Yds. Lg. Avg. 5.4 6.9 4.6
Georgia RUSHING Nick Chubb D'Andre Swift Sony Michel Brian Herrien	No. Att. 15 10 7 9	Gain 83 72 32 26 0	Lost 2 3 0 5	Net 81 69 32 21 0	TD 2 0 0 0	Long 28 20 8 7 0	Avg. 5.4 6.9 4.6 2.3 0.0
Georgia RUSHING Nick Chubb D'Andre Swift Sony Michel Brian Herrien Jake Fromm	Att. 15 10 7 9 1	Gain 83 72 32 26 0	Lost 2 3 0 5 0	No. Net 81 69 32 21	TD 2 0 0 0 0 0	Long 28 20 8 7	Avg. 5.4 6.9 4.6 2.3
Georgia RUSHING Nick Chubb D'Andre Swift Sony Michel Brian Herrien Jake Fromm PASSING	Att. 15 10 7 9 1 Com 9	Gain 83 72 32 26 0 Att.	Lost 2 3 0 5 0 Int.	Net 81 69 32 21 0 Yds. 201	TD 2 0 0 0 0 TD	Long 28 20 8 7 0 Long	Avg. 5.4 6.9 4.6 2.3 0.0 Sacks
Georgia RUSHING Nick Chubb D'Andre Swift Sony Michel Brian Herrien Jake Fromm PASSING Jake Fromm RECEIVING	Att. 15 10 7 9 1 Com 9	Gain 83 72 32 26 0 Att. 12	Lost 2 3 0 5 0 Int. 0	No. Net 81 69 32 21 0 Yds.	TD 2 0 0 0 0 TD	Long 28 20 8 7 0 Long	Avg. 5.4 6.9 4.6 2.3 0.0 Sacks
Georgia RUSHING Nick Chubb D'Andre Swift Sony Michel Brian Herrien Jake Fromm PASSING Jake Fromm RECEIVING Terry Godwin	No. Att. 15 10 7 9 1 Com 9	Gain 83 72 32 26 0 Att. 12 Yds.	Lost 2 3 0 5 0 Int. 0 TD	Net 81 69 32 21 0 Yds. 201 Long	TD 2 0 0 0 0 TD	Long 28 20 8 7 0 Long	Avg. 5.4 6.9 4.6 2.3 0.0 Sacks
Georgia RUSHING Nick Chubb D'Andre Swift Sony Michel Brian Herrien Jake Fromm PASSING Jake Fromm RECEIVING	No. Att. 15 10 7 9 1 Com 9 No. 2	Gain 83 72 32 26 0 Att. 12 Yds. 80	Lost 2 3 0 5 0 5 0 Int. 0 TD 1	No. Net 81 69 32 21 0 Yds. 201 Long 59 27	TD 2 0 0 0 0 TD	Long 28 20 8 7 0 Long	Avg. 5.4 6.9 4.6 2.3 0.0 Sacks
Georgia RUSHING Nick Chubb D'Andre Swift Sony Michel Brian Herrien Jake Fromm PASSING Jake Fromm RECEIVING Terry Godwin Javon Wims Isaac Nauta	No. Att. 15 10 7 9 1 Com 9	Gain 83 72 32 26 0 Att. 12 Yds. 80 43 41	Lost 2 3 0 5 0 Int. 0 TD 1 0 1	No. Net 81 69 32 21 0 Yds. 201 Long 59 27 41	TD 2 0 0 0 0 TD	Long 28 20 8 7 0 Long	Avg. 5.4 6.9 4.6 2.3 0.0 Sacks
Georgia RUSHING Nick Chubb D'Andre Swift Sony Michel Brian Herrien Jake Fromm PASSING Jake Fromm RECEIVING Terry Godwin Javon Wims Isaac Nauta Mecole Hardman	Att. 15 10 7 9 1 Com 9 No. 2 2 1 1 1	Gain 83 72 32 26 0 Att. 12 Yds. 80 43 41 18	Lost 2 3 0 5 0 Int. 0 TD 1 0 1 0	No. Net 81 69 32 21 0 Yds. 201 Long 59 27 41 18	TD 2 0 0 0 0 TD	Long 28 20 8 7 0 Long	Avg. 5.4 6.9 4.6 2.3 0.0 Sacks
Georgia RUSHING Nick Chubb D'Andre Swift Sony Michel Brian Herrien Jake Fromm PASSING Jake Fromm RECEIVING Terry Godwin Javon Wims Isaac Nauta Mecole Hardman Jackson Harris	No. Att. 15 10 7 9 1 Com 9 No. 2 2 1 1 1	Yds. Gain 83 72 32 26 0 Att. 12 Yds. 80 43 41 18 8	Lost 2 3 0 5 0 Fint. 0 1 0 1 0 0 0	No. Net 81 69 32 21 0 Yds. 201 Long 59 27 41 18 8	TD 2 0 0 0 0 TD	Long 28 20 8 7 0 Long	Avg. 5.4 6.9 4.6 2.3 0.0 Sacks
Georgia RUSHING Nick Chubb D'Andre Swift Sony Michel Brian Herrien Jake Fromm PASSING Jake Fromm RECEIVING Terry Godwin Javon Wims Isaac Nauta Mecole Hardman Jackson Harris D'Andre Swift	Att. 15 10 7 9 1 Com 9 No. 2 2 1 1 1	Gain 83 72 32 26 0 Att. 12 Yds. 80 43 41 18	Lost 2 3 0 5 0 Int. 0 TD 1 0 1 0	No. Net 81 69 32 21 0 Yds. 201 Long 59 27 41 18	TD 2 0 0 0 0 TD	Long 28 20 8 7 0 Long	Avg. 5.4 6.9 4.6 2.3 0.0 Sacks
Georgia RUSHING Nick Chubb D'Andre Swift Sony Michel Brian Herrien Jake Fromm PASSING Jake Fromm RECEIVING Terry Godwin Javon Wims Isaac Nauta Mecole Hardman Jackson Harris D'Andre Swift Sony Michel	Att. 15 10 7 9 1 Com 9 No. 2 2 1 1 1 1 1 1 1	Yds. Gain 83 72 32 26 0 Att. 12 Yds. 80 43 41 18 8 8 8	Lost 2 3 0 5 0 Int. 0 1 0 1 0 0 0 0 0 0	No. Net 81 69 32 21 0 Yds. 201 Long 59 27 41 18 8 8 8 3	TD 2 0 0 0 0 TD 2	Long 28 20 8 7 0 Long 59	Avg. 5.4 6.9 4.6 2.3 0.0 Sacks
Georgia RUSHING Nick Chubb D'Andre Swift Sony Michel Brian Herrien Jake Fromm PASSING Jake Fromm RECEIVING Terry Godwin Javon Wims Isaac Nauta Mecole Hardman Jackson Harris D'Andre Swift Sony Michel PUNTING	Att. 15 10 7 9 1 Com 9 No. 2 2 1 1 1 1 1	Gain 83 72 32 26 0 Att. 12 Yds. 80 43 41 18 8 8	Lost 2 3 0 5 0 Int. 0 1 0 1 0 0 0 0 0 0	No. Net 81 69 32 21 0 Yds. 201 Long 59 27 41 18 8 8 8 3 Long	TD 2 0 0 0 0 TD 2	Long 28 20 8 7 0 Long	Avg. 5.4 6.9 4.6 2.3 0.0 Sacks
Georgia RUSHING Nick Chubb D'Andre Swift Sony Michel Brian Herrien Jake Fromm PASSING Jake Fromm RECEIVING Terry Godwin Javon Wims Isaac Nauta Mecole Hardman Jackson Harris D'Andre Swift Sony Michel PUNTING Cameron Nizialek	No. Att. 15 10 7 9 1 Com 9 No. 2 2 1 1 1 1 1 No. 4	Yds. Gain 83 72 26 0 Att. 12 Yds. 80 43 41 18 8 8 3 Yds. 182	Lost 2 3 0 5 0 Int. 0 TD 1 0 0 0 0 0 Avg. 45.5	No. Net 81 69 32 21 0 Yds. 201 Long 59 27 41 18 8 8 3 Long 54	TD 2 0 0 0 0 TD 2	Long 28 20 8 7 0 Long 59	Avg. 5.4 6.9 4.6 2.3 0.0 Sacks
Georgia RUSHING Nick Chubb D'Andre Swift Sony Michel Brian Herrien Jake Fromm PASSING Jake Fromm RECEIVING Terry Godwin Javon Wims Isaac Nauta Mecole Hardman Jackson Harris D'Andre Swift Sony Michel PUNTING Cameron Nizialek FIELD GOALS	No. Att. 15 10 7 9 1 Com 9 No. 2 2 1 1 1 1 No. 4 Att.	Yds. Gain 83 72 26 0 Att. 12 Yds. 80 43 41 18 8 8 3 Yds. 182	Lost 2 3 0 5 0 Int. 0 TD 1 0 0 0 0 0 Avg. 45.5	No. Net 81 69 32 21 0 Yds. 201 Long 59 27 41 18 8 8 8 3 Long	TD 2 0 0 0 0 TD 2 I20 1	Long 28 20 8 7 0 Long 59	Avg. 5.4 6.9 4.6 2.3 0.0 Sacks
none Georgia RUSHING Nick Chubb D'Andre Swift Sony Michel Brian Herrien Jake Fromm PASSING Jake Fromm RECEIVING Terry Godwin Javon Wims Isaac Nauta Mecole Hardman Jackson Harris D'Andre Swift Sony Michel PUNTING Cameron Nizialek	No. Att. 15 10 7 9 1 Com 9 No. 2 2 1 1 1 1 No. 4 Att.	Yds. Gain 83 72 32 26 0 Att. 12 Yds. 80 43 41 18 8 8 3 Yds. 182 Made 1	Lost 2 3 0 5 0 Int. 0 TD 1 0 0 0 0 Avg. 45.5 Long	No. Net 81 69 32 21 0 Yds. 201 Long 59 27 41 18 8 8 3 Long 54 KICK	TD 2 0 0 0 0 TD 2 120 1 S \$ 49	Long 28 20 8 7 0 Long 59	Avg. 5.4 6.9 4.6 2.3 0.0 Sacks

3

No. 11 Georgia Takes Control Early, Beats MSU, 31-3No. 11 Georgia scored on a 59-yard flea-flicker on its first play from scrimmage

No. 11 Georgia scored on a 59-yard flea-flicker on its first play from scrimmage and never looked back as No. 17 MSU lost its first game of the season by a score of 31-3 on a Saturday night in Sanford Stadium. The Bulldogs did not manage a touchdown and got on the board prior to the half with Jace Christmann's 26-yard field goal to cap a 12-play, 51-yard drive. Nick Fitzgerald failed to reach the endzone for the first time in six games. Georgia scored touchdowns on its first two offensive possessions. They outscored State 17-0 in the third quarter and went 75 yards on their first possession of the second half. MSU was held to 4.0 yards per play and only 103 yards through the air. Nick Gibson rushed for a career-best 52 yards, including a long of 39. Dez Harris recorded a game-high and career-high 12 tackles to go along with one forced fumble. Johnathan Abram, a Georgia transfer, added six tackles and 0.5 tackles for loss. State remained winless in Athens since its last win in 1956.

Scoring

Sept. 23, 2017

Mississippi State	0	3	0	0	- 3
Georgia	14	0	17	0	- 31

1st	12:37	UGA	Terry Godwin 59 yd pass from J. Fromm (R. Blankenship kick)
	06:16	UGA	Nick Chubb 7 yd run (R. Blankenship kick)
2nd	01:14	MSU	Jace Christmann 26 yd field goal
3rd	12:24	UGA	Nick Chubb 28 yd run (R. Blankenship kick)
	05:48	UGA	Isaac Nauta 41 yd pass from Jake Fromm (R. Blankenship kick)
	00:52	UGA	R. Blankenship 49 yd field goal

Team Stats

	MSU	UGA
FIRST DOWNS	15	15
Rushing	10	7
Passing	5	7
Penalty	0	1
NET YARDS RUSHING	177	203
Rushing Attempts	37	42
Average Per Rush	4.8	4.8
NET YARDS PASSING	103	201
Completions-Attempts-Int	15-33-2	9-12-0
Average Per Attempt	3.1	16.8
Average Per Completion	6.9	22.3
TOTAL OFFENSE YARDS	280	404
Total offense plays	70	54
Average Gain Per Play	4.0	7.5
Fumbles: Number-Lost	0-0	1-1
Penalties: Number-Yards	4-35	4-35
PUNTS-YARDS	7-315	4-182
KICKOFFS-YARDS	2-130	6-390
Punt returns: Number-Yards-TD	0-0-0	1-(-3)-0
Kickoff returns: Number-Yds-TD	0-0-0	1-25-0
Interceptions: Number-Yds-TD	0-0-0	2-37-0
Fumble Returns: Number-Yds-TD	0-0-0	0-0-0
Possession Time	28:41	31:19
Third-Down Conversions	6 of 16	5 of 11
Fourth-Down Conversions	1 of 2	0 of 1
Red-Zone Scores-Chances	1-3	1-1
Sacks By: Number-Yards	0-0	0-0
PAT Kicks	0-0	4-4
Field Goals	1-1	1-1
Points off turnovers	0	10

ALL RETURNS

Deandre Baker

D. Sanders

Mecole Hardman

No. Yds. Lg.

-3 0

1

0 0 0 0

No.

1

Yds. Lg.

25

0

25

0

0

Yds. Lg.

15

22

0

15

No.

0 0

1

#24/24 MSU #13/15 Auburn				10 19		Jorda	rn, Ala	e Stadiı	ım
Mississippi State RUSHING	e Att.	Gain	Lost	Net	TD	Long	Avg.		
Nick Fitzgerald	13	63	7	56	0	16	4.3		
Aeris Williams	15	53	4	49	0	8	3.3		
Kylin Hill	8	34	0	34	0	10	4.2		
Keytaon Thompson	4	33	5	28	0	15	7.0		
Nick Gibson	5	23	1	22	0	9	4.4		
Logan Cooke	1	3	0	3	0	3	3.0		
Keith Mixon	1	2	0	2	0	2	2.0		
PASSING	Com 13	Att 33	Int 2	Yds 157	TD 1	Long	Sacks	;	
Nick Fitzgerald Keytaon Thompson	0	4	0	0	0	45 0	1		
RECEIVING	No.	Yds.	TD	Long					
Justin Johnson	3	9	1	5					
Jamal Couch	2	60	0	32					
Jesse Jackson	2	17	0	11					
Reggie Todd	2	12	0	11					
Keith Mixon	1	45	0	45					
Donald Gray	1	6	0	6					
Jordan Thomas	1	5	0	5					
Aeris Williams	1	3	0	3					
PUNTING Logan Cooke	No. 5	Yds. 223	Avg. 44.6	Long 59	I20 2	TB 1			
FIELD GOALS	Att.	Made	Long	KICK	S				
Jace Christmann	1	1	40	made					
	Punt	s		Kicko	ffs		Inter	cepted	
ALL RETURNS	No.	Yds.	Lg.	No.	Yds.	Lg.	No.	Yds.	Lg.
Keith Mixon	0	0	0	1	22	22	0	0	0
Donald Gray	1	5	5	0	0	0	0	0	0
									•
Auburn RUSHING	Att.	Gain	Lost	Net	TD	Long	Avg.		Ü
	Att. 23	Gain 122	Lost 6	Net 116	TD 3	Long 59	Avg. 5.0		
RUSHING						_			
RUSHING Kerryon Johnson Malik Willis Eli Stove	23 1 1	122 67 30	6 0 0	116 67 30	3 1 0	59 67 30	5.0		
RUSHING Kerryon Johnson Malik Willis Eli Stove Devan Barrett	23 1 1 2	122 67 30 20	6 0 0	116 67 30 20	3 1 0 0	59 67 30 13	5.0 67.0 30.0 10.0		
RUSHING Kerryon Johnson Malik Willis Eli Stove Devan Barrett Malik Miller	23 1 1 2 3	122 67 30 20 17	6 0 0 0	116 67 30 20 17	3 1 0 0 0	59 67 30 13 9	5.0 67.0 30.0 10.0 5.7		
RUSHING Kerryon Johnson Malik Willis Eli Stove Devan Barrett Malik Miller Kamryn Pettway	23 1 1 2 3 5	122 67 30 20 17 6	6 0 0 0 0	116 67 30 20 17 6	3 1 0 0 0	59 67 30 13 9	5.0 67.0 30.0 10.0 5.7 1.2		
RUSHING Kerryon Johnson Malik Willis Eli Stove Devan Barrett Malik Miller	23 1 1 2 3 5 4	122 67 30 20 17 6	6 0 0 0	116 67 30 20 17	3 1 0 0 0 0	59 67 30 13 9	5.0 67.0 30.0 10.0 5.7		
RUSHING Kerryon Johnson Malik Willis Eli Stove Devan Barrett Malik Miller Kamryn Pettway Jarrett Stidham PASSING	23 1 2 3 5 4	122 67 30 20 17 6	6 0 0 0 0	116 67 30 20 17 6	3 1 0 0 0 0 0 0 TD	59 67 30 13 9 2 10 Long	5.0 67.0 30.0 10.0 5.7 1.2 -3.0 Sacks		
RUSHING Kerryon Johnson Malik Willis Eli Stove Devan Barrett Malik Miller Kamryn Pettway Jarrett Stidham	23 1 1 2 3 5 4	122 67 30 20 17 6 10	6 0 0 0 0 0 0 22 Int.	116 67 30 20 17 6 -12 Yds.	3 1 0 0 0 0	59 67 30 13 9 2 10	5.0 67.0 30.0 10.0 5.7 1.2 -3.0		
RUSHING Kerryon Johnson Malik Willis Eli Stove Devan Barrett Malik Miller Kamryn Pettway Jarrett Stidham PASSING Jarrett Stidham Malik Willis RECEIVING	23 1 1 2 3 5 4 Com 13 1	122 67 30 20 17 6 10 Att. 16 1	6 0 0 0 0 0 22 Int. 0	116 67 30 20 17 6 -12 Yds. 264 3	3 1 0 0 0 0 0 0 0 TD 2	59 67 30 13 9 2 10 Long 57	5.0 67.0 30.0 10.0 5.7 1.2 -3.0 Sacks 2		
RUSHING Kerryon Johnson Malik Willis Eli Stove Devan Barrett Malik Miller Kamryn Pettway Jarrett Stidham PASSING Jarrett Stidham Malik Willis RECEIVING Ryan Davis	23 1 1 2 3 5 4 Com 13 1 No. 6	122 67 30 20 17 6 10 Att. 16 1 Yds. 32	6 0 0 0 0 0 22 Int. 0 0	116 67 30 20 17 6 -12 Yds. 264 3 Long	3 1 0 0 0 0 0 0 0 TD 2	59 67 30 13 9 2 10 Long 57	5.0 67.0 30.0 10.0 5.7 1.2 -3.0 Sacks 2		
RUSHING Kerryon Johnson Malik Willis Eli Stove Devan Barrett Malik Miller Kamryn Pettway Jarrett Stidham PASSING Jarrett Stidham Malik Willis RECEIVING Ryan Davis Eli Stove	23 1 1 2 3 5 4 Com 13 1 No. 6	122 67 30 20 17 6 10 Att. 16 1 Yds. 32 75	6 0 0 0 0 0 22 Int. 0 0	116 67 30 20 17 6 -12 Yds. 264 3 Long 11 57	3 1 0 0 0 0 0 0 0 TD 2	59 67 30 13 9 2 10 Long 57	5.0 67.0 30.0 10.0 5.7 1.2 -3.0 Sacks 2		
RUSHING Kerryon Johnson Malik Willis Eli Stove Devan Barrett Malik Miller Kamryn Pettway Jarrett Stidham PASSING Jarrett Stidham Malik Willis RECEIVING Ryan Davis Eli Stove Kyle Davis	23 1 1 2 3 5 4 Com 13 1 No. 6 2 1	122 67 30 20 17 6 10 Att. 16 1 Yds. 32 75 52	6 0 0 0 0 0 22 Int. 0 0	116 67 30 20 17 6 -12 Yds. 264 3 Long 11 57	3 1 0 0 0 0 0 0 0 TD 2	59 67 30 13 9 2 10 Long 57	5.0 67.0 30.0 10.0 5.7 1.2 -3.0 Sacks 2		
RUSHING Kerryon Johnson Malik Willis Eli Stove Devan Barrett Malik Miller Kamryn Pettway Jarrett Stidham PASSING Jarrett Stidham Malik Willis RECEIVING Ryan Davis Eli Stove Kyle Davis Darius Slayton	23 1 1 2 3 5 4 Com 13 1 No. 6 2 1 1	122 67 30 20 17 6 10 Att. 16 1 Yds. 32 75 52	6 0 0 0 0 0 22 Int. 0 0 TD 1 0 0	116 67 30 20 17 6 -12 Yds. 264 3 Long 11 57 52	3 1 0 0 0 0 0 0 0 TD 2	59 67 30 13 9 2 10 Long 57	5.0 67.0 30.0 10.0 5.7 1.2 -3.0 Sacks 2		
RUSHING Kerryon Johnson Malik Willis Eli Stove Devan Barrett Malik Miller Kamryn Pettway Jarrett Stidham PASSING Jarrett Stidham Malik Willis RECEIVING Ryan Davis Eli Stove Kyle Davis Darius Slayton Will Hastings	23 1 1 2 3 5 4 Com 13 1 No. 6 2 1 1	122 67 30 20 17 6 10 Att. 16 1 Yds. 32 75 52 49	6 0 0 0 0 22 Int. 0 0 TD 1 0 0	116 67 30 20 17 6 -12 Yds. 264 3 Long 11 57 52 49	3 1 0 0 0 0 0 0 0 TD 2	59 67 30 13 9 2 10 Long 57	5.0 67.0 30.0 10.0 5.7 1.2 -3.0 Sacks 2		
RUSHING Kerryon Johnson Malik Willis Eli Stove Devan Barrett Malik Miller Kamryn Pettway Jarrett Stidham PASSING Jarrett Stidham Malik Willis RECEIVING Ryan Davis Eli Stove Kyle Davis Darius Slayton Will Hastings Chandler Cox	23 1 1 2 3 5 4 Com 13 1 No. 6 2 1 1 1	122 67 30 20 17 6 10 Att. 16 1 Yds. 32 75 52 49	6 0 0 0 0 0 222 Int. 0 0 0	116 67 30 20 17 6 -12 Yds. 264 3 Long 11 57 52 49 47 6	3 1 0 0 0 0 0 0 0 TD 2	59 67 30 13 9 2 10 Long 57	5.0 67.0 30.0 10.0 5.7 1.2 -3.0 Sacks 2		
RUSHING Kerryon Johnson Malik Willis Eli Stove Devan Barrett Malik Miller Kamryn Pettway Jarrett Stidham PASSING Jarrett Stidham Malik Willis RECEIVING Ryan Davis Eli Stove Kyle Davis Darius Slayton Will Hastings	23 1 1 2 3 5 4 Com 13 1 No. 6 2 1 1	122 67 30 20 17 6 10 Att. 16 1 Yds. 32 75 52 49	6 0 0 0 0 22 Int. 0 0 TD 1 0 0	116 67 30 20 17 6 -12 Yds. 264 3 Long 11 57 52 49	3 1 0 0 0 0 0 0 0 TD 2	59 67 30 13 9 2 10 Long 57	5.0 67.0 30.0 10.0 5.7 1.2 -3.0 Sacks 2		
RUSHING Kerryon Johnson Malik Willis Eli Stove Devan Barrett Malik Miller Kamryn Pettway Jarrett Stidham PASSING Jarrett Stidham Malik Willis RECEIVING Ryan Davis Eli Stove Kyle Davis Darius Slayton Will Hastings Chandler Cox Kerryon Johnson N. Igbinoghene	23 1 1 2 3 5 4 Com 13 1 No. 6 2 1 1 1 1 1	122 67 30 20 17 6 10 Att. 16 1 Yds. 32 75 52 49 47 6 3 3	6 0 0 0 0 0 222 Int. 0 0 0 0 0 0 0 0 0 0 0 0 0 0 0 0 0 0 0	116 67 30 20 17 6 -12 Yds. 264 3 Long 11 57 52 49 47 6 3 3	3 1 0 0 0 0 0 0 0 0 0 0	59 67 30 13 9 2 10 Long 57 3	5.0 67.0 30.0 10.0 5.7 1.2 -3.0 Sacks 2		
RUSHING Kerryon Johnson Malik Willis Eli Stove Devan Barrett Malik Miller Kamryn Pettway Jarrett Stidham PASSING Jarrett Stidham Malik Willis RECEIVING Ryan Davis Eli Stove Kyle Davis Darius Slayton Will Hastings Chandler Cox Kerryon Johnson	23 1 2 3 5 4 Com 13 1 No. 6 2 1 1 1	122 67 30 20 17 6 10 Att. 16 1 Yds. 32 75 52 49 47 6 3	6 0 0 0 0 0 222 Int. 0 0 0 0 0 0 0 0 0 0 0 0 0 0 0 0 0 0 0	116 67 30 20 17 6 -12 Yds. 264 3 Long 11 57 52 49 47 6 3	3 1 0 0 0 0 0 0 0 0 0 0	59 67 30 13 9 2 10 Long 57	5.0 67.0 30.0 10.0 5.7 1.2 -3.0 Sacks 2		
RUSHING Kerryon Johnson Malik Willis Eli Stove Devan Barrett Malik Miller Kamryn Pettway Jarrett Stidham PASSING Jarrett Stidham Malik Willis RECEIVING Ryan Davis Eli Stove Kyle Davis Darius Slayton Will Hastings Chandler Cox Kerryon Johnson N. Igbinoghene	23 1 1 2 3 5 4 Com 13 1 No. 6 2 1 1 1 1 1	122 67 30 20 17 6 10 Att. 16 1 Yds. 32 75 52 49 47 6 3 3 3 Yds.	6 0 0 0 0 0 0 22 Int. 0 0 0 0 0 0 1 0 0 0 0 0 0 0 0 0 0 0 0	116 67 30 20 17 6 -12 Yds. 264 3 Long 11 57 52 49 47 6 6 3 3	3 1 0 0 0 0 0 0 0 0 0 0 0 0 0 0	59 67 30 13 9 2 10 Long 57 3	5.0 67.0 30.0 10.0 5.7 1.2 -3.0 Sacks 2		
RUSHING Kerryon Johnson Malik Willis Eli Stove Devan Barrett Malik Miller Kamryn Pettway Jarrett Stidham PASSING Jarrett Stidham Malik Willis RECEIVING Ryan Davis Eli Stove Kyle Davis Darius Slayton Will Hastings Chandler Cox Kerryon Johnson N. Igbinoghene PUNTING Aidan Marshall FIELD GOALS	23 1 1 2 3 5 4 Com 13 1 No. 6 2 1 1 1 1 1 No. 3 A	122 67 30 20 17 6 10 Att. 16 1 Yds. 32 75 52 49 47 6 3 3 3 Yds. 109 Made 0	6 0 0 0 0 0 0 222 Int. 0 0 0 0 0 1 0 0 0 0 0 0 0 0 0 0 0 0 0	116 67 30 20 17 6 -12 Yds. 264 3 Long 11 57 52 49 47 6 3 3 Long 47 KICK misse	3 1 0 0 0 0 0 0 0 0 0 0 0 0 0 0 0 0 0 0	59 67 30 13 9 2 10 Long 57 3	5.0 67.0 30.0 10.0 5.7 1.2 -3.0 Sacks 2		
RUSHING Kerryon Johnson Malik Willis Eli Stove Devan Barrett Malik Miller Kamryn Pettway Jarrett Stidham PASSING Jarrett Stidham Malik Willis RECEIVING Ryan Davis Eli Stove Kyle Davis Darius Slayton Will Hastings Chandler Cox Kerryon Johnson N. Igbinoghene PUNTING Aidan Marshall FIELD GOALS Daniel Carlson	23 1 1 2 3 5 4 Com 13 1 No. 6 2 1 1 1 1 1 No. 3 Att. 1	122 67 30 20 17 6 10 Att. 16 1 Yds. 32 75 52 49 47 6 3 3 3 Yds. 109 Made 0	6 0 0 0 0 0 222 Int. 0 0 0 1 0 0 0 0 0 0 0 0 0 0 0 0 0 0 0	116 67 30 20 17 6 -12 Yds. 264 3 Long 11 57 52 49 47 6 3 3 Long 47 KICK misse	3 1 0 0 0 0 0 0 0 0 0 0 0 0 0 0 0 0 0 0	59 67 30 13 9 2 10 Long 57 3	5.0 67.0 30.0 10.0 5.7 1.2 -3.0 Sacks 2 0	cepted	
RUSHING Kerryon Johnson Malik Willis Eli Stove Devan Barrett Malik Miller Kamryn Pettway Jarrett Stidham PASSING Jarrett Stidham Malik Willis RECEIVING Ryan Davis Eli Stove Kyle Davis Darius Slayton Will Hastings Chandler Cox Kerryon Johnson N. Igbinoghene PUNTING Aidan Marshall FIELD GOALS Daniel Carlson	23 1 1 2 3 5 4 Com 13 1 No. 6 2 1 1 1 1 1 No. 3 Att. 1	122 67 30 20 17 6 10 Att. 16 1 Yds. 32 75 52 49 47 6 3 3 3 Yds. 109 Made 0	6 0 0 0 0 0 222 Int. 0 0 0 1 0 0 0 0 0 0 0 0 0 0 0 0 0 0 0	116 67 30 20 17 6 -12 Yds. 264 3 Long 11 57 52 49 47 6 3 3 Long 47 KICK misse	3 1 0 0 0 0 0 0 0 0 0 0 0 0 0 0 0 0 0 0	59 67 30 13 9 2 10 Long 57 3	5.0 67.0 30.0 10.0 5.7 1.2 -3.0 Sacks 2	cepted Yds.	Lg.
RUSHING Kerryon Johnson Malik Willis Eli Stove Devan Barrett Malik Miller Kamryn Pettway Jarrett Stidham PASSING Jarrett Stidham Malik Willis RECEIVING Ryan Davis Eli Stove Kyle Davis Darius Slayton Will Hastings Chandler Cox Kerryon Johnson N. Igbinoghene PUNTING Aidan Marshall FIELD GOALS Daniel Carlson ALL RETURNS N. Igbinoghene	23 1 1 2 3 5 4 Com 13 1 No. 6 2 1 1 1 1 1 1 No. 3 Att. 1	122 67 30 20 17 6 10 Att. 16 1 Yds. 32 75 52 49 47 6 3 3 3 Yds. 109 Made 0	6 0 0 0 0 0 222 Int. 0 0 0 1 0 0 0 0 0 0 0 0 0 0 0 0 0 0 0	116 67 30 20 17 6 -12 Yds. 264 3 Long 11 57 52 49 47 6 3 3 Long 47 KICK misse Kicko No. 2	3 1 0 0 0 0 0 0 0 0 0 0 0 0 0 0 0 0 0 0	59 67 30 13 9 2 10 Long 57 3	5.0 67.0 30.0 10.0 5.7 1.2 -3.0 Sacks 2 0	cepted Yds. 0	Lg. 0
RUSHING Kerryon Johnson Malik Willis Eli Stove Devan Barrett Malik Miller Kamryn Pettway Jarrett Stidham PASSING Jarrett Stidham Malik Willis RECEIVING Ryan Davis Eli Stove Kyle Davis Darius Slayton Will Hastings Chandler Cox Kerryon Johnson N. Igbinoghene PUNTING Aidan Marshall FIELD GOALS Daniel Carlson	23 1 1 2 3 5 4 Com 13 1 No. 6 2 1 1 1 1 1 No. 3 Att. 1	122 67 30 20 17 6 10 Att. 16 1 Yds. 32 75 52 49 47 6 3 3 3 Yds. 109 Made 0	6 0 0 0 0 0 222 Int. 0 0 0 1 0 0 0 0 0 0 0 0 0 0 0 0 0 0 0	116 67 30 20 17 6 -12 Yds. 264 3 Long 11 57 52 49 47 6 3 3 Long 47 KICK misse	3 1 0 0 0 0 0 0 0 0 0 0 0 0 0 0 0 0 0 0	59 67 30 13 9 2 10 Long 57 3	5.0 67.0 30.0 10.0 5.7 1.2 -3.0 Sacks 2 0	cepted Yds.	Lg.

No. 13 Auburn Hands No. 24 MSU Second Straight Loss, 49-10

No. 13 Auburn used a 21-point first half and pitched a shutout in the second half to deal No. 24 Mississippi State its second straight loss by a score of 49-10 on Saturday night in Jordan-Hare Stadium. The Tigers took a 7-0 lead three minutes into the game and MSU looked to have tied the contest when Jeffery Simmons forced a fumble that was recovered by Montez Sweat, who returned it to the endzone. However, a whistle blew the play dead before the return. The Bulldogs managed to get the football back after the review, and Jace Christmann drilled a 40-yard field goal to put MSU on the board. Nick Fitzgerald engineered an 8-play, 77-yard drive before the half when he found Justin Johnson for a 5-yard touchdown to keep the Bulldogs within striking distance at 21-10. The back breaker came when the Tigers went 99 yards on their first possession of the second half after MSU had to punt on its first possession. Brandon Bryant was the Bulldogs' leading tackler with a career-best 11. Simmons had 1.5 tackles for loss and a sack. Sweat finished with three tackles and one sack.

Scoring

Mississippi State	3	7	0	0	- 10
Auburn	14	7	7	21	- 49

1st	12:00	AU	Kerryon Johnson 1 yd run (Daniel Carlson kick)
	06:41	MSU	Jace Christmann 40 yd field goal
	04:55	AU	Ryan Davis 7 yd pass from Jarrett Stidham (Carlson kick)
2nd	13:38	AU	Will Hastings 47 yd pass from Jarrett Stidham (Carlson kick)
	00:59	MSU	Justin Johnson 5 yd pass from N. Fitzgerald (J. Christmann kick)
3rd	09:02	AU	Kerryon Johnson 2 yd run (Daniel Carlson kick)
4th	12:03	AU	Kerryon Johnson 1 yd run (Daniel Carlson kick)
	10:42	AU	Javaris Davis 37 yd interception return (Daniel Carlson kick)
	03:04	AU	Malik Willis 67 yd run (Daniel Carlson kick)

MCII

ΔII

Team Stats

	MSU	AU
FIRST DOWNS	18	14
Rushing	12	8
Passing	5	5
Penalty	1	1
NET YARDS RUSHING	194	244
Rushing Attempts	47	39
Average Per Rush	4.1	6.3
NET YARDS PASSING	157	267
Completions-Attempts-Int	13-37-2	14-17-0
Average Per Attempt	4.2	15.7
Average Per Completion	12.1	19.1
TOTAL OFFENSE YARDS	351	511
Total offense plays	84	56
Average Gain Per Play	4.2	9.1
Fumbles: Number-Lost	1-0	2-2
Penalties: Number-Yards	10-39	1-15
PUNTS-YARDS	5-223	3-109
KICKOFFS-YARDS	3-195	8-519
Punt returns: Number-Yards-TD	1-5-0	2-16-0
Kickoff returns: Number-Yds-TD	1-22-0	2-49-0
Interceptions: Number-Yds-TD	0-0-0	2-37-1
Fumble Returns: Number-Yds-TD	0-0-0	0-0-0
Possession Time	34:20	25:40
Third-Down Conversions	7 of 21	6 of 12
Fourth-Down Conversions	2 of 6	1 of 1
Red-Zone Scores-Chances	2-3	4-4
Sacks By: Number-Yards	2-20	2-12
PAT Kicks	1-1	7-7
Field Goals	1-1	0-1
Points off turnovers	3	7

0

0

0

0

37

37

Javaris Davis

Mississippi State	BYU MSU	Davi				Davis	. 14, 2017 ris Wade Stadium kville, Miss. 666			
Acris Williams	Mississippi State	e								
Nick Pittagerald							_	-		
Kylin Hill										
Nick Gibson 3										
No. No.										
New Name										
Name										
Nick Fitzgerald 19	7									
Receive	PASSING	Com	Att.	Int.	Yds.	TD	Long	Sacks		
RECEIVING Keith Mixon 5 69 0 20 Donald Gray 4 41 1 1 13 Aeris Williams 3 33 0 17 Jamal Couch 2 43 1 32 Deddrick Thomas 2 22 0 18 Jesse Jackson 2 6 0 7 Gabe Myles 1 20 0 20 Jordan Thomas 1 6 0 6 PUNTING No. Yds. Avg. Long I20 FIELD GOALS Att. Made Long KICKS None PUNTING ALL RETURNS No. Yds. I.g. No. Yds. I.g. No. Yds. I.g. FIELD GOALS Att. Made Long KICKS Seith Mixon 0 0 0 1 25 25 0 0 0 0 Donald Gray 1 -8 0 0 0 0 1 30 30 BYU RUSHING Att. Gain Lost Net TD Brayden El-Bakri 1 0 1 -1 0 0 -1.0 Team 1 0 1 -1 0 0 -0.5 Team 1 0 1 1 1 0 0 -0.5 Team 1 0 1 1 1 0 0 0 -0.5 Team 1 0 1 1 1 0 0 0 -0.5 Team 1 0 1 1 1 0 0 0 -0.5 Team 1 0 0 1 0 0 0 0 0 0 0 0 0 0 0 0 0 0 0	Ŭ.,									
Misham S	Keytaon Thompson	1	1	0	-1	0	0	0		
Misham S	DECEIVING	No	Vdc	TD	Long					
Donald Gray					_					
Acrit Milliams 3										
Designation Company										
See Jackson 2	Jamal Couch	2	43	1	32					
Cabe Myles	Deddrick Thomas	2	22	0	18					
No. Yes. Avg. Long I20 TB Logan Cooke S S S S S T T T T T	Jesse Jackson	2	6	0	7					
PUNTING Logan Cooke No. Yds. 2 159 Avg. 53.0 57 1 120 TB 1 TB 1 TB 1 TB 2										
No. No.	Jordan Thomas	1	6	0	6					
No. No.	PUNTING	No	Vds	Δνσ	Long	120	TR			
Punts				-						
No. Punt No. Yds. Lg. No. No. No. No. Yds. Lg. No. No. No. No. No. Yds. Lg. No. No. No. No. No. No. Yds. Lg. No.										
No. Yds. Lg. No. Yds. No.	FIELD GOALS	Att.	Made	Long	KICK	S				
ALL RETURNS No. Yds. Lg. No. Yds. Lg. No. Yds. Lg.	none									
ALL RETURNS No. Yds. Lg. No. Yds. Lg. No. Yds. Lg.		Dunt	0		Vielro	ee.		Inton	ontod	
Name	ALL DETIIDNG			Īα		_	Iα		-	Iα
Donald Gray				_			_			-
BYU RUSHING Att. Gain Lost Day 1 Net TD Long Avg. Avg. Standard										
RUSHING Brayden El-Bakri 5 20 0 20 0 7 4.0		0			0	0			30	30
RUSHING Brayden El-Bakri 5 20 0 20 0 7 4.0										
Brayden El-Bakri 5 20 0 20 0 7 4.0										
Ula Tolutau							_	-		
Austin Kafentzis 2										
Team										
PASSING Com Att Int Yds TD Long Sacks										
PASSING Com Att Int Yds TD Long Sacks Tanner Mangum 16 26 1 145 1 43 1 Joe Critchlow 1 3 0 2 0 2 0 RECEIVING No. Yds. TD Long Image: Company Comp										
Tanner Mangum	runner mangam	•	0	-	•	Ü	O	1.0		
RECEIVING	PASSING	Com	Att	Int	Yds	TD	Long	Sacks		
RECEIVING		16								
Aleva Hifo	Joe Critchlow	1	3	0	2	0	2	0		
Aleva Hifo	DECEIVING	Ma	v.i.	TD	I					
Donah Trinnaman 2					_					
Neil Pau'u 2 11 0 9										
Micah Simon 1 11 0 11 Trey Dye 1 9 0 9 Matt Bushman 1 6 0 6 Brayden El-Bakri 1 5 0 5 Beau Tanner 1 3 0 3 Riley Burt 1 3 0 3 PUNTING No. Yds. Avg. Long I20 TB Corey Edwards 1 39 39.0 39 0 0 Jonny Linehan 6 240 40.0 47 4 0 FIELD GOALS Att. Made Long KICKS Rhett Almond 1 1 38 made 38 FIELD GOALS Rhett Almond 1 1 38 made 38 Kickoffs Intercepted ALL RETURNS No. Yds. Lg. No. Yds. Lg. Jonah Trinnaman 0 <td< td=""><td></td><td></td><td></td><td></td><td></td><td></td><td></td><td></td><td></td><td></td></td<>										
Trey Dye	Neil Pau'u	2	5	0	4					
Matt Bushman 1 6 0 6 Brayden El-Bakri 1 5 0 5 Beau Tanner 1 3 0 3 Riley Burt 1 3 0 3 PUNTING No. Yds. Avg. Long I20 TB Corey Edwards 1 39 39.0 39 0 0 Jonny Linehan 6 240 40.0 47 4 0 FIELD GOALS Att. Made Long KICKS Rhett Almond 1 1 38 made 38 Punts Kickoffs Intercepted ALL RETURNS No. Yds. Lg. No. Yds. Lg. Jonah Trinnaman 0 0 0 0 0 0 0 Dayan Ghanwoloku 0 0 0 0 0 0 0 Michael Shelton 2 -2 0	Micah Simon	1	11	0	11					
Brayden El-Bakri	Trey Dye	1	9	0	9					
Riley Burt										
Riley Burt 1 3 0 3										
PUNTING No. Yds. Avg. Long I20 TB Corey Edwards 1 39 39.0 39 0 0 Jonny Linehan 6 240 40.0 47 4 0 FIELD GOALS Att. Made Long KICKS Rhett Almond 1 1 38 made 38 Punts Kickoffs Intercepted ALL RETURNS No. Yds. Lg. No. Yds. Lg. Jonah Trinnaman 0 0 0 1 1 12 12 0 0 0 Dayan Ghanwoloku 0										
Corey Edwards	Kiley Durt	1	3	U	3					
Corey Edwards	PUNTING	No.	Yds.	Avg.	Long	I20	TB			
FIELD GOALS Att. Made Long KICKS Rhett Almond 1 1 38 made 38				_	_					
Rhett Almond 1 138 made 38 Punts Kickoffs Intercepted ALL RETURNS No. Yds. Lg. No. Yds. Lg. Jonah Trinnaman 0 0 0 1 12 12 0 0 0 Dayan Ghanwoloku 0 0 0 0 0 2 105 67 Michael Shelton 2 -2 0 1 18 18 0 0 0	Jonny Linehan	6	240	40.0	47	4	0			
Rhett Almond 1 138 made 38 Punts Kickoffs Intercepted ALL RETURNS No. Yds. Lg. No. Yds. Lg. Jonah Trinnaman 0 0 0 1 12 12 0 0 0 Dayan Ghanwoloku 0 0 0 0 0 2 105 67 Michael Shelton 2 -2 0 1 18 18 0 0 0	PINI D. CO. I T.				***					
Punts Kickoffs Intercepted ALL RETURNS No. Yds. Lg. No. Yds. Lg. Jonah Trinnaman 0 0 0 1 12 12 0 0 0 Dayan Ghanwoloku 0 0 0 0 0 2 105 67 Michael Shelton 2 -2 0 1 18 18 0 0 0				_						
ALL RETURNS No. Yds. Lg. No. Yds. Lg. No. Yds. Lg. Jonah Trinnaman 0 0 0 1 12 12 0 0 0 Dayan Ghanwoloku 0 0 0 0 0 2 105 67 Michael Shelton 2 -2 0 1 18 18 0 0 0	Khett Almond	1	1	38	made	38				
ALL RETURNS No. Yds. Lg. No. Yds. Lg. No. Yds. Lg. Jonah Trinnaman 0 0 0 1 12 12 0 0 0 Dayan Ghanwoloku 0 0 0 0 0 2 105 67 Michael Shelton 2 -2 0 1 18 18 0 0 0		Punt	s		Kicko	ffs		Inter	rented	
Jonah Trinnaman 0 0 0 1 12 12 0 0 0 Dayan Ghanwoloku 0 0 0 0 0 2 105 67 Michael Shelton 2 -2 0 1 18 18 0 0 0	ALL RETURNS			Lσ.		_	Lø.			Lø.
Dayan Ghanwoloku 0 0 0 0 0 2 105 67 Michael Shelton 2 -2 0 1 18 18 0 0 0				_			_			_
Michael Shelton 2 -2 0 1 18 18 0 0 0										
Virla Criffitta 0 0 0 1 11 11 0 0 0	Michael Shelton	2	-2	0	1	18	18	0	0	0

11 11

MSU Gets Back to Winning Ways Against BYU, 35-10

The tandem of Nick Fitzgerald and Aeris Williams proved to be too much for BYU as Mississippi State returned to the win column with a 35-10 win on Saturday in Davis Wade Stadium in what was the first meeting between the two teams in Starkville since 2001. Fitzgerald and Williams went over 100 yards rushing in the same game for the fourth time in their careers. Fitzgerald finished with 344 yards of total offense and four touchdowns. The Bulldogs went on a season-long 89-yard drive to start the scoring that culminated with a 15-yard Fitzgerald TD run over a defender. After Fitzgerald threw an interception that was returned 67 yards to the MSU 33-yard line early in the second quarter, Jeffery Simmons came up with a crucial forced fumble that was recovered by Marquiss Spencer. State responded with a 74-yard drive, and Fitzgerald connected with Donald Gray for a 9-yard touchdown. Fitzgerald added another score before the half to put the Bulldogs up 21-3. Jamal Couch got into the scoring act on a throw into the corner of the endzone from Fitzgerald with 12:00 to play in the third quarter. The Bulldogs racked up 35 first downs, representing the most in the Dan Mullen era. Meanwhile, Mullen moved into a tie for second place in school victories with his 65th. J.T. Gray led all tacklers with eight, while Brandon Bryant recorded his first interception of the season.

Scoring

BYU	0	3 7 0	- 10
Mississippi State	7	14 7 7	- 35

1st	05:15	MSU	Nick Fitzgerald 15 yd run (Jace Christmann kick)
2nd	07:07	MSU	Donald Gray 9 yd pass from Nick Fitzgerald (Christmann kick)
	03:35	BYU	Rhett Almond 38 yd field goal
	00:22	MSU	Nick Fitzgerald 14 yd run (Christmann kick)
3rd	12:00	MSU	Jamal Couch 32 yd pass from Nick Fitzgerald (Christmann kick)
	00:44	BYU	Aleva Hifo 27 yd pass from Tanner Mangum (Almond kick)
4th	07:20	MSU	Aeris Williams 5 vd run (Christmann kick)

Team Stats

	MSU	BYU
FIRST DOWNS	8	35
Rushing	2	19
Passing	4	14
Penalty	2	2
NET YARDS RUSHING	29	306
Rushing Attempts	17	53
Average Per Rush	1.7	5.8
NET YARDS PASSING	147	240
Completions-Attempts-Int	17-29-1	20-31-2
Average Per Attempt	5.1	7.7
Average Per Completion	8.6	12.0
Passing Touchdowns	1	2
TOTAL OFFENSE YARDS	176	546
Total offense plays	46	84
Average Gain Per Play	3.8	6.5
Fumbles: Number-Lost	1-1	1-1
Penalties: Number-Yards	2-22	6-60
PUNTS-YARDS	7-279	3-159
KICKOFFS-YARDS	3-191	6-377
Punt returns: Number-Yards-TD	2-(-2)-0	1-(-8)-0
Kickoff returns: Number-Yds-TD	3-41-0	1-25-0
Interceptions: Number-Yds-TD	2-105-0	1-30-0
Fumble Returns: Number-Yds-TD	0-0-0	0-0-0
Possession Time	23:12	36:48
Third-Down Conversions	4 of 13	8 of 13
Fourth-Down Conversions	0 of 1	1 of 1
Red-Zone Scores-Chances	0-0	4-5
Sacks By: Number-Yards	0-0	1-4
PAT Kicks	1-1	5-5
Field Goals	1-1	0-0
Points off turnovers	7	14

Kyle Griffitts

0

Mississippi State Football Mississippi State Combined Team Statistics (as of Oct 14, 2017) All games

Sep 09, 2017 at LAT * Sep 16, 2017 #11 LS * Sep 23, 2017 at #11	RLESTON SOUTHERN W 49-0 54215 FECH W 57-21 28100 SU W 37-7 60596 Georgia L 3-31 92746	Record: Overall All games 4-2 Conference 1-2 Non-Conference 3-0	Home Away Neutral 3-0 1-2 0-0 1-0 0-2 0-0 2-0 1-0 0-0
Oct 14, 2017 BYU	Auburn L 10-49 86901 W 35-10 54866 gp att gain loss net avg td lg avg/g 6 97 529 6 523 5.4 2 59 87.2 6 69 457 11 446 6.5 7 44 74.3 6 43 237 3 234 5.4 1 19 39.0 6 27 183 7 176 6.5 0 39 29.3 6 17 119 7 112 6.6 0 16 18.7	Team Statistics FIRST DOWNS Rushing Passing Penalty RUSHING YARDAGE Rushing Attempts Average Per Rush Average Per Game	MS OPP 143 72 85 36 50 27 8 9 1570 779 275 216 5.7 3.6 261.7 129.8
Dontavian Lee Keith Mixon Alec Murphy Deddrick Thomas B. Braswell Logan Cooke Total Opponents	6 11 47 2 45 4.1 1 9 7.5 6 2 13 0 13 6.5 0 11 2.2 5 2 9 0 9 4.5 0 6 1.8 6 2 8 0 8 4.0 0 7 1.3 1 1 4 0 4 4.0 0 4 4.0 6 1 3 0 3 3.0 0 3 0.5 6 275 1609 39 1570 5.7 11 59 261.7 6 216 1024 245 779 3.6 8 67 129.8	TDs Rushing PASSING YARDAGE Comp-Att-Int Average Per Pass Average Per Catch Average Per Game TDs Passing TOTAL OFFENSE Average Per Play	11 8 1086 930 96-180-7 69-125-2 6.0 7.4 11.3 13.5 181.0 155.0 11 6 2656 1709 5.8 5.0
Nick Fitzgerald Keytaon Thompson Total Opponents	gp effic comp-att-int pct yds td lg avg/g 6 119.76 89-162-7 54.9 1024 10 62 170.7 6 86.16 7-18-0 38.9 62 1 20 10.3 6 116.40 96-180-7 53.3 1086 11 62 181.0 6 130.34 69-125-2 55.2 930 6 59 155.0	Average Per Game KICK RETURNS: #-Yards PUNT RETURNS: #-Yards INT RETURNS: #-Yards FUMBLES-LOST PENALTIES-Yards	442.7 284.8 8-166 12-218 10-88 5-11 2-62 7-240 2-1 12-6 37-282 23-242
Receiving Donald Gray Keith Mixon Aeris Williams Deddrick Thomas	gp no. yds avg td lg avg/g 6 17 155 9.1 2 24 25.8 6 16 238 14.9 1 45 39.7 6 11 77 7.0 0 28 12.8 6 10 137 13.7 2 24 22.8	PUNTS-AVG TIME OF POSSESSION/Game 3RD-DOWN Conversions 4TH-DOWN Conversions	26-45.5 41-40.6 32:00 28:00 39/88 24/78 5/11 2/7
Jesse Jackson Jordan Thomas Jamal Couch Gabe Myles	6 9 75 8.3 0 15 12.5 6 8 67 8.4 1 17 11.2 6 5 114 22.8 2 32 19.0 3 5 60 12.0 2 21 20.0	Interceptionsno.Brandon Bryant1Mark McLaurin1	yds avg td lg 30 30.0 0 30 32 32.0 0 32
Reggie Ťodd Justin Johnson Farrod Green Kylin Hill	6 5 36 7.2 0 11 6.0 6 4 14 3.5 1 5 2.3 6 3 90 30.0 0 62 15.0 6 1 10 10.0 0 10 1.7		yds avg lg tb fc i20 50+ blk 155 46.2 67 3 11 12 10 0 28 28.0 28 0 0 0 0 0
Osirus Mitchell Nick Gibson Total Opponents	3 1 9 9.0 0 9 3.0 6 1 4 4.0 0 4 0.7 6 96 1086 11.3 11 62 181.0 6 69 930 13.5 6 59 155.0	Punt Returnsno.Gabe Myles5Donald Gray4Jeffery Simmons1Total10	yds avg td lg 18 3.6 0 19 46 11.5 0 35 24 24.0 1 0 88 8.8 1 35
Field Goals Tucker Day Christmann,Jace	fg pct. 01-19 20-29 30-39 40-49 50-99 lg blk 2-4 50.0 0-0 0-0 1-2 1-2 0-0 40 0 5-5 100.0 0-0 2-2 1-1 2-2 0-0 45 0	Opponents 5 Kick Returns no. Keith Mixon 5	11 2.2 0 11 yds avg td lg 89 17.8 0 25
Scoring Nick Fitzgerald Jace Christmann Tucker Day Deddrick Thomas	td fg kick rush rcv pass dxp saf pts 7 - - - - - - 42 - 5-5 14-14 - - - - - 29 - 2-4 8-10 - - - - 14 2 - - - - - - 12	Reggie Todd 1 Gabe Myles 1 Donald Gray 1 Total 8 Opponents 12	2 2.0 0 2 23 23.0 0 23 52 52.0 0 52 166 20.8 0 52 218 18.2 0 26
Jamal Couch Gabe Myles Aeris Williams Jeffery Simmons Donald Gray Jordan Thomas Kylin Hill Dontavian Lee Keith Mixon	2 12 2 12 2 12 2 12 2 12 2 12 2 12 2 12 1 6 1 6 1 6	All Purpose g rush Aeris Williams 6 523 Nick Fitzgerald 6 446 Keith Mixon 6 13 Donald Gray 6 0 Kylin Hill 6 234 Total 6 1570 Opponents 6 779	rcv pr kr ir total avg/g 77 0 0 0 600 100.0 0 0 0 600 100.0 0 0 0 446 74.3 238 0 89 0 340 56.7 155 46 52 0 253 42.2 10 0 0 0 244 40.7 1086 88 166 62 2972 495.3 930 11 218 240 2178 363.0
Justin Johnson TEAM Total Opponents	1 6 2 4 24 7-9 22-24 2 191 15 4-5 14-15 1 1 - 118	Total OffensegNick Fitzgerald6Aeris Williams6Kylin Hill6Nick Gibson6	plays rush pass total avg/g 231 446 1024 1470 245.0 97 523 0 523 87.2 43 234 0 234 39.0 27 176 0 176 29.3
Score by Quarters Mississippi State Opponents	1st 2nd 3rd 4th OT Total 49 73 48 21 0 191 37 22 31 28 0 118	Keytaon Thompson 6 Total 6 Opponents 6	35 112 62 174 29.0 455 1570 1086 2656 442.7 341 779 930 1709 284.8
## Defensive Leaders 11 Dez Harris 12 J.T. Gray	Tackles gp ua a tot tfl/yds 6 11 27 38 2.0-3 6 10 27 37 1.5-2 6 12 19 21 0.5.0	Sacks Pass defense int-yds pup qb 1.0-2 . . .	Fumbles blkd n rcv-yds ff kick saf 3 . 1 1

Mississippi State Football Mississippi State Game Results (as of Oct 14, 2017) All games

Date	Opponent		Score	Overall	Conference	Time	Attend
Sep 02, 2017	CHARLESTON SOUTHERN	W	49-0	1-0	0-0	3:16	54215
Sep 09, 2017	at LATECH	W	57-21	2-0	0-0	3:26	28100
* Sep 16, 2017	#11 LSU	W	37-7	3-0	1-0	3:08	60596
* Sep 23, 2017	at #11 Georgia	L	3-31	3-1	1-1	3:05	92746
* Sep 30, 2017	at #13 Auburn	L	10-49	3-2	1-2	3:22	86901
Oct 14, 2017	BYU	W	35-10	4-2	1-2	3:08	54866

Mississippi State Football Mississippi State Overall Team Statistics (as of Oct 14, 2017) All games

Team Statistics	MS	OPP
SCORING	191	118
Points Per Game	31.8	19.7
Points Off Turnovers	37	30
FIRST DOWNS	143	72
Rushing	85	36
Passing	50	27
Penalty	8	9
RUSHING YARDAGE	1570	779
Yards gained rushing	1609	1024
Yards lost rushing	39	245
Rushing Attempts	275	216
Average Per Rush	5.7	3.6
Average Per Game	261.7	129.8
TDs Rushing	11	8
PASSING YARDAGE	1086	930
Comp-Att-Int	96-180-7	69-125-2
Average Per Pass	6.0	7.4
Average Per Catch	11.3	13.5
Average Per Game	181.0	155.0
TDs Passing	11	6
TOTAL OFFENSE	2656	1709
Total Plays	455	341
Average Per Play	5.8	5.0
Average Per Game	442.7	284.8
KICK RETURNS: #-Yards	8-166	12-218
PUNT RETURNS: #-Yards	10-88	5-11
INT RETURNS: #-Yards	2-62	7-240
KICK RETURN AVERAGE	20.8	18.2
PUNT RETURN AVERAGE	8.8	2.2
INT RETURN AVERAGE FUMBLES-LOST	31.0 2-1	34.3 12-6
PENALTIES-Yards	37-282	23-242
Average Per Game	47.0	40.3
PUNTS-Yards	26-1183	41-1666
Average Per Punt	45.5	40.6
Net punt average	42.8	38.5
KICKOFFS-Yards	37-2383	26-1626
Average Per Kick	64.4	62.5
Net kick average	42.3	38.8
TIME OF POSSESSION/Game	32:00	28:00
3RD-DOWN Conversions	39/88	24/78
3rd-Down Pct	44%	31%
4TH-DOWN Conversions	5/11	2/7
4th-Down Pct	45%	29%
SACKS BY-Yards	10-64	3-14
MISC YARDS	0	0
TOUCHDOWNS SCORED	24	15
FIELD GOALS-ATTEMPTS	7-9	4-5
ON-SIDE KICKS	0-0	0-0
RED-ZONE SCORES	(22-29) 76%	(9-11) 82%
RED-ZONE TOUCHDOWNS	(17-29) 59%	(8-11) 73%
PAT-ATTEMPTS	(22-24) 92%	(14-15) 93%
ATTENDANCE	169677	207747
Games/Avg Per Game	3/56559	3/69249
Neutral Site Games		0/0

Score by Quarters	1st	2nd	3rd	4th	OT	Total
Mississippi State	49	73	48	21	0	191
Opponents	37	22	31	28	0	118

Mississippi State Football Mississippi State Overall Individual Statistics (as of Oct 14, 2017) All games

yds avg td

18 3.6 0

11 2.2 0

yds avg td

32 32.0

30 30.0

62 31.0

yds avg td

52 52.0 0 2 2.0 0

89 17.8

23 23.0

166 20.8

218 18.2 0

yds avg td

0 0.0 0

90 90.0

90 90.0

240 34.3

46 11.5

24 24.0

8.8

19

35

0

35

11

<u>Ig</u> 32

32

25

52

2

23

26

lg

1 90

0

0

1

1

0 30

0

1 67

0

0

0 52

1 90

no.

4

10

5

no.

1

2

7

no.

5

1

1

1

8

12

no.

1

0

Aeris Williams 6 97 529 6 523 5.4 2 59 87.2 Gabe Myles Nick Fitzgerald 6 69 457 11 446 6.5 7 44 74.3 Donald Gray Kylin Hill 6 43 237 3 234 5.4 1 19 39.0 Jeffery Simmons Nick Gibson 6 27 183 7 176 6.5 0 39 29.3 Total Keytaon Thompson 6 17 119 7 112 6.6 0 16 18.7 Opponents Keith Mixon 6 2 13 0 13 6.5 0 11 2.2 Interceptions Alec Murphy 5 2 9 0 9 4.5 0 6 1.8 Mark McLaurin Deddrick Thomas 6 2 8 0 8 4.0 0 7 1.3 Br	
Nick Gibson	
Nick Gibson 6 27 183 7 176 6.5 0 39 29.3 Total Keytaon Thompson 6 17 119 7 112 6.6 0 16 18.7 Opponents Dontavian Lee 6 11 47 2 45 4.1 1 9 7.5 Keith Mixon 6 2 13 0 13 6.5 0 11 2.2 Interceptions Alec Murphy 5 2 9 0 9 4.5 0 6 1.8 Mark McLaurin Deddrick Thomas 6 2 8 0 8 4.0 0 7 1.3 Brandon Bryant B. Braswell 1 1 4 0 4 4.0 0 7 1.3 Brandon Bryant Total 6 275 1609 39 1570 5.7 11 59 261.7 Opponents <t< td=""></t<>	
Keytaon Thompson 6 17 119 7 112 6.6 0 16 18.7 Opponents Dontavian Lee 6 11 47 2 45 4.1 1 9 7.5 Keith Mixon 6 2 13 0 13 6.5 0 11 2.2 Interceptions Alec Murphy 5 2 9 0 9 4.5 0 6 1.8 Mark McLaurin Deddrick Thomas 6 2 8 0 8 4.0 0 7 1.3 Brandon Bryant B. Braswell 1 1 4 0 4 4.0 0 7 1.3 Brandon Bryant Logan Cooke 6 1 3 0 3 3.0 0 3 0.5 Opponents Total 6 275 1609 39 1570 5.7 11 59 261.7 7 Kick Returns <t< td=""></t<>	
Dontavian Lee	
Keith Mixon 6 2 13 0 13 6.5 0 11 2.2 Interceptions Alec Murphy 5 2 9 0 9 4.5 0 6 1.8 Mark McLaurin Deddrick Thomas 6 2 8 0 8 4.0 0 7 1.3 Brandon Bryant B. Braswell 1 1 4 0 4 4.0 0 4 4.0 Total Logan Cooke 6 1 3 0 3 3.0 0 3 0.5 Opponents TeAM 4 3 0 3 -3 -1.0 0 0 -0.8 Total 6 216 1024 245 779 3.6 8 67 129.8 Keith Mixon Opponents 6 216 1024 245 779 3.6 8 67 129.8 Keith Mixon Opponents	
Alec Murphy 5 2 9 0 9 4.5 0 6 1.8 Mark McLaurin Deddrick Thomas 6 2 8 0 8 4.0 0 7 1.3 Brandon Bryant B. Braswell 1 1 4 0 4 4.0 0 4 4.0 Total Logan Cooke 6 1 3 0 3 3.0 0 3 0.5 Opponents TEAM 4 3 0 3 -1.0 0 0 -0.8 Kick Returns Opponents 6 216 1024 245 779 3.6 8 67 129.8 Keith Mixon Donald Gray 6 216 1024 245 779 3.6 8 67 129.8 Keith Mixon Donald Gray 6 119.76 89-162-7 54.9 1024 10 62 170.7 Gabe Myles <td colspan<="" td=""></td>	
Deddrick Thomas	
B. Braswell 1 1 1 4 0 4 4.0 0 4 4.0 0 4 4.0 O 7 Total Logan Cooke 6 1 3 0 3 3.0 0 3 0.5 TEAM 4 3 0 3 -3 -1.0 0 0 0 -0.8 Total 6 275 1609 39 1570 5.7 11 59 261.7 Opponents 6 216 1024 245 779 3.6 8 67 129.8 Passing gp effic comp-att-int pct yds td lg avg/g Nick Fitzgerald 6 119.76 89-162-7 54.9 1024 10 62 170.7 Keytaon Thompson 6 86.16 7-18-0 38.9 62 1 20 10.3 Total 6 116.40 96-180-7 53.3 1086 11 62 181.0 Opponents 6 130.34 69-125-2 55.2 930 6 59 155.0 Receiving gp no. yds avg td lg avg/g Reggie Todd Opponents Receiving gp no. yds avg td lg avg/g Ceith Mixon 6 16 238 14.9 1 45 39.7 Aeris Williams 6 11 77 7.0 0 28 12.8 Deddrick Thomas 6 8 67 8.4 1 17 11.2	
Cogan Cooke	
TEAM	
TEAM	
Total 6 275 1609 39 1570 5.7 11 59 261.7 Kick Returns Opponents 6 216 1024 245 779 3.6 8 67 129.8 Keith Mixon Donald Gray Passing gp effic comp-att-int pct yds td lg avg/g Reggie Todd Nick Fitzgerald 6 119.76 89-162-7 54.9 1024 10 62 170.7 Gabe Myles Keytaon Thompson 6 86.16 7-18-0 38.9 62 1 20 10.3 Total Opponents 6 116.40 96-180-7 53.3 1086 11 62 181.0 Opponents Opponents 6 130.34 69-125-2 55.2 930 6 59 155.0 Fumble Returns Receiving gp no. yds avg td lg avg/g Jeffery Simmons Donald Gray 6 17 155 9.1	
Passing gp effic comp-att-int pct yds td lg avg/g Reggie Todd Nick Fitzgerald 6 119.76 89-162-7 54.9 1024 10 62 170.7 Gabe Myles Keytaon Thompson 6 86.16 7-18-0 38.9 62 1 20 10.3 Total Total 6 116.40 96-180-7 53.3 1086 11 62 181.0 Opponents Opponents 6 130.34 69-125-2 55.2 930 6 59 155.0 Fumble Returns Receiving gp no. yds avg td lg avg/g Fumble Returns Donald Gray 6 17 155 9.1 2 24 25.8 Total Keith Mixon 6 16 238 14.9 1 45 39.7 Opponents Aeris Williams 6 11 77 7.0 0 28 12.8 Deddrick Thomas 6 10 137 13.7 2 24 22.8 Jesse Jackson 6 9 75 8.3 0 15 12.5 Jordan Thomas 6 8 67 8.4 1 17 11.2	
Passing gp effic comp-att-int pct yds yds td lg avg/g Reggie Todd Nick Fitzgerald 6 119.76 89-162-7 54.9 1024 10 62 170.7 Gabe Myles Keytaon Thompson 6 86.16 7-18-0 38.9 62 1 20 10.3 Total Total 6 116.40 96-180-7 53.3 1086 11 62 181.0 Opponents Opponents 6 130.34 69-125-2 55.2 930 6 59 155.0 Fumble Returns Receiving gp no. yds avg td lg avg/g Jeffery Simmons Donald Gray 6 17 155 9.1 2 24 25.8 Total Keith Mixon 6 16 238 14.9 1 45 39.7 Opponents Aeris Williams 6 11 77 7.0 0 28 12.8 Deddrick Thomas 6 10 137 13.7 2 24 22.8 Jesse Jackson 6 9 75 8.3 0 15 12.5 Jordan Thomas 6 8 67 8.4 1 17 11.2	
Passing gp effic comp-att-int pct yds td lg avg/g Reggie Todd Nick Fitzgerald 6 119.76 89-162-7 54.9 1024 10 62 170.7 Gabe Myles Keytaon Thompson 6 86.16 7-18-0 38.9 62 1 20 10.3 Total Opponents 6 116.40 96-180-7 53.3 1086 11 62 181.0 Opponents Opponents 6 130.34 69-125-2 55.2 930 6 59 155.0 Receiving gp no. yds avg td lg avg/g Fumble Returns Donald Gray 6 17 155 9.1 2 24 25.8 Total Keith Mixon 6 16 238 14.9 1 45 39.7 Opponents Deddrick Thomas 6 10 137 13.7 2 24	
Nick Fitzgerald 6 119.76 89-162-7 54.9 1024 10 62 170.7 Gabe Myles Keytaon Thompson 6 86.16 7-18-0 38.9 62 1 20 10.3 Total Total 6 116.40 96-180-7 53.3 1086 11 62 181.0 Opponents Opponents 6 130.34 69-125-2 55.2 930 6 59 155.0 Fumble Returns Receiving gp no. yds avg td lg avg/g Jeffery Simmons Donald Gray 6 17 155 9.1 2 24 25.8 Total Keith Mixon 6 16 238 14.9 1 45 39.7 Opponents Aeris Williams 6 11 77 7.0 0 28 12.8 Opponents Deddrick Thomas 6 10 137 13.7 2 24 22.8 22.8 22.8 Jesse Jackson 6 8 67 8.4 1 17 11.2	
Keytaon Thompson 6 86.16 7-18-0 38.9 62 1 20 10.3 Total Total 6 116.40 96-180-7 53.3 1086 11 62 181.0 Opponents Opponents 6 130.34 69-125-2 55.2 930 6 59 155.0 Receiving gp no. yds avg td lg avg/g Fumble Returns Donald Gray 6 17 155 9.1 2 24 25.8 Total Keith Mixon 6 16 238 14.9 1 45 39.7 Opponents Aeris Williams 6 11 77 7.0 0 28 12.8 Deddrick Thomas 6 10 137 13.7 2 24 22.8 Jesse Jackson 6 9 75 8.3 0 15 12.5 Jordan Thomas 6	
Total 6 116.40 96-180-7 53.3 1086 11 62 181.0 Opponents Opponents Receiving gp no. yds avg td td lg avg/g savg/g Eumble Returns Donald Gray 6 17 155 9.1 2 24 25.8 2 24 25.8 Total Keith Mixon 6 16 238 14.9 1 45 39.7 Opponents Aeris Williams 6 11 77 7.0 0 28 12.8 Opponents Deddrick Thomas 6 10 137 13.7 2 24 22.8 Jesse Jackson 6 9 75 8.3 0 15 12.5 Jordan Thomas 6 8 67 8.4 1 17 11.2	
Receiving gp no. yds avg td lg avg/g Fumble Returns Donald Gray 6 17 155 9.1 2 24 25.8 Total Keith Mixon 6 16 238 14.9 1 45 39.7 Opponents Aeris Williams 6 11 77 7.0 0 28 12.8 Deddrick Thomas 6 10 137 13.7 2 24 22.8 Jesse Jackson 6 9 75 8.3 0 15 12.5 Jordan Thomas 6 8 67 8.4 1 17 11.2	
Receiving gp no. yds avg td lg avg/g Jeffery Simmons Donald Gray 6 17 155 9.1 2 24 25.8 Total Keith Mixon 6 16 238 14.9 1 45 39.7 Opponents Aeris Williams 6 11 77 7.0 0 28 12.8 Deddrick Thomas 6 10 137 13.7 2 24 22.8 Jesse Jackson 6 9 75 8.3 0 15 12.5 Jordan Thomas 6 8 67 8.4 1 17 11.2	
Receiving gp no. yds avg td lg avg/g Jeffery Simmons Donald Gray 6 17 155 9.1 2 24 25.8 Total Keith Mixon 6 16 238 14.9 1 45 39.7 Opponents Aeris Williams 6 11 77 7.0 0 28 12.8 Deddrick Thomas 6 10 137 13.7 2 24 22.8 Jesse Jackson 6 9 75 8.3 0 15 12.5 Jordan Thomas 6 8 67 8.4 1 17 11.2	
Donald Gray 6 17 155 9.1 2 24 25.8 Total Keith Mixon 6 16 238 14.9 1 45 39.7 Opponents Aeris Williams 6 11 77 7.0 0 28 12.8 Deddrick Thomas 6 10 137 13.7 2 24 22.8 Jesse Jackson 6 9 75 8.3 0 15 12.5 Jordan Thomas 6 8 67 8.4 1 17 11.2	
Keith Mixon 6 16 238 14.9 1 45 39.7 Opponents Aeris Williams 6 11 77 7.0 0 28 12.8 Deddrick Thomas 6 10 137 13.7 2 24 22.8 Jesse Jackson 6 9 75 8.3 0 15 12.5 Jordan Thomas 6 8 67 8.4 1 17 11.2	
Aeris Williams 6 11 77 7.0 0 28 12.8 Deddrick Thomas 6 10 137 13.7 2 24 22.8 Jesse Jackson 6 9 75 8.3 0 15 12.5 Jordan Thomas 6 8 67 8.4 1 17 11.2	
Jesse Jackson 6 9 75 8.3 0 15 12.5 Jordan Thomas 6 8 67 8.4 1 17 11.2	
Jordan Thomas 6 8 67 8.4 1 17 11.2	
Jamai Gough 0 0 114 22.0 2 32 17.0	
Gabe Myles 3 5 60 12.0 2 21 20.0	
Reggie Todd 6 5 36 7.2 0 11 6.0	
Justin Johnson 6 4 14 3.5 1 5 2.3	
Farrod Green 6 3 90 30.0 0 62 15.0	
Kylin Hill 6 1 10 10.0 0 10 1.7	
Osirus Mitchell 3 1 9 9.0 0 9 3.0	
Nick Gibson 6 1 4 4.0 0 4 0.7	
Total 6 96 1086 11.3 11 62 181.0	

6 59 155.0

Opponents

6 69 930 13.5

Mississippi State Football Mississippi State Overall Individual Statistics (as of Oct 14, 2017) All games

				PAT				
Scoring	td	fg	kick	rush	rcv pass	dxp	saf	pts
Nick Fitzgerald	7	-	-	-		-	-	42
Jace Christmann	-	5-5	14-14	-		-	-	29
Tucker Day	-	2-4	8-10	-		-	-	14
Aeris Williams	2	-	-	-		-	-	12
Jeffery Simmons	2	-	-	-		-	-	12
Donald Gray	2	-	-	-		-	-	12
Jamal Couch	2	-	-	-		-	-	12
Deddrick Thomas	2	-	-	-		-	-	12
Gabe Myles	2	-	-	-		-	-	12
Dontavian Lee	1	-	-	-		-	-	6
Kylin Hill	1	-	-	-		-	-	6
Justin Johnson	1	-	-	-		-	-	6
Jordan Thomas	1	-	-	-		-	-	6
Keith Mixon	1	-	-	-		-	-	6
TEAM	-	-	-	-		-	2	4
Total	24	7-9	22-24	-		-	2	191
Opponents	15	4-5	14-15	-		1	-	118
			•			•		

Total Offense	g	plays	rush	pass	total	avg/g
Nick Fitzgerald	6	231	446	1024	1470	245.0
Aeris Williams	6	97	523	0	523	87.2
Kylin Hill	6	43	234	0	234	39.0
Nick Gibson	6	27	176	0	176	29.3
Keytaon Thompson	6	35	112	62	174	29.0
Dontavian Lee	6	11	45	0	45	7.5
Keith Mixon	6	2	13	0	13	2.2
Alec Murphy	5	2	9	0	9	1.8
Deddrick Thomas	6	2	8	0	8	1.3
B. Braswell	1	1	4	0	4	4.0
Logan Cooke	6	1	3	0	3	0.5
TEAM	4	3	-3	0	-3	-0.8
Total	6	455	1570	1086	2656	442.7
Opponents	6	341	779	930	1709	284.8

Field Goals	fg	pct.	01-19	20-29	30-39	40-49	50-99	lg	blk
Tucker Day	2-4	50.0	0-0	0-0	1-2	1-2	0-0	40	0
Christmann, Jace	5-5	100.0	0-0	2-2	1-1	2-2	0-0	45	0
FG Sequence	Missis	sippi St	ate		Oppo	nents			
Charleston Southern	32,(40),47			-				
LATECH	(36)				(27),(45)			
LSU	(30),(4	15),(27)			-				
Georgia	(26)				(49)				
Auburn	(40)				51				
BYU	-				(38)				

no.	yds	avg	lg	tb	fc	i20	50+	blk
25	1155	46.2	67	3	11	12	10	0
1	28	28.0	28	0	0	0	0	0
26	1183	45.5	67	3	11	12	10	0
41	1666	40.6	54	0	23	10	5	1
no.	yds	avg	tb	ob	retr	n r	net	ydln
35	2253	64.4	22	1				
2	130	65.0	2	0				
37	2383	64.4	24	1	18.2	2 42	2.3	22
26	1626	62.5	18	0	20.8	38	8.8	26
	25 1 26 41 no . 35 2	25 1155 1 28 26 1183 41 1666 no. yds 35 2253 2 130 37 2383	25 1155 46.2 1 28 28.0 26 1183 45.5 41 1666 40.6 no. yds avg 35 2253 64.4 2 130 65.0 37 2383 64.4	25 1155 46.2 67 1 28 28.0 28 26 1183 45.5 67 41 1666 40.6 54 no. yds avg tb 35 2253 64.4 22	25 1155 46.2 67 3 1 28 28.0 28 0 26 1183 45.5 67 3 41 1666 40.6 54 0 no. yds avg tb ob 35 2253 64.4 22 1 2 130 65.0 2 0 37 2383 64.4 24 1	25 1155 46.2 67 3 11 1 28 28.0 28 0 0 26 1183 45.5 67 3 11 41 1666 40.6 54 0 23 no. yds avg tb ob retr 35 2253 64.4 22 1 2 130 65.0 2 0 37 2383 64.4 24 1 18.2	25 1155 46.2 67 3 11 12 1 28 28.0 28 0 0 0 0 26 1183 45.5 67 3 11 12 41 1666 40.6 54 0 23 10 no. yds avg tb ob retn r 35 2253 64.4 22 1 2 130 65.0 2 0 37 2383 64.4 24 1 18.2 42	25 1155 46.2 67 3 11 12 10 1 28 28.0 28 0 0 0 0 0 26 1183 45.5 67 3 11 12 10 41 1666 40.6 54 0 23 10 5 no. yds avg tb ob retn net 35 2253 64.4 22 1 2 130 65.0 2 0 37 2383 64.4 24 1 18.2 42.3

Numbers in (parentheses) indicate field goal was made.

Mississippi State Football Mississippi State Overall Individual Statistics (as of Oct 14, 2017) All games

All Purpose	g	rush	rcv	pr	kr	ir	total	avg/g
Aeris Williams	6	523	77	0	0	0	600	100.0
Nick Fitzgerald	6	446	0	0	0	0	446	74.3
Keith Mixon	6	13	238	0	89	0	340	56.7
Donald Gray	6	0	155	46	52	0	253	42.2
Kylin Hill	6	234	10	0	0	0	244	40.7
Nick Gibson	6	176	4	0	0	0	180	30.0
Deddrick Thoma	6	8	137	0	0	0	145	24.2
Jamal Couch	6	0	114	0	0	0	114	19.0
Keytaon Thomp	6	112	0	0	0	0	112	18.7
Gabe Myles	3	0	60	18	23	0	101	33.7
Farrod Green	6	0	90	0	0	0	90	15.0
Jesse Jackson	6	0	75	0	0	0	75	12.5
Jordan Thomas	6	0	67	0	0	0	67	11.2
Dontavian Lee	6	45	0	0	0	0	45	7.5
Reggie Todd	6	0	36	0	2	0	38	6.3
Mark McLaurin	6	0	0	0	0	32	32	5.3
Brandon Bryant	6	0	0	0	0	30	30	5.0
Jeffery Simmons	6	0	0	24	0	0	24	4.0
Justin Johnson	6	0	14	0	0	0	14	2.3
Alec Murphy	5	9	0	0	0	0	9	1.8
Osirus Mitchell	3	0	9	0	0	0	9	3.0
B. Braswell	1	4	0	0	0	0	4	4.0
Logan Cooke	6	3	0	0	0	0	3	0.5
TEAM	4	-3	0	0	0	0	-3	-0.8
Total	6	1570	1086	88	166	62	2972	495.3
Opponents	6	779	930	11	218	240	2178	363.0

Mississippi State Football Mississippi State Overall Defensive Statistics (as of Oct 14, 2017) All games

			Tackles		Sacks	Pass de	efense		Fumbles		blkd			
##	Defensive Leaders	gp	ua	a	tot	tfl/yds	no-yds	int-yds	brup	qbh	rcv-yds	ff	kick	saf
11	Dez Harris	6	11	27	38	2.0-3	1.0-2			3		1		
12	J.T. Gray	6	10	27	37	1.5-2			3			1		
41	Mark McLaurin	6	13	18	31	0.5-0		1-32	2					
94	Jeffery Simmons	6	11	20	31	4.0-27	3.5-26			2	1-90	2	2	
38	Johnathan Abram	6	13	12	25	1.0-6	0.5-5		1					
1	Brandon Bryant	6	11	13	24	0.5-1		1-30	2					
10	Leo Lewis	6	4	17	21	0.5-6	0.5-6		1			1		
4	Gerri Green	6	7	13	20	4.0-17	2.0-12		1	1	1-0	2		
9	Montez Sweat	6	7	11	18	3.5-14	2.0-11			3	1-0			
40	Erroll Thompson	6	4	11	15									
52	Kobe Jones	6	6	9	15	3.5-6						1		
96	Tre Brown	6	7	7	14	2.5-6				1	1-0	1		
13	Cameron Dantzler	6	8	4	12	1.0-8			1					
2	Jamal Peters	6	4	7	11						1-0			
6A	Willie Gay Jr.	6	3	7	10	1.0-3								
4S	Marquiss Spencer	6	3	6	9	1.5-4	0.5-2				1-0			
43	Fletcher Adams	6	3	6	9	1.5-8			1			1		
90	Grant Harris	6	4	5	9					1				
7C	Tolando Cleveland	6	1	7	8									
50	Tim Washington	6	1	6	7									
3	Traver Jung	4	2	4	6	1.0-2								
95	Braxton Hoyett	5	3	3	6	1.0-1				1				
24	Chris Rayford	6	3	2	5	1.0-2								
29	C.J. Morgan	6	4	1	5									
25	Lashard Durr	6	3	2	5				2					
34	Cory Thomas	2	2	2	4							1		
49	Stephen Adegoke	2	2	2	4				1					
31	Maurice Smitherman	6	2	1	3									
92	Kendell Jones	3		3	3	0.5-2								
73	Darryl Williams	6	2		2									
7	Nick Fitzgerald	6	2		2									
16	Korey Charles	2	1	1	2									
23	Keith Mixon	6		2	2									
6	Donald Gray	6	1		1									
28	Dontavian Lee	6		1	1									
21	Nick Gibson	6		1	1									
45	Josiah Phillips	6		1	1									
86	Jesse Jackson	6		1	1									
26	Alec Murphy	5		1	1									
22	Aeris Williams	6		1	1									
TM		4												2
	Total	6	158	262	420	32-118	10-64	2-62	15	12	6-90	11	2	2
	Opponents	6	198	328	526	21-44	3-14	7-240	31	23	1-0	2	2	

Mississippi State Football Mississippi State Team Game-by-Game (as of Oct 14, 2017) All games

TEAM STATISTICS

			Rushin	g		Receiving			Passing				Kic	k Retu	urns		Pui		tot			
Date	e Opponent		yds	td	lg	no.	yds	td	lg	cmp-att-int	yds	td	lg	no.	yds	td	Ig	no.	yds	td	Ig	off
Sep 02	CHARLESTON SOUTHERN	50	281	3	19	20	274	3	62	20-36-0	274	3	62	2	75	0	52	3	22	0	19	555
Sep 09	at LATECH	40	327	3	59	13	132	3	28	13-20-1	132	3	28	4	44	0	15	3	20	1	5	459
Sep 16	LSU	48	285	2	28	15	180	2	45	15-23-0	180	2	45	0	0	0	0	2	49	0	35	465
Sep 23	at Georgia	37	177	0	39	15	103	0	21	15-33-2	103	0	21	0	0	0	0	0	0	0	0	280
Sep 30	at Auburn	47	194	0	16	13	157	1	45	13-37-2	157	1	45	1	22	0	22	1	5	0	5	351
Oct 14	BYU	53	306	3	19	20	240	2	32	20-31-2	240	2	32	1	25	0	25	1	-8	0	0	546
Mississippi State		275	1570	11	59	96	1086	11	62	96-180-7	1086	11	62	8	166	0	52	10	88	1	35	2656
		216	779	8	67	69	930	6	59	69-125-2	930	6	59	12	218	0	26	5	11	0	11	1709

Games: 6 • Avg/rush: 5.7 • Avg/catch: 11.3 • Pass effic: 116.40 • KR avg: 20.8 • PR avg: 8.8 • All purpose avg/game: 495.3 • Total offense avg/gm: 442.7

	Tackles				Sacks	Fur	nble	Pass Defense			blkd	PAT A	Attempt	s		off	
Date Opponent	ua	a	total	tfl-yds	no-yds	ff	fr-yds	int-yds	qbh	brup	kick	kick	rush	rcv	saf	t/o	pts
Sep 02 CHARLESTON SOUTHE	24	44	68	10.0-36	1.0-7	4	0-0	0-0	2	1	0	6-6	0	0	2	0	49
Sep 09 at LATECH	43	32	75	6.0-27	4.0-25	2	2-90	1-32	0	4	2	6-8	0	0	0	20	57
Sep 16 LSU	15	56	71	4.0-10	2.0-8	1	0-0	0-0	6	6	0	4-4	0	0	0	0	37
Sep 23 at Georgia	21	60	81	3.0-10	0.0-0	1	1-0	0-0	0	0	0	0-0	0	0	0	0	3
Sep 30 at Auburn	36	30	66	7.0-30	2.0-20	2	2-0	0-0	1	1	0	1-1	0	0	0	3	10
Oct 14 BYU	19	40	59	2.0-5	1.0-4	1	1-0	1-30	3	3	0	5-5	0	0	0	14	35
Mississippi State	158	262	420	32.0-118	10.0-64	11	6-90	2-62	12	15	2	22-24	0	0	2	37	191
	198	328	526	21.0-44	3.0-14	2	1-0	7-240	23	31	2	14-15	0	0	0	30	118

				Pur	nting			Field	Goals		Kickoffs							
Date Opponent	no.	yds	avg	long	blkd	tb	fc	50+	i20	md-att	long bll	κd	no.	yds	avg	tb	ob	
Sep 02 CHARLESTON SOUTHE	5	205	41.0	59	0	0	3	1	2	1-3	40	0	8	516	64.5	4	0	
Sep 09 at LATECH	3	143	47.7	55	0	0	2	1	1	1-1	36	0	10	650	65.0	10	0	
Sep 16 LSU	3	138	46.0	50	0	0	1	1	2	3-3	45	0	8	515	64.4	5	1	
Sep 23 at Georgia	7	315	45.0	67	0	1	4	3	4	1-1	26	0	2	130	65.0	1	0	
Sep 30 at Auburn	5	223	44.6	59	0	1	1	1	2	1-1	40	0	3	195	65.0	1	0	
Oct 14 BYU	3	159	53.0	57	0	1	0	3	1	0-0	0	0	6	377	62.8	3	0	
Mississippi State	26	1183	45.5	67	0	3	11	10	12	7-9	45	0	37	2383	64.4	24	<u> </u>	
	41	1666	40.6	54	1	0	23	5	10	4-5	49	0	26	1626	62.5	18	0	

Mississippi State Football Mississippi State Opponent Game-by-Game (as of Oct 14, 2017) All games

OPPONENT STATISTICS

		Rushing Receiving Passing			Kid	k Reti	urns		Punt Returns				tot									
Date	Opponent	no.	yds	td	lg	no.	yds	td	lg	cmp-att-int	yds	td	Ig	no.	yds	td	Ig	no.	yds	td	Ig	off
Sep 02	CHARLESTON SOUTHERN	39	18	0	8	3	15	0	4	3-8-0	15	0	4	4	63	0	23	0	0	0	0	33
Sep 09	at LATECH	50	152	1	24	13	163	1	58	13-30-1	163	1	58	0	0	0	0	0	0	0	0	315
Sep 16	LSU	29	133	1	25	13	137	0	19	13-29-0	137	0	19	2	40	0	21	0	0	0	0	270
Sep 23	at Georgia	42	203	2	28	9	201	2	59	9-12-0	201	2	59	1	25	0	25	1	-3	0	0	404
Sep 30	at Auburn	39	244	4	67	14	267	2	57	14-17-0	267	2	57	2	49	0	26	2	16	0	11	511
Oct 14	BYU	17	29	0	7	17	147	1	43	17-29-1	147	1	43	3	41	0	18	2	-2	0	0	176
Opponent	S	216	779	8	67	69	930	6	59	69-125-2	930	6	59	12	218	0	26	5	11	0	11	1709
		275	1570	11	59	96	1086	11	62	96-180-7	1086	11	62	8	166	0	52	10	88	1	35	2656

Games: 6 • Avg/rush: 3.6 • Avg/catch: 13.5 • Pass effic: 130.34 • KR avg: 18.2 • PR avg: 2.2 • All purpose avg/game: 363.0 • Total offense avg/gm: 284.8

			Tackles			Sacks	Fun	nble	Pass I	Defens	e	blkd	blkd PAT Attempts				off	
Date	Opponent	ua	a	total	tfl-yds	no-yds	ff	fr-yds	int-yds	qbh	brup	kick	kick	rush	rcv	saf	t/o	pts
Sep 02 (CHARLESTON SOUTHE	32	72	104	5.0-6	0.0-0	0	0-0	0-0	6	5	0	0-0	0	0	0	0	0
Sep 09	at LATECH	34	36	70	4.0-7	0.0-0	0	0-0	1-61	1	2	2	1-2	0	0	0	6	21
Sep 16	LSU	27	64	91	3.0-5	1.0-2	0	0-0	0-0	3	3	0	1-1	0	0	0	0	7
Sep 23	at Georgia	33	40	73	3.0-8	0.0-0	0	0-0	2-37	0	6	0	4-4	0	0	0	10	31
Sep 30	at Auburn	37	44	81	5.0-17	2.0-12	1	0-0	2-37	11	12	0	7-7	0	0	0	7	49
Oct 14	BYU	35	72	107	1.0-1	0.0-0	1	1-0	2-105	2	3	0	1-1	0	0	0	7	10
Opponen	ts	198	328	526	21.0-44	3.0-14	2	1-0	7-240	23	31	2	14-15	0	0	0	30	118
		158	262	420	32.0-118	10.0-64	11	6-90	2-62	12	15	2	22-24	0	0	2	37	191

					Pun	iting					Field	Goals		K	ickoffs		
Date	Opponent	no.	yds	avg	long	blkd	tb	fc	50+	i20	md-att	long blk	d no	. yds	avg	tb	ob
Sep 02	CHARLESTON SOUTHE	12	537	44.8	54	0	0	5	2	2	0-0	0		3 180	60.0	1	0
Sep 09	at LATECH	8	273	34.1	47	1	0	4	0	0	2-2	45		4 216	54.0	0	0
Sep 16	LSU	7	286	40.9	53	0	0	4	2	1	0-0	0		2 130	65.0	2	0
Sep 23	at Georgia	4	182	45.5	54	0	0	3	1	1	1-1	49		390	65.0	6	0
Sep 30	at Auburn	3	109	36.3	47	0	0	2	0	2	0-1	0		3 519	64.9	7	0
Oct 14	BYU	7	279	39.9	47	0	0	5	0	4	1-1	38		3 191	63.7	2	0
Oppone	nts	41	1666	40.6	54	1	0	23	5	10	4-5	49) 2	5 1626	62.5	18	0
		26	1183	45.5	67	0	3	11	10	12	7-9	45	3	7 2383	64.4	24	1

INDIVIDUAL GAME HIGHS

Rushes	23	Williams, Aeris vs LSU (Sep 16, 2017)
	23	Williams, Aeris vs BYU (Oct 14, 2017)
Yards Rushing	146	Williams, Aeris vs LSU (Sep 16, 2017)
TD Rushes	2	Nick Fitzgerald at LATECH (Sep 09, 2017)
12 11461166	2	Fitzgerald, Nick vs LSU (Sep 16, 2017)
	2	Fitzgerald, Nick vs BYU (Oct 14, 2017)
Long Rush	59	Aeris Williams at LATECH (Sep 09, 2017)
Pass attempts	33	Fitzgerald, Nick at Auburn (Sep 30, 2017)
Pass completions	19	Fitzgerald, Nick vs BYU (Oct 14, 2017)
Yards Passing	241	Fitzgerald, Nick vs BYU (Oct 14, 2017)
TD Passes	3	Nick Fitzgerald at LATECH (Sep 09, 2017)
Long Pass	62	Nick Fitzgerald vs Charleston Southern (Sep 02, 2017)
Receptions	6	Mixon, Keith vs LSU (Sep 16, 2017)
Yards Receiving	97	Mixon, Keith vs LSU (Sep 16, 2017)
TD Receptions	1	Gabe Myles vs Charleston Southern (Sep 02, 2017)
TD Receptions	1	Jamal Couch vs Charleston Southern (Sep 02, 2017)
	1	Deddrick Thomas vs Charleston Southern (Sep 02, 2017)
	1	Donald Gray at LATECH (Sep 09, 2017)
	1	Jordan Thomas at LATECH (Sep 09, 2017)
	1	Gabe Myles at LATECH (Sep 09, 2017)
	1	Mixon, Keith vs LSU (Sep 16, 2017)
	1	Thomas, Deddrick vs LSU (Sep 16, 2017)
	1	Johnson, Justin at Auburn (Sep 30, 2017)
	1	Gray, Donald vs BYU (Oct 14, 2017)
	1	Couch, Jamal vs BYU (Oct 14, 2017)
Long Reception	62	Farrod Green vs Charleston Southern (Sep 02, 2017)
Field Goals	3	Christmann, Jace vs LSU (Sep 16, 2017)
Long Field Goal	45	Christmann, Jace vs LSU (Sep 16, 2017)
Punts	7	Cooke,Logan at Georgia (Sep 23, 2017)
Punting Avg	53.0	Cooke,Logan vs BYU (Oct 14, 2017)
Long Punt	67	Cooke,Logan at Georgia (Sep 23, 2017)
Punts inside 20	4	Cooke,Logan at Georgia (Sep 23, 2017)
Long Punt Return	35	Gray, Donald vs LSU (Sep 16, 2017)
Long Kickoff Return	52	Donald Gray vs Charleston Southern (Sep 02, 2017)
Tackles	12	Harris, Dez at Georgia (Sep 23, 2017)
Sacks	2.0	Gerri Green at LATECH (Sep 09, 2017)
Tackles For Loss	2.5	Kobe Jones vs Charleston Southern (Sep 02, 2017)
Interceptions	1	Mark McLaurin at LATECH (Sep 09, 2017)
пистосрионз	1	Bryant,Brandon vs BYU (Oct 14, 2017)
	'1	bigantiplanaon vs b to (Oct 14, 2017)

TEAM GAME HIGHS

Yards Rushing 327 at LATECH (Sep 09, 2017) Yards Per Rush 8.2 at LATECH (Sep 09, 2017) TD Rushes 3 vs Charleston Southern (Sep 02, 2017) 3 at LATECH (Sep 09, 2017) 4 3 vs BYU (Oct 14, 2017) Pass attempts 37 at Auburn (Sep 30, 2017) Pass completions 20 vs Charleston Southern (Sep 02, 2017) Yards Passing 274 vs Charleston Southern (Sep 02, 2017) Yards Per Pass 7.8 vs LSU (Sep 16, 2017) TD Passes 3 vs Charleston Southern (Sep 02, 2017) Total Plays 36 vs Charleston Southern (Sep 02, 2017) Total Offense 555 vs Charleston Southern (Sep 02, 2017) Total Offense 555 vs Charleston Southern (Sep 02, 2017) Yards Per Play 7.7 at LATECH (Sep 09, 2017) Points 57 at LATECH (Sep 09, 2017) First Downs 35 vs BYU (Oct 14, 2017) Penalties 10 at Auburn (Sep 30, 2017) Penalty Yards 60 vs Charleston Southern (Sep 02, 2017)	Rushes	53	vs BYU (Oct 14, 2017)
TD Rushes 3 vs Charleston Southern (Sep 02, 2017) 3 at LATECH (Sep 09, 2017) 3 vs BYU (Oct 14, 2017) Pass attempts 37 Pass completions 20 vs Charleston Southern (Sep 02, 2017) Yards Passing 274 vs Charleston Southern (Sep 02, 2017) Yards Per Pass 7.8 vs LSU (Sep 16, 2017) TD Passes 3 vs Charleston Southern (Sep 02, 2017) Total Plays 86 vs Charleston Southern (Sep 02, 2017) Total Offense 555 vs Charleston Southern (Sep 02, 2017) Yards Per Play 7.7 at LATECH (Sep 09, 2017) Yards Per Play 7.7 at LATECH (Sep 09, 2017) Points 57 at LATECH (Sep 09, 2017) First Downs 35 vs BYU (Oct 14, 2017) Penaltive 10 at Auburn (Sep 30, 2017) Penalty Yards 60 vs Charleston Southern (Sep 02, 2017) Turnovers 3 vs BYU (Oct 14, 2017) Turnovers 3 vs BYU (Oct 14, 2017) Interceptions By 1 at LATECH (Sep 09, 2017) Punts 7 at Georgia (Sep 23, 2017) Punts 97 Punts 167 at Georgia (Sep 23, 2017) Punts inside 20 4 at Georgia (Sep 23, 2017)	Yards Rushing	327	at LATECH (Sep 09, 2017)
A	Yards Per Rush	8.2	at LATECH (Sep 09, 2017)
Pass attempts 37	TD Rushes	3	vs Charleston Southern (Sep 02, 2017)
Pass attempts 37 at Auburn (Sep 30, 2017) Pass completions 20 vs Charleston Southern (Sep 02, 2017) Yards Passing 274 vs Charleston Southern (Sep 02, 2017) Yards Per Pass 7.8 vs LSU (Sep 16, 2017) TD Passes 3 vs Charleston Southern (Sep 02, 2017) Total Plays 86 vs Charleston Southern (Sep 02, 2017) Total Offense 555 vs Charleston Southern (Sep 02, 2017) Yards Per Play 7.7 at LATECH (Sep 09, 2017) Yards Per Play 7.7 at LATECH (Sep 09, 2017) Sacks By 4 at LATECH (Sep 09, 2017) First Downs 35 vs BYU (Oct 14, 2017) Penalties 10 at Auburn (Sep 30, 2017) Penalty Yards 60 vs Charleston Southern (Sep 02, 2017) Turnovers 3 vs BYU (Oct 14, 2017) Interceptions By 1 at LATECH (Sep 09, 2017) Punts 7 at Georgia (Sep 23, 2017) Punting Avg 53.0 vs BYU (Oct 14, 2017) Long Punt 67 at Georgia (Sep 23, 2017)		3	at LATECH (Sep 09, 2017)
Pass completions 20 vs Charleston Southern (Sep 02, 2017) Yards Passing 274 vs Charleston Southern (Sep 02, 2017) Yards Per Pass 7.8 vs LSU (Sep 16, 2017) TD Passes 3 vs Charleston Southern (Sep 02, 2017) Total Plays 86 vs Charleston Southern (Sep 02, 2017) Total Offense 555 vs Charleston Southern (Sep 02, 2017) Yards Per Play 7.7 at LATECH (Sep 09, 2017) Points 57 at LATECH (Sep 09, 2017) Sacks By 4 at LATECH (Sep 09, 2017) First Downs 35 vs BYU (Oct 14, 2017) Penalties 10 at Auburn (Sep 30, 2017) Penalty Yards 60 vs Charleston Southern (Sep 02, 2017) Turnovers 3 vs BYU (Oct 14, 2017) Turnovers 3 vs BYU (Oct 14, 2017) Interceptions By 1 at LATECH (Sep 09, 2017) Punts 7 at Georgia (Sep 23, 2017) Punts 7 at Georgia (Sep 23, 2017) Punts inside 20 4 at Georgia (Sep 23, 2017) <		3	vs BYU (Oct 14, 2017)
20 vs BYU (Oct 14, 2017) Yards Passing 274 vs Charleston Southern (Sep 02, 2017) Yards Per Pass 7.8 vs LSU (Sep 16, 2017) TD Passes 3 vs Charleston Southern (Sep 02, 2017) Total Plays 86 vs Charleston Southern (Sep 02, 2017) Total Offense 555 vs Charleston Southern (Sep 02, 2017) Yards Per Play 7.7 at LATECH (Sep 09, 2017) Points 57 at LATECH (Sep 09, 2017) Sacks By 4 at LATECH (Sep 09, 2017) First Downs 35 vs BYU (Oct 14, 2017) Penalties 10 at Auburn (Sep 30, 2017) Penalty Yards 60 vs Charleston Southern (Sep 02, 2017) Turnovers 3 vs BYU (Oct 14, 2017) Turnovers 3 vs BYU (Oct 14, 2017) Interceptions By 1 at LATECH (Sep 09, 2017) Punts 7 at Georgia (Sep 23, 2017) Punting Avg 53.0 vs BYU (Oct 14, 2017) Long Punt 67 at Georgia (Sep 23, 2017) Punts inside 20 <	Pass attempts	37	at Auburn (Sep 30, 2017)
Yards Passing 274 vs Charleston Southern (Sep 02, 2017) Yards Per Pass 7.8 vs LSU (Sep 16, 2017) TD Passes 3 vs Charleston Southern (Sep 02, 2017) Total Plays 86 vs Charleston Southern (Sep 02, 2017) Total Offense 555 vs Charleston Southern (Sep 02, 2017) Yards Per Play 7.7 at LATECH (Sep 09, 2017) Points 57 at LATECH (Sep 09, 2017) Sacks By 4 at LATECH (Sep 09, 2017) First Downs 35 vs BYU (Oct 14, 2017) Penalties 10 at Auburn (Sep 30, 2017) Penalty Yards 60 vs Charleston Southern (Sep 02, 2017) Vs BYU (Oct 14, 2017) vs BYU (Oct 14, 2017) Interceptions By 1 at LATECH (Sep 09, 2017) 1 vs BYU (Oct 14, 2017) Punts 7 at Georgia (Sep 23, 2017) Punting Avg 53.0 vs BYU (Oct 14, 2017) Long Punt 67 at Georgia (Sep 23, 2017) Punts inside 20 4 at Georgia (Sep 23, 2017)	Pass completions	20	vs Charleston Southern (Sep 02, 2017)
Yards Per Pass 7.8 vs LSU (Sep 16, 2017) TD Passes 3 vs Charleston Southern (Sep 02, 2017) Total Plays 86 vs Charleston Southern (Sep 02, 2017) Total Offense 555 vs Charleston Southern (Sep 02, 2017) Yards Per Play 7.7 at LATECH (Sep 09, 2017) Points 57 at LATECH (Sep 09, 2017) Sacks By 4 at LATECH (Sep 09, 2017) First Downs 35 vs BYU (Oct 14, 2017) Penalties 10 at Auburn (Sep 30, 2017) Penalty Yards 60 vs Charleston Southern (Sep 02, 2017) Turnovers 3 vs BYU (Oct 14, 2017) Turnovers 3 vs BYU (Oct 14, 2017) Interceptions By 1 at LATECH (Sep 09, 2017) Vs BYU (Oct 14, 2017) vs BYU (Oct 14, 2017) Punts 7 at Georgia (Sep 23, 2017) Punting Avg 53.0 vs BYU (Oct 14, 2017) Long Punt 67 at Georgia (Sep 23, 2017) Punts inside 20 4 at Georgia (Sep 23, 2017)		20	vs BYU (Oct 14, 2017)
TD Passes 3 vs Charleston Southern (Sep 02, 2017) at LATECH (Sep 09, 2017) Total Plays 86 vs Charleston Southern (Sep 02, 2017) Total Offense 555 vs Charleston Southern (Sep 02, 2017) Yards Per Play 7.7 at LATECH (Sep 09, 2017) Points 57 at LATECH (Sep 09, 2017) Sacks By 4 at LATECH (Sep 09, 2017) First Downs 35 vs BYU (Oct 14, 2017) Penalties 10 at Auburn (Sep 30, 2017) Penalty Yards 60 vs Charleston Southern (Sep 02, 2017) Turnovers 3 vs BYU (Oct 14, 2017) Turnovers 3 vs BYU (Oct 14, 2017) Interceptions By 1 at LATECH (Sep 09, 2017) Punts 7 at Georgia (Sep 23, 2017) Punting Avg 53.0 vs BYU (Oct 14, 2017) Long Punt 67 at Georgia (Sep 23, 2017) Punts inside 20 4 at Georgia (Sep 23, 2017)	Yards Passing	274	vs Charleston Southern (Sep 02, 2017)
3 at LATECH (Sep 09, 2017) Total Plays 86 vs Charleston Southern (Sep 02, 2017) Total Offense 555 vs Charleston Southern (Sep 02, 2017) Yards Per Play 7.7 at LATECH (Sep 09, 2017) Points 57 at LATECH (Sep 09, 2017) Sacks By 4 at LATECH (Sep 09, 2017) First Downs 35 vs BYU (Oct 14, 2017) Penalties 10 at Auburn (Sep 30, 2017) Penalty Yards 60 vs Charleston Southern (Sep 02, 2017) Turnovers 3 vs BYU (Oct 14, 2017) Turnovers 3 vs BYU (Oct 14, 2017) Interceptions By 1 at LATECH (Sep 09, 2017) Punts 7 at Georgia (Sep 23, 2017) Punting Avg 53.0 vs BYU (Oct 14, 2017) Long Punt 67 at Georgia (Sep 23, 2017) Punts inside 20 4 at Georgia (Sep 23, 2017)	Yards Per Pass	7.8	vs LSU (Sep 16, 2017)
Total Plays 86 vs Charleston Southern (Sep 02, 2017) Total Offense 555 vs Charleston Southern (Sep 02, 2017) Yards Per Play 7.7 at LATECH (Sep 09, 2017) Points 57 at LATECH (Sep 09, 2017) Sacks By 4 at LATECH (Sep 09, 2017) First Downs 35 vs BYU (Oct 14, 2017) Penalties 10 at Auburn (Sep 30, 2017) Penalty Yards 60 vs Charleston Southern (Sep 02, 2017) Turnovers 3 vs BYU (Oct 14, 2017) Turnovers 3 vs BYU (Oct 14, 2017) Interceptions By 1 at LATECH (Sep 09, 2017) Punts 7 at Georgia (Sep 23, 2017) Punting Avg 53.0 vs BYU (Oct 14, 2017) Long Punt 67 at Georgia (Sep 23, 2017) Punts inside 20 4 at Georgia (Sep 23, 2017)	TD Passes	3	vs Charleston Southern (Sep 02, 2017)
Total Offense 555 vs Charleston Southern (Sep 02, 2017) Yards Per Play 7.7 at LATECH (Sep 09, 2017) Points 57 at LATECH (Sep 09, 2017) Sacks By 4 at LATECH (Sep 09, 2017) First Downs 35 vs BYU (Oct 14, 2017) Penalties 10 at Auburn (Sep 30, 2017) Penalty Yards 60 vs Charleston Southern (Sep 02, 2017) Vs BYU (Oct 14, 2017) vs BYU (Oct 14, 2017) Turnovers 3 vs BYU (Oct 14, 2017) Interceptions By 1 at LATECH (Sep 09, 2017) Vs BYU (Oct 14, 2017) vs BYU (Oct 14, 2017) Punts 7 at Georgia (Sep 23, 2017) Punting Avg 53.0 vs BYU (Oct 14, 2017) Long Punt 67 at Georgia (Sep 23, 2017) Punts inside 20 4 at Georgia (Sep 23, 2017)		3	at LATECH (Sep 09, 2017)
Yards Per Play 7.7 at LATECH (Sep 09, 2017) Points 57 at LATECH (Sep 09, 2017) Sacks By 4 at LATECH (Sep 09, 2017) First Downs 35 vs BYU (Oct 14, 2017) Penalties 10 at Auburn (Sep 30, 2017) Penalty Yards 60 vs Charleston Southern (Sep 02, 2017) Vs BYU (Oct 14, 2017) vs BYU (Oct 14, 2017) Turnovers 3 vs BYU (Oct 14, 2017) Interceptions By 1 at LATECH (Sep 09, 2017) Punts 7 at Georgia (Sep 23, 2017) Punting Avg 53.0 vs BYU (Oct 14, 2017) Long Punt 67 at Georgia (Sep 23, 2017) Punts inside 20 4 at Georgia (Sep 23, 2017)	Total Plays	86	vs Charleston Southern (Sep 02, 2017)
Points 57 at LATECH (Sep 09, 2017) Sacks By 4 at LATECH (Sep 09, 2017) First Downs 35 vs BYU (Oct 14, 2017) Penalties 10 at Auburn (Sep 30, 2017) Penalty Yards 60 vs Charleston Southern (Sep 02, 2017) Turnovers 3 vs BYU (Oct 14, 2017) Turnovers 3 vs BYU (Oct 14, 2017) Interceptions By 1 at LATECH (Sep 09, 2017) Punts 7 at Georgia (Sep 23, 2017) Punting Avg 53.0 vs BYU (Oct 14, 2017) Long Punt 67 at Georgia (Sep 23, 2017) Punts inside 20 4 at Georgia (Sep 23, 2017)	Total Offense	555	vs Charleston Southern (Sep 02, 2017)
Sacks By 4 at LATECH (Sep 09, 2017) First Downs 35 vs BYU (Oct 14, 2017) Penalties 10 at Auburn (Sep 30, 2017) Penalty Yards 60 vs Charleston Southern (Sep 02, 2017) Turnovers 3 vs BYU (Oct 14, 2017) Turnovers 3 vs BYU (Oct 14, 2017) Interceptions By 1 at LATECH (Sep 09, 2017) 1 vs BYU (Oct 14, 2017) Punts 7 at Georgia (Sep 23, 2017) Punting Avg 53.0 vs BYU (Oct 14, 2017) Long Punt 67 at Georgia (Sep 23, 2017) Punts inside 20 4 at Georgia (Sep 23, 2017)	Yards Per Play	7.7	at LATECH (Sep 09, 2017)
First Downs 35 vs BYU (Oct 14, 2017) Penalties 10 at Auburn (Sep 30, 2017) Penalty Yards 60 vs Charleston Southern (Sep 02, 2017) Turnovers 3 vs BYU (Oct 14, 2017) Interceptions By 1 at LATECH (Sep 09, 2017) 1 vs BYU (Oct 14, 2017) Punts 7 at Georgia (Sep 23, 2017) Punting Avg 53.0 vs BYU (Oct 14, 2017) Long Punt 67 at Georgia (Sep 23, 2017) Punts inside 20 4 at Georgia (Sep 23, 2017)	Points	57	at LATECH (Sep 09, 2017)
Penalties 10 at Auburn (Sep 30, 2017) Penalty Yards 60 vs Charleston Southern (Sep 02, 2017) Turnovers 3 vs BYU (Oct 14, 2017) Interceptions By 1 at LATECH (Sep 09, 2017) Vs BYU (Oct 14, 2017) vs BYU (Oct 14, 2017) Punts 7 at Georgia (Sep 23, 2017) Punting Avg 53.0 vs BYU (Oct 14, 2017) Long Punt 67 at Georgia (Sep 23, 2017) Punts inside 20 4 at Georgia (Sep 23, 2017)	Sacks By	4	at LATECH (Sep 09, 2017)
Penalty Yards 60 vs Charleston Southern (Sep 02, 2017) Turnovers 3 vs BYU (Oct 14, 2017) Interceptions By 1 at LATECH (Sep 09, 2017) 1 vs BYU (Oct 14, 2017) Punts 7 at Georgia (Sep 23, 2017) Punting Avg 53.0 vs BYU (Oct 14, 2017) Long Punt 67 at Georgia (Sep 23, 2017) Punts inside 20 4 at Georgia (Sep 23, 2017)	First Downs	35	,
60 vs BYU (Oct 14, 2017) Turnovers 3 vs BYU (Oct 14, 2017) Interceptions By 1 at LATECH (Sep 09, 2017) 1 vs BYU (Oct 14, 2017) Punts 7 at Georgia (Sep 23, 2017) Punting Avg 53.0 vs BYU (Oct 14, 2017) Long Punt 67 at Georgia (Sep 23, 2017) Punts inside 20 4 at Georgia (Sep 23, 2017)	Penalties	10	at Auburn (Sep 30, 2017)
Turnovers 3 vs BYU (Oct 14, 2017) Interceptions By 1 at LATECH (Sep 09, 2017) 1 vs BYU (Oct 14, 2017) Punts 7 at Georgia (Sep 23, 2017) Punting Avg 53.0 vs BYU (Oct 14, 2017) Long Punt 67 at Georgia (Sep 23, 2017) Punts inside 20 4 at Georgia (Sep 23, 2017)	Penalty Yards	60	vs Charleston Southern (Sep 02, 2017)
Interceptions By 1 at LATECH (Sep 09, 2017) 1 vs BYU (Oct 14, 2017) Punts 7 at Georgia (Sep 23, 2017) Punting Avg 53.0 vs BYU (Oct 14, 2017) Long Punt 67 at Georgia (Sep 23, 2017) Punts inside 20 4 at Georgia (Sep 23, 2017)		60	vs BYU (Oct 14, 2017)
1 vs BYU (Oct 14, 2017) Punts 7 at Georgia (Sep 23, 2017) Punting Avg 53.0 vs BYU (Oct 14, 2017) Long Punt 67 at Georgia (Sep 23, 2017) Punts inside 20 4 at Georgia (Sep 23, 2017)	Turnovers	3	vs BYU (Oct 14, 2017)
Punts 7 at Georgia (Sep 23, 2017) Punting Avg 53.0 vs BYU (Oct 14, 2017) Long Punt 67 at Georgia (Sep 23, 2017) Punts inside 20 4 at Georgia (Sep 23, 2017)	Interceptions By	1	at LATECH (Sep 09, 2017)
Punting Avg 53.0 vs BYU (Oct 14, 2017) Long Punt 67 at Georgia (Sep 23, 2017) Punts inside 20 4 at Georgia (Sep 23, 2017)		1	vs BYU (Oct 14, 2017)
Long Punt 67 at Georgia (Sep 23, 2017) Punts inside 20 4 at Georgia (Sep 23, 2017)	Punts	7	at Georgia (Sep 23, 2017)
Punts inside 20 4 at Georgia (Sep 23, 2017)	Punting Avg	53.0	vs BYU (Oct 14, 2017)
	Long Punt	67	at Georgia (Sep 23, 2017)
	Punts inside 20	4	at Georgia (Sep 23, 2017)
Long Punt Return 35 vs LSU (Sep 16, 2017)	Long Punt Return	35	vs LSU (Sep 16, 2017)

OPPONENT INDIVIDUAL GAME HIGHS

Rushes	23	Kerryon Johnson, at Auburn (Sep 30, 2017)
Yards Rushing	116	Kerryon Johnson, at Auburn (Sep 30, 2017)
TD Rushes	3	Kerryon Johnson, at Auburn (Sep 30, 2017)
Long Rush	67	Malik Willis, at Auburn (Sep 30, 2017)
Pass attempts	29	Danny Etling, vs LSU (Sep 16, 2017)
Pass completions	16	MANGUM, T., vs BYU (Oct 14, 2017)
Yards Passing	264	Jarrett Stidham, at Auburn (Sep 30, 2017)
TD Passes	2	Jake Fromm, at Georgia (Sep 23, 2017)
	2	Jarrett Stidham, at Auburn (Sep 30, 2017)
Long Pass	59	Jake Fromm, at Georgia (Sep 23, 2017)
Receptions	6	Ryan Davis, at Auburn (Sep 30, 2017)
Yards Receiving	104	GAINES, Marcus, at LATECH (Sep 09, 2017)
TD Receptions	1	COUSAR, Zach, at LATECH (Sep 09, 2017)
	1	Terry Godwin, at Georgia (Sep 23, 2017)
	1	Isaac Nauta, at Georgia (Sep 23, 2017)
	1	Ryan Davis, at Auburn (Sep 30, 2017)
	1	Will Hastings, at Auburn (Sep 30, 2017)
	1	HIFO, A., vs BYU (Oct 14, 2017)
Long Reception	59	Terry Godwin, at Georgia (Sep 23, 2017)
Field Goals	2	BARNES, J., at LATECH (Sep 09, 2017)
Long Field Goal	49	R. Blankenship, at Georgia (Sep 23, 2017)
Punts	12	REIGHARD, K., vs Charleston Southern (Sep 02, 2017)
Punting Avg	45.5	C. Nizialek, at Georgia (Sep 23, 2017)
Long Punt	54	REIGHARD, K., vs Charleston Southern (Sep 02, 2017)
	54	C. Nizialek, at Georgia (Sep 23, 2017)
Punts inside 20	4	LINEHAN, J., vs BYU (Oct 14, 2017)
Long Punt Return	11	Stephen Roberts, at Auburn (Sep 30, 2017)
Long Kickoff Return	26	N. Igbinoghene, at Auburn (Sep 30, 2017)
Tackles	12	ROYER, D., vs Charleston Southern (Sep 02, 2017)
	12	PAU'U, B., vs BYU (Oct 14, 2017)
Sacks	1.0	Jeff Holland, at Auburn (Sep 30, 2017)
	1.0	Big Kat Bryant, at Auburn (Sep 30, 2017)
Tackles For Loss	1.5	CRUZ, Z., vs Charleston Southern (Sep 02, 2017)
	1.5	Devin White, vs LSU (Sep 16, 2017)
Interceptions	2	GHANWOLOKU, D., vs BYU (Oct 14, 2017)

OPPONENT TEAM GAME HIGHS

Rushes	50	at LATECH (Sep 09, 2017)
Yards Rushing	244	at Auburn (Sep 30, 2017)
Yards Per Rush	6.3	at Auburn (Sep 30, 2017)
TD Rushes	4	at Auburn (Sep 30, 2017)
Pass attempts	30	at LATECH (Sep 09, 2017)
Pass completions	17	vs BYU (Oct 14, 2017)
Yards Passing	267	at Auburn (Sep 30, 2017)
Yards Per Pass	16.8	at Georgia (Sep 23, 2017)
TD Passes	2	at Georgia (Sep 23, 2017)
	2	at Auburn (Sep 30, 2017)
Total Plays	80	at LATECH (Sep 09, 2017)
Total Offense	511	at Auburn (Sep 30, 2017)
Yards Per Play	9.1	at Auburn (Sep 30, 2017)
Points	49	at Auburn (Sep 30, 2017)
Sacks By	2	at Auburn (Sep 30, 2017)
First Downs	20	at LATECH (Sep 09, 2017)
Penalties	9	vs LSU (Sep 16, 2017)
Penalty Yards	112	vs LSU (Sep 16, 2017)
Turnovers	3	at LATECH (Sep 09, 2017)
Interceptions By	2	at Georgia (Sep 23, 2017)
	2	at Auburn (Sep 30, 2017)
	2	vs BYU (Oct 14, 2017)
Punts	12	vs Charleston Southern (Sep 02, 2017)
Punting Avg	45.5	at Georgia (Sep 23, 2017)
Long Punt	54	vs Charleston Southern (Sep 02, 2017)
	54	at Georgia (Sep 23, 2017)
Punts inside 20	4	vs BYU (Oct 14, 2017)
Long Punt Return	11	at Auburn (Sep 30, 2017)



JOHNATHAN ABRAM

SAFETY 6-0 • 210 • Jr. • JC Columbia, Miss. (Jones County JC)

38



- Made MSU debut against Charleston Southern (9/2).
- Recorded first-career start against Louisiana Tech (9/9) and tallied a career-high seven tackles.
- Grabbed four tackles while recording the first pass break-up as a Bulldog against No. 11 LSU (9/16).

CAREER STATS

YEAR	G/GS	TT	UT	AT	TFL-YDS	SCK-YDS	FF/FR	PBU	INT-YD
2017	6/3	25	13	12	1.0-6	0.5-5	0/0	1	0-0
TOTAIS	6/3	25	13	12	1.0-6	0.5-5	0/0	1	0-0

2017 GAME-BY-GAME

OPPONENT	TT	UT	AT	TFL-YDS	SCK-YDS	FF/FR	PBU	INT-YD
Charleston Southern	0	0	0	0.0-0	0.0-0	0/0	0	0-0
at Louisiana Tech*	7	6	1	0.5-5	0.5-5	0/0	0	0-0
LSU	4	0	4	0.0-0	0.0-0	0/0	1	0-0
at Georgia*	6	2	4	0.5-1	0.0-0	0/0	0	0-0
at Auburn	6	4	2	0.0-0	0.0-0	0/0	0	0-0
BYU*	2	1	1	0.0-0	0.0-0	0/0	0	0-0
TOTALS	25	13	12	1.0-6	0.5-5	0/0	1	0-0



FLETCHER ADAMS

DEFENSIVE END 6-2 • 270 • So. • 1L Brandon, Miss. (Brandon)

43

2017 HIGHLIGHTS

- Made first-career start against Charleston Southern (9/2) and recorded two tackles, including a career-high 1.5 tackles for loss, and forced his first fumble as a Bulldog. Also helped force two safeties in the first half against the Buccaneers
- Racked up a season-best three tackles and the first pass break-up of his career against No. 11 LSU (9/16).

CAREER STATS

YEAR	G/GS	TT	UT	AT	TFL-YDS	SCK-YDS	FF/FR	PBU	INT-YD
2016	11/0	16	4	12	0.5-2	0.0-0	0/0	0	0-0
2017	6/3	9	3	6	1.5-8	0.0-0	1/0	1	0-0
TOTALS	17/3	25	7	18	2.0-10	0.0-0	1/0	1	0-0

2017 GAME-BY-GAME

OPPONENT	TT	UT	AT	TFL-YDS	SCK-YDS	FF/FR	PBU	INT-YD
Charleston Southern	+ 2	1	1	1.5-8	0.0-0	1/0	0	0-0
at Louisiana Tech	2	1	1	0.0-0	0.0-0	0/0	0	0-0
LSU	3	1	2	0.0-0	0.0-0	0/0	1	0-0
at Georgia*	1	0	1	0.0-0	0.0-0	0/0	0	0-0
at Auburn	0	0	0	0.0-0	0.0-0	0/0	0	0-0
BYU*	1	0	1	0.0-0	0.0-0	0/0	0	0-0
TOTALS	9	3	6	1.5-8	0.0-0	1/0	1	0-0



TRE BROWN

DEFENSIVE TACKLE 6-4 • 305 • Jr. • RS Ackerman, Miss. (Copiah-Lincoln CC)

96

2017 HIGHLIGHTS

- Recorded two tackles in MSU debut versus Charleston Southern (9/2).
- Set a career high with four total tackles, including a career-best three solo tackles, while recovering his first fumble as a Bulldog against LA Tech (9/9).
- Forced the first fumble of his career at No. 13 Auburn (9/30) while grabbing two solo tackles.

CAREER STATS

YEAR	G/GS	TT	UT	AT	TFL-YDS	SCK-YDS	FF/FR	PBU	INT-YD
2017	6/0	14	7	7	2.5-6	0.0-0	1/1	0	0-0
TOTALS	6/0	14	7	7	2.5-6	0.0-0	1/1	0	0-0


OPPONENT	TT	UT	AT	TFL-YDS	SCK-YDS	FF/FR	PBU	INT-YD
Charleston Southern	n 2	1	1	0.5-0	0.0-0	0/0	0	0-0
at Louisiana Tech	4	3	1	1.0-1	0.0-0	0/1	0	0-0
LSU	2	1	1	0.0-0	0.0-0	0/0	0	0-0
at Georgia	3	0	3	1.0-5	0.0-0	0/0	0	0-0
at Auburn	2	2	0	0.0-0	0.0-0	1/0	0	0-0
BYU	1	0	1	0.0-0	0.0-0	0/0	0	0-0
TOTALS	14	7	7	2.5-6	0.0-0	1/1	0	0-0



BRANDON BRYANT

SAFETY 6-0 • 215 • Jr. • 2L Tunica, Miss. (Rosa Fort)

1



JACE CHRISTMANN

KICKER 6-0 • 195 • RFr. • RS Houston, Texas (Memorial)

47

2017 HIGHLIGHTS

- Turned in his first multi-tackle game of the season with five against No. 11 LSU (9/16).
- Set a career-high with 11 tackles at No. 13 Auburn (9/30), including a season-high six solo tackles, and recorded his first TFL of his junior season. The outing was his first double-digit tackle performance since tallying 10 against Ole Miss on Nov. 28, 2015.
- Grabbed five tackls and stopped a potential BYU (9/14) scoring drive with a goal-line interception in the second half, returning the ball for 30 yards.

CAREER STATS

YEAR	G/GS	TT	UT	AT	TFL-YDS	SCK-YDS	FF/FR	PBU	INT-YD
2015	13/8	63	46	17	2.0-19	1.5-17	1/0	3	3-73
2016	13/10	62	35	27	1.0-2	0.0-0	0/0	2	1-19
2017	6/4	24	11	13	0.5-1	0.0-0	0/0	2	1-30
TOTALS	32/22	149	92	57	3.5-22	1.5-17	1/0	7	5-122

2017 GAME-BY-GAME

OPPONENT	TT	UT	AT	TFL-YDS	SCK-YDS	FF/FR	PBU	INT-YD
Charleston Southern*		0	1	0.0-0	0.0-0	0/0	0	0-0
at Louisiana Tech*	1	1	0	0.0-0	0.0-0	0/0	0	0-0
LSU*	5	2	3	0.0-0	0.0-0	0/0	1	0-0
at Georgia	1	1	0	0.0-0	0.0-0	0/0	0	0-0
at Auburn*	11	6	5	0.5-1	0.0-0	0/0	0	0-0
BYU	5	1	4	0.0-0	0.0-0	0/0	1	1-30
TOTAIS	24	11	13	0.5-1	0.0-0	0/0	2	1-30

2017 HIGHLIGHTS

- Saw action in the second half against LA Tech (9/9), going a perfect 3-for-3 in PAT attempts.
- Attempted the first field goals of his career against No. 11 LSU (9/16), going 3-for-3 after connecting on 27-yard, 30-yard and 45-yard attempts. He was the first MSU kicker to make three FGs in a game since Devon Bell went 3-for-3 against South Alabama on Sept. 22, 2012.
- His 45-yard FG against LSU was the longest made by MSU over the first three games of the season and the longest made by a MSU kicker since Westin Graves booted a 47-yard field goal against Alabama on Nov. 12, 2016.
- Tallied MSU's lone points against No. 11 Georgia (9/23) with a 26-yard FG to improve to 4-for-4 on the season in FG attempts.
- Connected on a 40-yard FG at No. 13 Auburn (9/30) for his fifthconsecutive made FG since taking over MSU's place kicking job against LSU.
- He is the first MSU kicker to connect on his first five FG attempts of the season since Westin Graves opened the 2015 season with nineconseuctive made FG.

CAREER STATS

YEAR	G	PAT/ATT	PCT.	FG/ATT	PCT.	PTS	
2017	6	14/14	1.000	5/5	1.000	39	
TOTALS	6	14/14	1.000	5/5	1.000	39	

FIELD GOAL BREAKDOWN

YEAR	1-19	20-29	30-39	40-49	50+	LG	BLK
2017	0-0	2-2	1-1	2-2	0-0	45	0
TOTALS	0-0	2-2	1-1	2-2	0-0	45	0



TOLANDO CLEVELAND

CORNERBACK 6-0 • 194 • Sr. • 3L Powder Springs, Ga. (Hillgrove)

7



LOGAN COOKE

PUNTER / KICKER 6-5 • 230 • Sr. • 3L Darbun, Miss. (Columbia Academy)

43

2017 HIGHLIGHTS

- Made return from injury and recorded a tackle in season opener versus Charleston Southern (9/2).
- Tallied his first multi-tackle game of the season with two against No. 11 LSU (9/16).
- Recorded a season-high four tackles against No. 11 Georgia (9/23).

CAREER STATS

YEAR	G/GS	TT	UT	AT	TFL-YDS	SCK-YDS	FF/FR	PBU	INT-YD
2013	12/0	9	7	2	0.5-1	0.0-0	2/1	1	0-0
2014	13/0	29	21	8	2.0-6	0.5-4	0/1	7	2-50
2015	13/10	42	27	15	4.5-22	1.0-5	1/0	3	0-0
2017	6/6	8	1	7	0.0-0	0.0-0	0/0	0	0-0
TOTALS	44/16	88	56	32	7.0-29	1.5-9	3/2	11	2-50

2017 GAME-BY-GAME

OPPONENT	TT	UT	AT	TFL-YDS	SCK-YDS	FF/FR	PBU	INT-YD
Charleston Southern	* 1	0	1	0.0-0	0.0-0	0/0	0	0-0
at Louisiana Tech*	⁺ 0	0	0	0.0-0	0.0-0	0/0	0	0-0
LSU*	2	0	2	0.0-0	0.0-0	0/0	0	0-0
at Georgia*	4	0	4	0.0-0	0.0-0	0/0	0	0-0
at Auburn*	0	0	0	0.0-0	0.0-0	0/0	0	0-0
BYU*	1	1	0	0.0-0	0.0-0	0/0	0	0-0
TOTALS	8	1	7	0.0-0	0.0-0	0/0	0	0-0

2017 HIGHLIGHTS

Booted four punts against Charleston Southern (9/2), pinning CSU inside the 20 twice. Three of his seven kickoffs went for touchbacks.

RAY GUY AWARD PRESEASON WATCH LIST

- Set career-high with nine touchbacks against Louisiana Tech (9/9), racking up a career-best 585 kickoff yards for an average of 65.0 yards per kick.
- Pinned No. 11 LSU (9/16) inside the 20 on two of his three punts, while recording five touchbacks over his eight kick-off attempts.
- Tied his career high with seven punts against No. 11 Georgia (9/23), totaling a career-best 315 yards to average 45.0 yards per punt.
- Connected on three punts of 50 or more yards against BYU (9/14) to bring season total to 10 over the first six games, surpassing his 2016 season total of nine punts of 50+ yards. He averaged a career-best 53.0 yards per punt against the Cougars.

CAREER PUNTING STATS

YEAR	G	NO.	YARDS	LG	AVG	I20	50 +	
2014	9	10	414	51	41.4	2	1	
2015	13	44	1856	65	42.2	16	12	
2016	10	44	1760	68	40.0	22	9	
2017	6	25	1155	67	46.2	12	10	
TOTALS	38	123	5,185	68	42.2	52	32	

CAREER KICKOFF STATS

YEAR	G	NO.	YARDS	AVG	TB	
2014	9	54	3334	61.7	15	
2015	13	4	197	49.2	2	
2016	10	25	1583	63.3	14	
2017	6	35	2253	64.4	22	
TOTALS	38	118	7,367	62.4	53	



JAMAL COUCH

WIDE RECEIVER 6-4 • 227 • So. • 1L Phenix City, Ala. (Central)

17

2017 HIGHLIGHTS

- Scored first-career touchdown on an 11-yard reception against Charleston Southern (9/2).
- Tallied his first multi-reception game of the season to rack up a career-high 60 yards against No. 13 Auburn (9/30), including a career-long catch of 32 yards.
- Recorded second-consecutive multi-reception outing with two against BYU (9/14) for a total of 43 yards, including a 32-yard touchdown reception to match career long.

CAREER RECEIVING STATS

YEAR	G/S	NO.	YDS	AVG.	TD	
2016	11/0	8	113	14.1	0	
2017	6/0	5	114	22.8	2	
TOTALS	17/0	13	227	17.5	2	

2017 RECEIVING GAME-BY-GAME

OPPONENT	NO.	YDS	AVG.	TD	
Charleston Southern	1	11	11.0	1	
at Louisiana Tech	0	0	0.0	0	
LSU	0	0	0.0	0	
at Georgia	0	0	0.0	0	
at Auburn	2	60	30.0	0	
BYU	2	43	21.5	1	
TOTALS	5	114	22.8	2	



CAMERON DANTZLER

CORNERBACK 6-2 • 175 • RFr. • RS Hammond, La. (St. Thomas Aquinas)

13

2017 HIGHLIGHTS

- Tallied two solo tackles in collegiate debut against Charleston Southern (9/2), including one tackle for loss.
- Recorded a career-high three tackles against No. 11 LSU (9/16), while also tallying the first pass break-up of his career.
- Tied career high with three tackles on the road against No. 11 Georgia (9/23) and No. 13 Auburn (9/30).

CAREER STATS

YEAR	G/GS	TT	UT	AT	TFL-YDS	SCK-YDS	FF/FR	PBU	INT-YD	
2017	6/0	12	8	4	1.0-8	0.0-0	0/0	1	0-0	
TOTALS	6/0	12	Q	4	1.0-8	0.0-0	0/0	1	0-0	

2017 GAME-BY-GAME

OPPONENT	TT	UT	AT	TFL-YDS	SCK-YDS	FF/FR	PBU	INT-YD
Charleston Southern		2	0	1.0-8	0.0-0	0/0	0	0-0
at Louisiana Tech*	0	0	0	0.0-0	0.0-0	0/0	0	0-0
LSU	3	1	2	0.0-0	0.0-0	0/0	1	0-0
at Georgia	3	3	0	0.0-0	0.0-0	0/0	0	0-0
at Auburn	3	2	1	0.0-0	0.0-0	0/0	0	0-0
BYU	1	0	1	0.0-0	0.0-0	0/0	0	0-0
TOTALS	12	8	4	1.0-8	0.0-0	0/0	1	0-0



TUCKER DAY

KICKER/PUNTER 6-0 • 206 • Fr. • HS Brentwood, Tenn. (Brentwood)

42

2017 HIGHLIGHTS

- Connected on a 40-yard field goal in collegiate debut versus Charleston Southern (9/2).
- Booted a 36-yard field goal while tallying a touchback on his lone kick-off attempt at Louisiana Tech (9/9).

CAREER STATS

YEAR	G	PAT/ATT	PCT.	FG/ATT	PCT.	PTS
2017	2	8/10	.800	2/4	.500	14
TOTAIS	2	8/10	800	2/4	500	14

FIELD GOAL BREAKDOWN

YEAR	1-19	20-29	30-39	40-49	50+	LG	BLK
2017	0-0	0-0	1-1	1-2	0-0	0	0
TOTALS	0-0	0-0	1-1	1-2	0-0	0	0

CAREER KICKOFF STATS

YEAR	G	NO.	YARDS	AVG	TB	
2017	2	2	130	65.0	2	
TOTALS	2	2	130	65.0	2	



LASHARD DURR

CORNERBACK 5-11 • 195 • Sr. • 1L Gulfport, Miss. (Copiah-Lincoln CC)

25


2017 HIGHLIGHTS

- Made one tackle in start against Charleston Southern (9/2).
- Recorded his second pass break-up of his career in a start against Louisiana Tech (9/9).
- Tallied his first multi-tackle game of the season with two against No. 11 LSU (9/16).

CAREER STATS

YEAR	G/GS	TT	UT	AT	TFL-YDS	SCK-YDS	FF/FR	PBU	INT-YD	
2015	13/7	26	16	10	0.5-1	0.0-0	0/0	1	0-0	
2017	6/3	5	3	2	0.0-0	0.0-0	0/0	1	0-0	
TOTALS	19/10	31	19	12	0.5-1	0.0-0	0/0	2	0-0	

OPPONENT	TT	UT	AT	TFL-YDS	SCK-YDS	FF/FR	PBU	INT-YD
Charleston Southern		0	1	0.0-0	0.0-0	0/0	0	0-0
at Louisiana Tech	⁺ 0	0	0	0.0-0	0.0-0	0/0	1	0-0
LSU	2	2	0	0.0-0	0.0-0	0/0	0	0-0
at Georgia*	1	0	1	0.0-0	0.0-0	0/0	0	0-0
at Auburn	0	0	0	0.0-0	0.0-0	0/0	0	0-0
BYU	1	1	0	0.0-0	0.0-0	0/0	0	0-0
TOTALS	5	3	2	0.0-0	0.0-0	0/0	1	0-0



NICK FITZGERALD

QUARTERBACK 6-5 • 230 • Jr. • 2L Richmond Hill, Ga. (Richmond Hill)

7

MAXWELL AWARD WATCH LIST
MANNING AWARD WATCH LIST
DAVEY O'BRIEN AWARD WATCH LIST
JOHNNY UNITAS GOLDEN ARM AWARD WATCH LIST
MAXWELL AWARD NATIONAL PLAYER OF THE WEEK (9/19)
DAVEY O'BRIEN QUATERBACK OF THE WEEK (9/19)
MANNING AWARD "STAR OF THE WEEK" (9/18)
SEC OFFENSIVE PLAYER OF THE WEEK (9/18)
PRESEASON ALL-SEC SECOND TEAM

2017 HIGHLIGHTS:

- Recorded a total of 280 offensive yards against Charleston Southern (9/2) while was responsible for one rushing and two passing touchdowns.
- Accounted for five TDs and 235 yards of total offense against LA Tech (9/9). Tied the MSU quarterback record for 100-yard rushing games with his ninth after racking up 111 yards on the ground.
- Tallied a total of four touchdowns while racking up 268 yards against No. 11 LSU (9/16). Was the first to score multiple rushing TDs against the Tiger defense this season. His two passing TDs were also the first passing scores allowed by LSU this season.
- Racked up four touchdowns (two rushing/two passing) and a total
 of 344 offensive yards against BYU (9/14) to become the second
 player in MSU history and the first since Dak Prescott to rush for 25
 career TDs and pass for 25 career TDs.
- Tallied 103 yards rushing against the Cougars to tally his 10th career game of 100+ rushing yards to set a new MSU quarterback record.
 The previous record of nine was held by Dak Prescott.

CAREER PASSING STATS

YEAR	G/GS	CMP	ATT	TD	PCT	YDS	INT	
2015	8/0	11	14	3	.786	235	0	
2016	13/13	196	361	21	.543	2423	10	
2017	6/6	89	162	10	.549	1024	7	
TOTALC	27/10	206	E27	2.4	551	2 602	17	

CAREER RUSHING STATS

YEAR	G/GS	NO.	YDS	AVG.	TD	
2015	8/0	23	127	5.5	3	
2016	13/13	195	1375	7.1	16	
2017	6/6	69	446	6.5	7	
TOTALS	27/19	287	1948	6.8	26	

CAREER TOTAL OFFENSE

YEAR	G/GS	RUSH	PASS	TOTAL	AVG./G	
2015	8/0	127	235	362	45.4	
2016	13/13	1375	2423	3798	292.2	
2017	6/6	446	1024	1470	245.0	
TOTALS	27/19	1.948	3.682	5.630	208.5	

2017 GAME-BY-GAME

OPPONENT	CMP	ATT	INT	PCT	YDS	TD	RSH	YDS	TD
Charleston Southern*	16	29	0	.552	239	2	7	41	1
at Louisiana Tech*	12	18	1	.667	124	3	10	111	2
LSU*	15	23	0	.652	180	2	14	88	2
at Georgia*	14	29	2	.483	83	0	10	47	0
at Auburn*	13	33	2	.394	157	1	13	56	0
BYU*	19	30	2	.633	241	2	15	103	2
TOTALS	89	162	7	.549	1.024	10	69	446	7



WILLIE GAY JR.

LINEBACKER 6-2 • 230 • Fr. • HS Starkville, Miss. (Starkville)

6

2017 HIGHLIGHTS

- Made collegiate debut against Charleston Southern (9/2), recording two tackles.
- Grabbed a career-best four tackles against No. 11 Georgia (9/23).

CAREER STATS

YEAR	G/GS	TT	UT	AT	TFL-YDS	SCK-YDS	FF/FR	PBU	INT-YD
2017	6/0	10	3	7	1.0-3	0.0-0	0/0	0	0-0
TOTALS	6/0	10	3	7	1.0-3	0.0-0	0/0	0	0-0

OPPONENT	TT	UT	AT	TFL-YDS	SCK-YDS	FF/FR	PBU	INT-YD
Charleston Southern	12	1	1	1.0-3	0.0-0	0/0	0	0-0
at Louisiana Tech	1	1	0	0.0-0	0.0-0	0/0	0	0-0
LSU	0	0	0	0.0-0	0.0-0	0/0	0	0-0
at Georgia	4	1	3	0.0-0	0.0-0	0/0	0	0-0
at Auburn	3	0	3	0.0-0	0.0-0	0/0	0	0-0
BYU	0	0	0	0.0-0	0.0-0	0/0	0	0-0
TOTALS	10	3	7	1.0-3	0.0-0	0/0	0	0-0



NICK GIBSON

RUNNING BACK 5-11 • 211 • So. • 1L Birmingham, Ala. (Pinson Valley)

21



DONALD GRAY

WIDE RECEIVER 5-10 • 200 • Sr. • 2L Memphis, Tenn. (Copiah-Lincoln CC)

6

2017 HIGHLIGHTS

- Rushed for 41 yards on six attempts versus Charleston Southern (9/2), while reeling in his first-career reception.
- With 23 yards against No. 11 LSU (9/16), surpassed his career-high for a season with 79 yards rushing through the first three games of the season.
- Turned in a career-best performance with 52 yards against No. 11 Georgia (9/23), including a career-long rush of 39 yards.

CAREER RUSHING STATS

YEAR	G/GS	NO.	YDS	AVG.	TD	
2016	3/0	9	57	6.3	0	
2017	6/0	27	176	6.5	0	
TOTALS	9/0	36	233	6.5	0	

CAREER RECEIVING STATS

YEAR	G/S	NO.	YDS	AVG.	TD	
2016	3/0	0	0	0.0	0	
2017	6/0	1	4	4.0	0	
TOTALE	0/0	1	4	4.0	0	-

2017 RUSHING GAME-BY-GAME

OPPONENT	NO.	YDS	AVG.	TD
Charleston Southern	6	41	6.8	0
at Louisiana Tech	5	15	3.0	0
LSU	3	23	7.7	0
at Georgia	5	52	10.4	0
at Auburn	5	22	4.4	0
BYU	3	23	7.7	0
TOTALS	27	176	6.5	0

2017 RECEIVING GAME-BY-GAME

YEAR	NO.	YDS	AVG.	TD
Charleston Southern	1	4	4.0	0
at Louisiana Tech	0	0	0.0	0
LSU	0	0	0.0	0
at Georgia	0	0	0.0	0
at Auburn	0	0	0.0	0
BYU	0	0	0.0	0
TOTALS	1	4	4.0	0

2017 HIGHLIGHTS

- Made three receptions for 57 total yards against Charleston Southern (9/2) while also setting a career long with a 52-yard kick return.
- Reeled in a 2-yard reception against Louisiana Tech (9/9) to record his first TD of the season.
- Returned his first punts of the season against No. 11 LSU (9/16) and tallied a career-long return of 35 yards.
- Matched season high with four receptions to total 41 yards against BYU (10/14), including a 9-yard TD reception for his second score of the season.

CAREER RECEIVING STATS

YEAR	G/S	NO.	YDS	AVG.	TD	
2015	13/0	21	386	18.4	2	
2016	13/13	41	709	17.3	5	
2017	6/6	17	155	9.1	2	
TOTALS	32/19	79	1 250	15.8	Q	

CAREER KICK RETURN STATS

YEAR	G/GS	NO.	YDS	AVG.	TD	
2015	13/0	1	33	33.0	0	
2016	13/13	4	83	20.8	0	
2017	6/6	1	52	52.0	0	
TOTALS	32/19	6	168	28.0	0	

CAREER PUNT RETURN STATS

YEAR	G/GS	NO.	YDS	AVG.	TD	
2015	13/0	1	21	21.0	0	
2016	13/13	2	10	5.0	0	
2017	6/6	4	46	11.5	0	
TOTALS	32/19	7	77	11.0	0	

2017 RECEIVING GAME-BY-GAME

YEAR	NO.	YDS	AVG.	TD
Charleston Southern*	3	57	19.0	0
at Louisiana Tech*	4	19	4.8	1
LSU*	3	19	6.3	0
at Georgia* at Auburn*	2	13	6.5	0
at Auburn*	1	6	6.0	0
BYU*	4	41	10.3	1
TOTALS	17	155	9.1	2



J.T. GRAY

SAFETY 6-0 • 202 • Sr. • 3L Clarksdale, Miss. (Clarksdale)

12

2017 HIGHLIGHTS

- Tallied six tackles to lead the team against Charleston Southern (9/2), while also forcing his first-career fumble.
- Made first pass break-up of his career while racking up three tackles at Louisiana Tech (9/9).
- Recorded six tackles, including his first TFL of the year, against No. 11 LSU (9/16).
- Racked up six tackles against No. 11 Georgia (9/23) to mark the third time over the first four games he has recorded at least six tackles
- Set a season high with eight tackles at No. 13 Auburn (9/30).
- Grabbed eight tackles against BYU (10/14) to match season high.

CAREER STATS

YEAR	G/GS	TT	UT	AT	TFL-YDS	SCK-YDS	FF/FR	PBU	INT-YD
2014	6/0	9	4	5	0.0-0	0.0-0	0/0	0	0-0
2015	13/0	65	27	38	3.5-14	1.5-9	0/0	0	0-0
2016	13/10	71	36	35	8.0-14	1.0-4	0/0	0	0-0
2017	6/5	37	10	27	1.5-2	0.0-0	1/0	3	0-0
TOTALS	38/15	182	77	105	13.0-30	2.5-13	1/0	3	0-0

2017 GAME-BY-GAME

OPPONENT	TT	UT	AT	TFL-YDS	SCK-YDS	FF/FR	PBU	INT-YD
Charleston Southern*	6	3	3	0.0-0	0.0-0	1/0	0	0-0
at Louisiana Tech*	3	1	2	0.0-0	0.0-0	0/0	1	0-0
LSU*	6	1	5	1.0-1	0.0-0	0/0	1	0-0
at Georgia*	6	1	5	0.0-0	0.0-0	0/0	0	0-0
at Auburn*	8	2	6	0.5-1	0.0-0	0/0	0	0-0
BYU	8	2	6	0.0-0	0.0-0	0/0	1	0-0
TOTALS	37	10	27	1.5-2	0.0-0	0/0	3	0-0



FARROD GREEN

TIGHT END 6-3 • 246 • So. • 1L Wesson, Miss. (Wesson Attendance Center)

82

2017 HIGHLIGHTS

 Totaled a career-high 68 receiving yards against Charleston Southern (9/2) with help of a career-long reception of 62 yards.

CAREER RECEIVING STATS

YEAR	G/S	NO.	YDS	AVG.	TD	
2016	12/8	11	121	11.0	1	
2017	6/6	3	90	30.0	0	
TOTALS	19/14	14	211	15.1	1	

2017 RECEIVING GAME-BY-GAME

YEAR	NO.	YDS	AVG.	TD	
Charleston Southern*	2	68	34.0	0	
at Louisiana Tech*	0	0	0.0	0	
LSU*	1	22	22.0	0	
at Georgia*	0	0	0.0	0	
at Auburn*	0	0	0.0	0	
BYU*	0	0	0.0	0	
TOTALS	3	90	30.0	0	



GERRI Green

LINEBACKER 6-4 • 250 • Jr. • 2L Greenville, Miss. (Greenville Weston)

4

2017 HIGHLIGHTS

- Making just his second career start, recorded three tackles against Charleston Southern (9/2).
- Recorded seven tackles at Louisiana Tech (9/9), including a career-high 2.0 TFL off the first sacks of his career. Also forced two fumbles, becoming the first Bulldog since Dez Harris (9/17/2016 at LSU) to force two fumbles in a single game.
- Recovered the first fumble of the season with a second-half scoop at No. 13 Auburn (9/30).
- Totaled two tackles, including a TFL, and first pass breakup of the season against BYU (10/14).

CAREER STATS

YEAR	G/GS	TT	UT	AT	TFL-YDS	SCK-YDS	FF/FR	PBU	INT-YD
2015	13/1	49	20	29	2.5-9	0.0-0	0/0	1	2-0
2016	13/0	43	18	25	0.5-2	0.0-0	0/1	1	0-0
2017	6/6	20	7	13	4.0-17	2.0-12	2/1	1	0-0
TOTALS	32/7	112	45	67	7.0.28	2.0.12	2/2	3	2.0

OPPONENT	TT	UT	AT	TFL-YDS	SCK-YDS	FF/FR	PBU	INT-YD
Charleston Southern*	3	2	1	0.0-0	0.0-0	0/0	0	0-0
at Louisiana Tech*	7	2	5	2.0-12	2.0-12	2/0	0	0-0
LSU*	2	0	2	0.0-0	0.0-0	0/0	0	0-0
at Georgia* at Auburn*	4	1	3	0.0-0	0.0-0	0/0	0	0-0
at Auburn*	2	1	1	1.0-4	0.0-0	0/1	0	0-0
BYU*	2	1	1	1.0-1	0.0-0	0/0	1	0-0
TOTALS	20	7	13	4.0-17	2.0-12	2/1	1	0-0



HARRIS LINEBACKER 6-4 · 243 · Sr. · 3L Bessemer, Ala.

11

(McAdory)

2017 HIGHLIGHTS

- Making his frist-career start against Charleston Southern (9/2), grabbed five total tackles.
- Racked up six tackles, including four solo tackles, at Louisiana Tech (9/9), while also recording the first sack of his career.
- Turned in his first double-digit tackle performance with a career-best 12 at No. 11 Georgia (9/23) while forcing a fumble.
- Racked up seven tackles against BYU (10/14) to bring his season total to a career-high 38 in just the first six games of the season.

CAREER STATS

YEAR	G/GS	TT	UT	AT	TFL-YDS	SCK-YDS	FF/FR	PBU	INT-YD
2014	6/0	10	6	4	0.0-0	0.0-0	0/0	0	0-0
2015	7/0	9	3	6	0.0-0	0.0-0	0/0	0	0-0
2016	13/0	37	21	16	2.5-11	0.0-0	2/0	0	0-0
2017	6/6	38	11	27	2.0-3	1.0-2	1/0	0	0-0
TOTALS	32/6	94	41	53	4.5-14	1.0-2	3/0	0	0-0

2017 GAME-BY-GAME

OPPONENT	TT	UT	AT	TFL-YDS	SCK-YDS	FF/FR	PBU	INT-YD
Charleston Southern*	5	2	3	1.0-1	0.0-0	0/0	0	0-0
at Louisiana Tech*	6	4	2	1.0-2	1.0-2	0/0	0	0-0
LSU*	6	0	6	0.0-0	0.0-0	0/0	0	0-0
at Georgia*	12	1	11	0.0-0	0.0-0	1/0	0	0-0
at Auburn*	2	1	1	0.0-0	0.0-0	0/0	0	0-0
BYU*	7	3	4	0.0-0	0.0-0	0/0	0	0-0
TOTALS	38	11	27	2.0-3	1.0-2	0/0	0	0-0



GRANT HARRIS

DEFENSIVE TACKLE 6-3 • 285 • Jr. • SQ Bolton, Miss. (Clinton)

90

2017 HIGHLIGHTS

- Tied career high with two tackles at Louisiana Tech (9/9).
- Lone tackle against No. 11 LSU (9/16) brought his season total to a career-best four.
- Racked up career-tying two tackles on the road against No. 11 Georgia (9/23) and No. 13 Auburn (9/30).

CAREER STATS

YEAR	G/GS	TT	UT	AT	TFL-YDS	SCK-YDS	FF/FR	PBU	INT-YD
2015	5/0	3	0	3	0.0-0	0.0-0	0/0	0	0-0
2016	6/0	3	0	3	0.0-0	0.0-0	0/0	0	0-0
2017	6/0	9	4	5	0.0-0	0.0-0	0/0	0	0-0
TOTALS	17/0	15	4	11	0.0-0	0.0-0	0/0	0	0-0

2017 GAME-BY-GAME

OPPONENT	TT	UT	AT	TFL-YDS	SCK-YDS	FF/FR	PBU	INT-YD
Charleston Southern	1	0	1	0.0-0	0.0-0	0/0	0	0-0
at Louisiana Tech	2	1	1	0.0-0	0.0-0	0/0	0	0-0
LSU	1	0	1	0.0-0	0.0-0	0/0	0	0-0
at Georgia	2	1	1	0.0-0	0.0-0	0/0	0	0-0
at Auburn	2	2	0	0.0-0	0.0-0	0/0	0	0-0
BYU	1	0	1	0.0-0	0.0-0	0/0	0	0-0
TOTALS	9	4	5	0.0-0	0.0-0	0/0	0	0-0



KYLIN HILL

RUNNING BACK 5-11 • 212 • Fr. • HS Columbus, Miss. (Columbus)

8

2017 HIGHLIGHTS

- Made collegiate debut against Charleston Southern (9/2), racking up 62 yards on nine attempts. Carried the ball on four straight plays for a combined 35 yards to open the fourth drive of the game.
- Playing most of the second half at Louisiana Tech (9/9), rushed for 62 yards on 10 attempts while scoring his first collegiate touchdown on a 1-yard rush.
- Reeled in his career-first reception with a 10-yard catch against No. 11 Georgia (9/23) and also rushed for 21 yards on seven carries.

CAREER RUSHING STATS

YEAR	G/GS	NO.	YDS	AVG.	TD	
2017	6/0	43	234	5.4	1	
TOTALS	6/0	43	234	5.4	1	

CAREER RECEIVING STATS

YEAR	G/S	NO.	YDS	AVG.	TD	
2017	5/0	1	10	10.0	0	
TOTALS	5/0	1	10	10.0	0	

2017 RUSHING GAME-BY-GAME

OPPONENT	NO.	YDS	AVG.	TD
Charleston Southern	9	62	6.9	0
at Louisiana Tech	10	62	6.2	1
LSU	2	11	5.5	0
at Georgia	7	21	3.0	0
at Auburn	8	34	4.3	0
BYU	7	44	6.3	0
TOTALS	43	234	5.4	1

2017 RECEIVING GAME-BY-GAME

YEAR	NO.	YDS	AVG.	TD	
Charleston Southern	0	0	0.0	0	
at Louisiana Tech	0	0	0.0	0	
LSU	0	0	0.0	0	
at Georgia	1	10	10.0	0	
at Auburn	0	0	0.0	0	
BYU	0	0	0.0	0	
TOTALS	1	10	10.0	0	



BRAXTON HOYETT

DEFENSIVE LINE 6-3 • 303 • Jr. • 1L Pelham, Ala. (Pelham)

95

2017 HIGHLIGHTS

- Made first appearance of the season at Louisiana Tech (9/9).
- In his first-career start, tied career high with two tackles against No. 11 LSU (9/16), while setting a career-best mark with 1.0 TFL.
- Matched career high with two tackles at No. 13 Auburn (9/30).

CAREER STATS

YEAR	G/GS	TT	UT	AT	TFL-YDS	SCK-YDS	FF/FR	PBU	INT-YD
2015	7/0	4	0	4	0.5-2	0.0-0	0/0	0	0-0
2016	13/0	15	6	9	2.0-4	0.0-0	0/1	0	0-0
2017	5/4	6	3	3	1.0-1	0.0-0	0/0	0	0-0
TOTAIS	25/4	25	9	16	3 5-7	0.0-0	0/1	0	0-0

2017 GAME-BY-GAME

OPPONENT	TT	UT	AT	TFL-YDS	SCK-YDS	FF/FR	PBU	INT-YD		
Charleston SouthernDNP										
at Louisiana Tech	0	0	0	0.0-0	0.0-0	0/0	0	0-0		
LSU*	2	1	1	1.0-1	0.0-0	0/0	0	0-0		
at Georgia*	1	0	1	0.0-1	0.0-0	0/0	0	0-0		
at Auburn*	2	2	0	0.0-0	0.0-0	0/0	0	0-0		
BYU*	1	0	1	0.0-0	0.0-0	0/0	0	0-0		
TOTALS	6	3	3	1.0-1	0.0-0	0/0	0	0-0		



JESSE JACKSON

WIDE RECEIVER 6-2 • 210 • Jr. • 2L Petal, Miss. (Petal)

86

2017 HIGHLIGHTS

- Made just his second-career start against No. 11 LSU (9/16), reeling in one reception for eight yards.
- Recorded the first multi-reception game of his career with two for 15 yards against No. 11 Georgia (9/23).
- Turned in his second consecutive multi-reception game with two at No. 13 Auburn (9/30) for a career-high 17 yards.
- Improved his multi-reception game streak to three with two catches for six yards against BYU (10/14).

CAREER RECEIVING STATS

YEAR	G/S	NO.	YDS	AVG.	TD	
2015	12/0	0	0	0.0	0	
2016	13/1	1	7	7.0	0	
2017	6/3	9	75	8.3	0	
TOTALE	20/4	10	02	0.2	Δ.	

2017 RECEIVING GAME-BY-GAME

YEAR	NO.	YDS	AVG.	TD	
Charleston Southern	1	15	15.0	0	
at Louisiana Tech	1	14	14.0	0	
LSU*	1	8	8.0	0	
at Georgia* at Auburn*	2	15	7.5	0	
at Auburn*	2	17	8.5	0	
BYU	2	6	3.0	0	
TOTALS	9	75	8.3	0	



JUSTIN JOHNSON

TIGHT END 6-3 • 247 • Jr. • 2L Birmingham, Ala. (Hoover)

81

2017 HIGHLIGHTS

• Caught a career-high three receptions for nine yards at No. 13 Auburn (9/30), including a 5-yard TD reception. It was his first score since Sept. 5, 2015 against Southern Miss.

CAREER RECEIVING STATS

YEAR	G/S	NO.	YDS	AVG.	TD	
2015	11/0	5	41	8.2	1	
2016	13/2	5	34	6.8	0	
2017	6/0	4	14	3.5	1	
TOTALS	30/2	1.4	90	6.4	2	

2017 RECEIVING GAME-BY-GAME

YEAR	NO.	YDS	AVG.	TD	
Charleston Southern	0	0	0.0	0	
at Louisiana Tech	1	5	5.0	0	
LSU	0	0	0.0	0	
at Georgia at Auburn	0	0	0.0	0	
	3	9	3.0	1	
BYU	0	0	0.0	0	
TOTALS	4	14	3.5	1	



KENDELL JONES

DEFENSIVE LINE 6-4 • 281 • So. • SQ Pinson, Ala. (Clay-Chalkville)

92

2017 HIGHLIGHTS

• Playing in his second-career game against Charleston Southern (9/2), recorded two tackles - the firsts of his career.

CAREER STATS

YEAR	G/GS	TT	UT	ΑT	TFL-YDS	SCK-YDS	FF/FR	PBU	INT-YD	
2016	1/0	0	0	0	0.0-0	0.0-0	0/0	0	0-0	
2017	3/0	3	0	3	0.5-2	0.0-0	0/0	0	0-0	
TOTAL	S 4/0	3	0	3	0.5-2	0.0-0	0/0	0	0-0	

LSUDNP								



KOBE JONES

DEFENSIVE END 6-4 • 275 • RFr. • RS Starkville, Miss. (Starkville)

52

2017 HIGHLIGHTS

Making his collegiate debut against Charleston Southern (9/2), tied
for the team lead with six total tackles, including 2.5 tackles for loss,
while forcing a fumble. The TFL total led all SEC freshman over
Week One.

CAREER STATS

YEAR	G/GS	TT	UT	AT	TFL-YDS	SCK-YDS	FF/FR	PBU	INT-YD	
2017	6/0	15	6	9	3.5-6	0.0-0	1/0	0	0-0	
TOTALS	6/0	15	6	9	3.5-6	0.0-0	1/0	0	0-0	

2017 GAME-BY-GAME

OPPONENT	TT	UT	AT	TFL-YDS	SCK-YDS	FF/FR	PBU	INT-YD
Charleston Southern	6	3	3	2.5-5	0.0-0	1/0	0	0-0
at Louisiana Tech	2	1	1	0.0-0	0.0-0	0/0	0	0-0
LSU	0	0	0	0.0-0	0.0-0	0/0	0	0-0
at Georgia	3	0	3	0.0-0	0.0-0	0/0	0	0-0
at Auburn	3	2	1	1.0-1	0.0-0	0/0	0	0-0
BYU	1	0	1	0.0-0	0.0-0	0/0	0	0-0
TOTALS	15	6	9	3.5-6	0.0-0	1/0	0	0-0



TRAVER JUNG

LINEBACKER 6-4 • 226 • Sr. • 1L Greenville, Miss. (Holmes)

3

2017 HIGHLIGHTS

• Returned from injury and recorded a tackle against BYU (10/14).

CAREER STATS

YEAR	G/GS	TT	UT	AT	TFL-YDS	SCK-YDS	FF/FR	PBU	INT-YD
2016	13/2	25	18	7	3.0-8	2.5-5	1/1	5	0-0
2017	4/0	6	2	4	1.0-2	0.0-0	0/0	0	0-0
TOTALS	17/2	31	20	11	4.0-10	2.5-5	1/1	5	0-0

2017 GAME-BY-GAME

OPPONENT	TT	UT	AT	TFL-YDS	SCK-YDS	FF/FR	PBU	INT-YD
Charleston Southern	3	2	1	1.0-2	0.0-0	0/0	0	0-0
at Louisiana Tech	1	0	1	0.0-0	0.0-0	0/0	0	0-0
LSU	1	0	1	0.0-0	0.0-0	0/0	0	0-0
at Georgia				DNP				
at Auburn				DNP				
BYU	1	0	1	0.0-0	0.0-0	0/0	0	0-0
TOTALS	6	2	4	1.0-2	0.0-0	0/0	0	0-0



DONTAVIAN LEE

RUNNING BACK
6-1 • 235 • Jr. • 2L
Hattiesburg, Miss.
(Forrest County Agricultural)

28

2017 HIGHLIGHTS

 Scored first collegiate touchdown on a 1-yard rush against Charleston Southern (9/2).

CAREER RUSHING STATS

YEAR	G/GS	NO.	YDS	AVG.	TD	
2015	10/0	22	137	6.2	0	
2016	13/0	7	27	3.9	0	
2017	6/0	11	45	4.1	1	
TOTALS	29/0	40	200	5.2	1	

2017 RUSHING GAME-BY-GAME

OPPONENT	NO.	YDS	AVG.	TD
Charleston Southern	2	4	2.0	1
at Louisiana Tech	2	15	7.5	0
LSU	3	7	2.3	0
at Georgia	1	7	7.0	0
at Auburn	0	0	0.0	0
BYU	3	12	4.0	0
TOTALS	11	45	41	1



LEO LEWIS

LINEBACKER 6-2 • 235 • So. • 1L Brookhaven, Miss. (Brookhaven)

10

2017 HIGHLIGHTS

 Recorded a season-best eight tackles against No. 11 LSU (9/16), while forcing his first career fumble.

CAREER STATS

YEAR	G/GS	TT	UT	AT	TFL-YDS	SCK-YDS	FF/FR	PBU	INT-YD	
2016	13/13	79	35	44	4.5-9	1.0-2	0/0	1	0-0	
2017	6/5	21	4	17	0.5-6	0.5-6	1/0	1	0-0	
TOTALS	19/18	100	39	61	5.0-15	1.5-8	1/0	2	0-0	

OPPONENT	TT	UT	AT	TFL-YDS	SCK-YDS	FF/FR	PBU	INT-YD
Charleston Southern'	⁺ 1	0	1	0.0-0	0.0-0	0/0	0	0-0
at Louisiana Tech	3	1	2	0.5-6	0.5-6	0/0	0	0-0
LSU*	8	1	7	0.0-0	0.0-0	1/0	1	0-0
at Georgia*	3	0	3	0.0-0	0.0-0	0/0	0	0-0
at Auburn*	3	1	2	0.0-0	0.0-0	0/0	0	0-0
BYU*	3	1	2	0.0-0	0.0-0	0/0	0	0-0
TOTALS	21	4	17	0.5.6	0 5 6	1/0	1	0.0



MARK MCLAURIN

SAFETY 6-2 • 215 • Jr. • 2L Collins, Miss. (Collins)

41

2017 HIGHLIGHTS

- Tied career-high with 10 tackles at LA Tech (9/9) while also reeling in the first MSU interception of the season, which he returned for a career-long 32 yards.
- Led the team with nine tackles against No. 11 LSU (9/16).
- Recorded three tackles, including his first TFL of the season, at No. 13 Auburn (9/30).

CAREER STATS

YEAR	G/GS	TT	UT	AT	TFL-YDS	SCK-YDS	FF/FR	PBU	INT-YD
2015	12/0	20	10	10	0.0-0	0.0-0	0/0	3	0-0
2016	13/6	51	28	23	2.0-5	1.0-4	0/2	5	2-27
2017	6/6	31	13	18	0.5-0	0.0-0	0/0	2	1-32
TOTALS	31/12	102	51	51	2.5-5	1.0-4	0/2	10	3-59

2017 GAME-BY-GAME

OPPONENT	TT	UT	AT	TFL-YDS	SCK-YDS	FF/FR	PBU	INT-YD
Charleston Southern*	0	0	0	0.0-0	0.0-0	0/0	1	0-0
at Louisiana Tech*	10	6	4	0.0-0	0.0-0	0/0	1	1-32
LSU*	9	4	5	0.0-0	0.0-0	0/0	0	0-0
at Georgia*	6	2	4	0.0-0	0.0-0	0/0	0	0-0
at Auburn*	3	1	2	0.5-0	0.0-0	0/0	0	0-0
BYU*	3	0	3	0.0-0	0.0-0	0/0	0	0-0
TOTALS	31	13	18	0.5-0	0.0-0	0/0	2	1-32



KEITH MIXON

WIDE RECEIVER 5-8 • 187 • So. • 1L Birmingham, Ala. (Shades Valley School)

23

2017 HIGHLIGHTS

- In just his second career start, made a 15-yard reception against Charleston Southern (9/2).
- Saw first special teams action of the season at Louisiana Tech (9/9) with three kick returns to rack up a total of 42 return yards.
- Reeled in a career-high six receptions for a career-best 97 yards against No. 11 LSU (9/16).
- Tallied his first rush of the season for 11 yards at No. 11 Georgia (9/23) while also reeling in three catches for 12 yards.
- Lone reception against No. 13 Auburn (9/30) was a career long of 45 yards.
- Tallied season-long kick return of 25 yards against BYU (10/14) while also recording five catches for 69 yards.

CAREER RECEIVING STATS

YEAR	G/GS	NO.	YDS	AVG.	TD	
2016	13/1	19	228	12.0	2	
2017	6/6	16	238	14.9	1	
TOTALS	19/7	35	466	13.3	3	

CAREER RUSHING STATS

YEAR	G/GS	NO.	YDS	AVG.	TD	
2016	13/1	25	106	4.2	0	
2017	6/6	2	13	6.5	0	
TOTALS	19/7	27	119	4.4	0	

CAREER KICK RETURN STATS

YEAR	G/GS	NO.	YDS	AVG.	TD	
2016	13/1	11	277	25.2	0	
2017	6/6	5	89	17.8	0	
TOTALS	19/7	16	366	22.9	0	

2017 RECEIVING GAME-BY-GAME

OPPONENT	NO.	YDS	AVG.	TD
Charleston Southern	*1	15	15.0	0
at Louisiana Tech*	0	0	0.0	0
LSU*	6	97	16.2	1
at Georgia*	3	12	4.0	0
at Auburn*	1	45	45.0	0
BYU*	5	69	13.8	0
TOTALS	16	238	14.9	1

2017 RUSHING GAME-BY-GAME

OPPONENT	NO.	YDS	AVG.	TD
Charleston Southern	*0	0	0.0	0
at Louisiana Tech*	0	0	0.0	0
LSU*	0	0	0.0	0
at Georgia*	1	11	11.0	0
at Auburn*	1	2	2.0	0
BYU*	0	0	0.0	0
TOTALS	2	13	6.5	0

2017 KICK RETURN GAME-BY-GAME

OPPONENT	NO.	YDS	AVG.	TD
Charleston Southern	* 0	0	0.0	0
at Louisiana Tech*	3	42	14.0	0
LSU*	0	0	0.0	0
at Georgia*	0	0	0,0	0
at Auburn*	1	22	22.0	0
BYU*	1	25	25.0	0
TOTALS	5	89	17.8	0



C.J. MORGAN

SAFETY 6-0 • 202 • Fr. • RS Bossier City, La. (Parkway)

29

2017 HIGHLIGHTS

- Made collegiate debut against Charleston Southern (9/2), recording two tackles
- Racked up a career-high three tackles at La Tech (9/9).

CAREER STATS

YEAR	G/GS	TT	UT	AT	TFL-YDS	SCK-YDS	FF/FR	PBU	INT-YD	
2017	6/0	5	4	1	0.0-0	0.0-0	0/0	0	0-0	
TOTALS	6/0	5	4	1	0.0-0	0.0-0	0/0	0	0-0	Ξ

2017 GAME-BY-GAME

OPPONENT	TT	UT	AT	TFL-YDS	SCK-YDS	FF/FR	PBU	INT-YD
Charleston Southern	2	1	1	0.0-0	0.0-0	0/0	0	0-0
at Louisiana Tech	3	3	0	0.0-0	0.0-0	0/0	0	0-0
LSU	0	0	0	0.0-0	0.0-0	0/0	0	0-0
at Georgia	0	0	0	0.0-0	0.0-0	0/0	0	0-0
at Auburn	0	0	0	0.0-0	0.0-0	0/0	0	0-0
BYU	0	0	0	0.0-0	0.0-0	0/0	0	0-0
TOTALS	5	4	1	0.0-0	0.0-0	0/0	0	0-0



ALEC MURPHY

RUNNING BACK 6-0 • 230 • So. • SQ Nixa, Mo. (Nixa)

26

2017 HIGHLIGHTS

• Racked up the first rushing yardage of his career with nine off two attempts against Charleston Southern (9/2).

CAREER RUSHING STATS

YEAR	G/GS	NO.	YDS	AVG.	TD	
2016	4/0	0	0	0.0	0	
2017	5/0	2	9	4.5	0	
TOTALS	9/0	2.	9	4.5	0	

2017 RUSHING GAME-BY-GAME

OPPONENT	NO.	YDS	AVG.	TD
Charleston Southern	2	9	4.5	0
at Louisiana Tech	0	0	0.0	0
LSU		DNP		
at Georgia	0	0	0.0	0
at Auburn	0	0	0.0	0
BYU	0	0	0.0	0
TOTALS	2	9	4.5	0



GABE MYLES

WIDE RECEIVER 6-0 • 195 • Sr. • 3L Starkville, Miss. (Starkville)

5

WUERFFEL AWARD WATCH LIST

2017 HIGHLIGHTS

- Against Charleston Southern (9/2), caught first touchdown reception since Sept. 9, 2015 against Auburn.
- Lone catch at Louisiana Tech (9/9) was a 21-yard TD reception, marking the first time since 2015 (Northwestern State [9/19] and Auburn [9/26]) that Myles has scored in back-to-back games.
- Missed LSU, Georgia and Auburn games due to a foot injury.
- Returned from injury against BYU (10/14) to record one catch for 20 yards.

CAREER RECEIVING STATS

YEAR	G/S	NO.	YDS	AVG.	TD	
2014	13/3	22	178	8.1	0	
2015	10/0	12	175	14.6	2	
2016	13/4	8	63	7.9	0	
2017	3/3	5	60	12.0	2	
TOTALS	39/10	47	476	10.1	4	

CAREER PUNT RETURN STATS

YEAR	G/GS	NO.	YDS	AVG.	TD	
2014	13/3	0	0	0.0	0	
2015	10/0	0	0	0.0	0	
2016	13/4	0	0	0.0	0	
2017	3/3	5	18	3.6	0	
TOTALS	39/10	5	18	3.6	0	

2017 RECEIVING GAME-BY-GAME

YEAR	NO.	YDS	AVG.	TD
Charleston Southern*	3	19	6.3	1
at Louisiana Tech*	1	21	21.0	1
LSU		DNP		
at Georgia		DNP		
at Auburn		DNP		
BYU	1	20	20.0	0
TOTALS	5	60	12.0	2.

#HAILSTATE



JAMAL PETERS

CORNERBACK 6-2 • 218 • Jr. • 2L Bassfield, Miss. (Bassfield)

2

2017 HIGHLIGHTS

- Set a season-high with three tackles against No. 11 LSU (9/16).
- Matched season-high with three tackles and recovered his career-first fumble against No. 11 Georgia (9/23).

CAREER STATS

YEAR	G/GS	TT	UT	AT	TFL-YDS	SCK-YDS	FF/FR	PBU	INT-YD
2015	12/2	25	12	13	1.5-7	1.0-5	0/0	2	0-0
2016	12/2	18	12	6	1.0-2	0-0	2/0	2	2-0
2017	6/0	11	4	7	0.0-0	0.0-0	0/1	0	0-0
TOTALS	30/4	34	28	26	2 5-9	1.0-5	2/1	4	2-0

2017 GAME-BY-GAME

OPPONENT	TT	UT	AT	TFL-YDS	SCK-YDS	FF/FR	PBU	INT-YD
Charleston Southern	1	1	0	0.0-0	0.0-0	0/0	0	0-0
at Louisiana Tech	1	0	1	0.0-0	0.0-0	0/0	0	0-0
LSU	3	0	3	0.0-0	0.0-0	0/0	0	0-0
at Georgia	3	1	2	0.0-0	0.0-0	0/1	0	0-0
at Auburn	2	2	0	0.0-0	0.0-0	0/0	0	0-0
BYU	1	0	1	0.0-0	0.0-0	0/0	0	0-0
TOTALS	11	4	7	0.0-0	0.0-0	0/1	0	0-0



JOSIAH PHILLIPS

LINEBACKER 6-4 • 241 • Jr. • SQ Starkville, Miss. (Home School)

45

2017 HIGHLIGHTS

• Recorded a tackle against Charleston Southern (9/2).

CAREER STATS

YEAR	G/GS	TT	UT	AT	TFL-YDS	SCK-YDS	FF/FR	PBU	INT-YD
2015	1/0	1	0	1	0.0-0	0.0-0	0/0	0	0-0
2016	13/0	2	1	1	0.0-0	0.0-0	0/0	0	0-0
2017	6/0	1	0	1	0.0-0	0.0-0	0/0	0	0-0
TOTALS	20/0	4	1	3	0.0-0	0.0-0	0/0	0	0-0

2017 GAME-BY-GAME

OPPONENT	TT	UT	AT	TFL-YDS	SCK-YDS	FF/FR	PBU	INT-YD
Charleston Southern	1	0	1	0.0-0	0.0-0	0/0	0	0-0
at Louisiana Tech	0	0	0	0.0-0	0,0-0	0/0	0	0-0
LSU	0	0	0	0.0-0	0.0-0	0/0	0	0-0
at Georgia	0	0	0	0.0-0	0.0-0	0/0	0	0-0
at Auburn	0	0	0	0.0-0	0.0-0	0/0	0	0-0
BYU	0	0	0	0.0-0	0.0-0	0/0	0	0-0
TOTALS	1	0	1	0.0-0	0.0-0	0/0	0	0-0



CHRIS RAYFORD

CORNERBACK 6-0 • 202 • Jr. • 2L Byhalia, Miss. (Byhalia)

24

2017 HIGHLIGHTS

- Made first start of the season against No. 11 LSU (9/16).
- Turned in first multi-tackle performance of the season at No. 13 Auburn (9/30), while recording the first TFL of his career.

CAREER STATS

YEAR	G/GS	TT	UT	AT	TFL-YDS	SCK-YDS	FF/FR	PBU	INT-YD
2015	13/0	5	3	2	0.0-0	0.0-0	0/0	0	0-0
2016	13/3	23	16	7	0.0-0	0.0-0	0/0	0	0-0
2017	6/3	5	3	2	1.0-2	0.0-0	0/0	0	0-0
TOTALS	31/6	33	22	11	1.0-2	0.0-0	0/0	0	0-0

2017 GAME-BY-GAME

OPPONENT	TT	UT	AT	TFL-YDS	SCK-YDS	FF/FR	PBU	INT-YD
Charleston Souther	n 0	0	0	0.0-0	0.0-0	0/0	0	0-0
at Louisiana Tech	1 1	0	1	0.0-0	0.0-0	0/0	0	0-0
LSU*	0	0	0	0.0-0	0.0-0	0/0	0	0-0
at Georgia	1	1	0	0.0-0	0.0-0	0/0	0	0-0
at Auburn*	2	2	0	1.0-2	0.0-0	0/0	0	0-0
BYU*	1	0	1	0.0-0	0.0-0	0/0	0	0-0
TOTALS	5	3	2	1.0-2	0.0-0	0/0	0	0-0



KODY SCHEXNAYDER

PUNTER 5-10 • 203 • So. • 1L River Ridge, La. (John Curtis)

27

2017 HIGHLIGHTS

- Serves as the back-up punter.
- Booted a 28-yard punt against Charleston Southern (9/2).

CAREER PUNTING STATS

YEAR	G	NO.	YARDS	LG	AVG	I20	50+	
2016	4	18	665	52	36.9	4	2	
2017	1	1	28	28	28.0	0	0	
TOTALC	=	10	602	E2	26 5	4	2	



JEFFERY SIMMONS

DEFENSIVE TACKLE 6-4 • 301 • So. • 1L Macon, Miss. (Noxubee)

94

BEDNARIK AWARD WATCH LIST SEC DEFENSIVE LINEMAN OF THE WEEK (9/11) SEC DEFENSIVE LINEMAN OF THE WEEK (9/18)

2017 HIGHLIGHTS

- Tallied five tackles, including his first career sack, in start against Charleston Southern (9/2).
- Scored two TDs at LA Tech (9/9) to become the first defensive player to record two scores in a game since Johnathan Banks against Florida (10/24/09). Simmons scored more touchdowns than three SEC teams over Week 2.
- Made two blocks on special teams in the first quarter against LA
 Tech on a PAT and punt attempt. Simmons recovered the punt
 block in the endzone for his first score, marking the first block punt
 returned or recovered for a TD ny MSU since Sept. 12, 2009 at Auburn. He entered Week 3 with a nation-leading two blocks.
- Also recovered a fumble against LA Tech and returned it 90 yards for a score. It was the longest fumble-recovery TD for MSU since Josh Morgan had a 97-yard score against BYU on Sept. 14, 2000.
- Collected a career-best seven tackles against No. 11 LSU (9/16), including a career-high 1.5 sacks for a loss of six yards.
- Totaled six tackles at No. 13 Auburn, including 1.5 TFL, while also forcing the first fumble of his career with help of a first-half sack.
- Gathered four tackled against BYU (10/14) and forced his second fumble of the season. The forced fumble came after a BYU interception to the MSU 29 as State led just by 7-0 midway through the second quarter.

CAREER STATS

YEAR	G/GS	TT	UT	AT	TFL-YDS	SCK-YDS	FF/FR	PBU	INT-YD
2016	12/3	40	13	27	3.5-8	0.0-0	2/0	2	0-0
2017	6/6	31	11	20	4.0-27	3.5-26	2/1	0	0-0
TOTALS	18/9	71	24	47	7.5-35	3.5-26	4/1	2	0-0

2017 GAME-BY-GAME

OPPONENT	TT	UT	AT	TFL-YDS	SCK-YDS	FF/FR	PBU	INT-YD
Charleston Southern*	5	2	3	1.0-7	1.0-7	0/0	0	0-0
Louisiana Tech*	5	3	2	0.0-0	0.0-0	0/1	0	0-0
LSU*	7	1	6	1.5-6	1.5-6	0/0	0	0-0
at Georgia*	4	1	3	0.0-0	0.0-0	0/0	0	0-0
at Auburn*	6	3	3	1.5-14	1.0-13	1/0	0	0-0
BYU*	4	1	3	0.0-0	0.0-0	1/0	0	0-0
TOTALS	31	11	20	4.0-27	3.5-26	2/1	0	0-0



MAURICE SMITHERMAN

CORNERBACK 5-10 • 190 • So. • 1L Adamsville, Ala. (Minor)

31

2017 HIGHLIGHTS

- Tied his career high with a lone tackle against Charleston Southern (9/2).
- Match his career high on the road at No. 13 Auburn (9/30) with a solo tackle.
- For the second consecutive week, matched career high with a solo tackle against BYU (10/14).

CAREER STATS

YEAR	G/GS	TT	UT	AT	TFL-YDS	SCK-YDS	FF/FR	PBU	INT-YD
2016	10/0	5	4	1	0.0-0	0.0-0	0/0	0	1-29
2017	6/0	3	2	1	0.0-0	0.0-0	0/0	0	0-0
TOTAL	S 16/0	8	6	2.	0.0-0	0.0-0	0/0	0	1-29

2017 GAME-BY-GAME

OPPONENT	TT	UT	AT	TFL-YDS	SCK-YDS	FF/FR	PBU	INT-YD
Charleston Southern	1	0	1	0.0-0	0.0-0	0/0	0	0-0
at Louisiana Tech	0	0	0	0.0-0	0.0-0	0/0	0	0-0
LSU	0	0	0	0.0-0	0.0-0	0/0	0	0-0
at Georgia	0	0	0	0.0-0	0.0-0	0/0	0	0-0
at Auburn	1	1	0	0.0-0	0.0-0	0/0	0	0-0
BYU	1	1	0	0.0-0	0.0-0	0/0	0	0-0
TOTALS	3	2	1	0.0-0	0.0-0	0/0	0	0-0



MARQUISS SPENCER

DEFENSIVE END 6-4 • 271 • So. • 1L Greenwood, Miss. (Greenwood)

42


2017 HIGHLIGHTS

- Recorded two tackles, including his first sack of the season against No. 11 LSU (9/16).
- Tallied two tackles including one for a 2-yard loss at No. 11 Georgia (9/23).
- Recorded a tackle and his first fumble recovery of the season against BYU (10/14). It was his first fumble recovery since Oct. 22, 2016 against Kentucky.

CAREER STATS

YEAR	G/GS	TT	UT	AT	TFL-YDS	SCK-YDS	FF/FR	PBU	INT-YD
2016	12/0	17	9	8	3.0-12	1.0-9	0/1	1	0-0
2017	6/0	9	3	6	1.5-4	0.5-2	0/1	0	0-0
TOTALS	18/0	26	12	14	4.5-16	1.5-11	0/2	1	0-0

OPPONENT	TT	UT	AT	TFL-YDS	SCK-YDS	FF/FR	PBU	INT-YD
Charleston Southern	2	0	2	0.0-0	0.0-0	0/0	0	0-0
at Louisiana Tech	1	1	0	0.0-0	0.0-0	0/0	0	0-0
LSU	2	0	2	0.5-2	0.5-2	0/0	0	0-0
at Georgia	2	2	0	1-0-2	0.0-0	0/0	0	0-0
at Auburn	1	0	1	0.0-0	0.0-0	0/0	0	0-0
BYU	1	0	1	0.0-0	0.0-0	0/1	0	0-0
TOTAL	9	3	5	1.5-4	0.5-2	0/1	0	0-0



MONTEZ SWEAT

LINEBACKER 6-6 • 241 • Jr. • JC Stone Mountain, Ga. (Copiah-Lincoln)



2017 HIGHLIGHTS

- Made MSU debut in start against Charleston Southern (9/2), recording three tackles.
- Tallied three tackles at LA Tech (9/9), including his first-career tackle for loss.
- Racked up three tackles, including the first sack of his career, at No. 13 Auburn (9/30), while also recovering his first fumble as a Bulldog.
- Grabbed a career-high five tackles against BYU (10/14), including his second sack of the season.

CAREER STATS

YEAR	G/GS	TT	UT	AT	TFL-YDS	SCK-YDS	FF/FR	PBU	INT-YD	
2017	6/6	18	7	11	3.5-14	2.0-11	0/1	0	0-0	
TOTALS	6/6	18	7	11	3 5-14	2.0-11	0/1	0	0-0	

2017 GAME-BY-GAME

OPPONENT	TT	UT	AT	TFL-YDS	SCK-YDS	FF/FR	PBU	INT-YD
Charleston Southern'	3	0	3	0.0-0	0.0-0	0/0	0	0-0
at Louisiana Tech*	3	2	1	1.0-1	0.0-0	0/0	0	0-0
LSU*	1	0	1	0.0-0	0.0-0	0/0	0	0-0
at Georgia*	3	3	0	0.5-2	0.0-0	0/0	0	0-0
at Auburn*	3	2	1	1.0-7	1.0-7	0/1	0	0-0
BYU*	5	3	2	1.0-4	1.0-4	0/0	0	0-0
TOTALS	18	7	11	3.5-14	2.0-11	0/1	0	0-0



CORY THOMAS

DEFENSIVE TACKLE 6-5 • 303 • Jr. • 2L Bessemer, Ala. (McAdory)

34

2017 HIGHLIGHTS

• Grabbed a career-high four tackles against Charleston Southern (9/2).

CAREER STATS

YEAR	G/GS	TT	UT	AT	TFL-YDS	SCK-YDS	FF/FR	PBU	INT-YD
2015	8/0	3	1	2	1.0-4	0.0-0	0/0	0	1-12
2016	13/4	24	6	18	4.5-14	0.0-0	0/0	1	0-0
2017	2/2	4	2	2	0.0-0	0.0-0	1/0	0	0-0
TOTAL	\$ 23/6	31	9	22	5 5-18	0.0-0	1/0	1	1-12

2017 GAME-BY-GAME

OPPONENT TT	UT	AT	TFL-YDS	SCK-YDS	FF/FR	PBU	INT-YD
Charleston Southern* 4	2	2	0.0-0	0.0-0	1/0	0	0-0
at Louisiana Tech* 0	0	0	0.0-0	0.0-0	0/0	0	0-0
LSU			DNP				
at Georgia			DNP				
at Auburn			DNP				
BYU			DNP				
TOTALS 4	2	2	2.0-0	0.0-0	1/0	0	0-0



DEDDRICK THOMAS

WIDE RECEIVER 5-9 • 187 • So. • 1L Memphis, Tenn. (Memphis Central)

18

2017 HIGHLIGHTS

- Caught two passes for 34 yards and a touchdown against Charleston Southern (9/2).
- Reeled in a career-best three receptions for 20 yards at LA Tech (9/9), while recording a career-long rush of seven yards.
- Scored second TD of the season on a 20-yard TD reception against No. 11 LSU (9/16).
- Set a career-high with 41 yards on two catches against No. 11 Georgia (9/23).

CAREER RECEIVING STATS

YEAR	G/GS	NO.	YDS	AVG.	TD	
2016	10/0	5	44	8.8	1	
2017	6/0	10	137	13.7	2	
TOTALS	16/0	15	181	12.1	3	

CAREER RUSHING STATS

YEAR	G/GS	NO.	YDS	AVG.	TD	
2016	10/0	0	0	0.0	0	
2017	6/0	2	8	4.0	0	
TOTALS	16/0	2	8	4.0	0	

2017 RECEIVING GAME-BY-GAME

OPPONENT	NO.	YDS	AVG.	TD
Charleston Southern	2	34	17.0	1
at Louisiana Tech	3	20	6.7	0
LSU	1	20	20.0	1
at Georgia	2	41	20.4	0
at Auburn	0	0	0.0	0
BYU	2	22	11.0	0
TOTALS	10	137	13.7	2.

2017 RUSHING GAME-BY-GAME

OPPONENT	NO.	YDS	AVG.	TD
Charleston Southern	1	1	1.0	0
at Louisiana Tech	1	7	7.0	0
LSU	0	0	0.0	0
at Georgia	0	0	0.0	0
at Auburn	0	0	0.0	0
BYU	0	0	0.0	0
TOTALS	2	8	4.0	0



JORDAN THOMAS

TIGHT END 6-5 • 280 • Sr. • 1L Sumrall, Miss. (East Central)

83

2017 HIGHLIGHTS

- Had a career-best 18 yards receiving on two catches against Charleston Southern (9/2).
- Shattered career receiving yards for the second consecutive week with 25 on two receptions at LA Tech (9/9), including a career-long catch of 17 yards. Reeled in a 1-yard TD reception his first since Sept. 9, 2016 versus South Carolina.

CAREER RECEIVING STATS

YEAR	G/GS	NO.	YDS	AVG.	TD	
2016	12/0	9	48	5.3	1	
2017	6/0	8	67	8.4	1	
TOTALS	20/0	17	115	6.8	2	

2017 RECEIVING GAME-BY-GAME

OPPONENT	NO.	YDS	AVG.	TD
Charleston Southern	2	18	9.0	0
at Louisiana Tech	2	25	12.5	1
LSU	2	13	6.5	0
at Georgia	0	0	0.0	0
at Auburn	1	5	5.0	0
BYU	1	6	6.0	0
TOTALS	8	67	8.4	1



ERROLL THOMPSON

LINEBACKER 6-1 • 250• Fr. • RS Florence, Ala. (Florence)

40

2017 HIGHLIGHTS

- Racked up three tackles in MSU debut against Charleston Southern (9/2).
- Tallied a career-high six tackles at No. 11 Georgia (9/23).

CAREER STATS

YEAR	G/GS	TT	UT	AT	TFL-YDS	SCK-YDS	FF/FR	PBU	INT-YD
2017	6/0	15	4	11	0.0-0	0.0-0	0/0	0	0-0
TOTALS	6/0	15	4	11	0.0-0	0.0-0	0/0	0	0-0

2017 GAME-BY-GAME

OPPONENT	TT	UT	AT	TFL-YDS	SCK-YDS	FF/FR	PBU	INT-YD
Charleston Southern	3	0	3	0.0-0	0.0-0	0/0	0	0-0
Louisiana Tech	3	2	1	0.0-0	0.0-0	0/0	0	0-0
LSU	0	0	0	0.0-0	0.0-0	0/0	0	0-0
at Georgia	6	1	5	0.0-0	0.0-0	0/0	0	0-0
at Auburn	0	0	0	0.0-0	0.0-0	0/0	0	0-0
BYU	3	1	2	0.0-0	0.0-0	0/0	0	0-0
TOTALS	15	4	11	0.0-0	0.0-0	0/0	0	0-0



KEYTAON THOMPSON

QUARTERBACK 6-4 • 222 • Fr. • HS New Orleans, La. (Landry-Walker)

10

2017 HIGHLIGHTS

- Went 4-of-7 for 35 yards and a touchdown in collegiate debut against Charleston Southern (9/2), playing most of the second half. Rushed for 36 yards on six attempts, including a long of 16.
- Saw action in the fourth quarter at Louisiana Tech (9/9), racking up 19 yards of total offense.

CAREER PASSING STATS

YEAR	G/GS	CMP	ATT	TD	PCT	YDS	INT	
2017	6/0	7	18	1	.389	62	0	
TOTALS	6/0	7	18	1	.389	62	0	

CAREER RUSHING STATS

YEAR	G/GS	NO.	YDS	AVG.	TD		
2017	6/0	17	112	6.6	0		
TOTALS	6/0	17	112	6.6	0		

OPPONENT	CMP	ATT	INT	PCT	YDS	TD	RSH	YDS	TD
Charleston Southern	4	7	0	.571	35	1	6	36	0
at Louisiana Tech	1	2	0	.500	8	0	2	11	0
LSU	0	0	0	.000	0	0	1	12	0
at Georgia	1	4	0	.250	20	0	2	15	0
at Auburn	0	4	0	.000	0	0	4	28	0
BYU	1	1	0	1.000	-1	0	2	10	0
TOTALS	7	18	0	.389	62	1	17	112	0



REGGIE

WIDE RECEIVER 6-4 • 204 • RFr. • RS Mobile, Ala. (Blount)

20

2017 HIGHLIGHTS

- Reeled in three receptions for 24 yards in career debut against Charleston Southern (9/2).
- Saw special teams action at LA Tech (9/9) with the first kick return
 of his career.
- Turned in second multi-reception game of his career at No. 13 Auburn (9/30), picking up 12 yards on two catches.

CAREER RECEIVING STATS

YEAR	G/GS	NO.	YDS	AVG.	TD	
2017	6/0	5	36	7.2	0	
TOTALS	6/0	5	36	7.2	0	

CAREER KICK RETURN STATS

YEAR	G/GS	NO.	YDS	AVG.	TD	
2017	6/0	1	2	2.0	0	
TOTALS	6/0	1	2	2.0	0	

2017 RECEIVING GAME-BY-GAME

OPPONENT	NO.	YDS	AVG.	TD
Charleston Southern	3	24	8.0	0
at Louisiana Tech	0	0	0.0	0
LSU	0	0	0.0	0
at Georgia	0	0	0.0	0
at Auburn	2	12	6.0	0
BYU	0	0	0.0	0
TOTALS	5	36	7.2	0



TIM WASHINGTON

LINEBACKER 6-3 • 225• So. • 1L Yazoo City, Miss. (Yazoo City)

50

2017 HIGHLIGHTS

- Recorded first career tackle in season opener against Charleston Southern (9/2).
- Set career high with three tackles at LA Tech (9/9).

CAREER STATS

YEAR	G/GS	TT	UT	AT	TFL-YDS	SCK-YDS	FF/FR	PBU	INT-YD
2016	12/0	0	0	0	0.0-0	0.0-0	0/0	0	0-0
2017	6/0	7	1	6	0.0-0	0.0-0	0/0	0	0-0
TOTALS	18/0	7	1	6	0.0-0	0.0-0	0/0	0	0-0

2017 GAME-BY-GAME

OPPONENT	TT	UT	AT	TFL-YDS	SCK-YDS	FF/FR	PBU	INT-YD
Charleston Southern	1	0	1	0.0-0	0.0-0	0/0	0	0-0
at Louisiana Tech	3	1	2	0.0-0	0.0-0	0/0	0	0-0
LSU	2	0	2	0.0-0	0.0-0	0/0	0	0-0
at Georgia	0	0	0	0.0-0	0.0-0	0/0	0	0-0
at Auburn	0	0	0	0.0-0	0.0-0	0/0	0	0-0
BYU	1	0	1	0.0-0	0.0-0	0/0	0	0-0
TOTALS	7	1	6	0.0-0	0.0-0	0/0	0	0-0



AERIS WILLIAMS

RUNNING BACK 6-1 • 217 • Jr. • 2L West Point, Miss. (West Point)

22

DOAK WALKER AWARD WATCH LIST

2017 HIGHLIGHTS

- Racked up 83 yards and a touchdown on the ground against Charleston Southern (9/2) to push his career rushing yards over 1,000 yards.
- Turned in the third 100-yard rushing game of his career after gaining 107 yards on nine touches at LA Tech (9/9). Also set a career-high with 28 receiving yards in Ruston on his first reception of the season. The catch was also a career long for Williams.
- Tallied his fourth-career 100-yard outing against No. 11 LSU (9/16) with a season-high 146 yards on 23 carries to become the first 100-yard rusher allowed by LSU's defense since Texas A&M's Keith Ford on Nov. 24, 2016.
- The first MSU running back to record back-to-back, 100-yard rushing performances for MSU since Josh Robinson against LSU and Texas A&M in 2014.
- Rushed for 114 yards and a touchdown on 23 carries for his fifth-career, 100-yard rushing game and his third of the season to become
 the first MSU running back since Josh Robison tallied four over the
 2014 season.

CAREER RUSHING STATS

YEAR	G/GS	NO.	YDS	AVG.	TD	
2015	13/0	40	206	5.2	3	
2016	13/3	137	720	5.3	4	
2017	6/6	97	523	5.4	2	
TOTALS	31/8	274	1,449	5.3	9	

CAREER RECEIVING STATS

YEAR	G/GS	NO.	YDS	AVG.	TD	
2015	13/0	6	18	3.0	0	
2016	13/3	7	45	6.4	0	
2017	6/6	11	77	7.0	0	
TOTALS	31/8	24	140	5.8	0	

2017 RUSHING GAME-BY-GAME

OPPONENT	NO.	YDS	AVG.	TD	
Charleston Southe	rn* 16	83	5.2	1	
at Louisiana Tec	h* 9	107	11.9	0	
LSU*	23	146	6.3	0	
at Georgia*	11	24	2.2	0	
at Auburn*	15	49	3.3	0	
BYU*	23	114	5.0	1	
TOTALS	97	523	5.4	2.	

2017 RECEIVING GAME-BY-GAME

OPPONENT	NO.	YDS	AVG.	TD
Charleston South	ern* 0	0	0.0	0
at Louisiana Tec	ch* 1	28	28.0	0
LSU*	1	1	1.0	0
at Georgia* at Auburn*	5	12	2.4	0
at Auburn*	1	3	3.0	0
BYU	3	33	11.0	0
TOTALS	11	77	7.0	0

2017 MISSISSIPPI STATE ROSTER

No.	Name	Pos.	Ht.	Wt.	Cl.	Exp.	Hometown (Previous School)
	Brandon Bryant	DB	6-0	215	Jr.	2L	Tunica, Miss. (Rosa Fort)
2	Logan Burnett	ATH	6-2	186	RFr.	RS	Pelham, Ala. (Bessemer Academy)
2	Jamal Peters	DB	6-2	218	Jr.	2L	Bassfield, Miss. (Bassfield)
3	Traver Jung	LB	6-4	226	Sr.	1L	Greenville, Miss. (Holmes CC)
:	Gerri Green	LB	6-4	250	Jr.	2L	Greenville, Miss. (Greenville Weston)
5	Gabe Myles	WR	6-0	195	Sr.	3L	Starkville, Miss. (Starkville)
5	Willie Gay Jr.	LB	6-2	230	Fr.	HS	Starkville, Miss. (Starkville)
,	Donald Gray	WR	5-10	200	Sr.	2L	Memphis, Tenn. (Copiah-Lincoln CC)
7	Tolando Cleveland	DB	6-0	194	Sr.	3L	Powder Springs, Ga. (Hillgrove)
7	Nick Fitzgerald	QB	6-5	230	Jr.	2L	Richmond Hill, Ga. (Richmond Hill)
3	Kylin Hill	RB	5-11	212	Fr.	HS	Columbus, Miss. (Columbus)
)	Malik Dear	WR	5-9	224	Jr.	2L	Jackson, Miss. (Murrah)
	Rip Kirk	ATH	6-3 6-6	252	Jr.	JC JC	Hattiesburg, Miss. (Itawamba CC)
	Montez Sweat Leo Lewis	LB LB	6-8	240	Jr. So.	1L	Stone Mountain, Ga. (Copiah-Lincoln CC) Brookhaven, Miss. (Brookhaven)
0		QB	6-4		So. Fr.	HS	
1	Keytaon Thompson Dez Harris	LB	6-4	222 243	Sr.	3L	New Orleans, La. (Landry-Walker) Bessemer, Ala. (McAdory)
2	J.T. Gray	DB	6-0	202	Sr.	3L	Clarksdale, Miss. (Clarksdale)
3	Cameron Dantzler	DB DB	6-2	175	RFr.	RS	Hammond, La. (St. Thomas Aquinas)
3	Braden Smith	ATH	5-10	175	Fr.	HS	Flowood, Miss. (Northwest Rankin)
3 4	Mitch Hood	ATH	6-3	205	Jr.	JC	Sonoma, Calif. (Santa Rosa [Calif.] JC)
6	Korey Charles	DB	5-10	179	RFr.	RS	Miami, Fla. (North Florida Christian)
6	Kareem Vance Jr.	ATH	6-4	195	Sr.	SQ	Charleston, Miss. (Olive Branch)
7 7	Jamal Couch	WR	6-4	227	So.	1L	Phenix City, Ala. (Central)
8	Deddrick Thomas	WR	5-9	187	So.	1L	Memphis, Tenn. (Memphis Central)
9	Travis O'Connor	ATH	6-1	205	Fr.	RS	Kenner, La. (John Curtis)
0	Taury Dixon	ATH	5-9	165	So.	JC	Madison, Miss. (East Mississippi CC)
0	Reggie Todd	WR	6-4	204	RFr.	RS	Mobile, Ala. (Blount)
1	Nick Gibson	RB	5-11	211	So.	1L	Birmingham, Ala. (Pinson Valley)
2	Blake Armour	ATH	5-11	193	Fr.	HS	Brighton, Tenn. (Brighton)
2	Aeris Williams	RB	6-1	217	Jr.	2L	West Point, Miss. (West Point)
3	Raymond Freeman	ATH	6-1	218	Fr.	HS	Cantonment, Fla. (J.M. Tate Senior)
3	Keith Mixon	WR	5-8	187	So.	1L	Birmingham, Ala. (Shades Valley)
3	Allen Perkins	ATH	6-0	208	So.	SQ	Pelham, Ala. (Oak Mountain)
4	Chris Rayford	DB	6-0	202	Jr.	2L	Byhalia, Miss. (Byhalia)
5	Lashard Durr	DB	5-11	195	Sr.	1L	Gulfport, Miss. (Copiah-Lincoln CC)
6	Jordan Lawless	K	6-0	173	So.	JC	Lindale, Texas (Tyler [Texas] JC)
6	Alec Murphy	RB	6-0	230	So.	SQ	Nixa, Mo. (Nixa)
7	Kody Schexnayder	P	5-10	203	So.	1L	River Ridge, La. (John Curtis)
8	Jaquarius Landrews	DB	6-0	195	Jr.	JC	Summit, Miss. (Copiah-Lincoln CC)
8	Dontavian Lee	RB	6-1	235	Jr.	2L	Hattiesburg, Miss. (Forrest County Agricultural)
8	Tristan Pisacane	ATH	5-9	180	Fr.	RS	Franklin, Tenn. (Centennial)
9	C.J. Morgan	DB	6-0	202	RFr.	RS	Bossier City, La. (Parkway)
0	Dan Mills	K	6-0	175	Fr.	HS	Canton, Ohio (Central Catholic)
1	Maurice Smitherman	DB	5-10	191	So.	1L	Adamsville, Ala. (Minor)
2	Brian Cole	DB	6-2	210	Jr.	JC	Saginaw, Mich. (East. Mississippi CC)
3	Tyler Williams	DB	6-2	180	Fr.	HS	Oxford, Miss. (Lafayette)
4	Cory Thomas	DL	6-5	303	Jr.	2L	Bessemer, Ala. (McAdory)
5	Landon Guidry	DB	6-0	189	Fr.	HS	Spring Hill, Tenn. (Independence)
7	Bennie Braswell III	ATH	5-9	176	Sr.	SQ	Olive Branch, Miss. (Olive Branch)
7	Brad Wall	K	5-8	170	So.	1L	Ocean Springs, Miss. (Ocean Springs)
8	Johnathan Abram	DB	6-0	210	Jr.	JC P.	Columbia, Miss. (Jones County JC)
9	Nathan Swanson	ATH	6-5	220	RFr.	RS	Norcross, Ga. (Norcross)
0	Wyatt Powell	ATH	5-9	192	So.	SQ	Ridgeland, Miss. (Jackson Academy)
0	Erroll Thompson	LB	6-1	250	RFr.	RS	Florence, Ala. (Florence)
1	Mark McLaurin	DB	6-2	215	Jr.	2L	Collins, Miss. (Collins)
2	Tucker Day	K/P	6-0	206	Fr.	HS	Brentwood, Tenn. (Brentwood)
2	Marquiss Spencer	LB	6-4	275	So.	1L	Greenwood, Miss. (Greenwood)
3	Fletcher Adams	DL	6-2	270	So.	1L	Brandon, Miss. (Brandon)
3	Logan Cooke	P/K	6-5	230	Sr.	3L	Darbun, Miss. (Columbia Academy)
	Aadreekis Conner	ATH	6-2	200	Fr.	HS	Port Gibson, Miss. (Port Gibson)
		T D		2.41	т	0.0	O(1 :11 NC: (TT O 1 1)
14 15 16	Josiah Phillips Aaron Odom	LB DL	6-4 6-2	241 265	Jr. Fr.	SQ HS	Starkville, Miss. (Home School) Jackson, Miss. (Callaway)

No.	Name	Pos.	Ht.	Wt.	Cl.	Exp.	Hometown (Previous School)
47	Jace Christmann	K	6-0	195	RFr.	RS	Houston, Texas (Memorial)
48	Chris Redmon	ATH	6-0	230	RFr.	RS	Fayetteville, Ark. (Fayetteville)
49	Stephen Adegoke	ATH	6-0	214	Jr.	RS	Snellville, Ga. (San Diego Mesa College)
50	Tim Washington	LB	6-3	225	So.	1L	Yazoo City, Miss. (Yazoo City)
51	R.J. Jennings	ATH	6-0	246	Fr.	HS	Birmingham, Ala. (Briarwood Christian)
51	Stewart Reese	OL	6-5	333	RFr.	RS	Fort Pierce, Fla. (Fort Pierce Central)
52	Kobe Jones	DL	6-4	275	RFr.	RS	Starkville, Miss. (Starkville)
53	Hunter Bradley	SN	6-3	240	Sr.	2L	Collierville, Tenn. (Collierville)
54	Cameron Miller	ATH	6-0	216	RFr.	RS	Odessa, Fla. (Sickles)
54	Blake Mitchell	ATH	6-0	310	RFr.	RS	Brentwood, Tenn. (Ensworth)
55	Martinas Rankin	OL	6-5	315	Sr.	1L	Mendenhall, Miss. (Miss. Gulf Coast CC)
56	Dareuan Parker	OL	6-4	320	RFr.	RS	Olive Branch, Miss. (DeSoto Central)
58	Tyler Dunning	LB	6-1	255	Fr.	HS	Fort Lauderdale, Fla. (St. Thomas Aquinas)
58	Greg Eiland	OL	6-8	330	RFr.	RS	Philadelphia, Miss. (Philadelphia)
61	Deion Calhoun	OL	6-3	315	Jr.	2L	Pleasant Grove, Ala. (Restoration Academy)
63	Cordavien Suggs	OL	6-6	300	Fr.	HS	Jackson, Miss. (Fletcher)
65	Brett Armour	ATH	6-1	281	So.	SQ	Brighton, Tenn. (Brighton)
66	Joel Baldwin	SN	6-3	215	Jr.	SQ	Tupelo, Miss. (Tupelo)
67	Michael Story	OL	6-4	305	So.	1L	Ripley, Miss. (Ripley)
68	Harry Parker	ATH	6-5	246	Fr.	HS	Mobile, Ala. (UMS-Wright Prep School)
70	Tommy Champion	OL	6-5	319	Jr.	JC	Jackson, Miss. (Copiah-Lincoln CC)
72	Ronald Cochran	OL	6-4	316	Jr.	SQ	Olive Branch, Miss. (Olive Branch)
73	Darryl Williams	OL	6-2	305	So.	SQ	Bessemer, Ala. (Bessemer City)
74	Elgton Jenkins	OL	6-4	313	Jr.	2L	Clarksdale, Miss. (Clarksdale)
75	Harrison Moon	OL	6-5	290	So.	1L	Chattanooga, Tenn. (Signal Mountain)
78	Tyre Phillips	OL	6-5	335	Jr.	JC	Grenada, Miss. (East Mississippi CC)
79	Evans Wilkerson	OL	6-5	315	So.	SQ	Ridgeland, Miss. (Jackson Academy)
80	Christian Roberson	TE	6-5	241	RFr.	RS	Atlanta, Ga. (McEachern)
81	Justin Johnson	TE	6-3	247	Jr.	2L	Birmingham, Ala. (Hoover)
82	Farrod Green	TE	6-3	246	So.	1L	Wesson, Miss. (Wesson Attendance Center)
83	Jordan Thomas	TE	6-5	280	Sr.	1L	Sumrall, Miss. (East Central CC)
84	Dontea Jones	TE	6-4	222	RFr.	RS	McCool, Miss. (Jireh (N.C.) Prep)
85	Austin Williams	WR	6-3	205	Fr.	HS	Ocean Springs, Miss. (Ocean Springs)
86	Jesse Jackson	WR	6-2	210	Jr.	2L	Petal, Miss. (Petal)
87	Osirus Mitchell	WR	6-4	207	RFr.	RS	Sarasota, Fla. (Booker)
88	Aaron Hamaker	TE	6-4	280	Jr.	SQ	Little Rock, Ark. (Catholic)
89	Powers Warren	TE	6-3	235	Fr.	HS	Minnetonka, Minn. (Minnetonka Senior)
90	Grant Harris	DL	6-3	285	Jr.	SQ	Bolton, Miss. (Clinton)
91	James Jackson	DL	6-3	335	Fr.	HS	Pascagoula, Miss. (Pascagoula)
92	Kendell Jones	DL	6-4	281	So.	SQ	Pinson, Ala. (Clay-Chalkville)
94	Jeffery Simmons	DL	6-4	301	So.	1L	Macon, Miss. (Noxubee County)
95	Braxton Hoyett	DL	6-3	304	Jr.	1L	Pelham, Ala. (Pelham)
96	Tre Brown	DL	6-4	305	Jr.	RS	Ackerman, Miss. (Copiah-Lincoln CC)
97	Lee Autry	DL	6-2	312	Jr.	JC	Albemarle, N.C. (Itawamba CC)

PRONUNCIATION GUIDE

PK	PRONUNCIATION GUIDE							
3	Traver Jung	TREV-er						
4	Gerri Green	GAIR-ee						
9	Malik Dear	muh-LEEK						
10	Keytaon Thompson	KEY-tahn						
18	Deddrick Thomas	rhymes with Ted						
22	Aeris Williams	AIR-us						
27	Kody Schexnayder	SHEX-nye-dur						
40	Erroll Thompson	Air-uhl						
47	Jace Christmann	Christ-man						
55	Martinas Rankin	Mahr-TEE-nuhs						
56	Daruean Parker	Dair-ee-uhn						
58	Greg Eiland	rhymes with island						
74	Elgton Jenkins	EL-tuhn (silent g)						
80	Christian Roberson	ROH-ber-suhn						
82	Farrod Green	FUH-rahd						
87	Osirus Mitchell	O-sye-rus						
88	Aaron Hamaker	HAM-uh-kuhr						

COACHING STAFF

Dan Mullen, Head Coach • Ninth Season

Brian Baker, Defensive Line • Second Season

Terrell Buckley, Cornerbacks • Second Season

* Brett Elliott, Quarterbacks • First Season

* Ron English, Safeties • First Season

Todd Grantham, Defensive Coordinator/Linebackers • First Season

Billy Gonzales, Co-offensive Coordinator/Wide Receivers • Fifth Season

John Hevesy, Co-offensive Coordinator/Offensive Line • Ninth Season

Greg Knox, Special Teams Coordinator/Running Backs • Ninth Season

D.J. Looney, Tight Ends • First Season

^{* -} indicates in the press box

2017 MISSISSIPPI STATE COACHES

ON THE FIELD



DAN MULLEN Head Coach Ninth Season



BRIAN BAKER Defensive Line Second Season



TERRELL BUCKLEY Cornerbacks Second Season



BILLY GONZALES Co-OC/Wide Receivers Fifth Season



TODD GRANTHAM Def. Coordinator/Linebackers Co-OC/Offensive Line First Season



JOHN HEVESY Ninth Season



GREG KNOX Running Backs/Special Teams Ninth Season



D.J. LOONEY Tight Ends First Season

IN THE BOOTH



BRETT ELLIOTT Quarterbacks First Season



RON ENGLISH Safeties First Season