



2017-18 WILDCATS

ETSU (1-1, 0-0) at #7/4 KENTUCKY (2-1, 0-0)

Starters Last Game



0

Quade Green

6-0 • 180 • Guard Philadelphia | Neumann-Goretti

Averaging 8.3 points and 2.3 assists per game | Has hit all eight of his foul shots this season | Four-time high school state champion



3

Hamidou Diallo

6-5 • 198 • Guard

Queens, N.Y. | Putnam Science Academy

Leads the team with 16.0 points per game | Dishing out 3.3 assists a game | Preseason watch list for Wooden, Naismith and Oscar Robertson Trophy awards



4

Nick Richards

6-11 • 240 • Forward Kingston, Jamaica | The Patrick School

Had 10 points, three rebounds and three blocks vs. Utah Valley | 2017 Mr. New



5

Kevin Knox

6-9 • 215 • Forward Tampa, Fla. | Tampa Catholic

Averaging 14.3 points and team-best 7.0 rebounds | Scored 20 vs. Kansas | Preseason watch list for Wooden, Naismith and Oscar Robertson Trophy awards

Jersey Basketball | Kareem Abdul-Jabbar preseason watch list



25

PJ Washington

6-7 • 236 • Forward Dallas | Findlay Prep

Had a double-double of 17 points and 10 boards vs. Vermont $\,$ | Averaging 8.0 points and 5.0 rebounds a game $\,$ | Karl Malone preseason watch list

Need to Know

- Kentucky was picked to win the SEC regular-season title by the league's media members
- Hamidou Diallo and Kevin Knox are on the preseason watch lists for the three major national player of the year awards: the Naismith Trophy, the John R. Wooden Award and the Oscar Robertson Trophy
- Calipari is four victories shy of 700 on-court wins after winning the season's opening two games
- Kentucky's freshman class is the No. 1 ranked recruiting class, and the Recruiting Services Consensus Index pegs it the best ever
- The Wildcats returned just 7.4 percent of their scoring and 23.4 percent of their rebounding from 2016-17
- Kentucky is 38-8 under Calipari in games following a loss
 Westerning 7.2 blocks nor game.
- UK is averaging 7.3 blocks per game. Four different players have four or more blocks on the year

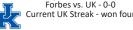
Last Time Out

- Kentucky dropped its first game of the year with a four-point loss, 65-61, to No. 4/3 Kansas in the Champions Classic on Tuesday in Chicago
- PJ Washington, Hamidou Diallo and Shai Gilgeous-Alexander all had three or more assists in the game and UK has now had three or more players with 3 or more assists in all three games
- After getting outrebounded by a plus-11 margin in the first half, UK reversed its fortune and held a plus-11 margin in the second half
- Kentucky's 39 boards in the game were a season high
- UK committed a season-high 18 turnovers in which the Jayhawks turned into 17 points
- Kevin Knox led all scorers with 20 points
- Sacha Killeya-Jones had career-highs in rebounds (nine) and blocks (three) to go along with eight points

The Basics

Series Breakdown

Overall - UK leads 4-0
In Lexington, Ky. - UK leads 3-0
Calipari vs. ETSU - 3-0
Forbes vs. UK - 0-0



John Calinari

Overall Record: 654-192 Record at UK: 251-54 Overall Seasons: 26th At UK: Ninth Overall Record: 182-55 Record at ETSU: 52-21 Overall Seasons: Ninth At ETSU: Third

By the Numbers

2,239	UK all-time wins, NCA leader	
92.6	Percent of scoring the	

Wildcats must replace

19.43 Average age of UK's roster

Victories Calipari needs for 700 on-court wins

Tale of the Tape

UK	STAT	ETSU
69.0	Points PG	69.5
65.7	Opp. Points PG	71.0
37.7	Rebounds PG	43.5
15.3	Assists PG	11.0
7.3	Blocks PG	4.0
7.0	Steals PG	8.0
.424	FG Pct.	.400
.297	3-Pt FG Pct.	.245
.719	FT Pct.	.722
.401	Opp. FG Pct.	.364
.307	Opp. 3-Pt FG Pct.	.242

LEADERS

Points Per Game UK - Hamidou Diallo (16.0)

ETSU - Devontavius Payne (16.5) Rebounds Per Game

UK - Kevin Knox (7.0) ETSU - Desonta Bradford (8.5)

Assists Per Game UK - Diallo/Gilgeous-Alexander (3.3)

ETSU - Desonta Bradford (4.0) **Steals Per Game** UK - Shai Gilgeous-Alexander (3.0)

ETSU - Desonta Bradford (2.5)

Blocks Per Game

UK - Gabriel/Washington (1.7) ETSU - David Burrell (2.0)

3-Pointers
UK - Kevin Knox (5)

ETSU - Devontavius Payne (7) Field-Goal Percentage UK - Sacha Killeya-Jones (.636)

ETSU - Peter Jurkin (.667) Free-Throw Percentage

UK - Green/Gilgeous-Alexander (1.000) ETSU - Payne/Long (1.000) 3-Point Field-Goal Percentage

UK - Knox (.357) ETSU - Williams (.625)

SCHEDULE

OVERALL: 2-1 | SEC: 0-0

October

000				
Fri.	27	^THOMAS MORE	SEC	W, 103-61
Mon.	30	^MOREHEAD STAT	E1 -	W. 92-67

November

Fri.	3	^CENTRE COLLEGE	SEC	W, 106-63
Fri.	10	UTAH VALLEY	SEC	W, 73-63
Sun.	12	VERMONT	ESPN	W, 73-69
Tues.	14	#4/3 Kansas ²	ESPN	L, 65-61
Fri.	17	ETSU ³	SEC	7 p.m.
Mon.	20	TROY ³	SEC	8 p.m.
Wed.	22	FORT WAYNE ³	SEC	8 p.m.
Sun.	26	UIC ³	SEC	6 p.m.

December

Sat.	2	HARVARD	ESPN	3:30 p.m
Sat.	9	Monmouth⁴	ESPNU	Noon
Sat.	16	VIRGINIA TECH	ESPN2	2 p.m.
Sat.	23	UCLA ⁵	CBS	4 p.m.
Fri.	29	LOUISVILLE	CBS	1 p.m.
Sun.	31	GEORGIA*	ESPN	6 p.m.

January

Wed.	3	at LSU*	SEC	8:30 p.m.
Sat.	6	at Tennessee*	SEC	9 p.m.
Tue.	9	TEXAS A&M*	ESPN	7 p.m.
Sat.	13	at Vanderbilt*	ESPN	4 p.m.
Tue.	16	at South Carolina*	ESPN	9 p.m.
Sat.	20	FLORIDA*	ESPN	8:15 p.m.
Tue.	23	MISSISSIPPI STATE*	ESPN	9 p.m.
Sat.	27	at West Virginia ⁶	ESPN	4:30/7 p.m
Tue.	30	VANDERBILT*	ESPN	9 p.m.

February

Sat.	3	at Missouri*	CBS	2 p.m.
Tue.	6	TENNESSEE*	ESPN	7 p.m.
Sat.	10	at Texas A&M*	ESPN/2	4/6/8 p.m
Wed.	14	at Auburn*	ESPN2	9 p.m.
Sat.	17	ALABAMA*	CBS	2 p.m.
Tue.	20	at Arkansas*	ESPN	9 p.m.
Sat.	24	MISSOURI*	ESPN/2	6/8 p.m.
Mall	28	OLE MISS*	ECDN13	7 n m

March

Sat.	3	at Florida*	CBS	No	on
	7-3	117SEC Tournament	SEC/E	SPN	TBA

All times Eastern | *SEC conference game | HOME GAMES IN CAPS
^Exhibition | ¹Kentucky Cares Classic (Rupp Arena | Lexington, Ky.) | ²Champions Classic (United Center | Chicago) | ³Adolph Rupp Classic
(Rupp Arena | Lexington, Ky.) | ²Citi Hoops Classic (Madison Square
Garden | New York) | ⁵CBS Sports Classic (Smoothie King Arena | New
Orleans) | °SEC/Big 12 Challenge (WVU Coliseum | Morgantown,
WVa.) | °SEC Tournament (Scottrade Center | St. Louis)

Broadcast Information

SEC NETWORK



UK SPORTS NETWORK



Matt Stewart, play-by-play Antoine Walker, analyst Tara Petrolino, sideline

Tom Leach, play-by-play Mike Pratt, analyst

SATELLITE RADIO



Sirius channel 132, | XM channel 190 | Internet channel N/A





TV CHART



Quade Green 6-0 | 180 | Freshman Philadelphia | Neumann-Goretti @Q Green1 @q_boogi



Sacha Killeya-Jones 6-10 | 221 | Sophomore Chapel Hill, N.C. | Virginia Episcopal @The SKJ @the_skj



Jarred Vanderbilt 6-9 | 214 | Freshman Houston | Victory Prep @JVando_ @jvando_



Hamidou Diallo 6-5 | 198 | RS-Freshman Queens, N.Y. | Putnam Science Acad. @Diallo1Hamidou 0 @hami.diallo



Nick Richards 6-11 | 240 | Freshman Kingston, Jamaica | The Patrick School @iamnickrichards (iii) @nickrichards



Kevin Knox 6-9 | 215 | Freshman Tampa, Fla. | Tampa Catholic @kevin knox23 @kknox_23



Jonny David 6-2 | 183 | Junior Pittsburgh | Mt. Lebanon @JDavid010 @idavid010



6-0 | 176 | Sophomore Franklin Lakes, N.J. | MacDuffie School @bradcalipari @bradcalipari



Jemarl Baker 6-4 | 182 | Freshman @_jeyb3 @_jeyb3



6-10 | 250 | RS-Sophomore Menifee, Calif. | Eleanor Roosevelt Auckland, New Zealand | Rangitoto College Hamilton, Canada | Hamilton Heights @WynyardTai @taiwynyard



Shai Gilgeous-Alexander 6-6 | 180 | Freshman @shaigalex @sav_shai2



PJ Washington 6-7 | 236 | Freshman Dallas | Findlay Prep @pjwashington_25 @pj_washington



Dillon Pulliam 6-3 | 195 | RS-Junior @dillonpulliam30

@ @dillon_pulliam

FORWARD

Wenyen Gabriel 6-9 | 205 | Sophomore Cynthiana, Ky. | Transylvania Univ. Manchester, N.H. | Wilbraham & Monson Acad. @WenyenGabriel @wenvengabriel



Head Coach Ninth season at UK y @UKCoachCalipari @UKCoachCalipari



Assoc. Head Coach Eighth season at UK Fourth season as associate HC



Assistant Coach Fourth season at UK Third season as assistant



Assistant Coach Fourth season at UK Second season as assistant

Athletic Trainer: Chris Simmons (Memphis, 2002) Equipment Manager: Mark Evans (Kentucky, 2013)



Special Asstistant Ninth season at UK Second season as special asst.

Pronunciation Guide

JEMARL Baker (Jamal) HAMIDOU DIALLO (HA-muh-dew) (dee-AH-low) Brad/John CALIPARI (cal-uh-PEAR-ee) **WENYEN Gabriel** (WHEN-yen) SHAI GILGEOUS-Alexander (shay) (GILL-juss) **QUADE Green** (KWAH-day) SACHA KILLEYA-Jones (SAH-shuh) (kuh-LEE-uh) TAI WYNYARD (tie) (WIN-yard)



ΑI **No** 13 12 10 3 32 22 0 1 5 30 4 2 25 14 He As

Roster

				_			
۱LP	LPHABETICAL						
lo.	NAME	Pos.	HT.	WT.	CL.	HOMETOWN (PREVIOUS SCHOOL)	
.3	Jemarl Baker	G	6-4	182	Fr.	Menifee, Calif. (Eleanor Roosevelt)	
2	Brad Calipari	G	6-0	176	So.	Franklin Lakes, N.J. (MacDuffie School)	
.0	Jonny David	G	6-2	183	Jr.	Pittsburgh (Mt. Lebanon)	
	Hamidou Diallo	G	6-5	198	RS Fr.	Queens, N.Y. (Putnam Science Academy)	
2	Wenyen Gabriel	F	6-9	205	So.	Manchester, N.H. (Wilbraham & Monson Academy)	
2	Shai Gilgeous-Alexander	G	6-6	180	Fr.	Hamilton, Canada (Hamilton Heights)	
)	Quade Green	G	6-0	180	Fr.	Philadelphia (Neumann-Goretti)	
	Sacha Killeya-Jones	F	6-10	221	So.	Chapel Hill, N.C. (Virginia Episcopal)	
	Kevin Knox	F	6-9	215	Fr.	Tampa, Fla. (Tampa Catholic)	
0	Dillon Pulliam	G	6-3	195	RS Jr.	Cynthiana, Ky. (Transylvania University)	
	Nick Richards	F	6-11	240	Fr.	Kingston, Jamaica (The Patrick School)	
	Jarred Vanderbilt	F	6-9	214	Fr.	Houston (Victory Prep Academy)	
5	PJ Washington	F	6-7	236	Fr.	Dallas (Findlay Prep)	
4	Tai Wynyard	F	6-10	250	RS So.	Auckland, New Zealand (Rangitoto College)	
lead	Coach: John Calipari (Clarion	, 1982)			Ass	soc. AD/Basketball Operations: Chris Woolard (UCLA, 1997)	
sso	ciate Head Coach: Kenny Payr	ne (Louis	ville, 200	3)	Dir	ector of Basketball Admin.: Will Barton (Kentucky, 2013)	
ssis	sistant Coaches: Tony Barbee (UMass, 1993) Strength Coach: Robert Harris (Kentucky State, 2009)						

Joel Justus (UNC Wilmington, 2004)

POLLS, STATS, MEDIA INFO

Weekly Media Schedule

15_{Wed}

Player off day

16_{Thur}

Media: 1:45 p.m. (players and Coach Cal)

Practice: 2:30 p.m.

17 Fri

7 p.m. | SEC Network

18_{Sat}

Practice: 2 p.m.

Practice: 2 p.m.

Media: TBD

20_{Mon}

vs. Troy 8 p.m. | SEC Network

Practice: 2:30 p.m.

No media opportunity

UK Media Relations Staff



Eric Lindsev

Associate Media Relations Director Cell - 859.619.0944 Email - eric.lindsey@uky.edu



Deb Moore

Associate Media Relations Director Cell - 859.559.5781

Email - deb.moore@uky.edu



Jake Most

Assistant Media Relations Director Cell - 516.996.3229 Email - jake.most@uky.edu

Media Information

CREDENTIAL REQUESTS

Requests for single-game credentials should be made as far in advance as possible and no later than five days prior to game day online at sportssystems.com/Kentucky.

The University of Kentucky's decision to issue credentials to a media outlet for the purposes of covering a UK basketball home or away event is determined by a variety of factors. They include the following:

- Amount of coverage given to Kentucky throughout the season Intention/ability to cover all 22 sports at Kentucky Distribution/size of publication: free, subscription, sale on newstands, website traffic, etc.
 Radio or TV station program format and size of audience.

- Radio or TV station program format and size of audience Length of existence of the publication, amount of original copy generated, number of full-time employees of the publication and the journalistic experience of the reporter(s) Attendance at Kentucky media sessions, including Olympic sport opportunities Space availability Professionalism, which includes but is not limited to conduct at games, press conferences, practices, on social media, etc.

The University of Kentucky has the right to revoke credentials under its own discretion.

GENERAL INTERVIEW POLICIES
All interviews with University of Kentucky basketball players or staff members must be arranged through the Media Relations office. Media should never contact a player or coach directly.

The Wildcat Coal Lodge, dormitories, team locker rooms and other team quarters are private team areas. Media members are not permittled in these areas unless accompanied by appropriate university personnel.

PRACTICE/PRESS CONFERENCES

Other than announced exceptions, UK basketball practices are closed to the media. UK will accept requests to attend practice. All requests must be made by 10 a.m. on the day of the practice. In cases in which practices are open to the media, no cell phones are allowed in the practice facility.

Player interviews are conducted prior to practices the day before a game and will be available to all UK media in the Memorial Coliseum media room. UK will accept requests for player interviews, but they must be submitted 24 hours prior to the scheduled availability.

Coach John Calipari or an assistant coach will meet with members of the media immediately following player interviews in the Memorial Coliseum media room.

Gameday shoot-arounds are closed to the media.

TELEPHONE PLAYER INTERVIEWS
Telephone interviews are available to the media on a call-back basis. Individual player and coach telephone numbers will not be given to members of the media.

Players are instructed not to conduct interviews when contacted directly by telephone. The UK Media Relations office will arrange for telephone interviews at a time most convenient for the student-athlete.

Other special requests are handled on a case-by-case basis.

POSTGAME INTERVIEWS

Following each game, there is a 20-minute cooling-off period, during which time the players shower and dress. Approximately 10 minutes after the game ends, Coach Calipari conducts his postgame press conference while a player is taken to the UK Sports Network.

Following Coach Calipari's press conference and the cooling-off period, selected UK players are brought to the media interview

The Polls

Associated Press Top 25

	NOV. 13
1.	Duke (34)
2.	Michigan State (13)
3.	Arizona (16)
4.	Kansas (2)
5.	Villanova

- Wichita State 6. 7. Kentucky
- Florida North Carolina 9 10. Southern California
- Miami (Fla.) 11.
- 12. Cincinnati 13. Notre Dame
- 14. Minnesota 15. Xavier
- Texas A&M 16. 17. Gonzaga
- 18. Louisville
- 19. Purdue 20. Northwestern
- 21 St. Marv's
- 22. Seton Hall 23. UCLA
- 24. West Virginia
- Baylor

Receiving Votes: Alabama; Rhode Island; Virginia; TCU; Providence; Missouri; Virginia Tech; Wisconsin; Texas; Michigan; Texas Tech; Butler; Oklahoma; Arkansas; Mount St. Mary's; SMU; Middle Tennessee; Nevada; Maryland; Dayton; Oakland; Harvard; Oregon; South Carolina

Kentucky Week by Week

	,	
Preseason		5/4
Nov. 13		7/4
Nov. 20		
Nov. 27		
Dec. 4		
Dec. 11		
Dec. 18		
Dec. 25		
Jan. 1		

USA Today Coaches Poll Preseason

Duke (20) 1. 2. Michigan State (9) 3. Kansas 4. Kentucky

- Arizona (2) 5. Villanova 6. 7. Florida
- 8. Wichita State North Carolina 9 10. West Virginia Southern Cal 11.
- 12. Miami 13. Cincinnati
- Notre Dame 14. 15. Minnesota
- 16. Louisville 17. Xavier
- 18. UCLA 19. Gonzaga Northwestern
- 20. 21 Purdue
- 22. St. Mary's 23 Seton Hall
- 24. Baylor Alabama

Receiving Votes: Texas A&M; Virginia; Butler; Missouri; TCU; Rhode Island; Providence; Wisconsin; Maryland; Oakland; Oklahoma; Michigan; Texas; Virginia Tech; Oregon; SMU; Creighton; Georgia; Georgia Tech; Harvard; Arkansas; Florida State; South Carolina;

Jan. 8
Jan. 15
Jan. 22
Jan. 29
Feb. 5
Feb. 12
Feb. 19
Feb. 26
March 5
March 12

Postseason

SEC Standings (Through Nov. 14)

Team	SEC Record	Overall Record	Games Back
Alabama	0-0 (.000)	2-0 (1.000)	0.0
Arkansas	0-0 (.000)	2-0 (1.000)	0.0
Georgia	0-0 (.000)	2-0 (1.000)	0.0
Missouri	0-0 (.000)	2-0 (1.000)	0.0
Ole Miss	0-0 (.000)	2-0 (1.000)	0.0
South Carolina	0-0 (.000)	2-0 (1.000)	0.0
Tennessee	0-0 (.000)	2-0 (1.000)	0.0
Auburn	0-0 (.000)	1-0 (1.000)	0.0
Florida	0-0 (.000)	1-0 (1.000)	0.0
LSU	0-0 (.000)	1-0 (1.000)	0.0
Mississippi St	0-0 (.000)	1-0 (1.000)	0.0
Texas A&M	0-0 (.000)	1-0 (1.000)	0.0
Kentucky	0-0 (.000)	2-1 (.667)	0.0
Vanderbilt	0-0 (.000)	1-1 (.500)	0.0

UK in the Rankings

Team Rankings

Category	Stat	SEC (NCAA)
Scoring	69.0	13 (263)
Scoring Defense	65.7	7 (108)
Scoring Margin	+3.3	14 (196)
Free Throw %	.719	5 (147)
Field Goal %	.424	13 (236)
Field Goal % Def.	.401	11 (131)
3-Point FG %	.297	13 (253)
3-Point FG % Def.	.307	9 (132)
Rebounding Off.	37.7	13 (183)
Rebounding Def.	35.0	T10 (N/A)
Rebounding Margin	+2.7	13 (177)
Blocks Per Game	7.3	4 (22)
Assists Per Game	15.3	12 (133)
Steals Per Game	7.0	T8 (145)
Turnover Margin	-1.3	10 (221)
Assist/TO Ratio	1.1	9 (151)
Off. Rebs. Per Game	12.0	T7 (121)
Def. Rebs. Per Game	25.7	14 (210)
Def. Rebound %	.658	13 (N/A)
Off. Rebound %	.356	8 (N/A)
3-Point FG Per Game	3.7	14 (329)

Individual Rankings

Category/Player	Stat	SEC (NCAA)
Scoring/Diallo	16.0	T17
Rebounding/Knox	7.0	T13
Free Throw %/Green	1.000	T1 (T1)
Steals/GAlexander	3.0	T2 (37)
Steals/Knox	2.0	T4 (141)
Minutes/Knox	36.3	1 (82)
Minutes/GAlexander	28.7	12
Minutes/Diallo	28.5	15

Upcoming in the SEC

Nov. 17-21

Contest	Time	TV Network
Friday, Nov. 17 Alabama A&M at Alabama ETSU at Kentucky Georgia State at Ole Miss Fresno State at Arkansas UC Santa Barbara at Texas A&M UNC Asheville at Vanderbilt South Carolina vs. TBD Auburn vs. TBD	7 p.m. 7 p.m. 7 p.m. 8 p.m. 8 p.m. 8 p.m. TBD	SEC Network+ SEC Network+ SEC Network+ SEC Network+ SEC Network+ SEC Network+ TBD TBD
Saturday, Nov. 18 Florida A&M at Mississippi State	2 p.m.	SEC Network+
Sunday, Nov. 19 Texas A&M-CC at Georgia New Hampshire at Florida Southern California at Vanderbilt South Carolina vs. TBD Auburn vs. TBD	1 p.m. 6 p.m. 8 p.m. TBD TBD	SEC Network+ SEC Network SEC Network TBD TBD
Monday, Nov. 20 Texas A&M-CC vs. Oklahoma State Emporia State at Missouri Green Bay at Mississippi State Troy at Kentucky Michigan vs. LSU	7 p.m. 8 p.m. 8 p.m. 8 p.m. 11:30 p.m	ESPN2 SEC Network+ SEC Network+ SEC Network . ESPNU
Tuesday, Nov. 21 Ole Mis vs. Utah	12:30 a.m	. TBD

12:30 a.m. TBD 9 p.m. SEC Network

All times Eastern

UT Arlingtonat Alabama



Honoring the Cats

Hamidou Diallo

- John R. Wooden Award Preseason Top 50
- Naismith Trophy Preseason Watch List
 Oscar Robertson Trophy Preseason Watch
- Oscar Robertson Trophy Preseason Watch List
- Preseason All-SEC First Team (Media)
- Preseason All-SEC Second Team (Coaches)
- Jerry West Award Preseason Watch List
- Blue Ribbon College Basketball Yearbook
 Preseason All-American Fourth Team

Kevin Knox

- John R. Wooden Award Preseason Top 50
- Naismith Trophy Preseason Watch List
- Oscar Robertson Trophy Preseason Watch List
- Preseason All-SEC First Team (Coaches)
- Preseason All-SEC Second Team (Media)
- Julius Erving Award Preseason Watch List

Nick Richards

• Kareem Abdul-Jabbar Award Preseason Watch List

PJ Washington

Karl Malone Award Preseason Watch List

Tracking the Cats

Charges Drawn

Quade Green - 1

Nick Richards - 1

First Sub

Wenyen Gabriel - 1 Sacha Killeya-Jones - 2

Shot-Clock Violations

Forced by Kentucky - 4 Forced by Opponent - 2

Traditional 3-Point Plays

Hamidou Diallo - 3 Shai Gilgeous-Alexander - 1

Clutch Free Throws

Free-throw totals during a single-digit game with 5:00 to play or OT:

 Player
 FTs (Perct.)

 Q. Green
 2-2 (1.000)

 P. Washington
 1-2 (.500)

 Kentucky
 3-4 (.750)

Calipari Inks Three for 2018 During Fall Signing Period

In what's become somewhat of a fall tradition in college basketball and a celebration of riches in the Big Blue Nation, the Kentucky men's basketball team has begun building one of the strongest recruiting classes in the country, signing three of the nation's top players during the early fall signing period. Highly rated prospects Tyler Herro, Keldon Johnson and Immanuel Quickley have all inked national letters of intent with UK.

All three players are consensus four- or five-star prospects and all are ranked in the top 50 by the major national recruiting services. Although it's still early in the recruiting process with a number of dominoes still to fall, national analysts once again believe UK's class will be one of the top hauls for 2018.

"We've signed three really good players, really good kids who had a burning desire to be at Kentucky, which tells you they've got a toughness to them," UK head coach John Calipari said. "They didn't need to be begged; they wanted to be here. All three are guards, all three are tough, and all three have a fight and a skill about them. All three of them are gym rats – the kind of guys who come here and do well. All three are driven and wired the way you have to be to be successful here. They're going to add to what we do."

In every season in the John Calipari era, the Wildcats have signed a top-three recruiting class according to the Recruiting Services Consensus Index, which tallies major recruiting rankings and plugs them into a formula to calculate a consensus ranking.

At 6-foot-5, Herro has length, and now listed at 195 pounds by 247Sports, he's quickly adding muscle to his frame. The shooting guard out of Whitnall High School in Greenfield, Wisconsin, averaged 23.9 points and shot 39 percent from 3-point range in his junior season in high school.

The top-ranked player out of Wisconsin, Herro is considered one of the top shooting guards in the 2018 class. A consensus four-star recruit, Herro is ranked as high as No. 27 in ESPN's rankings, No. 38 by Rivals and No. 40 by 247Sports.

Herro was one of 54 players selected for the USA Basketball Junior National Team minicamp in October. He also averaged 14.8 points, 5.9 rebounds and 3.1 assists per game on the Nike circuit this past summer, shooting 36 percent from 3-point range.

A 6-6 shooting guard out of Oak Hill Academy in Mouth of Wilson, Virginia, Johnson is a consensus five-star player and one of the best in the class of 2018. A native of South Hill, Virginia, he previously played for Huntington Prep in Huntington, West Virginia, before transferring to Oak Hill for the 2017-18 season.

Johnson is ranked as high as the No. 7 overall prospect by ESPN, including third at his position. 247Sports ranks him as the nation's No. 11 overall player, while Rivals has him at No. 18.

He led his Boo Williams (Va.) AAU team to the semifinals of the Peach Jam after averaging 20.7 points, 8.5 rebounds and 3.1 assists during the Nike regular season. Johnson took home MVP honors at the NBPA Top 100 Camp in June. Like Herro, Johnson was one of 54 players selected for the USA Basketball Junior National Team minicamp in October.

A 6-4 guard out of the John Carroll School in Bel Air, Maryland, Quickley is a consensus five-star prospect. Considered a consensus top-three player at his position, he's ranked as high as No. 10 by Rivals, No. 12 by ESPN and No. 13 by 247Sports.

In his junior season at John Carroll, Quickley averaged 23.7 points and 7.2 assists. He scored 30 or more in five games, 20 or more in 14 games and finished with eight double-doubles. He also averaged 25.7 points, 4.7 rebounds and shot 42.1 percent from 3-point range in the Adidas Summer Championships in July.

Quickley was a member of the 2017 USA Men's U19 World Cup Team that competed in Cairo. Playing under Calipari, Quickley averaged 6.7 points and 2.4 assists in 18.3 minutes per game. He was named the Baltimore Sun Metro Player of the Year in 2016.

No. 7 Cats Fall Just Short Against No. 4 Jayhawks

Kevin Knox scored a career-high 20 points and Hamidou Diallo added 14, but No. 7/4 Kentucky came up just short, falling to No. 4 Kansas 65-61 on Tuesday night in the Champions Classic in Chicago.

UK shot 41.8 percent (23 of 55) from the field, but held Kansas to just 24 of 68 (35.3 percent) from the field. The Jayhawks were able to make eight shots from behind the arc, compared to just three for the Wildcats.

Sacha Killeya-Jones came off the bench to score eight points and grab nine rebounds for the Cats. Shai Gilgeous-Alexander had six points, four rebounds and three assists in the game.

Kentucky fell behind early in the first half when Kansas used an 11-0 run to turn a tie game into an 18-7 advantage. The Jayhawks led 20-9 before the Wildcats put together a run of their own. When Knox hit a 3-pointer with 8:49 left in the half, Kentucky had cut the lead to 23-20.

The Wildcats tied the game at 28-28 on a long jumper by Wenyen Gabriel. Kentucky would grab its first lead of the game a bit later when Gabriel hit one of two from the line, giving the Cats a 33-32 advantage. Kansas scored 14 seconds later, and neither team would score for the rest of the half, as the Javhawks took a 34-33 lead into the break.

In the second half, the teams traded leads early before Kansas took a 51-45 lead with 9:16 left in the contest. But the young Wildcats would not go away, as Kentucky scored the next six points to tie the game at 51-51 with 6:48 to go.

With 3:38 to go, Kentucky took the lead on a layup by Nick Richards, giving the Cats a 57-55 advantage. But Kansas scored the next six points, and Kentucky could only get within two before falling by four.

- Kentucky hauled in a season-high 39 rebounds and was plus-11 in the rebound margin in the second half after Kansas owned a plus-11 margin in the opening stanza
- UK committed a season-high 18 turnovers, which Kansas turned into 17 points
- Knox is the fourth Wildcat freshman to score at least 20 points in a Champions Classic game (Alex Poythress vs. Duke in 2012, Julius Randle vs. Michigan State in 2013 and Malik Monk vs. Michigan State in 2016)
- · Kentucky blocked a season-high 10 shots. PJ Washington (four) and Killeya-Jones (thre) had career highs in the category
- Gilgeous-Alexander had a game-high three steals. He's had at least two steals in all three games this season

Bounce Back

The Wildcats don't lose very often during the John Calipari era, but when they do, they almost always bounce back.

UK is 38-8 under Calipari following a loss. Kentucky's back-to-back losses to Kansas and Tennessee in 2016-17 were its first since also losing back-to-back games at Kansas and at Tennessee in 2015-16.

The Wildcats have only lost back-to-back games eight times during the Calipari era and they've never lost three in a row with Calipari on the sidelines -- including avoiding a three-game skid despite trailing by 14 to Georgia in the first half on Jan. 31, 2017. The last time UK lost three games in a row was in February 2009 when the Wildcats dropped four straight games to end the regular season.

Block Party

With the length on the 2017-18 edition of the Kentucky Wildcats, John Calipari has put a premimium on shot blocking. With 10 swats against No. 4/3 Kansas in the Champions Classic, the Wildcats showed a glimpse of that potential.

Five of nine players who saw the floor for UK registered at least one block. PJ Washington and Sacha Killeya-Jones led the way with career-high totals of four and three, respectively.

Through the first three games, UK is averaging 7.3 blocks per game. Not since the 2012 national championship team, which featured one of the best rim protectors of all-time in Anthony Davis, has UK blocked at least 7.0 shots per game.

Washington, Wenyen Gabriel, Killeya-Jones and Nick Richards are all averaging at least 1.3 blocks per game thus far. Only the 2009-10 and 2010-11 teams had at least three players average at least 1.0 blocks per game for the season. In 2009-10 DeMarcus Cousins (1.8), Daniel Orton



VS. KANSAS 2 (2nd) 11 (1st) 6-0 12 10 4:10 31:00 L, 65-61 ETSU TROY FORT WAYNE UIC HARVARD VS. Monmouth VIRGNIA TECH VS. UCLA LOUISVILLE GEORGIA at LSU at Tennessee TEXAS A&M at Vanderbilt at South Carolina FLORIDA MISSISSIPPI STATE at West Virginia VANDERBILT at Missouri TENNESSEE at Texas A&M at Album ALABAMA at Arkansas MISSOURI OLE MISS MISSOURI OLE MISS at Florida BIGGEST/MOST 14 12 18-0 12 10 37:03 31:00		2(017-18 Le	ad-Defic	it Com	par	ison		
UTAH VALLEY 14 (2nd) 12 (2nd) 18-0 4 5 20:04 17:08 W,73-63 VERMONT 14 (2nd) 2 (1st) 10-0 5 2 37:03 1:06 W,73-69 VS. Kansas 2 (2nd) 11 (1st) 6-0 12 10 4:10 31:00 L, 65-61 ETSU TROY FORT WAYNE UIC HARVARD VS. Monmouth VIRGNIA TECH VS. UCLA LOUISVILLE GEORGIA at LSU at Tennessee TEXAS A&M at Vanderbilt at South Carolina FLORIDA MINSISSIPPI STATE at West Virginia VANDERBILT TENNESSEE at Texas A&M at Alabama at Arkansas MISSOURI OLE MISS AT Florida BIGGEST/MOST 14 12 18-0 12 10 37:03 31:00									
VERMONT 14 (2nd) 2 (1st) 10-0 5 2 37:03 1:06 W,73-69 vs. Kansas 2 (2nd) 11 (1st) 6-0 12 10 4:10 31:00 L,65-61 ETSU TROY FORT WAYNE UIC HARVARD vs. Monmouth VIRGNIA TECH vs. UCLA LOUISVILLE GEORGIA at LSU at Tennessee TEXAS A&M at Vanderbilt at South Carolina FLORIDA MISSISSIPPI STATE at West Virginia VANDERBILT at Missouri TENNESSEE at Texas A&M at Arkansas MISSOURI OLE MISS MISSOURI OLE MISS MISSOURI OLE MISS MISSOURI OLE MISSO	Opponent	Biggest Lead	Biggest Deficit	Biggest Run	Changes	Ties	Led		Result
VS. KANSAS 2 (2nd) 11 (1st) 6-0 12 10 4:10 31:00 L, 65-61 ETSU TROY FORT WAYNE UIC HARVARD VS. Monmouth VIRGNIA TECH VS. UCLA LOUISVILLE GEORGIA at LSU at Tennessee TEXAS A&M at Vanderbilt at South Carolina FLORIDA MISSISSIPPI STATE at West Virginia VANDERBILT TENNESSEE at Texas A&M at Album ALABAMA at Arkansas MISSOURI OLE MISS MISSOURI OLE MISS SIGNESSIANOS 14 12 18-0 12 10 37:03 31:00	UTAH VALLEY	14 (2nd)	12 (2nd)	18-0	4	5	20:04	17:08	W, 73-63
ETSU TROY FORT WAYNE UIC HARVARD VS. Monmouth VIRGNIA TECH VS. UCLA LOUISVILLE GEORGIA at LISU at Tennessee TEXAS A&M at Vanderbilt at South Carolina FLORIDA MISSISSIPPI STATE at West Virginia VANDERBILT at Missouri TENNESSEE at Texas A&M at Auburn ALABAMA at Arkansas MISSOURI OLE MISS MISSOURI OLE MISS at Florida BIGGEST/MOST 14 12 18-0 12 10 37:03 31:00	VERMONT	14 (2nd)	2 (1st)	10-0	5	2	37:03	1:06	W, 73-69
TROY FORT WAYNE UIC HARVARD VS. Monmouth VIRGNIA TECH VS. UCLA LOUISVILLE GEORGIA at LSU at Tennessee TEXAS A&M at Vanderbilt at South Carolina FLORIDA MISSISSIPPI STATE at West Virginia VANDERBILT at Missouri TENNESSEE at Texas A&M at Arkansas MISSOURI OLE MISS MISSOURI OLE MISS at Florida BIGGEST/MOST 14 12 18-0 12 10 37:03 31:00	vs. Kansas	2 (2nd)	11 (1st)	6-0	12	10	4:10	31:00	L, 65-61
FORT WAYNE UIC HARVARD VS. Monmouth VIRGNIA TECH VS. UCLA LOUISVILLE GEORGIA at LSU at Tennessee TEXAS A&M at Vanderbilt at South Carolina FLORIDA MISSISSIPPI STATE at West Virginia VANDERBILT at Missouri TENNESSEE at Texas A&M at Auburn ALABAMA at Arkansas MISSOURI OLE MISS at Florida BIGGEST/MOST 14 12 18-0 12 10 37:03 31:00	ETSU								
UIC HARVARD vs. Monmouth VIRGNIA TECH vs. UCLA LOUISVILLE GEORGIA at LSU at Tennessee TEXAS A&M at Vanderbilt at South Carolina FLORIDA MISSISSIPPI STATE at West Virginia VANDERBILT at Missouri TENNESSEE at Texas A&M at Auburn ALABAMA at Arkansas MISSOURI OLE MISS at Florida BIGGEST/MOST 14 12 18-0 12 10 37:03 31:00	TROY								
HARVARD vs. Monmouth VIRGNIA TECH vs. UCLA LOUISVILLE GEORGIA at LSU at Tennessee TEXAS A&M at Vanderbilt at South Carolina FLORIDA MISSISSIPPI STATE at West Virginia VANDERBILT at Missouri TENNESSEE at Texas A&M at Auburn ALABAMA at Arkansas MISSOURI OLE MISS at Florida BIGGEST/MOST 14 12 18-0 12 10 37:03 31:00	FORT WAYNE								
vs. Monmouth VIRGNIA TECH vs. UCLA LOUISVILLE GEORGIA at LSU at Tennessee TEXAS A&M at Vanderbilt at South Carolina FLORIDA MISSISSIPPI STATE at West Virginia VANDERBILT at Missouri TENNESSEE at Texas A&M at Auburn ALABAMA at Arkansas MISSOURI OLE MISS at Florida BIGGEST/MOST 14 12 18-0 12 10 37:03 31:00	UIC								
VIRGNIA TECH VS. UCLA LOUISVILLE GEORGIA at LSU at Tennessee TEXAS A&M at Vanderbilt at South Carolina FLORIDA MISSISSIPPI STATE at West Virginia VANDERBILT at Missouri TENNESSEE at Texas A&M at Auburn ALABAMA at Arkansas MISSOURI OLE MISS at Florida BIGGEST/MOST 14 12 18-0 12 10 37:03 31:00	HARVARD								
vs. UCLA LOUISVILLE GEORGIA at LSU at Tennessee TEXAS A&M at Vanderbilt at South Carolina FLORIDA MISSISSIPPI STATE at West Virginia VANDERBILT at Missouri TENNESSEE at Texas A&M at Auburn ALABAMA at Arkansas MISSOURI OLE MISS at Florida BIGGEST/MOST 14 12 18-0 12 10 37:03 31:00	vs. Monmouth								
LOUISVILLE GEORGIA at LSU at Tennessee TEXAS A&M at Vanderbilt at South Carolina FLORIDA MISSISSIPPI STATE at West Virginia VANDERBILT at Missouri TENNESSEE at Texas A&M at Auburn ALABAMA at Arkansas MISSOURI OLE MISS at Florida BIGGEST/MOST 14 12 18-0 12 10 37:03 31:00	VIRGNIA TECH								
GEORGIA at LSU at Tennessee TEXAS A&M at Vanderbilt at South Carolina FLORIDA MISSISSIPPI STATE at West Virginia VANDERBILT at Missouri TENNESSEE at Texas A&M at Arkansas MISSOURI OLE MISS at Florida BIGGEST/MOST 14 12 18-0 12 10 37:03 31:00	vs. UCLA								
at LSU at Tennessee TEXAS A&M at Vanderbilt at South Carolina FLORIDA MISSISSIPPI STATE at West Virginia VANDERBILT at Missouri TENNESSEE at Texas A&M at Auburn ALABAMA at Arkansas MISSOURI OLE MISS at Florida BIGGEST/MOST 14 12 18-0 12 10 37:03 31:00	LOUISVILLE								
at Tennessee TEXAS A&M at Vanderbilt at South Carolina FLORIDA MISSISSIPPI STATE at West Virginia VANDERBILT at Missouri TENNESSEE at Texas A&M at Auburn ALABAMA at Arkansas MISSOURI OLE MISS at Florida BIGGEST/MOST 14 12 18-0 12 10 37:03 31:00	GEORGIA								
TEXAS A&M at Vanderbilt at South Carolina FLORIDA MISSISSIPPI STATE at West Virginia VANDERBILT at Missouri TENNESSEE at Texas A&M at Auburn ALABAMA at Arkansas MISSOURI OLE MISS at Florida BIGGEST/MOST 14 12 18-0 12 10 37:03 31:00	at LSU								
TEXAS A&M at Vanderbilt at South Carolina FLORIDA MISSISSIPPI STATE at West Virginia VANDERBILT at Missouri TENNESSEE at Texas A&M at Auburn ALABAMA at Arkansas MISSOURI OLE MISS at Florida BIGGEST/MOST 14 12 18-0 12 10 37:03 31:00									
at Vanderbilt at South Carolina FLORIDA MISSISSIPPI STATE at West Virginia VANDERBILT at Missouri TENNESSEE at Texas A&M at Auburn ALABAMA at Arkansas MISSOURI OLE MISS at Florida BIGGEST/MOST 14 12 18-0 12 10 37:03 31:00									
at South Carolina FLORIDA MISSISSIPPI STATE at West Virginia VANDERBILT at Missouri TENNESSEE at Texas A&M at Auburn ALABAMA at Arkansas MISSOURI OLE MISS at Florida BIGGEST/MOST 14 12 18-0 12 10 37:03 31:00									
FLORIDA MISSISSIPPI STATE at West Virginia VANDERBILT at Missouri TENNESSEE at Texas A&M at Auburn ALABAMA at Arkansas MISSOURI OLE MISS at Florida BIGGEST/MOST 14 12 18-0 12 10 37:03 31:00		ina							
MISSISSIPPI STATE at West Virginia VANDERBILT at Missouri TENNESSEE at Texas A&M at Auburn ALABAMA at Arkansas MISSOURI OLE MISS at Florida BIGGEST/MOST 14 12 18-0 12 10 37:03 31:00									
at West Virginia VANDERBILT at Missouri TENNESSEE at Texas A&M at Auburn ALABAMA at Arkansas MISSOURI OLE MISS at Florida BIGGEST/MOST 14 12 18-0 12 10 37:03 31:00		ATF							
VANDERBILT at Missouri TENNESSEE at Texas A&M at Auburn ALABAMA at Arkansas MISSOURI OLE MISS at Florida BIGGEST/MOST 14 12 18-0 12 10 37:03 31:00									
at Missouri TENNESSEE at Texas A&M at Auburn ALABAMA at Arkansas MISSOURI OLE MISS at Florida BIGGEST/MOST 14 12 18-0 12 10 37:03 31:00		<u>u</u>							
TENNESSEE at Texas A&M at Auburn ALABAMA at Arkansas MISSOURI OLE MISS at Florida BIGGEST/MOST 14 12 18-0 12 10 37:03 31:00									
at Texas A&M at Auburn ALABAMA at Arkansas MISSOURI OLE MISS at Florida BIGGEST/MOST 14 12 18-0 12 10 37:03 31:00									
at Auburn ALABAMA at Arkansas MISSOURI OLE MISS at Florida BIGGEST/MOST 14 12 18-0 12 10 37:03 31:00									
ALABAMA at Arkansas MISSOURI OLE MISS at Florida BIGGEST/MOST 14 12 18-0 12 10 37:03 31:00									
at Arkansas MISSOURI OLE MISS at Florida BIGGEST/MOST 14 12 18-0 12 10 37:03 31:00									
MISSOURI OLE MISS at Florida BIGGEST/MOST 14 12 18-0 12 10 37:03 31:00									
OLE MISS at Florida BIGGEST/MOST 14 12 18-0 12 10 37:03 31:00	at Arkansas								
at Florida BIGGEST/MOST 14 12 18-0 12 10 37:03 31:00	MISSOURI								
BIGGEST/MOST 14 12 18-0 12 10 37:03 31:00	OLE MISS								
	at Florida								
TOTALS 61:17 49:14	BIGGEST/MOS	T 14	12	18-0	12	10	37:0	31:0	10
	TOTALS						61:1	L7 49:1	.4

2017-18 Lead-Deficit Comparison

(1.4) and Patrick Patterson (1.3) achieved the feat. In 2010-11 it was Terrence Jones (1.9), Josh Harrellson (1.5) and Darius Miller (1.1). No Calipari-coached team at UK has ever had four or more players average 1.0 blocks per game or more for the season.

Strip, Swipe, Steal

It isn't just at the rim that Kentucky is using its length to change the game. With lengthy wingpsans (official measurements in the measurables section) all over the court, the Wildcats have been able to close passing lanes and pick off passes with regularity.

As a result, Kentucky is averaing 7.0 steals per game, the squad's best average since the speedy and long 2009-10 team that featured John Wall, Eric Bledsoe and DeMarcus Cousins who averaged 7.3 swipes per game.

Shai Gilgeous-Alexander has been the best of the group so far with nine steals.

The Cal-Zone?

John Calipari isn't shy in voicing his aversion to zone defenses. The way he explains it, it doesn't hold players personally accountable like man-to-man defense does and it isn't the defense his players will have to play if they are fortunate enough to make it to the NBA.

But, as Calipari conceded after comeback victory vs. Utah Valley that was fueled by his surprising move to go to a 2-3 zone in the second half, he also has a responsibility to win, and the best way to do that with this team given its length may just be to use a zone.

It's a small sample size, but when the Wildcats went to the zone against the Wolverines, it flipped the game. UK exclusively used a 2-3 zone during a game-changing 18-0 run that turned a 12-point deficit into a six-point UK lead it would never relinquish.

During the run, the Wildcats forced four turnovers and held Utah Valley without a field goal for 4:19 of game time. The Wildcats eventually mixed up the defense with some man defense later in the half (using both later in the game, Kentucky had another stretch of 5:34 where it held the Wolverines without a made shot), but Utah Valley couldn't crack the Wildcat D from that point forward.

Calipari, who has always entertained but never really bought into using a zone during his nine seasons at UK, admitted after the Utah Valley win that this may be the team that finally forces him to use it more.

"The issue becomes I have a responsibility to teach these kids how to play pick-and-roll defense, how to stay in front of people, man-to-man," Calipari said after the Utah Valley game. "I mean, from here on there is no more zone. I mean, they're going to have to learn. But I also have a responsibility to win, so I'll play as much as I have to, to win a game. ... Whatever this team needs, I'm going to have to do."

Despite the zone working to its favor in the win over Utah Valley, UK did not turn to it at all in a win over Vermont or against Kansas.

Off and Running

Kentucky certainly won't ease into its 2017-18 schedule.

The Wildcats opened the season with three games in five days, the third of which concluded with the matchup vs. Kansas on Tuesday in Chicago for the State Farm Champions Classic. But at least the Wildcats will get a breather after the stretch, right? Wrong.

November as a whole is packed with games. UK will play seven games in 17 days to start the season before a small gap between the UIC (Nov. 26) and Harvard (Dec. 2) games.

Diallo, Knox Tabbed to National POY Watch Lists

Although just freshmen, Kentucky men's basketball players Hamidou Diallo and Kevin Knox were both on the preseason watch lists for the Oscar Robertson Trophy, the Nasmith Trophy and the Wooden Award, honoring the nation's best player.

The Oscar Robertston Trophy is presented annually by the U.S. Basketball Writers Association to the national player of the year, the Naismith Trophy is presented by the Atlanta Tip Off Club and the Naismith Memorial Basketball Hall of Fame and the Wooden Award is presented by the Los Angeles Athletic Club.

The Wildcats' Anthony Davis won all three awards in 2012 as he led Kentucky to the national championship.

Kentucky Picked to Win 49th SEC Title

The Kentucky men's basketball program finds itself in familiar territory under the direction of ninth-year head coach John Calipari. A select panel of media voted the Wildcats to once again win the Southeastern Conference championship. Should Kentucky achieve that standard, it would mark the sixth regular-season title under Calipari and the program's 49th overall.



CATS IN THE NBA

At the beginning of the 2017-18 season, 27 former Wildcats were on an opening-day roster, more than any other school in the country. The following listing is as of opening day.

Name	Team
Bam Adebayo	Miami Heat
Eric Bledsoe	Phoenix Suns
Devin Booker	Phoenix Suns
Willie Cauley-Stein	Sacramento Kings
DeMarcus Cousins	New Orleans Pelicans
Anthony Davis	New Orleans Pelicans
De'Aaron Fox	Sacramento Kings
Andrew Harrison	Memphis Grizzlies
Dakari Johnson	Oklahoma City Thunder
Enes Kanter	New York Knicks
Michael Kidd-Gilchrist	Charlotte Hornets
Brandon Knight	Phoenix Suns
Skal Labissiere	Sacramento Kings
DeAndre Liggins	Milwaukee Bucks
Trey Lyles	Denver Nuggets
Jodie Meeks	Washington Wizards
Darius Miller	New Orleans Pelicans
Malik Monk	Charlotte Hornets
Jamal Murray	Denver Nuggets
Nerlens Noel	Dallas Mavericks
Patrick Patterson	Oklahoma City Thunder
Alex Poythress	Indiana Pacers
Julius Randle	Los Angeles Lakers
Rajon Rondo	Sacramento Kings
Karl-Anthony Towns	Minnesota Timberwolves
Tyler Ulis	Phoenix Suns
John Wall	Washington Wizards

Several former Wildcats are among the NBA league leaders in the major statistical categories. Stats are through Nov. 14. Former UK players are in BOLD.

Points Per Game

- 1. Giannis Antetokounmpo (Bucks) 31.3

 4. DeMarcus Cousins (Pelicans) 28.2

- 4. Devintous Cousins (Pelicans) 26.2

 13. Devin Booker (Suns) 23.2

 20. Karl-Anthony Towns (Timberwolves) 21.2

Rebounds Per Game

- 1. Andre Drummond (Pistons) 15.6
- 2. DeMarcus Cousins (Pelicans) 14.0
- 5. Anthony Davis (Pelicans) 11.9
- 8. Karl-Anthony Towns (Timberwolves) 11.2 9. Enes Kanter (Knicks) 11.0

Assists Per Game

- 1. James Harden (Rockets) 10.3
- 3. John Wall (Wizards) 9.7
- 18. DeMarcus Cousins (Pelicans) 5.8

Blocks Per Game

- 1. Rudy Gobert (Jazz) 2.50
- T2. Anthony Davis (Pelicans) 2.23
- T5. Karl-Anthony Towns (Timberwolves) 1.77
- 10. DeMarcus Cousins (Pelicans) 1.64

Field-Goal Percentage

- 1. Clint Capela (Rockets) .697
- 3. Enes Kanter (Knicks) .636
- 11. Julius Randle (Lakers) .581
- 15. Anthony Davis (Pelicans) .565
- 19. Karl-Anthony Towns (Timberwolves) .544

Steals Per Game

- 1. Paul George (Thunder) 2.54
- T14. DeMarcus Cousins (Pelicans) 1.64

Double-Doubles

- 1. DeMarcus Cousins (Pelicans) 13
- 2. Anthony Davis (Pelicans) 11 3. Karl-Anthony Towns (Timberwolves) 10
- T15. Enes Kanter (Knicks) 6
- T18. John Wall (Wizards) 5

It's the 13th time since the 1998-99 season the Wildcats are the overall preseason favorite. UK was picked to win the title a season ago and did not disappoint. Calipari has directed his teams to regular-season SEC crowns in 2010, 2012, 2015, 2016 and 2017.

Each school selected media members that cover their team and additional media from across the nation were selected by the conference office to comprise the voting panel. Points were compiled on a 14-13-12-11-10-9-8-7-6-5-4-3-2-1 basis. Each media member also voted for two All-SEC teams.

UK Starts Season in Top Five

Despite losing nearly 93 percent of its scoring and almost 77 percent of its rebounding from a season ago, Kentucky began the season in the top five of both major polls. The Wildcats were No. 4 in the USA Today Coaches Poll and No. 5 in the Associated Press Top 25 to start the year.

It's the ninth consecutive season under head coach John Calipari that Kentucky began the season ranked among the top 25 teams in the country in both polls. As a matter of fact, the Wildcats have been ranked in the preseason top five in both polls in eight of Calipari's nine seasons, including seven straight.

Seven Kentucky opponents entered the 2017-18 season ranked in one or both of the polls, including three top-10 opponents in Kansas (Nov. 14), Florida (Jan. 20, March 3) and West Virginia (Jan. 27). UK will also face nationally ranked Louisville (Dec. 29), UCLA (Dec. 23), Alabama (Feb. 17) and Texas A&M (Jan. 9, Feb. 10).

Four Players on Hall of Fame Watch Lists

Freshmen Hamidou Diallo, Kevin Knox, Nick Richards and PJ Washington were tabbed as members of the preseason watch lists for their positional player of the year awards presented by the Naismith Memorial Basketball Hall of Fame.

Diallo is on the list for the Jerry West Award for the nation's best shooting guard. Malik Monk was the winner of the award a season ago, a first in program history. Knox was tabbed to the Julius Erving list for the best small forward. Richards is among the candidates for the Kareem Abdul-Jabbar list for the best center, and Washington is on the Karl Malone list for the best power forward.

By mid-February, each watch list of 20 players will be narrowed down to just 10. In March, five finalists will be presented to the various awards' committees and the Hall of Fame's selection committee. The winner of the 2017 positional awards will be presented at the ESPN College Basketball Awards Show in Los Angeles on April 7. Broadcast information will be released at a later date.

Two Wildcats Selected to Preseason All-SEC Teams

Two players were selected to the preseason All-SEC squads. Freshman Hamidou Diallo was picked to the first team by the league's media and the second team by the coaches, while classmate Kevin Knox was tabbed to the second team by the media and the first team by the head coaches.

Conference play opens Dec. 30 and the 2018 SEC Tournament is set to begin March 7 at the Scottrade Center in St. Louis.

Wildcats Banged Up

It feels like the Wildcats have already dealt with a season's worth of injuries before the regular season even began.

Three Wildcats -- Jarred Vanderbilt, Jemarl Baker and Tai Wynyard -- have all dealt with various ailments.

It was announced at the end of September that Vanderbilt would be out until at least January after suffering an injury to his left foot.

After consulting with his family and medical personnel, Vanderbilt has decided to delay surgery and re-evaluate his injury in the next couple of weeks. John Calipari recently said he's hopeful Vanderbilt could return to the practice court by the end of

Baker has been sidelined the last few weeks with a left knee injury. He underwent knee surgery on Oct. 27 and is expected to miss three months. Wynyard missed UK's first exhibition game vs. Thomas More College with a facial injury.

Forever Young

It seems like with every John Calipari team youth is the story, but this year's team is on a whole new level.

Zero seniors. Eight freshmen. Nearly 93 percent of last season's scoring and almost 77 percent of the rebounding gone. And the leading returner, Wenyen Gabriel, averaged just 4.6 points and 4.8 rebounds a year ago. For another perspective, only Mississippi Valley State (386) and Pittsburgh (648) return fewer minutes from last season than the Wildcats (890), according to a recent survey sent to all Division I men's basketball schools.

Even for a Calipari-coached team, this team could be historically young. Entering the 2017-18 season, the average age of the Wildcats' roster is just 19.43 years old. In the same survey, only Chattanooga has reported having a younger roster with an average age of 19.31 years old.

Although all of Calipari's teams have been young, they've all had some sort of veteran presence. The 2010 team with John

Measurables

Top Wing Span

- 1. Nick Richards 7'5'
- 2. PJ Washington 7'3"
- 3. Sacha Killeya-Jones 7'2"
- 4. Jarred Vanderbilt 7'1"
- T5. Hamido Diallo 7'0.25"
- T5. Kevin Knox 7'0.25'

Top Reach

- 1. Nick Richards 9'2.50"
- 2. Sacha Killeya-Jones 9'2"
- T3. Wenyen Gabriel 9'0"
- T3. Kevin Knox 9'0"
- T3. Jarred Vanderbilt 9'0"

T3. Tai Wynyard - 9'0"

Maximum Vertical

- 1. Hamidou Diallo 44.5"
- 2. PJ Washington 43.0"
- 3. Jarred Vanderbilt 39.5"
- T4. Wenyen Gabriel 37.5"
- T4. Kevin Knox 37.5"

No-Step Vertical

- 1. Hamidou Diallo 36.0"
- 2. PJ Washington 35.5"
- 3. Jarred Vanderbilt 34.0"
- 4. Wenyen Gabriel 32.5"

5. Nick Richards - 32.0"

Top Hand Width

- 1. Sacha Killeya-Jones 11.0"
- 2. Nick Richards 10.5"
- 3. PJ Washington 10.25"
- T4. Jarred Vanderbilt 10.0"
- T4. Tai Wynyard -10.0"

3/4 Court Sprint

- 1. Hamidou Diallo 3.10
- 2. Kevin Knox 3.22
- 3. Jarred Vanderbilt 3.28
- 4. Shai Gilgeous-Alexander 3.29
- 5. Wenyen Gabriel 3.32



Wall and DeMarcus Cousins had Patrick Patterson. The 2012 national title squad featured Darius Miller. The unforgettable 2015 team that flirted with an undefeated season had Willie Cauley-Stein and Alex Poythress.

In another recent survey, Kentucky's lineup features more underclassmen without a senior on the roster than any other school in the country. The Wildcats are one of just a handful of schools without any seniors on the roster and are tied for the fewest amount of upperclassmen (juniors and seniors) with just two. It's worth noting that those upperclassmen are walkons.

It remains to be seen where UK stacks up to the rest of the nation experience wise in Ken-Pom.com's annual experience rankings, but by just about any other measure, the Wildcats are one youngest teams in the nation yet again.

Recruit and Reload

With everything the Wildcats lost last season to the professional ranks and graduation, help is on the way in the form of a historic recruiting class.

The Recruiting Services Consensus Index, which tallies major recruiting rankings and plugs them into a formula to calculate a consensus ranking, not only rated UK's 2017 class the best of the season – it measures this group as the best ever.

With 582 points in its recruiting calculations, this 2017 Kentucky group beat out another Wildcat class – the 2013 haul – to claim the title as the best recruiting class ever. That 2013 group had 557 points and consisted of Julius Randle, Andrew Harrison, Aaron Harrison, Dakari Johnson, James Young, Marcus Lee and Derek Willis. The RSCI rankings began in 1998.

The 2017 class consists of Kevin Knox (No. 10), Jarred Vanderbilt (No. 13), PJ Washington (No. 14), Nick Richards (No. 18), Quade Green (No. 23), Shai Gilgeous-Alexander (No. 30), Hamidou Diallo (No. 46) and Jemarl Baker (No. 72).

The RSCI includes individual player rankings from all of the major recruiting services, which this season featured Rivals, Scout, 247Sports and longtime recruiting analyst Van Coleman. The RSCI formula uses each of those services' rankings (only the top 100) players to assign a point value to each recruit. Using the point totals for all the five major services, it then adds the totals for all players in a class for the team's final score.

UK has ranked No. 1 in the RSCI in seven of Calipari's nine classes at Kentucky.

If all five RSCI sources had counted Diallo with the 2017 class, the Wildcats' score would have been closer to 630, according to the site.

Another Demanding Schedule

Kentucky's young team will be put to the test early and often with another formidable schedule.

Twelve of UK's 13 nonconference opponents in the upcoming season made a postseason tournament in 2017, including eight who made the NCAA Tournament. Three of those advanced to the Sweet 16 or better.

Five nonconference teams finished the 2016-17 season with an RPI in the top 50 and four

ended the season in both the Associated Press Top 25 and USA Today Coaches Poll. All told, Kentucky's 2017-18 nonconference opponents combined for a record of 314-134 in 2016-17, a .701 winning percentage.

Kentucky's nonconference schedule will see the Wildcats play in premier venues such as the United Center in Chicago (vs. Kansas) and Madison Square Garden in New York (vs. Monmouth), take them to a Big Blue Nation favorite in New Orleans (vs. UCLA), and feature a difficult trip to Morgantown, West Virginia, to play the West Virginia Mountaineers.

And that doesn't even include an arduous league schedule in what is expected to be a much-improved Southeastern Conference.

A quarter of ESPN's top-100 recruits in the 2017 class signed to play in the SEC. The league is coming off a season in which its teams combined to go 11-5 in the NCAA Tournament and had three teams advance to the Elite Eight.

Seven UK opponents entered the 2017-18 season ranked in one or both of the major polls, including three top-10 opponents.

Tall Order Facing These Cats

John Calipari has said before that you can teach shooting, defense and effort, among other things, but you can't teach height and you can't teach length. This group of Wildcats has both.

The average wingspan of this Kentucky team is just over 6-foot-9. Take out walk-ons Jonny David and Dillon Pulliam and the average wingspan of the scholarship players increases to more than 6-10.

Seven players on the roster have a wingspan of 7 feet or more, making this is a potentially devastating shot-blocking team.

Just in terms of pure height, the Wildcats average better than 6-6 in height. Of John Calipari's nine teams at Kentucky, only his 2009-10 and 2010-11 teams had a taller average height.

According to kenpom.com, UK's average height of 79.0 is the fifth-tallest in the country. Syracuse, San Jose State, Iowa and Duke are the only teams taller than the Cats. The Orange lead the country at 79.7.

International Cats

The Wildcats were well represented in international basketball this summer.

Hamidou Diallo, PJ Washington, Tai Wynyard and John Calipari all were part of the 2017 FIBA World Cup in Cairo. Sacha Killeya-Jones and Brad Calipari also traveled abroad this summer to play basketball.

Diallo and Washington, coached by John Calipari, captured a bronze medal for Team USA, while Wynyard was the star for the New Zealand Junior Tall Blacks.

Washington led Team USA in scoring at 12.9 points per game and added 5.1 rebounds and 2.2 assists. Diallo contributed 10.9 points, 3.9 rebounds, 2.3 assists and 1.1 steals per game. Wynyard led the Junior Tall Blacks in scoring at 14.3 points per game and rebounding with 9.3 boards per outing.

Kevin Knox made the final 16 cuts for Team USA before the roster was trimmed to 12,

	U	IK's	Re	cor	d vs	. Al	P Ro	ınk	ed C	pp	one	nts	an	d as	s an	AP	Ra	nke	d O	ppa	ner	nt U	nde	er Co	oac	h C	al	
	Т													Or	pone	nt Ra	nk										1	
Kentucky (RK)	1	2	3	4	5	6	7	8	9	10	11	12	13	14	15	16	17	18	19	20	21	22	23	24	25	RV	NR	TOTAL
1	-	0-1	0-1	1-0	2-0	2-0	-	2-0	1-0	-	0-1	-	-	-	-	2-0	1-0	1-0	-	1-0	3-0	1-0	-	-	-	6-2	46-2	69-7
2	-	-	-	-	1-0	0-1	-	-	-	-	-	1-0	1-0	-	1-0	-	1-0	-	0-1	-	-	-	-	-	-	4-0	22-0	31-2
3	-	-	-	-	-	-	-	-	0-1	-	-	1-0	-	-	-	-	-	-	-	0-1	-	-	-	-	-	1-0	17-0	19-2
4	-	0-1	-	1-0	-	-	-	-	-	-	-	-	-	1-0	-	-	-	-	-	-	-	-	-	-	1-0	1-0	6-2	10-3
5	-	-	-	-	-	-	-	-	-	1-0	-	-	-	-	-	-	-	-	-	-	-	-	-	1-0	-	-	8-0	10-0
6	-	-	-	-	0-1	-	1-0	1-0	-	0-1	-	-	-	-	-	-	-	-	1-0	-	-	-	-	-	-	1-0	6-0	10-2
7	-	-	-	0-1	-	-	-	-	-	-	-	-	-	-	-	-	-	-	-	-	-	-	-	-	-	-	-	0-1
8	-	-	-	-	-	-	-	-	-	-	-	-	1-0	-	-	-	-	-	-	-	-	-	-	0-1	-	1-3	7-0	9-4
9	-	-	-	-	-	-	-	-	-	-	-	-	-	-	-	-	-	-	-	-	-	-	-	-	-	-	3-1	3-1
10	-	-	-	-	-	-	-	-	-	-	-	-	-	0-1	-	-	-	-	-	-	-	-	-	-	-	0-3	4-1	4-5
11	1-0	-	-	-	-	-	1-0	-	0-1	-	-	-	1-0	-	-	-	-	0-1	-	-	-	2-0	-	-	-	-	6-1	11-3
12	-	-	-	-	-	-	-	-	-	-	-	-	-	-	-	1-0	-	-	-	-	-	-	-	-	-	1-0	1-1	3-1
13	-	-	-	-	-	-	-	-	-	-	-	-	-	-	-	-	-	-	-	-	-	-	-	-	-	-	6-1	6-1
14	-	-	0-1	-	-	-	-	-	-	-	-	-	-	-	-	-	-	-	-	-	-	-	-	-	-	1-1	7-1	8-3
15	-	-	-	-	-	-	-	-	-	-	-	1-0	-	-	-	-	-	-	-	-	-	-	-	-	-	1-0	3-0	5-0
16	-	-	-	-	-	-	-	-	-	-	-	-	-	-	-	-	1-0	-	-	-	-	-	-	-	-	-	3-1	4-1
17	-	-	-	-	-	-	-	-	-	-	-	-	-	-	-	-	-	-	-	-	-	-	1-0	-	-	-	2-2	3-2
18	-	-	-	-	-	-	-	-	-	-	-	-	-	-	-	-	-	-	-	-	-	-	0-1	-	-	1-0	4-0	5-1
19	-	-	-	1-0	-	-	-	-	-	-	-	-	-	-	-	-	-	-	-	-	-	-	-	-	-	-	1-0	2-0
20	-	-	-	0-1	-	-	-	-	-	-	-	-	-	-	-	-	-	-	-	-	1-0	-	-	-	-	-	3-1	4-2
21	-	-	-	-	-	-	-	-	-	-	-	-	-	-	-	-	-	-	-	-	-	-	-	-	-	-	-	-
22	-	-	-	-	-	-	-	-	-	-	-	-	1-0	-	-	-	-	-	-	-	-	-	-	-	-	1-0	5-1	7-1
23	-	-	-	-	-	-	-	-	-	-	-	-	-	-	-	-	-	-	-	-	-	-	-	-	-	-	2-0	2-0
24	-	-	-	-	-	-	-	-	-	-	-	-	-	-	-	-	-	-	-	-	-	-	-	-	-	-	-	-
25	0-1	-	-	-	-	-	0-1	-	-	-	-	-	-	-	-	-	-	-	-	-	-	-	-	-	-	-	1-1	1-3
RV	0-1	1-0	-	-	1-0	-	1-0	-	-	-	-	1-0	-	-	-	-	-	0-1	-	-	-	-	-	-	-	-	3-0	7-2
NR	-	-	-	0-1	-	-	-	-	-	-	1-0	-	-	-	-	1-0	-	-	-	-	-	-	-	-	-	-	-	2-1
	4.3	4.3				2.4	2.4	2.0	4.2									4.3									Total	235-48
TOTAL	1-2	1-2	0-2	3-3	4-1	2-1	3-1	3-0	1-2	1-1	1-1	4-0	4-0	1-1	1-0	4-0	3-0	1-2	1-1	1-1	4-0	3-0	1-1	1-1	1-0	-	Total	50-23

but he pulled his name from contention after suffering a minor hamstring injury. Shai Gilgeous-Alexander declined an invite to join the Canadian national team for its training camp.

Meanwhile, Killeya-Jones attended Great Britain's national training camp in August to compete for a spot on Great Britain's FIBA EuroBasket 2017 team, while Brad Calipari went on an international basketball trip with Global Sports Academy to Croatia. He averaged 14.3 points, 6.5 assists and 3.3 rebounds in four games.

Always Efficient

According to Ken Pomeroy's calculations on kenpom.com, UK's teams under John Calipari have consistently ranked among the most efficient teams in the country per possession.

Year	Offense (Rank)	Defense (Rank)	Overall
2018	113.8 (12)	89.4 (5)	6th
2017	119.1 (12)	91.4 (7)	4th
2016	120.4 (5)	98.0 (53)	6th
2015	119.3 (5)	86.5 (2)	1st
2014	117.6 (10)	96.9 (41)	11th
2013	108.8 (42)	99.1 (129)	42nd
2012	122.9 (2)	88.2 (9)	1st
2011	118.1 (7)	90.4 (15)	6th
2010	116.1 (15)	86.2 (6)	3rd

numbers through Nov. 15

Three is Better Than Two

Kentucky and UNLV went back and forth all season long last year for the claim of having the longest active streak of consecutive games with a made 3-pointer. Fittingly, both schools reached a historic milestone -- 1,000 straight games -- within a few hours of each other.

UK just beat out the Runnin' Rebels by mere hours, becoming the first school ever to hit a 3-pointer in 1,000 straight games with a trey at Alabama on Feb. 11, 2017. Freshman guard Malik Monk, UK's leader in 3-point field goals last season, got the Wildcats to 1,000 straight games with a 3-pointer from the right wing with 15:26 to go in the first half. UNLV would match it later in the day.

Kentucky passed UNLV for the nation's longest active streak of consecutive games with a made 3-pointer in its final game of 2015-16. UK has now knocked down at least one 3-pointer in 1,016 consecutive games. UNLV has hit one in 1,007 straight, through games on Nov. 14

The Cats' last game without a made 3-pointer came against Seton Hall on Nov. 26, 1988 a "three-point" loss in the Great Alaska Shootout. The streak began on Nov. 28, 1998, in an 89-71 win vs. California.

The Wildcats' record during the 1,016-game streak is 785-231.

Cats Deliver the Knockout Punch

UK is 216-4 (.982) in the John Calipari era when leading by at least 10 points at any time in the contest. Two of those four losses (a 21-point lead at Tennessee and a 12-point lead at Auburn) came during the 2015-16 campaign. Two other losses came during the 2012-13 season when UK gave up an 11-point first-half lead and lost 59-55 at Alabama and vs. Kansas in 2016-17 when the Wildcats failed to capitalize on a 12-point first-half lead. The loss to Kansas was the first and only to a nonconference opponent when leading by 10 or more in the Calibari era.

Perhaps most impressive of all is that 72.1 percent of games Calipari has coached in at Kentucky have produced 10-point leads at some point during the game for UK. The Wildcats have led by 10 points or more in a whopping 86.1 percent of Calipari's 251 career wins at Kentucky.

Big-Game Cal, Cats

John Calipari's teams aren't just good against the best teams in the country, they're great. Not only does Kentucky have a 50-23 record (.685) vs. Associated Press Top 25 teams, UK is 5-3 when both teams are ranked in the AP top five under Calipari.

All-time, Calipari is 11-7 when both teams are ranked in the AP top five. When both teams are ranked in the AP Top 25, Calipari's all-time record is 75-47, including a 44-19 mark at Kentucky. When both are ranked in the top 10 he has a 24-15 record, including 13-8 at

Taking Care of Business

Kentucky's 50-23 record vs. opponents ranked in the Associated Press Top 25 in John Calipari's tenure is impressive, but the Wildcats' ability to beat all-comers can't be overlooked. Under Calipari, UK is 201-31 vs. unranked competition, an .866 winning percentage.

The Wildcats' loss to Tennessee during the 2016-17 season was its first since falling at unranked Vanderbilt on Feb. 27, 2016.

A Winning Institution

Both the UK men's and women's basketball teams posted an eighth straight 20-win season in 2016-17. Kentucky is one of just three institutions (Duke and BYU) in the NCAA that have seen both their men's and women's basketball programs tally 20 or more wins in each of the last eight seasons.

S-E-C! S-E-C! S-E-C!

Kentucky has the unquestionable reputation as the league's gold standard. Since the SEC's inception in 1932-33, the Wildcats have been the most dominant team in the league, recording a 972-270 mark (.783) in regular-season conference play. Only two other teams have won more than 700 regular-season SEC games (Alabama, Tennessee), and no other team has a better winning percentage.

- UK has averaged 11.6 wins and only 3.2 losses per season in 84 seasons in the SEC
- Kentucky has won 48 SEC titles and 30 SEC Tournament championships
- The Wildcats have won 15 of the last 25 SEC Tournament titles
- UK has won at least a share of five of the last eight SEC regular-season championships under head coach John Calipari
- Kentucky has played in the championship game of the SEC Tournament in seven of Calipari's eight seasons following its 2017 title
- The SEC was 11-5 in NCAA Tournament games in 2017 with three teams in the Elite Eight
- Six SEC teams are receiving votes in the Associated Press Top 25, a testament to the league's strength this season
- Nine SEC schools have recruiting classes that ranked in the top 40 of ESPN's 2017 national rankings. A quarter of all ESPN's top 100 players signed with SEC schools
- SEC teams went a perfect 15-0 on the opening weekend of the season. The SEC was the only league in the country to go undefeated on opening weekend

Hold Them to 55

Defense has always been a recipe for success for the Wildcats under John Calipari. The special ingredient: 55 points. UK is a perfect 63-0 under Calipari when holding the opponent to 55 points or fewer. The Wildcats are 147-5 under Calipari when limiting the opponent to 63 points or less.

Wall Inducted into UK Athletics Hall of Fame

John Wall was inducted into the UK Athletics Hall of Fame as a member of the 2017 class in September.

Wall was the first national player of the year in program history as winner of the Adolph Rupp Trophy. He was named 2010 USBWA National Freshman of the Year, a Consensus First Team All-American, 2010 SEC Player of the Year by Associated Press and SEC Coaches, SEC Freshman of the Year by the AP, First Team All-SEC and SEC Tournament MVP.

Wall led UK to a No. 1 national ranking, SEC regular-season championship and the SEC Tournament championship. He set the single-season assists record with 241 assists (broken in 2016 by Tyler Ulis) and averaged 16.6 points and 6.5 assists. He was the first No. 1 overall NBA Draft pick in UK history. A four-time NBA All-Star through his first seven seasons, he has averaged double-figure scoring every season. Wall was tabbed to the All-NBA Third Team in 2017. He is the Washington franchise career leader in assists and steals.

Best in the Bluegrass

Kentucky has been dominant against teams in the state under John Calipari. UK is 15-2 against in-state foes with Calipari at the helm.

The mark also includes an 8-2 mark vs. Louisville. Two of the victories over the Cardinals came in postseason play. UK had its four-game winning streak snapped last season, but has won all four meetings played in Rupp Arena. Louisville's two wins have come by a combined six points.

Here's a list of the meetings between the state's two premier programs since Cal took over at UK:

- Jan. 2, 2010 UK won 71-62 at Rupp Arena
- Dec. 31, 2010 UK won 78-63 at KFC YUM! Center
- Dec. 31, 2011 UK won 69-62 at Rupp Arena
- March 31, 2012 UK won 69-61 at the Superdome (NCAA Final Four in New Orleans)
- Dec. 29, 2012 Louisville won 80-77 at KFC YUM! Center
- Dec. 28, 2013 UK won 73-66 at Rupp Arena
- March 28, 2014 UK won 74-69 at Lucas Oil Stadium (NCAA Sweet 16 in Indianapolis)
- Dec. 27, 2014 UK won 58-50 at KFC YUM! Center
- Dec. 26, 2015 UK won 75-73 at Rupp Arena
- Dec. 21, 2016 Louisville won 73-70 at KFC YUM! Center

Success Rate

The Wildcats received an NCAA award in the spring of 2017 for placing in the top 10 percent of all men's basketball teams in the country in the NCAA's annual Academic Progress Rate. UK scored a perfect 1,000.

It's the third straight year the men's basketball team received the award and the fourth time since 2009.

The APR provides a real-time look at a team's academic success by the progress of each student-athlete on scholarship. The APR measures academic eligibility, retention and graduation. The scores are a four-year composite, covering the 2012-13 through 2015-16 school years

Every Division I sports team across the nation calculates its APR each academic year, similar to a report card. Scholarship student-athletes each semester earn one point for remaining eligible and one point for staying in school or graduating.

UK has received a perfect 1,000 mark in each of the last four single-year APR rates.



Points	Per Poss	ession
Game	Off. PPP	Def. PPP
UTAH VALLEY	1.03	0.89
VERMONT	1.09	1.03
vs. Kansas	0.87	0.93
ETSU		
TROY		
FORT WAYNE		
UIC		
HARVARD		
vs. Monmouth		
VIRGINIA TECH		
vs. UCLA		
LOUISVILLE		
GEORGIA		
at LSU		
at Tennessee		
TEXAS A&M		
at Vanderbilt		
at South Carolina		
FLORIDA		
MISSISSIPPI STATE		
at West Virginia		
VANDERBILT		
at Missouri		
TENNESSEE		
at Texas A&M		
at Auburn		
ALABAMA		
at Arkansas		
MISSOURI		
OLE MISS		
at Florida		

Overall

Kentucky offensive high - 1.09 vs. VERMONT Kentucky offensive low - 0.87 vs. Kansas Kentucky SEC offensive high -

Kentucky SEC offensive low -

Kentucky postseason high -

Kentucky postseason low -

Opponent offensive high - 1.03 vs. VERMONT Opponent offensive low - 0.89 vs. UTAH VALLEY

Opponent SEC offensive high -

Opponent SEC offensive low -

Opponent postseason high -

Opponent postseason low -

The NCAA cut score to compete in the 2016-17 postseason is a 930 four-year APR. Teams scoring below 930 can face consequences intended to direct additional focus on academics. Those penalties can include practice restrictions and playing-season reductions.

UK Tops Nation with 27 Players on NBA Opening-Day Rosters

Kentucky's unprecedented success with helping players reach the NBA has surpassed a new level of extreme. At the start of the 2017-18 NBA season, a whopping 27 players on NBA opening-day rosters played and finished their college basketball careers at the University of Kentucky, the nation's most prolific NBA player-producing program in the country. UK's 27 players are once again far and away the most of any college basketball program. Duke is in second with 20 former players and North Carolina and Kansas each have 16 on opening-day rosters.

Of the 489 players in the NBA to start the 2017-18 season, more than 5.5 percent played and finished their college basketball careers at UK. Seven NBA teams feature multiple Wildcats.

All told, UK's 27 players are represented on 15 of the league's 30 teams. Of the 27 Wildcats on an opening-day NBA roster, head coach John Calipari has coached 25 of them. With Tyreke Evans (Memphis Grizzlies) and Derrick Rose (Cleveland Cavaliers), who played for Calipari at Memphis, Calipari has coached 27 players on 2017-18 opening-day rosters, the most of any coach.

The Wildcats also have a handful of players on the doorstep of the league in the NBA G-League, including Aaron Harrison, Mychal Mulder, Marquis Teague, Derek Willis and James Young, and several others playing professionally internationally.

Kentucky has experienced unprecedented success at putting players in the NBA under Calipari. In the eight seasons of the Calipari era, 31 players have been selected in the NBA Draft, more than any other school. Included in the recent run are 24 first-round picks, three No. 1 overall selections (Anthony Davis, Karl-Anthony Towns and John Wall), seven top-five picks and 17

Using figures compiled by basketball-reference.com and spotrac.com, Calipari-coached players only (which includes Rose and Evans but not Jodie Meeks or Rajon Rondo) have amassed nearly \$1.5 billion in career NBA contracts (\$1.455 billion). In the eight seasons Calipari has been the head coach at Kentucky, his players have totaled more than \$1.09 billion in NBA contracts.

In just the 2017-18 season alone, UK players are slated to make more than \$178 million. Calipari-coached players only (which includes Rose and Evans but not Meeks or Rondo) will make more than \$177 million.

UK's growing NBA contingent is already off to a fast start to the 2017-18 season:

- · According to Basketball Reference, Davis is the only player since 1983-84 to post 95-plus points and 50-plus rebounds in the first three games of a season
- · DeMarcus Cousins returned to Sacramento, his former team, for the first time by recording 41 points, 23 rebounds and six assists. It is the first time a player scored at least 40 points, grabbed at least 20 rebounds and dished out at least five assists since Chris Webber did it on Jan. 5, 2001. According to NBA.com/stats, he is the first player with at least 40 points, at least 20 rebounds and at least six assists on 50-percent shooting since Bob McAdoo did it on Jan. 15, 1976
- Malik Monk became the first Charlotte rookie to score 25 or more points in a game since Michael Kidd-Gilchrist in December of 2012 when he netted 25 on Nov. 1
- In November, Devin Booker became the fourth-youngest player in league history to reach 3,000 points behind LeBron James, Kevin Durant and Carmelo Anthony
- Towns recorded his 122th double-double of his career in his 175th career game. According to the Timberwolves public relations staff, in the past 35 years, only Shaquille O'Neal, Tim Duncan and David Robinson have recorded more double-doubles in their first 175 games
- In mid-November, Booker joined Charlie Scott as the only two players in franchise history to have at least five 30-point performances through the season's first 14 games



KENTUCKY BY THE NUMBERS

Date	Opponent	Result	Points	Rebounds	Blocks	Steals	Assists
N.10	[-/-] UTAH VALLEY	W, 73-63	Diallo - 18^	Gabriel - 13^	Two with 3	Two with 4^	Two with 4
N.12	[-/-] VERMONT	W, 73-69	Washington - 17^	Washington - 10 [^]	Four with 1 [^]	G. Alexander - 2^	Green - 4
N.14	[4/3] Kansas²	L, 65-61	Knox - 20^	Two with 9^	Washington - 4 [^]	G. Alexander - 3^	Diallo - 4
N.17	[-/-] ETSU ³						
N.20	[-/-] TROY ³						
N.22	[-/-] FORT WAYNE ³						
N.26	[-/-] UIC⁴						
D.2	[-/-] HARVARD						
D.9	[-/-] Monmouth ⁴						
D.16	[-/-] VIRGINIA TECH						
D.23	[-/-] UCLA ⁵						
D.29	[-/-] LOUISVILLE						
D.31	[-/-] GEORGIA*						
J.3	[-/-] at LSU*						
J.6	[-/-] at Tennessee*						
J.9	[-/-] TEXAS A&M*						
J.13	[-/-] at Vanderbilt*						
J.16	[-/-] at South Carolina*						
J.20	[-/-] FLORIDA*						
J.23	[-/-] MISSISSIPPI STATE*						
J.27	[-/-] at West Virginia ⁶						
J.30	[-/-] VANDERBILT*						
F.3	[-/-] at Missouri*						
F.6	[-/-] TENNESSEE*						
F.10	[-/-] at Texas A&M*						
F.14	[-/-] at Auburn*						
F.17	[-/-] ALABAMA*						
F.20	[-/-] at Arkansas*						
F.24	[-/-] MISSOURI*						
F.28	[-/-] OLE MISS*						
M.3	[-/-] at Florida*						
	es in BOLD CAPS ; Exhibition games in <i>ita</i>	alics; *SEC	Times Led	Times Led	Times Led	Times Led	Times Led
	game leader		D: II 4				D'alla 4
	rucky Cares Classic (Rupp Arena) mpions Classic (United Center Chicago)		Diallo - 1 Knox - 1	Gabriel - 1 Killeya-Jones - 1	Gabriel - 2 Washington - 2	GAlexander - 3 Knox - 1	Diallo - 1 GAlexander - 1
	ph Rupp Classic (United Center Chicago)		Washington - 1	Richards - 1	Diallo - 1	KIIOX - T	Green - 1
	Sports Classic (Madison Square Garden	New York)		Washington - 1	GAlexander - 1		Knox - 1
5 - CBS	Sports Classic (Smoothie King Center N	lew Orleans)			Richards - 1		
6 - Big 1	12/SEC Challenge (WVU Coliseum Morg	gantown,					

	Wins vs. Losses													
Result	FG%	Opp. FG%	3-Pt. FG%	Opp 3-Pt. FG%	FT%	RPG	APG	TOPG	BPG	SPG	PPG	Opp PPG		
Wins	.426	.430	.333	.319	.739	37.0	16.0	12.0	6.0	7.0	73.0	66.0		
Losses	418	353	231	286	667	39.0	14.0	18.0	10.0	7.0	61.0	65.0		

A look at st	tatistics th	rough three ga	mes through			g the Cali	pari Erc					
7110011 41 5		rough timee go	inco tinough		m canpan c							
Year	FG%	Opp. FG%	3-Pt. FG%	FT%	RPG	Assists	TOs.	Blocks	Steals	Points	PPG	Record
2017-18	.424	.401	.297	.719	37.7	15.3	42	22	21	207	69.0	2-1
2016-17	.464	.394	.291	.708	35.7	48	37	23	24	249	83.0	3-0
2015-16	.484	.383	.292	.682	42.3	45	43	24	21	239	79.7	3-0
2014-15	.444	.280	.288	.662	47.7	45	33	28	23	228	76.0	3-0
2013-14	.488	.397	.264	.623	48.0	32	36	17	12	256	85.3	2-1
2012-13	.527	.391	.500	.646	33.0	48	35	18	24	241	80.3	2-1
2011-12	.494	.369	.383	.750	36.3	37	42	27	17	220	73.3	3-0
2010-11	.508	.376	.438	.538	42.7	42	32	21	17	243	81.0	3-0
2009-10	.533	.405	.404	.642	42.7	44	62	27	18	249	83.0	3-0



W.Va.)

MISCELLANEOUS STATS

	Team Leaders													
	GAME LEADERS					-	GAMES WITH							
No.	NAME	PTS.	REBS.	BLKS.	Assts.	STLS.	10+ PTS	20+ PTS	10+REBS	3+Assts	3+BLKS	3+STLS	3+3's	DOUBLE-DOUBLE
0	Quade Green	-	-	-	1 (1)	-	1 (1)	-	-	1 (1)	-	-	-	-
1	Sacha Killeya-Jones	-	1(1)	- (3)	- ' '	-	- (1)	-	-	- ' '	1(1)	-	-	-
2	Jarred Vanderbilt	-	- '	- ` ′	-	-	- ` ′	-	-	-	- ` ′	-	-	-
3	Hamidou Diallo	1(1)	-	1(1)	1(1)	-	3 (3)	-	-	3 (3)	-	-	-	-
4	Nick Richards	- ` ´	1(1)	1 (1)	- ` ′	-	1 (1)	-	-	- ` `	1 (1)	-	-	-
5	Kevin Knox	1(1)	- '	- ' '	1(1)	1(1)	3 (3)	1 (1)	-	1 (1)	- ` ′	1(1)	1(1)	-
10	Jonny David	- ` ´	-	-	- ` ′	- ` ´	- ` ′	- ' '	-	- ' '	-	- ` ′	- ` ′	-
12	Brad Calipari	-	-	- (1)	-	-	-	-	-	-	-	-	-	-
13	Jemarl Baker	-	-	- ` ′	-	-	-	-	-	-	-	-	-	-
14	Tai Wynyard	-	-	-	-	-	-	-	-	-	-	-	-	-
22	Shai Gilgeous-Alexander	-	-	1(1)	1(1)	3 (3)	1 (1)	-	-	3 (3)	-	2 (2)	-	-
25	PJ Washington	1(1)	1(1)	2 (2)	- ` ′	- ` ′	1 (1)	-	1(1)	1 (1)	1(1)	- ' '	-	1 (1)
30	Dillon Pulliam	- ` ´	- '	- ' '	-	-	- ` ′	-	- ` `	- ` `	- ` ′	-	-	- ' '
32	Wenyen Gabriel	- (1)	1 (9)	2 (13)	-	- (2)	- (7)	- (1)	1 (3)	- (2)	1 (4)	- (1)	- (3)	- (1)
	Career Total in (Parentheses)					. ,								

Starting Lineups							
Guard	Guard	G/F	Forward	Forward	Games	W-L	
Green	Diallo	Knox	Washington	Richards	2	1-1	
G.Alexander	Diallo	Knox	Washington	Richards	1	1-0	

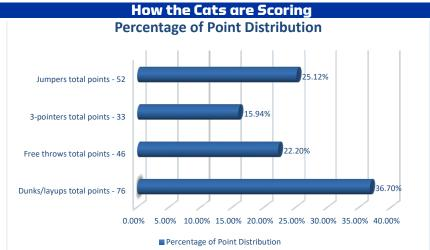
Chamban	Carrage Chambard	\A/:	1	
Starter	Games Started	Wins	Losses	
Diallo	3	2	1	
Knox	3	2	1	
Richards	3	2	1	
Washington	3	2	1	
Green	2	1	1	
Gilgeous-Alexander	1	1	0	

Gilgeous-Alexander	1	1	U	
Streaks		Win	-Loss N	1argins
		Margin	Games Won	Games Lost
Overall	Lost 1 Won 14	1		
Unranked AP teams anywhere Ranked AP teams anywhere	Lost 2	_		
Home	Won 7	2		
Home AP ranked teams	Won 1	3	1	
Home AP unranked teams	Won 48	3	1	
Home SEC	Won 28	4		1
Home non-SEC	Won 2			
Home AP ranked SEC Won 3	WOIIZ	5		
Home AP unranked non-SEC	Won 37	6		
Road	Won 4	0		
Road AP ranked teams Lost 3		7		
Road AP unranked teams	Won 4			
Road SEC	Won 4	8		
Road non-SEC	Lost 2	9		
Road AP ranked SEC Lost 1		,		
Road AP unranked non-SEC	Lost 4	10	1	
Neutral	Lost 2			
Neutral AP ranked teams	Lost 2	11		
Neutral AP unranked teams	Won 9	12		
Active Consecutive Made Starts		13		
Hamidou Diallo	3	14		
Kevin Knox	3	14		
Nick Richards	3	15		
PJ Washington	3			
Quade Green	2	16		
Anti Community Bands Fores TI	L	17		
Active Consecutive Made Free Th		1,		
Quade Green	8	18		
Shai Gilgeous-Alexander Hamidou Diallo	3			
PJ Washington	3	19		
Jonny David	2	20		
Wenyen Gabriel	1			
Kevin Knox	1	21		
KEVIII KIIUX	<u> </u>	22		
Active Consecutive Games with a	3-Pointer	22		
Kevin Knox	3	23		
NCTIT MION				
		24		
		25+		
		25+		

Dunk Tracker						
Player	Dunks in 2017-18	Dunks in Career				
Wenyen Gabriel	-	5				
Hamidou Diallo	4	4				
Sacha Killeya-Jones	-	4				
Kevin Knox	2	2				
Shai Gilgeous-Alexander	1	1				
Nick Richards	1	1				
PJ Washington	1	1				

	Kent	ucky's
KENTUCKY RECORD	ALL	SEC
Leading at halftime:	1-0	0-0
Tied at the half:	0-0	0-0
Trailing at halftime:	1-1	0-0
Shoot > 50%:	0-0	0-0
Shoot < 50%:	2-1	0-0
Shoot higher % than opp.:	1-0	0-0
Shoot lower % than opp.:	1-1	0-0
Opp. shoot worse than 50%:	2-1	0-0
Opp. shoot 50% or higher:	0-0	0-0
Score less than 60 points:	0-0	0-0
Score 60-69 points:	0-1	0-0
Score 70-79 points:	2-0	0-0
Score 80-89 points:	0-0	0-0
Score 90-99 points:	0-0	0-0
Score 100+ points:	0-0	0-0
Opp. score less than 60 pts.:	0-0	0-0
Opp. score 60-69 pts.:	2-1	0-0
Opp. score 70-79 pts.:	0-0	0-0
Opp. score 80-89 points:	0-0	0-0
Opp. score 90-99 points:	0-0	0-0
Opp. score 100+ points:	0-0	0-0
Outrebounded opponent:	1-0	0-0
Outrebounded by opponent:	1-0	0-0
Equal number of rebounds:	0-1	0-0
Fewer turnovers than opp.:	1-0	0-0
Same turnovers as opp.:	0-0	0-0
More turnovers than opp.:	1-1	0-0
Make 8 or more 3-pointers:	0-0	0-0
Make 7 or fewer 3-pointers:	2-1	0-0
Games decided by 5 or fewer:	1-1	0-0
Overtime games:	0-0	0-0

Record When		
KENTUCKY RECORD	ALL	SEC
On CBS:	0-0	0-0
On ESPN/ESPN2/ESPNU:	1-1	0-0
On Fox Sports1:	0-0	0-0
On SEC Network/(+):	1-0	0-0
On FSN:	0-0	0-0
vs. SEC at Home:	0-0	0-0
vs. SEC on Road:	0-0	0-0
Games vs. AP ranked opp.:	0-1	0-0
Games following a loss:	0-0	0-0
Games following a win:	1-1	0-0
More points in the paint:	1-0	0-0
Fewer/Same points in the paint:	1-1	0-0
More bench points than opp.:	1-1	0-0
Fewer or same bench pts.:	1-0	0-0
More 2nd-chance points:	2-0	0-0
Fewer or same 2nd chance pts.:	0-1	0-0
More or same points off TOs:	2-0	0-0
Fewer points off TOs:	0-1	0-0
On Monday:	0-0	0-0
On Tuesday:	0-1	0-0
On Wednesday	0-0	0-0
On Thursday:	0-0	0-0
On Friday:	1-0	0-0
On Saturday:	0-0	0-0
On Sunday:	1-0	0-0
In November	2-1	0-0
In December	0-0	0-0
In January	0-0	0-0
In February	0-0	0-0
In March	0-0	0-0
In April	0-0	0-0



Fast F	acts
Shooting Percentage	.424
Avg. Assists Per Game	15.3
Points Off Turnovers	14.7
Second-Chance Points	10.7
Points in the Paint	30.0
Fast Break Points	14.3
Bench Points	14.7
Points Per Possession	0.997
Avg. Time of Possession	17.7

How UK 9	cored Its	First	Poin	ts
Player Kevin Knox	Dunk/Layup	Jumper 1	3PT	FT
Nick Richards PJ Washingon	1			1



THE LAST TIME ...

INDIVIDUALS

SCORING

Scored 25 points: De'Aaron Fox (39) vs. UCLA, 3/24/17 Scored 30 points: De'Aaron Fox (39) vs. UCLA, 3/24/17 Scored 35 Points: De'Aaron Fox (39) vs. UCLA, 3/24/17 Scored 40 points: Malik Monk (47) vs. North Carolina,

Scored 45 points: Malik Monk (47) vs. North Carolina, 12/17/16

Scored 50 points: Jodie Meeks (54) at Tennessee, 1/13/09 Two players had 20 points: De'Aaron Fox (39), Malik Monk (21), vs. UCLA, 3/24/17

Three players had 20 points: DeMarcus Cousins (27)/John Wall (21)/Patrick Patterson (20) vs. Sam Houston State, 11/19/09

Two players had 30 points: Patrick Patterson (33) and Jodie Meeks (32) vs. Tennessee State, 12/22/08

Scored 20 points in two straight games: De'Aaron Fox (2) 3/10/17 - 3/11/17

Scored 20 points in three straight games: Malik Monk (4) 11/23/16 - 12/3/16

Scored 20 points in four straight games: Malik Monk (4) 11/23/16 - 12/3/16

Scored 20 points in five straight games: Jamal Murray (12) 2/2/16 - 3/12/16

Scored 20 points in six straight games: Jamal Jamal Murray (12) 2/2/16 - 3/12/16

Scored 20 points in seven straight games: Jamal Murray (12) 2/2/16 - 3/12/16

Scored 20 points in eight straight games: Jamal Murray (12) 2/2/16 - 3/12/16

Scored 20 points in nine straight games: Jamal Murray (12) 2/2/16 - 3/12/16

Scored 20 points in 10 straight games: Jamal Jamal Murray (12) 2/2/16 - 3/12/16

Scored 20 points in 11 straight games: Jamal Jamal Murray (12) 2/2/16 - 3/12/16

Scored 20 points in 12 straight games: Jamal Murray (12) 2/2/16 - 3/12/16

Scored 20 points in 15 straight games: Dan Issel (18) 12/1/69

Scored 25 points in three straight games: Tayshaun Prince (3) 3/11/01-3/17/01

Scored 30 points in two straight games: Jodie Meeks vs. Appalachian State (46) 12/20/08; vs. Tennessee State (32)

Scored 30 points in three straight games: Dan Issel (6) 2/14/70 - 3/2/70

Scored in double figures in 10 straight games: De'Aaron Fox (12) 2/14/17-3/26/17

Scored in double figures in 15 straight games: Malik Monk (30) 11/11/16-2/28/17

Scored in double figures in 20 straight games: Malik Monk (30) 11/11/16-2/28/17

Scored in double figures in 25 straight games: Malik Monk (30) 11/11/16-2/28/17

Scored in double figures in 30 straight games: Malik Monk (30) 11/11/16-2/28/17

Scored in double figures in 33 straight games: Jamal Murray (34) 11/17/15 - 3/19/16

Scored in double figures in 34 straight games: Jamal Murray (34) 11/17/15 - 3/19/16

Scored in double figures in 35 straight games: Kenny Walker (36) 11/14/85 - 3/22/86

Five players scored in double figures: Bam Adebayo (13), De'Aaron Fox (13), Isaac Humphries (12), Malik Monk (12), Dominique Hawkins (10) vs. North Carolina, 3/26/17

Six players scored in double figures: Malik Monk (23), Isaiah Briscoe (20), De'Aaron Fox (14), Bam Adebayo (12), Derek Willis (11), Wenyen Gabriel (10) vs. Arizona State, 11/28/16

Seven players scored in double figures: Randolph Morris (17), Kelenna Azubuike (15), Patrick Sparks (14), Chuck Hayes (12), Rajon Rondo (11), Ravi Moss (10) and Ramel Bradley (10) vs. Mississippi State 2/19/05,

Four players with 15 or more points: Malik Monk (26), De'Aaron Fox (16), Bam Adebayo (15), Wenyen Gabriel (15) vs. UT Martin, 11/25/16

DOUBLE-DOUBLES

Double-double: PJ Washington (17 points, 10 rebounds) vs. Vermont, 11/12/17

Triple-double: Isaiah Briscoe (19 points, 11 rebounds, 10 assists) at Ole Miss, 12/29/16

20-10 (rebs) game: Bam Adebayo (22 points, 15 rebounds) at

20-10 (assts) game: De'Aaron Fox (24 points, 10 assists) vs. North Carolina, 12/17/16

20-15 game: Bam Adebayo (22 points, 15 rebounds) at Missouri, 2/21/17

30-10 game: Tayshaun Prince (33 points, 11 rebounds) vs. Tennessee State, 12/22/98

Back-to-back 20-10 games: Julius Randle (3) 11/8/13 -11/10/13 Three straight 20-10 games: Julius Randle (3) 11/8/13 -

11/12/13

Double-double in points and rebs.: Bam Adebayo, (13 points, 10 rebounds) vs. Wichita State, 3/19/17

Double-double in points and assists: Isaiah Briscoe (19 points. 10 assists) at Ole Miss, 12/29/16

Double-double in points and blocks: Never Double-double in points and steals: Never

Double-double in two consecutive games: Bam Adebayo (15 pts, 18 rebs) vs. NKU, (3/17/17), (13 pts, 10 rebs) vs. Wichita State, 3/19/17)

Double-double in three consecutive games: - Julius Randle (19p, 15r) vs. Kansas State, 3/21/14; (13 p, 10 r), vs. Wichita State, 3/23/14; (15 p, 12 r), vs. Louisville, 3/28/14; (16 p, 11 r), vs. Michigan, 3/30/14

Double-double in four consecutive games: Julius Randle (19p, 15r) vs. Kansas State, 3/21/14; (13 p, 10 r), vs. Wichita State, 3/23/14; (15 p, 12 r), vs. Louisville, 3/28/14; (16 p, 11 r), vs. Michigan, 3/30/14

Double-double in five consecutive games: Julius Randle (14p, 10r) at Arkansas, (2/27/14); (10p, 15r) at South Carolina (3/1/14); (12 p, 11 r) vs. Alabama, (3/4/14); (16 p, 10 r) at Florida, (3/8/14); (17 p, 16 r) vs. LSU, (3/14/14); (12 p, 11 r) vs. Georgia, (3/15/14)

Double-double in six consecutive games: Julius Randle (14p, 10r) at Arkansas, (2/27/14); (10p, 15r) at South Carolina (3/1/14); (12 p, 11 r) vs. Alabama, (3/4/14); (16 p, 10 r) at Florida, (3/8/14); (17 p, 16 r) vs. LSU, (3/14/14); (12 p, 11 r) vs. Georgia, (3/15/14)

Double-double in seven consecutive games: Julius Randle (7) 11/18/13-11/27/13

Double-double in 10 consecutive games: Jim Andrews, 1972-73 season

Two players record double-doubles: De'Aaron Fox (16 points, 11 assists), Wenyen Gabriel (10 points, 10 rebounds) vs. Cleveland State, 11/23/16

Three players record double-doubles: DeMarcus Cousins (19 pts, 14 rebs)/Patrick Patterson (19 pts, 10 rebs)/John Wall (18 pts, 10 rebs) at Mississippi State, 2/16/10

Four players record double-doubles: Jack Givens (30 pts, 13 rebs)/Kyle Macy (16 pts, 10 assts)/Mike Phillips (22 pts, 18 rebs)/Rick Robey (23 pts, 13 rebs) vs. Southern Methodist, 11/26/77

Five players record double-doubles: Never

FIELD GOALS

Made 12 FG in a game: De'Aaron Fox (13) vs. UCLA, 3/24/17 Made 15 FG in a game: Malik Monk (18) vs. North Carolina, 12/17/16

Made 16 FG in a game: Malik Monk (18) vs. North Carolina, 12/17/16

Made 17 FG in a game: Malik Monk (18) vs. North Carolina, 12/17/16

Made 18 FG in a game: Malik Monk (18) vs. North Carolina, Made 19 FG in a game: Dan Issel (19) vs. Alabama, 2/23/70

Made 20 FG in a game: Dan Issel (23) vs. Ole Miss, 2/7/70 Made 21 FG in a game: Dan Issel (23) vs. Ole Miss, 2/7/70

Made 22 FG in a game: Dan Issel (23) vs. Ole Miss, 2/7/70 Made 23 FG in a game: Dan Issel (23) vs. Ole Miss, 2/7/70

Attempted 17 FG in a game: De'Aaron Fox (20), Malik Monk (17) vs. UCLA, 3/24/17

Attempted 18 FG in a game: De'Aaron Fox (20) vs. UCLA, 3/24/17

Attempted 19 FG in a game: De'Aaron Fox (20) vs. UCLA, 3/24/17

Attempted 20 FG in a game: De'Aaron Fox (20) vs. UCLA, 3/24/17 Attempted 25 FG in a game: Malik Monk (28) vs. North Caro-

lina, 12/17/16

3-POINTERS

Made 5 3-pointers in a game: Malik Monk (5) vs. Florida,

Made 6 3-pointers in a game: Malik Monk (7) vs. Georgia, 1/31/17

Made 7 3-pointers in a game: Malik Monk (7) vs. Georgia,

Made 8 3-pointers in a game: Malik Monk (8) vs. North Carolina, 12/17/16

Made 9 3-pointers in a game: Jodie Meeks (10) at Tennessee, 1/13/09

Made 10 3-pointers in a game: Jodie Meeks (10) at Tennessee, 1/13/09

Made 11 3-pointers in a game: Never

Attempted 10 3-pointers in a game: Malik Monk (11) vs. Georgia, 1/31/17

Attempted 15 3-pointers in a game: Jodie Meeks (15) at Tennessee, 1/13/09

Attempted 16 3-pointers in a game: Derrick Miller (16) vs. LSU 2/15/90

Attempted 17 3-pointers in a game: Derrick Miller (19) vs. Kansas 12/6/89

Attempted 18 3-pointers in a game: Derrick Miller (19) vs. Kansas 12/6/89

Attempted 19 3-pointers in a game: Derrick Miller (19) vs. Kansas 12/6/89

Made a 3-pointer in 10 straight games: Malik Monk (12), 1/21/17-2/28/17

Made a 3-pointer in 15 straight games: Jamal Murray (36), 11/13/15 - 3/19/16, Derek Willis (17), 1/12/16 - 3/17/16

Made a 3-pointer in 20 straight games: Jamal Murray (36), 11/13/15 - 3/19/16

Made a 3-pointer in 30 straight games: Jamal Murray (36), 11/13/15 - 3/19/16

Made two 3-pointers in 10 straight games: Jamal Murray (17), 1/23/16 - 3/17/16

Made three 3-pointers in 10 straight games: Gerald Fitch (20) 1/14/03 - 3/23/03

Made three 3-pointers in 15 straight games: Gerald Fitch (20) 1/14/03 - 3/23/03

Made three 3-pointers in 20 straight games: Gerald Fitch (20) 1/14/03 - 3/23/03

Made three 3-pointers in 25 straight games: Keith Bogans (29) 3/14/02 - 2/26/03

FREE THROWS

Made 8 FT in a game: De'Aaron Fox (13) vs. UCLA, 3/24/17 Made 9 FT in a game: De'Aaron Fox (13) vs. UCLA, 3/24/17

Made 10 FT in a game: De'Aaron Fox (13) vs. UCLA, 3/24/17 Made 11 FT in a game: De'Aaron Fox (13) vs. UCLA, 3/24/17

Made 12 FT in a game: De'Aaron Fox (13) vs. UCLA, 3/24/17 Made 13 FT in a game: De'Aaron Fox (13) vs. UCLA, 3/24/17

Made 14 FT in a game: Tyler Ulis (14) at Arkansas, 1/21/16 Made 15 FT in a game: Rodrick Rhodes (16)

vs. Ole Miss 1/18/95

Made 16 FT in a game: Rodrick Rhodes (16) vs. Ole Miss 1/18/95

Made 17 FT in a game: Dwight Anderson (18) vs. Mississippi State 2/12/79

Made 18 FT in a game: Dwight Anderson (18) vs. Mississippi State 2/12/79 Attempted 10 FT in a game: De'Aaron Fox (15), vs. UCLA,

3/24/17 Attempted 15 FT in a game: De'Aaron Fox (15), vs. UCLA,

Attempted 20 FT in a game: Heshimu Evans (20) vs. Ole Miss 3/5/99

REBOUNDS

15 Rebs: Bam Adebayo (18) vs. Northern Kentucky, 3/17/17

16 Rebs: Bam Adebayo (18) vs. Northern Kentucky, 3/17/17 17 Rebs: Bam Adebayo (18) vs. Northern Kentucky, 3/17/17

18 Rebs: Bam Adebayo (18) vs. Northern Kentucky, 3/17/17

19 Rebs: Michael Kidd-Gilchrist (19) vs. Louisville, 12/31/11

20 Rebs: Jared Prickett (20) vs. Arkansas 2/9/94 25 Rebs: Mike Phillips (28) vs. Tennessee 1/10/76

30 Rebs: Cotton Nash (30) vs. Ole Miss 2/8/64 34 Rebs: Bob Burrow (34) vs. Temple 12/10/55

10+ Rebs in three consecutive games: Julius Randle (4) 3/21/14 - 3/30/14

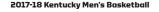
10+ Rebs in four consecutive games: Julius Randle (4) 3/21/14 3/30/14

10+ Rebs in five consecutive games: Julius Randle (10) 2/12/14 - 3/15/14

10+ Rebs in six consecutive games: Julius Randle (10) 2/12/14 - 3/15/14

10+ Rebs in seven consecutive games: Julius Randle (10) 2/12/14 - 3/15/14

10+ rebs in eight consecutive games: Julius Randle (10) 2/12/14 - 3/15/14



THE LAST TIME ...

10+ rebs in nine consecutive games: Julius Randle (10) 2/12/14 - 3/15/14

10+ rebs in 10 consecutive games: Julius Randle (10) 2/12/14 - 3/15/14

Two players had 10 rebounds: Derek Willis (11) and Bam Adebayo (10) vs. Georgia, 3/10/17

Three players had 10 rebounds: Michael Kidd-Gilchrist (19), Terrence Jones (11), Anthony Davis (10) vs. Louisville, 12/31/11

ASSISTS

6 assists: Isaiah Briscoe (8) vs. North Carolina, 3/26/17

7 assists:Isaiah Briscoe (8) vs. North Carolina, 3/26/17
8 assists: Isaiah Briscoe (8) vs. North Carolina, 3/26/17
9 assists: Isaiah Briscoe (11) at Ole Miss, 12/29/16
10 assists: Isaiah Briscoe (11) at Ole Miss, 12/29/16
11 assists: Isaiah Briscoe (11) at Ole Miss, 12/29/16
12 assists: De'Aaron Fox (12) vs. Stephen F. Austin, 11/11/16
13 assists: Tyler Ulis (14) vs. LSU, 3/5/16
14 assists: Tyler Ulis (14) vs. LSU, 3/5/16
15 assists: John Wall (16) vs. Hartford, 12/29/09
16 assists: John Wall (16) vs. Hartford, 12/29/09
5+ assists in four consecutive games: De'Aaron Fox (6)

8+ assists in two consecutive games: De'Aaron Fox (2) 11/25/16 - 12/3/16

11/15/16 - 12/3/16

BLOCKS

4 blocks: PJ Washington (4) vs. Kansas, 11/14/17
5 blocks: Skal Labissiere (6) vs. Stony Brook, 3/17/16
6 blocks: Skal Labissiere (6) vs. Stony Brook, 3/17/16
7 blocks: Karl-Anthony Towns (7) vs. Vanderbilt, 1/20/15
8 blocks: Willie Cauley-Stein (9) vs. Boise State, 12/10/13
9 blocks: Willie Cauley-Stein (9) vs. Boise State, 12/10/13
10 blocks: Nerlens Noel (12) at Ole Miss, 1/29/13
11 blocks: Nerlens Noel (12) at Ole Miss, 1/29/13
12 blocks: Nerlens Noel (12) at Ole Miss, 1/29/13

STEALS

4 steals: Kevin Knox (4), Shai Gilgeous-Alexander vs. Utah Valley, 11/10/17

5 steals: Malik Monk (5) vs. UCLA, 12/3/16 **6 steals:** Tyler Ulis (6) vs. Ole Miss, 1/2/16

7 steals: Rajon Rondo (8) vs. Mississippi State, 2/19/05 8 steals: Rajon Rondo (8) vs. Mississippi State, 2/19/05

MINUTES

Played every minute: Isaiah Briscoe (45) vs. Georgia, 1/31/17 Played 40+ minutes: Malik Monk (44), Isaiah Briscoe (45) vs. Georgia, 1/31/17

Played more than 50 minutes: Patrick Patterson (50) vs. Vanderbilt, 1/12/08

FOULS

Fouled out: Derek Willis vs. Georgia, 3/10/17

Two players fouled out: Isaiah Briscoe and Alex Poythress at Florida, 3/1/16

Three players fouled out: Skal Labissiere, Marcus Lee, Alex Poythress, Derek Willis at Kansas, 1/30/16

Four players fouled out: Skal Labissiere, Marcus Lee, Alex Poythress, Derek Willis at Kansas, 1/30/16

Technical foul: PJ Washington vs. Vermont, 11/12/17

TEAM

STARTS

Started four freshmen: Kevin Knox, Quade Green, Hamidou Diallo, Nick Richards, PJ Washington vs. Kansas, 11/14/17 Started five freshmen: Kevin Knox, Quade Green, Hamidou Diallo, Nick Richards, PJ Washington vs. Kansas, 11/14/17

SCORING

Scored 90 or more points: 92 vs. LSU, 2/7/17 (W, 92-85) Scored 90 or more points (SEC game): 92 vs. LSU, 2/7/17 (W, 92-85)

Scored 100 or more points: 100 vs. Texas A&M, 1/3/17 (W, 100-58)

Scored 100 or more points (SEC game): 100 vs. Texas A&M, 1/3/17 (W, 100-58)

Scored 110 or more points: 115 vs. Arizona State, 11/28/16 (W, 115-69)

Scored 110 or more points (SEC game): 110 vs. Auburn, 2/21/15 (W, 110-75)

Scored 120 or more points: 120 vs. Vanderbilt, 2/7/96 (W, 120-81)

Scored 120 or more points (SEC game): 120 vs. Vanderbilt, 2/7/96 (W, 120-81)

Scored 130 or more points: 143 vs. Georgia, 2/27/56 (W, 143-66)

Scored 140 or more points: 143 vs. Georgia, 2/27/56 (W, 143-66)

Scored 150 or more points: Never

Scored less than 50 points: 48 vs. Vanderbilt, 3/15/13 (L, 64-48)

Scored 100 points in two consecutive games: vs. Cleveland State (11/23/16), vs. UT Martin (11/25/16), vs. Arizona State (11/28/16)

Scored 100 Points in three consecutive games: vs. Cleveland State (11/23/16), vs. UT Martin (11/25/16), vs. Arizona State (11/28/16)

Scored 100 points in consecutive SEC games: 2/27/56-3/3/56

OPPONENT SCORING

Allowed 90 or more points: 100 vs. North Carolina, 12/17/16 (W, 103-100)

Allowed 90 or more points (SEC game): 90 by Georgia, 3/4/09 (L, 90-85)

Allowed 100 or more points: 100 vs. North Carolina, 12/17/16 (W, 103-100)

Allowed 100 or more points (SEC game): 101 by Arkansas, 2/10/93 (L, 101-94)

Allowed less than 50 points: 48 vs. Michigan State, 11/15/16 (W, 69-48)

Allowed less than 50 points (SEC game): 48 vs. Georgia, 2/9/16 (W, 82-48)

SHOOTING PERCENTAGES

Shot 70% from the field: .722 vs. Mississippi St., 2/15/86 Shot 65% from the field: .677 vs. LIU Brooklyn, 11/23/12 Shot 30% or less from the field: .281 at Texas A&M (1/10/15) Allowed 50% shooting: .527 vs. UCLA, 3/24/17 Allowed 60% shooting: .640 by Florida, 3/4/07 Allowed 20% or less shooting: .197 by Montana State, 11/23/14 (12-61)

Allowed 30% or less shooting: .263 by Stony Brook, 3/17/16 (20-76)

Held opponent to zero 3-pointers: at Auburn, 1/19/13 (0-15)

FREE THROWS

Shot 90% or better from FT line: 90.0 (9-10) vs. Wisconsin (4/4/15)

Shot 100% from FT Line: 11-11 vs. Florida, 2/7/12 Shot 50% or less from FT line: .435 (10-23) at Vanderbilt, 2/27/16

Attempted 40 FT: vs. Arkansas (40), 1/7/17 Attempted five or less FT: vs. South Carolina (4) 1/21/06 Made 30 FT: 30 vs. Auburn, 3/14/15 (30-35)

3-POINTERS

Hit 10 3-pointers: 10 vs. UCLA, 3/24/17 (10-23)
Hit 11 3-pointers: 11 vs. Tennessee, 2/14/17 (11-25)
Hit 12 3-pointers: 13 vs. Texas A&M, 1/3/17 (13-25)
Hit 13 3-pointers: 13 vs. Texas A&M, 1/3/17 (13-25)
Hit 14 3-pointers: 15 vs. Georgia, 3/1/12 (15-27)
Hit 15 3-pointers: 15 vs. Georgia, 3/1/12 (15-27)
Hit 16 3-pointers: 16 vs. UNC-Asheville, 12/23/96 (16-33)
Hit 17 3-pointers: 20 vs. LSU, 3/4/95 (20-35)
Hit 19 3-pointers: 20 vs. LSU, 3/4/95 (20-35)
Hit 20 3-pointers: 20 vs. LSU, 3/4/95 (20-35)
Hit 21 3-pointers: 21 vs. North Carolina, 12/27/89 (21-48)
Hit 22 3-pointers: Never

SCORING MARGINS

Won game by 50 points or more: 58 vs. Montana State (W, 86-28) 11/23/14

Won game by 60 points or more: 62 vs. Vanderbilt (W, 106-44) 3/5/03

Won game by 70 points or more: 74 vs. Tennessee-Martin (W, 124-50) 11/26/94

Lost game by 30 points or more: 30 at Tennessee (L, 88-58) 2/16/13

Lost game by 40 points or more: 41 at Vanderbilt (L, 93-52) 2/12/08

Lost game by 50 points or more: 55 at Kansas (L, 150-95) 12/9/89

Lost game by 60 points or more: 70 vs. Central (L, 87-17) 1/28/1910

Lost game by 70 points or more: 70 vs. Central (L, 87-17) 1/28/1910

Game decided by one point: vs. Wisconsin, 4/5/14 (W, 74-73)

Game decided by three points: vs. Wichita State, 3/19/17 (W, 65-62)

Two consecutive games decided by one point: vs. North Carolina (W, 73-72) 12/3/11 and at Indiana (L, 73-72) 12/10/11

Game decided by two points: vs. North Carolina, 3/26/17 (L

Three consecutive games decided by one point: Never
Two consecutive games decided by two points: at Ole Miss
(L, 71-69) 2/1/11 and Florida (L, 70-68) 2/5/11

Came back from 10-point deficit for win: W, 73-62 vs. Utah Valley (11/10/17); Trailed by 12 at 37-25 (19:26 in 2nd)

Came back from 11-point deficit for win: W, 73-62 vs. Utah Valley (11/10/17); Trailed by 12 at 37-25 (19:26 in 2nd) Came back from 12-point deficit for win: W, 73-62 vs. Utah Valley (11/10/17); Trailed by 12 at 37-25 (19:26 in 2nd)

Came back from 13-point deficit for win: W, 71-63 at Texas A&M (3/4/17); Trailed by 15 at 19-4 (12:09 in 1st) Came back from 14-point deficit for win: W, 71-63 at Texas

A&M (3/4/17); Trailed by 15 at 19-4 (12:09 in 1st)

Came back from 15-point deficit for win: W, 71-63 at Texas

A&M (3/4/17); Trailed by 15 at 19-4 (12:09 in 1st)

Came back from 16-point deficit for win: W, 73-67 vs. Vanderbilt (2/28/17); Trailed by 19 at 25-6 (8:03 in 1st)

Came back from 17-point deficit for win: W, 73-67 vs. Vanderbilt (2/28/17); Trailed by 19 at 25-6 (8:03 in 1st)

Came back from 18-point deficit for win: W, 73-67 vs. Vanderbilt (2/28/17); Trailed by 19 at 25-6 (8:03 in 1st) Came back from 19-point deficit for win: W, 73-67 vs. Van-

derbilt (2/28/17); Trailed by 19 at 25-6 (8:03 in 1st)

Came back from 20-point deficit for win: W, 82-79 at Vander-

bilt (2/22/97); Trailed by 22 at 40-18 (3:51 in 1st)

Came back from 30-point deficit for win: W, 99-95 at LSU (2/15/94); Trailed by 31 at 68-37 (15:34 in 2nd)

Came back from 31-point deficit for win: W, 99-95 at LSU (2/15/94); Trailed by 31 at 68-37 (15:34 in 2nd)

REBOUNDS

Pulled down 50 rebounds: 59 (20-39) vs. Arizona State, 11/28/16

Pulled down 55 rebounds: 59 (20-39) vs. Arizona State, 11/28/16

Pulled down 60 rebounds: 62 (19-43) vs. Morehead State, 12/16/96

OVERTIME GAMES

Played an overtime game: vs. Georgia, 1/31/17 (W, 90-81 OT)
Won an overtime game: vs. Georgia, 1/31/17 (W, 90-81 OT)
Played an SEC overtime game: vs. Georgia, 1/31/17 (W, 90-81 OT)
OT)

Won an SEC overtime game: vs. Georgia, 1/31/17 (W, 90-81 OT)

Lost an overtime game: at Texas A&M, 2/20/16 (L, 79-77 OT)
Lost an SEC overtime game: at Texas A&M, 2/20/16 (L, 79-77 OT)

Played an overtime game in SEC Tournament: vs. Texas A&M, 3/13/16 (W, 82-77 OT)

Won an overtime game in SEC Tournament: vs. Texas A&M, 3/13/16 (W, 82-77 OT)

Played two overtimes: at Texas A&M, 1/10/15 (W, 70-64 2ot) Played three overtimes: vs. Temple 12/7/57 (W, 85-83) Played four overtimes: Never played four overtime game Played consecutive games that went to overtime: 1/6/15 vs. Ole Miss (W, 89-86) and 1/10/15 at Texas A&M (70-64)



RUPP ARENA

Year	-by-Yea	r Records
Season	W-L	Percetange
2017-18	2-0	1.000
2016-17	15-2	.882
2015-16	17-0	1.000
2014-15	19-0	1.000
2013-14	16-2	.889
2012-13	16-2	.889
2011-12	18-0	1.000
2010-11	15-0 18-0	1.000 1.000
2009-10	12-6	.667
2008-09 2007-08	12-6 14-4	.778
2007-08	14-4	.776 .875
2005-06	10-5	.667
2003-00	14-1	.933
2003-04	11-2	.846
2002-03	12-1	.923
2001-02	12-3	.800
2000-01	11-1	.917
1999-2000	14-0	1.000
1998-99	12-1	.923
1997-98	9-3	.750
1996-97	12-1	.923
1995-96	13-0	1.000
1994-95	12-1	.923
1993-94	13-1	.929
1992-93	16-0	1.000
1991-92	15-2 13-0	.882
1990-91 1989-90	13-0 13-2	1.000 .867
1989-90	13-2 8-6	.867 .571
1987-88	14-2	.875
1986-87	13-2	.867
1985-86	18-0	1.000
1984-85	11-3	.786
1983-84	16-0	1.000
1982-83	14-1	.933
1981-82	15-1	.938
1980-81	15-0	1.000
1979-80	12-3	.800
1978-79	11-4	.733
1977-78	16-0	1.000
1976-77	12-2	.857
Total	563-66	.895

Top 10 All-Time Attendances

No.	Att.	Орр.	Date	Result
1.	24,479	Louisville	1/20/10	W, 71-62
2.	24,468	N. Carolina	12/5/09	W, 68-66
3.	24,465	Florida	2/10/07	L, 64-61
4.	24,459	Florida	2/4/03	W, 70-55
5.	24,432	Louisville	12/17/05	W, 73-61
6.	24,431	Florida	2/25/17	W, 76-66
7.	24,428	Florida	3/7/15	W, 67-50
8.	24,425	Florida	2/15/14	L, 69-59
9.	24,418	Kansas	1/28/17	L, 79-73
10.	24,416	Arkansas	2/28/15	W, 84-67

Top 10 Attendances of 17-18

	r			
No.	Att.	Орр.	Date	Result
1.	20,378	Centre*	11/3/17	W, 106-63
2.	20,174	Vermont	11/12/17	W, 73-69
3.	19,807	Utah Valley	11/10/17	W, 73-63
4.	19,736	T. More*	10/27/17	W, 103-61
5.	14,138	Morehead*	10/30/17	W, 92-67
6.	-			
7.	-			
8.	-			
9.	-			

10. -

Cats Rock at Rupp

UK has won 219 of its last 248 home games, including a 54-game winning streak in the venerable arena to begin the John Calipari era. All-time, the Wildcats are 563-66 (.895) in Rupp Arena.

Among the most notable marks of dominance in the nation's toughest venue to play include:

- The Wildcats are 302-40 (.883) in regular-season SEC games in the
- Kentucky set a new program home record of 19 wins in 2014-15
- The Wildcats have gone undefeated at home in five of John Calipari's eight seasons
- Overall, UK has posted a perfect mark in 13 of Rupp Arena's 40 sea-

Cal Owns Longest Win Streaks in Rupp

With UK's 2011-12 season-opening victory over Marist, UK head coach John Calipari recorded his 34th consecutive win in Rupp Arena as UK's head coach. It broke former UK head coach Rick Pitino's longest streak of 33 games in the venue.

The winning streak reached as long as 54 games. Calipari didn't suffer his first loss in Rupp Arena until losing to Baylor in his fourth season. The 54-game run, however, was his longest career winning streak. He also had the second-longest streak in the arena as the Cats won 42 straight from March 4, 2014 to Nov. 25, 2016.

Pack the House

Kentucky has led the nation in average home attendance in 19 of the last 22 seasons entering this year, including a Rupp Arena record of 24,110 in John Calipari's first season (2009-10) as head coach.

- Kentucky averaged 23,461 fans during the 2016-17 season
- UK has averaged 23,000 or more fans in seven of Calipari's eight seasons

The Top-Ranked Team at Home

Kentucky has lost just three times at home as the Associated Press topranked team in the history of the program and just twice in Rupp Arena. Prior to the loss to UCLA by three on Dec. 3, 2016, the other two losses came by just one point.

The Wildcats are 53-2 all-time as the AP No. 1 team in Rupp Arena since its opening in 1976. The first loss was to Auburn, 53-52, on Jan. 9, 1988

Coach Cal in Rupp Arena

It's been downright difficult to beat the Wildcats at Rupp Arena during the John Calipari era. UK is 136-6 (.958) at Rupp Arena under Calipari.

- UK is 18-3 (.857) vs. ranked opponents in Rupp in the Calinari era
- The Wildcats are 118-3 (.975) vs. unranked teams in Rupp under
- UK is 70-3 (.959) at home vs. nonconference foes under Calipari
- Calipari notched his 100th career win at Rupp Arena as UK's coach with the Wildcats' 110-75 rout of Auburn on Feb. 21, 2014. It took Calipari just 104 games to reach the century mark at home, the fastest of any UK coach

Cal Passes Hall for Rupp Record

With a 101-70 victory over Cleveland State on Nov. 23, 2016, John Calipari passed former UK head coach Joe B. Hall for wins in Rupp Arena history.

Calipari currently has 135 victories inside the historic venue. Hall won 122.

Rupp Arena Quick Facts

Year Opened:	1976	
First Game:	Nov. 27, 1976	
All-Time Record:	563-66 (89.5)	
Record Under Calipari:	136-6 (95.8)	
Capacity:	23,000	
Record Crowd:	24,479 (1/20/10)	
Longest Winning Streak:	54 (11/9/10-12/1/12)	
Current Winning Streak:	7 (1/31/17 - Pres.)	

2017-18 Opponent Breakdown

Utah Valley (Nov. 10)

All-time games in Rupp Arena: One UK record in Rupp vs. Utah Valley: 1-0 Last time in Rupp Arena: UK, 73-63 (11/10/17)

Vermont (Nov. 12)

All-time games in Rupp Arena: One UK record in Rupp vs. Vermont: 1-0 Last time in Rupp Arena: UK, 73-69 (11/12/17)

FTSU (Nov. 17)

All-time games in Rupp Arena: Three UK record in Rupp vs. ETSU: 3-0 Last Time in Rupp Arena: UK, 88-65 (11/12/10)

Troy (Nov. 20)

First meeting in Rupp Arena

Fort Wayne (Nov. 22)

First meeting in Rupp Arena

UIC (Nov. 26)

First meeting in Rupp Arena

Harvard (Dec. 2)

First meeting in Rupp Arena

Virginia Tech (Dec. 16)

First meeting in Rupp Arena

Louisville (Dec. 29)

All-time games in Rupp Arena: 18 UK record in Rupp vs. UofL: 14-4 Last time in Rupp Arena: UK, 75-73 (12/26/15)

Georgia (Dec. 31)

All-time games in Rupp Arena: 39 UK record in Rupp vs. UGA: 35-4 Last time in Rupp Arena: UK, 90-81°T (1/31/17)

Texas A&M (Jan. 9) All-time games in Rupp Arena: Four UK record in Rupp vs. TAMU: 2-2 Last time in Rupp Arena: UK, 100-58 (1/3/17)

Florida (Jan. 20)

UK record in Rupp Arena: 41 UK record in Rupp vs. UF: 34-7 Last time in Rupp Arena: UK, 76-66 (2/25/17)

Mississippi State (Jan. 23)

All-time games in Rupp Arena: 28 UK record in Rupp vs. MSU: 26-2 Last time in Rupp Arena: UK, 80-74 (1/12/16)

Vanderbilt (Jan. 30)

All-time games in Rupp Arena: 39 UK record in Rupp vs. VU: 37-2 Last time in Rupp Arena: UK, 73-67 (2/28/17)

Tennessee (Feb. 6)

All-time games in Rupp Arena: 41 UK record in Rupp vs. UT: 37-4 Last time in Rupp Arena: UK, 83-58 (2/14/17)

Alabama (Feb. 17) All-time games in Rupp Arena: 30 UK record in Rupp vs. UA: 24-6 Last time in Rupp Arena: UK, 78-53 (2/23/16)

Missouri (Feb. 24) All-time games in Rupp Arena: Three UK record in Rupp vs. Mizzou: 3-0 Last time in Rupp Arena: UK, 88-54 (1/27/16)

Ole Miss (Feb. 28)

All-time games in Rupp Arena: 30 UK record in Rupp vs. OM: 29-2 Last time in Rupp Arena: UK, 83-61 (1/2/16)



UK vs. AP Ranked Foes Under Cal

In John Calipari Era (2009-Present)

50-23

50	-23	
vs. No. 4 Kansas (Chicago)	Nov. 14, 2017	L, 65-61
vs. No. 5 North Carolina (NCAA)	March 26, 2017	L, 75-73 W, 86-75
vs. No. 8 UCLA (NCAA) `	March 24, 2017	Ŵ, 86-75
vs. No. 19 Wichita St. (NCAA)	March 19, 2017	W, 65-62
vs. No. 13 Florida	Feb. 25. 2017	W 76-66
at No. 24 Florida	Feb. 4, 2017 Jan. 28, 2017	L, 88-66
vs. No. 2 Kansas	Jan. 28. 2017	L, 79-73
vs. No. 24 South Carolina	Jan. 21, 2017	W. 85-69
at No. 10 Louisville	Jan. 21, 2017 Dec. 21, 2016	Ŵ, 85-69 L, 73-70
vs. No. 7 North Carolina (Las Vegas)	Dec. 17, 2016	W, 103-100
vs. No. 7 North Carolina (Las Vegas) vs. No. 11 UCLA vs. No. 13 Michigan St. (New York)	Dec. 3, 2016	L. 97-92
vs. No. 13 Michigan St. (New York)	Nov. 15, 2016	Ŵ, 69-48
vs. No. 14 Indiana	March 19, 2016	L. /3-6/
vs. No. 17 Texas A&M (SECT)	March 13 2016	W. 82-77
at No. 4 Kansas	Jan. 30, 2016	L. 90-84
vs. No. 16 Louisville	Jan. 30, 2016 Dec. 27, 2015 Nov. 17, 2015 April 4, 2015 March 28, 2015	W, 75-73 W, 74-63 L, 71-64
vs. No. 5 Duke (Chicago)	Nov. 17, 2015	W. 74-63
vs. No. 5 Duke (Chicago) vs. No. 3 Wisconsin (NCAA)	April 4, 2015	L, 71-64
vs. No. 8 Notre Dame (NCÁA)	March 28, 2015	Ŵ, 68-66
vs. No. 20 W. Virginia (NCAA)	March 26, 2015 March 15, 2015	W. 78-39
vs. No. 20 W. Virginia (NCAA) vs. No. 21 Arkansas (SECT)	March 15, 2015	W, 78-39 W, 78-63
vs. No. 18 Arkansas `	Feb. 78, 7015	W, 84-67
at No. 4 Louisville	Dec. 27. 2014	W, 58-50
vs. No. 21 North Carolina	Dec. 13, 2014	W, 84-70
	Dec. 13, 2014 Dec. 5, 2014	W, 63-51 W, 72-40
vs. No. 5 Kansas (Indianapolis)	Nov. 18, 2014	W. 72-40
vs. No. 6 Texas vs. No. 5 Kansas (Indianapolis) vs. No. 18 UConn (NCAA) vs. No. 12 Wisconsin (NCAA) vs. No. 7 Michigan (NCAA) vs. No. 5 Louisville (NCAA)	April 7, 2014	L. bU-54
vs. No. 12 Wisconsin (NCAA) vs. No. 7 Michigan (NCAA) vs. No. 5 Louisville (NCAA) vs. No. 2 Wichita St. (NCAA)	April 5, 2014	W, 74-73 W, 75-72 W, 74-69 W, 78-76
vs. No. 7 Michigan (NČAA)	March 30, 3014	W. 75-72
vs. No. 5 Louisville (NCAA)	March 28, 2014	W, 74-69
VS. INO. Z VVICIIILA SL. (INCAA)	March 25, 2014	W, 78-76
vs. No. 1 Florida (SECT)	March 16, 2014	L. 61-60
vs. No. 1 Florida (SECT) at No. 1 Florida	March 16, 2014 March 8, 2014	L, 84-65
vs. No. 3 Florida	Feb. 15, 2014	L, 69-59
vs. No. 4 Louisville	Dec. 28, 2013	W, 73-66
at No. 18 North Carolina	Dec. 14, 2013	L, 82-77
vs. No. 1 Florida (SECT) at No. 1 Florida vs. No. 3 Florida vs. No. 3 Florida vs. No. 4 Louisville at No. 18 North Carolina vs. No. 20 Baylor (Dallas) vs. No. 2 Michigan St. (Chicago) vs. No. 11 Florida at No. 7 Florida at No. 16 Ole Miss at No. 4 Louisville vs. No. 9 Duke (Atlanta) vs. No. 6 Kansas (NCAA) vs. No. 17 Louisville (NCAA) vs. No. 17 Louisville (NCAA) vs. No. 16 Indiana (NCAA) vs. No. 2 Florida at No. 16 Florida	Dec. 6, 2013	L, 67-62
vs. No. 2 Michigan St. (Chicago)	Nov. 12, 2013	Ĺ, 78-74
vs. No. 11 Florida	March 9, 2013	W, 61-57
at No. 7 Florida	Feb. 12, 2013	L, 69-52
at No. 16 Ole Miss	Jan. 29, 2013	W. 87-74
at No. 4 Louisville	Dec. 29, 2012	L, 80-77
vs. No. 9 Duke (Atlanta)	Nov. 13, 2012	L. 75-68
vs. No. 6 Kansas (NCAA)	April 2, 2012	W, 67-59 W, 69-61
vs. No. 17 Louisville (NČAA)	March 31, 2012	W, 69-61
vs. No. 9 Baylor (NCAA)	March 25, 2012	\/\/ × /_ /()
vs. No. 16 Indiana (NCAA)	March 23, 2012	W, 87-71 W, 74-71 W, 74-59 W, 78-58 W, 69-62
vs. No. 22 Florida	March 10, 2012	W, 74-71
at No. 16 Florida	March 4, 2012	W, 74-59
vs. No. 8 Florida	Feb. 7, 2012	W, 78-58
vs. No. 4 Louisville	Dec. 31, 2011	W, 69-62
vs. No. 5 North Carolina	Dec. 3, 2011	W, 73-72
vs. No. 12 Kansas (New York)	Nov. 15, 2011	W, 73-72 W, 75-65 L, 56-55
vs. No. 9 UConn (NCAA)	April 2, 2011	L, 56-55
vs. No. 7 N. Carolina (NCAA)	March 27, 2011	W, 76-69
vs. No. 1 Ohio State (NCAA)	March 25, 2011	W, 62-60
vs. No. 22 W. Virginia (NCAA)	March 19, 2011	W, 71-63
vs. No. 12 Florida (SECT)	March 13, 2011	W, 70-54
vs. No. 21 Vanderbilt	March 1, 2011	W, 68-66
vs. No. 13 Florida	Feb. 26, 2011	W, 76-69 W, 62-60 W, 71-63 W, 70-54 W, 68-66 W, 76-68
at No. 21 Vanderbilt	Feb. 12, 2011	
at No. 22 Louisville	Dec. 31, 2010	W, 78-63
at No. 16 Florida vs. No. 8 Florida vs. No. 8 Florida vs. No. 4 Louisville vs. No. 5 North Carolina vs. No. 12 Kansas (New York) vs. No. 9 UConn (NCAA) vs. No. 7 N. Carolina (NCAA) vs. No. 1 Ohio State (NCAA) vs. No. 12 Florida (SECT) vs. No. 12 Florida (SECT) vs. No. 13 Florida at No. 21 Vanderbilt at No. 21 Vanderbilt at No. 22 Louisville vs. No. 13 Washington (Maui) vs. No. 13 Washington (Maui) vs. No. 15 Tennessee (SECT) at No. 19 Tennessee	Dec. 8, 2010	W, 78-63 W, 72-58 W, 74-67 L, 73-66 W, 74-45 L, 74-65
vs. No. 13 Washington (Maui)	NOV. 23, 2010	w, /4-67
vs. No. 13 Washington (Maui) vs. No. 6 W. Virginia (NCAA) vs. No. 15 Tennessee (SECT) at No. 19 Tennessee at No. 17 Vanderbilt vs. No. 12 Tennessee	Iviarch 27, 2010	L, /3-66
vs. No. 15 Tennessee (SECT)	IVIARCH 13, 2010	vv, /4-45
	reb. 27, 2010	L, /4-65
at NO. 17 VariuerDilt	Feb. 20, 2010	W, 58-56
vs. No. 12 Terrinessee	Teb. 13, 2010	VV, /3-62
vs. No. 25 UIE IVIISS	Teb. 2, 2010	VV, 85-75
at No. 17 Vanderbilt vs. No. 12 Tennessee vs. No. 25 Ole Miss vs. No. 21 Vanderbilt vs. No. 14 UConn (New York) vs. No. 10 North Carolina	Feb. 27, 2010 Feb. 20, 2010 Feb. 13, 2010 Feb. 2, 2010 Jan. 30, 2010 Dec. 9, 2009 Dec. 5, 2009	W, 58-56 W, 73-62 W, 85-75 W, 85-72 W, 64-61 W, 68-66
vs. No. 14 UCUIII (NEW YORK)	Doc F 2009	W 69 66
vs. INU. 10 INUI (II Cal Ullila	Dec. 3, 2009	vv, 00-00

Calipari's Record at UK vs:

vs. No. 1	1-2
vs. Top 3	2-6
vs. Top 5	9-10
vs. Top 10	19-15
vs. Top 15	30-17
vs. Top 20	40-21
vs. Top 25	50-23
Home	18-3
Away	5-9
Neutral	27-11
SEC Tourney	4-1
NCAA Tourney	15-6

Cal in Elite Company with Conference Championships

Kentucky men's basketball coach John Calipari added another first to his Hall of Fame career in 2017.

When Kentucky clinched at least a share of the 2017 Southeastern Conference championship by beating Vanderbilt on Feb. 28, 2017, he made history as a head coach. Calipari is the first NCAA Division I coach to lead three different programs (UMass, Memphis, Kentucky) to five on-court regular-season league titles five different times. He won the Atlantic 10 at the helm of UMass in 1992, 93, 94, 95 and 96. Memphis claimed the Conference USA crown in 2004, 06, 07, 08 and 09. Kentucky has captured the SEC five times in 2010, 12, 15, 16 and 17.

Perhaps more impressive is that Calipari has 29 combined regular-season and tournament championships. That trails only Mark Few of Gonzaga (30 titles) among all active coaches. All-time, Calipari trails only the great Adolph Rupp (41), Dean Smith (30) and Few.

First-Ballot Hall of Famer

Kentucky men's basketball coach John Calipari joined basketball's fraternity of legends in September 2015 after being elected to the Naismith Memorial Basketball Hall of Fame on the first ballot.

Calipari joined an elite group of basketball players and coaches in the Naismith Hall of Fame, considered to be one of the ultimate onors in the sport.

The Class of 2015 included Calipari, Dick Bevetta, Wildcat Louie Dampier, Lindsay Gaze, Tom Heinsohn, John Isaacs, Spencer Haywood, Lisa Leslie, Dikembe Mutombo, George Raveling and JoJo White.

Calipari Wins 200th Career Game at UK in Record Time

With a thrilling 75-73 victory over rival Louisville on Dec. 26, 2015, John Calipari captured his 200th career win at Kentucky faster than any coach in UK history -- and nearly faster than anyone has ever done it at any school.

Calipari reached the 200-win plateau in his 240th career game at Kentucký. Rick Pitino, previously the fastest to 200 wins at UK prior to Calipari, didn't capture his 200th Wildcat win until his 249th game. The legendary Adolph Rupp reached 200 during his 250th game.

Not only did Calipari reach the 200-win mark in record pace at Kentucky, he also nearly set the all-time Division I mark. With the win over U of L, he became the second-fastest Division I men's basketball coach to reach 200 victories at a single school, behind only LIU-Brooklyn's Clair Bee, who achieved the feat in 231 games.

Calipari is one of just 11 head coaches in Division I men's basketball history with at least 200 victories at two different schools and just the fifth coach at Kentucky to reach the 200-win plateau.

He's currently the only coach in NCAA history with at least 189 victories at three different schools. Here's a look at some of the more impressive numbers in Calipari's journey to 200 wins:

- UK beat Florida more than anyone else during the first 200 wins, defeating the Gators 11 times
- Likewise, Kentucky beat Louisville (eight times) more than any other nonconference opponent
- Calipari defeated 89 different Division I schools (25.4 percent) of current Division I schools) during the run
- A total of 176 wins came with UK ranked in the AP Top 25, and 66 of them were while UK was No. 1

And Cal Wins 250th in Record Fashion As Well

John Calipari reached his 250th career win at Kentucky with a 73-63 come-from-behind victory vs. Utah Valley for the 2017-18 season opener. Calipari reached 250 wins at UK faster than any other Wildcat coach. It took legendary UK coach Adolph Rupp 312 games to reach 250 wins, whereas it took Calipari just 303.

Approaching 700 On-Court Victories

With a win over No. 5 Kansas on Nov. 18, 2014, John Calipari claimed his 600th on-court victory as a Division I head coach. He became the 13th active Division I coach to achieve the feat.

As of Nov. 14, he needs four more wins to get to 700. Only 38 coaches have ever reached 700 and only 12 active coaches (regardless of classification. Calipari needs just four wins over his 14 games to become the fourth-fastest coach to 700 on-court wins ever.

There's No Place Like Home

Since the 2000-01 season, John Calipari-coached teams have posted a 289-25 (.920) record at home. At UK, Coach Cal is 136-6 (.958) in Rupp Arena.

In five of Calipari's eight seasons at Kentucky, the Wildcats have posted an undefeated record at home, including a school-record 19-0 mark during the 2014-15 season.

Calipari owns both of UK's longest winning streaks in the arena. He began his career at UK with a 54-game winning streak at Rupp Arena. It was the longest winning streak since the arena opened in 1976. With a win over Georgia on Feb. 9, 2016, he secured the second-longest streak in the storied building at 34 games (which ended at 42).

Coach	Streak (Yrs)
John Calipari	54 (2010-13)
John Calipari	42 (2014-17)
Rick Pitino	33 (1992-94)
Joe B. Hall	30 (1981-82)
Rick Pitino	27 (1995-97)
	John Calipari John Calipari Rick Pitino Joe B. Hall

Life on the Road Isn't So Bad Either

As good as John Calipari's team's have been at home, they're nearly as good in hostile environments on the road. Dating back to the 2005-06 season, Calipari has recorded an 88-37 (.704) record on the road.

Calipari at No. 1

John Calipari is one of just two coaches (Frank McGuire) to lead three programs to a No. 1 ranking. With UK's No. 1 ranking in 2016-17, Calipari has guided six of his last eight and seven of his last 10 teams to the No. 1 ranking (and the ninth time he's done it overall). When Coach Cal's teams have been at the top, they've been difficult to knock off:

- Calipari is 110-12 (.902) as the top-ranked Associated Press Top 25 coach in the country
- He's 69-7 (.908) when his team is at the top of the AP Top 25 as UK's head coach
- Calipari tallied a 32-4 mark at UMass when the Minutemen were No. 1 and he was 9-1 at Memphis when he had the Tigers at the

AHEAD OF THE BARON OF THE BLUEGRASS

- Legendary coach Adolph Rupp won 876 career games while he was the coach of UK. He also led Kentucky to five NCAA titles during his 41-year tenure.
- John Calipari is ahead of the pace set by the legend as far as victories to begin his career at UK. Also, Calipari (.823) is ahead of Rupp (.822) in total UK career winning percentage.

Coach	Games	Record	Next Game (306th Game)
John Calipari	305	251-54	vs. ETSU (Nov. 17)
Adolph Rupp	305	245-60	def. Georgia Tech 64-58 (Jan. 22, 1945)
Tubby Smith	305	237-68	def. Tennessee 80-78 (March 1, 2006)
Joe B. Hall	305	231-74	def. Illinois 76-57 (Dec. 11, 1982)
Rick Pitino	270	220-50	End of UK coaching career at 270th game



UK vs. AP Ranked Foes Under Cal

Record as AP Top-Ranked Coach Since 2009-10

Coach	Schools	Records
 John Calipari 	Kentucky	69-7
2. Bill Self	Kansas	39-7
3. Mike Krzyzewski	Duke	31-5
4. Jay Wright	Villanova	16-4
5. Jim Boeheim	Syracuse	15-4
6. Tom Crean	Indiana	14-3
7. Thad Matta	Ohio State	13-2
8. Sean Miller	Arizona	12-1
9. Billy Donovan	Florida	11-1
10. Mark Few	Gonzaga	10-2

Record as AP Top-Ranked Coach Active

Schools	Records
Duke	196-29
UK, Memphis, UMass	110-12
UNC, Kansas	95-18
Kansas	41-8
Illinois	30-2
Syracuse	24-5
	22-3
Cincinnati	20-4
Villanova	16-4
Indiana	14-3
	Duke UK, Memphis, UMass UNC, Kansas Kansas Illinois Syracuse Ohio State Cincinnati Villanova

through games on Nov. 14, 2017

pinnacle of the rankings

- Calipari (110) trails only Duke's Mike Krzyzewski (196) in active coaches with victories as the No. 1 head coach
- Calipari has coached 122 career games as a No. 1 team, the fourth most in NCAA history, trailing John Wooden (228), Krzyzewski (234) and Adolph Rupp (131)
- Among coaches who have owned a No. 1 ranking in at least 119 games, Calipari's winning percentage of .902 trails only Wooden (.952) and is ahead of active coach Krzyzewski (.871)

Calipari Unrivaled in Conference

John Calipari has won 15 league regular-season championships (including the 2010, 2012, 2015, 2016 and 2017 SEC championships) eight more than the next-closest coach in the SEC (Ben Howland has seven conference titles). With a 2017 SEC Tournament championship -- Calipari's third straight and fifth at UK -- he now owns 14 conference tournament titles, nine more than his closest competitor (Howland).

Calipari's 29 combined championships (regular season and tournament) is just one shy of Mark Few (30) of Gonzaga for the most among all active coaches. All-time, Calipari trails only the great Adolph Rupp (41), Dean Smith (30) and Few.

He's tallied a 319-93 (.774) all-time record within conference play as a head coach and owns a 111-27 (.804) record since joining the SEC.

30 is the new 20

With a road win at Alabama on Feb. 11, John Calipari notched his 23rd consecutive season of 20 or more on-court wins as a collegiate head coach. He leads all active coaches with that streak, ahead of Mike Krzyzewski (21), Bill Self (19) and Jim Boeheim (17).

With a first-round win over Northern Kentucky in the 2017 NCAA Tournament, Calipari and the Cats clinched a 30-win season for the fourth time in his eight seasons as head coach. Calipari currently now has 10 seasons with 30 or more on-court wins. Only Krzyzewski (13) and Roy Williams (11) have more 30-win seasons as an active head coach. Calipari is the first coach in NCAA Division I history to record five straight on-court 30-win seasons, notching 30 wins in consecutive seasons from 2005-06 to 2009-10.

The Success Rate

John Calipari has graduated 100 percent of the players (17 of 17) who have been eligible to receive their diploma by the end of their senior years and exhausted their athletic eligibility. Of that group, Patrick Patterson, Jarrod Polson and Alex Poythress completed their

In the NCAA's Academic Progress Rate, which measures eligibility, retention and graduation, UK has posted a single-year Academic Progress Rate of 977 or higher in every season under Calipari, including a perfect 1,000 in the last four single-year reports. Kentucky's four-year composite score in the most recent report, which was released in May, was a 1,000, earning the team an NCAA academic award for the third year in a row for finishing in the top 10 percent of Division I men's basketball programs.

Under Calipari, the Wildcats routinely post a 3.0 grade-point average or better.

Malik Monk (2017) SN (2), USBWA (2), NABC (2), AP (2)

SEC Defensive Player of the Year Anthony Davis

Nerlens Noel Willie Cauley-Stein Tyler Ulis

of the Year DeMarcus Cousins

SEC Sixth Man of the Year

CoSIDA Academic All-Americ Alex Poythress (2nd) 2016

John Wall

Terrence Jones Anthony Davis Nerlens Noel Julius Randle Karl-Anthony Towns Malik Monk

Darius Miller Kyle Wiltjer

Devin Booker

SEC Player of the Year
John Wall 2010 (Coaches/AP)
Anthony Davis 2012 (Coaches/AP)
Tyler Ulis 2016 (Coaches/AP)
Tyler Wonk 2017 (AP)

SEC Freshman(Coaches)/Newcomer(AP)

2012 (Coaches) 2013 (Coaches) 2015 (Coaches) 2016 (Coaches)

2010 (Coaches) 2010 (AP) 2011 (Coaches/AP) 2012 (Coaches/AP) 2013 (Coaches/AP) 2014 (Coaches/AP) 2015 (Coaches/AP) 2017 (Coaches/AP)

2012 (Coaches) 2013 (Coaches) 2015 (Coaches)

As someone who prides himself on helping young men reach their dreams, Coach Cal has helped 42 players get selected in the NBA Draft during his college coaching career, including 31 over his first eight seasons at Kentucky, which is more than any other coach.

• Four No. 1 overall selections (Derrick Rose, John Wall, Anthony Davis and Karl-Anthony Towns) during the nine drafts from 2008

All-Time Calipari Draft Picks

An Time camp	arr brai	CFICKS
Player (School)	Round	Year (Overall)
Bam Adebayo (UK)	First	2017 (14)
Eric Bledsoe (UK)	First	2010 (18)
Devin Booker (UK)	First	2015 (13)
Antonio Burks (MEM)	Second	2004 (36)
Marcus Camby (UMASS)	First	1996 (2)
Rodney Carney (MEM)	First	2006 (16)
DeMarcus Cousins (UK)	First	2010 (5)
Willie Cauley-Stein (UK)	First	2015 (6)
Anthony Davis (UK)	First	2012 (1)
Joey Dorsey (MEM)	Second	2008 (33)
C. Douglas-Roberts (MEM)	Second	2008 (40)
Robert Dozier (MEM)	Second	2009 (60)
Tyreke Evans (MEM)	First	2009 (4)
De'Aaron Fox (UK)	First	2017 (5)
Archie Goodwin (UK)	First	2013 (29)
Josh Harrellson (UK)	Second	2011 (45)
Andrew Harrison (UK)	Second	2015 (44)
Dakari Johnson (UK)	Second	2015 (48)
Terrence Jones (UK)	First	2012 (18)
Enes Kanter (UK)	First	2011 (3)
Michael Kidd-Gilchrist	First	2012 (2)
Brandon Knight (UK)	First	2011 (8)
Skal Labissiere (UK)	First	2016 (28)
Doron Lamb (UK)	Second	2012 (42)
DeAndre Liggins (UK)	Second	2011 (53)
Trey Lyles (UK)	First	2015 (12)
Darius Miller (UK)	Second	2012 (46)
Malik Monk (UK)	First	2017 (11)
Jamal Murray (UK)	First	2016 (7)
Nerlens Noel (UK)	First	2013 (6)
Daniel Orton (UK)	First	2010 (29)
Patrick Patterson (UK)	First	2010 (14)
Julius Randle (UK)	First	2014 (7)
Lou Roe (UMass)	Second	1995 (30)
Derrick Rose (MEM)	First	2008 (1)
Marquis Teague (UK)	First	2012 (29)
Karl-Anthony Towns (UK)	First	2015 (1)
Tyler Ulis (UK)	Second	2016 (34)
Dajuan Wagner (MEM)	First	2002 (6)
John Wall (UK)	First	2010 (1)
Shawne Williams (MEM)	First	2006 (17)
James Young (UK)	First	2014 (17)

UK	Collegiate Award:	s Under Calipari

All-America Honors	All-SEC
DeMarcus Cousins (2010)	D. Cousins (2010) 1st (Coaches/AP)
AP (1), NABC (2), USBWA (2), SN (2)	P. Patterson (2010) 1st (Coaches)/2nd (AP
	John Wall (2010) 1st (Coaches/AP)
John Wall (2010)	T. Jones (2011) 1st (Coaches/AP)
AP (1), NABC (2), USBWA (2), SN (2)	B. Knight (2011) 1st (Coaches)/2nd (AP
	Anthony Davis (2012)1st (Coaches/AP)
Anthony Davis (2012)	M. Kidd-Gilchrist (2012)1st (Coaches/AP)
AP (1), NABC (2), USBWA (2), SN (2)	T. Jones (2012) 2nd (Coaches/AP)
	Doron Lamb (2012) 2nd (Coaches)
Michael Kidd-Gilchrist (2012)	Nerlens Noel (2013) 1st (Coaches/AP)
AP (3), USBWA (2), NABC (3), SN (2)	Julius Randle (2014) 1st (Coaches/AP)
	James Young (2014) 2nd (Coaches)
Julius Randle (2014)	Devin Booker (2015) 2nd (Coaches)
NABC (3)	W. Cauley-Stein (2015)1st (Coaches/AP)
	Aa. Harrison (2015) 2nd (Coaches/AP)
Willie Cauley-Stein (2015)	K. Towns (2015) 1st (Coaches/AP)
NABC (1), USBWA (1), SN (1)	Tyler Ulis (2016) 1st (Coaches/AP)
	Jamal Murray (2016) 1st (Coaches/AP)
Karl-Anthony Towns (2015) SN (3)	Malik Monk (2017) 1st (Coaches/AP)
_ 1 /1	De'Aaron Fox (2017) 1st (Coaches/AP)
Tyler Ulis (2016)	Bam Adebayo (2017) 2nd (Coaches/AP)
AP (1), SN (1), USBWA (2), NABC (2)	

All-SEC Defensive T	eam	
Patrick Patterson	2010	
DeAndre Liggins	2011	
Anthony Davis	2012	
Michael Kidd-Gilchr	ist 20	1
Nerlens Noel	2013	
Willie Cauley-Stein	2013	
Willie Cauley-Stein	2015	
To be a filter	2016	

Willie Cauley-Stein Willie Cauley-Stein	2013 2015
Tyler Ulis Coaches' All-SEC Fr	2016 eshman Tea
Eric Bledsoe	2010
DeMarcus Cousins	2010
John Wall	2010
Brandon Knight	2011
Terrence Jones	2011

Terrence Jones	2011
Doron Lamb	2011
Anthony Davis	2012
Michael Kidd-Gilchris	t 2012
Willie Cauley-Stein	2013
Archie Goodwin	2013
Nerlens Noel	2013
Alex Poythress	2013
Julius Randle	2014
James Young	2014
Devin Booker	2015
Trev Lyles	2015
Karl-Anthony Towns	2015
Tyler Ulis	2015
Jamal Murray	2016
Malik Monk	2017
De'Aaron Fox	2017

Bam Adebayo

Julius Randle James Young

NCAA Final Four Team Anthony Davis (MVP) 2012
Michael Kidd-Gilchrist 2012
Doron Lamb 2012

a			

NCAA Regional Touri	namer
DeMarcus Cousins	2010
John Wall	2010
Josh Harrellson	2011
B. Knight (MVP)	2011
DeAndre Liggins	2011
M. Kidd-Gilchrist (MVP)	2012
Anthony Davis `	2012
Doron Lamb	2012
Aaron Harrison	2014
Marcus Lee	2014
Julius Randle (MVP)	2014
Willie Cauley-Stein	2015
Andrew Harrison	2015
K. Towns (MVP)	2015
De'Aaron Fox	2017
Isaac Humphries	2017

SEC All-Tournament	Team
John Wall	2010
Eric Bledsoe	2010
DeMarcus Cousins	2010
Darius Miller	2011
Brandon Knight	2011
Josh Harrellson	2011
Anthony Davis	2012
Terrence Jones	2012
Aaron Harrison	2014
Julius Randle	2014
Willie Cauley-Stein	2015
Aaron Harrison	2015
Andrew Harrison	2015
Jamal Murray	2016
Tyler Ulis	2016
Bam Adebayo	2017
De'Aaron Fox	2017
Dominique Hawkins	2017

SEC Tournament MVP			
John Wall 2	010		
Darius Miller 2	01		
	01		
	01		
De'Aaron Fox 2	01		



2017

to 2016. No other coach has more than two No. 1 picks

- In 2010, five of his UK players were selected in the first round for the first time in NBA history
- His six players in the 2012 and 2015 NBA drafts are the most in the two-round era
- Churned out 31 NBA Draft picks, 24 first-rounders, three No. 1 overall selections, seven top-five picks and 17 lottery picks at Kentucky
- Of the 49 players who have finished their college careers at Kentucky under Calipari, 31 have been selected in the NBA Draft (63.3 percent)
- Of the 21 players at UK who have declared for the NBA Draft after their freshman seasons, all 21 have been first-round picks. He is 25 for 25 in that regard when including his players from Memphis
- Dating back to the 2008 draft, 36 players under Coach Cal have been taken in the NBA Draft, including 26 first-rounders
- Only coach to produce the top two picks in the same draft (2012 Anthony Davis and Michael Kidd-Gilchrist)
- Produced a top-10 pick in 10 straight drafts since 2008. No other school has had a first-rounder in each of the last nine drafts

Developing Talent

John Calipari hasn't just signed the best talent in the country while he's been at Kentucky; he's been the best at developing that talent and getting it ready for the next level.

Of the 27 top-25 Rivals.com players Kentucky has signed and have completed their college eligibility, 24 were drafted and 21 were selected in the first round. Those draft numbers don't include Wenyen Gabriel, Sacha Killeya-Jones, transfers or the 2017 class, all of whom are still in school.

But that's only half the story. Calipari's players don't just make it to the pros; they're better prepared than anyone else. The proof is in the numbers.

Over the course of his career, Calipari's more than 45 NBA pros have nearly \$1.5 billion in NBA contracts alone, which doesn't include endorsement deals and overseas contracts. Of his UK players in the NBA, they've earned more than \$1 billion in guaranteed contracts.

Double-Digit Win Streaks

Kentucky's 38-game winning streak in 2014-15 was historic, but it wasn't completely out of the norm for John Calipari. With UK's 14-game winning streak at the end of the 2016-17 season, Calipari has 18 streaks in his career where his teams have won 10 or more consecutive games during the season.

They've won 15 or more straight games nine times, 20 or more six times, 25 or more five times, and 30 or more one time. Kentucky 14-game winning streak before its season-ending loss last season was its longest since the 38-game winning streak in 2014-15.

1. 38 Kentucky, 2014-15	10. 14 Kentucky, 2016-17
2. 27 Memphis, 2008-09	14 UMass, 1991-92
3. 26 Memphis, 2007-08	12. 12 Memphis, 2007-08
26 UMass, 1995-96	12 Memphis, 2002-03
5. 25 Memphis, 2006-07	12 UMass, 1992-93
6. 24 Kentucky, 2011-12	15. 11 Memphis, 2003-04
7. 19 Kentucky, 2009-10	16. 10 Memphis, 2001-02
8. 16 UMass, 1994-95	10 UMass, 1993-94
9. 15 Memphis, 2005-06	10 Kentucky, 2010-11

Calipari Knows Defense

John Calipari's 2014-15 Kentucky Wildcat team was heralded as one of the best defensive teams ever. However, defense has always been a staple of Calipari-coached teams. Dating back to complete NCAA records beginning in 2001-02, Calipari's teams have been among national leaders in several critical defensive categories.

Year	FG % Def.	Rebound Margin	Scoring Margin	Blocks
2001-02 (UM)	13th (39.5)	11th (+6.6)	15th (+11.2)	54th (4.4)
2002-03 (UM)	28th (40.6)	44th (+4.1)	32nd (+8.0)	26th (5.1)
2003-04 (UM)	34th (40.5)	58th (+3.4)	48th (+7.1)	20th (5.0)
2004-05 (UM)	4th (38.4)	75th (+2.9)	62nd (+5.9)	13th (5.4)
2005-06 (UM)	2nd (38.0)	9th (+6.7)	5th (+14.6)	8th (6.4)
2006-07 (UM)	12th (39.0)	28th (+5.3)	5th (+5.8)	12th (5.9)
2007-08 (UM)	12th (39.1)	16th (+6.2)	2nd (+18.0)	8th (6.1)
2008-09 (UM)	1st (37.1)	19th (+6.1)	2nd (+16.3)	7th (6.0)
2009-10 (UK)	3rd (37.8)	4th (+8.1)	6th (+14.3)	4th (7.2)
2010-11 (UK)	15th (39.4)	60th (+3.6)	13th (+11.4)	3rd (6.3)
2011-12 (UK)	1st (37.4)	12th (+6.8)	1st (+16.8)	1st (8.6)
2012-13 (UK)	30th (39.2)	48th (+4.3)	48th (+8.2)	3rd (6.6)
2013-14 (UK)	59th (41.1)	2nd (+9.4)	43rd (+8.2)	13th (5.9)
2014-15 (UK)	1st (35.4)	15th (+6.8)	1st (+20.1)	2nd (6.9)
2015-16 (UK)	24th (39.7)	39th (+5.2)	17th (+11.4)	6th (5.8)
2016-17 (UK)	98th (42.4)	39th (+4.7)	9th (+13.4)	15th (5.3)
2017-18 (UK)	131st (40.1)	177th (+2.7)	196th (+3.3)	22nd (7.3)

Former Players' NBA Awards							
NBA Player of the Yea	NBA Player of the Year John Wall (3rd) 2017 Tyreke Evans (1st) 2010 John Wall 2016						
Derrick Rose	2011	D. Cousins (2nd)	2016	Derrick Rose (1st)	2010	DeMarcus Cousins	2015
		Anthony Davis (1st)	2015	Marcus Camby (1st)	1997	Anthony Davis	2015
NBA Rookie of the Ye	ar	D.Cousins (2nd)	2015			John Wall	2015
Karl-Anthony Towns	2016	Derrick Rose (1st)	2012	All-NBA Defensive Tea	am	Anthony Davis	2014
Tyreke Evans	2010	Derrick Rose (1st)	2011	Anthony Davis (2nd)	2017	John Wall	2014
Derrick Rose	2009			Anthony Davis (2nd)	2015	Derrick Rose	2012
		All-NBA Rookie Team		John Wall (2nd)	2015	Derrick Rose	2011
NBA Defensive Player	of	Jamal Murray (2nd)	2017	Marcus Camby (1st)	2008	Derrick Rose	2010
the Year		K.Towns (1st)	2016	Marcus Camby (1st)	2007		
Marcus Camby	2007	Devin Booker (1st)	2016	Marcus Camby (2nd)	2006	NBA All-Star Game M	/P
		W.Cauley-Stein (2nd)	2016	Marcus Camby (2nd)	2005	Anthony Davis	2017
NBA Cares Communit	y Assist	Nerlens Noel (1st)	2015				
Award		Anthony Davis (1st)	2013	NBA All-Star Team		NBA Rising Stars Chall	enge
DeMarcus Cousins	2017	M. Kidd-Gilchrist (2nd)	2013	D. Cousins	2017	MVP	
John Wall	2016	Brandon Knight (1st)	2012	Anthony Davis	2017	Jamal Murray	2017
		D. Cousins (1st)	2011	John Wall	2017	John Wall	2011
All-NBA Team		John Wall (1st)	2011	DeMarcus Cousins	2016	Tyreke Evans	2010
Anthony Davis (1st)	2017	Eric Bledsoe (2nd)	2011	Anthony Davis	2016		

Recruiting Trail

The Wildcats have signed more top-25 players under John Calipari's leadership than any other school. Nearly a quarter of all Rivals' top-10 prospects nationally over the past nine classes have signed with Coach Cal and the Cats.

nine classes have signed with Coach Cal and the Cats.					
PLAYER (YEAR)	ESPN	RIVALS	247	MCD	JB
Tyler Herro ('18)	27	38	40		
Keldon Johnson ('18)	7	18	11		
Immanuel Quickley ('18)	12	10	13		
Jemarl Baker ('17)	66 11~	82 10~	90 11		
Hamidou Diallo ('17) Shai Gilgeous-Alexander ('17)	35	34	20		
Quade Green ('17)	24	22	33	Υ	Υ
Kevin Knox ('17)	10	10	18	Y	Y
Nick Richards ('17)	17	17	15	Υ	Υ
Jarred Vanderbilt ('17)	19	14	12	Υ	Υ
PJ Washington ('17)	12	15	9	Υ	Υ
Bam Adebayo ('16) Brad Calipari ('16)	5 NR	7 NR	12 NR	Υ	Υ
De'Aaron Fox ('16)	6	6	6	Υ	Υ
Wenyen Gabriel ('16)	14	13	14		Ϋ́
Sacha Killeya-Jones ('16)	24	24	25	Υ	•
Malik Monk ('16)	9	9	10	Υ	Υ
Tai Wynyard ('16)	NR	NR	NR		
Isaiah Briscoe ('15)	13	10	16	Υ	Υ
Jonny David ('15)	NR@	NR@			
Isaac Humphries ('15)	49	NR^	62		V
Skal Labissiere ('15) Charles Matthews ('15)	2 42	1 48	2 74		Y Y
Jamal Murray ('15)	NA^	9	10		'
Dillon Pulliam ('15)	NA#	NA#	NA#		
Devin Booker ('14)	18	29	22	Υ	Υ
Trey Lyles ('14)	6	13	17	Υ	Υ
Karl-Anthony Towns ('14)	9	5	2	Υ	Υ
Tyler Ulis ('14)	25	21	20	Υ	Υ
EJ Floreal ('13)	NR@	NR@		.,	.,
Aaron Harrison ('13) Andrew Harrison ('13)	9 5	7 5	5 3	Y Y	Y Y
Dominique Hawkins ('13)	NR	NR	151		'
Dakari Johnson (*13)	7	9	8	Υ	Υ
Marcus Lee ('13)	25	19	14	Υ	Υ
Julius Randle ('13)	3	2	2	Υ	Υ
Derek Willis ('13)	NR	115	58		
James Young ('13)	8	11	10	Y	Y
Archie Goodwin ('12) Willie Cauley-Stein ('12)	15 40	14 40	18 47	Υ	Υ
Tod Lanter ('12)	NA#@		NA#@		
Julius Mays ('12)	NA#	NA#	NA#		
Nerlens Noel ('12)	1	2	1		Υ
Alex Poythress ('12)	13	8	7	Υ	Υ
Twany Beckham ('11)	NA#	NA#	NA#		
Anthony Davis ('11)	1	2	1	Υ	Υ
Ryan Harrow ('11)	NA# 4	NA# 3	NA# 2	Υ	Υ
M. Kidd-Gilchrist ('11) Sam Malone ('11)	NR@	NR@		1	ı
Brian Long ('11)	NR@	NR@			
Marquis Teague ('11)	8	5	6	Υ	Υ
Kyle Wiltjer ('11)	19	22	21	Υ	Υ
Terrence Jones ('10)	9	13	8*	Υ	Υ
Enes Kanter ('10)	25	3	3*	.,	.,
Brandon Knight ('10) Doron Lamb ('10)	4 29	6 21	6* 28*	Y	Y
Jarrod Polson ('10)	NR@	NR@	28 NR*@	Υ	Υ
Stacey Poole, Jr. ('10)	51	33	67*		
Eloy Vargas ('10)	NA#	NA#	NA*#		
Eric Bledsoe ('09)	NR	23	37*		
DeMarcus Cousins ('09)	4	2	3*	Υ	Υ
Darnell Dodson ('09)	NA#	NA#	NA*#		
Jon Hood ('09)	92	40	46*		.,
Daniel Orton ('09)	13	22 1	17* 2*		Y Y
John Wall ('09)	5	1	2.		Y
Top-10 Players			21		
Top-25 Players			39		
Top-50 Players	44	47 4	15		
McDonald's All-Americans	ans			30 35	

^{*} Scout.com ranking | ~ final ranking in the 2017 class before early enrollment | ^ reclassified after final rankings were released | # transfer | @ joined team as walk-on



Jordan Brand Classic All-Americans

A "players-first" coach with a penchant for helping people reach their dreams, John Calipari, a Naismith Memorial Basketball Hall of Famer, has guided six teams to the Final Four, led one to a national championship and helped 42 players get selected in the NBA Draft during his 25-year college coaching career.

Calipari guided Kentucky to its eighth national championship and his first national title in 2012. In becoming only the second coach in NCAA history to lead three different schools to the Final Four, he has racked up more than 600 victories, 18 NCAA Tournament appearances, six Final Fours and numerous national coach of the year honors.

In 2015, Coach Cal led college basketball's first ever 38-0 team, and became one of just three coaches to make four Final Fours in a five-year span. At the end of the season, Calipari became the 96th coach to join the Naismith Memorial Basketball Hall of Fame.

While building a program out of obscurity at Massachusetts, laying the foundation at Memphis and restoring luster at the sport's greatest program at Kentucky, he has totaled the second-most wins in NCAA history in the first 20 years of a college coaching career.

Quite honestly, though, Calipari's on-court success overshadows a much more significant picture. In his goal to lead a players-first program, he has helped 42 players realize their dreams and guide them to NBA Draft selections, including a record five first-round draft picks in 2010. Two years later, six Wildcats heard their names called at the 2012 draft, the most in the two-round draft era. UK, with Calipari's help, would tie those six picks again in 2015, including a record-tying four lottery selections. His four No. 1 overall picks are twice as many as any other coach, and he's had 31 players drafted during his first eight years at Kentucky, including 24 first-round picks.

Calipari's players have entered the league NBA-ready. He's coached an MVP, four All-NBA players, three Rookie of the Year winners, and 10 players from Calipari's first six teams at Kentucky have made the NBA All-Rookie teams.

Much like he did at UMass, where his players graduated at nearly 80 percent, Calipari has stressed academics. Fifteen of his last 18 seniors at Memphis earned their bachelor's degrees, and all 17 players at UK who were eligible to graduate by the end of their senior years walked away with a diploma in hand, including three players who earned their degree in just three years. Calipari's teams routinely have posted a combined team grade-point averages of 3.0 or better.

His foundation, The Calipari Foundation, has raised millions of dollars to help the lives of those in need in the Commonwealth and across the country. In 2010, he used a telethon to raise more than \$1 million for victims of the devastating earthquake in Haiti. He organized another one in 2012 for victims of Superstorm Sandy and another one in 2017 for victims of Hurricane Harvey.

In 2013, Calipari came up with the idea of hosting an annual alumni weekend around his basketball fantasy experience with the intent to raise money for charity. After generating \$350,000 for selected organizations and charities during the inaugural game, the weekend (the game and the fantasy experience) has generated more than \$1 million for charity every year since, including in 2014 without the funds from an alumni game and 2016 with a celebrity softball game in place of the traditional basketball game.

In 2017, Coach Cal was named the head coach of the 2017 USA Basketball Men's U19 World Cup Team, which finished third at the 2017 FIBA U19 World Cup in Cairo.

Author of five books, including the New York Times Best Seller "Players First: Coaching from the Inside Out," Calipari is a master of communication and maximizing talent. He lives by the motto that "it's never a matter of how far you have fallen, but instead it's about how high you bounce back."



BIOGRAPHICAL INFORMATION

Date of Birth: Feb. 10, 1959 | Wife: Ellen

Children: Erin, Megan, Brad

Education

Clarion State (1982)

Head Coaching Experience

University of Massachusetts (1989-96) New Jersey Nets (NBA) (1997-99) University of Memphis (2001-09) University of Kentucky (2010-present)

COACHING AWARDS

- 2015 Naismith Memorial Basketball Hall of Fame Inductee
- 2015 AP National Coach of the Year
- 2015 Naismith National Coach of the Year
- 2015 NABC National Coach of the Year
- 2015 The Sporting News National Coach of the Year
- 2015 Adolph Rupp National Coach of the Year
- 2015 SEC Coach of the Year (AP/Coaches)
- 2015 USBWA District IV Coach of the Year
- 2012 Nell & John Wooden Coach of the Year Leadership Award
- 2012 Naismith National Coach of the Year Finalist
- 2012 SEC Coach of the Year (AP/Coaches)
- 2010 Adolph Rupp National Coach of the Year
- 2010 Naismith National Coach of the Year Finalist
- 2010 SEC Coach of the Year (AP)
- 2010 Sporting News SEC Coach of the Year
- 2010 Yahoo! Sports SEC Coach of the Year
- 2010 USBWA District IV Coach of the Year
- 2009 NABC National Co-Coach of the Year
- 2009 Sports Illustrated National Coach of the Year
- 2009 Phelan National Coach of the Year
- 2009 Phelan National Coach of the fea
- 2009 Iba National Coach of the Year Finalist
- 2009 C-USA Coach of the Year
- 2008 Naismith National Coach of the Year
- 2008 C-USA Coach of the Year
- 2008 Iba National Coach of the Year Finalist
- 2008 Phelan National Coach of the Year Finalist
- 2007 Phelan National Coach of the Year Finalist
- 2007 USBWA District IV Coach of the Year
- 2007 Basketball Times South Region Coach of the Year
- 2006 C-USA Coach of the Year
- 2004 NABC District 7 Coach of the Year
- 1996 Naismith National Coach of the Year
- 1996 NABC National Coach of the Year
- 1996 The Sporting News National Coach of the Year
- 1996 Atlantic 10 Coach of the Year
- 1995 Naismith National Coach of the Year Finalist
- 1994 Naismith National Coach of the Year Finalist
- 1994 Atlantic 10 Coach of the Year
- 1993 USBWA District I Coach of the Year
- 1993 Atlantic 10 Coach of the Year
- 1992 Eastern Basketball Coach of the Year



NCAA DIVISION I ACTIVE WINNINGEST COACHES

(On-Court By Percentage - Min. 10 yrs. at Division I level)

NO.	COACH/TEAM	YRS.	PCT.
1.	Mark Few/Gonzaga	18	.817
2.	Roy Williams/UNC	29	.791
3.	John Calipari/Kentucky	25	.782
4.	Mike Krzyzewski/Duke	42	.764
5.	Bill Self/Kansas	24	.763

*numbers going into the 2017-18 season

SINCE 2005-06 ...

Since the 2005-06 season, John Calipari's on-court record ranks him as the winningest coach. Totals through Nov. 14, 2017.

	Соасн	RECORD
1.	John Calipari	388-68
2.	Bill Self	371-71
3.	Mike Krzyzewski	353-84
4.	Roy Williams	347-100
5.	Mark Few	346-76

MISCELLANEOUS ON-COURT RECORDS

Overall On-Court Record:	696-194 (.782)
March/April Record:	152-42 (.784)
NCAA Record:	51-17 (.750)
Record in Conference Games:	319-93 (.774)
Record in Conference Tournament:	53-12 (.815)

- Calipari owns the most single-season wins with 38, tying his own record (Memphis in '08 and UK in '12) in 2016 with 38 wins
- Calipari is one of two coaches (Roy Williams) in NCAA
 Division I history to have 400 or more wins in the first
 16 years as a head coach. Calipari had 416 wins in his
 first 16 years
- Calipari is the winningest coach in NCAA Division I history for a five-year span with 173 victories (2008-12)
- Calipari is the first coach in NCAA Division I history to record five straight on-court 30-win seasons. Memphis hit the 30-win plateau from 2006-09
- Calipari is one of only two coaches (Rick Pitino) to lead three different schools to a Final Four
- Calipari is one of only three coaches (John Wooden, Mike Kzryzewski) to go to four Final Fours in five seasons
- Calipari started with a 54-0 record in Rupp Arena as head coach of the Wildcats
- Calipari has 31 players that have been chosen in the NBA Draft (24 first-round picks) over the last eight seasons
- Calipari has more wins (327) in a 10-year period (2006-15) than any other coach in college basketball history
- Calipari is the second-fastest Division I men's basketball coach to reach 200 victories at a single school, behind only LIU-Brooklyn's Claire Bee
- Calipari's 29 combined regular season and tournament league titles trail only Mark Few of Gonzaga for the most among active coaches

CAL IN CONFERENCE

	CONFERENCE	Tournament	Conference
SEC COACHES	CHAMPIONSHIPS	Championships	Coach of the Year
Avery Johnson, Alabama	0	0	0
Mike Anderson, Arkansas	1	1	1
Bruce Pearl, Auburn	7	2	7
Michael White, Florida	3	0	3
Mark Fox, Georgia	4	0	3
John Calipari, Kentucky	15	14	9
Will Wade, LSU	0	0	1
Cuonzo Martin, Missouri	1	0	1
Andy Kennedy, Ole Miss	0	1	2
Ben Howland, Mississippi State	7	5	3
Frank Martin, South Carolina	0	0	1
Rick Barnes, Tennessee	3	1	5
Billy Kennedy, Texas A&M	5	2	4
Bryce Drew, Vanderbilt	4	2	3
TOTALS	50	28	43

CALIPARI VS. ALL OPPONENTS

Alabama	12.2
	13-3
Albany	
Arizona	
Arizona State	. 2-1
Arkansas	10-6
Arkansas-Little Rock	
Arkansas-Pine Bluff	
Arkansas State	
Auburn	
Austin Peay	
Baylor	
Belmont	
Boise State	. 1-0
Boston	. 7-1
Boston College	. 2-0
Bradley	
Bucknell	
Buffalo	
BYU	
Cal State Northridge	
Canisius	
Central Conn. St	. 2-0
Charlotte	. 2-3
Chattanooga	. 2-0
Christian Brothers	. 2-0
Cincinnati	
Cleveland State	
Coastal Carolina	
Colorado	
Colorado State	
Columbia	
Connecticut	. 2-5
Coppin State	. 1-0
Cornell	. 1-0
Dartmouth	
Dayton	
DePaul	
Detroit	
Drexel	
Duke	
East Carolina	
East Tennessee State	. 3-0
Eastern Kentucky	. 3-0
Eastern Michigan	
Fairfield	
Florida	
Florida State	
Florida State	
Fordham	
Furman	
George Mason	. 1-0

George Washington 8-9
Georgetown 2-1
Georgia14-2
Georgia Tech 1-1
Gonzaga 4-0
Grand Canyon 1-0
Hampton 1-0
Hartford 2-0
Harvard1-0
Hofstra 1-0
Holy Cross 4-1
Houston16-3
Howard 1-0
Illinois 1-1
Illinois State 1-0
Indiana 3-2
lowa0-1
Iowa State 2-0
Jackson State 2-0
Kansas 3-6
Kansas State 2-0
Keene State 1-0
Kentucky 2-4
La Salle 3-0
Lafayette (Pa.) 1-0
Lamar 4-0
LIU-Brooklyn1-0
Lipscomb 1-0
Long Beach State 1-0
Louisiana Tech 1-1
Louisville 14-7
Loyola 1-0
Lowell 2-1
LSU 10-2
Manhattan2-0
Marist 2-0
Marguette 3-1
Marshall 6-0
Maryland 5-3
Massachusetts1-0
Memphis 1-0
Miami (Fla.) 0-1
Miami (Ohio) 2-0
Michigan 1-0
Michigan State 2-1
Middle Tennessee 3-0
Milwaukee 1-0
Mississippi State 11-0
Mississippi Valley St 1-0
Missouri 7-2
Montana State 1-0
Morehead State 2-0

Murray State	1-	0
Nevada	1-	0
New Hampshire	5-	0
New Mexico	1-	0
New Orleans	1-	0
NJIT	1-	0
North Carolina	6-	-3
North Carolina State	1-	0
North Texas	1-	0
Northeastern	3-	1
Northern Kentucky	2-	0
Northwestern State	1-	0
Notre Dame	2-	
Oakland	1-	
Ohio State	1.	
Oklahoma	5.	
Oklahoma State	0-	
Old Dominion	2.	
	.3.	
Oral Roberts	.J	
Oregon State	1.	
Pennsylvania	3.	
Penn State	4.	
Pepperdine	1.	
Pittsburgh	7.	
Portland	3-	
Princeton	2-	
Providence		
Purdue	2-	
Radford	1.	
Rhode Island 1		
Rice	4-	-
Richmond	1-	
Rider	1-	
Robert Morris	1-	
	1-	
Saint Louis	4-	
Sam Houston State	1-	
Samford	3-	
Santa Clara	1-	
Savannah State	1-	0
Seton Hall	1-	0
Siena	4-	
SMU	7-	
South Carolina 1	.3-	2
South Connecticut	1-	0
S. Louisiana	3-	0
Southern Cal	2-	0
Southern Miss 1	5-	4

St. Joseph's	15	-5
St. Mary's		-0
St. Peter's	. 1	-0
Stanford	. 3	-2
Stephen F. Austin	. 1	-0
Stony Brook		-0
Syracuse		-2
TCU		
Temple 1		
Tennessee		
Tennessee Tech		
Texas		
Texas A&M		
Towson State		
Tulane		
Tulsa		
UAB		
UCF		
UCLA		
UNC Asheville UNC Greensboro	. 2	-0
UNC Wilmington		-0
USF		
Utah		-1
Utah Valley	. 1	-0
UTEP	. 5	-0
UT Arlington	. 3	-0
UT Martin	. 5	-0
Valparaiso	. 1	-0
Vanderbilt		-4
Vermont		-0
Villanova		-0
Virginia		-1
Virginia Tech	. 2	-0
Wake Forest		-1
Washington	1	-0
West Virginia	12	
Western Kentucky		-0
Wichita State	. 2	-0
Winthrop		-0
Wisconsin		-u -1
Wofford		-0
Wright State	. 1	-0
Xavier		-2
Yale	. 1	-0



Southwest Texas St. 1-0

St. Bonaventure...... 17-1

ME DECORDS **CAL ERA**

	NDIVIDU	IAL (
MOST		
Pts. 47 39 37	Player vs. Opponent Malik Monk vs. North Carolina De'Aaron Fox vs. UCLA Malik Monk vs. GEORGIA	Date 12-17-16 3-24-17 1-31-17
35 35 34 33 33	Jamal Murray vs. FLORIDA Terrence Jones vs. AUBURN Malik Monk at Ole Miss Malik Monk vs. FLORIDA Jamal Murray at Vanderbilt	2-6-16 1-11-11 12-29-16 2-25-17 2-27-16
33 32 30 30	Jamal Murray vs. Ohio State Doron Lamb vs. WINTHROP Tyler Ulis vs. Texas A&M Brandon Knight vs. West Virginia	12-19-15 12-22-10 3-13-16 3-19-11
29 29 29 28	Julius Randle vs. BELMONT Terrence Jones vs. Oklahoma Eric Bledsoe vs. East Tennessee St. De'Aaron Fox vs. Alabama	12-21-13 11-22-10 3-18-10 3-11-17
28 28 28 SEC: 37	Aaron Harrison vs. ROBERT MORRIS Archie Goodwin vs. MOREHEAD ST. Anthony Davis vs. VANDERBILT Malik Monk vs. GEORGIA, 1-31-17	11-17-13 11-21-12 2-25-12
Postsea SEC Tou NCAA T Rupp A On the Neutral SEC Roa	son: 39, De'Aaron Fox vs. UCLA, 3-24-17 rney: 30, Tyler Ulis vs. Texas A&M, 3-13-ourney: 39, De'Aaron Fox vs. UCLA, 3-24-rena: 37, Malik Monk vs. GEORGIA, 1-31-Road: 34, Malik Monk at Ole Miss, 12-29: 47, Malik Monk vs. North Carolina, 12-: dd: 34, Malik Monk vs. North Carolina, 12-2-16: 34, Malik Monk at Ole Miss, 12-29-16: 14, Malik Monk vs. North Carolina, 12-2-16: 15, Malik Monk vs. North Carolina, 12-2-16: 16: 34, Malik Monk vs. North Carolina, 12-2-16: 16: 16: 16: 16: 16: 16: 16: 16: 16:	.17 -17 -16 17-16
Freshm Sophon Junior:	Opp.: 47, Malik Monk vs. North Carolina an: 47, Malik Monk vs. North Carolina, 1 nore: 30, Tyler Ulis vs. Texas A&M, 3-13-1 25, Derek Willis vs. TENNESSEE, 2-18-16 25, Alex Poythress at Alabama, 1-19-16	2-17-16
Opener SEC Ope	: 25, Terrence Jones vs. E. TENŃ. ST., 11-: ener: 34, Malik Monk at Ole Mis, 12-29-1 me cases, the most recent occurrence is li	.6
MOST Pts. 37	POINTS IN AN SEC GAME Player vs. Opponent Malik Monk vs. GEORGIA	Date 1-31-17
35 35	Jamal Murray vs. FLORIDA Terrence Jones vs. AUBURN	2-6-16 1-11-11
34 33	Malik Monk at Ole Miss Malik Monk vs. FLORIDA	12-29-16 2-25-17
33 28	Jamal Murray at Vanderbilt Jamal Murray vs. TENNESSEE	2-27-16 2-18-16
28	Anthony Davis vs. VANDERBILT	2-25-12
27 27	Malik Monk vs. VANDERBILT Malik Monk vs. SOUTH CAROLINA	2-28-17 1-21-17
27 27	De'Aaron Fox vs. ARKANSAS Tyler Ulis at South Carolina	1-7-17 2-13-16
27	Terrence Jones at LSU	1-28-12
27 27	Anthony Davis vs. ARKANSAS DeMarcus Cousins at South Carolina	1-17-12 1-26-10
26 26	Malik Monk vs. TEXAS A&M Jamal Murray at South Carolina	1-3-17 2-13-16
26 26	Aaron Harrison vs. OLE MISS Andrew Harrison vs. TENNESSEE	1-6-15 1-18-14
26	James Young vs. MISSISSIPPI ST.	1-8-14
26 26	Kyle Wiltjer at Ole Miss Brandon Knight at Arkansas	1-29-13 2-23-11
MOST Pts.	POINTS IN A HALF Player vs. Opponent	Date
30 27 27	Player vs. Opponent Malik Monk ² vs. FLORIDA Malik Monk ¹ vs. North Carolina Jamal Murray ² vs. Ohio State	2-25-17 12-17-16 12-19-15
24	De'Aaron Fox ² vs. UCLA	3-24-17
24 23	Malik Monk ¹ at Ole Miss Malik Monk ² vs. GEORGIA	12-29-16 1-31-17
23 22	Julius Randle ² vs. Michigan St. Terrence Jones ² vs. AUBURN	11-12-13 1-11-11
22	Eric Bledsoe ² vs. MOREHEAD ST. 1 - First Half; 2 - Second Half	11-13-09
Pts.	POINTS OFF THE BENCH Player vs. Opponent	Date
35 32	Terrence Jones vs. AUBURN Doron Lamb vs. WINTHROP	1-11-11 12-22-10
27 26	Malik Monk vs. VANDERBILT Kyle Wiltjer at Ole Miss	2-28-17 1-29-13
24	Kyle Wiltjer vs. LOYOLA	12-22-11
24 23	Doron Lamb at North Carolina Kyle Wiltjer vs. LIPSCOMB	12-4-10 12-15-12
20 20	Doron Lamb at Ole Miss Doron Lamb vs. E. TENN.ST.	2-1-11 11-12-10

8

13 13

12

Doron Lamb vs. E. TENN.ST.

Player vs. Opponent Malik Monk vs. North Carolina

Jamal Murray vs. FLORIDA Eric Bledsoe vs. E. Tenn. St.

Player vs. Opponent Tyler Ulis at Arkansas

De'Aaron Fox vs. UCLA

Julius Randle at Ole Miss

Julius Randle vs. BELMONT Tyler Ulis at Tennessee

Dakari Johnson vs. UT ARLINGTON

MOST 3-POINTERS MADE

MOST FREE THROWS

		41.12.142.0	
	12	Archie Goodwin at Ole Miss	1-2
_	12 12	Archie Goodwin vs. MOREHEAD ST. Anthony Davis vs. LOUISVILLE	11-2 12-3
	12	Anthony Davis Vs. LOUISVILLE	12-3
		REBOUNDS	
	Rebs 19	Player vs. Opponent Michael Kidd-Gilchrist vs. LOUISVILLE	12-3
	18	Bam Adebayo vs. Northern Kentucky	3-1
	18 18	Anthony Davis vs. CHATTANOOGA DeMarcus Cousins vs. LOUISVILLE	12-1 1-
	18	Patrick Patterson vs. RIDER	11-2
	18	DeMarcus Cousins vs. SAM HOUSTON ST.	11-1
	17 17	Terrence Jones vs. Notre Dame Terrence Jones at Washington	12- 11-2
	16	Wenyen Gabriel vs. AUBURN	1-1
	16 16	Julius Randle vs. LSU Julius Randle vs. UNC ASHEVILLE	3-1 11-
	16	Nerlens Noel vs. BAYLOR	12-
	16	Anthony Davis vs. Kansas	4-
	16 15	Anthony Davis vs. LITTLE ROCK Bam Adebayo vs. FLORIDA	1- 2-2
	15	Bam Adebayo at Missouri	2-2
	15 15	Julius Randle vs. Kansas State Julius Randle at South Carolina	3-2 3-
	15	Julius Randle vs. LSU	2-2
	15	Julius Randle vs. CLEVELAND STATE	11-2
	15 15	Julius Randle vs. R. MORRIS Anthony Davis vs. ST. JOHN'S	11-1 12-
	15	Terrence Jones vs. UConn	4-
	15	DeMarcus Cousins vs. Tennessee	3-1
	SEC: 1	6, Wenyen Gabriel, vs. AUBURN, 1-14-17	
	Postse	ason: 18, Bam Adebayo, vs. NKU, 3-17-17	
		urney: 16, Julius Randle vs. LSU, 3-14-14 Tourney: 18, Bam Adebayo, vs. NKU, 3-17	-17
	Rupp /	Arena: 19, M. Kidd-Gilchrist vs. LOUISVILLE	, 12-31-
	On the	e Road: 17, Terrence Jones at Wash., 11-23 pad: 15, Bam Adebayo at Missouri, 2-21-17	-10
	Ranke	d Opp.: 19, M. Kidd-Gilchrist vs. LOUISVILL	E, 12-3
	Freshr	nan: 19, M. Kidd-Gilchrist vs. LOUISVILLE, 1	12-31-1
_		more: 14, Isaiah Briscoe at Tennessee, 1-2: : 18, Patrick Patterson vs. RIDER, 11-21-09	4-1/
	Senior	: 14, Josh Harrellson at Arkansas, 2-23-11	
	Opene	er: 16, Julius Randle vs. UNC ASHEVILLE, 11	-8-13 6-15
	**In so	pener: 12, W. Cauley-Stein vs. OLE MISS, 1- ome cases, the most recent occurrence is lis	sted
	MOST	OFFENCIAL DEPOSITION	
	Rebs	OFFENSIVE REBOUNDS Player vs. Opponent	
	9	Willie Cauley-Stein vs. ARKANSAS	2-2
	9 9	DeMarcus Cousins vs. OLE MISS Patrick Patterson vs. RIDER	2- 11-2
	8	Bam Adebayo vs. UT MARTIN	11-2
	8	Dakari Johnson vs. GRAND CANYON	11-1
	8 8	DeMarcus Cousins vs. VANDERBILT Patrick Patterson at Indiana	1-3 12-1
	8	DeMarcus Cousins vs. S. HOUSTON ST.	11-1
	MOST	DEFENSIVE REBOUNDS	
	Rebs	Player vs. Opponent	
	15 14	Terrence Jones vs. Notre Dame DeMarcus Cousins vs. LOUISVILLE	12- 1-
	13	Anthony Davis vs. LSU	3-
	13	Michael Kidd-Gilchrist vs. LOUISVILLE	12-3
	13 13	Anthony Davis vs. CHATTANOOGA Terrence Jones vs. Washington	12-1 11-2
_	12	Bam Adebayo vs. Northern Kentucky	3-1
	12 12	Karl-Anthony Towns vs. GEORGIA Julius Randle vs. Kansas State	2- 3-2
	12	Anthony Davis vs. Kansas	4-
	12	Anthony Davis vs. LUTTLE BOCK	3-3
	12	Anthony Davis vs. LITTLE ROCK	1-
		ASSISTS	
	Assts. 16	Player vs. Opponent John Wall vs. HARTFORD	12-2
	14	Tyler Ulis vs. LSU	3-
	14 12	John Wall vs. UNC Asheville De'Aaron Fox vs. STEPHEN F. AUSTIN	11-3 11-1
_	12	Tyler Ulis at South Carolina	2-1
	11	Isaiah Briscoe at Ole Miss	12-2
	11 11	De'Aaron Fox vs. CLEVELAND ST. Tyler Ulis at Florida	11-2 3-
	11	Tyler Ulis at Texas A&M	2-2
	11 11	Tyler Ulis vs. FLORIDA John Wall vs. East Tennessee State	2- 3-1
	11	John Wall vs. RIDER	11-2
	SEC: 1	4, Tyler Ulis vs. LSU, 3-5-16	
	Postse	ason: 11, J. Wall vs. E. Tennessee State, 3-	
_	SEC To	urney: 9, Andrew Harrison vs. Georgia, 3-1	15-14
	Rupp	Tourney: 11, J. Wall vs. E. Tennessee St., 3- Arena: 16, John Wall vs. HARTFORD, 12-29	-09
	On the	Road: 12, Tyler Ulis, at South Carolina, 2-	13-16
	SEC Ro Ranko	oad: 12, Tyler Ulis, at South Carolina, 2-13-: d Opp.: 12 Tyler Ulis, at South Carolina, 2-	15-16
	Freshr	d Opp.: 12, Tyler Ulis, at South Carolina, 2- nan: 16, John Wall vs. HARTFORD, 12-29-0	9
_	Sopho	more: 14, Tyler Ulis vs. LSU, 3-5-16	
		: 9, DeAndre Liggins vs. WINTHROP, 12-22- : 10, Julius Mays vs. LAFAYETTE, 11-16-12	10
	Opene	r: 12, De'Aaron Fox vs. SFA, 11-11-16	
	SEC O	pener: 11, Isaiah Briscoe at Ole Miss, 12-29 ome cases, the most recent occurrence is lis	
	777 30		

	MEREC		
42		4.20.12	
12 12	Archie Goodwin at Ole Miss Archie Goodwin vs. MOREHEAD ST.	1-29-13 11-21-12	IV P-
12	Anthony Davis vs. LOUISVILLE	12-31-11	49
MOST	REBOUNDS		4
Rebs 19	Player vs. Opponent Michael Kidd-Gilchrist vs. LOUISVILLE	Date 12-31-11	- 45 45
18	Bam Adebayo vs. Northern Kentucky	3-17-17	44
18 18	Anthony Davis vs. CHATTANOOGA DeMarcus Cousins vs. LOUISVILLE	12-17-11 1-2-10	43 43
18	Patrick Patterson vs. RIDER	11-21-09	42
18 17	DeMarcus Cousins vs. SAM HOUSTON ST. Terrence Jones vs. Notre Dame	11-19-09 12-8-10	42
17	Terrence Jones at Washington	11-23-10	4:
16 16	Wenyen Gabriel vs. AUBURN Julius Randle vs. LSU	1-14-17 3-14-14	4: 4:
16	Julius Randle vs. UNC ASHEVILLE	11-8-13	4:
16 16	Nerlens Noel vs. BAYLOR Anthony Davis vs. Kansas	12-1-12 4-2-12	4:
16	Anthony Davis vs. LITTLE ROCK	1-3-12	N
15 15	Bam Adebayo vs. FLORIDA	2-25-17	<u>N</u>
15	Bam Adebayo at Missouri Julius Randle vs. Kansas State	2-21-17 3-21-14	4:
15	Julius Randle at South Carolina	3-1-14	40
15 15	Julius Randle vs. LSU Julius Randle vs. CLEVELAND STATE	2-22-14 11-25-13	40 40
15	Julius Randle vs. R. MORRIS	11-17-13	39
15 15	Anthony Davis vs. ST. JOHN'S Terrence Jones vs. UConn	12-1-11 4-2-11	39
15	DeMarcus Cousins vs. Tennessee	3-13-10	38
SEC Tourney: 16, Julius Randle vs. LSU, 3-14-14 M NCAA Tourney: 18, Bam Adebayo, vs. NKU, 3-17-17 B Rupp Arena: 19, M. Kidd-Gilchrist vs. LOUISVILLE, 12-31-11 T On the Road: 17, Terrence Jones at Wash, 11-23-10 9 SEC Road: 15, Bam Adebayo at Missouri, 2-21-17 9 Ranked Opp.: 19, M. Kidd-Gilchrist vs. LOUISVILLE, 12-31-11 8 Freshman: 19, M. Kidd-Gilchrist vs. LOUISVILLE, 12-31-11 8 Sophomore: 14, Isaiah Briscoe at Tennessee, 1-24-17 8 Junior: 18, Patrick Patterson vs. RIDER, 11-21-09 7 Senior: 14, Josh Harrellson at Arkansas, 2-23-11 7 Opener: 16, Julius Randle vs. UNC ASHEVILLE, 11-8-13 7 SEC Opener: 12, W. Cauley-Stein vs. OLE MISS, 1-6-15 7 **In some cases, the most recent occurrence is listed MOST OFFENSIVE REBOUNDS 7 Rebs Player vs. Opponent Date 9 Willie Cauley-Stein vs. ARKANSAS 2-27-14 9 DeMarcus Cousins vs. OLE MISS 2-2-10 7 9 Patrick Patterson vs. RIDER 11-21-09 7 8 Bam Adebayov vs. UT MARTIN 11-25-16 <t< td=""></t<>			
MOST (Rebs	OFFENSIVE REBOUNDS Player vs. Opponent	Date	7
9	Willie Cauley-Stein vs. ARKANSAS	2-27-14	- 7
9	DeMarcus Cousins vs. OLE MISS Patrick Patterson vs. RIDER	2-2-10 11-21-09	7
8	Bam Adebayo vs. UT MARTIN	11-25-16	
8	Dakari Johnson vs. GRAND CANYON DeMarcus Cousins vs. VANDERBILT	11-14-14 1-30-10	7
8	Patrick Patterson at Indiana	12-12-09	SI
8	DeMarcus Cousins vs. S. HOUSTON ST.	11-19-09	Po SI
MOST I Rebs	DEFENSIVE REBOUNDS Player vs. Opponent	Date	N Ri
15	Terrence Jones vs. Notre Dame	12-8-10	_ o
14 13	DeMarcus Cousins vs. LOUISVILLE Anthony Davis vs. LSU	1-2-10 3-9-12	SI Ra
13	Michael Kidd-Gilchrist vs. LOUISVILLE	12-31-11	Fr
13	Anthony Davis vs. CHATTANOOGA	12-17-11	So
13 12	Terrence Jones vs. Washington Bam Adebayo vs. Northern Kentucky	11-23-10 3-17-17	Ju Se
12	Karl-Anthony Towns vs. GEORGIA	2-3-15	О
12 12	Julius Randle vs. Kansas State Anthony Davis vs. Kansas	3-21-14 4-2-12	SI **
12	Anthony Davis vs. Louisville	3-31-12	
12	Anthony Davis vs. LITTLE ROCK	1-3-12	IV St
	ASSISTS Blaverys Opponent	Data	6
Assts.	Player vs. Opponent John Wall vs. HARTFORD	Date 12-29-09	- 6 6
14	Tyler Ulis vs. LSU	3-5-16	6
14 12	John Wall vs. UNC Asheville De'Aaron Fox vs. STEPHEN F. AUSTIN	11-30-09 11-11-16	6 5
12	Tyler Ulis at South Carolina	2-13-16	6 6 5 5 5
11	Isaiah Briscoe at Ole Miss	12-29-16	5

Terrefice Jones vs. Washington	11-23-10		
Bam Adebayo vs. Northern Kentucky	3-17-17		
Karl-Anthony Towns vs. GEORGIA	2-3-15		
Julius Randle vs. Kansas State	3-21-14		
Anthony Davis vs. Kansas	4-2-12		
Anthony Davis vs. Louisville	3-31-12		
Anthony Davis vs. LITTLE ROCK	1-3-12		
OST ASSISTS			
ts. Player vs. Opponent	Date		
John Wall vs. HARTFORD	12-29-09		
Tyler Ulis vs. LSU	3-5-16		
John Wall vs. UNC Asheville	11-30-09		
De'Aaron Fox vs. STEPHEN F. AUSTIN	11-11-16		
Tyler Ulis at South Carolina	2-13-16		
Isaiah Briscoe at Ole Miss	12-29-16		
De'Aaron Fox vs. CLEVELAND ST.	11-23-16		
Tyler Ulis at Florida	3-1-16		
Tyler Ulis at Texas A&M	2-20-16		
Tyler Ulis vs. FLORIDA	2-6-16		
John Wall vs. East Tennessee State	3-18-10		
John Wall vs. RIDER	11-21-09		
2.14 Tylor Illiana ISII 2 F 16			
: 14, Tyler Ulis vs. LSU, 3-5-16	2 10 10		
tseason: 11, J. Wall vs. E. Tennessee State, 3-18-10			
Tourney: 9, Andrew Harrison vs. Georgia, 3-15-14			
AA Tourney: 11, J. Wall vs. E. Tennessee St., 3-18-10			
p Arena: 16, John Wall vs. HARTFORD, 12-29-09			

MOST POINTS-REBOUNDS-ASSISTS				
P-R-A	Player vs. Opponent	Date		
49 (47-0-2)	Malik Monk vs. UNC	12-17-16		
47 (27-17-3)	Terrence Jones vs. Notre Dame	12-8-10		
46 (39-3-4)	De'Aaron Fox vs. UCLA	3-24-17		
45 (29-13-3)	Terrence Jones vs. Oklahoma	11-22-10		
45 (27-18-0)	DeMarcus Cousins vs. S. HOUSTON	11-19-09		
44 (24-19-1)	Michael Kidd-Gilchrist vs. LOUISVIL	LE 12-31-11		
43 (33-9-2)	Jamal Murray at Vanderbilt	2-27-16		
43 (35-8-0)	Terrence Jones vs. AUBURN	1-11-11		
42 (33-4-5)	Malik Monk vs. FLORIDA	2-25-17		
42 (23-11-8)	Isaiah Briscoe vs. GEORGIA	1-31-17		
42 (35-6-1)	Jamal Murray vs. FLORIDA	2-6-16		
41 (37-3-1)	Malik Monk vs. GEORGIA	1-31-17		
41 (34-6-1)	Malik Monk at Ole Miss	12-29-16		
41 (26-10-5)	James Young vs. MISSISSIPPI STATE	1-8-14		
41 (27-13-1)	Julius Randle vs. Michigan State	11-12-13		
41 (27-14-0)	Anthony Davis vs. ARKANSAS	1-17-12		

MOST MINUTES WITHOUT A TURNOVER				
Mins.	Player vs. Opponent	Date		
44	Darius Miller at Arkansas	2-23-11		
41	Aaron Harrison vs. LSU	2-22-14		
40	Tyler Ulis vs. Duke	11-17-15		
40	Aaron Harrison vs. OLE MISS	1-6-15		
40	Alex Poythress vs. MISSOURI	2-23-13		
39	Nerlens Noel vs. TEXAS A&M	1-12-13		
39	Ryan Harrow at Louisville	12-29-12		
39	Anthony Davis vs. ALABAMA	1-21-12		
39	M. Kidd-Gilchrist vs. LOUISVILLE	12-31-11		
38	Aaron Harrison at LSU	1-28-14		
38	Patrick Patterson vs. Mississippi State	3-14-10		

MOST BLOCKED SHOTS			
Blks.	Player vs. Opponent	Date	
12	Nerlens Noel at Ole Miss	1-29-13	
9	Willie Cauley-Stein vs. BOISE STATE	12-10-13	
9	Willie Cauley-Stein vs. Providence	12-1-13	
8	Nerlens Noel at Alabama	1-22-13	
8	Anthony Davis at South Carolina	2-4-12	
8	Anthony Davis vs. ST. JOHN'S	12-1-11	
7	Karl-Anthony Towns vs. VANDERBILT	1-20-15	
7	Willie Cauley-Stein vs. E. MICHIGAN	11-27-13	
7	Willie Cauley-Stein vs. MISSOURI	2-23-13	
7	Nerlens Noel at Auburn	1-19-13	
7	Nerlens Noel vs. TEXAS A&M	1-12-13	
7	Nerlens Noel vs. LIPSCOMB	12-15-12	
7	Nerlens Noel vs. PORTLAND	12-8-12	
7	Anthony Davis vs. Western Kentucky	3-15-12	
7	Anthony Davis at Vanderbilt	2-11-12	
7	Anthony Davis vs. TENNESSEE	1-31-12	
7	Anthony Davis vs. ARKANSAS	1-17-12	
7	Anthony Davis vs. SOUTH CAROLINA	1-7-12	
7	Anthony Davis vs. Kansas	11-15-11	

SEC: 12, Nerlens Noel at Ole Miss, 1-29-13 Postseason: 7, A. Davis vs. Western Kentucky, 3-15-12 GEC Tourney: 6, Anthony Davis vs. LSU, 3-11-12 SEC Tourney: 6, Anthony Davis vs. LSU, 3-11-12
NCAA Tourney: 7, A. Davis vs. Western Kent., 3-15-12
Rupp Arena: 9, W. Cauley-Stein vs. BOISE ST, 12-10-13
On the Road: 12, Nerlens Noel at Ole Miss, 1-29-13
SEC Road: 12, Nerlens Noel at Ole Miss, 1-29-13
Ranked Opp.: 12, Nerlens Noel at Ole Miss, 1-29-13
Freshman: 12, Nerlens Noel at Ole Miss, 1-29-13
Sophomore: 9, W. Cauley-Stein vs. BOISE ST, 12-10-13
Junior: 4, Willie Cauley-Stein vs. ARKANSAS, 2-28-15
Senior: 6, Josh Harrellson vs. PENN, 1-3-11
Opener: 5, Anthony Davis vs. MARIST, 11-11-11
SEC Opener: 7, A. Davis vs. SOUTH CAROLINA 1-7-12 EC Opener: 7, A. Davis vs. SOUTH CAROLINA, 1-7-12 *In some cases, the most recent occurrence is listed

MOST STEALS

Player vs. Opponent	Date		
	1-2-16		
Willie Cauley-Stein vs. GEORGIA	1-25-14		
Nerlens Noel vs. BAYLOR	12-1-12		
John Wall vs. UConn	12-9-09		
John Wall vs. UNC Asheville	11-30-09		
Malik Monk vs. UCLA	12-3-16		
Aaron Harrison vs. ARKANSAS	2-28-15		
Willie Cauley-Stein vs. Texas	12-5-14		
DeAndre Liggins vs. TENNESSEE	2-8-11		
Darius Miller at Portland	11-19-10		
	Tyler Ulis vs. OLE MISS Willie Cauley-Stein vs. GEORGIA Nerlens Noel vs. BAYLOR John Wall vs. UConn John Wall vs. UNC Asheville Malik Monk vs. UCLA Aaron Harrison vs. ARKANSAS Willie Cauley-Stein vs. Texas DeAndre Liggins vs. TENNESSEE		

SEC: 6, Tyler Ulis vs. OLE MISS, 1-2-16 Postseason: 5, John Wall vs. Mississippi State, 3-14-10 SEC Tourney: 5, John Wall vs. Mississippi State, 3-14-10 NCAA Tourney: 4, An. Harrison vs. W. Virginia, 3-26-15 Rupp Arena: 6, Tyler Ulis vs. OLE MISS, 1-2-16 On the Road: 5, Darius Miller at Portland, 11-19-10 SEC Road: 3, Fox/Monk at Ole Miss, 12-29-16 SEC Road: 3, Fox/Monk at Ole Miss, 12-29-16
Ranked Opp.: 5, Malik Monk vs. UCLA, 12-3-16
Freshman: 6, Nerlens Noel vs. BAYLOR, 12-1-12
Sophomore: 6, Tyler Ulis vs. OLE MISS, 1-2-16
Junior: 5, Willie Cauley-Stein vs. TEXAS, 12-5-14
Senior: 4, Dominique Hawkins vs. Arkansas, 3-12-17
Opener: 4, Knox/Gilgeous-Alexander vs.UTAH VALLEY, 11-10-17
SEC Opener: 6, Tyler Ulis vs. OLE MISS, 1-2-16
**In some cases, the most recent occurrence is listed *In some cases, the most recent occurrence is listed



Date 12-17-16

2-6-16

Date 1-21-16 3-24-17

2-18-14

12-21-13 2-2-16

11-25-14

3-18-10

TEAM GAME RECORDS CAL ERA

MOST POINTS			
Pts.(Score)	Opp.	Date	
115 (115-69)	vs. Arizona State	11-28-16	
111 (111-76)	UT MARTIN	11-25-16	
110 (110-75)	AUBURN	2-21-15	
108 (108-58)	MARIST	11-11-11	
105 (105-76)	UT ARLINGTON	11-19-13	
104 (104-75)	LIU BROOKLYN	11-23-12	
104 (104-61)	HARTFORD	12-29-09	
103 (103-100)	vs. North Carolina	12-17-16	
102 (102-90)	vs. Indiana	3-23-12	
102 (102-92)	SAM HOUSTON ST.	11-19-09	

MOST POINTS IN A LOSS

Pts.(Score)	Орр.	Date
92 (97-92)	UCLA	12-3-16
85 (85-87)	at Arkansas	1-14-14
84 (90-84)	at Kansas	1-30-16
82 (87-82)	at LSU	1-28-14
80 (82-80)	at Tennessee	1-24-17
77 (79-77)	at Texas A&M	2-20-16
77 (87-77)	at UCLA	12-3-15
77 (77-82)	at North Carolina	12-14-13
77 (77-80)	at Louisville	12-19-12
76 (76-77)	at Arkansas	2-23-11

MOST POINTS IN A WIN OVER AP RANKED TEAM

1171111120 1271111		
Pts.(Score)	Орр.	Date
103 (103-100)	vs. North Carolina	12-17-16
102 (102-90)	vs. Indiana	3-23-12
87 (87-74)	at Ole Miss	1-29-13
86 (86-75)	vs. UCLA	3-24-17
85 (85-69)	SOUTH CAROLINA	1-21-17
85 (85-75)	OLE MISS	2-2-10
85 (85-72)	VANDERBILT	1-30-10
84 (84-67)	ARKANSAS	2-28-15
84 (84-70)	NORTH CAROLINA	12-13-14
82 (82-77)	vs. Texas A&M	3-13-16
82 (82-70)	vs. Baylor	3-25-12

MOST PTS. AT NEUTRAL SITE

WIGGI I IG. AT MEDINAL SITE		
Pts.(Score)	Орр.	Date
115 (115-69)	vs. Arizona State	11-28-16
103 (103-100)	vs. North Carolina	12-17-16
102 (102-90)	vs. Indiana	3-23-12
100 (100-71)	vs. East Tennessee S	st. 3-18-10
96 (96-73)	vs. Hofstra	12-11-16
94 (94-57)	vs. UNC Asheville	11-30-09
93 (93-80)	vs. Georgia	3-12-16
91 (91-67)	vs. Auburn	3-14-15
90 (90-60)	vs. Wake Forest	3-20-10
87 (87-71)	vs. Iowa State	3-17-12

MOST PTS. IN NCAA TOURNEY

Opp.	Date
vs. Indiana	3-23-12
vs. East Tennessee S	t. 3-18-10
vs. Wake Forest	3-20-10
vs. Iowa State	3-17-12
vs. UCLA	3-24-17
vs. Stony Brook	3-17-16
vs. Baylor	3-25-12
vs. Western Kentucl	ky3-15-12
vs. NKU	3-17-17
vs. Hampton	3-19-15
	vs. Indiana vs. East Tennessee S vs. Wake Forest vs. Iowa State vs. UCLA vs. Stony Brook vs. Baylor vs. Western Kentucl vs. NKU

MOST PTS. IN SEC TOURNEY

141031113	IN SECTION	1/14 - 1
Pts.(Score)	Орр.	Date
93 (93-80)	vs. Georgia	3-12-16
91 (91-67)	vs. Auburn	3-14-15
85 (85-59)	vs. Alabama	3-11-16
85 (85-67)	vs. LSU	3-14-14
82 (82-65)	vs. Arkansas	3-12-17
82 (82-77)	vs. Texas A&M	3-13-16
79 (79-74)	vs. Alabama	3-11-17
78 (78-63)	vs. Arkansas	3-15-15
75 (75-66)	vs. Ole Miss	3-11-11
75 (75-74)	vs. Miss. State	3-14-10

MOST PTS. IN RUPP ARENA WIN

Pts.(Score)	Орр.	Date
111 (111-76)	UT MARTIN	11-25-16
110 (110-75)	AUBURN	2-21-15
108 (108-58)	MARIST	11-11-11
105 (105-76)	UT ARLINGTON	11-19-13
104 (104-75)	LIU BROOKLYN	11-23-12
104 (104-61)	HARTFORD	12-29-09
102 (102-92)	SAM HOUSTON ST.	11-19-09

101 (101-70	CLEVELAND STATE	11-23-16
101 (101-49)	LAFAYETTE	11-16-12
101 (101-70)	ARKANSAS	1-23-10

MOST PTS. IN ROAD GAME WIN

	_	_
Pts.(Score)	Орр.	Date
99 (99-76)	at Ole Miss	12-29-16
90 (90-73)	at Indiana	12-12-09
89 (89-62)	at South Carolina	2-13-16
89 (89-77)	at Florida	1-12-10
88 (88-81)	at Mississippi St.	1-17-17
88 (88-79)	at Florida	3-1-16
87 (87-81)	at Vanderbilt	1-10-17
87 (87-74)	at Ole Miss	1-29-13
86 (86-52)	at South Carolina	2-4-12

MOST POINTS IN A HALF

WOOT I OHEIS HEALINGE		
Pts.	Opp.	Date
63 ²	UT ARLINGTON	11-19-13
63 ²	MARIST	11-11-11
60 ¹	at Ole Miss	12-29-16
58 ¹	vs. Arizona State	11-28-16
58 ²	UT MARTIN	11-25-16
58 ²	AUBURN	2-21-15
57 ²	vs. Arizona State	11-28-16
57 ¹	ARKANSAS	1-23-10
57 ¹	HARTFORD	12-29-09
56 ²	ARKANSAS	1-7-17
56 ¹	vs. North Carolina	12-17-16
56 ¹	CLEVELAND STATE	11-23-16
56 ¹	DREXEL	12-21-09
1 - First Half; 2 -	Second Half	

FEWEST POINTS

Pts.(Score) Opp. Date			
Орр.	Date		
vs. Vanderbilt	3-15-13		
at Notre Dame	11-29-12		
at Florida	2-12-13		
vs. UConn	4-7-14		
ALABAMA	3-4-14		
at Alabama	1-22-13		
BAYLOR	12-1-12		
vs. UConn	4-2-11		
vs. Kansas State	3-21-14		
COLUMBIA	12-10-14		
	vs. Vanderbilt at Notre Dame at Florida vs. UConn ALABAMA at Alabama BAYLOR vs. UConn vs. Kansas State		

FEWEST POINTS IN A WIN

Pts.(Score)	Орр.	Date
55 (55-48)	ALABAMA	3-4-14
56 (56-49)	vs. Kansas State	3-21-14
56 (56-46)	COLUMBIA	12-10-14
57 (57-44)	at Georgia	1-24-12
58 (58-50)	at Louisville	12-27-14
58 (58-38)	PROVIDENCE	11-30-14
58 (58-43)	at South Carolina	1-24-14
58 (58-56)	at Vanderbilt	2-20-10
59 (59-57)	vs. Princeton	3-1-11
60 (60-58)	at Vanderbilt	1-10-13
60 (60-51)	vs. LSU	3-9-12

FEWEST PTS. AT NEUTRAL SITE

Орр.	Date
vs. Vanderbilt	3-15-13
vs. UConn	4-7-14
vs. UConn	4-2-11
vs. Kansas State	3-21-14
vs. Princeton	3-17-11
vs. Florida	3-16-14
vs. LSU	3-9-12
vs. Kansas	11-14-17
vs. Baylor	12-6-13
vs. Ohio State	3-25-11
vs. Cornell	3-25-10
vs. Old Dominion	11-20-11
	vs. Vanderbilt vs. UConn vs. UConn vs. Kansas State vs. Princeton vs. Florida vs. LSU vs. Kansas vs. Baylor vs. Ohio State vs. Cornell

FEWEST POINTS IN NCAA TOURNEY

Pts.(Score)	Орр.	Date
54 (54-60)	vs. UConn	4-7-14
55 (55-56)	vs. UConn	4-2-11
56 (56-49)	vs. Kansas State	3-21-14
59 (59-57)	vs. Princeton	3-17-11
62 (62-60)	vs. Ohio State	3-25-11
62 (62-45)	vs. Cornell	3-25-10
64 (64-71)	vs. Wisconsin	4-4-15
64 (64-51)	vs. Cincinnati	3-21-15
65 (65-62)	vs. Wichita State	3-19-17
66 (66-73)	vs. West Virginia	3-27-10
67 (67-73)	vs. Indiana	3-19-16
67 (67-59)	vs Kansas	4-2-12

FEWEST PTS. IN SEC TOURNEY

Pts.(Score)	Орр.	Date
48 (48-64)	vs. Vanderbilt	3-15-13
60 (60-61)	vs. Florida	3-16-14
60 (60-51)	vs. LSU	3-9-12
64 (64-49)	vs. Florida	3-13-15
64 (64-71)	vs. Vanderbilt	3-11-12
70 (70-58)	vs. Georgia	3-15-14
70 (70-54)	vs. Florida	3-13-11
71 (71-60)	vs. Georgia	3-10-17
72 (72-58)	vs. Alabama	3-12-11

FEWEST PTS. IN RUPP ARENA

Pts.(Score)	Орр.	Date
55 (55-64)	BAYLOR	12-1-12
56 (56-46)	COLUMBIA	12-10-14
58 (58-38)	PROVIDENCE	11-30-14
61 (61-57)	FLORIDA	3-9-13

FEWEST DTS IN ROAD GAME

I L VV L J I I	3. III NOAD 0	~!VIE
Pts.(Score)	Орр.	Date
50 (50-64)	at Notre Dame	11-29-12
52 (52-69)	at Florida	2-12-13
55 (55-48)	at Alabama	3-4-14
55 (55-59)	at Alabama	1-22-13
57 (57-59)	at Robert Morris	3-19-13
57 (57-44)	at Georgia	1-24-12
58 (58-50)	at Louisville	12-27-14
58 (58-43)	at South Carolina	1-24-14
58 (58-88)	at Tennessee	2-16-13
58 (58-56)	at Vanderbilt	2-20-10

FEWEST POINTS IN A HALF

I LWEST FOINTS IN A HALI		
Pts.	Орр.	Date
19 ²	at Georgia	1-24-12
21 ¹	vs. UConn	4-2-11
22 ¹	at Louisville	12-27-14
22 ²	at Alabama	1-22-13
22 ¹	at Tennessee	3-6-11
23 ¹	COLUMBIA	12-10-14
23 ²	vs. UConn	4-7-14
23 ¹	vs. Vanderbilt	3-15-13
23 ²	vs. Maryland	11-9-12
23 ¹	vs. UConn	12-9-09
1 - First Ha	lf: 2 - Second Half	

MOST FIELD GOALS

MOS	I FIELD GOALS	
FGs.	Орр.	Date
46	MARIST	11-11-11
44	vs. Arizona State	11-28-16
44	AUBURN	2-21-15
42	LIU-BROOKLYN	11-23-12
41	UT MARTIN	11-25-16
41	HARTFORD	12-29-09
40	vs. North Carolina	12-17-16
40	LAFAYETTE	11-16-12
38	CLEVELAND STATE	11-23-16
38	LSU	3-5-16
38	vs. Wake Forest	3-20-10

FEWEST FIELD GOALS

1 2 11 2 3 1 1 1 2 2 3 3 7 1 2 3		
FGs.	Opp.	Date
14	at South Carolina	3-1-14
16	ALABAMA	3-4-14
17	LOUISVILLE	12-31-11
17	at Auburn	2-12-14
18	vs. LSU	3-9-12
18	vs. Vanderbilt	3-15-13
18	vs. Florida	3-16-14
18	vs. UConn	4-7-14
18	at Texas A&M	1-10-15
18	at South Carolina	1-24-15
	14 16 17 17 18 18 18 18 18	14 at South Carolina 16 ALABAMA 17 LOUISVILLE 17 at Auburn 18 vs. LSU 18 vs. Florida 18 vs. Florida 18 vs. UConn 18 at Texas A&M

MOST FIELD-GOAL ATTEMPTS

FGs.	Орр.	Date
84	vs. Arizona State	11-28-16
80	UCLA	12-3-16
77	ARKANSAS	1-23-10
76	ARKANSAS	2-27-14
75	MARIST	11-11-11
74	at Ole Miss	12-29-16
74	vs. North Carolina	12-17-16
74	UT MARTIN	11-25-16

FEWEST FIELD-GOAL ATTEMPTS

FGs.	Opp.	Date
39	at South Carolina	1-24-15
40	at Robert Morris	3-19-13
41	ALABAMA	1-31-15
41	TENNESSEE	1-31-12

42	FLORIDA	2-15-14
42	vs. Providence	12-1-13
42	vs. LSU	3-9-12
42	vs. Cleveland State	11-24-09

MOST FREE THROWS

Ts.	Орр.	Date
35	vs. Indiana	3-23-12
33	at South Carolina	3-1-14
32	LOUISVILLE	12-31-11
31	MOREHEAD STATE	11-21-12
31	INDIANA	12-11-10
30	vs. Auburn	3-14-15
30	UNC ASHEVILLE	11-8-13
30	vs. Baylor	3-25-12
29	ILLINOIS STATE	11-30-15
29	at North Carolina	12-14-13

FEWEST FREE THROWS

I E TT E ST T I I I I I I I I I I I I I I I I I		
FTs.	Орр.	Date
4	vs. UConn	4-2-11
4	VANDERBILT	1-23-16
6	vs. Michigan	3-30-14
6	at Florida	2-12-13
6	at Alabama	1-22-13
6	vs. Princeton	3-17-11
7	at LSU	2-10-15
7	vs. UCLA	12-20-14
7	at Florida	3-4-12
7	at Georgia	1-24-12
7	vs. Wake Forest	3-20-10

MOST FREE-THROW ATTEMPTS

WIGGI THEE THING WALLEIM IS		
FTs.	Opp.	Date
48	UNC ASHEVILLE	11-8-13
46	ILLINOIS STATE	11-30-15
44	vs. Baylor	3-25-12
44	INDIANA	12-11-10
43	at North Carolina	12-14-13
43	LOUISVILLE	12-31-11
42	at South Carolina	3-1-14
41	vs. LSU	3-14-14
41	MOREHEAD STATE	11-21-12

FEWEST FREE-THROW ATTEMPTS

FTs.	Орр.	Date
6	VANDERBILT	1-23-16
10	vs. Wisconsin	4-4-15
11	at LSU	2-10-15
11	vs. Michigan	3-30-14
11	MISSISSIPPI STATE	2-27-13
11	at Florida	2-12-13
11	at Alabama	1-22-13
11	at Florida	3-4-12
11	GEORGIA	3-1-12
11	FLORIDA	2-7-12
11	vs. Princeton	3-17-11

MOST 3-POINTERS

3s.	Opp.	Date
15	GEORGIA	3-1-12
15	vs. East Tennessee State	3-18-10
14	HARTFORD	12-29-09
13	TEXAS A&M	1-3-17
13	vs. Alabama	3-11-16
13	EAST TENNESSEE STATE	11-12-10
12	FLORIDA	2-6-16
12	vs. UCLA	12-20-14
12	CHATTANOOGA	12-17-11
12	vs. North Carolina	3-27-11
12	WINTHROP	12-22-10
12	VANDERBILT	1-30-10

FEWEST 3-POINTERS

3s.	Орр.	Date
1	at Vanderbilt	1-10-17
1	Texas	12-5-14
1	LSU	2-22-14
1	vs. LSU	3-9-12
1	Tennessee	1-31-12
1	vs. Alabama	3-12-10



TEAM GAME RECORDS CAL ERA

MOST 3-POINT ATTEMPTS			
3s.	Орр.	Date	
33	CHATTANOOGA	12-17-11	
33	vs. East Tennessee S	tate 3-18-10	
33	ARKANSAS	1-23-10	
32	vs. West Virginia	3-27-10	
28	vs. Arizona State	11-28-16	
28	at Texas A&M	1-10-15	
28	ALABAMA	3-4-14	
28	vs. Vanderbilt	3-11-12	
28	HARTFORD	12-29-09	
27	GEORGIA	3-1-12	
27	vs. UConn	4-2-11	

FEWEST 3-POINT ATTEMPTS

3s.	Орр.	Date
5	vs. Wisconsin	4-4-15
5	vs. Wisconsin	4-5-14
5	at Tennessee	1-14-12
6	FLORIDA	3-7-15
6	Vanderbilt	1-20-15
7	at Missouri	1-29-15
7	PROVIDENCE	11-30-14
7	vs. Louisville	3-31-12
7	at Indiana	12-10-11

MOST REBOUNDS

Rebs.	Opp.	Date
59	vs. Arizona State	11-28-16
59	ARKANSAS	1-23-10
57	LOUISVILLE	12-31-11
56	ROBERT MORRIS	11-17-13
54	NJIT	11-14-15
53	at Texas A&M	1-10-15
53	MONTANA STATE	11-23-14
53	at Mississippi State	2-16-10
53	at LSU	2-6-10

FEWEST REBOUNDS

Rebs.	Opp.	Date
21	ALABAMA	1-31-15
21	at Tennessee	2-16-13
22	vs. Wisconsin	4-4-15
24	GEORGIA	2-3-15
24	NORTH CAROLINA	12-13-14
24	TENNESSEE	1-18-14
25	vs. Baylor	12-6-13
25	at Robert Morris	3-19-13

MOST OFFENSIVE REBOUNDS

Rebs.	Opp.	Date
26	ARKANSAS	2-27-14
24	GRAND CANYON	11-14-14
24	vs. West Virginia	3-27-10
22	NJIT	11-14-15
22	at Auburn	2-2-14
22	ARKANSAS	1-23-10
21	VALPARAISO	12-7-16
21	COLUMBIA	12-10-14
21	at South Carolina	3-1-14
21	BAYLOR	12-1-12
21	at Indiana	12-12-09

FEWEST OFFENSIVE REBOUNDS

Rebs.	Opp.	Date
3	at South Carolina	1-24-14
5	GEORGIA	2-3-15
5	ALABAMA	1-31-15
5	MISSISSIPPI STATE	2-15-11
5	GEORGIA	1-29-11

MOST DEFENSIVE REBOUNDS

Rebs.	Орр.	Date
39	vs. Arizona State	11-28-16
39	ROBERT MORRIS	11-17-13
39	EASTERN MICHIGAN	1-2-13
38	vs. Hampton	3-19-15
38	EASTERN KENTUCKY	12-7-14
38	vs. Cleveland State	11-24-09
37	at Texas A&M	1-10-15
37	LOUISVILLE	12-31-11
37	ARKANSAS	1-23-10
36	vs. FLORIDA	2-25-17
36	at Florida	3-1-16
36	RADFORD	11-23-11
36	MARIST	11-11-11

FEWEST DEFENSIVE REBOUNDS

Rebs.	Орр.	Date
9	at Tennessee	2-16-13
13	NORTH CAROLINA	12-13-14
15	vs. Baylor	12-6-13
15	at Alabama	1-18-11
16	vs. Wisconsin	4-4-15
16	ALABAMA	1-31-15
16	TEXAS A&M	1-12-13
16	at Auburn	1-11-12
16	vs. UConn	11-24-10

MOST ASSISTS

141031 A331313		
Assts.	Opp.	Date
33	vs. Arizona State	11-28-16
30	HARTFORD	12-29-09
28	LIU-BROOKLYN	11-23-12
28	vs. UNC Asheville	11-30-09
25	CLEVELAND STATE	11-23-16
25	AUBURN	2-21-15
25	vs. UCLA	12-20-14
24	at Ole Miss	12-29-16
24	UT MARTIN	11-25-16
24	BOSTON	11-21-14
24	MARIST	11-11-11
24	vs. East Tennessee Sta	ate 3-18-10

FFW/FST ASSIST

LEMESI WSSISIS		
Assts.	Орр.	Date
5	LSU	2-22-14
6	VANDERBILT	3-1-11
7	at Florida	2-4-17
7	vs. Wisconsin	4-4-15
7	vs. Florida	3-13-15
7	ARKANSAS	2-27-14
7	at Auburn	2-12-14
7	BOISE STATE	12-10-13
7	vs. Vanderilt	3-15-13
7	VANDERBILT	2-20-13
7	at Tennessee	1-14-12
7	vs. Washington	11-23-10

MOST TURNOVERS

TOs.	Opp.	Date
24	MOREHEAD STATE	11-13-09
23	SAM HOUSTON STATE	11-19-09
21	LOUISVILLE	12-31-11
21	vs. Old Dominion	11-20-11
21	NORTH CAROLINA	12-5-09
20	EASTERN MICHIGAN	11-27-13
20	ALBANY	11-13-15
20	vs. Cleveland State	11-24-09

FEWEST TURNOVERS

TOs.	Орр.	Date
3	at Georgia	3-3-15
3	at South Carolina	2-4-12
4	ALABAMA	2-23-16
4	COLUMBIA	12-10-14
4	vs. Wisconsin	4-5-14
4	PORTLAND	11-26-11
5	vs. Georgia	3-12-16
5	at Vanderbilt	2-27-16
5	ALABAMA	1-31-15

MOST BLOCKS

Blks.	Орр.	Date
18	ST. JOHN'S	12-1-11
15	vs. Stony Brook	3-17-16
14	at Georgia	3-3-10
13	vs. UCLA	12-20-14
13	at Ole Miss	1-29-13
13	ARKANSAS	1-17-12
13	vs. Kansas	11-15-11
13	MARIST	11-11-11

FEWEST BLOCKS

LEMESI DEOCKS			
Blks.	Орр.	Date	
1	at Vanderbilt	1-10-17	
1	vs. Alabama	3-11-16	
1	at LSU	1-5-16	
1	WRIGHT STATE	11-20-15	
1	ALABAMA	1-31-15	
1	at Missouri	1-29-15	
1	vs. Wisconsin	4-5-14	
1	at Florida	3-8-14	

MOST STEALS

Stls.	Орр.	Date
15	LAFAYETTE	11-16-12
13	OLE MISS	1-2-16
13	vs. UConn	12-9-09
12	STEPHEN F. AUSTIN	11-11-16
12	BOSTON	11-24-15
12	NORTH CAROLINA	12-13-14
12	PROVIDENCE	11-30-14
12	LIPSCOMB	12-15-12
12	PORTLAND	11-26-11
12	vs. Cornell	3-25-10
12	GEORGIA	1-9-10
12	vs. UNC Asheville	11-30-09

FEWEST STEALS

Stls.	Орр.	Date
0	vs. Baylor	12-6-13
1	vs. Michigan State	11-12-13
1	at Robert Morris	3-19-13
1	vs. West Virginia	3-19-11
1	FLORIDA	2-26-11

MOST PERSONAL FOULS

Fls.	Орр.	Date
33	at Kansas	1-30-16
31	at Arkansas	1-14-14
31	at North Carolina	12-14-13
29	at South Carolina	3-1-14
28	VANDERBILT	1-30-10
27	vs. Hofstra	12-11-16
27	at Florida	3-1-16
27	at UCLA	12-3-15
27	vs. West Virginia	3-27-10

FEWEST PERSONAL FOULS

Fls.	Орр.	Date
7	HARTFORD	12-29-09
8	MONTANA STATE	11-23-14
8	LAFAYETTE	11-16-12
8	vs. Florida	3-10-12
8	vs. Princeton	3-17-11
8	WINTHROP	12-22-10
8	DREXEL	12-21-09
8	vs. UNC Asheville	11-30-09

HIGHEST FIELD-GOAL PCT.

Pct.	Орр.	Date
.677	LIU-BROOKLYN	11-23-12
.647	AUBURN	2-21-15
.645	LAFAYETTE	11-16-12
.643	vs. Providence	12-1-13
.614	SOUTH CAROLINA	2-5-13
.613	MARIST	11-11-11
.603	vs. Wake Forest	3-20-10
.603	HARTFORD	12-29-09
.600	SAM HOUSTON STATE	11-19-09
.593	BOSTON	11-30-10

LOWEST FIELD-GOAL PCT.

Pct.	Opp.	Date
.269	at South Carolina	3-1-14
.281	at Texas A&M	1-10-15
.296	BAYLOR	12-1-12
.298	LOUISVILLE	12-31-11
.309	at Auburn	2-12-14
.327	ALABAMA	3-4-14
.339	vs. UConn	4-2-11
.342	ARKANSAS	2-27-14
.343	vs. West Virginia	3-27-10
.346	vs. Vanderbilt	3-15-13

HIGHEST FREE-THROW PCT

PCt.	Opp.	Date
1.000	FLORIDA	2-7-12
1.000	AUSTIN PEAY	12-19-09
.958	TENNESSEE	1-18-14
.955	at Florida	2-7-15
.946	vs. Indiana	3-23-12
.923	at Mississippi State	2-25-15
.900	vs. Wisconsin	4-4-15
.900	at Ole Miss	2-18-14
.895	DREXEL	12-21-09
.889	at Alabama	1-17-15
.889	TENNESSEE	1-31-12
min 10 att	empts	

LOWEST FREE-THROW PCT.

Pct.	Opp.	Date				
.333	vs. UConn	4-2-11				
.391	EAST TENNESSEE ST.	11-12-10				
.412	vs. Wake Forest	3-20-10				
.435	at Vanderbilt	2-27-16				
.471	PROVIDENCE	11-30-14				
.478	at Louisville	12-29-12				
.500	OLE MISS	1-2-16				
.500	BOSTON	11-24-15				
.500	vs. Georgia	3-15-14				
.500	vs. Vanderbilt	3-15-13				
.500	vs. Oklahoma	11-22-10				
min 10 attempts						

HIGHEST 3-POINT PERCENTAGE

Pct.	Opp.	Date			
.700	at Florida	3-1-16			
.692	DREXEL	12-21-09			
.667	AUSTIN PEAY	12-19-09			
.636	vs. Michigan	3-30-14			
.625	BOSTON	11-30-10			
.600	FLORIDA	2-6-16			
.600	FLORIDA	2-7-12			
.591	vs. Alabama	3-11-16			
.583	vs. Arkansas	3-15-15			
.583	at Florida	2-5-11			
min 10 attempts					

LOWEST 3-POINT PERCENTAGE

LOWEST S FORM FERCENTAGE						
Pct.	Орр.	Date				
.077	vs. Alabama	3-12-10				
.083	TEXAS	12-5-14				
.091	at Tennessee	2-27-10				
.100	TENNESSEE	1-31-12				
.111	at Vanderbilt	1-10-17				
.118	COLUMBIA	12-10-14				
.125	vs. LSU	3-9-12				
.125	vs. West Virginia	3-27-10				
.125	vs. Cornell	3-25-10				
.143	GEORGIA	1-9-10				
.143	LOUISVILLE	1-2-10				
min 10 a	ittempts					

HIGHEST REBOUND MARGIN

Mg.	Орр.	Date
+31	NJIT	11-14-15
+30	GRAND CANYON	11-14-14
+28	NORTHERN KY.	11-10-13
+27	vs. Little Rock	1-3-12
+26	vs. Arizona State	11-28-16
+26	LOUISVILLE	12-31-11
+25	EASTERN KENTUCKY	12-9-15
+25	EASTERN MICHIGAN	1-2-13
+25	at Indiana	12-12-09
+24	SOUTH CAROLINA	2-14-15
+23	ROBERT MORRIS	11-17-13
+23	DREXEL	12-21-09

LOWEST REBOUND MARGIN

Mg.	Орр.	Date
-25	at Florida	2-4-17
-18	at Tennessee	2-16-13
-16	vs. Baylor	12-6-13
-16	vs. Maryland	11-9-12
-15	TENNESSEE	1-18-14
-14	at LSU	1-5-16
-12	vs. Wisconsin	4-4-15
-12	GEORGIA	2-3-15
-12	at South Carolina	1-24-14
-12	vs. Alabama	3-12-10
-11	at Kansas	1-30-16
-11	TEXAS	12-5-14





Quade Green

Freshman • G • 6-0 • 180 lbs • Philadelphia Neumann-Goretti • Undeclared/Exploratory Studies in Agriculture



Bio Blast

- Pronunciation: KWAH-DAY
- Made his first start against Vermont and scored 15 points, adding a team-high four assists
- Five-star point guard prospect by Rivals, ESPN and Scout
- Enjoyed a prolific high school career that saw him capture four state championships, including a 22-point, eight-assist and two-steal performance in the title game during his senior season
- 2016 and 2017 Pennsylvania Class 3A Player of the Year
- On the USA Basketball 2016 FIBA Americas U18 Championship team that won a gold medal in Chile
- McDonald's High School All-American, Jordan Brand Classic and HoopHall Classic (MVP) participant
- Chose Kentucky because of the elite talent every day in practice
- Born 80 percent deaf and didn't speak for years but overcame those challenges with the help of auditory implants and speech therapists

													C	aı	m	e-	Ву	/-C	ar	ne
				Total		3-Point	ers	Free th	rows		Rebou	nds								
Opponent	Date	gs	min	fg-fga	pct	3fg-fga	pct	ft-fta	pct	off	def	tot	avg	pf	а	t/o	blk	stl	pts	avg
UTAH VALLEY	11/10/17		21	0-4	.000	0-1	.000	4-4	1.000	0	0	0	0.0	1	1	0	0	0	4	4.0
VERMONT	11/12/17	*	26	6-11	.545	1-2	.500	2-2	1.000	1	3	4	2.0	1	4	1	0	0	15	9.5
vs #4/3 Kansas	11/14/17	*	21	2-7	.286	0-2	.000	2-2	1.000	0	1	- 1	1.7	1	2	0	0	0	6	8.3
Totals		2	68	8-22	.364	1-5	.200	8-8	1.000	1	4	5	1.7	3	7	1	0	0	25	8.3

Games played: 3 Minutes/game: 22.7 Points/game: 8.3 FG Pct: 36.4 3FG Pct: 20.0 FT Pct: 100.0 Rebounds/game: 1.7 Assists/game: 2.3 Turnovers/game: 0.3 Assist/turnover ratio: 7.0

Season Averages

Games played	3
Minutes/game	22.7
Points/game	8.3
FG Pct	36.4
3FG Pct	20.0
FT Pct	100.0
Rebounds/game	1.7
Assists/game	2.3
Turnovers/game	0.3
Assist/turnover ratio	7.0
Steals/game	
Blocks/game	

Season Highs

Points	15, vs. VERMONT (11/12/17)
	6, vs. VERMONT (11/12/17)
FG Attempts	11, vs. VERMONT (11/12/17)
3FG Made	1, vs. VERMONT (11/12/17)
3FG Attempts	2, twice, last vs. Kansas (11/14/17)
FT Made	4, vs. UTAH VALLEY (11/10/17)
FT Attempts	4, vs. UTAH VALLEY (11/10/17)
Rebounds	4, vs. VERMONT (11/12/17)
Assists	4, vs. VERMONT (11/12/17)
Steals	
Blocks	
Minutes	26, vs. VERMONT (11/12/17)

Points	15, vs. VERMONT (11/12/17)
FG Made	6, vs. VERMONT (11/12/17)
FG Attempts	11, vs. VERMONT (11/12/17)
3FG Made	
3FG Attempts	2, twice, last vs. Kansas (11/14/17)
FT Made	4, vs. UTAH VALLEY (11/10/17)
FT Attempts	4, vs. UTAH VALLEY (11/10/17)
Rebounds	
Assists	4, vs. VERMONT (11/12/17)
Steals	
Blocks	
Minutes	26, vs. VERMONT (11/12/17)

			Superlatives
Se	ason Stats	Career Stats	
10+ points	1	10+ points	1
20+ points	-	20+ points	-
3+ assists	1	3+ assists	1
3+ steals	-	3+ steals	-
10+ rebounds	-	10+ rebounds	-
Double-doubles	-	Double-doubles	-
Dunks	-	Dunks	-

	Career Statistics															
Year	GP-GS	Min-Avg	FG-FGA	Pct	3FG-FGA	Pct	FT-FTA	Pct	Off-Def-Tot-Avg	PF-FO	Ast	то	Blk	Stl	Pts	Avg
2017-18	3-2	68-22.7	8-22	.364	1-5	.200	8-8	1.000	1-4-5-1.7	3-0	7	1	0	0	25	8.3
TOTAL	3-2	68-22.7	8-22	.364	1-5	.200	8-8	1.000	1-4-5-1.7	3-0	7	1	0	0	25	8.3



Sacha Killeya-Jones

Sophomore • F • 6-10 • 221 lbs • Chapel Hill, N.C. Virginia Episcopal • Communication



Bio Blast

- Pronunciation: SAH-shuh kuh-LEE-uh
- Played well against Kansas notching career-highs in minutes (23), rebounds (nine) and blocks (3)
- After the Vermont game, Calipari said of Killeya-Jones: "Sacha played his butt off today. You just saw him, the work that he's put in"
- Attended Great Britain's national training camp in August for FIBA EuroBasket 2017
- Made 15 appearances last season, but none after the Jan. 21 game vs South Carolina
- Scored 40 points, grabbed 31 rebounds and blocked 10 shots in his freshman season
- Posted 13 games with at least 20 points and 10 rebounds as a senior in high school
- Named the Virginia Player of the Year as a senior
- Won a state title and two AAU national championships during his prep career
- An accomplished quarterback up until his sophomore season in which he gave up football to focus on basketball

Game-By-Game											me									
				Total		3-Point	ers	Free th	rows		Rebou	nds								
Opponent	Date	gs	min	fg-fga	pct	3fg-fga	pct	ft-fta	pct	off	def	tot	avg	pf	а	t/o	blk	stl	pts	avg
UTAH VALLEY	11/10/17		15	2-3	.667	0-0	.000	0-2	.000	2	0	2	2.0	4	0	1	1	1	4	4.0
VERMONT	11/12/17		18	1-2	.500	0-0	.000	4-4	1.000	2	2	4	3.0	0	0	0	0	0	6	5.0
vs #4/3 Kansas	11/14/17		23	4-6	.667	0-0	.000	0-3	.000	4	5	9	5.0	3	2	0	3	0	8	6.0
Totals		0	56	7-11	.636	0-0	.000	4-9	.444	8	7	15	5.0	7	2	1	4	1	18	6.0

Games played: 3 Minutes/game: 18.7 Points/game: 6.0 FG Pct: 63.6 FT Pct: 44.4 Rebounds/game: 5.0 Assists/game: 0.7 Turnovers/game: 0.3 Assist/turnover ratio: 2.0 Steals/game: 0.3 Blocks/game: 1.3

Season Averages

Games played	3
Minutes/game	18.7
Points/game	6.0
FG Pct	63.6
3FG Pct	
FT Pct	44.4
Rebounds/game	5.0
Assists/game	0.7
Turnovers/game	0.3
Assist/turnover ratio	2.0
Steals/game	0.3
Blocks/game	1.3

Season Highs

4, vs. Kansas (11/14/17)
6, vs. Kansas (11/14/17)
4, vs. VERMONT (11/12/17)
4, vs. VERMONT (11/12/17)
1, vs. UTAH VALLEY (11/10/17)
23, vs. Kansas (11/14/17)

Points	
FG Made	6, vs. UT MARTIN (11/25/16)
FG Attempts	
3FG Attempts	
	4, vs. VERMONT (11/12/17)
FT Attempts	5, vs. CLEVELAND ST. (11/23/16)
Rebounds	
Assists	
Steals	1, twice, last vs. UTAH VALLEY (11/10/17)
Blocks	3, vs. Kansas (11/14/17)
Minutes	23, vs. Kansas (11/14/17)

			Superlatives					
	Season Stats	Career Stats						
10+ points	-	10+ points	1					
20+ points	=	20+ points	-					
3+ blocks	1	3+ blocks	1					
3+ steals	-	3+ steals	-					
10+ rebounds	-	10+ rebounds	-					
Double-doubles	-	Double-doubles	-					
Dunks	=	Dunks	4					

							Career	Statis	stics							
Year	GP-GS	Min-Avg	FG-FGA	Pct	3FG-FGA	Pct	FT-FTA	Pct	Off-Def-Tot-Avg	PF-FO	Ast	TO	Blk	Stl	Pts	Avg
2016-17	15-0	96-6.4	17-29	.586	0-0	.000	6-15	.400	12-19-31-2.1	19-0	2	7	10	1	40	2.7
2017-18	3-0	56-18.7	7-11	.636	0-0	.000	4-9	.444	8-7-15-5.0	7-0	2	1	4	1	18	6.0
TOTAL	18-0	152-8.4	24-40	.600	0-0	.000	10-24	.417	20-26-46-2.6	26-0	4	8	14	2	58	3.2



Season Averages Games played Rebounds/game Turnovers/game Assist/turnover ratio Blocks/game

Season Highs
Points
FG Made
FG Attempts
3FG Made
3FG Attempts
FT Made
FT Attempts
Rebounds
Assists
Steals
Blocks
Minutes

Career Highs
Points
FG Made
FG Attempts
3FG Made
3FG Attempts
FT Made
FT Attempts
Rebounds
Assists
Steals
Blocks
Minutes

Jarred Vanderbilt

Freshman • F • 6-9 • 214 lbs • Houston Victory Prep Academy • Undeclared/Exploratory Studies in Agriculture



Bio Blast

- Currently out with a left foot injury. Initially diagnosed to return in January but decided to delay surgery and re-evaluate in the coming weeks. Recently started walking without a boot
- Rated as one of the nation's top 20 prospects
- Averaged 28.5 points, 13.4 rebounds and 8.8 assists a game for Victory Prep Academy as a senior
- AAU teammate of former UK All-America guard De'Aaron Fox
- A McDonald's All-American and Jordan Brand Classic participant
- McDonald's High School All-American, Jordan Brand Classic and HoopHall Classic participant
- Honor-roll high-school student
- · High school salutatorian for the Honor Society
- Returned to his hometown of Houston with Coach Calipari after the team raised \$1 million for a telethon for Hurricane Harvey victims

Game-By-Game

			Superlatives
	Season Stats	Career Stats	
10+ points	-	10+ points	-
20+ points	-	20+ points	-
3+ blocks	-	3+ blocks	-
3+ steals	-	3+ steals	-
10+ rebounds	-	10+ rebounds	-
Double-doubles	-	Double-doubles	-
Dunks	-	Dunks	-

Career Statistics														
Year	GP-GS	Min-Avg	FG-FGA Pct	3FG-FGA Pct	FT-FTA	Pct	Off-Def-Tot-Avg	PF-FO	Ast	TO	Blk	Stl	Pts	Avg
2017-18														
TOTAL														



Hamidou Diallo

RS-Freshman • G • 6-5 • 198 lbs • Queens, N.Y.
Putnam Science Academy • Undeclared/Exploratory
Studies in Agriculture



Bio Blast

- Pronunciation: HA-muh-dew dee-AH-low
- UK's leading scorer through three games with a 16.0 average, and has scored in double figures in every game
- Preseason All-SEC pick by the media (first team) and the league's coaches (second team)
- Preseason watch list for three national player of the year awards: the Naismith Trophy, the Oscar Robertson Trophy and the Wooden Award
- On the preseason watch list for the Jerry West Award, presented annually by the Naismith Memorial Basketball Hall of Fame to the nation's top shooting guard
- Participated in the 2017 FIBA U19 World Cup with USA Basketball. Averaged 10.9 points and 3.9 rebounds in 18.4 minutes a game in seven games
- 2016-17 midyear enrollee. Joined UK in January from Putnam Science Academy in Connecticut
- Did not play in 2017-18 but became a key component in practice once he learned the system
- Tested the NBA Draft waters but decided to come back to school in May
- No. 1 shooting guard by both 247 Sports and Scout when he committed to UK
- Maximum vertical jump is 44.5 inches, best on the 2017-18 team and tied with Dominique Hawkins for the best of the Coach Cal era. Also posted the best 3/4-court sprint time at 3.10 seconds

													C	a	m	e-	Ву	/-C	aı	me
				Total		3-Point	ers	Free th	rows		Rebou	nds								
Opponent	Date	gs	min	fg-fga	pct	3fg-fga	pct	ft-fta	pct	off	def	tot	avg	pf	а	t/o	blk	stl	pts	avg
UTAH VALLEY	11/10/17	*	25	8-16	.500	2-4	.500	0-0	.000	2	3	5	5.0	2	3	1	0	0	18	18.0
VERMONT	11/12/17	*	30	6-13	.462	1-2	.500	3-4	.750	0	1	1	3.0	4	3	0	1	1	16	17.0
vs #4/3 Kansas	11/14/17	*	30	4-11	.364	0-3	.000	6-7	.857	2	3	5	3.7	3	4	3	0	1	14	16.0
Totals		3	85	18-40	.450	3-9	.333	9-11	.818	4	7	11	3.7	9	10	4	1	2	48	16.0

Games played: 3 Minutes/game: 28.3 Points/game: 16.0 FG Pct: 45.0 3FG Pct: 33.3 FT Pct: 81.8 Rebounds/game: 3.7 Assists/game: 3.3 Turnovers/game: 1.3 Assist/turnover ratio: 2.5 Steals/game: 0.7 Blocks/game: 0.3

Season Averages

Games played	3
Minutes/game	28.3
Points/game	16.0
FG Pct	45.0
3FG Pct	33.3
FT Pct	81.8
Rebounds/game	3.7
Assists/game	3.3
Turnovers/game	1.3
Assist/turnover ratio	2.5
Steals/game	0.7
Blocks/game	0.3

Season Highs

Points	18, vs. UTAH VALLEY (11/10/17)
FG Attempts	16, vs. UTAH VALLEY (11/10/17)
3FG Made	
3FG Attempts	4, vs. UTAH VALLEY (11/10/17)
FT Made	6, vs. Kansas (11/14/17)
FT Attempts	7, vs. Kansas (11/14/17)
Rebounds	5, twice, last vs. Kansas (11/14/17)
Assists	4, vs. Kansas (11/14/17)
Steals	1, twice, last vs. Kansas (11/14/17)
Blocks	
Minutes	30, twice, last vs. Kansas (11/14/17)

Points	18, vs. UTAH VALLEY (11/10/17)
FG Made	8, vs. UTAH VALLEY (11/10/17)
FG Attempts	16, vs. UTAH VALLEY (11/10/17)
3FG Made	2, vs. UTAH VALLEY (11/10/17)
3FG Attempts	4, vs. UTAH VALLEY (11/10/17)
FT Made	6, vs. Kansas (11/14/17)
FT Attempts	7, vs. Kansas (11/14/17)
Rebounds	5, twice, last vs. Kansas (11/14/17)
Assists	4, vs. Kansas (11/14/17)
Steals	1, twice, last vs. Kansas (11/14/17)
Blocks	
Minutes	30, twice, last vs. Kansas (11/14/17)

			Superlatives
	Season Stats	Ca	reer Stats
10+ points	3	10+ points	3
20+ points	-	20+ points	-
3+ assists	3	3+ assists	3
3+ steals	-	3+ steals	-
10+ rebounds	-	10+ rebounds	=
Double-doubles	-	Double-doubles	-
Dunks	4	Dunks	4

Career Statistics																
Year	GP-GS	Min-Avg	FG-FGA	Pct	3FG-FGA	Pct	FT-FTA	Pct	Off-Def-Tot-Avg	PF-FO	Ast	то	Blk	Stl	Pts	Avg
2017-18	3-3	85-28.3	18-40	.450	3-9	.333	9-11	.818	4-7-11-3.7	9-0	10	4	1	2	48	16.0
TOTAL	3-3	85-28.3	18-40	.450	3-9	.333	9-11	.818	4-7-11-3.7	9-0	10	4	1	2	48	16.0



Nick **Richards**

Freshman • F • 6-11 • 240 lbs • Kingston, Jamaica The Patrick School • Undeclared/Exploratory Studies in Agriculture 4

Bio Blast

- Grabbed a career-high nine rebounds against Kansas
- Scored 10 and blocked three shots against Utah Valley
- On the preseason watch list for the Kareem Abdul-Jabbar Award, presented annually by the Naismith Memorial Basketball Hall of Fame to the nation's top center
- Ranked in the top 20 by the major recruiting services, including 247Sports (No. 15), ESPN (No. 17), and Rivals (No. 17)
- Joined UK players Karl-Anthony Towns and Isaiah Briscoe as other future Wildcat high school stars to lead their teams to the New Jersey Tournament of Champions when he led The Patrick School to a 64-45 win as a senior
- Played at the same high school as former Wildcat Michael Kidd-Gilchrist
- 2017 Mr. New Jersey Basketball
- Participated in the McDonald's All American Game, the Jordan Brand Classic, Nike Hoop Summit and the Elite 24.
- Top wingspan on the team at 7-5

| Component | Date | qs | min | Total | 3.4-Pointers | Free throws | Rebounds | Total | Total | 3.4-Pointers | Free throws | Rebounds | Rebounds | Total | Rebounds |

Games played: 3 Minutes/game: 16.7 Points/game: 4.7 FG Pct: 46.2 FT Pct: 66.7 Rebounds/game: 5.3 Assists/game: 0.3 Turnovers/game: 1.7 Assist/turnover ratio: 0.2 Steals/game: 0.3 Blocks/game: 1.3

Season Averages

Games played	3
Minutes/game	16.7
Points/game	4.7
FG Pct	46.2
FT Pct	66.7
Rebounds/game	5.3
Assists/game	0.3
Turnovers/game	1.7
Assist/turnover ratio	0.2
Steals/game	0.3
Blocks/game	1.3
_	

Season Highs

and the second s	
Points	10, vs. UTAH VALLEY (11/10/17)
FG Made	4, vs. UTAH VALLEY (11/10/17)
FG Attempts	
3FG Made	
3FG Attempts	
FT Made	2, vs. UTAH VALLEY (11/10/17)
FT Attempts	
Rebounds	
Assists	
Steals	
Blocks	
Minutes	24, vs. UTAH VALLEY (11/10/17)

Points 10	, vs. UTAH VALLEY (11/10/17)
FG Made 4	, vs. UTAH VALLEY (11/10/17)
FG Attempts 7	, vs. UTAH VALLEY (11/10/17)
3FG Made	
3FG Attempts	
•	, vs. UTAH VALLEY (11/10/17)
FT Attempts 3	, vs. UTAH VALLEY (11/10/17)
Rebounds	9, vs. Kansas (11/14/17)
Assists	1, vs. VERMONT (11/12/17)
	, vs. UTAH VALLEY (11/10/17)
Blocks 3	, vs. UTAH VALLEY (11/10/17)
Minutes 24	, vs. UTAH VALLEY (11/10/17)
	. , , ,

			Superlatives
	Season Stats		Career Stats
10+ points	1	10+ points	1
20+ points	-	20+ points	-
3+ blocks	1	3+ blocks	1
3+ steals	-	3+ steals	-
10+ rebounds	-	10+ rebounds	-
Double-doubles	-	Double-doubles	-
Dunks	1	Dunks	1

	Career Statistics															
Year	GP-GS	Min-Avg	FG-FGA	Pct	3FG-FGA	Pct	FT-FTA	Pct	Off-Def-Tot-Avg	PF-FO	Ast	то	Blk	Stl	Pts	Avg
2017-18	3-3	50-16.7	6-13	.462	0-0	.000	2-3	.667	6-10-16-5.3	8-0	1	5	4	1	14	4.7
TOTAL	3-3	50-16.7	6-13	.462	0-0	.000	2-3	.667	6-10-16-5.3	8-0	1	5	4	1	14	4.7



Season Averages

Games played	3
Minutes/game	
Points/game	14.3
FG Pct	38.9
3FG Pct	35.7
FT Pct	83.3
Rebounds/game	7.0
Assists/game	1.7
Turnovers/game	1.7
Assist/turnover ratio	1.0
Steals/game	2.0
Blocks/game	0.7

Season Highs

Points	20, vs. Kansas (11/14/17)
FG Made	8, vs. Kansas (11/14/17)
FG Attempts	13, twice, last vs. Kansas (11/14/17)
3FG Made	3, vs. Kansas (11/14/17)
3FG Attempts	6, vs. Kansas (11/14/17)
FT Made	5, vs. UTAH VALLEY (11/10/17)
FT Attempts	6, vs. UTAH VALLEY (11/10/17)
Rebounds	8, vs. VERMONT (11/12/17)
Assists	4, vs. UTAH VALLEY (11/10/17)
Steals	4, vs. UTAH VALLEY (11/10/17)
Blocks	1, twice, last vs. Kansas (11/14/17)
Minutes	37, twice, last vs. Kansas (11/14/17)

Career Highs

Points	
FG Made	
FG Attempts	13, twice, last vs. Kansas (11/14/17)
3FG Made	3, vs. Kansas (11/14/17)
3FG Attempts	6, vs. Kansas (11/14/17)
FT Made	5, vs. UTAH VALLEY (11/10/17)
FT Attempts	6, vs. UTAH VALLEY (11/10/17)
Rebounds	
Assists	4, vs. UTAH VALLEY (11/10/17)
Steals	4, vs. UTAH VALLEY (11/10/17)
Blocks	1, twice, last vs. Kansas (11/14/17)
Minutes	37, twice, last vs. Kansas (11/14/17)

Kevin **Knox**

Freshman • F • 6-9 • 215 lbs • Tampa, Fla. Tampa Catholic • Undeclared/Exploratory Studies in Agriculture

Bio Blast

- Has scored in double figures in all three of UK's games, with a career-high 20 vs. Kansas
- Hit a crucial 3-pointer with 3:13 to play, UK's final basket of the game, vs. Vermont
- Preseason All-SEC pick by the league's coaches (first team) and media (second team)
- Preseason watch list for three national player of the year awards: the Naismith Trophy, the Oscar Robertson Trophy and the Wooden Award
- On the preseason watch list for the Julius Erving Award, presented annually by the Naismith Memorial Basketball Hall of Fame to the nation's top small forward
- 2017 Mr. Florida Basketball scored 2,760 total points in his high-school career
- 2017 Naismith High School All-America Second Team selection
- Won two gold medals with USA Basketball at the 2015 FIBA Americas U16 Championship and the 2016 FIBA U17 World Cup
- Considered a top-10 prospect by Scout, Rivals and ESPN, all of which list him as the second-best player at his position
- Father played wide receiver at Florida State and was on the 1993 national championship team. Kevin played quarterback in high school and had offers to play football in college
- Owns Tampa Catholic's school record with 55 points in a game

													G	aı	ne	2-l	Ву	-G	an	ne
				Total	I	3-Point	ers	Free th	rows		Rebou	nds								
Opponent	Date	gs	min	fg-fga	pct	3fg-fga	pct	ft-fta	pct	off	def	tot	avg	pf	а	t/o	blk	stl	pts	avg
UTAH VALLEY	11/10/17	*	37	3-13	.231	1-4	.250	5-6	.833	2	4	6	6.0	3	4	2	1	4	12	12.0
VERMONT	11/12/17	*	35	3-10	.300	1-4	.250	4-4	1.000	0	8	8	7.0	2	1	2	0	0	- 11	11.5
vs #4/3 Kansas	11/14/17	*	37	8-13	.615	3-6	.500	1-2	.500	2	5	7	7.0	0	0	1	1	2	20	14.3
Totals		3	109	14-36	.389	5-14	.357	10-12	.833	4	17	21	7.0	5	5	5	2	6	43	14.3

Minutes/game: 36.3 Points/game: 14.3 FG Pct: 38.9 3FG Pct: 35.7 FT Pct: 83.3

Rebounds/game: 7.0 Assists/game: 1.7 Turnovers/game: 1.7 Assist/turnover ratio: 1.0 Steals/game: 2.0

Superlatives Season Stats Career Stats 10+ points 3 10+ points 3 20+ points 20+ points 1 1 3+ assists 3+ assists 1 1 3+ steals 1 3+ steals 1 10+ rebounds 10+ rebounds **Double-doubles Double-doubles Dunks** 2 Dunks 2

							Career	Statis	itics							
Year	GP-GS	Min-Avg	FG-FGA	Pct	3FG-FGA	Pct	FT-FTA	Pct	Off-Def-Tot-Avg	PF-FO	Ast	TO	Blk	Stl	Pts	Avg
2017-18	3-3	109-36.3	14-36	.389	5-14	.357	10-12	.833	4-17-21-7.0	5-0	5	5	2	6	43	14.3
TOTAL	3-3	109-36.3	14-36	.389	5-14	.357	10-12	.833	4-17-21-7.0	5-0	5	5	2	6	43	14.3



Jonny **David**

10

Junior • G • 6-2 • 183 lbs • Pittsburgh Mt. Lebanon • Kinesiology

Bio Blast

- Played in all three exhibition games, scoring against Thomas More
- Appeared in seven games as a sophomore, totaling five points
- Appeared in 11 games during his freshman campaign
- SEC Academic Honor Roll member the past two years
- Dean's List in fall 2016
- 1,000-point scorer in high school
- His father was a letterwinner at the University of Pittsburgh while head coach John Calipari was an assistant coach

Game-By-Game

Season Averages

Games played
Minutes/game
Points/game
FG Pct.
3FG Pct
FT Pct
Rebounds/game
Assists/game
Turnovers/game
Assist/turnover ratio
Steals/game
Blocks/game
, 5

Season Highs

Points
FG Made
FG Attempts
3FG Made
3FG Attempts
FT Made
FT Attempts
Rebounds
Assists
Steals
Blocks
Minutes

Points	
FG Made	
FG Attempts 1, four times, last vs. TEXAS A&M (1/3/17)	
3FG Made	
3FG Attempts1, three times, last vs. TEXAS A&M (1/3/17)	
FT Made2, twice, last vs. TEXAS A&M (1/3/17)	
FT Attempts 2, three times, last vs. TEXAS A&M (1/3/17)	
Rebounds	
Assists	
Steals	
Blocks	
Minutes3, vs. CLEVELAND ST. (11/23/16)	

			Superlatives
	_		

Seas	on Stats	Career Stats						
10+ points	-	10+ points	-					
20+ points	-	20+ points	-					
3+ assists	-	3+ assists	-					
3+ steals	-	3+ steals	-					
10+ rebounds	-	10+ rebounds	-					
Double-doubles	-	Double-doubles	-					
Dunks	-	Dunks	_					

							Career	Statis	tics							
Year	GP-GS	Min-Avg	FG-FGA	Pct	3FG-FGA	Pct	FT-FTA	Pct	Off-Def-Tot-Avg	PF-FO	Ast	то	Blk	Stl	Pts	Avg
2015-16	11-0	11-1.0	0-2	.00	0-2	.000	2-2	1.000	0-0-0-0.0	1-0	0	1	0	0	2	0.2
2016-17	7-0	11-1.6	1-2	.500	1-1	1.000	2-4	.500	0-0-0-0.0	0-0	0	3	0	0	5	0.7
2017-18																
TOTAL	18-0	22-1.2	1-4	.250	1-3	.333	4-6	.667	0-0-0-0.0	1-0	0	4	0	0	7	0.4



Brad Calipari

12

Sophomore • G • 6-0 •176 lbs • Franklin Lakes, N.J.

MacDuffie School • Pre-Marketing

Bio Blast

- Pronunciation: cal-uh-PEAR-ee
- Played in all three exhibtion games, scoring a 3-pointer against Centre College
- Part of an international basketball trip with Global Sports Academy in Croatia
- Averaged 14.3 points, 6.5 assists and 3.3 rebounds a game in four games on the trip
- Played in 15 games scoring eight points as a freshman
- Spent two seasons at MacDuffie after starting his high-school career at Lexington Christian Academy
- Developed into a sharpshooter during his final season at MacDuffie, where he shot a team-high 47
 percent from behind the 3-point line
- Averaged 15.3 points, 3.6 assists and 2.6 rebounds per game as a senior
- Finished his career as a 1,000-point scorer
- Aspires to be a coach one day

Game-By-Game

Season Averages

Games played
Minutes/game
Points/game
FG Pct
3FG Pct
FT Pct
Rebounds/game
Assists/game
Turnovers/game
Assist/turnover ratio
Blocks/game:

Season Highs

Points
FG Made
FG Attempts
3FG Made
3FG Attempts
FT Made
FT Attempts
Rebounds
Assists
Steals
Blocks
Minutes

Points	3, twice, last vs. VALPO (12/07/16)
FG Made	1, twice, last vs. VALPO (12/07/16)
FG Attempts	3, twice, last vs. Arizona St. (11/28/16)
FG Made	1, twice, last vs. VALPO (12/07/16)
3FG Attempts	3, vs. CLEVELAND ST. (11/23/16)
FT Made	2, vs. CANISIUS (11/13/16)
FT Attempts	3, vs CANISIUS (11/13/16)
Rebounds1, thr	ee times, last last vs. TEXAS A&M (1/3/17)
Assists	
Steals	
Blocks	
Minutes	8, vs. CLEVELAND ST. (11/23/16)

	Superlatives
Cassan State	Causau State

Season Stats		Career Stats	
-	10+ points		-
-	20+ points		-
-	3+ assists		-
-	3+ steals		-
-	10+ rebounds		-
-	Double-doubles		-
-	Dunks		-
	- - - - - -	- 10+ points - 20+ points - 3+ assists - 3+ steals - 10+ rebounds - Double-doubles	- 10+ points - 20+ points - 3+ assists - 3+ steals - 10+ rebounds - Double-doubles

		_	A	_		-	CS
3 I 2 -	101		т с		r – 4		ce

Year	GP-GS	Min-Avg	FG-FGA	Pct	3FG-FGA	Pct	FT-FTA	Pct	Off-Def-Tot-Avg	PF-FO	Ast	то	Blk	Stl	Pts	Avg
2016-17	15-0	45-3.0	2-13	.154	2-12	.167	2-5	.400	1-2-3-0.2	3-0	1	2	1	0	8	0.5
2017-18																
TOTAL	15-0	45-3.0	2-13	.154	2-12	.167	2-5	.400	1-2-3-0.2	3-0	1	2	1	0	8	0.5



Jemarl **Baker**

Freshman • G • 6-4 • 182 lbs • Menifee, Calif. Eleanor Roosevelt • Undeclared/Exploratory Studies in Arts and Sciences



Bio Blast

- Pronunciation: like Jamal
- Underwent left knee surgery at the end of October and is expected to miss three months from the time of the surgery
- Considered one of the premier shooters in the country whose range extends well beyond the college 3-point arc
- A consensus four-star prospect ranked among the top 100
- Averaged 17.1 points, 4.1 assists and 3.5 rebounds per game as a senior
- Led Roosevelt to its first-ever state title
- Honor-roll student in high school

Game-By-Game

Season Averages

Games played
Minutes/game
Points/game
FG Pct
3FG Pct
FT Pct
Rebounds/game
Assists/game
Turnovers/game
Assist/turnover ratio
Blocks/game:
5.00.07, 80

Season Highs

Points
FG Made
FG Attempts
3FG Made
3FG Attempts
FT Made
FT Attempts
Rebounds
Assists
Steals
Blocks
Minutes

Career Highs

1 011163
FG Made
FG Attempts
3FG Made
3FG Attempts
FT Made
FT Attempts
Rebounds
Assists
Steals
Blocks
Minutes
Williutes

	Superlatives
Season Stats	Career Stats

•	reason stats	Cuic	c. stats
10+ points	-	10+ points	-
20+ points	-	20+ points	-
3+ assists	-	3+ assists	-
3+ steals	-	3+ steals	-
10+ rebounds	-	10+ rebounds	-
Double-doubles	-	Double-doubles	-
Dunks	_	Dunks	_

Career Statistics

Year GP-GS Min-Avg FG-FGA Pct 3FG-FGA Pct FT-FTA Pct Off-Def-Tot-Avg PF-FO Ast TO Blk Stl Pts Avg 2017-18

TOTAL



Tai Wynyard

14

RS-Sophomore • F • 6-10 • 250 lbs • Auckland, New Zealand Rangitoto College • Undergraduate Studies

Bio Blast

- Pronunciation: tie WIN-yard
- Made his season debut against Kansas
- Suited up for New Zealand at the 2017 FIBA U19 World Cup
- Averaged team highs in points (13.8) and rebounds (9.2) in six games for the Junior Tall Blacks
- Made 15 appearances in his redshirt freshman campaign
- Scored 11 points, had 13 rebounds and three blocks, while averaging 3.6 minutes a game
- SEC Academic Honor Roll member
- Redshirted after enrolling midyear during the 2015-16 season
- Played for the New Zealand National Team in the FIBA 3-on-3 World Championships for a secondstraight year this summer
- Was the most valuable player in the 3-on-3 tournament in 2015 when he lead New Zealand to a gold medal
- Was the youngest player to ever make the New Zealand National Team roster
- His father is a world-champion lumberjack who owns more than 150 individual world titles

													C	aı	m	e-	Ву	/-C	ar	ne
				Total		3-Pointe	ers	Free thr	ows		Rebour	nds								
Opponent	Date	gs	min	fg-fga	pct	3fg-fga	pct	ft-fta	pct	off	def	tot	avg	pf	а	t/o	blk	stl	pts	avg
UTAH VALLEY	11/10/17		dnp	-	-	-	-	-	-	-	-	-	-	-	-	-	-	-	-	-
VERMONT	11/12/17		dnp	-	-	-	-	-	-	-	-	-	-	-	-	-	-	-	-	-
vs #4/3 Kansas	11/14/17		7	0-1	.000	0-0	.000	0-0	.000	0	0	0	0.0	1	0	0	0	0	0	0.0
Totals		0	7	0-1	.000	0-0	.000	0-0	.000	0	0	0	0.0	1	0	0	0	0	0	0.0

Games played: 1 Minutes/game: 7.0 FG Pct: 0.0

Season Averages

Games played1
Minutes/game
Points/game
FG Pct
3FG Pct
FT Pct
Rebounds/game
Assists/game
Turnovers/game
Assist/turnover ratio
Blocks/game:

Season Highs

Points
FG Made
FG Attempts 1, vs. Kansas (11/14/17)
3FG Made
3FG Attempts
FT Made
FT Attempts
Rebounds
Assists
Steals
Blocks
Minutes

Career Highs

Points	4, vs. CLEVELAND ST. (11/23/16)
FG Made	2, vs. CLEVELAND ST. (11/23/16)
FG Attempts	2, vs. CLEVELAND ST.(11/23/16)
3FG Made	
3FG Attempts	
FT Made	
FT Attempts	
Rebounds	3, vs. CLEVELAND ST. (11/23/16)
Assists	1, vs. UT MARTIN (11/25/16)
Steals	
Blocks1, three	e times, last vs. GEORGIA (1/31/17)
Minutes	

			Superlatives
9	eason Stats		Career Stats
0+ points	-	10+ points	-

 20+ points
 20+ points

 3+ blocks
 3+ blocks

 3+ steals
 3+ steals

 10+ rebounds
 10+ rebounds

 Double-doubles
 Double-doubles

 Dunks
 Dunks

Career!		

Year	GP-GS	Min-Avg	FG-FGA	Pct	3FG-FGA	Pct	FT-FTA	Pct	Off-Def-Tot-Avg	PF-FO	Ast	TO	Blk	Stl	Pts	Avg
2016-17	15-0	54-3.6	5-6	.833	0-0	.000	1-3	.333	5-8-13-0.9	11-0	1	2	3	1	11	0.7
2017-18	1-0	7-7.0	0-1	.000	0-0	.000	0-0	.000	0-0-0-0.0	1-0	0	0	0	0	0	0.0
TOTAL	16-0	61-3.8	5-7	.714	0-0	.000	1-3	.333	5-8-13-0.8	12-0	1	2	3	1	11	0.7



Shai Gilgeous-Alexander

Freshman • G • 6-6 • 180 lbs • Hamilton, Canada Hamilton Heights • Undeclared/Exploratory Studies in Agriculture



Bio Blast

- Pronunciation: shay GILL-juss
- Has tallied at least three assists in every game so far this year
- One of four Wildcats to score in double digits in the opener vs. Utah Valley, scoring 13 and adding four steals and four assists
- Averaged 11.3 points, 5.0 rebounds, 3.3 assists and 2.3 steals per game in the three exhibition games. Was 16 of 18 from the free-throw line
- Originally from Canada, Gilgeous-Alexander was a member of the 2016 Canadian Men's U18 National Team that captured the silver medal at the 2016 FIBA Americas U18 Championship
- Considered a consensus top-50 prospect in the 2017 class and is ranked as high as No. 20 overall by 247Sports
- Played in the Nike Hoop Summit
- Mom competed in track at Alabama and at the 1992 Summer Olympics for Canada
- 7-foot wingspan

	///																				
														G	a	m	e-	B۱	r-C	ar	ne
					Total		3-Point	ers	Free th	IFOWS		Rebou	nds								
Opponent	Date		gs r	min	fg-fga	pct	3fg-fga	pct	ft-fta	pct	off	def	tot	avg	pf	а	t/o	blk	stl	pts	avg
UTAH VALLEY	11/10/	17	*	36	5-9	.556	1-2	.500	2-2	1.000	0	3	3	3.0	0	4	3	0	4	13	13.0
VERMONT	11/12/	17		23	1-2	.500	0-0	.000	2-2	1.000	- 1	1	2	2.5	3	3	3	1	2	4	8.5
vs #4/3 Kansas	11/14/	17		27	3-7	.429	0-1	.000	0-0	.000	0	4	4	3.0	3	3	6	0	3	6	7.7
Totals			1	86	9-18	.500	1-3	.333	4-4	1.000	1	8	9	3.0	6	10	12	1	9	23	7.7

Games played: 3 Minutes/game: 28.7 Points/game: 7.7 FG Pct: 50.0 3FG Pct: 33.3 FT Pct: 100.0 Rebounds/game: 3.0 Assists/game: 3.3 Turnovers/game: 4.0 Assist/turnover ratio: 0.8 Steals/game: 3.0 Blocks/game: 0.3

Season Averages

Games played	3
Minutes/game	28.7
Points/game	7.7
FG Pct	50.0
3FG Pct	33.3
FT Pct	100.0
Rebounds/game	3.0
Assists/game	3.3
Turnovers/game	
Assist/turnover ratio	0.8
Steals/game	3.0
Blocks/game	0.3

Season Highs

Points	13, vs. UTAH VALLEY (11/10/17)
FG Made	5, vs. UTAH VALLEY (11/10/17)
FG Attempts	9, vs. UTAH VALLEY (11/10/17)
3FG Made	1, vs. UTAH VALLEY (11/10/17)
3FG Attempts	2, vs. UTAH VALLEY (11/10/17)
FT Made2,	twice, last vs. VERMONT (11/12/17)
FT Attempts2,	twice, last vs. VERMONT (11/12/17)
Rebounds	4, vs. Kansas (11/14/17)
	4, vs. UTAH VALLEY (11/10/17)
Steals	4, vs. UTAH VALLEY (11/10/17)
	1, vs. VERMONT (11/12/17)
Minutes	36, vs. UTAH VALLEY (11/10/17)

Points	13, vs. UTAH VALLEY (11/10/17)
FG Made	5, vs. UTAH VALLEY (11/10/17)
FG Attempts	9, vs. UTAH VALLEY (11/10/17)
3FG Made	1, vs. UTAH VALLEY (11/10/17)
3FG Attempts	2, vs. UTAH VALLEY (11/10/17)
FT Made2	, twice, last vs. VERMONT (11/12/17)
FT Attempts2	, twice, last vs. VERMONT (11/12/17)
Rebounds	4, vs. Kansas (11/14/17)
	4, vs. UTAH VALLEY (11/10/17)
	4, vs. UTAH VALLEY (11/10/17)
	1, vs. VERMONT (11/12/17)
Minutes	36, vs. UTAH VALLEY (11/10/17)

			Superlatives
	Season Stats	Care	er Stats
10+ points	1	10+ points	1
20+ points	-	20+ points	-
3+ assists	3	3+ assists	3
3+ steals	2	3+ steals	2
10+ rebounds	-	10+ rebounds	-
Double-doubles	-	Double-doubles	-
Dunks	1	Dunks	1

							Career 9	Statis	tics							
Year	GP-GS	Min-Avg	FG-FGA	Pct	3FG-FGA	Pct	FT-FTA	Pct	Off-Def-Tot-Avg	PF-FO	Ast	то	Blk	Stl	Pts	Avg
2017-18	3-1	86-28.7	9-18	.500	1-3	.333	4-4	1.000	1-8-9-3.0	6-0	10	12	1	9	23	7.7
TOTAL	3-1	86-28.7	9-18	.500	1-3	.333	4-4	1.000	1-8-9-3.0	6-0	10	12	1	9	23	7.7



PJ **Washington**

Freshman • F • 6-7 • 236 lbs • Dallas Findlay Prep • Undeclared/Exploratory Studies in Communication



Bio Blast

 Blocked four shots against Ka 	nsas
---	------

- Posted a double-double against Vermont, the Wildcats' first of the season
- On the preseason watch list for the Karl Malone Award, presented annually by the Naismith Memorial Basketball Hall of Fame to the nation's top power forward
- Rated as high as the No. 12 overall prospect in the class of 2017 rankings by ESPN
- All-USA Boys Basketball Second Team
- Played in the 2017 McDonald's All American Game and the Jordan Brand Classic
- Won most valuable player honors at the inaugural Allen Iverson Roundball Classic
- Started all five games and averaged 10.0 points and 4.0 rebounds for the gold-medal winning 2016 USA Men's U18 National Team in Chile
- Member of the 2015 USA 3x3 U18 World Championship Team, which finished in eighth place in Debrecen, Hungary
- Second-best wingspan on the team at 7-3
- Suited up for Coach Calipari and Team USA at the 2017 FIBA U19 World Cup
- Averaged a team-high 12.9 points per game and also added 5.1 rebounds per outing

													G	aı	m	e-	Ву	/-G	ar	ne
				Tota	al	3-Point	ers	Free th	rows		Rebou	nds								
Opponent	Date	gs	min	fg-fga	pct	3fg-fga	pct	ft-fta	pct	off	def	tot	avg	pf	а	t/o	blk	stl	pts	avg
UTAH VALLEY	11/10/17	*	19	1-1	1.000	0-0	.000	3-6	.500	- 1	2	3	3.0	2	2	4	0	0	5	5.0
VERMONT	11/12/17	*	35	7-14	.500	0-0	.000	3-7	.429	2	8	10	6.5	2	2	2	1	0	17	11.0
vs #4/3 Kansas	11/14/17	*	24	0-3	.000	0-0	.000	2-2	1.000	0	2	2	5.0	3	3	4	4	0	2	8.0
Totals		3	78	8-18	.444	0-0	.000	8-15	.533	3	12	15	5.0	7	7	10	5	0	24	8.0

Games played: 3 Minutes/game: 26.0 Points/game: 8.0 FG Pct: 44.4 FT Pct: 53.3 Rebounds/game: 5.0 Assists/game: 2.3 Turnovers/game: 3.3 Assist/turnover ratio: 0.7 Blocks/game: 1.7

Season Averages

Games played	3
Minutes/game	26.0
Points/game	0.8
FG Pct	44.4
3FG Pct	
FT Pct	53.3
Rebounds/game	5.0
Assists/game	2.3
Turnovers/game	3.3
Assist/turnover ratio	0.7
Steals/game	
Blocks/game	

Season Highs

Points	17, vs. VERMONT (11/12/17)
FG Made	
FG Attempts	14, vs. VERMONT (11/12/17)
3FG Made	
3FG Attempts	
FT Made3,	twice, last vs. VERMONT (11/12/17)
FT Attempts	
Rebounds	10, vs. VERMONT (11/12/17)
Assists	3, vs. Kansas (11/14/17)
Steals	
Blocks	4, vs. Kansas (11/14/17)
Minutes	35, vs. VERMONT (11/12/17)

Points
FG Made 7, vs. VERMONT (11/12/17)
FG Attempts 14, vs. VERMONT (11/12/17)
3FG Made
3FG Attempts
FT Made 3, twice, last vs. VERMONT (11/12/17)
FT Attempts
Rebounds 10, vs. VERMONT (11/12/17)
Assists 3, vs. Kansas (11/14/17)
Steals
Blocks 4, vs. Kansas (11/14/17)
Minutes 35, vs. VERMONT (11/12/17)

			Superlatives
	Season Stats	Car	eer Stats
10+ points	1	10+ points	1
20+ points	-	20+ points	-
3+ blocks	1	3+ blocks	1
3+ steals	-	3+ steals	-
10+ rebounds	1	10+ rebounds	1
Double-doubles	1	Double-doubles	1
Dunks	1	Dunks	1

	Career Statistics															
Year	GP-GS	Min-Avg	FG-FGA	Pct	3FG-FGA	Pct	FT-FTA	Pct	Off-Def-Tot-Avg	PF-FO	Ast	TO	Blk	Stl	Pts	Avg
2017-18	3-3	78-26.0	8-18	.444	0-0	.000	8-15	.533	3-12-15-5.0	7-0	7	10	5	0	24	8.0
TOTAL	3-3	78-26.0	8-18	.444	0-0	.000	8-15	.533	3-12-15-5.0	7-0	7	10	5	0	24	8.0



Dillon Pulliam

RS-Junior • G • 6-3 • 195 lbs • Cynthiana, Ky. Transylvania University • Computer Engineering



Bio Blast

- Made six appearances during the 2016-17 season
- Sat out the 2015-16 season due to NCAA transfer rules
- Played his freshman season at Transylvania University where he averaged 4.8 points and 3.4 rebounds per game
- SEC Academic Honor Roll member
- Dean's List for the fall 2016 and spring 2017 semesters
- Took a mission trip to Belize during summer 2016 with Sports Reach

Game-By-Game

Season Averages

Games played
Minutes/game
Points/game
FG Pct.
3FG Pct
FT Pct
Rebounds/game
Assists/game
Turnovers/game
Assist/turnover ratio
Steals/game
Blocks/game
2.00.0/ 00.00

Season Highs

Points
FG Made
FG Attempts
3FG Made
3FG Attempts
FT Made
FT Attempts
Rebounds
Assists
Steals
Blocks
Minutes

Career Highs

Points
FG Made
FG Attempts
3FG Made
3FG Attempts
FT Made
FT Attempts
Rebounds1, vs. DUQUESNE (11/20/16)
Assists
Steals
Blocks
Minutes2, three times, last vs. TEXAS A&M (1/3/7)

Superlatives

Seas	on Stats	Caree	r Stats
10+ points	-	10+ points	-
20+ points	-	20+ points	-
3+ assists	-	3+ assists	-
3+ steals	-	3+ steals	-
10+ rebounds	-	10+ rebounds	-
Double-doubles	-	Double-doubles	-
Dunks	_	Dunks	_

	Career Statistics															
Year	GP-GS	Min-Avg	FG-FGA	Pct	3FG-FGA	Pct	FT-FTA	Pct	Off-Def-Tot-Avg	PF-FO	Ast	TO	Blk	Stl	Pts	Avg
2016-17	6-0	8-1.3	0-1	.000	0-0	.000	0-0	.000	0-1-1-0.2	0-0	1	1	0	0	0	0.0
2017-18																
TOTAL	6-0	8-1.3	0-1	.000	0-0	.000	0-0	.000	0-1-1-0.2	0-0	1	1	0	0	0	0.0



Wilbraham & Monson Academy • Pre-Communication

Sophomore • F • 6-9 • 205 lbs • Manchester, N.H.

Wenyen Gabriel



Bio Blast

- Pronunciation: WHEN-yen
- Grabbed a team-high 13 rebounds and tied for the team high with three blocks vs. Utah Valley
- Leading returner for the Wildcats. Top returner in terms of minutes, scoring, rebounds, assists,
- Appeared in 38 games, making 23 starts as a freshman
- Recorded a double-double with 11 points and 10 rebounds in the exhibition win vs. Thomas More
- Transformed his body in the offseason with added muscle
- Had a career-high 23 points, tying his personal bests for 3-pointers made (three) and free throws made (six) to go along with eight rebounds vs. LSU last season
- Averaged 4.9 rebounds for the season, fourth on the team as a freshman
- Pulled down a career-high 16 rebounds against Auburn, the most by a Wildcat since Julius Randle had 16 vs. LSU on March 14, 2014 a season ago
- Born in Khartoum, Sudan

Game-By-Game UTAH VALLEY VERMONT 23 20 .231 .250 .000 13 13.0 3 2 7.5 3 0-0 11/12/17 vs #4/3 Kansas Totals

Games played: 3 Minutes/game: 20.3 Points/game: 4.0 FG Pct: 27.8 3FG Pct: 16.7 FT Pct: 50.0

Rebounds/game: 5.7 Assists/game: 1.3 Turnovers/game: 0.7 Assist/turnover ratio: 2.0 Steals/game: 0.7 Blocks/game: 1.7

Season Averages

Games played	3
Minutes/game	20.3
Points/game	4.0
FG Pct	27.8
3FG Pct	16.7
FT Pct	50.0
Rebounds/game	5.7
Assists/game	1.3
Turnovers/game	0.7
Assist/turnover ratio	2.0
Steals/game	0.7
Blocks/game	1.7

Season Highs

Points	
FG Made	3, vs. UTAH VALLEY (11/10/17)
FG Attempts	13, vs. UTAH VALLEY (11/10/17)
3FG Made	
3FG Attempts	4, vs. UTAH VALLEY (11/10/17)
FT Made	1, vs. Kansas (11/14/17)
FT Attempts	2, vs. Kansas (11/14/17)
Rebounds	13, vs. UTAH VALLEY (11/10/17)
Assists	3, vs. UTAH VALLEY (11/10/17)
Steals	1, twice, last vs. Kansas (11/14/17)
Blocks	3, vs. UTAH VALLEY (11/10/17)
Minutes	23, vs. UTAH VALLEY (11/10/17)

Dainta	22 (511/2/7/47)
Points	23, vs. LSU (2/7/17)
FG Made	7, vs. LSU (2/7/17)
FG Attempts	13, vs. UTAH VALLEY (11/10/17)
3FG Made	3, three times, last vs. LSU (2/7/17)
3FG Attempts	8 vs. SOUTH CAROLINA (1/21/17)
FT Made	6, twice, last vs. LSU (2/7/17)
FT Attempts	7, vs. LSU (2/7/17)
Rebounds	16, vs. AUBURN (1/14/17)
Assists	6, vs. CLEVELAND STATE (11/23/16)
Steals	3, vs. Michigan State (11/15/16)
Blocks3, four tir	nes, last vs. UTAH VALLEY (11/10/17)
Minutes	31, vs. LSU (2/7/17)

			Superlatives				
	Season Stats	Career Stats					
10+ points	-	10+ points	7				
20+ points	-	20+ points	1				
3+ blocks	1	3+ blocks	4				
3+ steals	-	3+ steals	1				
10+ rebounds	1	10+ rebounds	3				
Double-doubles	-	Double-doubles	1				
Dunks		Dunke	E				

Career Statistics																
Year	GP-GS	Min-Avg	FG-FGA	Pct	3FG-FGA	Pct	FT-FTA	Pct	Off-Def-Tot-Avg	PF-FO	Ast	TO	Blk	Stl	Pts	Avg
2016-17	38-23	676-17.8	60-148	.405	20-63	.317	34-55	.618	61-123-184-4.8	91-2	26	29	34	11	174	4.6
2017-18	3-0	61-20.3	5-18	.278	1-6	.167	1-2	.500	6-11-17-5.7	9-0	4	2	5	2	12	4.0
TOTAL	41-23	737-18.0	65-166	.392	21-69	.304	35-57	.614	67-134-201-4.9	100-2	30	31	39	13	186	4.5

GAME ONE #5/4 KENTUCKY 73. UTAH VALLEY 63

Official Basketball Box Score -- Game Totals -- Final Statistics Utah Valley vs Kentucky 11/10/17 7:00 pm at Rupp Arena - Lexington, KY

Utah Valley 63 ● 0-1

			Total	3-Ptr											
**	Player		FG-FGA	FG-FGA	FT-FTA	Off	Def	Tot	PF	TP	Α	TO	Blk	StI	Min
00	Manyang, Akolda	С	3-4	0-0	0-3	3	4	7	3	6	1	2	5	0	23
02	Toolson, Jake	g	3-9	1-1	4-4	1	2	3	3	11	2	2	0	2	22
03	Randolph, Brandon	g	4-7	1-2	1-2	1	1	2	2	10	7	4	0	2	35
11	Toolson, Conner	g	3-11	2-9	2-2	0	2	2	4	10	1	2	0	1	34
25	Ogbe, Kenneth	g	4-10	1-4	3-5	2	5	7	2	12	0	3	1	0	35
01	Calvert, Cory		0-0	0-0	0-0	0	0	0	0	0	0	1	0	0	1
10	Nakwaasah, Ben		1-5	0-1	2-2	1	1	2	4	4	1	2	0	1	20
12	Tahvanainen, Joonas		0-0	0-0	0-0	0	0	0	0	0	0	0	0	0	5
22	Neilson, Isaac		5-10	0-1	0-0	3	5	8	2	10	0	1	2	2	25
	Team					5	3	8				3			
	Totals		23-56	5-18	12-18	16	23	39	20	63	12	20	8	8	200

FG % 1st Half: 12-30 40.0% 2nd half: 11-26 42.3% Game: 23-56 41.1% 3FG % 1st Half: 2-8 25.0% 2nd half: 3-10 30.0% Game: 5-18 27.8% FT % 1st Half: 8-8 10.00 2nd half: 4-10 40.0% Game: 12-18 65.7%

Deadball Rebounds

Kentucky 73 ● 1-0

			lotai	3-PTF		. Kei	Dour	ias							
##	Player		FG-FGA	FG-FGA	FT-FTA	Off	Def	Tot	PF	TP	Α	TO	Blk	Stl	Min
04	Richards, Nick	f	4-7	0-0	2-3	2	1	3	3	10	0	2	3	1	24
05	Knox, Kevin	f	3-13	1-4	5-6	2	4	6	3	12	4	2	1	4	37
25	Washington, PJ	f	1-1	0-0	3-6	1	2	3	2	5	2	4	0	0	19
03	Diallo, Hamidou	g	8-16	2-4	0-0	2	3	5	2	18	3	1	0	0	25
22	Gilgeous-Alexander	g	5-9	1-2	2-2	0	3	3	0	13	4	3	0	4	36
00	Green, Quade		0-4	0-1	4-4	0	0	0	1	4	1	0	0	0	21
01	Killeya-Jones, Sacha		2-3	0-0	0-2	2	0	2	4	4	0	1	1	1	15
32	Gabriel, Wenyen		3-13	1-4	0-0	6	7	13	3	7	3	0	3	1	23
	Team					3	0	3				1			
	Totals		26-66	5-15	16-23	18	20	38	18	73	17	14	8	11	200

FG % 1st Half: 7-34 20.6% 2nd half: 19-32 59.4% Game: 26-66 39.4% D. 3FG % 1st Half: 2-6 25.0% 2nd half: 3-7 42.9% Game: 5-15 33.3% ReFT% 1st Half: 9-11 81.8% 2nd half: 7-12 58.3% Game: 16-23 69.6%

Officials: Joe Lindsay, Todd Austin, Nate Green Technical fouls: Utah Valley-None. Kentucky-None. Attendance: 19807

Score by periods	1st	2nd	Total
Utah Valley	34	29	63
Kentucky	25	48	73

Last FG - UTVALLEY 2nd-00:18, UK 2nd-01:24. Largest lead - UTVALLEY by 12 2nd-19:26, UK by 14 2nd-06:25. UTVALLEY led for 17:08. UK led for 20:04. Game was tied for 02:48.

	In	Off	2nd	Fast	
Points	Paint	T/O	Chance	Break	Bench
UTVALLE	34	16	8	6	14
UK	34	23	10	20	15

Score tied - 5 times. Lead changed - 4 times.

GAME THREE #4/3 KANSAS 65. #7/4 KENTUCKY 61

Official Basketball Box Score -- Game Totals -- Final Statistics Kentucky vs Kansas 11/14/17 8:30 pm at United Center Chicago, IL

Kentucky 61 • 2-1

			Total	3-Ptr				ds							
##	Player		FG-FGA	FG-FGA	FT-FTA	Off	Def	Tot	PF	TP	Α	TO	Blk	Stl	Min
25	Washington, PJ	f	0-3	0-0	2-2	0	2	2	3	2	3	4	4	0	24
4	Richards, Nick	f	1-4	0-0	0-0	2	7	9	3	2	0	3	1	0	13
5	Knox, Kevin	f	8-13	3-6	1-2	2	5	7	0	20	0	1	1	2	37
0	Green, Quade	g	2-7	0-2	2-2	0	1	1	1	6	2	0	0	0	21
3	Diallo, Hamidou	g	4-11	0-3	6-7	2	3	5	3	14	4	3	0	1	30
1	Killeya-Jones, Sacha		4-6	0-0	0-3	4	5	9	3	8	2	0	3	0	23
14	Wynyard, Tai		0-1	0-0	0-0	0	0	0	1	0	0	0	0	0	7
22	Gilgeous-Alexander		3-7	0-1	0-0	0	4	4	3	6	3	6	0	3	27
32	Gabriel, Wenyen		1-3	0-1	1-2	0	2	2	3	3	0	1	1	1	18
	Team					0	0	0							
	Totals		23-55	3-13	12-18	10	29	39	20	61	14	18	10	7	200

FG % 1st Half: 11-25 44.0% 2nd half: 12-30 40.0% Game: 23-55 41.8% 3FG % 1st Half: 3-7 42.9% 2nd half: 0-6 0.0% Game: 3-13 23.1% FT% 1st Half: 8-10 80.0% 2nd half: 4-8 50.0% Game: 12-18 66.7%

Deadball Rebounds

Kansas 65 • 2-0

		Total	3-Ptr		Rel	boun	ıds							
##	Player	FG-FGA	FG-FGA	FT-FTA	Off	Def	Tot	PF	TP	Α	TO	Blk	Stl	Min
35	Azubuike, Udoka	5-5	0-0	3-8	5	3	8	3	13	1	1	2	0	34
10	Mykhailiuk, Svi	7-18	3-10	0-1	1	2	3	2	17	3	1	0	1	32
14	Newman, Malik	4-14	2-6	2-2	1	8	9	3	12	2	1	0	3	33
2	Vick, Lagerald	4-13	1-4	0-0	4	2	6	2	9	5	1	0	3	37
4	Graham, Devonte'	3-14	1-6	4-5	2	1	3	2	11	5	5	0	2	39
0	Garrett, Marcus	1-3	1-2	0-0	1	2	3	2	3	1	2	0	2	19
44	Lightfoot, Mitch	0-1	0-0	0-0	0	0	0	1	0	0	0	0	1	6
	Team				4	3	7							
	Totals	24-68	8-28	9-16	18	21	30	15	65	17	11	2	12	200

Rebound

Officials: Joe DeRosa, Roger Ayers, Ron Groover Technical fouls: Kentucky-None. Kansas-None. Attendance: 21684

Score by periods	1st	2nd	Total
Kentucky	33	28	61
Kansas	34	31	65

Last FG - UK 2nd-00:08, KU 2nd-02:10. Largest lead - UK by 2 2nd-17:52, KU by 11 1st-14:08. UK led for 04:10. KU led for 31:00. Game was tied for 04:50. Paint T/O Chance Break Bench 24 12 12 13 17 30 17 20 9 3

Score tied - 10 times. Lead changed - 12 times.

GAME TWO #5/4 KENTUCKY 73, VERMONT 69

Official Basketball Box Score -- Game Totals -- Final Statistics Vermont vs Kentucky 11/12/17 3:30 pm at Rupp Arena - Lexington, KY

Vermont 69 • 0-1

		Total	3-Ptr	1 1 1 1 1 1 1 1 1 1 1 1 1 1 1 1 1 1 1 1		boun	ds							
##	Player	FG-FGA	FG-FGA	FT-FTA	Off	Def	Tot	PF	TP	Α	TO	Blk	Stl	Min
03	Lamb, Anthony f	5-9	2-4	3-4	2	5	7	4	15	0	1	0	0	28
35	Henson, Payton f	3-9	2-6	1-2	1	5	6	2	9	2	2	0	0	35
02	Bell-Haynes, Trae g	8-15	0-3	0-2	1	0	1	4	16	5	3	0	1	31
20	Duncan, Ernie g	3-11	3-10	1-2	0	2	2	3	10	2	0	1	0	32
21	Duncan, Everett g	1-3	1-3	0-0	0	4	4	0	3	0	0	0	0	24
00	Smith, Stef	0-1	0-0	0-0	0	1	1	1	0	3	0	0	0	9
01	Nash, Skyler	1-1	1-1	0-0	0	0	0	0	3	0	0	0	0	6
14	Ward, Cam	0-1	0-1	0-0	0	0	0	1	0	1	0	0	0	8
25	Urquhart, Drew	5-8	1-1	2-3	1	2	3	3	13	1	1	0	0	27
	Team				1	2	3							
	Totals	26-58	10-29	7-13	6	21	27	18	69	14	7	1	1	200

FG % 1st Half: 10-31 32.3% 2nd half: 16-27 59.3% Game: 26-58 44.8% Deadbi 3FG % 1st Half: 3-13 23.1% 2nd half: 7-16 43.8% Game: 10-29 43.5% Rebount FT % 1st Half: 1-2 50.0% 2nd half: 6-11 54.5% Game: 7-13 53.8% 3.3

Kentucky 73 • 2-0

		IULai	J-FU			Journ	us .							
##	Player	FG-FGA	FG-FGA	FT-FTA	Off	Def	Tot	PF	TP	Α	TO	Blk	Stl	Min
04	Richards, Nick f	1-2	0-0	0-0	2	2	4	2	2	1	0	0	0	13
05	Knox, Kevin f	3-10	1-4	4-4	0	8	8	2	11	1	2	0	0	35
25	Washington, PJ f	7-14	0-0	3-7	2	8	10	2	17	2	2	1	0	35
00	Green, Quade g	6-11	1-2	2-2	1	3	4	1	15	4	1	0	0	26
03	Diallo, Hamidou g	6-13	1-2	3-4	0	1	1	4	16	3	0	1	1	30
01	Killeya-Jones, Sacha	1-2	0-0	4-4	2	2	4	0	6	0	0	0	0	18
22	Gilgeous-Alexander	1-2	0-0	2-2	1	1	2	3	4	3	3	1	2	23
32	Gabriel, Wenyen	1-2	0-1	0-0	0	2	2	3	2	1	1	1	0	20
	Team				0	1	1				1			
	Totals	26-56	3-9	18-23	8	28	36	17	73	15	10	4	3	200

FG % 1st Half: 14-31 45.2% 2nd half: 12-25 48.0% Game: 26-56 46.4% Deadb: 3FG % 1st Half: 15 20.0% 2nd half: 2-4 50.0% Game: 3-9 33.3% Rebount 1FT % 1st Half: 7-9 77.8% 2nd half: 11-14 78.6% Game: 18-23 78.3% 3.1

Officials: Tony Henderson, Patrick Evans, Will Howard Technical fouls: Vermont-None. Kentucky-Washington, PJ. Attendance: 20174

Score by periods	1st	2nd	Total
Vermont	24	45	69
Kentucky	36	37	73

Points Paint T/O Chance Break Bench VERMON 26 7 4 2 16 UK 32 9 10 10 12

Last FG - VERMONT 2nd-01:42, UK 2nd-03:13. Largest lead - VERMONT by 2 1st-19:13, UK by 14 2nd-19:51. VERMONT led for 01:06. UK led for 37:03. Game was tied for 01:51.

Score tied - 2 times.

GAME FOUR ETSU AT KENTUCKY





2017-18 Kentucky Men's Basketball Kentucky Combined Team Statistics (as of Nov 15, 2017) All games



RECORD:	OVERALL	HOME	AWAY	NEUTRAL
ALL GAMES	2-1	2-0	0-0	0-1
CONFERENCE	0-0	0-0	0-0	0-0
NON-CONFERENCE	2-1	2-0	0-0	0-1

					Tota	I	3-Poi	nt	F-Thr	OW	ı	Rebou	nds									
##	Player	gp-gs	min	avg	fg-fga	fg%	3fg-fga	3fg%	ft-fta	ft%	off	def	tot	avg	pf	dq	а	to	blk	stl	pts	avg
03	Diallo, Hamidou	3-3	85	28.3	18-40	.450	3-9	.333	9-11	.818	4	7	11	3.7	9	0	10	4	1	2	48	16.0
05	Knox, Kevin	3-3	109	36.3	14-36	.389	5-14	.357	10-12	.833	4	17	21	7.0	5	0	5	5	2	6	43	14.3
00	Green, Quade	3-2	68	22.7	8-22	.364	1-5	.200	8-8	1.000	1	4	5	1.7	3	0	7	1	0	0	25	8.3
25	Washington, PJ	3-3	78	26.0	8-18	.444	0-0	.000	8-15	.533	3	12	15	5.0	7	0	7	10	5	0	24	8.0
22	Gilgeous-Alexander	3-1	86	28.7	9-18	.500	1-3	.333	4-4	1.000	1	8	9	3.0	6	0	10	12	1	9	23	7.7
01	Killeya-Jones, Sacha	3-0	56	18.7	7-11	.636	0-0	.000	4-9	.444	8	7	15	5.0	7	0	2	1	4	1	18	6.0
04	Richards, Nick	3-3	50	16.7	6-13	.462	0-0	.000	2-3	.667	6	10	16	5.3	8	0	1	5	4	1	14	4.7
32	Gabriel, Wenyen	3-0	61	20.3	5-18	.278	1-6	.167	1-2	.500	6	11	17	5.7	9	0	4	2	5	2	12	4.0
14	Wynyard, Tai	1-0	7	7.0	0-1	.000	0-0	.000	0-0	.000	0	0	0	0.0	1	0	0	0	0	0	0	0.0
	Team										3	1	4					2				
	Total	3	600		75-177	.424	11-37	.297	46-64	.719	36	77	113	37.7	55	0	46	42	22	21	207	69.0
	Opponents	3	600		73-182	.401	23-75	.307	28-47	.596	40	65	105	35.0	53		43	38	11	21	197	65.7

TEAM STATISTICS	UK	OPP
SCORING	207	197
Points per game	69.0	65.7
Scoring margin	+3.3	-
FIELD GOALS-ATT	75-177	73-182
Field goal pct	.424	.401
3 POINT FG-ATT	11-37	23-75
3-point FG pct	.297	.307
3-pt FG made per game	3.7	7.7
FREE THROWS-ATT	46-64	28-47
Free throw pct	.719	.596
F-Throws made per game	15.3	9.3
REBOUNDS	113	105
Rebounds per game	37.7	35.0
Rebounding margin	+2.7	-
ASSISTS	46	43
Assists per game	15.3	14.3
TURNOVERŠ	42	38
Turnovers per game	14.0	12.7
Turnover margin	-1.3	-
Assist/turnover ratio	1.1	1.1
STEALS	21	21
Steals per game	7.0	7.0
BLOCKS	22	11
Blocks per game	7.3	3.7
ATTENDANČE	39981	21684
Home games-Avg/Game	2-19990	0-0
Neutral site-Avg/Game	-	1-21684

Score by Periods	1st	2nd	Totals
Kentucky	94	113	207
Opponents	92	105	197

Date	Opponent		Score	Att.
11/10/17	UTAH VALLEY	W	73-63	19807
11/12/17	VERMONT	W	73-69	20174
11/14/17	vs #4/3 Kansas	1	61-65	21684

^{* =} Conference game 1 = Champions Classic | United Center (Chicago)



2017-18 Kentucky Men's Basketball Kentucky Category Leaders (as of Nov 15, 2017) All games



Points	G	Pts	Pts/G	Scoring Average	G	Pts	Avg/G
Diallo, Hamidou	3	48	16.0	Diallo, Hamidou	3	48	16.0
Knox, Kevin	3	43	14.3	Knox, Kevin	3	43	14.3
Green, Quade	3	25	8.3	Green, Quade	3	25	8.3
Washington, PJ	3	24	8.0	Washington, PJ	3	24	8.0
Gilgeous-Alexander	3	23	7.7	Gilgeous-Alexander	3	23	7.7
Killeya-Jones, Sacha	3	18	6.0	Killeya-Jones, Sacha	3	18	6.0
Richards, Nick	3	14	4.7	Richards, Nick	3	14	4.7
Gabriel, Wenyen	3	12	4.0	Gabriel, Wenyen	3	12	4.0
Odbiici, Weityen	3	12	4.0	Wynyard, Tai	1	0	0.0
				wynydia, rai	'	O	0.0
FG Percentage	FG	Att	Pct	Field Goal Attempts	G	Att	Att/G
Killeya-Jones, Sacha	7	11	.636	Diallo, Hamidou	3	40	13.3
Gilgeous-Alexander	9	18	.500	Knox, Kevin	3	36	12.0
Richards, Nick	6	13	.462	Green, Quade	3	22	7.3
Diallo, Hamidou	18	40	.450	Gabriel, Wenyen	3	18	6.0
Washington, PJ	8	18	.444	Washington, PJ	3	18	6.0
Knox, Kevin	14	36	.389	Gilgeous-Alexander	3	18	6.0
Green, Quade	8	22	.364	3			
Gabriel, Wenyen	5	18	.278	Field Goals Made	G	Made	Made/G
Wynyard, Tai	0	1	.000	Diallo, Hamidou	3	18	6.0
,, a. a., . a.	Ů	·	.000	Knox, Kevin	3	14	4.7
				Gilgeous-Alexander	3	9	3.0
				Green, Quade	3	8	2.7
				Washington, PJ	3	8	2.7
				washington, i 5	3	O	2.7
3-Point Percentage	3FG	Att	<u>Pct</u>	3-Point FG Attempts	G	Att	Att/G
Knox, Kevin	5	14	.357	Knox, Kevin	3	14	4.7
Gilgeous-Alexander	1	3	.333	Diallo, Hamidou	3	9	3.0
Diallo, Hamidou	3	9	.333	Gabriel, Wenyen	3	6	2.0
Green, Quade	1	5	.200	Green, Quade	3	5	1.7
Gabriel, Wenyen	1	6	.167	Gilgeous-Alexander	3	3	1.0
				3-Point FG Made	G	Made	Made/G
				Knox, Kevin	3	5	1.7
				Diallo, Hamidou	3	3	1.0
				Gabriel, Wenyen	3	1	0.3
				Green, Quade	3	1	0.3
				Gilgeous-Alexander	3	1	0.3
				•			
Free Throw Percent	FG 1	Att	Pct 1 000	Free Throw Attempts Washington, D.I.	G 3	Att 15	Att/G
Gilgeous-Alexander	4	4	1.000	Washington, PJ			5.0
Green, Quade	8	8	1.000	Knox, Kevin	3	12	4.0
Knox, Kevin	10	12	.833	Diallo, Hamidou	3	11	3.7
Diallo, Hamidou	9	11	.818	Killeya-Jones, Sacha	3	9	3.0
Richards, Nick	2	3	.667	Green, Quade	3	8	2.7
Washington, PJ	8	15	.533				
Gabriel, Wenyen	1	2	.500	Free Throws Made	G	Made	Made/G
Killeya-Jones, Sacha	4	9	.444	Knox, Kevin	3	10	3.3
				Diallo, Hamidou	3	9	3.0
				Green, Quade	3	8	2.7
				Washington, PJ	3	8	2.7
				Killeya-Jones, Sacha	3	4	1.3
				Gilgeous-Alexander	3	4	1.3



2017-18 Kentucky Men's Basketball Kentucky Category Leaders (as of Nov 15, 2017) All games



Rebounds	G	Reb	Reb/G	Assists	G	No.	Ast/G
Knox, Kevin	3	21	7.0	Diallo, Hamidou	3	10	3.3
Gabriel, Wenyen	3	17	5.7	Gilgeous-Alexander	3	10	3.3
Richards, Nick	3	16	5.3	Green, Quade	3	7	2.3
Killeya-Jones, Sacha	3	15	5.0	Washington, PJ	3	7	2.3
Washington, PJ	3	15	5.0	Knox, Kevin	3	5	1.7
Rebound Average	G	Reb	Avg/G	Steals	G	No.	StI/G
Knox, Kevin	3	21	7.0	Gilgeous-Alexander	3	9	3.0
Gabriel, Wenyen	3	17	5.7	Knox, Kevin	3	6	2.0
Richards, Nick	3	16	5.3	Gabriel, Wenyen	3	2	0.7
Killeya-Jones, Sacha	3	15	5.0	Diallo, Hamidou	3	2	0.7
Washington, PJ	3	15	5.0	Richards, Nick	3	1	0.3
				Killeya-Jones, Sacha	3	1	0.3
Offensive Rebounds	G	No.	Avg/G	Blocked Shots	G	No.	Blk/G
Killeya-Jones, Sacha	3	8	2.7	Washington, PJ	3	5	1.7
Gabriel, Wenyen	3	6	2.0	Gabriel, Wenyen	3	5	1.7
Richards, Nick	3	6	2.0	Richards, Nick	3	4	1.3
Diallo, Hamidou	3	4	1.3	Killeya-Jones, Sacha	3	4	1.3
Knox, Kevin	3	4	1.3	Knox, Kevin	3	2	0.7
Defensive Rebounds	G	No.	Avg/G	Minutes	G	No.	Min/G
Knox, Kevin	3	17	5.7	Knox, Kevin	3	109	36.3
Washington, PJ	3	12	4.0	Gilgeous-Alexander	3	86	28.7
Gabriel, Wenyen	3	11	3.7	Diallo, Hamidou	3	85	28.3
Richards, Nick	3	10	3.3	Washington, PJ	3	78	26.0
Gilgeous-Alexander	3	8	2.7	Green, Quade	3	68	22.7
Fouls	G	No.	Per/G	Turnovers	G	No.	TO/G
Gabriel, Wenyen	3	9	3.0	Gilgeous-Alexander	3	12	4.0
Diallo, Hamidou	3	9	3.0	Washington, PJ	3	10	3.3
Richards, Nick	3	8	2.7	Richards, Nick	3	5	1.7
Washington, PJ	3	7	2.3	Knox, Kevin	3	5	1.7
Killeya-Jones, Sacha	3	7	2.3	Diallo, Hamidou	3	4	1.3
Foulouts	G	No.					



2017-18 Kentucky Men's Basketball Kentucky Overall/Conference Statistics (as of Nov 15, 2017) All games



				Ov	erall Stat	tistics								Confe	rence S	tatistics				
SUMMARY	gp-gs	min/g	fg%	3fg%	ft%	r/q	a/q	stl b	ılk p	ots/g	gp-gs r	min/g	fg%	3fg%	ft%	r/q	a/q	stl	blk	pts/q
Diallo, Hamidou	3-3	28.3	.450	.333	.818	3.7	3.3	2		16.0	JI J - 1					- 3				
Knox, Kevin	3-3	36.3	.389	.357	.833	7.0	1.7	6	2	14.3										
Green, Quade	3-2	22.7	.364	.200	1.000	1.7	2.3	0	0	8.3										
Washington, PJ	3-3	26.0	.444	.000	.533	5.0	2.3	0	5	8.0										
Gilgeous-Alexander	3-1	28.7	.500	.333	1.000	3.0	3.3	9	1	7.7										
Killeya-Jones, Sacha	3-0	18.7	.636	.000	.444	5.0	0.7	1	4	6.0										
Richards, Nick	3-3	16.7	.462	.000	.667	5.3	0.3	1	4	4.7										
Gabriel, Wenyen	3-0	20.3	.278	.167	.500	5.7	1.3	2	5	4.0										
Wynyard, Tai	1-0	7.0	.000	.000	.000	0.0	0.0	0	0	0.0										
Totals	3		.424	.297	.719	37.7	15.3	21	22	69.0	0		.000	.000	.000	0.0	0.0	0	0	0.0
Opponent	3		.401	.307	.596	35.0	14.3	21	11	65.7	0		.000	.000	.000	0.0	0.0	0	0	0.0
				Ov	erall Stat	tistics								Confe	rence S	tatistics				
SCORING	fg-fga	a fo	g% 3	Bfg-fga	3fg%	ft-fta	ft%	pts	5 p	ots/g	fg-fga	fg	% 3	fg-fga	3fg%	ft-fta	ft?	%	pts	pts/g
Diallo, Hamidou	18-40	.4	50	3-9	.333	9-11	.818		3	16.0										
Knox, Kevin	14-36	.3	89	5-14	.357	10-12	.833	43	3	14.3										
Green, Quade	8-22	.3	64	1-5	.200	8-8	1.000	2!	5	8.3										
Washington, PJ	8-18	.4	44	0-0	.000	8-15	.533	24	ļ	8.0										
Gilgeous-Alexander	9-18	.5	00	1-3	.333	4-4	1.000	23	3	7.7										
Killeya-Jones, Sacha	7-11	.6	36	0-0	.000	4-9	.444	. 18	}	6.0										
Richards, Nick	6-13	.4	62	0-0	.000	2-3	.667	14	ļ	4.7										
Gabriel, Wenyen	5-18	.2	.78	1-6	.167	1-2	.500	12	<u>)</u>	4.0										
Wynyard, Tai	0-1		00	0-0	.000	0-0	.000			0.0										
Totals	75-17	7 .4	24	11-37	.297	46-64	.719	207	1	69.0	0-0	.00	00	0-0	.000	0-0	.00	0	0	0.0
Opponent	73-182	2 .4	01	23-75	.307	28-47	.596	197	1	65.7	0-0	.00	00	0-0	.000	0-0	.00	0	0	0.0
				Ov	erall Stat	tistics								Confe	rence S	tatistics				
TOTALS	o-reb	d-reb	total	l pf	fo	a	to	a/to	h	i pts	o-reb	d-reb	total	pf	fo	a	to		a/to	hi pts
Diallo, Hamidou	4	7	11	9	0	10	4	2.5	5	18										
Knox, Kevin	4	17	21	5	0	5	5	1.0)	20										
Green, Quade	1	4	5	3	0	7	1	7.0)	15										
Washington, PJ	3	12	15	5 7	0	7	10	0.7	1	17										
Gilgeous-Alexander	1	8	9	6	0	10	12	0.0	}	13										
Killeya-Jones, Sacha	8	7	15	7	0	2	1	2.0)	8										
Richards, Nick	6	10	16	8	0	1	5	0.2	2	10										
Gabriel, Wenyen	6	11	17	' 9	0	4	2	2.0)	7										
Wynyard, Tai	0	0	0) 1	0	0	0	0.0)	0										
Totals	36		113			46	42	1.1		73	0	0	0	0	0	0	0		0.0	0
Opponent	40	65	105	53	-	43	38	1.1		69	0	0	0	0	-	0	0		0.0	0



2017-18 Kentucky Men's Basketball Kentucky Team Game-by-Game (as of Nov 15, 2017) All games



TEAM STATISTICS

				Total		3-Point	ers	Free th	rows		Rebou	ınds								
Opponent	Date	Score		fg-fga	pct	3fg-fga	pct	ft-fta	pct	off	def	tot	avg	pf	а	t/o	blk	stl	pts	avg
UTAH VALLEY	11/10/17	73-63	W	26-66	.394	5-15	.333	16-23	.696	18	20	38	38.0	18	17	14	8	11	73	73.0
VERMONT	11/12/17	73-69	W	26-56	.464	3-9	.333	18-23	.783	8	28	36	37.0	17	15	10	4	3	73	73.0
vs #4/3 Kansas	11/14/17	61-65	L	23-55	.418	3-13	.231	12-18	.667	10	29	39	37.7	20	14	18	10	7	61	69.0
Kentucky		207		75-177	.424	11-37	.297	46-64	.719	36	77	113	37.7	55	46	42	22	21	207	69.0
Opponents		197		73-182	.401	23-75	.307	28-47	.596	40	65	105	35.0	53	43	38	11	21	197	65.7

Games played: 3 Points/game: 69.0 FG Pct: 42.4 3FG Pct: 29.7 FT Pct: 71.9 Rebounds/game: 37.7 Assists/game: 15.3 Turnovers/game: 14.0 Assist/turnover ratio: 1.1 Steals/game: 7.0 Blocks/game: 7.3



2017-18 Kentucky Men's Basketball Kentucky Opponent Game-by-Game (as of Nov 15, 2017) All games



OPPONENT STATISTICS

				Total		3-Point	ers	Free th	rows		Rebou	nds								
Opponent	Date	Score		fg-fga	pct	3fg-fga	pct	ft-fta	pct	off	def	tot	avg	pf	а	t/o	blk	stl	pts	avg
UTAH VALLEY	11/10/17	73-63	W	23-56	.411	5-18	.278	12-18	.667	16	23	39	39.0	20	12	20	8	8	63	63.0
VERMONT	11/12/17	73-69	W	26-58	.448	10-29	.345	7-13	.538	6	21	27	33.0	18	14	7	1	1	69	66.0
vs #4/3 Kansas	11/14/17	61-65	L	24-68	.353	8-28	.286	9-16	.563	18	21	39	35.0	15	17	11	2	12	65	65.7
Opponents		197		73-182	.401	23-75	.307	28-47	.596	40	65	105	35.0	53	43	38	11	21	197	65.7
Kentucky		207		75-177	.424	11-37	.297	46-64	.719	36	77	113	37.7	55	46	42	22	21	207	69.0

Games played: 3 Points/game: 65.7 FG Pct: 40.1 3FG Pct: 30.7 FT Pct: 59.6 Rebounds/game: 35.0 Assists/game: 14.3 Turnovers/game: 12.7 Assist/turnover ratio: 1.1 Steals/game: 7.0 Blocks/game: 3.7



2017-18 Kentucky Men's Basketball Kentucky Team High/Low Analysis (as of Nov 15, 2017) All games



Kentucky - TEAM GAME HIGHS

POINTS	73		VERMONT (11/12/17)
POINTS	73		UTAH VALLEY (11/10/17)
	61		vs #4/3 Kansas (11/14/17)
FIELD GOALS MADE	26		VS #4/3 Kalisas (17/14/17) VERMONT (11/12/17)
FIELD GUALS WADE	26		UTAH VALLEY (11/10/17)
FIELD GOAL ATTEMPTS	66		UTAH VALLEY (11/10/17)
FIELD GOAL ATTEMPTS	56		VERMONT (11/12/17)
FIELD GOAL PERCENTAGE	.464	(26-56)	VERMONT (11/12/17) VERMONT (11/12/17)
FIELD GOAL PERCENTAGE	.404		vs #4/3 Kansas (11/14/17)
3 PT FIELD GOALS MADE		(23-55)	
3 PT FIELD GUALS MADE	5		UTAH VALLEY (11/10/17) vs #4/3 Kansas (11/14/17)
	3		,
2 DT FC ATTEMPTS			VERMONT (11/12/17)
3 PT FG ATTEMPTS	15 13		UTAH VALLEY (11/10/17)
2 DT FO DEDOCATAGE		/F 1F\	vs #4/3 Kansas (11/14/17)
3 PT FG PERCENTAGE	.333	(5-15)	UTAH VALLEY (11/10/17)
EDEE TUDOMIC MADE	.333	(3-9)	VERMONT (11/12/17)
FREE THROWS MADE	18		VERMONT (11/12/17)
EDEE TUDOW ATTEMPTO	16		UTAH VALLEY (11/10/17)
FREE THROW ATTEMPTS	23		VERMONT (11/12/17)
	23	(4.5.55)	UTAH VALLEY (11/10/17)
FREE THROW PERCENTAGE	.783	(18-23)	VERMONT (11/12/17)
	.696	(16-23)	UTAH VALLEY (11/10/17)
REBOUNDS	39		vs #4/3 Kansas (11/14/17)
	38		UTAH VALLEY (11/10/17)
ASSISTS	17		UTAH VALLEY (11/10/17)
	15		VERMONT (11/12/17)
STEALS	11		UTAH VALLEY (11/10/17)
	7		vs #4/3 Kansas (11/14/17)
BLOCKED SHOTS	10		vs #4/3 Kansas (11/14/17)
	8		UTAH VALLEY (11/10/17)
TURNOVERS	18		vs #4/3 Kansas (11/14/17)
	14		UTAH VALLEY (11/10/17)
FOULS	20		vs #4/3 Kansas (11/14/17)
	18		UTAH VALLEY (11/10/17)



2017-18 Kentucky Men's Basketball Kentucky High/Low Analysis (as of Nov 15, 2017) All games



Opponent - GAME HIGHS

POINTS	69		VERMONT (11/12/17)
	65		vs #4/3 Kansas (11/14/17)
	63		UTAH VALLEY (11/10/17)
FIELD GOALS MADE	26		VERMONT (11/12/17)
	24		vs #4/3 Kansas (11/14/17)
FIELD GOAL ATTEMPTS	68		vs #4/3 Kansas (11/14/17)
	58		VERMONT (11/12/17)
FIELD GOAL PERCENTAGE	.448	(26-58)	VERMONT (11/12/17)
	.411	(23-56)	UTAH VALLEY (11/10/17)
3 PT FIELD GOALS MADE	10		VERMONT (11/12/17)
	8		vs #4/3 Kansas (11/14/17)
3 PT FG ATTEMPTS	29		VERMONT (11/12/17)
	28		vs #4/3 Kansas (11/14/17)
3 PT FG PERCENTAGE	.345	(10-29)	VERMONT (11/12/17)
	.286	(8-28)	vs #4/3 Kansas (11/14/17)
FREE THROWS MADE	12		UTAH VALLEY (11/10/17)
	9		vs #4/3 Kansas (11/14/17)
FREE THROW ATTEMPTS	18		UTAH VALLEY (11/10/17)
	16		vs #4/3 Kansas (11/14/17)
FREE THROW PERCENTAGE	.667	(12-18)	UTAH VALLEY (11/10/17)
	.563	(9-16)	vs #4/3 Kansas (11/14/17)
REBOUNDS	39		vs #4/3 Kansas (11/14/17)
	39		UTAH VALLEY (11/10/17)
ASSISTS	17		vs #4/3 Kansas (11/14/17)
	14		VERMONT (11/12/17)
STEALS	12		vs #4/3 Kansas (11/14/17)
	8		UTAH VALLEY (11/10/17)
BLOCKED SHOTS	8		UTAH VALLEY (11/10/17)
	2		vs #4/3 Kansas (11/14/17)
TURNOVERS	20		UTAH VALLEY (11/10/17)
	11		vs #4/3 Kansas (11/14/17)
FOULS	20		UTAH VALLEY (11/10/17)
	18		VERMONT (11/12/17)



2017-18 Kentucky Men's Basketball Kentucky High/Low Analysis (as of Nov 15, 2017) All games



Kentucky - GAME LOWS

POINTS	61		vs #4/3 Kansas (11/14/17)
	73		UTAH VALLEY (11/10/17)
	73		VERMONT (11/12/17)
FIELD GOALS MADE	23		vs #4/3 Kansas (11/14/17)
	26		UTAH VALLEY (11/10/17)
	26		VERMONT (11/12/17)
FIELD GOAL ATTEMPTS	55		vs #4/3 Kansas (11/14/17)
	56		VERMONT (11/12/17)
FIELD GOAL PERCENTAGE	.394	(26-66)	UTAH VALLEY (11/10/17)
	.418	(23-55)	vs #4/3 Kansas (11/14/17)
3 PT FIELD GOALS MADE	3		VERMONT (11/12/17)
	3		vs #4/3 Kansas (11/14/17)
3 PT FG ATTEMPTS	9		VERMONT (11/12/17)
	13		vs #4/3 Kansas (11/14/17)
3 PT FG PERCENTAGE	.231	(3-13)	vs #4/3 Kansas (11/14/17)
	.333	(3-9)	VERMONT (11/12/17)
	.333	(5-15)	UTAH VALLEY (11/10/17)
FREE THROWS MADE	12		vs #4/3 Kansas (11/14/17)
	16		UTAH VALLEY (11/10/17)
FREE THROW ATTEMPTS	18		vs #4/3 Kansas (11/14/17)
	23		UTAH VALLEY (11/10/17)
	23		VERMONT (11/12/17)
FREE THROW PERCENTAGE	.667	(12-18)	vs #4/3 Kansas (11/14/17)
	.696	(16-23)	UTAH VALLEY (11/10/17)
REBOUNDS	36		VERMONT (11/12/17)
	38		UTAH VALLEY (11/10/17)
ASSISTS	14		vs #4/3 Kansas (11/14/17)
	15		VERMONT (11/12/17)
STEALS	3		VERMONT (11/12/17)
	7		vs #4/3 Kansas (11/14/17)
BLOCKED SHOTS	4		VERMONT (11/12/17)
	8		UTAH VALLEY (11/10/17)
TURNOVERS	10		VERMONT (11/12/17)
	14		UTAH VALLEY (11/10/17)
FOULS	17		VERMONT (11/12/17)
	18		UTAH VALLEY (11/10/17)



2017-18 Kentucky Men's Basketball Kentucky High/Low Analysis (as of Nov 15, 2017) All games



Opponent - GAME LOWS

POINTS	63		UTAH VALLEY (11/10/17)
	65		vs #4/3 Kansas (11/14/17)
	69		VERMONT (11/12/17)
FIELD GOALS MADE	23		UTAH VALLEY (11/10/17)
	24		vs #4/3 Kansas (11/14/17)
FIELD GOAL ATTEMPTS	56		UTAH VALLEY (11/10/17)
	58		VERMONT (11/12/17)
FIELD GOAL PERCENTAGE	.353	(24-68)	vs #4/3 Kansas (11/14/17)
	.411	(23-56)	UTAH VALLEY (11/10/17)
3 PT FIELD GOALS MADE	5		UTAH VALLEY (11/10/17)
	8		vs #4/3 Kansas (11/14/17)
3 PT FG ATTEMPTS	18		UTAH VALLEY (11/10/17)
	28		vs #4/3 Kansas (11/14/17)
3 PT FG PERCENTAGE	.278	(5-18)	UTAH VALLEY (11/10/17)
	.286	(8-28)	vs #4/3 Kansas (11/14/17)
FREE THROWS MADE	7	, ,	VERMONT (11/12/17)
	9		vs #4/3 Kansas (11/14/17)
FREE THROW ATTEMPTS	13		VERMONT (11/12/17)
	16		vs #4/3 Kansas (11/14/17)
FREE THROW PERCENTAGE	.538	(7-13)	VERMONT (11/12/17)
	.563	(9-16)	vs #4/3 Kansas (11/14/17)
REBOUNDS	27	` ,	VERMONT (11/12/17)
	39		UTAH VALLEY (11/10/17)
	39		vs #4/3 Kansas (11/14/17)
ASSISTS	12		UTAH VALLEY (11/10/17)
	14		VERMONT (11/12/17)
STEALS	1		VERMONT (11/12/17)
	8		UTAH VALLEY (11/10/17)
BLOCKED SHOTS	1		VERMONT (11/12/17)
	2		vs #4/3 Kansas (11/14/17)
TURNOVERS	7		VERMONT (11/12/17)
	11		vs #4/3 Kansas (11/14/17)
FOULS	15		vs #4/3 Kansas (11/14/17)
	18		VERMONT (11/12/17)
			,



2017-18 Kentucky Men's Basketball Kentucky Player High/Low Analysis (as of Nov 15, 2017) All games



Kentucky - INDIVIDUAL GAME HIGHS

Points	20		Knox, Kevin vs #4/3 Kansas (11/14/17)
	18		Diallo, Hamidou vs Utah Valley (11/10/17)
	17		Washington, PJ vs Vermont (11/12/17)
	16		Diallo, Hamidou vs Vermont (11/12/17)
	15		Green, Quade vs Vermont (11/12/17)
Field Goals Made	8		Knox, Kevin vs #4/3 Kansas (11/14/17)
	8		Diallo, Hamidou vs Utah Valley (11/10/17)
Field Goal Att.	16		Diallo, Hamidou vs Utah Valley (11/10/17)
	14		Washington, PJ vs Vermont (11/12/17)
FG Pct (min 5 made)	.615	(8-13)	Knox, Kevin vs #4/3 Kansas (11/14/17)
	.556	(5-9)	Gilgeous-Alexander vs Utah Valley (11/10/17)
3-Point FG Made	3		Knox, Kevin vs #4/3 Kansas (11/14/17)
	2		Diallo, Hamidou vs Utah Valley (11/10/17)
3-Point FG Att.	6		Knox, Kevin vs #4/3 Kansas (11/14/17)
	4		Knox, Kevin vs Vermont (11/12/17)
	4		Knox, Kevin vs Utah Valley (11/10/17)
	4		Gabriel, Wenyen vs Utah Valley (11/10/17)
	4		Diallo, Hamidou vs Utah Valley (11/10/17)
3-Pt FG Pct (min 2 made)	.500	(3-6)	Knox, Kevin vs #4/3 Kansas (11/14/17)
	.500	(2-4)	Diallo, Hamidou vs Utah Valley (11/10/17)
Free Throws Made	6		Diallo, Hamidou vs #4/3 Kansas (11/14/17)
	5		Knox, Kevin vs Utah Valley (11/10/17)
Free Throw Att.	7		Diallo, Hamidou vs #4/3 Kansas (11/14/17)
	7		Washington, PJ vs Vermont (11/12/17)
FT Pct (min 3 made)	1.000	(4-4)	Killeya-Jones, Sacha vs Vermont (11/12/17)
	1.000	(4-4)	Knox, Kevin vs Vermont (11/12/17)
	1.000	(4-4)	Green, Quade vs Utah Valley (11/10/17)
Rebounds	13		Gabriel, Wenyen vs Utah Valley (11/10/17)
	10		Washington, PJ vs Vermont (11/12/17)
Assists	4		Diallo, Hamidou vs #4/3 Kansas (11/14/17)
	4		Green, Quade vs Vermont (11/12/17)
	4		Gilgeous-Alexander vs Utah Valley (11/10/17)
	4		Knox, Kevin vs Utah Valley (11/10/17)
Steals	4		Knox, Kevin vs Utah Valley (11/10/17)
	4		Gilgeous-Alexander vs Utah Valley (11/10/17)
Blocked Shots	4		Washington, PJ vs #4/3 Kansas (11/14/17)
	3		Killeya-Jones, Sacha vs #4/3 Kansas (11/14/17)
	3		Gabriel, Wenyen vs Utah Valley (11/10/17)
	3		Richards, Nick vs Utah Valley (11/10/17)
Turnovers	6		Gilgeous-Alexander vs #4/3 Kansas (11/14/17)
	4		Washington, PJ vs #4/3 Kansas (11/14/17)
	4		Washington, PJ vs Utah Valley (11/10/17)
Fouls	4		Diallo, Hamidou vs Vermont (11/12/17)
	4		Killeya-Jones, Sacha vs Utah Valley (11/10/17)
Minutes	37		Knox, Kevin vs #4/3 Kansas (11/14/17)
	37		Knox, Kevin vs Utah Valley (11/10/17)
	36		Gilgeous-Alexander vs Utah Valley (11/10/17)
	35		Knox, Kevin vs Vermont (11/12/17)
	35		Washington, PJ vs Vermont (11/12/17)



2017-18 Kentucky Men's Basketball Kentucky Opponent High/Low Analysis (as of Nov 15, 2017) All games



OPPONENT INDIVIDUAL GAME HIGHS

Points	17		Mykhailiuk, Svi vs #4/3 Kansas (11/14/17)
	16		Bell-Haynes, Trae vs Vermont (11/12/17)
	15		Lamb, Anthony vs Vermont (11/12/17)
	13		Azubuike, Udoka vs #4/3 Kansas (11/14/17)
	13		Urquhart, Drew vs Vermont (11/12/17)
Field Goals Made	8		Bell-Haynes, Trae vs Vermont (11/12/17)
	7		Mykhailiuk, Svi vs #4/3 Kansas (11/14/17)
Field Goal Att.	18		Mykhailiuk, Svi vs #4/3 Kansas (11/14/17)
	15		Bell-Haynes, Trae vs Vermont (11/12/17)
FG Pct (min 5 made)	1.000	(5-5)	Azubuike, Udoka vs #4/3 Kansas (11/14/17)
	.625	(5-8)	Urquhart, Drew vs Vermont (11/12/17)
3-Point FG Made	3		Mykhailiuk, Svi vs #4/3 Kansas (11/14/17)
	3		Duncan, Ernie vs Vermont (11/12/17)
3-Point FG Att.	10		Mykhailiuk, Svi vs #4/3 Kansas (11/14/17)
	10		Duncan, Ernie vs Vermont (11/12/17)
3-Pt FG Pct (min 2 made)	.500	(2-4)	Lamb, Anthony vs Vermont (11/12/17)
	.333	(2-6)	Newman, Malik vs #4/3 Kansas (11/14/17)
	.333	(2-6)	Henson, Payton vs Vermont (11/12/17)
Free Throws Made	4		Graham, Devonte' vs #4/3 Kansas (11/14/17)
	4		Toolson, Jake vs Utah Valley (11/10/17)
Free Throw Att.	8		Azubuike, Udoka vs #4/3 Kansas (11/14/17)
	5		Graham, Devonte' vs #4/3 Kansas (11/14/17)
	5		Ogbe, Kenneth vs Utah Valley (11/10/17)
FT Pct (min 3 made)	1.000	(4-4)	Toolson, Jake vs Utah Valley (11/10/17)
	.800	(4-5)	Graham, Devonte' vs #4/3 Kansas (11/14/17)
Rebounds	9		Newman, Malik vs #4/3 Kansas (11/14/17)
	8		Azubuike, Udoka vs #4/3 Kansas (11/14/17)
	8		Neilson, Isaac vs Utah Valley (11/10/17)
Assists	7		Randolph, Brandon vs Utah Valley (11/10/17)
	5		Vick, Lagerald vs #4/3 Kansas (11/14/17)
	5		Graham, Devonte' vs #4/3 Kansas (11/14/17)
	5		Bell-Haynes, Trae vs Vermont (11/12/17)
Steals	3		Newman, Malik vs #4/3 Kansas (11/14/17)
	3		Vick, Lagerald vs #4/3 Kansas (11/14/17)
Blocked Shots	ked Shots 5		Manyang, Akolda vs Utah Valley (11/10/17)
	2		Azubuike, Udoka vs #4/3 Kansas (11/14/17)
	2		Neilson, Isaac vs Utah Valley (11/10/17)
Turnovers			Graham, Devonte' vs #4/3 Kansas (11/14/17)
	4		Randolph, Brandon vs Utah Valley (11/10/17)
Fouls	4		Lamb, Anthony vs Vermont (11/12/17)
	4		Bell-Haynes, Trae vs Vermont (11/12/17)
	4		Toolson, Conner vs Utah Valley (11/10/17)
	4		Nakwaasah, Ben vs Utah Valley (11/10/17)



2017-18 Kentucky Men's Basketball Kentucky Team Game-by-Game Comparison (as of Nov 15, 2017) All games



Opponent	1st	2nd	Score	Mar	Total FG	FG Pct	3-Pointers	3FG Pct	Free Throws	FT Pct	Rebounds	Assist	T/Over	Block	Steal	Fouls
UTAH VALLEY	25/34	48/29	73-63	+10	26-66/23-56	.394/.411	5-15/5-18	.333/.278	16-23/12-18	.696/.667	38/39 (1)	17/12	14/20	8/8	11/8	18/20
VERMONT	36/24	37/45	73-69	+4	26-56/26-58	.464/.448	3-9/10-29	.333/.345	18-23/7-13	.783/.538	36/27 +9	15/14	10/7	4/1	3/1	17/18
#4/3 Kansas	33/34	28/31	61-65	(4)	23-55/24-68	.418/.353	3-13/8-28	.231/.286	12-18/9-16	.667/.563	39/39 -	14/17	18/11	10/2	7/12	20/15

Note: Game totals are displayed in the format TEAM/OPPONENT for each category