



RV/RV Virginia Tech (9-1, 0-0) vs. #8/5 KENTUCKY (8-1, 0-0)

Saturday, Dec. 16 • 2 p.m. ET • Rupp Arena (23,000) • Lexington, Ky. #VTvsUK • @KentuckyMBB

Starters Last Game



Quade Green

6-0 • 180 • Guard

Philadelphia | Neumann-Goretti

Season-high 21 points vs. ETSU | Averaging 10.3 points and 3.6 assists per game | Has 3+ assists in each of the last six games | Four-time high school state champion



Hamidou Diallo

6-5 • 198 • Guard

Queens, N.Y. | Putnam Science Academy

Averaging 14.7 points and 4.7 rebounds a game | Scored a career-high 23 vs. Monmouth | Preseason watch list for Wooden, Naismith and Oscar Robertson Trophy



Nick Richards

6-11 • 240 • Forward

Kingston, Jamaica | The Patrick School

Breakout game with 25 points and 15 rebounds vs. Fort Wayne | Averaging 12.6 points, 8.2 rebounds in last five | Leads team with 6.7 boards per game



Kevin Knox

6-9 • 215 • Forward

Tampa, Fla. | Tampa Catholic

Averaging team highs in points (15.2) and 3-pointers (14) | Scored 25 vs. UIC and 20 vs. Harvard | Preseason watch list for Wooden, Naismith and Oscar Robertson Trophy



PJ Washington

6-7 • 236 • Forward

Dallas | Findlay Prep

Said to have lost 15 pounds over the last two and a half weeks | Scored a caerer-high 20 points vs. Monmouth | Karl Malone preseason watch list

Need to Know

- With a win over UIC, John Calipari earned his 700th on-court win as a collegiate head coach. He is the fourth-fastest coach to 700 wins
- · Kentucky is 222-4 all-time under Calipari when holding a double-figure lead at some point in the game
- This Kentucky team is considered the least experienced team in the history of Ken Pomeroy's experience rankings
- According to Synergy Sports, UK has played zone 14.4 percent of its defensive possessions, by far the most of the Calipari era at UK
- Shai Gilgeous-Alexander is currently tied with Rajon Rondo with 21 steals through the first nine games of the season. Rondo is UK's single-season steals leader with 87 in 2004-05
- Kentucky is shooting 71.5 percent from the free-throw line over the last five games and is averaging over 19 makes a game. For the season, UK is scoring 19.6 percent of its points from the line but 22.5 percent over the last five


Last Time Out

- Hamidou Diallo (23), PJ Washington (20) and Shai Gilgeous-Alexander (15) all scored career highs in points to lead UK to a 93-76 win over Monmouth
- Washington had 16 points in the first half, tied for the most of any Wildcat in a single half this season. He also hit all nine of his free throws, the most of any player this season
- · Gilgeous-Alexander almost had a double-double with nine assists. The nine assists are the most for any UK player since Isaiah Briscoe had 11 at Ole Miss on Dec. 29, 2016
- Nick Richards had 10 second-half points and added eight rebounds. He's scored in double figures in three of his last four games
- Tai Wynyard contributed career-highs in rebounds (six), points (four) and minutes (12)
- Kentucky led by as many 29 in the second half and was never threat-

The Basics

Series Breakdown

Overall - UK leads 3-1 In Lexington, Ky. - Tied 1-1 Calipari vs. Virginia Tech - 2-0 Williams vs. UK - 0-0



At UK: Ninth

Overall Record: 660-192 Record at UK: 257-54 Overall Seasons: 26th

Buzz Williams Overall Record: 215-135 Record at VT: 62-49 Overall Seasons: 11th At Monmouth: Fourth

By the Numbers

2,245	UK all-time wins, NCAA leader
22.6	Percent of FG attempts are 3s, lowest in nation
19.43	Average age of UK's

roster to start season Consecutive wins for

6 the Wildcats

Tale of the Tape

UK	STAT	VT
80.0	Points PG	96.2
67.3	Opp. Points PG	70.7
40.9	Rebounds PG	38.0
16.4	Assists PG	19.9
6.6	Blocks PG	3.4
6.4	Steals PG	5.9
.506	FG Pct.	.553
.347	3-Pt FG Pct.	.468
.681	FT Pct.	.747
.381	Opp. FG Pct.	.645
.302	Opp. 3-Pt FG Pct.	.278

LEADERS

Points Per Game UK - Kevin Knox (15.2)

VT - Justin Bibbs (17.5)

Rebounds Per Game

UK - Nick Richards (6.7)

VT - Kerry Blackshear Jr. (7.1)

Assists Per Game

UK - Shai Gilgeous-Alexander (4.4) VT - Justin Robinson (5.8)

Steals Per Game

UK - Shai Gilgeous-Alexander (2.3)

VT - Justin Robinson (1.9)

Blocks Per Game UK - Wenyen Gabriel(1.7)

VT - Kerry Blackshear Jr. (1.2)

3-Pointers

UK - Kevin Knox (14)

VT - Ahmed Hill (30) Field-Goal Percentage

UK - Nick Richards (.660)

VT - Kerry Blackshear Jr. (.661)

Free-Throw Percentage UK - Quade Green (.909)

VT - Justin Bibbs (.947)

3-Point Field-Goal Percentage UK - Quade Green (.450)

VT - Wabissa Bede (.545)

SCHEDULE

OVERALL: 8-1 | SEC: 0-0

October

Fri.	27	^THOMAS MORE	SEC	W, 103-61
Mon.	30	^MOREHEAD STATI	E1 -	W. 92-67

November

Fri.	3	^CENTRE COLLEGE	SEC	W, 106-63
Fri.	10	UTAH VALLEY	SEC	W, 73-63
Sun.	12	VERMONT	ESPN	W, 73-69
Tues.	14	#4/3 Kansas ²	ESPN	L, 65-61
Fri.	17	ETSU ³	SEC	W, 78-61
Mon.	20	TROY ³	SEC	W, 70-62
Wed.	22	FORT WAYNE ³	SEC	W, 86-67
Sun.	26	UIC ³	SEC	W, 107-73

December

Sat.	2	HARVARD	ESPN	W, 79-70
Sat.	9	Monmouth⁴	ESPNU	W, 93-76
Sat.	16	RV/RV VIRGINIA TECH	ESPN2	2 p.m.
Sat.	23	UCLA ⁵	CBS	4 p.m.
Fri.	29	LOUISVILLE	CBS	1 p.m.
Sun.	31	GEORGIA*	ESPN	6 p.m.

January

Wed.	3	at LSU*	SEC	8:30 p.m.
Sat.	6	at Tennessee*	SEC	9 p.m.
Tue.	9	TEXAS A&M*	ESPN	7 p.m.
Sat.	13	at Vanderbilt*	ESPN	4 p.m.
Tue.	16	at South Carolina*	ESPN	9 p.m.
Sat.	20	FLORIDA*	ESPN	8:15 p.m.
Tue.	23	MISSISSIPPI STATE*	ESPN	9 p.m.
Sat.	27	at West Virginia ⁶	ESPN	4:30/7 p.m
Tue.	30	VANDERBILT*	ESPN	9 p.m.

February

I CDI	uai	у		
Sat.	3	at Missouri*	CBS	2 p.m.
Tue.	6	TENNESSEE*	ESPN	7 p.m.
Sat.	10	at Texas A&M*	ESPN/2	4/6/8 p.m
Wed.	14	at Auburn*	ESPN2	9 p.m.
Sat.	17	ALABAMA*	CBS	2 p.m.
Tue.	20	at Arkansas*	ESPN	9 p.m.
Sat.	24	MISSOURI*	ESPN/2	6/8 p.m.
Wed.	28	OLE MISS*	ESPN2	7 p.m.

March

Sat.	3	at Florida*	CBS	No	on
	7-:	117SEC Tournament	SEC/E	SPN	TBA

All times Eastern | *SEC confernece game | HOME GAMES IN CAPS ^Exhibition | ¹Kentucky Cares Classic (Rupp Arena | Lexington, Ky.) | ²Champions Classic (United Center | Chicago) | ³Adolph Rupp Classic (Rupp Arena | Lexington, Ky.) | 4Citi Hoops Classic (Madison Square Garden | New York) | 5CBS Sports Classic (Smoothie King Arena | New Orleans) | 6SEC/Bia 12 Challenge (WVU Coliseum | Morgantown. W.Va.) | 7SEC Tournament (Scottrade Center | St. Louis)

Broadcast Information

ESPN2





Mike Pratt, analyst

Tom Leach, play-by-play

SATELLITE RADIO

Dan Shulman, play-by-play

Dick Vitale, analyst



Sirius channel 137, | XM channel 191 | Internet channel N/A



TV CHART



Quade Green 6-0 | 180 | Freshman Philadelphia | Neumann-Goretti @Q Green1 @q_boogi



Sacha Killeya-Jones 6-10 | 221 | Sophomore Chapel Hill, N.C. | Virginia Episcopal @SKI @the_skj



Jarred Vanderbilt 6-9 | 214 | Freshman Houston | Victory Prep @JVando_ @jvando_



Hamidou Diallo 6-5 | 198 | RS-Freshman Queens, N.Y. | Putnam Science Acad. @Diallo1Hamidou 0 @hami.diallo



Nick Richards 6-11 | 240 | Freshman Kingston, Jamaica | The Patrick School @iamnickrichards (iii) @nickrichards



Kevin Knox 6-9 | 215 | Freshman Tampa, Fla. | Tampa Catholic @kevin_knox23 @kknox_23



Jonny David 6-2 | 183 | Junior Pittsburgh | Mt. Lebanon @JDavid010 @idavid010



Brad Calipari 6-0 | 176 | Sophomore Franklin Lakes, N.J. | MacDuffie School @bradcalipari @bradcalipari



Jemarl Baker 6-4 | 182 | Freshman @_jeyb3 @_jeyb3



6-10 | 250 | RS-Sophomore @WynyardTai

@taiwynyard



Shai Gilgeous-Alexander 6-6 | 180 | Freshman Menifee, Calif. | Eleanor Roosevelt Auckland, New Zealand | Rangitoto College Hamilton, Canada | Hamilton Heights @shaigalex @sav_shai2



PJ Washington 6-7 | 236 | Freshman Dallas | Findlay Prep @pjwashington_25 @pj_washington



Dillon Pulliam 6-3 | 195 | RS-Junior @dillonpulliam30

@ @dillon_pulliam

FORWARD

Wenyen Gabriel 6-9 | 205 | Sophomore Cynthiana, Ky. | Transylvania Univ. Manchester, N.H. | Wilbraham & Monson Acad. @WenyenGabriel @wenyengabriel



Head Coach Ninth season at UK y @UKCoachCalipari @ @UKCoachCalipari



Assoc. Head Coach Eighth season at UK Fourth season as associate HC



Assistant Coach Fourth season at UK Third season as assistant



Assistant Coach Fourth season at UK Second season as assistant

Equipment Manager: Mark Evans (Kentucky, 2013)

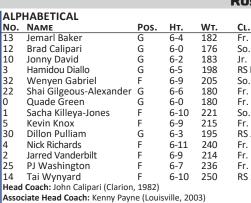


Special Asstistant Ninth season at UK Second season as special asst.

Pronunciation Guide

JEMARL Baker	(Jamal)
HAMIDOU DIALLO (HA	-muh-dew) (dee-AH-low)
Brad/John CALIPARI	(cal-uh-PEAR-ee)
WENYEN Gabriel	(WHEN-yen)
SHAI GILGEOUS-Alexan	der (shay) (GILL-juss)
QUADE Green	(KWAH-day)
SACHA KILLEYA-Jones	(SAH-shuh) (kuh-LEE-uh)
TAI WYNYARD	(tie) (WIN-yard)





Poster

	KOSTEI						
ALF	ALPHABETICAL						
No.	NAME	Pos.	HT.	WT.	CL.	HOMETOWN (PREVIOUS SCHOOL)	
13	Jemarl Baker	G	6-4	182	Fr.	Menifee, Calif. (Eleanor Roosevelt)	
12	Brad Calipari	G	6-0	176	So.	Franklin Lakes, N.J. (MacDuffie School)	
10	Jonny David	G	6-2	183	Jr.	Pittsburgh (Mt. Lebanon)	
3	Hamidou Diallo	G	6-5	198	RS Fr.	Queens, N.Y. (Putnam Science Academy)	
32	Wenyen Gabriel	F	6-9	205	So.	Manchester, N.H. (Wilbraham & Monson Academy)	
22	Shai Gilgeous-Alexander	G	6-6	180	Fr.	Hamilton, Canada (Hamilton Heights)	
0	Quade Green	G	6-0	180	Fr.	Philadelphia (Neumann-Goretti)	
1 5	Sacha Killeya-Jones	F	6-10	221	So.	Chapel Hill, N.C. (Virginia Episcopal)	
	Kevin Knox	F	6-9	215	Fr.	Tampa, Fla. (Tampa Catholic)	
30	Dillon Pulliam	G	6-3	195	RS Jr.	Cynthiana, Ky. (Transylvania University)	
4	Nick Richards	F	6-11	240	Fr.	Kingston, Jamaica (The Patrick School)	
2	Jarred Vanderbilt	F	6-9	214	Fr.	Houston (Victory Prep Academy)	
25	PJ Washington	F	6-7	236	Fr.	Dallas (Findlay Prep)	
14	Tai Wynyard	F	6-10	250	RS So.	Auckland, New Zealand (Rangitoto College)	
	d Coach: John Calipari (Clarion					Assoc. AD/Basketball Operations: Chris Woolard (UCLA, 1997)	
	ociate Head Coach: Kenny Payr		,	03)		Director of Basketball Admin.: Will Barton (Kentucky, 2013)	
	stant Coaches: Tony Barbee (U		993)			Strength Coach: Robert Harris (Kentucky State, 2009)	
Joel	Justus (UNC Wilmington, 2004	l)			P	Athletic Trainer: Chris Simmons (Memphis, 2002)	

POLLS, STATS, MEDIA INFO

Weekly Media Schedule

16_{Sat}

vs. Virginia Tech

2 p.m. | ESPN2

17_{Sun}

Player off day

18_{Mon}

Practice: 2 p.m.

19_{Tues}

Practice: Noon

Practice: Noon

Coach Calipari and player media availability 11 a.m.

21 Thurs

Travel to New Orleans

Practice: 4:30 p.m.

Practice: Noon

UK Media Relations Staff



Eric Lindsey

Associate Media Relations Director Cell - 859.619.0944 Email - eric.lindsey@uky.edu



Deb Moore

Associate Media Relations Director Cell - 859.559.5781

Email - deb.moore@uky.edu



Jake Most

Assistant Media Relations Director Cell - 516.996.3229 Email - jake.most@uky.edu

Media Information

CREDENTIAL REQUESTS

Requests for single-game credentials should be made as far in advance as possible and no later than five days prior to game day online at sportssystems.com/Kentucky.

The University of Kentucky's decision to issue credentials to a media outlet for the purposes of covering a UK basketball home or away event is determined by a variety of factors. They include the following:

- Amount of coverage given to Kentucky throughout the season Intention/ability to cover all 22 sports at Kentucky Distribution/size of publication: free, subscription, sale on newstands, website traffic, etc.
 Radio or TV station program format and size of audience.

- Radio or TV station program format and size of audience Length of existence of the publication, amount of original copy generated, number of full-time employees of the publication and the journalistic experience of the reporter(s) Attendance at Kentucky media sessions, including Olympic sport opportunities Space availability Professionalism, which includes but is not limited to conduct at games, press conferences, practices, on social media, etc.

The University of Kentucky has the right to revoke credentials under its own discretion.

GENERAL INTERVIEW POLICIES
All interviews with University of Kentucky basketball players or staff members must be arranged through the Media Relations office. Media should never contact a player or coach directly.

The Wildcat Coal Lodge, dormitories, team locker rooms and other team quarters are private team areas. Media members are not permittled in these areas unless accompanied by appropriate university personnel.

PRACTICE/PRESS CONFERENCES

Other than announced exceptions, UK basketball practices are closed to the media. UK will accept requests to attend practice. All requests must be made by 10 a.m. on the day of the practice. In cases in which practices are open to the media, no cell phones are allowed in the practice facility.

Player interviews are conducted prior to practices the day before a game and will be available to all UK media in the Memorial Coliseum media room. UK will accept requests for player interviews, but they must be submitted 24 hours prior to the scheduled availability.

Coach John Calipari or an assistant coach will meet with members of the media immediately following player interviews in the Memorial Coliseum media room.

Gameday shoot-arounds are closed to the media.

TELEPHONE PLAYER INTERVIEWS
Telephone interviews are available to the media on a call-back basis. Individual player and coach telephone numbers will not be given to members of the media.

Players are instructed not to conduct interviews when contacted directly by telephone. The UK Media Relations office will arrange for telephone interviews at a time most convenient for the student-athlete.

Other special requests are handled on a case-by-case basis.

POSTGAME INTERVIEWS

Following each game, there is a 20-minute cooling-off period, during which time the players shower and dress. Approximately 10 minutes after the game ends, Coach Calipari conducts his postgame press conference while a player is taken to the UK Sports Network.

Following Coach Calipari's press conference and the cooling-off period, selected UK players are brought to the media interview

The Polls

Associated Press Top 25 Dec. 11

- 1. Villanova (41)
- 2. Michigan State (19)
- 3. Wichita State
- 4. Duke
- 5. Arizona State (5)
- 6. Miami (Fla.)
- 7. North Carolina
- 8. Kentucky
- 9. Texas A&M
- 10. Xavier
- 11. West Virginia
- 12. Gonzaga
- 13. Kansas
- 14. TCU
- 15. Seton Hall
- 16. Virginia
- 17. Purdue
- 18. Notre Dame
- 19. Florida State
- 20. Tennessee
- 21. Baylor
- 22. Florida
- 23. Arizona 24. Texas Tech
- 25. Cincinnati

Receiving Votes: Creighton, Oklahoma, Texas, Louisville, Arkansas, Virginia Tech, Minne sota, Nevada, Mississippi State, SMU, UCLA, Loyola-Chicago, Alabama, Towson, Northern Iowa, Houston, Georgia, Boise State, Syra-cuse, Rhode Island, Middle Tennessee

Kentucky Week by Week

Preseason	5/4
Nov. 13	7/4
Nov. 20	8/8
Nov. 27	7/7
Dec. 4	8/7
Dec. 11	8/5
Dec. 18	
Dec. 25	
Jan. 1	

USA Today Coaches Poll Dec. 11

- 1. Villanova (22)
- 2. Michigan State (10)
- 3. Wichita State
- 4. Duke
- 5. Kentucky
- 6. Arizona State
- 7. North Carolina
- 8. Miami (Fla.)
- 9. Xavier
- 10. Texas A&M
- 11. West Virginia
- 12. Kansas
- 13. Gonzaga
- 14. TCU
- 15. Seton Hall
- 16. Virginia
- 17. Purdue
- 18. Notre Dame
- 19. Florida State 20. Tennessee
- 21. Baylor
- 22. Florida
- 23. Arizona
- 24. Oklahoma 25. Creighton

Receiving Votes: Cincinnati, Texas Tech, Virginia Tech, Texas, Louisville, Arkansas, Rhode Island, Syracuse, Minnesota, Missis-sippi State, Loyola-Chicago, Houston, Boise State, Middle Tennessee, Alabama, UCLA, St. Mary's, Georgia, Georgetown, Nevada, Stephen F. Austin

Jan. 8 Jan. 15 Jan. 22 lan 29 Feb. 5 Feb. 12 Feb. 19 Feb. 26 March 5 March 12 Postseason

SEC Standings (Through Dec. 9)

Team	SEC Record	Overall Record	Games Back
Mississippi State	0-0 (.000)	8-0 (1.000)	0.0
Auburn	0-0 (.000)	8-1 (.889)	0.0
Kentucky	0-0 (.000)	8-1 (.889)	0.0
Texas A&M	0-0 (.000)	8-1 (.889)	0.0
Georgia	0-0 (.000)	7-1 (.875)	0.0
Missouri	0-0 (.000)	8-2 (.800)	0.0
South Carolina	0-0 (.000)	8-2 (.800)	0.0
Arkansas	0-0 (.000)	7-2 (.778)	0.0
Alabama	0-0 (.000)	7-3 (.700)	0.0
Tennessee	0-0 (.000)	7-1 (.875)	0.0
Florida	0-0 (.000)	6-3 (.667)	0.0
LSU	0-0 (.000)	4-2 (.667)	0.0
Ole Miss	0-0 (.000)	4-4 (.500)	0.0
Vanderbilt	0-0 (.000)	3-6 (.333)	0.0

UK in the Rankings

Team Rankings (Through Dec. 11)

Category	Stat	SEC (NCA
Scoring	80.0	6th (87th)
Scoring Defense	67.3	6th (87th)
Scoring Margin	+12.7	7th (67th)
Free Throw %	.681	12th (244th)
Field Goal %	.506	2nd (22nd)
Field Goal % Def.	.381	3rd (27th)
3-Point FG %	.347	9th (194th)
3-Point FG % Def.	.302	3rd (56th)
Rebounding Off.	40.9	4th (31st)
Rebounding Def.	32.9	6th (N/A)
Rebounding Margin	+8.0	5th (31st)
Blocks Per Game	6.6	T2nd (7th)
Assists Per Game	16.4	3rd (53rd)
Steals Per Game	6.4	T8th (178th)
Turnover Margin	-2.1	11th (289th)
Assist/TO Ratio	1.1	9th (163rd)
Off. Rebs. Per Game	12.0	T5th (87th)
Def. Rebs. Per Game	28.9	4th (40th)
Def. Rebound %	.693	11th (N/A)
Off. Rebound %	.374	3rd (N/A)
3-Point FG Per Game	4.6	14th (347th)

Individual Rankings

Category/Player	Stat	SEC (NCAA)
Assists/Gilgeous-Alexander	4.4	5th (109th)
Double-Double/Knox	1	T10th
Double-Double/Richards	1	T10th
Double-Double/Washington	1	T10th
FG Percentage/Diallo	.472	10th (235th)
Minutes/Knox	34.8	1st (81st)
Off. Rebounds/Richards	2.4	T8th (172nd)
Points/Knox	15.2	12th
Points/Diallo	14.7	14th
Rebounds/Richards	6.7	16th
Steals/Gilgeous-Alexander	2.3	1st (27th)

Upcoming in the SEC

Dec. 16-19

TV Network

SEC Network

Saturday, Dec. 16 Stephen F. Austin at LSU Virginia Tech at Kentucky Georgia at UMass Illinois State at Ole Miss Florida vs. Clemson Middle Tennessee vs. Auburn UT Martin at Mississippi State Troy vs. Arkansas North Florida at Missouri	1 p.m. 2 p.m. 3 p.m. 3:30 p.m. 4:30 p.m. 6 p.m. 8 p.m. 8 p.m. 8:30 p.m.	SEC Network ESPN2 NBC Sports Net SEC Network SEC Network+ SEC Network+ SEC Network
Sunday, Dec. 17 Vanderbilt at Arizona State	2 p.m.	Pac-12 Net.
North Carolina at Tennessee	3 p.m.	ESPN
Tuesday, Dec. 19 South Carolina at Clemsoni	7 p.m.	ESPN2
TAMU Corpus Christi at Ole Miss	7 p.m.	SEC Network
Northern Kentucky at Texas A&M Sam Houston State at LSU	8 p.m.	SEC Network+ SEC Network+
Oral Roberts at Arkansas	8 p.m. 8 p.m.	SEC Network+
Auburn at Murray State	8 p.m.	SEC INCLWOINT
Georgia Tech at Georgia	9 p.m.	ESPN2
Stephen F. Austin at Missouri	9 p.m.	ESPNU
117		

All times Eastern



Contest

Honoring the Cats

Hamidou Diallo

- John R. Wooden Award Preseason Top 50
- Naismith Trophy Preseason Watch List
- Oscar Robertson Trophy Preseason Watch List
- Preseason All-SEC First Team (Media)
- Preseason All-SEC Second Team (Coaches)
- Jerry West Award Preseason Watch List
- Blue Ribbon College Basketball Yearbook
 Preseason All-American Fourth Team

Kevin Knox

- John R. Wooden Award Preseason Top 50
- Naismith Trophy Preseason Watch List
- Oscar Robertson Trophy Preseason Watch List
- Preseason All-SEC First Team (Coaches)
- Preseason All-SEC Second Team (Media)
- Julius Erving Award Preseason Watch List

Nick Richards

• Kareem Abdul-Jabbar Award Preseason Watch List

PJ Washington

• Karl Malone Award Preseason Watch List

Tracking the Cats

Charges Drawn

Shai Gilgeous-Alexander - 1 Quade Green - 1 Nick Richards - 1

First Sub

Sacha Killeya-Jones - 5 Wenyen Gabriel - 5 Shai Gilgeous-Alexander - 4 Tai Wynyard - 1

Shot-Clock Violations

Forced by Kentucky - 6
Forced by Opponent - 4

Traditional 3-Point Plays

Hamidou Diallo - 6 Shai Gilgeous-Alexander - 2 PJ Washington - 2 Kevin Knox - 1 Nick Richards - 1

Clutch Free Throws

Free-throw totals during a single-digit game with 5:00 to play or OT:

Player	FTs (Perct.)
Q. Green	2-2 (1.000)
P. Washington	1-2 (.500)
H. Diallo	0-1 (.000)
K. Knox	0-1 (.000)
Kentucky	3-6 (.500)

Diallo, Washington Lead Cats Past Monmouth

Three players scored in double figures, led by Hamidou Diallo -- a Queens, New York, native playing in Madison Square Garden for the first time -- to help lead No. 8/7 Kentucky to a 93-76 win over Monmouth. Diallo scored a career-high 23 points and has topped his previous high in each of the last three games. PJ Washington had a career-high 20, while Shai Gilgeous-Alexander also scored a career high with 15 points.

Gilgeous-Alexander had an all-around effort, narrowly missing on a double-double with career highs in assists (nine) and rebounds (six) as well.

Nick Richards, also playing in front of a number of family and friends, pitched in with 10 points -- all in the second half -- and eight rebounds.

UK built a noticable lead in the opening half with an early 11-0 run to take a 22-8 lead. The Wildcats also held Monmouth without a field goal for 6:59 of the opening half

Monmouth cut the deficit to 12 with 6:42 to go in the opening stanza, but Kentucky responded with a 13-0 spurt for a 47-22 lead and to pull away for good. Kentucky led by as many as 29 with 10:39 to play in a relatively easy win for the Wildcats.

The Wildcats shot better than 50 percent for the third time in the last four games.

NOTABLES:

- UK led by as many as 29 points in the game and is 222-4 in the John Calipari era in games that the Wildcats have led by at least 10 points
- Kentucky outrebounded Monmouth 47-33 the eighth consecutive game that the Wildcats won or tied the battle of the boards
- UK won points in the paint 38-26
- Kentucky led 15-11 on fast-break points and has had more fast-break points than every opponent this season
- Six different Wildcats made at least one 3-pointer. UK's season high for that category was previously three, achieved on three occasions.
- Kentucky shot 53.4 percent from the floor and has topped the 50-percent plateau on four occasions this season, including four of its last six games
- The Wildcats were 7 of 19 from 3-point range for 36.8 percent. The 19 attempts are a season high
- Washington was 9 for 9 from the free-throw line. It was the most makes for any UK player this season
- Gilgeous-Alexander dished out nine assists, the most of any UK player this season and the most since Isaiah Briscoe had 11 at Ole Miss on Dec. 29, 2016.
- Richards has scored in double figures in three of his last four games.
- Tai Wynyard snared a career-high six rebounds while also matching career highs in points (4) and minutes (12).

Schedule Presents Early Lessons, December Development

Kentucky certainly didn't ease into its 2017-18 schedule.

The Wildcats opened the season with three games in five days, including a matchup vs. Kansas in Chicago for the State Farm Champions Classic. UK played three more over a six-day stretch and six total games in 13 days. All told, the Wildcats played seven games in 17 days to start the season. Now that that busy stretch is complete, Kentucky will have considerable more time between games -- an important development for a team that hasn't been able to get on the practice court all that much this early in the season to fix any problems and improve.

After seven games in 17 days, UK is now in the midst of five games over the next 33 days, concluding with Louisville on Dec. 29 (it should be noted that those games include opponents such as UCLA, Louisville and Virginia Tech). Part of that period will take place while classes are out of session, allowing for John Calipari to institute what he calls "Camp Cal."

During that time period when there are no restrictions on practice hours and the Wildcats are free of any academic responsibilities, the Wildcats often practice two times a day and sometimes even three if one includes a workout session with strength and conditioning coach Rob Harris. The team will basically eat, sleep and drink basketball during that time of the season, and it's often when Calipari's teams improve the most.

Suffice it to say, after the busy stretch the Wildcats just had, Calipari is looking to get on the practice court with his team. "We basically have ... to where we can try to get better and I can try to focus on some areas that I know we gotta get better at," he said after the UIC game to end.

Hot Hokies Bring Nation's Top Offense to Rupp

Kentucky's defense, as it often is under John Calipari, has been stout this season. Although there are still areas Calipari would like the Wildcats to improve upon on the defensive end, UK hasn't allowed an opponent to shoot better than 44.8 percent this season.

The Hokies will come to Rupp Arena as arguably -- and really statistically -- as the nation's top offense. As of Dec. 11, the Hokies ranked in the top five nationally in a number of major statistical categories:

- Scoring offense 1st (96.2)
- Scoring margin 1st (+25.5)
- Field-goal percentage 1st (.553)
- 3-point FG percentage 2nd (.468)
- Free throws made 1st (219)
- Free throws attempted 2nd (293)
- Assists per game 4th (19.9)

In other words, the Wildcats are going to have their hands full slowing down this Virginia Tech team. The Hokies have shot 50 percent or better in eight games this season and 60 percent or better in a jaw-dropping four of them.

The Hokies have eight players who have attempted 25 or more shots and are shooting better than 50 percent from the floor, including Kerry Blackshear Jr., who is making 66.1 percent of his shots. Justin Bibbs, Virginia Tech's leading scorer at 17.5 points per game, is making 60.0 percent of his shots.

Kentucky will try to counter with a rapidly improving defense that ranks 27th in the country (as of Dec. 11) in field-goal percentage defense (.381). UK's offense has also shown signs in recent games of putting up points with Virginia Tech if it has to, averaging 91.3 points over the last four games after just 71.0 in the previous six.

It's a Family Affair

When Shai Gilgeous-Alexander faces Virginia Tech on Saturday, family bragging rights will be on the line.

The Hokies' Nickeil Alexander-Walker is Gilgeous-Alexander's first cousin and former teammate. Shai's father is the brother of Nickeil's mother. The Canadians also played high school ball together at Hamilton Heights Christian Academy in Chattanooga, Tennessee.

There are plenty of similarities between the two. Shai is 6-foot-6 and Nickeil is 6-5. Both are shooting better than 50 percent from the field and 40 percent from 3-point range. Nickeil is averaging more points (14.4 points per game to 10.1) and more rebounds (4.2 to 3.8), but Shai has the upper hand in assists (4.4 to 2.2) and steals (2.3 to 0.6).

All that will matter Saturday is who has the edge in the win column.

Historically Young

It seems like with every John Calipari team youth is the story, but this year's team is on a whole new level.

Zero seniors. Eight freshmen. Nearly 93 percent of last season's scoring and almost 77 percent of the rebounding gone. And the leading re-



	2(017-18 Le	ad-Defic	it Com	par	ison		
Opponent	Biggest Lead	Biggest Deficit	Biggest Run	Changes	Ties	Led	Trailed	Result
UTAH VALLEY	14 (2nd)	12 (2nd)	18-0	4	5	20:04	17:08	W, 73-63
VERMONT	14 (2nd)	2 (1st)	10-0	5	2	37:03	1:06	W, 73-69
vs. Kansas	2 (2nd)	11 (1st)	6-0	12	10	4:10	31:00	L, 65-61
ETSU	22 (2nd)	10 (1st)	16-0	3	0	25:10	14:26	W, 78-61
TROY	21 (2nd)	None	8-0	0	2	39:14	0:00	W, 70-62
FORT WAYNE	30 (2nd)	4 (1st)	15-0	8	2	33:16	4:14	W, 86-67
UIC	38 (2nd)	1 (1st)	10-0	2	0	39:30	0:20	W, 107-73
HARVARD	20 (2nd)	None	13-0	0	2	38:59	0:00	W, 79-70
vs. Monmouth	29 (2nd)	1 (1st)	13-0	2	0	39:28	0:18	W, 93-76
VIRGNIA TECH								
vs. UCLA								
LOUISVILLE								
GEORGIA								
at LSU								
at Tennessee								
TEXAS A&M								
at Vanderbilt								
at South Caroli	na							
FLORIDA								
MISSISSIPPI STA	ATE							
at West Virginia	a							
VANDERBILT								
at Missouri								
TENNESSEE								
at Texas A&M								
at Auburn								
ALABAMA								
at Arkansas								
MISSOURI								
OLE MISS								
at Florida								
BIGGEST/MOST	г 38	12	18-0	12	10	39:3	31:0	00
TOTALS						276	:54 68:3	32

2017-18 Lead-Deficit Comparison

turner, Wenyen Gabriel, averaged just 4.6 points and 4.8 rebounds a year ago

The Wildcats started the season with only 0.20 years of experience in the KenPom.com experience rankings. Not only is that the least experience of any team in this season, it's the most inexperienced team since KenPom.com began tracking its experience rankings in 2006-07.

For another perspective, only Mississippi Valley State (386) and Pittsburgh (648) return fewer minutes from last season than the Wildcats (890), according to a survey sent to all Division I men's basketball schools.

Even for a Calipari-coached team, this team is extremely young. Entering the 2017-18 season, the average age of the Wildcats' roster is just 19.43 years old. In an updated survey, no other team is younger than the Cats after Chattanooga added a player to its roster at the semester.

Although all of Calipari's teams have been young, they've all had some sort of veteran presence. The 2010 team with John Wall and DeMarcus Cousins had Patrick Patterson. The 2012 national title squad featured Darius Miller. The unforgettable 2015 team that flirted with an undefeated season had Willie Cauley-Stein and Alex Poythress.

In another recent survey, Kentucky's lineup features more underclassmen without a senior on the roster than any other school in the country. The Wildcats are one of just a handful of schools without any seniors on the roster and are tied for the fewest amount of upperclassmen (juniors and seniors) with just two. It's worth noting that those upperclassmen are walk-ons.

Efficiency is the Name of the Game

National analysts pointed to the Wildcats' shooting as a perceived weakness heading into the 2017-18 season. As it turns out, it may be a strength. Through nine games, UK is shooting 50.6 percent from the floor, ranked 22nd in the country (as of games played through Dec. 10).

Kentucky's shooting numbers have been boosted by recent back-to-back 60-percent shooting performances vs. Fort Wayne and UIC. It's the first time a team in the John Calipari era shot 60 percent or better in back-to-back games. It was also the first time UK shot 60 percent or better in consecutive games since turning the trick against High Point and North Carolina in 2002.

Kentucky utilized a 60.0-percent clip against Fort Wayne and then shot 66.7 percent against UIC. Both of those numbers rank among the top 10 all-time under Calipari. The output against UIC was the second highest in the Calipari era, trailing only a 67.7-percent mark against LIU-Brooklyn during the 2012-13 season.

The Wildcats weren't able to make it three in a row vs. Harvard but still shot a respectable 46.4 percent. With a .534 clip vs. Monmouth, the Cats have shot 50 percent or better in three of their last four games and four of their last six.

Recruit and Reload

With everything the Wildcats lost last season to the professional ranks and graduation, UK reloaded with a historic recruiting class.

The Recruiting Services Consensus Index, which tallies major recruiting rankings and plugs them into a formula to calculate a consensus ranking, not only rated UK's 2017 class the best of the season – it measures this group as the best ever.

With 582 points in its recruiting calculations, this 2017 Kentucky group beat out another Wildcat class – the 2013 haul – to claim the title as the best recruiting class ever. That 2013 group had 557 points and consisted of Julius Randle, Andrew Harrison, Aaron Harrison, Dakari Johnson, James Young, Marcus Lee and Derek Willis. The RSCI rankings began in 1998.

The 2017 class consists of Kevin Knox (No. 10), Jarred Vanderbilt (No. 13), PJ Washington (No. 14), Nick Richards (No. 18), Quade Green (No. 23), Shai Gilgeous-Alexander (No. 30), Hamidou Diallo (No. 46) and Jemarl Baker (No. 72).

The RSCI includes individual player rankings from all of the major recruiting services, which this season featured Rivals, Scout, 247Sports and longtime recruiting analyst Van Coleman. The RSCI formula uses each of those services' rankings (only the top 100) players to assign a point value to each recruit. Using the point totals for all the five major services, it then adds the totals for all players in a class for the team's final score.

If all five RSCI sources had counted Diallo with the 2017 class, the Wildcats' score would have been closer to 630, according to the site.

UK has ranked No. 1 in the RSCI in seven of Calipari's nine classes at Kentucky.

Tall Order Facing These Cats

John Calipari has said before that you can teach shooting, defense and effort, among other things, but you can't teach height and you can't teach length. This group of Wildcats has both.

The average wingspan of this Kentucky team is just over 6-foot-9. Take out walk-ons Jonny David and Dillon Pulliam and the average wingspan of the scholarship players increases to more than 6-10.

Seven players on the roster have a wingspan of 7 feet or more, making this



CATS IN THE NBA

At the beginning of the 2017-18 season, 27 former Wildcats were on an opening-day roster, more than any other school in the country. The following listing is as of Dec. 9.

Name	Team
Bam Adebayo	Miami Heat
Eric Bledsoe	Milwaukee Bucks
Devin Booker	Phoenix Suns
Willie Cauley-Stein	Sacramento Kings
DeMarcus Cousins	New Orleans Pelicans
Anthony Davis	New Orleans Pelicans
De'Aaron Fox	Sacramento Kings
Andrew Harrison	Memphis Grizzlies
Dakari Johnson	Oklahoma City Thunder
Enes Kanter	New York Knicks
Michael Kidd-Gilchrist	Charlotte Hornets
Brandon Knight	Phoenix Suns
Skal Labissiere	Sacramento Kings
DeAndre Liggins	Milwaukee Bucks
Trey Lyles	Denver Nuggets
Jodie Meeks	Washington Wizards
Darius Miller	New Orleans Pelicans
Malik Monk	Charlotte Hornets
Jamal Murray	Denver Nuggets
Nerlens Noel	Dallas Mavericks
Patrick Patterson	Oklahoma City Thunder
Alex Poythress	Indiana Pacers
Julius Randle	Los Angeles Lakers
Rajon Rondo	Sacramento Kings
Karl-Anthony Towns	Minnesota Timberwolves
Tyler Ulis	Phoenix Suns
John Wall	Washington Wizards

Several former Wildcats are among the NBA league leaders in the major statistical categories. Stats are through Dec. 9. Former UK players are in BOLD.

Points Per Game

- 1. James Harden (Rockets) 32.3
- T4. DeMarcus Cousins (Pelicans) 26.3 9. Anthony Davis (Pelicans) - 24.9
- 10. Devin Booker (Suns) 24.3

Rebounds Per Game

- 1. Andre Drummond (Pistons) 15.3
- 3. DeMarcus Cousins (Pelicans) 12.6
- 5. Karl-Anthony Towns (Timberwolves) 11.6
- 8. Anthony Davis (Pelicans) 10.7 10. Enes Kanter (Knicks) 10.5

- Steals Per Game
 1. Paul George (Thunder) 2.48
- 19. DeMarcus Cousins (Pelicans) 1.62

Blocks Per Game

- 1. Myles Turner (Pacers) 2.47
- T6. Anthony Davis (Pelicans) 1.64
- 9. DeMarcus Cousins (Pelicans) 1.62 17. Karl-Anthony Towns (Timberwolves) - 1.31

Field-Goal Percentage

- 1. DeAndre Jordan (Clippers) .669
- 4. Enes Kanter (Knicks) .605
- 9. Anthony Davis (Pelicans) .567 12. Julius Randle (Lakers) .551
- 20. Karl-Anthony Towns (Timeberwolves) .526

- Free-Throw Percentage
 1. Marco Belinelli (Hawks) .942 T. Indico Bernelli (Tawks) - .942 6. Jamal Murray (Nuggets) - .924 77. Enes Kanter (Knicks) - .920 14. Jodie Meeks (Wizards) - .891

3-Point Field-Goal Percentage

- 1. Jayson Tatum (Celtics) .518
- T6. Darius Miller (Pelicans) .463

Double-Doubles

- T1. DeMarcus Cousins (Pelicans) 20
- T1. Karl-Anthony Towns (Timberwolves) 20
- 7. Anthony Davis (Pelicans) 15 T15. Enes Kanter (Knicks) 11

is a potentially devastating shot-blocking team.

Just in terms of pure height, the Wildcats average better than 6-6 in height. According to kenpom.com, UK's average playing height of 79.0 inches is the fourth tallest in the country. Syracuse, San Jose State, and Duke are the only teams taller than the Cats. The Orange lead the country at 79.8.

Savvy Shai Off to Historic Defensive Pace

For all of the mistakes the 2017-18 Kentucky Wildcats are making offensively with their turnover rate, freshman guard Shai Gilgeous-Alexander is attempting to offset those numbers with his stellar defensive play.

Gilgeous-Alexander is averaging 2.33 steals per game through UK's first nine games. Although very early, those numbers are within reach of Kentucky's best-ever individual season since steals became a statistic regularly kept in 1979.

Rajon Rondo's freshman campaign in 2004-05 ranks as Kentucky's top defensive display. Rondo averaged 2.6 steals a game and had 87 in 34 games. Under John Calipari, John Wall's 1.8 steals and 66 for the season are the most of any player.

Gilgeous-Alexander has 21 steals through nine games and has registered multiple steals in all but two games thus far. Comparatively, through nine games of Rondo's historic season he had 21 steals and five outings with multiple swipes. Rondo finished the season with at least one steal in every game he played.

Gilgeous-Alexander isn't a one-trick pony either. He's impacting the game in a number of ways as UK's sixth man. How does he measure up statistically with some of UK's best players off the bench over the last 30 years?

Deron Feldhaus has long been considered one of UK's best off the bench during the "Unforgettables" run, while Darius Miller, Kyle Wiltjer and Devin Booker were selected as UK's only winners of the SEC's Sixth Man of the Year during their respective seasons.

	MPG	PPG	RPG	SPG	BPG	APG	FG%
Gilgeous-Alexander (2017-18)	28.2	10.1	3.8	2.3	0.2	4.4	50.8
Deron Feldhaus (1991-92)	25.9	11.4	3.8	1.0	0.1	2.3	47.6
Darius Miller (2011-12)	26.1	9.9	2.8	0.8	0.3	2.1	47.4
Kyle Wiltjer (2012-13)	23.8	10.2	4.2	0.4	0.4	1.5	42.1
Devin Booker (2014-15)	21.5	10.0	2.0	0.4	0.1	1.1	47.0

Turnover Prone

A youthful team points towards a big learning curve. The area in which it most affects? Turnovers.

UK is averaging 15.6 turnovers a game and has committed 140 compared with 148 assists on the year. Only the 2009-10 team with Eric Bledsoe, DeMarcus Cousins and John Wall committed more through the first eight games of the season under John Calipari. That team turned it over 155 times in the first nine games.

Another number this team shares with that 2009-10 team that it would rather not: A five-game streak of 15 or more turnovers (Nov. 14-Nov. 26). It's the first time a Kentucky team turned it over 15 or more times in five straight games since doing it eight straight games midway through conference play in 2010. This current group of Wildcats snapped its turnover streak with just 10 miscues vs. Harvard, but then committed 19 in its next game vs. Monmouth.

The good news: that 2009-10 team turned out to be one of Calipari's best.

The Cal-Zone?

John Calipari isn't shy in voicing his aversion to zone defenses. The way he explains it, it doesn't hold players personally accountable like man-to-man defense does and it isn't the defense his players will have to play if they are fortunate enough to make it to the NBA

But, as Calipari conceded has conceded at times this season, he also has a responsibility to win, and the best way to do that with this team given its length may just be to use a zone from time to time.

According to Synergy Sports, UK has played zone defense on 14.4 percent of its defensive possessions this season, by far the most of the Calipari era at Kentucky. The 2013-14 team played zone 5.3 percent of the time, but no other Calipari team featured it more than 3.4 percent of the time.

The zone has already proven to be a game-changer in a couple of games.

In the season opener vs. Utah Valley, UK exclusively used a 2-3 zone during an 18-0 run that turned a 12-point deficit into a six-point UK lead it would never relinquish. After falling behind Fort Wayne midway through the first half, the Wildcats went back to the zone and got three straight defensive stops for a 6-0 run. UK used it later in the game and took control of the contest.

Calipari is still primarily a man-to-man defensive coach, but the success of the zone has given the Wildcats a change-of-pace defense it can go to at times.

"The issue becomes I have a responsibility to teach these kids how to play pick-and-roll defense, how to stay in front of people, man-to-man," Calipari said after the Utah Valley game. "I mean, from here on there is no more zone. I mean, they're going to have to learn. But I also have a responsibility to win, so I'll play as much as I have to, to win a game. ... Whatever this team

Measurables

1. Hamidou Diallo - 44.5"

2. PJ Washington - 43.0"

3. Jarred Vanderbilt - 39.5"

T4. Wenyen Gabriel - 37.5"

Maximum Vertical

Top Wing Span

- 1. Nick Richards 7'5'
- 2. PJ Washington 7'3"
- 3. Sacha Killeya-Jones 7'2"
- 4. Jarred Vanderbilt 7'1"
- T5. Hamido Diallo 7'0.25"
- T5. Kevin Knox 7'0.25'

Top Reach

- 1. Nick Richards 9'2.50"
- 2. Sacha Killeya-Jones 9'2"
- T3. Wenyen Gabriel 9'0"
- T3. Kevin Knox 9'0" T3. Jarred Vanderbilt - 9'0" T3. Tai Wynyard - 9'0"

No-Step Vertical 1. Hamidou Diallo - 36.0"

T4. Kevin Knox - 37.5"

- 2. PJ Washington 35.5"
- 3. Jarred Vanderbilt 34.0"
- 4. Wenyen Gabriel 32.5"
- 5. Nick Richards 32.0"

Top Hand Width

- 1. Sacha Killeya-Jones 11.0"
- 2. Nick Richards 10.5"
- 3. PJ Washington 10.25"
- T4. Jarred Vanderbilt 10.0"
- T4. Tai Wynyard -10.0"

3/4 Court Sprint

- 1. Hamidou Diallo 3.10
- 2. Kevin Knox 3.22
- 3. Jarred Vanderbilt 3.28
- 4. Shai Gilgeous-Alexander 3.29
- 5. Wenyen Gabriel 3.32



needs, I'm going to have to do."

Always Efficient

According to Ken Pomeroy's calculations on kenpom.com, UK's teams under John Calipari have consistently ranked among the most efficient teams in the country per possession.

Year	Offense (Rank)	Defense (Rank)	Overall
2018	113.7 (27)	92.3 (12)	14th
2017	119.1 (12)	91.4 (7)	4th
2016	120.4 (5)	98.0 (53)	6th
2015	119.3 (5)	86.5 (2)	1st
2014	117.6 (10)	96.9 (41)	11th
2013	108.8 (42)	99.1 (129)	42nd
2012	122.9 (2)	88.2 (9)	1st
2011	118.1 (7)	90.4 (15)	6th
2010	116.1 (15)	86.2 (6)	3rd

numbers through Dec. 10

Three is Better Than Two

Kentucky and UNLV went back and forth all season long last year for the claim of having the longest active streak of consecutive games with a made 3-pointer. Fittingly, both schools reached a historic milestone -- 1,000 straight games -- within a few hours of each other.

UK just beat out the Runnin' Rebels by mere hours, becoming the first school ever to hit a 3-pointer in 1,000 straight games with a trey at Alabama on Feb. 11, 2017. Malik Monk, UK's leader in 3-point field goals last season, got the Wildcats to 1,000 straight games with a 3-pointer from the right wing with 15:26 to go in the first half. UNLV would match it later in the day.

Kentucky passed UNLV for the nation's longest active streak of consecutive games with a made 3-pointer in its final game of 2015-16. UK has now knocked down at least one 3-pointer in 1,022 consecutive games. UNLV has hit one in 1,016 straight, through games on Dec. 9.

The Cats' last game without a made 3-pointer came against Seton Hall on Nov. 26, 1988 a "three-point" loss in the Great Alaska Shootout. The streak began on Nov. 28, 1998, in an 89-71 win vs. California.

The Wildcats' record during the 1,022-game streak is 791-231.

Knowing When to Shoot the 3 is Important, Too

Kentucky is currently taking the fewest number of 3-point shots in the John Calipari era but is shooting it at one of the most efficent rates in Calipari's nine seaons.

As of games played on Dec. 10, Kentucky is attempting a 3-point shot on just 22.4 percent of its total field-goal attempts, far and away the lowest of the Calipari era. As a matter of fact, that's the lowest percentage in the country, according to KenPom.com.

On the flipside, when the Wildcats do hoist one from behind the arc, they're doing an okay job making them at a 34.7-percent rate. Kentucky's 2-point scoring production of 62.5 percent is also the third-highest mark in the country, according to KenPom.com.

UK's program record low for percentage of 3-point attempts is 13.7 percent in 1987-88, just the second year of existence for the 3-point shot. Only one other team (1988-89) had a rate less than 20 percent at 16.9 percent.

Kentucky's current rate is the lowest since Kentucky attempted a 3-pointer on 27.2 percent of its attempts during the 1995-96 season. That same team holds the program record for the best 3-point field-goal percent with a 39.7 rate.

Here's a look at UK's percentages of 3-point attempts and 3-point field-goal percentages in the Calipari era:

Year	Pct. of FG Attempts that were 3-pointers	3-Point FG Pct.
2009-10:	.313	.331 (lowest)
2010-11:	.324 (highest)	.397 (highest)
2011-12:	.265	.378
2012-13:	.293	.346
2013-14:	.276	.332
2014-15:	.271	.349
2015-16:	.310	.366
2016-17:	.316	.353
2017-18:	.224 (lowest)	.347

Charity Stripe Success

After a 3-for-15 performance at the free-throw line in a win over Troy, fans and pundits alike began pointing towards free throws as a potential weakness for this edition of the Kentucky Wildcats. How have the Wildcats responded?

UK is averaging 19.6 makes a game on 27.4 attempts per outing and shooting at a 71.5-percent clip over the last five games. The Wildcats have made at least 15 shots from the charity stripe in each of those victories, and their attempts have increased in every game. Furthermore, the team has not turned in a percent lower than 62.5 percent during that span.

For the season, Kentucky is scoring 19.6 percent of its points from the free-throw line. Over the last five games, that number has increased to 22.5 percent.

In a nine-point win over Harvard, UK was 25 of 30 (.833) at the line. Against Monmouth, Kentucky turned in a 24-of-32 performance (.750) with PJ Washington going 9 for 9 en route to a career-high performance with 20 points.

The 2014-15 team's .726 free-throw percentage is the best of the John Calipari era. This Kentucky team (68.1 percent for the season) has some work to do, but if the last five games are any indication progress is being made.

	П													Op	pone	nt Ra	nk											
entucky (RK)	1	2	3	4	5	6	7	8	9	10	11	12	13	14	15	16	17	18	19	20	21	22	23	24	25	RV	NR	TOTA
	-	0-1	0-1	1-0	2-0	2-0	-	2-0	1-0	-	0-1	-	-	-	-	2-0	1-0	1-0	-	1-0	3-0	1-0	-	-	-	6-2	46-2	69-7
	-	-	-	-	1-0	0-1	-	-	-	-	-	1-0	1-0	-	1-0	-	1-0	-	0-1	-	-	-	-	-	-	4-0	22-0	31-2
	-	-	-	-	-	-	-	-	0-1	-	-	1-0	-	-	-	-	-	-	-	0-1	-	-	-	-	-	1-0	17-0	19-2
	-	0-1	-	1-0	-	-	-	-	-	-	-	-	-	1-0	-	-	-	-	-	-	-	-	-	-	1-0	1-0	6-2	10-3
	-	-	-	-	-	-	-	-	-	1-0	-	-	-	-	-	-	-	-	-	-	-	-	-	1-0	-	-	8-0	10-0
	-	-	-	-	0-1	-	1-0	1-0	-	0-1	-	-	-	-	-	-	-	-	1-0	-	-	-	-	-	-	1-0	6-0	10-2
	-	-	-	0-1	-	-	-	-	-	-	-	-	-	-	-	-	-	-	-	-	-	-	-	-	-	-	2-0	2-1
	-	-	-	-	-	-	-	-	-	-	-	-	1-0	-	-	-	-	-	-	-	-	-	-	0-1	-	1-3	11-0	13-4
	-	-	-	-	-	-	-	-	-	-	-	-	-	-	-	-	-	-	-	-	-	-	-	-	-	-	3-1	3-1
0	-	-	-	-	-	-	-	-	-	-	-	-	-	0-1	-	-	-	-	-	-	-	-	-	-	-	0-3	4-1	4-5
1	1-0	-	-	-	-	-	1-0	-	0-1	-	-	-	1-0	-	-	-	-	0-1	-	-	-	2-0	-	-	-	-	6-1	11-3
2	-	-	-	-	-	-	-	-	-	-	-	-	-	-	-	1-0	-	-	-	-	-	-	-	-	-	1-0	1-1	3-1
3	-	-	-	-	-	-	-	-	-	-	-	-	-	-	-	-	-	-	-	-	-	-	-	-	-	-	6-1	6-1
4	-	-	0-1	-	-	-	-	-	-	-	-	-	-	-	-	-	-	-	-	-	-	-	-	-	-	1-1	7-1	8-3
5	-	-	-	-	-	-	-	-	-	-	-	1-0	-	-	-	-	-	-	-	-	-	-	-	-	-	1-0	3-0	5-0
6	-	-	-	-	-	-	-	-	-	-	-	-	-	-	-	-	1-0	-	-	-	-	-	-	-	-	-	3-1	4-1
7	-	-	-	-	-	-	-	-	-	-	-	-	-	-	-	-	-	-	-	-	-	-	1-0	-	-	-	2-2	3-2
8	-	-	-	1.0	-	-	-	-	-	-	-	-	-	-	-	-	-	-	-	-	-	-	0-1	-	-	1-0	4-0	5-1
9 0	-	-	-	1-0 0-1	-	-	-	-	-	-	-	-	-	-	-	-	-	-	-	-	- 1-0	-	-	-	-	-	1-0 3-1	2-0 4-2
0 1	-	-	-	0-1	-	-	-	-	-	-	-	-	-	-	-	-	-	-	-	-	1-0	-	-	-	-	-	3-1	4-2
2	-	-	-	-	-	-	-	-	-	-	-	-	1-0	-	-	-	-	-	-	-	-	-	-	-	-	1-0	- 5-1	- 7-1
3	_	_	-	_	_	_	_	_	_	-	-	-	1-0	_	-	-	-	-	_	_	-	_	_	-	_	1-0	2-0	2-0
4	_	_	-	_	_	_	_	_	_	_	-	-	-	_	-	-	_	-	_	_	-	_	_	-	_	_	2-0	2-0
* 5	0-1	_	-	-	_	-	0-1	-	_	-	-	-	-	-	-	-	-	-	-	_	-	-	_	-	-	-	1-1	1-3
V	0-1	1-0	-	_	1-0	_	1-0	_	_	-	_	1-0	-	_	-	_	-	0-1	_	_	-	_	_	-	_	_	3-0	7-2
v R	-	-	-	0-1	1-0	_		_	_	-	1-0	1.0	-	_	-	1-0	-	0-1	_	_	-	_	_	_	_	_	J-0	2-1
11		_		0-1					_		1-0					1-0							_				Total	241-4
OTAL	1_2	1_2	0-2	2_2	1_1	2_1	2_1	3-0	1_2	1_1	1_1	4-0	4.0	1 1	1.0	4.0	2 0	1 2	1 1	1 1	4.0	2.0	1 1	1 1	1.0			50-23

Cats Deliver the Knockout Punch

UK is 222-4 (.982) in the John Calipari era when leading by at least 10 points at any time in the contest. Two of those four losses (a 21-point lead at Tennessee and a 12-point lead at Auburn) came during the 2015-16 campaign. Two other losses came during the 2012-13 season when UK gave up an 11-point first-half lead and lost 59-55 at Alabama and vs. Kansas in 2016-17 when the Wildcats failed to capitalize on a 12-point first-half lead. The loss to Kansas was the first and only to a nonconference opponent when leading by 10 or more in the Calibari era.

Perhaps most impressive of all is that 72.7 percent of games Calipari has coached in at Kentucky have produced 10-point leads at some point during the game for UK. The Wildcats have led by 10 points or more in a whopping 86.4 percent of Calipari's 257 career wins at Kentucky.

Big-Game Cal, Cats

John Calipari's teams aren't just good against the best teams in the country, they're great. Not only does Kentucky have a 50-23 record (.685) vs. Associated Press Top 25 teams, UK is 5-3 when both teams are ranked in the AP top five under Calipari.

All-time, Calipari is 11-7 when both teams are ranked in the AP top five. When both teams are ranked in the AP Top 25, Calipari's all-time record is 75-47, including a 44-19 mark at Kentucky. When both are ranked in the top 10 he has a 24-15 record, including 13-8 at UK.

Taking Care of Business

Kentucky's 50-23 record vs. opponents ranked in the Associated Press Top 25 in John Calipari's tenure is impressive, but the Wildcats' ability to beat all-comers can't be overlooked. Under Calipari, UK is 207-31 vs. unranked competition, an .870 winning percentage.

The Wildcats' loss to Tennessee during the 2016-17 season was its first since falling at unranked Vanderbilt on Feb. 27, 2016.

Bounce Back

The Wildcats don't lose very often during the John Calipari era, but when they do, they almost always bounce back.

UK is 39-8 under Calipari following a loss. Kentucky's back-to-back losses to Kansas and Tennessee in 2016-17 were its first since also losing back-to-back games at Kansas and at Tennessee in 2015-16.

The Wildcats have only lost back-to-back games eight times during the Calipari era and they've never lost three in a row with Calipari on the sidelines -- including avoiding a three-game skid despite trailing by 14 to Georgia in the first half on Jan. 31, 2017. The last time UK lost three games in a row was in February 2009 when the Wildcats dropped four straight games to end the regular season.

Hold Them to 55

Defense has always been a recipe for success for the Wildcats under John Calipari. The special ingredient: 55 points. UK is a perfect 63-0 under Calipari when holding the opponent to 55 points or fewer. The Wildcats are 149-5 under Calipari when limiting the opponent to 63 points or less.

Keep a Watchful Eye on the Cats

Stocked full of some of the nation's top talent, a handful of Wildcats are on a number of national preseason watch lists:

- Hamidou Diallo Naismith Trophy, Oscar Robertson Trophy, John R. Wooden Award, Jerry West Award
- Kevin Knox Naismith Trophy, Oscar Robertson Trophy, John R. Wooden Award, Julius Erving Award
- Nick Richards Kareem Abdul-Jabbar Award
- PJ Washington Karl Malone Award

Kentucky Picked to Win 49th SEC Title

The Kentucky men's basketball program finds itself in familiar territory under the direction of ninth-year head coach John Calipari. A select panel of media voted the Wildcats to once again win the Southeastern Conference championship. Should Kentucky achieve that standard, it would mark the sixth regular-season title under Calipari and the program's 49th overall.

It's the 13th time since the 1998-99 season the Wildcats are the overall preseason favorite. UK was picked to win the title a season ago and did not disappoint. Calipari has directed his teams to regular-season SEC crowns in 2010, 2012, 2015, 2016 and 2017.

Each school selected media members that cover their team and additional media from across the nation were selected by the conference office to comprise the voting panel. Points were compiled on a 14-13-12-11-10-9-8-7-6-5-4-3-2-1 basis. Each media member also voted for two All-SEC teams.

UK Starts Season in Top Five

Despite losing nearly 93 percent of its scoring and almost 77 percent of its rebounding from a season ago, Kentucky began the season in the top five of both major polls. The Wildcats were No. 4 in the USA Today Coaches Poll and No. 5 in the Associated Press Top 25 to start the year.

It's the ninth consecutive season under head coach John Calipari that Kentucky began the season ranked among the top 25 teams in the country in both polls. As a matter of fact, the Wildcats have been ranked in the preseason top five in both polls in eight of Calipari's nine seasons, including seven straight.

Seven Kentucky opponents entered the 2017-18 season ranked in one or both of the polls, including three preseason top-10 opponents in Kansas (Nov. 14), Florida (Jan. 20, March 3) and West Virginia (Jan. 27). UK will also face preseason nationally ranked Louisville (Dec. 29), UCLA (Dec. 23), Alabama (Feb. 17) and Texas A&M (Jan. 9, Feb. 10).

Another Demanding Schedule

Kentucky's young team will be put to the test early and often with another formidable schedule

Twelve of UK's 13 nonconference opponents in the upcoming season made a postseason tournament in 2017, including eight who made the NCAA Tournament. Three of those advanced to the Sweet 16 or better.

Five nonconference teams finished the 2016-17 season with an RPI in the top 50 and four ended the season in both the Associated Press Top 25 and USA Today Coaches Poll. All told, Kentucky's 2017-18 nonconference opponents combined for a record of 314-134 in 2016-17, a .701 winning percentage.

Kentucky's nonconference schedule will see the Wildcats play in premier venues such as the United Center in Chicago (vs. Kansas) and Madison Square Garden in New York (vs. Monmouth), take them to a Big Blue Nation favorite in New Orleans (vs. UCLA), and feature a difficult trip to Morgantown, West Virginia, to play the West Virginia Mountaineers.

And that doesn't even include an arduous league schedule in what is expected to be a much-improved Southeastern Conference.

A quarter of ESPN's top-100 recruits in the 2017 class signed to play in the SEC. The league is coming off a season in which its teams combined to go 11-5 in the NCAA Tournament and had three teams advance to the Elite Eight.

Seven UK opponents entered the 2017-18 season ranked in one or both of the major polls, including three top-10 opponents.

Two Wildcats Selected to Preseason All-SEC Teams

Two players were selected to the preseason All-SEC squads. Freshman Hamidou Diallo was picked to the first team by the league's media and the second team by the coaches, while classmate Kevin Knox was tabbed to the second team by the media and the first team by the head coaches.

Conference play opens Dec. 30 and the 2018 SEC Tournament is set to begin March 7 at the Scottrade Center in St. Louis.

Wildcats Banged Up

It felt like the Wildcats dealt with a season's worth of injuries before the regular season even began. Three Wildcats -- Jarred Vanderbilt, Jemarl Baker and Tai Wynyard -- all dealt with various ailments before the first regular-season game.

It was announced at the end of September that Vanderbilt would be out until at least January after suffering an injury to his left foot.

After consulting with his family and medical personnel, Vanderbilt decided to delay surgery and re-evaluate his injury. He's currently undergoing individual workouts but no timetable has been set for his return.

Baker underwent left knee surgery on Oct. 27 and is expected to miss three months.

Wynyard missed UK's first exhibition game vs. Thomas More College with a facial injury and dealt with a back and a hamstring issue prior to that. He's now at 100 percent.

A Winning Institution

Both the UK men's and women's basketball teams posted an eighth straight 20-win season in 2016-17. Kentucky is one of just three institutions (Duke and BYU) in the NCAA that have seen both their men's and women's basketball programs tally 20 or more wins in each of the last eight seasons.

S-E-C! S-E-C! S-E-C!

Kentucky has the unquestionable reputation as the league's gold standard. Since the SEC's inception in 1932-33, the Wildcats have been the most dominant team in the league, recording a 972-270 mark (.783) in regular-season conference play. Only two other teams have won more than 700 regular-season SEC games (Alabama, Tennessee), and no other team has a better winning percentage.

- UK has averaged 11.6 wins and only 3.2 losses per season in 84 seasons in the SEC
- Kentucky has won 48 SEC titles and 30 SEC Tournament championships
- The Wildcats have won 15 of the last 25 SEC Tournament titles
- UK has won at least a share of five of the last eight SEC regular-season championships under head coach John Calipari
- Kentucky has played in the championship game of the SEC Tournament in seven of Calipari's eight seasons following its 2017 title
- \bullet The SEC was 11-5 in NCAA Tournament games in 2017 with three teams in the Elite Eight
- Nine SEC schools have recruiting classes that ranked in the top 40 of ESPN's 2017 national rankings. A quarter of all ESPN's top 100 players signed with SEC schools
- Four SEC teams are ranked in the Associated Press Top 25, two are in the top 10 and





Points	Per Poss	ession
Game	Off. PPP	Def. PPP
UTAH VALLEY	1.03	0.89
VERMONT	1.09	1.03
vs. Kansas	0.87	0.93
ETSU	1.07	0.84
TROY	0.99	0.87
FORT WAYNE	1.23	0.96
UIC	1.32	0.90
HARVARD	1.08	0.96
vs. Monmouth	1.19	0.97
VIRGINIA TECH		
vs. UCLA		
LOUISVILLE		
GEORGIA		
at LSU		
at Tennessee		
TEXAS A&M		
at Vanderbilt		
at South Carolina		
FLORIDA		
MISSISSIPPI STATE		
at West Virginia		
VANDERBILT		
at Missouri		
TENNESSEE		
at Texas A&M		
at Auburn		
ALABAMA		
at Arkansas		
MISSOURI		
OLE MISS		
at Florida		

Overall

Kentucky offensive high - 1.32 vs. UIC
Kentucky offensive low - 0.87 vs. Kansas
Kentucky SEC offensive high Kentucky SEC offensive low Kentucky postseason high Kentucky postseason low -

Opponent offensive high - 1.03 vs. VERMONT
Opponent offensive low - 0.84 vs. ETSU
Opponent SEC offensive high Opponent SEC offensive low Opponent postseason high Opponent postseason low -

three are receiving votes, a testament to the league's strength this season

• An NCAA-best five SEC teams rank in the top 25 of the Dec. 11 NCAA RPI and 11 teams ranks in the top 100

International Cats

The Wildcats were well represented in international basketball this summer.

Hamidou Diallo, PJ Washington, Tai Wynyard and John Calipari all were part of the 2017 FIBA World Cup in Cairo. Sacha Killeya-Jones and Brad Calipari also traveled abroad this summer to play basketball.

Diallo and Washington, coached by John Calipari, captured a bronze medal for Team USA, while Wynyard was the star for the New Zealand Junior Tall Blacks.

Washington led Team USA in scoring at 12.9 points per game and added 5.1 rebounds and 2.2 assists. Diallo contributed 10.9 points, 3.9 rebounds, 2.3 assists and 1.1 steals per game. Wynyard led the Junior Tall Blacks in scoring at 14.3 points per game and rebounding with 9.3 boards per outing.

Kevin Knox made the final 16 cuts for Team USA before the roster was trimmed to 12, but he pulled his name from contention after suffering a minor hamstring injury. Shai Gilgeous-Alexander declined an invite to join the Canadian national team for its training camp.

Meanwhile, Killeya-Jones attended Great Britain's national training camp in August to compete for a spot on Great Britain's FIBA EuroBasket 2017 team, while Brad Calipari went on an international basketball trip with Global Sports Academy to Croatia. He averaged 14.3 points, 6.5 assists and 3.3 rebounds in four games.

Best in the Bluegrass

Kentucky has been dominant against teams in the state under John Calipari. UK is 15-2 against in-state foes with Calipari at the helm.

The mark also includes an 8-2 mark vs. Louisville. Two of the victories over the Cardinals came in postseason play. UK had its four-game winning streak snapped last season, but has won all four meetings played in Rupp Arena. Louisville's two wins have come by a combined six points.

Here's a list of the meetings between the state's two premier programs since Cal took over at UK:

- Jan. 2, 2010 UK won 71-62 at Rupp Arena
- Dec. 31, 2010 UK won 78-63 at KFC YUM! Center
- Dec. 31, 2011 UK won 69-62 at Rupp Arena
- March 31, 2012 UK won 69-61 at the Superdome (NCAA Final Four in New Orleans)
- Dec. 29, 2012 Louisville won 80-77 at KFC YUM! Center
- Dec. 28, 2013 UK won 73-66 at Rupp Arena
- March 28, 2014 UK won 74-69 at Lucas Oil Stadium (NCAA Sweet 16 in Indianapolis)
- Dec. 27, 2014 UK won 58-50 at KFC YUM! Center
- Dec. 26, 2015 UK won 75-73 at Rupp Arena
- Dec. 21, 2016 Louisville won 73-70 at KFC YUM! Center

Calipari Inks Three for 2018 During Fall Signing Period

In what's become somewhat of a fall tradition in college basketball and a celebration of riches in the Big Blue Nation, the Kentucky men's basketball team has begun building one of the strongest recruiting classes in the country, signing three of the nation's top players during the early fall signing period. Highly rated prospects Tyler Herro, Keldon Johnson and Immanuel Quickley have all inked national letters of intent with UK.

All three players are consensus four- or five-star prospects and all are ranked in the top 50 by the major national recruiting services. Although it's still early in the recruiting process with a number of dominoes still to fall, national analysts once again believe UK's class will be one of the top hauls for 2018.

In every season in the John Calipari era, the Wildcats have signed a top-three recruiting class according to the Recruiting Services Consensus Index, which tallies major recruiting rankings and plugs them into a formula to calculate a consensus ranking.

- Tyler Herro At 6-foot-5, Herro has length, and now listed at 195 pounds by 247Sports, he's quickly adding muscle to his frame. The shooting guard out of Whitnall High School in Greenfield, Wisconsin, averaged 23.9 points and shot 39 percent from 3-point range in his junior season in high school. The top-ranked player out of Wisconsin, Herro is considered one of the top shooting guards in the 2018 class. A consensus four-star recruit, Herro is ranked as high as No. 27 in ESPN's rankings, No. 38 by Rivals and No. 40 by 247Sports. Herro was one of 54 players selected for the USA Basketball Junior National Team minicamp in October. He also averaged 14.8 points, 5.9 rebounds and 3.1 assists per game on the Nike circuit this past summer, shooting 36 percent from 3-point range
- Keldon Johnson A 6-6 shooting guard out of Oak Hill Academy in Mouth of Wilson, Virginia, Johnson is a consensus fivestar player and one of the best in the class of 2018. A native of South Hill, Virginia, he previously played for Huntington Prep in Huntington, West Virginia, before transferring to Oak Hill for the 2017-18 season. Johnson is ranked as high as the No. 7 overall prospect by ESPN, including third at his position. 247Sports ranks him as the nation's No. 11 overall player, while Rivias has him at No. 18. He led his Boo Williams (Va.) AAU team to the semifinals of the Peach Jam after averaging 20.7 points, 8.5 rebounds and 3.1 assists during the Nike regular season. Johnson took home MVP honors at the NBPA Top 100 Camp in June. Like Herro, Johnson was one of 54 players selected for the USA Basketball Junior National Team minicamp in October
- Immanuel Quickley A 6-4 guard out of the John Carroll School in Bel Air, Maryland, Quickley is a consensus five-star prospect. Considered a consensus top-three player at his position, he's ranked as high as No. 10 by Rivals, No. 12 by ESPN and No. 13 by 247Sports. In his junior season at John Carroll, Quickley averaged 23.7 points and 7.2 assists. He scored 30 or more in five games, 20 or more in 14 games and finished with eight double-doubles. He also averaged 25.7 points, 4.7 rebounds and shot 42.1 percent from 3-point range in the Adidas Summer Championships in July. Quickley was a member of the 2017 USA Men's U19 World Cup Team that competed in Cairo. Playing under Calipari, Quickley averaged 6.7 points and 2.4 assists in 18.3 minutes per game. He was named the Baltimore Sun Metro Player of the Year in 2016

UK Tops Nation with 27 Players on NBA Opening-Day Rosters

Kentucky's unprecedented success with helping players reach the NBA has surpassed a new level of extreme. At the start of the 2017-18 NBA season, a whopping 27 players on NBA opening-day rosters played and finished their college basketball careers at the University of Kentucky, the nation's most prolific NBA player-producing program in the country. UK's 27 players are once again far and away the most of any college basketball program. Duke was second with 20 former players and North Carolina and Kansas each have 16 on opening-day rosters.

Of the 489 players in the NBA to start the 2017-18 season, more than 5.5 percent played and finished their college basketball



careers at UK. Seven NBA teams feature multiple Wildcats.

All told, UK's 27 players are represented on 15 of the league's 30 teams. Of the 27 Wildcats on an opening-day NBA roster, head coach John Calipari has coached 25 of them. With Tyreke Evans (Memphis Grizzlies) and Derrick Rose (Cleveland Cavaliers), who played for Calipari at Memphis, Calipari has coached 27 players on 2017-18 opening-day rosters, the most of any coach.

The Wildcats also have a handful of players on the doorstep of the league in the NBA G-League, including Aaron Harrison, Mychal Mulder, Marquis Teague, Derek Willis and James Young, and several others playing professionally internationally.

Kentucky has experienced unprecedented success at putting players in the NBA under Calipari. In the eight seasons of the Calipari era, 31 players have been selected in the NBA Draft, more than any other school. Included in the recent run are 24 first-round picks, three No. 1 overall selections (Anthony Davis, Karl-Anthony Towns and John Wall), seven top-five picks and 17 lottery selections.

Using figures compiled by basketball-reference.com and spotrac.com, Calipari-coached players only (which includes Rose and Evans but not Jodie Meeks or Rajon Rondo) have amassed nearly \$1.5 billion in career NBA contracts (\$1.455 billion). In the eight seasons Calipari has been the head coach at Kentucky, his players have totaled more than \$1.09 billion in NBA contracts.

In just the 2017-18 season alone, UK players are slated to make more than \$178 million. Calipari-coached players only (which includes Rose and Evans but not Meeks or Rondo) will make more than \$177 million.

UK's growing NBA contingent is already off to a fast start to the 2017-18 season:

- According to Basketball Reference, Davis is the only player since 1983-84 to post 95plus points and 50-plus rebounds in the first three games of a season
- DeMarcus Cousins returned to Sacramento, his former team, for the first time by recording 41 points, 23 rebounds and six assists. It is the first time a player scored at least 40 points, grabbed at least 20 rebounds and dished out at least five assists since Chris Webber did it on Jan. 5, 2001. According to NBA.com/stats, he is the first player with at least 40 points, at least 20 rebounds and at least six assists on 50-percent shooting since Bob McAdoo did it on Jan. 15, 1976
- Malik Monk became the first Charlotte rookie to score 25 or more points in a game since Michael Kidd-Gilchrist in December of 2012 when he netted 25 on Nov. 1
- In November, Devin Booker became the fourth-youngest player in league history to reach 3,000 points behind LeBron James, Kevin Durant and Carmelo Anthony
- Towns recorded his 122th double-double of his career in his 175th career game. According to the Timberwolves public relations staff, in the past 35 years, only Shaquille O'Neal, Tim Duncan and David Robinson have recorded more double-doubles in their first 175 games
- In mid-November, Booker joined Charlie Scott as the only two players in franchise history to have at least five 30-point performances through the season's first 14 games
- On Nov. 21, Davis recorded his 16th 35-point, 15-rebound game. According to Basketball Reference, the only other player since 1983 who recorded more than 10 before turning 25 was Shaquille O'Neal, who had 27. As of Dec. 6, Davis and Cousins had more combined 35-point, 15-rebound games than the rest of the league combined since 2012-13
- Young, playing in the NBA G-League, recorded back-to-back 40-point games in mid-November
- With 29 points on Nov. 22, Davis passed Chris Paul to become the Pelicans' second all-time leading scorer. He's behind only David West
- Cousins (Oct. 30), Towns (Nov. 20) and Davis (Nov. 27) have all earned NBA Player of the Week honors
- Cousins became the first player this season to record 500 points and 250 rebounds
- On Nov. 28, Towns recorded his 27th career game with at least 20 points and 15 rebounds. According to ESPN Stats & Info, only Davis has more since entering the league in 2015-16
- Booker scored 46 points in a win over The Philadelphia 76ers on Dec. 4 for his 10th 30-point game of the season. Only LeBron James reached 10 30-point games faster than

Booker in 2017-18

- Cousins recorded 40 points and 22 rebounds on Dec. 6 vs. Denver. According to NBA. com/stats, he's the first player with multiple 40-point, 20-rebound games in a season since Patrick Ewing had two such games in 1989-90. Add in his four blocks that game and he became the first player to record 40 points, 20 rebounds and four blocks in a game since Hakeem Olajuwon in March 1989
- With Rondo's triple-double on Dec. 11, Rondo and Cousins marked the first time in Pelicans franchise history teammates posted triple-doubles in the same season

Success Rate

The Wildcats received an NCAA award in the spring of 2017 for placing in the top 10 percent of all men's basketball teams in the country in the NCAA's annual Academic Progress Rate. UK scored a perfect 1.000.

It's the third straight year the men's basketball team received the award and the fourth time since 2009.

The APR provides a real-time look at a team's academic success by the progress of each student-athlete on scholarship. The APR measures academic eligibility, retention and graduation. The scores are a four-year composite, covering the 2012-13 through 2015-16 school years.

Every Division I sports team across the nation calculates its APR each academic year, similar to a report card. Scholarship student-athletes each semester earn one point for remaining eligible and one point for staying in school or graduating.

UK has received a perfect 1,000 mark in each of the last four single-year APR rates. The NCAA cut score to compete in the 2016-17 postseason is a 930 four-year APR. Teams scoring below 930 can face consequences intended to direct additional focus on academics. Those penalties can include practice restrictions and playing-season reductions.

Wall Inducted into UK Athletics Hall of Fame

John Wall was inducted into the UK Athletics Hall of Fame as a member of the 2017 class in September

Wall was the first national player of the year in program history as winner of the Adolph Rupp Trophy. He was named 2010 USBWA National Freshman of the Year, a Consensus First Team All-American, 2010 SEC Player of the Year by Associated Press and SEC Coaches, SEC Freshman of the Year by the AP, First Team All-SEC and SEC Tournament MVP.

Wall led UK to a No. 1 national ranking, SEC regular-season championship and the SEC Tournament championship. He set the single-season assists record with 241 assists (broken in 2016 by Tyler Ulis) and averaged 16.6 points and 6.5 assists. He was the first No. 1 overall NBA Draft pick in UK history. A four-time NBA All-Star through his first seven seasons, he has averaged double-figure scoring every season. Wall was tabbed to the All-NBA Third Team in 2017. He is the Washington franchise career leader in assists and steals.

2017-18 Lineup Comparison

A breakdown of Kentucky's most used lineups, including a breakdown of each lineup's +/- statistics:

Most Frequent Lineups	Total Minutes	Points For	Points Against	+/-	+/- per 40 min.
Diallo, Richards, Knox, Washington, Green	45:22	112	81	+31	+27.64
Diallo, Richards, Knox, Gilgeous-Alexander, Washington	23:19	53	38	+15	+25.73
Knox, Gilgeous-Alexander, Gabriel, Green, Killeya-Jones	21:34	26	41	-15	-27.82
Diallo, Knox, Gilgeous-Alexander, Washington, Killeya-Jones	20:06	35	32	+3	+5.97
Richards, Knox, Gilgeous-Alexander, Washington, Green	19:56	35	34	+1	+2.01
Diallo, Richards, Knox, Gilgeous-Alexander, Gabriel	19:54	42	23	+19	+38.19
Diallo, Knox, Gilgeous-Alexander, Gabriel, Killeya-Jones	18:49	45	21	+24	+51.02
Diallo, Knox, Washington, Green, Killeya-Jones	15:34	40	13	+27	+69.38
Knox, Gilgeous-Alexander, Washington, Green, Killeya-Jones	12:52	36	24	+12	+37.31
Diallo, Richards, Knox, Gabriel, Green	11:56	32	26	+6	+20.11



KENTUCKY BY THE NUMBERS

Date	Opponent	Result	Points	Rebounds	Blocks	Steals	Assists
N.10	[-/-] UTAH VALLEY	W, 73-63	Diallo - 18^	Gabriel - 13 [^]	Two with 3	Two with 4^	Two with 4
N.12	[-/-] VERMONT	W, 73-69	Washington - 17^	Washington - 10 [^]	Four with 1 [^]	GAlexander - 2^	Green - 4
N.14	[4/3] Kansas²	L, 65-61	Knox - 20^	Two with 9 [^]	Washington - 4 [^]	GAlexander - 3^	Diallo - 4
N.17	[-/-] ETSU ³	W, 78-61	Green - 21^	Knox - 10^	Killeya-Jones - 3^	Two with 2	GAlexander - 6^
N.20	[-/-] TROY ³	W, 70-62	Knox - 17^	Diallo - 10^	Gabriel - 2	Three with 1 [^]	Washington - 4^
N.22	[-/-] FORT WAYNE ³	W, 86-67	Richards - 25^	Richards - 15^	Richards - 2^	GAlexander - 4^	Green - 5
N.26	[-/-] UIC⁴	W, 107-73	Knox - 25^	Green - 6	Richards - 3^	GAlexander - 2^	GAlexander - 6^
D.2	[-/-] HARVARD	W, 79-70	Knox - 20	Two with - 7^	Richards - 3^	Gabriel - 3^	Green - 5^
D.9	[-/-] Monmouth ⁴	W, 93-76	Diallo - 23^	Richards - 8^	Washington - 4 [^]	Two with 2	GAlexander - 9^
D.16	[-/-] VIRGINIA TECH						
D.23	[-/-] UCLA ⁵						
D.29	[-/-] LOUISVILLE						
D.31	[-/-] GEORGIA*						
J.3	[-/-] at LSU*						
J.6	[-/-] at Tennessee*						
J.9	[-/-] TEXAS A&M*						
J.13	[-/-] at Vanderbilt*						
J.16	[-/-] at South Carolina*						
J.20	[-/-] FLORIDA*						
J.23	[-/-] MISSISSIPPI STATE*						
J.27	[-/-] at West Virginia ⁶						
J.30	[-/-] VANDERBILT*						
F.3	[-/-] at Missouri*						
F.6	[-/-] TENNESSEE*						
F.10	[-/-] at Texas A&M*						
F.14	[-/-] at Auburn*						
F.17	[-/-] ALABAMA*						
F.20	[-/-] at Arkansas*						
F.24	[-/-] MISSOURI*						
F.28	[-/-] OLE MISS*						
M.3	[-/-] at Florida*						
All gam	es in BOLD CAPS ; Exhibition games in <i>ito</i>	alics; *SEC	Times Led	Times Led	Times Led	Times Led	Times Led
game; ^	game leader						
	cucky Cares Classic (Rupp Arena)		Knox - 4	Richards - 4	Richards - 4	GAlexander - 7	GAlexander - 4
	npions Classic (United Center Chicago ph Rupp Classic (Rupp Arena))	Diallo - 2 Green - 1	Knox - 2 Diallo - 1	Gabriel - 3 Washington - 3	Diallo - 2 Knox - 2	Green - 3 Diallo - 1
	Sports Classic (Madison Square Garden	l New York)	Richards - 1	Gabriel - 1	Diallo - 1	Gabriel - 1	Knox - 1
	Sports Classic (Smoothie King Center N	. ,	Washington - 1	Green - 1	GAlexander - 1	Killeya-Jones - 1	Washington - 1
0	12/SEC Challenge (WVU Coliseum Mor	gantown,		Killeya-Jones - 1	Killeya-Jones - 1	Wynyard - 1	
W.Va.)				Washington - 1			l

	Wins vs. Losses											
Result	FG%	Opp. FG%	3-Pt. FG%	Opp 3-Pt. FG%	FT%	RPG	APG	TOPG	BPG	SPG	PPG	Opp PPG
Wins	.516	.384	.362	.304	.682	41.1	16.8	15.3	6.1	6.4	82.4	67.6
Losses	.418	.353	.231	.286	.667	39.0	14.0	18.0	10.0	7.0	61.0	65.0

Comparing the Calipari Era											
A look at statistics through nine games throughout the John Calipari era											
FG%	Opp. FG%	3-Pt. FG%	FT%	RPG	Assists	TOs.	Blocks	Steals	Points	PPG	Record
.506	.381	.347	.681	40.9	148	140	59	58	720	80.0	8-1
.482	.390	.322	.693	44.0	180	108	68	70	848	94.2	8-1
.483	.402	.275	.678	41.3	123	115	55	62	723	80.3	8-1
.477	.279	.295	.658	43.0	153	104	80	76	698	77.6	9-0
.477	.368	.336	.670	44.4	122	113	68	36	738	82.0	7-2
.500	.388	.378	.633	37.4	148	112	70	66	693	77.0	6-3
.496	.337	.369	.678	42.0	132	117	94	76	731	81.2	8-1
.445	.394	.403	.661	41.2	111	97	56	56	701	77.9	7-2
.492	.377	.368	.664	41.3	140	155	74	70	713	79.2	9-0
	FG% .506 .482 .483 .477 .477 .500 .496	FG% Opp. FG% .506 .381 .482 .390 .483 .402 .477 .279 .477 .368 .500 .388 .496 .337 .445 .394	FG% Opp. FG% 3-Pt. FG% .506 .381 .347 .482 .390 .322 .483 .402 .275 .477 .279 .295 .477 .368 .336 .500 .388 .378 .496 .337 .369 .445 .394 .403	FG% Opp. FG% 3-Pt. FG% FT% .506 .381 .347 .681 .482 .390 .322 .693 .483 .402 .275 .678 .477 .279 .295 .658 .477 .368 .336 .670 .500 .388 .378 .633 .496 .337 .369 .678 .445 .394 .403 .661	FG% Opp. FG% 3-Pt. FG% FT% RPG .506 .381 .347 .681 40.9 .482 .390 .322 .693 44.0 .483 .402 .275 .678 41.3 .477 .279 .295 .658 43.0 .477 .368 .336 .670 44.4 .500 .388 .378 .633 37.4 .496 .337 .369 .678 42.0 .445 .394 .403 .661 41.2	FG% Opp. FG% 3-Pt. FG% FT% RPG Assists .506 .381 .347 .681 40.9 148 .482 .390 .322 .693 44.0 180 .483 .402 .275 .678 41.3 123 .477 .279 .295 .658 43.0 153 .477 .368 .336 .670 44.4 122 .500 .388 .378 .633 37.4 148 .496 .337 .369 .678 42.0 132 .445 .394 .403 .661 41.2 111	FG% Opp. FG% 3-Pt. FG% FT% RPG Assists TOs. .506 .381 .347 .681 40.9 148 140 .482 .390 .322 .693 44.0 180 108 .483 .402 .275 .678 41.3 123 115 .477 .279 .295 .658 43.0 153 104 .477 .368 .336 .670 44.4 122 113 .500 .388 .378 .633 37.4 148 112 .496 .337 .369 .678 42.0 132 117 .445 .394 .403 .661 41.2 111 97	FG% Opp. FG% 3-Pt. FG% FT% RPG Assists TOs. Blocks 506 381 347 681 40.9 148 140 59 482 390 322 693 44.0 180 108 68 483 402 275 678 41.3 123 115 55 477 279 295 658 43.0 153 104 80 477 368 336 670 44.4 122 113 68 500 388 378 633 37.4 148 112 70 496 337 369 678 42.0 132 117 94 445 394 403 661 41.2 111 97 56	FG% Opp. FG% 3-Pt. FG% FT% RPG Assists TOs. Blocks Steals .506 .381 .347 .681 40.9 148 140 59 58 .482 .390 .322 .693 44.0 180 108 68 70 .483 .402 .275 .678 41.3 123 115 55 62 .477 .279 .295 .658 43.0 153 104 80 76 .477 .368 .336 .670 44.4 122 113 68 36 .500 .388 .378 .633 37.4 148 112 70 66 .496 .337 .369 .678 42.0 132 117 94 76 .445 .394 .403 .661 41.2 111 97 56 56	FG% Opp. FG% 3-Pt. FG% FT% RPG Assists TOs. Blocks Steals Points .506 .381 .347 .681 40.9 148 140 59 58 720 .482 .390 .322 .693 44.0 180 108 68 70 848 .483 .402 .275 .678 41.3 123 115 55 62 723 .477 .279 .295 .658 43.0 153 104 80 76 698 .477 .368 .336 .670 44.4 122 113 68 36 738 .500 .388 .378 .633 37.4 148 112 70 66 693 .496 .337 .369 .678 42.0 132 117 94 76 731 .445 .394 .403 .661 41.2 111 97	FG% Opp. FG% 3-Pt. FG% FT% RPG Assists TOs. Blocks Steals Points PPG 506 381 347 681 40.9 148 140 59 58 720 80.0 482 390 322 693 44.0 180 108 68 70 848 94.2 483 402 275 678 41.3 123 115 55 62 723 80.3 477 279 295 658 43.0 153 104 80 76 698 77.6 447 368 336 670 44.4 122 113 68 36 738 82.0 500 388 378 633 37.4 148 112 70 66 693 77.0 496 337 369 678 42.0 132 117 94 76 731 81.2 445 394 403 661 41.2 111 97 56 56 56 701 77.9



MISCELLANEOUS STATS

	Team Leaders													
	GAME LEADERS GAMES WITH													
No.	NAME	PTS.	REBS.	BLKS.	Assts.	STLS.	10+ PTS	20+ PTS	10+REBS	3+Assts	3+BLKS	3+STLS	3+3's	DOUBLE-DOUBLE
0	Quade Green	1 (1)	1 (1)	-	3 (3)	-	5 (5)	1 (1)	-	7 (7)	-	-	1 (1)	-
1	Sacha Killeya-Jones	-	1(1)	1 (4)	-	1(1)	- (1)	-	-	-	2 (2)	-	-	-
2	Jarred Vanderbilt	-	-	-	-	-	-	-	-	-	-	-	-	-
3	Hamidou Diallo	2 (2)	1(1)	1(1)	1(1)	2 (2)	6 (6)	1 (1)	1 (1)	5 (5)	-	-	-	-
4	Nick Richards	1 (1)	4 (4)	4 (4)	- ` ´	- ` ′	4 (4)	1 (1)	1 (1)	. ,	3 (3)	- (-)	-	1 (1) -
5	Kevin Knox	4 (4)	2 (2)	- ' '	1(1)	2 (2)	8 (8)	3 (3)	1 (1)	3 (3)	- ` ′	1(1)	2 (2)	1 (1)
10	Jonny David	- ` ´	- '	-	- ` ´	- ` ´	- ` ′	- ' '	- ` `	- ` ′	-	- ' '	- ` ′	- ` `
12	Brad Calipari	-	-	- (1)	-	-	-	-	-	-	-	-	-	-
13	Jemarl Baker	-	-	- ` ′	-	-	-	-	-	-	-	-	-	-
14	Tai Wynyard	-	-	-	-	1(1)	-	-	-	-	-	-	-	-
22	Shai Gilgeous-Alexander	-	-	1(1)	4 (4)	7 (7)	6 (6)	-	-	8 (8)	-	3 (3)	-	-
25	PJ Washington	1(1)	1(1)	3 (3)	1 (1)	- ` ′	4 (4)	1 (1)	1(1)	4 (4)	2 (2)	- ` ′	-	1 (1)
30	Dillon Pulliam	- ` ′	- '	- ` ′	- ` ′	-	- ` ′	- ` ′	- ' '	- ' '	- ' '	-	-	- ` '
32	Wenyen Gabriel	- (1)	1 (9)	3 (14)	-	1 (3)	1 (8)	- (1)	2 (4)	- (2)	2 (5)	1 (2)	- (3)	- (1)
	,	` '	Career Total in (Parentheses)											

Starting Lineups									
Guard	Guard	G/F	Forward	Forward	Games	W-L			
Green	Diallo	Knox	Washington	Richards	8	7-1			
G.Alexander	Diallo	Knox	Washington	Richards	1	1-0			

Starter	Games Started	Wins	Losses	
Diallo	9	8	1	
Knox	9	8	1	
Richards	9	8	1	
Washington	9	8	1	
Green	8	7	1	
Gilgeous-Alexander	1	1	0	

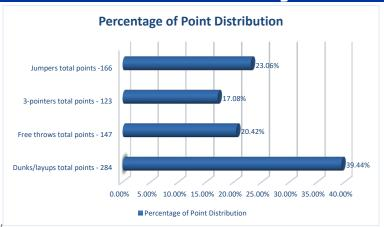
Gilgeous-Alexander	1	1	0	
Streaks		Win	-Loss N	1argins
		Margin	Games Won	Games Lost
Overall	Won 6	1		
Unranked AP teams anywhere	Won 20	-		
Ranked AP teams anywhere	Lost 2	2		
Home	Won 12			
Home AP ranked teams	Won 1	3		
Home AP unranked teams	Won 53	4	1	1
Home SEC	Won 28		-	-
Home non-SEC	Won 5	5		
Home AP ranked SEC	Won 3			
Home AP unranked non-SEC	Won 41	6		
Road	Won 4	7		
Road AP ranked teams	Lost 3			
Road AP unranked teams	Won 4	8	1	
Road SEC	Won 4			
Road non-SEC Road AP ranked SEC	Lost 2 Lost 1	9	1	
Road AP unranked non-SEC	Lost 1	10	1	
Neutral	Won 1		_	
Neutral Neutral AP ranked teams	Lost 2	11		
Neutral AP unranked teams	Won 10			
Neutral AP unifalikeu teallis	WOII 10	12		
Active Consecutive Made Starts		13		
Hamidou Diallo	9			
Kevin Knox	9	14		
Nick Richards	9	15		
PJ Washington	9	15		
Quade Green	8	16		
dade orcen				
Active Consecutive Made Free T	nrows	17	2	
PJ Washington	10	18		
Hamidou Diallo	4	10		
Shai Gilgeous-Alexander	3	19	1	
Jonny David	2			
Quade Green	2	20		
Tai Wynyard	2	21		
		21		
Active Consecutive Games with	a 3-Pointer	22		
Kevin Knox	2			
Hamidou Diallo	1	23		
Shai Gilgeous-Alexander	1	24		
Wenyen Gabriel	1	24		
Quade Green	1	25+	1	
PJ Washington	1			

Dunk Tracker								
Player	Dunks in 2017-18	Dunks in Career						
Nick Richards	10	10						
Hamidou Diallo	7	7						
Wenyen Gabriel	1	6						
Sacha Killeya-Jones	2	6						
Kevin Knox	6	6						
PJ Washington	6	6						
Shai Gilgeous-Alexander	3	3						
Tai Wynyard	1	1						

	Kent	ucky's
KENTUCKY RECORD	ALL	SEC
Leading at halftime:	7-0	0-0
Tied at the half:	0-0	0-0
Trailing at halftime:	1-1	0-0
Shoot > 50%:	4-0	0-0
Shoot < 50%:	4-1	0-0
Shoot higher % than opp.:	7-0	0-0
Shoot lower % than opp.:	1-1	0-0
Opp. shoot worse than 50%:	8-1	0-0
Opp. shoot 50% or higher:	0-0	0-0
Score less than 60 points:	0-0	0-0
Score 60-69 points:	0-1	0-0
Score 70-79 points:	5-0	0-0
Score 80-89 points:	1-0	0-0
Score 90-99 points:	1-0	0-0
Score 100+ points:	1-0	0-0
Opp. score less than 60 pts.:	0-0	0-0
Opp. score 60-69 pts.:	5-1	0-0
Opp. score 70-79 pts.:	3-0	0-0
Opp. score 80-89 points:	0-0	0-0
Opp. score 90-99 points:	0-0	0-0
Opp. score 100+ points:	0-0	0-0
Outrebounded opponent:	7-0	0-0
Outrebounded by opponent:	1-0	0-0
Equal number of rebounds:	0-1	0-0
Fewer turnovers than opp.:	3-0	0-0
Same turnovers as opp.:	0-0	0-0
More turnovers than opp.:	5-1	0-0
Make 8 or more 3-pointers:	1-0	0-0
Make 7 or fewer 3-pointers:	7-1	0-0
Games decided by 5 or fewer:	1-1	0-0
Overtime games:	0-0	0-0

Record When		
KENTUCKY RECORD	ALL	SEC
On CBS:	0-0	0-0
On ESPN/ESPN2/ESPNU:	3-1	0-0
On Fox Sports1:	0-0	0-0
On SEC Network/(+):	5-0	0-0
On FSN:	0-0	0-0
vs. SEC at Home:	0-0	0-0
vs. SEC on Road:	0-0	0-0
Games vs. AP ranked opp.:	0-1	0-0
Games following a loss:	1-0	0-0
Games following a win:	6-1	0-0
More points in the paint:	6-0	0-0
Fewer/Same points in the paint:	2-1	0-0
More bench points than opp.:	3-1	0-0
Fewer or same bench pts.:	5-0	0-0
More 2nd-chance points:	6-0	0-0
Fewer or same 2nd chance pts.:	2-1	0-0
More or same points off TOs:	6-0	0-0
Fewer points off TOs:	2-1	0-0
On Monday:	1-0	0-0
On Tuesday:	0-1	0-0
On Wednesday	1-0	0-0
On Thursday:	0-0	0-0
On Friday:	2-0	0-0
On Saturday:	2-0	0-0
On Sunday:	2-0	0-0
In November	6-1	0-0
In December	2-0	0-0
In January	0-0	0-0
In February	0-0	0-0
In March	0-0	0-0
In April	0-0	0-0

How the Cats are Scoring



Fast Fo	acts
Shooting Percentage	.506
Avg. Assists Per Game	16.4
Points Off Turnovers	18.2
Second-Chance Points	12.1
Points in the Paint	38.0
Fast Break Points	13.2
Bench Points	20.3
Points Per Possession	1.097
Avg. Time of Possession	16.1

cored Its	First P	oint	5
Dunk/Layup	Jumper	3PT	FT
3			
1			
	2		
2			
			1
	Dunk/Layup 3 1	Dunk/Layup Jumper 3 1 2	3 1 2



THE LAST TIME ...

INDIVIDUALS

SCORING

Scored 25 points: Kevin Knox (25) vs. UIC, 11/26/17 Scored 30 points: De'Aaron Fox (39) vs. UCLA, 3/24/17 Scored 35 Points: De'Aaron Fox (39) vs. UCLA, 3/24/17 Scored 40 points: Malik Monk (47) vs. North Carolina,

Scored 45 points: Malik Monk (47) vs. North Carolina,

Scored 50 points: Jodie Meeks (54) at Tennessee, 1/13/09 Two players had 20 points: Hamidou Diallo (23), PJ Washington (20), vs. Monmouth, 12/9/17

Three players had 20 points: DeMarcus Cousins (27)/John Wall (21)/Patrick Patterson (20) vs. Sam Houston State, 11/19/09

Two players had 30 points: Patrick Patterson (33) and Jodie Meeks (32) vs. Tennessee State, 12/22/08

Scored 20 points in two straight games: De'Aaron Fox (2) 3/10/17 - 3/11/17

Scored 20 points in three straight games: Malik Monk (4) 11/23/16 - 12/3/16

Scored 20 points in four straight games: Malik Monk (4) 11/23/16 - 12/3/16

Scored 20 points in five straight games: Jamal Murray (12) 2/2/16 - 3/12/16

Scored 20 points in six straight games: Jamal Jamal Murray (12) 2/2/16 - 3/12/16 Scored 20 points in seven straight games: Jamal Murray (12)

2/2/16 - 3/12/16

Scored 20 points in eight straight games: Jamal Murray (12) 2/2/16 - 3/12/16

Scored 20 points in nine straight games: Jamal Murray (12) 2/2/16 - 3/12/16

Scored 20 points in 10 straight games: Jamal Jamal Murray (12) 2/2/16 - 3/12/16

Scored 20 points in 11 straight games: Jamal Jamal Murray (12) 2/2/16 - 3/12/16

Scored 20 points in 12 straight games: Jamal Murray (12) 2/2/16 - 3/12/16

Scored 20 points in 15 straight games: Dan Issel (18) 12/1/69

Scored 25 points in three straight games: Tayshaun Prince (3) 3/11/01-3/17/01

Scored 30 points in two straight games: Jodie Meeks vs. Appalachian State (46) 12/20/08; vs. Tennessee State (32)

Scored 30 points in three straight games: Dan Issel (6) 2/14/70 - 3/2/70

Scored in double figures in 10 straight games: De'Aaron Fox (12) 2/14/17-3/26/17

Scored in double figures in 15 straight games: Malik Monk (30) 11/11/16-2/28/17

Scored in double figures in 20 straight games: Malik Monk (30) 11/11/16-2/28/17

Scored in double figures in 25 straight games: Malik Monk (30) 11/11/16-2/28/17

Scored in double figures in 30 straight games: Malik Monk (30) 11/11/16-2/28/17

Scored in double figures in 33 straight games: Jamal Murray (34) 11/17/15 - 3/19/16

Scored in double figures in 34 straight games: Jamal Murray (34) 11/17/15 - 3/19/16

Scored in double figures in 35 straight games: Kenny Walker (36) 11/14/85 - 3/22/86

Five players scored in double figures: Kevin Knox (25), Hamidou DIallo (19), PJ Washington (17), Shai Gilgeous-Alexander (14), Nick Richards (11) vs. UIC, 11/26/17

Six players scored in double figures: Kevin Knox (25), Hamidou Diallo (19), PJ Washington (17), Shai Gilgeous-Alexander (14), Nick Richards (11) vs. UIC, 11/26/17

Seven players scored in double figures: Randolph Morris (17), Kelenna Azubuike (15), Patrick Sparks (14), Chuck Hayes (12), Rajon Rondo (11), Ravi Moss (10) and Ramel Bradley (10) vs. Mississippi State 2/19/05,

Four players with 15 or more points: Malik Monk (26), De'Aaron Fox (16), Bam Adebayo (15), Wenyen Gabriel (15) vs. UT Martin, 11/25/16

DOUBLE-DOUBLES

Double-double: Nick Richards (25 points, 15 rebounds) vs. Fort Wayne, 11/22/17

Triple-double: Isaiah Briscoe (19 points, 11 rebounds, 10 assists) at Ole Miss, 12/29/16

20-10 (rebs) game: Nick Richards (25 points, 15 rebounds) vs. Fort Wayne, 11/22/17

20-10 (assts) game: De'Aaron Fox (24 points, 10 assists) vs. North Carolina, 12/17/16

20-15 game: Nick Richards (25 points, 15 rebounds) vs. Fort Wayne, 11/22/17

30-10 game: Tayshaun Prince (33 points, 11 rebounds) vs. Tennessee State, 12/22/98

Back-to-back 20-10 games: Julius Randle (3) 11/8/13 -11/10/13

Three straight 20-10 games: Julius Randle (3) 11/8/13 -11/12/13

Double-double in points and rebs.: Nick Richards (25 points, 15 rebounds) vs. Fort Wayne, 11/22/17

Double-double in points and assists: Isaiah Briscoe (19 points. 10 assists) at Ole Miss, 12/29/16

Double-double in points and blocks: Never Double-double in points and steals: Never

Double-double in two consecutive games: Bam Adebayo (15 pts, 18 rebs) vs. NKU, (3/17/17), (13 pts, 10 rebs) vs. Wichita State, 3/19/17)

Double-double in three consecutive games: - Julius Randle (19p, 15r) vs. Kansas State, 3/21/14; (13 p, 10 r), vs. Wichita State, 3/23/14; (15 p, 12 r), vs. Louisville, 3/28/14; (16 p, 11 r), vs. Michigan, 3/30/14

Double-double in four consecutive games: Julius Randle (19p, 15r) vs. Kansas State, 3/21/14; (13 p, 10 r), vs. Wichita State, 3/23/14; (15 p, 12 r), vs. Louisville, 3/28/14; (16 p, 11 r), vs. Michigan, 3/30/14

Double-double in five consecutive games: Julius Randle (14p, 10r) at Arkansas, (2/27/14); (10p, 15r) at South Carolina (3/1/14); (12 p, 11 r) vs. Alabama, (3/4/14); (16 p, 10 r) at Florida, (3/8/14); (17 p, 16 r) vs. LSU, (3/14/14); (12 p, 11 r) vs. Georgia, (3/15/14)

Double-double in six consecutive games: Julius Randle (14p, 10r) at Arkansas, (2/27/14); (10p, 15r) at South Carolina (3/1/14); (12 p, 11 r) vs. Alabama, (3/4/14); (16 p, 10 r) at Florida, (3/8/14); (17 p, 16 r) vs. LSU, (3/14/14); (12 p, 11 r) vs. Georgia, (3/15/14)

Double-double in seven consecutive games: Julius Randle (7) 11/18/13-11/27/13

Double-double in 10 consecutive games: Jim Andrews, 1972-73 season

Two players record double-doubles: De'Aaron Fox (16 points, 11 assists), Wenyen Gabriel (10 points, 10 rebounds) vs. Cleveland State, 11/23/16

Three players record double-doubles: DeMarcus Cousins (19 pts, 14 rebs)/Patrick Patterson (19 pts, 10 rebs)/John Wall (18 pts, 10 rebs) at Mississippi State, 2/16/10

Four players record double-doubles: Jack Givens (30 pts, 13 rebs)/Kyle Macy (16 pts, 10 assts)/Mike Phillips (22 pts, 18 rebs)/Rick Robey (23 pts, 13 rebs) vs. Southern Methodist, 11/26/77

Five players record double-doubles: Never

FIELD GOALS

Made 12 FG in a game: De'Aaron Fox (13) vs. UCLA, 3/24/17 Made 15 FG in a game: Malik Monk (18) vs. North Carolina, 12/17/16

Made 16 FG in a game: Malik Monk (18) vs. North Carolina, 12/17/16

Made 17 FG in a game: Malik Monk (18) vs. North Carolina, 12/17/16

Made 18 FG in a game: Malik Monk (18) vs. North Carolina,

Made 19 FG in a game: Dan Issel (19) vs. Alabama, 2/23/70 Made 20 FG in a game: Dan Issel (23) vs. Ole Miss, 2/7/70

Made 21 FG in a game: Dan Issel (23) vs. Ole Miss, 2/7/70 Made 22 FG in a game: Dan Issel (23) vs. Ole Miss, 2/7/70 Made 23 FG in a game: Dan Issel (23) vs. Ole Miss, 2/7/70

Attempted 17 FG in a game: De'Aaron Fox (20), Malik Monk (17) vs. UCLA, 3/24/17

Attempted 18 FG in a game: De'Aaron Fox (20) vs. UCLA, 3/24/17

Attempted 19 FG in a game: De'Aaron Fox (20) vs. UCLA, 3/24/17 Attempted 20 FG in a game: De'Aaron Fox (20) vs. UCLA,

3/24/17 Attempted 25 FG in a game: Malik Monk (28) vs. North Caro-

3-POINTERS

Made 5 3-pointers in a game: Malik Monk (5) vs. Florida, 2/25/17

Made 6 3-pointers in a game: Malik Monk (7) vs. Georgia, 1/31/17

Made 7 3-pointers in a game: Malik Monk (7) vs. Georgia,

Made 8 3-pointers in a game: Malik Monk (8) vs. North Carolina, 12/17/16

Made 9 3-pointers in a game: Jodie Meeks (10) at Tennessee, 1/13/09

Made 10 3-pointers in a game: Jodie Meeks (10) at Tennessee, 1/13/09

Made 11 3-pointers in a game: Never

Attempted 10 3-pointers in a game: Malik Monk (11) vs. Georgia, 1/31/17

Attempted 15 3-pointers in a game: Jodie Meeks (15) at Tennessee, 1/13/09

Attempted 16 3-pointers in a game: Derrick Miller (16) vs. LSU 2/15/90

Attempted 17 3-pointers in a game: Derrick Miller (19) vs. Kansas 12/6/89

Attempted 18 3-pointers in a game: Derrick Miller (19) vs. Kansas 12/6/89

Attempted 19 3-pointers in a game: Derrick Miller (19) vs. Kansas 12/6/89

Made a 3-pointer in 10 straight games: Malik Monk (12), 1/21/17-2/28/17

Made a 3-pointer in 15 straight games: Jamal Murray (36), 11/13/15 - 3/19/16, Derek Willis (17), 1/12/16 - 3/17/16

Made a 3-pointer in 20 straight games: Jamal Murray (36), 11/13/15 - 3/19/16

Made a 3-pointer in 30 straight games: Jamal Murray (36), 11/13/15 - 3/19/16

Made two 3-pointers in 10 straight games: Jamal Murray (17), 1/23/16 - 3/17/16

Made three 3-pointers in 10 straight games: Gerald Fitch (20) 1/14/03 - 3/23/03

Made three 3-pointers in 15 straight games: Gerald Fitch (20) 1/14/03 - 3/23/03

Made three 3-pointers in 20 straight games: Gerald Fitch (20) 1/14/03 - 3/23/03

Made three 3-pointers in 25 straight games: Keith Bogans (29) 3/14/02 - 2/26/03

FREE THROWS

Made 8 FT in a game: PJ Washington (9) vs. Monmouth, 12/9/17

Made 9 FT in a game: PJ Washington (9) vs. Monmouth, 12/9/17

Made 10 FT in a game: De'Aaron Fox (13) vs. UCLA, 3/24/17 Made 11 FT in a game: De'Aaron Fox (13) vs. UCLA, 3/24/17 Made 12 FT in a game: De'Aaron Fox (13) vs. UCLA, 3/24/17

Made 13 FT in a game: De'Aaron Fox (13) vs. UCLA, 3/24/17 Made 14 FT in a game: Tyler Ulis (14) at Arkansas, 1/21/16

Made 15 FT in a game: Rodrick Rhodes (16) vs. Ole Miss 1/18/95

Made 16 FT in a game: Rodrick Rhodes (16) vs. Ole Miss 1/18/95

Made 17 FT in a game: Dwight Anderson (18) vs. Mississippi State 2/12/79

Made 18 FT in a game: Dwight Anderson (18) vs. Mississippi State 2/12/79 Attempted 10 FT in a game: Hamidou Diallo (10), vs. Mon-

mouth, 12/9/17 Attempted 15 FT in a game: De'Aaron Fox (15), vs. UCLA,

Attempted 20 FT in a game: Heshimu Evans (20) vs. Ole Miss

REBOUNDS

15 Rebs: Nick Richards (15) vs. Fort Wayne, 11/22/17

16 Rebs: Bam Adebayo (18) vs. Northern Kentucky, 3/17/17 17 Rebs: Bam Adebayo (18) vs. Northern Kentucky, 3/17/17

18 Rebs: Bam Adebayo (18) vs. Northern Kentucky, 3/17/17

19 Rebs: Michael Kidd-Gilchrist (19) vs. Louisville, 12/31/11

20 Rebs: Jared Prickett (20) vs. Arkansas 2/9/94

25 Rebs: Mike Phillips (28) vs. Tennessee 1/10/76 30 Rebs: Cotton Nash (30) vs. Ole Miss 2/8/64

34 Rebs: Bob Burrow (34) vs. Temple 12/10/55

10+ Rebs in three consecutive games: Julius Randle (4) 3/21/14 - 3/30/14

10+ Rebs in four consecutive games: Julius Randle (4) 3/21/14 - 3/30/14

10+ Rebs in five consecutive games: Julius Randle (10) 2/12/14 - 3/15/14

10+ Rebs in six consecutive games: Julius Randle (10) 2/12/14 3/15/14

10+ Rebs in seven consecutive games: Julius Randle (10) 2/12/14 - 3/15/14



lina, 12/17/16

THE LAST TIME ...

10+ rebs in eight consecutive games: Julius Randle (10) 2/12/14 - 3/15/14

10+ rebs in nine consecutive games: Julius Randle (10) 2/12/14 - 3/15/14

10+ rebs in 10 consecutive games: Julius Randle (10) 2/12/14 - 3/15/14

Two players had 10 rebounds: Nick Richards (15) and Wenyen Gabriel (10) vs. Fort Wayne, 11/22/17

Three players had 10 rebounds: Michael Kidd-Gilchrist (19), Terrence Jones (11), Anthony Davis (10) vs. Louisville, 12/31/11

ASSISTS

6 assists: Shai Gilgeous-Alexander (9) vs. Monmouth, 12/9/17 7 assists: Shai Gilgeous-Alexander (9) vs. Monmouth, 12/9/17 8 assists: Shai Gilgeous-Alexander (9) vs. Monmouth, 12/9/17 9 assists: Shai Gilgeous-Alexander (9) vs. Monmouth, 12/9/17

10 assists: Isaiah Briscoe (11) at Ole Miss, 12/29/16 11 assists: Isaiah Briscoe (11) at Ole Miss, 12/29/16

12 assists: De'Aaron Fox (12) vs. Stephen F. Austin, 11/11/16

13 assists: Tyler Ulis (14) vs. LSU, 3/5/16 **14 assists:** Tyler Ulis (14) vs. LSU, 3/5/16

15 assists: John Wall (16) vs. Hartford, 12/29/09 16 assists: John Wall (16) vs. Hartford, 12/29/09 5+ assists in four consecutive games: De'Aaron Fox (6)

11/15/16 - 12/3/16 **8+ assists in two consecutive games:** De'Aaron Fox (2) 11/25/16 - 12/3/16

BLOCKS

4 blocks: PJ Washington (4) vs. Monmouth, 12/9/17 5 blocks: Skal Labissiere (6) vs. Stony Brook, 3/17/16 6 blocks: Skal Labissiere (6) vs. Stony Brook, 3/17/16 7 blocks: Karl-Anthony Towns (7) vs. Vanderbilt, 1/20/15 8 blocks: Willie Cauley-Stein (9) vs. Boise State, 12/10/13 9 blocks: Willie Cauley-Stein (9) vs. Boise State, 12/10/13 10 blocks: Nerlens Noel (12) at Ole Miss, 1/29/13

10 blocks: Neriens Noel (12) at Ole Miss, 1/29/13 **11 blocks:** Neriens Noel (12) at Ole Miss, 1/29/13 **12 blocks:** Neriens Noel (12) at Ole Miss, 1/29/13

STEALS

4 steals: Shai Gilgeous-Alexander vs. Fort Wayne, 11/22/17

5 steals: Malik Monk (5) vs. UCLA, 12/3/16 **6 steals:** Tyler Ulis (6) vs. Ole Miss, 1/2/16

7 steals: Rajon Rondo (8) vs. Mississippi State, 2/19/05 8 steals: Rajon Rondo (8) vs. Mississippi State, 2/19/05

MINUTES

Played every minute: Isaiah Briscoe (45) vs. Georgia, 1/31/17 Played 40+ minutes: Malik Monk (44), Isaiah Briscoe (45) vs. Georgia, 1/31/17

Played more than 50 minutes: Patrick Patterson (50) vs. Vanderbilt, 1/12/08

FOULS

Fouled out: PJ Washington vs. Harvard, 12/2/17
Two players fouled out: Isaiah Briscoe and Alex Poythress at Florida, 3/1/16

Three players fouled out: Skal Labissiere, Marcus Lee, Alex Poythress, Derek Willis at Kansas, 1/30/16

Four players fouled out: Skal Labissiere, Marcus Lee, Alex Poythress, Derek Willis at Kansas, 1/30/16

Technical foul: Nick Richards vs. Harvard, 12/2/17

TEAM

STARTS

Started four freshmen: Kevin Knox, Quade Green, Hamidou Diallo, Nick Richards, PJ Washington vs. Monmouth, 12/9/17

Started five freshmen: Kevin Knox, Quade Green, Hamidou Diallo, Nick Richards, PJ Washington vs. Monmouth, 12/9/17

SCORING

Scored 90 or more points: 93 vs. Monmouth, 12/9/17 (W, 93-76)

Scored 90 or more points (SEC game): 92 vs. LSU, 2/7/17 (W, 92-85)

Scored 100 or more points: 107 vs. UIC, 11/26/17 (W, 107-73) Scored 100 or more points (SEC game): 100 vs. Texas A&M, 1/3/17 (W, 100-58)

Scored 110 or more points: 115 vs. Arizona State, 11/28/16 (W, 115-69)

Scored 110 or more points (SEC game): 110 vs. Auburn, 2/21/15 (W, 110-75)

Scored 120 or more points: 120 vs. Vanderbilt, 2/7/96 (W, 120-81)

Scored 120 or more points (SEC game): 120 vs. Vanderbilt, 2/7/96 (W, 120-81)

Scored 130 or more points: 143 vs. Georgia, 2/27/56 (W, 143-66)

Scored 140 or more points: 143 vs. Georgia, 2/27/56 (W, 143-66)

Scored 150 or more points: Never

Scored less than 50 points: 48 vs. Vanderbilt, 3/15/13 (L,

Scored 100 points in two consecutive games: vs. Cleveland State (11/23/16), vs. UT Martin (11/25/16), vs. Arizona State (11/28/16)

Scored 100 Points in three consecutive games: vs. Cleveland State (11/23/16), vs. UT Martin (11/25/16), vs. Arizona State (11/28/16)

Scored 100 points in consecutive SEC games: 2/27/56-3/3/56

OPPONENT SCORING

Allowed 90 or more points: 100 vs. North Carolina, 12/17/16 (W, 103-100)

Allowed 90 or more points (SEC game): 90 by Georgia, 3/4/09 (L, 90-85)

(W. 103-100) (W. 103-100)

Allowed 100 or more points (SEC game): 101 by Arkansas, 2/10/93 (L, 101-94)

Allowed less than 50 points: 48 vs. Michigan State, 11/15/16 (W, 69-48)

Allowed less than 50 points (SEC game): 48 vs. Georgia, 2/9/16 (W, 82-48)

SHOOTING PERCENTAGES

Shot 70% from the field: .722 vs. Mississippi St., 2/15/86 **Shot 65% from the field:** .667 vs. UIC, 11/26/17

Shot 30% or less from the field: .281 at Texas A&M (1/10/15)

Allowed 50% shooting: .527 vs. UCLA, 3/24/17 Allowed 60% shooting: .640 by Florida, 3/4/07 Allowed 20% or less shooting: .197 by Montana State,

11/23/14 (12-61) **Allowed 30% or less shooting:** .263 by Stony Brook, 3/17/16 (20-76)

Held opponent to zero 3-pointers: at Auburn, 1/19/13 (0-15)

FREE THROWS

Shot 90% or better from FT line: 90.0 (9-10) vs. Wisconsin (4/4/15)

Shot 100% from FT Line: 11-11 vs. Florida, 2/7/12 **Shot 50% or less from FT line:** .200 (3-15) vs. ETSU, 11/11/17 **Attempted 40 FT:** vs. Arkansas (40), 1/7/17

Attempted five or less FT: vs. South Carolina (4) 1/21/06 **Made 30 FT:** 30 vs. Auburn, 3/14/15 (30-35)

3-POINTERS

Hit 10 3-pointers: 10 vs. UCLA, 3/24/17 (10-23) Hit 11 3-pointers: 11 vs. Tennessee, 2/14/17 (11-25)

Hit 12 3-pointers: 13 vs. Texas A&M, 1/3/17 (13-25) Hit 13 3-pointers: 13 vs. Texas A&M, 1/3/17 (13-25)

Hit 13 3-pointers: 13 vs. Texas A&M, 1/3/17 (13-2) Hit 14 3-pointers: 15 vs. Georgia, 3/1/12 (15-27)

Hit 15 3-pointers: 15 vs. Georgia, 3/1/12 (15-27) Hit 16 3-pointers: 16 vs. UNC-Asheville, 12/23/96 (16-33)

Hit 17 3-pointers: 20 vs. LSU, 3/4/95 (20-35) Hit 18 3-pointers: 20 vs. LSU, 3/4/95 (20-35) Hit 19 3-pointers: 20 vs. LSU, 3/4/95 (20-35)

Hit 19 3-pointers: 20 vs. LSU, 3/4/95 (20-35) **Hit 20 3-pointers:** 20 vs. LSU, 3/4/95 (20-35)

Hit 21 3-pointers: 21 vs. North Carolina, 12/27/89 (21-48)

Hit 22 3-pointers: Never

SCORING MARGINS

Won game by 50 points or more: 58 vs. Montana State (W, 86-28) 11/23/14

Won game by 60 points or more: 62 vs. Vanderbilt (W, 106-44) 3/5/03

Won game by 70 points or more: 74 vs. Tennessee-Martin (W, 124-50) 11/26/94

Lost game by 30 points or more: 30 at Tennessee (L, 88-58) 2/16/13

Lost game by 40 points or more: 41 at Vanderbilt (L, 93-52) 2/12/08

Lost game by 50 points or more: 55 at Kansas (L, 150-95) 12/9/89

Lost game by 60 points or more: 70 vs. Central (L, 87-17) 1/28/1910

Lost game by 70 points or more: 70 vs. Central (L, 87-17) 1/28/1910

Game decided by one point: vs. Wisconsin, 4/5/14 (W, 74-73)
Game decided by two points: vs. North Carolina, 3/26/17 (L, 75, 73)

Game decided by three points: vs. Wichita State, 3/19/17 (W, 65-62)

Two consecutive games decided by one point: vs. North Carolina (W, 73-72) 12/3/11 and at Indiana (L, 73-72) 12/10/11
Three consecutive games decided by one point: Never

Two consecutive games decided by two points: at Ole Miss (L, 71-69) 2/1/11 and Florida (L, 70-68) 2/5/11

Came back from 10-point deficit for win: W, 78-61 vs. ETSU (11/17/17); Trailed by 10 at 18-8 (12:18 in 1st)

Came back from 11-point deficit for win: W, 73-62 vs. Utah
Valley (11/10/17); Trailed by 12 at 37-25 (19:26 in 2nd)

Came back from 12-point deficit for win: W, 73-62 vs. Utah Valley (11/10/17); Trailed by 12 at 37-25 (19:26 in 2nd) Came back from 13-point deficit for win: W, 71-63 at Texas

Came back from 13-point deficit for win: W, /1-63 at Texas A&M (3/4/17); Trailed by 15 at 19-4 (12:09 in 1st) Came back from 14-point deficit for win: W, 71-63 at Texas

A&M (3/4/17); Trailed by 15 at 19-4 (12:09 in 1st)

Came back from 15-point deficit for win: W, 71-63 at Texas

A&M (3/4/17); Trailed by 15 at 19-4 (12:09 in 1st)

Came back from 16-point deficit for win: W, 73-67 vs. Vanderbilt (2/28/17); Trailed by 19 at 25-6 (8:03 in 1st)

Came back from 17-point deficit for win: W, 73-67 vs. Vanderbilt (2/28/17); Trailed by 19 at 25-6 (8:03 in 1st)

Came back from 18-point deficit for win: W, 73-67 vs. Vanderbilt (2/28/17); Trailed by 19 at 25-6 (8:03 in 1st)

Came back from 19-point deficit for win: W, 73-67 vs. Vanderbilt (2/28/17); Trailed by 19 at 25-6 (8:03 in 1st)

Came back from 20-point deficit for win: W, 82-79 at Vanderbilt (2/22/97); Trailed by 22 at 40-18 (3:51 in 1st)

Came back from 30-point deficit for win: W, 99-95 at LSU (2/15/94); Trailed by 31 at 68-37 (15:34 in 2nd)
Came back from 31-point deficit for win: W, 99-95 at LSU

(2/15/94); Trailed by 31 at 68-37 (15:34 in 2nd)

REBOUNDS

Pulled down 50 rebounds: 53 (15-38) vs. Troy, 11/20/17 Pulled down 55 rebounds: 59 (20-39) vs. Arizona State, 11/28/16

Pulled down 60 rebounds: 62 (19-43) vs. Morehead State, 12/16/96

OVERTIME GAMES

Played an overtime game: vs. Georgia, 1/31/17 (W, 90-81 OT) Won an overtime game: vs. Georgia, 1/31/17 (W, 90-81 OT) Played an SEC overtime game: vs. Georgia, 1/31/17 (W, 90-81 OT)

Won an SEC overtime game: vs. Georgia, 1/31/17 (W, 90-81 OT)

Lost an overtime game: at Texas A&M, 2/20/16 (L, 79-77 OT)
Lost an SEC overtime game: at Texas A&M, 2/20/16 (L, 79-77

Played an overtime game in SEC Tournament: vs. Texas A&M, 3/13/16 (W, 82-77 OT)

Won an overtime game in SEC Tournament: vs. Texas A&M, 3/13/16 (W, 82-77 OT)

Played two overtimes: at Texas A&M, 1/10/15 (W, 70-64 2ot)
Played three overtimes: vs. Temple 12/7/57 (W, 85-83)
Played four overtimes: Never played four overtime game

Played consecutive games that went to overtime: 1/6/15 vs. Ole Miss (W, 89-86) and 1/10/15 at Texas A&M (70-64)



Year-by-Year Records Season W-L Percetange 2017-18 7-0 1.000 15-2 2016-17 .882 2015-16 17-0 1.000 2014-15 19-0 1.000 2013-14 16-2 .889 2012-13 16-2 .889 2011-12 18-0 1.000 2010-11 15-0 1.000 2009-10 18-0 1.000 2008-09 12-6 .667 2007-08 778 14-4 2006-07 14-2 .875 2005-06 10-5 .667 2004-05 14-1 .933 2003-04 11-2 .846 2002-03 12-1 .923 2001-02 .800 12-3 2000-01 11-1 .917 1999-2000 1.000 14-0 1998-99 12-1 .923 1997-98 750 9-3 1996-97 12-1 .923 1995-96 13-0 1.000 1994-95 12-1 .923 1993-94 13-1 .929 1992-93 16-0 1.000 1991-92 15-2 .882 1990-91 13-0 1.000 1989-90 13-2 .867 1988-89 8-6 .571 1987-88 14-2 .875 1986-87 13-2 .867 1985-86 18-0 1.000 1984-85 11-3 .786 1.000 1983-84 16-0 14-1 1982-83 .933 1981-82 15-1 .938 1980-81 15-0 1.000 1979-80 12-3 .800 1978-79 11-4 .733 1977-78 16-0 1.000 1976-77 12-2 .857 568-66 .896 Total

Top 10 All-Time Attendances

Att.	Opp.	Date	Result
24,479	Louisville	1/20/10	W, 71-62
24,468	N. Carolina	12/5/09	W, 68-66
24,465	Florida	2/10/07	L, 64-61
24,459	Florida	2/4/03	W, 70-55
24,432	Louisville	12/17/05	W, 73-61
24,431	Florida	2/25/17	W, 76-66
24,428	Florida	3/7/15	W, 67-50
24,425	Florida	2/15/14	L, 69-59
24,418	Kansas	1/28/17	L, 79-73
24,416	Arkansas	2/28/15	W, 84-67
	24,479 24,468 24,465 24,459 24,432 24,431 24,428 24,425 24,418	24,479 Louisville 24,468 N. Carolina 24,465 Florida 24,459 Florida 24,431 Florida 24,431 Florida 24,425 Florida 24,425 Florida 24,418 Kansas	24,479 Louisville 1/20/10 24,468 N. Carolina 12/5/09 24,465 Florida 2/10/07 24,459 Florida 2/4/03 24,431 Louisville 12/17/05 24,428 Florida 2/25/17 24,425 Florida 3/7/15 24,418 Kansas 1/28/17

Top 10 Attendances of 17-18

	P •			
No.	Att.	Орр.	Date	Result
1.	22,922	Harvard	12/2/17	W, 79-70
2.	20,645	Fort Wayne	11/22/17	W, 86-67
3.	20,378	Centre*	11/3/17	W, 106-63
4.	20,212	UIC	11/26/17	W, 107-73
5.	20,174	Vermont	11/12/17	W, 73-69
6.	20,168	ETSU	11/17/17	W, 78-61
7	19,807	Utah Valley	11/10/17	W, 73-63
8.	19,736	T. More*	10/27/17	W, 103-61
9.	19,548	Troy	11/20/17	W, 70-62
10.	14,138	Morehead*	10/30/17	W, 92-67

Cats Rock at Rupp

UK has won 224 of its last 253 home games, including a 54-game winning streak in the venerable arena to begin the John Calipari era. All-time, the Wildcats are 568-66 (.896) in Rupp Arena.

Among the most notable marks of dominance in the nation's toughest venue to play include:

- The Wildcats are 302-40 (.883) in regular-season SEC games in the
- Kentucky set a new program home record of 19 wins in 2014-15
- The Wildcats have gone undefeated at home in five of John Calipari's eight seasons
- Overall, UK has posted a perfect mark in 13 of Rupp Arena's 40 sea-

Cal Owns Longest Win Streaks in Rupp

With UK's 2011-12 season-opening victory over Marist, UK head coach John Calipari recorded his 34th consecutive win in Rupp Arena as UK's head coach. It broke former UK head coach Rick Pitino's longest streak of 33 games in the venue.

The winning streak reached as long as 54 games. Calipari didn't suffer his first loss in Rupp Arena until losing to Baylor in his fourth season. The 54-game run, however, was his longest career winning streak. He also had the second-longest streak in the arena as the Cats won 42 straight from March 4, 2014 to Nov. 25, 2016.

Pack the House

Kentucky has led the nation in average home attendance in 19 of the last 22 seasons entering this year, including a Rupp Arena record of 24,110 in John Calipari's first season (2009-10) as head coach.

- Kentucky averaged 23,461 fans during the 2016-17 season
- UK has averaged 23,000 or more fans in seven of Calipari's eight
- The Wildcats currently lead the nation in average attendance in 2017-18

The Top-Ranked Team at Home

Kentucky has lost just three times at home as the Associated Press topranked team in the history of the program and just twice in Rupp Arena. Prior to the loss to UCLA by three on Dec. 3, 2016, the other two losses came by just one point.

The Wildcats are 53-2 all-time as the AP No. 1 team in Rupp Arena since its opening in 1976. The first loss was to Auburn, 53-52, on Jan. 9, 1988.

Coach Cal in Rupp Arena

It's been downright difficult to beat the Wildcats at Rupp Arena during the John Calipari era. UK is 141-6 (.959) at Rupp Arena under Calipari.

- UK is 18-3 (.857) vs. ranked opponents in Rupp in the
- The Wildcats are 123-3 (.976) vs. unranked teams in Rupp under Cal
- UK is 75-3 (.962) at home vs. nonconference foes under Calipari
- Calipari notched his 100th career win at Rupp Arena as UK's coach with the Wildcats' 110-75 rout of Auburn on Feb. 21, 2014. It took Calipari just 104 games to reach the century mark at home, the fastest of any UK coach

Cal Passes Hall for Rupp Record

With a 101-70 victory over Cleveland State on Nov. 23, 2016, John Calipari passed former UK head coach Joe B. Hall for wins in Rupp Arena history.

Calipari currently has 141 victories inside the historic venue. Hall won 122.

Rupp Arena Quick Facts

Year Opened:	1976
First Game:	Nov. 27, 1976
All-Time Record:	568-66 (89.6)
Record Under Calipari:	141-6 (95.9)
Capacity:	23,000
Record Crowd:	24,479 (1/20/10)
Longest Winning Streak:	54 (11/9/10-12/1/12)
Current Winning Streak:	12 (1/31/17 - Pres.)

2017-18 Opponent Breakdown

Utah Valley (Nov. 10)

All-time games in Rupp Arena: One UK record in Rupp vs. Utah Valley: 1-0 Last time in Rupp Arena: UK, 73-63 (11/10/17)

Vermont (Nov. 12)

All-time games in Rupp Arena: One UK record in Rupp vs. Vermont: 1-0 Last time in Rupp Arena: UK, 73-69 (11/12/17)

FTSU (Nov. 17)

All-time games in Rupp Arena: Four UK record in Rupp vs. ETSU: 4-0 Last time in Rupp Arena: UK, 78-61 (11/17/17)

Troy (Nov. 20)

All-time games in Rupp Arena: One UK record in Rupp vs. Troy: 1-0 Last time in Rupp Arena: UK, 70-62 (11/20/17)

Fort Wayne (Nov. 22)

All-time games in Rupp Arena: One UK record in Rupp vs. Fort Wayne: 1-0 Last time in Rupp Arena: UK, 86-67 (11/22/17)

UIC (Nov. 26)

All-time games in Rupp Arena: One UK record in Rupp vs. UIC: 1-0 Last time in Rupp Arena: UK, 107-73 (11/26/17)

Harvard (Dec. 2)

All-time games in Rupp Arena: One UK record in Rupp vs. Harvard 1-0 Last time in Rupp Arena: UK, 79-70 (12/26/17)

Virginia Tech (Dec. 16)

First meeting in Rupp Arena

Louisville (Dec. 29)

All-time games in Rupp Arena: 18 UK record in Rupp vs. UofL: 14-4 Last time in Rupp Arena: UK, 75-73 (12/26/15)

Georgia (Dec. 31)

All-time games in Rupp Arena: 39 UK record in Rupp vs. UGA: 35-4 Last time in Rupp Arena: UK, 90-81°T(1/31/17)

Texas A&M (Jan. 9)

All-time games in Rupp Arena: Four UK record in Rupp vs. TAMU: 2-2 Last time in Rupp Arena: UK, 100-58 (1/3/17)

Florida (Jan. 20)

UK record in Rupp Arena: 41 UK record in Rupp vs. UF: 34-7 Last time in Rupp Arena: UK, 76-66 (2/25/17)

Mississippi State (Jan. 23)

All-time games in Rupp Arena: 28 UK record in Rupp vs. MSU: 26-2 Last time in Rupp Arena: UK, 80-74 (1/12/16)

Vanderbilt (Jan. 30)

All-time games in Rupp Arena: 39 UK record in Rupp vs. VU: 37-2 Last time in Rupp Arena: UK, 73-67 (2/28/17)

Tennessee (Feb. 6)

All-time games in Rupp Arena: 41 UK record in Rupp vs. UT: 37-4 Last time in Rupp Arena: UK, 83-58 (2/14/17)

Alabama (Feb. 17)

All-time games in Rupp Arena: 30 UK record in Rupp vs. UA: 24-6 Last time in Rupp Arena: UK, 78-53 (2/23/16)

Missouri (Feb. 24) All-time games in Rupp Arena: Three UK record in Rupp vs. Mizzou: 3-0 Last time in Rupp Arena: UK, 88-54 (1/27/16)

Ole Miss (Feb. 28)

All-time games in Rupp Arena: 30 UK record in Rupp vs. OM: 29-2 Last time in Rupp Arena: UK, 83-61 (1/2/16)



UK vs. AP Ranked Foes Under Cal

In John Calipari Era (2009-Present)

50-23

50	-23	
vs. No. 4 Kansas (Chicago)	Nov. 14, 2017	L, 65-61
vs. No. 4 Kansas (Chicago) vs. No. 5 North Carolina (NCAA) vs. No. 8 UCLA (NCAA)	March 26 2017	L, 75-73 W, 86-75
VE NO STICLA (NCAA)	March 24, 2017	W 86-75
VS. NO. O OCLA (NCAA)	March 10 2017	W, 60-73
VS. NO. 19 WICHILA St. (NCAA)	ivial CIT 19, 2017	W, 65-62
vs. No. 13 Florida	Feb. 25, 2017 Feb. 4, 2017	W, 65-62 W, 76-66
at No. 24 Florida	Feb. 4, 2017	L, 88-66
vs. No. 2 Kansas	Jan. 28, 2017	L, 79-73
vs. No. 24 South Carolina	lan 21 2017	
	Jan. 21, 2017	W, 85-69 L, 73-70
at No. 10 Louisville	Dec. 21, 2016	
vs. No. 7 North Carolina (Las Vegas)	Dec. 17, 2016	W, 103-100
vs. No. 11 UCLA	Dec. 3, 2016	L, 97-92
vs. No. 13 Michigan St. (New York)	Nov. 15, 2016	W, 69-48
vs. No. 14 Indiana	March 19, 2016	L, 73-67
vs. No. 17 Texas A&M (SECT)	March 13, 2016	Ŵ, 82-77
at No. 4 Kansas	Jan. 30, 2016	L, 90-84
		L, 30-04
vs. No. 16 Louisville	Dec. 27, 2015	W, 75-73 W, 74-63 L, 71-64
vs. No. 5 Duke (Chicago)	Nov. 17, 2015	W, /4-63
vs. No. 3 Wisconsin (NCAA)	April 4, 2015 March 28, 2015	L, 71-64
vs. No. 8 Notre Dame (NCAA)	March 28, 2015	W, 68-66
vs. No. 20 W. Virginia (NCAA)	March 26, 2015	W 78-39
vs. No. 21 Arkansas (SECT)	March 15, 2015	W, 78-39 W, 78-63
vs. No. 19 Arkansas (SECT)		W, 70 03
vs. No. 18 Arkansas	Feb. 28, 2015	W, 84-67
at No. 4 Louisville	Dec. 27, 2014	W, 58-50
vs. No. 21 North Carolina	Dec. 15, 2014	W, 84-70
vs. No. 6 Texas vs. No. 5 Kansas (Indianapolis) vs. No. 18 UConn (NCAA)	Dec. 13, 2014 Dec. 5, 2014	W, 63-51 W, 72-40
vs. No. 5 Kansas (Indianapolis)	Nov. 18, 2014	W, 72-40
vs. No. 18 UConn (NCAA)	April 7, 2014	1.60-54
vs. No. 12 Wisconsin (NCAA)	April 5 2014	\\\\ 7/1 ₋ 72
vs. No. 12 Wisconsiii (NCAA)	March 20 2014	W, 74-73
vs. No. 7 Michigan (NCAA)	March 30, 3014	VV, 75-72
vs. No. 5 Louisville (NCAA)	April 5, 2014 March 30, 3014 March 28, 2014	W, 74-73 W, 75-72 W, 74-69 W, 78-76
vs. No. 2 Wichita St. (NCAA)	March 23, 2014	W, 78-76
vs. No. 1 Florida (SECT) at No. 1 Florida	March 16 2014	L, 61-60
at No. 1 Florida	March 8, 2014	L, 84-65
vs. No. 3 Florida	Feb 15 2014	L, 69-59
vs. No. 4 Louisville	Dec 28 2013	W, 73-66
at No. 18 North Carolina	Dec. 26, 2013	1 92 77
at NO. 16 NOITH Carollia	Dec. 28, 2013 Dec. 14, 2013	L, 82-77
vs. No. 20 Baylor (Dallas) vs. No. 2 Michigan St. (Chicago) vs. No. 11 Florida at No. 7 Florida at No. 16 Ole Miss at No. 4 Louisville vs. No. 9 Duke (Atlanta)	Dec. 6, 2013	L, 67-62
vs. No. 2 Michigan St. (Chicago)	Nov. 12, 2013	L, 78-74
vs. No. 11 Florida	March 9, 2013	W, 61-57
at No. 7 Florida	Feb. 12, 2013	L, 69-52
at No. 16 Ole Miss	lan 29 2013	W, 87-74
at No. 10 Ole Wilso	Dec 20 2012	L, 80-77
at No. 4 Louisville	Nev. 12, 2012	L, 80-77
	Dec. 29, 2012 Nov. 13, 2012 April 2, 2012 March 31, 2012 March 25, 2012 March 10, 2012 March 4, 2012 March 4, 2012 Feb. 7, 2012 Dec. 31, 2011 Nov. 15, 2011	L, 75-68
vs. No. 6 Kansas (NCAA) vs. No. 17 Louisville (NCAA) vs. No. 9 Baylor (NCAA)	April 2, 2012	W, 67-59 W, 69-61 W, 82-70
vs. No. 17 Louisville (NCAA)	March 31, 2012	W, 69-61
vs. No. 9 Baylor (NCAA)	March 25, 2012	W. 82-70
vs No 16 Indiana (NCAA)	March 23 2012	W 87-71
vs No 22 Florida	March 10, 2012	W 74-71
at No. 16 Florida	March 4 2012	W, 74 FO
vs. No. 16 Indiana (NCAA) vs. No. 22 Florida at No. 16 Florida	T-1- 7 2012	W, 74-33
vs. No. 8 Florida	Feb. 7, 2012	W, 82-70 W, 87-71 W, 74-71 W, 74-59 W, 78-58 W, 69-62 W, 73-72 W, 75-65 L, 56-55 W, 76-69
vs. No. 4 Louisville	Dec. 31, 2011	W, 69-62
vs. No. 5 North Carolina	Dec. 3, 2011	W, 73-72
vs. No. 12 Kansas (New York)	Nov. 15, 2011 April 2, 2011 March 27, 2011 March 25, 2011	W, 75-65
vs. No. 9 UConn (NCAA)	April 2, 2011	L. 56-55
vs. No. 7 N. Carolina (NCAA)	March 27 2011	W 76-69
vs. No. 1 Ohio State (NCAA)	March 25, 2011	W 62 60
vs. No. 1 Ohio State (NCAA) vs. No. 22 W. Virginia (NCAA)	March 10 2011	W, 02-00
VS. NO. 22 VV. Virginia (NCAA)	March 25, 2011 March 19, 2011 March 13, 2011	VV, 71-63
vs. No. 12 Florida (SECT)	March 13, 2011	W, 70-54
vs. No. 21 Vanderbilt vs. No. 13 Florida	March 13, 2011 March 1, 2011 Feb. 26, 2011	W, 76-69 W, 62-60 W, 71-63 W, 70-54 W, 68-66 W, 76-68
vs. No. 13 Florida	Feb. 26, 2011	W, 76-68
at No. 21 Vanderbilt	Feb. 12, 2011	
at No. 22 Louisville	Dec 31 2010	W 78-63
at No. 22 Louisville vs. No. 23 N. Dame (Louisville)	Doc 9 2010	W, 70 03
vs. No. 13 Machineton (Marvil)	Nov. 22. 2010	W, 78-63 W, 72-58 W, 74-67
vs. No. 13 Washington (Maui)	Nov. 23, 2010 March 27, 2010 March 13, 2010	vv, /4-6/
vs. No. 6 W. Virginia (NCAA)	March 27, 2010	L, /3-66
vs. No. 15 Tennessee (SECT)	March 13, 2010	L, 73-66 W, 74-45 L, 74-65
at No. 19 Tennessee	Feb. 27, 2010	L, 74-65
at No. 17 Vanderbilt	Feb. 20, 2010	W. 58-56
vs. No. 12 Tennessee	Feb. 13, 2010	W, 58-56 W, 73-62
vs. No. 25 Ole Miss	Feb. 2, 2010	W, 85-75
	lan 20 2010	vv, 65-75
vs. No. 21 Vanderbilt	Jan. 30, 2010 Dec. 9, 2009	W, 85-72 W, 64-61
vs. No. 14 UConn (New York)	Dec. 9, 2009	w, 64-61
vs. No. 10 North Carolina	Dec. 5, 2009	W, 68-66

Calipari's Record at UK vs:

vs. No. 1	1-2
vs. Top 3	2-6
vs. Top 5	9-10
vs. Top 10	19-15
vs. Top 15	30-17
vs. Top 20	40-21
vs. Top 25	50-23
Home	18-3
Away	5-9
Neutral	27-11
SEC Tourney	4-1
NCAA Tourney	15-6

Another Milestone Reached: 700 Victories

With Kentucky's win over UIC on Nov. 26, 2017, John Calipari became just the 39th coach to reach 700 on-court wins, regardless of classification. Only 27 coaches have done it with at least 10 seasons at the Division I level.

Calipari became the fourth-fastest coach to 700 on-court wins ever. Only Adolph Rupp (836 games), Jerry Tarkanian (876 games) and Roy Williams (879 games) did it faster.

First-Ballot Hall of Famer

Kentucky men's basketball coach John Calipari joined basketball's fraternity of legends in September 2015 after being elected to the Naismith Memorial Basketball Hall of Fame on the first ballot.

Calipari joined an elite group of basketball players and coaches in the Naismith Hall of Fame, considered to be one of the ultimate honors in the sport.

The Class of 2015 included Calipari, Dick Bevetta, Wildcat Louie Dampier, Lindsay Gaze, Tom Heinsohn, John Isaacs, Spencer Haywood, Lisa Leslie, Dikembe Mutombo, George Raveling and JoJo White.

Cal in Elite Company with Conference Championships

Kentucky men's basketball coach John Calipari added another first to his Hall of Fame career in 2017.

When Kentucky clinched at least a share of the 2017 Southeastern Conference championship by beating Vanderbilt on Feb. 28, 2017, he made history as a head coach. Calipari is the first NCAA Division I coach to lead three different programs (UMass, Memphis, Kentucky) to five on-court regular-season league titles five different times. He won the Atlantic 10 at the helm of UMass in 1992, 93, 94, 95 and 96. Memphis claimed the Conference USA crown in 2004, 06, 07, 08 and 09. Kentucky has captured the SEC five times in 2010, 12, 15, 16 and 17.

Perhaps more impressive is that Calipari has 29 combined regular-season and tournament championships. That trails only Mark Few of Gonzaga (30 titles) among all active coaches. All-time, Calipari trails only the great Adolph Rupp (41), Dean Smith (30) and Few.

Calipari Wins 200th Career Game at UK in Record Time

With a thrilling 75-73 victory over rival Louisville on Dec. 26, 2015, John Calipari captured his 200th career win at Kentucky faster than any coach in UK history -- and nearly faster than anyone has ever done it at any school.

Calipari reached the 200-win plateau in his 240th career game at Kentucky. Rick Pitino, previously the fastest to 200 wins at UK prior to Calipari, didn't capture his 200th Wildcat win until his 249th game. The legendary Adolph Rupp reached 200 during his 250th game.

Not only did Calipari reach the 200-win mark in record pace at Kentucky, he also nearly set the all-time Division I mark. With the win over U of L, he became the second-fastest Division I men's basketball coach to reach 200 victories at a single school, behind only LIU-Brooklyn's Clair Bee, who achieved the feat in 231 games.

Calipari is one of just 11 head coaches in Division I men's basketball history with at least 200 victories at two different schools and just the fifth coach at Kentucky to reach the 200-win plateau.

He's currently the only coach in NCAA history with at least 189 victories at three different schools.

And Cal Wins 250th in Record Fashion As Well

John Calipari reached his 250th career win at Kentucky with a 73-63 come-from-behind victory vs. Utah Valley for the 2017-18 season opener. Calipari reached 250 wins at UK faster than any other Wildcat coach. It took legendary UK coach Adolph Rupp 312 games to reach 250 wins, whereas it took Calipari just 303.

There's No Place Like Home

Since the 2000-01 season, John Calipari-coached teams have posted a 294-25 (.922) record at home. At UK, Coach Cal is 141-6 (.959)

In five of Calipari's eight full seasons at Kentucky, the Wildcats have posted an undefeated record at home, including a school-record 19-0 mark during the 2014-15 season.

Calipari owns both of UK's longest winning streaks in the arena. He began his career at UK with a 54-game winning streak at Rupp Arena. It was the longest winning streak since the arena opened in 1976. With a win over Georgia on Feb. 9, 2016, he secured the second-longest streak in the storied building at 34 games (which ended at 42).

Coach	Streak (Yrs)
John Calipari	54 (2010-13)
John Calipari	42 (2014-17)
Rick Pitino	33 (1992-94)
Joe B. Hall	30 (1981-82)
Rick Pitino	27 (1995-97)
	John Calipari John Calipari Rick Pitino Joe B. Hall

Life Away From Home Isn't So Bad Either

As good as John Calipari's team's have been at home, they're nearly as good in hostile environments on the road. Dating back to the 2005-06 season, Calipari has recorded an 88-37 (.704) record on the road.

At neutral-site venues, Kentucky is 67-15 all-time under Calipari.

Calipari at No. 1

John Calipari is one of just two coaches (Frank McGuire) to lead three programs to a No. 1 ranking. With UK's No. 1 ranking in 2016-17, Calipari has guided six of his last eight and seven of his last 10 teams to the No. 1 ranking (and the ninth time he's done it overall).

When Coach Cal's teams have been at the top, they've been difficult to knock off:

- Calipari is 110-12 (.902) as the top-ranked Associated Press Top 25 coach in the country
- He's 69-7 (.908) when his team is at the top of the AP Top 25 as UK's head coach
- Calipari tallied a 32-4 mark at UMass when the Minutemen were No. 1 and he was 9-1 at Memphis when he had the Tigers at the pinnacle of the rankings
- Through games on Dec. 9, Calipari (110) trails only Duke's Mike Krzyzewski (205) in active coaches with victories at No. 1

AHEAD OF THE BARON OF THE BLUEGRASS

- Legendary coach Adolph Rupp won 876 career games while he was the coach of UK. He also led Kentucky to five NCAA titles during his 41-year tenure.
- John Calipari is ahead of the pace set by the legend as far as victories to begin his career at UK. Also, Calipari (.826) is ahead of Rupp (.822) in total UK career winning percentage.

Coach	Games	Record	Next Game (312th Game)
John Calipari	311	257-54	vs. Virginia Tech (Dec. 16)
Adolph Rupp	311	249-62	def. Ohio 61-38 (Feb. 19, 1945)
Tubby Smith	311	241-70	lost to UConn 87-83 (March 19, 2006)
Joe B. Hall	311	236-75	def. LSU 52-50 (Jan. 5, 1983)
Rick Pitino	270	220-50	End of UK coaching career at 270th game



UK vs. AP Ranked Foes Under Cal

Record as AP Top-Ranked Coach Since 2009-10

Coach	Schools	Records
1. John Calipari	Kentucky	69-7
2. Mike Krzyzewski	Duke	39-6
3. Bill Self	Kansas	39-7
4. Jay Wright	Villanova	16-4
5. Jim Boeheim	Syracuse	15-4
6. Tom Crean	Indiana	14-3
7. Thad Matta	Ohio State	13-2
8. Sean Miller	Arizona	12-1
9. Billy Donovan	Florida	11-1
10. Mark Few	Gonzaga	10-2

Record as AP Top-Ranked Coach Active

Schools	Records
Duke	205-30
UK, Memphis, UMass	110-12
UNC, Kansas	95-18
Kansas	41-8
Illinois	30-2
Syracuse	24-5
	22-3
Cincinnati	20-4
Villanova	16-4
Indiana	14-3
	Duke UK, Memphis, UMass UNC, Kansas Kansas Illinois Syracuse Ohio State Cincinnati Villanova

through games on Dec. 9, 2017

Calipari has coached 122 career games as a No. 1 team, the fourth most in NCAA history, trailing Krzyzewski (235), John Wooder (228) and Adolph Rupp (131)

• Among coaches who have owned a No. 1 ranking in at least 119 games, Calipari's winning percentage of .902 trails only Wooden (.952) and is ahead of active coach Krzyzewski (.872)

Calipari Unrivaled in Conference

John Calipari has won 15 league regular-season championships (including the 2010, 2012, 2015, 2016 and 2017 SEC championships) eight more than the next-closest coach in the SEC (Ben Howland has seven conference titles). With a 2017 SEC Tournament championship -- Calipari's third straight and fifth at UK -- he owns 14 conference tournament titles, nine more than his closest competitor

He's tallied a 319-93 (.774) all-time record within conference play as a head coach and owns a 111-27 (.804) record since joining the SEC.

30 is the new 20

With a road win at Alabama on Feb. 11, John Calipari notched his 23rd consecutive season of 20 or more on-court wins as a collegiate head coach. He leads all active coaches with that streak, ahead of Mike Krzyzewski (21), Bill Self (19) and Jim Boeheim (17).

With a first-round win over Northern Kentucky in the 2017 NCAA Tournament, Calipari and the Cats clinched a 30-win season for the fourth time in his eight seasons as head coach. Calipari has 10 seasons with 30 or more on-court wins. Only Krzyzewski (13) and Roy Williams (11) have more 30-win seasons as an active head coach. Calipari is the first coach in NCAA Division I history to record five straight on-court 30-win seasons, notching 30 wins in consecutive seasons from 2005-06 to 2009-10.

The Success Rate

John Calipari has graduated 100 percent of the players (17 of 17) who have been eligible to receive their diploma by the end of their senior years and exhausted their athletic eligibility. Of that group, Patrick Patterson, Jarrod Polson and Alex Poythress completed their degrees in three years.

In the NCAA's Academic Progress Rate, which measures eligibility, retention and graduation, UK has posted a single-year Academic Progress Rate of 977 or higher in every season under Calipari, including a perfect 1,000 in the last four single-year reports. Kentucky's four-year composite score in the most recent report, which was released in May, was a 1,000, earning the team an NCAA academic award for the third year in a row for finishing in the top 10 percent of Division I men's basketball programs.

Under Calipari, the Wildcats routinely post a 3.0 grade-point average or better.

Dream Maker

Darius Miller Kyle Wiltjer

Cauley-Stein

As someone who prides himself on helping young men reach their dreams, Coach Cal has helped 42 players get selected in the NBA Draft during his college coaching career, including 31 over his first eight seasons at Kentucky, which is more than any other coach.

- Four No. 1 overall selections (Derrick Rose, John Wall, Anthony Davis and Karl-Anthony Towns) during the nine drafts from 2008 to 2016. No other coach has more than two No. 1 picks
- In 2010, five of his UK players were selected in the first round for the first time in NBA history
- His six players in the 2012 and 2015 NBA drafts are the most in the two-round era

All-Time Calipari Draft Picks

All Time eamp	arr Brai	CITCRE
Player (School)	Round	Year (Overall)
Bam Adebayo (UK)	First	2017 (14)
Eric Bledsoe (UK)	First	2010 (18)
Devin Booker (UK)	First	2015 (13)
Antonio Burks (MEM)	Second	2004 (36)
Marcus Camby (UMASS)	First	1996 (2)
Rodney Carney (MEM)	First	2006 (16)
DeMarcus Cousins (UK)	First	2010 (5)
Willie Cauley-Stein (UK)	First	2015 (6)
Anthony Davis (UK)	First	2012 (1)
Joey Dorsey (MEM)	Second	2008 (33)
C. Douglas-Roberts (MEM)	Second	2008 (40)
Robert Dozier (MEM)	Second	2009 (60)
Tyreke Evans (MEM)	First	2009 (4)
De'Aaron Fox (UK)	First	2017 (5)
Archie Goodwin (UK)	First	2013 (29)
Josh Harrellson (UK)	Second	2011 (45)
Andrew Harrison (UK)	Second	2015 (44)
Dakari Johnson (UK)	Second	2015 (48)
Terrence Jones (UK)	First	2012 (18)
Enes Kanter (UK)	First	2011 (3)
Michael Kidd-Gilchrist	First	2012 (2)
Brandon Knight (UK)	First	2011 (8)
Skal Labissiere (UK)	First	2016 (28)
Doron Lamb (UK)	Second	2012 (42)
DeAndre Liggins (UK)	Second	2011 (53)
Trey Lyles (UK)	First	2015 (12)
Darius Miller (UK)	Second	2012 (46)
Malik Monk (UK)	First	2017 (11)
Jamal Murray (UK)	First	2016 (7)
Nerlens Noel (UK)	First	2013 (6)
Daniel Orton (UK)	First	2010 (29)
Patrick Patterson (UK)	First	2010 (14)
Julius Randle (UK)	First	2014 (7)
Lou Roe (UMass)	Second	1995 (30)
Derrick Rose (MEM)	First	2008 (1)
Marquis Teague (UK)	First	2012 (29)
Karl-Anthony Towns (UK)	First	2015 (1)
Tyler Ulis (UK)	Second	2016 (34)
Dajuan Wagner (MEM)	First	2002 (6)
John Wall (UK)	First	2010 (1)
Shawne Williams (MEM)	First	2006 (17)
James Young (UK)	First	2014 (17)

UK Collegiate Awards Under Calipari

All-America Honors	All-SEC	
DeMarcus Cousins (2010)	D. Cousins (2010)	1st (Coaches/AP)
AP (1), NABC (2), USBWA (2), SN (2)	P. Patterson (2010)	1st (Coaches)/2nd (AP)
(-)/ (-)/ (-)/ (-/	John Wall (2010)	1st (Coaches/AP)
John Wall (2010)	T. Jones (2011)	
AP (1), NABC (2), USBWA (2), SN (2)	B. Knight (2011)	1st (Coaches)/2nd (AP)
AP (1), NADC (2), USBVVA (2), SN (2)		
A D (0040)	Anthony Davis (2012	
Anthony Davis (2012)	M. Kidd-Gilchrist (201	
AP (1), NABC (2), USBWA (2), SN (2)	T. Jones (2012)	2nd (Coaches/AP)
	Doron Lamb (2012)	2nd (Coaches)
Michael Kidd-Gilchrist (2012)	Nerlens Noel (2013)	1st (Coaches/AP)
AP (3), USBWA (2), NABC (3), SN (2)	Julius Randle (2014)	1st (Coaches/AP)
	James Young (2014)	2nd (Coaches)
Julius Randle (2014)	Devin Booker (2015)	
NABC (3)	W. Cauley-Stein (2015)	
14/15C (3)	Aa. Harrison (2015)	
Willia Caulay Stain (2015)		
Willie Cauley-Stein (2015)	K. Towns (2015)	
NABC (1), USBWA (1), SN (1)	Tyler Ulis (2016)	
	Jamal Murray (2016)	
Karl-Anthony Towns (2015) SN (3)	Malik Monk (2017)	
	De'Aaron Fox (2017)	1st (Coaches/AP)
Tyler Ulis (2016)	Bam Adebayo (2017	2nd (Coaches/AP)
ÁP (1), SN (1), ÚSBWA (2), NABC (2)	, ,	, , , , , ,
(// - (//	All-SEC Defensive Te	am
Malik Monk (2017)	Patrick Patterson	2010
SN (2), USBWA (2), NABC (2), AP (2)	DeAndre Liggins	2011
3N (2), USBNA (2), NABC (2), AF (2)	DEAHUI E LIGGIIIS	2011

All-SEC Defensive T	eam
Patrick Patterson	2010
DeAndre Liggins	2011
Anthony Davis	2012
Michael Kidd-Gilchr	ist 2012
Nerlens Noel	2013
Willie Cauley-Stein	2013
Willie Cauley-Stein	2015

		Anthony Davis	2012
SEC Player of the Ye	ar	Michael Kidd-Gilchri	st 201
John Wall	2010 (Coaches/AP)	Nerlens Noel	2013
Anthony Davis	2012 (Coaches/AP)	Willie Cauley-Stein	2013
Tyler Ulis	2016 (Coaches/AP)	Willie Cauley-Stein	2015
Malik Monk	2017 (AP)	Tyler Ulis	2016
SEC Defensive		Coaches' All-SEC Fre	shman T
Player of the Year		Eric Bledsoe	2010
Anthony Davis	2012 (Coaches)	DeMarcus Cousins	2010
Nerlens Noel	2013 (Coaches)	John Wall	2010

SEC Freshman(Coach	es)/Ne	ewcomer(AP)	Doron Lami Anthony Da
of the Year	.,		Michaeĺ Kid
DeMarcus Cousins		(Coaches)	Willie Caule
John Wall	2010		Archie Goo
Terrence Jones		(Coaches/AP)	Nerlens No
Anthony Davis		(Coaches/AP)	Alex Poythr
Nerlens Noel		(Coaches/AP)	Julius Rand
Julius Randle		(Coaches/AP)	James Youn
Karl-Anthony Towns			Devin Book
Malik Monk	2017	(Coaches/AP)	Trey Lyles
			Karl-Anthor
SEC Sixth Man of the	Year		Tvler Ulis

2012 (Coaches) 2013 (Coaches)

Deviu Rooker	2015 (Coacnes
CoSIDA Academic Alex Poythress (2n	

2013 2015 2016
shman Team
2010
2010
2010
2011
2011
2011
2012
t 2012
2013
2013
2013
2013
2014
2014
2015
2015
2015
2015
2016
2017
2017
2017

NCAA Final Four Team				
Anthony Davis (MVP) 2				
Michael Kidd-Gilchrist	2012			
	1012			
Julius Randle 2	014			
James Young 2	014			

NCAA Regional Touri	namei
DeMarcus Cousins	2010
John Wall	2010
Josh Harrellson	2011
B. Knight (MVP)	2011
DeAndre Liggins	2011
M. Kidd-Gilchrist (MVP)	2012
Anthony Davis	2012
Doron Lamb	2012
Aaron Harrison	2014
Marcus Lee	2014
Julius Randle (MVP)	2014
Willie Cauley-Stein	2015
Andrew Harrison	2015
K. Towns (MVP)	2015
De'Aaron Fox	2017
Isaac Humphries	2017

SEC All-Tournament	
John Wall	2010
Eric Bledsoe	2010
DeMarcus Cousins	2010
Darius Miller	2011
Brandon Knight	2011
Josh Harrellson	2011
Anthony Davis	2012
Terrence Jones	2012
Aaron Harrison	2014
Julius Randle	2014
Willie Cauley-Stein	2015
Aaron Harrison	2015
Andrew Harrison	2015
Jamal Murray	2016
Tyler Ulis	2016
Bam Adebayo	2017
De'Aaron Fox	2017
Dominique Hawkins	2017
Dominique Hawkins	2017

SEC Tournament M	VP
John Wall	2010
Darius Miller	201
Willie Cauley-Stein	201
Tyler Ulis	201
De'Aaron Fox	201



- Churned out 31 NBA Draft picks, 24 first-rounders, three No. 1 overall selections, seven top-five picks and 17 lottery picks at Kentucky
- Of the 49 players who have finished their college careers at Kentucky under Calipari, 31 have been selected in the NBA Draft (63.3 percent)
- Of the 21 players at UK who have declared for the NBA Draft after their freshman seasons, all 21 have been first-round picks. He is 25 for 25 in that regard when including his players from Memphis
- Dating back to the 2008 draft, 36 players under Coach Cal have been taken in the NBA Draft, including 26 first-rounders
- Only coach to produce the top two picks in the same draft (2012 Anthony Davis and Michael Kidd-Gilchrist)
- Produced a top-10 pick in 10 straight drafts since 2008. No other school has had a first-rounder in each of the last nine drafts

Developing Talent

John Calipari hasn't just signed the best talent in the country while he's been at Kentucky; he's been the best at developing that talent and getting it ready for the next level.

Of the 27 top-25 Rivals.com players Kentucky has signed and have completed their college eligibility, 24 were drafted and 21 were selected in the first round. Those draft numbers don't include Wenyen Gabriel, Sacha Killeya-Jones, transfers or the 2017 class, all of whom are still in school.

But that's only half the story. Calipari's players don't just make it to the pros; they're better prepared than anyone else. The proof is in the numbers.

Over the course of his career, Calipari's more than 45 NBA pros have nearly \$1.5 billion in NBA contracts alone, which doesn't include endorsement deals and overseas contracts. Of his UK players in the NBA, they've earned more than \$1 billion in guaranteed contracts.

Double-Digit Win Streaks

Kentucky's 38-game winning streak in 2014-15 was historic, but it wasn't completely out of the norm for John Calipari. With UK's 14-game winning streak at the end of the 2016-17 season, Calipari has 18 streaks in his career where his teams have won 10 or more consecutive games during the season.

They've won 15 or more straight games nine times, 20 or more six times, 25 or more five times, and 30 or more one time. Kentucky 14-game winning streak before its season-ending loss last season was its longest since the 38-game winning streak in 2014-15.

1. 38 Kentucky, 20	14-15 1	0. 14 Kentucky, 2016-17
2. 27 Memphis, 20	08-09	14 UMass, 1991-92
3. 26 Memphis, 20	07-08 1	2. 12 Memphis, 2007-08
26 UMass, 1995-	-96	12 Memphis, 2002-03
5. 25 Memphis, 20	06-07	12 UMass, 1992-93
6. 24 Kentucky, 20	11-12 1	5. 11 Memphis, 2003-04
7. 19 Kentucky, 20	09-10 1	6. 10 Memphis, 2001-02
8. 16 UMass, 1994	-95	10 UMass, 1993-94
9. 15 Memphis, 20	05-06	10 Kentucky, 2010-11

Calipari Knows Defense

John Calipari's 2014-15 Kentucky Wildcat team was heralded as one of the best defensive teams ever. However, defense has always been a staple of Calipari-coached teams. Dating back to complete NCAA records beginning in 2001-02, Calipari's teams have been among national leaders in several critical defensive categories.

Year	FG % Def.	Rebound Margin	Scoring Margin	Blocks
2001-02 (UM)	13th (39.5)	11th (+6.6)	15th (+11.2)	54th (4.4)
2002-03 (UM)	28th (40.6)	44th (+4.1)	32nd (+8.0)	26th (5.1)
2003-04 (UM)	34th (40.5)	58th (+3.4)	48th (+7.1)	20th (5.0)
2004-05 (UM)	4th (38.4)	75th (+2.9)	62nd (+5.9)	13th (5.4)
2005-06 (UM)	2nd (38.0)	9th (+6.7)	5th (+14.6)	8th (6.4)
2006-07 (UM)	12th (39.0)	28th (+5.3)	5th (+5.8)	12th (5.9)
2007-08 (UM)	12th (39.1)	16th (+6.2)	2nd (+18.0)	8th (6.1)
2008-09 (UM)	1st (37.1)	19th (+6.1)	2nd (+16.3)	7th (6.0)
2009-10 (UK)	3rd (37.8)	4th (+8.1)	6th (+14.3)	4th (7.2)
2010-11 (UK)	15th (39.4)	60th (+3.6)	13th (+11.4)	3rd (6.3)
2011-12 (UK)	1st (37.4)	12th (+6.8)	1st (+16.8)	1st (8.6)
2012-13 (UK)	30th (39.2)	48th (+4.3)	48th (+8.2)	3rd (6.6)
2013-14 (UK)	59th (41.1)	2nd (+9.4)	43rd (+8.2)	13th (5.9)
2014-15 (UK)	1st (35.4)	15th (+6.8)	1st (+20.1)	2nd (6.9)
2015-16 (UK)	24th (39.7)	39th (+5.2)	17th (+11.4)	6th (5.8)
2016-17 (UK)	98th (42.4)	39th (+4.7)	9th (+13.4)	15th (5.3)
2017-18 (UK)	28th (38.1)	31st (+8.0)	67th (+12.7)	7th (6.6)

rankings through Dec. 10

Former Players' NBA Awards NBA Player of the Year John Wall (3rd) 2017 Tyreke Evans (1st) 2010 John Wall 2016 Derrick Rose 2011 D. Cousins (2nd) 2016 Derrick Rose (1st) 2010 **DeMarcus Cousins** 2015 Anthony Davis (1st) 2015 Marcus Camby (1st) 1997 Anthony Davis 2015 NBA Rookie of the Year D.Cousins (2nd) 2015 John Wall 2015 Karl-Anthony Towns 2016 Derrick Rose (1st) 2012 **All-NBA Defensive Team** Anthony Davis 2014 Tyreke Evans 2010 Derrick Rose (1st) 2011 Anthony Davis (2nd) 2017 John Wall 2014 Derrick Rose Anthony Davis (2nd) 2015 Derrick Rose 2012 2009 All-NBA Rookie Team John Wall (2nd) Derrick Rose 2011 2015 NBA Defensive Player of Jamal Murray (2nd) 2017 Marcus Camby (1st) Derrick Rose 2008 2010 K.Towns (1st) 2016 Marcus Camby (1st) 2007 the Year Marcus Camby Devin Booker (1st) 2016 Marcus Camby (2nd) 2006 NBA All-Star Game MVP W.Cauley-Stein (2nd) 2016 Marcus Camby (2nd) 2005 Anthony Davis **NBA Cares Community Assist** Nerlens Noel (1st) 2015 Anthony Davis (1st) **NBA Rising Stars Challenge** Award 2013 **NBA All-Star Team DeMarcus Cousins** M. Kidd-Gilchrist (2nd) 2013 D. Cousins John Wall Brandon Knight (1st) 2012 Anthony Davis 2017 Jamal Murray 2017 D. Cousins (1st) 2011 John Wall 2017 John Wall 2011 All-NBA Team 2011 **DeMarcus Cousins** 2016 Tyreke Evans 2010 Anthony Davis (1st) 2017 Eric Bledsoe (2nd) 2011 Anthony Davis

Recruiting Trail

The Wildcats have signed more top-25 players under John Calipari's leadership than any other school. Nearly a quarter of all Rivals' top-10 prospects nationally over the past nine classes have signed with Coach Cal and the Cats.

nine classes have signed with Coach Cal and the Cats.					
PLAYER (YEAR)	ESPN	RIVALS	247	MCD	JB
Tyler Herro ('18)	27	38	40		
Keldon Johnson ('18)	7	18	11		
Immanuel Quickley (*18)	12	10	13		
Jemarl Baker ('17)	66 11~	82 10~	90 11		
Hamidou Diallo ('17) Shai Gilgeous-Alexander ('17)	35	34	20		
Quade Green ('17)	24	22	33	Υ	Υ
Kevin Knox ('17)	10	10	18	Ÿ	Ÿ
Nick Richards (17)	17	17	15	Υ	Υ
Jarred Vanderbilt ('17)	19	14	12	Υ	Υ
PJ Washington ('17)	12	15	9	Υ	Υ
Bam Adebayo ('16)	5	7	12	Υ	Υ
Brad Calipari ('16)	NR 6	NR	NR 6	Υ	Υ
De'Aaron Fox ('16) Wenyen Gabriel ('16)	14	6 13	14	Ť	Ϋ́
Sacha Killeya-Jones ('16)	24	24	25	Υ	•
Malik Monk ('16)	9	9	10	Y	Υ
Tai Wynyard ('16)	NR	NR	NR		
Isaiah Briscoe ('15)	13	10	16	Υ	Υ
Jonny David ('15)	NR@	NR@			
Isaac Humphries ('15)	49	NR^	62		.,
Skal Labissiere ('15)	2 42	1 48	2 74		Y Y
Charles Matthews ('15) Jamal Murray ('15)	NA^	9	10		ī
Dillon Pulliam (15)	NA#	NA#	NA#		
Devin Booker ('14)	18	29	22	Υ	Υ
Trey Lyles ('14)	6	13	17	Υ	Υ
Karl-Anthony Towns ('14)	9	5	2	Υ	Υ
Tyler Ulis ('14)	25	21	20	Υ	Υ
EJ Floreal ('13)	NR@	NR@			
Aaron Harrison (*13)	9	7	5	Y	Y
Andrew Harrison (*13)	5 NR	5 NR	3 151	Υ	Υ
Dominique Hawkins ('13) Dakari Johnson ('13)	7	9	8	Υ	Υ
Marcus Lee ('13)	25	19	14	Y	Ý
Julius Randle ('13)	3	2	2	Υ	Υ
Derek Willis ('13)	NR	115	58		
James Young ('13)	8	11	10	Υ	Υ
Archie Goodwin ('12)	15	14	18	Υ	Υ
Willie Cauley-Stein ('12)	40 NA#@	40 NA#@	47 NA#@		
Tod Lanter ('12) Julius Mays ('12)	NA#	NA#	NA#		
Nerlens Noel ('12)	1	2	1		Υ
Alex Poythress ('12)	13	8	7	Υ	Υ
Twany Beckham ('11)	NA#	NA#	NA#		
Anthony Davis ('11)	1	2	1	Υ	Υ
Ryan Harrow ('11)	NA#	NA#	NA#		
M. Kidd-Gilchrist ('11)	4 NB@	3	2	Υ	Υ
Sam Malone ('11) Brian Long ('11)	NR@ NR@	NR@	NR@ NR@		
Marquis Teague ('11)	8	5	6	Υ	Υ
Kyle Wiltjer ('11)	19	22	21	Υ	Υ
Terrence Jones ('10)	9	13	8*	Υ	Υ
Enes Kanter ('10)	25	3	3*		
Brandon Knight ('10)	4	6	6*	Υ	Υ
Doron Lamb ('10)	29	21	28*	Υ	Υ
Jarrod Polson ('10) Stacey Poole, Jr. ('10)	NR@ 51	NR@ 33	NR*@ 67*	'	
Eloy Vargas ('10)	NA#	NA#	NA*#		
Eric Bledsoe ('09)	NR	23	37*		
DeMarcus Cousins ('09)	4	2	3*	Υ	Υ
Darnell Dodson ('09)	NA#	NA#	NA*#		
Jon Hood ('09)	92	40	46*		
Daniel Orton ('09)	13	22	17* 2*		Y
John Wall ('09)	5	1	2*		Υ
Top-10 Players	21		21		
Top-25 Players	38		39		
Top-50 Players	44	47 4	15		
McDonald's All-Americans	anc			30	

^{*} Scout.com ranking | ~ final ranking in the 2017 class before early enrollment | ^ reclassified after final rankings were released | # transfer | @ joined team as walk-on

Jordan Brand Classic All-Americans



A "players-first" coach with a penchant for helping people reach their dreams, John Calipari, a Naismith Memorial Basketball Hall of Famer, has guided six teams to the Final Four, led one to a national championship and helped 42 players get selected in the NBA Draft during his 25-year college coaching career.

Calipari guided Kentucky to its eighth national championship and his first national title in 2012. In becoming only the second coach in NCAA history to lead three different schools to the Final Four, he has racked up more than 600 victories, 18 NCAA Tournament appearances, six Final Fours and numerous national coach of the year honors.

In 2015, Coach Cal led college basketball's first ever 38-0 team, and became one of just three coaches to make four Final Fours in a five-year span. At the end of the season, Calipari became the 96th coach to join the Naismith Memorial Basketball Hall of Fame.

While building a program out of obscurity at Massachusetts, laying the foundation at Memphis and restoring luster at the sport's greatest program at Kentucky, he has totaled the second-most wins in NCAA history in the first 20 years of a college coaching career.

Quite honestly, though, Calipari's on-court success overshadows a much more significant picture. In his goal to lead a players-first program, he has helped 42 players realize their dreams and guide them to NBA Draft selections, including a record five first-round draft picks in 2010. Two years later, six Wildcats heard their names called at the 2012 draft, the most in the two-round draft era. UK, with Calipari's help, would tie those six picks again in 2015, including a record-tying four lottery selections. His four No. 1 overall picks are twice as many as any other coach, and he's had 31 players drafted during his first eight years at Kentucky, including 24 first-round picks.

Calipari's players have entered the league NBA-ready. He's coached an MVP, four All-NBA players, three Rookie of the Year winners, and 10 players from Calipari's first six teams at Kentucky have made the NBA All-Rookie teams.

Much like he did at UMass, where his players graduated at nearly 80 percent, Calipari has stressed academics. Fifteen of his last 18 seniors at Memphis earned their bachelor's degrees, and all 17 players at UK who were eligible to graduate by the end of their senior years walked away with a diploma in hand, including three players who earned their degree in just three years. Calipari's teams routinely have posted a combined team grade-point averages of 3.0 or better.

His foundation, The Calipari Foundation, has raised millions of dollars to help the lives of those in need in the Commonwealth and across the country. In 2010, he used a telethon to raise more than \$1 million for victims of the devastating earthquake in Haiti. He organized another one in 2012 for victims of Superstorm Sandy and another one in 2017 for victims of Hurricane Harvey.

In 2013, Calipari came up with the idea of hosting an annual alumni weekend around his basketball fantasy experience with the intent to raise money for charity. After generating \$350,000 for selected organizations and charities during the inaugural game, the weekend (the game and the fantasy experience) has generated more than \$1 million for charity every year since, including in 2014 without the funds from an alumni game and 2016 with a celebrity softball game in place of the traditional basketball game.

In 2017, Coach Cal was named the head coach of the 2017 USA Basketball Men's U19 World Cup Team, which finished third at the 2017 FIBA U19 World Cup in Cairo.

Author of five books, including the New York Times Best Seller "Players First: Coaching from the Inside Out," Calipari is a master of communication and maximizing talent. He lives by the motto that "it's never a matter of how far you have fallen, but instead it's about how high you bounce back."



BIOGRAPHICAL INFORMATION

Date of Birth: Feb. 10, 1959 | Wife: Ellen

Children: Erin, Megan, Brad

Education

Clarion State (1982)

Head Coaching Experience

University of Massachusetts (1989-96) New Jersey Nets (NBA) (1997-99) University of Memphis (2001-09) University of Kentucky (2010-present)

COACHING AWARDS

- 2015 Naismith Memorial Basketball Hall of Fame Inductee
- 2015 AP National Coach of the Year
- 2015 Naismith National Coach of the Year
- 2015 NABC National Coach of the Year
- 2015 The Sporting News National Coach of the Year
- 2015 Adolph Rupp National Coach of the Year
- 2015 SEC Coach of the Year (AP/Coaches)
- 2015 USBWA District IV Coach of the Year
- 2012 Nell & John Wooden Coach of the Year Leadership Award
- 2012 Naismith National Coach of the Year Finalist
- 2012 SEC Coach of the Year (AP/Coaches)
- 2010 Adolph Rupp National Coach of the Year
- 2010 Naismith National Coach of the Year Finalist
- 2010 SEC Coach of the Year (AP)
- 2010 Sporting News SEC Coach of the Year
- 2010 Yahoo! Sports SEC Coach of the Year
- 2010 USBWA District IV Coach of the Year
- 2009 NABC National Co-Coach of the Year
- 2009 Sports Illustrated National Coach of the Year
- 2009 Phelan National Coach of the Year
- 2009 Iba National Coach of the Year Finalist
- 2009 C-USA Coach of the Year
- 2008 Naismith National Coach of the Year
- 2008 C-USA Coach of the Year
- 2008 Iba National Coach of the Year Finalist
- 2008 Phelan National Coach of the Year Finalist
- 2007 Phelan National Coach of the Year Finalist
- 2007 USBWA District IV Coach of the Year
- 2007 Basketball Times South Region Coach of the Year
- 2006 C-USA Coach of the Year
- 2004 NABC District 7 Coach of the Year
- 1996 Naismith National Coach of the Year
- 1996 NABC National Coach of the Year
- 1996 The Sporting News National Coach of the Year
- 1996 Atlantic 10 Coach of the Year
- 1995 Naismith National Coach of the Year Finalist
- 1994 Naismith National Coach of the Year Finalist
- 1994 Atlantic 10 Coach of the Year
- 1993 USBWA District I Coach of the Year
- 1993 Atlantic 10 Coach of the Year
- 1992 Eastern Basketball Coach of the Year



NCAA DIVISION I ACTIVE WINNINGEST COACHES

(On-Court By Percentage - Min. 10 yrs. at Division I level)

NO.	COACH/TEAM	YRS.	PCT.
1.	Mark Few/Gonzaga	18	.817
2.	Roy Williams/UNC	29	.791
3.	John Calipari/Kentucky	25	.782
4.	Mike Krzyzewski/Duke	42	.764
5.	Bill Self/Kansas	24	.763

*numbers going into the 2017-18 season

SINCE 2005-06 ...

Since the 2005-06 season, John Calipari's on-court record ranks him as the winningest coach. Totals through Dec. 9, 2017.

	СОАСН	RECORD
1.	John Calipari	394-68
2.	Bill Self	376-72
3.	Mike Krzyzewski	361-85
4.	Roy Williams	355-101
5.	Mark Few	351-78

MISCELLANEOUS ON-COURT RECORDS

Overall On-Court Record:	702-194 (.783)
March/April Record:	152-42 (.784)
NCAA Record:	51-17 (.750)
Record in Conference Games:	319-93 (.774)
Record in Conference Tournament	:53-12 (.815)

- · Calipari owns the most single-season wins with 38, tying his own record (Memphis in '08 and UK in '12) in 2016 with
- Calipari is one of two coaches (Roy Williams) in NCAA Division I history to have 400 or more wins in the first 16 years as a head coach. Calipari had 416 wins in his first 16 years
- Calipari is the winningest coach in NCAA Division I history for a five-year span with 173 victories (2008-12)
- Calipari is the first coach in NCAA Division I history to record five straight on-court 30-win seasons. Memphis hit the 30-win plateau from 2006-09
- Calipari is one of only two coaches (Rick Pitino) to lead three different schools to a Final Four
- Calipari is one of only three coaches (John Wooden, Mike Kzryzewski) to go to four Final Fours in five seasons
- Calipari started with a 54-0 record in Rupp Arena as head coach of the Wildcats
- Calipari has 31 players that have been chosen in the NBA Draft (24 first-round picks) over the last eight seasons
- Calipari has more wins (327) in a 10-year period (2006-15) than any other coach in college basketball history
- Calinari is the second-fastest Division I men's basketball coach to reach 200 victories at a single school, behind only LIU-Brooklyn's Claire Bee
- Calipari's 29 combined regular season and tournament league titles trail only Mark Few of Gonzaga for the most among active coaches
- Calipari became the fourth-fastest coach to 700 on-court wins, behind only Adolph Rupp, Jerry Tarkanian and Roy Williams

CAL IN CONFERENCE

	CONFERENCE	Tournament	Conference
SEC COACHES	CHAMPIONSHIPS	Championships	Coach of the Year
Avery Johnson, Alabama	0	0	0
Mike Anderson, Arkansas	1	1	1
Bruce Pearl, Auburn	7	2	7
Michael White, Florida	3	0	3
Mark Fox, Georgia	4	0	3
John Calipari, Kentucky	15	14	9
Will Wade, LSU	0	0	1
Cuonzo Martin, Missouri	1	0	1
Andy Kennedy, Ole Miss	0	1	2
Ben Howland, Mississippi State	7	5	3
Frank Martin, South Carolina	0	0	1
Rick Barnes, Tennessee	3	1	5
Billy Kennedy, Texas A&M	5	2	4
Bryce Drew, Vanderbilt	4	2	3
TOTALS	50	28	43

CALIPARI VS. ALL OPPONENTS

Alabama 1	
,	1-0
	1-1
	2-1
	0-6
	3-0
	1-0
	4-0
	9-1
	6-1
	1-2
	2-0
	1-0
	7-1
	2-0
	1-0
	1-0
	2-0
	1-0
	1-0
	1-0
	2-0
	2-3
•	2-0
	2-0
	6-7
	4-0
	1-0
	1-1
	0-1
	1-0
	2-5
	1-0
	1-0
	1-0
	1-0
	4-2
	1-0
	2-0
	1-2
	2-4
	7-0
	4-0
	3-0
	2-0
	1-0
	5-6
	1-1
	0-1
	5-0
	1-0
Furman	1-0

George Mason 1-0	Montana State 1-0
George Washington 8-9	Morehead State 2-0
Georgetown 2-1	Murray State 1-0
Georgia 14-2	Nevada 1-0
Georgia Tech 1-1	New Hampshire 5-0
Gonzaga 4-0	New Mexico 1-0
Grand Canyon 1-0	New Orleans 1-0
Hampton 1-0	NJIT 1-0
Hartford2-0	North Carolina 6-3
Harvard 2-0	North Carolina State 1-0
Hofstra 1-0	North Texas 1-0
Holy Cross 4-1	Northeastern 3-1
Houston	Northern Kentucky 2-0
Howard1-0	Northwestern State 1-0
Illinois 1-1	Notre Dame2-1
Illinois State 1-0	Oakland 1-0
Indiana 3-2	Ohio State 1-2
lowa 0-1	Oklahoma5-1
lowa State	Oklahoma State 0-2
Jackson State 2-0	Old Dominion 2-0
Kansas 3-6	Ole Miss 13-4
Kansas State 2-0	Oral Roberts 1-0
Keene State 1-0	Oregon State 1-0
Kentucky2-4	Pennsylvania 3-0
La Salle 3-0	Penn State 4-4
Lafayette (Pa.) 1-0	Pepperdine 1-0
Lamar 4-0	Pittsburgh 2-1
LIU-Brooklyn1-0	Portland 3-0
Lipscomb 1-0	Princeton 2-0
Long Beach State 1-0	Providence 3-1
Louisiana Tech 1-1	Purdue 2-1
Louisville 14-7	Radford 1-0
Loyola 1-0	Rhode Island 16-2
Lowell 2-1	Rice 4-0
LSU 10-2	Richmond 1-0
Manhattan 2-0	Rider 1-0
Marist 2-0	Robert Morris 1-1
Marguette 3-1	Rutgers 11-4
Marshall 6-0	Saint Louis 4-3
Maryland 5-3	Sam Houston State 1-0
Massachusetts 1-0	Samford 3-0
Memphis 1-0	Santa Clara 1-0
Miami (Fla.) 0-1	Savannah State 1-0
Miami (Ohio) 2-0	Seton Hall 1-0
Michigan1-0	Siena4-0
Michigan State 2-1	SMU 7-0
Middle Tennessee 3-0	South Carolina 13-2
Milwaukee 1-0	South Connecticut 1-0
Mississippi State 11-0	S. Louisiana
Mississippi Valley St 1-0	Southern Cal 2-0
Missouri	Southern Miss 15-4
Monmouth 1-0	Southwest Texas St 1-0

Nontana State1-0	
Norehead State 2-0	
Murray State 1-0	
levada 1-0	
New Hampshire 5-0	
New Mexico 1-0	
New Orleans 1-0	
UIT 1-0	
North Carolina 6-3	
North Carolina State 1-0	
North Texas1-0	
Northeastern 3-1	
lorthern Kentucky 2-0	
Northwestern State 1-0	
Notre Dame 2-1	
Dakland 1-0	
Ohio State 1-2	
Oklahoma 5-1	
Oklahoma State 0-2	
Old Dominion 2-0	
Dle Miss 13-4	
Oral Roberts 1-0	
Oregon State 1-0	
Pennsylvania 3-0	
Penn State 4-4	
epperdine 1-0	
Pittsburgh 2-1	
ortland 3-0	
Princeton 2-0	
Providence 3-1	
Purdue 2-1	
Radford 1-0	
Rhode Island 16-2	
Rice 4-0	
Richmond 1-0	
Rider 1-0	
Robert Morris 1-1	
Rutgers 11-4	
aint Louis 4-3	
am Houston State 1-0	
amford 3-0	
avannah State 1-0	
eton Hall 1-0	
iena4-0	
MU 7-0	
outh Carolina 13-2	
outh Connecticut 1-0	
. Louisiana 3-0	
outhern Cal 2-0	

St. Bonaventure 1	7-1
St. John's	1-0
St. Joseph's 1	1-0
St. Mary's	
St. Peter's	1-0
Stanford	3-2
Stephen F. Austin	1-0
Stony Brook	1-0
Syracuse	3-2
TCU	7-1
Temple13	3-11
Tennessee 1	L4-7
Tennessee Tech	
Texas	
Texas A&M	
Towson State	
Troy	
Tulane 1	16-0
Tulsa 1	
UAB 1	
UCF	5-0
UCLA	4-3
UNC Asheville	
UNC Greensboro	1-0
UNC Wilmington	1-0
UIC	1-0
USF 1	
Utah	1-1
Utah Valley	1-0
UTEP	5-0
UT Arlington	3-0
UT Martin	5-0
Valparaiso	1-0
Vanderbilt 1	13-4
Vermont	3-0
Villanova	2-0
Virginia	0-1
Virginia Tech	2-0
Wake Forest	2-1
Washington	1-0
West Virginia 1	
Western Kentucky	
Wichita State	2-0
Winthrop	
Wisconsin	1-1
Wofford Wright State	1-0
Xavier	
Yale	1-0

INDIVIDUAL GAME RECORDS CAL ERA

			L GAME NE		IDD CAL LAA
MOS	T POINTS		12 Archie Goodwin at Ole Miss	1-29-13	MOST POINTS-REBOUNDS-ASSISTS
Pts.	Player vs. Opponent	Date	12 Archie Goodwin vs. MOREHEAD ST. 1		P-R-A Player vs. Opponent Date
47	Malik Monk vs. North Carolina	12-17-16	12 Anthony Davis vs. LOUISVILLE 1		49 (47-0-2) Malik Monk vs. UNC 12-17-16
39	De'Aaron Fox vs. UCLA	3-24-17	MOST DEDOUNDS		47 (27-17-3) Terrence Jones vs. Notre Dame 12-8-10
37 35	Malik Monk vs. GEORGIA Jamal Murray vs. FLORIDA	1-31-17 2-6-16	MOST REBOUNDS Rebs Player vs. Opponent		46 (39-3-4) De'Aaron Fox vs. UCLA 3-24-17 45 (29-13-3) Terrence Jones vs. Oklahoma 11-22-10
35	Terrence Jones vs. AUBURN	1-11-11			45 (27-18-0) DeMarcus Cousins vs. S. HOUSTON 11-19-09
34	Malik Monk at Ole Miss	12-29-16	18 Bam Adebayo vs. Northern Kentucky	3-17-17	44 (24-19-1) Michael Kidd-Gilchrist vs. LOUISVILLE 12-31-11
33	Malik Monk vs. FLORIDA	2-25-17			43 (33-9-2) Jamal Murray at Vanderbilt 2-27-16
33	Jamal Murray at Vanderbilt	2-27-16	18 DeMarcus Cousins vs. LOUISVILLE		43 (35-8-0) Terrence Jones vs. AUBURN 1-11-11
33 32	Jamal Murray vs. Ohio State Doron Lamb vs. WINTHROP	12-19-15 12-22-10		.1-21-09 11-19-09	42 (33-4-5) Malik Monk vs. FLORIDA 2-25-17 42 (23-11-8) Isaiah Briscoe vs. GEORGIA 1-31-17
30	Tyler Ulis vs. Texas A&M	3-13-16			42 (35-6-1) Jamal Murray vs. FLORIDA 2-6-16
30	Brandon Knight vs. West Virginia	3-19-11	17 Terrence Jones at Washington	.1-23-10	41 (25-15-1) Nick Richards vs. FORT WAYNE 11-22-17
29	Julius Randle vs. BELMONT	12-21-13			41 (37-3-1) Malik Monk vs. GEORGIA 1-31-17
29 29	Terrence Jones vs. Oklahoma Eric Bledsoe vs. East Tennessee St.	11-22-10 3-18-10			41 (34-6-1) Malik Monk at Ole Miss 12-29-16 41 (26-10-5) James Young vs. MISSISSIPPI STATE 1-8-14
28	De'Aaron Fox vs. Alabama	3-10-10			41 (26-10-5) James Young vs. MISSISSIPPI STATE 1-8-14 41 (27-13-1) Julius Randle vs. Michigan State 11-12-13
28 28	Aaron Harrison vs. ROBERT MORRIS	11-17-13	16 Anthony Davis vs. Kansas		41 (27-14-0) Anthony Davis vs. ARKANSAS 1-17-12
28	Archie Goodwin vs. MOREHEAD ST.	11-21-12	16 Anthony Davis vs. LITTLE ROCK	1-3-12	
28	Anthony Davis vs. VANDERBILT	2-25-12			MOST MINUTES WITHOUT A TURNOVER
SEC: 3	37, Malik Monk vs. GEORGIA, 1-31-17				Mins.Player vs. OpponentDate44Darius Miller at Arkansas2-23-11
	eason: 39, De'Aaron Fox vs. UCLA, 3-24-1	7			41 Aaron Harrison vs. LSU 2-22-14
SEC To	ourney: 30, Tyler Ulis vs. Texas A&M, 3-13	3-16	15 Julius Randle at South Carolina		40 Tyler Ulis vs. Duke 11-17-15
	Tourney: 39, De'Aaron Fox vs. UCLA, 3-24		15 Julius Randle vs. LSU		40 Aaron Harrison vs. OLE MISS 1-6-15
	Arena: 37, Malik Monk vs. GEORGIA, 1-3: le Road: 34, Malik Monk at Ole Miss, 12-2				40 Alex Poythress vs. MISSOURI 2-23-13 39 Nerlens Noel vs. TEXAS A&M 1-12-13
	ral: 47, Malik Monk vs. North Carolina, 12				39 Nerlens Noel vs. TEXAS A&M 1-12-13 39 Ryan Harrow at Louisville 12-29-12
	oad: 34, Malik Monk at Ole Miss, 12-29-1		15 Terrence Jones vs. UConn		39 Anthony Davis vs. ALABAMA 1-21-12
	ed Opp.: 47, Malik Monk vs. North Carolir				39 M. Kidd-Gilchrist vs. LOUISVILLE 12-31-11
	man: 47, Malik Monk vs. North Carolina,		656 46 W G AUDUDN 4 44 47		38 Aaron Harrison at LSU 1-28-14
	omore: 30, Tyler Ulis vs. Texas A&M, 3-13 r: 25, Derek Willis vs. TENNESSEE, 2-18-16		SEC: 16, Wenyen Gabriel, vs. AUBURN, 1-14-17 Postseason: 18, Bam Adebayo, vs. NKU, 3-17-17		38 Patrick Patterson vs. Mississippi State 3-14-10
	r: 25, Alex Poythress at Alabama, 1-19-16		SEC Tourney: 16, Julius Randle vs. LSU, 3-14-14		MOST BLOCKED SHOTS
	er: 25, Terrence Jones vs. ETSU, 11-12-10		NCAA Tourney: 18, Bam Adebayo, vs. NKU, 3-17-17		Blks. Player vs. Opponent Date
	pener: 34, Malik Monk at Ole Mis, 12-29		Rupp Arena: 19, M. Kidd-Gilchrist vs. LOUISVILLE, 12		12 Nerlens Noel at Ole Miss 1-29-13
**In s	some cases, the most recent occurrence is	listed	On the Road: 17, Terrence Jones at Wash., 11-23-10		9 Willie Cauley-Stein vs. BOISE STATE 12-10-13
MOS	T POINTS IN AN SEC GAME		SEC Road: 15, Bam Adebayo at Missouri, 2-21-17 Ranked Opp.: 19, M. Kidd-Gilchrist vs. LOUISVILLE, 1:		9 Willie Cauley-Stein vs. Providence 12-1-13 8 Nerlens Noel at Alabama 1-22-13
Pts.	Player vs. Opponent	Date	Freshman: 19, M. Kidd-Gilchrist vs. LOUISVILLE, 12-3		8 Anthony Davis at South Carolina 2-4-12
37	Malik Monk vs. GEORGIA	1-31-17	Sophomore: 14, Isaiah Briscoe at Tennessee, 1-24-17	,	8 Anthony Davis vs. ST. JOHN'S 12-1-11
35	Jamal Murray vs. FLORIDA	2-6-16	Junior: 18, Patrick Patterson vs. RIDER, 11-21-09		7 Karl-Anthony Towns vs. VANDERBILT 1-20-15
35 34	Terrence Jones vs. AUBURN	1-11-11 12-29-16	Senior: 14, Josh Harrellson at Arkansas, 2-23-11		7 Willie Cauley-Stein vs. E. MICHIGAN 11-27-13 7 Willie Cauley-Stein vs. MISSOURI 2-23-13
33	Malik Monk at Ole Miss Malik Monk vs. FLORIDA	2-25-17	Opener: 16, Julius Randle vs. UNC ASHEVILLE, 11-8-1 SEC Opener: 12, W. Cauley-Stein vs. OLE MISS, 1-6-15		7 Willie Cauley-Stein vs. MISSOURI 2-23-13 7 Nerlens Noel at Auburn 1-19-13
33	Jamal Murray at Vanderbilt	2-27-16	**In some cases, the most recent occurrence is listed		7 Nerlens Noel vs. TEXAS A&M 1-12-13
28	Jamal Murray vs. TENNESSEE	2-18-16	, , , , , , , , , , , , , , , , , , ,		7 Nerlens Noel vs. LIPSCOMB 12-15-12
28	Anthony Davis vs. VANDERBILT	2-25-12	MOST OFFENSIVE REBOUNDS		7 Nerlens Noel vs. PORTLAND 12-8-12
27 27	Malik Monk vs. VANDERBILT	2-28-17 1-21-17	Rebs Player vs. Opponent 9 Willie Caulev-Stein vs. ARKANSAS		7 Anthony Davis vs. Western Kentucky 3-15-12 7 Anthony Davis at Vanderbilt 2-11-12
27	Malik Monk vs. SOUTH CAROLINA De'Aaron Fox vs. ARKANSAS	1-7-17	9 Willie Cauley-Stein vs. ARKANSAS 9 DeMarcus Cousins vs. OLE MISS		7 Anthony Davis at Vanderbilt 2-11-12 7 Anthony Davis vs. TENNESSEE 1-31-12
27	Tyler Ulis at South Carolina	2-13-16			7 Anthony Davis vs. ARKANSAS 1-17-12
27	Terrence Jones at LSU	1-28-12	8 Bam Adebayo vs. UT MARTIN 1		7 Anthony Davis vs. SOUTH CAROLINA 1-7-12
27	Anthony Davis vs. ARKANSAS	1-17-12			7 Anthony Davis vs. Kansas 11-15-11
27	DeMarcus Cousins at South Carolina	1-26-10		1-30-10	SEC: 12 Norlons Nool at Ole Miss 1 20 12
26 26	Malik Monk vs. TEXAS A&M Jamal Murray at South Carolina	1-3-17 2-13-16			SEC: 12, Nerlens Noel at Ole Miss, 1-29-13 Postseason: 7, A. Davis vs. Western Kentucky, 3-15-12
26	Aaron Harrison vs. OLE MISS	1-6-15	5 Delviareus cousins vs. 5. 110 05 10 14 51.		SEC Tourney: 6, Anthony Davis vs. LSU, 3-11-12
26	Andrew Harrison vs. TENNESSEE	1-18-14	MOST DEFENSIVE REBOUNDS		NCAA Tourney: 7, A. Davis vs. Western Kent., 3-15-12
26	James Young vs. MISSISSIPPI ST.	1-8-14	Rebs Player vs. Opponent		Rupp Arena: 9, W. Cauley-Stein vs. BOISE ST., 12-10-13
26 26	Kyle Wiltjer at Ole Miss Brandon Knight at Arkansas	1-29-13 2-23-11	15 Terrence Jones vs. Notre Dame 14 DeMarcus Cousins vs. LOUISVILLE		On the Road: 12, Nerlens Noel at Ole Miss, 1-29-13 SEC Road: 12, Nerlens Noel at Ole Miss, 1-29-13
20	Dianaon Kingiit at Aikansas	2 23 11	13 Anthony Davis vs. LSU		Ranked Opp.: 12, Nerlens Noel at Ole Miss, 1-29-13
MOS	T POINTS IN A HALF		13 Michael Kidd-Gilchrist vs. LOUISVILLE 1		Freshman: 12, Nerlens Noel at Ole Miss, 1-29-13
Pts.	Player vs. Opponent	Date			Sophomore: 9, W. Cauley-Stein vs. BOISE ST., 12-10-13
30 27	Malik Monk ² vs. FLORIDA Malik Monk ¹ vs. North Carolina	2-25-17 12-17-16			Junior: 4, Willie Cauley-Stein vs. ARKANSAS, 2-28-15 Senior: 6, Josh Harrellson vs. PENN, 1-3-11
27	Jamal Murray ² vs. Ohio State	12-19-15	12 Karl-Anthony Towns vs. GEORGIA		Opener: 5, Anthony Davis vs. MARIST, 11-11-11
24	De'Aaron Fox ² vs. UCLA	3-24-17	12 Julius Randlé vs. Kansas State	3-21-14	SEC Opener: 7, A. Davis vs. SOUTH CAROLINA, 1-7-12
24	Malik Monk ¹ at Ole Miss	12-29-16	12 Anthony Davis vs. Kansas		**In some cases, the most recent occurrence is listed
23 23	Malik Monk ² vs. GEORGIA Julius Randle ² vs. Michigan St.	1-31-17 11-12-13	12 Anthony Davis vs. Louisville 12 Anthony Davis vs. LITTLE ROCK	3-31-12 1-3-12	MOST STEALS
22	Terrence Jones ² vs. AUBURN	1-12-13	22 Antitiony Davis vs. Little NOCK		Stls. Player vs. Opponent Date
22	Eric Bledsoe ² vs. MOREHEAD ST.	11-13-09	MOST ASSISTS		6 Tyler Ulis vs. OLE MISS 1-2-16
	1 - First Half; 2 - Second Half		Assts. Player vs. Opponent		6 Willie Cauley-Stein vs. GEORGIA 1-25-14
MOS	T POINTS OFF THE BENCH		16 John Wall vs. HARTFORD 1 14 Tyler Ulis vs. LSU		6 Nerlens Noel vs. BAYLOR 12-1-12 6 John Wall vs. UConn 12-9-09
Pts.	Player vs. Opponent	Date			6 John Wall vs. UConn 12-9-09 6 John Wall vs. UNC Asheville 11-30-09
35	Terrence Jones vs. AUBURN	1-11-11	12 De'Aaron Fox vs. STEPHEN F. AUSTIN 1	1-11-16	5 Malik Monk vs. UCLA 12-3-16
32	Doron Lamb vs. WINTHROP	12-22-10	12 Tyler Ulis at South Carolina	2-13-16	5 Aaron Harrison vs. ARKANSAS 2-28-15
27	Malik Monk vs. VANDERBILT	2-28-17			5 Willie Cauley-Stein vs. Texas 12-5-14
26 24	Kyle Wiltjer at Ole Miss Kyle Wiltjer vs. LOYOLA	1-29-13 12-22-11	11 De'Aaron Fox vs. CLEVELAND ST.11 Tyler Ulis at Florida		5 DeAndre Liggins vs. TENNESSEE 2-8-11 5 Darius Miller at Portland 11-19-10
24	Doron Lamb at North Carolina	12-4-10	11 Tyler Ulis at Texas A&M	2-20-16	5 Danies Willies at Fortiana 11-19-10
23	Kyle Wiltjer vs. LIPSCOMB	12-15-12	11 Tyler Ulis vs. FLORIDA		SEC: 6, Tyler Ulis vs. OLE MISS, 1-2-16
20	Doron Lamb at Ole Miss	2-1-11	11 John Wall vs. East Tennessee State		Postseason: 5, John Wall vs. Mississippi State, 3-14-10
20	Doron Lamb vs. ETSU	11-12-10	11 John Wall vs. RIDER 1		SEC Tourney: 5, John Wall vs. Mississippi State, 3-14-10 NCAA Tourney: 4, An. Harrison vs. W. Virginia, 3-26-15
MOS	T 3-POINTERS MADE		SEC: 14, Tyler Ulis vs. LSU, 3-5-16		Rupp Arena: 6, Tyler Ulis vs. OLE MISS, 1-2-16
3's	Player vs. Opponent	Date	Postseason: 11, J. Wall vs. E. Tennessee State, 3-18-1	.0	On the Road: 5, Darius Miller at Portland, 11-19-10
8	Malik Monk vs. North Carolina	12-17-16	SEC Tourney: 9, Andrew Harrison vs. Georgia, 3-15-1	4	SEC Road: 3, Fox/Monk at Ole Miss, 12-29-16
8 8	Jamal Murray vs. FLORIDA	2-6-16	NCAA Tourney: 11, J. Wall vs. E. Tennessee St., 3-18-: Rupp Arena: 16, John Wall vs. HARTFORD, 12-29-09		Ranked Opp.: 5, Malik Monk vs. UCLA, 12-3-16 Freshman: 6, Nerlens Noel vs. BAYLOR, 12-1-12
0	Eric Bledsoe vs. ETSU	3-18-10	On the Road: 12, Tyler Ulis, at South Carolina, 2-13-1		Sophomore: 6, Tyler Ulis vs. OLE MISS, 1-2-16
MOS	T FREE THROWS		SEC Road: 12, Tyler Ulis, at South Carolina, 2-13-16		Junior: 5, Willie Cauley-Stein vs. TEXAS, 12-5-14
FTs	Player vs. Opponent	Date	Ranked Opp.: 12, Tyler Ulis, at South Carolina, 2-13-1	L6	Senior: 4, Dominique Hawkins vs. Arkansas, 3-12-17
14	Tyler Ulis at Arkansas	1-21-16	Freshman: 16, John Wall vs. HARTFORD, 12-29-09 Sophomore: 14, Tyler Ulis vs. LSU, 3-5-16		Opener: 4, Knox/Gilgeous-Alexander vs.UTAH VALLEY, 11-10-17
13 13	De'Aaron Fox vs. UCLA Julius Randle at Ole Miss	3-24-17 2-18-14	Junior: 9, DeAndre Liggins vs. WINTHROP, 12-22-10		SEC Opener: 6, Tyler Ulis vs. OLE MISS, 1-2-16 **In some cases, the most recent occurrence is listed
13	Julius Randle at Ole Miss Julius Randle vs. BELMONT	12-21-13	Senior: 10, Julius Mays vs. LAFAYETTE, 11-16-12		ווו שטווה בעשבש, נווב וווטשני ובנבווג טבנעודפוובפ ושוצופע
12	Tyler Ulis at Tennessee	2-2-16	Opener: 12, De'Aaron Fox vs. SFA, 11-11-16		
12	Dakari Johnson vs. UT ARLINGTON	11-25-14	SEC Opener: 11, Isaiah Briscoe at Ole Miss, 12-29-16		



TEAM GAME RECORDS CAL ERA

MOST	PO	INTS
------	----	------

Pts.(Score)	Орр.	Date
115 (115-69)	vs. Arizona State	11-28-16
111 (111-76)	UT MARTIN	11-25-16
110 (110-75)	AUBURN	2-21-15
108 (108-58)	MARIST	11-11-11
107 (107-73)	UIC	11-26-17
105 (105-76)	UT ARLINGTON	11-19-13
104 (104-75)	LIU BROOKLYN	11-23-12
104 (104-61)	HARTFORD	12-29-09
103 (103-100)	vs. North Carolina	12-17-16
102 (102-90)	vs. Indiana	3-23-12
102 (102-92)	SAM HOUSTON ST.	11-19-09

MOST POINTS IN A LOSS

Pts.(Score)	Орр.	Date
92 (97-92)	UCLA	12-3-16
85 (85-87)	at Arkansas	1-14-14
84 (90-84)	at Kansas	1-30-16
82 (87-82)	at LSU	1-28-14
80 (82-80)	at Tennessee	1-24-17
77 (79-77)	at Texas A&M	2-20-16
77 (87-77)	at UCLA	12-3-15
77 (77-82)	at North Carolina	12-14-13
77 (77-80)	at Louisville	12-19-12
76 (76-77)	at Arkansas	2-23-11

MOST POINTS IN A WIN OVER AP RANKED TEAM

Pts.(Score)	Орр.	Date
103 (103-100)	vs. North Carolina	12-17-16
102 (102-90)	vs. Indiana	3-23-12
87 (87-74)	at Ole Miss	1-29-13
86 (86-75)	vs. UCLA	3-24-17
85 (85-69)	SOUTH CAROLINA	1-21-17
85 (85-75)	OLE MISS	2-2-10
85 (85-72)	VANDERBILT	1-30-10
84 (84-67)	ARKANSAS	2-28-15
84 (84-70)	NORTH CAROLINA	12-13-14
82 (82-77)	vs. Texas A&M	3-13-16
82 (82-70)	vs. Baylor	3-25-12

MOST PTS. AT NEUTRAL SITE

Pts.(Score)	Opp.	Date
115 (115-69)	vs. Arizona State	11-28-16
103 (103-100)	vs. North Carolina	12-17-16
102 (102-90)	vs. Indiana	3-23-12
100 (100-71)	vs. ETSU	3-18-10
96 (96-73)	vs. Hofstra	12-11-16
94 (94-57)	vs. UNC Asheville	11-30-09
93 (93-76)	vs. Monmouth	12-9-17
93 (93-80)	vs. Georgia	3-12-16
91 (91-67)	vs. Auburn	3-14-15
90 (90-60)	vs. Wake Forest	3-20-10

MOST PTS. IN NCAA TOURNEY

Pts.(Score)	Opp.	Date
102 (102-90)	vs. Indiana	3-23-12
100 (100-71)	vs. ETSU	3-18-10
90 (90-60)	vs. Wake Forest	3-20-10
87 (87-71)	vs. Iowa State	3-17-12
86 (86-75)	vs. UCLA	3-24-17
85 (85-57)	vs. Stony Brook	3-17-16
82 (82-70)	vs. Baylor	3-25-12
81 (81-66)	vs. Western Kentucky	/3-15-12
79 (79-70)	vs. NKU	3-17-17
79 (79-56)	vs. Hampton	3-19-15

MOST PTS. IN SEC TOURNEY

Pts.(Score)	Орр.	Date
93 (93-80)	vs. Georgia	3-12-16
91 (91-67)	vs. Auburn	3-14-15
85 (85-59)	vs. Alabama	3-11-16
85 (85-67)	vs. LSU	3-14-14
82 (82-65)	vs. Arkansas	3-12-17
82 (82-77)	vs. Texas A&M	3-13-16
79 (79-74)	vs. Alabama	3-11-17
78 (78-63)	vs. Arkansas	3-15-15
75 (75-66)	vs. Ole Miss	3-11-11
75 (75-74)	vs. Miss. State	3-14-10

MOST PTS. IN RUPP ARENA WIN

Pts.(Score)	Орр.	Date
111 (111-76)	UT MARTIN	11-25-16
110 (110-75)	AUBURN	2-21-15
108 (108-58)	MARIST	11-11-11
107 (107-73)	UIC	11-26-17
105 (105-76)	UT ARLINGTON	11-19-13
104 (104-75)	LIU BROOKLYN	11-23-12

104 (104-61)	HARTFORD	12-29-09
102 (102-92)	SAM HOUSTON ST.	11-19-09
101 (101-70	CLEVELAND STATE	11-23-16
101 (101-49)	LAFAYETTE	11-16-12
101 (101-70)	ARKANSAS	1-23-10

MOST PTS. IN ROAD GAME WIN

Pts.(Score)	Орр.	Date
99 (99-76)	at Ole Miss	12-29-16
90 (90-73)	at Indiana	12-12-09
89 (89-62)	at South Carolina	2-13-16
89 (89-77)	at Florida	1-12-10
88 (88-81)	at Mississippi St.	1-17-17
88 (88-79)	at Florida	3-1-16
87 (87-81)	at Vanderbilt	1-10-17
87 (87-74)	at Ole Miss	1-29-13
86 (86-52)	at South Carolina	2-4-12

MOST POINTS IN A HALF

MOST I OINTS IN A HALI		
Pts.	Орр.	Date
63 ²	UT ARLINGTON	11-19-13
63 ²	MARIST	11-11-11
60 ¹	at Ole Miss	12-29-16
58 ¹	vs. Arizona State	11-28-16
58 ²	UT MARTIN	11-25-16
58 ²	AUBURN	2-21-15
57 ²	vs. Arizona State	11-28-16
57 ¹	ARKANSAS	1-23-10
57 ¹	HARTFORD	12-29-09
56 ²	ARKANSAS	1-7-17
56 ¹	vs. North Carolina	12-17-16
561	CLEVELAND STATE	11-23-16
56 ¹	DREXEL	12-21-09
1 - First Half; 2 -	Second Half	

FEWEST POINTS

I L W L S I F O II V I S		
Pts.(Score)	Орр.	Date
48 (48-64)	vs. Vanderbilt	3-15-13
50 (50-64)	at Notre Dame	11-29-12
52 (52-69)	at Florida	2-12-13
54 (54-60)	vs. UConn	4-7-14
55 (55-48)	ALABAMA	3-4-14
55 (55-59)	at Alabama	1-22-13
55 (55-64)	BAYLOR	12-1-12
55 (55-56)	vs. UConn	4-2-11
56 (56-49)	vs. Kansas State	3-21-14
56 (56-46)	COLUMBIA	12-10-14

FEWEST POINTS IN A WIN

Pts.(Score)	Орр.	Date
55 (55-48)	ALABAMA	3-4-14
56 (56-49)	vs. Kansas State	3-21-14
56 (56-46)	COLUMBIA	12-10-14
57 (57-44)	at Georgia	1-24-12
58 (58-50)	at Louisville	12-27-14
58 (58-38)	PROVIDENCE	11-30-14
58 (58-43)	at South Carolina	1-24-14
58 (58-56)	at Vanderbilt	2-20-10
59 (59-57)	vs. Princeton	3-1-11
60 (60-58)	at Vanderbilt	1-10-13
60 (60-51)	vs. LSU	3-9-12

FEWEST PTS. AT NEUTRAL SITE

ILWEST FIS. AT NEOTINAL SITE		
Pts.(Score)	Орр.	Date
48 (48-64)	vs. Vanderbilt	3-15-13
54 (54-60)	vs. UConn	4-7-14
55 (55-56)	vs. UConn	4-2-11
56 (56-49)	vs. Kansas State	3-21-14
59 (59-57)	vs. Princeton	3-17-11
60 (60-61)	vs. Florida	3-16-14
60 (60-51)	vs. LSU	3-9-12
61 (61-65)	vs. Kansas	11-14-17
62 (62-67)	vs. Baylor	12-6-13
62 (62-60)	vs. Ohio State	3-25-11
62 (62-45)	vs. Cornell	3-25-10
62 (62-52)	vs. Old Dominion	11-20-11

FEWEST POINTS IN NCAA

Pts.(Score)	Орр.	Date
54 (54-60)	vs. UConn	4-7-14
55 (55-56)	vs. UConn	4-2-11
56 (56-49)	vs. Kansas State	3-21-14
59 (59-57)	vs. Princeton	3-17-11
62 (62-60)	vs. Ohio State	3-25-11
62 (62-45)	vs. Cornell	3-25-10
64 (64-71)	vs. Wisconsin	4-4-15
64 (64-51)	vs. Cincinnati	3-21-15
65 (65-62)	vs. Wichita State	3-19-17
66 (66-73)	vs. West Virginia	3-27-10

67 (67-73)	vs. Indiana	3-19-16
67 (67-59)	vs. Kansas	4-2-12

FEWEST PTS. IN SEC TOURNEY

Pts.(Score)	Орр.	Date
48 (48-64)	vs. Vanderbilt	3-15-13
60 (60-61)	vs. Florida	3-16-14
60 (60-51)	vs. LSU	3-9-12
64 (64-49)	vs. Florida	3-13-15
64 (64-71)	vs. Vanderbilt	3-11-12
70 (70-58)	vs. Georgia	3-15-14
70 (70-54)	vs. Florida	3-13-11
71 (71-60)	vs. Georgia	3-10-17
72 (72-58)	vs. Alabama	3-12-11

FEWEST PTS. IN RUPP ARENA

Pts.(Score)	Орр.	Date
55 (55-64)	BAYLOR	12-1-12
56 (56-46)	COLUMBIA	12-10-14
58 (58-38)	PROVIDENCE	11-30-14
61 (61-57)	FLORIDA	3-9-13

FEWEST PTS. IN ROAD GAME

FEWESTP	13. IN KUAD G	AIVIE
Pts.(Score)	Орр.	Date
50 (50-64)	at Notre Dame	11-29-12
52 (52-69)	at Florida	2-12-13
55 (55-48)	at Alabama	3-4-14
55 (55-59)	at Alabama	1-22-13
57 (57-59)	at Robert Morris	3-19-13
57 (57-44)	at Georgia	1-24-12
58 (58-50)	at Louisville	12-27-14
58 (58-43)	at South Carolina	1-24-14
58 (58-88)	at Tennessee	2-16-13
58 (58-56)	at Vanderbilt	2-20-10

FEWEST POINTS IN A HALL

FEVVESI	FEWEST POINTS IN A HALF			
Pts.	Opp.	Date		
19 ²	at Georgia	1-24-12		
21 ¹	vs. UConn	4-2-11		
22 ¹	at Louisville	12-27-14		
22 ²	at Alabama	1-22-13		
22 ¹	at Tennessee	3-6-11		
23 ¹	COLUMBIA	12-10-14		
23 ²	vs. UConn	4-7-14		
23 ¹	vs. Vanderbilt	3-15-13		
23 ²	vs. Maryland	11-9-12		
23 ¹	vs. UConn	12-9-09		
¹ - First Half; ² - Second Half				

MOST FIELD GOALS

FGs.	Орр.	Date
46	MARIST	11-11-11
44	vs. Arizona State	11-28-16
44	AUBURN	2-21-15
42	UIC	11-26-17
42	LIU-BROOKLYN	11-23-12
41	UT MARTIN	11-25-16
41	HARTFORD	12-29-09
40	vs. North Carolina	12-17-16
40	LAFAYETTE	11-16-12
38	CLEVELAND STATE	11-23-16
38	LSU	3-5-16
38	vs. Wake Forest	3-20-10

FEWEST FIELD GOALS

FGs.	Орр.	Date
14	at South Carolina	3-1-14
16	ALABAMA	3-4-14
17	LOUISVILLE	12-31-11
17	at Auburn	2-12-14
18	vs. LSU	3-9-12
18	vs. Vanderbilt	3-15-13
18	vs. Florida	3-16-14
18	vs. UConn	4-7-14
18	at Texas A&M	1-10-15
18	at South Carolina	1-24-15

MOST FIELD-GOAL ATTEMPTS

FGs.	Орр.	Date
84	vs. Arizona State	11-28-16
80	UCLA	12-3-16
77	ARKANSAS	1-23-10
76	ARKANSAS	2-27-14
75	MARIST	11-11-11
74	at Ole Miss	12-29-16
74	vs. North Carolina	12-17-16
74	UT MARTIN	11-25-16

FEWEST FIELD-GOAL ATTEMPTS FGs. Onn. Date

Gs.	Орр.	Date
39	at South Carolina	1-24-15
10	at Robert Morris	3-19-13
11	ALABAMA	1-31-15
11	TENNESSEE	1-31-12
12	FLORIDA	2-15-14
12	vs. Providence	12-1-13
12	vs. LSU	3-9-12
12	vs. Cleveland State	11-24-09

MOST FREE THROWS

FTs.	Орр.	Date
35	vs. Indiana	3-23-12
33	at South Carolina	3-1-14
32	LOUISVILLE	12-31-11
31	MOREHEAD STATE	11-21-12
31	INDIANA	12-11-10
30	vs. Auburn	3-14-15
30	UNC ASHEVILLE	11-8-13
30	vs. Baylor	3-25-12
29	ILLINOIS STATE	11-30-15
29	at North Carolina	12-14-13

FEWEST FREE THROWS

. FAAF	L L L L L L L L L L L L L L L L L L L		
FTs.	Орр.	Date	
3	ETSU	11-17-17	
4	vs. UConn	4-2-11	
4	VANDERBILT	1-23-16	
6	vs. Michigan	3-30-14	
6	at Florida	2-12-13	
6	at Alabama	1-22-13	
6	vs. Princeton	3-17-11	
7	at LSU	2-10-15	
7	vs. UCLA	12-20-14	
7	at Florida	3-4-12	
7	at Georgia	1-24-12	
7	vs. Wake Forest	3-20-10	

MOST FREE-THROW ATTEMPTS

FTs.	Opp.	Date
48	UNC ASHEVILLE	11-8-13
46	ILLINOIS STATE	11-30-15
44	vs. Baylor	3-25-12
44	INDIANA	12-11-10
43	at North Carolina	12-14-13
43	LOUISVILLE	12-31-11
42	at South Carolina	3-1-14
41	vs. LSU	3-14-14
41	MOREHEAD STATE	11-21-12

FEWEST FREE-THROW

ALIEMPIS		
FTs.	Орр.	Date
6	VANDERBILT	1-23-16
10	vs. Wisconsin	4-4-15
11	at LSU	2-10-15
11	vs. Michigan	3-30-14
11	MISSISSIPPI STATE	2-27-13
11	at Florida	2-12-13
11	at Alabama	1-22-13
11	at Florida	3-4-12
11	GEORGIA	3-1-12
11	FLORIDA	2-7-12
11	vs. Princeton	3-17-11

MOST 3-POINTERS

3s.	Opp.	Date
15	GEORGIA	3-1-12
15	vs. East Tennessee St	ate 3-18-10
14	HARTFORD	12-29-09
13	TEXAS A&M	1-3-17
13	vs. Alabama	3-11-16
13	EAST TENNESSEE STA	TE 11-12-10
12	FLORIDA	2-6-16
12	vs. UCLA	12-20-14
12	CHATTANOOGA	12-17-11
12	vs. North Carolina	3-27-11
12	WINTHROP	12-22-10
12	VANDERBILT	1-30-10

FEWEST 3-POINTERS

3s.	Орр.	Date	
1	at Vanderbilt	1-10-17	
1	Texas	12-5-14	
1	LSU	2-22-14	
1	vs. LSU	3-9-12	
1	Tennessee	1-31-12	
1	vs. Alabama	3-12-10	



TEAM GAME RECORDS CAL ERA

MOST 3-POINT ATTEMPTS			
3s.	Орр.	Date	
33	CHATTANOOGA	12-17-11	
33	vs. East Tennessee St	tate 3-18-10	
33	ARKANSAS	1-23-10	
32	vs. West Virginia	3-27-10	
28	vs. Arizona State	11-28-16	
28	at Texas A&M	1-10-15	
28	ALABAMA	3-4-14	
28	vs. Vanderbilt	3-11-12	
28	HARTFORD	12-29-09	
27	GEORGIA	3-1-12	

FEWEST 3-POINT ATTEMPTS

vs. UConn

3s.	Орр.	Date
5	vs. Wisconsin	4-4-15
5	vs. Wisconsin	4-5-14
5	at Tennessee	1-14-12
6	FLORIDA	3-7-15
6	Vanderbilt	1-20-15
7	at Missouri	1-29-15
7	PROVIDENCE	11-30-14
7	vs. Louisville	3-31-12
7	at Indiana	12-10-11

MOST REBOUNDS

Rebs.	Opp.	Date
59	vs. Arizona State	11-28-16
59	ARKANSAS	1-23-10
57	LOUISVILLE	12-31-11
56	ROBERT MORRIS	11-17-13
54	NJIT	11-14-15
53	TROY	11-20-17
53	at Texas A&M	1-10-15
53	MONTANA STATE	11-23-14
53	at Mississippi State	2-16-10
53	at LSU	2-6-10

FEWEST REBOUNDS

Reps.	Opp.	Date
21	ALABAMA	1-31-15
21	at Tennessee	2-16-13
22	vs. Wisconsin	4-4-15
24	GEORGIA	2-3-15
24	NORTH CAROLINA	12-13-14
24	TENNESSEE	1-18-14
25	vs. Baylor	12-6-13
25	at Robert Morris	3-19-13

MOST OFFENSIVE REBOUNDS

Reps.	Орр.	Date
26	ARKANSAS	2-27-14
24	GRAND CANYON	11-14-14
24	vs. West Virginia	3-27-10
22	NJIT	11-14-15
22	at Auburn	2-2-14
22	ARKANSAS	1-23-10
21	VALPARAISO	12-7-16
21	COLUMBIA	12-10-14
21	at South Carolina	3-1-14
21	BAYLOR	12-1-12
21	at Indiana	12-12-09

FEWEST OFFENSIVE REBOUNDS

Rebs.	Opp.	Date
3	at South Carolina	1-24-14
5	GEORGIA	2-3-15
5	ALABAMA	1-31-15
5	MISSISSIPPI STATE	2-15-11
5	GEORGIA	1-29-11

MOST DEFENSIVE REBOUNDS

Rebs.	Opp.	Date
39	vs. Arizona State	11-28-16
39	ROBERT MORRIS	11-17-13
39	EASTERN MICHIGAN	1-2-13
38	TROY	11-20-17
38	vs. Hampton	3-19-15
38	EASTERN KENTUCKY	12-7-14
38	vs. Cleveland State	11-24-09
37	at Texas A&M	1-10-15
37	LOUISVILLE	12-31-11
37	ARKANSAS	1-23-10
36	vs. FLORIDA	2-25-17
36	at Florida	3-1-16
36	RADFORD	11-23-11
36	MARIST	11-11-11

FEWEST DEFENSIVE REBOUNDS

Rebs.	Opp.	Date
9	at Tennessee	2-16-13
13	NORTH CAROLINA	12-13-14
15	vs. Baylor	12-6-13
15	at Alabama	1-18-11
16	vs. Wisconsin	4-4-15
16	ALABAMA	1-31-15
16	TEXAS A&M	1-12-13
16	at Auburn	1-11-12
16	vs. UConn	11-24-10

MOST ASSISTS

4-2-11

Assts.	Opp.	Date
33	vs. Arizona State	11-28-16
30	HARTFORD	12-29-09
28	LIU-BROOKLYN	11-23-12
28	vs. UNC Asheville	11-30-09
25	CLEVELAND STATE	11-23-16
25	AUBURN	2-21-15
25	vs. UCLA	12-20-14
24	at Ole Miss	12-29-16
24	UT MARTIN	11-25-16
24	BOSTON	11-21-14
24	MARIST	11-11-11
24	vs. East Tennessee St	ate 3-18-10

FFW/FST ASSISTS

FEWEST ASSISTS		
Assts.	Орр.	Date
5	LSU	2-22-14
6	VANDERBILT	3-1-11
7	at Florida	2-4-17
7	vs. Wisconsin	4-4-15
7	vs. Florida	3-13-15
7	ARKANSAS	2-27-14
7	at Auburn	2-12-14
7	BOISE STATE	12-10-13
7	vs. Vanderilt	3-15-13
7	VANDERBILT	2-20-13
7	at Tennessee	1-14-12
7	vs. Washington	11-23-10

MOST TURNOVERS

TOs.	Opp.	Date
24	MOREHEAD STATE	11-13-09
23	SAM HOUSTON STATE	11-19-09
22	ETSU	11-17-17
21	LOUISVILLE	12-31-11
21	vs. Old Dominion	11-20-11
21	NORTH CAROLINA	12-5-09
20	EASTERN MICHIGAN	11-27-13
20	ALBANY	11-13-15
20	vs. Cleveland State	11-24-09

FEWEST TURNOVERS

TOs.	Opp.	Date
3	at Georgia	3-3-15
3	at South Carolina	2-4-12
4	ALABAMA	2-23-16
4	COLUMBIA	12-10-14
4	vs. Wisconsin	4-5-14
4	PORTLAND	11-26-11
5	vs. Georgia	3-12-16
5	at Vanderbilt	2-27-16
5	ALABAMA	1-31-15

MOST BLOCKS

Blks.	Орр.	Date
18	ST. JOHN'S	12-1-11
15	vs. Stony Brook	3-17-16
14	at Georgia	3-3-10
13	vs. UCLA	12-20-14
13	at Ole Miss	1-29-13
13	ARKANSAS	1-17-12
13	vs. Kansas	11-15-11
13	MARIST	11-11-11

FEWEST BLOCKS

Blks.	Орр.	Date
1	at Vanderbilt	1-10-17
1	vs. Alabama	3-11-16
1	at LSU	1-5-16
1	WRIGHT STATE	11-20-15
1	ALABAMA	1-31-15
1	at Missouri	1-29-15
1	vs. Wisconsin	4-5-14
1	at Florida	3-8-14

MOST STEALS

Stls.	Орр.	Date
15	LAFAYETTE	11-16-12
13	OLE MISS	1-2-16
13	vs. UConn	12-9-09
12	STEPHEN F. AUSTIN	11-11-16
12	BOSTON	11-24-15
12	NORTH CAROLINA	12-13-14
12	PROVIDENCE	11-30-14
12	LIPSCOMB	12-15-12
12	PORTLAND	11-26-11
12	vs. Cornell	3-25-10
12	GEORGIA	1-9-10
12	vs. UNC Asheville	11-30-09

FEWEST STEALS

Stls.	Орр.	Date
0	vs. Baylor	12-6-13
1	vs. Michigan State	11-12-13
1	at Robert Morris	3-19-13
1	vs. West Virginia	3-19-11
1	FLORIDA	2-26-11

MOST PERSONAL FOULS

Fls.	Орр.	Date
33	at Kansas	1-30-16
31	at Arkansas	1-14-14
31	at North Carolina	12-14-13
29	at South Carolina	3-1-14
28	VANDERBILT	1-30-10
27	vs. Hofstra	12-11-16
27	at Florida	3-1-16
27	at UCLA	12-3-15
27	vs. West Virginia	3-27-10

FEWEST PERSONAL FOULS

I E WEST I ENSONAETOGES			
Fls.	Opp.	Date	
7	HARTFORD	12-29-09	
8	MONTANA STATE	11-23-14	
8	LAFAYETTE	11-16-12	
8	vs. Florida	3-10-12	
8	vs. Princeton	3-17-11	
8	WINTHROP	12-22-10	
8	DREXEL	12-21-09	
8	vs. UNC Asheville	11-30-09	

HIGHEST FIELD-GOAL PCT.

Pct.	Орр.	Date
.677	LIU-BROOKLYN	11-23-12
.667	UIC	11-26-17
.647	AUBURN	2-21-15
.645	LAFAYETTE	11-16-12
.643	vs. Providence	12-1-13
.614	SOUTH CAROLINA	2-5-13
.613	MARIST	11-11-11
.603	vs. Wake Forest	3-20-10
.603	HARTFORD	12-29-09
.600	FORT WAYNE	11-22-17
.600	SAM HOUSTON STATE	11-19-09

LOWEST FIELD-GOAL PCT

Pct.	Орр.	Date
.269	at South Carolina	3-1-14
.281	at Texas A&M	1-10-15
.296	BAYLOR	12-1-12
.298	LOUISVILLE	12-31-11
.309	at Auburn	2-12-14
.327	ALABAMA	3-4-14
.339	vs. UConn	4-2-11
.342	ARKANSAS	2-27-14
.343	vs. West Virginia	3-27-10
.346	vs. Vanderbilt	3-15-13

HIGHEST FREE-THROW PCT.

Pct.	Opp.	Date
1.000	FLORIDA	2-7-12
1.000	AUSTIN PEAY	12-19-09
.958	TENNESSEE	1-18-14
.955	at Florida	2-7-15
.946	vs. Indiana	3-23-12
.923	at Mississippi State	2-25-15
.900	vs. Wisconsin	4-4-15
.900	at Ole Miss	2-18-14
.895	DREXEL	12-21-09
.889	at Alabama	1-17-15
.889	TENNESSEE	1-31-12
min 10 at	tomate	

LOWEST FREE-THROW PCT.

Pct.	Орр.	Date	
.200	ETSU	11-17-17	
.333	vs. UConn	4-2-11	
.391	ETSU	11-12-10	
.412	vs. Wake Forest	3-20-10	
.435	at Vanderbilt	2-27-16	
.471	PROVIDENCE	11-30-14	
.478	at Louisville	12-29-12	
.500	OLE MISS	1-2-16	
.500	BOSTON	11-24-15	
.500	vs. Georgia	3-15-14	
.500	vs. Vanderbilt	3-15-13	
.500	vs. Oklahoma	11-22-10	
min 10 attempts			

HIGHEST 3-POINT PERCENTAGE

Pct.	Орр.	Date						
.700	at Florida	3-1-16						
.692	DREXEL	12-21-09						
.667	AUSTIN PEAY	12-19-09						
.636	vs. Michigan	3-30-14						
.625	BOSTON	11-30-10						
.600	FLORIDA	2-6-16						
.600	FLORIDA	2-7-12						
.591	vs. Alabama	3-11-16						
.583	vs. Arkansas	3-15-15						
.583	at Florida	2-5-11						
min 10 attempts								

LOWEST 3-POINT PERCENTAGE

LO II LO I O II I I LII CLIII I CL									
Pct.	Орр.	Date							
.077	vs. Alabama	3-12-10							
.083	TEXAS	12-5-14							
.091	at Tennessee	2-27-10							
.100	TENNESSEE	1-31-12							
.111	at Vanderbilt	1-10-17							
.118	COLUMBIA	12-10-14							
.125	vs. LSU	3-9-12							
.125	vs. West Virginia	3-27-10							
.125	vs. Cornell	3-25-10							
.143	HARVARD	12-2-17							
.143	GEORGIA	1-9-10							
.143	LOUISVILLE	1-2-10							
min 10 d	attempts								

HIGHEST REBOUND MARGIN

Mg.	Орр.	Date
+31	NJIT	11-14-15
+30	GRAND CANYON	11-14-14
+28	NORTHERN KY.	11-10-13
+27	vs. Little Rock	1-3-12
+26	vs. Arizona State	11-28-16
+26	LOUISVILLE	12-31-11
+25	EASTERN KENTUCKY	12-9-15
+25	EASTERN MICHIGAN	1-2-13
+25	at Indiana	12-12-09
+24	SOUTH CAROLINA	2-14-15

LOWEST REBOUND MARGIN

Mg.	Орр.	Date
-25	at Florida	2-4-17
-18	at Tennessee	2-16-13
-16	vs. Baylor	12-6-13
-16	vs. Maryland	11-9-12
-15	TENNESSEE	1-18-14
-14	at LSU	1-5-16
-12	vs. Wisconsin	4-4-15
-12	GEORGIA	2-3-15
-12	at South Carolina	1-24-14
-12	vs. Alabama	3-12-10
-11	at Kansas	1-30-16
-11	TEXAS	12-5-14





Quade Green

Freshman • G • 6-0 • 180 lbs • Philadelphia Neumann-Goretti • Undeclared/Exploratory Studies in Agriculture



Bio Blast

- Pronunciation: KWAH-DAY
- Scoring in double figures in four straight games from Nov. 17 to Nov. 26
- Has at least three assists in seven of nine games and six in a row
- Left midway into the second half of the Monmouth game with a right eye injury
- Scored a career-high 21 points vs. ETSU on 9-of-13 shooting, including three 3-pointers. His 21 points were the most of any Wildcat so far this season
- Five-star point guard prospect by Rivals, ESPN and Scout
- Enjoyed a prolific high school career that saw him capture four state championships, including a 22-point, eight-assist and two-steal performance in the title game during his senior season
- 2016 and 2017 Pennsylvania Class 3A Player of the Year
- On the USA Basketball 2016 FIBA Americas U18 Championship team that won a gold medal in Chile
- McDonald's High School All-American, Jordan Brand Classic & HoopHall Classic (MVP) participant
- Chose Kentucky because of the elite talent every day in practice
- Born 80 percent deaf and didn't speak for years but overcame those challenges with the help of auditory implants and speech therapists

													G	aı	me	e-l	Ву	-G	an	ne
				Total	I	3-Poin	ters	Free th	rows		Rebou	nds	- 1							
Opponent	Date	gs	min	fg-fga	pct	3fg-fga	pct	ft-fta	pct	off	def	tot	avg	pf	а	t/o	blk	stl	pts	avg
UTAH VALLEY	11/10/17		21	0-4	.000	0-1	.000	4-4	1.000	0	0	0	0.0	1	1	0	0	0	4	4.0
VERMONT	11/12/17	*	26	6-11	.545	1-2	.500	2-2	1.000	1	3	4	2.0	1	4	1	0	0	15	9.5
vs #4/3 Kansas	11/14/17	*	21	2-7	.286	0-2	.000	2-2	1.000	0	1	1	1.7	1	2	0	0	0	6	8.3
ETSU	11/17/17	*	26	9-13	.692	3-5	.600	0-1	.000	0	0	0	1.3	1	3	3	0	1	21	11.5
TROY	11/20/17	*	26	5-10	.500	1-2	.500	2-2	1.000	0	3	3	1.6	2	3	3	0	0	13	11.8
FORT WAYNE	11/22/17	*	22	5-6	.833	1-1	1.000	0-0	.000	2	2	4	2.0	1	5	3	0	0	11	11.7
UIC	11/26/17	*	21	5-7	.714	2-3	.667	0-0	.000	0	6	6	2.6	2	4	4	0	1	12	11.7
HARVARD	12/2/17	*	30	1-5	.200	0-2	.000	0-0	.000	0	2	2	2.5	2	5	2	0	1	2	10.5
vs Monmouth	12/9/17	*	16	4-6	.667	1-2	.500	0-0	.000	1	2	3	2.6	2	5	1	0	0	9	10.3
Totals		8	209	37-69	.536	9-20	.450	10-11	.909	4	19	23	2.6	13	32	17	0	3	93	10.3

Games played: 9 Minutes/game: 23.2 Points/game: 10.3 FG Pct: 53.6 3FG Pct: 45.0 FT Pct: 90.9 Rebounds/game: 2.6 Assists/game: 3.6 Turnovers/game: 1.9 Assist/turnover ratio: 1.9 Steals/game: 0.3

Season Averages

Games played	9
Minutes/game	23.2
Points/game	10.3
FG Pct	53.6
3FG Pct	45.0
FT Pct	90.9
Rebounds/game	2.6
Assists/game	3.6
Turnovers/game	1.9
Assist/turnover ratio	1.9
Steals/game	0.3

Season Highs

Points	21, vs. ETSU (11/17/17)
FG Made	9, vs. ETSU (11/17/17)
FG Attempts	13, vs. ETSU (11/17/17)
3FG Made	
3FG Attempts	5, vs. ETSU (11/17/17)
FT Made	
FT Attempts	
Rebounds	6, vs. UIC (11/26/17)
Assists	5, 3x, last vs. Monmouth (12/09/17)
Steals	1, 3x, last vs. HARVARD (12/02/17)
Blocks	
Minutes	30, vs. HARVARD (12/02/17)

Points	21, vs. ETSU (11/17/17)
FG Made	9, vs. ETSU (11/17/17)
FG Attempts	13, vs. ETSU (11/17/17)
3FG Made	3, vs. ETSU (11/17/17)
3FG Attempts	5, vs. ETSU (11/17/17)
FT Made	4, vs. UTAH VALLEY (11/10/17)
FT Attempts	4, vs. UTAH VALLEY (11/10/17)
Rebounds	6, vs. UIC (11/26/17)
Assists	5, 3x, last vs. Monmouth (12/09/17)
Steals	1, 3x, last vs. HARVARD (12/02/17)
Blocks	
Minutes	30, vs. HARVARD (12/02/17)

			Superlatives
Seas	on Stats	Career Stats	
10+ points	5	10+ points	5
20+ points	1	20+ points	1
3+ assists	7	3+ assists	7
3+ steals	-	3+ steals	-
10+ rebounds	-	10+ rebounds	-
Double-doubles	-	Double-doubles	-
Dunks	-	Dunks	-

Career Statistics																
Year	GP-GS	Min-Avg	FG-FGA	Pct	3FG-FGA	Pct	FT-FTA	Pct	Off-Def-Tot-Avg	PF-FO	Ast	то	Blk	Stl	Pts	Avg
2017-18	9-8	209-23.2	37-69	.536	9-20	.450	10-11	.909	4-19-23-2.6	13-0	32	17	0	3	93	10.3
TOTAL	9-8	209-23.2	37-69	.536	9-20	.450	10-11	.909	4-19-23-2.6	13-0	32	17	0	3	93	10.3



Sacha Killeya-Jones

Sophomore • F • 6-10 • 221 lbs • Chapel Hill, N.C. Virginia Episcopal • Communication



Bio Blast

- Pronunciation: SAH-shuh kuh-LEE-uh
- Missed the Monmouth game with a sprained left ankle
- Was 4 of 4 from the field and scored a season-high nine points against Harvard. He also had two rebounds and two blocks in 18 minutes of action
- Played well against Kansas, notching career highs in rebounds (nine) and blocks (three)
- After the Vermont game, Calipari said of Killeya-Jones: "Sacha played his butt off today. You just saw him, the work that he's put in"
- Attended Great Britain's national training camp in August for FIBA EuroBasket 2017
- Made 15 appearances last season, but none after the Jan. 21 game vs South Carolina
- Scored 40 points, grabbed 31 rebounds and blocked 10 shots in his freshman season
- Posted 13 games with at least 20 points and 10 rebounds as a senior in high school
- Named the Virginia Player of the Year as a senior
- Won a state title and two AAU national championships during his prep career
- An accomplished quarterback up until his sophomore season in which he gave up football to focus

													Ga	ım	e.	В	y-	Ga	me
			Tota	al	3-Poin	ters	Free th	rows		Rebou	nds								
Opponent	Date g	s min	fg-fga	pct	3fg-fga	pct	ft-fta	pct	off	def	tot	avg	pf	а	t/o	blk	stl	pts	avg
UTAH VALLEY	11/10/17	15	2-3	.667	0-0	.000	0-2	.000	2	0	2	2.0	4	0	1	1	1	4	4.0
VERMONT	11/12/17	18	1-2	.500	0-0	.000	4-4	1.000	2	2	4	3.0	0	0	0	0	0	6	5.0
vs #4/3 Kansas	11/14/17	23	4-6	.667	0-0	.000	0-3	.000	4	5	9	5.0	3	2	0	3	0	8	6.0
ETSU	11/17/17	25	2-6	.333	0-0	.000	0-0	.000	6	2	8	5.8	3	1	3	3	2	4	5.5
TROY	11/20/17	17	1-4	.250	0-0	.000	0-0	.000	1	3	4	5.4	1	1	0	0	0	2	4.8
FORT WAYNE	11/22/17	10	2-4	.500	0-0	.000	0-0	.000	1	2	3	5.0	2	0	1	1	0	4	4.7
UIC	11/26/17	12	1-2	.500	0-0	.000	0-0	.000	1	2	3	4.7	1	0	1	0	0	2	4.3
HARVARD	12/2/17	18	4-4	1.000	0-0	.000	1-2	.500	0	2	2	4.4	0	0	0	2	0	9	4.9
vs Monmouth	12/9/17	dnp	-	-	-	-	-	-	-	-	-	-	-	-	-	-	-	-	-
Totals	(138	17-31	.548	0-0	.000	5-11	.455	17	18	35	4.4	14	4	6	10	3	39	4.9

Games played: 8 Minutes/game: 17.3 Points/game: 4.9 FG Pct: 54.8 Rebounds/game: 4.4 Assists/game: 0.5 Turnovers/game: 0.8 Assist/turnover ratio: 0.7 Steals/game: 0.4 Blocks/game: 1.3

Season Averages

Games played	8
Minutes/game	17.3
Points/game	
FG Pct	54.8
3FG	
FT Pct	45.5
Rebounds/game	4.4
Assists/game	0.5
Turnovers/game	0.8
Assist/turnover ratio	0.7
Steals/game	0.4
Blocks/game	1.3

Season Highs

Points	
FG Made4, 1	twice, last vs. HARVARD (12/02/17)
FG Attempts	6, twice, last vs. ETSU (11/17/17)
3FG Made	
3FG Attempts	
FT Made	4, vs. VERMONT (11/12/17)
FT Attempts	4, vs. VERMONT (11/12/17)
Rebounds	
Assists	
Steals	2, vs. ETSU (11/17/17)
Blocks	3, twice, last vs. ETSU (11/17/17)
Minutes	25, vs. ETSU (11/17/17)

Career Highs

Points	12, vs. UT-MARTIN (11/25/16)
FG Made	6, vs. UT-MARTIN (11/25/16)
FG Attempts	
3FG Made	
3FG Attempts	
	4, vs. VERMONT (11/12/17)
FT Attempts	. 5, vs. CLEVELAND STATE (11/23/16)
Rebounds	
Assists	
Steals	2, vs. ETSU (11/17/17)
Blocks	3, twice, last vs. ETSU (11/17/17)
Minutes	25, vs. ETSU (11/17/17)

Superlatives Season Stats Career Stats 10+ points 10+ points 20+ points 20+ points 3+ blocks 3+ blocks 2 3+ steals 3+ steals 10+ rebounds 10+ rebounds **Double-doubles Double-doubles** Dunks

	Career Statistics															
Year	GP-GS	Min-Avg	FG-FGA	Pct	3FG-FGA	Pct	FT-FTA	Pct	Off-Def-Tot-Avg	PF-FO	Ast	TO	Blk	Stl	Pts	Avg
2016-17	15-0	96-6.4	17-29	.586	0-0	.000	6-15	.400	12-19-31-2.1	19-0	2	7	10	1	40	2.7
2017-18	8-0	138-17.3	17-31	.548	0-0	.000	5-11	.455	17-18-35-4.4	14-0	4	6	10	3	39	4.9
TOTAL	23-0	234-10.2	34-60	.567	0-0	.000	11-26	.423	29-37-66-2.9	33-0	6	13	20	4	79	3.4



Season Averages

Games played
Minutes/game
Points/game
FG Pct
FT Pct
Rebounds/game
Assists/game
Turnovers/game
Assist/turnover ratio
Steals/game
Blocks/game
DIOCKS/ Rattle

Season Highs

Points
FG Made
FG Attempts
3FG Made
3FG Attempts
FT Made
FT Attempts
Rebounds
Assists
Steals
Blocks
Minutes

Career Highs

Points
FG Made
FG Attempts
3FG Made
3FG Attempts
FT Made
FT Attempts
Rebounds
Assists
Steals
Blocks
Minutes

Jarred Vanderbilt

Freshman • F • 6-9 • 214 lbs • Houston Victory Prep Academy • Undeclared/Exploratory Studies in Agriculture



Bio Blast

- Currently out with a left foot injury. Initially diagnosed to return in January but decided to delay surgery and re-evaluate. Recently started undergoing individual workouts. His timetable for return has not been decided yet
- Rated as one of the nation's top 20 prospects
- Averaged 28.5 points, 13.4 rebounds and 8.8 assists a game for Victory Prep Academy as a senior
- AAU teammate of former UK All-America guard De'Aaron Fox
- A McDonald's All-American and Jordan Brand Classic participant
- McDonald's High School All-American, Jordan Brand Classic and HoopHall Classic participant
- Honor-roll high-school student
- High school salutatorian for the Honor Society
- Returned to his hometown of Houston with Coach Calipari after the team raised \$1 million for a telethon for Hurricane Harvey victims

Game-By-Game

Season Stats Career Stats 10+ points 20+ points 20+ points 20+ points 20+ points 20+ points 20+ points

20+ points	-	20+ points	-
3+ blocks	=	3+ blocks	-
3+ steals	-	3+ steals	-
10+ rebounds	=	10+ rebounds	-
Double-doubles	=	Double-doubles	-
Dunks	-	Dunks	-

Career Statistics

Year	GP-GS	Min-Avg	FG-FGA Pct	3FG-FGA Pct	FT-FTA	Pct	Off-Def-Tot-Avg	PF-FO	Ast	то	Blk	Stl	Pts	Avg

2017-18 **TOTAL**



Hamidou Diallo

RS-Freshman • G • 6-5 • 198 lbs • Queens, N.Y. Putnam Science Academy • Undeclared/Exploratory Studies in Agriculture



Bio Blast

Pror	unciation:	HA-muh-dew	dee-AH-low
------------------------	------------	------------	------------

- Scored a career high in three straight games, including 23 in his return to his hometown last game
- UK's second-leading scorer with a 14.7 average
- Hauled in at least three rebounds in seven straight games
- Preseason All-SEC pick by the media (first team) and the league's coaches (second team)
- Preseason watch list for three national player of the year awards: the Naismith Trophy, the Oscar Robertson Trophy and the Wooden Award
- On the preseason watch list for the Jerry West Award, presented annually by the Naismith Memorial Basketball Hall of Fame to the nation's top shooting guard
- Participated in the 2017 FIBA U19 World Cup with USA Basketball. Averaged 10.9 points and 3.9 rebounds in 18.4 minutes a game in seven games
- 2016-17 midyear enrollee. Joined UK in January from Putnam Science Academy in Connecticut
- Did not play in 2017-18 but became a key component in practice once he learned the system
- Tested the NBA Draft waters but decided to come back to school in May
- No. 1 shooting guard by both 247 Sports and Scout when he committed to UK
- Maximum vertical jump is 44.5 inches, best on the 2017-18 team and tied with Dominique Haw-

													C	ia	m	e-	В	/-C	aı	me
				Tota	1	3-Point	ers	Free th	rows		Rebou	nds	- 1							
Opponent	Date	gs	min	fg-fga	pct	3fg-fga	pct	ft-fta	pct	off	def	tot	avg	pf	а	t/o	blk	stl	pts	avg
UTAH VALLEY	11/10/17	*	25	8-16	.500	2-4	.500	0-0	.000	2	3	5	5.0	2	3	1	0	0	18	18.0
VERMONT	11/12/17	*	30	6-13	.462	1-2	.500	3-4	.750	0	1	1	3.0	4	3	0	1	1	16	17.0
vs #4/3 Kansas	11/14/17	*	30	4-11	.364	0-3	.000	6-7	.857	2	3	5	3.7	3	4	3	0	1	14	16.0
ETSU	11/17/17	*	27	3-7	.429	0-1	.000	1-2	.500	0	4	4	3.8	2	0	2	1	1	7	13.8
TROY	11/20/17	*	29	3-12	.250	0-1	.000	2-6	.333	3	7	10	5.0	3	1	2	0	1	8	12.6
FORT WAYNE	11/22/17	*	28	3-7	.429	2-3	.667	0-0	.000	0	4	4	4.8	4	3	2	0	1	8	11.8
UIC	11/26/17	*	26	8-11	.727	0-0	.000	3-3	1.000	1	2	3	4.6	3	4	3	0	1	19	12.9
HARVARD	12/2/17	*	26	7-16	.438	0-3	.000	5-6	.833	1	5	6	4.8	2	2	1	0	2	19	13.6
vs Monmouth	12/9/17	*	30	8-13	.615	1-2	.500	6-10	.600	1	3	4	4.7	2	1	1	0	2	23	14.7
Totals		9	251	50-106	.472	6-19	.316	26-38	.684	10	32	42	4.7	25	21	15	2	10	132	14.7
0	0						ъ.		4 -	,										

Games played: 9 Minutes/game: 27.9 Points/game: 14.7 FG Pct: 47.2 3FG Pct: 31.6 FT Pct: 68.4 Rebounds/game: 4.7 Assists/game: 2.3 Turnovers/game: 1.7 Assist/turnover ratio: 1.4 Steals/game: 1.1 Blocks/game: 0.2

Season Averages

Games played	9
Minutes/game	27.9
Points/game	14.7
FG Pct	47.2
3FG Pct	31.6
FT Pct	68.4
Rebounds/game	
Assists/game	2.3
Turnovers/game	1.7
Assist/turnover ratio	1.4
Steals/game	1.1
Blocks/game	0.2

Season Highs

Points	23, vs. Monmouth (12/09/17)
FG Made	8, 3x, last vs. Monmouth (12/09/17)
FG Attempts 1	L6, twice, last vs. HARVARD (12/02/17)
3FG Made 2, 1	twice, last vs. FORT WAYNE (11/22/17)
3FG Attempts	4, vs. UTAH VALLEY (11/10/17)
FT Made6	5, twice, last vs. Monmouth (12/09/17)
FT Attempts	10, vs. Monmouth (12/09/17)
Rebounds	
Assists	4, twice, last vs. UIC (11/26/17)
Steals	2, 2x, last vs. Monmouth (12/09/17)
Blocks	
Minutes	30, 3x, last vs. Monmouth (12/09/17)

			Superlatives
	Season Stats		Career Stats
10+ points	6	10+ points	6
20+ points	1	20+ points	1
3+ assists	5	3+ assists	5
3+ steals	-	3+ steals	-
10+ rebounds	1	10+ rebounds	1
Double-doubles	-	Double-doubles	-
Dunks	7	Dunks	7

	Career Statistics															
Year	GP-GS	Min-Avg	FG-FGA	Pct	3FG-FGA	Pct	FT-FTA	Pct	Off-Def-Tot-Avg	PF-FO	Ast	TO	Blk	Stl	Pts	Avg
2017-18	9-9	251-27.9	50-106	.472	6-19	.316	26-38	.684	10-32-42-4.7	25-0	21	15	2	10	132	14.7
TOTAL	9-9	251-27.9	50-106	.472	6-19	.316	26-38	.684	10-32-42-4.7	25-0	21	15	2	10	132	14.7



Nick Richards

Freshman • F • 6-11 • 240 lbs • Kingston, Jamaica The Patrick School • Undeclared/Exploratory Studies in Agriculture 4

Bio Blast

- Has blocked three shots in two of the last three games
- Had a breakout performance with his first career double-double: 25 points, 15 rebounds vs. Fort Wayne
- Became the third UK player in the Calipari era to have 25 points and 15 rebounds in a game (Terrence Jones vs. Notre Dame, Dec. 8, 2010; DeMarcus Cousins vs. Sam Houston State, Nov. 19, 2009)
- Going 9 of 10 from FG vs. Fort Wayne, he became the first UK player to shoot at least 90 percent from the field in a game (min. 10 FG att.) since Alex Poythress vs. Lafayette on Nov. 16, 2012
- On the preseason watch list for the Kareem Abdul-Jabbar Award, presented annually by the Naismith Memorial Basketball Hall of Fame to the nation's top center
- Ranked in the top 20 by the major recruiting services, including 247Sports (No. 15), ESPN (No. 17), and Rivals (No. 17)
- Joined UK players Karl-Anthony Towns and Isaiah Briscoe as other future Wildcat high school stars to lead their teams to the New Jersey Tournament of Champions when he led The Patrick School to a 64-45 win as a senior

													G	ar	ne	e-I	Ву	-G	an	ne
				Tota	al	3-Poin	ters	Free th	rows		Rebou	nds								
Opponent	Date	gs	min	fg-fga	pct	3fg-fga	pct	ft-fta	pct	off	def	tot	avg	pf	а	t/o	blk	stl	pts	avg
UTAH VALLEY	11/10/17	*	24	4-7	.571	0-0	.000	2-3	.667	2	1	3	3.0	3	0	2	3	1	10	10.0
VERMONT	11/12/17	*	13	1-2	.500	0-0	.000	0-0	.000	2	2	4	3.5	2	1	0	0	0	2	6.0
vs #4/3 Kansas	11/14/17	*	13	1-4	.250	0-0	.000	0-0	.000	2	7	9	5.3	3	0	3	1	0	2	4.7
ETSU	11/17/17	*	11	1-1	1.000	0-0	.000	0-1	.000	0	3	3	4.8	3	0	0	0	0	2	4.0
TROY	11/20/17	*	12	3-5	.600	0-0	.000	2-2	1.000	4	4	8	5.4	2	0	0	0	0	8	4.8
FORT WAYNE	11/22/17	*	26	9-10	.900	0-0	.000	7-7	1.000	5	10	15	7.0	4	1	1	2	0	25	8.2
UIC	11/26/17	*	22	4-6	.667	0-0	.000	3-5	.600	1	2	3	6.4	1	1	0	3	0	11	8.6
HARVARD	12/2/17	*	20	3-5	.600	0-0	.000	3-4	.750	2	5	7	6.5	3	1	0	3	0	9	8.6
vs Monmouth	12/9/17	*	18	5-7	.714	0-0	.000	0-0	.000	4	4	8	6.7	3	0	2	1	0	10	8.8
Totals		9	159	31-47	.660	0-0	.000	17-22	.773	22	38	60	6.7	24	4	8	13	1	79	8.8

Games played: 9 Minutes/game: 17.7 Points/game: 8.8 FG Pct: 66.0 FT Pct: 77.3 Rebounds/game: 6.7 Assists/game: 0.4 Turnovers/game: 0.9 Assist/turnover ratio: 0.5 Steals/game: 0.1 Blocks/game: 1.4

Season Averages

Games played	9
Minutes/game	17.7
Points/game	8.8
FG Pct	66.0
FT Pct	77.3
Rebounds/game	6.7
Assists/game	0.4
Turnovers/game	0.9
Assist/turnover ratio	0.5
Steals/game	0.1
Blocks/game	1.4

Season Highs

Points	25, vs. FORT WAYNE (11/22/17)
FG Made	9, vs. FORT WAYNE (11/22/17)
FG Attempts	10, vs. FORT WAYNE (11/22/17)
3FG Made	
3FG Attempts	
FT Made	7, vs. FORT WAYNE (11/22/17)
FT Attempts	7, vs. FORT WAYNE (11/22/17)
Rebounds	15, vs. FORT WAYNE (11/22/17)
	1, 4x, last vs. HARVARD (12/02/17)
	1, vs. UTAH VALLEY (11/10/17)
Blocks	3, 3x, last vs. HARVARD (12/02/17)
Minutes	26, vs. FORT WAYNE (11/22/17)

Points	25, vs. FORT WAYNE (11/22/17)
FG Made	9, vs. FORT WAYNE (11/22/17)
FG Attempts	10, vs. FORT WAYNE (11/22/17)
3FG Made	
3FG Attempts	
FT Made	
FT Attempts	
Rebounds	15, vs. FORT WAYNE (11/22/17)
Assists	1, 4x, last vs. HARVARD (12/02/17)
Steals	
Blocks	3, 3x, last vs. HARVARD (12/02/17)
Minutes	26, vs. FORT WAYNE (11/22/17)

			Superlatives
9	Season Stats	Career Stats	
10+ points	4	10+ points	4
20+ points	1	20+ points	1
3+ blocks	3	3+ blocks	3
3+ steals	-	3+ steals	-
10+ rebounds	1	10+ rebounds	1
Double-doubles	1	Double-doubles	1
Dunks	10	Dunks	10

	Career Statistics															
Year	GP-GS	Min-Avg	FG-FGA	Pct	3FG-FGA	Pct	FT-FTA	Pct	Off-Def-Tot-Avg	PF-FO	Ast	то	Blk	Stl	Pts	Avg
2017-18	9-9	159-17.7	31-47	.660	0-0	.000	17-22	.773	22-38-60-6.7	24-0	4	8	13	1	79	8.8
TOTAL	9-9	159-17.7	31-47	.660	0-0	.000	17-22	.773	22-38-60-6.7	24-0	4	8	13	1	79	8.8



Kevin **Knox**

5

Freshman • F • 6-9 • 215 lbs • Tampa, Fla.
Tampa Catholic • Undeclared/Exploratory Studies in
Agriculture

Bio Blast

- Leads the team in scoring (15.2 per game) and 3-pointers made (14)
- Scored four points in the last game, vs. Monmouth, snapping a streak of scoring in double figures in every game prior (eight)
- Preseason All-SEC pick by the league's coaches (first team) and media (second team)
- Preseason watch list for three national player of the year awards: the Naismith Trophy, the Oscar Robertson Trophy and the Wooden Award
- On the preseason watch list for the Julius Erving Award, presented annually by the Naismith Memorial Basketball Hall of Fame to the nation's top small forward
- 2017 Mr. Florida Basketball scored 2,760 total points in his high-school career
- 2017 Naismith High School All-America Second Team selection
- Won two gold medals with USA Basketball at the 2015 FIBA Americas U16 Championship and the 2016 FIBA U17 World Cup
- Father played wide receiver at Florida State and was on the 1993 national championship team. Kevin played quarterback in high school and had offers to play football in college
- Considered a top-10 prospect by Scout, Rivals and ESPN, all of which list him as the second-best player at his position

													G	aı	me	2-1	Ву	-G	an	ne
				Total		3-Poin	ters	Free th	rows		Rebou	nds								
Opponent	Date	gs	min	fg-fga	pct	3fg-fga	pct	ft-fta	pct	off	def	tot	avg	pf	а	t/o	blk	stl	pts	avg
UTAH VALLEY	11/10/17	*	37	3-13	.231	1-4	.250	5-6	.833	2	4	6	6.0	3	4	2	1	4	12	12.0
VERMONT	11/12/17	*	35	3-10	.300	1-4	.250	4-4	1.000	0	8	8	7.0	2	1	2	0	0	- 11	11.5
vs #4/3 Kansas	11/14/17	*	37	8-13	.615	3-6	.500	1-2	.500	2	5	7	7.0	0	0	1	1	2	20	14.3
ETSU	11/17/17	*	34	6-13	.462	4-7	.571	1-4	.250	0	10	10	7.8	3	2	6	1	0	17	15.0
TROY	11/20/17	*	35	7-12	.583	1-3	.333	2-5	.400	1	4	5	7.2	2	1	2	0	1	17	15.4
FORT WAYNE	11/22/17	*	35	4-10	.400	1-3	.333	2-2	1.000	0	2	2	6.3	1	3	1	0	0	11	14.7
UIC	11/26/17	*	33	9-13	.692	0-4	.000	7-10	.700	0	2	2	5.7	1	1	2	1	1	25	16.1
HARVARD	12/2/17	*	36	7-13	.538	2-7	.286	4-4	1.000	2	5	7	5.9	2	1	3	1	1	20	16.6
vs Monmouth	12/9/17	*	31	1-9	.111	1-5	.200	1-2	.500	1	4	5	5.8	2	4	7	0	1	4	15.2
Totals		9	313	48-106	.453	14-43	.326	27-39	.692	8	44	52	5.8	16	17	26	5	10	137	15.2

Games played: 9 Minutes/game: 34.8 Points/game: 15.2 FG Pct: 45.3 3FG Pct: 32.6 FT Pct: 69.2 Rebounds/game: 5.8 Assists/game: 1.9 Turnovers/game: 2.9 Assist/turnover ratio: 0.7 Steals/game: 1.1 Blocks/game: 0.6

Season Averages

Games played	9
Minutes/game	
Points/game	15.2
FG Pct	45.3
3FG Pct	32.6
FT Pct	69.2
Rebounds/game	5.8
Assists/game	1.9
Turnovers/game	2.9
Assist/turnover ratio	0.7
Steals/game	1.1
Blocks/game	0.6

Season Highs

Points
FG Made
FG Attempts13, 5x, last vs. HARVARD (12/02/17)
3FG Made4, vs. ETSU (11/17/17)
3FG Attempts7, twice, last vs. HARVARD (12/02/17)
FT Made 7, vs. UIC (11/26/17)
FT Attempts 10, vs. UIC (11/26/17)
Rebounds10, vs. ETSU (11/17/17)
Assists4, twice, last vs. Monmouth (12/09/17)
Steals 4, vs. UTAH VALLEY (11/10/17)
Blocks
Minutes37, twice, last vs. Kansas (11/14/17)

Points	25, vs UIC (11/26/17)
FG Made	
FG Attempts	13, 5x, last vs. HARVARD (12/02/17)
3FG Made	4, vs. ETSU (11/17/17)
3FG Attempts	7, twice, last vs. HARVARD (12/02/17)
FT Made	7, vs. UIC (11/26/17)
FT Attempts	10, vs. UIC (11/26/17)
Rebounds	10, vs. ETSU (11/17/17)
Assists	4, twice, last vs. Monmouth (12/09/17)
Steals	4, vs. UTAH VALLEY (11/10/17)
Blocks	
Minutes	37, twice, last vs. Kansas (11/14/17)

			Superlatives
S	eason Stats	Career Stats	
10+ points	8	10+ points	8
20+ points	3	20+ points	3
3+ assists	3	3+ assists	3
3+ steals	1	3+ steals	1
10+ rebounds	1	10+ rebounds	1
Double-doubles	1	Double-doubles	1
Dunks	6	Dunks	6

							Career	Statis	itics						
Year	GP-GS	Min-Avg	FG-FGA	Pct	3FG-FGA	Pct	FT-FTA	Pct	Off-Def-Tot-Avg	PF-FO	Ast	TO	Blk	Stl	Pts Avg
2017-18	9-9	313-34.8	48-106	.453	14-43	.326	27-39	.692	8-44-52-5.8	16-0	17	26	5	10	137 15.2
TOTAL	9-9	313-34.8	48-106	.453	14-43	.326	27-39	.692	8-44-52-5.8	16-0	17	26	5	10	137 15.2



Jonny **David**

10

Junior • G • 6-2 • 183 lbs • Pittsburgh Mt. Lebanon • Kinesiology

Bio Blast

- Logged his first action of the season against Fort Wayne and UIC
- Played in all three exhibition games, scoring against Thomas More
- Appeared in seven games as a sophomore, totaling five points
- Appeared in 11 games during his freshman campaign
- SEC Academic Honor Roll member the past two years
- Dean's List in fall 2016
- 1,000-point scorer in high school
- His father was a letterwinner at the University of Pittsburgh while head coach John Calipari was an assistant coach

Game-By-Game UTAH VALLEY 11/10/17 VERMONT vs #4/3 Kansas ETSU 11/12/17 11/14/17 11/17/17 dnp dnp dnp dnp 1 TROY FORT WAYNE 11/20/17 11/22/17 UIC HARVARD vs Monmouth Totals 11/26/17 0-0 .000 0-0 .000 0-0 .000 0 0.0 12/9/17

Games played: 3 Turnovers/game: 0.7 Minutes/game: 1.0

Season Averages

Games played	3
Minutes/game	1.0
Points/game	
FG Pct.	
3FG Pct	
FT Pct	
Rebounds/game	
Assists/game	
Turnovers/game	0.7
Assist/turnover ratio	
Steals/game	
Blocks/game	

Season Highs

Points
FG Made
FG Attempts
3FG Made
3FG Attempts
FT Made
FT Attempts
Rebounds
Assists
Steals
Blocks
Minutes

Career Highs

Points
FG Made
FG Attempts1, four times, last vs. TEXAS A&M (1/3/17)
3FG Made
3FG Attempts 1, three times, last vs. TEXAS A&M (1/3/17)
FT Made2, twice, last vs. TEXAS A&M (1/3/17)
FT Attempts 2, three times, last vs. TEXAS A&M (1/3/17)
Rebounds
Assists
Steals
Blocks
Minutes3, vs. CLEVELAND ST. (11/23/16)

Superlatives Season Stats Career Stats 10+ points 20+ points 3+ assists 3+ steals 10+ rebounds Double-doubles

Dunks

							Career	Statis	tics							
Year	GP-GS	Min-Avg	FG-FGA	Pct	3FG-FGA	Pct	FT-FTA	Pct	Off-Def-Tot-Avg	PF-FO	Ast	TO	Blk	Stl	Pts	Avg
2015-16	11-0	11-1.0	0-2	.00	0-2	.000	2-2	1.000	0-0-0-0.0	1-0	0	1	0	0	2	0.2
2016-17	7-0	11-1.6	1-2	.500	1-1	1.000	2-4	.500	0-0-0-0.0	0-0	0	3	0	0	5	0.7
2017-18	3-0	3-1.0	0-0	.000	0-0	.000	0-0	.000	0-0-0-0.0	1-0	0	2	0	0	0	0.0
TOTAL	21-0	25-1.2	1-4	.250	1-3	.333	4-6	.667	0-0-0-0.0	2-0	0	6	0	0	7	0.3

Dunks



Brad Calipari

12

Sophomore • G • 6-0 •176 lbs • Franklin Lakes, N.J.

MacDuffie School • Pre-Marketing

Bio Blast

- Pronunciation: cal-uh-PEAR-ee
- Has played limited minutes in four games this season and played a season-high six minutes vs.
 Monmouth
- Played in all three exhibtion games, scoring a 3-pointer against Centre College
- Part of an international basketball trip with Global Sports Academy in Croatia
- Averaged 14.3 points, 6.5 assists and 3.3 rebounds a game in four games on the trip
- Played in 15 games scoring eight points as a freshman
- Spent two seasons at MacDuffie after starting his high-school career at Lexington Christian Academy
- Developed into a sharpshooter during his final season at MacDuffie, where he shot a team-high 47
 percent from behind the 3-point line
- Averaged 15.3 points, 3.6 assists and 2.6 rebounds per game as a senior
- Finished his career as a 1,000-point scorer
- · Aspires to be a coach one day

Game-By-Game UTAH VALLEY Date 11/10/17 VERMONT vs #4/3 Kansas ETSU dnp 11/17/17 .000 .000 .000 TROY FORT WAYNE 0 0 0 0 0 0 11/22/17 .000 .000 11/26/17 HARVARD 12/2/17 vs Monmouth Totals 12/9/17

Games played: 4 Minutes/game: 3.8 FG Pct: 0.0 3FG Pct: 0.0 Rebounds/game: 0.3 Turnovers/game: 0.3

Season Averages

Games played	4
Minutes/game	1.0
Points/game	
FG Pct	
3FG Pct	0.0
FT Pct	
Rebounds/game	0.3
Assists/game	
Turnovers/game	0.3
Assist/turnover ratio	
Blocks/game:	

Season Highs

Points
FG Made
FG Attempts
3FG Made1, vs. Monmouth (12/09/17)
3FG Attempts 1, twice, last vs. UIC (11/26/17)
FT Made
FT Attempts
Rebounds1, vs. Monmouth (12/09/17)
Assists
Steals
Blocks
Minutes 6, last vs. Monmouth (12/09/17)

Career Highs

Points	3, twice, last vs. VALPO (12/07/16)
FG Made	1, twice, last vs. VALPO (12/07/16)
FG Attempts	3, twice, last vs. Arizona St. (11/28/16)
FG Made	1, twice, last vs. VALPO (12/07/16)
3FG Attempts	3, vs. CLEVELAND ST. (11/23/16)
FT Made	2, vs. CANISIUS (11/13/16)
FT Attempts	3, vs CANISIUS (11/13/16)
Rebounds	1, 4x, last vs. Monmouth (12/09/17)
Assists	1, vs. Arizona St. (11/28/16)
Steals	
Blocks	
Minutes	8, vs. CLEVELAND ST. (11/23/16)

Season Stats Scareer Stats 10+ points - 10+ points -

 20+ points
 20+ points

 3+ assists
 3+ assists

 3+ steals
 3+ steals

 10+ rebounds
 10+ rebounds

 Double-doubles
 Double-doubles

 Dunks
 Dunks

ıre			-	-	
 œ	or	 -			

Year	GP-GS	Min-Avg	FG-FGA	Pct	3FG-FGA	Pct	FT-FTA	Pct	Off-Def-Tot-Avg	PF-FO	Ast	то	Blk	Stl	Pts	Avg
2016-17	15-0	45-3.0	2-13	.154	2-12	.167	2-5	.400	1-2-3-0.2	3-0	1	2	1	0	8	0.5
2017-18	4-0	14-3.5	0-3	.000	0-3	.000	0-0	.000	0-1-1-0.3	0-0	0	1	0	0	0	0.0
TOTAL	19-0	59-3.1	2-16	.125	2-15	.133	2-5	.400	1-3-4-0.2	3-0	1	3	1	0	8	0.4



Jemarl **Baker**

Freshman • G • 6-4 • 182 lbs • Menifee, Calif. Eleanor Roosevelt • Undeclared/Exploratory Studies in Arts and Sciences



Bio Blast

- Pronunciation: like Jamal
- Underwent left knee surgery at the end of October and is expected to miss three months from the time of the surgery
- Considered one of the premier shooters in the country whose range extends well beyond the college 3-point arc
- A consensus four-star prospect ranked among the top 100
- Averaged 17.1 points, 4.1 assists and 3.5 rebounds per game as a senior
- Led Roosevelt to its first-ever state title
- Honor-roll student in high school

Game-By-Game

Season Averages

Games played
Minutes/game
Points/game
FG Pct
3FG Pct
FT Pct
Rebounds/game
Assists/game
Turnovers/game
Assist/turnover ratio
Blocks/game:

Season Highs

Points
FG Made
FG Attempts
3FG Made
3FG Attempts
FT Made
FT Attempts
Rebounds
Assists
Steals
Blocks
Minutes

Career Highs

FUIItS
FG Made
FG Attempts
3FG Made
3FG Attempts
FT Made
FT Attempts
Rebounds
Assists
Steals
Blocks
Minutes

Season Stats Season Stats Career Stats

	Jeason Stats		arcer stats
10+ points	-	10+ points	-
20+ points	-	20+ points	-
3+ assists	-	3+ assists	-
3+ steals	-	3+ steals	-
10+ rebounds	-	10+ rebounds	-
Double-doubles	-	Double-doubles	-
Dunks	-	Dunks	-

Career Statistics

Year GP-GS Min-Avg FG-FGA Pct 3FG-FGA Pct FT-FTA Pct Off-Def-Tot-Avg PF-FO Ast TO Blk Stl Pts Avg 2017-18

TOTAL



Tai Wynyard

14

RS-Sophomore • F • 6-10 • 250 lbs • Auckland, New Zealand Rangitoto College • Undergraduate Studies

Bio Blast

- Pronunciation: tie WIN-yard
- · Appeared in the last seven games
- Played well in a season-high 12 minutes vs. Monmouth, trying his career high with four points while grabbing a career-high six boards. After the game, Calipari said of Wynyard: "One guy's misery is another guy's opportunity, and Tai was ready for his chance"
- Suited up for New Zealand at the 2017 FIBA U19 World Cup
- Averaged team highs in points (13.8) and rebounds (9.2) in six games for the Junior Tall Blacks
- Made 15 appearances in his redshirt freshman campaign
- Scored 11 points, had 13 rebounds and three blocks, while averaging 3.6 minutes a game
- Redshirted after enrolling midyear during the 2015-16 season
- Played for the New Zealand National Team in the FIBA 3-on-3 World Championships for a secondstraight year this summer
- Was the most valuable player in the 3-on-3 tournament in 2015 when he lead New Zealand to a gold medal

												(Ga	m	e-	В	y-C	iar	me
			Tota	al	3-Point	ers	Free th	rows		Rebou	nds								
Opponent	Date gs	min	fg-fga	pct	3fg-fga	pct	ft-fta	pct	off	def	tot	avg	pf	а	t/o	blk	stl	pts	avg
UTAH VALLEY	11/10/17	dnp	-	-	-	-	-	-	-	-	-	-	-	-	-	-	-	-	
VERMONT	11/12/17	dnp	-	-	-	-	-	-	-	-	-	-	-	-	-	-	-	-	-
vs #4/3 Kansas	11/14/17	7	0-1	.000	0-0	.000	0-0	.000	0	0	0	0.0	1	0	0	0	0	0	0.0
ETSU	11/17/17	3	0-0	.000	0-0	.000	0-0	.000	0	1	1	0.5	1	0	0	- 1	0	0	0.0
TROY	11/20/17	3	0-2	.000	0-0	.000	0-0	.000	2	1	3	1.3	0	0	0	0	0	0	0.0
FORT WAYNE	11/22/17	4	0-0	.000	0-0	.000	0-0	.000	0	0	0	1.0	1	0	1	0	0	0	0.0
UIC	11/26/17	5	2-2	1.000	0-0	.000	0-0	.000	1	2	3	1.4	1	0	0	0	0	4	0.8
HARVARD	12/2/17	2	0-0	.000	0-0	.000	0-0	.000	0	0	0	1.2	0	0	0	0	0	0	0.7
vs Monmouth	12/9/17	12	1-1	1.000	0-0	.000	2-2	1.000	2	4	6	1.9	3	0	2	0	2	4	1.1
Totals	0	36	3-6	.500	0-0	.000	2-2	1.000	5	8	13	1.9	7	0	3	1	2	8	1.1

Games played: 7 Minutes/game: 5.1 Points/game: 1.1 FG Pct: 50.0 FT Pct: 100.0 Rebounds/game: 1.9 Turnovers/game: 0.4 Steals/game: 0.3 Blocks/game: 0.1

Season Averages

Games played	7
Minutes/game	5.1
Points/game	1.1
FG Pct	50.0
3FG Pct	
FT Pct	100.0
Rebounds/game	1.9
Assists/game	
Turnovers/game	0.4
Steals/game	0.3
Blocks/game:	0.1

Season Highs

Points4, twice, last	vs. Monmouth (12/09/17)
FG Made	2, vs. UIC (11/26/17)
FG Attempts 2, tw	rice, last vs. UIC (11/26/17)
3FG Made	
3FG Attempts	
FT Made2,	vs. Monmouth (12/09/17)
FT Attempts2,	vs. Monmouth (12/09/17)
Rebounds6,	vs. Monmouth (12/09/17)
Assists	
Steals2,	vs. Monmouth (12/09/17)
Blocks	1, vs. ETSU (11/17/17)
Minutes12,	vs. Monmouth (12/09/17)

Points	4, 3x, last vs. Monmouth (12/09/17)
FG Made	2. twice, last. vs. UIC (11/26/17)
FG Attempts	
3FG Made	
3FG Attempts	
FT Made	2, vs. Monmouth (12/09/17)
FT Attempts2	, twice, last vs. Monmouth (12/09/17)
Rebounds	6, vs. Monmouth (12/09/17)
Assists	1, vs. UT MARTIN (11/25/16)
Steals	2, vs. Monmouth (12/09/17)
Blocks	1, four times, last vs. ETSU (11/17/17)
Minutes12	, twice, last vs. Monmouth (12/09/17)

			Superlatives
	Season Stats		Career Stats
10+ points	-	10+ points	-
20+ points	-	20+ points	-
3+ blocks	-	3+ blocks	-
3+ steals	-	3+ steals	-
10+ rebounds	-	10+ rebounds	-
Double-doubles	-	Double-doubles	-
Dunks	1	Dunks	1

	Career Statistics															
Year	GP-GS	Min-Avg	FG-FGA	Pct	3FG-FG/	Pct	FT-FTA	Pct	Off-Def-Tot-Avg	PF-FO	Ast	то	Blk	Stl	Pts	Avg
2016-17	15-0	54-3.6	5-6	.833	0-0	.000	1-3	.333	5-8-13-0.9	11-0	1	2	3	1	11	0.7
2017-18	4-0	14-3.5	0-3	.000	0-3	.000	0-0	.000	0-1-1-0.3	0-0	0	1	0	0	0	0.0
TOTAL	19-0	59-3.1	2-16	.125	2-15	.133	2-5	.400	1-3-4-0.2	3-0	1	3	1	0	8	0.4



Shai Gilgeous-Alexander

Freshman • G • 6-6 • 180 lbs • Hamilton, Canada Hamilton Heights • Undeclared/Exploratory Studies in Agriculture



Bio Blast

- Pronunciation: shay GILL-juss
- Leads the team in assists (40) and steals (21)
- Just behind Rajon Rondo's single-season school-record pace (2.6 in 2004-05) for steals per game with 2.3
- Scored in double figures in four games in a row and five of the last six
- Has tallied at least three assists in all but the Troy game this season
- Scored a career-high 15 points vs. Monmouth to go along with a career-high nine assists and a career-high-tying six rebounds
- Originally from Canada, Gilgeous-Alexander was a member of the 2016 Canadian Men's U18 National Team that captured the silver medal at the 2016 FIBA Americas U18 Championship
- Considered a consensus top-50 prospect in the 2017 class and is ranked as high as No. 20 overall by 247Sports
- Played in the Nike Hoop Summit
- Mom competed in track at Alabama and at the 1992 Summer Olympics for Canada
- 7-foot wingspan

													(ia	m	e-	Ву	/-C	ar	ne
				Total		3-Poin	ters	Free th	rows		Rebou	nds								
Opponent	Date	gs	min	fg-fga	pct	3fg-fga	pct	ft-fta	pct	off	def	tot	avg	pf	а	t/o	blk	stl	pts	avg
UTAH VALLEY	11/10/17	*	36	5-9	.556	1-2	.500	2-2	1.000	0	3	3	3.0	0	4	3	0	4	13	13.0
VERMONT	11/12/17		23	1-2	.500	0-0	.000	2-2	1.000	1	1	2	2.5	3	3	3	1	2	4	8.5
vs #4/3 Kansas	11/14/17		27	3-7	.429	0-1	.000	0-0	.000	0	4	4	3.0	3	3	6	0	3	6	7.7
ETSU	11/17/17		27	4-6	.667	1-1	1.000	1-1	1.000	1	1	2	2.8	- 1	6	2	0	2	10	8.3
TROY	11/20/17		27	2-5	.400	0-1	.000	2-2	1.000	0	5	5	3.2	- 1	2	3	0	1	6	7.8
FORT WAYNE	11/22/17		26	5-8	.625	0-0	.000	1-2	.500	1	2	3	3.2	3	4	2	0	4	11	8.3
UIC	11/26/17		28	6-10	.600	1-1	1.000	1-3	.333	1	4	5	3.4	3	6	2	0	2	14	9.1
HARVARD	12/2/17		28	2-8	.250	0-2	.000	8-8	1.000	1	3	4	3.5	0	3	2	1	2	12	9.5
vs Monmouth	12/9/17		32	4-8	.500	2-4	.500	5-6	.833	1	5	6	3.8	- 1	9	3	0	1	15	10.1
Totals		1	254	32-63	.508	5-12	.417	22-26	.846	6	28	34	3.8	15	40	26	2	21	91	10.1

Games played: 9 Minutes/game: 28.2 Points/game: 10.1 FG Pct: 50.8 3FG Pct: 41.7 FT Pct: 84.6 Rebounds/game: 3.8 Assists/game: 4.4 Turnovers/game: 2.9 Assist/turnover ratio: 1.5 Steals/game: 2.3 Blocks/game: 0.2

Season Averages

Games played	9
Minutes/game	28.2
Points/game	10.1
FG Pct	50.8
3FG Pct	41.7
FT Pct	84.6
Rebounds/game	
Assists/game	4.4
Turnovers/game	2.9
Assist/turnover ratio	1.5
Steals/game	2.3
Blocks/game	0.2

Season Highs

	15, vs. Monmouth (12/09/17)
FG Made	6, last vs. UIC (11/26/17)
FG Attempts	10, vs. UIC (11/26/17)
3FG Made2, t	wice, last vs. Monmouth (12/09/17)
3FG Attempts	4, vs. Monmouth (12/09/17)
FT Made	8, vs. HARVARD (12/02/17)
FT Attempts	8, vs. HARVARD (12/02/17)
Rebounds	6, vs. Monmouth (12/09/17)
Assists	9, vs. Monmouth (12/09/17)
Steals 4, tw	ice, last vs. FORT WAYNE (11/22/17)
Blocks 1,	twice, last vs. HARVARD (12/02/17)
Minutes	36, vs. UTAH VALLEY (11/10/17)

Points	15, vs. Monmouth (12/09/17)
FG Made	6, last vs. UIC (11/26/17)
FG Attempts.	10, vs. UIC (11/26/17)
3FG Made	2, twice, last vs. Monmouth (12/09/17)
3FG Attempts	4, vs. Monmouth (12/09/17)
	8, vs. HARVARD (12/02/17)
FT Attempts	8, vs. HARVARD (12/02/17)
Rebounds	6, vs. Monmouth (12/09/17)
Assists	9, vs. Monmouth (12/09/17)
Steals	4, twice, last vs. FORT WAYNE (11/22/17)
Blocks	1, twice, last vs. HARVARD (12/02/17)
Minutes	

			Superlatives
S	eason Stats	Care	eer Stats
10+ points	6	10+ points	6
20+ points	-	20+ points	-
3+ assists	8	3+ assists	8
3+ steals	3	3+ steals	3
10+ rebounds	-	10+ rebounds	-
Double-doubles	-	Double-doubles	-
Dunks	3	Dunks	3

						ı	Career !	Statis	tics							
Year	GP-GS	Min-Avg	FG-FGA	Pct	3FG-FGA	Pct	FT-FTA	Pct	Off-Def-Tot-Avg	PF-FO	Ast	то	Blk	Stl	Pts	Avg
2017-18	9-1	254-28.2	32-63	.508	5-12	.417	22-26	.846	6-28-34-3.8	15-0	40	26	2	21	91	10.1
TOTAL	9-1	254-28.2	32-63	.508	5-12	.417	22-26	.846	6-28-34-3.8	15-0	40	26	2	21	91	10.1



PJ Washington

Freshman • F • 6-7 • 236 lbs • Dallas Findlay Prep • Undeclared/Exploratory Studies in Communication



Bio Blast

- Coming off his first career 20-point game vs. Monouth in addition to four blocks
- Said to have lost 15 pounds in the two and a half weeks leading up to the Monmouth game
- Posted a double-double against Vermont, the Wildcats' first of the season
- Dished out three or more assists in four of the last six games
- On the preseason watch list for the Karl Malone Award, presented annually by the Naismith Memorial Basketball Hall of Fame to the nation's top power forward
- Rated as high as the No. 12 overall prospect in the class of 2017 rankings by ESPN
- All-USA Boys Basketball Second Team
- Played in the 2017 McDonald's All American Game and the Jordan Brand Classic
- Won most valuable player honors at the inaugural Allen Iverson Roundball Classic
- Started all five games and averaged 10.0 points and 4.0 rebounds for the gold-medal winning 2016 USA Men's U18 National Team in Chile
- Second-best wingspan on the team at 7-3
- Suited up for Coach Calipari and Team USA at the 2017 FIBA U19 World Cup. Averaged a team-high 12.9 points per game and also added 5.1 rebounds per outing

													C	aı	m	e-	Ву	-G	an	ne
				Tota	al	3-Point	ers	Free th	rows		Rebou	nds								
Opponent	Date	gs	min	fg-fga	pct	3fg-fga	pct	ft-fta	pct	off	def	tot	avg	pf	а	t/o	blk	stl	pts	avg
UTAH VALLEY	11/10/17	*	19	1-1	1.000	0-0	.000	3-6	.500	1	2	3	3.0	2	2	4	0	0	5	5.0
VERMONT	11/12/17	*	35	7-14	.500	0-0	.000	3-7	.429	2	8	10	6.5	2	2	2	1	0	17	11.0
vs #4/3 Kansas	11/14/17	*	24	0-3	.000	0-0	.000	2-2	1.000	0	2	2	5.0	3	3	4	4	0	2	8.0
ETSU	11/17/17	*	29	6-8	.750	0-0	.000	0-5	.000	5	3	8	5.8	5	4	6	1	0	12	9.0
TROY	11/20/17	*	22	2-4	.500	0-0	.000	0-0	.000	3	5	8	6.2	3	4	4	0	0	4	8.0
FORT WAYNE	11/22/17	*	25	2-5	.400	0-1	.000	3-8	.375	- 1	2	3	5.7	1	0	0	0	0	7	7.8
UIC	11/26/17	*	24	6-7	.857	0-0	.000	5-7	.714	- 1	4	5	5.6	3	4	1	1	0	17	9.1
HARVARD	12/2/17	*	18	1-2	.500	0-0	.000	1-2	.500	- 1	4	5	5.5	5	1	1	0	0	3	8.4
vs Monmouth	12/9/17	*	32	5-8	.625	1-2	.500	9-9	1.000	2	4	6	5.6	2	1	3	4	0	20	9.7
Totals		9	228	30-52	.577	1-3	.333	26-46	.565	16	34	50	5.6	26	21	25	11	0	87	9.7

Games played: 9 Minutes/game: 25.3 Points/game: 9.7 FG Pct: 57.7 3FG Pct: 33.3 FT Pct: 56.5 Rebounds/game: 5.6 Assists/game: 2.3 Turnovers/game: 2.8 Assist/turnover ratio: 0.8 Blocks/game: 1.2

Season Averages

Games played	9
Minutes/game	
Points/game	9.7
FG Pct	57.7
3FG Pct	33.3
FT Pct	56.5
Rebounds/game	
Assists/game	2.3
Turnovers/game	2.8
Assist/turnover ratio	0.8
Steals/game	0.0
Blocks/game	1.2

Season Highs

Points	20, vs. Monmouth (12/09/17)
FG Made	7, vs. VERMONT (11/12/17)
FG Attempts	14, vs. VERMONT (11/12/17)
3FG Made	1, vs. Monmouth (12/09/17)
3FG Attempts	2, vs. Monmouth (12/09/17)
FT Made	9, vs. Monmouth (12/09/17)
FT Attempts	9, vs. Monmouth (12/09/17)
Rebounds	10, vs. VERMONT (11/12/17)
Assists	4, 3x, last vs. UIC (11/26/17)
Steals	
Blocks4, twice	e, last vs. Monmouth (12/09/17)
Minutes	35, vs. VERMONT (11/12/17)

Points	20, vs. Monmouth (12/09/17)
FG Made	7, vs. VERMONT (11/12/17)
FG Attempts	14, vs. VERMONT (11/12/17)
3FG Made	
3FG Attempts	2, vs. Monmouth (12/09/17)
FT Made	9, vs. Monmouth (12/09/17)
FT Attempts	9, vs. Monmouth (12/09/17)
Rebounds	10, vs. VERMONT (11/12/17)
Assists	4, 3x, last vs. UIC (11/26/17)
Steals	
Blocks4, tw	vice, last vs. Monmouth (12/09/17)
Minutes	35, vs. VERMONT (11/12/17)

			Superlatives
	Season Stats	Career Stats	
10+ points	4	10+ points	4
20+ points	1	20+ points	1
3+ blocks	2	3+ blocks	2
3+ assists	4	3+ assists	4
10+ rebounds	1	10+ rebounds	1
Double-doubles	1	Double-doubles	1
Dunks	6	Dunks	6

							Career	Statis	stics							
Year	GP-GS	Min-Avg	FG-FGA	Pct	3FG-FGA	Pct	FT-FTA	Pct	Off-Def-Tot-Avg	PF-FO	Ast	TO	Blk	Stl	Pts	Avg
2017-18	9-9	228-25.3	30-52	.577	1-3	.333	26-46	.565	16-34-50-5.6	26-2	21	25	11	0	87	9.7
TOTAL	9-9	228-25.3	30-52	.577	1-3	.333	26-46	.565	16-34-50-5.6	26-2	21	25	11	0	87	9.7



Dillon Pulliam

RS-Junior • G • 6-3 • 195 lbs • Cynthiana, Ky. Transylvania University • Computer Engineering



Bio Blast

- Made his first two appearances of the season in consecutive games at the end of November, against Fort Wayne and UIC
- Made six appearances during the 2016-17 season
- Sat out the 2015-16 season due to NCAA transfer rules
- Played his freshman season at Transylvania University where he averaged 4.8 points and 3.4 rebounds per game
- SEC Academic Honor Roll member
- Dean's List for the fall 2016 and spring 2017 semesters
- Took a mission trip to Belize during summer 2016 with Sports Reach

												G	aı	ne	e-	Ву	/-G	an	ne
			Tota	al	3-Poin	ters	Free th	IFOWS		Rebou	nds								
Opponent	Date	gs mir	fg-fga	pct	3fg-fga	pct	ft-fta	pct	off	def	tot	avg	pf	а	t/o	blk	stl	pts	avg
UTAH VALLEY	11/10/17	dnp	-	-	-	-	-	-	-	-	-	-	-	-	-	-	-	-	-
VERMONT	11/12/17	dnp	-	-	-	-	-	-	-	-	-	-	-	-	-	-	-	-	-
vs #4/3 Kansas	11/14/17	dnp	-	-	-	-	-	-	-	-	-	-	-	-	-	-	-	-	-
ETSU	11/17/17	dnp	-	-	-	-	-	-	-	-	-	-	-	-	-	-	-	-	-
TROY	11/20/17	dnp	-	-	-	-	-	-	-	-	-	-	-	-	-	-	-	-	-
FORT WAYNE	11/22/17	1	0-0	.000	0-0	.000	0-0	.000	0	0	0	0.0	0	0	0	0	0	0	0.0
UIC	11/26/17	1	0-0	.000	0-0	.000	0-0	.000	0	0	0	0.0	0	0	0	0	0	0	0.0
HARVARD	12/2/17	dnp	-	-	-	-	-	-	-	-	-	-	-	-	-	-	-	-	-
vs Monmouth	12/9/17	0	0-0	.000	0-0	.000	0-0	.000	0	0	0	0.0	0	0	0	0	0	0	0.0
Totals		0 2	0-0	.000	0-0	.000	0-0	.000	0	0	0	0.0	0	0	0	0	0	0	0.0

Games played: 3 Minutes/game: 0.7

Season Averages

Games played	3
Minutes/game 0.7	7
Points/game	
FG Pct.	
3FG Pct	
FT Pct	
Rebounds/game	
Assists/game	
Turnovers/game	
Assist/turnover ratio	
Steals/game	
Blocks/game	

Season Highs

Points
FG Made
FG Attempts
3FG Made
3FG Attempts
FT Made
FT Attempts
Rebounds
Assists
Steals
Blocks
Minutes 1,twice, last vs. UIC (11/26/17)

Career Highs

Points
FG Made
FG Attempts
3FG Made
3FG Attempts
FT Made
FT Attempts
Rebounds
Assists
Steals
Blocks
Minutes2, three times, last vs. TEXAS A&M (1/3/7)

Superlatives

	Season Stats		Career Stats
10+ points	-	10+ points	-
20+ points	-	20+ points	-
3+ assists	=	3+ assists	-
3+ steals	-	3+ steals	-
10+ rebounds	=	10+ rebounds	-
Double-doubles	-	Double-doubles	-
Dunks	-	Dunks	_

Career Statistics																
Year	GP-GS	Min-Avg	FG-FGA	Pct	3FG-FGA	Pct	FT-FTA	Pct	Off-Def-Tot-Avg	PF-FO	Ast	TO	Blk	Stl	Pts	Avg
2016-17	6-0	8-1.3	0-1	.000	0-0	.000	0-0	.000	0-1-1-0.2	0-0	1	1	0	0	0	0.0
2017-18	3-0	2-0.7	0-0	.000	0-0	.000	0-0	.000	0-0-0-0.0	0-0	0	0	0	0	0	0.0
TOTAL	9-0	10-1.1	0-1	.000	0-0	.000	0-0	.000	0-1-1-0.1	0-0	1	1	0	0	0	0.0



Wenyen **Gabriel**

Sophomore • F • 6-9 • 205 lbs • Manchester, N.H. Wilbraham & Monson Academy • Pre-Communication



Bio Blast

- Pronunciation: WHEN-yen
- Leads Kentucky with 15 blocks this season, including at least two in each of the last three games
- Finished one point shy of a double-double vs. Fort Wayne
- Season-best scoring game was against Troy, where he scored 12 and grabbed six boards
- Grabbed a team-high 13 rebounds and tied for the team high with three blocks vs. Utah Valley
- Leading returner for the Wildcats. Top returner in terms of minutes, scoring, rebounds, assists, blocks and steals
- Appeared in 38 games, making 23 starts as a freshman
- Recorded a double-double with 11 points and 10 rebounds in the exhibition win vs. Thomas More
- Transformed his body in the offseason with added muscle
- Had a career-high 23 points, tying his personal bests for 3-pointers made (three) and free throws made (six) to go along with eight rebounds vs. LSU last season
- Averaged 4.9 rebounds for the season, fourth on the team as a freshman
- Pulled down a career-high 16 rebounds against Auburn, the most by a Wildcat since Julius Randle had 16 vs. LSU on March 14, 2014 a season ago

												G	ar	ne	e-I	Ву	-G	an	ne
			Total	I	3-Point	ters	Free th	rows		Rebou	nds								
Opponent	Date gs	min	fg-fga	pct	3fg-fga	pct	ft-fta	pct	off	def	tot	avg	pf	а	t/o	blk	stl	pts	avg
UTAH VALLEY	11/10/17	23	3-13	.231	1-4	.250	0-0	.000	6	7	13	13.0	3	3	0	3	1	7	7.0
VERMONT	11/12/17	20	1-2	.500	0-1	.000	0-0	.000	0	2	2	7.5	3	1	1	1	0	2	4.5
vs #4/3 Kansas	11/14/17	18	1-3	.333	0-1	.000	1-2	.500	0	2	2	5.7	3	0	1	1	1	3	4.0
ETSU	11/17/17	18	2-4	.500	1-2	.500	0-1	.000	- 1	3	4	5.3	1	1	0	1	0	5	4.3
TROY	11/20/17	27	3-5	.600	1-2	.500	5-6	.833	1	5	6	5.4	2	1	1	2	0	12	5.8
FORT WAYNE	11/22/17	19	3-4	.750	1-2	.500	2-5	.400	2	8	10	6.2	1	1	4	0	1	9	6.3
UIC	11/26/17	23	1-4	.250	1-3	.333	0-0	.000	- 1	3	4	5.9	3	2	0	2	1	3	5.9
HARVARD	12/2/17	22	1-3	.333	0-0	.000	3-4	.750	0	2	2	5.4	1	0	1	2	3	5	5.8
vs Monmouth	12/9/17	23	3-5	.600	1-3	.333	1-3	.333	1	3	4	5.2	3	0	0	3	1	8	6.0
Totals	0	193	18-43	.419	6-18	.333	12-21	.571	12	35	47	5.2	20	9	8	15	8	54	6.0

Games played: 9 Minutes/game: 21.4 Points/game: 6.0 FG Pct: 41.9 3FG Pct: 33.3 ET Pct: 57.1 Rebounds/game: 5.2 Assists/game: 1.0 Turnovers/game: 0.9 Assist/turnover ratio: 1.1 Steals/game: 0.9 Blocks/game: 1.7

Season Averages

Games played	9
Minutes/game	21.4
Points/game	6.0
FG Pct	41.9
3FG Pct	33.3
FT Pct	57.1
Rebounds/game	5.2
Assists/game	1.0
Turnovers/game	0.9
Assist/turnover ratio	1.1
Steals/game	0.9
Blocks/game	1.7

Season Highs

Points	12, vs. TROY (11/20/17)
FG Made	3, 4x, last vs. Monmouth (12/09/17)
FG Attempts	13, vs. UTAH VALLEY (11/10/17)
3FG Made	1, 6x, last vs. Monmouth (12/09/17)
3FG Attempts	4, vs. UTAH VALLEY (11/10/17)
FT Made	5, vs. TROY (11/20/17)
FT Attempts	6, vs. TROY (11/20/17)
Rebounds	13, vs. UTAH VALLEY (11/10/17)
Assists	3, vs. UTAH VALLEY (11/10/17)
Steals	3, vs. HARVARD (12/02/17)
Blocks 3,	, twice, last vs. Monmouth (12/09/17)
Minutes	27, vs. TROY (11/20/17)

Career Highs

Points	23, vs. LSU (2/7/17)
FG Made	7, vs. LSU (2/7/17)
FG Attempts	13, vs. UTAH VALLEY (11/10/17)
3FG Made	3, three times, last vs. LSU (2/7/17)
3FG Attempts	8 vs. SOUTH CAROLINA (1/21/17)
FT Made	6, twice, last vs. LSU (2/7/17)
FT Attempts	7, vs. LSU (2/7/17)
Rebounds	16, vs. AUBURN (1/14/17)
Assists	6, vs. CLEVELAND STATE (11/23/16)
Steals	3, twice, last vs. HARVARD (12/02/17)
Blocks	3, 5x, last vs. Monmouth (12/09/17)
Minutes	31, vs. LSU (2/7/17)

			Superlatives
	Season Stats	Career Stats	
10+ points	1	10+ points	8
20+ points	-	20+ points	1
3+ blocks	2	3+ blocks	5
3+ steals	1	3+ steals	2
10+ rebounds	2	10+ rebounds	4
Double-doubles	-	Double-doubles	1
Dunks	1	Dunks	6

							Career !	Statis	tics							
Year	GP-GS	Min-Avg	FG-FGA	Pct	3FG-FGA	Pct	FT-FTA	Pct	Off-Def-Tot-Avg	PF-FO	Ast	TO	Blk	Stl	Pts	Avg
2016-17	38-23	676-17.8	60-148	.405	20-63	.317	34-55	.618	61-123-184-4.8	91-2	26	29	34	11	174	4.6
2017-18	9-0	193-21.4	18-43	.419	6-18	.333	12-21	.571	12-35-47-5.2	20-0	9	8	15	8	54	6.0
TOTAL	47-23	869-18.5	78-191	.408	26-81	.321	46-76	.605	73-158-231-4.9	111-2	35	37	49	19	228	4.9

BOX SCORES

GAME ONE #5/4 KENTUCKY 73, UTAH VALLEY 63

Official Basketball Box Score -- Game Totals -- Final Statistics Utah Valley vs Kentucky 11/10/17 7:00 pm at Rupp Arena - Lexington, KY

Uta	ah Valley 63 • 0-1														
			Total	3-Ptr			boun								
••	Player		FG-FGA	FG-FGA	FT-FTA	Off	Def	Tot	PF	TP	Α	TO	Blk	StI	Min
00	Manyang, Akolda	С	3-4	0-0	0-3	3	4	7	3	6	1	2	5	0	23
02	Toolson, Jake	q	3-9	1-1	4-4	1	2	3	3	11	2	2	0	2	22
03	Randolph, Brandon	9	4-7	1-2	1-2	1	1	2	2	10	7	4	0	2	35
11	Toolson, Conner	q	3-11	2-9	2-2	0	2	2	4	10	1	2	0	1	34
25	Ogbe, Kenneth	q	4-10	1-4	3-5	2	5	7	2	12	0	3	1	0	35
01	Calvert, Cory		0-0	0-0	0-0	0	0	0	0	0	0	1	0	0	1
10	Nakwaasah, Ben		1-5	0-1	2-2	1	1	2	4	4	1	2	0	1	20
12	Tahvanainen, Joonas		0-0	0-0	0-0	0	0	0	0	0	0	0	0	0	5
22	Neilson, Isaac		5-10	0-1	0-0	3	5	8	2	10	0	1	2	2	25
	Team					5	3	8				3			
	Totals	Τ	23-56	5-18	12-18	16	23	39	20	63	12	20	8	8	200
3FG	% 1st Half: 2-8 25.0% 2	2nc		-26 42.3 10 30.0 10 40.0	7% Gan	ne:	23-56 5-18 12-18	27	.1% .8% .7%						Deadbal sebound 2,2

Ke	ntucky 73 • 1-0														
			Total	3-Ptr		Rel	bour	ids .							
	Player		FG-FGA	FG-FGA	FT-FTA	Off	Def	Tot	PF	TP	Α	TO	Blk	StI	Min
04	Richards, Nick	f	4-7	0-0	2-3	2	1	3	3	10	0	2	3	1	24
05	Knox, Kevin	f	3-13	1-4	5-6	2	4	6	3	12	4	2	1	4	37
25	Washington, PJ	f	1-1	0-0	3-6	1	2	3	2	5	2	4	0	0	19
03	Diallo, Hamidou	9	8-16	2-4	0-0	2	3	5	2	18	3	1	0	0	25
22	Gilgeous-Alexander	q	5-9	1-2	2-2	0	3	3	0	13	4	3	0	4	36
00	Green, Quade		0-4	0-1	4-4	0	0	0	1	4	1	0	0	0	21
01	Killeya-Jones, Sacha		2-3	0-0	0-2	2	0	2	4	4	0	1	1	1	15
32	Gabriel, Wenyen		3-13	1-4	0-0	6	7	13	3	7	3	0	3	1	23

Team 3 0 3 1 1
Totals 26-66 5-15 16-23 18 20 38 18 73 17 14 8 11 200 FG % 1st Half: 7-34 20.6% 2nd half: 19-32 59.4% Game: 26-66 39.4% 3FG % 1st Half: 2-8 25.0% 2nd half: 3-7 42.9% Game: 5-15 33.3% FT % 1st Half: 9-11 81.8% 2nd half: 7-12 58.3% Game: 16-23 69.6% Officials: Joe Lindsay, Todd Austin, Nate Green Technical fouls: Utah Valley-None. Kentucky-None.

Score by periods	1st	2nd	Total
Utah Valley	34	29	63
Kentucky	25	48	73

| In Off 2nd Fast | Points Paint T/O Chance Break Bench UTVALLE 34 16 8 6 14 UK 34 23 10 20 15 Score tied - 5 times. Lead changed - 4 times. Last FG - UTVALLEY 2nd-00:18, UK 2nd-01:24. Largest lead - UTVALLEY by 12 2nd-19:26, UK by 14 2nd-06:25. UTVALLEY led for 17:08. UK led for 20:04. Game was tied for 02:48.

Score by periods	1st	2nd	Total
Vermont	24	45	69
Kentucky	36	37	73

Last FG - VERMONT 2nd-01:42, UK 2nd-03:13. Largest lead - VERMONT by 2 1st-19:13, UK by 14 2nd-19:51. VERMONT led for 01:05. UK led for 37:03. Game was tied for 01:51.

GAME FOUR #7/4 KENTUCKY 78, ETSU 61

Official Basketball Box Score -- Game Totals -- Final Statistics ETSU vs Kentucky 11/17/17 7:00 pm at Rupp Arena - Lexington, KY

ET:	SU 61 • 1-2														
			Total	3-Ptr		Re	bour	ıds							
••	Player		FG-FGA	FG-FGA	FT-FTA	Off	Def		PF	TP	A	TO	Blk	Stl	Min
02	Burrell, David	f	5-15	1-6	0-0	4	1	5	2	11	1	2	1	0	29
33	Armus, Mladen	f	1-2	0-0	2-4	7	2	9	2	4	1	1	1	1	23
01	Bradford, Desonta	g	2-11	0-4	2-2	2	2	4	1	6	6	5	0	2	38
11	Payne, Devontavius	g	2-12	2-9	0-0	1	0	1	3	6	1	3	0	0	20
12	McCloud, Jalan	g	1-6	1-4	1-2	1	1	2	2	4	2	2	0	1	18
00	Obi-Rapu, Kanayo		2-7	1-3	2-2	1	0	1	2	7	0	0	0	0	15
03	Hodges, Bo		0-0	0-0	0-0	0	1	1	1	0	0	1	0	1	5
04	Williams, Jason		0-0	0-0	0-0	0	0	0	0	0	0	1	0	0	3
05	Jurkin, Peter		7-8	1-1	2-2	0	7	7	4	17	0	0	0	0	25
20	Harrison, James		0-3	0-0	0-2	0	0	0	0	0	0	0	0	0	- 4
24	Long, Jermaine		2-4	2-4	0-0	0	3	3	2	6	3	1	0	3	20
	Team					3	1	4							
	Totals	_	22-68	8-31	9-14	19	18	37	19	61	14	16	2	8	200
3FG FT	% 1st Half: 6-18 33.3%	no	half: 2	-36 27.8 -13 15.4 -14 64.3	1% Gar	ne:	22-61 8-31 9-14	25	.4% .8% .3%						Deadball Sebound 2,2
	,		Total	3-Ptr		Re	bour	rds							
	Player		FG-FGA	FG-FGA	FT-FTA	Off	Def	Tot	PF	TP	A	то	Blk	Stl	Min
04	Richards, Nick	f	1-1	0-0	0-1	0	3	3	3	2	0	0	0	0	11
05	Knox, Kevin	f	6-13	4-7	1-4	0	10	10	3	17	2	6	1	0	34
25	Washington, PJ	f	6-8	0-0	0-5	5	3	8	5	12	4	6	1	0	29
00	Green, Quade	a	9-13	3-5	0-1	0	0	0	1	21	3	3	0	1	26
03	Diallo, Hamidou	å	3-7	0-1	1-2	0	4	4	2	7	0	2	1	1	27
	William Janes Casha		2.0	0.0	0.0	-	-		-				-		25

FG % 1st Half: 16-29 55.2% 2nd half: 17-29 58.6% Game: 33-58 56.9% 3FG % 1st Half: 4-9 44.4% 2nd half: 5-7 71.4% Game: 9-16 56.3% FT % 1st Half: 0-3 0.0% 2nd half: 3-12 25.0% Game: 3-15 20.0% Officials: Doug Shows, Don Daily, Gerald Williams Technical fouls: ETSU-None. Kentucky-None.

Score by periods	1st	2nd	Total
ETSU	30	31	61
Kentucky	36	42	78
st FG - ETSU 2nd-00:32, UI	K 2nd-01:15		

Largest lead - ETSU 2nd-00:32, UK 2nd-01:15. Largest lead - ETSU by 10 1st-12:18, UK by 22 2nd-01:15. ETSU led for 14:26. UK led for 25:10. Game was tied for 00:24.

Bench 30 19

GAME SEVEN #8/8 KENTUCKY 107, UIC 73

Official Basketball Box Score -- Game Totals -- Final Statistics UIC vs Kentucky 11/26/17 6:00 pm at Rupp Arena - Lexington, KY

			Total	3-Ptr		Rel	boun	ds							
••	Player		FG-FGA	FG-FGA	FT-FTA	Off	Def	Tot	PF	TP	Α	TO	Blk	Sti	Min
10	Dixson, Dikembe	f	4-12	0-3	6-10	0	2	2	3	14	1	3	0	0	31
13	Blount, Jordan	f	0-0	0-0	0-0	0	0	0	5	0	0	5	1	0	13
21	Odiase, Tai	f	6-11	0-0	3-5	5	3	8	1	15	1	1	3	1	34
00	Matthews, Dominique	g	5-12	2-5	0-0	2	0	2	3	12	1	3	0	1	20
04	Ferguson, Tarkus	g	0-4	0-2	0-0	1	1	2	0	0	2	0	0	2	12
01	Ottey, Marcus		2-10	1-3	0-0	1	2	3	5	5	0	3	1	0	21
02	Diggins, Michael		0-2	0-1	0-0	0	1	1	1	0	1	1	0	1	14
03	Wiley, Jacob		0-0	0-0	0-0	0	1	1	0	0	0	0	0	0	3
15	Boahen, Godwin		6-9	2-4	3-5	1	3	4	0	17	1	3	0	2	27
32	Robinson, Clint		3-4	0-0	4-4	3	3	6	4	10	0	0	1	0	25
	Team					2	2	4				2			
	Totals		26-64	5-18	16-24	15	18	33	22	73	7	21	6	7	200
3FC	6 % 1st Half: 12-29 41.4% 6 % 1st Half: 3-11 27.3% 7 % 1st Half: 8-10 80.0%	2nd	half: 2	-35 40.0 -7 28.6 14 57.1	% Gan	16:	26-64 5-18 16-24	27	1.6% 1.8% 1.7%						Deadba Seboun

Ke	ntucky 107 • 6-1, 0-0														
			Total	3-Ptr		Rel	bour	ds							
	Player		FG-FGA	FG-FGA	FT-FTA	Off	Def	Tot	PF	TP	A	TO	Blk	Sti	Min
04	Richards, Nick	f	4-6	0-0	3-5	1	2	3	1	11	1	0	3	0	22
05	Knox, Kevin	f	9-13	0-4	7-10	0	2	2	1	25	1	2	1	1	33
25	Washington, PJ	f	6-7	0-0	5-7	1	4	5	3	17	4	1	1	0	24
00	Green, Quade	g	5-7	2-3	0-0	0	6	6	2	12	4	4	0	1	21
03	Diallo, Hamidou	g	8-11	0-0	3-3	1	2	3	3	19	4	3	0	1	26
01	Killeya-Jones, Sacha		1-2	0-0	0-0	1	2	3	1	2	0	1	0	0	12
10	David, Jonny		0-0	0-0	0-0	0	0	0	1	0	0	2	0	0	2
12	Calipari, Brad		0-1	0-1	0-0	0	0	0	0	0	0	0	0	0	3
14	Wynyard, Tai		2-2	0-0	0-0	1	2	3	1	4	0	0	0	0	5
22	Gilgeous-Alexander		6-10	1-1	1-3	1	4	5	3	14	6	2	0	2	28
30	Pulliam, Dillon		0-0	0-0	0-0	0	0	0	0	0	0	0	0	0	1
32	Gabriel, Wenyen		1-4	1-3	0-0	1	3	4	3	3	2	0	2	1	23
	Team					3	0	3							
_	Totale		42-63	4-17	10.78	10	27	37	10	107	22	15	7	- 6	200

FG % 1st Half: 20-30 66.7% 2nd half: 22-33 66.7% Game: 42-63 66.7% 3FG % 1st Half: 1-5 20.0% 2nd half: 3-7 42.9% Game: 4-12 33.3% FT % 1st Half: 11-14 78.6% 2nd half: 8-14 57.1% Game: 19-28 67.9%

core by periods	1st	2nd	Total		In	Off	2nd	Fast	
IC	35	38	73	Points	Paint	T/O	Chance	Break	Ben
entucky	52	55	107	UEC UK	34 60	13 36	14 15	14	32 23
st FG - UIC 2nd-00:14, UK			1.04-10				- 0 times		

GAME TWO #5/4 KENTUCKY 73, VERMONT 69

Official Basketball Box Score -- Game Totals -- Final Statistics Vermont vs Kentucky 11/12/17 3:30 pm at Rupp Arena - Lexington, KY

Vermont 69 • 0-1 Total 3-Ptr Rebounds Rebounds F Rebounds														
••	Player	FG-FGA	FG-FGA	FT-FTA		Def '	Tot	PF	TP	Α		Blk	Stl	Min
03	Lamb, Anthony r					5	7			0	1			
35	Henson, Payton r				1	5				2	2			
02	Bell-Haynes, Trae g	8-15	0-3	0-2	1	0	1	4	16	5	3	0	1	31
20	Duncan, Ernie a	3-11	3-10	1-2	0	2	2	3	10	2	0	1	0	32
21	Duncan, Everett o	1-3	1-3	0-0	0	4	4	0	3	0	0	0	0	24
00	Smith, Stef	0-1	0-0	0-0	0	1	1	1	0	3	0	0	0	9
01	Nash, Skyler	1-1	1-1	0-0	0	0	0	0	3	0	0	0	0	6
14	Ward, Cam	0-1	0-1	0-0	0	0	0	1	0	1	0	0	0	8
25	Urguhart, Drew	5-8	1-1	2-3	1	2	3	3	13	1	1	0	0	27
	Team				1	2	3							
	Totals	26-58	10-29	7-13	6	21	27	18	69	14	7	1	1	200
	r % 1st Half: 1-2 50.0% 2n ntucky 73 • 2-0		-11 54.5	o‰ Gar	ne: :		-	.8%						3,3
		Total	3-Ptr			oun								
**	Player		FG-FGA					PF	TP	Α	TO		Stl	Min
04	Richards, Nick r	1-2	0-0	0-0	2	2	4	2	2	1	0	0	0	13
05	Knox, Kevin r	3-10	1-4	4-4	0	8	8	2	11	1	2	0	0	35
25	Washington, PJ f	7-14	0-0											
					2		10	2	17	2	2	1	0	
	Green, Quade g		1-2	2-2	1	3	4	1	15	4	2	0	0	26
03	Diallo, Hamidou q	6-13	1-2	2-2 3-4	1 0	3	4	1 4	15 16	4	1 0	0	0	26
03	Diallo, Hamidou (Killeya-Jones, Sacha	6-13 1-2	1-2 0-0	2-2 3-4 4-4	0 2	1 2	4	1 4 0	15 16 6	4 3 0	2 1 0	0 1 0	0	26 30 18
03 01 22	Diallo, Hamidou q Killeya-Jones, Sacha Gilgeous-Alexander	6-13 1-2 1-2	1-2 0-0 0-0	2-2 3-4 4-4 2-2	1 0 2	3 1 2 1	4 4 2	1 4 0 3	15 16 6 4	4 3 0 3	1 0 0 3	0 1 0	0 1 0 2	26 30 18 23
03 01 22	Diallo, Hamidou Killeya-Jones, Sacha Gilgeous-Alexander Gabriel, Wenyen	6-13 1-2	1-2 0-0	2-2 3-4 4-4	1 0 2 1 0	3 1 2 1 2	4 2 2	1 4 0	15 16 6	4 3 0	2 1 0 0 3 1	0 1 0	0	26 30 18 23
03 01 22	Diallo, Hamidou (Killeya-Jones, Sacha Gilgeous-Alexander Gabriel, Wenyen Team	6-13 1-2 1-2 1-2	1-2 0-0 0-0 0-1	2-2 3-4 4-4 2-2 0-0	1 0 2 1 0 0	3 1 2 1 2	4 2 2 1	1 4 0 3	15 16 6 4 2	4 3 0 3 1	2 1 0 0 3 1	0 1 0 1	0 1 0 2 0	26 30 18 23 20
60 Green, Quade 6 6-11 1-2 2-2 1 3 4 1 15 4 1 0 0 0 30 Dallo, Hamidou 6 6-13 1-2 3-4 0 1 1 1 3 0 1 1 3 0 1 1 3 0 1 1 3 0 1 1 3 0 0 0 0 0 1 8 1 3 0 1 1 3 0 1 0 0 0 0 0 0 0 0 0 0 0 0 0 0 0 0														
03 01 22 32 37 6 FT Offic	Diallo, Hamidou q Killeya-Jones, Sacha Gilgeous-Alexander Gabriel, Wenyen Team Totals % 1st Half: 14-31 45.2% 20 % 1st Half: 1-5 20.0% 20 % 1st Half: 7-9 77.8% 2n 1st Half: 7-9 77.8% 2n 1sls: Tony Henderson, Patric Evnical foul:	6-13 1-2 1-2 1-2 1-2 26-56 d half: 1: d half: 1:	1-2 0-0 0-0 0-1 3-9 2-25 48.6 2-4 50.6 1-14 78.6 floward	2-2 3-4 4-4 2-2 0-0 18-23 0% Gar 5% Gar	1 0 2 1 0 0 8	3 1 2 1 2 1 28 6-56 3-9	4 2 2 1 36	1 4 0 3 3 3 17 .4%	15 16 6 4 2	4 3 0 3 1	2 1 0 0 3 1	0 1 0 1	0 1 0 2 0	26 30 18 23 20 200
03 01 22 32 FC 3FC FT	Diallo, Hamidou qui Killeya-Jones, Sacha Gilgeous-Alexander Gabriel, Wenyen Team Totals 5% 1st Half: 1-5 20.0% 2n % 1st Half: 1-5 20.0% 2n 1st Half: 1-7 77.8% 2n Lais: Tony Henderson, Patrick Ev	6-13 1-2 1-2 1-2 1-2 26-56 d half: 1: d half: 1:	1-2 0-0 0-0 0-1 3-9 2-25 48.6 2-4 50.6 1-14 78.6 floward	2-2 3-4 4-4 2-2 0-0 18-23 0% Gar 5% Gar	1 0 2 1 0 0 8	3 1 2 1 2 1 28 6-56 3-9	4 2 2 1 36	1 4 0 3 3 3 17 .4%	15 16 6 4 2	4 3 0 3 1	2 1 0 0 3 1	0 1 0 1	0 1 0 2 0	26 30 18 23 20 200 200 200 200 200
03 01 22 32 32 FO Offici Atte	Diallo, Hamildou Killeya-Jones, Sacha Gilgeous-Alexander Gabriel, Wenyen Team Totals 5 % 1st Half: 14-31 45.2% 2n % 1st Half: 15- 20.0% 2n % 1st Half: 97 97.8% 2n ials: Tony Henderson, Patrick Evinical Fools: Pormont-Hone. Kent ndance: 20174	6-13 1-2 1-2 1-2 1-2 26-56 d half: 1: d half: 1: ans, Will half: 2: ans, Will half: 2:	1-2 0-0 0-0 0-1 3-9 2-25 48.0 2-4 50.0 1-14 78.6 Howard hington, P	2-2 3-4 4-4 2-2 0-0 18-23 0% Gar 5% Gar	1 0 2 1 0 0 8	3 1 2 1 2 1 28 6-56 3-9 8-23	4 1 4 2 2 1 36 46 33 78	1 4 0 3 3 3 17 .4% .3% .3%	15 16 6 4 2 73	4 3 0 3 1 15	2 1 0 0 3 1 1 10	0 1 0 1 1	0 1 0 2 0 3	30 18 23 20 200 200 200 200 200 3,1
03 01 22 32 37 Offic Tech	Diallo, Hamildou Killeya-Jones, Sacha Gilgeous-Alexander Gabriel, Wenyen Team Totals % 1st Half: 14-31 45.2% 2n % 1st Half: 1-5 20.0% 2n % 1st Half: 7-9 77.8% 2n ials: Tony Henderson, Patrick Evinical fools: Vermont-None. Kentindance: 20174	6-13 1-2 1-2 1-2 1-2 26-56 d half: 1: d half: 1: d half: 1: ans, Will half: 2: d half: 1:	1-2 0-0 0-0 0-1 3-9 2-25 48.0 2-4 50.0 1-14 78.6 foward hington, P	2-2 3-4 4-4 2-2 0-0 18-23 0% Gar 5% Gar	1 0 2 1 0 0 8	3 1 2 1 2 1 28 6-56 3-9	4 1 4 2 2 1 36 46 33 78	1 4 0 3 3 3 17 .4% .3%	15 16 6 4 2 73	4 3 0 3 1 15	2 1 0 0 3 1 1 10	0 1 0 1 1 4	0 1 0 2 0 3	26 30 18 23 20 200 200 200 200

GAME FIVE #8/8 KENTUCKY 70, TROY 62

Official Basketball Box Score -- Game Totals -- Final Statistics Troy vs Kentucky 11/20/17 8:00 pm at Rupp Arena - Lexington, KY

Trov 62 • 2-3, 0-0

	y 62 ◆ 2-3, U-U						oun								
			Total	3-Ptr											
	Player			FG-FGA						TP			Blk		
23	Varnado, Jordon	f	7-15	0-4	1-2	1	5	6	3	15	2	0	1	1	32
24	Hopkins, Shawn	f	0-2	0-1	0-0	1	1	2	2	0	0	0	0	0	15
30	Hicks, Alex	f	2-7	0-2	1-1	1	4	5	4	5	- 1	1	3	0	27
00	Baker, Kevin	9	4-14	2-9	5-7	0	2	2	3	15	2	0	0	1	30
03	Person, Wesley	9	6-16	2-8	3-3	2	4	6	3	17	2	2	0	1	37
01	Johnson, Javan		0-1	0-0	0-1	0	2	2	1	0	0	0	0	0	5
02	Adams, Darian		0-2	0-1	0-0	0	1	1	1	0	- 1	1	0	1	15
04	Davis, Jr., Juan		0-2	0-2	0-0	0	2	2	1	0	0	0	0	0	16
05	Burnett, Malik		0-0	0-0	0-0	0	0	0	0	0	0	0	0	0	0+
11	Miller, B.J.		4-5	0-0	2-2	0	2	2	2	10	1	2	1	1	23
	Team					1	1	2							
	Totals		23-64	4-27	12-16	6	24	30	20	62	9	6	5	5	200
FT															
	ntucky 70 • 4-1, 0-0		Total	3-Ptr		Ret	nun	ds							
	ntucky 70 • 4-1, 0-0			3-Ptr FG-FGA	FT-FTA				l pe	те	A	то	Blk	Sti	Mir
Ke		f			2-2		Def 4	Tot 8	2	8	0	0	0	Stl 0	12
Ke i	Player	f	FG-FGA	FG-FGA		Off 4	Def 4 4	Tot 8 5	2						17
Kei 04 05	Player Richards, Nick		FG-FGA 3-5	FG-FGA 0-0	2-2 2-5 0-0	0ff 4 1 3	4 4 5	Tot 8 5 8	2 2 3	8 17 4	0 1 4	2 4	0	0 1 0	12 35
Ke i 04 05 25	Player Richards, Nick Knox, Kevin	f	7-12	FG-FGA 0-0 1-3	2-2 2-5	0ff 4 1 3	4 4 5 3	Tot 8 5 8	2 2 3 2	8 17	0	0 2	0	0	1: 3: 2:
04 05 25	Player Richards, Nick Knox, Kevin Washington, PJ Green, Quade Diallo, Hamidou	f	7-12 2-4 5-10 3-12	FG-FGA 0-0 1-3 0-0 1-2 0-1	2-2 2-5 0-0 2-2 2-6	0ff 4 1 3 0 3	4 4 5 3	Tot 8 5 8 3 10	2 2 3 2 3	8 17 4 13 8	0 1 4 3	0 2 4 3 2	0 0 0	0 1 0 0	12 35 27 26 29
Kei 04 05 25 00	Player Richards, Nick Knox, Kevin Washington, PJ Green, Quade Diallo, Hamidou Killeya-Jones, Sacha	f f	7-12 2-4 5-10 3-12 1-4	FG-FGA 0-0 1-3 0-0 1-2 0-1 0-0	2-2 2-5 0-0 2-2 2-6 0-0	0 m 1 m 3 m 1 m 1 m 1 m 1 m 1 m 1 m 1 m 1	Def 4 4 5 3 7	Tot 8 5 8 3 10 4	2 2 3 2 3	8 17 4 13 8 2	0 1 4 3 1	0 2 4 3 2 0	0 0 0	0 1 0 1 0	12 35 22 26 29
Kei 04 05 25 00 03	Player Richards, Nick Knox, Kevin Washington, PJ Green, Quade Diallo, Hamidou Killeya-Jones, Sacha Calipari, Brad	f f	FG-FGA 3-5 7-12 2-4 5-10 3-12 1-4 0-0	FG-FGA 0-0 1-3 0-0 1-2 0-1 0-0 0-0	2-2 2-5 0-0 2-2 2-6 0-0 0-0	0ff 4 1 3 0 3 1	Def 4 4 5 3 7 3	Tot 8 5 8 3 10 4 0	2 2 3 2 3 1	8 17 4 13 8 2 0	0 1 4 3 1 1 0	0 2 4 3 2 0	0 0 0 0 0 0	0 0 0 1 0 0	12 35 22 26 29 17
Kei 04 05 25 00 03 01 12	Player Richards, Nick Knox, Kevin Washington, PJ Green, Quade Diallo, Hamidou Killeya-Jones, Sacha Calipari, Brad Wynyard, Tai	f f	FG-FGA 3-5 7-12 2-4 5-10 3-12 1-4 0-0 0-2	FG-FGA 0-0 1-3 0-0 1-2 0-1 0-0 0-0	2-2 2-5 0-0 2-2 2-6 0-0 0-0	Off 4 1 3 0 3 1 0 2	Def 4 4 5 3 7 3 0	Tot 8 5 8 3 10 4 0	2 2 3 2 3 1 0	8 17 4 13 8 2 0	0 1 4 3 1 1 0 0	0 2 4 3 2 0 0	0 0 0 0 0 0 0	0 1 0 0 0 0 0	12 35 22 26 29 17
## 04 05 25 00 03 01 12 14 22	Player Richards, Nick Knox, Kevin Washington, PJ Green, Quade Diallo, Hamidou Killeya-Jones, Sacha Calipari, Brad Wynyard, Tai Gilgeous-Alexander	f f	FG-FGA 3-5 7-12 2-4 5-10 3-12 1-4 0-0 0-2 2-5	FG-FGA 0-0 1-3 0-0 1-2 0-1 0-0 0-0 0-0 0-1	2-2 2-5 0-0 2-2 2-6 0-0 0-0 0-0 2-2	0ff 4 1 3 0 3 1 0 2	Def 4 4 5 3 7 3 0	Tot 8 5 8 3 10 4 0 3 5	2 2 3 2 3 1 0 0	8 17 4 13 8 2 0 0 6	0 1 4 3 1 1 0 0	0 2 4 3 2 0 0 0 3	0 0 0 0 0 0 0 0	0 1 0 0 1 0 0 0	12 35 22 26 29 17
Ke	Player Richards, Nick Knox, Kevin Washington, PJ Green, Quade Diallo, Hamidou Killeya-Jones, Sacha Calipari, Brad Wynyard, Tai Gilgeous-Alexander Gabriel, Wenyen	f f	FG-FGA 3-5 7-12 2-4 5-10 3-12 1-4 0-0 0-2	FG-FGA 0-0 1-3 0-0 1-2 0-1 0-0 0-0	2-2 2-5 0-0 2-2 2-6 0-0 0-0	0ff 1 3 0 3 1 0 2 0	Def 4 4 5 3 7 3 0 1 5	Tot 8 5 8 3 10 4 0 3 5	2 2 3 2 3 1 0	8 17 4 13 8 2 0	0 1 4 3 1 1 0 0	0 2 4 3 2 0 0 0 3 1	0 0 0 0 0 0 0	0 1 0 0 0 0 0	12 35 22 26 29 17
## 04 05 25 00 03 01 12 14 22	Player Richards, Nick Knox, Kevin Washington, PJ Green, Quade Diallo, Hamidou Killeya-Jones, Sacha Calipari, Brad Wynyard, Tai Gilgeous-Alexander Gabriel, Wenyen Team	f f	FG-FGA 3-5 7-12 2-4 5-10 3-12 1-4 0-0 0-2 2-5 3-5	FG-FGA 0-0 1-3 0-0 1-2 0-1 0-0 0-0 0-0 0-1 1-2	2-2 2-5 0-0 2-2 2-6 0-0 0-0 0-0 2-2 5-6	0 1 0 2 0 1 0 0	Def 4 4 5 3 7 3 0 1 5	Tot 8 5 8 3 10 4 0 3 5 6	2 2 3 2 3 1 0 0 1 2	8 17 4 13 8 2 0 0 6 12	0 1 4 3 1 1 0 0 2	0 2 4 3 2 0 0 0 3 1	0 0 0 0 0 0 0 0	0 0 0 0 0 1 0	12 35 22 26 29 17 27 27
## 04 05 25 00 03 01 12 14 22	Player Richards, Nick Knox, Kevin Washington, PJ Green, Quade Diallo, Hamidou Killeya-Jones, Sacha Calipari, Brad Wynyard, Tai Gilgeous-Alexander Gabriel, Wenyen	f f	FG-FGA 3-5 7-12 2-4 5-10 3-12 1-4 0-0 0-2 2-5	FG-FGA 0-0 1-3 0-0 1-2 0-1 0-0 0-0 0-0 0-1	2-2 2-5 0-0 2-2 2-6 0-0 0-0 0-0 2-2	0 1 0 2 0 1 0 0	Def 4 4 5 3 7 3 0 1 5	Tot 8 5 8 3 10 4 0 3 5	2 2 3 2 3 1 0 0 1 2	8 17 4 13 8 2 0 0 6	0 1 4 3 1 1 0 0 2	0 2 4 3 2 0 0 0 3 1	0 0 0 0 0 0 0 0	0 1 0 0 1 0 0 0	12 35 22 26 29 17 27 27

Score by periods

| In Off 2nd Fast | Points | Paint T/O Chance Break Bench TROY 32 17 7 2 10 UK 30 10 11 8 20

GAME EIGHT #7/7 KENTUCKY 79, HARVARD 70

Official Basketball Box Score -- Game Totals -- Final Statistics Harvard vs Kentucky 12/2/17 3:30 pm at Rupp Arena - Lexington, KY

12/2/1/ 3-3-5 p....

Harvard 70 • 3-6, 0-0

Total 3-Ptr Rebounds

Total 3-Ptr Rebounds

Last FG - HARV 2nd-00:22, UK 2nd-02:31. Largest lead - HARV None, UK by 20 2nd-08:19. HARV led for 00:00. UK led for 38:59. Game was tied for 01:01.

	Player		FG-FGA	FG-FGA		Off	Def		PF	TP	Α	то	Blk	Stl	Min
00	Lewis, Chris	ſ	3-12	0-0	3-4	4	2	9	3	9	2	3	0	1	26
35	Baker, Robert 1	f	0-1	0-1	0-0	0	2	2	0	0	1	1	0	0	14
11	Aiken, Bryce	2	2-12	1-7	4-6	0	2	2	1	9	1	4	0	0	31
20	Bassey, Justin	2	1-3	0-1	0-1	0	2	2	0	2	0	2	0	1	22
25	Johnson, Corey	2	1-3	1-3	0-0	0	2	2	4	3	1	0	0	0	16
05	Haskett, Rio	1	1-4	0-2	0-0	1	5	6	0	2	3	1	0	1	21
30	Djuricic, Danilo	1	3-5	2-3	2-2	4	3	7	3	10	1	2	2	0	22
31	Towns, Seth		8-14	6-7	3-4	2	4	6	4	25	3	1	1	0	28
33	Farley, Reed	1	2-4	2-4	0-0	0	0	0	4	6	0	0	0	1	11
44	Welsh, Henry	1	2-4	0-0	0-0	0	0	0	2	4	1	1	0	0	9
	Team	1				1	2	3							
_	Totals	ī	23-62	12-28	12-17	12	24	36	21	70	13	15	3	4	200
FT				-11 45.5 1-15 66.7		ne: 1								В	tebounds 3
Kei	intucky 75 4 7-1, 0-0		Total	3-Ptr		Ret	oun	de							
	Player	I	FG-FGA	FG-FGA	FT-FTA	Off	Def	Tot	PF	TP	Α	то	Blk	Stl	Min
04	Richards, Nick	1	3-5	0-0	3-4	2	5	7	3	9	1	0	3	0	20
05	Knox, Kevin	1	7-13	2-7	4-4	2	5	7	2	20	1	3	1	1	36
25	Washington, PJ	r	1-2	0-0	1-2	1	4	5	5	3	1	1	0	0	18
00	Green, Quade	2	1-5	0-2	0-0	0	2	2	2	2	5	2	0	1	30
03	Diallo, Hamidou	2	7-16	0-3	5-6	1	5	6	2	19	2	1	0	2	26
01	Killeya-Jones, Sacha		4-4	0-0	1-2	0	2	2	0	9	0	0	2	0	
14	Wynyard, Tai		0-0	0-0	0-0	0	0	0	0	0	0	0	0	0	2
22	Gilgeous-Alexander		2-8	0-2	8-8	1	3	4	0	12	3	2	1	2	28
32	Gabriel, Wenyen		1-3	0-0	3-4	0	2	2	1	5	0	1	2	3	22
	Team					1	1	2							
	Totals	ı	26-56	2-14	25-30	8	29	37	15	79	13	10	9	9	200
FG	% 1st Half: 14-28 50.0% 2r	10	half: 12	-28 42.9	1% Gan	ne: 2	6-56	46	.4%						Deadball
3FG	% 1st Half: 2-9 22.2% 2r	10	half: 0	1-5 0.0	1% Gan	ne:	2-14	14	.3%						tebounds
3FG	% 1st Half: 2-9 22.2% 2r	10	half: 0		1% Gan		2-14	14	.3%						

| In Off 2nd Fast | Points | Paint T/O Chance Break | Bench | HARV | 20 | 3 | 8 | 0 | 47 | UK | 42 | 24 | 8 | 15 | 26 | Score tied - 2 times.

GAME THREE #4/3 KANSAS 65, #7/4 KENTUCKY 61

Official Basketball Box Score -- Game Totals -- Final Statistics Kentucky vs Kansas

			Total	3-Ptr		Reh	ound	14							
	Player			FG-FGA	FT-FTA	Off I	Def 1	Tot	PF	TP	Α	то	Blk	Stl	Min
25	Washington, PJ	ſ	0-3	0-0	2-2	0	2	2	3	2	3	4	4	0	24
4	Richards, Nick	f	1-4	0-0	0-0	2	7	9	3	2	0	3	1	0	13
5	Knox, Kevin	r	8-13	3-6	1-2	2	5	7	0	20	0	1	1	2	37
)	Green, Quade	g	2-7	0-2	2-2	0	1	1	1	6	2	0	0	0	21
3	Diallo, Hamidou	9	4-11	0-3	6-7	2	3	5	3	14	4	3	0	1	30
	Killeya-Jones, Sacha		4-6	0-0	0-3	4	5	9	3	8	2	0	3	0	23
14	Wynyard, Tai		0-1	0-0	0-0	0	0	0	1	0	0	0	0	0	7
22	Gilgeous-Alexander		3-7	0-1	0-0	0	4	4	3	6	3	6	0	3	27
32	Gabriel, Wenyen		1-3	0-1	1-2	0	2	2	3	3	0	1	1	1	18
	Team					0	0	0							
	Totals		23-55	3-13	12-18	10	29	39	20	61	14	18	10	7	200
3FG	% 1st Half: 11-25 44.0% % 1st Half: 3-7 42.9% % 1st Half: 8-10 80.0%	2nc		-30 40.0 -6 0.0 -8 50.0	9% Gan	ne: 2 ne: 3 ne: 1	3-13	23.	1%						Deadba eboun 4,2

••	Player		FG-FGA	FG-FGA	FT-FTA	Off	Def	Tot	PF	TP	A	TO	Blk	Stl	Min
35	Azubuike, Udoka	С	5-5	0-0	3-8	5	3	8	3	13	1	1	2	0	34
10	Mykhailiuk, Svi	q	7-18	3-10	0-1	1	2	3	2	17	3	1	0	1	32
14	Newman, Malik	9	4-14	2-6	2-2	1	8	9	3	12	2	1	0	3	33
2	Vick, Lagerald	g	4-13	1-4	0-0	4	2	6	2	9	5	1	0	3	37
4	Graham, Devonte'	9	3-14	1-6	4-5	2	1	3	2	11	5	5	0	2	39
0	Garrett, Marcus		1-3	1-2	0-0	1	2	3	2	3	1	2	0	2	19
44	Lightfoot, Mitch		0-1	0-0	0-0	0	0	0	1	0	0	0	0	1	6
	Team					4	3	7							
	Totals		24-68	8-28	9-16	18	21	39	15	65	17	11	2	12	200
	% 1st Half: 13-38 34.2%		half: 11			ne: 2									Deadba

3FG % 1st Half: 4-15 26.7% 2nd half: 4-13 30.8% Game: 8-28 28.6% FT % 1st Half: 4-7 57.1% 2nd half: 5-9 55.6% Game: 9-16 56.3% Officials: Joe DeRosa, Roger Ayers, Ron Groover Technical fouls: Kentucky-None. Kansas-None.

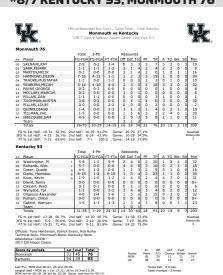
Score by periods	1st	2nd	Total		In	Off	2nd	Fast	
Kentucky	33	28	61	Points	Paint	T/0	Chance	Break	Beni 17
Kansas	34	31	65	UK KU	24 30	17	12 20	9	3
Last FG - UK 2nd-00:08, KU Largest lead - UK by 2 2nd- UK led for 04:10. KU led for	17:52, KU by						- 10 time iged - 12		

GAME SIX #8/8 KENTUCKY 86, FORT WAYNE 67

Official Basketball Box Score -- Game Totals -- Final Statistics Fort Wayne vs Kentucky 11/22/17 8:00 pm at Rupp Arena - Lexington, KY

••		Total	3-Ptr			ooun								
**	Player			FT-FTA				PF	TP			Blk	Sti	Þ
22	Taylor, Xzavier f	1-5	0-1	3-4	2	0	2	3	5	1	2	0	1	
01	Scott, Bryson g	7-16	1-6	3-6	0	2	2	1	18	2	2	0	1	
05	Levitch, Jax g	1-4	1-4	0-0	0	4	4	1	3	0	1	0	0	
32	Harrell, Kason g	4-12	4-11	0-0	1	0	1	4	12	1	0	0	2	
55	Konchar, John g	7-13	5-9	0-2	1	5	6	3	19	6	3	0	3	- :
11	Carl, Dylan	2-3	0-0	1-2	2	0	2	4	5	0	1	0	0	
21	King, Jordon	1-3	0-2	0-0	0	1	1	2	2	1	0	0	1	
33	Weir, Matt	1-4	1-4	0-0	0	1	1	1	3	2	1	0	0	
34	Benford, Cameron	0-0	0-0	0-0	0	1	1	1	0	0	0	0	0	
35	Stevens, Jairus	0-0	0-0	0-0	0	0	0	0	0	0	0	0	0	
	Team				1	0	1							
	Totals	24-60	12-37	7-14	7	14	21	20	67	13	10	0	8	21
FT		d half: 4 d half: 2	-15 26.7 !-8 25.0		ne: 1			.4% .0%					,	1
		Total	3-Ptr		Rel	ooun	ds							
	Player	FG-FGA	FG-FGA	FT-FTA	Off	Def	Tot	PF	TP	lΑ	TO	Blk	Sti	l۳
04	Richards, Nick f	9-10	0-0	7-7	5	10	15	4	25	1	1	2	0	Ė
05	Knox, Kevin f	4-10	1-3	2-2	0	2	2	1	11	3	1	0	0	
25	Washington, PJ f	2-5	0-1	3-8	1	2	3	1	7	0	0	0	0	
00	Green, Quade g	5-6	1-1	0-0	2	2	4	1	11	5	3	0	0	1
03	Diallo, Hamidou g	3-7	2-3	0-0	ô	4	4	4	8	3	2	0	1	1
01	Killeya-Jones, Sacha	2-4	0-0	0-0	1	2	3	2	4	0	1	- 1	0	
10	David, Jonny	0-0	0-0	0-0	ô	ô	ő	ô	0	0	ô	ô	0	
	Calipari, Brad	0-1	0-1	0-0	0	0	0	0	0	0	1	0	0	
12														
12		0-0	0-0	0-0	0	0	0	1	0	0	- 1	0	0	
14	Wynyard, Tai	0-0 5-8	0-0	0-0	0			1		0	2	0	0	
14 22	Wynyard, Tai Gilgeous-Alexander					2	3		11					
14 22 30	Wynyard, Tai Gilgeous-Alexander Pulliam, Dillon	5-8	0-0	1-2	1 0	2	3	3	11	4	2	0	4	
14 22	Wynyard, Tai Gilgeous-Alexander	5-8 0-0	0-0	1-2 0-0	1	2	3	3	11	4	2	0	4	
14 22 30	Wynyard, Tai Gilgeous-Alexander Pulliam, Dillon Gabriel, Wenyen	5-8 0-0	0-0	1-2 0-0	0 2	0 8	0	3	11 0 9	4	2	0	4	
14 22 30 32 FG 3FG	Wynyard, Tai Gilgeous-Alexander Pulliam, Dillon Gabriel, Wenyen Team Totals 16 1st Half: 19-27 70.4% 2ni 16 1st Half: 3-7 42.9% 2ni	5-8 0-0 3-4 33-55 half: 14	0-0 0-0 1-2 5-11 -28 50.0	1-2 0-0 2-5 15-24 1% Gan	1 0 2 0	2 0 8 0 32 33-55 5-11	3 0 10 0 44 60 45	3 0 1 18 .0%	11 0 9	4 0 1	0 4	0	6	
14 22 30 32 FG 3FG FT Office Atte	Wynyard, Tai Gilgeous-Alexander Pulliam, Dillon Gabriel, Wenyen Team Totals % 1st Half: 19-27 70.4% 2n. % 1st Half: 3-7 42.9% 2n. % 1st Half: 44 100.0 2n. Lais: Mise Nanca, Rob Rorke, Ownical foolis: Fort Wayne-None. Ke	5-8 0-0 3-4 33-55 1 half: 14 1 half: 11 an Shortt ntucky-No	0-0 0-0 1-2 5-11 6-28 50.0 6-4 50.0 -20 55.0	1-2 0-0 2-5 15-24 1% Gan	1 0 2 0 12 ne: 3	2 0 8 0 32 33-55 5-11	3 0 10 0 44 60 45	3 0 1 18 .0% .5%	11 0 9	17	2 0 4	3	6	20 Dear
14 22 30 32 FG 3FG FT Office Acte	Wynyard, Tai Gilgeous-Alexander Pulliam, Dillon Gabriel, Wenyen Team Totals 5%, 1st Half: 19-27 70-4%, 7m 5%, 1st Half: 4-4 100.0 2m 1st	5-8 0-0 3-4 33-55 shalf: 14 shalf: 13 an Shortt ntucky-No	0-0 0-0 1-2 5-11 3-28 50.0 3-4 50.0 3-20 55.0	1-2 0-0 2-5 15-24 1% Gan	1 0 2 0 12 ne: 3	2 0 8 0 32 3-59 5-11 5-24	3 0 10 0 44 60 45 62	3 0 1 18 .0% .5%	11 0 9 86	4 0 1	2 0 4	3	4 0 1	2I Deal debt 4
14 22 30 32 FG 3FG Tech Atte	Wynyard, Tai Gilgeous-Alexander Pulliam, Dillon Gabriel, Wenyen Team Totals % 1st Half: 19-27 70.4% 2m % 1st Half: 19-27 74.2% 2m % 1st Half: 4-4 100.0 2m mical flosis: Fert Wayne-None. Ke ndance: 2665* Iris No zerided Iris No	5-8 0-0 3-4 33-55 5 half: 14 6 half: 2 1 half: 11 an Shortt ntucky-No	0-0 0-0 1-2 5-11 1-28 50.0 2-4 50.0 2-20 55.0	1-2 0-0 2-5 15-24 1% Gan	1 0 2 0 12 ne: 3	2 0 8 0 32 33-55 5-11	3 0 10 0 44 60 45 62	3 0 1 18 .0% .5%	11 0 9 86	4 0 1	2 0 4	0 0 0 3	4 0 1	21 Dear tebs 4
14 22 30 32 FG 3FG Tech Atte	Wynyard, Tai Gilgeous-Alexander Pulliam, Dillon Gabriel, Wenyen Team Totals 5%, 1st Half: 19-27 70-4%, 7m 5%, 1st Half: 4-4 100.0 2m 1st	5-8 0-0 3-4 33-55 5 half: 14 6 half: 2 6 half: 13 an Shortt ntucky-Ne	0-0 0-0 1-2 5-11 3-28 50.0 3-4 50.0 3-20 55.0	1-2 0-0 2-5 15-24 1% Gan	1 0 2 0 12 ne: 3	2 0 8 0 32 13-55 5-11 .5-24	3 0 10 0 44 60 45 62	3 0 1 18 .0% .5%	11 0 9 86	4 0 1 17	2 0 4 16	0 0 0	4 0 1 6	20 Dear

GAME NINE #8/7 KENTUCKY 93, MONMOUTH 76







2017-18 Kentucky Men's Basketball Kentucky Combined Team Statistics (as of Dec 09, 2017) All games



RECORD:	OVERALL	HOME	AWAY	NEUTRAL
ALL GAMES	8-1	7-0	0-0	1-1
CONFERENCE	0-0	0-0	0-0	0-0
NON-CONFERENCE	8-1	7-0	0-0	1-1

					Total		3-Poir	nt	F-Thro	w		Rebou	nds									
##	Player	gp-gs	min	avg	fg-fga	fg%	3fg-fga	3fg%	ft-fta	ft%	off	def	tot	avg	pf	dq	а	to	blk	stl	pts	avg
05	Knox, Kevin	9-9	313	34.8	48-106	.453	14-43	.326	27-39	.692	8	44	52	5.8	16	0	17	26	5	10	137	15.2
03	Diallo, Hamidou	9-9	251	27.9	50-106	.472	6-19	.316	26-38	.684	10	32	42	4.7	25	0	21	15	2	10	132	14.7
00	Green, Quade	9-8	209	23.2	37-69	.536	9-20	.450	10-11	.909	4	19	23	2.6	13	0	32	17	0	3	93	10.3
22	Gilgeous-Alexander	9-1	254	28.2	32-63	.508	5-12	.417	22-26	.846	6	28	34	3.8	15	0	40	26	2	21	91	10.1
25	Washington, PJ	9-9	228	25.3	30-52	.577	1-3	.333	26-46	.565	16	34	50	5.6	26	2	21	25	11	0	87	9.7
04	Richards, Nick	9-9	159	17.7	31-47	.660	0-0	.000	17-22	.773	22	38	60	6.7	24	0	4	8	13	1	79	8.8
32	Gabriel, Wenyen	9-0	193	21.4	18-43	.419	6-18	.333	12-21	.571	12	35	47	5.2	20	0	9	8	15	8	54	6.0
01	Killeya-Jones, Sacha	8-0	138	17.3	17-31	.548	0-0	.000	5-11	.455	17	18	35	4.4	14	0	4	6	10	3	39	4.9
14	Wynyard, Tai	7-0	36	5.1	3-6	.500	0-0	.000	2-2	1.000	5	8	13	1.9	7	0	0	3	1	2	8	1.1
30	Pulliam, Dillon	3-0	2	0.7	0-0	.000	0-0	.000	0-0	.000	0	0	0	0.0	0	0	0	0	0	0	0	0.0
12	Calipari, Brad	4-0	14	3.5	0-3	.000	0-3	.000	0-0	.000	0	1	1	0.3	0	0	0	1	0	0	0	0.0
10	David, Jonny	3-0	3	1.0	0-0	.000	0-0	.000	0-0	.000	0	0	0	0.0	1	0	0	2	0	0	0	0.0
_	Team										8	3	11					3				
	Total	9	1800		266-526	.506	41-118	.347	147-216	.681	108	260	368	40.9	161	2	148	140	59	58	720	80.0
	Opponents	9	1800		217-570	.381	74-245	.302	98-150	.653	115	181	296	32.9	176	-	119	121	29	63	606	67.3

UK	OPP
720	606
80.0	67.3
+12.7	-
266-526	217-570
.506	.381
41-118	74-245
.347	.302
4.6	8.2
147-216	98-150
.681	.653
16.3	10.9
368	296
40.9	32.9
+8.0	-
148	119
16.4	13.2
140	121
15.6	13.4
-2.1	-
1.1	1.0
58	63
6.4	7.0
59	29
6.6	3.2
143476	32122
7-20497	0-0
-	2-16061
	720 80.0 +12.7 266-526 .506 41-118 .347 4.6 147-216 .681 16.3 368 40.9 +8.0 148 16.4 140 15.6 -2.1 1.1 58 6.4 59 6.6

Score by Periods	1st	2nd	Totals
Kentucky	364	356	720
Opponents	287	319	606

	Date	Opponent		Score	Att.
	11/10/17	UTAH VALLEY	W	73-63	19807
	11/12/17	VERMONT	W	73-69	20174
1	11/14/17	vs #4/3 Kansas	L	61-65	21684
2	11/17/17	ETSU	W	78-61	20168
2	11/20/17	TROY	W	70-62	19548
2	11/22/17	FORT WAYNE	W	86-67	20645
2	11/26/17	UIC	W	107-73	20212
	12/2/17	HARVARD	W	79-70	22922
3	12/9/17	vs Monmouth	W	93-76	10438

^{* =} Conference game

1 = Champions Classic | United Center (Chicago)

2 = Adolph Rupp Classic | Rupp Arena (Lexington, Ky.)

3 = Citi Hoops Classic | Madison Square Garden (New York)



2017-18 Kentucky Men's Basketball Kentucky Combined Team Statistics (as of Dec 09, 2017) Last five games



RECORD:	OVERALL	HOME	AWAY	NEUTRAL
ALL GAMES	5-0	4-0	0-0	1-0
CONFERENCE	0-0	0-0	0-0	0-0
NON-CONFERENCE	5-0	4-0	0-0	1-0

					Total		3-Poir	nt	F-Thro	OW		Rebou	nds									
##	Player	gp-gs	min	avg	fg-fga	fg%	3fg-fga	3fg%	ft-fta	ft%	off	def	tot	avg	pf	dq	а	to	blk	stl	pts	avg
05	Knox, Kevin	5-5	170	34.0	28-57	.491	5-22	.227	16-23	.696	4	17	21	4.2	8	0	10	15	2	4	77	15.4
03	Diallo, Hamidou	5-5	139	27.8	29-59	.492	3-9	.333	16-25	.640	6	21	27	5.4	14	0	11	9	0	7	77	15.4
04	Richards, Nick	5-5	98	19.6	24-33	.727	0-0	.000	15-18	.833	16	25	41	8.2	13	0	3	3	9	0	63	12.6
22	Gilgeous-Alexander	5-0	141	28.2	19-39	.487	3-8	.375	17-21	.810	4	19	23	4.6	8	0	24	12	1	10	58	11.6
25	Washington, PJ	5-5	121	24.2	16-26	.615	1-3	.333	18-26	.692	8	19	27	5.4	14	1	10	9	5	0	51	10.2
00	Green, Quade	5-5	115	23.0	20-34	.588	5-10	.500	2-2	1.000	3	15	18	3.6	9	0	22	13	0	2	47	9.4
32	Gabriel, Wenyen	5-0	114	22.8	11-21	.524	4-10	.400	11-18	.611	5	21	26	5.2	10	0	4	6	9	6	37	7.4
01	Killeya-Jones, Sacha	4-0	57	14.3	8-14	.571	0-0	.000	1-2	.500	3	9	12	3.0	4	0	1	2	3	0	17	4.3
14	Wynyard, Tai	5-0	26	5.2	3-5	.600	0-0	.000	2-2	1.000	5	7	12	2.4	5	0	0	3	0	2	8	1.6
12	Calipari, Brad	4-0	14	3.5	0-3	.000	0-3	.000	0-0	.000	0	1	1	0.3	0	0	0	1	0	0	0	0.0
30	Pulliam, Dillon	3-0	2	0.7	0-0	.000	0-0	.000	0-0	.000	0	0	0	0.0	0	0	0	0	0	0	0	0.0
10	David, Jonny	3-0	3	1.0	0-0	.000	0-0	.000	0-0	.000	0	0	0	0.0	1	0	0	2	0	0	0	0.0
	Team										5	2	7					1				
	Total	5	1000		158-291	.543	21-65	.323	98-137	.715	59	156	215	43.0	86	1	85	76	29	31	435	87.0
	Opponents	5	1000		122-320	.381	43-139	.309	61-89	.685	56	98	154	30.8	104	-	62	67	16	34	348	69.6

TEAM STATISTICS	UK	OPP
SCORING	435	348
Points per game	87.0	69.6
Scoring margin	+17.4	-
FIELD GOALS-ATT	158-291	122-320
Field goal pct	.543	.381
3 POINT FG-ATT	21-65	43-139
3-point FG pct	.323	.309
3-pt FG made per game	4.2	8.6
FREE THROWS-ATT	98-137	61-89
Free throw pct	.715	.685
F-Throws made per game	19.6	12.2
REBOUNDS	215	154
Rebounds per game	43.0	30.8
Rebounding margin	+12.2	-
ASSISTS	85	62
Assists per game	17.0	12.4
TURNOVERS	76	67
Turnovers per game	15.2	13.4
Turnover margin	-1.8	-
Assist/turnover ratio	1.1	0.9
STEALS	31	34
Steals per game	6.2	6.8
BLOCKS	29	16
Blocks per game	5.8	3.2
ATTENDANCE	83327	10438
Home games-Avg/Game	4-20832	0-0
Neutral site-Avg/Game	-	1-10438

Score by Periods	1st	2nd	Totals
Kentucky	234	201	435
Opponents	165	183	348

	Date	Opponent		Score	Att.
2	11/20/17	TROY	W	70-62	19548
2	11/22/17	FORT WAYNE	W	86-67	20645
2	11/26/17	UIC	W	107-73	20212
	12/2/17	HARVARD	W	79-70	22922
3	12/9/17	vs Monmouth	W	93-76	10438

^{* =} Conference game
1 = Champions Classic | United Center (Chicago)
2 = Adolph Rupp Classic | Rupp Arena (Lexington, Ky.)
3 = Citi Hoops Classic | Madison Square Garden (New York)



2017-18 Kentucky Men's Basketball Kentucky Category Leaders (as of Dec 09, 2017) All games



Points	G	Pts	Pts/G	Scoring Average	G	Pts	Avg/G
Knox, Kevin	9	137	15.2	Knox, Kevin	9	137	15.2
Diallo, Hamidou	9	132	14.7	Diallo, Hamidou	9	132	14.7
Green, Quade	9	93	10.3	Green, Quade	9	93	10.3
Gilgeous-Alexander	9	91	10.1	Gilgeous-Alexander	9	91	10.1
Washington, PJ	9	87	9.7	Washington, PJ	9	87	9.7
Richards, Nick	9	79	8.8	Richards, Nick	9	79	8.8
Gabriel, Wenyen	9	54	6.0	Gabriel, Wenyen	9	54	6.0
Killeya-Jones, Sacha	8	39	4.9	Killeya-Jones, Sacha	8	39	4.9
Wynyard, Tai	7	8	1.1	Wynyard, Tai	7	8	1.1
				Pulliam, Dillon	3	0	0.0
				Calipari, Brad	4	0	0.0
				David, Jonny	3	0	0.0
FG Percentage	FG	Att	Pct	Field Goal Attempts	G	Att	Att/G
Richards, Nick	31	47	.660	Diallo, Hamidou	9	106	11.8
Washington, PJ	30	52	.577	Knox, Kevin	9	106	11.8
Killeya-Jones, Sacha	17	31	.548	Green, Quade	9	69	7.7
Green, Quade	37	69	.536	Gilgeous-Alexander	9	63	7.0
Gilgeous-Alexander	32	63	.508	Washington, PJ	9	52	5.8
Wynyard, Tai	3	6	.500	G			
Diallo, Hamidou	50	106	.472	Field Goals Made	G	Made	Made/G
Knox, Kevin	48	106	.453	Diallo, Hamidou	9	50	5.6
Gabriel, Wenyen	18	43	.419	Knox, Kevin	9	48	5.3
Calipari, Brad	0	3	.000	Green, Quade	9	37	4.1
•				Gilgeous-Alexander	9	32	3.6
				Richards, Nick	9	31	3.4
3-Point Percentage	3FG	Att	Pct	3-Point FG Attempts	G	Att	Att/G
Green, Quade	9	20	.450	Knox, Kevin	9	43	4.8
Gilgeous-Alexander	5	12	.417	Green, Quade	9	20	2.2
Gabriel, Wenyen	6	18	.333	Diallo, Hamidou	9	19	2.1
Washington, PJ	1	3	.333	Gabriel, Wenyen	9	18	2.0
Knox, Kevin	14	43	.326	Gilgeous-Alexander	9	12	1.3
Diallo, Hamidou	6	19	.316				
Calipari, Brad	0	3	.000	3-Point FG Made	G	Made	Made/G
				Knox, Kevin	9	14	1.6
				Green, Quade	9	9	1.0
				Gabriel, Wenyen	9	6	0.7
				Diallo, Hamidou	9	6	0.7
				Gilgeous-Alexander	9	5	0.6
Free Throw Percent	FG	Att	Pct	Free Throw Attempts	G	Att	Att/G
Wynyard, Tai	2	2	1.000	Washington, PJ	9	46	5.1
Green, Quade	10	11	.909	Knox, Kevin	9	39	4.3
Gilgeous-Alexander	22	26	.846	Diallo, Hamidou	9	38	4.2
Richards, Nick	17	22	.773	Gilgeous-Alexander	9	26	2.9
Knox, Kevin	27	39	.692	Richards, Nick	9	22	2.4
Dialla Hamidan	26	38	.684				
Diallo, Hamidou	20				_		M = -1 - 10
Gabriel, Wenyen	12	21	.571	Free Throws Made	G	Made	Made/G
		21 46	.571 .565	<u>Free Throws Made</u> Knox, Kevin	<u> </u>	Made 27	3.0
Gabriel, Wenyen Washington, PJ	12						
Gabriel, Wenyen	12 26	46	.565	Knox, Kevin	9	27	3.0
Gabriel, Wenyen Washington, PJ	12 26	46	.565	Knox, Kevin Washington, PJ	9 9	27 26	3.0 2.9



2017-18 Kentucky Men's Basketball Kentucky Category Leaders (as of Dec 09, 2017) All games



Rebounds	G	Reb	Reb/G	Assists	G	No.	Ast/G
Richards, Nick	9	60	6.7	Gilgeous-Alexander	9	40	4.4
Knox, Kevin	9	52	5.8	Green, Quade	9	32	3.6
Washington, PJ	9	50	5.6	Washington, PJ	9	21	2.3
Gabriel, Wenyen	9	47	5.2	Diallo, Hamidou	9	21	2.3
Diallo, Hamidou	9	42	4.7	Knox, Kevin	9	17	1.9
Rebound Average	G	Reb	Avg/G	Steals	G	No.	StI/G
Richards, Nick	9	60	6.7	Gilgeous-Alexander	9	21	2.3
Knox, Kevin	9	52	5.8	Knox, Kevin	9	10	1.1
Washington, PJ	9	50	5.6	Diallo, Hamidou	9	10	1.1
Gabriel, Wenyen	9	47	5.2	Gabriel, Wenyen	9	8	0.9
Diallo, Hamidou	9	42	4.7	Green, Quade	9	3	0.3
				Killeya-Jones, Sacha	8	3	0.4
Offensive Rebounds	G	No.	Avg/G	Blocked Shots	G	No.	Blk/G
Richards, Nick	9	22	2.4	Gabriel, Wenyen	9	15	1.7
Killeya-Jones, Sacha	8	17	2.1	Richards, Nick	9	13	1.4
Washington, PJ	9	16	1.8	Washington, PJ	9	11	1.2
Gabriel, Wenyen	9	12	1.3	Killeya-Jones, Sacha	8	10	1.3
Diallo, Hamidou	9	10	1.1	Knox, Kevin	9	5	0.6
Defensive Rebounds	G	No.	Avg/G	Minutes	G	No.	Min/G
Knox, Kevin	9	44	4.9	Knox, Kevin	9	313	34.8
Richards, Nick	9	38	4.2	Gilgeous-Alexander	9	254	28.2
Gabriel, Wenyen	9	35	3.9	Diallo, Hamidou	9	251	27.9
Washington, PJ	9	34	3.8	Washington, PJ	9	228	25.3
Diallo, Hamidou	9	32	3.6	Green, Quade	9	209	23.2
Fouls	G	No.	Per/G	Turnovers	G	No.	TO/G
Washington, PJ	9	26	2.9	Gilgeous-Alexander	9	26	2.9
Diallo, Hamidou	9	25	2.8	Knox, Kevin	9	26	2.9
Richards, Nick	9	24	2.7	Washington, PJ	9	25	2.8
Gabriel, Wenyen	9	20	2.2	Green, Quade	9	17	1.9
Knox, Kevin	9	16	1.8	Diallo, Hamidou	9	15	1.7
Foulouts	G	No.					
Washington, PJ	9	2					



2017-18 Kentucky Men's Basketball Kentucky Overall/Conference Statistics (as of Dec 09, 2017) All games



		Overall Statistics												Confe	erence S	Statistics				
SUMMARY	gp-gs	min/g	fg%	3fg%	ft%	r/g	a/g	stl	blk	pts/g	gp-gs	min/g	fg%	3fg%	ft%	r/g	a/g	stl	blk	pts/g
Knox, Kevin	9-9	34.8	.453	.326	.692	5.8	1.9	10	5	15.2										
Diallo, Hamidou	9-9	27.9	.472	.316	.684	4.7	2.3	10	2	14.7										
Green, Quade	9-8	23.2	.536	.450	.909	2.6	3.6	3	0	10.3										
Gilgeous-Alexander	9-1	28.2	.508	.417	.846	3.8	4.4	21	2	10.1										
Washington, PJ	9-9	25.3	.577	.333	.565	5.6	2.3	0	11	9.7										
Richards, Nick	9-9	17.7	.660	.000	.773	6.7	0.4	1	13	8.8										
Gabriel, Wenyen	9-0	21.4	.419	.333	.571	5.2	1.0	8	15	6.0										
Killeya-Jones, Sacha	8-0	17.3	.548	.000	.455	4.4	0.5	3	10	4.9										
Wynyard, Tai	7-0	5.1	.500	.000	1.000	1.9	0.0	2	1	1.1										
Pulliam, Dillon	3-0	0.7	.000	.000	.000	0.0	0.0	0	0	0.0										
Calipari, Brad	4-0	3.5	.000	.000	.000	0.3	0.0	0	0	0.0										
David, Jonny	3-0	1.0	.000	.000	.000	0.0	0.0	0	0	0.0										
Totals	9		.506	.347	.681	40.9	16.4	58	59	80.0	0		.000	.000	.000	0.0	0.0	0	0	0.0
Opponent	9		.381	.302	.653	32.9	13.2	63	29	67.3	0		.000	.000	.000	0.0	0.0	0	0	0.0
	1				erall Sta											Statistics				
SCORING	fg-fga			8fg-fga	3fg%	ft-fta	ft%		ots	pts/g	fg-fg	a fo	j % 3	8fg-fga	3fg%	ft-fta	ft%	6	pts	pts/g
Knox, Kevin	48-106		53	14-43	.326	27-39	.692		37	15.2										
Diallo, Hamidou	50-106		72	6-19	.316	26-38	.684		32	14.7										
Green, Quade	37-69		36	9-20	.450	10-11	.909		93	10.3										
Gilgeous-Alexander	32-63		08	5-12	.417	22-26	.846		91	10.1										
Washington, PJ	30-52		77	1-3	.333	26-46	.565		87	9.7										
Richards, Nick	31-47		60	0-0	.000	17-22	.773		79	8.8										
Gabriel, Wenyen	18-43		19	6-18	.333	12-21	.571		54	6.0										
Killeya-Jones, Sacha	17-31		48	0-0	.000	5-11	.455		39	4.9										
Wynyard, Tai	3-6		00	0-0	.000	2-2			8	1.1										
Pulliam, Dillon	0-0		00	0-0	.000	0-0	.000		0	0.0										
Calipari, Brad	0-3		00	0-3	.000	0-0	.000		0	0.0										
David, Jonny	0-0		00	0-0	.000	0-0	.000		0	0.0										
Totals	266-52			41-118	.347	147-216	.681		20	80.0	0-0		00	0-0	.000	0-0			0	0.0
Opponent	217-57	0 .3	81	74-245	.302	98-150	.653	3 6	06	67.3	0-0	.0	00	0-0	.000	0-0	.00	0	0	0.0
					11.01									0 (
TOTALS	I o-reb	d-reb	total		erall Sta	a	to	2	/to	hi pts	l o-reb	d-reb	total			Statistics a	to		a/to	hi pts
Knox, Kevin	8	44	52				26		0.7	25	0-161	u-leb	iUla	ρι	10	а	ιυ		a/ (U	III pts
Diallo, Hamidou	10	32	42				15		1.4	23										
Green, Quade	4	19	23			32	17		1.9	21										
Gilgeous-Alexander	6	28	34				26		1.5	15										
Washington, PJ	16	34	50				25		0.8	20										
Richards, Nick	22	38	60				8		0.5	25										
Gabriel, Wenyen	12	35	47				8		1.1	12										
Killeya-Jones, Sacha	17	18	35			4	6		0.7	9										
Wynyard, Tai	5	8	13				3		0.0	4										
Pulliam, Dillon	0	0	0			0	0		0.0	0										
Calipari, Brad	0	1	1				1		0.0	0										
David, Jonny	0	0	0			0	2		0.0	0										
Totals	108	260	368				140		1.1	107	() 0	0	0	0	0	0		0.0	0
Opponent	115	181	296			119	121		1.0	76	(C			0	0		0.0	0
орроноп	113	101	270	170	_	117	121		1.0	70		, 0	· ·	U	_	U	U		0.0	U



2017-18 Kentucky Men's Basketball Kentucky Team Game-by-Game (as of Dec 09, 2017) All games



TEAM STATISTICS

				Total		3-Point	ers	Free thre	ows		Rebou	ınds								
Opponent	Date	Score		fg-fga	pct	3fg-fga	pct	ft-fta	pct	off	def	tot	avg	pf	а	t/o	blk	stl	pts	avg
UTAH VALLEY	11/10/17	73-63	W	26-66	.394	5-15	.333	16-23	.696	18	20	38	38.0	18	17	14	8	11	73	73.0
VERMONT	11/12/17	73-69	W	26-56	.464	3-9	.333	18-23	.783	8	28	36	37.0	17	15	10	4	3	73	73.0
vs #4/3 Kansas	11/14/17	61-65	L	23-55	.418	3-13	.231	12-18	.667	10	29	39	37.7	20	14	18	10	7	61	69.0
ETSU	11/17/17	78-61	W	33-58	.569	9-16	.563	3-15	.200	13	27	40	38.2	20	17	22	8	6	78	71.2
TROY	11/20/17	70-62	W	26-59	.441	3-9	.333	15-23	.652	15	38	53	41.2	16	13	16	2	3	70	71.0
FORT WAYNE	11/22/17	86-67	W	33-55	.600	5-11	.455	15-24	.625	12	32	44	41.7	18	17	16	3	6	86	73.5
UIC	11/26/17	107-73	W	42-63	.667	4-12	.333	19-28	.679	10	27	37	41.0	19	22	15	7	6	107	78.3
HARVARD	12/2/17	79-70	W	26-56	.464	2-14	.143	25-30	.833	8	29	37	40.5	15	13	10	9	9	79	78.4
vs Monmouth	12/9/17	93-76	W	31-58	.534	7-19	.368	24-32	.750	14	30	44	40.9	18	20	19	8	7	93	80.0
Kentucky		720		266-526	.506	41-118	.347	147-216	.681	108	260	368	40.9	161	148	140	59	58	720	80.0
Opponents		606		217-570	.381	74-245	.302	98-150	.653	115	181	296	32.9	176	119	121	29	63	606	67.3

Games played: 9 Points/game: 80.0 FG Pct: 50.6 3FG Pct: 34.7 FT Pct: 68.1 Rebounds/game: 40.9 Assists/game: 16.4 Turnovers/game: 15.6 Assist/turnover ratio: 1.1 Steals/game: 6.4 Blocks/game: 6.6



2017-18 Kentucky Men's Basketball Kentucky Opponent Game-by-Game (as of Dec 09, 2017) All games



OPPONENT STATISTICS

				Total 3-Poi		3-Point	-Pointers Free throws		Rebounds											
Opponent	Date	Score		fg-fga	pct	3fg-fga	pct	ft-fta	pct	off	def	tot	avg	pf	а	t/o	blk	stl	pts	avg
UTAH VALLEY	11/10/17	73-63	W	23-56	.411	5-18	.278	12-18	.667	16	23	39	39.0	20	12	20	8	8	63	63.0
VERMONT	11/12/17	73-69	W	26-58	.448	10-29	.345	7-13	.538	6	21	27	33.0	18	14	7	1	1	69	66.0
vs #4/3 Kansas	11/14/17	61-65	L	24-68	.353	8-28	.286	9-16	.563	18	21	39	35.0	15	17	11	2	12	65	65.7
ETSU	11/17/17	78-61	W	22-68	.324	8-31	.258	9-14	.643	19	18	37	35.5	19	14	16	2	8	61	64.5
TROY	11/20/17	70-62	W	23-64	.359	4-27	.148	12-16	.750	6	24	30	34.4	20	9	6	5	5	62	64.0
FORT WAYNE	11/22/17	86-67	W	24-60	.400	12-37	.324	7-14	.500	7	14	21	32.2	20	13	10	0	8	67	64.5
UIC	11/26/17	107-73	W	26-64	.406	5-18	.278	16-24	.667	15	18	33	32.3	22	7	21	6	7	73	65.7
HARVARD	12/2/17	79-70	W	23-62	.371	12-28	.429	12-17	.706	12	24	36	32.8	21	13	15	3	4	70	66.2
vs Monmouth	12/9/17	93-76	W	26-70	.371	10-29	.345	14-18	.778	16	18	34	32.9	21	20	15	2	10	76	67.3
Opponents		606		217-570	.381	74-245	.302	98-150	.653	115	181	296	32.9	176	119	121	29	63	606	67.3
Kentucky		720		266-526	.506	41-118	.347	147-216	.681	108	260	368	40.9	161	148	140	59	58	720	80.0

Games played: 9 Points/game: 67.3 FG Pct: 38.1 3FG Pct: 30.2 FT Pct: 65.3 Rebounds/game: 32.9 Assists/game: 13.2 Turnovers/game: 13.4 Assist/turnover ratio: 1.0 Steals/game: 7.0 Blocks/game: 3.2



2017-18 Kentucky Men's Basketball Kentucky Team High/Low Analysis (as of Dec 09, 2017) All games



Kentucky - TEAM GAME HIGHS

93 vs Monmouth (12/9/17) 86 FORT WAYNE (11/22/17) 79 HARVARD (12/2/17) 78 ETSU (11/17/17) FIELD GOALS MADE 42 UIC (11/26/17) 33 FORT WAYNE (11/22/17) 33 ETSU (11/17/17) FIELD GOAL ATTEMPTS 66 UTAH VALLEY (11/10/17) FIELD GOAL PERCENTAGE 667 (42-63) UIC (11/26/17) 3 PT FIELD GOALS MADE 9 ETSU (11/17/17) 5 PT FIELD GOALS MADE 9 ETSU (11/17/17) 16 ETSU (11/17/17) 17 PT FIELD GOALS MADE 18 PT FIELD GOALS MADE 19 Vs Monmouth (12/9/17) 19 FESU (11/17/17) 10 ETSU (11/17/17) 11 ETSU (11/17/17) 12 PT FIELD GOALS MADE 19 Vs Monmouth (12/9/17) 10 ETSU (11/17/17) 11 ETSU (11/17/17) 12 PT FIELD GOALS MADE 15 HARVARD (12/21/17) 16 ETSU (11/17/17) 17 FREE THROW ATTEMPTS 19 Vs Monmouth (12/9/17) 19 FREE THROW PERCENTAGE 18 S33 (25-30) HARVARD (12/2/17) 19 FREE THROW PERCENTAGE 19 VS MONTOUTH (12/9/17) 10 HARVARD (12/2/17) 11 UTAH VALLEY (11/10/17)	POINTS	107		UIC (11/26/17)
86 FORT WAYNE (11/22/17) FORT WAYNE (11/2/17) FORT		93		
T9		86		
FIELD GOALS MADE 42				, ,
FIELD GOALS MADE 42 UIC (11/26/17) 33 FORT WAYNE (11/22/17) 33 ETSU (11/17/17) FIELD GOAL ATTEMPTS 66 UTAH VALLEY (11/10/17) 63 UIC (11/26/17) FIELD GOAL PERCENTAGE 660 (33-55) FORT WAYNE (11/22/17) 3 PT FIELD GOALS MADE 9 ETSU (11/17/17) 7 VS Monmouth (12/9/17) 3 PT FG ATTEMPTS 19 VS Monmouth (12/9/17) 3 PT FG PERCENTAGE 16 ETSU (11/17/17) 3 PT FG PERCENTAGE 563 (9-16) ETSU (11/17/17) FREE THROWS MADE 25 HARVARD (12/2/17) FREE THROW ATTEMPTS 32 VS Monmouth (12/9/17) FREE THROW ATTEMPTS 33 VS Monmouth (12/9/17) FREE THROW PERCENTAGE 833 (25-30) HARVARD (12/2/17) FREE THROW PERCENTAGE 833 (25-30) HARVARD (12/2/17) FREE THROW PERCENTAGE 833 (18-23) VERMONT (11/12/17) REBOUNDS 53 TROY (11/20/17) 44 VS Monmouth (12/9/17) ASSISTS 22 UIC (11/26/17) ASSISTS 22 UIC (11/26/17) 5TEALS 11 UTAH VALLEY (11/10/17) BLOCKED SHOTS 10 VS #/3 Kansas (11/14/17) PREVAIL (11/17/17) BLOCKED SHOTS 10 VS #/3 Kansas (11/14/17)		78		,
STEALS S	FIELD GOALS MADE			
STEALS S				` ,
FIELD GOAL ATTEMPTS 66 UTAH VALLEY (11/10/17) FIELD GOAL PERCENTAGE .667 (42-63) UIC (11/26/17) .600 (33-55) FORT WAYNE (11/22/17) 3 PT FIELD GOALS MADE 9 ETSU (11/17/17) 3 PT FG ATTEMPTS 19 vs Monmouth (12/9/17) 3 PT FG PERCENTAGE 16 ETSU (11/17/17) 3 PT FG PERCENTAGE .563 (9-16) ETSU (11/17/17) 455 (5-11) FORT WAYNE (11/22/17) FREE THROWS MADE 25 HARVARD (12/2/17) FREE THROW ATTEMPTS 32 vs Monmouth (12/9/17) FREE THROW PERCENTAGE .833 (25-30) HARVARD (12/2/17) FREE THROW PERCENTAGE .833 (25-30) HARVARD (12/2/17) FREE THROW PERCENTAGE .833 (25-30) HARVARD (12/2/17) REBOUNDS 53 TROY (11/20/17) 44 vs Monmouth (12/9/17) ASSISTS 22 UIC (11/26/17) STEALS 11 UTAH VALLEY (11/10/17) BLOCKED SHOTS 10 vs #4/3 Kansas (11/14/17) BLOCKED SHOTS 10 vs #4/3 Kansas (11/14/17)				,
FIELD GOAL PERCENTAGE	FIELD GOAL ATTEMPTS			
FIELD GOAL PERCENTAGE				,
1.600 (33-55) FORT WAYNÉ (11/22/17)	FIELD GOAL PERCENTAGE		(42-63)	
3 PT FIELD GOALS MADE 9 ETSU (11/17/17) 7 vs Monmouth (12/9/17) 3 PT FG ATTEMPTS 19 vs Monmouth (12/9/17) 3 PT FG PERCENTAGE 5.63 (9-16) ETSU (11/17/17) 3 PT FG PERCENTAGE 5.63 (9-16) ETSU (11/17/17) FREE THROWS MADE 25 HARVARD (12/2/17) FREE THROW ATTEMPTS 32 vs Monmouth (12/9/17) FREE THROW PERCENTAGE 8.33 (25-30) HARVARD (12/2/17) FREE THROW PERCENTAGE 8.33 (25-30) HARVARD (12/2/17) FREE THROW PERCENTAGE 8.33 (25-30) HARVARD (12/2/17) REBOUNDS 53 TROY (11/20/17) REBOUNDS 54 TROY (11/20/17) ASSISTS 22 UIC (11/26/17) STEALS 11 UTAH VALLEY (11/10/17) BLOCKED SHOTS 10 vs #4/3 Kansas (11/14/17) BLOCKED SHOTS 10 vs #4/3 Kansas (11/14/17) BLOCKED SHOTS 10 vs #4/3 Kansas (11/14/17) HARVARD (12/2/17)				· /
7 vs Monmouth (12/9/17) 3 PT FG ATTEMPTS 19 vs Monmouth (12/9/17) 16 ETSU (11/17/17) 3 PT FG PERCENTAGE .563 (9-16) ETSU (11/17/17) 455 (5-11) FORT WAYNE (11/22/17) FREE THROWS MADE 25 HARVARD (12/2/17) FREE THROW ATTEMPTS 32 vs Monmouth (12/9/17) FREE THROW PERCENTAGE .833 (25-30) HARVARD (12/2/17) FREE THROW PERCENTAGE .833 (25-30) HARVARD (12/2/17) FREE THROW PERCENTAGE .833 (25-30) HARVARD (12/2/17) FREBOUNDS 53 TROY (11/20/17) ASSISTS 22 UIC (11/26/17) STEALS 11 UTAH VALLEY (11/10/17) BLOCKED SHOTS 10 vs #4/3 Kansas (11/14/17) BLOCKED SHOTS 10 vs #4/3 Kansas (11/14/17) BLOCKED SHOTS 10 vs #4/3 Kansas (11/14/17)	3 PT FIELD GOALS MADE		(,	,
3 PT FG ATTEMPTS 16 ETSU (11/17/17) 3 PT FG PERCENTAGE .563 (9-16) ETSU (11/17/17) .455 (5-11) FORT WAYNE (11/22/17) FREE THROWS MADE 25 HARVARD (12/2/17) FREE THROW ATTEMPTS 30 HARVARD (12/2/17) FREE THROW PERCENTAGE .833 (25-30) HARVARD (12/2/17) FREE THROW PERCENTAGE .783 (18-23) VERMONT (11/12/17) REBOUNDS .53 TROY (11/20/17) REBOUNDS .53 TROY (11/20/17) 44 VS Monmouth (12/9/17) ASSISTS 22 UIC (11/26/17) STEALS .11 UTAH VALLEY (11/10/17) BLOCKED SHOTS .10 VS #4/3 Kansas (11/14/17) BLOCKED SHOTS .10 VS #4/3 Kansas (11/14/17) 9 HARVARD (12/2/17)				
16 ETSU (11/17/17) 3 PT FG PERCENTAGE .563 (9-16) ETSU (11/17/17) 455 (5-11) FORT WAYNE (11/22/17) FREE THROWS MADE .25 HARVARD (12/2/17) FREE THROW ATTEMPTS .32 vs Monmouth (12/9/17) FREE THROW PERCENTAGE .833 (25-30) HARVARD (12/2/17) FREE THROW PERCENTAGE .833 (25-30) HARVARD (12/2/17) FREBOUNDS .53 TROY (11/20/17) REBOUNDS .44 vs Monmouth (12/9/17) ASSISTS .22 UIC (11/26/17) ASSISTS .22 UIC (11/26/17) STEALS .11 UTAH VALLEY (11/10/17) BLOCKED SHOTS .10 vs #4/3 Kansas (11/14/17) BLOCKED SHOTS .10 vs #4/3 Kansas (11/14/17) 9 HARVARD (12/2/17)	3 PT FG ATTEMPTS	19		
3 PT FG PERCENTAGE				` '
A55	3 PT FG PERCENTAGE	.563	(9-16)	· · · ·
FREE THROWS MADE 25 HARVARD (12/2/17) 24 vs Monmouth (12/9/17) FREE THROW ATTEMPTS 32 vs Monmouth (12/9/17) FREE THROW PERCENTAGE 833 (25-30) HARVARD (12/2/17) FREE THROW PERCENTAGE .833 (25-30) HARVARD (12/2/17) REBOUNDS 53 TROY (11/20/17) REBOUNDS 44 vs Monmouth (12/9/17) ASSISTS 22 UIC (11/26/17) ASSISTS 22 UIC (11/26/17) STEALS 11 UTAH VALLEY (11/10/17) BLOCKED SHOTS 10 vs #4/3 Kansas (11/14/17) 9 HARVARD (12/2/17)				,
24	FREE THROWS MADE	25	,	,
30 HARVARD (12/2/17) FREE THROW PERCENTAGE .833 (25-30) HARVARD (12/2/17) .783 (18-23) VERMONT (11/12/17) REBOUNDS 53 TROY (11/20/17) 44 vs Monmouth (12/9/17) 44 FORT WAYNE (11/22/17) ASSISTS 22 UIC (11/26/17) 20 vs Monmouth (12/9/17) STEALS 11 UTAH VALLEY (11/10/17) 9 HARVARD (12/2/17) BLOCKED SHOTS 10 vs #4/3 Kansas (11/14/17) HARVARD (12/2/17)		24		
FREE THROW PERCENTAGE .833 (25-30) HARVARD (12/2/17) .783 (18-23) VERMONT (11/12/17) REBOUNDS .53 TROY (11/20/17) .44 vs Monmouth (12/9/17) .44 FORT WAYNE (11/22/17) ASSISTS .22 UIC (11/26/17) .20 vs Monmouth (12/9/17) STEALS .11 UTAH VALLEY (11/10/17) .9 HARVARD (12/2/17) BLOCKED SHOTS .10 vs #4/3 Kansas (11/14/17) .9 HARVARD (12/2/17)	FREE THROW ATTEMPTS	32		vs Monmouth (12/9/17)
TROY (11/12/17) REBOUNDS 53 TROY (11/20/17) 44 vs Monmouth (12/9/17) 45 FORT WAYNE (11/22/17) 46 FORT WAYNE (11/22/17) 47 ASSISTS 22 UIC (11/26/17) 48 UIC (11/26/17) 49 HARVARD (12/2/17) 40 BLOCKED SHOTS 10 vs #4/3 Kansas (11/14/17) 41 HARVARD (12/2/17) 42 FORT WAYNE (11/20/17) 43 FORT WAYNE (11/20/17) 44 FORT WAYNE (11/20/17) 45 FORT WAYNE (11/20/17) 46 FORT WAYNE (11/20/17) 47 FORT WAYNE (11/20/17) 48 FORT WAYNE (11/20/17) 49 FORT WAYNE (11/20/17) 40 FORT WAYNE (11/20/17) 41 FORT WAYNE (11/20/17) 41 FORT WAYNE (11/20/17) 42 FORT WAYNE (11/20/17) 43 FORT WAYNE (11/20/17) 44 FORT WAYNE (11/20/17) 45 FORT WAYNE (11/20/17) 46 FORT WAYNE (11/20/17) 47 FORT WAYNE (11/20/17) 48 FORT WAYNE (11/20/17) 49 FORT WAYNE (11/20/17) 40 FORT WAYNE (11/20/17) 41 FORT WAYNE (11/20/17) 41 FORT WAYNE (11/20/17) 41 FORT WAYNE (11/20/17) 41 FORT WAYNE (11/20/17) 42 FORT WAYNE (11/20/17) 41 FORT WAYNE (11/20/17) 42 FORT WAYNE (11/20/17) 42 FORT WAYNE (11/20/17) 43 FORT WAYNE (11/20/17) 44 FORT WAYNE (11/20/17) 45 FORT WAYNE (11/20/17) 46 FORT WAYNE (11/20/17) 47 FORT WAYNE (11/20/17) 48 FORT WAYNE (11/20/17) 47 FORT WAYNE (11/20/17) 48 FORT WAYNE (11/20/17) 48 FORT WAYNE (11/20/17) 49 FORT WAYNE (11/20/17) 40 FORT WAYNE (11/20/17) 40 FORT WAYNE (11/20/17) 40 FORT WAYNE (11/20/17) 40 FORT WAYNE (11/20/17) 41 FORT WAYNE (11		30		HARVARD (12/2/17)
REBOUNDS 53 TROY (11/20/17) 44 vs Monmouth (12/9/17) ASSISTS 22 UIC (11/26/17) 20 vs Monmouth (12/9/17) STEALS 11 UTAH VALLEY (11/10/17) BLOCKED SHOTS 10 vs #4/3 Kansas (11/14/17) HARVARD (12/2/17) HARVARD (12/2/17)	FREE THROW PERCENTAGE	.833	(25-30)	HARVARD (12/2/17)
44 vs Monmouth (12/9/17) 44 FORT WAYNE (11/22/17) ASSISTS 22 UIC (11/26/17) 20 vs Monmouth (12/9/17) STEALS 11 UTAH VALLEY (11/10/17) 9 HARVARD (12/2/17) BLOCKED SHOTS 10 vs #4/3 Kansas (11/14/17) 9 HARVARD (12/2/17)		.783	(18-23)	VERMONT (11/12/17)
44 FORT WAYNE (11/22/17) ASSISTS 22 UIC (11/26/17) 20 vs Monmouth (12/9/17) STEALS 11 UTAH VALLEY (11/10/17) 9 HARVARD (12/2/17) BLOCKED SHOTS 10 vs #4/3 Kansas (11/14/17) 9 HARVARD (12/2/17)	REBOUNDS	53	,	TROY (11/20/17)
ASSISTS 22 UIC (11/26/17) 20 vs Monmouth (12/9/17) STEALS 11 UTAH VALLEY (11/10/17) 9 HARVARD (12/2/17) BLOCKED SHOTS 10 vs #4/3 Kansas (11/14/17) 9 HARVARD (12/2/17)		44		vs Monmouth (12/9/17)
20 vs Monmouth (12/9/17) STEALS 11 UTAH VALLEY (11/10/17) 9 HARVARD (12/2/17) BLOCKED SHOTS 10 vs #4/3 Kansas (11/14/17) 9 HARVARD (12/2/17)		44		FORT WAYNE (11/22/17)
STEALS 11 UTAH VALLEY (11/10/17) 9 HARVARD (12/2/17) BLOCKED SHOTS 10 vs #4/3 Kansas (11/14/17) 9 HARVARD (12/2/17)	ASSISTS	22		UIC (11/26/17)
9 HARVARD (12/2/17) BLOCKED SHOTS 10 vs #4/3 Kansas (11/14/17) 9 HARVARD (12/2/17)		20		vs Monmouth (12/9/17)
BLOCKED SHOTS 10 vs #4/3 Kansas (11/14/17) 9 HARVARD (12/2/17)	STEALS	11		UTAH VALLEY (11/10/17)
9 HARVARD (12/2/17)		9		HARVARD (12/2/17)
	BLOCKED SHOTS	10		vs #4/3 Kansas (11/14/17)
TURNOVERS 22 ETSU (11/17/17)		9		HARVARD (12/2/17)
	TURNOVERS	22		ETSU (11/17/17)
19 vs Monmouth (12/9/17)		19		vs Monmouth (12/9/17)
FOULS 20 ETSU (11/17/17)	FOULS	20		ETSU (11/17/17)
20 vs #4/3 Kansas (11/14/17)		20		vs #4/3 Kansas (11/14/17)



2017-18 Kentucky Men's Basketball Kentucky High/Low Analysis (as of Dec 09, 2017) All games



Opponent - GAME HIGHS

POINTS	76		vs Monmouth (12/9/17)
	73		UIC (11/26/17)
	70		HARVARD (12/2/17)
	69		VERMONT (11/12/17)
	67		FORT WAYNE (11/22/17)
FIELD GOALS MADE	26		vs Monmouth (12/9/17)
	26		UIC (11/26/17)
	26		VERMONT (11/12/17)
FIELD GOAL ATTEMPTS	70		vs Monmouth (12/9/17)
	68		ETSU (11/17/17)
	68		vs #4/3 Kansas (11/14/17)
FIELD GOAL PERCENTAGE	.448	(26-58)	VERMONT (11/12/17)
	.411	(23-56)	UTAH VALLEY (11/10/17)
3 PT FIELD GOALS MADE	12		HARVARD (12/2/17)
	12		FORT WAYNE (11/22/17)
3 PT FG ATTEMPTS	37		FORT WAYNE (11/22/17)
	31		ETSU (11/17/17)
3 PT FG PERCENTAGE	.429	(12-28)	HARVARD (12/2/17)
	.345	(10-29)	vs Monmouth (12/9/17)
	.345	(10-29)	VERMONT (11/12/17)
FREE THROWS MADE	16		UIC (11/26/17)
	14		vs Monmouth (12/9/17)
FREE THROW ATTEMPTS	24		UIC (11/26/17)
	18		vs Monmouth (12/9/17)
	18		UTAH VALLEY (11/10/17)
FREE THROW PERCENTAGE	.778	(14-18)	vs Monmouth (12/9/17)
	.750	(12-16)	TROY (11/20/17)
REBOUNDS	39		vs #4/3 Kansas (11/14/17)
	39		UTAH VALLEY (11/10/17)
ASSISTS	20		vs Monmouth (12/9/17)
	17		vs #4/3 Kansas (11/14/17)
STEALS	12		vs #4/3 Kansas (11/14/17)
	10		vs Monmouth (12/9/17)
BLOCKED SHOTS	8		UTAH VALLEY (11/10/17)
	6		UIC (11/26/17)
TURNOVERS	21		UIC (11/26/17)
	20		UTAH VALLEY (11/10/17)
FOULS	22		UIC (11/26/17)
	21		vs Monmouth (12/9/17)
	21		HARVARD (12/2/17)



2017-18 Kentucky Men's Basketball Kentucky High/Low Analysis (as of Dec 09, 2017) All games



Kentucky - GAME LOWS

POINTS	61		vs #4/3 Kansas (11/14/17)
	70		TROY (11/20/17)
	73		UTAH VALLEY (11/10/17)
	73		VERMONT (11/12/17)
	78		ETSU (11/17/17)
FIELD GOALS MADE	23		vs #4/3 Kansas (11/14/17)
	26		UTAH VALLEY (11/10/17)
	26		VERMONT (11/12/17)
	26		TROY (11/20/17)
	26		HARVARD (12/2/17)
FIELD GOAL ATTEMPTS	55		vs #4/3 Kansas (11/14/17)
	55		FORT WAYNE (11/22/17)
FIELD GOAL PERCENTAGE	.394	(26-66)	UTAH VALLEY (11/10/17)
	.418	(23-55)	vs #4/3 Kansas (11/14/17)
3 PT FIELD GOALS MADE	2		HARVARD (12/2/17)
	3		VERMONT (11/12/17)
	3		vs #4/3 Kansas (11/14/17)
	3		TROY (11/20/17)
3 PT FG ATTEMPTS	9		VERMONT (11/12/17)
	9		TROY (11/20/17)
3 PT FG PERCENTAGE	.143	(2-14)	HARVARD (12/2/17)
	.231	(3-13)	vs #4/3 Kansas (11/14/17)
FREE THROWS MADE	3		ETSU (11/17/17)
	12		vs #4/3 Kansas (11/14/17)
FREE THROW ATTEMPTS	15		ETSU (11/17/17)
	18		vs #4/3 Kansas (11/14/17)
FREE THROW PERCENTAGE	.200	(3-15)	ETSU (11/17/17)
	.625	(15-24)	FORT WAYNE (11/22/17)
REBOUNDS	36		VERMONT (11/12/17)
	37		UIC (11/26/17)
	37		HARVARD (12/2/17)
ASSISTS	13		TROY (11/20/17)
075410	13		HARVARD (12/2/17)
STEALS	3		VERMONT (11/12/17)
DI COMED CHOTO	3		TROY (11/20/17)
BLOCKED SHOTS	2		TROY (11/20/17)
TUDNOVEDC	3		FORT WAYNE (11/22/17)
TURNOVERS	10		VERMONT (11/12/17)
FOLLIC	10		HARVARD (12/2/17)
FOULS	15		HARVARD (12/2/17)
	16		TROY (11/20/17)



2017-18 Kentucky Men's Basketball Kentucky High/Low Analysis (as of Dec 09, 2017) All games



Opponent - GAME LOWS

POINTS	61		ETSU (11/17/17)
	62		TROY (11/20/17)
	63		UTAH VALLEY (11/10/17)
	65		vs #4/3 Kansas (11/14/17)
	67		FORT WAYNE (11/22/17)
FIELD GOALS MADE	22		ETSU (11/17/17)
	23		UTAH VALLEY (11/10/17)
	23		TROY (11/20/17)
	23		HARVARD (12/2/17)
FIELD GOAL ATTEMPTS	56		UTAH VALLEY (11/10/17)
	58		VERMONT (11/12/17)
FIELD GOAL PERCENTAGE	.324	(22-68)	ETSU (11/17/17)
	.353	(24-68)	vs #4/3 Kansas (11/14/17)
3 PT FIELD GOALS MADE	4	, ,	TROY (11/20/17)
	5		UTAH VALLEY (11/10/17)
	5		UIC (11/26/17)
3 PT FG ATTEMPTS	18		UTAH VALLEY (11/10/17)
	18		UIC (11/26/17)
3 PT FG PERCENTAGE	.148	(4-27)	TROY (11/20/17)
	.258	(8-31)	ETSU (11/17/17)
FREE THROWS MADE	7	, ,	VERMONT (11/12/17)
	7		FORT WAYNE (11/22/17)
FREE THROW ATTEMPTS	13		VERMONT (11/12/17)
	14		ETSU (11/17/17)
	14		FORT WAYNE (11/22/17)
FREE THROW PERCENTAGE	.500	(7-14)	FORT WAYNE (11/22/17)
	.538	(7-13)	VERMONT (11/12/17)
REBOUNDS	21		FORT WAYNE (11/22/17)
	27		VERMONT (11/12/17)
ASSISTS	7		UIC (11/26/17)
	9		TROY (11/20/17)
STEALS	1		VERMONT (11/12/17)
	4		HARVARD (12/2/17)
BLOCKED SHOTS	0		FORT WAYNE (11/22/17)
	1		VERMONT (11/12/17)
TURNOVERS	6		TROY (11/20/17)
	7		VERMONT (11/12/17)
FOULS	15		vs #4/3 Kansas (11/14/17)
	18		VERMONT (11/12/17)



2017-18 Kentucky Men's Basketball Kentucky Player High/Low Analysis (as of Dec 09, 2017) All games



Kentucky - INDIVIDUAL GAME HIGHS

Points 25 Knox, Kevin vs UIC (11726/17) 25 Richards, Nick vs Fort Wayne (11/22/17) 26 Green, Quade vs ETSU (11/17/17) 27 Washington, PJ vs Mommouth (12/9/17) 28 Knox, Kevin vs Harvard (12/2/17) 29 Knox, Kevin vs Harvard (12/2/17) 20 Knox, Kevin vs Harvard (12/2/17) 20 Knox, Kevin vs Harvard (12/2/17) 20 Knox, Kevin vs Harvard (12/2/17) 30 Richards, Nick vs Fort Wayne (11/22/17) 31 Richards, Nick vs Fort Wayne (11/22/17) 32 Green, Quade vs ETSU (11/17/17) 33 Point FG Made 16 Diallo, Hamidou vs Utah Valley (11/10/17) 34 Point FG Made 4 Knox, Kevin vs Harvard (12/2/17) 35 Point FG Mate 7 Knox, Kevin vs Harvard (12/2/17) 36 Pot (min 2 made) 4 Knox, Kevin vs ETSU (11/17/17) 37 Point FG Att. 7 Knox, Kevin vs ETSU (11/17/17) 38 Point FG Att. 7 Knox, Kevin vs ETSU (11/17/17) 39 Pot (11/2 made) 667 (2-3) Diallo, Hamidou vs Utah Valley (11/22/17) 40 FF Pot (min 2 made) 667 (2-3) Diallo, Hamidou vs Utah Valley (11/22/17) 41 Free Throws Made 9 Washington, PJ vs Monmouth (12/9/17) 42 Free Throw Att 10 Diallo, Hamidou vs Fort Wayne (11/22/17) 43 FP FO (11/26/17) 44 Knox, Kevin vs ETSU (11/17/17) 45 FP FO (11/26/17) 46 (3-3) Diallo, Hamidou vs Fort Wayne (11/22/17) 47 FP Ct (min 3 made) (9-9) Washington, PJ vs Monmouth (12/9/17) 47 FP Ct (min 3 made) (9-9) Washington, PJ vs Monmouth (12/9/17) 48 Gilgeous-Alexander vs Harvard (12/2/17) 49 Green, Quade vs Utch (11/26/17) 40 (4-4) Knox, Kevin vs Utch (11/26/17) 41 Root (4-4) Knox, Kevin vs Harvard (12/2/17) 42 FP Ct (min 3 made) (1-4) Killikies-Johns Alexander vs Harvard (12/2/17) 43 FP Ct (min 3 made) (1-4) Killikies-Johns Alexander vs Harvard (12/2/17) 44 Knox, Kevin vs Utch (11/26/17) 45 Gabriel, Wernen vs Utch Valley (11/10/17) 46 Gabriel, Wernen vs Utch Valley (11/10/17) 47 Geren, Quade vs Utch Valley (11/10/17) 48 Gabriel, Wernen vs Utch Valley (11/10/17) 49 Gabriel, Wernen vs Utch Valley (11/10/17) 40 Gabriel, Wernen vs Utch Valley (11/10/17) 41 Gabriel, Wernen vs Utch Valley (11/10/17) 41 Gabriel, Wernen vs Utch Valley (11/10/17) 41 Gabriel, Wernen vs Utch Valley (11/10
Diallo, Hamidou vs Monmouth (129/117)
20
September Company Co
Field Goals Made
Field Goals Made 9 Knox, Kevin vs UIC (11/26/17) 6 Richards, Nick vs Fort Wayne (11/22/17) Field Goal Att. 16 Diallo, Hamidou vs Harvard (12/2/17) Field Goal Att. 16 Diallo, Hamidou vs Uah Valley (11/10/17) FG Pct (min 5 made) .900 (9-10) Richards, Nick vs Fort Wayne (11/22/17) 3-Point FG Made 4 Knox, Kevin vs ETSU (11/17/17) 3-Point FG Att. 7 Knox, Kevin vs #4/3 Kansas (11/4/17) 3-Point FG Att. 7 Knox, Kevin vs #4/3 Kansas (11/4/17) 3-Pi FG Pct (min 2 made) .667 (2-3) Green, Quade vs UIC (11/26/17) 3-Pi FG Pct (min 2 made) .667 (2-3) Diallo, Hamidou vs Fort Wayne (11/22/17) Free Throws Made 9 Washington, PJ vs Monmouth (12/9/17) Free Throw Att. 10 Diallo, Hamidou vs Monmouth (12/9/17) Free Throw Att. 10 Mashington, PJ vs Monmouth (12/9/17) FT Pct (min 3 made) 1.000 (8-8) Gilgeous-Alexander vs Harvard (12/2/17) FT Pct (min 3 made) 1.000 (8-8) Gilgeous-Alexander vs Harvard (12/2/17) 1.000
Field Goal Att.
Field Goal Att. 16 Diallo, Hamidou vs Harvard (12/2/17) FG Pct (min 5 made) .900 (9-10) Richards, Nick vs Fort Wayne (11/22/17) .857 (6-7) Washington, PJ vs UIC (11/26/17) 3-Point FG Made 4 Knox, Kevin vs ETSU (11/17/17) 3 Green, Quade vs ETSU (11/17/17) 3-Point FG Att. 7 Knox, Kevin vs #4/3 Kansas (11/14/17) 3-Point FG Att. 7 Knox, Kevin vs Harvard (12/2/17) 7 Knox, Kevin vs ETSU (11/17/17) 3-Pt FG Pct (min 2 made) .667 (2-3) Green, Quade vs UIC (11/26/17) Free Throws Made 9 Washington, PJ vs Monmouth (12/9/17) Free Throw Att. 10 Diallo, Hamidou vs Fort Wayne (11/22/17) FT Pct (min 3 made) (9-9) Washington, PJ vs Monmouth (12/9/17) FT Pct (min 3 made) (9-9) Washington, PJ vs Monmouth (12/9/17) FT Pct (min 3 made) (9-9) Washington, PJ vs Monmouth (12/9/17) FT Pct (min 3 made) (9-9) Washington, PJ vs Monmouth (12/9/17) FT Pct (min 3 made) (9-9) Washington, PJ vs Monmouth (12/9/17) FT Pct (mi
The content of the
FG Pct (min 5 made) .900 (9-10) Richards, Nick vs Fort Wayne (11/22/17) 3-Point FG Made 4 Knox, Kevin vs ETSU (11/17/17) 3-Point FG Made 4 Knox, Kevin vs ETSU (11/17/17) 3-Point FG Att. 7 Knox, Kevin vs #4/3 Kansas (11/14/17) 3-Point FG Att. 7 Knox, Kevin vs Harvard (12/2/17) 3-Pt FG Pct (min 2 made) .667 (2-3) Green, Quade vs UIC (11/26/17) 3-Pt FG Pct (min 2 made) .667 (2-3) Green, Quade vs UIC (11/26/17) 4-Pt FG Pct (min 2 made) .667 (2-3) Diallo, Hamidou vs Fort Wayne (11/29/17) 5-Pt FG Pct (min 2 made) .667 (2-3) Diallo, Hamidou vs Monmouth (12/9/17) 5-Pt FG Throw Att. 10 Diallo, Hamidou vs Monmouth (12/9/17) 6-Pt FG Pct (min 3 made) 1.000 (9-9) Washington, PJ vs Monmouth (12/9/17) 6-Pt FC Pct (min 3 made) 1.000 (9-9) Washington, PJ vs Monmouth (12/9/17) 6-Pt FC Pct (min 3 made) 1.000 (7-7) Richards, Nick vs Fort Wayne (11/22/17) 6-Pt FC Pct (min 3 made) 1.000 (7-7) Richards, Nick vs Fort Wayne (11/22/17)
Separate
3-Point FG Made
3 Green, Quade vs ETSU (11/17/17) 3 Knox, Kevin vs #4/3 Kansas (11/14/17) 3-Point FG Att. 7 Knox, Kevin vs Harvard (12/2/17) 7 Knox, Kevin vs ETSU (11/17/11) 3-Pt FG Pct (min 2 made) 6.667 (2-3) Green, Quade vs UIC (11/26/17) 6.667 (2-3) Diallo, Hamidou vs Fort Wayne (11/22/17) Free Throws Made 9 Washington, PJ vs Monmouth (12/9/17) Free Throw Att. 10 Diallo, Hamidou vs Monmouth (12/9/17) FT Pct (min 3 made) 1.000 (9-9) Washington, PJ vs Monmouth (12/9/17) FT Pct (min 3 made) 1.000 (9-9) Washington, PJ vs Monmouth (12/9/17) FT Pct (min 3 made) 1.000 (8-8) Gilgeous-Alexander vs Harvard (12/2/17) FT Pct (min 3 made) 1.000 (4-4) Knox, Kevin vs UIC (11/26/17) FT Pct (min 3 made) 1.000 (4-4) Knox, Kevin vs Harvard (12/2/17) FT Pct (min 3 made) 1.000 (4-4) Knox, Kevin vs Harvard (12/2/17) FT Pct (min 3 made) 1.000 (4-4) Knox, Kevin vs Harvard (12/2/17) FT Pct (min 3 made) 1.000 (4-4) Knox, Kevin vs Harvard (12/2/17) FT Pct (min 3 made) 1.000 (4-4) Knox, Kevin vs Harvard (12/2/17) FT Pct (min 3 made) 1.000 (4-4) Knox, Kevin vs Harvard (12/2/17) FT Pct (min 3 made) 1.000 (4-4) Knox, Kevin vs Harvard (12/2/17) FT Pct (min 3 made) 1.000 (4-4) Knox, Kevin vs Harvard (12/2/17) FT Pct (min 3 made) 1.000 (4-4) Knox, Kevin vs Harvard (12/2/17) FT Pct (min 3 made) 1.000 (4-4) Knox, Kevin vs Harvard (12/2/17) FT Pct (min 3 made) 1.000 (4-4) Knox, Kevin vs Harvard (12/2/17) FT Pct (min 3 made) 1.000 (4-4) Knox, Kevin vs Harvard (12/2/17) FT Pct (min 3 made) 1.000 (4-4) Knox, Kevin vs Vermont (11/12/17) FT Pct (min 3 made) 1.000 (4-4) Knox, Kevin vs Vermont (11/12/17) FT Pct (min 3 made) 1.000 (4-4) Knox, Kevin vs Vermont (11/12/17) FT Pct (min 3 made) 1.000 (4-4) Knox, Kevin vs Vermont (11/12/17) FT Pct (min 3 made) 1.000 (4-4) Knox, Kevin vs Vermont (11/12/17) FT Pct (min 3 made) 1.000 (4-4) Knox, Kevin vs Vermont (11/12/17) FT Pct (min 3 made) 1.000 (4-4) Knox, Kevin vs Vermont (11/12/17) FT Pct (min 3 made) 1.000 (1.000 (1.000 (1.000 (1.000 (1.000 (1.000 (1.000 (1.000 (1.000 (1.000 (1.000 (1.000 (1.000 (1.000 (1.000 (1.000 (1
3
3-Point FG Att. 7 Knox, Kevin vs Harvard (12/2/17) 3-Pt FG Pct (min 2 made) .667 (2-3) Green, Quade vs UIC (11/26/17) Free Throws Made 9 Washington, PJ vs Monmouth (12/9/17) Free Throw Att. 10 Diallo, Hamidou vs Harvard (12/2/17) Free Throw Att. 10 Diallo, Hamidou vs Monmouth (12/9/17) FT Pct (min 3 made) 1.000 (9-9) Washington, PJ vs Monmouth (12/9/17) FT Pct (min 3 made) 1.000 (9-9) Washington, PJ vs Monmouth (12/9/17) FT Pct (min 3 made) 1.000 (8-8) Gilgeous-Alexander vs Harvard (12/2/17) FT Pct (min 3 made) 1.000 (8-8) Gilgeous-Alexander vs Harvard (12/2/17) FT Pct (min 3 made) 1.000 (8-8) Gilgeous-Alexander vs Harvard (12/2/17) FT Pct (min 3 made) 1.000 (8-8) Gilgeous-Alexander vs Harvard (12/2/17) FT Pct (min 3 made) 1.000 (8-8) Gilgeous-Alexander vs Harvard (12/2/17) FT Pct (min 3 made) 1.000 (8-8) Gilgeous-Alexander vs Harvard (12/2/17) FT Pct (min 3 made) 1.000 (8-8) Gilgeous-Alexander vs Harvard (12/2/17) FT Pct (min 3 made) 1.000
7
3-Pt FG Pct (min 2 made)
September 1.667
Free Throws Made 9 Washington, PJ vs Monmouth (12/9/17) Free Throw Att. 10 Diallo, Hamidou vs Monmouth (12/9/17) Free Throw Att. 10 Diallo, Hamidou vs Monmouth (12/9/17) FT Pct (min 3 made) 1.000 (9-9) Washington, PJ vs Monmouth (12/9/17) FT Pct (min 3 made) 1.000 (8-8) Gilgeous-Alexander vs Harvard (12/2/17) 1.000 (7-7) Richards, Nick vs Fort Wayne (11/22/17) 1.000 (4-4) Knox, Kevin vs Harvard (12/2/17) 1.000 (4-4) Knox, Kevin vs Vermont (11/12/17) 1.000 (4-4) Killeya-Jones, Sacha vs Vermont (11/12/17) 1.000 (4-4) Green, Quade vs Utah Valley (11/10/17) Rebounds 15 Richards, Nick vs Fort Wayne (11/22/17) Rebounds 15 Richards, Nick vs Fort Wayne (11/22/17) Assists 9 Gilgeous-Alexander vs Monmouth (12/9/17)
S
Free Throw Att. 10 Diallo, Hamidou vs Monmouth (12/9/17) FT Pct (min 3 made) 1.000 (9-9) Washington, PJ vs Monmouth (12/9/17) FT Pct (min 3 made) 1.000 (9-9) Washington, PJ vs Monmouth (12/9/17) 1.000 (8-8) Gilgeous-Alexander vs Harvard (12/2/17) 1.000 (7-7) Richards, Nick vs Fort Wayne (11/22/17) 1.000 (4-4) Knox, Kevin vs Harvard (12/2/17) 1.000 (4-4) Krox, Kevin vs Vermont (11/12/17) 1.000 (4-4) Killeya-Jones, Sacha vs Vermont (11/12/17) 1.000 (4-4) Green, Quade vs Utah Valley (11/10/17) Rebounds 15 Richards, Nick vs Fort Wayne (11/22/17) Rebounds 15 Richards, Nick vs Fort Wayne (11/22/17) Assists 9 Gilgeous-Alexander vs Monmouth (12/9/17)
To Knox, Kevin vs UIC (11/26/17)
FT Pct (min 3 made) 1.000 (9-9) Washington, PJ vs Monmouth (12/9/17) 1.000 (8-8) Gilgeous-Alexander vs Harvard (12/2/17) 1.000 (7-7) Richards, Nick vs Fort Wayne (11/22/17) 1.000 (4-4) Knox, Kevin vs Harvard (12/2/17) 1.000 (4-4) Knox, Kevin vs Vermont (11/12/17) 1.000 (4-4) Killeya-Jones, Sacha vs Vermont (11/12/17) 1.000 (4-4) Green, Quade vs Utah Valley (11/10/17) 1.000 (3-3) Diallo, Hamidou vs UIC (11/26/17) Rebounds 15 Richards, Nick vs Fort Wayne (11/22/17) 13 Gabriel, Wenyen vs Utah Valley (11/10/17) Assists 9 Gilgeous-Alexander vs Monmouth (12/9/17)
1.000 (8-8) Gilgeous-Alexander vs Harvard (12/2/17) 1.000 (7-7) Richards, Nick vs Fort Wayne (11/22/17) 1.000 (4-4) Knox, Kevin vs Harvard (12/2/17) 1.000 (4-4) Knox, Kevin vs Vermont (11/12/17) 1.000 (4-4) Killeya-Jones, Sacha vs Vermont (11/12/17) 1.000 (4-4) Green, Quade vs Utah Valley (11/10/17) 1.000 (3-3) Diallo, Hamidou vs UIC (11/26/17) Rebounds 15 Richards, Nick vs Fort Wayne (11/22/17) Assists 9 Gilgeous-Alexander vs Monmouth (12/9/17)
1.000 (7-7) Richards, Nick vs Fort Wayne (11/22/17) 1.000 (4-4) Knox, Kevin vs Harvard (12/2/17) 1.000 (4-4) Knox, Kevin vs Vermont (11/12/17) 1.000 (4-4) Killeya-Jones, Sacha vs Vermont (11/12/17) 1.000 (4-4) Green, Quade vs Utah Valley (11/10/17) 1.000 (3-3) Diallo, Hamidou vs UIC (11/26/17) Rebounds 15 Richards, Nick vs Fort Wayne (11/22/17) Assists 9 Gilgeous-Alexander vs Monmouth (12/9/17)
1.000 (4-4) Knox, Kevin vs Harvard (12/2/17) 1.000 (4-4) Knox, Kevin vs Vermont (11/12/17) 1.000 (4-4) Killeya-Jones, Sacha vs Vermont (11/12/17) 1.000 (4-4) Green, Quade vs Utah Valley (11/10/17) 1.000 (3-3) Diallo, Hamidou vs UIC (11/26/17) Rebounds 15 Richards, Nick vs Fort Wayne (11/22/17) Assists 9 Gilgeous-Alexander vs Monmouth (12/9/17)
1.000 (4-4) Knox, Kevin vs Vermont (11/12/17) 1.000 (4-4) Killeya-Jones, Sacha vs Vermont (11/12/17) 1.000 (4-4) Green, Quade vs Utah Valley (11/10/17) 1.000 (3-3) Diallo, Hamidou vs UIC (11/26/17) Rebounds 15 Richards, Nick vs Fort Wayne (11/22/17) Gabriel, Wenyen vs Utah Valley (11/10/17) Gabriel, Wenyen vs Utah Valley (11/10/17) Assists 9 Gilgeous-Alexander vs Monmouth (12/9/17)
1.000 (4-4) Killeya-Jones, Sacha vs Vermont (11/12/17) 1.000 (4-4) Green, Quade vs Utah Valley (11/10/17) 1.000 (3-3) Diallo, Hamidou vs UIC (11/26/17) Rebounds 15 Richards, Nick vs Fort Wayne (11/22/17) Gabriel, Wenyen vs Utah Valley (11/10/17) Gabriel, Wenyen vs Utah Valley (11/10/17) Assists 9 Gilgeous-Alexander vs Monmouth (12/9/17)
1.000 (4-4) Green, Quade vs Utah Valley (11/10/17) 1.000 (3-3) Diallo, Hamidou vs UIC (11/26/17) Rebounds 15 Richards, Nick vs Fort Wayne (11/22/17) 13 Gabriel, Wenyen vs Utah Valley (11/10/17) Assists 9 Gilgeous-Alexander vs Monmouth (12/9/17)
1.000 (3-3) Diallo, Hamidou vs UIC (11/26/17) Rebounds 15 Richards, Nick vs Fort Wayne (11/22/17) 13 Gabriel, Wenyen vs Utah Valley (11/10/17) Assists 9 Gilgeous-Alexander vs Monmouth (12/9/17)
Rebounds 15 Richards, Nick vs Fort Wayne (11/22/17) 13 Gabriel, Wenyen vs Utah Valley (11/10/17) Assists 9 Gilgeous-Alexander vs Monmouth (12/9/17)
Gabriel, Wenyen vs Utah Valley (11/10/17) Assists 9 Gilgeous-Alexander vs Monmouth (12/9/17)
Assists 9 Gilgeous-Alexander vs Monmouth (12/9/17)
· · · · · · · · · · · · · · · · · · ·
6 Gilgeous-Alexander vs UIC (11/26/17)
6 Gilgeous-Alexander vs ETSU (11/17/17)
Steals 4 Gilgeous-Alexander vs Fort Wayne (11/22/17)
4 Gilgeous-Alexander vs Utah Valley (11/10/17)
4 Knox, Kevin vs Utah Valley (11/10/17)
Blocked Shots 4 Washington, PJ vs Monmouth (12/9/17)
4 Washington, PJ vs #4/3 Kansas (11/14/17)
Turnovers 7 Knox, Kevin vs Monmouth (12/9/17)
6 Washington, PJ vs ETSU (11/17/17)
6 Knox, Kevin vs ETSU (11/17/17)
6 Gilgeous-Alexander vs #4/3 Kansas (11/14/17)
Fouls 5 Washington, PJ vs Harvard (12/2/17)
5 Washington, PJ vs ETSU (11/17/17)
Minutes 37 Knox, Kevin vs #4/3 Kansas (11/14/17)
37 Knox, Kevin vs Utah Valley (11/10/17)
36 Knox, Kevin vs Harvard (12/2/17)
36 Gilgeous-Alexander vs Utah Valley (11/10/17)

35	Knox, Kevin vs Fort Wayne (11/22/17)
35	Knox, Kevin vs Troy (11/20/17)
35	Knox, Kevin vs Vermont (11/12/17)
35	Washington, PJ vs Vermont (11/12/17)



2017-18 Kentucky Men's Basketball Kentucky Opponent High/Low Analysis (as of Dec 09, 2017) All games



OPPONENT INDIVIDUAL GAME HIGHS

Points	25		Towns, Seth vs Harvard (12/2/17)
	19		HAMMOND, DEION vs Monmouth (12/9/17)
	19		Konchar, John vs Fort Wayne (11/22/17)
	18		SEABORN,MICAH vs Monmouth (12/9/17)
	18		Scott, Bryson vs Fort Wayne (11/22/17)
Field Goals Made	8		Towns, Seth vs Harvard (12/2/17)
	8		Bell-Haynes, Trae vs Vermont (11/12/17)
Field Goal Att.	18		Mykhailiuk, Svi vs #4/3 Kansas (11/14/17)
	16		HAMMOND, DEION vs Monmouth (12/9/17)
	16		Scott, Bryson vs Fort Wayne (11/22/17)
	16		Person, Wesley vs Troy (11/20/17)
FG Pct (min 5 made)	1.000	(5-5)	Azubuike, Udoka vs #4/3 Kansas (11/14/17)
	.875	(7-8)	Jurkin, Peter vs ETSU (11/17/17)
3-Point FG Made	6		Towns, Seth vs Harvard (12/2/17)
	5		Konchar, John vs Fort Wayne (11/22/17)
3-Point FG Att.	11		HAMMOND, DEION vs Monmouth (12/9/17)
	11		Harrell, Kason vs Fort Wayne (11/22/17)
3-Pt FG Pct (min 2 made)	.857	(6-7)	Towns, Seth vs Harvard (12/2/17)
	.667	(2-3)	Djuricic, Danilo vs Harvard (12/2/17)
Free Throws Made	6		Dixson, Dikembe vs UIC (11/26/17)
	5		Baker, Kevin vs Troy (11/20/17)
Free Throw Att.	10		Dixson, Dikembe vs UIC (11/26/17)
	8		Azubuike, Udoka vs #4/3 Kansas (11/14/17)
FT Pct (min 3 made)	1.000	(4-4)	SEABORN,MICAH vs Monmouth (12/9/17)
	1.000	(4-4)	Robinson, Clint vs UIC (11/26/17)
	1.000	(4-4)	Toolson, Jake vs Utah Valley (11/10/17)
	1.000	(3-3)	Person, Wesley vs Troy (11/20/17)
Rebounds	9		Armus, Mladen vs ETSU (11/17/17)
	9		Newman, Malik vs #4/3 Kansas (11/14/17)
Assists	7		Randolph, Brandon vs Utah Valley (11/10/17)
	6		Konchar, John vs Fort Wayne (11/22/17)
	6		Bradford, Desonta vs ETSU (11/17/17)
Steals	3		SALNAVE,RAY vs Monmouth (12/9/17)
	3		TILGHMAN,AUSTIN vs Monmouth (12/9/17)
	3		Konchar, John vs Fort Wayne (11/22/17)
	3		Long, Jermaine vs ETSU (11/17/17)
	3		Vick, Lagerald vs #4/3 Kansas (11/14/17)
	3		Newman, Malik vs #4/3 Kansas (11/14/17)
Blocked Shots	5		Manyang, Akolda vs Utah Valley (11/10/17)
	3		Odiase, Tai vs UIC (11/26/17)
	3		Hicks, Alex vs Troy (11/20/17)
Turnovers	5		Blount, Jordan vs UIC (11/26/17)
	5		Bradford, Desonta vs ETSU (11/17/17)
	5		Graham, Devonte' vs #4/3 Kansas (11/14/17)
Fouls	5		Ottey, Marcus vs UIC (11/26/17)
	5		Blount, Jordan vs UIC (11/26/17)



2017-18 Kentucky Men's Basketball Kentucky Team Game-by-Game Comparison (as of Dec 09, 2017) All games



Opponent	1st	2nd	Score	Mar	Total FG	FG Pct	3-Pointers	3FG Pct	Free Throws	FT Pct	Rebou	unds	Assist	T/Over	Block	Steal	Fouls
UTAH VALLEY	25/34	48/29	73-63	+10	26-66/23-56	.394/.411	5-15/5-18	.333/.278	16-23/12-18	.696/.667	38/39	(1)	17/12	14/20	8/8	11/8	18/20
VERMONT	36/24	37/45	73-69	+4	26-56/26-58	.464/.448	3-9/10-29	.333/.345	18-23/7-13	.783/.538	36/27	+9	15/14	10/7	4/1	3/1	17/18
#4/3 Kansas	33/34	28/31	61-65	(4)	23-55/24-68	.418/.353	3-13/8-28	.231/.286	12-18/9-16	.667/.563	39/39	-	14/17	18/11	10/2	7/12	20/15
ETSU	36/30	42/31	78-61	+17	33-58/22-68	.569/.324	9-16/8-31	.563/.258	3-15/9-14	.200/.643	40/37	+3	17/14	22/16	8/2	6/8	20/19
TROY	41/25	29/37	70-62	+8	26-59/23-64	.441/.359	3-9/4-27	.333/.148	15-23/12-16	.652/.750	53/30	+23	13/9	16/6	2/5	3/5	16/20
FORT WAYNE	45/37	41/30	86-67	+19	33-55/24-60	.600/.400	5-11/12-37	.455/.324	15-24/7-14	.625/.500	44/21	+23	17/13	16/10	3/0	6/8	18/20
UIC	52/35	55/38	107-73	+34	42-63/26-64	.667/.406	4-12/5-18	.333/.278	19-28/16-24	.679/.667	37/33	+4	22/7	15/21	7/6	6/7	19/22
HARVARD	42/37	37/33	79-70	+9	26-56/23-62	.464/.371	2-14/12-28	.143/.429	25-30/12-17	.833/.706	37/36	+1	13/13	10/15	9/3	9/4	15/21
Monmouth	54/31	39/45	93-76	+17	31-58/26-70	.534/.371	7-19/10-29	.368/.345	24-32/14-18	.750/.778	44/34	+10	20/20	19/15	8/2	7/10	18/21

Note: Game totals are displayed in the format TEAM/OPPONENT for each category