2017-18 SCHEDULE

KENTHER

Nover	nber 2017			
10	SACRAMENTO STAT	E (N1)	SECN+	W, 101-70
12	GARDNER-WEBB (N	11)	SECN+	W, 72-34
16	at Montana			W, 71-54
19	at Washington State	e Pac-	12.com	W, 73-68
22	MOREHEAD STATE ((N1)	SECN+	W, 86-53
26	MARSHALL		SECN+	W, 69-39
30	at #9/9 Baylor^ For	oxColleg	eSports	L, 63-90
		-		
Decen	nber 2017			
03	TENNESSEE TECH		SECN+	W, 82-54
05	EVANSVILLE		SECN+	W, 100-62
08	at Florida Gulf Coas	t		7 p.m.
10	at Miami (Fla.)			1 p.m.
17	LOUISVILLE	SEC NET	WORK	3 P.M.
21	CALIFORNIA	SEC NET	WORK	NOON
28	at Middle Tennesse	е		7:30 p.m.
31	TENNESSEE*!	SEC NET	WORK	NOON
Janua	ry 2018			
04	at Texas A&M*	SEC N	letwork	7 p.m.
07	GEORGIA*		SECN+	2 P.M.
11	at Florida*		SECN+	7 p.m.
15	at Vanderbilt*	SEC N	letwork	7 p.m.
21	SOUTH CAROLINA	*!	ESPNU	NOON
25	ALABAMA*		SECN+	7 P.M.
29	at Arkansas*	SEC N	letwork	7 p.m.
Februa	ary 2018			
01	AUBURN*		SECN+	7 P.M.
04	LSU*!	SEC NET	WORK	NOON
08	at Missouri*	SEC N	letwork	9 p.m.
11	at Mississippi State*	k	ESPNU	2 p.m.
15	ARKANSAS*		SECN+	7 P.M.
18	at South Carolina*	SEC N	letwork	3 p.m.
22	at Ole Miss*	SEC N	letwork	8:30 p.m.
25	MISSISSIPPI STATE	*ESPNU	J/ESPN2	12/4 P.M.
March	2018			
28-4	SEC Tournament (N2	2)		TBA
16-19	NCAA First & Second	d Round	s (N3)	TBA
23-26	NCAA Regionals (N4	L)		TBA

April 2018

30-1 NCAA Final Four (N5)

All Times Eastern (ET); * denotes SEC game; ^ denotes Big 12/ SEC Challenge; ! denotes game played at Rupp Arena; N1 – Matthew Mitchell Classic (multi-team event) – Morehead, Ky. (Johnson Arena); Lexington, Ky. (Memorial Coliseum); N2 – SEC Tournament – Nashville, Tenn. (Bridgestone Arena); N3 – NCAA First & Second Rounds – TBD; N4 – NCAA Regionals – Albany, N.Y. (Times Union Center), Kansas City, Mo. (Sprint Center), Lexington, Ky. (Rupp Arena), Spokane, Wash. (Veterans Memorial Arena); N5 – NCAA Final Four – Columbus, Ohio (Nationwide Arena)

TBA

#BelieveInBlue

TELEVISION	- ESPN3.com
Play-by-Play	David Moulton
Color Analyst	J. Webb Horton

RADIO - UK Sports Network Play-by-Play Darren Headrick

ONLINE - ESPN3.com

LIVE GAME STATS ON YOUR LAPTOP! kentucky.statbroadcast.com (home games only) Passcode: ukwbb

TICKETS

Tickets are available on ukathletics.com/tickets



No. 20/23 Kentucky Wildcats at Florida Gulf Coast Eagles Friday, Dec. 8, 2017 · 7 p.m. ET · ESPN3.com

Fort Myers, Fla. - Alico Arena (4,633)

UK Media Relations • (859) 257-3838 • www.ukathletics.com Kentucky WBB Contacts: **Evan Crane** (wesley.crane@uky.edu) and **Karlie Kinneer** (karlie.kinneer@uky.edu)

JAME CENTER

KENTUCKY Record: 8-1 (0-0 SEC) H: 6-0 | A: 2-1 | N: 0-0 Ranking: 20/23 RPI: 53

YTUCKY SENTUCKY

Last Game: W, 100-62 vs. Evansville on Dec. 5, 2017

Coach: Matthew Mitchell (Mississippi St, 1995) Overall: 279-130 (.682) (13th season) at UK: 249-101 (.711) (11th season)



FGCU Record: 8-2 (0-0 ASUN) H: 2-0 | A: 4-0 | N: 2-2 Ranking: nr/nr RPI: 32

Last Game: W, 76-66 vs. Southeastern on Dec. 5, 2017

1

Coach: Karl Smesko (Kent State, 1993) Overall: 473-111 (.809) (19th season) at FGCU: 412-84 (.830) (16th season)

QUICK NOTES

- Kentucky is in its 44th season of varsity women's basketball with a 791-516 (.605) all-time record.
- The Wildcats have had great success in Memorial Coliseum, sitting at 436-152 (.741) overall in the historic building, including a 146-23 (.863) mark under head coach Matthew Mitchell.
- Maci Morris has hit a team-best 27 3-pointers this season, which ranks her high nationally. Morris' 27 total 3s hit ranks her 17th in the nation and first in the SEC, while her 57.4 percent from long range this season ranks her fourth best nationally and first in the league.
- Morris is making her way up the all-time 3-point field goals made list at Kentucky. The native of
 Pineville, Ky., has hit 129 career 3s which ranks her seventh all-time in UK history. Morris needs
 33 more to tie Jenny Pfeiffer (2003-07) for sixth all-time. Morris recently hit nine straight 3
 attempts, going 3-for-3 in the second half vs. Baylor, 2-for-2 vs. TTU and 4-for-her-first-4 vs. UE.
- Taylor Murray ranks fourth in the SEC in assist-turnover ratio and fifth in the league in total assists with 37. Murray is an impressive 30-of-33 from the free-throw line this season, which ranks her 19th in the nation and first in the league at 90.9 percent.
- UK ranks 11th nationally as a team and first in the SEC with a 1.52 assist-turnover ratio. The Wildcats are also 16th in the nation and first in the SEC in 3-point field goal percentage at 40.9 percent and eighth in the nation and second in the SEC in fewest turnovers per game at 11.8.
- Kentucky is hitting 7.8 3s per game this season. If that hot shooting continues, the Wildcats will come close to breaking the school record for 3s in a season. The 2012-13 team hit a program-record 240 3s.

PROBABLE STARTERS



Has five or more rebounds in every game this season, including 7+ in six games.

EIGHT STRAIGHT NCAA TOURNAMENTS FIVE SWEET 16 & THREE ELITE EIGHT APPEARANCES IN LAST EIGHT SEASONS

TELEVISION CHART



PRONUNCIATION GUIDE

Ogechi Anyagaligbo (oh-GECH-ee on-ya-gull-LEE-bo) **2 LaShae Halsel** (luh-SHAY HALL-sull) Jaida Roper (JAY-duh) Tatyana Wyatt (TOT-e-on-uh) Amanda Paschal (PAS-kel)

2017-18 KENTUCKY WBB ROSTER

	NOMERICAE					
No.	Name	Pos.	Cl.	Ht.	Hometown/High School/Previous College	
0	LaShae Halsel	F	Jr.	6-0	Bowling Green, Ky./Warren Central HS	
2	Paige Poffenberger	G	So.	5-8	Morgantown, W.Va./Morgantown HS	
3	KeKe McKinney	F	Fr.	6-1	Knoxville, Tenn./Fulton HS	
4	Maci Morris	G	Jr.	6-0	Pineville, Ky./Bell County HS	
12	Amanda Paschal	G	Jr.	5-7	Brooklyn, N.Y./Chipley HS/Gulf Coast State	
14	Tatyana Wyatt	F	Fr.	6-2	Columbus, Ga./Columbus HS	
15	Jessica Hardin	G	R-Sr.	5-8	Monticello, Ky./Wayne County HS/Bellarmine	
20	Dorie Harrison	С	Fr.	6-3	Nashville, Tenn./Hillsboro HS	
21	Ogechi Anyagaligbo	F	Jr.	6-1	Miami, Fla./Miami Country Day/Stony Brook	
22	Makenzie Cann	G	Sr.	6-1	Lawrenceburg, Ky./Anderson County HS/Cincinnati	
23	Kameron Roach	G	Fr.	5-6	Hopkins, S.C./Lower Richland HS	
24	Taylor Murray	G	Jr.	5-6	Odenton, Md./Annapolis Area Christian	
32	Jaida Roper	G	So.	5-6	Memphis, Tenn./Houston HS	
45	Alyssa Rice	С	Sr.	6-3	Reynoldsburg, Ohio/Reynoldsburg HS	

	ALPHABETICAL						
No.	Name	Pos.	Cl.	Ht.	Hometown/High School/Previous College		
21	Ogechi Anyagaligbo	F	Jr.	6-1	Miami, Fla./Miami Country Day/Stony Brook		
22	Makenzie Cann	G	Sr.	6-1	Lawrenceburg, Ky./Anderson County HS/Cincinnati		
0	LaShae Halsel	F	Jr.	6-0	Bowling Green, Ky./Warren Central HS		
15	Jessica Hardin	G	R-Sr.	5-8	Monticello, Ky./Wayne County HS/Bellarmine		
20	Dorie Harrison	С	Fr.	6-3	Nashville, Tenn./Hillsboro HS		
3	KeKe McKinney	F	Fr.	6-1	Knoxville, Tenn./Fulton HS		
4	Maci Morris	G	Jr.	6-0	Pineville, Ky./Bell County HS		
24	Taylor Murray	G	Jr.	5-6	Odenton, Md./Annapolis Area Christian		
12	Amanda Paschal	G	Jr.	5-7	Brooklyn, N.Y./Chipley HS/Gulf Coast State		
2	Paige Poffenberger	G	So.	5-8	Morgantown, W.Va./Morgantown HS		
45	Alyssa Rice	С	Sr.	6-3	Reynoldsburg, Ohio/Reynoldsburg HS		
23	Kameron Roach	G	Fr.	5-6	Hopkins, S.C./Lower Richland HS		
32	Jaida Roper	G	So.	5-6	Memphis, Tenn./Houston HS		
14	Tatyana Wyatt	F	Fr.	6-2	Columbus, Ga./Columbus HS		

Coaching Staff

Head Coach: Matthew Mitchell (Mississippi State, 1995) – 12th season, 10th at Kentucky Associate Head Coach: Kyra Elzy (Tennessee, 1999, 2001) – 2nd season, sixth at Kentucky Assistant Coach: Niya Butts (Tennessee, 2000; Tenn. Tech, 2002) – 2nd season, seventh at Kentucky Assistant Coach: Lin Dunn (UT Martin, 1969) – 2nd season

Support Staff

Assistant Athletics Director/Women's Basketball: Amy Tilley (Kentucky, 2007) Director of Player Development: Amber Smith (Kentucky, 2011) Exec. Associate AD/Women's Basketball Admin.: Rachel Baker (Berea, 1999; Ohio State, 2001) Staff Support Associates: Beth Price (Kentucky, 2006), TBD Coaching Video Coordinator: Daniel Boice (Arizona, 2014, 2016) Creative Director: Kim Troxall (SCAD, 1994) Senior Athletic Trainer: Courtney Jones (Purdue, 2001) Nutrition Coach: Monica Fowler (Kentucky, 2010) Team Physician: Dr. Robert Hosey (Virginia Tech, 1989) Strength & Conditioning Coach: John Spurlock (Hanover College, 2005) Academic Counselor: Tiffany Hayden (Kentucky, 2010) Media Relations Director: Evan Crane (Kentucky, 2010) Media Relations Assistant: Karlie Kinneer (Iowa State, 2015) Equipment Manager: Kortez Wilson (Kentucky, 2014, 2016)

NATIONAL POLLS

NATIONA		LS			
The Associate	d Press Top	25			
		800			
Texas	7-0	749			
Notre Dame	7-1	717			
Louisville	8-0	710			
South Carolina	8-1	660			
Mississippi State	8-0	632			
UCLA	7-1	622			
Baylor	7-1	606			
Oregon	7-1	506			
West Virginia	7-0	482			
Tennessee	8-0	461			
Ohio State	8-2	447			
Florida State	8-0	418			
Duke	6-2	390			
Maryland		353			
		284			
		247			
		220			
		198			
		170			
		168			
		131			
		96			
		93 90			
er UK opps receivi	ng votes: n/	a			
USA Today/C	oochoc Top	25			
		800			
. ,		721			
		711			
		703			
		697			
		658			
		604			
		580			
		506			
		487			
		466			
	8-2	439			
Tennessee	8-0	427			
Duke	6-2	342			
Maryland	7-2	342			
South Florida	7-1	323			
Missouri	7-1	268			
Stanford	5-4	265			
Oregon State	5-2	224			
Villanova	7-0	148			
Michigan	6-2	128			
Texas A&M	6-2	125			
Kentucky	7-1	112			
Syracuse	8-0	90			
	6-1	78			
	ng votes: Ca	alifornia 18,			
E AP	COACH	ES			
	The Associate Connecticut (32) Texas Notre Dame Louisville South Carolina Mississippi State UCLA Baylor Oregon West Virginia Tennessee Ohio State Florida State Duke Maryland South Florida Missouri Stanford Oregon State Kentucky Texas A&M Villanova Green Bay Michigan California er UK opps receivi USA Today/C Connecticut (32) Notre Dame Mississipi State Texas Louisville South Carolina UCLA Baylor Oregon Florida State West Virginia Ohio State Tennessee Duke Maryland South Florida Missouri Stanford Oregon State Villanova Michigan Texas A&M Kentucky Syracuse Green Bay er UK opps receivi Wast Virginia Ohio State Tennessee Duke Maryland South Florida Missouri Stanford Oregon State Villanova Michigan Texas A&M Kentucky Syracuse Green Bay er UK opps receivi Miss 4	Texas7-0Notre Dame7-1Louisville8-0South Carolina8-1Mississippi State8-0UCLA7-1Baylor7-1Oregon7-1West Virginia7-0Tennessee8-0Ohio State8-2Florida State8-0Duke6-2Maryland7-2South Florida7-1Stanford5-4Oregon State5-2Kentucky7-1Texas A&M6-2Villanova7-0Green Bay6-1Michigan5-2California5-2California5-2California5-2California5-2California5-2California5-2California5-2California5-2California5-2California5-2California5-2California5-2California5-1UCA7-1Mississippi State8-0South Carolina8-1UCLA7-1Baylor7-1Florida State8-0Duke6-2Maryland7-2South Florida7-1Stanford5-4Oregon State5-2Villanova7-0Michigan6-2Texas A&M6-2Tennessee8-0Duke6-2Maryland7-2			

DATE	AP	COACHES
Preseason	RV	RV
Nov. 13/14	25	(no poll)
Nov. 20/21	22	RV
Nov. 27/28	20	22
Dec. 4/5	20	23

BY THE BIG BLUE NUMBERS

3,225 Season-high attendance vs. Arizona State, 8th highest in school histo	ry
,213	lly
91	ry
79Career wins for Matthew Mitche	ell
49 Wins at UK for Matthew Mitche	ell
7 Number of ranked teams UK had defeated under Matthew Mitche	ell
2 UK has participated in postseason pla	ay
Consecutive NCAA Tournament appearance	es
Number of UK players selected in 2017 WNBA Dra	aft

QUICK NOTES CONTINUED...

- Kentucky started the season with a 6-0 record for the first time since the 2015-16 season when UK began the year 11-0. This was the fifth time UK started a season 6-0 under Mitchell and the ninth such start in program history.
- UK is in a stretch of five games in 11 days, including 3 games vs teams ranked or receiving votes. The
 stretch started at top-10 ranked Baylor before home games vs. Tennessee Tech and Evansville. UK ends
 the stretch with a two-game road swing at Florida Gulf Coast and Miami (Fla,) both of which were receiving votes in the USA Today/Coaches Top 25 last week.
- Matthew Mitchell became the all-time winningest head coach in Kentucky women's basketball history in March of 2013 with his 139th win at UK. He is one win away from his 250th at Kentucky. Including the storied history of the UK men's basketball program, he would become the fifth Kentucky Basketball head coach to win 250 games with the Wildcats joining Adolph Rupp, Joe B Hall, Tubby Smith and John Calipari.
- Kentucky's offense has been very efficient in its first nine games. UK is hitting 45.9 percent from the field and 40.9 percent from long range. The Wildcats are averaging 79.7 points per game and have a 1.5 assist-turnover ratio.
- UK has scored 80 or more points four time this season, including 100+ twice. The Wildcats have scored 100+ points 18 times under Matthew Mitchell with a 18-0 record in those games. This is the first time since 2013-14 that UK has scored 100+ points in at least two of its first nine games.
- All 13 eligible Wildcats this season have not only played but scored this season. That is the most players to score in a game for a UK team since 2012-13.
- Kentucky has played 11 or more players in every game but two this season, including 12 or more in five games. The Wildcats have had a balance scoring attack as six of its first nine games have seen 10 or more players score a point.
- The Wildcats showed their potential for an explosive offense in the season opener vs. Sacramento State by scoring a program-record 31 first-quarter points before breaking that record with 35 first-quarter points against Evansville. The 35 points scored is the most in any quarter for UK since the new four-quarter program was created in 2015-16.
- Conversely, against Gardner-Webb the Wildcats showed they can play some elite defense, limiting the Bulldogs to just 34 points in the game, including four points in both the second quarter and fourth quarter. GWU hit only one field goal in the fourth quarter.
- Kentucky went on two separate 19-0 runs against Gardner-Webb and have been on nine runs of 10-0 or more this season while only allowing opponents to go on three such runs. UK started the Evansville game with a 19-0 run.
- The Wildcats had an impressive two-game road trip out west posting wins over Montana and Washington State, who was receiving votes in the preseason AP Top 25. The Wildcats used a come-frombehind effort in both games, sitting tied with Montana at halftime before outscoring the Lady Griz 44-27 in the second half to earn the win. UK had its slowest start of the season at Washington State, falling behind by 11 points in the second quarter after starting ice cold from the field. It was a different story late in the second quarter and the rest of the game, as UK erased a 11-point deficit to have a 10 point lead late in the third period thanks to hitting seven combined 3s in the second and third periods combined. UK's defense came through late at Washington State as the Wildcats had two steals late in the game that helped build up a 73-68 win.
- Junior forward Ogechi Anyagaligbo will miss the 2017-18 season due to sustaining a torn ACL in Kentucky's exhibition game vs. Southern Indiana.
- Kentucky has won 71 consecutive regular-season non-conference games in Memorial Coliseum, dating back to Dec. 19, 2008 vs. Alabama A&M. The Wildcats are 6-0 in non-conference games inside Memorial Coliseum this season.
- For the eighth straight year, UK began its season ranked or receiving votes inside in the USA Today/ Coaches' and AP Preseason Top 25, receiving votes in both listings. The Wildcats have already moved up to No. 20 in the AP Top 25 and No. 23 in the USA Today/Coaches Top 25.
- Kentucky is 0-1 this season against ranked opponents. UK is scheduled to play 10 more games against teams either ranked or receiving votes in the national rankings.
- In 44 years of varsity women's basketball, Kentucky has 88 wins over ranked opponents, including 47 of those wins coming under Mitchell.
- UK is scheduled to play three regular season games inside Rupp Arena this year for the first time since the 2007-08 season when UK played five games inside the historic building.

2017-18 SEC STANDINGS

Team	SEC	Pct.	All	Pct.
Tennessee	0-0	.000	9-0	1.000
Mississippi State	0-0	.000	8-0	1.000
South Carolina	0-0	.000	9-1	.900
KENTUCKY	0-0	.000	8-1	.888
Georgia	0-0	.000	7-1	.875
Missouri	0-0	.000	7-1	.875
Ole Miss	0-0	.000	7-1	.875
Texas A&M	0-0	.000	7-2	.777
Arkansas	0-0	.000	5-3	.625
Auburn	0-0	.000	5-3	.625
Alabama	0-0	.000	4-3	.571
LSU	0-0	.000	4-3	.571
Florida	0-0	.000	5-4	.555
Vanderbilt	0-0	.000	3-6	.333

- Regular season co-champions

^ - Tournament champions

QUICK FACTS

Location: Lexington, Ky. Founded: 1865 Enrollment: 30,000 Nickname: Wildcats Colors: Blue (PMS 286) and White Conference: Southeastern (Eastern Division) Arena: Memorial Coliseum (8,000) President: Dr. Eli Capilouto Athletics Director: Mitch Barnhart Faculty Representative: Dr. Joseph L Fink III

COACHING STAFF

Head Coach: Matthew Mitchell Assistant Coaches: Kyra Elzy, Niya Butts, Lin Dunn

MEDIA RELATIONS

Asst. Media Relations Dir./WBB Contact Evan Crane 270-559-8120 · cell wesley.crane@uky.edu Twitter: @EvanCraneKy Media Relations Assistant (No. 2 WBB Contact) Karlie Kinneer 515-460-1285 · cell karlie.kinneer@uky.edu Twitter: @KarlieKinneer

WHO'S UP NEXT?



at Miami (Fla.) Sunday, Dec. 10 1 p.m. ET Watsco Center (8,000) ACCN Extra

UK WBB ON SOCIAL MEDIA

Kentucky women's basketball is one of the most popular programs on Twitter. UK's account ranks third nationally, while head coach Matthew Mitchell has the fourth-most followers among Division I women's basketball coaches.

@KentuckyWBB - 4th Nationally with 37,384 followers @UKCoachMitchell - 3rd Nationally with 33,495 followers

KENTUCKY'S RECORD WHEN...

SEC 0-0

0-0

0-0

0-0

0-0

0-0

0-0

0-0

0-0

0-0

0-0 0-0

0-0

0-0

0-0

0-0

0-0

0-0

0-0

0-0

0-0

0-0

0-0

0-0

0-0

0-0

0-0

0-0

0-0

0-0

0-0

0-0

0-0

0-0 0-0

0-0

0-0

0-0

0-0 0-0

0-0

0-0

0-0

0-0

0-0

0-0

0-0 0-0

0-0

0-0

0-0

0-0

0-0

0-0

0-0

0-0

0-0

0-0

0-0 0-0

0-0

0-0

0-0 0-0

0-0

0-0

0-0

0-0

0-0

0-0 0-0 0-0

0-0

0-0

0-0

0-0

0-0

0-0

0-0

0-0

0-0

0-0

0-0

0-0

0-0

0-0

0-0

	ALL
Leading or tied at halftime	7-0
Trailing at halftime	1-1
Shoot 50 percent or higher Shoot 60 percent or higher	3-0 0-0
Shoot less than 50 percent	5-1
Shoot higher percentage than opp.	8-0
Shoot lower percentage than opp	0-1
Opp. shoot worse than 50 percent Opp. shoot 50 percent or higher	8-0 0-1
Opp. shoot 60 percent of higher	0-0
Score less than 60 points	0-0
Score 60 or more points	8-1
Score 70 or more points Score 80 or more points	7-0 4-0
Score 90 or more points	2-0
Score 100 or more points	2-0
Opp. score 30 or less points	0-0 2-0
Opp. score 40 or less points Opp. score 50 or less points	2-0
Opp. score 60 or less points	5-0
Opp. score 70 or less points	8-0
Opp. score 80 or less points	8-0 3-1
Opp. score 60 or more points Opp. score 70 or more points	1-1
Opp. score 80 or more points	0-1
Opp. score 90 or more points	0-0
Outrebound or same as opponent Outrebounded by opponent	8-0 0-1
Commit fewer turnovers than opp.	6-0
Commit same turnovers as opp.	0-0
Commit more turnovers than opp.	2-1
Commit single digit turnovers Force 20 or more turnovers	2-0 1-0
Force 25 or more turnovers	0-0
Force 30 or more turnovers	0-0
Force 40 or more turnovers	0-0
Make 6 or more 3-pointers Make 5 or fewer 3-pointers	7-1 1-0
Opp. make 6 or more 3-pointers	1-0
Opp. make 5 or fewer 3-pointers	7-0
Game decided by 10 pts or less: Game decided by 1-5 pts:	1-0
Game decided by 1-5 pts: Game decided by 6-10 pts:	0-0 0-0
Game decided by 11-15 pts:	0-0
Game decided by 16+ pts:	7-1
Overtime games: Televised games:	0-0 7-1
SEC Network+	6-0
Fox College Sports Central	0-1
ESPN ESPN2	0-0 0-0
SEC Network	0-0
Pac-12 Network	1-0
Games vs. AP ranked opponents:	0-1
Games vs. AP Top 10 Games following a loss:	0-1 1-0
Games following a win:	6-1
More points in the paint than opp.:	6-0
Fewer points in the paint than opp.: Same points in the paint than opp.:	1-1 1-0
More points off turnovers:	8-0
Fewer points off turnovers:	0-1
Same points off turnovers:	0-0
More bench points than opp.: Fewer bench points than opp.:	6-0 2-1
Same bench points as opp.:	0-0
More 2nd-chance points than opp.:	6-1
Fewer 2nd-chance points than opp.:	2-0 0-0
Same 2nd-chance points as opp.: One UK player scores 10+:	0-0
Two UK players score 10+:	1-0
Three UK players score 10+	3-0
Four UK players score 10+: Five UK players score 10+:	2-1 2-0
Six UK players score 10+:	0-0
Seven UK players score 10+:	0-0
Eight UK players score 10+:	0-0
On Monday: On Tuesday:	0-0 1-0
On Wednesday:	1-0
On Thursday:	1-1
On Friday: On Saturday:	1-0 0-0
On Sunday:	4-0
In November:	6-1
In December:	2-0
In January: In February:	0-0 0-0
In March:	0-0
In April:	0-0
L	

SERIES HISTORY VS. FLORIDA GULF COAST

 This will be the first all-time meeting between Kentucky and Florida Gulf Coast in women's basketball. The Kentucky women's basketball media guide lists a victory over Florida Gulf Coast during the 1975-76 season, however records show that game was actually against Gulf Coast. Florida Gulf Coast did not become an established university until the early 1990s.

SERIES HISTORY VS. CURRENT ALIGNMENT OF THE A-SUN

- Kentucky holds a 6-0 all-time record against teams from the current alignment of the Atlantic Sun Conference. Florida Gulf Coast is the only team UK is scheduled to play this season from the A-Sun.
- UK's record against teams from the A-Sun: 2-0 vs. Lipscomb, 2-0 vs. USC Upstate and 2-0 vs. Stetson.
- The last meeting between UK and a A-Sun team was on Nov. 21, 2013 when the Wildcats defeated Lipscomb, 116-49, inside Memorial Coliseum.

SCOUTING FLORIDA GULF COAST

- Florida Gulf Coast, which was ranked sixth nationally in the espnW mid-major rankings at the start of the season, enters Friday's game with a 8-2 record, including a 2-0 mark at home. The Eagles started their season with a 85-61 win over Illinois at home before hitting the road to post wins at FIU, vs. Kent State in a neutral-site game, at Akron and at Siena. FGCU's biggest win of the year came against then-No. 21 DePaul in the Play4Kay Shootout in Las Vegas, defeating the Blue Demons 89-84 in overtime. The Eagles dropped their next two games in the event to top-10 ranked Ohio State, 104-62, and Belmont, 75-65. FGCU has won each of its last two game, taking down Abilene Christian 94-55 on the road before a home win against Southeastern on Dec. 5, 76-66.
- As a team, FGCU is shooting 43.3 percent from the field and 37.4 percent from long range, averaging 12.7 made 3s per game. The Eagles are scoring 78.4 points per game, limiting opponents to just 67.2 points per game. Teams are outrebounding FGCU by 1.5 rebounds per game.
- Senior forward Rosemarie Julien leads the Eagles this season by averaging 14.3 points per game adding 4.3 rebounds per game. Sophomore forward Nasrin Ulel is averaging 12.3 points per game and is hitting 52.9 percent from long range with 27 made 3s. Senior guard Taylor Gradinjan is averaging 11.6 points per game and has hit a team-best 32 3-pointers. Senior guard China Dow is the only other player averaging double figures at 10.8 while leading the team in rebounds at 6.1 per game.

2017-18 GAME NOTES

OFFENSE CONTINUES STRONG START

The Kentucky offense has had a strong start to the season scoring 70+ points in every game but two, including 80 or more points four times. Kentucky's best offensive showings have come against Sacramento State and Evansville. The Wildcats scored a season-best 101 points against Sacramento State, including a then-program record 31 first-quarter points. That record was broken against Evansville as UK scored 35 first-quarter points. The 35 points vs. UE is the most points scored in a quarter for UK since going to the four-quarter format in 2015-16.

The Wildcats' have scored 100 or more points twice this season in just nine games, marking the first time UK has done that to start a season since 2013-14. This is only the second time under Matthew Mitchell that UK has scored 100+ twice in its first nine games. Kentucky has scored 100+ under Mitchell 18 times and sit 18-0 in those games.

Kentucky has hit 41.3% from the field or better in every game but one this season, including 50 percent from the field against Sacrament State, 56.4 percent from the field against Morehead State and a season-best 57.1 percent from the field against Evansville. For the season, UK is hitting 45.9 from the field, which ranks 30th nationally and fifth in the SEC.

UK had an offensive setback against top-10 ranked Baylor, hitting a season-low 32.2% from the field. The Wildcats were impressive from long range in the game, hitting a season-best 11 3s.

MITCHELL'S DEFENSIVE FUNDAMENTALS PAYING OFF

You don't have to spend too much time around Matthew Mitchell to understand his importance on defensive fundamentals. So far this season, the Wildcats have showed they aren't where they need to be but are improving every day. UK's best defensive performance came against Gardner-Webb, limiting the Running' Bulldogs to just 34 points on 14-of-55 shooting in a 72-34 win inside Memorial Coliseum. UK was also strong defensively against Marshall, limiting the Herd to just 29.8% from the field on 14-of-47 shooting. Marshall did not make a field goal in the fourth quarter. UK limited Tennessee Tech to just 33.3 percent from the field and posted a season-best 9 blocks.

HOME SWEET HOME

Kentucky is playing its best basketball this season inside Memorial Coliseum. The Wildcats are 6-0 at home this year and have some impressive offensive and defensive numbers. In its six home games, UK is averaging 85.0 points per game, hitting 49.1 percent from the field, 42.3 percent from 3, outrebounding teams by 15.2 rebounds per game, have a 1.9 assist-turnover ratio and +6.0 turnover margin. Defensively, UK is limiting opponents to just 52.0 points per game, 32.8 percent from the field and 25.3 percent from 3.

GUARDS TAKING CARE OF THE BALL

UK's guard have showed great ball control this season as Taylor Murray and Jaida Roper have combined to play 473 minutes over nine games and only committed 25 turnovers. Murray has played 262 minutes and has 12 turnovers, while Roper has played 211 minutes and has 13 turnovers. Murray has an assist-turnover ratio of 3.08, which ranks 26th nationally and fourth in the SEC. Roper's 2.38 assist-turnover ratio at 1.52. Murray has four games this season without a turnover, while one or less in five games.

ITS RAINING 3S

Kentucky returned 76.9% of its 3-point production from last season and a large part of that is due to junior guard Maci Morris and senior guard Makenzie Cann. And their strong shooting and the continued development of other players on the team has UK on pace for a monster season from long range.

Morris is 27-for-47 from 3 this season, which ranks 17th nationally and first in the SEC in total 3s hit and fourth in the nation and first in the SEC in 3-point percentage. Cann is 19-for-42 for 45.2 percent, ranking her seventh in the SEC in made 3s and fifth in 3-point percentage. In all, eight Wildcats have hit a 3 this season. Murray is 8-for-21 for 46.7 percent, while Roper is 6-for-18 for 33.3 percent.

The Wildcats are on pace to get close to breaking the school record for 3s hit in a season. Currently, UK has 70 made 3s through eight games, averaging 7.8 3s per game. If that per game average continued through UK's 30 game regular-season schedule the Wildcats would hit 234 3-pointers. The school record for 3s made in a season is 240 by the 2012-13 team. UK has hit eight or more 3s in five games, including a season-best 11 against Baylor.

Kentucky's 169 3-pointers made last season ranked sixth most in a season in UK history. The top six 3s hit in a season have all occurred under Matthew Mitchell.

CATS GOT BETTER IN LOSS AT NO. 9 BAYLOR

Although the Kentucky women's basketball team didn't get the result it wanted in a 63-90 loss at No. 9 Baylor, Coach Mitchell and Maci Morris both talked postgame about how the team got better and will improve even from the loss.

"Congrats to Baylor. They are a tremendous team," Mitchell said. "This was a very difficult game for us. Everything didn't show up in the game tonight, but it will eventually. What we have to do is go back and look at what are the areas that we can control and correct those. We didn't keep our poise like I know we will at the end of the season, but our players prepared to win. They worked hard and had a great attitude. We lost down here a few years back worse than this and ended up going to the Elite Eight. My spirits are high on this team because they come to work every day. We are going to be a really good basketball team. I believe in our players. I believe in their character."

The loss Mitchell is speaking about was a 85-51 setback to Baylor in November 2012. That 2012-13 Kentucky team ended up making it to the NCAA Tournament Elite Eight after earning a No. 2 seed and finished with 30 wins.

"I told the team as soon as we got into the locker room that we got better today, even though we lost," Morris said. "I saw a lot of good things, especially how we battled in the fourth quarter."

COMEBACK CATS STRIKE IN PULLMAN

Kentucky erased a 11-point deficit in the second quarter to earn a hard-fought, come-from-behind victory at Washington State on Nov. 19. UK trailed by 11 with 3:26 left in the second quarter before Makenzie Cann hit three 3s in UK's next four possessions to help cut the lead to 35-34 at halftime. In the second half, junior Maci Morris answered the call scoring 17 points to power the Wildcats to the win. Cann ended the game with her first career double-double with 15 points and 10 rebounds, while Taylor Murray had 13 points, eight assists and seven rebounds. The 11-point comeback tied the 12th largest come-from-behind victory in the Mitchell era at UK.

UK's defense came up big late in the game. After a jumper by Amanda Paschal with just over two minutes to go, Alyssa Rice got a big-time block and was fouled on the ensuing possession. After Rice made 1-of-2 from the free-throw line, Morris came up with a huge steal near midcourt and was fouled making both foul shots to give UK a three-point lead. Taylor Murray followed suit with a steal at midcourt again to give UK another possession. The Wildcats iced the game after two free throws from Cann with 7 seconds to go after a missed 3 by Washington State. Paschal was huge in the game, playing 15 minutes going 4-of-7 from the field for a career-best eight points. She also added three assists and three rebounds.

CATS PASS FIRST TRUE-ROAD TEST AT MONTANA

Matthew Mitchell got exactly what he wanted out of Kentucky's first true road test of the season: a victory and a test. After Montana took its only lead of the game in the second quarter and a loud crowd got into the game the Wildcats were staring down a tough road ahead. But after evening the score going into the break, UK outscored Montana 44-27 in the second half to earn the win. The road win was important for the Wildcats, who did not have success on the road early last season. Kentucky didn't earn its first true-road win last season until Jan. 12 against Alabama going 0-5 before that in true road tests.

TOP TO BOTTOM SCORING

With five newcomers on the squad Matthew Mitchell knew before the season started that depth was going to be to his advantage this season after having a short bench the past two years. So far he has been correct. With 13 eligible players on the team - including five that have played in their first career games this season - UK has shown it has a balanced scoring attack with all 13 players already seeing playing time and scoring at least one point. Having 13 players score a point in a season is the most players to score at least one point in a season for the Wildcats since the 2012-13 season.

In its first nine games played, Kentucky has played nine or more players in every game, including 11 or more in seven games and 12 or more in five games. The bench has not only played key minutes, but scored key baskets. UK has had 10 or more players score a point in six games, including 11 or more in three games. All five newcomers not only played in the season opener, but scored, helping UK win the bench point battle 36-11 against Sacramento State. UK also won the bench point battle 28-0 against GWU and 33-13 against Morehead State. UK had a season-high 46 bench points against Evansville.

UK's freshmen posts shined against Tennessee Tech as KeKe McKinney started and scored a season-best nine points with five rebounds, while Dorie Harrison and Tatyana Wyatt came off the bench. Harrison scored seven points and seven rebounds, while Wyatt had 12 points, three rebounds, three blocks and two assists. All five newcomers combined to play 70 minutes against Evansville, scoring 37 points. Wyatt paced the **6** squad with her first career double-double, earning 20 points with 10 rebounds.

DOUBLE-DOUBLES

TAYLOR MURRAY: 3 CAREER (3 SEASON) 2017-18 (1) 18 points - 12 rebounds at Montana, 11-16-17 2016-17 (2) 11 points - 13 rebounds at LSU, 1-19-17 18 points - 13 rebounds at Missouri, 1-30-17

MACI MORRIS: 1 CAREER (1 SEASON) 2017-18(1) 10 points, 10 rebounds vs. Gardner-Webb, 11-12-17

MAKENZIE CANN: 2 CAREER (2 SEASON) 2017-18 (3)

15 points, 10 rebounds at Wash. State, 11-19-17 15 points, 10 rebounds vs. Morehead St., 11-22-17

ALYSSA RICE: 1 CAREER (1 SEASON) 2017-18 (1)

19 points, 10 rebounds vs. Marshall, 11-26-17

TATYANA WYATT: 1 CAREER (1 SEASON) 2017-18(1)

20 points, 10 rebounds vs. Evansville, 12-5-17

CAREER 20-POINT GAMES

22 at Baylor 11/30/17 20 vs. Evansville 12/5/17 Taylor Murray 3 21 at Louisville 12/4/16 23 at Tennessee 1/1/17 29 at South Carolina 2/26/17 22 vs. Sacramento State 11/10/17 Makenzie Cann 1 20 vs. New Hampshire 11/17/16 Tatyana Wyatt 1	12/11/16 11/19/17
20 at Washington State 11/19/17 22 at Baylor 11/30/17 20 vs. Evansville 12/5/17 Taylor Murray 3 21 at Louisville 12/4/16 23 at Tennessee 1/1/17 29 at South Carolina 2/26/17 22 vs. Sacramento State 11/10/17 Makenzie Cann 1 20 vs. New Hampshire 11/17/16 Tatyana Wyatt 1	11/19/17
22at Baylor11/30/1720vs. Evansville12/5/17Taylor Murray321at Louisville12/4/1623at Tennessee1/1/1729at South Carolina2/26/1722vs. Sacramento State11/10/17Makenzie Cann120vs. New Hampshire11/17/16Tatyana Wyatt1	
20vs. Evansville12/5/17Taylor Murray321at Louisville12/4/1623at Tennessee1/1/1729at South Carolina2/26/1722vs. Sacramento State11/10/17Makenzie Cann120vs. New Hampshire11/17/16Tatyana Wyatt1	
Taylor Murray321at Louisville12/4/1623at Tennessee1/1/1729at South Carolina2/26/1722vs. Sacramento State11/10/17Makenzie Cann120vs. New Hampshire11/17/16Tatyana Wyatt1	11/30/17
21at Louisville12/4/1623at Tennessee1/1/1729at South Carolina2/26/1722vs. Sacramento State11/10/17Makenzie Cann120vs. New Hampshire11/17/16Tatyana Wyatt1	12/5/17
21at Louisville12/4/1623at Tennessee1/1/1729at South Carolina2/26/1722vs. Sacramento State11/10/17Makenzie Cann120vs. New Hampshire11/17/16Tatyana Wyatt1	3
29at South Carolina2/26/1722vs. Sacramento State11/10/17Makenzie Cann120vs. New Hampshire11/17/16Tatyana Wyatt1	12/4/16
22vs. Sacramento State11/10/17Makenzie Cann120vs. New Hampshire11/17/16Tatyana Wyatt1	1/1/17
Makenzie Cann120vs. New Hampshire11/17/16Tatyana Wyatt1	2/26/17
20 vs. New Hampshire 11/17/16 Tatyana Wyatt 1	11/10/17
Tatyana Wyatt 1	1
	11/17/16
20 vs. Evansville 12/5/17	1
	12/5/17

MATTHEW MITCHELL ERA

(2007-Present)	
Home Games1	Total
Memorial Coliseum 1	46-23
Rupp Arena	
Road Games	67-50
Neutral Sites	
SEC Games:1 Home	
Road	
Regular season, non-conference	
Home	
Road	
Neutral vs. ranked teams in non-conference	
SEC Tournament	
NCAA Tournament	
WNIT	
Leading or tied at halftime2 Trailing at halftime	
Shoot 50 percent or higher	
Shoot less than 50 percent 2	209-98
Shoot higher percentage than opp1	.29-15
Shoot lower percentage than opp	
Shooting same percentage as opp Opp. shoots worse than 50 percent	
Opp. shoots 50 percent or higher	8-33
Score fewer than 60 points	19-39
Score 60 or more points 2	
Score 70 or more points1 Score 80 or more points	
Score 90 or more points	
Score 100 or more points	
Opp. scores 30 or fewer points	
Opp. scores 40 or fewer points	
Opp. scores 50 or fewer points Opp. scores 60 or fewer points	
Opp. scores 70 or fewer points	
Opp. scores 80 or fewer points 2	235-69
Opp. scores 60 or more points 1	
Opp. scores 70 or more points Opp. scores 80 or more points	
Opp. scores 90 or more points	2-9
Outrebounds or same as opponent 1	
Outrebounded by opponent	
Commits fewer turnovers than opp	
Commits more turnovers than opp	
Force 30 or more turnovers	30-1
Makes 6 or more 3-pointers 1	
Makes 5 or fewer 3-pointers	
Game decided by 1-5 pts:	46-25
Game decided by 11-15 pts:	37-18
Game decided by 16+ pts:1	.12-16
Overtime games Televised games	
Games vs. ranked opponents	
Games vs. top 10 ranked opponents	16-33
Games following a loss	67-23
Games following a win1 More points in the paint than opp	
Fewer points in the paint than opp	
Same points in the paint than opp.	9-10
More bench points than opp 1	.83-43
Fewer bench points than opp.	63-57
Same bench points as opp More 2nd-chance points than opp	
Fewer 2nd-chance points than opp.	
Same 2nd-chance points as opp	
On Monday	
On Tuesday On Wednesday	
On Thursday	
On Friday	35-5
On Saturday	
On Sunday In November	
In December	
In January	59-28
In February	
In March In April	
·····	

	5	IARII	NG LINEU	IP RECOR	US	
Team	F	С	G	G	G	Result
Sacramento St	Harrison	Rice	Cann	Murray	Morris	W, 101-70
Gardner-Webb	Harrison	Rice	Cann	Murray	Morris	W, 72-34
Montana	Harrison	Rice	Cann	Murray	Morris	W, 71-54
Wash. State	Harrison	Rice	Cann	Murray	Morris	W, 73-68
Morehead St.	Harrison	Rice	Cann	Murray	Morris	W, 86-53
Marshall	Harrison	Rice	Cann	Murray	Morris	W, 69-39
Baylor	McKinney	Rice	Cann	Murray	Morris	L, 63-90
Tenn. Tech	McKinney	Rice	Cann	Murray	Morris	W, 82-54
Evansville	McKinney	Rice	Cann	Murray	Morris	W, 100-62
FGCU						
Miami						
UofL						
Cal						
MTSU						
Tennessee						
TAMU						
Georgia						
Florida						
Vandy S. Carolina						
Alabama						
Arkansas						
Auburn						
LSU						
Missouri						
Miss. State						
Arkansas						
S. Carolina						
Ole Miss						
Miss. State						
Record by Lineu	ips:					
1.	Harrison	Rice	Cann	Murray	Morris	6-0
2.	McKinney	Rice	Cann	Murray	Morris	2-1
bold indicates la	st starting lin	eup used				

SPECIALTY STATS GIVING UK THE EDGE

Kentucky's success the past few seasons could be attributed to its success in the specialty stats. Below is a look at how the Wildcats have used these typically very important stats to their advantage:

Points in the Paint	UK 310, Opps. 244
Points off Turnovers	UK 174, Opps. 79
Second-Chance Points	UK 147, Opps. 66
Fast Break Points	UK 40, Opps. 14
Bench Points	UK 238, Opps. 131

UK NO. 20 IN AP POLL, NO. 23 IN COACHES POLL

Kentucky is No. 20 in The Associated Press Top 25 and No. 23 in the USA Today/Coaches' Top 25. UK started the season receiving votes in each, marking the eighth straight season the Wildcats have been ranked or receiving votes in both major preseason rankings.

CATS VS. RANKED TEAMS

Kentucky is 0-1 this season against teams either ranked or receiving votes in the national listings. The lone meeting so far was at No. 9 Baylor when the Wildcats fell, 90-63. UK does have a win against Washington State, who was receiving votes in the Preseason AP Top 25. In order to be one of the nation's best, you have to play against the nation's best. In 2016-17, Kentucky was 3-7 against ranked opponents with wins against then-No. 14 Miami (Fla.), then-No. 12 Oklahoma and then-No. 3 Mississippi State. In 44 years of varsity women's basketball, Kentucky has 88 wins over ranked opponents, including 47 of those wins coming under Matthew Mitchell.

TOUGH SCHEDULE AWAITS

UK will have a chance to move up the rankings all season long as it is currently scheduled to play 10 more games against teams either ranked or receiving votes in either poll, including five more against top-10 teams. In the AP Top 25, UK is scheduled to play at No. 4 Louisville, No. 5 South Carolina (twice), No. 6 Mississippi State (twice), No. 11 Tennessee, No. 17 Missouri, No. 21 Texas A&M and No. 25 Cal.

In the Coaches' Top 25, UK will play No. 3 Mississippi State (twice), No. 5 Louisville, No. 6 South Carolina (twice), No. 13 Tennessee, No. 17 Missouri, No. 22 Texas A&M and Cal and Ole Miss, who are receiving votes.

TOP-10 HOME GAMES ATTENDANCES (! INCLUDES RUPP ARENA)

1.	23,705	Duke !	12/22/13
2.	22,075	Baylor !	11/17/14
3.	18,488	DePaul !	12/07/12
4.	17,150	Duke !	12/20/15
5.	14,508	Duke !	12/08/11
6.	14,425	Louisville !	12/10/15
7.	13,689	Tennessee !	01/26/06
8.	10,622	Old Dominion	02/05/83
9.	10,390	Rutgers !	01/12/80
10.	10,192	Louisville !	12/28/06

TOP-10 MEMORIAL COLISEUM ATTENDANCES

1.	10,622	Old Dominion	02/06/83
2.	8,429	Tennessee	01/29/04
3.	8,223	Auburn	02/18/83
4.	8,200	Tennessee	02/09/83
5.	8,130	Tennessee	01/23/00
6.	7,965	Tennessee	03/03/13
7.	7,963	Louisville	12/11/13
8.	7,961	Tennessee	01/12/12
9.	7,951	Louisville	12/04/11
10.	7.888	Florida	01/22/12

HOME COURT WINNING STREAKS (INCLUDES RUPP ARENA)

	Games	Began	Ended
1.	34	Feb. 13, 2011	Feb. 3, 2013
2	30	Feb. 12, 1980	Jan. 31, 1982
3.	25	March 19, 2009	Jan. 9, 2010
4.	19	Feb. 23, 1982	Feb. 9, 1983
5.	14	Jan. 31, 1990	Jan. 27, 1991
6.	13	Jan. 30, 1984	Jan. 13, 1985
	13	March 2, 2014	Jan. 29, 2015
8.	11	Feb. 7, 1987	Jan. 7, 1988
	11	Feb. 10, 1979	Feb. 2, 1980
10.	10	Nov. 19, 2004	Jan. 27, 2005

KENTUCKY ATTENDANCE AVERAGES LAST 13 YEARS

Year	Total	(Games) Rank	Avg. PG
2003-04	72,533	(14 games) 16th	5,182
2004-05	90,663	(19 games) 20th	4,772
2005-06	77,411	(15 games) 20th	5,161
2006-07	87,943	(15 games) 13th	5,863
2007-08	85,769	(18 games) 23rd	4,756
2008-09	75,194	(17 games) 21st	4,423
2009-10	95,615	(17 games) 14th	5,624
2010-11	95,453	(15 games) 11th	6,364
2011-12	113,068	(18 games) 13th	6,282
2012-13	104,447	(17 games) 11th	6,144
2013-14	121,089*	(18 games) 9th	6,727*
2014-15	108,436	(17 games) 8th	6,379
2015-16	116,164	(18 games) 8th	6,454
2016-17	104,252	(20 games) 14th	5,213
* - SCHOO	L RECORD		



Memorial Coliseum (8,000)

• The Cats own a 436-152 (.741) overall in the historic building, including a 146-23 (.863) mark under head coach Matthew Mitchell.

• UK is 132-15 (.897) at home over the last nine seasons (including 7 games in Rupp Arena).

• The Cats have ranked in the top 25 nationally, and in the SEC's top four, in average attendance 14 straight seasons. UK ranked 14th nationally in average attendance with 5,213 fans per game last year.

• UK's 13-game home winning streak (the sixth-longest in school history) was snapped on Jan. 29, 2015 vs. Tennessee.



Rupp Arena (23,000)

• The Cats are 25-15 all-time in Rupp Arena (.625), including a 6-7 mark under Matthew Mitchell. (NOTE: UK's game against Washington in the 2016 Sweet 16 did not count as a home game, but does count in UK's record in the all-time building.)

• The second-highest attendance mark in school history was set on Nov. 17, 2014 when

22,075 fans witnessed UK's upset of No. 8/9 Baylor, 74-64.

• For the first time since the women's basketball Final Four in 1986, Rupp Arena and the University of Kentucky have been selected to host the NCAA regional tournament in 2016, 2017 and 2018 for women's basketball.

• Kentucky will play three games in Rupp Arena this season, squaring off against SEC foes South Carolina, LSU and Tennessee.

2016-17 NATIONAL AVERAGE ATTENDANCE					2016- TOTAL				
	Team	Total	Avg	Games		Team	Total	Avg	Games
1.	So. Carolina Tennessee	196,431 146,948	12,277 9,184	16 16	1.	So. Carolina	196,431	12,277	16
3.	Iowa State	173,018	9,106	19	2.	lowa State	173,018	9,106	19
4. 5.	UConn Louisville	142,213 165,115	8,888 8,256	16 20	3.	Louisville	165,115	8,256	20
6.	Notre Dame	137,764	8,230 8,104	20 17	4.	Tennessee	146,948	9,184	16
7.	Miss. St.	86,328	6,641	13	5.	UConn	142,213	8,888	16
8. 9.	Michigan St. Purdue	84,152 89,099	6,011 5,940	14 15	6.	Notre Dame	137,8+5	8,104	17
10.	Baylor	106,812	5,934	18	7.	Baylor	106,812	5,934	18
11.	Maryland Gonzaga	97,497 84,266	5,735 5,618	17 15	8.	Kentucky	104,252	5,213	20
13.	Ohio St.	93,921	5,218	18	9.	Maryland	97,497	5,735	17
14. 15.	Kentucky Kansas St.	104,252 92,454	5,213 5,136	20 18	10.	Ohio State	93,921	5,218	18

8

MEDIA REQUESTS

CREDENTIAL REQUESTS

Requests for media credentials and parking passes for 2017-18 Kentucky WBB home games should be made to Evan Crane at wesley.crane@ uky.edu. Requests for UK away games should go to the media relations office of the home team.

UK WEBSITE -- UKATHLETICS.COM

Visit the official University of Kentucky Athletics web site at ukathletics.com. The official Southeastern Conference web site is secsports. com. A more interactive web site can be found at kentuckywomensbasketball.com.

GET LIVE STATS ON YOUR LAPTOP!

The University of Kentucky has partnered with StatBroadcast Systems to provide stats technologies, namely its StatMonitr wireless stat monitors and online media stats, at Kentucky home women's basketball games this season.

To access live game stats on your personal laptop, go to: http://kentucky.statbroadcast.com.

UK MEDIA CONFERENCE

Each game week in the UK Media Room head coach Matthew Mitchell will hold a press conference to discuss the upcoming game. Selected players are available following the press conference. Check with UK media relations for exact times and dates. Selected quotes from the media conference are available via ukathletics.com.

WEEKDAY INTERVIEWS

Interview Policies-General — All interviews with Kentucky women's basketball players or staff members must be arranged through the Media Relations office. Media should never contact a player or coach directly. In accordance with NCAA time management legislation, player interview requests must be submitted by Sunday at noon for the following week. Team locker rooms, and other team quarters are private team areas. Media members are not permitted in these areas unless accompanied by appropriate University personnel.

POST GAME INTERVIEWS

The visiting team coach and select players will be available in the Memorial Coliseum media room following a 10-minute cooling off period. UK's Matthew Mitchell will follow the visiting coach and UK players will be last. A member of the UK Media Relations staff will solicit media requests for players at the final media timeout. After the game, those players will be escorted to the interview area along with their coaches by a member of that school's media relations office as well as a representative of UK Media Relations. Quotes will be available for all working media in the UK Media Relations Office and on the official UK web site, ukathletics.com.

PRACTICE SCHEDULE

Practice usually runs from 3:30 - 6 p.m. ET in the Joe Craft Center. Practices are open to the media. However, we ask you to please call in advance due to changing practice schedules during the season. Contact Evan Crane for further information.

RICE LOOKING TO END CAREER WITH BEST SEASON

Senior post Alyssa Rice is having her best season as a Wildcat so far in 2017-18. The native of Reynoldsburg, Ohio, has five or more rebounds in every game this season, including six games of seven or more rebounds. Rice recently posted her first career double-double with 19 points and 10 rebounds against Marshall - both career high numbers. Offensively, she is hitting 53.0 percent from the field and has scored seven or more points in seven of UK's nine games. Against Marshall, Rice shot a career best 72.7 percent from the field in games of five or more field goal attempts.

In the season opener vs. Sacramento State, Rice had four points and seven rebounds with a block. She followed that with a team-best 11 points against Gardner-Webb with eight rebounds and two blocks. Rice had a near double-double against Montana and Wash. State with 8 points, 9 rebounds vs. the Griz before 9 points and 8 rebounds vs. the Cougars.

The native of Reynoldsburg, Ohio, has played in 102 career games with 52 career starts, averaging 3.7 points per game and 3.6 rebounds per game throughout her career. So far this season, Rice is averaging 9.0 points and 7.3 rebounds per game.

MURRAY IS UK'S ALL-EVERYTHING PLAYER

Taylor Murray showed everyone last season that she is a special player and that has only continued to blossom this year. The junior is off to a great start this season by averaging 12.0 points per game and 5.6 rebounds per game. Murray has led Kentucky in scoring twice, rebounding once, assists five times, steals six times and blocked shots once. Her overall stat lines show her versatility and ability to effect both sides of the floor.

Murray led all scorers with 22 points, adding five rebounds and three assists vs. Sacramento State in the season opener. She went 8-of-12 from the field, 1-of-3 from 3 and 5-of-5 from the freethrow line in the game. Murray posted her third career double-double at Montana with 18 points and 12 rebounds and followed that performance by flirting with a triple-double at Washington State with 13 points, eight assists and seven rebounds. Murray had 10 points, six rebounds and five assists at Baylor.

"MA-MO" TURNING INTO LETHAL WEAPON

Junior Maci Morris - known by her teammates as "Ma-Mo" - knew she was going to have to increase her game overall to be the player that she and the staff wanted her to be this season. She's done just that by leading Kentucky in scoring with 16.7 points per game. Morris is also averaging 4.4 rebounds per game and has hit a team-best 27 3s already this season.

The guard, who has scored in double figures in every game this season and has a 14-game stretch of scoring 10 or more points going back to last year, has really been strong offensively the last six games. After scoring 20 points at Washington State - 17 in the second half - hitting three 3s, she followed that with 19 points and five 3s against Morehead State. Against Marshall, Morris hit three 3s to score 15 points with two assists and two steals. Morris really shined against Baylor, scoring a game-high 22 points with five rebounds and hit five 3s. She led UK in scoring again against Tennessee Tech with 16 points, 6 rebounds and three blocked shots. Against Evansville, Morris was lights off from the floor going 8-for-9 from the field, including 4-of-5 from 3 for 20 points and three assists.

In her last five games, Morris is averaging 18.4

MITCHELL IN THE SEC

SEC Record Under Mitchell: 102-53 (.658) Home: 59-18 Away: 43-35

SEC Standings in the Mitchell Era:

2008: 4th (8-6) 4-3 (H) - 4-3 (A) 2009: 10th (5-9) 3-4 (H) - 2-5 (A) 2010: 2nd (11-5) 8-0 (H) - 3-5 (A) 2011: 2nd (11-5) 6-2 (H) - 5-3 (A) 2012: 1st (13-3) 8-0 (H) - 5-3 (A) 2013: 2nd (13-3) 7-1 (H) - 6-2 (A) 2014: 4th (10-6) 5-3 (H) - 5-3 (A) 2015: t4th (10-6) 6-2 (H) - 4-4 (A) 2016: t4th (10-6) 6-2 (H) - 4-4 (A) 2017: t3rd (11-5) 6-2 (H) - 5-3 (A)

SEC Championships: 2012

SEC Coach of the Year: 2010, 2012

SEC Player of the Year: Victoria Dunlap: 2010 and 2011

A'dia Mathies: 2012 and 2013 SEC Freshman of the Year:

A'dia Mathies: 2010 Bria Goss: 2012

SEC Defensive Player of the Year: Victoria Dunlap: 2011

SEC 6th Woman of the Year:

Keyla Snowden: 2012 (Co-player) Jen O'Neill: 2015 and 2014 (Co-player)

All-SEC First Team Members:

Victoria Dunlap: 2010 and 2011 A'dia Mathies: 2012 and 2013 DeNesha Stallworth: 2013 Makayla Epps: 2015 and 2016 and 2017 Evelyn Akhator: 2017

All-SEC Second Team Members:

Sarah Elliott: 2008 Samantha Mahoney: 2008 Victoria Dunlap: 2009 Eleia Roddy: 2009 A'dia Mathies: 2010 Samarie Walker: 2013 Jennifer O'Neill: 2014 and 2015 DeNesha Stallworth: 2014 Janee Thompson: 2016 Evelyn Akhator: 2016

All-SEC Freshman Team:

Victoria Dunlap: 2008 Amber Smith: 2008 A'dia Mathies: 2010 Bernisha Pinkett: 2011 Bria Goss: 2012 Linnae Harper: 2014 Alexis Jennings: 2015 Maci Morris: 2016

SEC All-Defensive Team:

Victoria Dunlap: 2010 and 2011 A'dia Mathies: 2011 and 2012 Samarie Walker: 2013 Linnae Harper: 2015

2017-18 HONORS

Taylor Murray

• Preseason All-SEC Second Team by league coaches

Alyssa Rice

- SEC WBB Leadership Council Chair
- SEC Representative for NCAA Competition
- Committee Lisa Leslie Award Watch List

MITCHELL TOP 10 SEC WINS

Kentucky women's basketball head coach Matthew Mitchell has had a great tenure with the Wildcats and earned 102 career wins in Southeastern Conference play. That win total ranks him second amongst active coaches in the league in career SEC head coaching wins and 10th all-time. An updated career win list is below.

- 1. 306 Pat Summitt, Tennessee
- 2. 273 Andy Landers, Georgia
- 3. 141 Van Chancellor, Ole Miss/LSU (100 - Ole Miss / 41 - LSU) 4. 139 - Joe Ciampi, Auburn 5. 132 - Sue Gunter, LSU 6. 120 - Sharon Fanning, Kentucky/Miss. State (29 - Kentucky / 96 - Mississippi State) 7. 115 - Melanie Balcomb, Vanderbilt 8. 113 - Carol Ross, Florida/Ole Miss (84 - Florida / 29 - Ole Miss) 9. 108 - Gary Blair, A&M/Arkansas* (54 – A&M / 54 – Arkansas) 10. 102 - MATTHEW MITCHELL, KENTUCKY* 11. 97 - Dawn Staley, South Carolina* 12. 96 - Rick Moody, Alabama
- * denotes active coach

COMEBACK CATS

The Cats are 95-59 (.616) in "close games" (games decided by 10 points or fewer) under Matthew Mitchell. UK is 1-0 in close games this season, including a come-from-behind win at Washington State.

BIGGEST COMEBACKS

4.

7.

11.

12

3.

4.

9.

10.

- Miami (Ohio), 53-34, 16:27 in second half, (won, 77-71) 11/21/00 1. -19
- 2. -18 Miami (Ohio), 14:35 in second half, (won, 108-102, OT) 12/21/02
 - MTSU, 31-13, 3:54 in first half (also down 46-29, 14:29 in 2nd half) (won, 68-66) 1/8/89 -18
 - -17 Oregon State, 38-21, 2:29 in first half (won 73-70) 11/25/04
 - -17 WKU, 30-47, 17:09 in second half, (won 76-63) 12/22/03
 - -17 Villanova, 19-2, 11:52 in first half (won 63-54) 12/29/96
 - -16 Louisville, 32-16, 6:44 in first half (won 77-68) 12/7/14
 - South Carolina, 30-46 in second half, (won, 78-74) 2/14/13 -16
 - Vanderbilt, 53-37, 11:19 in second half (won, 74-68) 1/6/89 -16
 - -16 Ole Miss, 24-8, 6:51 in first half (won, 69-61) 2/8/07
 - -15 Mississippi State, 54-39, 15:18 in second half (won, 76-67) 3/6/15
 - -14 Baylor, 40-26, 18:31 in the second half (won, 74-64) 11/17/14
 - Louisville, 21-7, 11:16 in first half (won 69-64) 12/1/13 -14
 - -14 Louisville, 35-21, 15:08 in second half (won, 48-47) 2/2/12
 - -14 Florida, 20-6, 12:46 in first half (won, 71-67) 3/2/12
 - Mississippi St., 40-26, 18:52 in second half, (won, 76-65) 3/6/10 -14
 - -14 Xavier, 40-26, 18:49 in second half (won, 67-62) 3/24/05
 - -14 Toledo, 32-18, 5:43 in second half (won, 85-76) 3/24/90
 - Auburn, 22-8, 8:36 in first half (won 91-90 2OT) 2/2/86 -14

BIGGEST COMEBACKS IN THE MITCHELL ERA 1.

- -16 Louisville, 32-16, 6:44 in first half (won 77-68) 12/7/14
- -16 South Carolina, 30-46 in second half, (won, 78-74) 2/14/13
- Mississippi State, 54-39, 15:18 in second half (won, 76-67) 3/6/15 -15
- -14 Baylor, 40-26, 18:31 in the second half (won, 74-64) 11/17/14
- -14 Louisville, 21-7, 11:16 in first half (won 69-64) 12/1/13
- -14 Louisville, 35-21, 15:08 in second half, (won, 48-47) 12/2/12
 - -14 Florida, 20-6, 12:46 in first half, (won, 71-67) 3/2/12
- -14 Mississippi St., 40-26, 18:52 in second half, (won, 76-65) 3/6/10
- -13 Auburn, 25-12, 9:52 in first half, (won, 73-71) 1/19/14
- Arizona State, 37-25, 5:01 in second half, (won, 68-64ot) 11/15/15 -12
- -12 Cincinnati, 18-6, 13:18 in first half, (won, 58-55) 11/17/08
- -11 Washington State, 30-19, 3:26 in second quarter, (won, 73-68), 11/17/19
 - -11 Middle Tenn., 52-41, 15:41 in second half, (won 81-72) 12/29/10
 - Ole Miss, 36-25, 00:27 in first half, (won 74-68) 1/27/11
 - Middle Tenn., 23-12, 9:54 in first half (won, 68-66 OT) 3/21/08
 - Arkansas, 30-19 in first half (won, 80-74 OT) 2/7/13
 - DePaul, 21-10 in first half (won, 96-85) 12/12/13

points per game, hitting 63.0 percent from the field and 70.4 percent from 3. Morris has hit nine of her last 10 3-point attempts after going 3-for-3 in the

second half vs. Baylor, 2-for-2 vs. Tennessee Tech and 4-for-5 against Evansville. Morris has been rebounding better and defending better this season evidence by her first career double-double against Gardner-Webb with 10 points

and 10 rebounds. She also ranks second on the team in steals (9) and blocks (9).

MORRIS TOP 10 ALL-TIME IN CAREER 3S

Maci Morris is making her way up the all-time 3-point field goals made list at Kentucky. The native of Pineville, Ky., has hit 129 career 3s which ranks her seventh all-time in UK history. Morris needs 33 more to tie Jenny Pfeiffer (2003-07) for sixth all-time.

So far this season, Morris is 27-of-47 (.574) from long range. She has hit three or more 3s six games this season, including five or more 3s twice.

Morris is only the second player in school history to have 100 or more 3s made at the conclusion of their true sophomore season.

IF ANYONE CAN - MAKENZIE CANN - CAN

Last year, due to Kentucky's lack of depth in the post, Makenzie Cann had to play in more of a four position in the post when on the floor. And although she excelled by having a great season, she is much more comfortable this season having more flexibility to play around the perimeter.

Cann, who has started every game this season, has been huge for the Wildcats in the early going, averaging 10.6 points per game and 4.6 rebounds per game while sitting second with 19 made 3s. Cann has two double-doubles this season with 15 points and 10 rebounds each against Washington State and Morehead State.

The native of Lawrenceburg, Ky., played in 32 games with four starts last season, hitting the second-most 3s on the team with 42. She averaged 5.8 points and 3.5 rebounds per game.

ROPER FITTING RIGHT IN FROM THE START

Watch the Kentucky women's basketball team huddle together right before time expires on the 60-minute pregame clock and you will see guard Jaida Roper in the middle of the huddle getting her teammates pumped up for the game. That is just how the fiery guard operates, never shy and always looking to encourage her teammates. That mentality has spilled over to her development on the court as well.

The native of Memphis, Tenn., played in 32 games last season with two starts. She started her sophomore season strong by scoring a career-high nine points with three assists vs. Sacramento State. Roper was 3-for-6 form the field, 1-for-2 from 3 and 2-for-2 from the free-throw line. She followed by breaking that career high with 10 points and two assists against GWU in 25 minutes. Roper recorded her third straight career game at Montana with 14 points, five rebounds and three assists, making several key shots late in the shot clock.

Roper is currently averaging 8.6 points per game while sitting second on the team with 31 assists. Roper had five assists and five rebounds against Marshall before 12 points and one assist against Baylor. She had an impressive line vs. Tennessee Tech with seven points, six assists and four rebounds before 10 points and six assists against Evansville.

MITCHELL CALLS JESSICA HARDIN A "GODSEND"

Matthew Mitchell has not shied away on his feelings about redshirt senior and Bellarmine transfer Jessica Hardin. The guard started her college career at Division II Bellarmine before transferring to UK academically. The native of Monticello, Ky., played intramural basketball for several years before trying out for the team in the summer of 2016 and being awarded a scholarship. Hardin played in 16 games, averaging 12.3 minutes per game with 3.1 points per game last season. She hit 12-of-33 from 3 and 15-of-52 overall. Hardin missed the first 13 SEC games as she went through concussion protocol. She returned vs. Florida, playing three minutes and hitting a 3. Mitchell calls Hardin, who came into the program at a time of upheaval, a "Godsend".

12. -11 -11 -11 -11

ANYAGALIGBO TO MISS 2017-18 DUE TO INJURY

Junior forward Ogechi Anyagaligbo will miss the 2017-18 season due to sustaining a torn ACL in Kentucky's exhibition game vs. Southern Indiana. Anyagaligbo, who missed the 2016-17 season due to NCAA Transfer rules, was expected to add depth in the post this season. She transfer to UK in the summer of 2016 after being named the America East Conference Rookie of the Year following her freshman season at Stony Brook. Anyagaligbo had successful surgery to repair her torn ACL on Wednesday, Nov. 22.

TAYLOR MURRAY NAMED PRESEASON ALL-SEC SECOND TEAM BY LEAGUE COACHES

Junior guard Taylor Murray was tabbed to the Preseason All-Southeastern Conference Second Team by league coaches. Murray earned the honor due to her impressive sophomore season where she started all 30 games she played and averaged 12.2 points per game while leading the Wildcats with 3.9 assists per game. She has lived up the expectations, averaging 12.0 points per game this season while leading UK in assists and steals and sitting second with 5.6 rebounds per game.

RICE ON NCAA D1 WBB COMPETITION COMMITTEE

Alyssa Rice has been appointed to represent the Southeastern Conference on the NCAA Division I Women's Basketball Competition Committee. Her term begins immediately and continues through June 30, 2018. The NCAA Division I Women's Basketball Oversight Competition Committee is comprised of 12 members and is responsible for reviewing specific areas, and as appropriate, develop and recommend strategic principles in order to maintain the women's college basketball game true to its original rules, playable, watchable, popular and relevant. The committee reviews the areas of student-athlete health and safety, sportsmanship, integrity, game operations, game presentation, technology, and statistical trends.

RICE NAMED CHAIR OF SEC LEADERSHIP COUNCIL

Alyssa Rice has been named by her peers in the league as the chair of the 2017-18 Southeastern Conference Women's Basketball Leadership Council. The SEC Basketball Leadership Council met in September in Birmingham with each men's and women's basketball program sending one representative. Rice was selected by the women's council as the chair and will represent the SEC as an SEC autonomy representative during the NCAA Convention in January. She will also attend a portion of the SEC Spring Meetings in May, and potentially the SEC Athletics Directors meeting in March. In 2016, the SEC introduced new Student-Athlete Leadership Councils in the sports of football and men's and women's basketball in which, in addition to the conference's longstanding Student-Athlete Advisory Council (SAAC), provide student-athletes with additional opportunities to engage with campus leaders and conference office staff.

RICE ON LISA LESLIE AWARD WATCH LIST

The Naismith Memorial Basketball Hall of Fame and the Women's Basketball Coaches Association announced Alyssa Rice as one of 20 watch list candidates for the 2018 Lisa Leslie Award. Named after the three-time All-American and 1994 National Player of the Year, the annual award in its inaugural year recognizes the top centers in women's NCAA Division I college basketball.

WILDCATS PICKED TO FINISH SIXTH IN SEC

The Southeastern Conference announced its Preseason Coaches Poll on Nov. 1, as voted by league coaches and Kentucky was picked to finish sixth in the league, while 2017 SEC champion South Carolina was tabbed as the top team in the conference. The complete poll and number of votes for each team is as follows: 1. South Carolina; 2. Mississippi State; 3. Missouri; 4. Texas A&M; 5. Tennessee; 6. Kentucky; 7. LSU; 8. Georgia; 9. Alabama; 10. Vanderbilt; 11. Auburn; 12. Ole Miss; 13. Florida; 14. Arkansas

NEWCOMERS TO ADD DEPTH IN 2017-18

Through its success in 2016-17 the Wildcats battled depth only regularly playing seven players. That appears to be fixed heading into 2017-18 as the Wildcats' roster is 13 deep and Coach Mitchell believes he will have all the depth he needs to be successful. Part of that fix is the emergence of five newcomers.

Kentucky's five newcomers are getting some quality time on the floor early this season. The five have combined to play 566 minutes so far this season, which is almost a third of the team's total minutes. That figure is more impressive when you consider Tatyana Wyatt, who played 15 minutes in the season opener, missed five games in November due to being in concussion protocol. All five newcomers played and scored in UK's season opener.

UK added junior college transfer Amanda Paschal, who won a national championship at Gulf Coast State College her freshman season before sitting out last year due to injury. Kentucky also adds four true freshmen who were stars in high school in Dorie Harrison (6-2, F/C, Nashville, Tenn.), KeKe McKinney (6-1, G/F, Knoxville, Tenn.), Kameron Roach (5-6, G, Hopkins, S.C.) and Tatyana Wyatt (6-3, F, Columbus, Ga.). Mitchell describes all five as extremely athletic with a strong work ethic and all four are expected to see minutes this season.

MITCHELL MOVES INTO ELITE SEC COMPANY

Kentucky's dominating 89-57 victory over Ole Miss on Jan. 26, 2017 was an historic one for Kentucky head coach Matthew Mitchell. The win was his 97th all-time in SEC play as a head coach, which ranked him 10th all-time on the SEC's career wins list. UK's win at Arkansas on Feb. 16 was Mitchell's 100th career SEC win.

Since arriving in Lexington in 2007, Mitchell has led Kentucky to unprecedented success. On top of leading UK to its first SEC Regular Season Championship in 30 years in 2012, Mitchell has four SEC Tournament title game appearances, nine top-four finishes in the league and has coached 18 all-conference performances, including four SEC Player of the Year honors.

SHOOTING WORK CONTINUES TO PAY OFF

After the 2014-15 season, Coach Mitchell put a point of emphasis on Kentucky becoming a better shooting team, asking his Wildcats to increase their field goal percentage from that season - which was 38% - to 42-45%.

The 2015-16 team responded by putting in a ton of offseason work and working hard on their shooting during preseason practice. It worked as the Wildcats shot 45.5% from the field that season, which was the highest field-goal percentage for a UK team since 1989-90, while its 35.6% from 3 was the highest since 2002-03. Overall, UK ranked top-10 in single-season UK history in points, scoring margin and field goals made, while its 154 3-pointers made and 475 assists just missed the top 10 by

UK IN THE SEC/NCAA STATS

Team (as of Dec. 6, 2017)						
Category	NCAA	SEC	Stat			
Ast/TO Ratio	11	1	1.52			
Assists	11	2	161			
Assists/game	27	2	17.9			
Blocks	15	4	48			
Blocks/game	30	5	5.3			
Fewest Fouls	232	10	146			
Fewest TOs	71	4	106			
FG%	30	5	45.9			
FG% defense	56	7	36.1			
FT Attempts	53	6	172			
FT Made	71	6	115			
FT%	224	9	66.9			
Personal Fouls/game	78	3	16.2			
Rebound margin	16	1	11.8			
Rebounds	17	2	391			
Rebounds/game	42	2	43.4			
Scoring Defense	57	7	58.2			
Scoring Margin	18	4	21.4			
Scoring Offense	42	5	79.7			
Steals	240	11	52			
Steals/game	308	12	5.8			
3FG% defense	66	3	27.9			
3FG attempts	87	4	171			
3FG made	32	2	70			
3FG/game	61	3	7.8			
3FG%	16	1	40.9			
TO margin	87	8	3.11			
TOs Forced	249	11	14.8			
TOs/game	8	2	11.8			
W-L%	17	4	88.9			
Individual						
Category	NCAA	SEC	Stat			
Ast-TO ratio- Murray	26	4	3.08			
,		_				

Category	NCAA	SEC	Stat
Ast-TO ratio- Murray	26	4	3.08
Roper	68	5	2.38
Assists- Murray	85	5	37
Assists/game - Murra	iy 169	13	4.1
Blocks/game- Rice	248	16	1.11
FG Made- Morris	67	7	54
FG%- Morris	63	7	54.5
Final pts- Morris	69	6	150
FT Made- Murray	120	8	30
FT%- Murray	19	1	90.9
Pts/game- Morris	131	9	16.7
Rebsounds- Rice	124	11	66
3FG Made- Morris	17	1	27
Cann	117	7	19
3FG/game- Morris	39	3	3.0
Cann	211	10	2.1
3FG%- Morris	4	1	57.4
Cann	53	5	45.2

STAT SUPERLATIVES

Here are some UK career statistical superlatives among current players:

Most Games Played: 102 Alyssa Rice

Most Games Started: 75 by Maci Morris

Consecutive Games Started: 75 by Maci Morris

Games with Double-Figure Scoring:

	<u>2017-18</u>	Career
Maci Morris	9	47
Taylor Murray	6	33
Makenzie Cann	5	11
Alyssa Rice	3	6
Jessica Hardin	0	1
Dorie Harrison	1	1
Tatyana Wyatt	3	3
Jaida Roper	5	5
Amanda Paschal	1	1

Current Streak of Consecutive Games with

Double-Figure Scoring: 14 by Maci Morris 2 by Tatyana Wyatt

1 by Taylor Murray 1 by Alyssa Rice 1 by Jaida Roper

Games with Double-Figure Rebounding:

Games with Double-Figure Rebounding:					
	<u>2017-18</u>	Career			
Taylor Murray	1	3			
Maci Morris	1	1			
Makenzie Cann	2	2			
Alyssa Rice	1	1			
Tatyana Wyatt	1	1			
ratyana wyate	-	-			
Consecutive Games with I Rebounding: 1 by Tatyana Wyatt	Double-Figu	ıre			
Games with a Double-Dou					
	2017-18	Career			
Taylor Murray	1	3			
Maci Morris	1	1			
Makenzie Cann	2	2			
Alyssa Rice	1	1			
Tatyana Wyatt	1	1			
,					
Consecutive Games with I 1 by Tatyana Wyatt	Double-Dou	ıble:			
40-point games: n/a	<u>2017-18</u>	Career			
30-point games: n/a	<u>2017-18</u>	Career			
20-point games:	2017-18	Career			
Taylor Murray	1	4			
Makenzie Cann	Ō	1			
Maci Morris	3	4			
Tatyana Wyatt	1	1			
	1	1			
Consecutive 20-point gam 1 by Tatyana Wyatt	ies:				
Consecutive Games with a 9 by Makenzie Cann 7 by Maci Morris 1 by Taylor Murray 1 by Amanda Paschal 1 by Tatyana Wyatt	3-pointer:				
Consecutive Games with a 10 by Taylor Murray	at least one	steal:			

two 3-pointers and five assists.

The offensive showcase was noticed on the national level in 2015-16 as Kentucky ranked 24th in the nation in scoring offense, 16th in scoring margin, 18th in field goal percentage and 26th in 3-point field goal percentage. And although the turnovers and steals didn't come in at the pace they had in the past, UK's defense stayed fundamentally strong, limiting opponents to 60.6 points per game and a .372 mark from the field with 131 blocks, 507 turnovers forced and 222 steals.

The Wildcats strong shooting continued last season as UK hit 42.7% from the field, which was the third highest field-goal percentage since 2005-06. UK hit 169 3s last year, which was the sixth most in a single season in program history.

So far this season, UK is hitting 45.9 percent from the field and 40.9 percent from 3.

AKHATOR, EPPS SELECTED IN WNBA DRAFT

Evelyn Akhator and Makayla Epps began their professional careers in the Women's National Basketball Association as both were selected in the 2017 WNBA Draft. Akhator was selected third overall by the Dallas Wings, becoming the highest draft pick in school history. Akhator is the third player in program history to be a first-round selection and the first since A'dia Mathies in 2013. Epps became the fifth Matthew Mitchell coached player to be selected, going 33rd overall to the Chicago Sky.

Akhator and Epps are the first Kentucky players selected in the WNBA Draft since DeNesha Stallworth was taken 25th overall in the 2014 draft. In his 10-year tenure with the Wildcats, Matthew Mitchell has had five players selected in the WNBA Draft. Victoria Dunlap was the second-ever UK player selected back in 2011, while Mathies was previously the highest pick in school history going 10th in 2013.

MITCHELL INKS 2 HIGH SCHOOL STARS TO NLIS

Matthew Mitchell continues to sign some of the best high school basketball players in the country to play at Kentucky as he inked high school stars Blair Green (Harlan, Ky.) and Rhyne Howard (Cleveland, Tenn.) to National Letters of Intent on Nov. 8.

Green is a four-start prospect by ESPN.com which ranks her as the ninth best wing in the 2018 class. Green had a great junior season for Harlan County High School averaging 23.1 points per game, 7.2 rebounds per game and hit 53.8% from the field, including 43.8% from 3.

All-Star Girl's Report ranks Howard as the eighth best player overall in the 2018 class while ESPN tabbed her the 10th best guard in the class. Howard averaged 19.6 points per game, 7.2 rebounds per game, 4.6 steals per game, 3.8 assists per game and 1.2 blocks per game as a junior at Bradley Central High School. She scored 647 points last year for the Bears, hitting 55 percent from the field, 40 percent from 3 and 74 percent from the free throw line.

"This is an exciting day for me and my staff as we welcome two fantastic people and basketball players to the Big Blue Nation," Mitchell said. "Both Blair and Rhyne are everything you look for in a player when you hit the recruiting trail. They both are outstanding athletes and playmakers that will add versatility to our team. Blair and Rhyne have terrific personalities, are fun to be around and are all-around tremendous additions to our program. We are just thrilled that both of them are Wildcats."

HOWARD, GREEN ON NAISMITH HS WATCH LIST

University of Kentucky women's basketball signees Rhyne Howard (Cleveland, Tenn.) and Blair Green (Harlan, Ky.) have been named to the 2017 Naismith Girls' High School Watch List, which annually names the top player in high school basketball. Howard and Green are two of just 50 players nationally to make the list.

MITCHELL TURNS PROGRAM AROUND

In 2009-10, Coach Mitchell implemented the "40 minutes of dread" style of play. Although UK doesn't play that style as much anymore, it started Kentucky on an impressive run of success.

- Recorded an impressive 216-68 overall record, including a 132-15 mark at home.
- Won 20-plus games every year, averaging 26.5 wins over the last seven years.
- Advanced to a school-record eight straight NCAA Tournaments, including three Elite Eight trips during that span with 15 NCAA Tournament wins.
- Nine top-four SEC finishes, including winning the SEC regular season title in 2012, its first in 30 years.
- Advanced to the SEC Tournament championship game four times
- Four SEC Player of the Year Award Winners
- Two SEC Freshman of the Year Award Winners

THE MAGIC "80"

The Wildcats hold a remarkable 341-23 (.936) record since 1974 when scoring 80 points or more. The last loss came at South Carolin on Feb. 26, 2017 when the Cats fell 95-87 in the regular-season finale. UK is 95-5 (.950) under Mitchell when scoring 80 points or more, including a 3-0 mark this season.

UK IN OVERTIME

UK is 29-26 all-time in overtime games, including a 10-3 mark under Matthew Mitchell, who is 12-5 in his 11-year career as a head coach in extra minutes.

KENTUCKY ALL-TIME

Kentucky is 791-516 (.605) in its 43rd year of varsity women's basketball, including 249-101 (.711) in 11 seasons under Matthew Mitchell. Win No. 750 came against Auburn on Jan. 17, 2016 in Memorial.

20+ WIN SEASONS UNDER MITCHELL

The Wildcats have won 20 or more games 18 times in 43 years of varsity basketball, including a school-record eight in a row. It's important to note that UK had just 10 20-win seasons in its first 33 years of varsity women's basketball, but has eight in 10 seasons of the Matthew Mitchell era.

SEC TOURNAMENT SEMIFINAL STREAK

The Wildcats advanced to the semifinals of the SEC Tournament for the eighth straight season, which is the longest active streak in the league.

THE KENTUCKY WBB COACHING STAFF HAS ...

Combined the Kentucky women's basketball coaching staff has compiled over 80 years of experience at the Division I level, including coaching or playing in a combined 38 NCAA Tournaments with eight Final Fours, four national championships and a WNBA Championship. Elzy and Butts are in their second stint in Lexington after serving on Mitchell's staffs before. Butts was an associate head coach on Mitchell's first staff at Kentucky before Elzy joined the staff for four successful seasons. Dunn, who is a Women's Basketball Hall of Famer, has over 40 years of coaching experience, including three decades in the collegiate ranks.

3 by Jaida Roper 2 by Kameron Roach

1 by Alyssa Rice

1 by Tatyana Wyatt

CATS HAVING TO REPLACE TWO ALL-AMERICANS IN 2017-18

A key task this season will be replacing the All-America production of Makayla Epps and Evelyn Akhator, who combined to average 33.6 of the team's 70.9 points last season. Even with the loss of Epps/Akhator, UK still returns 52.6% of its scoring, 58.0% of its rebounding, 50.3% of its made field goals, 76.9% of its made 3-pointers and 64.7% of its assists from last season. In all, the Wildcats return eight of 11 eligible players.

RECAPPING THE 2016-17 SEASON

Kentucky is coming off a 22-11 record last season that saw the Wildcats make a school-record eighth straight appearance in the NCAA Tournament. The Wildcats also hosted the first and second rounds of the event for the fourth straight season. UK finished No. 18 in The Associated Press Top 25 and No. 25 in the USA Today/Coaches Top 25. It was the eighth straight season the Wildcats have finished inside the top 25 of both national listings. Mitchell's 2016-17 squad, which finished with the No. 14 overall RPI in the final NCAA RPI report, played the second-toughest schedule in the nation in 2016-17 with 25 of its 33 games being played against teams that finished in the top 100 of the NCAA RPI report. The Wildcats played 13 games against top-25 RPI teams with four wins, while it had six wins against RPI top 50 teams.

CATS TABBED TO WBCA ACADEMIC TOP 25

UK ended the 2016-17 season with a 3.492 team grade point average, which ranked 24th nationally in the Women's Basketball Coaches Association's Academic Top 25 Team Honor Roll. Kentucky is the only Southeastern Conference team to make the WBCA Academic Top 25 and one of only three teams to claim the honor while also sitting top 20 in the final Association Press Top 25.

Matthew Mitchell has put an emphasis on academics since arriving on campus as the Wildcats have had a 3.0 team GPA or better each of the last eight semesters. Last fall, the Wildcats posted a 3.517 team GPA, which was the highest GPA for a semester in the Mitchell era. UK followed that with a 3.464 team GPA in the spring with four players earning 4.0s. Under Mitchell, 34 Wildcats have been tabbed to the SEC Academic Honor Roll and 100 percent of Mitchell's players have received their degrees.

SIX CATS PLAYING OVERSEAS

Kentucky women's basketball currently has six alumnae who signed professional contracts to play overseas for the 2017-18 season.

- Azia Bishop is playing for Feko Ilgaz in Turkey.
- Bria Goss is playing for Maccabi Raanana in Israel.
- DeNesha Stallworth and Jennifer O'Neill are playing Artego Bydg. in Poland.
- Janee Thompson is playing for Mark in Sweden.
- Evelyn Akhator is playing for Dynamo NR in Russia.
- Makayla Epps will go overseas and play at some point this year.

A WINNING INSTITUTION

Both the Kentucky men's and women's basketball team have been national contenders the past few years with great success on the court. UK has tallied a 564-120 combined record between its two programs since 2009-10. That record includes a 268-21 mark in Lexington. UK was one of three schools to have both men's and women's programs as a top four seed in the 2016 NCAA Tournament.

Both the UK men's and women's basketball teams have posted an eighth straight 20-win season in 2016-17. Kentucky is one of just three institutions (Duke and BYU) in the NCAA that have seen both their men's and women's basketball programs tally 20 or more wins in the last eight straight seasons.

MATTHEW AND JENNA MITCHELL DONATE \$1 MILLION TO UK ATHLETICS

In June of 2014, Coach Matthew Mitchell and his wife, Jenna, pledged \$1 million over the next 10 years to the University of Kentucky Athletics Department. The donation will provide UK Athletics \$100,000 per year over the next 10 years to be used for a variety of capital projects, including updates and renovations for football. The donation is the largest ever given by a UK athletics employee to the athletics department.

Matthew and Jenna have been very active in the Lexington community since arriving in Lexington. In October 2016, Matthew and Jenna were presented the Community Service Award by the Urban League of Lexington.

RUPP ARENA CHOSEN FOR 3 STRAIGHT NCAA REGIONAL TOURNAMENTS

For the first time since the women's basketball Final Four in 1986, Rupp Arena and the University of Kentucky hosted the NCAA regional tournament in 2016 and 2017 and will again 2018 for women's basketball. In 2018, Lexington will again play host at Rupp Arena, joined by Albany, N.Y. (Times Union Center), Kansas City, Mo. (Sprint Center) and Spokane, Wash. (Spokane Veterans Memorial Arena), with regional play taking place March 23-26.

CATS IN THE RECORD BOOK ...

Career 3PFG Made

- 1. Sara Potts, 271 2. Jennifer O'Neill, 197
- 3. A'dia Mathies. 177
- 4. Keyla Snowden, 176
- 5. Stacey Reed, 175
- 6. Jenny Pfeiffer, 162
- 7. MACI MORRIS, 129
- 8. Tiffany Wait, 115
- 9. Sam Mahoney, 113 10. Bria Goss, 112

Career Blocks

- 1. Sarah Elliott, 195
- 2. Victoria Dunlap, 178
- 3. Valerie Still, 156 4. Azia Bishop, 152
- 5. J. Humphrey, 107
- 6. Leslie Nichols, 102
- 7. Samarie Walker, 96
- 8. Laura Meadows, 95
- 9. Rita Adams/Shantia Owen, 81
- --- ALYSSA RICE, 67

1,000 Point Club

- 1. Valerie Still, 2,763
- 2. A'dia Mathies, 2,014
- Victoria Dunlap, 1,846
 Leslie Nichols, 1,797
- 5. Makayla Epps, 1,790
- 6. Samantha Mahoney, 1,601
- 7. Pam Browning, 1,598
- 8. Sara Potts, 1,563
- 9. Sarah Elliott, 1,502
- 10. Elisabeth Lukschu, 1,488
- 11. Selia "SeSe" Helm, 1,487
- 12. Stacey Reed, 1,482 13. Jennifer O'Neill, 1,449
- 14. Tiffany Wait, 1,445
- 15. Jodie Whitaker, 1,433
- 16. Kristi Cushenberry, 1,358
- 17. Belitta Croley, 1,339
- 18. Bria Goss, 1,318
- 19. Stacy McIntyre, 1,215 20. Maria Donhoff, 1,187
- 21. LaTonya McDole, 1,180
- 22. Lea Wise, 1,179
- 23. Patty Jo Hedges, 1,176
- 24. Jocelyn Mills, 1,170
- 25. Karen Mosley, 1,135
- 26. Janet Timperman, 1,080
- 27. Tedra Eberhart, 1,071 28. Kim Denkins, 1.057
- 29. Debbie Miller, 1,031
- 30. Laura Meadows, 1,024 Janee Thompson, 1,024
- 32. Sandy Harding, 1,023
- --- MACI MORRIS, 822
- --- TAYLOR MURRAY, 700

WHEN WAS THE LAST TIME ...

SCORING

A player scored 40+ points: 42, Makayla Epps vs. Miss. State, 1-12-15

A player scored 30+ points: 30, Makayla Epps vs. Belmont, 3-17-17

A player scored 25+ points: 30, Makayla Epps vs. Belmont, 3-17-17

- A player scored 20+ points: 20 by Maci Morris/Tatyana Wyatt, vs. Evansville, 12-5-17
- Player came off the bench to score 20 or more points: 20, Tatyana Wyatt vs. Evansville, 12-5-17
- Two players score 20 or more points in a game: 20 by Maci Morris/ Tatyana Wyatt, vs. Evansville, 12-5-17
- Three players had 20 or more points in a game: vs. Morehead St., 11-18-15 (28, Alexis Jennings; 22, Janee Thompson; 21 Makayla Epps) Two players score 30 points or more in a game: n/a
- A player record five or more consecutive 20-plus point games: 7 by Kim Denkins (27 vs. Indiana, 12-8-95; 22 vs. Florida, 12-16-95; 20 vs. Syracuse, 12-21-95; 24 vs. Miami (OH), 12-32-95; 21 vs. Duke, 12-29-95; 31 vs. N.C. State, 12-30-95; 20 vs. Ole Miss, 1-3-96)
- A player record four or more consecutive 20-plus point games: 4 by Makayla Epps (20 vs. Ole Miss, 1-26-17; 20 at Missouri, 1-30-17; 23 vs. South Carolina, 2-2-17; 23 vs. Vandy, 2-5-17)
- A player record three or more consecutive 20-plus point games: 3 by Makayla Epps (31 vs. South Carolina, 3/4/17; 30 vs. Belmont, 3-17-17; 21 vs. Ohio State, 3-19-17)
- A player record back-to-back 20-plus point games: 3 by Makayla Epps (31 vs. South Carolina, 3/4/17; 30 vs. Belmont, 3-17-17; 21 vs. Ohio State, 3-19-17)
- A player record back-to-back 30-plus point games: Makayla Epps 31 vs. S. Carolina, 3-4-17; 30 vs. Belmont, 3-17-17
- A player score 15 or more points in the 1st half: 18, Maci Morris vs. Evansville, 12-5-17
- A player score 15 or more points in the 2nd half and OT: 17, Maci Morris at Washington State, 11-19-17
- A player score 20+ points in the 1st half: 20, Taylor Murray vs. Sacramento State, 11-10-17
- A player score 20+ points in the 2nd half and OT: 22, Evelyn Akhator vs. Miss. State, 2-23-17
- A player hit a last-second shot to win the game: Makayla Epps vs. Mississippi State, 2-23-17 (hit the game-winning basket with 8.7 remaining in the contest to put Kentucky up 77-75 in OT)
- A freshman score 25 points or more: 27, Alexis Jennings vs. Tennessee State, 12-28-14

All five starters in double figures: vs. Oklahoma, 3-21-16 No player scored in double figures: vs. LSU, 1-16-03

DOUBLE-DOUBLES

- A player record a double-double: Tatyana Wyatt (20pts/10rebs), vs. Evansville, 12-5-17
- 10-20 Game: Evelyn Akhator (14pts/23rebs), vs. Ohio State, 3-19-17

20-20 Game: Valerie Still (42 pts/20 rbs) vs. Charleston, 12-19-82

- 20-10 Game: Tatyana Wyatt (20pts/10rebs), vs. Evansville, 12-5-17
- **30-10 Game:** Victoria Dunlap (33 pts/18 rbs) vs. Butler, 11-15-09 More than one player with a double-double in the same game:
- Evelyn Akhator (20 pts/11 rbs) and Taylor Murray (11 pts/13 rbs) at LSU, 1-19-17
- Three players with a double-double in the same game: Alexis Jennings (28pts/13rebs), Evelyn Akhator (12pts, 16rebs), Makayla Epps (21pts, 11rebs,12asts) vs. Morehead State, 11-18-15
- A player record back-to-back double-doubles: Makenzie Cann (2) (15pts/10rebs) at Wash. State, 11-19-17; (15pts/10rebs) vs. Morehaed State, 11-22-17
- More than one player record back-to-back double-doubles: Victoria Dunlap (11 pts/12 rbs) and Eleia Roddy (13 pts/10 rbs) vs. NCAT, 1-1-09; Victoria Dunlap (20 pts/15 rbs) and Eleia Roddy (11 pts/10 rbs) vs. Miami (Ohio), 1-3-09

- Double-Double in Points and Rebs: Tatyana Wyatt (20pts/10rebs) vs. Evansville, 12-5-17
- Double-Double in Points and Assists: Janee Thompson (16 pts/10 ast) vs. LSU, 2-7-16
- Double-Double in Points and Blocks: n/a
- Double-Double in Points and Steals: Leslie Nichols (18 pts/11 steals) vs. Louisville, 2-14-86
- A player record four or more consecutive double-doubles: 5 by Evelyn Akhator (10pts/14rebs) vs. Washington, 3-25-16, (18pts/10rebs) vs. Miami, 11-11-16, (28pts/13rebs) vs. Albany, 11-12-16, (17pts/11rebs) vs. New Hampshire, 11-17-16, (12pts/14rebs) at Colorado, 11-19-16
- A player record five or more consecutive double-doubles: 5 by Evelyn Akhator (10pts/14rebs) vs. Washington, 3-25-16, (18pts/10rebs) vs. Miami, 11-11-16, (28pts/13rebs) vs. Albany, 11-12-16, (17pts/11rebs) vs. New Hampshire, 11-17-16, (12pts/14rebs) at Colorado, 11-19-16
- A player record a triple-double in a game: (2nd in school history) Makayla Epps, vs. Morehead State, (21pts, 12ast, 11 rebs) 11-18-15
- A player record a perfect game (at least five FGs made): Makayla Epps vs. Middle Tennessee, 12-12-14 (6-of-6 FGs)
- 5 or more players score in double figures: 5 at S. Carolina (2-26-17) -Epps (10), Cann (15), Akhator (14), Murray (29), Morris (14)
- 6 or more players score in double figures: 6 vs. New Hampshire (11-17-16) - Makenzie Cann (20), Eveyln Akhator (17), Makayla Epps (14), Jessica Hardin (11), Alyssa Rice (10), Maci Morris (10)
- 7 or more players score in double figures: 8 vs. Lipscomb (11-21-13) - Stallworth (14), Walker (10), Thompson (16), Goss (18), Evans (12), O'Neill (11), Pinkett (15), Harper (12)

FIELD GOALS

Made 12 FG in a game: 12, Makayla Epps vs. S. Carolina, 3-4-17 Made 13 FG in a game: 13, Makayla Epps vs. Washington, 3-25-16 Made 14 FG in a game: 18, Makayla Epps vs. Mississippi State, 1-12-15 Made 15 FG in a game: 18, Makayla Epps vs. Mississippi State, 1-12-15 Made 16 FG in a game: 18, Makayla Epps vs. Mississippi State, 1-12-15 Made 17 FG in a game: 18, Makayla Epps vs. Mississippi State, 1-12-15 Made 17 FG in a game: 18, Makayla Epps vs. Mississippi State, 1-12-15 Made 18 FG in a game: 18, Makayla Epps vs. Mississippi State, 1-12-15

FIELD GOALS ATTEMPTED

Attempted 29 FG in a game: 30, Makayla Epps vs. Miss. State, 1-12-15 Attempted 28 FG in a game: 30, Makayla Epps vs. Miss. State, 1-12-15 Attempted 26 FG in a game: 26, Makayla Epps vs. S. Carolina, 3-4-17 Attempted 25 FG in a game: 26, Makayla Epps vs. S. Carolina, 3-4-17 Attempted 24 FG in a game: 26, Makayla Epps vs. S. Carolina, 3-4-17 Attempted 23 FG in a game: 23, Makayla Epps vs. Ohio State, 3-17-19 Attempted 21 FG in a game: 23, Makayla Epps vs. Ohio State, 3-17-19 Attempted 21 FG in a game: 23, Makayla Epps vs. Ohio State, 3-17-19 Attempted 20 FG in a game: 23, Makayla Epps vs. Ohio State, 3-17-19 Attempted 20 FG in a game: 23, Makayla Epps vs. Ohio State, 3-17-19

THREE-POINTERS

A player with 5 in a game: 5, Maci Morris at Baylor, 11-30-17 A player with 6 in a game: 6, Makenzie Cann, vs. New Hamp., 11-17-16 A player with 7 in a game: *7, Sara Potts vs. Chattanooga, 3-20-05 (7-14) Attempted 10 or more in a game: 10, Jennifer O'Neill vs. Vandy, 3-5-15

FREE THROWS

Made 10 FT in a game: 10, Taylor Murray at Missouri, 1-30-16 Made 11 FT in a game: 12, Makayla Epps at Ole Miss, 01-21-16 Made 12 FT or more in a game: 12, Makayla Epps at Ole Miss, 01-21-16 Attempted 10 FT in a game: 10, Makayla Epps vs. Vandy, 2-5-17 Attempted 11 FT in a game: 12, Evelyn Akhator, vs. Wash. St., 12-21-16 Attempted 12 FT in a game: 12, Evelyn Akhator, vs. Wash. St., 12-21-16 Attempted 15 or more FTs in a game: 15, Makayla Epps vs. Miami,

WHEN WAS THE LAST TIME ...

Hit 100% (10 or more attempts): Taylor Murray, 01-30-17 (10-10)

REBOUNDS

- A player with 10+ rebounds: 10, Tatyana Wyatt vs. Evansville, 12-5-17 A player with 11+ rebounds: 12, Taylor Murray at Montana, 11-16-17 A player with 12+ rebounds: 12, Taylor Murray at Montana, 11-16-17 A player with 13+ rebounds: 23, Evelyn Akhator vs. Ohio St., 3-19-17 A player with 14+ rebounds: 23, Evelyn Akhator vs. Ohio St., 3-19-17 A player with 15+ rebounds: 23, Evelyn Akhator vs. Ohio St., 3-19-17 A player with 16+ rebounds: 23, Evelyn Akhator vs. Ohio St., 3-19-17 A player with 17+ rebounds: 23, Evelyn Akhator vs. Ohio St., 3-19-17 A player with 18+ rebounds: 23, Evelyn Akhator vs. Ohio St., 3-19-17 A player with 19+ rebounds: 23, Evelyn Akhator vs. Ohio St., 3-19-17 A player with 20+ rebounds: 23, Evelyn Akhator vs. Ohio St., 3-19-17 A player with 21+ rebounds: 23, Evelyn Akhator vs. Ohio St., 3-19-17 A player with 25+ rebounds: *27, Valerie Still vs. National College, 2-9-82 A player with back-to-back games with 15+ rebounds: Evelyn Akhator 15 rebs at Alabama (1-12-17); 16 rebs vs. Georgia (1-15-17)
- 10+ Rebs in three consecutive games: 3, Evelyn Akhator (3-4-17 to 3-1917
- 10+ Rebs in four consecutive games: 5, Evelyn Akhator (3-25-16 -11-19-16)
- 10+ Rebs in five consecutive games: 5, Evelyn Akhator (3-25-16 -11-19-16
- 10+ Rebs in six consecutive games: 7, Eleia Roddy (2008)
- Two players grab 10+ rebounds in a game: 11, Akhator; 13, Murray at LSU. 1-19-17
- Three players grab 10+ rebounds in a game: 16, Akhator; 13, Jennings; 11, Epps vs. Morehead State, 11-18-15

ASSISTS

- A player with 8 or more assists in a game: 8, Taylor Murray at Washington State, 11-19-17
- A player with 9 or more assists in a game: 11, Taylor Murray vs. Florida, 2-19-17
- A player with 10 or more assists in a game: 11, Taylor Murray vs. Florida, 2-19-17
- A player with 11 or more assists in a game: 11, Taylor Murray vs. Florida, 2-19-17
- A player with 12 or more assists in a game: 12, Makayla Epps vs. Morehead State, 11-18-15

BLOCKS

- A player with 5 or more blocks in a game: 5, Dorie Harrison vs. Evansville, 12-5-17
- A player with 6 or more blocks in a game: 6, Alexis Jennings vs. Oklahoma, 3-21-16
- A player with 7 or more blocks in a game: *7, DeNesha Stallworth vs. Texas A&M, 2-18-13

STEALS

A player with 5 steals in a game: 6, Taylor Murray at Arkansas, 2-17-17 A player with 6 steals in a game: 6, Taylor Murray at Arkansas, 2-17-17 A player with 7 steals in a game: 7, Janee Thompson vs. TSU, 12-28-14 A player with 8 steals in a game: 9, A'dia Mathies vs. Neb.-Omaha, 11-23-11 A player with 9 steals in a game: 9, A'dia Mathies vs. Neb.-Omaha, 11-23-11 A player with 10 steals in a game: 10, Erica Jackson vs. EKU, 2-16-99 A player with 11 or more steals in a game: *11, Leslie Nichols vs. Louisville, 2-14-86

MINUTES

Played every minute of a game: 40 Makayla Epps vs. Belmont, 3-17-17 Played over 40 minutes: 44, Makayla Epps/Evelyn Akhator vs. Miss. State, 2-23-17

Played over 45 minutes: 45, Makayla Epps & Makenzie Cann at Louisville. 12-4-16

Played over 50 minutes: 51, Kastine Evans vs. Baylor - 40T, 12-6-13

FOULS

Four or more UK players foul out in a game: Jennifer Humphrey, Sarah Elliott, Chanté Bowman, Brittany Edelen vs. Louisville, 12-3-06

THE LAST TIME KENTUCKY...

Won a game by 20 or more pts: +38 (100-62) vs. Evansville, 12-5-17 Won an SEC game by 20 or more pts: +32 (89-57) vs. Ole Miss, 1-26-17 Won a game by 30 or more pts: +38 (100-62) vs. Evansville, 12-5-17 Won an SEC game by 30 or more pts: +32 (89-57) vs. Ole Miss, 1-26-17 Won a game by 40 or more pts: +49 (92-53) vs. UNH, 11-17-16 Won an SEC game by 40 or more points: +44 (97-53) vs. Auburn, 1-20-13 Won a game by 50 or more pts: +54 (85-31) vs. UNC Asheville, 3-19-16 Won an SEC game by 50 or more pts: *+53 (100-47) vs. Miss. State, 1-17-13 Won a game by 60 or more pts: +68 (92-24) vs. Jackson St., 11-29-15 Won a game by 70 or more pts: +75 (100-25) vs. Jacksonville St., 11-15-11 Scored 100 pts or more in a game: 100 vs. Evansville, 12-5-17 Scored 100 pts or more in an SEC game: 108 vs. Ole Miss, 2-13-14 Scored 90 points or more in a game: 100 vs. Evansville, 12-5-17 Scored 90 points or more in three straight games: 96 vs. Wagner, 11-10-13; 103 vs. Georgia Southern, 11-13-13; 96 vs. Central Michigan, 11-17-13 Scored 90 points or more in four straight games: 4 - 96 vs. Wagner, 11-10-13; 103 vs. Georgia Southern, 11-13-13; 96 vs. Central Michigan, 11-17-13, 116 vs. Lipscomb 11-12-13 Scored 80 points or more in a game: 100 vs. Evansville, 12-5-17 Scored 50 points or more in the first half: 55 vs. Evansville, 12-5-17 Scored 50 points or more in the second half: 50 vs. Florida, 3-4-16 Scored 60 points or more in first half: 60 vs. Grambling, 12-29-13 Scored 60 points or more in second half: 60 vs. Ole Miss, 2-13-14 Lost a game by 20 or more points: -37 (90-63) at Baylor, 11-30-17 Lost a game by 30 or more points: -30 (93-63) vs. South Carolina, 3-5-16 Lost a game by 40 or more points: -44 (39-83) vs. Tennessee, 1-27-2001 Lost an SEC game by 40 or more pts: -44 (39-83) vs. Tennessee, 1-27-01 Lost a game by 50 or more points: -72 (38-110) vs. Tennessee, 1-21-01 Lost a game by 60 or more points: -72 (38-110) vs. Tennessee, 1-21-01 Lost a game by 70 or more points: -72 (38-110) vs. Tennessee, 1-21-01 Allowed 100 points: 130 by Baylor, 12-6-13 Allowed 90 or more points: 90 by Baylor, 11-30-17 Scored fewer than 50 points: 48 vs. Louisville, 12-2-12 Scored fewer than 40 points: 36 vs. LSU, 12-18-2005 Scored fewer than 25 points in a half: 23 (1st) vs. S. Carolina, 2-2-17 Scored fewer than 20 points in a half: 17 (1st) at Arizona State, 11-15-15

Held opponent to 50 points or fewer: 34 vs. Gardner-Webb, 11-12-17 Held opponent to 40 points or fewer: 34 vs. Gardner-Webb, 11-12-17 Held opponent to 30 points or fewer: 24 by Jackson St., 11-29-15

- Held opponent to 20 pts or fewer in the 1st half: 16 vs. Gardner-Webb, 11-12-17
- Held opponent to 20 pts or fewer in the 2nd half: 18 vs. Gardner-Webb, 11-12-17
- Held SEC opp. to 20 pts or fewer in the 1st half: 20 at Arkansas, 2-16-17
- Held an opponent to 10 points or fewer in the first half: *9 by Charleston Southern, 12-10-04
- Held an opponent to 10 points or fewer in the second half: *7 by Jackson St., 11-29-15

Won a game after trailing at the half: at Wash. State, 11-19-17 (35-34) Won a game after trailing 10+ at the half: at Arizona St., 11-15-15 (29-17) Won an SEC game after trailing at the half: vs. Miss. ST., 2-23-17, (31-30)

WHEN WAS THE LAST TIME ...

Won after trailing at the half at home: vs. Miss. State, 2-23-16 (31-30) Won a game after trailing at the half on the road: at Wash. State, 11-19-17 (35-34) Scored 100 or more points and lost: n/a Scored 80 points or more and lost: at S. Carolina, 2-26-175 (95-87) Scored 50 points or fewer and won: 48 vs. Louisville, 12-2-12 Game decided by one point: vs. Tennessee, 1-25-16 (W, 64-63) Game decided by two points: vs. Mizzou, 1-5-17 (W, 64-62) Game decided by three points: vs. Belmont, 3-17-17 (73-70) Shot 50 percent or better vs. non-conference opponent: 57.1% (40of-70) vs. Evansville, 12-5-17 Shot 50% or better vs. SEC opponent: 58.6% (34-58) vs. Ole Miss, 1-26-17 Shot 50 percent or better in consecutive games: two - NKU (55.2%) 12-2-15; Louisville (51.8%) 12-10-15 Shot 55 percent or better: 57.1 vs. Evansville, 12-5-17 Shot 60 percent or better: 60.7 vs. Arkansas, 2-18-07 Shot 70 percent or higher in a half: 72.2 (2nd half) vs. Liberty, 3-20-10 Shot 60 percent or higher from 3: 61.1 vs. Colorado, 11-22-15 Shot 30 percent or lower: 30.0 vs. Duke, 12-29-16 (18-of-60) Shot 20 percent or lower: 20.0 vs. Georgia, (12-of-60), 3-02-07 Shot 15% or lower in a half: 13.6 (1st half) vs. USC (3-of-22), 3-2-08 Held an opponent to lower than 30 percent: 29.8% (14-of-47) by Marshall, 11-26-17 Held an opponent to lower than 20 percent: 15.6% (7-of-45) by Jackson State, 11-29-15 Held an opponent to lower than 15 percent in a half: 4.2% (2nd half) vs. Jackson State, 11-29-15 Opponent shot 50 percent or better: 53.8% by Baylor (35-of-65), 11-30-17 Opponent shot 60 percent or better: 61.8% by S. Carolina (34-of-55), 2-26-17 Opponent shot 50 percent or better in consecutive games: Two straight - Florida, 58.0% (29-of-50), 1-31-16; South Carolina, 52.0% (26-of-50), 2-4-16 Did not hit a 3-pointer: vs. Middle Tenn., 12-9-16 (0-of-9) Held opponent without a 3-pointer: Texas A&M (0-3), 2-28-16 Held consecutive opponents without a 3-pointer: Delaware State, 11-10-12 (0-of-0) and Baylor, 11-13-12 (0-3) Opponent hit 10 or more 3-pointers: 11 by Mizzou, 1-5-17 Hit 10 or more 3-pointers: 11 at Baylor, 11-30-17 Hit 11 or more 3-pointers: 11 at Baylor, 11-30-17 Hit 12 or more 3-pointers: 12 vs. New Hampshire, 11-17-16 Hit 13 or more 3-pointers: *14 vs. Mississippi State, 1-8-12 (14-of-30) Pulled down 60 or more rebounds: *67 vs. Morehead State, 11-18-15 Pulled down 65 or more rebounds: *67 vs. Morehead State, 11-18-15 Had 20 or more Reb. than Opp: 25 vs. Marshall, 11-26-17 (47-22) Had 30 or more assists in a game: 32 vs. Morehead St., 11-18-15 Had 20 or more assists in a game: 23 vs. Evansville, 12-5-17 Had 20 or more assists in three straight games: 4 - 32 vs. Morhead St.,11-18-15; 24 vs. Colorado 11-22-15; 26 vs. Eastern Michigan 11-25-15; 22 vs. Jackson State 11-29-15 Had 20 or more assists in four straight games: 32 vs. Morhead St., 11-18-15; 24 vs. Colorado 11-22-15; 26 vs. Eastern Michigan 11-25-15; 22 vs. Jackson State 11-29-15 Had 20 or more assists in five straight games: 26 vs. Louisville (2/23/82); 25 vs. Alabama (2/26/82); 29 vs. LSU (2/27/82), 27 vs. Tennessee (2/28/82) and 24 vs. Illinois (3/14/82) Had 19 or more blocks in a game: *19 vs. North Carolina A&T, 12-6-05 Had 10 or more blocks in a game: 10 vs. Evansvillee, 12-5-17 Opponent had 10 or more blocks in a game: 10 vs. Ohio State, 3-19-17 Had 10 or more steals in a game: 11 vs. Vanderbilt, 2-5-17 Had 20 or more steals in a game: 24 vs. Georgia Southern, 11-13-13

Had 25 or more steals in a game: *28 vs. West Virginia, 12-12-93 Opponent had 10 or more steals in a game: 10 by Alabama, 1-12-17 Forced 30 or more turnovers in a game: 37 vs. Jackson State, 11-29-15 Forced 30 or more turnovers in an SEC game: 31 vs. Tennessee, 3-3-13 Forced 40 or more turnovers in a game: *49 vs. ARK-Pine Bluff, 12-11-11 Committed 30 or more turnovers in a game: 30 at Florida, 1-31-16 Committed 30 or more turnovers and won: 34 vs. Green Bay, 3-19-12 Committed five turnovers or fewer: 5 vs. New Hampshire, 11-17-16 Committed 10 turnovers or fewer in a non-con game: 6 vs. Evansville, 12-5-17

- Committed 10 turnovers or fewer in an SEC game: 10 vs. S. Carolina, 3-4-17
- **Committed more turnovers than the opponent:** at Washington State (17-12), 11-19-17
- **Opponent committed fewer than 10 turnovers:** 6 by Ohio St., 3-19-17
- Attempted 40 FT: 42 vs. Tennessee St., 3-20-15
- Attempted fewer than five FT: 4 vs. South Carolina, 1-13-11
- Made 30 FT: 31 vs. Tennessee St., 3-20-15
- Made 40 FT: 49* vs. Baylor, 12-6-13
- Hit 100 percent from the free-throw line (min. 10 made): *12-of-12 vs. Missouri, 1-13-13
- Won an overtime game: vs. Miss. State, 2-23-17, (78-75) (H) 10T
- Lost an overtime game: vs. Arizona State, 12-11-16 (73-71) (A) 10T

Played a double-overtime game: vs. Miss. State, 2-12-15 (92-90) (H)
Played a triple-overtime game: vs. Baylor, 12-6-13 (133-130) (N) 4OT
Played a quadruple-overtime game: vs. Baylor, 12-6-13 (133-130) (N) 4OT
Started three freshmen in a game: (Evans, Conwright, Drake) vs. UTC, 12-11-10

- Started four freshmen in a game: (Mendeng, Helm, Hawthorne, Stoglin) vs. Tennessee, 1-27-2001
- Defeated a Top-5 opponent: 2-23-17 #22/rv UK 78 #3/2 vs. Miss. State 75 (OT) (H)
- Defeated a Top-10 opponent: 2-23-17 #22/rv UK 78 #3/2 vs. Miss. State 75 (OT) (H)
- Defeated a Top-25 opponent: 2-23-17 #22/rv UK 78 #3/2 vs. Miss. State 75 (OT) (H)

Defeated a Top-25 non-conference opponent at home: 12-1-16 - #17 UK 82 - #12 Oklahoma 68 (H)

- Defeated a Top-25 non-conference opponent on the road: 11-15-15 -#17/18 UK 68 - #15/15 Arizona State 64 (A)
- Defeated a Top-25 opponent at a neutral site: 3-4-16 #13/13 UK 92 -#25/24 Florida 69 (N) - SEC Tournament Quarterfinals
- Defeated a Top-10 SEC opponent at home: 2-23-17 #22/rv UK 78 #3/2 vs. Miss. State 75 (OT) (H)
- Defeated a Top-25 SEC opponent at home: 2-23-17 #22/rv UK 78 #3/2 vs. Miss. State 75 (OT) (H)
- Defeated a Top-25 opponent on the road: 2-18-16 #16/16 UK 83 #14/14 Mississippi State 60 (A)
- Defeated a Top-25 SEC opponent on the road: 2-18-16 #16/16 UK 83 #14/14 Mississippi State 60 (A)
- Defeated a Top-10 opponent on the road: 12-7-14 UK 77 #7/7 Louisville 68 (A)
- Defeated a Top-10 SEC opponent on the road: 2-16-14 UK 75 #8/8 Tennessee 71 (A)
- Was defeated by an unranked opp. (while ranked) at home: vs. Texas A&M (77-68), 1-8-17 (#24/rv)
- Was defeated by an unranked opp. (while ranked) on the road: at Missouri (73-67), 1-30-17 (#25/nr)
- Was defeated by an unranked opp. (while ranked) at a neutral site: vs. Illinois (77-71), 11-27-14 (#9/10)
- * Denotes a school record

Head Coach Matthew Mitchell

UK's All-Time Winningest Coach



11th Season at Kentucky

• Became UK's all-time winningest coach on March 3, 2013 with 139 wins in just six seasons.

- Has 102 career SEC wins, which ranks 10th most in league history
- Two-time AP SEC Coach of the Year (2010 & 2012).
- Led UK to postseason event every season. (2 WNIT, 8 NCAA)
 School-record eight consecutive NCAA Tournament appearances.
- Three NCAA Elite Eight finishes. (2010, 2012 and 2013)
- Five Sweet 16 appearances. (2010, 2012, 2013, 2014, 2016)
- Led UK to its first SEC Regular Season Championship in 30 years
- during the 2011-12 season.
- Nine top-four finishes in the SEC in his 10 seasons.

Four SEC Tournament title game appearances in the last six years. (2010, 2011, 2013, 2014)

• 132 consecutive appearances in the AP Top 25 poll from 2009-10 to 2016-17 (eighth longest streak in poll history.)

• School-record eight straight 20-win seasons.

• Compiled an impressive 152-29 (.839) mark at home (includes Rupp Arena), including a 132-15 (.897) over the last eight seasons.

- Led UK to a school-record 30 wins in 2012-13.
 Led UK to a school record 12 SEC wins in 2012-13.
- Led UK to a school-record 13 SEC wins in 2011-12 and 2012-13.
- Sixteen NCAA Tournament wins.
- Forty-seven wins over ranked opponents, including 16 over top 10.

Seven top-20 recruiting classes, including the nation's fifth-ranked class in 2009-10 and 2012-13 and 16th-ranked class in 2016-17.
Has coached 18 All-Conference Performers, including two who were named SEC Player of the Year in Victoria Dunlap (twice) and A'dia Mathies (twice), two who were SEC Freshman of the Year winners in A'dia Mathies and Bria Goss, and two SEC (Co) 6th Women of the Year winners in Keyla Snowden and Jennifer O'Neill (2014 and

2015).

A UK player won the AP SEC Player of the Year 4 straight years, the 1st SEC school to accomplish that feat.
 Under his leadership, 34 different players have been named to the SEC Academic Honor Roll, seven have been All-SEC Freshmen honorees, three were named All-Americans, including just the second State Farm/WBCA All-American in school history in Victoria Dunlap and one player (Chelsea Chowning) was named an Academic All-American, the first in school history.

named an Academic All-American, the first in school history.
 Five WNBA draft picks, including three in the first round - Dunlap was UK's first WNBA first round draft pick when she was chosen as the 11th overall pick in the 2011 WNBA Draft and A'dia Mathies was selected 10th overall by the Los Angeles Sparks in the 2013 draft. Last year, Evelyn Akhator became UK's highest ever pick when she went third overall to the Dallas Wings before Makayla Epps went 33rd overall to Chicago. DID YOU KNOW?

· Coach Mitchell and his three brothers (David, Mark, Stephen) are all Eagle Scouts.

Named an honorary Rotarian in the Lexington chapter in 2011.

Has three daughters, Lacy Lea Arant, Saylor Rose and Presley Blue ... Lacy is a 2012 graduate of

Mississippi State ... Daughter, Saylor Rose, is named after former Wildcat, Victoria Essence Rose Dunlap.

Became a grandfather in October 2017 as Lacy and her husband Stephen had their first son.

 Used to be the lead singer of a band called "Coach Mitchell and the B Team" and is now the lead singer of "Matthew Mitchell and the Go Big Blue Band" which played prior to the football team's season opener at The New CWS.

• Gave \$100,000 of his new seven-year contract (May, 2012) back to the University of Kentucky for academic purposes.

• In 2014, pledged \$1 million over the next 10 years to UK Athletics through the Mitchell Family Foundation.

• In 2016, Matthew and Jenna were presented the Community Service Award by the Urban League of Lexington.

-					
Year	School	Pos.	Record	SEC	Postseason
17-18	Kentucky	Head Coach	8-1	0-0	n/a
16-17	Kentucky	Head Coach	22-11	11-5	NCAA Second Round/SEC Semifinals
15-16	Kentucky	Head Coach	25-8	10-6	NCAA Sweet 16/SEC Semifinals
14-15	Kentucky	Head Coach	24-10	10-6	NCAA Second Round/SEC Semifinals
13-14	Kentucky	Head Coach	26-9	10-6	NCAA Sweet 16/SEC Tournament Finals
12-13	Kentucky	Head Coach	30-6	13-3	NCAA Elite Eight/SEC Tournament Finals
11-12	Kentucky	Head Coach	28-7	13-3	NCAA Elite Eight/SEC Regular Season Champions
10-11	Kentucky	Head Coach	25-9	11-5	NCAA Second Round/SEC Tournament Finals
09-10	Kentucky	Head Coach	28-8	11-5	NCAA Elite Eight/SEC Tournament Finals
08-09	Kentucky	Head Coach	16-16	5-9	WNIT Second Round
07-08	Kentucky	Head Coach	17-16	8-6	WNIT Quarterfinals/SEC Tournament Semifinals
06-07	Morehead St.	. Head Coach	14-16		Third-place OVC finish
05-06	Morehead St.	. Head Coach	16-13		OVC Tournament Semifinals
04-05	Kentucky	Asst. Coach	18-16		WNIT final four
03-04	Kentucky	Asst. Coach	11-17		-
02-03	Florida	Asst. Coach	9-19		-
01-02	Florida	Asst. Coach	18-11		NCAA Tournament
2000-01	Florida	Asst. Coach	24-6		NCAA Tournament
1999-00	Tennessee	Grad. Asst.	33-4		NCAA Runner-up

MITCHELL VS. OPPONENTS

Alahama	UK	Overall
Alabama	2-0	11-2 2-0
Alabama A&M Albany. Alcorn State . Appalachian State .	1-0	1-0
Alcorn State	1-0	1-0 1-0
Appalacinan state Arizona State. Arkansas Pine-Bluff Auburn Austin Peay. Baylor Belmont	1-1	1-1
Arkansas	11-1	11-1
Auburn	11-3	2-0 11-3
Austin Peay.	-	4-1
Baylor	2-3	2-3 2-0
Dilignaticon	-	1-0
Bradley	1-0	1-0 1-0
Butler	1-0	1-0
Central Michigan	- 2-0	1-0 2-0
Chattanooga	1-0	1-0
Cincinnati	2-0	2-0 1-0
Colorado	1-1	1-0
Boston Butler Central Michigan Chattanooga Cincinnati College of Charleston Colorado Conorado Conceticut Dayton	0-2	0-2
Dayton Delaware Delaware State.	1-1	1-1 1-0
Delaware State	1-0	1-0
DePaul.	2-0	2-0 2-4
Duke	1-1	1-1
Eastern Illinois	-	3-1 3-1
Eastern Michigan	1-0	1-1 1-1
Eastern Michigan Evansville Florida	1-0	1-1 11-5
Florida Atlantic.	11-4	1-0
Florida A&M	1-0	1-0
Furman . Gardner-Webb	1-0	1-0 1-0
Georgia	9-7	9-7
Georgia Southern.	1-0	1-0 1-1
Gonzaga	1-0	1-0
Grambling State	1-0	2-0 1-0
Gardner-Webb Georgia Georgia Southern. George Washington. Gonzaga Grambling State. Green Bay. Hampton. High Point.	1-0	1-0
High Point.	1-0	1-0 0-1
IUPUI	1-0	1-1
Jackson State	1-0	1-0
Jacksonville StateJames Madison	1-0	4-1 1-0
Kentucky Christian	-	1-0
Lipscomb.	2-0	1-0 2-0
Jacks Solvine State James Madison Kentucky Christian Liberty Lipscomb Long Island LSU	1-0	1-0
Louisville	6-4	8-8 6-4
Marist	2-0	2-0 1-2
Marshall	0-1	0-1
Marquette	2-0	2-0 1-0
Miami (Fla.) Miami Ohio Michigan	4-0	4-0
		0-2 1-0
Middle Tennessee Minnesota Mississippi State Mississippi Valley State Missouri Montana	6-2	6-2
Minnesota	0-1	0-1 12-2
Mississippi Valley State	2-0	2-0
Missouri	5-1	5-1 1-0
Woreneau State	0-0	8-0
Murray State	1-0	2-3 1-0
Navy Nebraska. Nebraska Omaha	1-0	1-0
Nebraska Omaha	1-0	1-0 1-0
New Hampshire	1-0	1-0
Northern Kentucky	0-1	2-0 0-1
North Carolina	1-0	1-0
Ohio State.	0-1	1-1 0-1
Oklahoma	3-1	3-1
Ole Miss	0-1	8-3 0-1
Pepperdine	1-0	1-0
Pikeville College	- 1-0	1-0 1-0
Rice	. 1-0	1-0
Sacramento State	2-0	1-0 3-3
Samford	1-0	3-3 1-0
South Alabama.	1-0	1-0 10-13
South Carolina	2-0	2-0
South Florida	1-0	1-0 1-3
Southern Miss	2-0	2-0
Syracuse	1-0	1-0 5-13
Tennessee-Chattanooga	2-0	2-0
Tennessee-Martin	2-0	5-2 3-0
Tennessee Tech	. 2-0	3-4
Texas Τexas Δ&M	0-1	0-1 4-3
UC Santa Barbara	. 3-0	3-0
UNC Asheville	1-0	1-0 12-4
Virginia Tech.	-	0-1
Wagner	. 1-0	1-0 0-1
Washington State	2-0	2-0
Western Kentucky	0-2	0-3 1-0
William & Mary	0-1	0-1
Wright State	1-0	1-0 1-0
Xavier	0-2	0-3
Yale	1-0	1-0 279-130

MISCELLANEOUS STATS

LEADING SCORER		SEASON DOUBL
Taylor Murray	2	Makenzie Cann
Maci Morris	5	Maci Morris
Alyssa Rice	2	Taylor Murray
Tatyana Wyatt	1	Alyssa Rice
LEADING REBOUNDER		Tatyana Wyatt
Makenzie Cann	2	TECHNICAL FOU
Dorie Harrison	3	Kentucky
Maci Morris	1	Opponent
Taylor Murray	1	
Alyssa Rice	1	UK'S FIRST SUBS
Tatyana Wyatt	1	Jaida Roper
		Amanda Paschal
LEADER IN ASSISTS		Dorie Harrison
Makenzie Cann	1	Tatyana Wyatt
Dorie Harrison	1	
Maci Morris	1	FIRST TO SCORE
Taylor Murray	5	Makenzie Cann
Kameron Roach	1	Dorie Harrison
Jaida Roper	5	Taylor Murray
		Alyssa Rice
CHARGES DRAWN		Maci Morris
Kentucky	11	
Tatyana Wyatt	2 3	JUMP BALLS CO
Alyssa Rice Jaida Roper	3	Kentucky
Jessica Hardin	1	Opponent
LaShae Halsel	1	RUNS OF 10 OR
Amanda Paschal	1	Kentucky
Opponents	2	Opponent
opponents	2	opponent
10-SEC. BACKCOURT VIOLATION F	ORCED	LARGEST HALFT
Kentucky	1	vs. Evansville
Opponent	0	
		LARGEST HALFT
5-SEC. OUT-OF-BOUNDS CALLS FO	RCED	TBD
Kentucky	1	
Opponent	0	LARGEST HALFT
		at Baylor
SHOT CLOCK VIOLATIONS FO		
Kentucky	2	LARGEST HALFT
Opponent	4	TBD
20-POINT SCORING GAMES		LARGEST UK LEA
Maci Morris	3	vs. Gardner-Web
Taylor Murray	1	vs. Morehead Sta
Tatyana Wyatt	1	
,		LARGEST UK WI
30-POINT SCORING GAMES		vs. Gardner-Web
TBD		vs. Evansville
40-POINT SCORING GAMES		LARGEST UK WI
TBD		TBD
DOUBLE-FIGURE SCORING G		LARGEST UK DEI
Makenzie Cann	5	at Baylor
Taylor Murray	6	
Maci Morris	9	LARGEST UK DEI
Tatyana Wyatt	3	TBD
Dorie Harrison	1	
Alyssa Rice	3	LARGEST UK LOS
Jaida Roper Amanda Paschal	5 1	at Baylor
Amanua Paschai	T	LARGEST UK LOS
DOUBLE-FIGURE REBOUND (SAMES	TBD
Makenzie Cann	2	
Maci Morris	1	MOST CONSECU
Taylor Murray	1	vs. Marshall
Alyssa Rice	1	MOST CONSECU
Tatyana Wyatt	1	TBD
	-	
20-PLUS REBOUNDING GAM	ES	MOST CONSECU
TBD		at Montana
		at Baylor

MIJCLL							
ON DOUBLE-DOUBLES			SP	FCIAIT	TY STATS		
nzie Cann	2	PP - Points in the paint				Second-cha	ance points;
Morris	1	FB - Fast break points;					1 /
Murray	1			•			
Rice	1		KENTI	ОСКУ/	OPPONENT		
na Wyatt	1	Opponent	PP	PO		FB	BP
		vs. Sacramento State	48/40	18/		0/0	36/11
NICAL FOULS		vs. Gardner-Webb	42/8	17/		8/0	28/0
cky	0	at Montana	26/20	18/1		6/0	14/22
nent	0	at Washington State vs. Morehead State	26/36	<u>17/1</u> 20/1		<u>14/4</u> 2/0	<u>12/25</u> 33/13
		vs. Marshall	<u>28/28</u> 32/18	17/		0/0	14/7
IRST SUBSTITUTION		at Baylor	12/46	17/2		0/4	19/31
Roper	8	vs. Tennessee Tech	36/24	19/1		2/4	36/10
da Paschal	1	vs. Evansville	60/24	31/		8/2	46/12
Harrison	2	Total	310/244	174/		38/14	238/131
na Wyatt	1						
TO SCORE					DIVIDUAL/SEA		
nzie Cann	2	(final three min	utes of regu				game)
Harrison	1	Player		FT-F1		Pct.	
Murray	1	Makenzie Cann		4-4		1.000	
Rice	4	Maci Morris		2-2		1.000	
Norris	1	Alyssa Rice TOTAL		1-2 7-8		.500	
VIOTTIS	1	TOTAL		/-c		.075	
BALLS CONTROLLED							
cky	4						
ient	5						
	0						
OF 10 OR BETTER							
cky	9						
ient	3						
EST HALFTIME LEAD							
ansville	32						
EST HALFTIME LEAD (SE	C)						
EST HALFTIME DEFICIT							
lor	16						
EST HALFTIME DEFICIT (SEC)						
EST UK LEAD							
rdner-Webb	38						
orehead State	38						
		MOST CONSECUTIVE C	OPP. PTS (SI	EC)	LARGEST 2ND H	IALF DEFICIT	IN SEC WIN
EST UK WIN		TBD			TBD		
rdner-Webb	38						
ansville	38	LARGEST LEAD IN 1ST			LONGEST WIN		
		vs. Evansville	3	32	Nov. 10-Nov. 2	.6	6
EST UK WIN (SEC)							
		LARGEST DEFICIT IN 1		6	LONGEST SEC	WINNING	SIREAK
EST UK DEFICIT		at Baylor	1	.6	TBD		
lor	33				LONGEST LOS		V.
	55	LARGEST LEAD IN 2NI		8	Nov. 30	ING SIKEA	1
EST UK DEFICIT (SEC)		vs. Morehead State		8	1000.50		T
		vs. Evansville		8	LARGEST MEN		
		vs. Evalisville	5	00	vs. Morehead		4,710
EST UK LOSS		LARGEST DEFICIT IN 2			vs. Woreneau	Jiale	4,710
lor	27	at Baylor		3	LARGEST HOM		
		at Daylor	5	,,,,,,,,,,,,,,,,,,,,,,,,,,,,,,,,,,,,,,,	vs. Morehead		4,710
EST UK LOSS (SEC)		LARGEST LEAD IN LOS			vs. woreneau	Jiace	4,710
,,		at Baylor		4	LARGEST ROA		
				•	at Baylor		5,356
CONSECUTIVE POINTS					at baylor		5,550
rshall	20	LARGEST 1ST HALF DE		/IN	LARGEST NEU	TRAL CRO	WD
CONSECUTIVE POINTS		at Washington State		1	TBD		
-	<u> </u>		-	-			
		LARGEST 2ND HALF D	EFICIT IN W	/IN			
CONSECUTIVE OPP. PC	INTS	at Washington State		2			
ntana	11	0					
lor	11	LARGEST 1ST HALF DEFI	CIT IN SEC V	VIN			
		TBD					

Player	FT-FTA	rtime in a six-point game) Pct.
Aakenzie Cann	4-4	1.000
Aaci Morris	2-2	1.000
Nyssa Rice	<u>1-2</u> 7-8	.500 .875
3D	TBD	ST 2ND HALF DEFICIT IN SEC WI
BD ARGEST LEAD IN 1ST HALF	TBD	ST 2ND HALF DEFICIT IN SEC WIN ST WINNING STREAK D-Nov. 26 6
IOST CONSECUTIVE OPP. PTS BD ARGEST LEAD IN 1ST HALF Evansville ARGEST DEFICIT IN 1ST HALF Baylor	TBD LONGE 32 Nov. 10	ST WINNING STREAK
BD ARGEST LEAD IN 1ST HALF . Evansville ARGEST DEFICIT IN 1ST HALF Baylor	TBD 32 LONGE 32 Nov. 10 16 TBD	EST WINNING STREAK D-Nov. 26 6 EST SEC WINNING STREAK
BD ARGEST LEAD IN 1ST HALF . Evansville ARGEST DEFICIT IN 1ST HALF Baylor ARGEST LEAD IN 2ND HALF	TBD 32 LONGE 32 Nov. 10 16 TBD	ST WINNING STREAK D-Nov. 26 6 ST SEC WINNING STREAK
RGEST LEAD IN 1ST HALF . Evansville RGEST DEFICIT IN 1ST HALF Baylor RGEST LEAD IN 2ND HALF . Gardner-Webb	TBD LONGE 32 Nov. 10 LONGE 16 TBD LONGE	ST WINNING STREAK D-Nov. 26 6 ST SEC WINNING STREAK
ARGEST LEAD IN 1ST HALF . Evansville ARGEST DEFICIT IN 1ST HALF Baylor ARGEST LEAD IN 2ND HALF . Gardner-Webb . Morehead State	TBD 32 LONGE 32 LONGE 16 TBD 38 Nov. 30 38 LARGE	ST WINNING STREAK -Nov. 26 6 ST SEC WINNING STREAK ST LOSING STREAK 1 1 ST MEMORIAL COL. CROWE
ARGEST LEAD IN 1ST HALF . Evansville ARGEST DEFICIT IN 1ST HALF Baylor ARGEST LEAD IN 2ND HALF . Gardner-Webb . Morehead State . Evansville	TBD 32 LONGE 32 LONGE 16 TBD 38 Nov. 30 38 LARGE vs. Mor Nov. 30	ST WINNING STREAK -Nov. 26 6 ST SEC WINNING STREAK ST LOSING STREAK 1
ARGEST LEAD IN 1ST HALF . Evansville ARGEST DEFICIT IN 1ST HALF Baylor ARGEST LEAD IN 2ND HALF . Gardner-Webb . Morehead State . Evansville ARGEST DEFICIT IN 2ND HAL	TBD 32 LONGE 32 LONGE 16 TBD 16 TBD 38 LONGE 38 LARGE vs. Moi F 33 LARGE	EST WINNING STREAK D-Nov. 26 6 EST SEC WINNING STREAK EST LOSING STREAK D 1 ST MEMORIAL COL. CROWE rehead State 4,710 ST HOME CROWD
ARGEST LEAD IN 1ST HALF . Evansville ARGEST DEFICIT IN 1ST HALF Baylor ARGEST LEAD IN 2ND HALF . Gardner-Webb . Morehead State . Evansville ARGEST DEFICIT IN 2ND HAL Baylor	TBD 32 LONGE 32 LONGE 16 TBD 16 TBD 38 LONGE 38 LARGE vs. Moi F 33 LARGE	EST WINNING STREAK D-Nov. 26 6 EST SEC WINNING STREAK EST LOSING STREAK D 1 ST MEMORIAL COL. CROWE rehead State 4,710
ARGEST LEAD IN 1ST HALF . Evansville ARGEST DEFICIT IN 1ST HALF Baylor ARGEST LEAD IN 2ND HALF . Gardner-Webb . Morehead State . Evansville ARGEST DEFICIT IN 2ND HAL Baylor ARGEST LEAD IN LOSS	TBD 32 TBD 32 Nov. 10 16 TBD 16 TBD 38 LONGE 38 LARGE 33 LARGE 33 LARGE vs. Mor Nov. 30	ST WINNING STREAK -Nov. 26 6 ST SEC WINNING STREAK ST LOSING STREAK 0 1 ST MEMORIAL COL. CROWE rehead State 4,710 ST HOME CROWE rehead State 4,710 ST ROAD CROWE
ARGEST LEAD IN 1ST HALF . Evansville ARGEST DEFICIT IN 1ST HALF Baylor ARGEST LEAD IN 2ND HALF . Gardner-Webb . Morehead State . Evansville ARGEST DEFICIT IN 2ND HAL Baylor ARGEST LEAD IN LOSS Baylor	TBD TBD 32 32 16 16 16 16 10 16 10 10 10 10 10 10 10 10 10 10 10 10 10	ST WINNING STREAK -Nov. 26 6 ST SEC WINNING STREAK ST LOSING STREAK 0 1 ST MEMORIAL COL. CROWE rehead State 4,710 ST HOME CROWE rehead State 4,710 ST ROAD CROWE
ARGEST LEAD IN 1ST HALF . Evansville ARGEST DEFICIT IN 1ST HALF Baylor ARGEST LEAD IN 2ND HALF . Gardner-Webb . Morehead State . Evansville ARGEST DEFICIT IN 2ND HAL Baylor ARGEST LEAD IN LOSS Baylor ARGEST LEAD IN LOSS Baylor	TBD 32 TBD 32 Nov. 10 16 TBD 16 TBD 38 LONGE 38 LARGE 38 LARGE 33 LARGE 4 LARGE 11 TBD	EST WINNING STREAK D-Nov. 26 6 EST SEC WINNING STREAK EST LOSING STREAK D 1 ST MEMORIAL COL. CROWE rehead State 4,710 ST HOME CROWE rehead State 4,710 ST ROAD CROWE or 5,356
ARGEST LEAD IN 1ST HALF . Evansville ARGEST DEFICIT IN 1ST HALF Baylor ARGEST LEAD IN 2ND HALF . Gardner-Webb . Morehead State . Evansville ARGEST DEFICIT IN 2ND HAL Baylor ARGEST LEAD IN LOSS Baylor ARGEST 1ST HALF DEFICIT IN Washington State ARGEST 2ND HALF DEFICIT IN	TBD 32 TBD 32 Nov. 10 16 TBD 16 TBD 38 LONGE 38 LARGE 38 LARGE 33 LARGE 4 LARGE 11 TBD	EST WINNING STREAK D-Nov. 26 6 EST SEC WINNING STREAK EST LOSING STREAK D 1 ST MEMORIAL COL. CROWE rehead State 4,710 ST HOME CROWE rehead State 4,710 ST ROAD CROWE or 5,356
ARGEST LEAD IN 1ST HALF . Evansville ARGEST DEFICIT IN 1ST HALF Baylor ARGEST LEAD IN 2ND HALF . Gardner-Webb . Morehead State . Evansville ARGEST DEFICIT IN 2ND HAL Baylor ARGEST LEAD IN LOSS Baylor ARGEST 1ST HALF DEFICIT IN Washington State ARGEST 2ND HALF DEFICIT IN Washington State	TBD 32 TBD 32 Nov. 10 16 TBD 16 TBD 38 LONGE 38 LARGE 38 LARGE 33 LARGE 4 LARGE 11 TBD WIN LARGE 2 WIN	EST WINNING STREAK D-Nov. 26 6 EST SEC WINNING STREAK EST LOSING STREAK D 1 ST MEMORIAL COL. CROWE rehead State 4,710 ST HOME CROWE rehead State 4,710 ST ROAD CROWE or 5,356
ARGEST LEAD IN 1ST HALF . Evansville ARGEST DEFICIT IN 1ST HALF Baylor ARGEST LEAD IN 2ND HALF . Gardner-Webb . Morehead State . Evansville ARGEST DEFICIT IN 2ND HAL Baylor ARGEST LEAD IN LOSS Baylor ARGEST 1ST HALF DEFICIT IN Washington State ARGEST 1ST HALF DEFICIT IN SEC ARGEST 1ST HALF DEFICIT IN SEC	TBD 32 TBD 32 Nov. 10 16 TBD 16 TBD 38 LONGE 38 LARGE 38 LARGE 33 LARGE 4 LARGE 11 TBD WIN LARGE 2 WIN	EST WINNING STREAK D-Nov. 26 6 EST SEC WINNING STREAK EST LOSING STREAK D 1 ST MEMORIAL COL. CROWE rehead State 4,710 ST HOME CROWE rehead State 4,710 ST ROAD CROWE or 5,356
ARGEST LEAD IN 1ST HALF . Evansville ARGEST DEFICIT IN 1ST HALF Baylor ARGEST LEAD IN 2ND HALF . Gardner-Webb . Morehead State . Evansville ARGEST DEFICIT IN 2ND HAL Baylor ARGEST LEAD IN LOSS Baylor ARGEST 1ST HALF DEFICIT IN Washington State ARGEST 2ND HALF DEFICIT IN	TBD 32 TBD 32 Nov. 10 16 TBD 16 TBD 38 LONGE 38 LARGE 38 LARGE 33 LARGE 4 LARGE 11 TBD WIN LARGE 2 WIN	EST WINNING STREAK D-Nov. 26 6 EST SEC WINNING STREAK EST LOSING STREAK D 1 ST MEMORIAL COL. CROWE rehead State 4,710 ST HOME CROWE rehead State 4,710 ST ROAD CROWE or 5,356

LASHAE HALSEL • 6-0 • FORWARD • JUNIOR

BOWLING GREEN, KY. (WARREN CENTRAL HS)

2017-18 (Junior)

• Has six points this season, and is 3-of-3 from the floor.

V- 2017 10 Come bu

- Scored her first career points against Morehead State on Nov. 22, scoring two points with one rebound and one assist in three minutes of action.
- Recorded her first career assist vs. Gardner-Webb on Nov. 12.
- Saw three minutes of action in the season opener vs. Sacramento State, grabbing one defensive board.
- Physical post/wing that has worked hard to improve her game since walking on to the program in the fall of 2016.
- Saw action in seven games last season, recording four rebounds and one block in 12 minutes.

2017-18 Season Highs

POINTS:	2, 3x, last vs. Tennessee Tech, 12/03/17
FGM:	1, 3x, last vs. Tennessee Tech, 12/03/17
FGA:	1, 3x, last vs. Tennessee Tech, 12/03/17
FTM:	-
FTA:	-
3FGM:	-
3FGA:	-
O-REBOUNDS:	-
D-REBOUNDS:	1, 3x, last vs. Evansville, 12/05/17
TOTAL REBOUN	DS: 1, 3x, last vs. Evansville, 12/05/17
Assists:	1, twice, last vs. Morehead State, 11/22/17
BLOCKS:	-
STEALS:	-
MINUTES:	3. 4x. last vs. Tennessee Tech. 12/03/17

Career Highs

POINTS:	2, 3x, last vs. Tennessee Tech, 12/03/17
FGM:	1, 3x, last vs. Tennessee Tech, 12/03/17
FGA:	2 vs. Radford, 12/18/16
FTM:	-
FTA:	-
3FGM:	-
3FGA:	-
O-REBOUNDS:	2 vs. Radford, 12/18/16
D-REBOUNDS:	1, 5x, last vs. Evansville, 12/05/17
TOTAL REBOUN	DS: 3 vs. Radford, 12/18/16
Assists:	1, twice, last vs. Morehead State, 11/22/17
BLOCKS:	1 vs. Radford, 12/18/16
STEALS:	-
MINUTES:	3, 5x, last vs. Tennessee Tech, 12/03/17

Extras											
	Career										
Scored 10+ Points	-	-									
Scored 15+ Points	-	-									
Scored 20+ Points	-	-									
Made 3+ 3FG	-	-									
Double-figure Rebounds	-	-									
Double-doubles	-	-									
3+ Assists	-	-									
2+ Steals	-	-									
Led UK in Scoring	-	-									
Led UK in Rebounds	-	-									
Led UK in Assists	-	-									
Led UK in Steals	-	-									
Led UK in Blocks	-	-									



Opponent	Min	FG-A	3PT-A	FT-A	O-D-T	PF	Α	то	BS	ST	PTS
vs. Sacramento St.	3	0-0	0-0	0-0	0-1-1	0	0	0	0	0	0
vs. Gardner-Webb	2	0-0	0-0	0-0	0-0-0	0	1	0	0	0	0
at Montana				DNI	P - Coach'	s Decisi	on				
at Washington St.				DNI	P - Coach'	s Decisi	on				
vs. Morehead St.	3	1-1	0-0	0-0	0-1-1	0	1	1	0	0	2
vs. Marshall	3	1-1	0-0	0-0	0-0-0	0	0	1	0	0	2
at Baylor				DNI	P - Coach'	s Decisi	on				
vs. Tennessee Tech	3	1-1	0-0	0-0	0-0-0	0	0	0	0	0	2
vs. Evansville	2	0-0	0-0	0-0	0-1-1	0	0	0	0	0	0
at FGCU											
at Miami (Fla.)											
vs. Louisville											
vs. California											
at Middle Tennessee											
vs. Tennessee											
at TAMU											
vs Georgia											
at Florida											
at Vanderbilt											
vs. South Carolina											
vs. Alabama											
at Arkansas											
vs. Auburn											
vs. LSU											
at Missouri											
at Mississippi St.											
vs. Arkansas											
at South Carolina											
at Ole Miss											
vs. Mississippi St.											

LaShae Halsel's Career Stats

Year	GP-GS	MIN	FG-FGA	PCT	3FG-FGA	PCT	FT-FTA	PCT	OFF-DEF	TOT-AVG	PF-FO	Α	то	BLK	ST	PTS-AVG	
2016-17	7-0	12-1.7	0-3	.000	0-0	.000	0-0	.000	2-2	4-0.6	1-0	0	0	1	0	0-0.0	
2017-18	6-0	16-2.7	3-3	1.000	0-0	.000	0-0	.000	0-3	3-0.5	0-0	2	2	0	0	6-1.0	
TOTAL	13-0	28-2.2	3-6	.500	0-0	.000	0-0	.000	2-5	7-0.5	1-0	2	2	1	0	6-0.5	19

PAIGE POFFENBERGER • 5-8 • GUARD • SOPHOMORE

MORGANTOWN, W.VA. (MORGANTOWN HS)

2017-18 (Sophomore)

- Scored her first basket of the season against Marshall, adding one rebound and one steal.
- Sat out Kentucky's first two games due to concussion protocol.
- Joined the team as a walk-on in the fall of 2016, and was given more and more playing time due to her strong effort and hustle on the defensive end.
- Hard-nosed player who prides herself in her defensive intensity.

Poffenberger's 2017-18 Game-by-Game Statistics

- Played in 21 games during her freshman campaign, averaging 5.9 minutes per game.
- Scored 19 total points on the 2016-17 season with 15 rebounds and six steals.

2017-18 Season Highs

POINTS:	2 vs. Marshall, 11/26/17
FGM:	1 vs. Marshall, 11/26/17
FGA:	2, twice, last vs. Evansville, 12/05/17
FTM:	-
FTA:	-
3FGM:	-
3FGA:	1, twice, last vs. Tennessee Tech, 12/03/17
O-REBOUNDS:	-
D-REBOUNDS:	-
TOTAL REBOUN	DS: 1 vs. Marshall, 11/26/17
Assists:	1 at Montana, 11/16/17
BLOCKS:	-
STEALS:	1 vs. Marshall, 11/26/17
MINUTES:	9 vs. Tennessee Tech, 12/03/17

Career Highs

POINTS:	5 vs. TAMU, 01/08/17
FGM:	2 vs. TAMU, 01/08/17
FGA:	5 vs. New Hampshire, 11/17/16
FTM:	2 vs. Florida, 02/19/17
FTA:	2, twice, last vs. Florida, 02/19/17
3FGM:	1, twice, last vs. TAMU, 01/08/17
3FGA:	2 vs. Missouri, 01/05/17
O-REBOUNDS:	1, twice, last vs. New Hampshire, 11/17/16
D-REBOUNDS:	4 at Alabama, 01/12/17
TOTAL REBOUN	DS: 4 at Alabama, 01/12/17
Assists:	1, twice, last at Montana, 11/16/17
BLOCKS:	-
STEALS:	3 vs. Vanderbilt, 02/05/17
MINUTES:	18 vs. Ole Miss, 01/26/17

		Assists: 1	., twice, las	t at Montana, 1	1/16
0	0	BLOCKS:			
		STEALS:	3 \	vs. Vanderbilt, 0	2/05
0	0	MINUTES:	18	3 vs. Ole Miss, 0	1/26
1	2				
0	0		Extra	5	
0	0		17 10	Canaan	
		Convert 10 - Delinete	17-18	Career	
		Scored 10+ Points	-	-	
		Scored 15+ Points Scored 20+ Points	-	-	
		Made 3+ 3FG	-	-	
			-	-	
		Double-figure Rebound Double-doubles	15 -	-	
		3+ Assists	-	-	
		2+ Steals	-	1	
		Led UK in Scoring	-	1	
		Led UK in Rebounds			
		Led UK in Assists			
		Led UK in Steals	-		
		Led UK in Blocks			
		Ecd on in blocks			

Opponent	Min	FG-A	3PT-A		O-D-T	PF	Α	то	BS	ST	PTS
vs. Sacramento St.				DN	P - Concu	ssion					
vs. Gardner-Webb				DN	P - Concu	ssion					
at Montana	4	0-2	0-1	0-0	0-0-0	1	1	0	0	0	0
at Washington St.				DN	P - Coach	's Decisi	on				
vs. Morehead St.	5	0-0	0-0	0-0	0-0-0	1	0	0	0	0	0
vs. Marshall	4	1-1	0-0	0-0	0-1-1	0	0	0	0	1	2
at Baylor				DN	P - Coach	's Decisi	on				
vs. Tennessee Tech	9	0-1	0-1	0-0	0-0-0	1	0	0	0	0	0
vs. Evansville	6	0-2	0-0	0-0	0-0-0	0	0	0	0	0	0
at FGCU											
at Miami (Fla.)											
vs. Louisville											
vs. California											
at Middle Tennessee											
vs. Tennessee											
at TAMU											
vs Georgia											
at Florida											
at Vanderbilt											
vs. South Carolina											
vs. Alabama											
at Arkansas											
vs. Auburn											
vs. LSU											
at Missouri											
at Mississippi St.											
vs. Arkansas											
at South Carolina											
at Ole Miss											
vs. Mississippi St.											
* Started game											

Paige Poffenberger's Career Stats

						-			·								
Ye	ear	GP-GS	MIN	FG-FGA	PCT	3FG-FGA	PCT	FT-FTA	PCT	OFF-DEF	TOT-AVG	PF-FO	Α	то	BLK	ST	PTS-AVG
20	016-17	21-0	123-5.9	7-19	.368	2-6	.333	3-4	.750	2-13	15-0.7	11-0	1	9	0	6	19-0.9
20	017-18	5-0	28-5.6	1-6	.167	0-2	.000	0-0	.000	0-1	1-0.2	3-0	1	0	0	1	2-0.4
20 10	OTAL	26-0	151-5.8	8-25	.320	2-8	.250	3-4	.750	2-14	16-0.6	14-0	2	9	0	7	21-0.8



2

KeKe McKinney • 6-1 • Forward • Freshman

KNOXVILLE, TENN. (FULTON HS)

2017-18 (Freshman)

3

- Scored a season-high nine points on 4-of-5 shooting against Tennessee Tech on Dec. 3.
- Made her first career start at No. 9/9 Baylor.
- Played a season-high 23 minutes against Marshall, providing seven points and five rebounds.
- Against Morehead State on Nov. 22, added a team/career high three blocks.
- Led the Wildcats with five offensive boards vs. Gardner-Webb.
- A four-star prospect by ESPN.com, which tabbed her the 88th overall player in the 2017 class, including the 17th best wing
- An impressive wing that led Fulton High School to a state tournament berth and 27 wins her senior season, averaging a double-double with over 16 points and 11 rebounds per game.
- All-around athlete that can play multiple positions and really defend the post or the perimeter.

McKinney's 2017-18 Game-by-Game Statistics											
Opponent	Min	FG-A	3PT-A	FT-A	O-D-T	PF	А	то	BS	ST	PTS
vs. Sacramento St.	12	1-5	0-3	1-2	1-1-2	1	0	1	0	2	3
vs. Gardner-Webb	18	3-9	1-3	0-0	5-2-7	1	0	1	0	0	7
at Montana	15	0-2	0-1	0-0	0-2-2	4	1	0	0	1	0
at Washington St.	12	0-1	0-1	0-0	0-0-0	1	0	0	0	0	0
vs. Morehead St.	20	2-5	0-1	1-2	3-3-6	3	0	2	3	1	5
vs. Marshall	23	2-6	1-1	2-4	2-3-5	2	1	2	1	1	7
at Baylor	15*	0-2	0-1	0-0	0-1-1	2	1	0	0	0	0
vs. Tennessee Tech	21*	4-5	1-1	0-0	1-4-5	0	1	0	2	0	9
vs. Evansville	15*	1-4	0-2	0-0	3-1-4	2	1	2	0	0	2
at FGCU											
at Miami (Fla.)											
vs. Louisville											
vs. California											
at Middle Tennessee											
vs. Tennessee											
at TAMU											
vs Georgia											
at Florida											
at Vanderbilt											
vs. South Carolina											
vs. Alabama											
at Arkansas											
vs. Auburn											
vs. LSU											
at Missouri											
at Mississippi St.											
vs. Arkansas											
at South Carolina											
at Ole Miss											
vs. Mississippi St.											
* Started game											

* Started game

2017-18 Season Highs

POINTS:	9 vs. Tennessee Tech, 12/03/17
FGM:	4 vs. Tennessee Tech, 12/03/17
FGA:	9 vs. Gardner-Webb, 11/12/17
FTM:	2 vs. Marshall, 11/26/17
FTA:	4 vs. Marshall, 11/26/17
3FGM:	1, 3x, last vs. Tennessee Tech, 12/03/17
3FGA:	3, twice, last vs. Gardner-Webb, 11/12/17
O-REBOUNDS:	5 vs. Gardner-Webb, 11/12/17
D-REBOUNDS:	3 vs. Morehead State, 11/22/17
TOTAL REBOUND	os: 7 vs. Gardner-Webb, 11/12/17
Assists:	1, 5x, last vs. Evansville, 12/05/17
BLOCKS:	3 vs. Morehead State, 11/22/17
STEALS:	2 vs. Sacramento St., 11/10/17
MINUTES:	23 vs. Marshall, 11/26/17

Career Highs

POINTS:	9 vs. Tennessee Tech, 12/03/17
FGM:	4 vs. Tennessee Tech, 12/03/17
FGA:	9 vs. Gardner-Webb, 11/12/17
FTM:	2 vs. Marshall, 11/26/17
FTA:	4 vs. Marshall, 11/26/17
3FGM:	1, 3x, last vs. Tennessee Tech, 12/03/17
3FGA:	3, twice, last vs. Gardner-Webb, 11/12/17
O-REBOUNDS:	5 vs. Gardner-Webb, 11/12/17
D-REBOUNDS:	3 vs. Morehead State, 11/22/17
TOTAL REBOUND	os: 7 vs. Gardner-Webb, 11/12/17
Assists:	1, 5x, last vs. Evansville, 12/05/17
BLOCKS:	3 vs. Morehead State, 11/22/17
STEALS:	2 vs. Sacramento St., 11/10/17
MINUTES:	23 vs. Marshall, 11/26/17

Extras												
17-18 Career												
Scored 10+ Points	-	-										
Scored 15+ Points	-	-										
Scored 20+ Points	-	-										
Made 3+ 3FG	-	-										
Double-figure Rebounds	-	-										
Double-doubles	-	-										
3+ Assists	-	-										
2+ Steals	1	1										
Led UK in Scoring	-	-										
Led UK in Rebounds	-	-										
Led UK in Assists	-	-										
Led UK in Steals	1	1										
Led UK in Blocks	1	1										

KeKe McKinney's Career Stats

Year	GP-GS	MIN	FG-FGA	РСТ	3FG-FGA	РСТ	FT-FTA	РСТ	OFF-DEF	TOT-AVG	PF-FO	Α	то	BLK	ST	PTS-AVG
2017-18	9-3	150-16.7	13-39	.333	3-14	.214	4-8	.500	15-17	32-3.6	16-0	5	8	6	5	33-3.7
TOTAL	9-3	150-16.7	13-39	.333	3-14	.214	4-8	.500	15-17	32-3.6	16-0	5	8	6	5	33-3.7



MACI MORRIS • 6-0 • GUARD • JUNIOR

PINEVILLE, KY. (BELL COUNTY HS)

2017-18 (Junior)

- Recorded 20 points on 8-of-9 shooting, including 4-of-5 from 3, in the win over Evansville.
- Added a game-high 16 points in just 17 minutes of action against Tennessee Tech.
 Posted her second 20+ point game of the season against No. 9/9 Baylor, scoring a season-
- high 22 points to go along with five rebounds. Went 5-of-8 from the 3-point line against Baylor, tying a career-high with five 3s made. The only player on the team to record double-digit scoring in every game this season, Morris leads UK with 16.7 points per game.

Has made multiple 3-pointers in eight of nine games played, and leads the team in 3s made this season with 27.

- Also leads the team in 3-point shooting percentage at 57.4 percent.
- Ranks No. 7 on Kentucky's list of all-time three pointers made with 129.
- Posted 20 points in the win at Washington State for her second career 20+ performance.
- Had a then season-high 16 points at Montana on Nov. 16.
- Recorded her first career double-double vs. Gardner-Webb on Nov. 12, adding 10 points and a career-high 10 boards.

		Morri	is' 2017	′-18 G	ame-by-	Game	Statist	tics			
Opponent	Min	FG-A	3PT-A	FT-A	O-D-T	PF	А	то	BS	ST	PTS
vs. Sacramento St.	16*	4-8	2-3	2-2	1-3-4	3	2	1	0	1	12
vs. Gardner-Webb	32*	4-13	0-5	2-2	1-9-10	2	4	2	3	1	10
at Montana	31*	5-8	3-6	3-3	0-2-2	4	2	2	1	0	16
at Washington St.	32*	7-16	3-6	3-4	2-4-6	2	1	4	0	1	20
vs. Morehead St.	23*	7-8	5-6	0-0	0-2-2	2	3	2	0	3	19
vs. Marshall	28*	6-13	3-6	0-0	1-2-3	2	2	0	0	2	15
at Baylor	35*	7-17	5-8	3-6	0-5-5	2	0	3	0	0	22
vs. Tennessee Tech	17*	6-7	2-2	2-2	1-5-6	2	2	1	3	1	16
vs. Evansville	21*	8-9	4-5	0-0	0-2-2	1	3	0	2	0	20
at FGCU											
at Miami (Fla.)											
vs. Louisville											
vs. California											
at Middle Tennessee											
vs. Tennessee											
at TAMU											
vs Georgia											
at Florida											
at Vanderbilt											
vs. South Carolina											
vs. Alabama											
at Arkansas											
vs. Auburn											
vs. LSU											
at Missouri											
at Mississippi St.											
vs. Arkansas											
at South Carolina											
at Ole Miss											
vs. Mississippi St.											
* Started game											

2017-18 Season Highs

POINTS:	22 at Baylor, 11/30/17
FGM:	8 vs. Evansville, 12/05/17
FGA:	17 at Baylor, 11/30/17
FTM:	3, twice, last at Baylor, 11/30/17
FTA:	6 at Baylor, 11/30/17 7
3FGM:	5, twice, last at Baylor, 11/30/17
3FGA:	8 at Baylor, 11/30/17
O-REBOUNDS:	2 at Washington State, 11/19/17
D-REBOUNDS:	9 vs. Gardner-Webb, 11/12/17
Total Reboun	DS: 10 vs. Gardner-Webb, 11/12/17
ASSISTS:	4 vs. Gardner-Webb, 11/12/17
BLOCKS:	3, twice, last vs. Tennessee Tech, 12/03/17
STEALS:	3 vs. Morehead State, 11/22/17
MINUTES:	35 at Baylor, 11/30/17

Career Highs

POINTS:	29 vs. Arizona St., 12/11/16
FGM:	9 vs. Arizona St., 12/11/16
FGA:	21 at Tennessee, 01/01/17
FTM:	9 vs. Arizona St., 12/11/16
FTA:	9 vs. Arizona St., 12/11/16
3FGM:	5, 4x, last at Baylor, 11/30/17
3FGA:	10 at Auburn, 01/22/17
O-REBOUNDS:	3 vs. Morehead State, 11/23/16
D-REBOUNDS:	9, twice, last vs. Gardner-Webb, 11/12/17
TOTAL REBOUN	DS: 10 vs. Gardner-Webb, 11/12/17
Assists:	4, 3x, last vs. Gardner-Webb, 11/12/17
BLOCKS:	3, twice, last vs. Tennessee Tech, 12/03/17
STEALS:	3 vs. Morehead State, 11/22/17
MINUTES:	42 at Louisville, 12/04/16

Extras											
	17-18	Career									
Scored 10+ Points	9	47									
Scored 15+ Points	7	18									
Scored 20+ Points	3	4									
Made 3+ 3FG	6	18									
Double-figure Rebounds	1	1									
Double-doubles	1	1									
3+ Assists	3	14									
2+ Steals	2	9									
Led UK in Scoring	5	10									
Led UK in Rebounds	1	3									
Led UK in Assists	1	5									
Led UK in Blocks	3	14									

					1110										
Year	GP-GS MIN	FG-FGA	PCT	3FG-FGA	PCT	FT-FTA	PCT	OFF-DEF	TOT-AVG	PF-FO	Α	то	BLK	ST	PTS-AVG
2015-16	33-33 820-24.8	3 101-254	.398	49-125	.392	30-35	.857	8-77	85-2.6	78-4	31	54	7	19	281-8.5
2016-17	33-33 1078-32.	7 132-383	.345	53-164	.323	74-84	.881	13-78	91-2.8	90-2	52	83	20	20	391-11.8
2017-18	9-9 235-26.3	1 54-99	.545	27-47	.574	15-19	.789	6-34	40-4.4	20-0	19	15	9	9	150-16.7
	75-75 2133-28	4 287-736	.390	129-336	.384	119-138	.862	27-189	216-2.9	188-6	102	152	36	48	822-11.0

Maci Morris' Career Stats



MTTIOT.

Amanda Paschal • 5-7 • Guard • Junior

BROOKLYN, N.Y. (GULF COAST STATE COLLEGE/CHIPLEY HS)

2017-18 (Junior)

- Matched a season-high three assists against No. 9/9 Baylor.
- Played a season-high 20 minutes against Morehead State, going 5-of-8 from the floor to score in double-digits for the first time with 11 points.
- Provided important minutes on both ends of the court against Washington State, posting a career-high eight points with a career-best three assists and three rebounds.
- Had four points, five rebounds and two dimes vs. GWU on Nov. 12.
 Added five points in 17 minutes of action in her Kentucky debut vs. Sacramento State.
- Experienced player that won a junior college national championship.
- Missed her second year of junior college with an injury, but came into summer workouts
 - motivated and was able to participate in summer workouts.

2017-18 Season Highs

POINTS:	11 vs. Morehead State, 11/22/17
FGM:	5 vs. Morehead State, 11/22/17
FGA:	8 vs. Morehead State, 11/22/17
FTM:	3 vs. Sacramento St., 11/10/17
FTA:	4 vs. Sacramento St., 11/10/17
3FGM:	1 vs. Evansville, 12/05/17
3FGA:	1, 4x, last vs. Evansville, 12/05/17
O-REBOUNDS:	4 vs. Marshall, 11/26/17
D-REBOUNDS:	4 vs. Gardner-Webb, 11/12/17
TOTAL REBOUNDS:	5, twice, last vs. Marshall, 11/26/17
Assists:	3, twice, last at Baylor, 11/30/17
BLOCKS:	-
STEALS:	-
MINUTES:	20 vs. Morehead State, 11/22/17

Career Highs

POINTS:	11 vs. Morehead State, 11/22/17
FGM:	5 vs. Morehead State, 11/22/17
FGA:	8 vs. Morehead State, 11/22/17
FTM:	3 vs. Sacramento St., 11/10/17
FTA:	4 vs. Sacramento St., 11/10/17
3FGM:	1 vs. Evansville, 12/05/17
3FGA:	1, 4x, last vs. Evansville, 12/05/17
O-REBOUNDS:	4 vs. Marshall, 11/26/17
D-REBOUNDS:	4 vs. Gardner-Webb, 11/12/17
TOTAL REBOUNDS:	5, twice, last vs. Marshall, 11/26/17
Assists:	3, twice, last at Baylor, 11/30/17
BLOCKS:	-
STEALS:	-
MINUTES:	20 vs. Morehead State, 11/22/17

		Pascha	l's 201	7-18 0	Game-by	-Game	Statis	tics			
Opponent	Min	FG-A	3PT-A	FT-A	O-D-T	PF	А	то	BS	ST	PTS
vs. Sacramento St.	17	1-2	0-1	3-4	0-0-0	0	2	0	0	0	5
vs. Gardner-Webb	15	2-4	0-1	0-0	1-4-5	1	2	0	0	0	4
at Montana	8	0-2	0-1	0-0	0-1-1	1	1	1	0	0	0
at Washington St.	15	4-7	0-1	0-0	2-1-3	0	3	1	0	0	8
vs. Morehead St.	20	5-8	0-1	1-3	1-1-2	0	2	0	0	0	11
vs. Marshall	11	0-4	0-0	2-2	4-1-5	0	0	1	0	0	2
at Baylor	17	0-2	0-0	0-2	2-1-3	1	3	0	0	0	0
vs. Tennessee Tech	15	1-2	0-0	1-2	1-1-2	1	2	2	0	0	3
vs. Evansville	8	2-3	1-1	0-0	0-2-2	0	0	0	0	0	5
at FGCU											
at Miami (Fla.)											
vs. Louisville											
vs. California											
at Middle Tennessee											
vs. Tennessee											
at TAMU											
vs Georgia											
at Florida											
at Vanderbilt											
vs. South Carolina											
vs. Alabama											
at Arkansas											
vs. Auburn											
vs. LSU											
at Missouri											
at Mississippi St.											
vs. Arkansas											
at South Carolina											
at Ole Miss											
vs. Mississippi St.											
4											

* Started game

Extras						
	17-18	Career				
Scored 10+ Points	1	1				
Scored 15+ Points	-	-				
Scored 20+ Points	-	-				
Double-figure Rebounds	-	-				
Double-doubles	-	-				
3+ Assists	2	2				
2+ Steals	-	-				
Led UK in Scoring	-	-				
Led UK in Rebounds	-	-				
Led UK in Assists	-	-				
Led UK in Steals	-	-				
Led UK in Blocks	-	-				

Amanda Paschal's Career Stats

Year	GP-GS	MIN	FG-FGA	РСТ	3FG-FGA		FT-FTA	РСТ		TOT-AVG	PF-FO	Α	то	BLK	ST	PTS-AVG
2017-18	9-0	126-14.0	15-34	.441	1-6	.167	7-13	.538	11-12	23-2.6	4-0	15	5	0	0	38-4.2
TOTAL	9-0	126-14.0	15-34	.441	1-6	.167	7-13	.538	11-12	23-2.6	4-0	15	5	0	0	38-4.2

TATYANA WYATT • 6-2 • FORWARD • FRESHMAN

COLUMBUS, GA. (COLUMBUS HS)

2017-18 (Freshman)

- Recorded her first career double-double against Evansville with 20 points and 10 rebounds.
- The first player on the team to record a 20-10 game this season.
 Played a then-season-high 16 minutes against Tennessee Tech, adding 12 points on 6-of-9
 - shooting.
 Recorded a career-high and team-high three blocks in the win over Tennessee Tech.
 Sat out five games due to concussion protocol, and made her return to the court vs. No. 9
 - Baylor.Made one 3-pointer and grabbed a season-high four rebounds at Baylor.
 - Added 13 points in just 15 minutes of play in her collegiate debut vs. Sacramento State,
 - going 5-of-6 from the floor, and 2-of-3 from the charity stripe in the contest.
 - Was the highest-scoring newcomer in Kentucky's season opener.

Wyatt's 2017-18 Game-by-Game Statistics

2017-18 Season Highs

20 vs. Evansville, 12/05/17
8 vs. Evansville, 12/05/17
11 vs. Evansville, 12/05/17
3 vs. Evansville, 12/05/17
4 vs. Evansville, 12/05/17
1, 3x, last vs. Evansville, 12/05/17
3 at Baylor, 11/30/17 7
8 vs. Evansville, 12/05/17
2, twice, last vs. Evansville, 12/05/17
10 vs. Evansville, 12/05/17
2 vs. Tennessee Tech, 12/03/17
3 vs. Tennessee Tech, 12/03/17
1, twice, last vs. Evansville, 12/05/17
19 vs. Evansville, 12/05/17

Career Highs

POINTS:	20 vs. Evansville, 12/05/17
FGM:	8 vs. Evansville, 12/05/17
FGA:	11 vs. Evansville, 12/05/17
FTM:	3 vs. Evansville, 12/05/17
FTA:	4 vs. Evansville, 12/05/17
3FGM:	1, 3x, last vs. Evansville, 12/05/17
3FGA:	3 at Baylor, 11/30/17 7
O-REBOUNDS:	8 vs. Evansville, 12/05/17
D-REBOUNDS:	2, twice, last vs. Evansville, 12/05/17
TOTAL REBOUNDS:	10 vs. Evansville, 12/05/17
Assists:	2 vs. Tennessee Tech, 12/03/17
BLOCKS:	3 vs. Tennessee Tech, 12/03/17
STEALS:	1, twice, last vs. Evansville, 12/05/17
MINUTES:	19 vs. Evansville, 12/05/17

Extras							
Scored 10+ Points Scored 20+ Points Made 3+ 3FG Double-figure Rebounds Double-doubles 3+ Assists 2+ Steals Led UK in Scoring Led UK in Assists Led UK in Steals Led UK in Steals Led UK in Steals	17-18 3 1 1 - 1 1 - 1 1 - 1 1 1 1 1 1 1 1 1 1	Career 3 1 - 1 - 1 1 - 1 1 1 1 1 1 1 1 1 1 1 1 1					

Opponent	Min	FG-A	3PT-A	FT-A	O-D-T	PF	Α	то	BS	ST	PTS
vs. Sacramento St.	15	5-6	1-2	2-3	0-2-2	2	0	1	0	1	13
vs. Gardner-Webb	Gardner-Webb DNP - Concussion										
at Montana					P - Concu						
at Washington St.					P - Concu						
vs. Morehead St.				DN	P - Concu	ssion					
vs. Marshall					P - Concu	ssion					
at Baylor	13	1-7	1-3	0-2	3-1-4	4	0	2	0	0	3
vs. Tennessee Tech	16	6-9	0-1	0-1	2-1-3	3	2	2	3	0	12
vs. Evansville	19	8-11	1-2	3-4	8-2-10	0	0	2	1	1	20
at FGCU											
at Miami (Fla.)											
vs. Louisville											
vs. California											
at Middle Tennessee											
vs. Tennessee											
at TAMU											
vs Georgia											
at Florida											
at Vanderbilt											
vs. South Carolina											
vs. Alabama											
at Arkansas											
vs. Auburn											
vs. LSU											
at Missouri											
at Mississippi St.											
vs. Arkansas											
at South Carolina											
at Ole Miss											
vs. Mississippi St.											
* Started game											

Tatyana Wyatt's Career Stats

Year	GP-GS	MIN	FG-FGA	PCT	3FG-FGA	PCT	FT-FTA	PCT	OFF-DEF	TOT-AVG	PF-FO	Α	то	BLK	ST	PTS-AVG
2017-18	4-0	63-15.8	20-33	.606	3-8	.375	5-10	.500	13-6	19-4.8	9-0	2	7	4	2	48-12.0
TOTAL	4-0	63-15.8	20-33	.606	3-8	.375	5-10	.500	13-6	19-4.8	9-0	2	7	4	2	48-12.0



14



JESSICA HARDIN • 5-8 • GUARD • R-SENIOR

MONTICELLO, KY. (BELLARMINE/WAYNE COUNTY HS)

2017-18 (Redshirt-Senior)

- Scored three points vs. Morehead State on 1-of-2 3-point shooting.
- Added one 3-pointer and one assist in the win over GWU.
- Played five minutes with one assist in UK's 2017-18 season opener.

Hardin's 2017-18 Game-by-Game Statistics

- Former Kentucky high school standout that played at Bellarmine her freshman season before transferring to UK to focus on academics.
- Walked on the team during the summer of 2016 and impressed the coaches with her work ethic and skill and was awarded a scholarship at the end of summer workouts.
- Played in 16 games with 12.3 minutes per game in 2016-17, missing significant time after non-conference play due to a concussion.
- Led the Wildcats in 3-point percentage last season, going 12-of-33 from long range.

2017-18 Season Highs

POINTS:	3, 3x, last vs. Tennessee Tech, 12/03/17
FGM:	1, 3x, last vs. Tennessee Tech, 12/03/17
FGA:	3 vs. Morehead State, 11/22/17
FTM:	1 vs. Evansville, 12/05/17
FTA:	2 vs. Evansville, 12/05/17
3FGM:	1, 3x, last vs. Tennessee Tech, 12/03/17
3FGA:	2, 4x, last vs. Tennessee Tech, 12/03/17
O-REBOUNDS:	-
D-REBOUNDS:	1, 3x, last vs. Tennessee Tech, 12/03/17
TOTAL REBOUNDS:	1, 3x, last vs. Tennessee Tech, 12/03/17
Assists:	1, 3x, last vs. Marshall, 11/26/17
BLOCKS:	-
STEALS:	1 vs. Tennessee Tech, 12/03/17
MINUTES:	8 at Montana, 11/16/17

Career Highs

POINTS:	19 vs. Quincy , 02/06/14
FGM:	7 vs. Quincy , 02/06/14
FGA:	14, 3x, last vs. Maryville, 03/02/14
FTM:	6, vs North Alabama, 11/17/13
FTA:	7 vs. Truman State, 02/08/14
3FGM:	5, 3x, last vs. Quincy, 02/06/14
3FGA:	11, at Maryville, 03/02/14
O-REBOUNDS:	5, vs. William Jewell, 01/03/14
D-REBOUNDS:	5, vs. Missouri-St. Louis, 02/13/14
TOTAL REBOUND	s: 7, 2x, last vs. Missouri-St. Louis, 02/13/14
ASSISTS:	3, vs. Indianapolis, 02/22/14
BLOCKS:	1, 4x, last vs. Missouri-St. Louis, 02/13/14
STEALS:	3, vs. Kentucky State, 11/24/13
MINUTES:	29, vs. Southern Indiana, 01/2014

Extras							
Scored 10+ Points Scored 15+ Points Scored 20+ Points Made 3+ 3FG Double-figure Rebounds Double-doubles 3+ Assists 2+ Steals Led UK in Scoring Led UK in Rebounds Led UK in Assists	17-18 - - - - - - - - - - - - - - - - - -	Career 12 4 - 10 - 1 4 - - - -					
Led UK in Steals Led UK in Blocks	-	1 1					

		marun	1 3 201	/-10 C	ame-by	-Game	Jians	lics			
Opponent	Min	FG-A	3PT-A	FT-A	O-D-T	PF	Α	то	BS	ST	PTS
vs. Sacramento St.	5	0-0	0-0	0-0	0-0-0	0	1	1	0	0	0
vs. Gardner-Webb	7	1-2	1-2	0-0	0-1-1	1	1	0	0	0	3
at Montana	8	0-2	0-1	0-0	0-0-0	0	0	0	0	0	0
at Washington St.	3	0-2	0-2	0-0	0-0-0	1	0	0	0	1	0
vs. Morehead St.	6	1-3	1-2	0-0	0-1-1	1	0	0	0	0	3
vs. Marshall	7	0-1	0-1	0-0	0-0-0	0	1	0	0	0	0
at Baylor				DN	P - Coach	's Decisi	on				
vs. Tennessee Tech	6	1-2	1-2	0-0	0-1-1	1	0	1	0	1	3
vs. Evansville	6	0-1	0-1	1-2	0-0-0	0	0	0	0	0	1
at FGCU											
at Miami (Fla.)											
vs. Louisville											
vs. California											
at Middle Tennessee											
vs. Tennessee											
at TAMU											
vs Georgia											
at Florida											
at Vanderbilt											
vs. South Carolina											
vs. Alabama											
at Arkansas											
vs. Auburn											
vs. LSU											
at Missouri											
at Mississippi St.											
vs. Arkansas											
at South Carolina											
at Ole Miss											
vs. Mississippi St.											
* Started game											

Jessica Hardin's Career Stats

Year	GP-GS M	IN FG	i-FGA	РСТ	3FG-FGA	РСТ	FT-FTA	РСТ	OFF-DEF	TOT-AVG	PF-FO	Α	то	BLK	ST	PTS-AVG
2013-14*	26-16 535-	20.5 80)-217	.369	52-140	.371	37-54	.685	28-45	73-2.8	74-2	23	33	4	20	249-9.6
2016-17	16-0 196-	12.3 15	5-52	.288	12-33	.364	7-9	.778	7-14	21-1.3	19-0	5	2	1	2	49-3.1
2017-18	8-0 48-	6.0 3	8-13	.231	3-11	.273	1-2	.500	0-3	3-0.4	4-0	3	2	0	2	10-1.3
TOTAL	50-16 779-	15.6 98	3-282	.348	67-184	.364	45-65	.692	35-62	97-1.9	97-2	31	37	5	24	308-6.2
* at Bellarr	nine															ſ



DORIE HARRISON • 6-3 • CENTER • FRESHMAN

NASHVILLE, TENN. (HILLSBORO HS)

2017-18 (Freshman)

- Had a career-high five blocks against Evansville.
- Led UK in rebounds for the third time this season against Tennessee Tech, grabbing a season-high five offensive boards and seven total.
- Was Kentucky's leading rebounder at No. 9 Baylor, grabbing seven boards.
- Had five points and three boards in just 12 minutes of play vs. Morehead State.
- Had five points with five rebounds vs. GWU on Nov. 12.
- Earned the starting spot in her regular season debut for Kentucky.
- Was just one rebound shy of a double-double vs. Sacramento State, posting 10 points and nine boards in her freshman debut.
- Scored all 10 of her points vs. Sacramento State in the second half.

Harrison's 2017-18 Game-by-Game Statistics

2-7-9

PF

3

Α

3

то

2

BS

1

ST

0

PTS

10

3PT-A FT-A O-D-T

0-0 2-5

2017-18 Season Highs

POINTS:	10 vs. Sacramento St., 11/10/17
FGM:	4, twice, last at Montana, 11/16/17
FGA: 1	12, twice, last vs. Tennessee Tech, 12/03/17
FTM:	2, 3x, last vs. Evansville, 12/05/17
FTA:	6 vs. Evansville, 12/05/17
3FGM:	-
3FGA:	-
O-REBOUNDS:	5 vs. Tennessee Tech, 12/03/17
D-REBOUNDS:	7 vs. Sacramento St., 11/10/17
TOTAL REBOUND	DS: 9 vs. Sacramento St., 11/10/17
Assists:	3 vs. Sacramento St., 11/10/17
BLOCKS:	5 vs. Evansville, 12/05/17
STEALS:	1, twice, last vs. Marshall, 11/26/17
MINUTES:	26 at Montana, 11/16/17

Career Highs

POINTS:	10 vs. Sacramento St., 11/10/17
FGM:	4, twice, last at Montana, 11/16/17
FGA:	12, twice, last vs. Tennessee Tech, 12/03/17
FTM:	2, 3x, last vs. Evansville, 12/05/17
FTA:	6 vs. Evansville, 12/05/17
3FGM:	-
3FGA:	-
O-REBOUNDS:	5 vs. Tennessee Tech, 12/03/17
D-REBOUNDS:	7 vs. Sacramento St., 11/10/17
TOTAL REBOUN	NDS: 9 vs. Sacramento St., 11/10/17
ASSISTS:	3 vs. Sacramento St., 11/10/17
BLOCKS:	5 vs. Evansville, 12/05/17
STEALS:	1, twice, last vs. Marshall, 11/26/17
MINUTES:	26 at Montana, 11/16/17

Ξ	xtra	5
Scored 10+ Points Scored 15+ Points Scored 20+ Points Made 3+ 3FG Double-figure Rebounds Double-doubles 3+ Assists 2+ Steals Led UK in Scoring Led UK in Rebounds	17-18 1 - - - 1 - 3	Career 1 1 1 - 1 - 3
Led UK in Assists	1	1
Led UK in Steals Led UK in Blocks	- 3	- 3

vs. Gardner-Webb	21*	2-12	0-0	1-2	4-1-5	1	0	0	0	0	5	
at Montana	26*	4-8	0-0	1-2	3-5-8	0	1	2	0	0	9	
at Washington St.	14*	2-5	0-0	0-0	1-3-4	2	0	3	0	1	4	
vs. Morehead St.	12*	2-4	0-0	1-2	0-3-3	5	2	2	1	0	5	
vs. Marshall	14*	0-6	0-0	1-2	1-2-3	2	1	2	0	1	1	
at Baylor	14	1-6	0-0	2-4	3-4-7	1	1	1	1	0	4	
vs. Tennessee Tech	15	3-12	0-0	1-2	5-2-7	2	1	3	0	0	7	
vs. Evansville	17	2-4	0-0	2-6	0-3-3	2	1	1	5	0	6	
at FGCU												
at Miami (Fla.)												
vs. Louisville												
vs. California												
at Middle Tennessee												
vs. Tennessee												
at TAMU												
vs Georgia												
at Florida												
at Vanderbilt												
vs. South Carolina												
vs. Alabama												
at Arkansas												
vs. Auburn												

Dorie Harrison's Career Stats

						DOIN	- 11011150									
Year	GP-GS	MIN	FG-FGA	PCT	3FG-FGA	РСТ	FT-FTA	PCT	OFF-DEF	TOT-AVG	PF-FO	Α	то	BLK	ST	PTS-AVG
2017-18	9-6	153-17.0	20-68	.294	0-0	.000	11-25	.440	19-30	49-5.4	18-1	10	16	8	2	51-5.7
TOTAL	9-6	153-17.0	20-68	.294	0-0	.000	11-25	.440	19-30	49-5.4	18-1	10	16	8	2	51-5.7



Opponent

vs. LSU at Missouri at Mississippi St. vs. Arkansas at South Carolina at Ole Miss vs. Mississippi St. * Started game

vs. Sacramento St.

Min

20*

FG-A

4-11

20



OGECHI ANYAGALIGBO • 6-1 • FORWARD • JUNIOR

MIAMI, FLA. (STONY BROOK/MIAMI COUNTRY DAY)

2017-18 (Junior)

Min

- Sustained a torn ACL in her left knee during the exhibition vs. Southern Indiana and will
 miss the entire 2017-18 season.
- Transfer from Stony Brook that had to sit out last season due to NCAA transfer rules, but practiced with the team.
- Was named the America East Conference Rookie of the Year last season at Stony Brook after averaging 10.1 points and 9.0 rebounds per game.

2017-18 Season Highs

POINTS:	-
FGM:	-
FGA:	-
FTM:	-
FTA:	-
3FGM:	-
3FGA:	-
O-REBOUNDS:	-
D-REBOUNDS:	-
Total Rebounds:	-
Assists:	-
BLOCKS:	-
STEALS:	-
MINUTES:	-

Career Highs

POINTS:	23 vs. LIU, 12/21/15
FGM:	10 vs. LIU, 12/21/15
FGA:	16 vs. LIU, 12/21/15
FTM:	4 vs. Hartford, 03/05/16
FTA:	6 vs. Syracuse, 12/06/15
3FGM:	-
3FGA:	-
O-REBOUNDS:	5, 2x, last vs. Hartford, 12/30/15
D-REBOUNDS:	16 vs. Wagner, 12/18/15
TOTAL REBOUNDS:	19 vs. Wagner, 12/18/15
Assists:	3 vs. UMBC, 01/13/16
BLOCKS:	4 vs. New Hampshire, 1/16/16
STEALS:	3 vs. New Hampshire, 1/16/16
MINUTES:	39 vs. St, Bonaventure, 12/01/15

ASSISTS:		3 vs. UMBC, 01/13/16				
BLOCKS:	4 vs. N	ew Hampshire, 1/16/16				
Steals:	3 vs. N	ew Hampshire, 1/16/16				
Minutes:	39 vs. St, Bonaventure, 12/01/15					
E	xtra	5				
	17-18	Career				
Scored 10+ Points	-	16				
Scored 15+ Points	-	4				
Scored 20+ Points	-	1				
Made 3+ 3FG	-	-				
Double-figure Rebounds	-	12				
Double-doubles	-	9				
3+ Assists	-	-				
2+ Steals	-	7				
Led UK in Scoring	-	-				
Led UK in Rebounds	-	-				

in Assists in Steals in Blocks

0	
vs. Morehead St.	
vs. Marshall	
at Baylor	
vs. Tennessee Tech	
vs. Evansville	
at FGCU	
at Miami (Fla.)	
vs. Louisville	
vs. California	
at Middle Tennessee	
vs. Tennessee	
at TAMU	
vs Georgia	
at Florida	
at Vanderbilt	
vs. South Carolina	
vs. Alabama	
at Arkansas	
vs. Auburn	
vs. LSU	
at Missouri	
at Mississippi St.	
vs. Arkansas	
at South Carolina	
at Ole Miss	
vs. Mississippi St.	

Anyagaligbo's 2017-18 Game-by-Game Statistics

PF

Α

то

BS

ST

PTS

FG-A 3PT-A FT-A O-D-T

Ogechi Anyagaligbo's Career Stats

					0	geen	/ ingagan	90050									
Year	GP-GS N	ЛIN	FG-FGA	PCT	3FG-FGA	PCT	FT-FTA	PCT	OFF-DEF	TOT-AVG	PF-FO	Α	то	BLK	ST	PTS-AVG	
2015-16*	32-31 916	5-28.6	135-243	.556	0-0	.000	54-89	.607	75-214	289-9.0	81-2	23	81	41	26	324-10.1	
2016-17							DN	NP - Transf	fer								
2017-18	.5-16* 32-31 916-28.6 135-243 .556 0-0 .000 54-89 .607 75-214 289-9.0 81-2 23 81 41 26 324-10. .6-17 DNP - Transfer .7-18 DNP - Torn ACL																
TOTAL	32-31 916	5-28.6	135-243	.556	0-0	.000	54-89	.607	75-214	289-9.0	81-2	23	81	41	26	324-10.1	-
* at Stony E	Brook																27



Opponent

vs. Sacramento St. vs. Gardner-Webb at Montana at Washington St.

* Started game



MAKENZIE CANN • 6-1 • GUARD • SENIOR

LAWRENCEBURG, KY. (CINCINNATI/ANDERSON COUNTY HS)

2017-18 (Senior)

- One of two players on the team who is 100 percent (8-of-8) from the charity stripe.
- Is second on the team in 3-pointers made this season with 19.
- Recorded her first career double-double in the win over Washington State, adding 15 points and a career-high 10 rebounds.
- Followed that with her second consecutive double-double, matching her 15 and 10 line.
 Also had a career-high five assist in the win over Morehead State.
- Went 3-of-9 from beyond the arc against WSU and went 4-of-4 from the charity stripe in the final three minutes of the game to ice it.
- Was 3-of-5 from long range in the win over Morehead State.
- Kentucky's second-highest scoring performer in the season opening win, adding 17 points on 4-of-6 3-point shooting.
- Tied a career high vs. Sacramento State with three offensive boards.
- Her 17 points vs. Sacramento State marked her highest point production since Nov. 17 of last season, where she scored a career-high 20 points vs. New Hampshire.

		Cann	's 2017	-18 G	ame-by-	Game S	Statist	ics			
Opponent	Min	FG-A	3PT-A	FT-A	O-D-T	PF	А	то	BS	ST	PTS
vs. Sacramento St.	29*	6-9	4-6	1-1	3-3-6	1	1	2	0	0	17
vs. Gardner-Webb	24*	4-7	2-4	0-0	4-3-7	1	0	1	1	1	10
at Montana	23*	2-5	2-5	0-0	0-0-0	4	2	1	0	2	6
at Washington St.	37*	4-10	3-9	4-4	1-9-10	0	3	0	0	1	15
vs. Morehead St.	29*	5-8	3-5	2-2	2-8-10	1	5	2	1	1	15
vs. Marshall	27*	3-6	1-3	0-0	1-3-4	0	3	0	0	0	7
at Baylor	33*	4-8	2-3	0-0	1-0-1	1	0	3	1	0	10
vs. Tennessee Tech	19*	3-6	1-4	1-1	0-1-1	2	2	0	0	0	8
vs. Evansville	27*	3-7	1-3	0-0	0-2-2	2	6	0	0	0	7
at FGCU											
at Miami (Fla.)											
vs. Louisville											
vs. California											
at Middle Tennessee											
vs. Tennessee											
at TAMU											
vs Georgia											
at Florida											
at Vanderbilt											
vs. South Carolina											
vs. Alabama											
at Arkansas											
vs. Auburn											
vs. LSU											
at Missouri											
at Mississippi St.											
vs. Arkansas											
at South Carolina											
at Ole Miss											
vs. Mississippi St.											
* Started game											

2017-18 Season Highs

POINTS:	17 vs. Sacramento St., 11/10/17
FGM:	6 vs. Sacramento St., 11/10/17
FGA:	10 at Washington State, 11/19/17
FTM:	4 at Washington State, 11/19/17
FTA:	4 at Washington State, 11/19/17
3FGM:	4 vs. Sacramento St., 11/10/17
3FGA:	9 at Washington State, 11/19/17
O-REBOUNDS:	4 vs. Gardner-Webb, 11/12/17
D-REBOUNDS:	9 at Washington State, 11/19/17
TOTAL REBOUNDS:	10, 2x, last vs. Morehead St., 11/22/17
Assists:	6 vs. Evansville, 12/05/17
BLOCKS:	1, twice, last at Baylor, 11/30/17
STEALS:	2 at Montana, 11/16/17
MINUTES:	37 at Washington State, 11/19/17

Career Highs

POINTS:	23 vs. UCF, 03/06/15
FGM:	6, 4x, last vs. Sacramento St., 11/10/17
FGA:	12, twice, last at South Carolina, 02/26,17
FTM:	5, twice, last vs. UCF, 03/06/15
FTA:	6 vs. UCF, 03/06/15
3FGM:	6, twice, last vs. New Hampshire, 11/17/16
3FGA:	12 vs. USF, 02/07/15
O-REBOUNDS:	4 vs. Gardner-Webb, 11/12/17
D-REBOUNDS:	9 at Washington State, 11/19/17
TOTAL REBOUN	DS: 10, 2x, last vs. Morehead St., 11/22/17
Assists:	6 vs. Evansville, 12/05/17
BLOCKS:	1, 9x, last at Baylor, 11/30/17
STEALS:	5 at Duke, 12/29/16
MINUTES:	45 at Louisville, 12/04/16

	xtras	5	
Scored 10+ Points Scored 15+ Points Scored 20+ Points Made 3+ 3FG Double-figure Rebounds Double-doubles 3+ Assists 2+ Steals Led UK in Scoring Led UK in Assists Led UK in Assists Led UK in Steals Led UK in Steals Led UK in Blocks	17-18 5 3 - 3 2 2 4 1 1 1 1	Career 20 7 2 13 2 14 4 1 2 3 6 3	

Makenzie Cann's Career Stats GP-GS MIN FG-FGA РСТ 3FG-FGA PCT FT-FTA РСТ OFF-DEF TOT-AVG PF-FO Α то BLK ST PTS-AVG Year 2014-15* 31-1 710-22.9 66-191 .346 51-139 .367 33-39 .846 8-50 58-1.9 36-0 37 21 5 11 216-7.0 **DNP-Transfer** 2015-16 .276 16-25 40-72 18 184-5.8 2016-17 32-4 897-28.0 63-198 .318 42-152 .640 112-3.5 44-0 37 30 3 2017-18 9-9 248-27.6 34-66 .515 19-42 .452 8-8 1.000 12-29 41-4.6 12-0 22 9 5 95-10.6 3 112-333 57-72 211-2.9 495-6.9 TOTAL 72-14 1855-25.8 163-455 .358 .336 .792 60-151 92-0 96 60 11 34

28 * at Cincinnati



KAMERON ROACH • 5-6 • GUARD • FRESHMAN

HOPKINS, S.C. (LOWER RICHLAND HS)

2017-18 (Freshman)

- One of two players on the team who is 100 percent (4-of-4) from the charity stripe.
- Had four points on 2-of-2 shooting and added two defensive boards in nine minutes vs. Gardner-Webb.
- Added six points, two boards, three assists, one block and one steal in her collegiate debut.
- Played 16 minutes in the season opener vs. Sacramento State. •
- Went 4-of-4 from the charity stripe in the season opener.
- Missed her senior year of high school with an injury, but performed well during summer conditioning and workouts.
- Was a four-star prospect according to ProspectsNation.com and three-star guard by ESPN.com.

2017-18 Season	lidhe

POINTS:	6 vs. Sacramento St., 11/10/17
FGM:	2, twice, last vs. Evansville, 12/05/17
FGA:	6 vs. Tennessee Tech, 12/03/17
FTM:	4 vs. Sacramento St., 11/10/17
FTA:	4 vs. Sacramento St., 11/10/17
3FGM:	-
3FGA:	2 vs. Tennessee Tech, 12/03/17
O-REBOUNDS:	1 vs. Sacramento St., 11/10/17
D-REBOUNDS:	2, twice, last vs. Tennessee Tech, 12/03/17
TOTAL REBOUND	s: 2, 3x. last vs. Tennessee Tech, 12/03/17
Assists:	3 vs. Sacramento St., 11/10/17
BLOCKS:	1 vs. Sacramento St., 11/10/17
STEALS:	1, 3x, last vs. Evansville, 12/05/17
MINUTES:	16 vs. Sacramento St., 11/10/17

Career Highs

POINTS:	6 vs. Sacramento St., 11/10/17
FGM:	2, twice, last vs. Evansville, 12/05/17
FGA:	6 vs. Tennessee Tech, 12/03/17
FTM:	4 vs. Sacramento St., 11/10/17
FTA:	4 vs. Sacramento St., 11/10/17
3FGM:	-
3FGA:	2 vs. Tennessee Tech, 12/03/17
O-REBOUNDS:	1 vs. Sacramento St., 11/10/17
D-REBOUNDS:	2, twice, last vs. Tennessee Tech, 12/03/17
TOTAL REBOUN	DS: 2, 3x. last vs. Tennessee Tech, 12/03/17
Assists:	3 vs. Sacramento St., 11/10/17
BLOCKS:	1 vs. Sacramento St., 11/10/17
STEALS:	1, 3x, last vs. Evansville, 12/05/17
MINUTES:	16 vs. Sacramento St., 11/10/17

Ξ	xtra	5
	17-18	Career
Scored 10+ Points	-	-
Scored 15+ Points	-	-
Scored 20+ Points	-	-
Made 3+ 3FG	-	-
Double-figure Rebounds	-	-
Double-doubles	-	-
3+ Assists	1	1
2+ Steals	-	-
Led UK in Scoring	-	-
Led UK in Rebounds	-	-
Led UK in Assists	1	1
Led UK in Steals	1	1
Led UK in Blocks	1	1

Opponent	Min	FG-A	3PT-A	FT-A	O-D-T	PF	Α	то	BS	ST	PTS	
vs. Sacramento St.	16	1-5	0-0	4-4	1-1-2	0	3	2	1	1	6	
vs. Gardner-Webb	9	2-2	0-0	0-0	0-2-2	1	0	2	0	0	4	
at Montana	4	0-0	0-0	0-0	0-0-0	1	0	0	0	0	0	
at Washington St.				DN	P - Coach	's Decisi	on					
vs. Morehead St.	14	1-3	0-0	0-0	0-0-0	2	0	1	0	0	2	
vs. Marshall	6	0-0	0-0	0-0	0-1-1	0	1	0	0	0	0	
t Baylor DNP - Coach's Decision												
vs. Tennessee Tech	14	1-6	0-2	0-0	0-2-2	3	0	1	0	1	2	
vs. Evansville	11	2-3	0-0	0-0	0-0-0	2	0	0	0	1	4	
at FGCU												
at Miami (Fla.)												
vs. Louisville												
vs. California												
at Middle Tennessee												
vs. Tennessee												
at TAMU												
vs Georgia												
at Florida												
at Vanderbilt												
vs. South Carolina												
vs. Alabama												
at Arkansas												
vs. Auburn												
vs. LSU												
at Missouri												
at Mississippi St.												
vs. Arkansas												
at South Carolina												
at Ole Miss												
vs. Mississippi St.												
* Started game												

Roach's 2017-18 Game-by-Game Statistics

Started game

						Nume	ron Rou	ch's cui	eer Stats	5						
Year	GP-GS	MIN	FG-FGA	PCT	3FG-FGA	РСТ	FT-FTA	PCT	OFF-DEF	TOT-AVG	PF-FO	Α	то	BLK	ST	PTS-AVG
2017-18	7-0	74-10.6	7-19	.368	0-2	.000	4-4	1.000	1-6	7-1.0	9-0	4	8	1	3	18-2.6
TOTAL	7-0	74-10.6	7-19	.368	0-2	.000	4-4	1.000	1-6	7-1.0	9-0	4	8	1	3	18-2.6

Kamoron Doach's Caroor State

TAYLOR MURRAY • 5-6 • GUARD • JUNIOR

ODENTON, MD. (ANNAPOLIS AREA CHRISTIAN)

2017-18 (Junior)

P

(D)

- Kentucky's leading distributor, dishing out 4.4 assists per game.
- Also leads the team in total steals with 15.
- Dished out a team-high six assists in the win over Morehead State. •
- · Provided a balanced force for Kentucky against Washington State, posting a near triple-double with 13 points, seven rebounds and eight assists.
- Her eight dimes against WSU were a season high.
- Was the stat leader in points, rebounds, assists and steals at Montana on Nov. 16.
- Recorded her third career double-double at Montana, adding 18 points and 12 boards.
- Is 13-of-13 from the free throw line this season.
- Led the Wildcats with 22 points in the season opener against Sacramento State, going 8-of-12 from the floor and 5-of-5 from the free throw line.
- Murray's 22 points vs. Sacramento State marked the third-highest of her Kentucky career and the fourth 20-point game of her career, with all three previous 20-point games coming in her sophomore campaign.

		Murra	y's 201	7-18 (Game-by	-Game	Statis	tics			
Opponent	Min	FG-A	3PT-A	FT-A	O-D-T	PF	А	то	BS	ST	PTS
vs. Sacramento St.	29*	8-12	1-3	5-5	0-5-5	2	3	0	1	1	22
vs. Gardner-Webb	25*	3-12	0-3	2-2	0-4-4	1	3	0	0	1	8
at Montana	32*	5-11	2-6	6-6	3-9-12	4	3	2	0	3	18
at Washington St.	36*	5-8	1-2	2-2	3-4-7	2	8	4	0	4	13
vs. Morehead St.	24*	1-4	1-1	4-4	1-1-2	1	6	1	0	1	7
vs. Marshall	31*	5-9	2-3	1-2	3-3-6	1	2	1	0	1	13
at Baylor	33*	1-4	0-0	8-8	2-4-6	1	5	4	0	1	10
vs. Tennessee Tech	26*	3-7	0-1	0-0	2-2-4	1	5	0	0	3	6
vs. Evansville	26*	4-8	1-2	2-4	2-2-4	2	2	0	0	1	11
at FGCU											
at Miami (Fla.)											
vs. Louisville											
vs. California											
at Middle Tennessee											
vs. Tennessee											
at TAMU											
vs Georgia											
at Florida											
at Vanderbilt											
vs. South Carolina											
vs. Alabama											
at Arkansas											
vs. Auburn											
vs. LSU											
at Missouri											
at Mississippi St.											
vs. Arkansas											
at South Carolina											
at Ole Miss											
vs. Mississippi St.											
* Started game											

Started game

2017-18 Season Highs

POINTS:	22 vs. Sacramento St., 11/10/17
FGM:	8 vs. Sacramento St., 11/10/17
FGA:	12, twice, last vs. Gardner-Webb, 11/12/17
FTM:	8 at Baylor, 11/30/17
FTA:	8 at Baylor, 11/30/17
3FGM:	2, twice, last vs. Marshall, 11/26/17
3FGA:	6 at Montana, 11/16/17
O-REBOUNDS:	3, 3x, last vs. Marshall, 11/26/17
D-REBOUNDS:	9 at Montana, 11/16/17
TOTAL REBOUN	IDS: 12 at Montana, 11/16/17
Assists:	8 at Washington State, 11/19/17
BLOCKS:	1 vs. Sacramento St., 11/10/17
STEALS:	4 at Washington State, 11/19/17
MINUTES:	36 at Washington State, 11/19/17

Career Highs

POINTS:	29 at South Carolina, 02/26,17
FGM:	9 at South Carolina, 02/26,17
FGA:	15, twice, last vs. Vanderbilt, 02/05/17
FTM:	10 at Missouri, 01/30/17
FTA:	10, twice, last at Missouri, 01/30/17
3FGM:	2, 8x, last vs. Marshall, 11/26/17
3FGA:	6, 3x, last at Montana, 11/16/17
O-REBOUNDS:	8 at Missouri, 01/30/17
D-REBOUNDS:	11 at LSU, 01/19/17
TOTAL REBOUNDS:	13, twice, last at Missouri, 01/30/17
Assists:	11 vs. Florida, 02/19/17
BLOCKS:	1, 3x, last vs. Sacramento St., 11/10/17
STEALS:	6, twice, last at Arkansas, 02/16/17
MINUTES:	44 at Louisville, 12/04/16

Extras											
	17-18	Career									
Scored 10+ Points	6	34									
Scored 15+ Points	2	13									
Scored 20+ Points	1	4									
Double-Doubles	1	3									
Made 3+ 3FG	-	-									
Double-figure Rebounds	1	3									
5+ Assists	4	17									
3+ Steals	2	23									
Led UK in Scoring	2	10									
Led UK in Rebounds	1	4									
Led UK in Assists	5	24									
Led UK in Steals	6	39									

Taylor Murray's Career Stats 3FG-FGA TOT-AVG PTS-AVG GP-GS MIN PCT PCT FT-FTA PCT OFF-DEF PF-FO то BLK ST Year FG-FGA Α .269 2015-16 33-0 757-22.9 81-185 .538 14-52 50-60 .833 20-68 88-2.7 72-0 73 52 1 56 226-6.8 2016-17 30-30 1027-34.2 127-275 .462 11-51 .216 101-120 .842 43-104 147-4.9 57-0 118 48 1 61 366-12.2 2017-18 9-9 262-29.1 35-75 .467 8-21 .381 30-33 .909 16-34 50-5.6 15-0 37 12 1 16 108-12.0 30 TOTAL 72-392046-28.4 243-535 33-124 .266 181-213 .850 228 700-9.7 .454 79-206 285-4.0 144-0 112 3 133



JAIDA ROPER • 5-6 • GUARD • SOPHOMORE

MEMPHIS, TENN. (HOUSTON HS)

2017-18 (Sophomore)

- Has matched her career high with six assists in each of the last two games.
- Recorded a career-high three made 3s against No. 9 Baylor.
- Dished out a season-high five assists, plus had career highs with 5 rebounds and 2 blocks • vs. Marshall on Nov. 26.
- Has scored in double-digits in four games this season after not scoring in double-figures a single time last season.
- Recorded a career-high scoring in each of her first three games this season.
- Added a career-high 14 points on 5-of-10 shooting against Montana on Nov. 16.
- Also recorded a career-high five rebounds at Montana.
- Played a career-high 26 minutes in the win over Montana.
- Went 5-of-5 from the floor in the win over GWU.

												FTA:
												3FGM:
		Popo	2 · 2017	100	ame-by	Cama	Static	Hee				3FGA:
		коре	1 5 2017	-10 G	ame-by	-Game	Statis	lics				O-REBOUT
Opponent	Min	FG-A	3PT-A	FT-A	O-D-T	PF	Α	то	BS	ST	PTS	D-REBOUN
vs. Sacramento St.	21	3-6	1-2	2-2	2-0-2	2	3	1	1	0	9	TOTAL REE
vs. Gardner-Webb	25	5-5	0-0	0-0	0-1-1	3	2	0	0	0	10	Assists:
at Montana	26	5-10	1-5	3-3	1-4-5	1	3	3	0	1	14	BLOCKS:
at Washington St.	21	1-6	0-1	2-3	2-1-3	1	2	2	1	0	4	STEALS:
vs. Morehead St.	25	3-6	0-1	4-7	0-2-2	4	3	2	0	1	10	MINUTES:
vs. Marshall	22	0-5	0-1	1-2	0-5-5	0	5	1	2	0	1	
at Baylor	24	4-7	3-4	1-4	0-0-0	0	1	1	0	1	12	
vs. Tennessee Tech	24	1-5	1-3	4-6	1-3-4	3	6	2	1	1	7	
vs. Evansville	23	4-8	0-1	2-5	1-1-2	3	6	1	1	1	10	
at FGCU												Scored 10
at Miami (Fla.)												Scored 15
vs. Louisville												Scored 20 Made 3+
vs. California												Double-fi
at Middle Tennessee												Double-d
vs. Tennessee												3+ Assists 2+ Steals
at TAMU												Led UK in
vs Georgia												Led UK in Led UK in
at Florida												Led UK in
at Vanderbilt												Led UK in
vs. South Carolina												
vs. Alabama												
at Arkansas												
vs. Auburn												
vs. LSU												
at Missouri												
at Mississippi St.												
vs. Arkansas												
at South Carolina												
at Ole Miss												
vs. Mississippi St.												
1												

* Started game

2017-18 Season Highs

POINTS:	14 at Montana, 11/16/17
FGM:	5, twice, last at Montana, 11/16/17
FGA:	10 at Montana, 11/16/17
FTM:	4, twice, last vs. Tennessee Tech, 12/03/17
FTA:	7 vs. Morehead State, 11/22/17
3FGM:	3 at Baylor, 11/30/17
3FGA:	5 at Montana, 11/16/17
O-REBOUNDS: 2	, twice, last at Washington State, 11/19/17
D-REBOUNDS:	5 vs. Marshall, 11/26/17
TOTAL REBOUND	s: 5, twice, last vs. Marshall, 11/26/17
Assists:	6, twice, last vs. Evansville, 12/05/17
BLOCKS:	2 vs. Marshall, 11/26/17
STEALS:	1, 4x, last vs. Evansville, 12/05/17
MINUTES:	26 at Montana, 11/16/17

Career Highs

POINTS:	14 at Montana, 11/16/17
FGM:	5, twice, last at Montana, 11/16/17
FGA:	10 at Montana, 11/16/17
FTM: 4,	twice, last vs. Tennessee Tech, 12/03/17
FTA:	7 vs. Morehead State, 11/22/17
3FGM:	3 at Baylor, 11/30/17
3FGA:	5 at Montana, 11/16/17
O-REBOUNDS: 2, t	wice, last at Washington State, 11/19/17
D-REBOUNDS:	5 vs. Marshall, 11/26/17
TOTAL REBOUNDS:	5, twice, last vs. Marshall, 11/26/17
Assists:	6, twice, last vs. Evansville, 12/05/17
BLOCKS:	2 vs. Marshall, 11/26/17
STEALS:	1, 4x, last vs. Evansville, 12/05/17
MINUTES:	26 at Montana, 11/16/17

Extras											
Scored 10+ Points Scored 15+ Points Scored 20+ Points Made 3+ 3FG Double-figure Rebounds Double-doubles 3+ Assists 2+ Steals Led UK in Scoring Led UK in Rebounds	17-18 5 - 1 - - 4 - -	Career 5 - 1 - - 9 2 - -									
Led UK in Assists Led UK in Steals	5 2	8 3									
Led UK in Blocks	3	4									

Jaida Roper's Career Stats PTS-AVG GP-GS MIN FG-FGA PCT 3FG-FGA PCT FT-FTA РСТ OFF-DEF TOT-AVG PF-FO то BLK ST Α Year 11-18 83-2.6 2016-17 32-2 385-12.0 28-88 .318 10-32 .313 17-21 .810 29-0.9 35-0 39 29 1 12 2017-18 9-0 211-23.4 26-58 .448 6-18 .333 19-32 .594 7-17 24-2.7 17-0 31 13 6 5 77-8.6 160-3.9 TOTAL 41-2 596-14.5 54-146 .370 16-50 .320 36-53 .679 18-35 53-1.3 52-0 70 42 7 17

31



•

ALYSSA RICE • 6-3 • CENTER • SENIOR

REYNOLDSBURG, OHIO (REYNOLDSBURG HS)

2017-18 (Senior)

- Dished out a career-high four assists in the win over Evansville.
- Kentucky's leading rebounder this season, grabbing 7.3 per game.
- Had a career game vs. Marshall on Nov. 26, posting her first career double-double behind a career-best 19 points and career-high 10 rebounds.
- Also led the team with two blocks vs. Marshall.
- Matched a career-high three assists vs. Morehead State.
- Played a season-high 30 minutes at Washington State, adding nine points, eight boards.
- Had a season-high four offensive rebounds against the Cougars.
- Tied a career high nine rebounds at Montana.
- Matched a career high with 11 points vs. Gardner-Webb to lead UK in scoring.
 Led UK in scoring for the first time in her career against GWU.
- Also tied a career high seven defensive rebounds vs. GWU.
- Added four points and seven rebounds in 17 minutes of play in Kentucky's season opener.
- Named one of 20 centers nationally to the Lisa Leslie Award Watch List.

Rice's 2017-18 Game-by-Game Statistics												
Opponent	Min	FG-A	3PT-A	FT-A	O-D-T	PF	А	то	BS	ST	PTS	
vs. Sacramento St.	17*	2-6	0-0	0-0	3-4-7	2	0	0	1	0	4	
vs. Gardner-Webb	22*	5-7	0-0	1-2	1-7-8	2	1	1	2	0	11	
at Montana	23*	4-8	0-0	0-1	3-6-9	3	0	0	1	0	8	
at Washington St.	30*	4-10	0-0	1-2	4-4-8	3	0	2	1	0	9	
vs. Morehead St.	20*	3-5	0-0	1-2	2-6-8	2	3	1	1	1	7	
vs. Marshall	24*	8-11	0-0	3-4	5-5-10	2	1	1	2	0	19	
at Baylor	16*	1-6	0-0	0-0	3-2-5	2	0	0	1	0	2	
vs. Tennessee Tech	15*	2-3	0-0	3-4	2-4-6	1	1	2	0	0	7	
vs. Evansville	19*	6-10	0-0	2-3	2-3-5	1	4	0	1	1	14	
at FGCU												
at Miami (Fla.)												
vs. Louisville												
vs. California												
at Middle Tennessee												
vs. Tennessee												
at TAMU												
vs Georgia												
at Florida												
at Vanderbilt												
vs. South Carolina												
vs. Alabama												
at Arkansas												
vs. Auburn												
vs. LSU												
at Missouri												
at Mississippi St.												
vs. Arkansas												
at South Carolina												
at Ole Miss												
vs. Mississippi St.												
* Started game												

* Started game

2017-18 Season Highs

POINTS:	19 vs. Marshall, 11/26/17
FGM:	8 vs. Marshall, 11/26/17
FGA:	11 vs. Marshall, 11/26/17
FTM:	3, twice, last vs. Tennessee Tech, 12/03/17
FTA:	4, twice, last vs. Tennessee Tech, 12/03/17
3FGM:	-
3FGA:	-
O-REBOUNDS:	5 vs. Marshall, 11/26/17
D-REBOUNDS:	7 vs. Gardner-Webb, 11/12/17
TOTAL REBOUN	DS: 10 vs. Marshall, 11/26/17
Assists:	4 vs. Evansville, 12/05/17
BLOCKS:	2, twice, last vs. Marshall, 11/26/17
STEALS:	1, twice, last vs. Evansville, 12/05/17
MINUTES:	30 at Washington State, 11/19/17

Career Highs

POINTS:	19 vs. Marshall, 11/26/17
FGM:	8 vs. Marshall, 11/26/17
FGA:	11 vs. Marshall, 11/26/17
FTM:	4, twice, last vs. South Carolina, 02/02/17
FTA:	8 vs. Albany, 11/12/16
3FGM:	-
3FGA:	-
O-REBOUNDS:	5, twice, last vs. Marshall, 11/26/17
D-REBOUNDS:	7, 4x, last vs. Gardner-Webb, 11/12/17
TOTAL REBOUNDS	5: 10 vs. Marshall, 11/26/17
Assists:	4 vs. Evansville, 12/05/17
BLOCKS:	3, twice, last vs. Ole Miss, 01/26/17
STEALS:	2, 3x, last vs. Georgia, 01/15/17
Minutes:	32 at Tennessee, 01/01/17

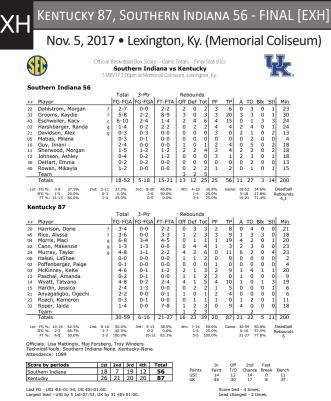
Extras											
Scored 10+ Points Scored 20+ Points Made 3+ 3FG Double-figure Rebounds Double-doubles 3+ Assists 2+ Steals Led UK in Scoring Led UK in Rebounds Led UK in Assists	17-18 2 1 1 1 1 2 2 2	Career 5 1 - 1 1 2 1 2 3 -									
Led UK in Assists Led UK in Steals Led UK in Blocks	- 1 4	- 12 17									

Alyssa Rice's Career Stats

Year	GP-GS	MIN	FG-FGA	PCT	3FG-FGA	PCT	FT-FTA	PCT	OFF-DEF	TOT-AVG	PF-FO	Α	то	BLK	ST	PTS-AVG	
2014-15	34-11	484-14.2	32-89	.360	0-0	.000	36-57	.632	37-54	91-2.7	98-3	7	37	24	9	100-2.9	
2015-16	26-2	246-9.5	22-50	.440	0-0	.000	18-32	.563	27-34	61-2.3	54-1	6	23	11	3	62-2.4	
2016-17	33-30	718-21.8	55-134	.410	0-0	.000	28-52	.538	58-90	148-4.5	95-5	24	39	22	11	138-4.2	
2017-18	9-9	186-20.7	35-66	.530	0-0	.000	11-18	.611	25-41	66-7.3	19-0	10	7	10	2	81-9.0	
TOTAL	102-52	1634-16.0	144-339	.425	0-0	.000	93-159	.585	147-219	366-3.6	266-9	47	106	67	25	381-3.7	

2017-18 GAME REVIEWS

1



Notables: Kentucky opened the game on an 11-1 run and went on a 12-0 run midway through the second ... The Wildcats held USI to just seven points in the second quarter ... Junior guard Maci Morris led Kentucky in scoring with 19 points to go along with four assists ... Kentucky's bench outscored USI's 37-11... The Wildcats allowed just four USI points to come off of layups and just 14 points in the paint.

Nov. 12,	201	7•	exi	ngto	on. Kv. (N	1emor	ial Colis
()	Official	Basketball Gard	Box Scor ner-We	e Game ebb vs I	Totals Final Statist Kentucky eum, Lexington, Ky.		Ŧĸ.
Gardner-Webb 34 •	1-1						
		Total	3-Ptr	I	Rebounds		
## Player			FG-FGA				Blk Stl Min
14 Tibbs, Celia	c	1-4 9-19	0-0 3-6	1-2 0-0	2 3 5 2 0 3 3 2	3 1 0 21 1 2	3 2 23 0 0 36
 03 Huntsman, Tierra 10 Plentovich, Savanr 	9 -	1-6	0-1	2-2	0 3 3 2 0 5 5 2	4 1 3	0 0 27
20 Stanford, Ky'Asia	iah g	1-0	0-1	0-2		2 2 5	0 0 36
25 Hill, Alexus	a a	2-8	0-1	0-2		4 1 3	1 0 24
01 Stainer, Kate	а	0-0	0-0	0-0	0 0 0 0	o o o	0 0 2
02 Kelley, Taylor		0-2	0-1	0-0	0 0 0 0	0 0 0	0 0 2
05 Plentovich, Carley		0-2	0-1	0-0		0 1 0	0 0 11
22 Lee, Nia		0-1	0-0	0-0	0 0 0 1	0 0 1	0 0 12
32 Pointer, Morgan		0-2	0-2	0-0	0 3 3 1	0 0 1	1 0 17
34 Hueston, Alexis		0-3	0-2	0-0	0 1 1 1	0 0 1	0 0 8
44 Wiegand, Corinna		0-1	0-0	0-0	0 1 1 0	0 0 0	0 0 2
Team		44.55	2.45	2.0	2 4 6	24 7 46	5 2 200
Totals		14-55	3-15	3-8	5 23 28 13	34 7 16	5 2 200
1st - FG %: 5-12 41.7% 3FG %: 2-4 50.0% FT %: 0-0 0.0%	2nd: 2-14 0-4 0-2	14.3% 0.0% 0.0%	3rd: 6-15 1-2 1-2	40.0% 50.0% 50.0%	4th: 1-14 7.1% 0-5 0.0% 2-4 50.0%	3-15	25.5% Deadball 20.0% Rebounds 37.5% 5,1
Kentucky 72 • 2-0							
		Total	3-Ptr		Rebounds		
## Player			FG-FGA				Blk Stl Min
20 Harrison, Dorie	f	2-12	0-0	1-2	4 1 5 1	5 0 0	0 0 21
22 Cann, Makenzie	f	4-7	2-4	0-0	4 3 7 1	10 0 1	1 1 24
45 Rice, Alyssa	c	5-7	0-0	1-2 2-2	1 7 8 2 1 9 10 2	11 1 1 10 4 2	2 0 22 3 1 32
04 Morris, Maci	9	4-13	0-5		0 4 4 1		0 1 25
24 Murray, Taylor 00 Halsel, LaShae	9	3-12	0-3	2-2 0-0		8 3 0 0 1 0	
03 McKinney, KeKe		3-9	1-3	0-0	5 2 7 1	7 0 1	0 0 18
12 Paschal, Amanda		2-4	0-1	0-0	1 4 5 1	4 2 0	0 0 15
15 Hardin, Jessica		1-2	1-2	0-0		3 1 0	0 0 7
23 Roach, Kameron		2-2	0-0	0-0	0 2 2 1	4 0 2	0 0 9
32 Roper, Jaida		5-5	0-0	0-0	0 1 1 3	10 2 0	0 0 25
Team					1 2 3		
Totals		31-73	4-18	6-8	17 36 53 14	72 14 7	6 3 200
1st - FG %: 7-14 50.0% 3FG %: 1-4 25.0% FT %: 2-2 100.0%	2nd: 7-21 0-6 4-6	33.3% 0.0% 66.7%	3rd: 7-19 2-5 0-0	36.8% 40.0% 0.0%	4th: 10-19 52.6% 1-3 33.3% 0-0 0.0%	4-18	42.5% Deadball 22.2% Rebounds 75.0% 3
Officials: Gina Cross, Brian (Technical fouls: Gardner-We Attendance: 4256							
Score by periods	1st	2nd 3rd	i 4th	Total	In	Off 2nd	Fast
Gardner-Webb	12	4 14		34	Points Pain GWU 8		e Break Bench
						6 2	

Notables: Kentucky went on two 19-0 runs in the game, one in the first half and one in the second ... UK allowed only four points from GWU in both the second and fourth quarters ... Ten different Wildcats scored in the game ... Kentucky outrebounded GWU, 53-28 ... UK's bench outscored the Runnin' Bulldogs' 28-0... UK held its opponent to less than 40 points for the first time since Dec. 18, 2016 (36 by Radford).

Kentucky 101, Sacramento St. 70 - FINAL

Nov. 10, 2017 • Lexington, Ky. (Memorial Coliseum)

(Official I		Box Scor					tatist	ics			l	Ľ	T,
থ	12	11.0		nento S					W					5	5
		11/1	u/17.7:00p	om at Mem	orial Colls	eum, i	Lexing	gton.	. ку.					L	
Sa	cramento State 70	• 0-1													
			Total	3-Ptr			oune								
z z	Player		FG-FGA	FG-FGA	FT-FTA	Off	Def		PF	TP	A	то	Blk	Stl	Mi
30	Doughty, Kyhonta	f	6-9	0-0	0-0	2	1	3	3	12	0	0	1	1	2
32	Friend, Hannah	f	6-13	3-6	4-5	1	4	5	5	19	0	3	0	1	2
04	Dawson, Justyce	g	2-10	0-3	1-2	5	0	5	2	5	5	2	0	1	3
11	Degraffenreid, Dana	g	2-8	0-4	6-9	1	4	5	3	10	4	4	1	2	2
22	Johnson, Maranne	g	6-19	1-6	0-0	3	6	9	4	13	3	2	0	1	3
03	Scott, Tiara		2-6	0-2	0-0	0	1	1	3	4	2	1	0	1	1
05	Johnson, Tiana		1-4	1-4	0-0	0	1	1	0	3	0	1	1	1	1
12	Weibel, Anna		0-0	0-0	0-0	0	0	0	0	0	0	0	0	0	
14	Harris, Quayonna		0-2	0-0	0-0	0	3	3	1	0	1	1	0	0	
33	Nicholas, Kennedy		1-1	0-0	2-2	1	3	4	4	4	0	1	1	0	2
	Team					4	2	6				1			
	Totals		26-72	5-25	13-18	17	25	42	25	70	15	16	4	8	20
1st		d: 7-22 1-7	31.8% 14.3%	3rd: 5-13	38.5%	4th:	6-19		1.6%	Gam	e: 26		36.1%		ead
	3FG %: 2-7 28.6% FT %: 6-8 75.0%	3-6	14.3% 50.0%	2-2	33.3%		2-2		2.5%				72.2%	R	ebou 5.:
×~	ntucky 101 • 1-0														-,
re	Inducky 101 • 1-0		Total	3-Ptr		Del	ooun	de							
	Plaver			FG-FGA					PF	TP	A	то	Blk	Sti	м
<i>22</i>					2-5		7	9	3	10	3	2		0	2
20	Harrison, Dorie	f	4-11	0-0		2							1		
22	Cann, Makenzie	f	6-9	4-6	1-1	3	3	6	1	17	1	2	0	0	2
45	Rice, Alyssa	с	2-6	0-0	0-0	3	4	7	2	4	0	0	1	0	1
04	Morris, Maci	g	4-8	2-3	2-2	1	3	4	3	12	2	1	0	1	1
24	Murray, Taylor	g	8-12	1-3	5-5	0	5	5	2	22	3	0	1	1	2
00	Halsel, LaShae		0-0	0-0	0-0	0	1	1	0	0	0	0	0	0	
03	McKinney, KeKe		1-5	0-3	1-2	1	1	2	1	3	0	1	0	2	1
12	Paschal, Amanda		1-2	0-1	3-4	0	0	0	0		2	0	0	0	1
14	Wyatt, Tatyana		5-6	1-2	2-3	0	2	2	2	13	0	1	0	1	1
15	Hardin, Jessica		0-0	0-0	0-0	0	0	0	0	0	1	1	0	0	
23	Roach, Kameron		1-5	0-0	4-4	1	1	2	0	6	3	2	1	1	1
32	Roper, Jaida		3-6	1-2	2-2	2	0	2	2	9	3	1	1	0	2
	Team		35-70	9-20	22-28	1 14	1 28	2 42	10	101	10	11	5	6	20
	Totals		35-70	9-20	22-28	1 1 4	28	42	16	101	18	11	5	6	20
1st		d: 8-15	53.3%	3rd: 8-17		4th:	9-18		0.0%	Gam	e: 35		50.0%		Dead
	3FG %: 3-5 60.0% FT %: 8-9 88.9%	3-4 6-6	75.0% 100.0%	0-5 6-8	0.0%		3-6 2-5		0.0%		9- 22		45.0% 78.6%	R	ebou 1,:
Offic	ials: Tina Napier, Missy Br	ookc B	non Entr	orlino											-,-
	nical fouls: Sacramento S														
	ndance: 4313			,											
Sco	re by periods	1st	2nd 3r	d 4th	Total				In	0		2nd	Fa		
	ramento State	24	18 13	3 15	70		Point SAC	s	Pain 40	t T/	0 0	Thanc 7	e Bre		Ben
Кеп	tucky	31	25 22	2 23	101		UK		40	1		17	6		11 36
ast	FG - SAC 4th-01:12, UK 4th-	01:26.								Score t Lead ch					
.arg	est lead - SAC by 2 1st-09:28	, UK DY	32 4th-01	:20.						Lead cr	ange	u - 3	umes.		

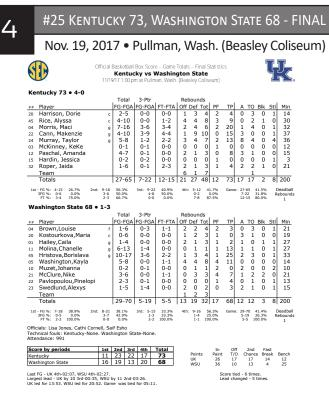
Notables: Kentucky won its ninth straight home opener with a dominating performance against Sacramento State ... The Wildcats scored a program-record 31 first-quarter points ... All five Kentucky newcomers that played in the game scored ... Taylor Murray paced the Wildcat's scoring efforts with 22 points on 8-of-12 shooting ... Makenzie Cann posted 17 points in the contest, going 4-of-6 from beyond the arc ... The Wildcats' bench outscored Sacramento State's, 36-11.

#2	5 Κεντυ	скү 71,	Montana	54 - FINAL
Nov. 1	6, 2017 •	Missou	lla, Mont. (l	Dahlberg Arena)
	к	entucky vs M	e Totals Final Statistics Sontana nt. (Dahlberg Arena)	TR.
Kentucky 71 • 3-0				
	Total	3-Ptr	Rebounds	
## Player		FG-FGA FT-FTA		A TO Blk Stl Min
20 Harrison, Dorie	r 4-8 c 4-8	0-0 1-2 0-0 0-1	3 5 8 0 9 3 6 9 3 8	1 2 0 0 26 0 0 1 0 23
45 Rice, Alyssa 04 Morris, Maci	c 4-8 g 5-8	3-6 3-3	0 2 2 4 16	0 0 1 0 23 2 2 1 0 31
22 Cann, Makenzie	9 2-5	2-5 0-0	0 0 0 4 6	2 1 0 2 23
24 Murray, Taylor	9 5-11	2-6 6-6	3 9 12 4 18	3 2 0 3 32
02 Poffenberger, Pa		0-1 0-0	0 0 0 1 0	1 0 0 0 4
03 McKinney, KeKe		0-1 0-0	0 2 2 4 0	1 0 0 1 15
 Paschal, Amanda Hardin, Jessica 	a 0-2 0-2	0-1 0-0	0 1 1 1 0	
23 Roach, Kameron		0-0 0-0		
32 Roper, Jaida	5-10	1-5 3-3	1 4 5 1 14	3 3 0 1 26
Team			2 0 2	
Totals	25-58	8-26 13-15	12 29 41 23 71	14 11 2 7 200
1st - FG %: 8-18 44.4% 3FG %: 4-10 40.0% FT %: 0-0 0.0%	2nd: 2-13 15.4% 1-6 16.7% 2-2 100.0%	3rd: 5-13 38.5% 1-5 20.0% 9-10 90.0%	4th: 10-14 71.4% Game 2-5 40.0% 2-3 66.7%	25-58 43.1% Deadball 8-26 30.8% Rebounds 13-15 86.7% 1
Montana 54 • 0-2				
	Total	3-Ptr	Rebounds	
## Player	FG-FGA			A TO Blk Stl Min
14 NICHOLSON, Ha		0-0 0-0 0-0 1-2	0 0 0 0 2	
22 ISAAK, Mekayla 04 ANDERSON, Sier		0-0 1-2	4 4 8 4 1 0 2 2 2 6	2 2 1 0 27 2 0 0 0 26
32 JOHNSTON, Mck		0-3 4-5		5 4 0 0 39
34 SCHOENING, Ma		1-5 6-6	1 5 6 0 11	0 2 0 0 29
02 STILES, Sophia	0-0	0-0 2-2	0 0 0 0 2	0 0 0 1 13
12 KLICK, Nora	1-3	1-2 0-0	1 0 1 2 3	2 1 1 0 13
24 HENDERSON, Ja 44 STOCKHOLM, Er		0-0 1-2 1-6 1-4	5 3 8 1 11 1 3 4 2 6	0 0 0 1 32 1 1 1 1 13
44 STOCKHOLM, Er Team	1111a 2-10	1-0 1-4		1 1 1 1 13
Totals	16-56	4-19 18-25		12 10 3 4 200
1st - FG %: 3-14 21.4% 3FG %: 0-2 0.0% FT %: 7-8 87.5%	2nd: 6-15 40.0% 1-3 33.3% 1-2 50.0%	3rd: 4-17 23.5% 0-6 0.0% 2-5 40.0%	4th: 3-10 30.0% Game 3-8 37.5% 8-10 80.0%	16-56 28.6% Deadball 4-19 21.1% Rebounds 18-25 72.0% 4
Officials: Kyle Bacon, Loll Technical fouls: Kentucky Attendance: 2808				
Score by periods	1st 2nd 3r		In OI	
Kentucky	20 7 20		Points Paint T/ UK 26 18	
Montana	13 14 10	0 17 54	UM 20 10	
Last FG - UK 4th-00:37, UM Largest lead - UK by 20 4th- UK led for 33:17. UM led for	-00:37, UM by 2 2nd-05	:29. for 03:41.		ed - 4 times. anged - 2 times.


Notables: After being tied 27-27 at halftime, Kentucky came out of the locker room and outscored the Griz 44-27 in the second half ... Taylor Murray led the Wildcats in scoring, rebounds, assists and steals, recording her third career double-double ... UK recorded its second-most 3s in a game this season, going 8-of-26 from long range ... Kentucky held Montana to just 28.6 percent shooting in the contest.

2017-18 GAME REVIEWS

5



Notables: Kentucky erased an 11-point first-half deficit to mount a come-from-behind win at Washington State ... Maci Morris scored 20 points, including 17 in the second half, to lift UK ... Makenzie Cann recorded her first career double-double with 15 points and 10 rebounds ... Cann hit three 3s in four trips in the second quarter to give the Wildcats momentum heading into the break ... Kentucky is now 3-0 all-time against the Cougars in women's basketball.



Notables: Kentucky used a 20-0 run, its longest of the season, to pull ahead in the second quarter ... In total, UK held Marshall scoreless for 8:31 during that run ... The Wildcats also held Marshall without a single field goal in the fourth quarter, marking the first time Kentucky has accomplished the feat since the four-quarter format began ... Marshall's three points in the fourth quarter marked the lowest opponent total in a single quarter this season.

#22 KENTUCKY 86, MOREHEAD ST. 53 - FINAL

Nov. 22, 2017 • Lexington, Ky. (Memorial Coliseum)

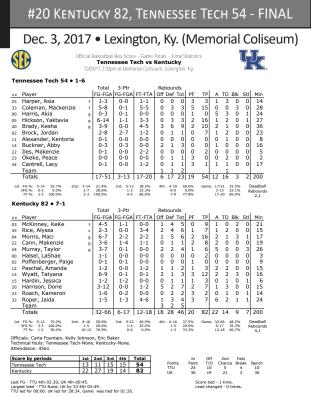
Pile 1	orehead State 53 • 2-3		Total	3-Ptr		Ret	ound	1c							
**	Player	- h			FT-FTA		Def 1		PF	тр	А	то	BIk	Stl	Mir
02	Blaine, Erin	f	2-6	0-1	4-6	0	5	5	3	8	0	2	0	0	20
32	Mckee, Eriel	f	4-13	1-3	4-6	2	4	6	2	13	1	5	1	2	32
22	Mcgowan, Tierra	ċ	1-5	0-0	1-2	5		10	2	3	1	2	2	1	30
04	Seward, Darianne	9	4-13	1-5	0-0	ő	ő	ō	3	9	1	2	1	2	28
11	Crockett, Miranda	9	3-14	0-0	1-3	4	õ	4	3	7	1	2	ô	ō	3
01	Jackson, Breuna	"	1-3	0-2	2-2	1	ŏ	i	2	4	ō	2	ŏ	ŏ	11
20	Todd, Brooke		1-2	0-0	2-2	2	2	4	2	4	2	õ	2	ŏ	20
21	Lopez, Ashlei		2-8	1-6	0-0	0	ō	ol	ō	5	ō	õ	ō	ō	16
25	Norman, Sisalynn		0-1	0-0	0-0	1	ō	1	ō	ō	ō	ō	ō	ō	4
33	St. Louis, Dominique		0-1	0-0	0-0	1	ō	1	ō	ō	1	ō	ō	ō	6
	Team					3	2	5							
	Totals		18-66	3-17	14-21	19	18	37	17	53	7	15	6	5	200
1st	- FG %: 4-14 28.6% 2nd: 6-		37.5%	3rd: 3-13	23.1%	4th:	5-23	21	1.7%	Game			7.3%		Deadb
		-4	25.0% 100.0%	0-1	0.0%		1-10		0.0%		3-1		7.6%	F	lebour
			100.0 %	0.10	00.0 %		5.5				14		0.7 70		5,1
Ke	ntucky 86 • 5-0														
			Total	3-Ptr			ound								
**	Player	-	FG-FGA	FG-FGA		Off	Def 1	Tot	PF	тр	А	то		Stl	
20	Harrison, Dorie	f	FG-FGA 2-4	FG-FGA 0-0	1-2	Off 0	Def 1 3	Tot 3	5	5	2	2	1	0	12
20 22	Harrison, Dorie Cann, Makenzie	f f	FG-FGA 2-4 5-8	FG-FGA 0-0 3-5	1-2 2-2	0ff 0 2	Def 1 3 8	Tot 3 10	5 1	5 15	2 5	2 2	1 1	0	12 29
20 22 45	Harrison, Dorie Cann, Makenzie Rice, Alyssa	f f c	FG-FGA 2-4 5-8 3-5	FG-FGA 0-0 3-5 0-0	1-2 2-2 1-2	0ff 2 2	Def 3 8 6	Tot 3 10 8	5 1 2	5 15 7	2 5 3	2 2 1	1 1 1	011	12 29 20
20 22 45 04	Harrison, Dorie Cann, Makenzie Rice, Alyssa Morris, Maci	f f c g	FG-FGA 2-4 5-8 3-5 7-8	FG-FGA 0-0 3-5 0-0 5-6	1-2 2-2 1-2 0-0	0 2 2 0	Def 1 3 8 6 2	Tot 3 10 8 2	5 1 2 2	5 15 7 19	2 5 3 3	2 2 1 2	1 1 1 0	0 1 1 3	12 29 20 23
20 22 45 04 24	Harrison, Dorie Cann, Makenzie Rice, Alyssa Morris, Maci Murray, Taylor	f f c	FG-FGA 2-4 5-8 3-5 7-8 1-4	FG-FGA 0-0 3-5 0-0 5-6 1-1	1-2 2-2 1-2 0-0 4-4	0 2 2 0 1	Def 3 8 6 2 1	Tot 3 10 8 2 2	5 1 2 2 1	5 15 7 19 7	2 5 3 3 6	2 2 1 2 1	1 1 1 0 0	0 1 1 3 1	12 29 20 23 24
20 22 45 04 24 00	Harrison, Dorie Cann, Makenzie Rice, Alyssa Morris, Maci Murray, Taylor Halsel, LaShae	f f c g	FG-FGA 2-4 5-8 3-5 7-8 1-4 1-1	FG-FGA 0-0 3-5 0-0 5-6 1-1 0-0	1-2 2-2 1-2 0-0 4-4 0-0	0 2 2 0 1	Def 3 8 6 2 1 1	Tot 3 10 8 2 2 1	5 1 2 2 1 0	5 15 7 19 7 2	2 5 3 6 1	2 2 1 2 1 1	1 1 0 0 0	0 1 1 3 1 0	12 29 20 23 24
20 22 45 04 24 00 02	Harrison, Dorie Cann, Makenzie Rice, Alyssa Morris, Maci Murray, Taylor Halsel, LaShae Poffenberger, Paige	f f c g	FG-FGA 2-4 5-8 3-5 7-8 1-4 1-1 0-0	FG-FGA 0-0 3-5 0-0 5-6 1-1 0-0 0-0	1-2 2-2 1-2 0-0 4-4 0-0 0-0	Off 0 2 0 1 0	Def 1 3 6 2 1 1 0	Tot 3 10 8 2 2 1 0	5 1 2 1 0 1	5 15 7 19 7 2 0	2 5 3 6 1 0	2 2 1 2 1 1 0	1 1 0 0 0 0	0 1 1 3 1 0 0	12 29 20 23 24
20 22 45 04 24 00 02 02 03	Harrison, Dorie Cann, Makenzie Rice, Alyssa Morris, Maci Murray, Taylor Halsel, LaShae Poffenberger, Paige McKinney, KeKe	f f c g	FG-FGA 2-4 5-8 3-5 7-8 1-4 1-1 0-0 2-5	FG-FGA 0-0 3-5 0-0 5-6 1-1 0-0 0-0 0-0 0-1	1-2 2-2 1-2 0-0 4-4 0-0 0-0 1-2	Off 2 2 0 1 0 3	Def 3 8 6 2 1 1 0 3	Tot 3 10 8 2 2 1 0 6	5 1 2 1 0 1 3	5 15 7 19 7 2 0 5	2 5 3 6 1 0	2 2 1 2 1 1 0 2	1 1 0 0 0 0 3	0 1 3 1 0 0 1	12 29 20 23 24 3 19
20 22 45 04 24 00 02 02 03 12	Harrison, Dorie Cann, Makenzie Rice, Alyssa Morris, Maci Murray, Taylor Halsel, LaShae Poffenberger, Paige McKinney, KeKe Paschal, Amanda	f f c g	FG-FGA 2-4 5-8 3-5 7-8 1-4 1-1 0-0 2-5 5-8	FG-FGA 0-0 3-5 0-0 5-6 1-1 0-0 0-0 0-1 0-1	1-2 2-2 1-2 0-0 4-4 0-0 0-0 1-2 1-3	Off 0 2 0 1 0 3 1	Def 3 8 6 2 1 1 0 3 1	Tot 3 10 8 2 2 1 0 6 2	5 1 2 2 1 0 1 3 0	5 15 7 19 7 2 0 5 11	2 5 3 6 1 0 2	2 2 1 2 1 1 0 2 0	1 1 0 0 0 0 3 0	0 1 1 3 1 0 0 1 0	12 29 20 23 24 3 19 20
20 22 45 04 24 00 02 03 12 15	Harrison, Dorie Cann, Makenzie Rice, Alyssa Morris, Maci Murray, Taylor Halsel, LaShae Poffenberger, Paige McKinney, KeKe Paschal, Amanda Hardin, Jessica	f f c g	FG-FGA 2-4 5-8 3-5 7-8 1-4 1-1 0-0 2-5 5-8 1-3	FG-FGA 0-0 3-5 0-0 5-6 1-1 0-0 0-0 0-0 0-1 0-1 1-2	1-2 2-2 1-2 0-0 4-4 0-0 0-0 1-2 1-3 0-0	0 2 2 0 1 0 3 1 0	Def 3 8 6 2 1 1 0 3 1 1	Tot 3 10 8 2 2 1 0 6 2 1	5 1 2 2 1 0 1 3 0 1	5 15 7 19 7 2 0 5 11 3	2 5 3 6 1 0 2 0	2 2 1 2 1 1 0 2 0 0	1 1 0 0 0 0 3 0 0 0	0 1 1 3 1 0 0 1 0 0	12 29 20 23 24 3 24 3 24 3 20 20 20 20 20 20 20 20 20 20 20 20 20
20 22 45 04 24 00 02 02 03 12	Harrison, Dorie Cann, Makenzie Rice, Alyssa Morris, Maci Murray, Taylor Halsel, LaShae Poffenberger, Paige McKinney, KeKe Paschal, Amanda Hardin, Jessica Roach, Kameron	f f c g	FG-FGA 2-4 5-8 3-5 7-8 1-4 1-1 0-0 2-5 5-8	FG-FGA 0-0 3-5 0-0 5-6 1-1 0-0 0-0 0-1 0-1	1-2 2-2 1-2 0-0 4-4 0-0 0-0 1-2 1-3	Off 0 2 0 1 0 3 1	Def 3 8 6 2 1 1 0 3 1 1 0	Tot 3 10 8 2 1 0 6 2 1 0 6 2 1 0 6 2 1 0 6 2 1 0 0 1 0 0 0 1 0 0 0 0 0 0 0 0 0 0 0 0 0	5 1 2 2 1 0 1 3 0	5 15 7 19 7 2 0 5 11 3 2	2 5 3 6 1 0 2	2 2 1 2 1 1 0 2 0	1 1 0 0 0 0 3 0	0 1 1 3 1 0 0 1 0	12 29 20 23 24 39 20 24 39 20 6 20 20 20 20 20 20 20 20 20 20 20 20 20
20 22 45 04 24 00 02 03 12 15 23	Harrison, Dorie Cann, Makenzie Rice, Alyssa Morris, Maci Murray, Taylor Halsel, LaShae Poffenberger, Paige McKinney, KeKe Paschal, Amanda Hardin, Jessica Roach, Kameron Roper, Jaida	f f c g	FG-FGA 2-4 5-8 3-5 7-8 1-4 1-1 0-0 2-5 5-8 1-3 1-3	FG-FGA 0-0 3-5 0-0 5-6 1-1 0-0 0-0 0-1 0-1 1-2 0-0	1-2 2-2 1-2 0-0 4-4 0-0 0-0 1-2 1-3 0-0 0-0	0 2 2 0 1 0 3 1 0 0 3 1 0 0	Def 3 8 6 2 1 1 0 3 1 1	Tot 3 10 8 2 2 1 0 6 2 1	5 1 2 1 0 1 3 0 1 2	5 15 7 19 7 2 0 5 11 3	2 5 3 6 1 0 2 0 0	2 2 1 2 1 1 0 2 0 0 1	1 1 0 0 0 0 3 0 0 0 0 0	0 1 1 3 1 0 0 1 0 0 0 0 0	12 29 20 23 24 39 20 24 39 20 6 20 20 20 20 20 20 20 20 20 20 20 20 20
20 22 45 04 24 00 02 03 12 15 23	Harrison, Dorie Cann, Makenzie Rice, Alyssa Morris, Maci Murray, Taylor Halsel, LaShae Poffenberger, Paige McKinney, KeKe Paschal, Amanda Hardin, Jessica Roach, Kameron	f f c g	FG-FGA 2-4 5-8 3-5 7-8 1-4 1-1 0-0 2-5 5-8 1-3 1-3	FG-FGA 0-0 3-5 0-0 5-6 1-1 0-0 0-0 0-1 0-1 1-2 0-0	1-2 2-2 1-2 0-0 4-4 0-0 0-0 1-2 1-3 0-0 0-0	0 2 2 0 1 0 3 1 0 0 3 1 0 0 0	Def 3 8 6 2 1 1 0 3 1 1 0 2 2	Tot 3 10 8 2 1 0 6 2 1 0 6 2 1 0 2 1 0 2 1 0 2 1 0 2 1 0 2 2 1 0 2 2 1 0 2 2 1 0 2 2 1 0 2 2 1 0 0 0 0 0 0 0 0 0 0 0 0 0	5 1 2 1 0 1 3 0 1 2	5 15 7 19 7 2 0 5 11 3 2	2 5 3 6 1 0 2 0 0	2 2 1 2 1 1 0 2 0 0 1	1 1 0 0 0 0 3 0 0 0 0 0	0 1 1 3 1 0 0 1 0 0 0 0 0	12 29 20 23 24 39 20 20 20 20 20 19 20 6 14 25
20 22 45 04 24 00 02 03 12 15 23 32	Harrison, Dorie Cann, Makenzie Rice, Alyssa Morris, Maci Murray, Taylor Halsel, LaShae Poffenberger, Paige Poffenberger, Paige McKinney, KeKe Paschal, Amanda Hardin, Jessica Roach, Kameron Roper, Jaida Team Totals	f f g g	FG-FGA 2-4 5-8 3-5 7-8 1-4 1-1 0-0 2-5 5-8 1-3 1-3 3-6 31-55	FG-FGA 0-0 3-5 0-0 5-6 1-1 0-0 0-1 0-1 0-1 1-2 0-0 0-1 1-2 0-0 0-1	1-2 2-2 1-2 0-0 4-4 0-0 1-2 1-3 0-0 0-0 4-7 14-22	Off 0 2 0 1 0 0 3 1 0 0 0 1 10	Def 3 8 6 2 1 1 0 3 1 1 0 2 2 30	Tot 3 10 8 2 1 0 6 2 1 0 6 2 1 0 2 3 40	5 1 2 1 0 1 3 0 1 2 4 22	5 15 7 19 7 2 0 5 11 3 2 10 86	2 5 3 6 1 0 2 0 0 3 2 5	2 1 1 1 0 2 0 0 1 2 14	$ \begin{array}{c} 1 \\ 1 \\ 1 \\ 0 \\ $	0 1 1 3 1 0 0 1 0 0 1 0 0 1 8	12 29 20 23 24 3 19 20 6 14 29 200
20 22 45 04 24 00 02 03 12 15 23 32	Harrison, Dorie Cann, Makenzie Rice, Alyssa Morris, Maci Murray, Taylor Halsel, LaShae Poffenberger, Paige McKinney, KeKe Paschal, Amanda Hardin, Jessica Roach, Kameron Roper, Jaida Team Team Totals	f f g g	FG-FGA 2-4 5-8 3-5 7-8 1-4 1-1 0-0 2-5 5-8 1-3 1-3 3-6 31-55 38.9%	FG-FGA 0-0 3-5 0-0 5-6 1-1 0-0 0-1 0-1 1-2 0-0 0-1 1-2 0-0 0-1 1-2 0-0 0-1 1-2 0-0 0-1 1-2 0-0 0-1 1-2 0-0 0-1 0-1 0-1 0-1 0-1 0-1 0-1	1-2 2-2 1-2 0-0 4-4 0-0 0-0 1-2 1-3 0-0 0-0 4-7 14-22 14-22	Off 0 2 0 1 0 0 3 1 0 0 0 1 10	Def 3 8 6 2 1 1 0 3 1 1 0 2 2 30 	Tot 3 10 8 2 2 1 0 6 2 1 0 6 2 1 0 2 3 40 8 8 10 8 10 8 10 8 10 10 8 10 10 10 10 10 10 10 10 10 10	5 1 2 2 1 0 1 3 0 1 2 4 22	5 15 7 19 7 2 0 5 11 3 2 10	2 5 3 6 1 0 0 2 0 0 3 25 : 31- 10-	2 2 1 2 1 1 2 1 1 0 2 0 0 1 2 1 4	1 1 1 0 0 0 0 0 0 0 0 0 0 0 0 0 0 0 0 0	0 1 1 3 1 0 0 1 0 0 1 1 8	12 29 20 23 24 39 20 6 14 20 6 14 25 200 0 0 0 0 0 0 0 0 0 0 0 0 0 0 0 0
20 22 45 04 24 00 02 03 12 15 23 32	Harrison, Dorie Cann, Makenzie Rice, Alyssa Morris, Maci Murray, Taylor Halsel, LaShae Poffenberger, Paige McKinney, KeKe Paschal, Amanda Hardin, Jessica Roach, Kameron Roper, Jaida Team Team Totals	f f c g g	FG-FGA 2-4 5-8 3-5 7-8 1-4 1-1 0-0 2-5 5-8 1-3 1-3 3-6 31-55 38.9%	FG-FGA 0-0 3-5 0-0 5-6 1-1 0-0 0-1 0-1 1-2 0-0 0-1 10-17 3rd: 5-11	1-2 2-2 1-2 0-0 4-4 0-0 0-0 1-2 1-3 0-0 0-0 4-7 14-22 14-22	Off 0 2 0 1 0 0 3 1 0 0 0 1 10	Def 3 8 6 2 1 1 0 3 1 1 0 2 2 30 9-11	Tot 3 10 8 2 2 1 0 6 2 1 0 6 2 1 0 2 3 40 8 8 10 8 10 8 10 8 10 10 8 10 10 10 10 10 10 10 10 10 10	5 1 2 2 1 0 1 3 0 1 2 4 22	5 15 7 19 7 2 0 5 11 3 2 10 86	2 5 3 6 1 0 0 2 0 0 3 25 ::::::::::::::::::::::::::::::::::	2 2 1 2 1 1 2 1 1 0 2 0 0 1 2 1 4	1 1 1 0 0 0 0 0 0 0 0 0 0 0 0 0 0 0 0 0	0 1 1 3 1 0 0 1 0 0 1 1 8	12 29 20 23 24 39 20 6 14 20 6 14 25 200 0 0 0 0 0 0 0 0 0 0 0 0 0 0 0 0
20 22 45 04 24 00 02 03 12 15 23 32 1st	Harrison, Dorie Cann, Makenzie Rice, Alyssa Morris, Maci Murray, Taylor Halsel, LaShae Poffenberger, Paige McKinney, KeKe Paschal, Amanda Hardin, Jessica Roach, Kameron Roper, Jaida Team Team Totals	f f g g g g 18 -5 wtor	FG-FGA 2-4 5-8 3-5 7-8 1-4 1-1 0-0 2-5 5-8 1-3 1-3 3-6 31-55 38.9% 50.0%	FG-FGA 0-0 3-5 0-0 5-6 1-1 0-0 0-1 0-1 0-1 0-1 1-2 0-0 0-1 10-17 3rd: 5-11 2-3 7-12 Bird	1-2 2-2 1-2 0-0 4-4 0-0 0-0 1-2 1-3 0-0 0-0 4-7 14-22 14-22	Off 0 2 0 1 0 0 3 1 0 0 0 1 10	Def 3 8 6 2 1 1 0 3 1 1 0 2 2 30 	Tot 3 10 8 2 2 1 0 6 2 1 0 6 2 1 0 2 3 40 8 8 10 8 10 8 10 8 10 10 8 10 10 10 10 10 10 10 10 10 10	5 1 2 2 1 0 1 3 0 1 2 4 22	5 15 7 19 7 2 0 5 11 3 2 10 86	2 5 3 6 1 0 0 2 0 0 3 25 : 31- 10-	2 2 1 2 1 1 2 1 1 0 2 0 0 1 2 1 4	1 1 1 0 0 0 0 0 0 0 0 0 0 0 0 0 0 0 0 0	0 1 1 3 1 0 0 1 0 0 1 1 8	12 29 20 23 24 39 20 23 24 39 20 6 14 25 200 200 200 200 200 200 200 200 200
20 22 45 04 24 00 02 03 12 15 23 32 1st Offic	Harrison, Dorie Cann, Makenzie Cann, Makenzie Murray, Maci Murray, Taylor Halsel, LaShae Poffenberger, Paige McKinney, Keke Paschal, Amanda Hardin, Jessica Roach, Kameron Roper, Jaida Team Team Team Teatistics 65.7% 212.7 Totals	f f g g g g 18 -5 wtor	FG-FGA 2-4 5-8 3-5 7-8 1-4 1-1 0-0 2-5 5-8 1-3 1-3 3-6 31-55 38.9% 50.0%	FG-FGA 0-0 3-5 0-0 5-6 1-1 0-0 0-1 0-1 0-1 0-1 1-2 0-0 0-1 10-17 3rd: 5-11 2-3 7-12 Bird	1-2 2-2 1-2 0-0 4-4 0-0 0-0 1-2 1-3 0-0 0-0 4-7 14-22 14-22	Off 0 2 0 1 0 0 3 1 0 0 0 1 10	Def 3 8 6 2 1 1 0 3 1 1 0 2 2 30 	Tot 3 10 8 2 2 1 0 6 2 1 0 6 2 1 0 2 3 40 8 8 10 8 10 8 10 8 10 10 8 10 10 10 10 10 10 10 10 10 10	5 1 2 2 1 0 1 3 0 1 2 4 22	5 15 7 19 7 2 0 5 11 3 2 10 86	2 5 3 6 1 0 0 2 0 0 3 25 : 31- 10-	2 2 1 2 1 1 2 1 1 0 2 0 0 1 2 1 4	1 1 1 0 0 0 0 0 0 0 0 0 0 0 0 0 0 0 0 0	0 1 1 3 1 0 0 1 0 0 1 1 8	12 29 20 23 24 39 20 23 24 39 20 6 14 25 200 200 200 200 200 200 200 200 200
20 22 45 04 24 00 02 03 12 15 23 32 1st Offic	Harrison, Dorie Cann, Makenzie Rice, Alyssa Morris, Maci Murray, Taylor Halsel, LaShae Poffenberger, Paige McKinney, KeKe Paschal, Amanda Hardin, Jessica Roach, Kameron Roper, Jaida Team Team Totals	f f g g g g 18 -5 wtor	FG-FGA 2-4 5-8 3-5 7-8 1-4 1-1 0-0 2-5 5-8 1-3 1-3 3-6 31-55 38.9% 50.0%	FG-FGA 0-0 3-5 0-0 5-6 1-1 0-0 0-1 0-1 0-1 0-1 1-2 0-0 0-1 10-17 3rd: 5-11 2-3 7-12 Bird	1-2 2-2 1-2 0-0 4-4 0-0 0-0 1-2 1-3 0-0 0-0 4-7 14-22 14-22	Off 0 2 0 1 0 0 3 1 0 0 0 1 10	Def 3 8 6 2 1 1 0 3 1 1 0 2 2 30 	Tot 3 10 8 2 2 1 0 6 2 1 0 6 2 1 0 2 3 40 8 8 10 8 10 8 10 8 10 10 8 10 10 10 10 10 10 10 10 10 10	5 1 2 2 1 0 1 3 0 1 2 4 22	5 15 7 19 7 2 0 5 11 3 2 10 86	2 5 3 6 1 0 0 2 0 0 3 25 : 31- 10-	2 2 1 2 1 1 2 1 1 0 2 0 0 1 2 1 4	1 1 1 0 0 0 0 0 0 0 0 0 0 0 0 0 0 0 0 0	0 1 1 3 1 0 0 1 0 0 1 1 8	12 29 20 23 24 39 20 23 24 39 20 6 14 25 200 200 200 200 200 200 200 200 200
20 22 45 04 24 00 02 03 12 15 23 32 1st Offie Tecl Atte	Harrison, Dorie Cann, Makenzie Ann, Makenzie Murray, Taylor Halsel, LaShae Poffenberger, Palge McKinney, Kek Paschal, Amanda Hardin, Jessican Roper, Jaida Totals Totals Totals Totals Jaida: State State Totals Jaida: State State Totals Jaida: State State Totals Jaida: State State Jaida: State State State Jaida: State State State Jaida: State State State Jaida: State State State State State Jaida: State	f f g g g	2-4 5-8 3-5 7-8 1-4 1-1 0-0 2-5 5-8 1-3 3-6 31-55 33.9% 60.0% 50.0% 50.0% 50.0% 1.3 3-6 31-55 32.4 3.3-6 31-55 3.3-6 3.5 5.00% 5.0	G-FGA 0-0 3-5 0-0 5-6 1-1 0-0 0-1 0-1 1-2 0-0 0-1 10-17 3rd: 5-13 7-12 Bird y-None.	1-2 2-2 1-2 0-0 4-4 0-0 0-0 1-2 1-3 0-0 0-0 4-7 14-22 45.5% 66.7% 58.3%	Off 0 2 0 1 0 0 3 1 0 0 0 1 10	Def 3 8 6 2 1 1 0 3 1 1 0 2 2 30 	Tot 3 10 8 2 1 0 6 2 1 0 6 2 1 0 2 3 10 8 2 2 1 0 6 2 1 0 8 2 1 0 6 2 1 0 8 2 1 0 8 2 1 0 6 2 1 0 6 2 1 0 6 2 1 0 6 2 1 0 6 2 1 0 6 2 1 0 6 2 1 0 6 2 1 0 6 2 1 0 6 2 1 0 6 2 1 0 6 2 1 0 6 2 1 0 6 2 1 0 6 2 1 0 6 2 1 0 1 1 0 1 0 1 0 1 0 1 0 1 0 1 0 1 0 1 0 1 0 1 0 1 0 1 0 1 0 1 0 1 0 1 0 1 0 1 0 1 1 1 1 1 1 1 1 1 1 1 1 1	5 1 2 2 1 0 1 3 0 1 2 4 22 22 22 22 22 1000%	5 15 7 19 7 2 0 5 11 3 2 10 86 Game	2 5 3 6 1 0 0 2 0 0 3 25	2 2 1 2 1 1 0 2 0 0 0 1 2 2 14 55 5 5 5 7 5 6 22 6 2 2 1 2 1 2 1 2 1 2 1 2 1 2 1 2	1 1 1 0 0 0 0 0 0 0 0 0 0 0 0 0 0 0 0 0	0 1 1 3 1 0 0 1 0 0 1 1 8 8	12 29 20 23 24 3 5 20 6 14 25 200 6 14 25 200 0 200 0 200 0 200 200 20 20 20 20 2
20 22 45 04 24 00 02 03 12 15 23 32 1st 0ffie Tecl Atte	Harrison, Dorie Cann, Makenzie Rice, Alyssa Morris, Maci Murray, Taylor Halsel, LaShae Poffenberger, Paige McKinney, Keke Paschal, Amanda Hardin, Jessica Roach, Kameron Roper, Jaida Team Totals	f f g g g 18 -6 -5 wtor one.	FG-FGA 2-4 5-8 3-5 7-8 1-4 1-1 0-0 2-5 5-8 1-3 1-3 3-6 31-55 38.9% 50.0% 50.0% 50.0%	FG-FGA 0-0 3-5 0-0 5-6 1-1 0-0 0-1 0-1 1-2 0-0 0-1 1-2 0-0 0-1 3rd: 5-11 2-3 7-12 Bird y-None.	1-2 2-2 1-2 0-0 4-4 0-0 0-0 1-2 1-3 0-0 0-0 4-7 14-22 1-3 0-0 0-0 4-7	Off 0 2 0 1 0 0 3 1 0 0 0 1 10	Def 3 8 6 2 1 1 0 3 1 1 0 2 2 30 	Tot 3 10 8 2 1 0 6 2 1 0 6 2 1 0 2 3 10 8 2 2 1 0 6 2 1 0 8 2 1 0 6 2 1 0 8 2 1 0 8 2 1 0 6 2 1 0 6 2 1 0 6 2 1 0 6 2 1 0 6 2 1 0 6 2 1 0 6 2 1 0 6 2 1 0 6 2 1 0 6 2 1 0 6 2 1 0 6 2 1 0 6 2 1 0 6 2 1 0 6 2 1 0 6 2 1 0 1 1 0 1 0 1 0 1 0 1 0 1 0 1 0 1 0 1 0 1 0 1 0 1 0 1 0 1 0 1 0 1 0 1 0 1 0 1 0 1 1 1 1 1 1 1 1 1 1 1 1 1	5 1 2 2 1 0 1 3 0 1 2 4 22 4 .0%	5 15 7 19 7 2 0 5 11 3 2 10 86 Game	2 5 3 6 1 0 0 2 0 0 3 2 5 3 6 1 0 0 2 0 3 3 2 5 5 3 6 1 0 0 2 0 3 3 6 1 0 0 2 0 5 3 3 6 1 0 0 2 0 0 1 1 1 1 1 1 1 1 1 1 1 1 1 1	2 2 1 2 1 1 0 2 0 0 1 2 1 4 55 55 55 522 6	1 1 1 0 0 0 0 0 0 0 0 0 0 0 0 0 0 0 0 0	0 1 1 3 1 0 0 1 0 0 1 0 0 1 8 st tak	Min 12 29 20 23 24 3 5 19 20 6 14 25 200 0 0 200 0 0 200 0 0 200 0 0 200 0 0 6 14 25 200 0 0 23 24 0 0 23 24 20 20 23 24 20 20 23 24 20 20 23 24 20 20 23 24 20 20 23 24 20 20 20 20 20 20 20 20 20 20 20 20 20

Notables: The Wildcats raced out to a quick 18-7 lead, using a 12-2 run to begin the game ... UK built up its largest first-half lead of the season, ahead 26 points in the first half ... Kentucky matched its largest overall lead of the season as it took a 38-point lead in the fourth quarter ... UK had 31 made field goals on 25 assists ... It was the first time Kentucky has had 20+ assists in a game this season.

Nov.	30,	201	/•\	wac	ю,	lex	dS	(Г		C		CIIIC
()	Official I L1/30/1		Box Scor Centuck	y vs Ba	aylor						1	łk.
Kentucky 63 • 6-1 #	#20/22											
		Total	3-Ptr			ounds		-				يد ايم
## Player 03 McKinney, KeKe	f	FG-FGA	FG-FGA 0-1	FT-FTA 0-0		Def Tot	PF 2	TP 0	A 1	<u>TO I</u> 0	0	Stl Min 0 15
45 Rice, Alyssa	c	1-6	0-0	0-0	3	2 5	3	2	Ō	0	1	0 16
04 Morris, Maci	9	7-17	5-8	3-6	ŏ	5 5	2	22	ŏ	3	ō	0 35
22 Cann, Makenzie	9	4-8	2-3	0-0	1	0 1	1	10	0	3	1	0 33
24 Murray, Taylor	9	1-4	0-0	8-8	2	4 6	1	10	5	4	0	1 33
12 Paschal, Amanda		0-2	0-0	0-2	2	1 3	1 4	0	3	0	0	0 17
14 Wyatt, Tatyana 20 Harrison, Dorie		1-7 1-6	1-3 0-0	0-2 2-4	3	1 4 4 7	4	3	0	2 1	0 1	0 13
32 Roper, Jaida		4-7	3-4	1-4		4 / 0 0		12	1	1	0	1 24
Team			5.	1.	3	1 4	ľ		-	1	Ŭ	1 21
Totals		19-59	11-19	14-26	17	19 36	15	63	11	15	3	2 200
1st - FG %: 6-15 40.0% 3FG %: 5-8 62.5% FT %: 0-0 0.0%	2nd: 7-13 1-3 2-6	53.8% 33.3% 33.3%	3rd: 0-13 0-1 6-12	0.0% 0.0% 50.0%	4th:	5-7 7	3.3% 1.4% 5.0%	Gami	: 19-5 11-1 14-2	9 57	2.2% 7.9% 3.8%	Deadball Rebounds 6,1
3FG %: 5-8 62.5% FT %: 0-0 0.0% Baylor 90 ● 6-1 #9/	1-3 2-6	33.3% 33.3% Total	0-1 6-12 3-Ptr	0.0%	Reb	5-7 7 6-8 7	1.4%		11-1 14-2	9 57	7.9% 3.8%	Rebounds 6,1
3FG %: 5-8 62.5% FT %: 0-0 0.0%	1-3 2-6	33.3% 33.3%	0-1 6-12	0.0%	Reb	5-7 7 6-8 7	1.4%	Gami TP 10	11-1 14-2	9 57	7.9% 3.8%	Rebounds
3FG %: 5-8 62.5% FT %: 0-0 0.0% Baylor 90 ● 6-1 #9/ ## Player	1-3 2-6	^{33.3%} 33.3% Total FG-FGA 5-9 6-14	0-1 6-12 3-Ptr FG-FGA 0-0 0-1	0.0% 50.0% FT-FTA 0-2 1-2	Reb Off I 3 2	5-7 7 6-8 7 ounds <u>Def Tot</u> 6 9 7 9	PF 2 3	TP 10 13	11-1 14-2 A 1 3	19 53 16 53 TO 1 3 0	7.9% 3.8% Blk 1 1	Min 3 30 1 34
37G %: 5-8 62.5% FT %: 0-0 6.0% Baylor 90 • 6-1 #9/ ## Player 01 Cohen, Dekeiya 15 Cox, Lauren 21 Brown, Kalani	1-3 2-6 '9 f f c	33.3% 33.3% Total FG-FGA 5-9 6-14 5-6	0-1 6-12 3-Ptr FG-FGA 0-0 0-1 0-0	0.0% 50.0% FT-FTA 0-2 1-2 3-4	Reb Off I 3 2 1	5-7 7 6-8 7 ounds <u>Def Tot</u> 6 9 7 9 5 6	PF 2 3 2	TP 10 13 13	A 1 3 2	19 53 16 53 TO 1 3 0 4	7.9% 8.8% Blk 1 1 3	Min 3 30 1 34 0 24
3rG %: 5-8 62.5% FT %: 0-0 0.0% Baylor 90 • 6-1 #9/ ## Player 01 Cohen, Dekeiya 15 Cox, Lauren 21 Brown, Kalani 04 Wallace, Kristy	1-3 2-6 79 f f c 9	33.3% 33.3% FG-FGA 5-9 6-14 5-6 7-9	0-1 6-12 3-Ptr FG-FGA 0-0 0-1 0-0 3-4	0.0% 50.0% FT-FTA 0-2 1-2 3-4 3-4 3-4	Reb Off I 3 2 1 1	5-7 7 6-8 7 0unds 0ef Tot 6 9 7 9 5 6 2 3	PF 2 3 2 3	TP 10 13 13 20	A A 3 2 3	19 53 16 53 10 1 3 0 4 4 4	Blk 1 3 1 1 1 1	Min 3 30 1 34 0 24 0 28
3FG %: 5-8 62.5% FT %: 0-0 0.0% Baylor 90 • 6-1 #9/ ## Player 01 Cohen, Dekeiya 15 Cox, Lauren 21 Brown, Kalani 04 Wallace, Kristy 24 Chou, Natalie	1-3 2-6 '9 f f c	33.3% 33.3% FG-FGA 5-9 6-14 5-6 7-9 1-7	0-1 6-12 3-Ptr FG-FGA 0-0 0-1 0-0 3-4 1-5	0.0% 50.0% FT-FTA 0-2 1-2 3-4 3-4 0-0	Reb Off 1 3 2 1 1 1	5-7 7 6-8 7 0unds 0ef Tot 6 9 7 9 5 6 2 3 4 5	PF 2 3 2 3 0	TP 10 13 13 20 3	A 1 3 2 3 3	TO I 3 0 4 1	Blk 1 3 1 1 1 1	Min Min 3 30 1 34 0 24 0 28 1 23
3rG %: 5-8 62.5% FT %: 0-0 0.0% Baylor 90 • 6-1 #9/ ## Player 01 Cohen, Dekeiya 15 Cox, Lauren 21 Brown, Kalani 04 Wallace, Kristy	1-3 2-6 79 f f c 9	33.3% 33.3% FG-FGA 5-9 6-14 5-6 7-9	0-1 6-12 3-Ptr FG-FGA 0-0 0-1 0-0 3-4	0.0% 50.0% FT-FTA 0-2 1-2 3-4 3-4 3-4	Reb Off I 3 2 1 1	5-7 7 6-8 7 0unds 0ef Tot 6 9 7 9 5 6 2 3	PF 2 3 2 3	TP 10 13 13 20	A A 3 2 3	19 53 16 53 10 1 3 0 4 4 4	Blk 1 3 1 1 1 1	Min 3 30 1 34 0 24 0 28
arc %: 5-8 62.3% FT %: 0.0% 0.0% Baylor 90 • 6-1 #9/ ## Player 01 Cohen, Dekeiya 15 Cox, Lauren 2 Brown, Kalani 04 Wallace, Kristy 24 Chou, Natalie 02 Richards, Didi 03 Oliver, Trinity 1 Morris, Alexis	1-3 2-6 79 f f c 9	33.3% 33.3% FG-FGA 5-9 6-14 5-6 7-9 1-7 0-1 1-1 5-11	3-Ptr FG-FGA 0-0 0-1 0-0 3-4 1-5 0-0 0-0 1-3	0.0% 50.0% FT-FTA 0-2 1-2 3-4 3-4 0-0 0-0 0-0 4-4	Reb Off I 3 2 1 1 1 1 0 0	5-7 7 6-8 7 0 unds 0 ef Tot 6 9 7 9 5 6 2 3 4 5 0 1 0 0 1 1	PF 2 3 2 3 0 2 0 3	TP 10 13 13 20 3 0 2 15	A A 1 3 2 3 3 2 0 4	TO I 3 4 4 1 0 1	Blk 1 1 1 1 0 0	Min 3 30 1 34 0 24 0 28 1 23 0 9 0 3 1 22
arG w, 5% c2.5% FT%: 00 c.0% Baylor 90 • 6-1 #9/ # Player 01 Cohen, Dekeiya 15 Cox, Lauren 21 Brown, Kalani 04 Wallace, Kristy 24 Chou, Natalie 02 Richards, Didi 03 Oliver, Trinity 11 Morris, Alexis 12 Ursin, Moon	1-3 2-6 79 f f c 9	33.3% 33.3% FG-FGA 5-9 6-14 5-6 7-9 1-7 0-1 1-1 5-11 0-0	3-Ptr FG-FGA 0-0 0-1 0-0 3-4 1-5 0-0 0-0 1-3 0-0	ET-FTA 0-2 1-2 3-4 0-0 0-0 0-0 0-0 4-4 0-0	Reb Off I 3 2 1 1 1 1 0 0 0	5-7 7 6-8 7 0 unds 0 ef Tot 6 9 7 9 5 6 2 3 4 5 0 1 0 0 1 1 0 0	PF 2 3 2 3 0 2 0 3 2 3 2 3 0 2 0 3 2	TP 10 13 13 20 3 0 2 15 0	A A 1 3 2 3 3 2 0 4 0	TO I 3 4 4 1 0 1 0	Blk 1 1 1 1 0 0 0	Min 3 30 1 34 0 24 0 28 1 23 0 9 0 3 1 22 0 4
arq with the second sec	1-3 2-6 79 f f c 9	33.3% 33.3% FG-FGA 5-9 6-14 5-6 7-9 1-7 0-1 1-1 5-11	3-Ptr FG-FGA 0-0 0-1 0-0 3-4 1-5 0-0 0-0 1-3	0.0% 50.0% FT-FTA 0-2 1-2 3-4 3-4 0-0 0-0 0-0 4-4	Reb Off I 3 2 1 1 1 1 0 0 0 2	5-7 6-8 7 0 0 0 0 0 0 7 9 7 9 7 9 7 9 7 9 7 9 7	PF 2 3 2 3 0 2 0 3	TP 10 13 13 20 3 0 2 15	A A 1 3 2 3 3 2 0 4	TO I 3 4 4 1 0 1	Blk 1 1 1 1 0 0	Min 3 30 1 34 0 24 0 28 1 23 0 9 0 3 1 22
3rG w, 5-8 e2.5% FT%: 0-0.0% 0.0% Baylor 90 • 6-1 #9/ e2.6% ## Player 0.00% 10: Cohen, Dekeiya 0.0% 10: Cohen, Dekeiya 0.0% 10: Cohen, Dekeiya 0.0% 11: Cox, Lauren 2.8 12: Brown, Kalani 0.0% 10: Cox, Lauren 2.8 11: Oniver, Kristy 2.0 12: Oliver, Trinity 11.0 11: Morris, Alexis Ursin, Moon	1-3 2-6 79 f f c 9	33.3% 33.3% FG-FGA 5-9 6-14 5-6 7-9 1-7 0-1 1-1 5-11 0-0	3-Ptr FG-FGA 0-0 0-1 0-0 3-4 1-5 0-0 0-0 1-3 0-0	ET-FTA 0-2 1-2 3-4 0-0 0-0 0-0 0-0 4-4 0-0	Reb Off 1 3 2 1 1 1 1 0 0 0 2 2	5-7 7 6-8 7 0 unds 0 ef Tot 6 9 7 9 5 6 2 3 4 5 0 1 0 0 1 1 0 0	PF 2 3 2 3 0 2 0 3 2 3 3 2 3 3 2 3	TP 10 13 13 20 3 0 2 15 0	A 1 3 2 3 3 2 0 4 0 3	TO I 3 4 4 1 0 1 0	Blk 1 1 1 1 0 0 0	Min 3 30 1 34 0 24 0 28 1 23 0 9 0 3 1 22 0 4 0 23
arc with the second sec	1-3 2-6 /9 f f f c g g g	33.3% Total FG-FGA 5-9 6-14 5-6 7-9 1-7 0-1 1-1 5-11 0-5-7 35-65	3-Ptr FG-FGA 0-0 0-1 0-0 3-4 1-5 0-0 0-0 1-3 0-0 4-4 9-17	50.0% FT-FTA 0-2 1-2 3-4 3-4 0-0 0-0 0-0 4-4 0-0 0-0 11-16	Reb Off I 3 2 1 1 1 1 0 0 0 2 2 13	5-7 ounds Def Tot 6 9 7 9 5 6 2 3 4 5 0 1 0 0 1 1 0 0 4 6 0 2 29 42	PF 2 3 2 3 0 2 0 3 2 3 0 2 0 3 2 3 2 2 0 2 0	TP 10 13 13 20 3 0 2 15 0 14 90	A A 1 3 2 3 3 2 0 4 0 3 2 2 1	TO 1 3 0 4 4 1 0 0 1 0 0 1 1 0 0	Blk 1 1 1 1 0 0 0 1 8	Min 3 30 1 34 0 24 0 24 0 28 1 23 0 9 3 1 22 0 3 1 22 0 3 1 22 0 3 1 22 0 23 1 22 0 23 1 22 0 23 1 22 0 23 1 22 0 23 1 22 0 23 1 22 0 23 1 22 0 23 1 22 0 23 1 22 1 1 24 1 1 3 <
31°G %: 5-8 42.5% Baylor 90 • 6-1 #9/ ## Player 0. Cohen, Dekelya 10. Cohen, Dekelya 12. Brown, Kalani 04 Wallace, Kristy 22. Chou, Natalile 03. Oliver, Trinity 11. Morris, Alexis 12. Ursin, Moon 12. Ursin, Moon 12. Ursin, Moon 13. Totals #F (%: 20.4.3.3% Trinity Trinity Totals	1-3 2-6 ?9 f f c g g g 2nd: 11-166 4-4 3-6	33.3% Total FG-FGA 5-9 6-14 5-6 7-9 1-7 0-1 1-1 5-11 0-0 5-7 35-65 68.8% 100.0% 50.0%	3-Ptr FG-FGA 0-0 0-1 0-0 3-4 1-5 0-0 0-0 1-3 0-0 4-4 9-17 3rd: ⁸⁻¹⁴ 6-6	50.0% FT-FTA 0-2 1-2 3-4 3-4 0-0 0-0 0-0 0-0 4-4 0-0 0-0 11-16	Reb Off I 3 2 1 1 1 1 0 0 0 2 2	5-7 ounds Def Tot 6 9 7 9 5 6 2 3 4 5 0 1 0 0 1 1 0 0 4 6 0 2 29 42 5 7 7 7 7 7 7 7 7 7 7 7 7 7	PF 2 3 2 3 0 2 0 3 2 3 3 2 3 3 2 3	TP 10 13 13 20 3 0 2 15 0 14 90	A 1 3 2 3 3 2 0 4 0 3	TO 1 3 0 4 4 1 0 0 1 1 5 5 5 5 5 5 5 5 5 5 5 5 5	Blk 1 1 1 1 0 0 0 1	Min 3 30 1 34 0 24 0 28 1 23 0 9 0 3 1 22 0 4 0 23
arg main bit of a classifier arg main bit of a classifier Baylor 90 • 6-1 #9/ ez Player oi Cohen, Dekeiya 15 Cox, Lauren 12 Brown, Kalani oi Allace, Kristy 24 Chou, Natalile 02 Allace, Kristy 24 Chou, Natalile 02 Morris, Thety 12 Ursin, Moon 12 Landrum, Juicy Team Totals	1-3 2-6 '9 f f c g g g 2nd: 11-16 4-4 4-4 4-4 6: Dickerson kone, Baylo	33.3% Total FG-FGA 5-9 6-14 5-6 7-9 1-7 0-1 1-1 5-11 0-0 5-7 35-65 68.8% 100.0% \$0.0% \$0.0% \$0.0%	3-Ptr FG-FGA 0-0 0-1 0-0 3-4 1-5 0-0 0-0 1-3 0-0 4-4 9-17 3rd: ⁸⁻¹⁴ 6-6	0.0% 50.0% FT-FTA 0-2 1-2 3-4 0-0 0-0 0-0 0-0 4-4 0-0 0-0 11-16 57.1%	Reb Off I 3 2 1 1 1 1 0 0 0 2 2 13	5-7 ounds Def Tot 6 9 7 9 5 6 2 3 4 5 0 1 0 0 1 1 0 0 4 6 0 2 29 42 5 7 7 7 7 7 7 7 7 7 7 7 7 7	1.4% 5.0% PF 2 3 2 3 0 2 0 3 2 0 3 2 0 3 2 0 3 2 0 3 2 0 0 3 2 3 0 0 2 0 3 2 0 5 0%	TP 10 13 13 20 3 0 2 15 0 14 90	A A 1 3 2 3 3 2 0 4 0 3 2 0 4 0 3 2 1 :::::::::::::::::::::::::::::::::	TO 1 3 0 4 4 1 0 0 1 1 5 5 5 5 5 5 5 5 5 5 5 5 5	Blk 1 1 1 1 1 0 0 0 1 8 8 8 8 1 1 1 1 1 1 1 1 1 1 1 1 1	Stil Min 3 30 1 34 0 24 0 28 1 24 0 28 0 28 0 3 1 22 0 4 0 23 6 200 Deadball Rebunds
art res 5.8 6.2.5% Baylor 90 • 6-1 #9/ er Player ol Cohen, Dekeiya 15 Cox, Lauren 21 Brown, Kalani 04 Wallace, Kristy 24 Chou, Natalile 03 Oliver, Trinity 11 Morris, Alexis 03 Oliver, Trinity 12 Ursin, Moon 20 Landrum, Julicy Team Totals 12 Versin, Kentuchy- 13 Morris, Katza 14 Totals 15 Soliver, Transport 16 Morris, Katza 17 Totals 18 Soliver, Transport 19 Soliver, Transport 19 Soliver, Transport 10 Soliver, Transport 11 Morris, Katzart, Jessee 11 Soliver, Sol	1-3 2-6 '9 f f c g g g 2nd: 11-16 4-4 4-4 4-4 6: Dickerson kone, Baylo	33.3% Total FG-FGA 5-9 6-14 5-6 7-9 1-7 0-1 1-1 5-11 0-0 5-7 35-65 68.8% 100.0% \$0.0% \$0.0% \$0.0%	G-12 3-Ptr FG-FGA 0-0 0-0 0-0 0-0 3-4 1-5 0-0 0-0 1-3 0-0 4-4 9-17 3rd: 8-14 1-4 1-4 0-0 0-0 1-3 0-0 0-1 0-0 0-0	0.0% 50.0% FT-FTA 0-2 1-2 3-4 0-0 0-0 0-0 0-0 4-4 0-0 0-0 11-16 57.1%	Reb Off I 3 2 1 1 1 1 0 0 0 2 2 1 3 4 th:	5-7 ounds Def Tot 6 9 7 9 5 6 2 3 4 5 0 1 0 0 1 1 0 0 4 6 0 2 29 42 5 7 7 7 7 7 7 7 7 7 7 7 7 7	1.4% 5.0% PF 2 3 2 3 0 2 0 3 2 0 3 2 0 3 2 0 3 2 0 3 2 0 0 3 2 3 0 0 2 0 3 2 0 5 0%	TP 10 13 13 20 3 0 2 15 0 14 90 Gam	A 1 3 2 0 4 0 3 2 2 0 4 0 3 7 1 1-1 1 7	TO 1 3 0 4 4 1 0 0 1 1 5 5 5 5 5 5 5 5 5 5 5 5 5	Fast	Min 3 30 1 34 0 24 0 24 0 23 1 24 0 23 1 24 0 23 1 24 0 2 0 4 0 2 0 4 0 23 1 22 0 4 0 0 23 1 22 0 6 2000 Deadball Rebounds 2

Notables: Kentucky made a season-high 11 3-pointers on 19 attempts in the game, led by junior guard Maci Morris who went 5-of-8 from beyond the arc ... Four Wildcats scored in double figures in the contest for the fourth time this season ... UK outrebounded the Bears on the offensive glass, 17-13 ... Morris led Kentucky with a season-high 22 points in the game, marking the third time in her career she's scored 20+ points and the second time this season.

2017-18 GAME REVIEWS



8

Notables: Kentucky got out to a hot start, shooting 9-of-12 from the field in the first quarter, including 3-of-3 from long range ... Kentucky used a 13-0 run and 10-0 run in the first half to earn its largest halftime lead of the season, 49-24 (25) ... Maci Morris added a game-high 16 points in just 17 minutes of play ... For the first time this season, 12 Kentucky players scored in the game, and UK recorded a season-high nine blocks in the contest.



Notables: Kentucky reached the 100-point mark for the second time this season ... The Wildcats started the game on a 19-0 run - their second longest of the season - and never trailed in the game ... UK's 35 first-quarter points were the most scored in any single quarter since moving to the four-quarter format ... UK shot a season-high 57.1 percent in the game ... Kentucky had a season-high 60 points in the paint, 12 more than the prior season-best over Sacramento State.



Kentucky Women's Basketball Kentucky Combined Team Statistics (as of Dec 05, 2017) All games



RECORD:	OVERALL	HOME	AWAY	NEUTRAL
ALL GAMES	8-1	6-0	2-1	0-0
CONFERENCE	0-0	0-0	0-0	0-0
NON-CONFERENCE	8-1	6-0	2-1	0-0

					Total		3-Poi	nt	F-Thro	w		Rebou	inds									
##	Player	gp-gs	min	avg	fg-fga	fg%	3fg-fga	3fg%	ft-fta	ft%	off	def	tot	avg	pf	dq	а	to	blk	stl	pts	avg
04	Morris, Maci	9-9	235	26.1	54-99	.545	27-47	.574	15-19	.789	6	34	40	4.4	20	0	19	15	9	9	150	16.7
24	Murray, Taylor	9-9	262	29.1	35-75	.467	8-21	.381	30-33	.909	16	34	50	5.6	15	0	37	12	1	16	108	12.0
14	Wyatt, Tatyana	4-0	63	15.8	20-33	.606	3-8	.375	5-10	.500	13	6	19	4.8	9	0	2	7	4	2	48	12.0
22	Cann, Makenzie	9-9	248	27.6	34-66	.515	19-42	.452	8-8	1.000	12	29	41	4.6	12	0	22	9	3	5	95	10.6
45	Rice, Alyssa	9-9	186	20.7	35-66	.530	0-0	.000	11-18	.611	25	41	66	7.3	19	0	10	7	10	2	81	9.0
32	Roper, Jaida	9-0	211	23.4	26-58	.448	6-18	.333	19-32	.594	7	17	24	2.7	17	0	31	13	6	5	77	8.6
20	Harrison, Dorie	9-6	153	17.0	20-68	.294	0-0	.000	11-25	.440	19	30	49	5.4	18	1	10	16	8	2	51	5.7
12	Paschal, Amanda	9-0	126	14.0	15-34	.441	1-6	.167	7-13	.538	11	12	23	2.6	4	0	15	5	0	0	38	4.2
03	McKinney, KeKe	9-3	150	16.7	13-39	.333	3-14	.214	4-8	.500	15	17	32	3.6	16	0	5	8	6	5	33	3.7
23	Roach, Kameron	7-0	74	10.6	7-19	.368	0-2	.000	4-4	1.000	1	6	7	1.0	9	0	4	8	1	3	18	2.6
15	Hardin, Jessica	8-0	48	6.0	3-13	.231	3-11	.273	1-2	.500	0	3	3	0.4	4	0	3	2	0	2	10	1.3
00	Halsel, LaShae	6-0	16	2.7	3-3	1.000	0-0	.000	0-0	.000	0	3	3	0.5	0	0	2	2	0	0	6	1.0
02	Poffenberger, Paige	5-0	28	5.6	1-6	.167	0-2	.000	0-0	.000	0	1	1	0.2	3	0	1	0	0	1	2	0.4
	Team										21	12	33					2				
	Total	9	1800		266-579	.459	70-171	.409	115-172	.669	146	245	391	43.4	146	1	161	106	48	52	717	79.7
	Opponents	9	1800		191-529	.361	43-154	.279	99-133	.744	96	189	285	31.7	161	-	106	134	34	42	524	58.2

TEAM STATISTICS			U	К	OPP	
SCORING			71	7	524	
Points per game			79.	.7	58.2	
Scoring margin			+21.	.4	-	
FIELD ĞOALS-ATT			266-57	9	191-529	
Field goal pct			.45	9	.361	
3 POINT FĠ-ATT			70-17	'1	43-154	
3-point FG pct			.40	19	.279	
3-pt FG made per game	è		7.	.8	4.8	
FREE THROWS-ATT			115-17	2	99-133	
Free throw pct			.66	9	.744	
F-Throws made per gar	ne		12.	.8	11.0	
REBOUNDS			39	1	285	
Rebounds per game			43.	.4	31.7	
Rebounding margin			+11.	.8	-	
ASSISTS			16	1	106	
Assists per game			17.	.9	11.8	
TURNOVERS			10	6	134	
Turnovers per game			11.	.8	14.9	
Turnover margin			+3.	.1	-	
Assist/turnover ratio			1.	.5	0.8	
STEALS			5	2	42	
Steals per game			5.	.8	4.7	
BLOCKS			4	8	34	
Blocks per game			5.	.3	3.8	
ATTENDANČE			2618	7	9155	
Home games-Avg/Gam	e		6-436	4	3-3052	
Neutral site-Avg/Game				-	0-0	
Score by Periods	1st	2nd	3rd	4th	Totals	
Kentucky	196	177	164	180	717	
Opponents	135	130	137	122	524	
- P.P						

Date	Opponent		Score	Att.
11/10/17	SACRAMENTO STATE	W	101-70	4313
11/12/17	GARDNER-WEBB	W	72-34	4256
11/16/17	at Montana	W	71-54	2808
11/19/17	at Washington State	W	73-68	991
11/22/17	MOREHEAD STATE	W	86-53	4710
11/26/17	MARSHALL	W	69-39	4276
11/30/17	at Baylor	L	63-90	5356
12/03/17	TENNESSEE TECH	W	82-54	4561
12/05/17	EVANSVILLE	W	100-62	4071



Kentucky Women's Basketball Kentucky Combined Team Statistics (as of Dec 05, 2017) Home games



RECORD:	OVERALL	HOME	AWAY	NEUTRAL
ALL GAMES	6-0	6-0	0-0	0-0
CONFERENCE	0-0	0-0	0-0	0-0
NON-CONFERENCE	6-0	6-0	0-0	0-0

					Total		3-Poi	nt	F-Thro	W		Rebou	inds									
##	Player	gp-gs	min	avg	fg-fga	fg%	3fg-fga	3fg%	ft-fta	ft%	off	def	tot	avg	pf	dq	а	to	blk	stl	pts	avg
04	Morris, Maci	6-6	137	22.8	35-58	.603	16-27	.593	6-6	1.000	4	23	27	4.5	12	0	16	6	8	8	92	15.3
14	Wyatt, Tatyana	3-0	50	16.7	19-26	.731	2-5	.400	5-8	.625	10	5	15	5.0	5	0	2	5	4	2	45	15.0
24	Murray, Taylor	6-6	161	26.8	24-52	.462	5-13	.385	14-17	.824	8	17	25	4.2	8	0	21	2	1	8	67	11.2
22	Cann, Makenzie	6-6	155	25.8	24-43	.558	12-25	.480	4-4	1.000	10	20	30	5.0	7	0	17	5	2	2	64	10.7
45	Rice, Alyssa	6-6	117	19.5	26-42	.619	0-0	.000	10-15	.667	15	29	44	7.3	10	0	10	5	7	2	62	10.3
32	Roper, Jaida	6-0	140	23.3	16-35	.457	2-8	.250	13-22	.591	4	12	16	2.7	15	0	25	7	5	3	47	7.8
20	Harrison, Dorie	6-4	99	16.5	13-49	.265	0-0	.000	8-19	.421	12	18	30	5.0	15	1	8	10	7	1	34	5.7
03	McKinney, KeKe	6-2	108	18.0	13-34	.382	3-11	.273	4-8	.500	15	14	29	4.8	9	0	3	8	6	4	33	5.5
12	Paschal, Amanda	6-0	86	14.3	11-23	.478	1-4	.250	7-11	.636	7	9	16	2.7	2	0	8	3	0	0	30	5.0
23	Roach, Kameron	6-0	70	11.7	7-19	.368	0-2	.000	4-4	1.000	1	6	7	1.2	8	0	4	8	1	3	18	3.0
15	Hardin, Jessica	6-0	37	6.2	3-9	.333	3-8	.375	1-2	.500	0	3	3	0.5	3	0	3	2	0	1	10	1.7
00	Halsel, LaShae	6-0	16	2.7	3-3	1.000	0-0	.000	0-0	.000	0	3	3	0.5	0	0	2	2	0	0	6	1.0
02	Poffenberger, Paige	4-0	24	6.0	1-4	.250	0-1	.000	0-0	.000	0	1	1	0.3	2	0	0	0	0	1	2	0.5
	Team										10	10	20									
	Total	6	1200		195-397	.491	44-104	.423	76-116	.655	96	170	266	44.3	96	1	119	63	41	35	510	85.0
	Opponents	6	1200		111-338	.328	25-99	.253	65-87	.747	56	119	175	29.2	111	-	61	99	20	24	312	52.0

TEAM STATISTICS			U	К	OPP
SCORING			51	0	312
Points per game			85.	0	52.0
Scoring margin			+33.	0	-
FIELD GOALS-ATT			195-39	7	111-338
Field goal pct			.49	1	.328
3 POINT FĠ-ATT			44-10	4	25-99
3-point FG pct			.42	3	.253
3-pt FG made per game	į		7.	3	4.2
FREE THROWS-ATT			76-11	6	65-87
Free throw pct			.65	5	.747
F-Throws made per gan	ne		12.	7	10.8
REBOUNDS			26	6	175
Rebounds per game			44.	3	29.2
Rebounding margin			+15.	2	-
ASSISTS			11	9	61
Assists per game			19.	8	10.2
TURNOVERŠ			6	3	99
Turnovers per game			10.	5	16.5
Turnover margin			+6.	0	-
Assist/turnover ratio			1.	9	0.6
STEALS			3	5	24
Steals per game			5.	8	4.0
BLOCKS			4	1	20
Blocks per game			6.	8	3.3
ATTENDANČE			2618	7	0
Home games-Avg/Gam	е		6-436	4	0-0
Neutral site-Avg/Game				-	0-0
		<u> </u>	<u> </u>		
Score by Periods	<u>1st</u>	2nd		4th	Totals
Kentucky	148	130	116	116	510
Opponents	85	68	91	68	312

Date	Opponent		Score	Att.
11/10/17	SACRAMENTO STATE	W	101-70	4313
11/12/17	GARDNER-WEBB	W	72-34	4256
11/22/17	MOREHEAD STATE	W	86-53	4710
11/26/17	MARSHALL	W	69-39	4276
12/03/17	TENNESSEE TECH	W	82-54	4561
12/05/17	EVANSVILLE	W	100-62	4071



Kentucky Women's Basketball Kentucky Combined Team Statistics (as of Nov 30, 2017) Away games



RECORD:	OVERALL	HOME	AWAY	NEUTRAL
ALL GAMES	2-1	0-0	2-1	0-0
CONFERENCE	0-0	0-0	0-0	0-0
NON-CONFERENCE	2-1	0-0	2-1	0-0

					Tota	I	3-Poi	nt	F-Thr	DW	F	Rebou	nds									
##	Player	gp-gs	min	avg	fg-fga	fg%	3fg-fga	3fg%	ft-fta	ft%	off	def	tot	avg	pf	dq	а	to	blk	stl	pts	avg
04	Morris, Maci	3-3	98	32.7	19-41	.463	11-20	.550	9-13	.692	2	11	13	4.3	8	0	3	9	1	1	58	19.3
24	Murray, Taylor	3-3	101	33.7	11-23	.478	3-8	.375	16-16	1.000	8	17	25	8.3	7	0	16	10	0	8	41	13.7
22	Cann, Makenzie	3-3	93	31.0	10-23	.435	7-17	.412	4-4	1.000	2	9	11	3.7	5	0	5	4	1	3	31	10.3
32	Roper, Jaida	3-0	71	23.7	10-23	.435	4-10	.400	6-10	.600	3	5	8	2.7	2	0	6	6	1	2	30	10.0
45	Rice, Alyssa	3-3	69	23.0	9-24	.375	0-0	.000	1-3	.333	10	12	22	7.3	9	0	0	2	3	0	19	6.3
20	Harrison, Dorie	3-2	54	18.0	7-19	.368	0-0	.000	3-6	.500	7	12	19	6.3	3	0	2	6	1	1	17	5.7
14	Wyatt, Tatyana	1-0	13	13.0	1-7	.143	1-3	.333	0-2	.000	3	1	4	4.0	4	0	0	2	0	0	3	3.0
12	Paschal, Amanda	3-0	40	13.3	4-11	.364	0-2	.000	0-2	.000	4	3	7	2.3	2	0	7	2	0	0	8	2.7
15	Hardin, Jessica	2-0	11	5.5	0-4	.000	0-3	.000	0-0	.000	0	0	0	0.0	1	0	0	0	0	1	0	0.0
03	McKinney, KeKe	3-1	42	14.0	0-5	.000	0-3	.000	0-0	.000	0	3	3	1.0	7	0	2	0	0	1	0	0.0
02	Poffenberger, Paige	1-0	4	4.0	0-2	.000	0-1	.000	0-0	.000	0	0	0	0.0	1	0	1	0	0	0	0	0.0
23	Roach, Kameron	1-0	4	4.0	0-0	.000	0-0	.000	0-0	.000	0	0	0	0.0	1	0	0	0	0	0	0	0.0
	Team										11	2	13					2				
	Total	3	600		71-182	.390	26-67	.388	39-56	.696	50	75	125	41.7	50	0	42	43	7	17	207	69.0
	Opponents	3	600		80-191	.419	18-55	.327	34-46	.739	40	70	110	36.7	50	-	45	35	14	18	212	70.7

TEAM STATISTICS			U	К	OPP
SCORING			20	7	212
Points per game			69.	0	70.7
Scoring margin			-1.	7	-
FIELD GOALS-ATT			71-18	2	80-191
Field goal pct			.39	0	.419
3 POINT FG-ATT			26-6	7	18-55
3-point FG pct			.38	8	.327
3-pt FG made per game	:		8.	7	6.0
FREE THROWS-ATT			39-5	6	34-46
Free throw pct			.69	6	.739
F-Throws made per gan	ne		13.	0	11.3
REBOUNDS			12	5	110
Rebounds per game			41.	7	36.7
Rebounding margin			+5.	0	-
ASSISTS			4	2	45
Assists per game			14.	0	15.0
TURNOVERS			4	3	35
Turnovers per game			14.	3	11.7
Turnover margin			-2.	7	-
Assist/turnover ratio			1.	0	1.3
STEALS			1	7	18
Steals per game			5.	7	6.0
BLOCKS				7	14
Blocks per game			2.	3	4.7
ATTENDANCE				0	9155
Home games-Avg/Game	е		0-	0	3-3052
Neutral site-Avg/Game				-	0-0
Score by Periods	1st	2nd	3rd	4th	Totals
Kentucky	48	47	48	64	207
Opponents	50	62	46	54	212

Date	Opponent		Score	Att.
11/16/17	at Montana	W	71-54	2808
11/19/17	at Washington State	W	73-68	991
11/30/17	at Baylor	L	63-90	5356



Kentucky Women's Basketball Kentucky Combined Team Statistics (as of Dec 05, 2017) Last 5 Games



Score

86-53

69-39

63-90

82-54

100-62

W

W

L

W

W

Att.

4710 4276

5356

4561

4071

RECORD:	OVERALL	HOME	AWAY	NEUTRAL
ALL GAMES	4-1	4-0	0-1	0-0
CONFERENCE	0-0	0-0	0-0	0-0
NON-CONFERENCE	4-1	4-0	0-1	0-0

					Total		3-Poi	nt	F-Thro	W		Rebou	nds									
##	Player	gp-gs	min	avg	fg-fga	fg%	3fg-fga	3fg%	ft-fta	ft%	off	def	tot	avg	pf	dq	а	to	blk	stl	pts	avg
04	Morris, Maci	5-5	124	24.8	34-54	.630	19-27	.704	5-8	.625	2	16	18	3.6	9	0	10	6	5	6	92	18.4
14	Wyatt, Tatyana	3-0	48	16.0	15-27	.556	2-6	.333	3-7	.429	13	4	17	5.7	7	0	2	6	4	1	35	11.7
45	Rice, Alyssa	5-5	94	18.8	20-35	.571	0-0	.000	9-13	.692	14	20	34	6.8	9	0	9	4	5	2	49	9.8
24	Murray, Taylor	5-5	140	28.0	14-32	.438	4-7	.571	15-18	.833	10	12	22	4.4	6	0	20	6	0	7	47	9.4
22	Cann, Makenzie	5-5	135	27.0	18-35	.514	8-18	.444	3-3	1.000	4	14	18	3.6	6	0	16	5	2	1	47	9.4
32	Roper, Jaida	5-0	118	23.6	12-31	.387	4-10	.400	12-24	.500	2	11	13	2.6	10	0	21	7	4	4	40	8.0
20	Harrison, Dorie	5-2	72	14.4	8-32	.250	0-0	.000	7-16	.438	9	14	23	4.6	12	1	6	9	7	1	23	4.6
03	McKinney, KeKe	5-3	93	18.6	9-22	.409	2-6	.333	3-6	.500	9	12	21	4.2	9	0	4	6	6	2	23	4.6
12	Paschal, Amanda	5-0	71	14.2	8-19	.421	1-2	.500	4-9	.444	8	6	14	2.8	2	0	7	3	0	0	21	4.2
23	Roach, Kameron	4-0	45	11.3	4-12	.333	0-2	.000	0-0	.000	0	3	3	0.8	7	0	1	4	0	2	8	2.0
15	Hardin, Jessica	4-0	25	6.3	2-7	.286	2-6	.333	1-2	.500	0	2	2	0.5	2	0	1	1	0	1	7	1.8
00	Halsel, LaShae	4-0	11	2.8	3-3	1.000	0-0	.000	0-0	.000	0	2	2	0.5	0	0	1	2	0	0	6	1.5
02	Poffenberger, Paige	4-0	24	6.0	1-4	.250	0-1	.000	0-0	.000	0	1	1	0.3	2	0	0	0	0	1	2	0.5
	Team										11	8	19					1				
	Total	5	1000		148-313	.473	42-85	.494	62-106	.585	82	125	207	41.4	81	1	98	60	33	28	400	80.0
	Opponents	5	1000		106-276	.384	26-76	.342	60-77	.779	47	100	147	29.4	93	-	60	80	19	20	298	59.6

TEAM STATISTICS			U	К	OPP	
SCORING			40	0	298	
Points per game			80.	0	59.6	
Scoring margin			+20.	4	-	
FIELD GOALS-ATT			148-31	3	106-276	
Field goal pct			.47	3	.384	
3 POINT FG-ATT			42-8	5	26-76	
3-point FG pct			.49	4	.342	
3-pt FG made per game	9		8.	4	5.2	
FREE THROWS-ATT			62-10	6	60-77	
Free throw pct			.58	5	.779	
F-Throws made per gar	ne		12.	4	12.0	
REBOUNDS			20	7	147	
Rebounds per game			41.	4	29.4	
Rebounding margin			+12.	0	-	
ASSISTS			9	8	60	
Assists per game			19.	6	12.0	
TURNOVERS			6	0	80	
Turnovers per game			12.	0	16.0	
Turnover margin			+4.	0	-	
Assist/turnover ratio			1.	6	0.8	
STEALS			2	8	20	
Steals per game			5.	6	4.0	
BLOCKS			3	3	19	
Blocks per game			6.	6	3.8	
ATTENDANCE			1761	8	5356	
Home games-Avg/Gam	ie		4-440	4	1-5356	
Neutral site-Avg/Game				-	0-0	
Score by Periods	1st	2nd	3rd	4th	Totals	
Kentucky	117	104	84	95	400	
Opponents	70	75	87	66	298	

* - Conference game

Opponent

MARSHALL

EVANSVILLE

at Baylor

MOREHEAD STATE

TENNESSEE TECH

Date

11/22/17

11/26/17

11/30/17

12/03/17

12/05/17



Kentucky Women's Basketball Kentucky Season Schedule/Results & Leaders (as of Dec 05, 2017) All games



RECORD:	OVERALL	HOME	AWAY	NEUTRAL	
ALL GAMES	8-1	6-0	2-1	0-0	
CONFERENCE	0-0	0-0	0-0	0-0	
NON-CONFERE	INCE 8-1	6-0	2-1	0-0	
_	-				
Date	Opponent	Score	e Att.	High Points	High Rebounds
11/10/17	SACRAMENTO STATE	W 101-7	0 4313	(22)Murray, Taylor	(9)Harrison, Dorie
11/12/17	GARDNER-WEBB	W 72-34	4256	(11)Rice, Alyssa	(10)Morris, Maci
11/16/17	at Montana	W 71-54	1 2808	(18)Murray, Taylor	(12)Murray, Taylor
11/19/17	at Washington State	W 73-68	3 991	(20)Morris, Maci	(10)Cann, Makenzie
11/22/17	MOREHEAD STATE	W 86-53	3 4710	(19)Morris, Maci	(10)Cann, Makenzie
11/26/17	MARSHALL	W 69-39	9 4276	(19)Rice, Alyssa	(10)Rice, Alyssa
11/30/17	at Baylor	63-90) L 5356	(22)Morris, Maci	(7)Harrison, Dorie
12/03/17	TENNESSEE TECH	W 82-54	4561	(16)Morris, Maci	(7)Harrison, Dorie
12/05/17	EVANSVILLE	W 100-6	2 4071	(20)Morris, Maci	(10)Wyatt, Tatyana
				(20)Wyatt, Tatyana	

Attendance Summary	Games	Attend	Avg/Game
Home	6	26187	4364
Away	3	9155	3052
Neutral	0	0	0
Total	9	35342	3927



Kentucky Women's Basketball Kentucky Team Game-by-Game (as of Dec 05, 2017) All games



TEAM STATISTICS

				Total		3-Point	ers	Free thr	ows		Rebou	nds								
Opponent	Date	Score		fg-fga	pct	3fg-fga	pct	ft-fta	pct	off	def	tot	avg	pf	а	t/o	blk	stl	pts	avg
SACRAMENTO STATE	11/10/17	101-70	W	35-70	.500	9-20	.450	22-28	.786	14	28	42	42.0	16	18	11	5	6	101	101.0
GARDNER-WEBB	11/12/17	72-34	W	31-73	.425	4-18	.222	6-8	.750	17	36	53	47.5	14	14	7	6	3	72	86.5
at Montana	11/16/17	71-54	W	25-58	.431	8-26	.308	13-15	.867	12	29	41	45.3	23	14	11	2	7	71	81.3
at Washington State	11/19/17	73-68	W	27-65	.415	7-22	.318	12-15	.800	21	27	48	46.0	12	17	17	2	8	73	79.2
MOREHEAD STATE	11/22/17	86-53	W	31-55	.564	10-17	.588	14-22	.636	10	30	40	44.8	22	25	14	6	8	86	80.6
MARSHALL	11/26/17	69-39	W	26-63	.413	7-15	.467	10-16	.625	20	27	47	45.2	9	17	11	5	6	69	78.7
at Baylor	11/30/17	63-90	L	19-59	.322	11-19	.579	14-26	.538	17	19	36	43.9	15	11	15	3	2	63	76.4
TENNESSEE TECH	12/03/17	82-54	W	32-66	.485	6-17	.353	12-18	.667	18	28	46	44.1	20	22	14	9	7	82	77.1
EVANSVILLE	12/05/17	100-62	W	40-70	.571	8-17	.471	12-24	.500	17	21	38	43.4	15	23	6	10	5	100	79.7
Kentucky		717		266-579	.459	70-171	.409	115-172	.669	146	245	391	43.4	146	161	106	48	52	717	79.7
Opponents		524		191-529	.361	43-154	.279	99-133	.744	96	189	285	31.7	161	106	134	34	42	524	58.2

Games played: 9 Points/game: 79.7 FG Pct: 45.9 3FG Pct: 40.9 FT Pct: 66.9 Rebounds/game: 43.4 Assists/game: 17.9 Turnovers/game: 11.8 Assist/turnover ratio: 1.5 Steals/game: 5.8 Blocks/game: 5.3



Kentucky Women's Basketball Kentucky Opponent Game-by-Game (as of Dec 05, 2017) All games



OPPONENT STATISTICS

				Total	3-Poir	nters	Free th	rows		Rebou	nds								
Opponent	Date S	Score	fg-1	ga pc	3fg-fga	pct	ft-fta	pct	off	def	tot	avg	pf	а	t/o	blk	stl	pts	avg
SACRAMENTO STATE	11/10/17 10	01-70	N 26-	.361 .361	5-25	.200	13-18	.722	17	25	42	42.0	25	15	16	4	8	70	70.0
GARDNER-WEBB	11/12/17 7	72-34	N 14-	55 .255	3-15	.200	3-8	.375	5	23	28	35.0	13	7	16	5	2	34	52.0
at Montana	11/16/17 7	71-54	N 16-	56 .286	4-19	.211	18-25	.720	14	22	36	35.3	13	12	10	3	4	54	52.7
at Washington State	11/19/17 7	73-68	N 29-	.414	5-19	.263	5-5	1.000	13	19	32	34.5	17	12	12	3	8	68	56.5
MOREHEAD STATE	11/22/17 8	86-53	N 18-	.273	3-17	.176	14-21	.667	19	18	37	35.0	17	7	15	6	5	53	55.8
MARSHALL	11/26/17 6	69-39	N 14-	47 .298	3-10	.300	8-9	.889	5	17	22	32.8	15	6	16	1	4	39	53.0
at Baylor	11/30/17 6	63-90	L 35-	65 .538	9-17	.529	11-16	.688	13	29	42	34.1	20	21	13	8	6	90	58.3
TENNESSEE TECH	12/03/17 8	82-54	N 17-	51 .333	3-13	.231	17-20	.850	6	17	23	32.8	19	12	16	3	2	54	57.8
EVANSVILLE	12/05/17 1	00-62	N 22-	47 .468	8-19	.421	10-11	.909	4	19	23	31.7	22	14	20	1	3	62	58.2
Opponents		524	191-	529 .36	43-154	.279	99-133	.744	96	189	285	31.7	161	106	134	34	42	524	58.2
Kentucky		717	266-	579 .459	70-171	.409	115-172	.669	146	245	391	43.4	146	161	106	48	52	717	79.7

Games played: 9 Points/game: 58.2 FG Pct: 36.1 3FG Pct: 27.9 FT Pct: 74.4 Rebounds/game: 31.7 Assists/game: 11.8 Turnovers/game: 14.9 Assist/turnover ratio: 0.8 Steals/game: 4.7 Blocks/game: 3.8