

#17/14 KENTUCKY (12-2, 2-0) at #23/22 Tennessee (9-4, 0-2)

Saturday, Jan. 6 • 9 p.m. ET • Thompson-Boling Arena (21,678) • Knoxville, Tenn. #UKvsUT • @KentuckyMBB

Starters Last Game



Quade Green

6-0 • 180 • Guard Philadelphia | Neumann-Goretti

Scored in double figures in three of the last five games | Averaging 10.5 points and 3.4 assists per game | Four-time high school state champion



Hamidou Diallo

6-5 • 198 • Guard

Queens, N.Y. | Putnam Science Academy

Logging 14.4 points and 4.9 rebounds a game | Scored in double figures in 10 games | Preseason watch list for Wooden, Naismith and Oscar Robertson Trophy awards



Nick Richards

6-11 • 240 • Forward Kingston, Jamaica | The Patrick School

Breakout game with 25 points and 15 rebounds vs. Fort Wayne | Averaging 7.1 points and 5.6 rebounds | Tied for team lead with 1.4 blocks per game



Kevin Knox

6-9 • 215 • Forward

Tampa, Fla. | Tampa Catholic

Leading UK with 14.6 points and 6.0 rebounds a game | Scored 20 or more points in four games | Preseason watch list for Wooden, Naismith and Oscar Robertson Trophy



PJ Washington

6-7 • 236 • Forward Dallas | Findlay Prep

Had 14 of 18 points in second half at LSU | Lost 15 pounds over a two-week period prior to Monmouth game | Averaging 10.6 points and 5.3 boards a game

Need to Know

- With a win over UIC, John Calipari earned his 700th on-court win as a collegiate head coach. He is the fourth-fastest coach to 700 wins
- · This Kentucky team is considered the least experienced team in the history of Ken Pomeroy's experience rankings Since the SEC's inception in 1932-33. the Wildcats have been the most dominant team in the league, recording a 974-270 mark (.783) in regular-season conference play
- · Before the season began, UK was picked to win its 49th SEC regular-season crown. UK has won five SEC regular-season titles under Calipari, including three straight
- · Shai Gilgeous-Alexander is averaging 21.0 points over his last three games
- Kentucky is in the middle of playing four of five games on the road
- · UK is limiting its opponents to just 15.7 percent from 3-point range over the last three games
- The Wildcats have dropped three of their last four games in Knoxville, Tennessee

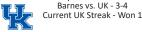
Last Time Out

- Kentucky passed its first road test of the season with a 74-71 victory at LSU on Wednesday
- UK improved to 7-2 in SEC road openers under John Calipari
- PJ Washington scored 14 of his teamhigh-tying 18 points in the second half to lead UK from a halftime deficit
- Shai Gilgeous-Alexander continued his strong play off the bench with 18
- Washington and Gilgeous-Alexander combined to score 15 of UK's last 18 points over the final 11:15 of the game to hold off the Tigers
- Kevin Knox busted out of a recent slide with his team-leading second double-double. He posted 16 points and a career-high 11 rebounds
- After giving up five 3-pointers in the opening half, UK limited LSU to 1 of 13 from behind the arc in the second half and 6 of 24 for the game
- Kentucky improved to 4-2 this season when trailing at halftime

The Basics

Series Breakdown

Overall - UK leads 153-69 In Knoxville, Tenn. - UK leads 54-50 Calipari vs. UT - 14-7 Barnes vs. UK - 3-4



John Calipari

Overall Record: 664-193 Record at UK: 261-55 Overall Seasons: 26th At UK: Ninth

Rick Barnes Overall Record: 644-353 Record at UT: 40-39 Overall Seasons: 31st At UT: Third

Bv the Numbers

2,249	UK all-time wins, NCAA leader
21.0	Gilgeous-Alexander's ppg over the last three
19.43	Average age of UK's

roster to start season

Regular-season SEC titles under Calipari

Tale of the Tape

UK	STAT	UT
79.9	Points PG	79.2
69.1	Opp. Points PG	70.2
39.9	Rebounds PG	38.1
15.4	Assists PG	17.5
5.7	Blocks PG	5.4
6.6	Steals PG	6.8
.484	FG Pct.	.441
.366	3-Pt FG Pct.	.391
.688	FT Pct.	.747
.403	Opp. FG Pct.	.403
.292	Opp. 3-Pt FG Pct.	.336

LEADERS

Points Per Game

UK - Kevin Knox (14.6) UT - Grant Williams (15.6)

Rebounds Per Game

UK - Kevin Knox (6.0)

UT - Grant Williams (6.7)

Assists Per Game

UK - Shai Gilgeous-Alexander (4.1) UT - Bone/Daniel (3.5)

Steals Per Game

UK - Shai Gilgeous-Alexander (2.3) UT - John Fulkerson (1.0)

Blocks Per Game UK - Richards/Gabriel (1.4)

UT - Kyle Alexander (1.8)

3-Pointers UK - Kevin Knox (21)

UT - Jordan Bowden (26)

Field-Goal Percentage

UK - Nick Richards (.609)

UT - Kyle Alexander (.659)

Free-Throw Percentage UK - Shai Gilgeous-Alexander (.880)

UT - Lamonte Turner (.903) 3-Point Field-Goal Percentage

UK - Shai Gilgeous-Alexander (.450) UT - Jordan Bowden (.605)

SCHEDULE

OVERALL: 12-2 | SEC: 2-0 Home: 10-0 | Away: 1-0 | Neutral: 1-2

Octobor

OCTOBEL				
Fri.	27	^THOMAS MORE	SEC	W, 103-61
Mon.	30	^MORFHFAD STAT	F1 -	W. 92-67

November

Fri.	3	^CENTRE COLLEGE	SEC	W, 106-63
Fri.	10	UTAH VALLEY	SEC	W, 73-63
Sun.	12	VERMONT	ESPN	W, 73-69
Tues.	14	#4/3 Kansas ²	ESPN	L, 65-61
Fri.	17	ETSU ³	SEC	W, 78-61
Mon.	20	TROY ³	SEC	W, 70-62
Wed.	22	FORT WAYNE ³	SEC	W, 86-67
Sun.	26	UIC ³	SEC	W, 107-73

December

Sat.	2	HARVARD	ESPN	W, 79-70
Sat.	9	Monmouth⁴	ESPNU	W, 93-76
Sat.	16	RV/RV VIRGINIA TECH	ESPN2	W, 93-86
Sat.	23	UCLA ⁵	CBS	L, 83-75
Fri.	29	RV/RV LOUISVILLE	CBS	W, 90-61
Sun.	31	GEORGIA*	ESPN	W, 66-61

January

Wed.	3	at LSU*	SEC	W, 74-71
Sat.	6	at #23/22 Tennessee*	SEC	9 p.m.
Tue.	9	TEXAS A&M*	ESPN	7 p.m.
Sat.	13	at Vanderbilt*	ESPN	4 p.m.
Tue.	16	at South Carolina*	ESPN	9 p.m.
Sat.	20	FLORIDA*	ESPN	8:15 p.m
Tue.	23	MISSISSIPPI STATE*	ESPN	9 p.m.
Sat.	27	at West Virginia ⁶	ESPN	4:30/7 p.m
Tue	30	VANDERRIIT*	FSPN	9 n m

Fabruary.

repr	uar	У		
Sat.	3	at Missouri*	CBS	2 p.m.
Tue.	6	TENNESSEE*	ESPN	7 p.m.
Sat.	10	at Texas A&M*	ESPN/2	4/6/8 p.m
Wed.	14	at Auburn*	ESPN2	9 p.m.
Sat.	17	ALABAMA*	CBS	2 p.m.
Tue.	20	at Arkansas*	ESPN	9 p.m.
Sat.	24	MISSOURI*	ESPN/2	6/8 p.m.
Wed.	28	OLE MISS*	ESPN2	7 p.m.

March

Sat.	3	at Florida*	CBS	No	on
	7-:	117SEC Tournament	SEC/E	SPN	TBA

All times Eastern | *SEC confernece game | HOME GAMES IN CAPS ^Exhibition | ¹Kentucky Cares Classic (Rupp Arena | Lexington, Ky.) | ²Champions Classic (United Center | Chicago) | ³Adolph Rupp Classic (Rupp Arena | Lexington, Ky.) | 4Citi Hoops Classic (Madison Square Garden | New York) | 5CBS Sports Classic (Smoothie King Arena | New Orleans) | 6SEC/Bia 12 Challenge (WVU Coliseum | Morgantown. W.Va.) | ⁷SEC Tournament (Scottrade Center | St. Louis)

Broadcast Information

TV



UK SPORTS NETWORK

Mike Pratt, analyst



SATELLITE RADIO

Sean Farnham, analyst

Kris Budden, sideline

((SiriusXM))

Sirius channel 145 | XM channel 190 | Internet channel N/A



TV CHART



Quade Green 6-0 | 180 | Freshman Philadelphia | Neumann-Goretti @Q Green1 @q_boogi



Sacha Killeya-Jones 6-10 | 221 | Sophomore Chapel Hill, N.C. | Virginia Episcopal @SKI @the_skj



Jarred Vanderbilt 6-9 | 214 | Freshman Houston | Victory Prep @IVando (iii) @jvando



Hamidou Diallo 6-5 | 198 | RS-Freshman Queens, N.Y. | Putnam Science Acad. @hamidoudiallo 0 @hami.diallo



Nick Richards 6-11 | 240 | Freshman Kingston, Jamaica | The Patrick School @iamnickrichards (iii) @nickrichards



Kevin Knox 6-9 | 215 | Freshman Tampa, Fla. | Tampa Catholic @KevKnox 0 @kknox_23



Jonny David 6-2 | 183 | Junior Pittsburgh | Mt. Lebanon @JonnyDavid @idavid010



6-0 | 176 | Sophomore Franklin Lakes, N.J. | MacDuffie School @bradcalipari (i) @brad.calipari



Jemarl Baker 6-4 | 182 | Freshman jemarlbakerjr @_jeyb3



6-10 | 250 | RS-Sophomore Menifee, Calif. | Eleanor Roosevelt Auckland, New Zealand | Rangitoto College Hamilton, Canada | Hamilton Heights @taiwynyard @taiwynyard



6-6 | 180 | Freshman @shaigalex @sav_shai2



PJ Washington 6-7 | 236 | Freshman Dallas | Findlay Prep @PJWashington (0) @pj_washington



Dillon Pulliam 6-3 | 195 | RS-Junior @dillonpulliam30

@ @dillon pulliam



Wenyen Gabriel 6-9 | 205 | Sophomore Cynthiana, Ky. | Transylvania Univ. Manchester, N.H. | Wilbraham & Monson Acad. @WenyenGabriel (i) @wenvengabriel



Head Coach Ninth season at UK @UKCoachCalipari @UKCoachCalipari



Assoc. Head Coach Eighth season at UK Fourth season as associate HC



Assistant Coach Fourth season at UK Third season as assistant



Assistant Coach Fourth season at UK Second season as assistant



Special Asstistant Ninth season at UK Second season as special asst.

Pronunciation Guide

JEMARL Baker	(Jamal)
HAMIDOU DIALLO (HA	-muh-dew) (dee-AH-low)
Brad/John CALIPARI	(cal-uh-PEAR-ee)
WENYEN Gabriel	(WHEN-yen)
SHAI GILGEOUS-Alexand	der (shay) (GILL-juss)
QUADE Green	(KWAH-day)
SACHA KILLEYA-Jones	(SAH-shuh) (kuh-LEE-uh)
TAI WYNYARD	(tie) (WIN-yard)



Roster ALPHABETICAL No. NAME Pos Нт Wт Jemarl Baker G 6-4 182 Fr. 12 Brad Calipari G 6-0 176 So. 10 Jonny David G 6-2 183 Jr. RS Fr. Hamidou Diallo G 6-5 198 32 Wenyen Gabriel 6-9 205 So. 22 Shai Gilgeous-Alexander G 6-6 180 Fr. 0 Quade Green G 6-0 180 Fr. Sacha Killeya-Jones 6-10 221 So. Kevin Knox 6-9 215 30 Dillon Pulliam G 6-3 195 RS Jr. **Nick Richards** 6-11 240 Fr. Jarred Vanderbilt 6-9 214 25 PJ Washington 6-7 236 Tai Wynyard Head Coach: John Calipari (Clarion, 1982) Associate Head Coach: Kenny Payne (Louisville, 2003)

HOMETOWN (PREVIOUS SCHOOL) Menifee, Calif. (Eleanor Roosevelt) Franklin Lakes, N.J. (MacDuffie School) Pittsburgh (Mt. Lebanon)

Queens, N.Y. (Putnam Science Academy) Manchester, N.H. (Wilbraham & Monson Academy) Hamilton, Canada (Hamilton Heights) Philadelphia (Neumann-Goretti) Chapel Hill, N.C. (Virginia Episcopal) Tampa, Fla. (Tampa Catholic) Cynthiana, Ky. (Transylvania University) Kingston, Jamaica (The Patrick School) Houston (Victory Prep Academy) Dallas (Findlay Prep) Auckland, New Zealand (Rangitoto College)

Assoc. AD/Basketball Operations: Chris Woolard (UCLA, 1997) Director of Basketball Admin.: Will Barton (Kentucky, 2013) Strength Coach: Robert Harris (Kentucky State, 2009) Athletic Trainer: Chris Simmons (Memphis, 2002) Equipment Manager: Mark Evans (Kentucky, 2013)



Assistant Coaches: Tony Barbee (UMass, 1993)

Joel Justus (UNC Wilmington, 2004)

POLLS, STATS, MEDIA INFO

Weekly Media Schedule

at Tennessee 9 p.m. | SEC Network 7 Sun

Practice 5 p.m.

8_{Mon}

Practice: 2 p.m.

Media avaialability TBD | SEC teleconference at 11 a.m.

vs. Texas A&M 7 p.m. | ESPN

Player off day

First day of spring semester

Practice 2:30 p.m.

Practice 2:30 p.m.

Media availability

UK Media Relations Staff



Eric Lindsey

Associate Media Relations Director Cell - 859.619.0944

Email - eric.lindsey@uky.edu



Deb Moore

Associate Media Relations Director Cell - 859.559.5781

Email - deb.moore@uky.edu



Jake Most

Assistant Media Relations Director Cell - 516.996.3229 Email - jake.most@uky.edu

Media Information

CREDENTIAL REQUESTS

Requests for single-game credentials should be made as far in advance as possible and no later than five days prior to game day online at sportssystems.com/Kentucky.

The University of Kentucky's decision to issue credentials to a media outlet for the purposes of covering a UK basketball home or away event is determined by a variety of factors. They include the following:

- Amount of coverage given to Kentucky throughout the season Intention/ability to cover all 22 sports at Kentucky Distribution/size of publication: free, subscription, sale on newstands, website traffic, etc.
 Radio or TV station program format and size of audience.

- Radio or TV station program format and size of audience Length of existence of the publication, amount of original copy generated, number of full-time employees of the publication and the journalistic experience of the reporter(s)
 Attendance at Kentucky media sessions, including Olympic sport opportunities
 Space availability
 Professionalism, which includes but is not limited to conduct at games, press conferences, practices, on social media, etc.

The University of Kentucky has the right to revoke credentials under its own discretion.

GENERAL INTERVIEW POLICIES
All interviews with University of Kentucky basketball players or staff members must be arranged through the Media Relations office. Media should never contact a player or coach directly.

The Wildcat Coal Lodge, dormitories, team locker rooms and other team quarters are private team areas. Media members are not permittled in these areas unless accompanied by appropriate university personnel.

PRACTICE/PRESS CONFERENCES

Other than announced exceptions, UK basketball practices are closed to the media. UK will accept requests to attend practice. All requests must be made by 10 a.m. on the day of the practice. In cases in which practices are open to the media, no cell phones are allowed in the practice facility.

Player interviews are conducted prior to practices the day before a game and will be available to all UK media in the Memorial Coliseum media room. UK will accept requests for player interviews, but they must be submitted 24 hours prior to the scheduled availability.

Coach John Calipari or an assistant coach will meet with members of the media immediately following player interviews in the Memorial Coliseum media room.

Gameday shoot-arounds are closed to the media.

TELEPHONE PLAYER INTERVIEWS
Telephone interviews are available to the media on a call-back basis. Individual player and coach telephone numbers will not be given to members of the media.

Players are instructed not to conduct interviews when contacted directly by telephone. The UK Media Relations office will arrange for telephone interviews at a time most convenient for the student-athlete.

Other special requests are handled on a case-by-case basis.

POSTGAME INTERVIEWS

Following each game, there is a 20-minute cooling-off period, during which time the players shower and dress. Approximately 10 minutes after the game ends, Coach Calipari conducts his postgame press conference while a player is taken to the UK Sports Network.

Following Coach Calipari's press conference and the cooling-off period, selected UK players are brought to the media interview

The Polls

Associated Press Top 25 Jan. 1

- 1. Michigan State (43)
- 2. Duke (21)
- 3. Villanova (1)
- 4. Arizona State
- 5. Xavier 6. West Virginia
- 7. Oklahoma
- 8. Virginia
- 9. Wichita State 10. Kansas
- 11. Texas A&M
- 12. North Carolina
- 13. Purdue
- 14. Arizona
- 15. Miami (Fla.)
- 16. TCU
- 17. Kentucky
- 18. Texas Tech
- 19. Gonzaga
- 19. Cincinnati
- 21 Seton Hall
- 22. Arkansas
- 23. Tennessee 24. Florida State
- 25. Clemson

Receiving Votes: Baylor, Creighton, Notre Dame, Butler, UCLA, Texas, St. Bonaventure, SMU, Syracuse, Auburn, Rhode Island, Neva-da, Alabama, Mississippi State, New Nexico State, NC State

Kentucky Week by Week

	,	
Preseason		5/4
Nov. 13		7/4
Nov. 20		8/8
Nov. 27		7/7
Dec. 4		8/7
Dec. 11		8/5
Dec. 18		7/6
Dec. 25		16/15
Jan. 1		17/14

USA Today Coaches Poll Jan. 2

- 1. Michigan State (25)
- 2. Duke (4)
- 3. Villanova (1)
- 4. Xavier
- 5. West Virginia
- 6. Arizona State
- 7. Oklahoma
- 8. Virginia
- 9. Wichita State
- 10. Kansas
- 11. North Carolina
- 12. Purdue
- 13. Texas A&M
- 14. Kentucky
- 15. TCU
- 16. Arizona
- 17. Miami (Fla.)
- 18. Texas Tech
- 19. Gonzaga
- 20. Cincinnati 21 Seton Hall
- 22. Tennessee
- 23. Arkansas
- 24. Creighton 25. Clemson

Receiving Votes: Florida State, Baylor, Notre Dame, Louisville, Saint Mary's, Boise State, Butler, Auburn, Virginia Tech, Rhode Island, SMU, Alabama, Syracuse, Texas, Missouri, New Mexico State, Michigan, UCLA, Florida,

Jan. 8
Jan. 15
Jan. 22
Jan. 29
Feb. 5
Feb. 12
Feb. 19
Feb. 26
March 5
March 12
Postseason

SEC Standings (Through Jan. 3)

Team	SEC Record	Overall Record	Games Back
Kentucky	2-0 (1.000)	12-2 (.857)	0.0
Florida	2-0 (1.000)	10-4 (.714)	0.0
Auburn	1-0 (1.000)	13-1 (.929)	0.5
Mississippi State	1-0 (1.000)	13-1 (.929)	0.5
Missouri	1-0 (1.000)	11-3 (.786)	0.5
Alabama	1-1 (.500)	9-5 (.643)	1.0
Arkansas	1-1 (.500)	11-3 (.786)	1.0
Georgia	1-1 (.500)	10-3 (.769)	1.0
Ole Miss	1-1 (.500)	8-6 (.571)	1.0
Vanderbilt	1-1 (.500)	6-8 (.429)	1.0
LSU	0-1 (.000)	9-4 (.692)	1.5
South Carolina	0-2 (.000)	9-5 (.643)	2.0
Tennessee	0-2 (.000)	9-4 (.692)	2.0
Texas A&M	0-2 (.000)	11-3 (.786)	2.0

UK in the Rankings

Team Rankings (Through Jan. 3)

Category	Stat	SEC (NCA/
Scoring	79.9	6th (73rd)
Scoring Defense	69.1	6th (110th)
Scoring Margin	+10.7	6th (64th)
Free Throw %	.688	10th (235th)
Field Goal %	.484	3rd (43rd)
Field Goal % Def.	.403	6th (54th)
3-Point FG %	.366	7th (109th)
3-Point FG % Def.	.292	1st (9th)
Rebounding Off.	39.9	T4th (44th)
Rebounding Def.	33.7	5th (N/A)
Rebounding Margin	+6.1	6th (48th)
Blocks Per Game	5.7	5th (22nd)
Assists Per Game	15.4	8th (94th)
Steals Per Game	6.6	9th (155th)
Turnover Margin	-0.6	10th (234th)
Assist/TO Ratio	1.1	8th (157th)
Off. Rebs. Per Game	12.5	4th (49th)
Def. Rebs. Per Game	27.4	7th (92nd)
Def. Rebound %	.694	10th (N/A)
Off. Rebound %	.366	3rd (N/A)
3-Point FG Per Game	5.3	14th (333rd)

Individual Rankings

Category/Player	Stat	SEC (NCAA
Assist to TO Ratio/SGA	1.81	14th (195th)
Assist to TO Ratio/Green	1.62	17th (244th)
Assists/Gilgeous-Alexander	4.1	7th (146th)
Blocks/Gabriel	1.36	T12th (148th)
Blocks/Richards	1.36	T12th (148th)
Blocks/Washington	1.29	16th (166th)
Def. Rebounds/Knox	5.1	T8th (193rd)
Double-Doubles/Knox	2	T10th (214th)
FT Pct./Gilgeous-Alexander	.880	6th (53rd)
Minutes/Knox	33.1	1st (202nd)
Points/Knox	14.6	16th
Points/Diallo	14.4	T17th
Rebounds/Knox	6.0	T19th
Steals/Gilgeous-Alexander	2.3	2nd (25th)

Upcoming in the SEC

Jan. 6-13

Contest	Time	TV Network
Saturday, Jan. 6 Alabama at Georgia Florida at Missouri LSU at Texas A&M Mississippi State at Ole Miss Arkansas at Auburn Vanderbilt at South Carolina Kentucky at Tennessee	4:30 p.m. 6 p.m.	SEC Network CBS SEC Network SEC Network ESPNU SEC Network SEC Network
Tuesday, Jan. 9 South Carolina at Alabama Texas A&M at Kentucky Tennessee at Vanderbilt Ole Miss at Auburn	7 p.m. 7 p.m. 9 p.m. 9 p.m.	SEC Network ESPN SEC Network ESPNU
Wednesday, Jan. 10 Mississippi State at Florida Georgia at Missouri LSU at Arkansas	7 p.m. 9 p.m. 9 p.m.	SEC Network ESPN2 SEC Network
Saturday, Jan. 13 Florida at Ole Miss South Carolina at Georgia Auburn at Mississippi State Kentucky at Vanderbilt Texas A&M at Tennessee Missouri at Arkansas Alabama at LSU	1 p.m. 1 p.m. 3:30 p.m. 4 p.m. 6 p.m. 6 p.m. 8:30 p.m.	CBS SEC Network SEC Network ESPN SEC Network ESPN2 SEC Network



All times Eastern

Honoring the Cats

Hamidou Diallo

- SEC Freshman of the Week (Dec. 18)
- John R. Wooden Award Preseason Top 50
 Naismith Trophy Preseason Watch List
- Oscar Robertson Trophy Preseason Watch
- Preseason All-SEC First Team (Media)
- Preseason All-SEC Second Team (Coaches)
- Jerry West Award Preseason Watch List
- Blue Ribbon College Basketball Yearbook Preseason All-American Fourth Team

Shai Gilgeous-Alexander

- Bluegrass Sports Commission MVP of Kentucky-Louisville game
- NetScouts International Player of the Week on Jan. 2

Kevin Knox

- John R. Wooden Award Preseason Top 50
- · Naismith Trophy Preseason Watch List
- Oscar Robertson Trophy Preseason Watch
- Preseason All-SEC First Team (Coaches)
- Preseason All-SEC Second Team (Media)
- Julius Erving Award Preseason Watch List

Nick Richards

• Kareem Abdul-Jabbar Award Preseason Watch List

PJ Washington

• Karl Malone Award Preseason Watch List

Tracking the Cats

Charges Drawn

Shai Gilgeous-Alexander - 1 Wenyen Gabriel - 1 Quade Green - 1 Nick Richards - 1

First Sub

Sacha Killeya-Jones - 9 Wenyen Gabriel - 6 Shai Gilgeous-Alexander - 6 Quade Green - 1 Tai Wynyard - 1

Shot-Clock Violations

Forced by Kentucky - 10 Forced by Opponent - 5

Traditional 3-Point Plays

Hamidou Diallo - 8 Shai Gilgeous-Alexander - 5 Kevin Knox - 4 PJ Washington - 4 Nick Richards - 1

Clutch Free Throws

Free-throw totals during a single-digit game with 5:00 to play or OT:

ET: (D.)

Player	FTs (Pct.)
Quade Green	5-6 (.833)
Shai Gilgeous-Alexander	3-4 (.750)
Kevin Knox	3-5 (.600)
PJ Washington	6-12 (.500)
Wenyen Gabriel	1-2 (.500)
Hamidou Diallo	1-7 (.143)
Kentucky	19-36 (.528)

Kentucky Passes First Road Test of Season in Win at LSU

Freshman forward PJ Washington scored 14 of his 18 points in the second half as No. 17/14 Kentucky held off feisty LSU 74-71 on Wednesday night in Baton Rouge, Louisiana.

Kentucky trailed 36-31 at halftime, but Washington asserted himself in the second half with an array of power moves, getting free along the baseline for three dunks in a three-minute span to help Kentucky move in front. He also blocked two shots.

Shai Gilgeous-Alexander capped his 18-point night with two free throws with 16 seconds left for the Wildcats (12-2, 2-0 Southeastern Conference), who survived their first true road test this season.

Duop Reath had 24 points and 11 rebounds for LSU (9-4, 0-1), which missed two 3-point attempts that could have tied it in the final seconds. Tremont Waters had 18 points and 11 rebounds for the Tigers, but his attempt to tie the game with a late 3 was off-balance and way off-target. He said coach Will Wade had drawn up a good play which had worked in the first half, but the players failed to execute it correctly.

The ball deflected out of bounds off Kentucky, giving LSU 0.8 seconds to get off one more shot, but Brandon Sampson's right corner 3-point attempt bounced off the far rim as time expired.

Washington got the roll and the call when he collided with Sampson under the hoop on a fast break, completing a three-point play that gave Kentucky a 67-65 lead.

Shortly after, Gilgeous-Alexander hit a tough driving scoop to put Kentucky ahead 71-67 with 1:22 left.

NOTABLES:

- Kentucky leads the series 89-26 and 31-18 in Baton Rouge
- The Wildcats improved to 7-2 in SEC road openers under Calipari
- Kevin Knox busted out of a recent slump with his team-leading second double-double. Knox totaled 16 points and a career-high 11 rebounds, including 10 points in the first half. It was the fourth time he's scored 10 or more in the first half but the first time he's done so since Dec. 2 vs. Harvard
- UK did not attempt a free throw in the first half. It was the first time Kentucky has failed to shoot a free throw in a half since an 88-79 win at Florida on March 1, 2016. UK shot a combined 33 free throws in each of its previous two halves. Kentucky shot a season-low 13 free throws
- Trailing at halftime, the Wildcats used a 7-0 run over 1:30 to regain the lead 43-42
- Washington had three dunks over 2:44 of play to help UK take a 56-52 lead into the under-12 media timeout
- UK made seven straight field goals between the 15:53 and 11:16 marks
- Washington and Gilgeous-Alexander combined to score 15 of UK's last 18 points over the final 11:15 of the game
- After LSU went 5 of 11 from 3-point range in the first half, UK limited the Tigers to 1 for 13 in the second half
- Gilgeous-Alexander is averaging 21.0 points over the last three games
- · Wenyen Gabriel tied his career high wtih three steals

Tennessee Has Been Tough on the Cats

In the big picture of things, Kentucky's series history vs. Tennessee fits the same storyline as it does against just about every opponent its played in its storied history: dominance. The Wildcats are 153-69 vs. the Volunteers all-time and 11-4 under the direction of John Calipari.

But, the Volunteers have been a bit of a nuisance for Kentucky, especially as it relates to games in Knoxville, Tennessee. UK is just 4-6 over its last 10 trips to Knoxville, 3-4 under Calipari and just 1-3 over the last four games. Kentucky's four losses on the road under Calipari are more losses on the road than any other opponent under Coach Cal.

Tennessee has beaten the Wildcats 69 times, more than any other oppenent in UK history, but again, perspective is needed in that its taken place over 222 games, the most of any matchup in school history.

The Wildcats own a slight 54-50 edge over UT in Knoxville.

S-E-C! S-E-C! S-E-C!

Kentucky has the unquestionable reputation as the league's gold standard. Since the SEC's inception in 1932-33, the Wildcats have been the most dominant team in the league, recording a 974-270 mark (.783) in regular-season conference play. Only two other teams have won more than 700 regular-season SEC games (Alabama, Tennessee), and no other team has a better winning percentage.

- UK has averaged 11.6 wins and only 3.2 losses per season in 84 seasons in the SEC
- Kentucky has won 48 SEC titles and 30 SEC Tournament championships
- The Wildcats have won 15 of the last 25 SEC Tournament titles
- UK has won at least a share of five of the last eight SEC regular-season championships under head coach John Calipari
- Kentucky has played in the championship game of the SEC Tournament in seven of Calipari's eight seasons following its 2017 title
- The SEC was 11-5 in NCAA Tournament games in 2017 with three teams in the Elite Eight
- Nine SEC schools have recruiting classes that ranked in the top 40 of ESPN's 2017 national rankings. A quarter of all ESPN's top 100 players signed with SEC schools
- Four SEC teams are ranked in the Associated Press Top 25, and three are receiving votes, a testament to the league's strength this season
- An NCAA-best six SEC teams rank in the top 25 of the Jan. 4 NCAA RPI. Eight teams are in the top 60 and 11 rank in the top 100
- UK improved to 7-2 in SEC road openers under Calipari with the win over LSU

Kentucky Picked to Win 49th SEC Title

Heading into conference play, Kentucky finds itself in familiar territory under the direction of ninth-year head coach John Calipari. A select panel of media voted the Wildcats to once again win the Southeastern Conference championship. Should Kentucky achieve that standard, it would mark the sixth regular-season title under Calipari and the program's 49th overall.

It's the 13th time since the 1998-99 season the Wildcats are the overall preseason favorite. UK was picked to win the title a season ago and did not disappoint. Calipari has directed his teams to regular-season SEC crowns in 2010, 2012, 2015, 2016 and 2017.

Each school selected media members that cover their team and additional media from across the nation were selected by the conference office to comprise the voting panel. Points were compiled on a 14-13-12-11-10-9-8-7-6-5-4-3-2-1 basis. Each media member also voted for two

Big-Game Cal, Cats

John Calipari's teams aren't just good against the best teams in the country, they're great. Not only does Kentucky have a 50-23 record (.685) vs. Associated Press Top 25 teams. UK is 5-3 when both teams are ranked in the AP top five under Calipari.

All-time, Calipari is 11-7 when both teams are ranked in the AP top five. When both teams are ranked in the AP Top 25, Calipari's all-time record is 75-47, including a 44-19 mark at Kentucky. When both are ranked in the top 10 he has a 24-15 record, including 13-8 at UK.

Wildcats Near End of Solid Nonconference Schedule

Kentucky's young team was put to the test early and often with another formidable nonconference schedule.



VIRGNIA TECH 8 (2nd) 8 (1st) 10-0 11 8 19:43 15:32 W, 93-86 vs. UCLA 8 (1st) 12 (2nd) 13-0 8 3 8:41 28:23 L, 83-75 LOUISVILLE 32 (2nd) 6 (1st) 12-0 4 4 30:44 6:18 W, 90-61 GEORGIA 7 (2nd) 8 (2nd) 8-0 5 4 6:48 28:08 W, 66-61 at LSU 7 (1st) 7 (2nd) 9-0 12 5 25:18 12:04 W, 74-71 at Tennessee TEXAS A&M at Vanderbilt at South Carolina FLORIDA MISSISSIPPI STATE at West Virginia VANDERBILT at Missouri TENNESSEE at Texas A&M at Auburn ALABAMA at Arkansas MISSOURI OLE MISS		2(017-18 Le	ad-Defic	it Com	par	ison		
UTAH VALLEY 14 (2nd) 12 (2nd) 18-0 4 5 20:04 17:08 W, 73-63 VERMONT 14 (2nd) 2 (1st) 10-0 5 2 37:03 1:06 W, 73-69 VERMONT 14 (2nd) 2 (1st) 10-0 5 2 37:03 1:06 W, 73-69 VS. Kansas 2 (2nd) 11 (1st) 6-0 12 10 4:10 31:00 L, 65-61 ETSU 22 (2nd) 10 (1st) 16-0 3 0 25:10 14:26 W, 78-61 TROY 21 (2nd) None 8-0 0 2 39:14 0:00 W, 70-62 FORT WAYNE 30 (2nd) 4 (1st) 15-0 8 2 33:16 4:14 W, 86-67 UIC 38 (2nd) 1 (1st) 10-0 2 0 39:30 0:20 W, 107-73 HARVARD 20 (2nd) None 13-0 0 2 38:59 0:00 W, 79-70 VS. Monmouth 29 (2nd) 1 (1st) 13-0 2 0 39:28 0:18 W, 93-76 VIRGNIA TECH 8 (2nd) 8 (1st) 12-0 11 8 19:43 15:32 W, 93-86 VS. UCLA 8 (1st) 12 (2nd) 13-0 8 3 8:41 28:23 L, 83-75 LOUISVILLE 32 (2nd) 6 (1st) 12-0 4 4 30:44 6:18 W, 90-61 GEORGIA 7 (2nd) 8 (2nd) 8-0 5 4 6:48 28:08 W, 66-61 act LISU 7 (1st) 7 (2nd) 9-0 12 5 25:18 12:04 W, 74-71 at Tennessee TEXAS A&M at Vanderbilt at South Carolina FLORIDA MISSISSIPPI STATE at West Viriginia VANDERBILT at Missouri TENNESSEE at Texas A&M at Auburn ALABAMA at Arkansas MISSOURI OLE MISS MISSOURI OLE MISS MISSOURI OLE MISS at Florida BIGGEST/MOST 38 12 18-0 12 10 39:30 31:00		B:	D D. (1)	B B	O.				B !!
VERMONT 14 (2nd) 2 (1st) 10-0 5 2 37:03 1:06 W, 73-69 vs. Kansas 2 (2nd) 11 (1st) 6-0 12 10 4:10 31:00 L, 65-61 ETSU 22 (2nd) 10 (1st) 16-0 3 0 25:10 14:26 W, 78-61 TROY 21 (2nd) None 8-0 0 2 39:14 0:00 W, 70-62 FORT WAYNE 30 (2nd) 4 (1st) 15-0 8 2 33:16 4:14 W, 86-67 UIC 38 (2nd) 1 (1st) 10-0 2 0 39:30 0:20 W, 107-73 HARVARD 20 (2nd) None 13-0 0 2 38:59 0:00 W, 79-70 vs. Monmouth 29 (2nd) 1 (1st) 13-0 2 0 39:28 0:18 W, 93-76 VIRGNIA TECH 8 (2nd) 8 (1st) 10-0 11 8 19:43 15:32 W, 93-86 vs. UCLA 8 (1st) 12 (2nd) 13-0 8 3 8:41 28:23 L, 83-75 LOUISVILLE 32 (2nd) 6 (1st) 12-0 4 4 30:44 6:18 W, 90-61 GEORGIA 7 (2nd) 8 (2nd) 8-0 5 4 6:48 28:08 W, 66-61 at LSU 7 (1st) 7 (2nd) 9-0 12 5 25:18 12:04 W, 74-71 at Tennessee TEXAS A&M at Vanderbilt at Alabama at Arkansas MISSOURI OLE MISS MISSOURI OLE MISS MISSOURI OLE MISS AT Florida BIGGEST/MOST 38 12 18-0 12 10 39:30 31:00					-				
vs. Kansas 2 (2nd) 11 (1st) 6-0 12 10 4:10 31:00 L, 65-61 ETSU 22 (2nd) 10 (1st) 16-0 3 0 25:10 14:26 W, 78-61 TROY 21 (2nd) None 8-0 0 2 39:14 0:00 W, 70-62 FORT WAYNE 30 (2nd) 4 (1st) 15-0 8 2 33:16 4:14 W, 86-67 UIC 38 (2nd) 1 (1st) 10-0 2 0 39:30 0:20 W, 107-73 HARVARD 20 (2nd) None 13-0 0 2 38:59 0:00 W, 79-70 vs. Monmouth 29 (2nd) 1 (1st) 13-0 2 0 39:28 0:18 W, 93-76 VIRGNIA TECH 8 (2nd) 8 (1st) 10-0 11 8 19:43 15:32 W, 93-86 Vs. UCLA 8 (1st) 12 (2nd) 13-0 8 3 8:41 28:23 L, 83-75 LOUISVILLE 32 (2nd) 6 (1st) 12-0 4 4 30:44 6:18 W, 90-61 GEORGIA 7 (2nd) 8 (2nd) 8-0 5 4 6:48 28:08 W, 66-61									
ETSU 22 (2nd) 10 (1st) 16-0 3 0 25:10 14:26 W, 78-61 TROY 21 (2nd) None 8-0 0 2 39:14 0:00 W, 70-62 FORT WAYNE 30 (2nd) 4 (1st) 15-0 8 2 33:16 4:14 W, 86-67 UIC 38 (2nd) 1 (1st) 10-0 2 0 39:30 0:20 W, 107-73 HARVARD 20 (2nd) None 13-0 0 2 38:59 0:00 W, 79-70 vs. Monmouth 29 (2nd) 1 (1st) 13-0 2 0 39:28 0:18 W, 93-76 VIRGNIA TECH 8 (2nd) 8 (1st) 10-0 11 8 19:43 15:32 W, 93-86 vs. UCLA 8 (1st) 12 (2nd) 13-0 8 3 8:14 28:23 W, 93-86 UICISVILLE 32 (2nd) 6 (1st) 12-0 4 4 30:44 6:18 W, 90-61 GEORGIA 7 (2nd) 8 (2nd) 8-0 5 4 6:48 28:08 W, 66-61 at LSU 7 (1st) 7 (2nd) 9-0 12 5 25:18 12:04 W, 74-71 at Tennessee TEXAS A&M at Vanderbilt at South Carolina FLORIDA MISSISSIPPI STATE at West Virginia VANDERBILT TENNESSEE at Texas A&M at Arkansas MISSOURI OLE MISS at Florida BIGGEST/MOST 38 12 18-0 12 10 39:30 31:00									
TROY 21 (2nd) None 8-0 0 2 39:14 0:00 W, 70-62 FORT WAYNE 30 (2nd) 4 (1st) 15-0 8 2 33:16 4:14 W, 86-67 UIC 38 (2nd) 1 (1st) 10-0 2 0 39:30 0:20 W, 107-73 HARVARD 20 (2nd) None 13-0 0 2 38:59 0:00 W, 79-70 vs. Monmouth 29 (2nd) 1 (1st) 13-0 2 0 39:28 0:18 W, 93-76 VIRGNIA TECH 8 (2nd) 8 (1st) 10-0 11 8 19:43 15:32 W, 93-86 vs. UCLA 8 (1st) 12 (2nd) 13-0 8 3 8:41 28:23 L, 83-75 LOUISVILLE 32 (2nd) 6 (1st) 12-0 4 4 30:44 6:18 W, 90-61 GEORGIA 7 (2nd) 8 (2nd) 8-0 5 4 6:48 28:08 W, 66-61 at LSU 7 (1st) 7 (2nd) 9-0 12 5 25:18 12:04 W, 74-71 at Tennessee TEXAS A&M at Vanderbilt at South Carolina FLORIDA MISSSISSIPPI STATE at West Virginia VANDERBILT at Missouri TENNESSEE at Texas A&M at Auburn ALABAMA at Arkansas MISSOURI OLE MISS at Florida BIGGEST/MOST 38 12 18-0 12 10 39:30 31:00									
FORT WAYNE 30 (2nd) 4 (1st) 15-0 8 2 33:16 4:14 W, 86-67 UIC 38 (2nd) 1 (1st) 10-0 2 0 39:30 0:20 W, 107-73 HARVARD 20 (2nd) None 13-0 0 2 38:59 0:00 W, 79-70 vs. Monmouth 29 (2nd) 1 (1st) 13-0 2 0 39:28 0:18 W, 93-76 VIRGNIA TECH 8 (2nd) 8 (1st) 10-0 11 8 19:43 15:32 W, 93-86 vs. UCLA 8 (1st) 12 (2nd) 13-0 8 3 8:41 28:23 L, 83-75 LOUISVILLE 32 (2nd) 6 (1st) 12-0 4 4 30:44 6:18 W, 90-61 GEORGIA 7 (2nd) 8 (2nd) 8-0 5 4 6:48 28:08 W, 66-61 at LSU 7 (1st) 7 (2nd) 9-0 12 5 25:18 12:04 W, 74-71 at Tennessee TEXAS A&M at Vanderbilt at South Carolina FLORIDA MISSISSIPPI STATE at West Virginia VANDERBILT at Missouri TENNESSEE at Texas A&M at AlabamA at Arkansas MISSOURI OLE MISS at Florida BIGGEST/MOST 38 12 18-0 12 10 39:30 31:00									
UIC 38 (2nd) 1 (1st) 10-0 2 0 39:30 0:20 W, 107-73 HARVARD 20 (2nd) None 13-0 0 2 38:59 0:00 W, 79-70 vs. Monmouth 29 (2nd) 1 (1st) 13-0 2 0 39:28 0:18 W, 93-76 VIRGNIA TECH 8 (2nd) 8 (1st) 10-0 11 8 19:43 15:32 W, 93-86 vs. UCLA 8 (1st) 12 (2nd) 13-0 8 3 8:41 28:23 L, 83-75 LOUISVILLE 32 (2nd) 6 (1st) 12-0 4 4 30:44 6:18 W, 90-61 GEORGIA 7 (2nd) 8 (2nd) 8-0 5 4 6:48 28:08 W, 66-61 at LSU 7 (1st) 7 (2nd) 9-0 12 5 25:18 12:04 W, 74-71 at Tennessee TEXAS A&M at Vanderbilt at South Carolina FLORIDA MISSISSIPPI STATE at West Virginia VANDERBILT at Missouri TENNESSEE at Texas A&M at Alabama at Arkansas MISSOURI OLE MISS at Florida BIGGEST/MOST 38 12 18-0 12 10 39:30 31:00									
HARVARD 20 (2nd) None 13-0 0 2 38:59 0:00 W, 79-70 vs. Monmouth 29 (2nd) 1 (1st) 13-0 2 0 39:28 0:18 W, 93-76 VIRGNIA TECH 8 (2nd) 8 (1st) 10-0 11 8 19:43 15:32 W, 93-86 vs. UCLA 8 (1st) 12 (2nd) 13-0 8 3 8:41 28:23 L, 83-75 LOUISVILLE 32 (2nd) 6 (1st) 12-0 4 4 30:44 6:18 W, 90-61 GEORGIA 7 (2nd) 8 (2nd) 8-0 5 4 6:48 28:08 W, 66-61 at LSU 7 (1st) 7 (2nd) 9-0 12 5 25:18 12:04 W, 74-71 at Tennessee TEXAS A&M All Vanderbilt at South Carolina FLORIDA MISSISSIPPI STATE at West Virginia VANDERBILT at Missouri TENNESSEE at Texas A&M at Arkansas MISSOURI OLE MISS at Florida BIGGEST/MOST 38 12 18-0 12 10 39:30 31:00									
vs. Monmouth 29 (2nd) 1 (1st) 13-0 2 0 39:28 0:18 W, 93-76 VIRGNIA TECH 8 (2nd) 8 (1st) 10-0 11 8 19:43 15:32 W, 93-86 vs. UCLA 8 (1st) 12 (2nd) 13-0 8 3 8:41 28:23 L, 83-75 LOUISVILLE 32 (2nd) 6 (1st) 12-0 4 4 30:44 6:18 W, 90-61 GEORGIA 7 (2nd) 8 (2nd) 8-0 5 4 6:48 28:08 W, 66-61 at LSU 7 (1st) 7 (2nd) 9-0 12 5 25:18 12:04 W, 74-71 at Tennessee TEXAS A&M at Vanderbilt at South Carolina FLORIDA MISSISSIPPI STATE at West Virginia VANDERBILT at Missouri TENNESSEE at Texas A&M at Auburn ALABAMA at Arkansas MISSOURI OLE MISS at Florida BIGGEST/MOST 38 12 18-0 12 10 39:30 31:00	UIC	38 (2nd)	1 (1st)	10-0			39:30	0:20	W, 107-73
VIRGNIA TECH 8 (2nd) 8 (1st) 10-0 11 8 19:43 15:32 W, 93-86 vs. UCLA 8 (1st) 12 (2nd) 13-0 8 3 8:41 28:23 L, 83-75 LOUISVILLE 32 (2nd) 6 (1st) 12-0 4 4 30:44 6:18 W, 90-61 GEORGIA 7 (2nd) 8 (2nd) 8-0 5 4 6:48 28:08 W, 66-61 at LSU 7 (1st) 7 (2nd) 9-0 12 5 25:18 12:04 W, 74-71 at Tennessee TEXAS A&M at Vanderbilt at South Carolina FLORIDA MISSISSIPPI STATE at West Virginia VANDERBILT at Missouri TENNESSEE at Texas A&M at Auburn ALABAMA at Arkansas MISSOURI OLE MISS at Florida BIGGEST/MOST 38 12 18-0 12 10 39:30 31:00	HARVARD	20 (2nd)	None	13-0	0	2	38:59	0:00	W, 79-70
vs. UCLA 8 (1st) 12 (2nd) 13-0 8 3 8:41 28:23 L, 83-75 LOUISVILLE 32 (2nd) 6 (1st) 12-0 4 4 30:44 6:18 W, 90-61 GEORGIA 7 (2nd) 8 (2nd) 8-0 5 4 6:48 28:08 W, 66-61 at LSU 7 (1st) 7 (2nd) 9-0 12 5 25:18 12:04 W, 74-71 at Tennessee TEXAS A&M at Vanderbilt at South Carolina FLORIDA MISSISSIPPI STATE at West Virginia VANDERBILT at Missouri TENNESSEE at Texas A&M at Arkansas MISSOURI OLE MISS at Florida BIGGEST/MOST 38 12 18-0 12 10 39:30 31:00	vs. Monmouth	29 (2nd)	1 (1st)	13-0	2	0	39:28	0:18	W, 93-76
LOUISVILLE 32 (2nd) 6 (1st) 12-0 4 4 30:44 6:18 W, 90-61 GEORGIA 7 (2nd) 8 (2nd) 8-0 5 4 6:48 28:08 W, 66-61 at LSU 7 (1st) 7 (2nd) 9-0 12 5 25:18 12:04 W, 74-71 at Tennessee TEXAS A&M at Vanderbilt at South Carolina FLORIDA MISSISSIPPI STATE at West Virginia VANDERBILT at Missouri TENNESSEE at Texas A&M at Auburn ALABAMA at Arkansas MISSOURI OLE MISS at Florida BIGGEST/MOST 38 12 18-0 12 10 39:30 31:00	VIRGNIA TECH	8 (2nd)	8 (1st)	10-0	11	8	19:43	15:32	W, 93-86
GEORGIA 7 (2nd) 8 (2nd) 8-0 5 4 6:48 28:08 W, 66-61 at LSU 7 (1st) 7 (2nd) 9-0 12 5 25:18 12:04 W, 74-71 at Tennessee TEXAS A&M at Vanderbilt at South Carolina FLORIDA MISSISSIPPI STATE at Missouri TENNESSEE at Texas A&M at Auburn ALABAMA at Arkansas MISSOURI OLE MISS at Florida BIGGEST/MOST 38 12 18-0 12 10 39:30 31:00	vs. UCLA	8 (1st)	12 (2nd)	13-0	8	3	8:41	28:23	L, 83-75
at LSU 7 (1st) 7 (2nd) 9-0 12 5 25:18 12:04 W, 74-71 at Tennessee TEXAS A&M at Vanderbilt at South Carolina FLORIDA MISSISSIPPI STATE at West Virginia VANDERBILT at Missouri TENNESSEE at Texas A&M at Auburn ALABAMA at Arkansas MISSOURI OLE MISS at Florida BIGGEST/MOST 38 12 18-0 12 10 39:30 31:00	LOUISVILLE	32 (2nd)	6 (1st)	12-0	4	4	30:44	6:18	W, 90-61
at Tennessee TEXAS A&M at Vanderbilt at South Carolina FLORIDA MISSISSIPPI STATE at West Virginia VANDERBILT at Missouri TENNESSEE at Texas A&M at Auburn ALABAMA at Arkansas MISSOURI OLE MISS at Florida BIGGEST/MOST 38 12 18-0 12 10 39:30 31:00	GEORGIA	7 (2nd)	8 (2nd)	8-0	5	4	6:48	28:08	W, 66-61
TEXAS A&M at Vanderbilt at South Carolina FLORIDA MISSISSIPPI STATE at West Virginia VANDERBILT at Missouri TENNESSEE at Texas A&M at Auburn ALABAMA at Arkansas MISSOURI OLE MISS at Florida BIGGEST/MOST 38 12 18-0 12 10 39:30 31:00	at LSU	7 (1st)	7 (2nd)	9-0	12	5	25:18	12:04	W, 74-71
at Vanderbilt at South Carolina FLORIDA MISSISSIPPI STATE at West Virginia VANDERBILT at Missouri TENNESSEE at Texas A&M at Auburn ALABAMA at Arkansas MISSOURI OLE MISS at Florida BIGGEST/MOST 38 12 18-0 12 10 39:30 31:00	at Tennessee								
at South Carolina FLORIDA MISSISSIPPI STATE at West Virginia VANDERBILT at Missouri TENNESSEE at Texas A&M at Auburn ALABAMA at Arkansas MISSOURI OLE MISS at Florida BIGGEST/MOST 38 12 18-0 12 10 39:30 31:00	TEXAS A&M								
FLORIDA MISSISSIPPI STATE at West Virginia VANDERBILT at Missouri TENNESSEE at Texas A&M at Auburn ALABAMA at Arkansas MISSOURI OLE MISS at Florida BIGGEST/MOST 38 12 18-0 12 10 39:30 31:00	at Vanderbilt								
MISSISSIPPI STATE at West Virginia VANDERBILT at Missouri TENNESSEE at Texas A&M at Auburn ALABAMA at Arkansas MISSOURI OLE MISS at Florida BIGGEST/MOST 38 12 18-0 12 10 39:30 31:00	at South Caroli	na							
at West Virginia VANDERBILT at Missouri TENNESSEE at Texas A&M at Auburn ALABAMA at Arkansas MISSOURI OLE MISS at Florida BIGGEST/MOST 38 12 18-0 12 10 39:30 31:00	FLORIDA								
VANDERBILT at Missouri TENNESSEE at Texas A&M at Auburn ALABAMA at Arkansas MISSOURI OLE MISS at Florida BIGGEST/MOST 38 12 18-0 12 10 39:30 31:00	MISSISSIPPI STA	ATE							
at Missouri TENNESSEE at Texas A&M at Auburn ALABAMA at Arkansas MISSOURI OLE MISS at Florida BIGGEST/MOST 38 12 18-0 12 10 39:30 31:00	at West Virginia	1							
TENNESSEE at Texas A&M at Auburn ALABAMA at Arkansas MISSOURI OLE MISS at Florida BIGGEST/MOST 38 12 18-0 12 10 39:30 31:00	VANDERBILT								
at Texas A&M at Auburn ALABAMA at Arkansas MISSOURI OLE MISS at Florida BIGGEST/MOST 38 12 18-0 12 10 39:30 31:00	at Missouri								
at Auburn ALABAMA at Arkansas MISSOURI OLE MISS at Florida BIGGEST/MOST 38 12 18-0 12 10 39:30 31:00	TENNESSEE								
ALABAMA at Arkansas MISSOURI OLE MISS at Florida BIGGEST/MOST 38 12 18-0 12 10 39:30 31:00	at Texas A&M								
at Arkansas MISSOURI OLE MISS at Florida BIGGEST/MOST 38 12 18-0 12 10 39:30 31:00	at Auburn								
MISSOURI OLE MISS at Florida BIGGEST/MOST 38 12 18-0 12 10 39:30 31:00	ALABAMA								
OLE MISS at Florida BIGGEST/MOST 38 12 18-0 12 10 39:30 31:00	at Arkansas								
OLE MISS at Florida BIGGEST/MOST 38 12 18-0 12 10 39:30 31:00									
at Florida BIGGEST/MOST 38 12 18-0 12 10 39:30 31:00	OLE MISS								
BIGGEST/MOST 38 12 18-0 12 10 39:30 31:00	at Florida								
		г 38	12	18-0	12	10	39:3	30 31:0	00
300.00 23037									
								200.	

2017-18 Lead-Deficit Comparison

Twelve of UK's 13 nonconference opponents made a postseason tournament in 2017, including eight who made the NCAA Tournament. Three of those advanced to the Sweet 16 or better.

Five nonconference teams finished the 2016-17 season with an RPI in the top 50 and four ended the season in both the Associated Press Top 25 and USA Today Coaches Poll. All told, Kentucky's 2017-18 nonconference opponents combined for a record of 314-134 in 2016-17, a .701 winning percentage.

As of games through Jan. 3, UK's nonconference schedule ranked 37th in the country in the NCAA's RPI report.

Kentucky's nonconference schedule saw the Wildcats play in premier venues such as the United Center in Chicago (vs. Kansas) and Madison Square Garden in New York (vs. Monmouth), took them to a Big Blue Nation favorite in New Orleans (vs. UCLA), and still features a difficult trip to Morgantown, West Virginia, to play the West Virginia Mountaineers in January.

And that doesn't even include an arduous league schedule in what is expected to be a much-improved Southeastern Conference.

A quarter of ESPN's top-100 recruits in the 2017 class signed to play in the SEC. The league is coming off a season in which its teams combined to go 11-5 in the NCAA Tournament and had three teams advance to the Elite Eight.

Seven UK opponents entered the 2017-18 season ranked in one or both of the major polls, including three top-10 opponents.

Historically Young

It seems like with every John Calipari team youth is the story, but this year's team is on a whole new level.

Zero seniors. Eight freshmen. Nearly 93 percent of last season's scoring and almost 77 percent of the rebounding gone. And the leading returner, Wenyen Gabriel, averaged just 4.6 points and 4.8 rebounds a year ago.

The Wildcats began the season with 0.18 years of experience in the Ken-Pom.com experience rankings. Not only is that the least experience of any team this season, it's the most inexperienced team since KenPom.com began tracking its experience rankings in 2006-07. As the season has progressed, UK now has 0.19 years of experience as of Dec. 31.

For another perspective, only Mississippi Valley State (386) and Pittsburgh (648) return fewer minutes from last season than the Wildcats (890), according to a survey sent to all Division I men's basketball schools.

Even for a Calipari-coached team, this team is extremely young. Entering the 2017-18 season, the average age of the Wildcats' roster is just 19.43 years old. In an updated survey, no other team is younger than the Cats after Chattanooga added a player to its roster at the semester.

Although all of Calipari's teams have been young, they've all had some sort of veteran presence. The 2010 team with John Wall and DeMarcus Cousins had Patrick Patterson. The 2012 national title squad featured Darius Miller. The unforgettable 2015 team that flirted with an undefeated season had Willie Cauley-Stein and Alex Poythress.

In another recent survey, Kentucky's lineup features more underclassmen without a senior on the roster than any other school in the country. The Wildcats are one of just a handful of schools without any seniors on the roster and are tied for the fewest amount of upperclassmen (juniors and seniors) with just two. It's worth noting that those upperclassmen are walk-ons.

Shai Super Sixth Man

Technically Shai Gilgeous-Alexander is Kentucky's sixth man, but that's by design and not because he hasn't earned the right to start.

With Gilgeous-Alexander's ability to affect the game in a number of ways, John Calipari prefers to bring him off the bench so he can plug any holes with his do-it-all sixth man.

For example, there's the defense. Gilgeous-Alexander is averaging 2.3 steals per game through UK's first 14 games. Although early, those numbers are within reach of Kentucky's best-ever individual season since steals became a statistic regularly kept in 1979.

Rajon Rondo's freshman campaign in 2004-05 ranks as Kentucky's top defensive display. Rondo averaged 2.6 steals a game and had 87 in 34 games. Under John Calipari, John Wall's 1.8 steals and 66 for the season are the most of any player.

Gilgeous-Alexander has 32 steals through 14 games and has registered multiple steals in all but three games thus far. Comparatively, through 14 games of Rondo's historic season he had 36 steals and nine outings with multiple swipes. Rondo finished the season with at least one steal in every game he played.

But what has really taken Gilgeous-Alexander's game to another level in recent games is his poise and consistency on the offensive end.

The Canadian has been Kentucky's best player during three critical wins vs. Louisville, Georgia and at LSU. He's averaged a team-best 21.0 points per game during those victories, including back-to-back games of 20 points or more vs. Louisville and Georgia.

The back-to-back games of 20 points or more marked the first time a player has scored 20 or more points off the bench since Deron Feldhaus turned the trick Jan. 21 and 25, 1992. Gilgeous-Alexander nearly made it three in a row



CATS IN THE NBA

At the beginning of the 2017-18 season, 27 former Wildcats were on an opening-day roster, more than any other school in the country. The following listing is as of Jan. 3.

Name	Team
Bam Adebayo	Miami Heat
Eric Bledsoe	Milwaukee Bucks
Devin Booker	Phoenix Suns
Willie Cauley-Stein	Sacramento Kings
DeMarcus Cousins	New Orleans Pelicans
Anthony Davis	New Orleans Pelicans
De'Aaron Fox	Sacramento Kings
Andrew Harrison	Memphis Grizzlies
Dakari Johnson	Oklahoma City Thunder
Enes Kanter	New York Knicks
Michael Kidd-Gilchrist	Charlotte Hornets
Brandon Knight	Phoenix Suns
Skal Labissiere	Sacramento Kings
DeAndre Liggins	Milwaukee Bucks
Trey Lyles	Denver Nuggets
Jodie Meeks	Washington Wizards
Darius Miller	New Orleans Pelicans
Malik Monk	Charlotte Hornets
Jamal Murray	Denver Nuggets
Nerlens Noel	Dallas Mavericks
Patrick Patterson	Oklahoma City Thunder
Alex Poythress	Indiana Pacers
Julius Randle	Los Angeles Lakers
Rajon Rondo	Sacramento Kings
Karl-Anthony Towns	Minnesota Timberwolves
Tyler Ulis	Phoenix Suns
John Wall	Washington Wizards

Several former Wildcats are among the NBA league leaders in the major statistical categories. Stats are through Jan. 3. Former UK players are in BOLD.

Points Per Game

- 1. James Harden (Rockets) 32.3 4. DeMarcus Cousins (Pelicans) 26.0 T5. Anthony Davis (Pelicans) 25.9
- 9. Devin Booker (Suns) 25.0

Rebounds Per Game

- 1. Andre Drummond (Pistons) 15.2
 3. DeMarcus Cousins (Pelicans) 12.5
 5. Karl-Anthony Towns (Timberwolves) 11.5
 78. Anthony Davis (Pelicans) 10.4
- T11. Enes Kanter (Knicks) 10.0

- Steals Per Game
 1. Paul George (Thunder) 2.46
 3. Eric Bledsoe (Bucks) 1.97
- T18. DeMarcus Cousins (Pelicans) 1.51

- Blocks Per Game
 1. Myles Turner (Pacers) 2.29
 4. Anthony Davis (Pelicans) 2.09
 7. Karl-Anthony Towns (Timberwolves) 1.56
 T11. DeMarcus Cousins (Pelicans) 1.49

- 1. Russell Westbrook (Thunder) 10.1

 4. John Wall (Wizards) 8.7

Field-Goal Percentage

- 1. Clint Capela (Rockets) .681
 4. Enes Kanter (Knicks) .598
- 8. Julius Randlè (Lakers) .558 9. Anthony Davis (Pelicans) - .556
- 17. Karl-Anthony Towns (Timeberwolves) .531

Free-Throw Percentage

- 1. Courney Lee (Knicks) .955 6. Jamal Murray (Nuggets) .922 17. Enes Kanter (Knicks) .882

- 3-Point Field-Goal Percentage 1. E'Twaun Moore (Pelicans) .472 5. Trey Lyles (Nuggets) .457 10. Darius Miller (Pelicans) .445

Double-Doubles

- 1. Karl-Anthony Towns (Timberwolves) 31 2. DeMarcus Cousins (Pelicans) 28 T8. Anthony Davis (Pelicans) 20
- T15. Enes Kanter (Knicks) 15

with 18 points in Baton Rouge, Louisiana, in the Wildcats' first road victory of the season.

He's been particularly good with the game on the line, averaging 14.7 points in the second half alone on 60.9-percent shooting and 15 of 16 from the free-throw line in those three wins.

And although he's not Kentucky's starting point guard, he leads the team in assists with a 4.1 average and has led the team in assists in seven games.

Said Calipari after the effort against Georgia: "He's our best player. The greatest thing about him, he's coming off the bench and not saying anything. Doesn't worry about his shots or anything. He's just playing."

Feldhaus has long been considered one of UK's best off the bench during the "Unforgettables" run, while Darius Miller, Kyle Wiltjer and Devin Booker were selected as UK's only winners of the SEC's Sixth Man of the Year during their respective seasons.

How does Gilgeous-Alexander measure up statistically with some of those sixth-man greats over the last 30 years?

	MPG	PPG	RPG	SPG	BPG	APG	FG%
Gilgeous-Alexander (2017-18)	28.9	12.1	3.5	2.3	0.4	4.1	50.0
Deron Feldhaus (1991-92)	25.9	11.4	3.8	1.0	0.1	2.3	47.6
Darius Miller (2011-12)	26.1	9.9	2.8	8.0	0.3	2.1	47.4
Kyle Wiltjer (2012-13)	23.8	10.2	4.2	0.4	0.4	1.5	42.1
Devin Booker (2014-15)	21.5	10.0	2.0	0.4	0.1	1.1	47.0

Turning in the Right Direction

A youthful team points towards a big learning curve. The area in which it most affects? Turnovers.

Early on, this Kentucky team struggled holding on to the ball. During a five-game streak from Nov. 14-26, UK turned it over 15 or more times in five straight games, the first time a Kentucky team turned it over 15 or more times in five consecutive games since doing it eight straight games midway through conference play in 2010. Overall, the Wildcats have 199 turnovers, the second-most miscues of John Calipari's nine teams at UK through 14 games, behind only the 2009-10 team.

With that said, the Wildcats are cutting down on the turnovers. After averaging 15.9 turnovers in the first seven games, UK is averaging 12.6 over its last six outings, including four games with 11 or fewer miscues.

Offensive Uptick

If there is a reason to have patience with the development of this historically young Kentucky team, the statistics are it.

Over the last eight games -- as Kentucky has had more time to get on the practice court and develop, as this inexperienced group has gained more experience, and as John Calipari has figured out how to play with this team -- Kentucky's offensive numbers have surged.

After averaging just 71.0 points in the first five games of the season, UK is averaging 84.8 points over the last nine. The numbers are up across the board.

The Wildcats are shooting 49.9 percent over their last nine games after making 45.6 percent in their first five. The free-throw numbers (71.5 percent over the last eight after 62.7 percent in the first five) are up while turnovers are down (13.2 per game the last nine; 16.0 the first five).

And as Calipari often says, as individuals get better, so too does the team. The foundation of Kentucky's recent offensive surge is improved play from individuals. A look at some of the Wildcats trending up offensively:

- Hamidou Diallo Averaging 15.3 points over his last nine games and scored in double figures in eight in a row until the LSU game; he's made 47.2 percent from the floor during that nine-game stretch
- Shai Gilgeous-Alexander Averaging 14.4 points over the last nine games after posting 7.8 in the first five. He's also had four or more assists in seven of the last nine games
- PJ Washington is logging 12.0 points per game on 54.5-percent shooting after scoring 8.0 points per game through the
- Nick Richards Averaging 8.4 points and 5.8 rebounds over the last eight games after tallying 4.7 points and 5.4 boards in the first five
- Quade Green Averaging 3.8 assists per game over the last nine after 2.6 in the first five
- Wenyen Gabriel has shined of late after averaging 5.8 points, three made 3-pointers and a .370 field-goal percentage through his first five games. Gabriel over his last nine games is averaging 6.8 points, has hit at least one three in all but one game and is shooting at a 46.7-percent rate

Defensive Surge

After a disappointing loss to UCLA prior to the holiday break, UK has turned to defense in arguably three of its biggest wins of the season. A 29-point win over rival Louisville, a five-point dogfight in its Southeastern Conference lidlifter and the Wildcats' first SEC road win of the season at LSU saw the Cats utilize an increased defensive effort to lead the way.

In the three wins, UK is limiting the opponent to 64.3 points per game, a .396 field-goal percentage and a .157 3-point fieldgoal percentage. In its previous 11 games, UK's opponents were averaging 70.5 points per game, a .405 field-goal percentage and a .323 3-point field-goal percentage.

Measurables

Top Wing Span

- 1. Nick Richards 7'5'
- 2. PJ Washington 7'3"
- 3. Sacha Killeya-Jones 7'2"
- 4. Jarred Vanderbilt 7'1"
- T5. Hamido Diallo 7'0.25"
- T5. Kevin Knox 7'0.25'

- Top Reach
- 1. Nick Richards 9'2.50" 2. Sacha Killeya-Jones - 9'2"
- T3. Wenyen Gabriel 9'0"
- T3. Kevin Knox 9'0"
- T3. Jarred Vanderbilt 9'0"

T3. Tai Wynyard - 9'0"

Maximum Vertical

- 1. Hamidou Diallo 44.5"
- 2. PJ Washington 43.0"
- 3. Jarred Vanderbilt 39.5"
- T4. Wenyen Gabriel 37.5"
- T4. Kevin Knox 37.5"

No-Step Vertical

- 1. Hamidou Diallo 36.0"
- 2. PJ Washington 35.5"
- 3. Jarred Vanderbilt 34.0"
- 4. Wenyen Gabriel 32.5"

5. Nick Richards - 32.0"

Top Hand Width

- 1. Sacha Killeya-Jones 11.0"
- 2. Nick Richards 10.5"
- 3. PJ Washington 10.25"
- T4. Jarred Vanderbilt 10.0"
- T4. Tai Wynyard -10.0"

3/4 Court Sprint

- 1. Hamidou Diallo 3.10
- 2. Kevin Knox 3.22
- 3. Jarred Vanderbilt 3.28
- 4. Shai Gilgeous-Alexander 3.29
- 5. Wenyen Gabriel 3.32





A common denominator in some of the recent defensive success is UK's increased use of the 2-3 zone.

The Cal-Zone?

John Calipari isn't shy in voicing his aversion to zone defenses. The way he explains it, it doesn't hold players personally accountable like man-to-man defense does and it isn't the defense his players will have to play if they are fortunate enough to make it to the NBA.

But, as Calipari has conceded at times this season, he also has a responsibility to win, and the best way to do that with this team given its length may just be to use a zone from time to time

According to Synergy Sports, UK has played zone defense on 16.1 percent of its defensive possessions this season, by far the most of the Calipari era at Kentucky. The 2013-14 team played zone 5.3 percent of the time, but no other Calipari team featured it more than 3.4 percent of the time.

Calipari is still primarily a man-to-man defensive coach, but the success of the zone has given the Wildcats a change-of-pace defense it can go to at times.

"The issue becomes I have a responsibility to teach these kids how to play pick-and-roll defense, how to stay in front of people, man-to-man," Calipari said after the Utah Valley game. "I mean, from here on there is no more zone. I mean, they're going to have to learn. But I also have a responsibility to win, so I'll play as much as I have to, to win a game. ... Whatever this team needs, I'm going to have to do."

Schedule Presents Early Lessons, Development

Kentucky certainly didn't ease into its 2017-18 schedule.

The Wildcats opened the season with three games in five days, including a matchup vs. Kansas in Chicago for the State Farm Champions Classic. UK played three more over a six-day stretch and six total games in 13 days. All told, the Wildcats played seven games in 17 days to start the season.

After that busy stretch, Kentucky played just five games in 33 days, concluding with Louisville. That gave the Wildcats considerably more time between games, an important development for a team that wasn't able to get on the practice court all that much early in the season to fix any problems and improve. Part of that period took place while classes were out of session, allowing for John Calipari to institute what he calls "Camp Cal."

During that time period when there are no restrictions on practice hours and the Wildcats are free of any academic responsibilities, the Wildcats often practice two times a day and sometimes even three if one includes a workout session with strength and conditioning coach Rob Harris. The team basically eats, sleeps and drinks basketball during that time of the season, and it's often when Calipari's teams improve the most.

But now that the conference season is here, the Wildcats are busy again. They had a quick turnaround with just one day in between its game with Louisville before playing Georgia on Sunday. Saturday's game vs. Tennessee will be Kentucky's fourth in eight days. UK will follow

that format of two games a week for the rest of the season.

It should be noted that Camp Cal will continue, however, until classes are back in session on lan. 10.

Efficiency is the Name of the Game

National analysts pointed to the Wildcats' shooting as a perceived weakness heading into the 2017-18 season. As it turns out, it may be a strength. Through 14 games, UK is shooting 48.4 percent from the floor, ranked 43rd in the country (as of games played through Jan. 3). That number was only recently dented a bit after a 31.5 percent shooting night in a win over Georgia in the SEC lidlifter. Prior to the UGA game, UK ranked in the top 30 in the category.

Kentucky's shooting numbers were boosted by back-to-back 60-percent shooting performances vs. Fort Wayne and UIC. It was the first time a team in the John Calipari era shot 60 percent or better in back-to-back games. It was also the first time UK shot 60 percent or better in consecutive games since turning the trick against High Point and North Carolina in 2002.

Kentucky utilized a 60.0-percent clip against Fort Wayne and then shot 66.7 percent against UIC. Both of those numbers rank among the top 10 all-time under Calipari. The output against UIC was the second highest in the Calipari era, trailing only a 67.7-percent mark against LIU-Brooklyn during the 2012-13 season.

UK is also making 36.6 percent of its shots from behind the 3-point line, tied for the third-best mark during the Calipari era.

Always Efficient

According to Ken Pomeroy's calculations on kenpom.com, UK's teams under John Calipari have consistently ranked among the most efficient teams in the country per possession.

Year	Offense (Rank)	Defense (Rank)	Overall
2018	112.8 (36)	92.7 (11)	17th
2017	119.1 (12)	91.4 (7)	4th
2016	120.4 (5)	98.0 (53)	6th
2015	119.3 (5)	86.5 (2)	1st
2014	117.6 (10)	96.9 (41)	11th
2013	108.8 (42)	99.1 (129)	42nd
2012	122.9 (2)	88.2 (9)	1st
2011	118.1 (7)	90.4 (15)	6th
2010	116.1 (15)	86.2 (6)	3rd

numbers through Jan. 3

Tall Order Facing These Cats

John Calipari has said before that you can teach shooting, defense and effort, among other things, but you can't teach height and you can't teach length. This group of Wildcats has both.

The average wingspan of this Kentucky team is just over 6-foot-9. Take out walk-ons Jonny

		JK's																										
	- 1				_										•	nt Ra											1	
Kentucky (RK)	1	2	3	4	5	6	7	8	9	10	11	12	13	14	15	16	17	18	19	20	21	22	23	24	25	RV	NR	TOTAL
1	-	0-1	0-1	1-0	2-0	2-0	-	2-0	1-0	-	0-1	-	-	-	-	2-0	1-0	1-0	-	1-0	3-0	1-0	-	-	-	6-2		69-7
2	-	-	-	-	1-0	0-1	-	-	-	-	-	1-0	1-0	-	1-0	-	1-0	-	0-1	-	-	-	-	-	-	4-0	22-0	31-2
3	-	-	-	-	-	-	-	-	0-1	-	-	1-0	-	-	-	-	-	-	-	0-1	-	-	-	-	-	1-0	17-0	19-2
1	-	0-1	-	1-0	-	-	-	-	-	-	-	-	-	1-0	-	-	-	-	-	-	-	-	-	-	1-0	1-0		10-3
5	-	-	-	-	-	-	-	-	-	1-0	-	-	-	-	-	-	-	-	-	-	-	-	-	1-0	-	-	8-0	10-0
5	-	-	-	-	0-1	-	1-0	1-0	-	0-1	-	-	-	-	-	-	-	-	1-0	-	-	-	-	-	-	1-0	6-0	10-2
7	-	-	-	0-1	-	-	-	-	-	-	-	-	1.0	-	-	-	-	-	-	-	-	-	-	- 0.1	-	-	2-1	2-2
3	-	-	-	-	-	-	-	-	-	-	-	-	1-0	-	-	-	-	-	-	-	-	-	-	0-1	-	2-3	11-0	14-4
9	-	-	-	-	-	-	-	-	-	-	-	-	-	0-1	-	-	-	-	-	-	-	-	-	-	-	0-3	3-1 4-1	3-1 4-5
10 11	1-0	-	-	-	-	-	1-0	-	- 0-1	-	-	-	1-0	0-1	-	-	-	- 0-1	-	-	-	2-0	-	-	-	0-3	4-1 6-1	4-5 11-3
12	1-0	-	-	-	-	-	1-0	_	0-1	-	-	_	1-0	_	-	1-0	-	0-1	-	_	-	2-0	-	-	-	1-0	1-1	3-1
13	_	_	_		_	_	_	_	_	-	_	_	_	_	_	1-0	_	_	_	_	_	_	_	_	_	1-0	6-1	6-1
L4	-	_	0-1	-	-	-	_	_	_	-	-	_	-	_		_	-	_	_	_	_	_	-	_	_	1-1	7-1	8-3
15	_	_	-	_	_	_	_	_	_	_	_	1-0	_	_	_	_	_	_	_	_	_	_	_	_	_	1-0	3-0	5-0
.6	_	_	_	_	_	_	_	_	_	_	_	_	_	_	_	_	1-0	_	_	_	_	_	_	_	_	1-0	4-1	6-1
17	_	_	_	_	_	_	_	_	_	_	_	_	_	_	_	_	-	_	_	_	_	_	1-0	_	_	-	3-2	4-2
18	_	_	_	_	_	_	_	_	_	_	_	_	_	_	_	_	_	_	_	_	_	_	0-1	_	_	1-0	4-0	5-1
19	_	_	_	1-0	_	_	_	_	_	_	_	_	_	_	_	_	_	_	_	_	_	_	-	_	_	_	1-0	2-0
20	_	_	_	0-1	_	_	_	_	_	_	_	_	_	_	_	_	_	_	_	_	1-0	_	_	_	_	_	3-1	4-2
21	_	_	_	_	_	_	_	_	_	_	_	_	_	_	_	_	_	_	_	_	_	_	_	_	_	_	_	_
22	_	_	-	-	_	_	_	_	_	-	_	_	1-0	_	-	_	_	_	-	_	-	_	-	_	-	1-0	5-1	7-1
23	-	-	-	-	-	-	-	-	-	-	-	-	-	-	-	-	-	-	-	-	-	-	-	-	-	-	2-0	2-0
24	-	-	-	-	-	-	-	-	-	-	-	-	-	-	-	-	-	-	-	-	-	-	-	-	-	-	-	-
25	0-1	-	-	-	-	-	0-1	-	-	-	-	-	-	-	-	-	-	-	-	-	-	-	-	-	-	-	1-1	1-3
RV	0-1	1-0	-	-	1-0	-	1-0	-	-	-	-	1-0	-	-	-	-	-	0-1	-	-	-	-	-	-	-	-	3-0	7-2
IR	-	-	-	0-1	-	-	-	-	-	-	1-0	-	-	-	-	1-0	-	-	-	-	-	-	-	-	-	-	-	2-1
																											Total	245-49
TOTAL	1-2	1-2	0-2	3-3	4-1	2-1	3-1	3-0	1-2	1-1	1-1	4-0	4-0	1-1	1-0	4-0	3-0	1-2	1-1	1-1	4-0	3-0	1-1	1-1	1-0	-	Total	50-23



David and Dillon Pulliam and the average wingspan of the scholarship players increases to more than 6-10.

Seven players on the roster have a wingspan of 7 feet or more, making this is a potentially devastating shot-blocking team.

Just in terms of pure height, the Wildcats average better than 6-6 in height. According to kenpom.com, UK's average playing height of 78.9 inches is the fourth tallest in the country. Syracuse, San Jose State, and Duke are the only teams taller than the Cats. The Orange lead the country at 79.8.

Three is Better Than Two

Kentucky and UNLV went back and forth all season long last year for the claim of having the longest active streak of consecutive games with a made 3-pointer. Fittingly, both schools reached a historic milestone -- 1,000 straight games -- within a few hours of each other.

UK just beat out the Runnin' Rebels by mere hours, becoming the first school ever to hit a 3-pointer in 1,000 straight games with a trey at Alabama on Feb. 11, 2017. Malik Monk, UK's leader in 3-point field goals last season, got the Wildcats to 1,000 straight games with a 3-pointer from the right wing with 15:26 to go in the first half. UNLV would match it later in the day.

Kentucky passed UNLV for the nation's longest active streak of consecutive games with a made 3-pointer in its final game of 2015-16. UK has now knocked down at least one 3-pointer in 1,027 consecutive games. UNLV has hit one in 1,021 straight, through games on lan. 3.

The Cats' last game without a made 3-pointer came against Seton Hall on Nov. 26, 1988 a "three-point" loss in the Great Alaska Shootout. The streak began on Nov. 28, 1998, in an 89-71 win vs. California.

The Wildcats' record during the 1,027-game streak is 795-232.

Knowing When to Shoot the 3 is Important, Too

Kentucky is currently taking the fewest number of 3-point shots in the John Calipari era but is shooting it at one of the most efficent rates in Calipari's nine seaons.

As of games played on Jan. 3, Kentucky is attempting a 3-point shot on just 24.1 percent of its total field-goal attempts, far and away the lowest of the Calipari era. As a matter of fact, that's ranked 347th out of 351 teams in the country, according to KenPom.com.

On the flipside, when the Wildcats do hoist one from behind the arc, they're doing a good job making them at a 36.6-percent rate. Kentucky's 2-point scoring production of 59.4 percent is the fourth-highest mark in the country, according to KenPom.com.

UK's program record low for percentage of 3-point attempts is 13.7 percent in 1987-88, just the second year of existence for the 3-point shot. Only one other team (1988-89) had a rate less than 20 percent at 16.9 percent.

Kentucky's current rate is the lowest since Kentucky attempted a 3-pointer on 27.2 percent of its attempts during the 1995-96 season. That same team holds the program record for the best 3-point field-goal percent with a 39.7 rate.

Here's a look at UK's percentages of 3-point attempts and 3-point field-goal percentages in the Calipari era:

Year	Pct. of FG Attempts that were 3-pointers	3-Point FG Pct.
2009-10:	.313	.331 (lowest)
2010-11:	.324 (highest)	.397 (highest)
2011-12:	.265	.378
2012-13:	.293	.346
2013-14:	.276	.332
2014-15:	.271	.349
2015-16:	.310	.366
2016-17:	.316	.353
2017-18:	.241 (lowest)	.366

Cats Deliver the Knockout Punch

UK is 223-4 (.982) in the John Calipari era when leading by at least 10 points at any time in the contest.

Two of those four losses (a 21-point lead at Tennessee and a 12-point lead at Auburn) came during the 2015-16 campaign. Two other losses came during the 2012-13 season when UK gave up an 11-point first-half lead and lost 59-55 at Alabama and vs. Kansas in 2016-17 when the Wildcats failed to capitalize on a 12-point first-half lead. The loss to Kansas was the first and only to a nonconference opponent when leading by 10 or more in the Calipari era.

Perhaps most impressive of all is that 71.8 percent of games Calipari has coached in at Kentucky have produced 10-point leads at some point during the game for UK. The Wildcats have led by 10 points or more in a whopping 85.4 percent of Calipari's 261 career wins at Kentucky.

Taking Care of Business

Kentucky's 50-23 record vs. opponents ranked in the Associated Press Top 25 in John Calipari's tenure is impressive, but the Wildcats' ability to beat all-comers can't be overlooked. Under Calipari, UK is 211-32 vs. unranked competition, an .868 winning percentage.

The Wildcats' loss to UCLA was their first since dropping a road game at Tennessee during the 2016-17 season.

Bounce Back

The Wildcats don't lose very often during the John Calipari era, but when they do, they

almost always bounce back.

UK improved to 40-8 under Calipari following a loss after a victory over Louisville that followed a setback vs. UCLA. Kentucky's back-to-back losses to Kansas and Tennessee in 2016-17 were its first since also losing back-to-back games at Kansas and at Tennessee in 2015-16.

The Wildcats have only lost back-to-back games eight times during the Calipari era and they've never lost three in a row with Calipari on the sidelines -- including avoiding a three-game skid despite trailing by 14 to Georgia in the first half on Jan. 31, 2017. The last time UK lost three games in a row was in February 2009 when the Wildcats dropped four straight games to end the regular season.

Hold Them to 55

Defense has always been a recipe for success for the Wildcats under John Calipari. The special ingredient: 55 points. UK is a perfect 63-0 under Calipari when holding the opponent to 55 points or fewer. The Wildcats are 150-5 under Calipari when limiting the opponent to 63 points or less.

Best in the Bluegrass

Kentucky has been dominant against teams in the state under John Calipari. UK is 16-2 against in-state foes with Calipari at the helm.

The mark also includes an 9-2 mark vs. Louisville. Two of the victories over the Cardinals came in postseason play. UK had its four-game winning streak snapped in 2016-17 but has won all five meetings played in Rupp Arena, including a 29-point blowout this season, the third-biggest margin of victory in the history of the series. Louisville's two wins have come by a combined six points.

Here's a list of the meetings between the state's two premier programs since Cal took over at UK:

- Jan. 2, 2010 UK won 71-62 at Rupp Arena
- Dec. 31, 2010 UK won 78-63 at KFC YUM! Center
- Dec. 31, 2011 UK won 69-62 at Rupp Arena
- March 31, 2012 UK won 69-61 at the Superdome (NCAA Final Four in New Orleans)
- Dec. 29, 2012 Louisville won 80-77 at KFC YUM! Center
- Dec. 28, 2013 UK won 73-66 at Rupp Arena
- March 28, 2014 UK won 74-69 at Lucas Oil Stadium (NCAA Sweet 16 in Indianapolis)
- Dec. 27, 2014 UK won 58-50 at KFC YUM! Center
- Dec. 26, 2015 UK won 75-73 at Rupp Arena
- Dec. 21, 2016 Louisville won 73-70 at KFC YUM! Center
- Dec. 29, 2017 UK won 90-61 at Rupp Arena

Recruit and Reload

With everything the Wildcats lost last season to the professional ranks and graduation, UK reloaded with a historic recruiting class.

The Recruiting Services Consensus Index, which tallies major recruiting rankings and plugs them into a formula to calculate a consensus ranking, not only rated UK's 2017 class the best of the season – it measures this group as the best ever.

With 582 points in its recruiting calculations, this 2017 Kentucky group beat out another Wildcat class – the 2013 haul – to claim the title as the best recruiting class ever. That 2013 group had 557 points and consisted of Julius Randle, Andrew Harrison, Aaron Harrison, Dakari Johnson, James Young, Marcus Lee and Derek Willis. The RSCI rankings began in 1998.

The 2017 class consists of Kevin Knox (No. 10), Jarred Vanderbilt (No. 13), PJ Washington (No. 14), Nick Richards (No. 18), Quade Green (No. 23), Shai Gilgeous-Alexander (No. 30), Hamidou Diallo (No. 46) and Jemarl Baker (No. 72).

The RSCI includes individual player rankings from all of the major recruiting services, which this season featured Rivals, Scout, 247Sports and longtime recruiting analyst Van Coleman. The RSCI formula uses each of those services' rankings (only the top 100) players to assign a point value to each recruit. Using the point totals for all the five major services, it then adds the totals for all players in a class for the team's final score.

If all five RSCI sources had counted Diallo with the 2017 class, the Wildcats' score would have been closer to 630, according to the site.

UK has ranked No. 1 in the RSCI in seven of Calipari's nine classes at Kentucky.

Keep a Watchful Eye on the Cats

Stocked full of some of the nation's top talent, a handful of Wildcats are on a number of national preseason watch lists:

- Hamidou Diallo Naismith Trophy, Oscar Robertson Trophy, John R. Wooden Award, Jerry West Award
- Kevin Knox Naismith Trophy, Oscar Robertson Trophy, John R. Wooden Award, Julius Erving Award
- Nick Richards Kareem Abdul-Jabbar Award
- PJ Washington Karl Malone Award

UK Starts Season in Top Five

Despite losing nearly 93 percent of its scoring and almost 77 percent of its rebounding from a season ago, Kentucky began the season in the top five of both major polls. The Wildcats were No. 4 in the USA Today Coaches Poll and No. 5 in the Associated Press Top 25 to start the year.

It's the ninth consecutive season under head coach John Calipari that Kentucky began the season ranked among the top 25 teams in the country in both polls. As a matter of fact, the



Points	Per Poss	ession
Game	Off. PPP	Def. PPP
UTAH VALLEY	1.03	0.89
VERMONT	1.09	1.03
vs. Kansas	0.87	0.93
ETSU	1.07	0.84
TROY	0.99	0.87
FORT WAYNE	1.23	0.96
UIC	1.32	0.90
HARVARD	1.08	0.96
vs. Monmouth	1.19	0.97
VIRGINIA TECH	1.22	1.13
vs. UCLA	1.04	1.15
LOUISVILLE	1.22	0.82
GEORGIA	0.97	0.90
at LSU	1.04	1.00
at Tennessee		
TEXAS A&M		
at Vanderbilt		
at South Carolina		
FLORIDA		
MISSISSIPPI STATE		
at West Virginia		
VANDERBILT		
at Missouri		
TENNESSEE		
at Texas A&M		
at Auburn		
ALABAMA		
at Arkansas		
MISSOURI		
OLE MISS		

Overall

at Florida

Kentucky offensive high - 1.32 vs. UIC
Kentucky offensive low - 0.87 vs. Kansas
Kentucky SEC offensive high - 1.04 at LSU
Kentucky SEC offensive low - 0.97 vs. Georgia
Kentucky postseason high Kentucky postseason low -

Opponent offensive high - 1.15 vs. UCLA
Opponent offensive low - 0.82 vs. Louisville
Opponent SEC offensive high - 1.00 at LSU
Opponent SEC offensive low - 0.90 vs. Georgia
Opponent postseason high Opponent postseason low -

Wildcats have been ranked in the preseason top five in both polls in eight of Calipari's nine seasons, including seven straight.

Two Wildcats Selected to Preseason All-SEC Teams

Two players were selected to the preseason All-SEC squads. Freshman Hamidou Diallo was picked to the first team by the league's media and the second team by the coaches, while classmate Kevin Knox was tabbed to the second team by the media and the first team by the head coaches.

Conference play opens Dec. 30 and the 2018 SEC Tournament is set to begin March 7 at the Scottrade Center in St. Louis.

Wildcats Banged Up

It felt like the Wildcats dealt with a season's worth of injuries before the regular season even began. Three Wildcats -- Jarred Vanderbilt, Jemarl Baker and Tai Wynyard -- all dealt with various ailments before the first regular-season game.

It was announced at the end of September that Vanderbilt would be out until at least January after suffering an injury to his left foot.

After consulting with his family and medical personnel, Vanderbilt decided to delay surgery and re-evaluate his injury. He's currently undergoing individual workouts but no timetable has been set for his return.

Baker underwent left knee surgery on Oct. 27 and is expected to miss three months. He has started to work out recently.

Wynyard missed UK's first exhibition game vs. Thomas More College with a facial injury and dealt with a back and a hamstring issue prior to that. He missed the UCLA game with a back injury but was cleared for the Louisville game.

Sacha Killeya-Jones sat out the Monmouth game with a sprained ankle but has since returned.

A Winning Institution

Both the UK men's and women's basketball teams posted an eighth straight 20-win season in 2016-17. Kentucky is one of just three institutions (Duke and BYU) in the NCAA that have seen both their men's and women's basketball programs tally 20 or more wins in each of the last eight seasons.

International Cats

The Wildcats were well represented in international basketball this summer.

Hamidou Diallo, PJ Washington, Tai Wynyard and John Calipari all were part of the 2017 FIBA World Cup in Cairo. Sacha Killeya-Jones and Brad Calipari also traveled abroad this summer to play basketball.

Diallo and Washington, coached by John Calipari, captured a bronze medal for Team USA, while Wynyard was the star for the New Zealand Junior Tall Blacks.

Washington led Team USA in scoring at 12.9 points per game and added 5.1 rebounds and 2.2 assists. Diallo contributed 10.9 points, 3.9 rebounds, 2.3 assists and 1.1 steals per game. Wynyard led the Junior Tall Blacks in scoring at 14.3 points per game and rebounding with 9.3 boards per outing.

Kevin Knox made the final 16 cuts for Team USA before the roster was trimmed to 12, but he pulled his name from contention after suffering a minor hamstring injury. Shai Gilgeous-Alexander declined an invite to join the Canadian national team for its training camp.

Meanwhile, Killeya-Jones attended Great Britain's national training camp in August to compete for a spot on Great Britain's FIBA EuroBasket 2017 team, while Brad Calipari went on an international basketball trip with Global Sports Academy to Croatia. He averaged 14.3 points, 6.5 assists and 3.3 rebounds in four games.

Calipari Inks Three for 2018 During Fall Signing Period

In what's become somewhat of a fall tradition in college basketball and a celebration of riches in the Big Blue Nation, the Kentucky men's basketball team has begun building one of the strongest recruiting classes in the country, signing three of the nation's top players during the early fall signing period. Highly rated prospects Tyler Herro, Keldon Johnson and Immanuel Quickley have all inked national letters of intent with UK.

All three players are consensus four- or five-star prospects and all are ranked in the top 50 by the major national recruiting services. Although it's still early in the recruiting process with a number of dominoes still to fall, national analysts once again believe UK's class will be one of the top hauls for 2018.

In every season in the John Calipari era, the Wildcats have signed a top-three recruiting class according to the Recruiting Services Consensus Index, which tallies major recruiting rankings and plugs them into a formula to calculate a consensus ranking.

- Tyler Herro At 6-foot-5, Herro has length, and now listed at 195 pounds by 247Sports, he's quickly adding muscle to his frame. The shooting guard out of Whitnall High School in Greenfield, Wisconsin, averaged 23.9 points and shot 39 percent from 3-point range in his junior season in high school. The top-ranked player out of Wisconsin, Herro is considered one of the top shooting guards in the 2018 class. A consensus four-star recruit, Herro is ranked as high as No. 27 in ESPN's rankings, No. 38 by Rivals and No. 40 by 247Sports. Herro was one of 54 players selected for the USA Basketball Junior National Team minicamp in October. He also averaged 14.8 points, 5.9 rebounds and 3.1 assists per game on the Nike circuit this past summer. shooting 36 percent from 3-point range
- Keldon Johnson A 6-6 shooting guard out of Oak Hill Academy in Mouth of Wilson, Virginia, Johnson is a consensus five-star player and one of the best in the class of 2018. A native of South Hill, Virginia, he previously played for Huntington Prep in Huntington, West Virginia, before transferring to Oak Hill for the 2017-18 season. Johnson is ranked as high as the No. 7 overall prospect by ESPN, including third at his position. 247Sports ranks him as the nation's No. 11 overall player, while Rivals has him at No. 18. He led his Boo Williams (Va.) AAU team to the semifinals of the Peach Jam after averaging 20.7 points, 8.5 rebounds and 3.1 assists during the Nike regular season. Johnson took home MVP honors at the NBPA Top 100 Camp in June. Like Herro, Johnson was one of 54 players selected for the USA Basketball Junior National Team minicamp in October
- Immanuel Quickley A 6-4 guard out of the John Carroll School in Bel Air, Maryland, Quickley is a consensus five-star prospect. Considered a consensus top-three player at his position, he's ranked as high as No. 10 by Rivals, No. 12 by ESPN and No. 13 by 247Sports. In his junior season at John Carroll, Quickley averaged 23.7 points and 7.2 assists. He scored 30 or more in five games, 20 or more in 14 games and finished with eight double-doubles. He also averaged 25.7 points, 4.7 rebounds and shot 42.1 percent from 3-point range in the Adidas Summer Championships in July. Quickley was a member of the 2017 USA Men's U19 World Cup Team that competed in Cairo. Playing under Calipari, Quickley averaged 6.7 points and 2.4 assists in 18.3 minutes per game. He was named the Baltimore Sun Metro Player of the Year in 2016

UK Tops Nation with 27 Players on NBA Opening-Day Rosters

Kentucky's unprecedented success with helping players reach the NBA has surpassed a new level of extreme. At the start of the 2017-18 NBA season, a whopping 27 players on NBA opening-day rosters played and finished their college basketball careers at the University of Kentucky, the nation's most prolific NBA player-producing program in the country. UK's 27 players are once again far and away the most of any college basketball program. Duke was second with 20 former players and North Carolina



and Kansas each have 16 on opening-day rosters.

Of the 489 players in the NBA to start the 2017-18 season, more than 5.5 percent played and finished their college basketball careers at UK. Seven NBA teams feature multiple Wildcats.

All told, UK's 27 players are represented on 15 of the league's 30 teams. Of the 27 Wildcats on an opening-day NBA roster, head coach John Calipari has coached 25 of them. With Tyreke Evans (Memphis Grizzlies) and Derrick Rose (Cleveland Cavaliers), who played for Calipari at Memphis, Calipari has coached 27 players on 2017-18 opening-day rosters, the most of any coach.

The Wildcats also have a handful of players on the doorstep of the league in the NBA G-League, including Aaron Harrison, Mychal Mulder, Marquis Teague, Derek Willis and James Young, and several others playing professionally internationally.

Kentucky has experienced unprecedented success at putting players in the NBA under Calipari. In the eight seasons of the Calipari era, 31 players have been selected in the NBA Draft, more than any other school. Included in the recent run are 24 first-round picks, three No. 1 overall selections (Anthony Davis, Karl-Anthony Towns and John Wall), seven top-five picks and 17 lottery selections.

Using figures compiled by basketball-reference.com and spotrac.com, Calipari-coached players only (which includes Rose and Evans but not Jodie Meeks or Rajon Rondo) have amassed nearly \$1.5 billion in career NBA contracts (\$1.455 billion). In the eight seasons Calipari has been the head coach at Kentucky, his players have totaled more than \$1.09 billion in NBA contracts.

In just the 2017-18 season alone, UK players are slated to make more than \$178 million. Calipari-coached players only (which includes Rose and Evans but not Meeks or Rondo) will make more than \$177 million.

UK's growing NBA contingent is already off to a fast start to the 2017-18 season:

- According to Basketball Reference, Davis is the only player since 1983-84 to post 95plus points and 50-plus rebounds in the first three games of a season
- DeMarcus Cousins returned to Sacramento, his former team, for the first time by recording 41 points, 23 rebounds and six assists. It was the first time a player scored at least 40 points, grabbed at least 20 rebounds and dished out at least five assists since Chris Webber did it on Jan. 5, 2001. According to NBA.com/stats, he iwasthe first player with at least 40 points, at least 20 rebounds and at least six assists on 50-percent shooting since Bob McAdoo did it on Jan. 15, 1976
- Malik Monk became the first Charlotte rookie to score 25 or more points in a game since Michael Kidd-Gilchrist in December of 2012 when he netted 25 on Nov. 1
- In November, Devin Booker became the fourth-youngest player in league history to reach 3,000 points behind LeBron James, Kevin Durant and Carmelo Anthony
- Towns recorded his 122th double-double of his career in his 175th career game. According to Timberwolves public relations, in the past 35 years, only Shaquille O'Neal, Tim Duncan and David Robinson have recorded more double-doubles in their first 175 games
- On Nov. 21, Davis recorded his 16th 35-point, 15-rebound game. According to Basketball Reference, the only other player since 1983 who recorded more than 10 before turning 25 was Shaquille O'Neal, who had 27. As of Dec. 6, Davis and Cousins had more combined 35-point, 15-rebound games than the rest of the league combined since 2012-13
- $\bullet \ \ \text{Young, playing in the NBA G-League, recorded back-to-back 40-point games in November } \\$
- With 29 points on Nov. 22, Davis passed Chris Paul to become the Pelicans' second all-time leading scorer. He's behind only David West
- Cousins (Oct. 30), Towns (Nov. 20) and Davis (Nov. 27) have all won NBA Player of the Week
- Cousins became the first player this season to record 500 points and 250 rebounds
- \bullet On Nov. 28, Towns recorded his 27th career game with at least 20 points and 15 rebounds. According to ESPN Stats & Info, only Davis has more since 2015-16
- Booker scored 46 points in a win over The Philadelphia 76ers on Dec. 4 for his 10th 30-point game of the season. Only LeBron James reached 10 30-point games faster than Booker in 2017-18
- Cousins recorded 40 points and 22 rebounds on Dec. 6 vs. Denver. According to NBA. com/stats, he's the first player with multiple 40-point, 20-rebound games in a season since Patrick Ewing had two such games in 1989-90. Add in his four blocks that game and he became the first player to record 40 points, 20 rebounds and four blocks in a game

since Hakeem Olajuwon in March 1989

- With Rondo's triple-double on Dec. 11, Rondo and Cousins marked the first time in Pelicans franchise history teammates posted triple-doubles in the same season
- Enes Kanter became the fifth player and first since Bob Lanier in 1971 to have at least 30 points and 20 rebounds in a game on Christmas Day when he had 31 points and 22 boards vs. the 76ers
- Rondo set a Pelicans franchise record with 25 assists on Dec. 27 in a win over the Nets. He became the first player with 25 assists in an NBA game since Jason Kidd (1996), according to NBA.com/stats. He's one of only seven players to ever dish out 25 or more assists and the only player to do it in 30 minutes or less of action, according to ESPN Stats & Info.

Success Rate

The Wildcats received an NCAA award in the spring of 2017 for placing in the top 10 percent of all men's basketball teams in the country in the NCAA's annual Academic Progress Rate. UK scored a perfect 1.000.

It's the third straight year the men's basketball team received the award and the fourth time since 2009.

The APR provides a real-time look at a team's academic success by the progress of each student-athlete on scholarship. The APR measures academic eligibility, retention and graduation. The scores are a four-year composite, covering the 2012-13 through 2015-16 school years.

Every Division I sports team across the nation calculates its APR each academic year, similar to a report card. Scholarship student-athletes each semester earn one point for remaining eligible and one point for staying in school or graduating.

UK has received a perfect 1,000 mark in each of the last four single-year APR rates. The NCAA cut score to compete in the 2016-17 postseason is a 930 four-year APR. Teams scoring below 930 can face consequences intended to direct additional focus on academics. Those penalties can include practice restrictions and playing-season reductions.

Wall Inducted into UK Athletics Hall of Fame

John Wall was inducted into the UK Athletics Hall of Fame as a member of the 2017 class in September.

Wall was the first national player of the year in program history as winner of the Adolph Rupp Trophy. He was named 2010 USBWA National Freshman of the Year, a Consensus First Team All-American, 2010 SEC Player of the Year by Associated Press and SEC Coaches, SEC Freshman of the Year by the AP, First Team All-SEC and SEC Tournament MVP.

Wall led UK to a No. 1 national ranking, SEC regular-season championship and the SEC Tournament championship. He set the single-season assists record with 241 assists (broken in 2016 by Tyler Ulis) and averaged 16.6 points and 6.5 assists. He was the first No. 1 overall NBA Draft pick in UK history. A four-time NBA All-Star through his first seven seasons, he has averaged double-figure scoring every season. Wall was tabbed to the All-NBA Third Team in 2017. He is the Washington franchise career leader in assists and steals.

2017-18 Lineup Comparison

A breakdown of Kentucky's most used lineups, including a breakdown of each lineup's +/- statistics:

Most Frequent Lineups	Total Minutes	Points For	Points Against	+/-	+/- per 40 min.
Diallo, Richards, Knox, Washington, Green	77:57	165	153	+12	+6.16
Diallo, Richards, Knox, Gilgeous-Alexander, Washington	33:42	75	52	+23	+27.30
Diallo, Knox, Gilgeous-Alexander, Gabriel, Killeya-Jones	31:43	74	40	+34	+42.88
Knox, Gilgeous-Alexander, Gabriel, Green, Killeya-Jones	30:00	44	56	-12	-16.00
Diallo, Richards, Knox, Gilgeous-Alexander, Gabriel	29:24	59	43	+16	+21.77
Knox, Gilgeous-Alexander, Washington, Gabriel, Green	28:45	61	54	+7	+9.74
Diallo, Knox, Gilgeous-Alexander, Washington, Killeya-Jones	27:40	49	41	+8	+11.57
Diallo, Knox, Gilgeous-Alexander, Washington, Gabriel	27:23	54	44	+10	+14.61
Richards, Knox, Gilgeous-Alexander, Washington, Green	23:15	40	43	-3	-5.16
Knox, Gilgeous-Alexander, Washington, Green, Killeya-Jones	21:01	54	34	+20	+38:07



KENTUCKY BY THE NUMBERS

Date	Opponent	Result	Points	Rebounds	Blocks	Steals	Assists
N.10	[-/-] UTAH VALLEY	W, 73-63	Diallo - 18^	Gabriel - 13^	Two with 3	Two with 4^	Two with 4
N.12	[-/-] VERMONT	W, 73-69	Washington - 17^	Washington - 10^	Four with 1^	GAlexander - 2^	Green - 4
N.14	[4/3] Kansas ²	L, 65-61	Knox - 20^	Two with 9^	Washington - 4^	GAlexander - 3^	Diallo - 4
N.17	[-/-] ETSU ³	W, 78-61	Green - 21^	Knox - 10^	Killeya-Jones - 3^	Two with 2	GAlexander - 6^
N.20	[-/-] TROY ³	W, 70-62	Knox - 17^	Diallo - 10^	Gabriel - 2	Three with 1 [^]	Washington - 4^
N.22	[-/-] FORT WAYNE ³	W, 86-67	Richards - 25^	Richards - 15^	Richards - 2^	GAlexander - 4^	Green - 5
N.26	[-/-] UIC⁴	W, 107-73	Knox - 25^	Green - 6	Richards - 3^	GAlexander - 2^	GAlexander - 6^
D.2	[-/-] HARVARD	W, 79-70	Knox - 20	Two with 7^	Richards - 3^	Gabriel - 3^	Green - 5^
D.9	[-/-] Monmouth ⁴	W, 93-76	Diallo - 23^	Richards - 8^	Washington - 4 [^]	Two with 2	GAlexander - 9^
D.16	[RV/RV] VIRGINIA TECH	W, 93-86	Knox - 21^	Gabriel - 9	Richards - 3^	Diallo - 3^	Two with 5
D.23	[-/-] UCLA ⁵	L, 83-75	Diallo - 18	Two with 6	Three with 1	Three with 2	GAlexander - 5
D.29	[RV/RV] LOUISVILLE	W, 90-61	GAlexander - 24^	Three with 7	Two with 2^	GAlexander - 3^	Green - 5^
D.31	[-/-] GEORGIA*	W, 66-61	G Alexander - 21^	Two with 10^	Two with 2^	GAlexander - 3^	GAlexander - 4^
J.3	[-/-] at LSU*	W, 74-71	Two with 18	Knox - 11^	Washington - 2 [^]	Gabriel - 3^	GAlexander - 4^
J.6	[23/22] at Tennessee*						
J.9	[-/-] TEXAS A&M*						
J.13	[-/-] at Vanderbilt*						
J.16	[-/-] at South Carolina*						
J.20	[-/-] FLORIDA*						
J.23	[-/-] MISSISSIPPI STATE*						
J.27	[-/-] at West Virginia ⁶						
J.30	[-/-] VANDERBILT*						
F.3	[-/-] at Missouri*						
F.6	[-/-] TENNESSEE*						
F.10	[-/-] at Texas A&M*						
F.14	[-/-] at Auburn*						
F.17	[-/-] ALABAMA*						
F.20	[-/-] at Arkansas*						
F.24	[-/-] MISSOURI*						
F.28	[-/-] OLE MISS*						
M.3	[-/-] at Florida*						
	es in BOLD CAPS ; Exhibition games in <i>i</i> t	talics; *SEC	Times Led	Times Led	Times Led	Times Led	Times Led
1 - Kent 2 - Char 3 - Adol 4 - CITI	game leader vucky Cares Classic (Rupp Arena) mpions Classic (United Center Chicago ph Rupp Classic (Rupp Arena) Sports Classic (Madison Square Garden Sports Classic (Smoothie King Center 1.2/SEC Challenge (WVU Coliseum Mo	New York) New Orleans)	Knox - 5 Diallo - 3 GAlexander - 3 Washington - 2 Green - 1 Richards - 1	Gabriel - 5 Richards - 5 Knox - 4 Diallo - 2 Washington - 2 Green - 1 Killeya-Jones - 1	Richards - 7 Washington - 6 Gabriel - 5 GAlexander - 2 Diallo - 1 Killeya-Jones - 1	GAlexander - 9 Diallo - 3 Gabriel - 3 Knox - 3 Killeya-Jones - 2 Wynyard - 1	GAlexander - 7 Green - 5 Washington - 2 Diallo - 1 Knox - 1

	Wins vs. Losses											
Result	FG%	Opp. FG%	3-Pt. FG%	Opp 3-Pt. FG%	FT%	RPG	APG	TOPG	BPG	SPG	PPG	Opp PPG
Wins	.494	.402	.387	.282	.690	40.2	15.7	13.9	5.6	6.5	81.8	68.3
Losses	.423	.411	.265	.345	.676	37.5	14.0	16.0	6.5	7.5	68.0	74.0

Comparing the Calipari Era A look at statistics through 14 games throughout the John Calipari era												
Year	FG%	Opp. FG%	3-Pt. FG%	FT%	RPG	Assists	TOs.	Blocks	Steals	Points	PPG	Recor
2017-18	.484	.403	.366	.688	39.9	216	199	80	93	1118	79.9	12-2
2016-17	.488	.401	.354	.694	41.7	269	155	93	104	1316	94.0	12-2
2015-16	.469	.408	.316	.651	39.3	190	182	77	94	1087	77.6	11-3
2014-15	.468	.311	.340	.667	41.4	235	163	114	114	1068	76.3	14-0
2013-14	.479	.383	.300	.663	44.1	178	179	100	57	1136	81.1	11-3
2012-13	.489	.371	.357	.640	39.6	223	181	106	109	1090	77.9	10-4
2011-12	.484	.350	.363	.710	42.1	201	185	129	100	1142	81.6	13-1
2010-11	.474	.385	.413	.704	40.5	194	157	97	80	1130	80.7	12-2
2009-10	.505	.382	.422	.695	42.6	241	214	107	99	1171	83.6	14-0



MISCELLANEOUS STATS

	Team Leaders													
	GAME LEADERS GAMES WITH													
No.	NAME	PTS.	REBS.	BLKS.	Assts.	STLS.	10+ PTS	20+ PTS	10+REBS	3+Assts	3+BLKS	3+STLS	3+3's	DOUBLE-DOUBLE
0	Quade Green	1 (1)	1 (1)	-	5 (5)	-	8 (8)	1 (1)	-	9 (9)	-	-	2 (2)	-
1	Sacha Killeya-Jones	- ` `	1 (1)	1 (4)	- ` ′	2 (2)	- (1)	- ' '	-	1 (1)	2 (2)	-	- ` ′	-
2	Jarred Vanderbilt	-	- '	- ' '	-	- ` ′	- ` ´	-	-	- ` `	- ` ′	-	-	-
3	Hamidou Diallo	3 (3)	2 (2)	1(1)	1(1)	3 (3)	10 (10)	2 (2)	2 (2)	5 (5)	-	1(1)	1(1)	1 (1)
4	Nick Richards	1 (1)	5 (5)	7 (7)	- ` ′	- ` ′	4 (4)	1 (1)	1 (1)	` '	4 (4)	- (-)´	- ` ′	1 (1) -
5	Kevin Knox	5 (5)	4 (4)	- ` ′	1(1)	3 (3)	11 (11)	4 (4)	2 (2)	6 (6)	- ` ′	1 (1)	2 (2)	2 (2)
10	Jonny David	- ` `	- '	-	- ` ′	- ` ′	- ` ′	- ' '	- ` '	- ` `	-	- ` ′	- ` ′	- ` ´
12	Brad Calipari	-	-	- (1)	-	-	-	-	-	-	-	-	-	-
13	Jemarl Baker	-	-	- ' '	-	-	-	-	-	-	-	-	-	-
14	Tai Wynyard	-	-	-	-	1(1)	-	-	-	_	-	-	-	-
22	Shai Gilgeous-Alexander	3 (3)	-	2 (2)	7 (7)	9 (9)	9 (9)	2 (2)	-	12 (12)	-	5 (5)	-	-
25	PJ Washington	2 (2)	2 (2)	6 (6)	2 (2)	-	7 (7)	1 (1)	1 (1)	5 (S) ´	2 (2)	- (- /	-	1 (1)
30	Dillon Pulliam	- ` ′	- '	-	- ' '	-	- ` ′	- ' '	- ' '	-	- ' '	-	-	-
32	Wenyen Gabriel	- (1)	5 (13)	5 (16)	-	3 (5)	2 (9)	- (1)	3 (5)	- (2)	2 (5)	2 (3)	1 (4)	- (1)
		(-/	- ()	- ()		- (-)	\-'	` '	. ,	Total in (Pa		. ,	(' '	` '

Starting Lineups										
Guard	Guard	G/F	Forward	Forward	Games	W-L				
Green	Diallo	Knox	Washington	Richards	12	10-2				
G.Alexander	Diallo	Knox	Washington	Richards	2	2-0				

• .				
Starter	Games Started	Wins	Losses	
Diallo	14	12	2	
Knox	14	12	2	
Richards	14	12	2	
Washington	14	12	2	
Green	12	10	2	
Gilgeous-Alexander	2	2	0	

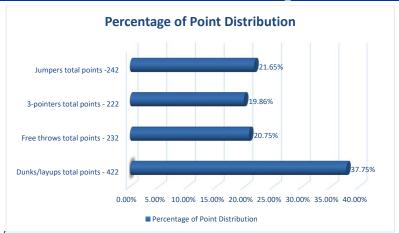
Gilgeous / liexuriaer	_	_		
Streaks		Win	-Loss I	Margins
		Margin	Games Won	Games Lost
Overall	Won 3			
Unranked AP teams anywhere	Won 3	1		
Ranked AP teams anywhere	Lost 2			
Home	Won 15	2		
Home AP ranked teams	Won 1	3	1	
Home AP unranked teams	Won 56	3	-	
Home SEC	Won 29	4	1	1
Home nonconference	Won 7			
Home AP ranked SEC	Won 3	5	1	
Home AP unranked SEC	Won 25			
Home AP ranked nonconference	Lost 1	6		
Home AP unranked nonconference	Won 43			
Road	Won 5	7	1	
Road AP ranked teams	Lost 3		4	
Road AP unranked teams	Won 5	8	1	1
Road SEC	Won 5	9	1	
Road nonconference	Lost 2		-	
Road AP ranked SEC	Lost 1	10	1	
Road AP unranked SEC	Won 5		-	
Road AP ranked nonconference	Lost 2	11		
Road AP unranked nonconference	Lost 4	-		
Neutral	Lost 1	12		
Neutral AP ranked teams	Lost 2			
Neutral AP unranked teams	Lost 1	13		
		14		
Active Consecutive Made Starts		. 14		
Hamidou Diallo	14	15		
Kevin Knox	14			
Nick Richards	14	16		
PJ Washington	14			
Quade Green	4	17	2	
		18		
Active Consecutive Made Free T		10		
Shai Gilgeous-Alexander	4	19	1	
Jonny David	2		•	
Nick Richards	2	- 20		
Tai Wynyard	2	-		
Wenyen Gabriel	1	21		
Active Consequeive Comist	- 2 Daint			
Active Consecutive Games with		22		
Wenyen Gabriel	6			
Shai Gilgeous-Alexander	3	23		
Kevin Knox	2	24		
Hamidou Diallo	1	- 24		
		25+	2	
			_	

Dunk Tracker							
Player	Dunks in 2017-18	Dunks in Career					
Nick Richards	14	14					
PJ Washington	14	14					
Hamidou Diallo	10	10					
Sacha Killeya-Jones	4	8					
Kevin Knox	8	8					
Wenyen Gabriel	2	7					
Shai Gilgeous-Alexander	5	5					
Tai Wynyard	1	1					

		Kent	ucky's
1	KENTUCKY RECORD	ALL	SEC
	Leading at halftime:	8-0	0-0
	Tied at the half:	0-1	0-0
	Trailing at halftime:	4-1	2-0
	Shoot > 50%:	5-0	1-0
	Shoot < 50%:	7-2	1-0
	Shoot higher % than opp.:	9-0	1-0
	Shoot lower % than opp.:	3-2	1-0
ı	Opp. shoot worse than 50%:	11-2	2-0
ı	Opp. shoot 50% or higher:	1-0	0-0
ı	Score less than 60 points:	0-0	0-0
ı	Score 60-69 points:	1-1	1-0
ı	Score 70-79 points:	6-1	1-0
ı	Score 80-89 points:	1-0	0-0
ı	Score 90-99 points:	3-0	0-0
ı	Score 100+ points:	1-0	0-0
	Opp. score less than 60 pts.:	0-0	0-0
	Opp. score 60-69 pts.:	7-1	1-0
1	Opp. score 70-79 pts.:	4-0	1-0
ı	Opp. score 80-89 points:	1-1	0-0
ı	Opp. score 90-99 points:	0-0	0-0
ı	Opp. score 100+ points:	0-0	0-0
ı	Outrebounded opponent:	11-0	2-0
ı	Outrebounded by opponent:	1-1	0-0
ı	Equal number of rebounds:	0-1	0-0
ı	Fewer turnovers than opp.:	5-0	1-0
ı	Same turnovers as opp.:	1-1	0-0
ı	More turnovers than opp.:	6-1	1-0
ı	Make 8 or more 3-pointers:	2-0	0-0
	Make 7 or fewer 3-pointers:	10-2	2-0
	Games decided by 5 or fewer:	3-1	2-0
	Overtime games:	0-0	0-0

Record When		
KENTUCKY RECORD	ALL	SEC
On CBS:	1-1	0-0
On ESPN/ESPN2/ESPNU:	5-1	1-0
On Fox Sports1:	0-0	0-0
On SEC Network/(+):	6-0	1-0
On FSN:	0-0	0-0
vs. SEC at Home:	1-0	1-0
vs. SEC on Road:	1-0	1-0
Games vs. AP ranked opp.:	0-1	0-0
Games following a loss:	2-0	0-0
Games following a win:	9-2	2-0
More points in the paint:	8-1	1-0
Fewer/Same points in the paint:	4-1	1-0
More bench points than opp.:	7-2	2-0
Fewer or same bench pts.:	5-0	0-0
More 2nd-chance points:	7-0	0-0
Fewer or same 2nd chance pts.:	5-2	2-0
More or same points off TOs:	10-0	2-0
Fewer points off TOs:	2-1	0-0
On Monday:	1-0	0-0
On Tuesday:	0-1	0-0
On Wednesday	2-0	1-0
On Thursday:	0-0	0-0
On Friday:	3-0	0-0
On Saturday:	3-1	0-0
On Sunday:	3-0	1-0
In November	6-1	0-0
In December	5-1	1-0
In January	1-0	1-0
In February	0-0	0-0
In March	0-0	0-0
In April	0-0	0-0

How the Cats are Scoring



Fast Fac	ts .
Points Per Possession	1.097
Def. Points Per Possession	0.954
Points Off Turnovers	19.1
Second-Chance Points	12.2
Points in the Paint	37.3
Fast Break Points	11.7
Bench Points	22.6
Avg. Time of Possession	16.0
Turnover Percent	19.6

How UK S	cored Its	First P	oint	5
Player	Dunk/Layup	Jumper	3PT	FT
Hamidou Diallo	6	1		
Quade Green	1			
Kevin Knox		2		
Nick Richards	3			
PJ Washingon				1



THE LAST TIME ...

INDIVIDUALS

SCORING

Scored 25 points: Kevin Knox (25) vs. UIC, 11/26/17 Scored 30 points: De'Aaron Fox (39) vs. UCLA, 3/24/17 Scored 35 Points: De'Aaron Fox (39) vs. UCLA, 3/24/17 Scored 40 points: Malik Monk (47) vs. North Carolina, 12/17/16

Scored 45 points: Malik Monk (47) vs. North Carolina, 12/17/16

Scored 50 points: Jodie Meeks (54) at Tennessee, 1/13/09 Two players had 20 points: Kevin Knox (21), Hamidou Diallo (20), vs. Virginia Tech, 12/16/17

Three players had 20 points: DeMarcus Cousins (27)/John Wall (21)/Patrick Patterson (20) vs. Sam Houston State, 11/19/09

Two players had 30 points: Patrick Patterson (33) and Jodie Meeks (32) vs. Tennessee State, 12/22/08

Scored 20 points in two straight games: Shai Gilgeous-Alexander (2) 12/29/17 - 12/31/17

Scored 20 points in three straight games: Malik Monk (4) 11/23/16 - 12/3/16

Scored 20 points in four straight games: Malik Monk (4) 11/23/16 - 12/3/16

Scored 20 points in five straight games: Jamal Murray (12) 2/2/16 - 3/12/16

Scored 20 points in six straight games: Jamal Jamal Murray (12) 2/2/16 - 3/12/16

Scored 20 points in seven straight games: Jamal Murray (12) 2/2/16 - 3/12/16

Scored 20 points in eight straight games: Jamal Murray (12) 2/2/16 - 3/12/16

Scored 20 points in nine straight games: Jamal Murray (12)

2/2/16 - 3/12/16
Scored 20 points in 10 straight games: Jamal Jamal Murray

(12) 2/2/16 - 3/12/16 Scored 20 points in 11 straight games: Jamal Jamal Murray (12) 2/2/16 - 3/12/16

Scored 20 points in 12 straight games: Jamal Murray (12) 2/2/16 - 3/12/16

Scored 20 points in 15 straight games: Dan Issel (18) 12/1/69

Scored 25 points in three straight games: Tayshaun Prince (3) 3/11/01-3/17/01

Scored 30 points in two straight games: Jodie Meeks vs.
Appalachian State (46) 12/20/08; vs. Tennessee State (32)

Scored 30 points in three straight games: Dan Issel (6) 2/14/70 - 3/2/70

Scored in double figures in 10 straight games: De'Aaron Fox (12) 2/14/17-3/26/17

Scored in double figures in 15 straight games: Malik Monk (30) 11/11/16-2/28/17

Scored in double figures in 20 straight games: Malik Monk (30) 11/11/16-2/28/17

Scored in double figures in 25 straight games: Malik Monk (30) 11/11/16-2/28/17

Scored in double figures in 30 straight games: Malik Monk (30) 11/11/16-2/28/17

Scored in double figures in 33 straight games: Jamal Murray (34) 11/17/15 - 3/19/16

Scored in double figures in 34 straight games: Jamal Murray (34) 11/17/15 - 3/19/16

Scored in double figures in 35 straight games: Kenny Walker (36) 11/14/85 - 3/22/86

Five players scored in double figures: Kevin Knox (25), Hamidou Dlallo (19), PJ Washington (17), Shai Gilgeous-Alexander (14), Nick Richards (11) vs. UIC, 11/26/17

Six players scored in double figures: Revin Knox (25), Hamidou Dlallo (19), PJ Washington (17), Shai Gilgeous-Alexander (14), Nick Richards (11) vs. UIC, 11/26/17

Seven players scored in double figures: Randolph Morris (17), Kelenna Azubuike (15), Patrick Sparks (14), Chuck Hayes (12), Rajon Rondo (11), Ravi Moss (10) and Ramel Bradley (10) vs. Mississippi State 2/19/05,

Four players with 15 or more points: Malik Monk (26), De'Aaron Fox (16), Bam Adebayo (15), Wenyen Gabriel (15) vs. UT Martin, 11/25/16

DOUBLE-DOUBLES

Double-double: Kevin Knox (16 points, 11 rebounds) at LSU, 1/3/18

Triple-double: Isaiah Briscoe (19 points, 11 rebounds, 10 assists) at Ole Miss, 12/29/16

20-10 (rebs) game: Nick Richards (25 points, 15 rebounds) vs. Fort Wayne, 11/22/17

20-10 (assts) game: De'Aaron Fox (24 points, 10 assists) vs. North Carolina, 12/17/16

20-15 game: Nick Richards (25 points, 15 rebounds) vs. Fort Wayne, 11/22/17

30-10 game: Tayshaun Prince (33 points, 11 rebounds) vs. Tennessee State, 12/22/98

Back-to-back 20-10 games: Julius Randle (3) 11/8/13 - 11/10/13
Three straight 20-10 games: Julius Randle (3) 11/8/13 -

11/12/13

Double-double in points and rebs.: Kevin Knox (16 points, 11

rebounds) at LSU, 1/3/18

Double-double in points and assists: Isaiah Briscoe (19 points, 10 assists) at Ole Miss, 12/29/16

Double-double in points and blocks: Never Double-double in points and steals: Never

Double-double in two consecutive games: Bam Adebayo (15 pts, 18 rebs) vs. NKU, (3/17/17), (13 pts, 10 rebs) vs. Wichita State, 3/19/17)

Double-double in three consecutive games: - Julius Randle (19p, 15r) vs. Kansas State, 3/21/14; (13 p, 10 r), vs. Wichita State, 3/23/14; (15 p, 12 r), vs. Louisville, 3/28/14; (16 p, 11 r), vs. Michigan, 3/30/14

Double-double in four consecutive games: Julius Randle (19p, 15r) vs. Kansas State, 3/21/14; (13 p, 10 r), vs. Wichita State, 3/23/14; (15 p, 12 r), vs. Louisville, 3/28/14; (16 p, 11 r), vs. Michigan, 3/30/14

Double-double in five consecutive games: Julius Randle (14p, 10r) at Arkansas, (2/27/14); (10p, 15r) at South Carolina (3/1/14); (12 p, 11 r) vs. Alabama, (3/4/14); (16 p, 10 r) at Florida, (3/8/14); (17 p, 16 r) vs. LSU, (3/14/14); (12 p, 11 r) vs. Georgia, (3/15/14)

Double-double in six consecutive games: Julius Randle (14p, 10r) at Arkansas, (2/27/14); (10p, 15r) at South Carolina (3/1/14); (12 p, 11 r) vs. Alabama, (3/4/14); (16 p, 10 r) at Florida, (3/8/14); (17 p, 16 r) vs. LSU, (3/14/14); (12 p, 11 r) vs. Georgia, (3/15/14)

Double-double in seven consecutive games: Julius Randle (7) 11/18/13-11/27/13

Double-double in 10 consecutive games: Jim Andrews, 1972-73 season

Two players record double-doubles: De'Aaron Fox (16 points, 11 assists), Wenyen Gabriel (10 points, 10 rebounds) vs. Cleveland State, 11/23/16

Three players record double-doubles: DeMarcus Cousins (19 pts, 14 rebs)/Patrick Patterson (19 pts, 10 rebs)/John Wall (18 pts, 10 rebs) at Mississippi State, 2/16/10

Four players record double-doubles: Jack Givens (30 pts, 13 rebs)/Kyle Macy (16 pts, 10 assts)/Mike Phillips (22 pts, 18 rebs)/Rick Robey (23 pts, 13 rebs) vs. Southern Methodist, 11/26/77

Five players record double-doubles: Never

FIELD GOALS

Made 12 FG in a game: De'Aaron Fox (13) vs. UCLA, 3/24/17 Made 15 FG in a game: Malik Monk (18) vs. North Carolina, 12/17/16

Made 16 FG in a game: Malik Monk (18) vs. North Carolina, 12/17/16

Made 17 FG in a game: Malik Monk (18) vs. North Carolina, 12/17/16

Made 18 FG in a game: Malik Monk (18) vs. North Carolina, 12/17/16

Made 19 FG in a game: Dan Issel (19) vs. Alabama, 2/23/70

Made 20 FG in a game: Dan Issel (23) vs. Ole Miss, 2/7/70 Made 21 FG in a game: Dan Issel (23) vs. Ole Miss, 2/7/70 Made 22 FG in a game: Dan Issel (23) vs. Ole Miss, 2/7/70

Made 23 FG in a game: Dan Issel (23) vs. Ole Miss, 2/7/70 Attempted 17 FG in a game: Hamidou Diallo (18) vs. UCLA, 12/23/17

Attempted 18 FG in a game: Hamidou Diallo (18) vs. UCLA, 12/23/17

Attempted 19 FG in a game: De'Aaron Fox (20) vs. UCLA, 3/24/17

Attempted 20 FG in a game: De'Aaron Fox (20) vs. UCLA, 3/24/17

Attempted 25 FG in a game: Malik Monk (28) vs. North Carolina, 12/17/16

3-POINTERS

Made 5 3-pointers in a game: Malik Monk (5) vs. Florida, 2/25/17

Made 6 3-pointers in a game: Malik Monk (7) vs. Georgia, 1/31/17

Made 7 3-pointers in a game: Malik Monk (7) vs. Georgia, 1/31/17

Made 8 3-pointers in a game: Malik Monk (8) vs. North Carolina, 12/17/16

Made 9 3-pointers in a game: Jodie Meeks (10) at Tennessee, 1/13/09

Made 10 3-pointers in a game: Jodie Meeks (10) at Tennessee, 1/13/09

Made 11 3-pointers in a game: Never

Attempted 10 3-pointers in a game: Malik Monk (11) vs. Georgia, 1/31/17

Attempted 15 3-pointers in a game: Jodie Meeks (15) at Tennessee, 1/13/09
Attempted 16 3-pointers in a game: Derrick Miller (16) vs.

LSU 2/15/90

Attempted 17 3-pointers in a game: Derrick Miller (19) vs. Kansas 12/6/89

Attempted 18 3-pointers in a game: Derrick Miller (19) vs. Kansas 12/6/89

Attempted 19 3-pointers in a game: Derrick Miller (19) vs. Kansas 12/6/89

Made a 3-pointer in 10 straight games: Malik Monk (12), 1/21/17-2/28/17

Made a 3-pointer in 15 straight games: Jamal Murray (36), 11/13/15 - 3/19/16, Derek Willis (17), 1/12/16 - 3/17/16

Made a 3-pointer in 20 straight games: Jamal Murray (36), 11/13/15 - 3/19/16

Made a 3-pointer in 30 straight games: Jamal Murray (36), 11/13/15 - 3/19/16

Made two 3-pointers in 10 straight games: Jamal Murray (17), 1/23/16 - 3/17/16

Made three 3-pointers in 10 straight games: Gerald Fitch (20) 1/14/03 - 3/23/03

Made three 3-pointers in 15 straight games: Gerald Fitch (20) 1/14/03 - 3/23/03

Made three 3-pointers in 20 straight games: Gerald Fitch (20) 1/14/03 - 3/23/03

Made three 3-pointers in 25 straight games: Keith Bogans (29) 3/14/02 - 2/26/03

FREE THROWS

Made 8 FT in a game: Shai Gilgeous-Alexander (12) vs. Georgia, 12/31/17

Made 9 FT in a game: Shai Gilgeous-Alexander (12) vs. Georgia, 12/31/17

Made 10 FT in a game: Shai Gilgeous-Alexander (12) vs. Georgia, 12/31/17

Made 11 FT in a game: Shai Gilgeous-Alexander (12) vs. Geor-

gia, 12/31/17

Made 12 FT in a game: Shai Gilgeous-Alexander (12) vs. Geor-

gia, 12/31/17 **Made 13 FT in a game:** De'Aaron Fox (13) vs. UCLA, 3/24/17

Made 14 FT in a game: Tyler Ulis (14) at Arkansas, 1/21/16 Made 15 FT in a game: Rodrick Rhodes (16) vs. Ole Miss 1/18/95

Made 16 FT in a game: Rodrick Rhodes (16) vs. Ole Miss 1/18/95

Made 17 FT in a game: Dwight Anderson (18) vs. Mississippi State 2/12/79

Made 18 FT in a game: Dwight Anderson (18) vs. Mississippi State 2/12/79

Attempted 10 FT in a game: Shai Gilgeous-Alexander (13) vs. Georgia, 12/31/17

Attempted 15 FT in a game: De'Aaron Fox (15), vs. UCLA, 3/24/17

Attempted 20 FT in a game: Heshimu Evans (20) vs. Ole Miss 3/5/99

REBOUNDS

15 Rebs: Nick Richards (15) vs. Fort Wayne, 11/22/17

16 Rebs: Bam Adebayo (18) vs. Northern Kentucky, 3/17/17

17 Rebs: Bam Adebayo (18) vs. Northern Kentucky, 3/17/17

18 Rebs: Bam Adebayo (18) vs. Northern Kentucky, 3/17/17

19 Rebs: Michael Kidd-Gilchrist (19) vs. Louisville, 12/31/11

20 Rebs: Jared Prickett (20) vs. Arkansas 2/9/94

25 Rebs: Mike Phillips (28) vs. Tennessee 1/10/76

30 Rebs: Cotton Nash (30) vs. Ole Miss 2/8/64 **34 Rebs:** Bob Burrow (34) vs. Temple 12/10/55

10+ Rebs in three consecutive games: Julius Randle (4) 3/21/14 - 3/30/14

10+ Rebs in four consecutive games: Julius Randle (4) 3/21/14 - 3/30/14

10+ Rebs in five consecutive games: Julius Randle (10) 2/12/14 - 3/15/14

10+ Rebs in six consecutive games: Julius Randle (10) 2/12/14 - 3/15/14



THE LAST TIME ...

10+ Rebs in seven consecutive games: Julius Randle (10) 2/12/14 - 3/15/14

10+ rebs in eight consecutive games: Julius Randle (10) 2/12/14 - 3/15/14

10+ rebs in nine consecutive games: Julius Randle (10) 2/12/14 - 3/15/14

10+ rebs in 10 consecutive games: Julius Randle (10) 2/12/14 - 3/15/14

Two players had 10 rebounds: Hamidou Diallo (10) and Wenyen Gabriel (10) vs. Georgia, 12/31/17

Three players had 10 rebounds: Michael Kidd-Gilchrist (19), Terrence Jones (11), Anthony Davis (10) vs. Louisville, 12/31/11

ASSISTS

6 assists: Shai Gilgeous-Alexander (9) vs. Monmouth, 12/9/17 7 assists: Shai Gilgeous-Alexander (9) vs. Monmouth, 12/9/17 8 assists: Shai Gilgeous-Alexander (9) vs. Monmouth, 12/9/17 9 assists: Shai Gilgeous-Alexander (9) vs. Monmouth, 12/9/17

10 assists: Isaiah Briscoe (11) at Ole Miss, 12/29/16 11 assists: Isaiah Briscoe (11) at Ole Miss, 12/29/16

12 assists: De'Aaron Fox (12) vs. Stephen F. Austin, 11/11/16

13 assists: Tyler Ulis (14) vs. LSU, 3/5/16 14 assists: Tyler Ulis (14) vs. LSU, 3/5/16

11/25/16 - 12/3/16

15 assists: John Wall (16) vs. Hartford, 12/29/09

16 assists: John Wall (16) vs. Hartford, 12/29/09

5+ assists in four consecutive games: De'Aaron Fox (6) 11/15/16 - 12/3/16 8+ assists in two consecutive games: De'Aaron Fox (2)

BLOCKS

4 blocks: PJ Washington (4) vs. Monmouth, 12/9/17 5 blocks: Skal Labissiere (6) vs. Stony Brook, 3/17/16 6 blocks: Skal Labissiere (6) vs. Stony Brook, 3/17/16 7 blocks: Karl-Anthony Towns (7) vs. Vanderbilt, 1/20/15 8 blocks: Willie Cauley-Stein (9) vs. Boise State, 12/10/13 9 blocks: Willie Cauley-Stein (9) vs. Boise State, 12/10/13 10 blocks: Nerlens Noel (12) at Ole Miss, 1/29/13

10 blocks: Nerlens Noel (12) at Ole Miss, 1/29/13 **11 blocks:** Nerlens Noel (12) at Ole Miss, 1/29/13 **12 blocks:** Nerlens Noel (12) at Ole Miss, 1/29/13

STEALS

4 steals: Shai Gilgeous-Alexander vs. Fort Wayne, 11/22/17 5 steals: Malik Monk (5) vs. UCLA, 12/3/16 6 steals: Tyler Ulis (6) vs. Ole Miss, 1/2/16

7 steals: Rajon Rondo (8) vs. Mississippi State, 2/19/05 8 steals: Rajon Rondo (8) vs. Mississippi State, 2/19/05

MINUTES

Played every minute: Isaiah Briscoe (45) vs. Georgia, 1/31/17 Played 40+ minutes: Malik Monk (44), Isaiah Briscoe (45) vs. Georgia, 1/31/17

Played more than 50 minutes: Patrick Patterson (50) vs. Vanderbilt, 1/12/08

FOULS

Fouled out: PJ Washington vs. Georgia, 12/31/17
Two players fouled out: Isaiah Briscoe and Alex Poythress at
Florida, 3/1/16

Three players fouled out: Skal Labissiere, Marcus Lee, Alex Poythress, Derek Willis at Kansas, 1/30/16

Four players fouled out: Skal Labissiere, Marcus Lee, Alex Poythress, Derek Willis at Kansas, 1/30/16

Technical foul: Sacha Killeya-Jones vs. Louisville, 12/29/17

TEAM

STARTS

Started four freshmen: Kevin Knox, Quade Green, Hamidou Diallo, Nick Richards, PJ Washington at LSU, 1/3/18 Started five freshmen: Kevin Knox, Quade Green, Hamidou Diallo, Nick Richards, PJ Washington at LSU, 1/3/18

SCORING

Scored 90 or more points: 90 vs. Louisville, 12/29/17 (W, 90-61)

Scored 90 or more points (SEC game): 92 vs. LSU, 2/7/17 (W, 92-85)

Scored 100 or more points: 107 vs. UIC, 11/26/17 (W, 107-73) Scored 100 or more points (SEC game): 100 vs. Texas A&M, 1/3/17 (W, 100-58)

Scored 110 or more points: 115 vs. Arizona State, 11/28/16 (W, 115-69)

Scored 110 or more points (SEC game): 110 vs. Auburn,

2/21/15 (W, 110-75)

Scored 120 or more points: 120 vs. Vanderbilt, 2/7/96 (W, 120-81)

Scored 120 or more points (SEC game): 120 vs. Vanderbilt, 2/7/96 (W, 120-81)

Scored 130 or more points: 143 vs. Georgia, 2/27/56 (W, 143-66)

Scored 140 or more points: 143 vs. Georgia, 2/27/56 (W, 143-66)

Scored 150 or more points: Never

Scored less than 50 points: 48 vs. Vanderbilt, 3/15/13 (L, 64-48)

Scored 100 points in two consecutive games: vs. Cleveland State (11/23/16), vs. UT Martin (11/25/16), vs. Arizona State (11/28/16)

Scored 100 Points in three consecutive games: vs. Cleveland State (11/23/16), vs. UT Martin (11/25/16), vs. Arizona State (11/28/16)

Scored 100 points in consecutive SEC games: 2/27/56-3/3/56

OPPONENT SCORING

Allowed 90 or more points: 100 vs. North Carolina, 12/17/16 (W, 103-100)

Allowed 90 or more points (SEC game): 90 by Georgia, 3/4/09 (L, 90-85)

Allowed 100 or more points: 100 vs. North Carolina, 12/17/16 (W, 103-100)

Allowed 100 or more points (SEC game): 101 by Arkansas, 2/10/93 (L, 101-94)

Allowed less than 50 points: 48 vs. Michigan State, 11/15/16 (W. 69-48)

Allowed less than 50 points (SEC game): 48 vs. Georgia, 2/9/16 (W, 82-48)

SHOOTING PERCENTAGES

Shot 70% from the field: .722 vs. Mississippi St., 2/15/86 Shot 65% from the field: .667 vs. UIC, 11/26/17 Shot 30% or less from the field: .281 at Texas A&M (1/10/15) Allowed 50% shooting: .582 vs. Virginia Tech, 12/16/17 Allowed 60% shooting: .640 by Florida, 3/4/07

Allowed 20% or less shooting: .197 by Montana State, 11/23/14 (12-61)
Allowed 30% or less shooting: .263 by Stony Brook, 3/17/16

Held opponent to zero 3-pointers: at Auburn, 1/19/13 (0-15)

FREE THROWS

Shot 90% or better from FT line: 90.0 (9-10) vs. Wisconsin (4/4/15)

Shot 100% from FT Line: 11-11 vs. Florida, 2/7/12 Shot 50% or less from FT line: .200 (3-15) vs. ETSU, 11/11/17 Attempted 40 FT: vs. Arkansas (40), 1/7/17

 $\begin{array}{l} \textbf{Attempted five or less FT:} \ vs. \ South \ Carolina \ (4) \ 1/21/06 \\ \textbf{Made 30 FT:} \ 30 \ vs. \ Auburn, \ 3/14/15 \ (30-35) \\ \end{array}$

3-POINTERS

Hit 10 3-pointers: 11 vs. Virginia Tech, 12/16/17 (11-22) Hit 11 3-pointers: 11 vs. Virginia Tech, 12/16/17 (11-22) Hit 12 3-pointers: 13 vs. Texas A&M, 1/3/17 (13-25) Hit 13 3-pointers: 13 vs. Texas A&M, 1/3/17 (13-25) Hit 14 3-pointers: 15 vs. Georgia, 3/1/12 (15-27)

Hit 15 3-pointers: 15 vs. Georgia, 3/1/12 (15-27) Hit 16 3-pointers: 16 vs. UNC-Asheville, 12/23/96 (16-33)

Hit 17 3-pointers: 20 vs. LSU, 3/4/95 (20-35) Hit 18 3-pointers: 20 vs. LSU, 3/4/95 (20-35)

Hit 19 3-pointers: 20 vs. LSU, 3/4/95 (20-35) Hit 20 3-pointers: 20 vs. LSU, 3/4/95 (20-35)

Hit 21 3-pointers: 21 vs. North Carolina, 12/27/89 (21-48) Hit 22 3-pointers: Never

SCORING MARGINS

Won game by 50 points or more: 58 vs. Montana State (W, 86-28) 11/23/14

Won game by 60 points or more: 62 vs. Vanderbilt (W, 106-44) 3/5/03

Won game by 70 points or more: 74 vs. Tennessee-Martin (W, 124-50) 11/26/94

Lost game by 30 points or more: 30 at Tennessee (L, 88-58) 2/16/13

Lost game by 40 points or more: 41 at Vanderbilt (L, 93-52) 2/12/08

Lost game by 50 points or more: 55 at Kansas (L, 150-95) 12/9/89

Lost game by 60 points or more: 70 vs. Central (L, 87-17) 1/28/1910

Lost game by 70 points or more: 70 vs. Central (L, 87-17)

1/28/191

Game decided by one point: vs. Wisconsin, 4/5/14 (W, 74-73)
Game decided by two points: vs. North Carolina, 3/26/17 (L, 75-73)

Game decided by three points: at LSU, 1/3/18 (W, 74-71)
Two consecutive games decided by one point: vs. North Carolina (W, 73-72) 12/3/11 and at Indiana (L, 73-72) 12/10/11
Three consecutive games decided by one point: Never

Two consecutive games decided by two points: at Ole Miss (L, 71-69) 2/1/11 and Florida (L, 70-68) 2/5/11

Came back from 10-point deficit for win: W, 78-61 vs. ETSU (11/17/17); Trailed by 10 at 18-8 (12:18 in 1st)

Came back from 11-point deficit for win: W, 73-62 vs. Utah Valley (11/10/17); Trailed by 12 at 37-25 (19:26 in 2nd)

Came back from 12-point deficit for win: W, 73-62 vs. Utah Valley (11/10/17); Trailed by 12 at 37-25 (19:26 in 2nd) Came back from 13-point deficit for win: W, 71-63 at Texas

A&M (3/4/17); Trailed by 15 at 19-4 (12:09 in 1st)

Came back from 14-point deficit for win: W, 71-63 at Texas

A&M (3/4/17); Trailed by 15 at 19-4 (12:09 in 1st)

Came back from 15-point deficit for win: W, 71-63 at Texas

A&M (3/4/17); Trailed by 15 at 19-4 (12:09 in 1st)

Came back from 16-point deficit for win: W, 73-67 vs. Vanderbilt (2/28/17); Trailed by 19 at 25-6 (8:03 in 1st)

Came back from 17-point deficit for win: W, 73-67 vs. Vanderbilt (2/28/17); Trailed by 19 at 25-6 (8:03 in 1st)

Came back from 18-point deficit for win: W, 73-67 vs. Vanderbilt (2/28/17); Trailed by 19 at 25-6 (8:03 in 1st)
Came back from 19-point deficit for win: W, 73-67 vs. Van-

derbilt (2/28/17); Trailed by 19 at 25-6 (8:03 in 1st)

Came back from 20-point deficit for win: W, 82-79 at Vander-bilt (2/27/97): Trailed by 22 at 40-18 (2-51 in 1st)

bilt (2/22/97); Trailed by 22 at 40-18 (3:51 in 1st)

Came back from 30-point deficit for win: W, 99-95 at LSU (2/15/94); Trailed by 31 at 68-37 (15:34 in 2nd)

Came back from 31-point deficit for win: W, 99-95 at LSU (2/15/94); Trailed by 31 at 68-37 (15:34 in 2nd)

REBOUNDS

Pulled down 50 rebounds: 53 (15-38) vs. Troy, 11/20/17 Pulled down 55 rebounds: 59 (20-39) vs. Arizona State, 11/28/16

Pulled down 60 rebounds: 62 (19-43) vs. Morehead State, 12/16/96

OVERTIME GAMES

Played an overtime game: vs. Georgia, 1/31/17 (W, 90-81 OT) Won an overtime game: vs. Georgia, 1/31/17 (W, 90-81 OT) Played an SEC overtime game: vs. Georgia, 1/31/17 (W, 90-81 OT)

Won an SEC overtime game: vs. Georgia, 1/31/17 (W, 90-81 OT)

Lost an overtime game: at Texas A&M, 2/20/16 (L, 79-77 OT)
Lost an SEC overtime game: at Texas A&M, 2/20/16 (L, 79-77 OT)

Played an overtime game in SEC Tournament: vs. Texas A&M, 3/13/16 (W, 82-77 OT)

Won an overtime game in SEC Tournament: vs. Texas A&M, 3/13/16 (W, 82-77 OT)

Played two overtimes: at Texas A&M, 1/10/15 (W, 70-64 2ot)
Played three overtimes: vs. Temple 12/7/57 (W, 85-83)
Played four overtimes: Never played four overtime game
Played consecutive games that went to overtime: 1/6/15 vs.

Ole Miss (W, 89-86) and 1/10/15 at Texas A&M (70-64)

RUPP ARENA

Yea	r-by-Yea	r Records
Season	W-L	Percetange
2017-18	10-0	1.000
2016-17	15-2	.882
2015-16	17-0	1.000
2014-15	19-0	1.000
2013-14	16-2	.889
2012-13	16-2	.889
2011-12	18-0	1.000
2010-11	15-0	1.000
2009-10	18-0	1.000 .667
2008-09 2007-08	12-6 14-4	.778
2007-08	14-4	.776 .875
2005-07	10-5	.667
2003-00	14-1	.933
2003-04	11-2	.846
2002-03	12-1	.923
2001-02	12-3	.800
2000-01	11-1	.917
1999-2000	14-0	1.000
1998-99	12-1	.923
1997-98	9-3	.750
1996-97	12-1	.923
1995-96	13-0	1.000
1994-95	12-1	.923
1993-94	13-1	.929
1992-93	16-0	1.000
1991-92	15-2	.882
1990-91	13-0	1.000
1989-90	13-2 8-6	.867 .571
1988-89 1987-88	8-6 14-2	.571 .875
1986-87	13-2	.867
1985-86	18-0	1.000
1984-85	11-3	.786
1983-84	16-0	1.000
1982-83	14-1	.933
1981-82	15-1	.938
1980-81	15-0	1.000
1979-80	12-3	.800
1978-79	11-4	.733
1977-78	16-0	1.000
1976-77	12-2	.857
Total	571-66	.896

Top 10 All-Time Attendances

No.	Att.	Орр.	Date	Result
1.	24,479	Louisville	1/20/10	W, 71-62
2.	24,468	N. Carolina	12/5/09	W, 68-66
3.	24,465	Florida	2/10/07	L, 64-61
4.	24,459	Florida	2/4/03	W, 70-55
5.	24,432	Louisville	12/17/05	W, 73-61
6.	24,431	Florida	2/25/17	W, 76-66
7.	24,428	Florida	3/7/15	W, 67-50
8.	24,425	Florida	2/15/14	L, 69-59
9.	24,418	Kansas	1/28/17	L, 79-73
10.	24,416	Arkansas	2/28/15	W, 84-67

Top 10 Attendances of 17-18

N	lo.	Att.	Орр.	Date	Result
1		24,228	Louisville	12/29/17	W, 90-61
2		22,922	Harvard	12/2/17	W, 79-70
3		22,862	Georgia	12/31/17	W, 66-61
4		22,690	Virginia Tech	12/16/17	W, 93-86
5		20,645	Fort Wayne	11/22/17	W, 86-67
6		20,378	Centre*	11/3/17	W, 106-63
7		20,212	UIC	11/26/17	W, 107-73
8		20,174	Vermont	11/12/17	W, 73-69
9		20,168	ETSU	11/17/17	W, 78-61
1	0.	19,807	Utah Valley	11/10/17	W, 73-63

Cats Rock at Rupp

UK has won 227 of its last 256 home games, including a 54-game winning streak in the venerable arena to begin the John Calipari era. All-time, the Wildcats are 571-66 (.896) in Rupp Arena.

Among the most notable marks of dominance in the nation's toughest venue to play include:

- The Wildcats are 303-40 (.883) in regular-season SEC games in the
- Kentucky set a new program home record of 19 wins in 2014-15
- The Wildcats have gone undefeated at home in five of John Calipari's eight seasons
- Overall, UK has posted a perfect mark in 13 of Rupp Arena's 40 sea-

Cal Owns Longest Win Streaks in Rupp

With UK's 2011-12 season-opening victory over Marist, UK head coach John Calipari recorded his 34th consecutive win in Rupp Arena as UK's head coach. It broke former UK head coach Rick Pitino's longest streak of 33 games in the venue.

The winning streak reached as long as 54 games. Calipari didn't suffer his first loss in Rupp Arena until losing to Baylor in his fourth season. The 54-game run, however, was his longest career winning streak. He also had the second-longest streak in the arena as the Cats won 42 straight from March 4, 2014 to Nov. 25, 2016.

Pack the House

Kentucky has led the nation in average home attendance in 19 of the last 22 seasons entering this year, including a Rupp Arena record of 24,110 in John Calipari's first season (2009-10) as head coach.

- Kentucky averaged 23,461 fans during the 2016-17 season
- UK has averaged 23,000 or more fans in seven of Calipari's eight
- The Wildcats currently lead the nation in average attendance in 2017-18

The Top-Ranked Team at Home

Kentucky has lost just three times at home as the Associated Press topranked team in the history of the program and just twice in Rupp Arena. Prior to the loss to UCLA by three on Dec. 3, 2016, the other two losses came by just one point.

The Wildcats are 53-2 all-time as the AP No. 1 team in Rupp Arena since its opening in 1976. The first loss was to Auburn, 53-52, on Jan. 9, 1988.

Coach Cal in Rupp Arena

It's been downright difficult to beat the Wildcats at Rupp Arena during the John Calipari era. UK is 144-6 (.960) at Rupp Arena under Calipari.

- UK is 18-3 (.857) vs. ranked opponents in Rupp in the
- The Wildcats are 126-3 (.977) vs. unranked teams in Rupp under Cal
- UK is 77-3 (.963) at home vs. nonconference foes under Calipari
- Calipari notched his 100th career win at Rupp Arena as UK's coach with the Wildcats' 110-75 rout of Auburn on Feb. 21, 2014. It took Calipari just 104 games to reach the century mark at home, the fastest of any UK coach

Cal Passes Hall for Rupp Record

With a 101-70 victory over Cleveland State on Nov. 23, 2016, John Calipari passed former UK head coach Joe B. Hall for wins in Rupp Arena history.

Calipari currently has 144 victories inside the historic venue. Hall won 122.

Rupp Arena Quick Facts

Year Opened:	1976
First Game:	Nov. 27, 1976
All-Time Record:	571-66 (89.6)
Record Under Calipari:	144-6 (96.0)
Capacity:	23,000
Record Crowd:	24,479 (1/20/10)
Longest Winning Streak:	54 (11/9/10-12/1/12)
Current Winning Streak:	15 (1/31/17 - Pres.)

2017-18 Opponent Breakdown

Utah Valley (Nov. 10)

All-time games in Rupp Arena: One UK record in Rupp vs. Utah Valley: 1-0 Last time in Rupp Arena: UK, 73-63 (11/10/17)

Vermont (Nov. 12)

All-time games in Rupp Arena: One UK record in Rupp vs. Vermont: 1-0 Last time in Rupp Arena: UK, 73-69 (11/12/17)

FTSU (Nov. 17)

All-time games in Rupp Arena: Four UK record in Rupp vs. ETSU: 4-0 Last time in Rupp Arena: UK, 78-61 (11/17/17)

Troy (Nov. 20)

All-time games in Rupp Arena: One UK record in Rupp vs. Troy: 1-0 Last time in Rupp Arena: UK, 70-62 (11/20/17)

Fort Wayne (Nov. 22)

All-time games in Rupp Arena: One UK record in Rupp vs. Fort Wayne: 1-0 Last time in Rupp Arena: UK, 86-67 (11/22/17)

UIC (Nov. 26)

All-time games in Rupp Arena: One UK record in Rupp vs. UIC: 1-0 Last time in Rupp Arena: UK, 107-73 (11/26/17)

Harvard (Dec. 2)

All-time games in Rupp Arena: One UK record in Rupp vs. Harvard 1-0 Last time in Rupp Arena: UK, 79-70 (12/26/17)

Virginia Tech (Dec. 16) All-time games in Rupp Arena: One UK record in Rupp vs. Virginia Tech: 1-0 Last time in Rupp Arena: UK, 93-86 (12/16/17)

Louisville (Dec. 29)

All-time games in Rupp Arena: 19 UK record in Rupp vs. UofL: 15-4 Last time in Rupp Arena: UK, 90-61 (12/27/17)

Georgia (Dec. 31)

UK record in Rupp Arena: 40 UK record in Rupp vs. UGA: 36-4 Last time in Rupp Arena: UK, 66-61 (12/31/17)

Texas A&M (Jan. 9)

All-time games in Rupp Arena: Four UK record in Rupp vs. TAMU: 2-2 Last time in Rupp Arena: UK, 100-58 (1/3/17)

Florida (Jan. 20)

All-time games in Rupp Arena: 41 UK record in Rupp vs. UF: 34-7 Last time in Rupp Arena: UK, 76-66 (2/25/17)

Mississippi State (Jan. 23) All-time games in Rupp Arena: 28 UK record in Rupp vs. MSU: 26-2 Last time in Rupp Arena: UK, 80-74 (1/12/16)

Vanderbilt (Jan. 30)

All-time games in Rupp Arena: 39 UK record in Rupp vs. VU: 37-2 Last time in Rupp Arena: UK, 73-67 (2/28/17)

Tennessee (Feb. 6)

All-time games in Rupp Arena: 41 UK record in Rupp vs. UT: 37-4 Last time in Rupp Arena: UK, 83-58 (2/14/17)

Alabama (Feb. 17)

All-time games in Rupp Arena: 30 UK record in Rupp vs. UA: 24-6 Last time in Rupp Arena: UK, 78-53 (2/23/16)

Missouri (Feb. 24)

All-time games in Rupp Arena: Three UK record in Rupp vs. Mizzou: 3-0 Last time in Rupp Arena: UK, 88-54 (1/27/16)

Ole Miss (Feb. 28) All-time games in Rupp Arena: 30 UK record in Rupp vs. OM: 29-2 Last time in Rupp Arena: UK, 83-61 (1/2/16)



UK vs. AP Ranked Foes Under Cal

In John Calipari Era (2009-Present)

50-23

50	-23	
vs. No. 4 Kansas (Chicago)	Nov. 14, 2017	L, 65-61
vs. No. 4 Kansas (Chicago) vs. No. 5 North Carolina (NCAA) vs. No. 8 UCLA (NCAA)	March 26 2017	L, 75-73 W, 86-75
VS. NO. S NOTH CATOMIA (NCAA)	March 24, 2017	W 96 75
VS. NO. O OCLA (NCAA)	March 10 2017	W, 60-73
VS. NO. 19 WICHILD St. (INCAA)	March 19, 2017	VV, 65-62
vs. No. 13 Florida	Feb. 25, 2017 Feb. 4, 2017	W, 65-62 W, 76-66
at No. 24 Florida	Feb. 4, 2017	L, 88-66
vs. No. 2 Kansas	lan. 28. 2017	L, 79-73
vs. No. 24 South Carolina	lan 21 2017	W 85-69
at No. 10 Louisvillo	Doc 21 2016	W, 85-69 L, 73-70
at No. 10 Louisville	Jan. 21, 2017 Dec. 21, 2016 Dec. 17, 2016	L, 73-70
vs. No. 7 North Carolina (Las Vegas)	Dec. 17, 2016	W, 103-100
vs. No. 11 UCLA vs. No. 13 Michigan St. (New York)	Dec. 3, 2016	L, 97-92
vs. No. 13 Michigan St. (New York)	Nov. 15, 2016	W, 69-48
vs. No. 14 Indiana	March 19, 2016	L, 73-67
vs. No. 17 Texas A&M (SECT)	March 13, 2016	Ŵ, 82-77
at No. 4 Kansas	Jan. 30, 2016	L, 90-84
	Jan. 30, 2010	L, 30-64
vs. No. 16 Louisville	Dec. 27, 2015 Nov. 17, 2015 April 4, 2015	W, 75-73 W, 74-63 L, 71-64
vs. No. 5 Duke (Chicago)	Nov. 17, 2015	W, /4-63
vs. No. 3 Wisconsin (NCAA)	April 4, 2015	L, 71-64
vs. No. 8 Notre Dame (NCAA)	March 28, 2015	W. 68-66
vs. No. 20 W. Virginia (NCAA)	March 26, 2015	W, 78-39 W, 78-63 W, 84-67
vs. No. 21 Arkansas (SECT)	March 15, 2015	W, 78-63
VS. No. 21 Arkansas (SECT)		W, 70 03
vs. No. 18 Arkansas	Feb. 28, 2015	VV, 64-07
at No. 4 Louisville	Dec. 27, 2014	W, 58-50
vs. No. 21 North Carolina	Dec. 13, 2014	W, 84-70
vs No 6 Texas	Dec. 13, 2014 Dec. 5, 2014	W, 63-51 W, 72-40
vs. No. 5 Kansas (Indianapolis)	Nov 18 2014	W. 72-40
vs. No. 18 UConn (NCAA)	April 7, 2014	L, 60-54
	April 5 2014	14/ 7/ 72
vs. No. 12 Wisconsin (NCAA)	April 3, 2014	VV, 74-73
vs. No. 7 Michigan (NCAA)	April 5, 2014 March 30, 3014	VV, 75-72
vs. No. 5 Louisville (NCAA)	March 28, 2014	W, 74-69
vs. No. 2 Wichita St. (NCAA)	March 23, 2014	W, 74-73 W, 75-72 W, 74-69 W, 78-76
vs. No. 1 Florida (SECT) at No. 1 Florida	March 16, 2014 March 8, 2014	L, 61-60
at No. 1 Florida	March 8 2014	L, 84-65
	Eob 15 2014	1 60 50
vs. No. 3 Florida	Feb. 15, 2014	L, 69-59
vs. No. 4 Louisville	Dec. 28, 2013	W, 73-66
at No. 18 North Carolina	Dec. 28, 2013 Dec. 14, 2013	L, 82-77
vs. No. 20 Baylor (Dallas) vs. No. 2 Michigan St. (Chicago)	Dec. 6, 2013	L, 67-62
vs. No. 2 Michigan St. (Chicago)	Nov. 12, 2013	L, 78-74
vs. No. 11 Florida		Ŵ, 61-57
vs. No. 11 Florida at No. 7 Florida	Feb 12 2013	L, 69-52
at No. 16 Olo Micc	Feb. 12, 2013 Jan. 29, 2013 Dec. 29, 2012	W, 87-74
at No. 16 Ole Miss	Dan 20 2013	VV, 07-74
at No. 4 Louisville	Dec. 29, 2012	L, 80-77
vs. No. 9 Duke (Atlanta)	NOV. 13, 2012	L, 75-68
vs. No. 6 Kansas (NCAA)	April 2, 2012 March 31, 2012	W, 67-59
vs. No. 17 Louisville (NČAA)	March 31, 2012	W, 69-61
vs. No. 9 Baylor (NCAA)	March 25, 2012	W. 82-70
vs. No. 16 Indiana (NCAA)	March 23, 2012	W 87-71
vs. No. 22 Florida	March 10, 2012	W, 71-71
	March 4 2012	W, 74-71
at No. 16 Florida	March 4, 2012	VV, 74-59
vs. No. 8 Florida	Feb. 7, 2012	W, 87-71 W, 74-71 W, 74-59 W, 78-58
vs. No. 4 Louisville	Feb. 7, 2012 Dec. 31, 2011	VV, U3-U2
vs. No. 5 North Carolina	Dec. 3, 2011	W, 73-72
vs. No. 12 Kansas (New York)	Nov 15 2011	W, 73-72 W, 75-65
vs. No. 9 UConn (NCAA)	April 2, 2011	L, 56-55
vs. No. 7 N. Carolina (NCAA)	March 27, 2011	W 76-60
	March 2F 2011	W, 76-69
vs. No. 1 Ohio State (NCAA) vs. No. 22 W. Virginia (NCAA)	March 25, 2011	W, 62-60 W, 71-63 W, 70-54
vs. No. 22 W. Virginia (NCAA)	March 19, 2011	W, /1-63
vs. No. 12 Florida (SECT)	March 13, 2011	W, 70-54
vs. No. 21 Vanderbilt	March 1, 2011	W, 68-66
vs. No. 13 Florida	Feb. 26, 2011	W, 68-66 W, 76-68
at No. 21 Vanderbilt	Feb. 12, 2011	L, 81-77
at No. 22 Validerbilt		-, 01 //
	Dec 31 2010	
vs. No. 23 N. Dame (Louisville)	Dec. 31, 2010	W, 78-63
NI- 42 MI1: 1 /4: 13	Dec. 31, 2010 Dec. 8, 2010	W, 78-63 W, 72-58
vs. No. 13 Washington (Maui)	Dec. 31, 2010 Dec. 8, 2010 Nov. 23, 2010	W, 78-63 W, 72-58 W, 74-67
vs. No. 13 Washington (Maui) vs. No. 6 W. Virginia (NCAA)	Dec. 31, 2010 Dec. 8, 2010 Nov. 23, 2010	W, 78-63 W, 72-58 W, 74-67 L, 73-66
vs. No. 13 Washington (Maui) vs. No. 6 W. Virginia (NCAA) vs. No. 15 Tennessee (SECT)	Dec. 31, 2010 Dec. 8, 2010	L, 73-66 W, 74-45
vs. No. 13 Washington (Maui) vs. No. 6 W. Virginia (NCAA)	Dec. 31, 2010 Dec. 8, 2010 Nov. 23, 2010 March 27, 2010 March 13, 2010	L, 73-66 W, 74-45 L. 74-65
vs. No. 13 Washington (Maui) vs. No. 6 W. Virginia (NCAA) vs. No. 15 Tennessee (SECT) at No. 19 Tennessee	Dec. 31, 2010 Dec. 8, 2010 Nov. 23, 2010 March 27, 2010 March 13, 2010 Feb. 27, 2010	L, 73-66 W, 74-45 L. 74-65
vs. No. 13 Washington (Maui) vs. No. 6 W. Virginia (NCAA) vs. No. 15 Tennessee (SECT) at No. 19 Tennessee at No. 17 Vanderbilt	Dec. 31, 2010 Dec. 8, 2010 Nov. 23, 2010 March 27, 2010 March 13, 2010 Feb. 27, 2010 Feb. 20, 2010	L, 73-66 W, 74-45 L. 74-65
vs. No. 13 Washington (Maui) vs. No. 6 W. Virginia (NCAA) vs. No. 15 Tennessee (SECT) at No. 19 Tennessee at No. 17 Vanderbilt vs. No. 12 Tennessee	Dec. 31, 2010 Dec. 8, 2010 Nov. 23, 2010 March 27, 2010 March 13, 2010 Feb. 27, 2010 Feb. 20, 2010 Feb. 13, 2010	L, 73-66 W, 74-45 L, 74-65 W, 58-56 W, 73-62
vs. No. 13 Washington (Maui) vs. No. 6 W. Virginia (NCAA) vs. No. 15 Tennessee (SECT) at No. 19 Tennessee at No. 17 Vanderbilt vs. No. 12 Tennessee vs. No. 25 Ole Miss	Dec. 31, 2010 Dec. 8, 2010 Nov. 23, 2010 March 27, 2010 March 13, 2010 Feb. 27, 2010 Feb. 20, 2010 Feb. 13, 2010	L, 73-66 W, 74-45 L, 74-65 W, 58-56 W, 73-62 W, 85-75
vs. No. 13 Washington (Maui) vs. No. 6 W. Virginia (NCAA) vs. No. 15 Tennessee (SECT) at No. 19 Tennessee at No. 17 Vanderbilt vs. No. 12 Tennessee vs. No. 25 Ole Miss vs. No. 21 Vanderbilt	Dec. 31, 2010 Dec. 8, 2010 Nov. 23, 2010 March 27, 2010 March 13, 2010 Feb. 27, 2010 Feb. 20, 2010 Feb. 13, 2010	L, 73-66 W, 74-45 L, 74-65 W, 58-56 W, 73-62 W, 85-75 W, 85-72
vs. No. 13 Washington (Maui) vs. No. 6 W. Virginia (NCAA) vs. No. 15 Tennessee (SECT) at No. 19 Tennessee at No. 17 Vanderbilt vs. No. 12 Tennessee vs. No. 25 Ole Miss vs. No. 21 Vanderbilt vs. No. 14 UConn (New York)	Dec. 31, 2010 Dec. 8, 2010 Nov. 23, 2010 March 27, 2010 March 13, 2010 Feb. 27, 2010 Feb. 20, 2010 Feb. 13, 2010 Feb. 2, 2010 Jan. 30, 2010 Dec. 9, 2009	L, 73-66 W, 74-45 L, 74-65 W, 58-56 W, 73-62 W, 85-75 W, 85-72 W, 64-61
vs. No. 13 Washington (Maui) vs. No. 6 W. Virginia (NCAA) vs. No. 15 Tennessee (SECT) at No. 19 Tennessee at No. 17 Vanderbilt vs. No. 12 Tennessee vs. No. 25 Ole Miss vs. No. 21 Vanderbilt	Dec. 31, 2010 Dec. 8, 2010 Nov. 23, 2010 March 27, 2010 March 13, 2010 Feb. 27, 2010 Feb. 20, 2010	L, 73-66 W, 74-45 L, 74-65 W, 58-56 W, 73-62 W, 85-75 W, 85-72

Calipari's Record at UK vs:

vs. No. 1	1-2
vs. Top 3	2-6
vs. Top 5	9-10
vs. Top 10	19-15
vs. Top 15	30-17
vs. Top 20	40-21
vs. Top 25	50-23
Home	18-3
Away	5-9
Neutral	27-11
SEC Tourney	4-1
NCAA Tourney	15-6

Another Milestone Reached: 700 Victories

With Kentucky's win over UIC on Nov. 26, 2017, John Calipari became just the 39th coach to reach 700 on-court wins, regardless of classification. Only 27 coaches have done it with at least 10 seasons at the Division I level.

Calipari became the fourth-fastest coach to 700 on-court wins ever. Only Adolph Rupp (836 games), Jerry Tarkanian (876 games) and Roy Williams (879 games) did it faster.

First-Ballot Hall of Famer

Kentucky men's basketball coach John Calipari joined basketball's fraternity of legends in September 2015 after being elected to the Naismith Memorial Basketball Hall of Fame on the first ballot.

Calipari joined an elite group of basketball players and coaches in the Naismith Hall of Fame, considered to be one of the ultimate honors in the sport.

The Class of 2015 included Calipari, Dick Bevetta, Wildcat Louie Dampier, Lindsay Gaze, Tom Heinsohn, John Isaacs, Spencer Haywood, Lisa Leslie, Dikembe Mutombo, George Raveling and JoJo White.

Cal in Elite Company with Conference Championships

Kentucky men's basketball coach John Calipari added another first to his Hall of Fame career in 2017.

When Kentucky clinched at least a share of the 2017 Southeastern Conference championship by beating Vanderbilt on Feb. 28, 2017, he made history as a head coach. Calipari is the first NCAA Division I coach to lead three different programs (UMass, Memphis, Kentucky) to five on-court regular-season league titles five different times. He won the Atlantic 10 at the helm of UMass in 1992, 93, 94, 95 and 96. Memphis claimed the Conference USA crown in 2004, 06, 07, 08 and 09. Kentucky has captured the SEC five times in 2010, 12, 15, 16 and 17.

Perhaps more impressive is that Calipari has 29 combined regular-season and tournament championships. That trails only Mark Few of Gonzaga (30 titles) among all active coaches. All-time, Calipari trails only the great Adolph Rupp (41), Dean Smith (30) and Few.

Calipari Wins 200th Career Game at UK in Record Time

With a thrilling 75-73 victory over rival Louisville on Dec. 26, 2015, John Calipari captured his 200th career win at Kentucky faster than any coach in UK history -- and nearly faster than any one has ever done it at any school.

Calipari reached the 200-win plateau in his 240th career game at Kentucky. Rick Pitino, previously the fastest to 200 wins at UK prior to Calipari, didn't capture his 200th Wildcat win until his 249th game. The legendary Adolph Rupp reached 200 during his 250th game.

Not only did Calipari reach the 200-win mark in record pace at Kentucky, he also nearly set the all-time Division I mark. With the win over U of L, he became the second-fastest Division I men's basketball coach to reach 200 victories at a single school, behind only LIU-Brooklyn's Clair Bee, who achieved the feat in 231 games.

Calipari is one of just 11 head coaches in Division I men's basketball history with at least 200 victories at two different schools and just the fifth coach at Kentucky to reach the 200-win plateau.

He's currently the only coach in NCAA history with at least 189 victories at three different schools.

And Cal Wins 250th in Record Fashion As Well

John Calipari reached his 250th career win at Kentucky with a 73-63 come-from-behind victory vs. Utah Valley for the 2017-18 season opener. Calipari reached 250 wins at UK faster than any other Wildcat coach. It took legendary UK coach Adolph Rupp 312 games to reach 250 wins, whereas it took Calipari just 303.

There's No Place Like Home

Since the 2000-01 season, John Calipari-coached teams have posted a 297-25 (.922) record at home. At UK, Coach Cal is 144-6 (.960) in Rupp Arena

In five of Calipari's eight full seasons at Kentucky, the Wildcats have posted an undefeated record at home, including a school-record 19-0 mark during the 2014-15 season.

Calipari owns both of UK's longest winning streaks in the arena. He began his career at UK with a 54-game winning streak at Rupp Arena. It was the longest winning streak since the arena opened in 1976. With a win over Georgia on Feb. 9, 2016, he secured the second-longest streak in the storied building at 34 games (which ended at 42).

	Coach	Streak (Yrs)
1.	John Calipari	54 (2010-13)
2.	John Calipari	42 (2014-17)
3.	Rick Pitino	33 (1992-94)
4.	Joe B. Hall	30 (1981-82)
5.	Rick Pitino	27 (1995-97)

Life Away From Home Isn't So Bad Either

As good as John Calipari's team's have been at home, they're nearly as good in hostile environments on the road. Dating back to the 2005-06 season, Calipari has recorded an 89-37 (.706) record on the road.

At neutral-site venues, Kentucky is 67-16 all-time under Calipari.

Calipari at No. 1

John Calipari is one of just two coaches (Frank McGuire) to lead three programs to a No. 1 ranking. With UK's No. 1 ranking in 2016-17, Calipari has guided six of his last eight and seven of his last 10 teams to the No. 1 ranking (and the ninth time he's done it overall).

When Coach Cal's teams have been at the top, they've been difficult to knock off:

- Calipari is 110-12 (.902) as the top-ranked Associated Press Top 25 coach in the country
- He's 69-7 (.908) when his team is at the top of the AP Top 25 as UK's head coach
- Calipari tallied a 32-4 mark at UMass when the Minutemen were No. 1 and he was 9-1 at Memphis when he had the Tigers at the pinnacle of the rankings
- Through games on Dec. 29, Calipari (110) trails only Duke's Mike Krzyzewski (205) in active coaches with victories at No. 1

AHEAD OF THE BARON OF THE BLUEGRASS

- Legendary coach Adolph Rupp won 876 career games while he was the coach of UK. He also led Kentucky to five NCAA titles during his 41-year tenure.
- John Calipari is ahead of the pace set by the legend as far as victories to begin his career at UK. Also, Calipari (.826) is ahead of Rupp (.822) in total UK career winning percentage.

Coach	Games	Record	Next Game (317th Game)
John Calipari	316	261-55	at Tennessee (Jan. 6)
Adolph Rupp	316	254-62	def. Tennessee 39-35 (March 3, 1945)
Tubby Smith	316	244-72	lost to Memphis 80-63 (Nov. 22, 2006)
Joe B. Hall	316	239-77	def. Vanderbilt 82-77° (Jan. 22, 1983)
Rick Pitino	270	220-50	End of UK coaching career at 270th game



COACH CALIPARI

UK vs. AP Ranked Foes Under Cal

Record as AP Top-Ranked Coach Since 2009-10

Coach	Schools	Records
1. John Calipari	Kentucky	69-7
2. Mike Krzyzewski	Duke	39-6
3. Bill Self	Kansas	39-7
4. Jay Wright	Villanova	19-5
5. Jim Boeheim	Syracuse	15-4
6. Tom Crean	Indiana	14-3
7. Thad Matta	Ohio State	13-2
8. Sean Miller	Arizona	12-1
9. Billy Donovan	Florida	11-1
10. Mark Few	Gonzaga	10-2

Record as AP Top-Ranked Coach Active

Coach	Schools	Records
1. Mike Krzyzewski	Duke	205-30
2. John Calipari	UK, Memphis, UMass	110-12
3. Roy Williams	UNC, Kansas	95-18
4. Bill Self	Kansas	41-8
5. Bruce Weber	Illinois	30-2
6. Jim Boeheim	Syracuse	24-5
7. Thad Matta	Ohio State	22-3
8. Bob Huggins	Cincinnati	20-4
9. Jay Wright	Villanova	19-5
10. Tom Crean	Indiana	14-3

through games on Jan. 3, 2017

• Calipari has coached 122 career games as a No. 1 team, the fourth most in NCAA history, trailing Krzyzewski (235), John Wooden (228) and Adolph Rupp (131)

• Among coaches who have owned a No. 1 ranking in at least 119 games, Calipari's winning percentage of .902 trails only Wooden (.952) and is ahead of active coach Krzyzewski (.872)

Calipari Unrivaled in Conference

John Calipari has won 15 league regular-season championships (including the 2010, 2012, 2015, 2016 and 2017 SEC championships) eight more than the next-closest coach in the SEC (Ben Howland has seven conference titles). With a 2017 SEC Tournament championship -- Calipari's third straight and fifth at UK -- he owns 14 conference tournament titles, nine more than his closest competitor

He's tallied a 321-93 (.775) all-time record within conference play as a head coach and owns a 113-27 (.807) record since joining the SEC.

30 is the new 20

With a road win at Alabama on Feb. 11, John Calipari notched his 23rd consecutive season of 20 or more on-court wins as a collegiate head coach. He leads all active coaches with that streak, ahead of Mike Krzyzewski (21), Bill Self (19) and Jim Boeheim (17).

With a first-round win over Northern Kentucky in the 2017 NCAA Tournament, Calipari and the Cats clinched a 30-win season for the fourth time in his eight seasons as head coach. Calipari has 10 seasons with 30 or more on-court wins. Only Krzyzewski (13) and Roy Williams (11) have more 30-win seasons as an active head coach. Calipari is the first coach in NCAA Division I history to record five straight on-court 30-win seasons, notching 30 wins in consecutive seasons from 2005-06 to 2009-10.

The Success Rate

John Calipari has graduated 100 percent of the players (17 of 17) who have been eligible to receive their diploma by the end of their senior years and exhausted their athletic eligibility. Of that group, Patrick Patterson, Jarrod Polson and Alex Poythress completed their degrees in three years.

In the NCAA's Academic Progress Rate, which measures eligibility, retention and graduation, UK has posted a single-year Academic Progress Rate of 977 or higher in every season under Calipari, including a perfect 1,000 in the last four single-year reports. Kentucky's four-year composite score in the most recent report, which was released in May, was a 1,000, earning the team an NCAA academic award for the third year in a row for finishing in the top 10 percent of Division I men's basketball programs.

Under Calipari, the Wildcats routinely post a 3.0 grade-point average or better.

Dream Maker

John Wall Anthony Davis Tyler Ulis Malik Monk SEC Defensive Player of the Year Anthony Davis

As someone who prides himself on helping young men reach their dreams, Coach Cal has helped 42 players get selected in the NBA Draft during his college coaching career, including 31 over his first eight seasons at Kentucky, which is more than any other coach.

- Four No. 1 overall selections (Derrick Rose, John Wall, Anthony Davis and Karl-Anthony Towns) during the nine drafts from 2008 to 2016. No other coach has more than two No. 1 picks
- In 2010, five of his UK players were selected in the first round for the first time in NBA history
- His six players in the 2012 and 2015 NBA drafts are the most in the two-round era

All-Time Calipari Draft Picks

All-Time Cump	ui i Di ui	CFICKS
Player (School)	Round	Year (Overall)
Bam Adebayo (UK)	First	2017 (14)
Eric Bledsoe (UK)	First	2010 (18)
Devin Booker (UK)	First	2015 (13)
Antonio Burks (MEM)	Second	2004 (36)
Marcus Camby (UMASS)	First	1996 (2)
Rodney Carney (MEM)	First	2006 (16)
DeMarcus Cousins (UK)	First	2010 (5)
Willie Cauley-Stein (UK)	First	2015 (6)
Anthony Davis (UK)	First	2012 (1)
Joey Dorsey (MEM)	Second	2008 (33)
C. Douglas-Roberts (MEM)	Second	2008 (40)
Robert Dozier (MEM)	Second	2009 (60)
Tyreke Evans (MEM)	First	2009 (4)
De'Aaron Fox (UK)	First	2017 (5)
Archie Goodwin (UK)	First	2013 (29)
Josh Harrellson (UK)	Second	2011 (45)
Andrew Harrison (UK)	Second	2015 (44)
Dakari Johnson (UK)	Second	2015 (48)
Terrence Jones (UK)	First	2012 (18)
Enes Kanter (UK)	First	2011 (3)
Michael Kidd-Gilchrist	First	2012 (2)
Brandon Knight (UK)	First	2011 (8)
Skal Labissiere (UK)	First	2016 (28)
Doron Lamb (UK)	Second	2012 (42)
DeAndre Liggins (UK)	Second	2011 (53)
Trey Lyles (UK)	First	2015 (12)
Darius Miller (UK)	Second	2012 (46)
Malik Monk (UK)	First	2017 (11)
Jamal Murray (UK)	First	2016 (7)
Nerlens Noel (UK)	First	2013 (6)
Daniel Orton (UK)	First	2010 (29)
Patrick Patterson (UK)	First	2010 (14)
Julius Randle (UK)	First	2014 (7)
Lou Roe (UMass)	Second	1995 (30)
Derrick Rose (MEM)	First	2008 (1)
Marquis Teague (UK)	First	2012 (29)
Karl-Anthony Towns (UK)	First	2015 (1)
Tyler Ulis (UK)	Second	2016 (34)
Dajuan Wagner (MEM)	First	2002 (6)
John Wall (UK)	First	2010 (1)
Shawne Williams (MEM)	First	2006 (17)
James Young (UK)	First	2014 (17)

	UK Colle	giate Award	s Unde	er Calipari
--	----------	-------------	--------	-------------

	_
All-America Honors	All-SEC
DeMarcus Cousins (2010)	D. Cousins (2010) 1st (Coaches/AP)
AP (1), NABC (2), USBWA (2), SN (2)	P. Patterson (2010) 1st (Coaches)/2nd (AP)
	John Wall (2010) 1st (Coaches/AP)
John Wall (2010)	T. Jones (2011) 1st (Coaches/AP)
AP (1), NABC (2), USBWA (2), SN (2)	B. Knight (2011) 1st (Coaches)/2nd (AP)
A .I. D .: (2042)	Anthony Davis (2012)1st (Coaches/AP)
Anthony Davis (2012)	M. Kidd-Gilchrist (2012)1st (Coaches/AP)
AP (1), NABC (2), USBWA (2), SN (2)	T. Jones (2012) 2nd (Coaches/AP)
	Doron Lamb (2012) 2nd (Coaches)
Michael Kidd-Gilchrist (2012)	Nerlens Noel (2013) 1st (Coaches/AP)
AP (3), USBWA (2), NABC (3), SN (2)	Julius Randle (2014) 1st (Coaches/AP)
	James Young (2014) 2nd (Coaches)
Julius Randle (2014)	Devin Booker (2015) 2nd (Coaches)
NABC (3)	W. Cauley-Stein (2015)1st (Coaches/AP)
	Aa. Harrison (2015) 2nd (Coaches/AP)
Willie Cauley-Stein (2015)	K. Towns (2015) 1st (Coaches/AP)
NABC (1), USBWA (1), SN (1)	Tyler Ulis (2016) 1st (Coaches/AP)
	Jamal Murray (2016) 1st (Coaches/AP)
Karl-Anthony Towns (2015) SN (3)	Malik Monk (2017) 1st (Coaches/AP)
	De'Aaron Fox (2017) 1st (Coaches/AP)
Tyler Ulis (2016)	Bam Adebayo (2017) 2nd (Coaches/AP)
AP (1), SN (1), USBWA (2), NABC (2)	

	All-SEC Defensive T	eam
	Patrick Patterson	2010
	DeAndre Liggins	2011
	Anthony Davis	2012
	Michael Kidd-Gilchr	ist 2012
)	Nerlens Noel	2013
)	Willie Cauley-Stein	2013
)	Willie Cauley-Stein	2015
	Today Ulia	2016

Tyler Olls	2016
Coaches' All-SEC Free	shman Tean
Eric Bledsoe	2010
DeMarcus Cousins	2010
John Wall	2010
Brandon Knight	2011
Terrence Jones	2011
Doron Lamb	2011
Anthony Davis	2012
Michael Kidd-Gilchris	t 2012
Willie Cauley-Stein	2013
Archie Goodwin	2013
Nerlens Noel	2013
Alex Poythress	2013
Julius Randle	2014

	ics // itc wcomer(Air /	Allicitority Davis
Year		Michael Kidd-Gilchris
rcus Cousins	2010 (Coaches)	Willie Cauley-Stein
Vall	2010 (AP)	Archie Goodwin
ice Jones	2011 (Coaches/AP)	Nerlens Noel
ny Davis	2012 (Coaches/AP)	Alex Poythress
is Noel	2013 (Coaches/AP)	Julius Randle
Randle	2014 (Coaches/AP)	James Young
nthony Towns	2015 (Coaches/AP)	Devin Booker
Monk	2017 (Coaches/AP)	Trey Lyles
		Karl-Anthony Towns
xth Man of the	Year	Tyler Ulis
Miller	2012 (Coaches)	Jamal Murray
/iltjer	2013 (Coaches)	Malik Monk
Booker	2015 (Coaches)	De'Aaron Fox
		Bam Adebayo
		•

2010 (Coaches/AP) 2012 (Coaches/AP) 2016 (Coaches/AP) 2017 (AP)

2012 (Coaches) 2013 (Coaches) 2015 (Coaches) 2016 (Coaches)

COSIDA Academic Ai	-America
Alex Poythress (2nd)	2016

Malik Monk (2017) SN (2), USBWA (2), NABC (2), AP (2)

SEC Freshman(Coaches)/Newcomer(AP)

SEC Player of the Year

Nerlens Noel Willie Cauley-Stein Tyler Ulis

of the Year DeMarcus Cousins

Karl-Anthony Towns Malik Monk

John Wall

Terrence Jones Anthony Davis

Nerlens Noel

Julius Randle

SEC Six Darius Kyle W

Devin

n (2015)	2nd (Coaches/AP)	De'Aaron Fox	2017
2015)	1st (Coaches/AP)	Isaac Humphries	2017
2016)	1st (Coaches/AP)	•	
	1st (Coaches/AP)	SEC All-Tournament	Team
k (2017)	1st (Coaches/AP)	John Wall	2010
	1st (Coaches/AP)	Eric Bledsoe	2010
ayo (2017)	2nd (Coaches/AP)	DeMarcus Cousins	2010
		Darius Miller	2011
fensive Te		Brandon Knight	2011
terson	2010	Josh Harrellson	2011
iggins	2011	Anthony Davis	2012
	2012	Terrence Jones	2012
	t 2012	Aaron Harrison	2014
	2013	Julius Randle	2014
ey-Stein		Willie Cauley-Stein	2015
ey-Stein	2015	Aaron Harrison	2015
	2016	Andrew Harrison	2015
		Jamal Murray	2016
All-SEC Fres	shman Team	Tyler Ulis	2016
e	2010	Bam Adebayo	2017
Cousins	2010	De'Aaron Fox	2017
	2010	Dominique Hawkins	2017
night	2011		

NCAA Regional Tournament
DeMarcus Cousins 2010
John Wall 2010

M. Kidd-Gilchrist (MVP) 2012 Anthony Davis Doron Lamb Aaron Harrison

2011

2011

2012 2012 2014

2014

2014

2015

2010

2011

2017

Josh Harrellson

B. Knight (MVP) DeAndre Liggins

Marcus Lee

Julius Randle (MVP) Willie Cauley-Stein Andrew Harrison

SEC Tournament M\

Willie Cauley-Stein Tyler Ulis

John Wall

Darius Miller

De'Aaron Fox

K. Towns (MVP)

•	
NCAA Final Four	Team
Anthony Davis (N	
Michael Kidd-Gild	christ 2012
Doron Lamb	2012
Iulius Randle	2014
lames Young	2014

2014

2015 2015

COACH CALIPAR

- Churned out 31 NBA Draft picks, 24 first-rounders, three No. 1 overall selections, seven top-five picks and 17 lottery picks at Kentucky
- Of the 49 players who have finished their college careers at Kentucky under Calipari, 31 have been selected in the NBA Draft (63.3 percent)
- Of the 21 players at UK who have declared for the NBA Draft after their freshman seasons, all 21 have been first-round picks. He is 25 for 25 in that regard when including his players from Memphis
- Dating back to the 2008 draft, 36 players under Coach Cal have been taken in the NBA Draft, including 26 first-rounders
- Only coach to produce the top two picks in the same draft (2012 Anthony Davis and Michael Kidd-Gilchrist)
- Produced a top-10 pick in 10 straight drafts since 2008. No other school has had a first-rounder in each of the last nine drafts

Developing Talent

John Calipari hasn't just signed the best talent in the country while he's been at Kentucky; he's been the best at developing that talent and getting it ready for the next level.

Of the 27 top-25 Rivals.com players Kentucky has signed and have completed their college eligibility, 24 were drafted and 21 were selected in the first round. Those draft numbers don't include Wenyen Gabriel, Sacha Killeya-Jones, transfers or the 2017 class, all of whom are still in school.

But that's only half the story. Calipari's players don't just make it to the pros; they're better prepared than anyone else. The proof is in the numbers.

Over the course of his career, Calipari's more than 45 NBA pros have nearly \$1.5 billion in NBA contracts alone, which doesn't include endorsement deals and overseas contracts. Of his UK players in the NBA, they've earned more than \$1 billion in guaranteed contracts.

Double-Digit Win Streaks

Kentucky's 38-game winning streak in 2014-15 was historic, but it wasn't completely out of the norm for John Calipari. With UK's 14-game winning streak at the end of the 2016-17 season, Calipari has 18 streaks in his career where his teams have won 10 or more consecutive games during the season.

They've won 15 or more straight games nine times, 20 or more six times, 25 or more five times, and 30 or more one time. Kentucky 14-game winning streak before its season-ending loss last season was its longest since the 38-game winning streak in 2014-15.

1. 38 Kentucky, 2014	-15 10.	14 Kentucky, 2016-17
2. 27 Memphis, 2008	3-09	14 UMass, 1991-92
3. 26 Memphis, 2007	7-08 12.	12 Memphis, 2007-08
26 UMass, 1995-9	6	12 Memphis, 2002-03
5. 25 Memphis, 2006	5-07	12 UMass, 1992-93
6. 24 Kentucky, 2011	12 15.	11 Memphis, 2003-04
7. 19 Kentucky, 2009	-10 16.	10 Memphis, 2001-02
8. 16 UMass, 1994-9	5	10 UMass, 1993-94
9. 15 Memphis, 2005	5-06	10 Kentucky, 2010-11

Calipari Knows Defense

John Calipari's 2014-15 Kentucky Wildcat team was heralded as one of the best defensive teams ever. However, defense has always been a staple of Calipari-coached teams. Dating back to complete NCAA records beginning in 2001-02, Calipari's teams have been among national leaders in several critical defensive categories.

Year	FG % Def.	Rebound Margin	Scoring Margin	Blocks
2001-02 (UM)	13th (39.5)	11th (+6.6)	15th (+11.2)	54th (4.4)
2002-03 (UM)	28th (40.6)	44th (+4.1)	32nd (+8.0)	26th (5.1)
2003-04 (UM)	34th (40.5)	58th (+3.4)	48th (+7.1)	20th (5.0)
2004-05 (UM)	4th (38.4)	75th (+2.9)	62nd (+5.9)	13th (5.4)
2005-06 (UM)	2nd (38.0)	9th (+6.7)	5th (+14.6)	8th (6.4)
2006-07 (UM)	12th (39.0)	28th (+5.3)	5th (+5.8)	12th (5.9)
2007-08 (UM)	12th (39.1)	16th (+6.2)	2nd (+18.0)	8th (6.1)
2008-09 (UM)	1st (37.1)	19th (+6.1)	2nd (+16.3)	7th (6.0)
2009-10 (UK)	3rd (37.8)	4th (+8.1)	6th (+14.3)	4th (7.2)
2010-11 (UK)	15th (39.4)	60th (+3.6)	13th (+11.4)	3rd (6.3)
2011-12 (UK)	1st (37.4)	12th (+6.8)	1st (+16.8)	1st (8.6)
2012-13 (UK)	30th (39.2)	48th (+4.3)	48th (+8.2)	3rd (6.6)
2013-14 (UK)	59th (41.1)	2nd (+9.4)	43rd (+8.2)	13th (5.9)
2014-15 (UK)	1st (35.4)	15th (+6.8)	1st (+20.1)	2nd (6.9)
2015-16 (UK)	24th (39.7)	39th (+5.2)	17th (+11.4)	6th (5.8)
2016-17 (UK)	98th (42.4)	39th (+4.7)	9th (+13.4)	15th (5.3)
2017-18 (UK)	54th (40.3)	48th (+6.1)	64th (+10.7)	22nd (5.7)

rankings through Jan. 3

		Former	Olave	rs' NBA Awar	'ds		
NBA Player of the Ye	ar	John Wall (3rd)	2017	Tyreke Evans (1st)	2010	John Wall	2016
Derrick Rose	2011	D. Cousins (2nd)	2016	Derrick Rose (1st)	2010	DeMarcus Cousins	2015
Deli i deli i deli deli deli deli deli de	2022	Anthony Davis (1st)	2015	Marcus Camby (1st)	1997	Anthony Davis	2015
NBA Rookie of the Ye	ear	D.Cousins (2nd)	2015	marcas camby (15t)	1337	John Wall	2015
Karl-Anthony Towns	2016	Derrick Rose (1st)	2012	All-NBA Defensive Te	am	Anthony Davis	2014
Tyreke Evans	2010	Derrick Rose (1st)	2011	Anthony Davis (2nd)	2017	John Wall	2014
Derrick Rose	2009	` '		Anthony Davis (2nd)	2015	Derrick Rose	2012
		All-NBA Rookie Team		John Wall (2nd)	2015	Derrick Rose	2011
NBA Defensive Playe	r of	Jamal Murray (2nd)	2017	Marcus Camby (1st)	2008	Derrick Rose	2010
the Year		K.Towns (1st)	2016	Marcus Camby (1st)	2007		
Marcus Camby	2007	Devin Booker (1st)	2016	Marcus Camby (2nd)	2006	NBA All-Star Game I	VIVP
		W.Cauley-Stein (2nd)	2016	Marcus Camby (2nd)	2005	Anthony Davis	2017
NBA Cares Communi	ty Assist	Nerlens Noel (1st)	2015			·	
Award		Anthony Davis (1st)	2013	NBA All-Star Team		NBA Rising Stars Cha	allenge
DeMarcus Cousins	2017	M. Kidd-Gilchrist (2nd)	2013	D. Cousins	2017	MVP	_
John Wall	2016	Brandon Knight (1st)	2012	Anthony Davis	2017	Jamal Murray	2017
		D. Cousins (1st)	2011	John Wall	2017	John Wall	2011
All-NBA Team		John Wall (1st)	2011	DeMarcus Cousins	2016	Tyreke Evans	2010
Anthony Davis (1st)	2017	Eric Bledsoe (2nd)	2011	Anthony Davis	2016		

Recruiting Trail

The Wildcats have signed more top-25 players under John Calipari's leadership than any other school. Nearly a quarter of all Rivals' top-10 prospects nationally over the past nine classes have signed with Coach Cal and the Cats.

nine classes have signed with Coach Cal and the Cats.					
PLAYER (YEAR)	ESPN	RIVALS	247	MCD	JB
Tyler Herro ('18)	27	38	40		
Keldon Johnson ('18)	7	18	11		
Immanuel Quickley ('18)	12	10	13		
Jemarl Baker ('17)	66	82	90		
Hamidou Diallo ('17) Shai Gilgeous-Alexander ('17)	11~ 35	10~ 34	11 20		
Quade Green ('17)	24	22	33	Υ	Υ
Kevin Knox ('17)	10	10	18	Ý	Ý
Nick Richards ('17)	17	17	15	Υ	Υ
Jarred Vanderbilt ('17)	19	14	12	Υ	Υ
PJ Washington ('17)	12	15	9	Υ	Υ
Bam Adebayo ('16)	5	7 N.D.	12	Υ	Υ
Brad Calipari ('16) De'Aaron Fox ('16)	NR 6	NR 6	NR 6	Υ	Υ
Wenyen Gabriel ('16)	14	13	14	'	Ý
Sacha Killeya-Jones ('16)	24	24	25	Υ	
Malik Monk ('16)	9	9	10	Υ	Υ
Tai Wynyard ('16)	NR	NR	NR		
Isaiah Briscoe ('15)	13	10	16	Υ	Υ
Jonny David ('15)	NR@ 49	NR@ NR^	NR@		
Isaac Humphries ('15) Skal Labissiere ('15)	2	1	62 2		Υ
Charles Matthews ('15)	42	48	74		Ý
Jamal Murray ('15)	NA^	9	10		
Dillon Pulliam ('15)	NA [#]	NA#	NA#		
Devin Booker ('14)	18	29	22	Υ	Υ
Trey Lyles ('14)	6	13	17	Y	Y
Karl-Anthony Towns ('14) Tyler Ulis ('14)	9 25	5 21	2 20	Y Y	Y Y
EJ Floreal ('13)	NR@	NR@	NR@	ı	ı
Aaron Harrison ('13)	9	7	5	Υ	Υ
Andrew Harrison ('13)	5	5	3	Υ	Υ
Dominique Hawkins ('13)	NR	NR	151		
Dakari Johnson (*13)	7	9	8	Υ	Υ
Marcus Lee ('13)	25 3	19 2	14 2	Y Y	Y Y
Julius Randle ('13) Derek Willis ('13)	NR	115	58	ĭ	ī
James Young ('13)	8	11	10	Υ	Υ
Archie Goodwin ('12)	15	14	18	Υ	Υ
Willie Cauley-Stein ('12)	40	40	47		
Tod Lanter ('12)	NA#@		NA#@		
Julius Mays ('12)	NA# 1	NA# 2	NA# 1		v
Nerlens Noel ('12) Alex Poythress ('12)	13	8	7	Υ	Y
Twany Beckham ('11)	NA#	NA#	NA#	•	•
Anthony Davis ('11)	1	2	1	Υ	Υ
Ryan Harrow ('11)	NA#	NA#	NA#		
M. Kidd-Gilchrist ('11)	4	3	2	Υ	Υ
Sam Malone ('11)	NR@	NR@	_		
Brian Long ('11) Marquis Teague ('11)	NR@ 8	NR@ 5	NR@ 6	Υ	Υ
Kyle Wiltjer ('11)	19	22	21	Y	Y
Terrence Jones ('10)	9	13	8*	Υ	Υ
Enes Kanter ('10)	25	3	3*		
Brandon Knight ('10)	4	6	6*	Y	Y
Doron Lamb ('10) Jarrod Polson ('10)	29 NP@	21 NP@	28* NR*@	Υ	Y
Stacey Poole, Jr. ('10)	NR@ 51	NR@ 33	67*		
Eloy Vargas ('10)	NA#	NA#	NA*#		
Eric Bledsoe ('09)	NR	23	37*		
DeMarcus Cousins ('09)	4	2	3*	Υ	Υ
Darnell Dodson ('09)	NA#	NA#	NA*#		
Jon Hood ('09)	92 13	40 22	46* 17*		Υ
Daniel Orton ('09) John Wall ('09)	13 5	1	2*		Ϋ́Υ
35/// VVali (05)	5	-	_		•
Top-10 Players	21	23 2	21		
Top-25 Players			9		
Top-50 Players	44	47 4	15		
AA-Davalda All A				20	
McDonald's All-Americans	ranc			30	

^{*} Scout.com ranking | ~ final ranking in the 2017 class before early enrollment | ^ reclassified after final rankings were released | # transfer | @ joined team as walk-on

Jordan Brand Classic All-Americans



COACH CALIPARI

A "players-first" coach with a penchant for helping people reach their dreams, John Calipari, a Naismith Memorial Basketball Hall of Famer, has guided six teams to the Final Four, led one to a national championship and helped 42 players get selected in the NBA Draft during his 25-year college coaching career.

Calipari guided Kentucky to its eighth national championship and his first national title in 2012. In becoming only the second coach in NCAA history to lead three different schools to the Final Four, he has racked up more than 600 victories, 18 NCAA Tournament appearances, six Final Fours and numerous national coach of the year honors.

In 2015, Coach Cal led college basketball's first ever 38-0 team, and became one of just three coaches to make four Final Fours in a five-year span. At the end of the season, Calipari became the 96th coach to join the Naismith Memorial Basketball Hall of Fame.

While building a program out of obscurity at Massachusetts, laying the foundation at Memphis and restoring luster at the sport's greatest program at Kentucky, he has totaled the second-most wins in NCAA history in the first 20 years of a college coaching career.

Quite honestly, though, Calipari's on-court success overshadows a much more significant picture. In his goal to lead a players-first program, he has helped 42 players realize their dreams and guide them to NBA Draft selections, including a record five first-round draft picks in 2010. Two years later, six Wildcats heard their names called at the 2012 draft, the most in the two-round draft era. UK, with Calipari's help, would tie those six picks again in 2015, including a record-tying four lottery selections. His four No. 1 overall picks are twice as many as any other coach, and he's had 31 players drafted during his first eight years at Kentucky, including 24 first-round picks.

Calipari's players have entered the league NBA-ready. He's coached an MVP, four All-NBA players, three Rookie of the Year winners, and 10 players from Calipari's first six teams at Kentucky have made the NBA All-Rookie teams.

Much like he did at UMass, where his players graduated at nearly 80 percent, Calipari has stressed academics. Fifteen of his last 18 seniors at Memphis earned their bachelor's degrees, and all 17 players at UK who were eligible to graduate by the end of their senior years walked away with a diploma in hand, including three players who earned their degree in just three years. Calipari's teams routinely have posted a combined team grade-point averages of 3.0 or better.

His foundation, The Calipari Foundation, has raised millions of dollars to help the lives of those in need in the Commonwealth and across the country. In 2010, he used a telethon to raise more than \$1 million for victims of the devastating earthquake in Haiti. He organized another one in 2012 for victims of Superstorm Sandy and another one in 2017 for victims of Hurricane Harvey.

In 2013, Calipari came up with the idea of hosting an annual alumni weekend around his basketball fantasy experience with the intent to raise money for charity. After generating \$350,000 for selected organizations and charities during the inaugural game, the weekend (the game and the fantasy experience) has generated more than \$1 million for charity every year since, including in 2014 without the funds from an alumni game and 2016 with a celebrity softball game in place of the traditional basketball game.

In 2017, Coach Cal was named the head coach of the 2017 USA Basketball Men's U19 World Cup Team, which finished third at the 2017 FIBA U19 World Cup in Cairo.

Author of five books, including the New York Times Best Seller "Players First: Coaching from the Inside Out," Calipari is a master of communication and maximizing talent. He lives by the motto that "it's never a matter of how far you have fallen, but instead it's about how high you bounce back."



BIOGRAPHICAL INFORMATION

Date of Birth: Feb. 10, 1959 | Wife: Ellen

Children: Erin, Megan, Brad

Education

Clarion State (1982)

Head Coaching Experience

University of Massachusetts (1989-96) New Jersey Nets (NBA) (1997-99) University of Memphis (2001-09) University of Kentucky (2010-present)

COACHING AWARDS

- 2015 Naismith Memorial Basketball Hall of Fame Inductee
- 2015 AP National Coach of the Year
- 2015 Naismith National Coach of the Year
- 2015 NABC National Coach of the Year
- 2015 The Sporting News National Coach of the Year
- 2015 Adolph Rupp National Coach of the Year
- 2015 SEC Coach of the Year (AP/Coaches)
- 2015 USBWA District IV Coach of the Year
- 2012 Nell & John Wooden Coach of the Year Leadership Award
- 2012 Naismith National Coach of the Year Finalist
- 2012 SEC Coach of the Year (AP/Coaches)
- 2010 Adolph Rupp National Coach of the Year
- 2010 Naismith National Coach of the Year Finalist
- 2010 SEC Coach of the Year (AP)
- 2010 Sporting News SEC Coach of the Year
- 2010 Yahoo! Sports SEC Coach of the Year
- 2010 USBWA District IV Coach of the Year
- 2009 NABC National Co-Coach of the Year
- 2009 Sports Illustrated National Coach of the Year
- 2009 Phelan National Coach of the Year
- 2009 Iba National Coach of the Year Finalist
- 2009 C-USA Coach of the Year
- 2008 Naismith National Coach of the Year
- 2008 C-USA Coach of the Year
- 2008 Iba National Coach of the Year Finalist
- 2008 Phelan National Coach of the Year Finalist
- 2007 Phelan National Coach of the Year Finalist
- 2007 USBWA District IV Coach of the Year
- 2007 Basketball Times South Region Coach of the Year
- 2006 C-USA Coach of the Year
- 2004 NABC District 7 Coach of the Year
- 1996 Naismith National Coach of the Year
- 1996 NABC National Coach of the Year
- 1996 The Sporting News National Coach of the Year
- 1996 Atlantic 10 Coach of the Year
- 1995 Naismith National Coach of the Year Finalist
- 1994 Naismith National Coach of the Year Finalist
- 1994 Atlantic 10 Coach of the Year
- 1993 USBWA District I Coach of the Year
- 1993 Atlantic 10 Coach of the Year
- 1992 Eastern Basketball Coach of the Year



COACH CALIPARI

NCAA DIVISION I ACTIVE WINNINGEST COACHES

(On-Court By Percentage - Min. 10 yrs. at Division I level)

NO.	COACH/TEAM	YRS.	PCT.
1.	Mark Few/Gonzaga	18	.817
2.	Roy Williams/UNC	29	.791
3.	John Calipari/Kentucky	25	.782
4.	Mike Krzyzewski/Duke	42	.764
5.	Bill Self/Kansas	24	.763

*numbers going into the 2017-18 season

SINCE 2005-06 ...

Since the 2005-06 season, John Calipari's on-court record ranks him as the winningest coach. Totals through Jan. 3, 2017.

	Соасн	RECORD
1.	John Calipari	398-68
2.	Bill Self	380-74
3.	Mike Krzyzewski	363-85
4.	Roy Williams	358-103
5.	Mark Few	356-79

MISCELLANEOUS ON-COURT RECORDS

Overall On-Court Record:	706-195 (.784)
March/April Record:	152-42 (.784)
NCAA Record:	51-17 (.750)
Record in Conference Games:	321-93 (.775)
Record in Conference Tournament	:53-12 (.815)

- Calipari owns the most single-season wins with 38, tying his own record (Memphis in '08 and UK in '12) in 2016 with 38 wins
- Calipari is one of two coaches (Roy Williams) in NCAA Division I history to have 400 or more wins in the first 16 years as a head coach. Calipari had 416 wins in his first 16 years
- Calipari is the winningest coach in NCAA Division I history for a five-year span with 173 victories (2008-12)
- Calipari is the first coach in NCAA Division I history to record five straight on-court 30-win seasons. Memphis hit the 30-win plateau from 2006-09
- Calipari is one of only two coaches (Rick Pitino) to lead three different schools to a Final Four
- Calipari is one of only three coaches (John Wooden, Mike Kzryzewski) to go to four Final Fours in five seasons
- Calipari started with a 54-0 record in Rupp Arena as head coach of the Wildcats
- Calipari has 31 players that have been chosen in the NBA

 Proft (24 first round picks) ever the last eight seasons.
- Draft (24 first-round picks) over the last eight seasons

 Calipari has more wins (327) in a 10-year period (2006-15)
- than any other coach in college basketball history

 Calipari is the second-fastest Division I men's basketball

coach to reach 200 victories at a single school, behind only

LIU-Brooklyn's Claire Bee

Calipari's 29 combined regular season and tournament league titles trail only Mark Few of Gonzaga for the most

among active coaches

 Calipari became the fourth-fastest coach to 700 on-court wins, behind only Adolph Rupp, Jerry Tarkanian and Roy Williams

CAL IN CONFERENCE

	CONFERENCE	Tournament	Conference
SEC COACHES	CHAMPIONSHIPS	Championships	Coach of the Year
Avery Johnson, Alabama	0	0	0
Mike Anderson, Arkansas	1	1	1
Bruce Pearl, Auburn	7	2	7
Michael White, Florida	3	0	3
Mark Fox, Georgia	4	0	3
John Calipari, Kentucky	15	14	9
Will Wade, LSU	0	0	1
Cuonzo Martin, Missouri	1	0	1
Andy Kennedy, Ole Miss	0	1	2
Ben Howland, Mississippi State	7	5	3
Frank Martin, South Carolina	0	0	1
Rick Barnes, Tennessee	3	1	5
Billy Kennedy, Texas A&M	5	2	4
Bryce Drew, Vanderbilt	4	2	3
TOTALS	50	28	43

CALIPARI VS. ALL OPPONENTS

Alabama 13-3
Albany 1-0
Arizona 1-1
Arizona State 2-1
Arkansas 10-6
Arkansas-Little Rock 3-0
Arkansas-Pine Bluff 1-0
Arkansas State 4-0
Auburn 9-1
Austin Peay 6-1
Baylor 1-2
Belmont 2-0
Boise State 1-0
Boston 7-1
Boston College 2-0
Bradley 1-0
Bucknell 1-0
Buffalo 2-0
BYU 1-0
Cal State Northridge 1-0
Canisius 1-0
Central Conn. St 2-0
Charlotte 2-3
Chattanooga 2-0
Christian Brothers 2-0
Cincinnati 6-7
Colorado 1-1 Colorado State 0-1
Columbia 1-0
Connecticut 2-5
Coppin State 1-0
Cornell 1-0
Dartmouth 1-0
Dayton 1-0
DePaul 4-2
Detroit 1-0
Drexel 2-0
Duke 1-2
Duquesne 12-4
East Carolina 7-0
East Tennessee State 4-0
Eastern Kentucky 3-0
Eastern Michigan 2-0
Fairfield 1-0
Florida 15-6
Florida State 1-1
Florida Tech 0-1
Fordham 5-0
Fort Wayne 1-0
Furman 1-0

George Mason 1-0
George Washington 8-9
Georgetown 2-1
Georgia 15-2
Georgia Tech 1-1
Gonzaga 4-0
Grand Canyon 1-0
Hampton 1-0
Hartford 2-0
Harvard 2-0
Hofstra 1-0
Holy Cross 4-1
Houston16-3
Howard1-0
Illinois 1-1
Illinois State 1-0
Indiana 3-2
lowa 0-1
lowa State 2-0
Jackson State 2-0
Kansas 3-6
Kansas State 2-0
Keene State 1-0
Kentucky2-4
La Salle 3-0
Lafayette (Pa.) 1-0
Lamar 4-0
LIU-Brooklyn1-0
Lipscomb 1-0
Long Beach State 1-0
Louisiana Tech 1-1
Louisville15-7
Loyola 1-0
Lowell 2-1
LSU 11-2
Manhattan 2-0
Marist 2-0
Marquette 3-1
Marshall 6-0
Maryland 5-3
Massachusetts 1-0
Memphis 1-0
Miami (Fla.) 0-1
Miami (Ohio) 2-0
Michigan 1-0
Michigan State 2-1
Middle Tennessee 3-0
Milwaukee 1-0
Mississippi State 11-0
Mississippi State 11-0
Missouri 7-2
Monmouth 1-0
1V101111104411

Montana State	1-	0
Morehead State	2-	0
Murray State	1.	
Nevada	1.	
New Hampshire	5.	
New Mexico	1.	
New Orleans	1-	
NJIT	1-	
North Carolina	6-	
North Carolina State	1-	
North Texas	1-	
Northeastern	3-	1
Northern Kentucky	2-	0
Northwestern State	1-	0
Notre Dame	2-	1
Oakland	1-	0
Ohio State	1.	
Oklahoma	5.	
Oklahoma State	0-	
Old Dominion	2.	
Ole Miss 1		
Oral Roberts	1-	
Oregon State	1.	
Pennsylvania	3-	
Penn State	4-	
Pepperdine	1-	
Pittsburgh	2-	
Portland	3-	0
Princeton	2-	
Providence	3-	-1
Purdue	2-	1
Radford	1-	
Rhode Island 1	6-	-2
Rice	4-	
Richmond	1-	0
Rider	1-	
Robert Morris	1.	
Rutgers 1	1.	
Saint Louis	4-	.3
Sam Houston State	1.	
Samford	3.	
Santa Clara	1.	
Savannah State		
Seton Hall	1.	
Siena	4-	
SMU	7-	
South Carolina 1		
South Connecticut	1-	_
S. Louisiana	3-	
Southern Cal	2-	
Southern Miss 1		
Southwest Texas St	1-	0

t. Bonaventure 1	7-1
t. John's	1-0
t. Joseph's 1	5-5
t. Mary's	1-0
t. Peter's	1-0
tanford	3-2
tephen F. Austin	1-0
tony Brook	1-0
yracuse	3-2
CU	7-1
emple 13	-11
ennessee1	
ennessee Tech	1-0
exas	2-2
exas A&M	7-2
owson State	1-0
roy	1-0
	6-0
ulsa 1	
JAB 1	
JCF	5-0
JCLA	4-4
JNC Asheville	2-0
INC Greensboro	1-0
INC Wilmington	1-0
THE WITHING COTT	
IIC	
	1-0
IIC ISF 1 Itah	1-0 .0-1
JSF 1 Jtah	1-0 .0-1 1-1
JSF 1 Jtah Jtah Valley	1-0 .0-1 1-1 1-0
ISF	1-0 0-1 1-1 1-0 5-0
ISF	1-0 0-1 1-1 1-0 5-0 3-0
ISF	1-0 .0-1 1-1 1-0 5-0 3-0 5-0
ISF	1-0 0-1 1-1 1-0 5-0 3-0 5-0 1-0
SF	1-0 0-1 1-1 1-0 5-0 3-0 5-0 1-0
SF	1-0 0-1 1-1 1-0 5-0 3-0 5-0 1-0 3-4 3-0
SF	1-0 0-1 1-1 5-0 3-0 5-0 1-0 3-4 3-0 2-0
SF	1-0 0-1 1-1 1-0 5-0 3-0 5-0 1-0 3-4 3-0 2-0 0-1
SF	1-0 0-1 1-1 1-0 5-0 3-0 5-0 1-0 3-4 3-0 2-0 0-1 3-0
SF	1-0 0-1 1-1 1-0 5-0 3-0 5-0 1-0 3-4 3-0 2-0 0-1 3-0 2-1
SF	1-0 0-1 1-1 1-0 5-0 3-0 5-0 1-0 3-4 3-0 2-0 0-1 3-0 2-1 1-0
SF	1-0 0-1 1-1 1-0 5-0 3-0 5-0 1-0 3-4 3-0 2-0 0-1 3-0 2-1 1-0 2-7
SF	1-0 0-1 1-1 1-0 5-0 3-0 5-0 1-0 3-4 3-0 2-1 1-0 2-7 2-0
SF	1-0 0-1 1-1 1-0 5-0 3-0 5-0 1-0 3-4 3-0 2-0 0-1 3-0 2-1 1-0 2-7 2-0 2-0
SF	1-0 0-1 1-1 1-0 5-0 3-0 5-0 1-0 3-4 3-0 2-0 0-1 3-0 2-1 1-0 2-7 2-0 2-0 2-0
ISF	1-0 0-1 1-1 5-0 3-0 5-0 1-0 3-4 3-0 2-0 0-1 3-0 2-1 1-0 2-7 2-0 2-0 2-0 1-1
ISF 1 Itah	1-0 0-1 1-1 1-0 5-0 3-0 5-0 1-0 3-4 3-0 2-1 1-0 2-7 2-0 2-0 2-0 1-1 1-0
ISF	1-0 0-1 1-1 1-0 5-0 3-0 5-0 1-0 3-4 3-0 2-0 0-1 3-0 2-1 1-0 2-0 2-0 2-0 1-1 1-0
ISF	1-0 0-1 1-1 1-0 5-0 3-0 5-0 1-0 3-4 3-0 2-1 1-0 2-7 2-0 2-0 2-1 1-0 1-0 1-0 1-0 2-2
ISF 1 Itah	1-0 0-1 1-1 1-0 5-0 3-0 5-0 1-0 3-4 3-0 2-0 0-1 3-0 2-1 1-0 2-0 2-0 2-0 1-1 1-0



INDIVIDUAL GAME RECORDS CAL ERA

	NDIVIDU	AL (
	POINTS	
Pts. 47	Player vs. Opponent Malik Monk vs. North Carolina	Date 12-17-16
39	De'Aaron Fox vs. UCLA	3-24-17
37 35	Malik Monk vs. GEORGIA Jamal Murray vs. FLORIDA	1-31-17 2-6-16
35	Terrence Jones vs. AUBURN	1-11-11
34 33	Malik Monk at Ole Miss	12-29-16
33	Malik Monk vs. FLORIDA Jamal Murray at Vanderbilt	2-25-17 2-27-16
33	Jamal Murray vs. Ohio State	12-19-15
32 30	Doron Lamb vs. WINTHROP Tyler Ulis vs. Texas A&M	12-22-10 3-13-16
30	Brandon Knight vs. West Virginia	3-19-11
29 29	Julius Randle vs. BELMONT Terrence Jones vs. Oklahoma	12-21-13 11-22-10
29	Eric Bledsoe vs. East Tennessee St.	3-18-10
28 28	De'Aaron Fox vs. Alabama Aaron Harrison vs. ROBERT MORRIS	3-11-17 11-17-13
28	Archie Goodwin vs. MOREHEAD ST.	11-21-12
28	Anthony Davis vs. VANDERBILT	2-25-12
SEC: 37	, Malik Monk vs. GEORGIA, 1-31-17	
Postsea	ason: 39, De'Aaron Fox vs. UCLA, 3-24-17	
	ɹrney: 30, Tyler Ulis vs. Texas A&M, 3-13-16 Tourney: 39, De'Aaron Fox vs. UCLA, 3-24-17	
Rupp A	rena: 37, Malik Monk vs. GEORGIA, 1-31-1	7
On the	Road: 34, Malik Monk at Ole Miss, 12-29-1	6
	l: 47, Malik Monk vs. North Carolina, 12-17 ad: 34, Malik Monk at Ole Miss, 12-29-16	-10
Ranked	Opp.: 47, Malik Monk vs. North Carolina, 2	12-17-16
Sophor	nan: 47, Malik Monk vs. North Carolina, 12- more: 30, Tyler Ulis vs. Texas A&M, 3-13-16	17-16
Junior:	25, Derek Willis vs. TENNESSEE, 2-18-16	
Senior:	25, Alex Poythress at Alabama, 1-19-16 r: 25, Terrence Jones vs. ETSU, 11-12-10	
SÉC Op	ener: 34, Malik Monk at Ole Mis, 12-29-16	
**In so	me cases, the most recent occurrence is list	ed
MOST	POINTS IN AN SEC GAME	
Pts.	Player vs. Opponent	Date
37 35	Malik Monk vs. GEORGIA Jamal Murray vs. FLORIDA	1-31-17 2-6-16
35	Terrence Jones vs. AUBURN	1-11-11
34 33	Malik Monk at Ole Miss Malik Monk vs. FLORIDA	12-29-16 2-25-17
33	Jamal Murray at Vanderbilt	2-27-16
28 28	Jamal Murray vs. TENNESSEE Anthony Davis vs. VANDERBILT	2-18-16 2-25-12
27	Malik Monk vs. VANDERBILT	2-23-12
27	Malik Monk vs. SOUTH CAROLINA	1-21-17
27 27	De'Aaron Fox vs. ARKANSAS Tyler Ulis at South Carolina	1-7-17 2-13-16
27	Terrence Jones at LSU	1-28-12
27 27	Anthony Davis vs. ARKANSAS DeMarcus Cousins at South Carolina	1-17-12 1-26-10
26	Malik Monk vs. TEXAS A&M	1-3-17
26 26	Jamal Murray at South Carolina Aaron Harrison vs. OLE MISS	2-13-16 1-6-15
26	Andrew Harrison vs. TENNESSEE	1-18-14
26 26	James Young vs. MISSISSIPPI ST.	1-8-14
26	Kyle Wiltjer at Ole Miss Brandon Knight at Arkansas	1-29-13 2-23-11
Pts.	POINTS IN A HALF Player vs. Opponent	Date
30	Malik Monk ² vs. FLORIDA	2-25-17
27 27	Malik Monk ¹ vs. North Carolina Jamal Murray ² vs. Ohio State	12-17-16 12-19-15
24	Jamal Murray ² vs. Ohio State De'Aaron Fox ² vs. UCLA	3-24-17
24 23	Malik Monk ¹ at Ole Miss Malik Monk ² vs. GEORGIA	12-29-16 1-31-17
23	Julius Randle ² vs. Michigan St.	11-12-13
22	Terrence Jones ² vs. AUBURN	1-11-11
22	Eric Bledsoe ² vs. MOREHEAD ST. 1 - First Half; 2 - Second Half	11-13-09
	,	
MOST Pts.	POINTS OFF THE BENCH Player vs. Opponent	Date
35	Terrence Jones vs. AUBURN	1-11-11
32 27	Doron Lamb vs. WINTHROP Malik Monk vs. VANDERBILT	12-22-10 2-28-17
26	Kyle Wiltjer at Ole Miss	1-29-13
24 24	Shai Gilgeous-Alexander vs. LOUISVILLE	12-29-17
24 24	Kyle Wiltjer vs. LOYOLA Doron Lamb at North Carolina	12-22-11 12-4-10
23	Kyle Wiltjer vs. LIPSCOMB	12-15-12
21 20	Shai Gilgeous-Alexander vs. GEORGIA Doron Lamb at Ole Miss	12-31-17 2-1-11
20	Doron Lamb vs. ETSU	11-12-10
MOST	3-POINTERS MADE	
3's	Player vs. Opponent	Date
8	Malik Monk vs. North Carolina Jamal Murray vs. FLORIDA	12-17-16 2-6-16
0	Fric Bladena ve FTSII	2-0-10

8

13

Eric Bledsoe vs. ETSU

Player vs. Opponent Tyler Ulis at Arkansas

De'Aaron Fox vs. UCLA Julius Randle at Ole Miss

Julius Randle vs. BELMONT

MOST FREE THROWS

12	Shai Gilgeous-Alexander vs. GEORGIA	12-31-17
12	Tyler Ulis at Tennessee	2-2-16
12	Dakari Johnson vs. UT ARLINGTON	11-25-14
12	Archie Goodwin at Ole Miss	1-29-13
12	Archie Goodwin vs. MOREHEAD ST.	11-21-12
12	Anthony Davis vs. LOUISVILLE	12-31-11
MOST	REBOUNDS	
Rebs	Player vs. Opponent	Date
19	Michael Kidd-Gilchrist vs. LOUISVILLE	12-31-11
18	Bam Adebayo vs. Northern Kentucky	3-17-17
18	Anthony Davis vs. CHATTANOOGA	12-17-11
18	DeMarcus Cousins vs. LOUISVILLE	1-2-10
18	Patrick Patterson vs. RIDER	11-21-09
18	DeMarcus Cousins vs. SAM HOUSTON ST.	11-19-09
17	Terrence Jones vs. Notre Dame	12-8-10
17	Terrence Jones at Washington	11-23-10
16	Wenyen Gabriel vs. AUBURN	1-14-17
16	Julius Randle vs. LSU	3-14-14
16	Julius Randle vs. UNC ASHEVILLE	11-8-13
16	Nerlens Noel vs. BAYLOR	12-1-12
16	Anthony Davis vs. Kansas	4-2-12
16	Anthony Davis vs. LITTLE ROCK	1-3-12
15	Nick Richards vs. FORT WAYNE	11-22-17
15	Bam Adebayo vs. FLORIDA	2-25-17
15	Bam Adebayo at Missouri	2-21-17
15	Julius Randle vs. Kansas State	3-21-14
15	Julius Randle at South Carolina	3-1-14
15	Julius Randle vs. LSU	2-22-14
15	Julius Randle vs. CLEVELAND STATE	11-25-13
15	Julius Randle vs. R. MORRIS	11-17-13
15	Anthony Davis vs. ST. JOHN'S	12-1-11
15	Terrence Jones vs. UConn	4-2-11
15	DeMarcus Cousins vs. Tennessee	3-13-10
SEC: 16	Wanyon Cabriel vs. ALIPLIPM 1 14 17	

SEC: 16, Wenyen Gabriel, vs. AUBURN, 1-14-17
Postseason: 18, Bam Adebayo, vs. NKU, 3-17-17
SEC Tourney: 16, Julius Randle vs. LSU, 3-14-14
NCAA Tourney: 18, Bam Adebayo, vs. NKU, 3-17-17
Rupp Arena: 19, M. Kidd-Gilchrist vs. LOUISVILLE, 12-31-11
On the Road: 17, Terrence Jones at Wash., 11-23-10
SEC Road: 15, Bam Adebayo at Missouri, 2-21-17
Ranked Opp.: 19, M. Kidd-Gilchrist vs. LOUISVILLE, 12-31-11
Freshman: 19, M. Kidd-Gilchrist vs. LOUISVILLE, 12-31-11
Sophomore: 14, Isaiah Briscoe at Tennessee, 1-24-17
Junior: 18, Patrick Patterson vs. RIDER, 11-21-09
Senior: 14, Josh Harrellson at Arkansas, 2-23-11
Opener: 16, Julius Randle vs. UNC ASHEVILLE, 11-8-13
SEC Opener: 12, W. Cauley-Stein vs. OLE MISS, 1-6-15
**In some cases, the most recent occurrence is listed

Rebs	OFFENSIVE REBOUNDS Player vs. Opponent	Date
9	Willie Cauley-Stein vs. ARKANSAS	2-27-14
9	DeMarcus Cousins vs. OLE MISS	2-2-10
9	Patrick Patterson vs. RIDER	11-21-09
8	Bam Adebayo vs. UT MARTIN	11-25-16
8	Dakari Johnson vs. GRAND CANYON	11-14-14
8	DeMarcus Cousins vs. VANDERBILT	1-30-10
8	Patrick Patterson at Indiana	12-12-09
8	DeMarcus Cousins vs. S. HOUSTON ST.	11-19-09
MOST DEFENSIVE REPOLINDS		

MOST DEFENSIVE KEBOONDS			
Rebs	Player vs. Opponent	Date	
15	Terrence Jones vs. Notre Dame	12-8-10	
14	DeMarcus Cousins vs. LOUISVILLE	1-2-10	
13	Anthony Davis vs. LSU	3-9-12	
13	Michael Kidd-Gilchrist vs. LOUISVILLE	12-31-11	
13	Anthony Davis vs. CHATTANOOGA	12-17-11	
13	Terrence Jones vs. Washington	11-23-10	
12	Bam Adebayo vs. Northern Kentucky	3-17-17	
12	Karl-Anthony Towns vs. GEORGIA	2-3-15	
12	Julius Randlé vs. Kansas State	3-21-14	
12	Anthony Davis vs. Kansas	4-2-12	
12	Anthony Davis vs. Louisville	3-31-12	
12	Anthony Davis vs. LITTLE ROCK	1-3-12	

MOST ASSISTS		
Assts.	Player vs. Opponent	Date
16	John Wall vs. HARTFORD	12-29-09
14	Tyler Ulis vs. LSU	3-5-16
14	John Wall vs. UNC Asheville	11-30-09
12	De'Aaron Fox vs. STEPHEN F. AUSTIN	11-11-16
12	Tyler Ulis at South Carolina	2-13-16
11	Isaiah Briscoe at Ole Miss	12-29-16
11	De'Aaron Fox vs. CLEVELAND ST.	11-23-16
11	Tyler Ulis at Florida	3-1-16
11	Tyler Ulis at Texas A&M	2-20-16
11	Tyler Ulis vs. FLORIDA	2-6-16
11	John Wall vs. East Tennessee State	3-18-10
11	John Wall vs. RIDER	11-21-09
SEC: 1/	Tyler Illis vs. ISII 3-5-16	

SEC: 14, Tyler Ulis vs. LSU, 3-5-16
Postseason: 11, J. Wall vs. E. Tennessee State, 3-18-10
SEC Tourney: 9, Andrew Harrison vs. Georgia, 3-15-14
NCAA Tourney: 11, J. Wall vs. E. Tennessee St., 3-18-10
Rupp Arena: 16, John Wall vs. HARTFORD, 12-29-09
On the Road: 12, Tyler Ulis, at South Carolina, 2-13-16
SEC Road: 12, Tyler Ulis, at South Carolina, 2-13-16
Ranked Opp.: 12, Tyler Ulis, at South Carolina, 2-13-16
Freshman: 16, John Wall vs. HARTFORD, 12-29-09
Sophomore: 14, Tyler Ulis vs. LSU, 3-5-16
Junior: 9, DeAndre Liggins vs. WINTHROP, 12-22-10
Senior: 10, Julius Mays vs. LAFAYETTE, 11-16-12
Opener: 12, De'Aaron Fox vs. SFA, 11-11-16
SEC Onener: 11 Isaiah Briscoe at Ole Miss 12-29-16

MOST POINTS-REBOUNDS-ASSISTS			
P-R-A	Player vs. Opponent	Date	
49 (47-0-2)	Malik Monk vs. UNC	12-17-16	
47 (27-17-3)	Terrence Jones vs. Notre Dame	12-8-10	
46 (39-3-4)	De'Aaron Fox vs. UCLA	3-24-17	
45 (29-13-3)	Terrence Jones vs. Oklahoma	11-22-10	
45 (27-18-0)	DeMarcus Cousins vs. S. HOUSTON	11-19-09	
44 (24-19-1)	Michael Kidd-Gilchrist vs. LOUISVIL	LE 12-31-11	
43 (33-9-2)	Jamal Murray at Vanderbilt	2-27-16	
43 (35-8-0)	Terrence Jones vs. AUBURN	1-11-11	
42 (33-4-5)	Malik Monk vs. FLORIDA	2-25-17	
42 (23-11-8)	Isaiah Briscoe vs. GEORGIA	1-31-17	
42 (35-6-1)	Jamal Murray vs. FLORIDA	2-6-16	
41 (25-15-1)	Nick Richards vs. FORT WAYNE	11-22-17	
41 (37-3-1)	Malik Monk vs. GEORGIA	1-31-17	
41 (34-6-1)	Malik Monk at Ole Miss	12-29-16	
41 (26-10-5)	James Young vs. MISSISSIPPI STATE	1-8-14	
41 (27-13-1)	Julius Randle vs. Michigan State	11-12-13	
41 (27-14-0)	Anthony Davis vs. ARKANSAS	1-17-12	

MOST MINUTES WITHOUT A TURNOVER		
Mins.	Player vs. Opponent	Date
44	Darius Miller at Arkansas	2-23-11
41	Aaron Harrison vs. LSU	2-22-14
40	Tyler Ulis vs. Duke	11-17-15
40	Aaron Harrison vs. OLE MISS	1-6-15
40	Alex Poythress vs. MISSOURI	2-23-13
39	Nerlens Noel vs. TEXAS A&M	1-12-13
39	Ryan Harrow at Louisville	12-29-12
39	Anthony Davis vs. ALABAMA	1-21-12
39	M. Kidd-Gilchrist vs. LOUISVILLE	12-31-11
38	Aaron Harrison at LSU	1-28-14
38	Patrick Patterson vs. Mississippi State	3-14-10

MOST BLOCKED SHOTS		
Blks.	Player vs. Opponent	Date
12	Nerlens Noel at Ole Miss	1-29-13
9	Willie Cauley-Stein vs. BOISE STATE	12-10-13
9	Willie Cauley-Stein vs. Providence	12-1-13
8	Nerlens Noel at Alabama	1-22-13
8	Anthony Davis at South Carolina	2-4-12
8	Anthony Davis vs. ST. JOHN'S	12-1-11
7	Karl-Anthony Towns vs. VANDERBILT	1-20-15
7	Willie Cauley-Stein vs. E. MICHIGAN	11-27-13
7	Willie Cauley-Stein vs. MISSOURI	2-23-13
7	Nerlens Noel at Auburn	1-19-13
7	Nerlens Noel vs. TEXAS A&M	1-12-13
7	Nerlens Noel vs. LIPSCOMB	12-15-12
7	Nerlens Noel vs. PORTLAND	12-8-12
7	Anthony Davis vs. Western Kentucky	3-15-12
7	Anthony Davis at Vanderbilt	2-11-12
7	Anthony Davis vs. TENNESSEE	1-31-12
7	Anthony Davis vs. ARKANSAS	1-17-12
7	Anthony Davis vs. SOUTH CAROLINA	1-7-12
7	Anthony Davis vs. Kansas	11-15-11

SEC: 12, Nerlens Noel at Ole Miss, 1-29-13
Postseason: 7, A. Davis vs. Western Kentucky, 3-15-12
SEC Tourney: 6, Anthony Davis vs. LSU, 3-11-12
NCAA Tourney: 7, A. Davis vs. Western Kent., 3-15-12
Rupp Arena: 9, W. Cauley-Stein vs. BOISE ST., 12-10-13
On the Road: 12, Nerlens Noel at Ole Miss, 1-29-13
SEC Road: 12, Nerlens Noel at Ole Miss, 1-29-13
Ranked Opp.: 12, Nerlens Noel at Ole Miss, 1-29-13
Freshman: 12, Nerlens Noel at Ole Miss, 1-29-13
Sophomore: 9, W. Cauley-Stein vs. BOISE ST., 12-10-13
Junior: 4, Willie Cauley-Stein vs. ARKANSAS, 2-28-15
Senior: 6, Josh Harrellson vs. PENN, 1-3-11
Opener: 5, Anthony Davis vs. MARIST, 11-11-11
SEC Opener: 7, A. Davis vs. SOUTH CAROLINA, 1-7-12
**In some cases, the most recent occurrence is listed

MOST STEALS

5
L4
L2
)9
-09
16
L5
L4
L
-10

SEC: 6, Tyler Ulis vs. OLE MISS, 1-2-16
Postseason: 5, John Wall vs. Mississippi State, 3-14-10
SEC Tourney: 5, John Wall vs. Mississippi State, 3-14-10
NCAA Tourney: 4, An. Harrison vs. W. Virginia, 3-26-15
Rupp Arena: 6, Tyler Ulis vs. OLE MISS, 1-2-16
On the Road: 5, Darius Miller at Portland, 11-19-10
SEC Road: 3, Fox/Monk at Ole Miss, 12-29-16
Ranked Opp.: 5, Malik Monk vs. UCLA, 12-3-16
Freshman: 6, Nerlens Nodel vs. BAYLOR, 12-1-12
Sophomore: 6, Tyler Ulis vs. OLE MISS, 1-2-16
Junior: 5, Willie Cauley-Stein vs. TEXAS, 12-5-14
Senior: 4, Dominique Hawkins vs. Arkansas, 3-12-17
Opener: 4, Knox/Gilgeous-Alexander vs.UTAH VALLEY, 11-10-17
SEC Opener: 6, Tyler Ulis vs. OLE MISS, 1-2-16



3-18-10

Date 1-21-16

3-24-17 2-18-14

12-21-13

TEAM GAME RECORDS CAL ERA

MOST POINTS			
Pts.(Score)	Opp.	Date	
115 (115-69)	vs. Arizona State	11-28-16	
111 (111-76)	UT MARTIN	11-25-16	
110 (110-75)	AUBURN	2-21-15	
108 (108-58)	MARIST	11-11-11	
107 (107-73)	UIC	11-26-17	
105 (105-76)	UT ARLINGTON	11-19-13	
104 (104-75)	LIU BROOKLYN	11-23-12	
104 (104-61)	HARTFORD	12-29-09	
103 (103-100)	vs. North Carolina	12-17-16	
102 (102-90)	vs. Indiana	3-23-12	
102 (102-92)	SAM HOUSTON ST.	11-19-09	

MOST POINTS IN A LOSS

Pts.(Score)	Орр.	Date
92 (97-92)	UCLA	12-3-16
85 (85-87)	at Arkansas	1-14-14
84 (90-84)	at Kansas	1-30-16
82 (87-82)	at LSU	1-28-14
80 (82-80)	at Tennessee	1-24-17
77 (79-77)	at Texas A&M	2-20-16
77 (87-77)	at UCLA	12-3-15
77 (77-82)	at North Carolina	12-14-13
77 (77-80)	at Louisville	12-19-12
76 (76-77)	at Arkansas	2-23-11

MOST POINTS IN A WIN OVER AP RANKED TEAM

Pts.(Score)	Орр.	Date
103 (103-100)	vs. North Carolina	12-17-16
102 (102-90)	vs. Indiana	3-23-12
87 (87-74)	at Ole Miss	1-29-13
86 (86-75)	vs. UCLA	3-24-17
85 (85-69)	SOUTH CAROLINA	1-21-17
85 (85-75)	OLE MISS	2-2-10
85 (85-72)	VANDERBILT	1-30-10
84 (84-67)	ARKANSAS	2-28-15
84 (84-70)	NORTH CAROLINA	12-13-14
82 (82-77)	vs. Texas A&M	3-13-16
82 (82-70)	vs. Baylor	3-25-12

MOST PTS. AT NEUTRAL SITE

Pts.(Score)	Opp.	Date
115 (115-69)	vs. Arizona State	11-28-16
103 (103-100)	vs. North Carolina	12-17-16
102 (102-90)	vs. Indiana	3-23-12
100 (100-71)	vs. ETSU	3-18-10
96 (96-73)	vs. Hofstra	12-11-16
94 (94-57)	vs. UNC Asheville	11-30-09
93 (93-76)	vs. Monmouth	12-9-17
93 (93-80)	vs. Georgia	3-12-16
91 (91-67)	vs. Auburn	3-14-15
90 (90-60)	vs. Wake Forest	3-20-10

MOST PTS. IN NCAA TOURNEY

Pis.(Score)	орр.	Date
102 (102-90)	vs. Indiana	3-23-12
100 (100-71)	vs. ETSU	3-18-10
90 (90-60)	vs. Wake Forest	3-20-10
87 (87-71)	vs. Iowa State	3-17-12
86 (86-75)	vs. UCLA	3-24-17
85 (85-57)	vs. Stony Brook	3-17-16
82 (82-70)	vs. Baylor	3-25-12
81 (81-66)	vs. Western Kentu	cky3-15-12
79 (79-70)	vs. NKU	3-17-17
79 (79-56)	vs. Hampton	3-19-15

MOST PTS. IN SEC TOURNEY

Pts.(Score)	Орр.	Date
93 (93-80)	vs. Georgia	3-12-16
91 (91-67)	vs. Auburn	3-14-15
85 (85-59)	vs. Alabama	3-11-16
85 (85-67)	vs. LSU	3-14-14
82 (82-65)	vs. Arkansas	3-12-17
82 (82-77)	vs. Texas A&M	3-13-16
79 (79-74)	vs. Alabama	3-11-17
78 (78-63)	vs. Arkansas	3-15-15
75 (75-66)	vs. Ole Miss	3-11-11
75 (75-74)	vs. Miss. State	3-14-10

MOST PTS. IN RUPP ARENA WIN

Pts.(Score)	Орр.	Date
111 (111-76)	UT MARTIN	11-25-16
110 (110-75)	AUBURN	2-21-15
108 (108-58)	MARIST	11-11-11
107 (107-73)	UIC	11-26-17
105 (105-76)	UT ARLINGTON	11-19-13
104 (104-75)	LIU BROOKLYN	11-23-12

104 (104-61)	HARTFORD	12-29-09
102 (102-92)	SAM HOUSTON ST.	11-19-09
101 (101-70	CLEVELAND STATE	11-23-16
101 (101-49)	LAFAYETTE	11-16-12
101 (101-70)	ARKANSAS	1-23-10

MOST PTS. IN ROAD GAME WIN

Pts.(Score)	Орр.	Date
99 (99-76)	at Ole Miss	12-29-16
90 (90-73)	at Indiana	12-12-09
89 (89-62)	at South Carolina	2-13-16
89 (89-77)	at Florida	1-12-10
88 (88-81)	at Mississippi St.	1-17-17
88 (88-79)	at Florida	3-1-16
87 (87-81)	at Vanderbilt	1-10-17
87 (87-74)	at Ole Miss	1-29-13
86 (86-52)	at South Carolina	2-4-12

MOST POINTS IN A HALF

MOST FOINTS IN A HALF			
Pts.	Орр.	Date	
63 ²	UT ARLINGTON	11-19-13	
63 ²	MARIST	11-11-11	
60 ¹	at Ole Miss	12-29-16	
58 ¹	vs. Arizona State	11-28-16	
58 ²	UT MARTIN	11-25-16	
58 ²	AUBURN	2-21-15	
57 ²	vs. Arizona State	11-28-16	
57 ¹	ARKANSAS	1-23-10	
57 ¹	HARTFORD	12-29-09	
56 ²	ARKANSAS	1-7-17	
56 ¹	vs. North Carolina	12-17-16	
56 ¹	CLEVELAND STATE	11-23-16	
56 ¹	DREXEL	12-21-09	
1 - First Half; 2 - 1	Second Half		

FEWEST POINTS

FEVVEST	PUINIS	
Pts.(Score)	Орр.	Date
48 (48-64)	vs. Vanderbilt	3-15-13
50 (50-64)	at Notre Dame	11-29-12
52 (52-69)	at Florida	2-12-13
54 (54-60)	vs. UConn	4-7-14
55 (55-48)	ALABAMA	3-4-14
55 (55-59)	at Alabama	1-22-13
55 (55-64)	BAYLOR	12-1-12
55 (55-56)	vs. UConn	4-2-11
56 (56-49)	vs. Kansas State	3-21-14
56 (56-46)	COLUMBIA	12-10-14

FEWEST POINTS IN A WIN

Pts.(Score)	Орр.	Date
55 (55-48)	ALABAMA	3-4-14
56 (56-49)	vs. Kansas State	3-21-14
56 (56-46)	COLUMBIA	12-10-14
57 (57-44)	at Georgia	1-24-12
58 (58-50)	at Louisville	12-27-14
58 (58-38)	PROVIDENCE	11-30-14
58 (58-43)	at South Carolina	1-24-14
58 (58-56)	at Vanderbilt	2-20-10
59 (59-57)	vs. Princeton	3-1-11
60 (60-58)	at Vanderbilt	1-10-13
60 (60-51)	vs. LSU	3-9-12

FEWEST PTS AT NEUTRAL SITE

FEWEST PIS. AT NEUTRAL SITE		
Pts.(Score)	Орр.	Date
48 (48-64)	vs. Vanderbilt	3-15-13
54 (54-60)	vs. UConn	4-7-14
55 (55-56)	vs. UConn	4-2-11
56 (56-49)	vs. Kansas State	3-21-14
59 (59-57)	vs. Princeton	3-17-11
60 (60-61)	vs. Florida	3-16-14
60 (60-51)	vs. LSU	3-9-12
61 (61-65)	vs. Kansas	11-14-17
62 (62-67)	vs. Baylor	12-6-13
62 (62-60)	vs. Ohio State	3-25-11
62 (62-45)	vs. Cornell	3-25-10
62 (62-52)	vs. Old Dominion	11-20-11

FEWEST POINTS IN NCAA

Pts.(Score)	Орр.	Date
54 (54-60)	vs. UConn	4-7-14
55 (55-56)	vs. UConn	4-2-11
56 (56-49)	vs. Kansas State	3-21-14
59 (59-57)	vs. Princeton	3-17-11
62 (62-60)	vs. Ohio State	3-25-11
62 (62-45)	vs. Cornell	3-25-10
64 (64-71)	vs. Wisconsin	4-4-15
64 (64-51)	vs. Cincinnati	3-21-15
65 (65-62)	vs. Wichita State	3-19-17
66 (66-73)	vs West Virginia	3-27-10

67 (67-73)	vs. Indiana	3-19-16
67 (67-59)	vs. Kansas	4-2-12

FEWEST PTS. IN SEC TOURNEY

Pts.(Score)	Орр.	Date
48 (48-64)	vs. Vanderbilt	3-15-13
60 (60-61)	vs. Florida	3-16-14
60 (60-51)	vs. LSU	3-9-12
64 (64-49)	vs. Florida	3-13-15
64 (64-71)	vs. Vanderbilt	3-11-12
70 (70-58)	vs. Georgia	3-15-14
70 (70-54)	vs. Florida	3-13-11
71 (71-60)	vs. Georgia	3-10-17
72 (72-58)	vs. Alabama	3-12-11

FEWEST PTS. IN RUPP ARENA

Pts.(Score)	Орр.	Date
55 (55-64)	BAYLOR	12-1-12
56 (56-46)	COLUMBIA	12-10-14
58 (58-38)	PROVIDENCE	11-30-14
61 (61-57)	FLORIDA	3-9-13

FEWEST PTS. IN ROAD GAME

FEWEST PIS. IN ROAD GAINE		
Pts.(Score)	Орр.	Date
50 (50-64)	at Notre Dame	11-29-12
52 (52-69)	at Florida	2-12-13
55 (55-48)	at Alabama	3-4-14
55 (55-59)	at Alabama	1-22-13
57 (57-59)	at Robert Morris	3-19-13
57 (57-44)	at Georgia	1-24-12
58 (58-50)	at Louisville	12-27-14
58 (58-43)	at South Carolina	1-24-14
58 (58-88)	at Tennessee	2-16-13
58 (58-56)	at Vanderbilt	2-20-10

FEWEST POINTS IN A HALF

I E W E ST I O II W I S II W A II A EI		
Pts.	Opp.	Date
19 ²	at Georgia	1-24-12
21 ¹	vs. UConn	4-2-11
22 ¹	at Louisville	12-27-14
22 ²	at Alabama	1-22-13
22 ¹	at Tennessee	3-6-11
23 ¹	COLUMBIA	12-10-14
23 ²	vs. UConn	4-7-14
23 ¹	vs. Vanderbilt	3-15-13
23 ²	vs. Maryland	11-9-12
23 ¹	vs. UConn	12-9-09
1 - First Hal	f: 2 - Second Half	

MOST FIELD GOALS

FGs.	Opp.	Date
46	MARIST	11-11-11
44	vs. Arizona State	11-28-16
44	AUBURN	2-21-15
42	UIC	11-26-17
42	LIU-BROOKLYN	11-23-12
41	UT MARTIN	11-25-16
41	HARTFORD	12-29-09
40	vs. North Carolina	12-17-16
40	LAFAYETTE	11-16-12
38	CLEVELAND STATE	11-23-16
38	LSU	3-5-16
38	vs. Wake Forest	3-20-10

FEWEST FIELD GOALS

FGs.	Орр.	Date
14	at South Carolina	3-1-14
16	ALABAMA	3-4-14
17	GEORGIA	12-31-17
17	LOUISVILLE	12-31-11
17	at Auburn	2-12-14
18	vs. LSU	3-9-12
18	vs. Vanderbilt	3-15-13
18	vs. Florida	3-16-14
18	vs. UConn	4-7-14
18	at Texas A&M	1-10-15
18	at South Carolina	1-24-15

MOST FIELD-GOAL ATTEMPTS

FGs.	Opp.	Date
84	vs. Arizona State	11-28-16
80	UCLA	12-3-16
77	ARKANSAS	1-23-10
76	ARKANSAS	2-27-14
75	MARIST	11-11-11
74	at Ole Miss	12-29-16
74	vs. North Carolina	12-17-16
74	UT MARTIN	11-25-16

FEWEST FIELD-GOAL ATTEMPTS

Gs.	Opp.	Date
39	at South Carolina	1-24-15
10	at Robert Morris	3-19-13
11	ALABAMA	1-31-15
11	TENNESSEE	1-31-12
12	FLORIDA	2-15-14
12	vs. Providence	12-1-13
12	vs. LSU	3-9-12
12	vs. Cleveland State	11-24-09

MOST FREE THROWS

FTs.	Орр.	Date
35	vs. Indiana	3-23-12
33	at South Carolina	3-1-14
32	LOUISVILLE	12-31-11
31	MOREHEAD STATE	11-21-12
31	INDIANA	12-11-10
30	vs. Auburn	3-14-15
30	UNC ASHEVILLE	11-8-13
30	vs. Baylor	3-25-12
29	ILLINOIS STATE	11-30-15
29	at North Carolina	12-14-13

FEWEST FREE THROWS

LVVLS1 1 IXEL 111IXOVVS		
FTs.	Орр.	Date
3	ETSU	11-17-17
4	vs. UConn	4-2-11
4	VANDERBILT	1-23-16
5	vs. Michigan	3-30-14
5	at Florida	2-12-13
5	at Alabama	1-22-13
5	vs. Princeton	3-17-11
7	at LSU	1-3-18
7	at LSU	2-10-15
7	vs. UCLA	12-20-14
7	at Florida	3-4-12
7	at Georgia	1-24-12
7	vs. Wake Forest	3-20-10

MOST FREE-THROW ATTEMPTS

— .		
FTs.	Орр.	Date
48	UNC ASHEVILLE	11-8-13
46	ILLINOIS STATE	11-30-15
44	vs. Baylor	3-25-12
44	INDIANA	12-11-10
43	at North Carolina	12-14-13
43	LOUISVILLE	12-31-11
42	at South Carolina	3-1-14
41	vs. LSU	3-14-14
41	MOREHEAD STATE	11-21-12

FEWEST FREE-THROW ATTEMPTS

Ts.	Opp.	Date
5	VANDERBILT	1-23-16
LO	vs. Wisconsin	4-4-15
L1	at LSU	2-10-15
L1	vs. Michigan	3-30-14
l1	MISSISSIPPI STATE	2-27-13
L1	at Florida	2-12-13
L1	at Alabama	1-22-13
L1	at Florida	3-4-12
L1	GEORGIA	3-1-12
L1	FLORIDA	2-7-12
l1	vs. Princeton	3-17-11

MOST 3-POINTERS

3s.	Opp.	Date
15	GEORGIA	3-1-12
15	vs. East Tennessee State	3-18-10
14	HARTFORD	12-29-09
13	TEXAS A&M	1-3-17
13	vs. Alabama	3-11-16
13	EAST TENNESSEE STATE	11-12-10
12	FLORIDA	2-6-16
12	vs. UCLA	12-20-14
12	CHATTANOOGA	12-17-11
12	vs. North Carolina	3-27-11
12	WINTHROP	12-22-10
12	VANDERBILT	1-30-10

FEWEST 3-POINTERS

	LOI O I OIITI LITO	
3s.	Орр.	Date
1	at Vanderbilt	1-10-17
1	Texas	12-5-14
1	LSU	2-22-14
1	vs. LSU	3-9-12
1	Tennessee	1-31-12
1	vs. Alabama	3-12-10



TEAM GAME RECORDS CAL ERA

MOST 3-POINT ATTEMPTS		
3s.	Орр.	Date
33	CHATTANOOGA	12-17-11
33	vs. East Tennessee S	tate 3-18-10
33	ARKANSAS	1-23-10
32	vs. West Virginia	3-27-10
28	vs. Arizona State	11-28-16
28	at Texas A&M	1-10-15
28	ALABAMA	3-4-14
28	vs. Vanderbilt	3-11-12
28	HARTFORD	12-29-09
27	CEORCIA	2 1 12

FEWEST 3-POINT ATTEMPTS

3s.	Орр.	Date
5	vs. Wisconsin	4-4-15
5	vs. Wisconsin	4-5-14
5	at Tennessee	1-14-12
6	FLORIDA	3-7-15
6	Vanderbilt	1-20-15
7	at Missouri	1-29-15
7	PROVIDENCE	11-30-14
7	vs. Louisville	3-31-12
7	at Indiana	12-10-11

MOST REBOUNDS

Rebs.	Opp.	Date
59	vs. Arizona State	11-28-16
59	ARKANSAS	1-23-10
57	LOUISVILLE	12-31-11
56	ROBERT MORRIS	11-17-13
54	NJIT	11-14-15
53	TROY	11-20-17
53	at Texas A&M	1-10-15
53	MONTANA STATE	11-23-14
53	at Mississippi State	2-16-10
53	at LSU	2-6-10

FEWEST REBOUNDS

Reps.	Opp.	Date
21	ALABAMA	1-31-15
21	at Tennessee	2-16-13
22	vs. Wisconsin	4-4-15
24	GEORGIA	2-3-15
24	NORTH CAROLINA	12-13-14
24	TENNESSEE	1-18-14
25	vs. Baylor	12-6-13
25	at Robert Morris	3-19-13

MOST OFFENSIVE REBOUNDS

keps.	Opp.	Date
26	ARKANSAS	2-27-14
24	GRAND CANYON	11-14-14
24	vs. West Virginia	3-27-10
22	NJIT	11-14-15
22	at Auburn	2-2-14
22	ARKANSAS	1-23-10
21	VALPARAISO	12-7-16
21	COLUMBIA	12-10-14
21	at South Carolina	3-1-14
21	BAYLOR	12-1-12
21	at Indiana	12-12-09

FEWEST OFFENSIVE REBOUNDS

Rebs.	Opp.	Date
3	at South Carolina	1-24-14
5	GEORGIA	2-3-15
5	ALABAMA	1-31-15
5	MISSISSIPPI STATE	2-15-11
5	GEORGIA	1-29-11

MOST DEFENSIVE REBOUNDS

Rebs.	Opp.	Date
39	vs. Arizona State	11-28-16
39	ROBERT MORRIS	11-17-13
39	EASTERN MICHIGAN	1-2-13
38	TROY	11-20-17
38	vs. Hampton	3-19-15
38	EASTERN KENTUCKY	12-7-14
38	vs. Cleveland State	11-24-09
37	at Texas A&M	1-10-15
37	LOUISVILLE	12-31-11
37	ARKANSAS	1-23-10
36	vs. FLORIDA	2-25-17
36	at Florida	3-1-16
36	RADFORD	11-23-11
36	MARIST	11-11-11

FEWEST DEFENSIVE REBOUNDS

Rebs.	Opp.	Date
9	at Tennessee	2-16-13
13	NORTH CAROLINA	12-13-14
15	vs. Baylor	12-6-13
15	at Alabama	1-18-11
16	vs. Wisconsin	4-4-15
16	ALABAMA	1-31-15
16	TEXAS A&M	1-12-13
16	at Auburn	1-11-12
16	vs. UConn	11-24-10

MOST ASSISTS

4-2-11

Assts.	Opp.	Date
33	vs. Arizona State	11-28-16
30	HARTFORD	12-29-09
28	LIU-BROOKLYN	11-23-12
28	vs. UNC Asheville	11-30-09
25	CLEVELAND STATE	11-23-16
25	AUBURN	2-21-15
25	vs. UCLA	12-20-14
24	at Ole Miss	12-29-16
24	UT MARTIN	11-25-16
24	BOSTON	11-21-14
24	MARIST	11-11-11
24	vs. East Tennessee Sta	ate 3-18-10

FEWEST ASSISTS

FEWEST ASSISTS			
Assts.	Opp.	Date	
5	LSU	2-22-14	
6	VANDERBILT	3-1-11	
7	at Florida	2-4-17	
7	vs. Wisconsin	4-4-15	
7	vs. Florida	3-13-15	
7	ARKANSAS	2-27-14	
7	at Auburn	2-12-14	
7	BOISE STATE	12-10-13	
7	vs. Vanderilt	3-15-13	
7	VANDERBILT	2-20-13	
7	at Tennessee	1-14-12	
7	vs. Washington	11-23-10	

MOST TURNOVERS

TOs.	Орр.	Date
24	MOREHEAD STATE	11-13-09
23	SAM HOUSTON STATE	11-19-09
22	ETSU	11-17-17
21	LOUISVILLE	12-31-11
21	vs. Old Dominion	11-20-11
21	NORTH CAROLINA	12-5-09
20	EASTERN MICHIGAN	11-27-13
20	ALBANY	11-13-15
20	vs. Cleveland State	11-24-09

FEWEST TURNOVERS

TOs.	Opp.	Date
3	at Georgia	3-3-15
3	at South Carolina	2-4-12
4	ALABAMA	2-23-16
4	COLUMBIA	12-10-14
4	vs. Wisconsin	4-5-14
4	PORTLAND	11-26-11
5	vs. Georgia	3-12-16
5	at Vanderbilt	2-27-16
5	ALABAMA	1-31-15

MOST BLOCKS

Blks.	Орр.	Date
18	ST. JOHN'S	12-1-11
15	vs. Stony Brook	3-17-16
14	at Georgia	3-3-10
13	vs. UCLA	12-20-14
13	at Ole Miss	1-29-13
13	ARKANSAS	1-17-12
13	vs. Kansas	11-15-11
13	MARIST	11-11-11

FEWEST BLOCKS

I E VV E S I DEOCKS		
Blks.	Орр.	Date
1	at Vanderbilt	1-10-17
1	vs. Alabama	3-11-16
1	at LSU	1-5-16
1	WRIGHT STATE	11-20-15
1	ALABAMA	1-31-15
1	at Missouri	1-29-15
1	vs. Wisconsin	4-5-14
1	at Florida	3-8-14

MOST STEALS

Stls.	Орр.	Date
15	LAFAYETTE	11-16-12
13	OLE MISS	1-2-16
13	vs. UConn	12-9-09
12	STEPHEN F. AUSTIN	11-11-16
12	BOSTON	11-24-15
12	NORTH CAROLINA	12-13-14
12	PROVIDENCE	11-30-14
12	LIPSCOMB	12-15-12
12	PORTLAND	11-26-11
12	vs. Cornell	3-25-10
12	GEORGIA	1-9-10
12	vs. UNC Asheville	11-30-09

FEWEST STEALS

Stls.	Орр.	Date
0	vs. Baylor	12-6-13
1	vs. Michigan State	11-12-13
1	at Robert Morris	3-19-13
1	vs. West Virginia	3-19-11
1	FLORIDA	2-26-11

MOST PERSONAL FOULS

Fls.	Орр.	Date
33	at Kansas	1-30-16
31	at Arkansas	1-14-14
31	at North Carolina	12-14-13
29	at South Carolina	3-1-14
28	VANDERBILT	1-30-10
27	vs. Hofstra	12-11-16
27	at Florida	3-1-16
27	at UCLA	12-3-15
27	vs. West Virginia	3-27-10
	_	

FEWEST PERSONAL FOULS

I E TO E ST I E ROOMAE I OOES		
Fls.	Opp.	Date
7	HARTFORD	12-29-09
8	MONTANA STATE	11-23-14
8	LAFAYETTE	11-16-12
8	vs. Florida	3-10-12
8	vs. Princeton	3-17-11
8	WINTHROP	12-22-10
8	DREXEL	12-21-09
8	vs. UNC Asheville	11-30-09

HIGHEST FIELD-GOAL PCT.

Pct.	Орр.	Date
.677	LIU-BROOKLYN	11-23-12
.667	UIC	11-26-17
.647	AUBURN	2-21-15
.645	LAFAYETTE	11-16-12
.643	vs. Providence	12-1-13
.614	SOUTH CAROLINA	2-5-13
.613	MARIST	11-11-11
.603	vs. Wake Forest	3-20-10
.603	HARTFORD	12-29-09
.600	FORT WAYNE	11-22-17
.600	SAM HOUSTON STATE	11-19-09

LOWEST FIELD-GOAL PCT.

PCt.	Opp.	Date
.269	at South Carolina	3-1-14
.281	at Texas A&M	1-10-15
.296	BAYLOR	12-1-12
.298	LOUISVILLE	12-31-11
.309	at Auburn	2-12-14
.315	GEORGIA	12-31-17
.327	ALABAMA	3-4-14
.339	vs. UConn	4-2-11
.342	ARKANSAS	2-27-14
.343	vs. West Virginia	3-27-10

HIGHEST FREE-THROW PCT.

Pct.	Opp.	Date
1.000	FLORIDA	2-7-12
1.000	AUSTIN PEAY	12-19-09
.958	TENNESSEE	1-18-14
.955	at Florida	2-7-15
.946	vs. Indiana	3-23-12
.923	at Mississippi State	2-25-15
.900	vs. Wisconsin	4-4-15
.900	at Ole Miss	2-18-14
.895	DREXEL	12-21-09
.889	at Alabama	1-17-15
.889	TENNESSEE	1-31-12
min 10 att	tomate	

LOWEST FREE-THROW PCT.

Pct.	Opp.	Date
.200	ETSU	11-17-17
.333	vs. UConn	4-2-11
.391	ETSU	11-12-10
.412	vs. Wake Forest	3-20-10
.435	at Vanderbilt	2-27-16
.471	PROVIDENCE	11-30-14
.478	at Louisville	12-29-12
.500	OLE MISS	1-2-16
.500	BOSTON	11-24-15
.500	vs. Georgia	3-15-14
.500	vs. Vanderbilt	3-15-13
.500	vs. Oklahoma	11-22-10
min 10 at	tempts	

HIGHEST 3-POINT PERCENTAGE

Орр.	Date
at Florida	3-1-16
DREXEL	12-21-09
AUSTIN PEAY	12-19-09
vs. Michigan	3-30-14
BOSTON	11-30-10
FLORIDA	2-6-16
FLORIDA	2-7-12
vs. Alabama	3-11-16
vs. Arkansas	3-15-15
at Florida	2-5-11
empts	
	at Florida DREXEL AUSTIN PEAY VS. Michigan BOSTON FLORIDA FLORIDA VS. Alabama VS. Arkansas

LOWEST 3-POINT PERCENTAGE

Pct.	Орр.	Date
.077	vs. Alabama	3-12-10
.083	TEXAS	12-5-14
.091	at Tennessee	2-27-10
.100	TENNESSEE	1-31-12
.111	at Vanderbilt	1-10-17
.118	COLUMBIA	12-10-14
.125	vs. LSU	3-9-12
.125	vs. West Virginia	3-27-10
.125	vs. Cornell	3-25-10
.143	HARVARD	12-2-17
.143	GEORGIA	1-9-10
.143	LOUISVILLE	1-2-10
min 10	attempts	

HIGHEST REBOUND MARGIN

Mg.	Орр.	Date
+31	NJIT	11-14-15
+30	GRAND CANYON	11-14-14
+28	NORTHERN KY.	11-10-13
+27	vs. Little Rock	1-3-12
+26	vs. Arizona State	11-28-16
+26	LOUISVILLE	12-31-11
+25	EASTERN KENTUCKY	12-9-15
+25	EASTERN MICHIGAN	1-2-13
+25	at Indiana	12-12-09
+24	SOUTH CAROLINA	2-14-15

LOWEST REBOUND MARGIN

	O : ! ! ! E D O O ! ! D ! ! ! ! !	
Mg.	Орр.	Date
-25	at Florida	2-4-17
-18	at Tennessee	2-16-13
-16	vs. Baylor	12-6-13
-16	vs. Maryland	11-9-12
-15	TENNESSEE	1-18-14
-14	at LSU	1-5-16
-12	vs. Wisconsin	4-4-15
-12	GEORGIA	2-3-15
-12	at South Carolina	1-24-14
-12	vs. Alabama	3-12-10
-11	at Kansas	1-30-16
-11	TEXAS	12-5-14





Quade Green

Freshman • G • 6-0 • 180 lbs • Philadelphia Neumann-Goretti • Undeclared/Exploratory Studies in Agriculture



Bio Blast

- Pronunciation: KWAH-DAY
- Scored in double figures in seven of the last 11 games
- Has at least three assists in all but five games
- Wore protective glasses vs. Virginia Tech after a right eye injury the previous game vs. Monmouth
- Five-star point guard prospect by Rivals, ESPN and Scout
- Enjoyed a prolific high school career that saw him capture four state championships, including a 22-point, eight-assist and two-steal performance in the title game during his senior season
- 2016 and 2017 Pennsylvania Class 3A Player of the Year
- On the USA Basketball 2016 FIBA Americas U18 Championship team that won a gold medal in Chile
- McDonald's High School All-American, Jordan Brand Classic & HoopHall Classic (MVP) participant
- Chose Kentucky because of the elite talent every day in practice
- Born 80 percent deaf and didn't speak for years but overcame those challenges with the help of auditory implants and speech therapists

													G	ar	ne	2-1	Ву	-G	ar	ne
				Total		3-Poin	ters	Free th	rows		Rebou									
Opponent	Date	gs	min	fg-fga	pct	3fg-fga	pct	ft-fta	pct	off	def	tot	avg	pf	а	t/o	blk	stl	pts	avg
UTAH VALLEY	11/10/17		21	0-4	.000	0-1	.000	4-4	1.000	0	0	0	0.0	1	1	0	0	0	4	4.0
VERMONT	11/12/17	*	26	6-11	.545	1-2	.500	2-2	1.000	- 1	3	4	2.0	1	4	1	0	0	15	9.5
vs #4/3 Kansas	11/14/17	*	21	2-7	.286	0-2	.000	2-2	1.000	0	1	- 1	1.7	1	2	0	0	0	6	8.3
ETSU	11/17/17	*	26	9-13	.692	3-5	.600	0-1	.000	0	0	0	1.3	1	3	3	0	1	21	11.5
TROY	11/20/17	*	26	5-10	.500	1-2	.500	2-2	1.000	0	3	3	1.6	2	3	3	0	0	13	11.8
FORT WAYNE	11/22/17	*	22	5-6	.833	1-1	1.000	0-0	.000	2	2	4	2.0	1	5	3	0	0	11	11.7
UIC	11/26/17	*	21	5-7	.714	2-3	.667	0-0	.000	0	6	6	2.6	2	4	4	0	1	12	11.7
HARVARD	12/2/17	*	30	1-5	.200	0-2	.000	0-0	.000	0	2	2	2.5	2	5	2	0	1	2	10.5
vs Monmouth	12/9/17	*	16	4-6	.667	1-2	.500	0-0	.000	- 1	2	3	2.6	2	5	1	0	0	9	10.3
RV/RV VIRGINIA TECH	12/16/17		27	6-12	.500	2-5	.400	3-4	.750	- 1	0	1	2.4	1	5	1	0	0	17	11.0
vs UCLA	12/23/17	*	20	1-7	.143	0-4	.000	0-0	.000	0	0	0	2.2	0	2	3	0	0	2	10.2
RV/RV LOUISVILLE	12/29/17	*	27	4-6	.667	3-4	.750	2-2	1.000	0	0	0	2.0	3	5	3	0	0	13	10.4
GEORGIA	12/31/17	*	25	4-10	.400	1-4	.250	6-8	.750	1	3	4	2.2	2	1	2	0	0	15	10.8
at LSU	1/3/18	*	31	3-6	.500	0-1	.000	1-2	.500	0	3	3	2.2	0	2	3	0	0	7	10.5
Totals		12	339	55-110	.500	15-38	.395	22-27	.815	6	25	31	2.2	19	47	29	0	3	147	10.5

Games played: 14 Minutes/game: 24.2 Points/game: 10.5 FG Pct: 50.0 3FG Pct: 39.5 FT Pct: 81.5 Rebounds/game: 2.2 Assists/game: 3.4 Turnovers/game: 2.1 Assist/turnover ratio: 1.6 Steals/game: 0.2

Season Averages

Games played	14
Minutes/game	24.2
Points/game	10.5
FG Pct	50.0
3FG Pct	39.5
FT Pct	81.5
Rebounds/game	2.2
Assists/game	3.4
Turnovers/game	2.1
Assist/turnover ratio	1.6
Steals/game	0.2

Season Highs

Points	21, vs. ETSU (11/17/17)
FG Made	9, vs. ETSU (11/17/17)
FG Attempts	13, vs. ETSU (11/17/17)
3FG Made3,	twice, last vs. LOUISVILLE (12/29/17)
3FG Attempts5, twi	ice, last vs. VIRGINIA TECH (12/16/17)
FT Made	6, vs. GEORGIA (12/31/17)
FT Attempts	8, vs. GEORGIA (12/31/17)
Rebounds	6, vs. UIC (11/26/17)
Assists	5, 5x, last vs. LOUISVILLE (12/29/17)
Steals	1, 3x, last vs. HARVARD (12/02/17)
Blocks	
Minutes	31, at LSU (01/03/18)

Points	21, vs. ETSU (11/17/17)
FG Made	9, vs. ETSU (11/17/17)
FG Attempts	13, vs. ETSU (11/17/17)
3FG Made3, twi	ce, last vs. LOUISVILLE (12/29/17)
3FG Attempts5, twice,	last vs. VIRGINIA TECH (12/16/17)
FT Made	6, vs. GEORGIA (12/31/17)
FT Attempts	
Rebounds	6, vs. UIC (11/26/17)
Assists5,	5x, last vs. LOUISVILLE (12/29/17)
Steals1	, 3x, last vs. HARVARD (12/02/17)
Blocks	
Minutes	31, at LSU (01/03/18)

			Superlatives
S	eason Stats	Career Stats	
10+ points	8	10+ points	8
20+ points	1	20+ points	1
3+ assists	9	3+ assists	9
3+ steals	-	3+ steals	-
10+ rebounds	-	10+ rebounds	-
Double-doubles	-	Double-doubles	-
Dunks	-	Dunks	-

	Career Statistics															
Year	GP-GS	Min-Avg	FG-FGA	Pct	3FG-FGA	Pct	FT-FTA	Pct	Off-Def-Tot-Avg	PF-FO	Ast	то	Blk	Stl	Pts	Avg
2017-18	14-12	339-24.2	55-110	.500	15-38	.395	22-27	.815	6-25-31-2.2	19-0	47	29	0	3	147	10.5
TOTAL	14-12	339-24.2	55-110	.500	15-38	.395	22-27	.815	6-25-31-2.2	19-0	47	29	0	3	147	10.5



Sacha Killeya-Jones

Sophomore • F • 6-10 • 221 lbs • Chapel Hill, N.C. Virginia Episcopal • Communication



Bio Blast

- Pronunciation: SAH-shuh kuh-LEE-uh
- Returned to the UK rotation vs. Virginia Tech after missing the Monmouth game with a sprained left ankle
- Was 4 of 4 from the field and scored a season-high nine points against Harvard. He also had two
 rebounds and two blocks in 18 minutes of action
- Played well against Kansas, notching career highs in rebounds (nine) and blocks (three)
- After the Vermont game, Calipari said of Killeya-Jones: "Sacha played his butt off today. You just saw him, the work that he's put in"
- Attended Great Britain's national training camp in August for FIBA EuroBasket 2017
- Made 15 appearances last season, but none after the Jan. 21 game vs South Carolina
- Scored 40 points, grabbed 31 rebounds and blocked 10 shots in his freshman season
- Posted 13 games with at least 20 points and 10 rebounds as a senior in high school
- Named the Virginia Player of the Year as a senior
- Won a state title and two AAU national championships during his prep career

													Ga	m	e.	В	y-(Ga	me
			Tota	al I	3-Point	ters	Free th	rows		Rebou	nds								
Opponent	Date g:	s min	fg-fga	pct	3fg-fga	pct	ft-fta	pct	off	def	tot	avg	pf	а	t/o	blk	stl	pts	avg
UTAH VALLEY	11/10/17	15	2-3	.667	0-0	.000	0-2	.000	2	0	2	2.0	4	0	1	1	1	4	4.0
VERMONT	11/12/17	18	1-2	.500	0-0	.000	4-4	1.000	2	2	4	3.0	0	0	0	0	0	6	5.0
vs #4/3 Kansas	11/14/17	23	4-6	.667	0-0	.000	0-3	.000	4	5	9	5.0	3	2	0	3	0	8	6.0
ETSU	11/17/17	25	2-6	.333	0-0	.000	0-0	.000	6	2	8	5.8	3	1	3	3	2	4	5.5
TROY	11/20/17	17	1-4	.250	0-0	.000	0-0	.000	1	3	4	5.4	1	1	0	0	0	2	4.8
FORT WAYNE	11/22/17	10	2-4	.500	0-0	.000	0-0	.000	1	2	3	5.0	2	0	1	1	0	4	4.7
UIC	11/26/17	12	1-2	.500	0-0	.000	0-0	.000	1	2	3	4.7	1	0	1	0	0	2	4.3
HARVARD	12/2/17	18	4-4	1.000	0-0	.000	1-2	.500	0	2	2	4.4	0	0	0	2	0	9	4.9
vs Monmouth	12/9/17	dnp	-	-	-	-	-	-	-	-	-	-	-	-	-	-	-	-	-
RV/RV VIRGINIA TECH	12/16/17	7	0-0	.000	0-0	.000	0-0	.000	0	1	1	4.0	2	0	0	0	0	0	4.3
vs UCLA	12/23/17	6	0-1	.000	0-0	.000	2-2	1.000	2	1	3	3.9	3	0	0	0	2	2	4.1
RV/RV LOUISVILLE	12/29/17	19	3-5	.600	0-0	.000	2-3	.667	2	2	4	3.9	4	0	0	0	0	8	4.5
GEORGIA	12/31/17	21	0-1	.000	0-0	.000	0-0	.000	1	1	2	3.8	3	1	1	1	0	0	4.1
at LSU	1/3/18	12	1-3	.333	0-0	.000	0-2	.000	2	3	5	3.8	0	3	1	0	0	2	3.9
Totals	0	203	21-41	.512	0-0	.000	9-18	.500	24	26	50	3.8	26	8	8	11	5	51	3.9

Games played: 13 Minutes/game: 15.6 Points/game: 3.9 FG Pct: 51.2 Rebounds/game: 3.8 Assists/game: 0.6 Turnovers/game: 0.6 Assist/furnover ratio: 1.0 Steals/game: 0.4 Blocks/game: 0.8

Season Averages

Games played	13
Minutes/game	15.6
Points/game	3.9
FG Pct	
3FG	
FT Pct	50.0
Rebounds/game	3.8
Assists/game	0.6
Turnovers/game	0.6
Assist/turnover ratio	1.0
Steals/game	0.4
Blocks/game	0.8

Season Highs

_	
Points	9, vs. HARVARD (12/02/17)
FG Made	4, twice, last vs. HARVARD (12/02/17)
FG Attempts	6, twice, last vs. ETSU (11/17/17)
3FG Made	
3FG Attempts	
FT Made	4, vs. VERMONT (11/12/17)
FT Attempts	4, vs. VERMONT (11/12/17)
Rebounds	
Assists	3, at LSU (01/03/18)
Steals	2, twice, last vs. UCLA (12/23/17)
Blocks	
Minutes	25, vs. ETSU (11/17/17)

Points	12, vs. UT-MARTIN (11/25/16)
FG Made	6, vs. UT-MARTIN (11/25/16)
FG Attempts	8, vs. UT-MARTIN (11/25/16)
3FG Made	
3FG Attempts	
	4, vs. VERMONT (11/12/17)
FT Attempts	5, vs. CLEVELAND STATE (11/23/16)
Rebounds	
Assists	3, at LSU (01/03/18)
Steals	2, twice, last vs. UCLA (12/23/17)
Blocks	3, twice, last vs. ETSU (11/17/17)
Minutes	25, vs. ETSU (11/17/17)

			Superlatives
	Season Stats		Career Stats
10+ points	-	10+ points	1
20+ points	-	20+ points	-
3+ blocks	2	3+ blocks	2
3+ steals	-	3+ steals	-
10+ rebounds	-	10+ rebounds	-
Double-doubles	-	Double-doubles	-
Dunks	4	Dunks	8

							Career	Statis	stics							
Year	GP-GS	Min-Avg	FG-FGA	Pct	3FG-FGA	Pct	FT-FTA	Pct	Off-Def-Tot-Avg	PF-FO	Ast	TO	Blk	Stl	Pts	Avg
2016-17	15-0	96-6.4	17-29	.586	0-0	.000	6-15	.400	12-19-31-2.1	19-0	2	7	10	1	40	2.7
2017-18	13-0	203-15.6	21-41	.512	0-0	.000	9-18	.500	24-26-50-3.8	26-0	8	8	11	5	51	3.9
TOTAL	28-0	299-10.7	38-70	.543	0-0	.000	15-33	.455	36-45-81-2.9	45-0	10	15	21	6	91	3.3



Season Averages

Games played
Minutes/game
Points/game
FG Pct
FT Pct
Rebounds/game
Assists/game
Turnovers/game
Assist/turnover ratio
Steals/game
Blocks/game

Season Highs

Points
FG Made
FG Attempts
3FG Made
3FG Attempts
FT Made
FT Attempts
Rebounds
Assists
Steals
Blocks
Minutes
Williates

Career Highs

Points
FG Made
FG Attempts
3FG Made
3FG Attempts
FT Made
FT Attempts
Rebounds
Assists
Steals
Blocks
Minutes

Jarred Vanderbilt

Freshman • F • 6-9 • 214 lbs • Houston Victory Prep Academy • Undeclared/Exploratory Studies in Agriculture



Bio Blast

- Currently out with a left foot injury. Initially diagnosed to return in January but decided to delay surgery and re-evaluate. Recently started undergoing individual workouts. His timetable for return has not been decided yet
- Rated as one of the nation's top 20 prospects
- Averaged 28.5 points, 13.4 rebounds and 8.8 assists a game for Victory Prep Academy as a senior
- AAU teammate of former UK All-America guard De'Aaron Fox
- A McDonald's All-American and Jordan Brand Classic participant
- McDonald's High School All-American, Jordan Brand Classic and HoopHall Classic participant
- Honor-roll high-school student
- High school salutatorian for the Honor Society
- Returned to his hometown of Houston with Coach Calipari after the team raised \$1 million for a telethon for Hurricane Harvey victims

Game-By-Game

Superlatives Season Stats Career Stats 10+ points 20+ points 3+ blocks 3+ steals 10+ rebounds Double-doubles

Dunks

Career Statistics

Year GP-GS Min-Avg FG-FGA Pct 3FG-FGA Pct FT-FTA Pct Off-Def-Tot-Avg PF-FO Ast TO Blk Stl Pts Avg 2017-18

TOTAL



Hamidou Diallo

RS-Freshman • G • 6-5 • 198 lbs • Queens, N.Y.
Putnam Science Academy • Undeclared/Exploratory
Studies in Agriculture



Bio Blast

 Pronunciation 	HA-muh-dew	dee-AH-low
-----------------------------------	------------	------------

- Posted his first-career double-double in the SEC opener vs. Georgia
- Scored 10 or more points in seven straight prior to the LSU game, in which he scored seven
- UK's second-leading scorer with a 14.4 average, .2 points shy of Kevin Knox
- Hauled in at least three rebounds in 12 of 14 games
- SEC Freshman of the Week for Dec. 18 following 20-point, three-steal effort vs. Virginia Tech
- Preseason All-SEC pick by the media (first team) and the league's coaches (second team)
- Preseason watch list for three national player of the year awards: the Naismith Trophy, the Oscar Robertson Trophy and the Wooden Award
- On the preseason watch list for the Jerry West Award, presented annually by the Naismith Memorial Basketball Hall of Fame to the nation's top shooting guard
- Participated in the 2017 FIBA U19 World Cup with USA Basketball. Averaged 10.9 points and 3.9 rebounds in 18.4 minutes a game in seven games
- 2016-17 midyear enrollee. Joined UK in January from Putnam Science Academy in Connecticut
- Did not play in 2017-18 but became a key component in practice once he learned the system
- Tested the NBA Draft waters but decided to come back to school in May

Games played 14 Minutes/game 28.5 Points/game 14.4 FG Pct 44.9 3FG Pct 36.1 FT Pct 62.3 Rebounds/game 4.9 Assists/game 1.7 Turnovers/game 1.8 Assist/turnover ratio 1.0 Steals/game 1.2 Blocks/game 0.1

Se	aso	n H	ia	hs

Season Averages

Points	23, vs. Monmouth (12/09/17)
FG Made	8, 3x, last vs. Monmouth (12/09/17)
FG Attempts	18, vs. UCLA (12/23/17)
3FG Made	4, vs. VIRGINIA TECH (12/16/17)
3FG Attempts	
FT Made	6, twice, last vs. Monmouth (12/09/17)
FT Attempts	10, vs. Monmouth (12/09/17)
Rebounds	.10, twice, last vs. GEORGIA (12/31/17)
Assists	4, twice, last vs. UIC (11/26/17)
Steals	
Blocks	
Minutes	.34, twice, last vs. GEORGIA (12/31/17)

_			
	reer	• н	
		- 11	

Points	23, vs. Monmouth (12/09/17)
FG Made	8, 3x, last vs. Monmouth (12/09/17)
FG Attempts	18, vs. UCLA (12/23/17)
3FG Made	4, vs. VIRGINIA TECH (12/16/17)
3FG Attempts	7, vs. VIRGINIA TECH (12/16/17)
FT Made6	, twice, last vs. Monmouth (12/09/17)
FT Attempts	10, vs. Monmouth (12/09/17)
Rebounds1	10, twice, last vs. GEORGIA (12/31/17)
Assists	4, twice, last vs. UIC (11/26/17)
Steals	3, vs. VIRGINIA TECH (12/16/17)
Blocks	1, twice, last vs. ETSU (11/17/17)
Minutes	34, twice, last vs. GEORGIA (12/31/17)

													L	1 a	m	e-	R	/-t	ıaı	me
				Tota	1	3-Point	ters	Free th	rows		Rebou	nds								
Opponent	Date	gs	min	fg-fga	pct	3fg-fga	pct	ft-fta	pct	off	def	tot	avg	pf	а	t/o	blk	stl	pts	avg
UTAH VALLEY	11/10/17	*	25	8-16	.500	2-4	.500	0-0	.000	2	3	5	5.0	2	3	1	0	0	18	18.0
VERMONT	11/12/17	*	30	6-13	.462	1-2	.500	3-4	.750	0	1	1	3.0	4	3	0	1	- 1	16	17.0
vs #4/3 Kansas	11/14/17	*	30	4-11	.364	0-3	.000	6-7	.857	2	3	5	3.7	3	4	3	0	1	14	16.0
ETSU	11/17/17	*	27	3-7	.429	0-1	.000	1-2	.500	0	4	4	3.8	2	0	2	1	- 1	7	13.8
TROY	11/20/17	*	29	3-12	.250	0-1	.000	2-6	.333	3	7	10	5.0	3	1	2	0	- 1	8	12.6
FORT WAYNE	11/22/17	*	28	3-7	.429	2-3	.667	0-0	.000	0	4	4	4.8	4	3	2	0	1	8	11.8
UIC	11/26/17	*	26	8-11	.727	0-0	.000	3-3	1.000	1	2	3	4.6	3	4	3	0	- 1	19	12.9
HARVARD	12/2/17	*	26	7-16	.438	0-3	.000	5-6	.833	1	5	6	4.8	2	2	1	0	2	19	13.6
vs Monmouth	12/9/17	*	30	8-13	.615	1-2	.500	6-10	.600	1	3	4	4.7	2	1	1	0	2	23	14.7
RV/RV VIRGINIA TECH	12/16/17	*	34	7-16	.438	4-7	.571	2-4	.500	2	3	5	4.7	2	2	3	0	3	20	15.2
vs UCLA	12/23/17	*	29	7-18	.389	1-5	.200	3-5	.600	0	4	4	4.6	3	1	2	0	0	18	15.5
RV/RV LOUISVILLE	12/29/17	*	29	5-11	.455	1-2	.500	3-6	.500	1	5	6	4.8	2	0	1	0	2	14	15.3
GEORGIA	12/31/17	*	34	3-8	.375	0-1	.000	4-8	.500	3	7	10	5.2	3	0	0	0	- 1	10	14.9
at LSU	1/3/18	*	22	3-8	.375	1-2	.500	0-0	.000	1	1	2	4.9	1	0	4	0	1	7	14.4
Totals		14	399	75-167	.449	13-36	.361	38-61	.623	17	52	69	4.9	36	24	25	2	17	201	14.4

Games played: 14 Minutes/game: 28.5 Points/game: 14.4 FG Pct: 44.9 3FG Pct: 36.1 FT Pct: 62.3 Rebounds/game: 4.9 Assists/game: 1.7 Turnovers/game: 1.8 Assist/turnover ratio: 1.0 Steals/game: 1.2 Blocks/game: 0.1

			Superlatives					
	Season Stats	Career Stats						
10+ points	10	10+ points	10					
20+ points	2	20+ points	2					
3+ assists	5	3+ assists	5					
3+ steals	1	3+ steals	1					
10+ rebounds	2	10+ rebounds	2					
Double-doubles	1	Double-doubles	1					
Dunks	10	Dunks	10					

	Career Statistics															
Year	GP-GS	Min-Avg	FG-FGA	Pct	3FG-FGA	Pct	FT-FTA	Pct	Off-Def-Tot-Avg	PF-FO	Ast	TO	Blk	Stl	Pts	Avg
2017-18	14-14	399-28.5	75-167	.449	13-36	.361	38-61	.623	17-52-69-4.9	36-0	24	25	2	17	201	14.4
TOTAL	14-14	399-28.5	75-167	.449	13-36	.361	38-61	.623	17-52-69-4.9	36-0	24	25	2	17	201	14.4



Nick **Richards**

Freshman • F • 6-11 • 240 lbs • Kingston, Jamaica The Patrick School • Undeclared/Exploratory Studies in Agriculture 4

Bio Blast

- Tied with Wenyen Gabriel for the team lead with 19 blocks on the year
- Had a breakout performance with his first career double-double (25 points, 15 rebounds) vs. Fort Wayne
- Became the third UK player in the Calipari era with 25 points and 15 rebounds in a game (Terrence Jones vs. Notre Dame, (12/8/10); DeMarcus Cousins vs. Sam Houston State, 11/19/09)
- Going 9 of 10 from the field vs. Fort Wayne, he became the first UK player to shoot at least 90 percent from in a game (min. 10 FG att.) since Alex Poythress vs. Lafayette on Nov. 16, 2012
- On the preseason watch list for the Kareem Abdul-Jabbar Award, presented annually by the Naismith Memorial Basketball Hall of Fame to the nation's top center
- Ranked in the top 20 by the major recruiting services, including 247Sports (No. 15), ESPN (No. 17), and Rivals (No. 17)
- Joined UK players Karl-Anthony Towns and Isaiah Briscoe as other future Wildcat high school stars to lead their teams to the New Jersey Tournament of Champions when he led The Patrick School to a 64-45 win as a senior
- Played at the same high school as former Wildcat Michael Kidd-Gilchrist
- 2017 Mr. New Jersey Basketball

															G	ar	ne	-	By [.]	-Go
				Tota	al .	3-Point	ers	Free th	rows		Rebou	nds								
Opponent	Date	gs	min	fg-fga	pct	3fg-fga	pct	ft-fta	pct	off	def	tot	avg	pf	а	t/o	blk	stl	pts	avg
UTAH VALLEY	11/10/17	*	24	4-7	.571	0-0	.000	2-3	.667	2	1	3	3.0	3	0	2	3	1	10	10.0
VERMONT	11/12/17	*	13	1-2	.500	0-0	.000	0-0	.000	2	2	4	3.5	2	1	0	0	0	2	6.0
vs #4/3 Kansas	11/14/17	*	13	1-4	.250	0-0	.000	0-0	.000	2	7	9	5.3	3	0	3	1	0	2	4.7
ETSU	11/17/17	*	11	1-1	1.000	0-0	.000	0-1	.000	0	3	3	4.8	3	0	0	0	0	2	4.0
TROY	11/20/17	*	12	3-5	.600	0-0	.000	2-2	1.000	4	4	8	5.4	2	0	0	0	0	8	4.8
FORT WAYNE	11/22/17	*	26	9-10	.900	0-0	.000	7-7	1.000	5	10	15	7.0	4	1	1	2	0	25	8.2
UIC	11/26/17	*	22	4-6	.667	0-0	.000	3-5	.600	1	2	3	6.4	1	1	0	3	0	11	8.6
HARVARD	12/2/17	*	20	3-5	.600	0-0	.000	3-4	.750	2	5	7	6.5	3	1	0	3	0	9	8.6
vs Monmouth	12/9/17	*	18	5-7	.714	0-0	.000	0-0	.000	4	4	8	6.7	3	0	2	1	0	10	8.8
RV/RV VIRGINIA TECH	12/16/17	*	22	3-5	.600	0-0	.000	2-4	.500	3	3	6	6.6	2	1	1	3	0	8	8.7
vs UCLA	12/23/17	*	26	3-5	.600	0-0	.000	1-2	.500	1	5	6	6.5	1	2	2	1	0	7	8.5
RV/RV LOUISVILLE	12/29/17	*	17	1-4	.250	0-0	.000	2-2	1.000	2	4	6	6.5	2	0	0	2	0	4	8.2
GEORGIA	12/31/17	*	3	0-1	.000	0-0	.000	0-0	.000	0	0	0	6.0	2	0	1	0	0	0	7.5
at LSU	1/3/18	*	10	1-2	.500	0-0	.000	0-0	.000	0	1	1	5.6	1	0	0	0	0	2	7.1
Totals		14	237	39-64	.609	0-0	.000	22-30	.733	28	51	79	5.6	32	7	12	19	1	100	7.1

Games played: 14 Minutes/game: 16.9 Points/game: 7.1 FG Pct: 60.9 FT Pct: 73.3 Rebounds/game: 5.6 Assists/game: 0.5 Turnovers/game: 0.9 Assist/turnover ratio: 0. Steals/game: 0.1 Blocks/game: 1.4

Season Averages

Games played	14
Minutes/game	16.9
Points/game	7.1
FG Pct	60.9
FT Pct	73.3
Rebounds/game	5.6
Assists/game	0.5
Turnovers/game	0.9
Assist/turnover rati	0.6
Steals/game	0.1
Blocks/game	1.4

Season Highs

Points
FG Made
FG Attempts 10, vs. FORT WAYNE (11/22/17)
3FG Made
3FG Attempts
FT Made 7, vs. FORT WAYNE (11/22/17)
FT Attempts 7, vs. FORT WAYNE (11/22/17)
Rebounds 15, vs. FORT WAYNE (11/22/17)
Assists2, vs. UCLA (12/23/17)
Steals 1, vs. UTAH VALLEY (11/10/17)
Blocks3, 4x, last vs. VIRGINIA TECH (12/16/17)
Minutes

Points	25, vs. FORT WAYNE (11/22/17)
FG Made	9, vs. FORT WAYNE (11/22/17)
FG Attempts	10, vs. FORT WAYNE (11/22/17)
3FG Made	
3FG Attempts	
	7, vs. FORT WAYNE (11/22/17)
FT Attempts	7, vs. FORT WAYNE (11/22/17)
Rebounds	15, vs. FORT WAYNE (11/22/17)
Assists	2, vs. UCLA (12/23/17)
Steals	
Blocks	.3, 4x, last vs. VIRGINIA TECH (12/16/17)
Minutes	26, twice, last vs. UCLA (12/23/17)

			Superlatives
	Season Stats	Career Stats	
10+ points	4	10+ points	4
20+ points	1	20+ points	1
3+ blocks	4	3+ blocks	4
3+ steals	-	3+ steals	-
10+ rebounds	1	10+ rebounds	1
Double-doubles	1	Double-doubles	1
Dunks	14	Dunks	14

							Career	Statis	stics							
Year	GP-GS	Min-Avg	FG-FGA	Pct	3FG-FGA	Pct	FT-FTA	Pct	Off-Def-Tot-Avg	PF-FO	Ast	TO	Blk	Stl	Pts	Avg
2017-18	14-14	237-16.9	39-64	.609	0-0	.000	22-30	.733	28-51-79-5.6	32-0	7	12	19	1	100	7.1
TOTAL	14-14	237-16.9	39-64	.609	0-0	.000	22-30	.733	28-51-79-5.6	32-0	7	12	19	1	100	7.1



Kevin **Knox**

5

Freshman • F • 6-9 • 215 lbs • Tampa, Fla.
Tampa Catholic • Undeclared/Exploratory Studies in
Agriculture

Bio Blast

- Leads the team in scoring (14.6 per game), rebounding (6.0) and 3-pointers made (21)
- Has scored in double figures in all but three games
- Has a team-best two double-doubles (including in the last game) and four 20-point games
- Preseason All-SEC pick by the league's coaches (first team) and media (second team)
- Preseason watch list for three national player of the year awards: the Naismith Trophy, the Oscar Robertson Trophy and the Wooden Award
- On the preseason watch list for the Julius Erving Award, presented annually by the Naismith Memorial Basketball Hall of Fame to the nation's top small forward
- 2017 Mr. Florida Basketball scored 2,760 total points in his high-school career
- 2017 Naismith High School All-America Second Team selection
- Won two gold medals with USA Basketball at the 2015 FIBA Americas U16 Championship and the 2016 FIBA U17 World Cup
- Father played wide receiver at Florida State and was on the 1993 national championship team. Kevin played quarterback in high school and had offers to play football in college
- Considered a top-10 prospect by Scout, Rivals and ESPN, all of which list him as the second-best player at his position

													G	aı	me	2-E	3у	-G	an	ne
				Total	- 1	3-Point	ers	Free th	rows		Rebou	nds								
Opponent	Date	gs	min	fg-fga	pct	3fg-fga	pct	ft-fta	pct	off	def	tot	avg	pf	а	t/o	blk	stl	pts	avg
UTAH VALLEY	11/10/17	*	37	3-13	.231	1-4	.250	5-6	.833	2	4	6	6.0	3	4	2	1	4	12	12.0
VERMONT	11/12/17	*	35	3-10	.300	1-4	.250	4-4	1.000	0	8	8	7.0	2	1	2	0	0	11	11.5
vs #4/3 Kansas	11/14/17	*	37	8-13	.615	3-6	.500	1-2	.500	2	5	7	7.0	0	0	1	1	2	20	14.3
ETSU	11/17/17	*	34	6-13	.462	4-7	.571	1-4	.250	0	10	10	7.8	3	2	6	1	0	17	15.0
TROY	11/20/17	*	35	7-12	.583	1-3	.333	2-5	.400	1	4	5	7.2	2	1	2	0	1	17	15.4
FORT WAYNE	11/22/17	*	35	4-10	.400	1-3	.333	2-2	1.000	0	2	2	6.3	1	3	1	0	0	11	14.7
UIC	11/26/17	*	33	9-13	.692	0-4	.000	7-10	.700	0	2	2	5.7	1	1	2	1	1	25	16.1
HARVARD	12/2/17	*	36	7-13	.538	2-7	.286	4-4	1.000	2	5	7	5.9	2	1	3	1	1	20	16.6
vs Monmouth	12/9/17	*	31	1-9	.111	1-5	.200	1-2	.500	1	4	5	5.8	2	4	7	0	1	4	15.2
RV/RV VIRGINIA TECH	12/16/17	*	35	7-15	.467	2-5	.400	5-6	.833	2	3	5	5.7	2	4	2	0	1	21	15.8
vs UCLA	12/23/17	*	35	6-12	.500	2-5	.400	1-2	.500	0	5	5	5.6	4	3	4	0	2	15	15.7
RV/RV LOUISVILLE	12/29/17	*	17	2-8	.250	0-3	.000	4-5	.800	0	7	7	5.8	5	0	2	0	0	8	15.1
GEORGIA	12/31/17	*	28	2-10	.200	1-4	.250	2-3	.667	1	3	4	5.6	3	3	1	0	1	7	14.5
at LSU	1/3/18	*	35	7-12	.583	2-3	.667	0-0	.000	2	9	11	6.0	1	1	2	0	0	16	14.6
Totals		14	463	72-163	.442	21-63	.333	39-55	.709	13	71	84	6.0	31	28	37	5	14	204	14.6

Games played: 14 Minutes/game: 33.1 Points/game: 14.6 FG Pct: 44.2 3FG Pct: 33.3 FT Pct: 70.9 Rebounds/game: 6.0 Assists/game: 2.0 Turnovers/game: 2.6 Assist/turnover ratio: 0.8 Steals/game: 1.0 Blocks/game: 0.4

Season Averages

Games played	14
Minutes/game	33.1
Points/game	14.6
FG Pct	44.2
3FG Pct	33.3
FT Pct	70.9
Rebounds/game	6.0
Assists/game	2.0
Turnovers/game	2.6
Assist/turnover ratio	0.8
Steals/game	1.0
Blocks/game	0.4

Season Highs

Points	25, vs UIC (11/26/17)
FG Made	
FG Attempts	15, vs. VIRGINIA TECH (12/16/17)
3FG Made	4, vs. ETSU (11/17/17)
3FG Attempts	7, twice, last vs. HARVARD (12/02/17)
FT Made	
FT Attempts	10, vs. UIC (11/26/17)
Rebounds	11, at LSU (01/03/18)
Assists	1, 3x, last vs. VIRGINIA TECH (12/16/17)
Steals	
Blocks	1, 5x, last vs. HARVARD (12/02/17)
Minutes	37, twice, last vs. Kansas (11/14/17)

			Superlatives
S	eason Stats	Career Stats	
10+ points	11	10+ points	11
20+ points	4	20+ points	4
3+ assists	6	3+ assists	6
3+ steals	1	3+ steals	1
10+ rebounds	2	10+ rebounds	2
Double-doubles	2	Double-doubles	2
Dunks	8	Dunks	8

	Career Statistics															
Year	GP-GS	Min-Avg	FG-FGA	Pct	3FG-FGA	Pct	FT-FTA	Pct	Off-Def-Tot-Avg	PF-FO	Ast	TO	Blk	Stl	Pts	Avg
2017-18	14-14	463-33.1	72-163	.442	21-63	.333	39-55	.709	13-71-84-6.0	31-1	28	37	5	14	204	14.6
TOTAL	14-14	463-33.1	72-163	.442	21-63	.333	39-55	.709	13-71-84-6.0	31-1	28	37	5	14	204	14.6



Jonny **David**

Junior • G • 6-2 • 183 lbs • Pittsburgh Mt. Lebanon • Kinesiology

Bio Blast

- Logged his first action of the season against Fort Wayne and UIC
- Played in all three exhibition games, scoring against Thomas More
- Appeared in seven games as a sophomore, totaling five points
- Appeared in 11 games during his freshman campaign
- SEC Academic Honor Roll member the past two years
- Dean's List in fall 2016
- 1,000-point scorer in high school
- His father was a letterwinner at the University of Pittsburgh while head coach John Calipari was an assistant coach

Game-By-Game UTAH VALLEY 11/10/17 VERMONT vs #4/3 Kansas ETSU 11/12/17 11/14/17 dnp 11/17/17 TROY FORT WAYNE 11/20/17 11/22/17 .000 0-0 .000 UIC HARVARD vs Monmouth RV/RV VIRGINIA TECH vs UCLA RV/RV LOUISVILLE 11/26/17 0-0 .000 0-0 .000 0-0 .000 0.0 12/2/17 dnp 0 0-0 .000 0-0 .000 0-0 12/9/17 12/16/17 12/23/17 .000 0 0 0 0.0 0 0 0 0 0 0 0.0 0-0 .000 0-0 .000 0-0 12/29/17 **GEORGIA** 12/31/17 at LSU Totals

.000 0-0

0 0.0

Games played: 4 Turnovers/game: 0.5 Minutes/game: 1.0

.000 0-0

1/3/18

Season Averages

Games played	4
Minutes/game	1.0
Points/game	
FG Pct.	
3FG Pct	
FT Pct	
Rebounds/game	
Assists/game	
Turnovers/game	
Assist/turnover ratio	
Steals/game	
Blocks/game	

Season Highs

FG Made
3FG Made
3FG Attempts
ET Mada
ri Made
FT Attempts
Rebounds
Assists
Steals
Blocks
Minutes 2, vs. UIC (11/26/17)

Career Highs

Points	5, VS. TEXAS A&M (1/3/1/)
FG Made	1, vs. TEXAS A&M (1/3/17)
FG Attempts 1, four times	, last vs. TEXAS A&M (1/3/17)
3FG Made	1, vs. TEXAS A&M (1/3/17)
3FG Attempts 1, three tim	es, last vs. TEXAS A&M (1/3/17)
FT Made2, twice	, last vs. TEXAS A&M (1/3/17)
FT Attempts 2, three times	s, last vs. TEXAS A&M (1/3/17)
Rebounds	
Assists	
Steals	
Blocks	
Minutes3, v	s. CLEVELAND ST. (11/23/16)

Superlatives Season Stats Career Stats 10+ points 10+ points

20+ points 20+ points 3+ assists 3+ assists 3+ steals 3+ steals 10+ rebounds 10+ rebounds **Double-doubles Double-doubles Dunks Dunks**

							Career	Statis	tics							
Year	GP-GS	Min-Avg	FG-FGA	Pct	3FG-FGA	Pct	FT-FTA	Pct	Off-Def-Tot-Avg	PF-FO	Ast	TO	Blk	Stl	Pts	Avg
2015-16	11-0	11-1.0	0-2	.00	0-2	.000	2-2	1.000	0-0-0-0.0	1-0	0	1	0	0	2	0.2
2016-17	7-0	11-1.6	1-2	.500	1-1	1.000	2-4	.500	0-0-0-0.0	0-0	0	3	0	0	5	0.7
2017-18	4-0	4-1.0	0-0	.000	0-0	.000	0-0	.000	0-0-0-0.0	1-0	0	2	0	0	0	0.0
TOTAL	22-0	26-1.2	1-4	.250	1-3	.333	4-6	.667	0-0-0-0.0	2-0	0	6	0	0	7	0.3



Brad Calipari

12

Sophomore • G • 6-0 •176 lbs • Franklin Lakes, N.J.

MacDuffie School • Pre-Marketing

Bio Blast

- Pronunciation: cal-uh-PEAR-ee
- Has played limited minutes in five games this season and played a season-high six minutes vs.
 Monmouth
- Notched an assist at the end of the game vs. Louisville
- Played in all three exhibtion games, scoring a 3-pointer against Centre College
- Part of an international basketball trip with Global Sports Academy in Croatia
- Averaged 14.3 points, 6.5 assists and 3.3 rebounds a game in four games on the trip
- Played in 15 games scoring eight points as a freshman
- Spent two seasons at MacDuffie after starting his high-school career at Lexington Christian Academy
- Developed into a sharpshooter during his final season at MacDuffie, where he shot a team-high 47
 percent from behind the 3-point line
- Averaged 15.3 points, 3.6 assists and 2.6 rebounds per game as a senior
- Finished his career as a 1,000-point scorer

Game-By-Game 11/10/17 UTAH VALLEY dnn VERMONT vs #4/3 Kansas ETSU dnp dnp 11/17/17 TROY FORT WAYNE 0 0 11/22/17 0-1 0-1 .000 0-1 0-1 .000 .000 0.0 11/26/17 HARVARD 12/2/17 0-1 vs Monmouth RV/RV VIRGINIA TECH vs UCLA RV/RV LOUISVILLE 12/9/17 12/16/17 12/23/17 .000 0-1 .000 0-0 .000 dnp 2 0 0.2 0 1 0 0 0 0 0.0 0-0 .000 0-0 12/29/17 .000 0-0 .000 GEORGIA at LSU Totals 12/31/17 1/3/18 .000 0-3 0-3 .000 0-0 .000

Games played: 5 Minutes/game: 3.2 FG Pct: 0.0 3FG Pct: 0.0 Rebounds/game: 0.2 Assists/game: 0.2 Turnovers/game: 0.2 Assist/turnover ratio: 1.0

Season Averages

Games played	5
Minutes/game	3.2
Points/game	
FG Pct	
3FG Pct	0.0
FT Pct	
Rebounds/game	0.2
Assists/game	
Turnovers/game	
Assist/turnover ratio	
Blocks/game:	

Season Highs

Points
FG Made
FG Attempts
3FG Made1, vs. Monmouth (12/09/17)
3FG Attempts 1, twice, last vs. UIC (11/26/17)
FT Made
FT Attempts
Rebounds1, vs. Monmouth (12/09/17)
Assists
Steals
Blocks
Minutes 6, last vs. Monmouth (12/09/17)

Career Highs

Points	3, twice, last vs. VALPO (12/07/16)
FG Made	1, twice, last vs. VALPO (12/07/16)
FG Attempts	3, twice, last vs. Arizona St. (11/28/16)
FG Made	1, twice, last vs. VALPO (12/07/16)
3FG Attempts	3, vs. CLEVELAND ST. (11/23/16)
FT Made	2, vs. CANISIUS (11/13/16)
FT Attempts	3, vs CANISIUS (11/13/16)
Rebounds	
Assists	.1, twice, last vs. LOUISVILLE (12/29/17)
Steals	
Blocks	
Minutes	8, vs. CLEVELAND ST. (11/23/16)

			Superlatives
	Season Stats		Career Stats
10+ points	-	10+ points	-
20+ points	-	20+ points	-
3+ assists	-	3+ assists	-
3+ steals	-	3+ steals	-
10+ rebounds	-	10+ rebounds	-

Double-doubles Dunks

	Career Statistics															
Year	GP-GS	Min-Avg	FG-FGA	Pct	3FG-FGA	Pct	FT-FTA	Pct	Off-Def-Tot-Avg	PF-FO	Ast	то	Blk	Stl	Pts	Avg
2016-17	15-0	45-3.0	2-13	.154	2-12	.167	2-5	.400	1-2-3-0.2	3-0	1	2	1	0	8	0.5
2017-18	5-0	16-3.2	0-3	.000	0-3	.000	0-0	.000	0-1-1-0.2	0-0	1	1	0	0	0	0.0
TOTAL	20-0	61-3.1	2-16	.125	2-15	.133	2-5	.400	1-3-4-0.2	3-0	2	3	1	0	8	0.4

Double-doubles



Jemarl **Baker**

Freshman • G • 6-4 • 182 lbs • Menifee, Calif. Eleanor Roosevelt • Undeclared/Exploratory Studies in Arts and Sciences



Bio Blast

 Pronun 	ciation:	like Jam	al

- Underwent left knee surgery at the end of October and is expected to miss three months from the time of the surgery
- Considered one of the premier shooters in the country whose range extends well beyond the college 3-point arc
- A consensus four-star prospect ranked among the top 100
- Averaged 17.1 points, 4.1 assists and 3.5 rebounds per game as a senior
- Led Roosevelt to its first-ever state title
- Honor-roll student in high school

Game-By-Game

Season Averages

Games played
Minutes/game
Points/game
FG Pct
3FG Pct
FT Pct
Rebounds/game
Assists/game
Turnovers/game
Assist/turnover ratio
Blocks/game:
5.00.07 00

Season Highs

Points
FG Made
FG Attempts
3FG Made
3FG Attempts
FT Made
FT Attempts
Rebounds
Assists
Steals
Blocks
Minutes

Career Highs

Points
FG Made
FG Attempts
3FG Made
3FG Attempts
FT Made
FT Attempts
Rebounds
Assists
Steals
Blocks
Minutes

Superlatives

Seas	on Stats	Caree	Stats
10+ points	-	10+ points	-
20+ points	-	20+ points	-
3+ assists	-	3+ assists	-
3+ steals	-	3+ steals	-
10+ rebounds	-	10+ rebounds	-
Double-doubles	-	Double-doubles	-
Dunks	-	Dunks	_

Career Statistics

Year GP-GS Min-Avg FG-FGA Pct 3FG-FGA Pct FT-FTA Pct Off-Def-Tot-Avg PF-FO Ast TO Blk Stl Pts Avg 2017-18

TOTAL



Tai Wynyard

14

RS-Sophomore • F • 6-10 • 250 lbs • Auckland, New Zealand Rangitoto College • Undergraduate Studies

Bio Blast

- Pronunciation: tie WIN-yard
- Appeared in seven games in a row between Nov. 14 and Dec. 9. After not playing in three straight, returned to the floor for seven minutes vs. Georgia
- Played well in a season-high 12 minutes vs. Monmouth, trying his career high with four points
 while grabbing a career-high six boards. After the game, Calipari said of Wynyard: "One guy's misery is another guy's opportunity, and Tai was ready for his chance"
- Suited up for New Zealand at the 2017 FIBA U19 World Cup
- Averaged team highs in points (13.8) and rebounds (9.2) in six games for the Junior Tall Blacks
- Made 15 appearances in his redshirt freshman campaign
- Scored 11 points, had 13 rebounds and three blocks, while averaging 3.6 minutes a game
- Redshirted after enrolling midyear during the 2015-16 season
- Played for the New Zealand National Team in the FIBA 3-on-3 World Championships for a secondstraight year this summer
- Was the most valuable player in the 3-on-3 tournament in 2015 when he lead New Zealand to a

												C	aı	me	e-	Ву	/-G	ar	ne
			Tot	al	3-Point	ters	Free th	rows		Rebou	nds								
Opponent	Date g	s min	fg-fga	pct	3fg-fga	pct	ft-fta	pct	off	def	tot	avg	pf	а	t/o	blk	stl	pts	avg
UTAH VALLEY	11/10/17	dnp	-	-	-	-	-	-	-	-	-	-	-	-	-	-	-	-	-
VERMONT	11/12/17	dnp	-	-	-	-	-	-	-	-	-	-	-	-	-	-	-	-	-
vs #4/3 Kansas	11/14/17	7	0-1	.000	0-0	.000	0-0	.000	0	0	0	0.0	1	0	0	0	0	0	0.0
ETSU	11/17/17	3	0-0	.000	0-0	.000	0-0	.000	0	1	1	0.5	1	0	0	1	0	0	0.0
TROY	11/20/17	3	0-2	.000	0-0	.000	0-0	.000	2	1	3	1.3	0	0	0	0	0	0	0.0
FORT WAYNE	11/22/17	4	0-0	.000	0-0	.000	0-0	.000	0	0	0	1.0	1	0	1	0	0	0	0.0
UIC	11/26/17	5	2-2	1.000	0-0	.000	0-0	.000	- 1	2	3	1.4	1	0	0	0	0	4	8.0
HARVARD	12/2/17	2	0-0	.000	0-0	.000	0-0	.000	0	0	0	1.2	0	0	0	0	0	0	0.7
vs Monmouth	12/9/17	12	1-1	1.000	0-0	.000	2-2	1.000	2	4	6	1.9	3	0	2	0	2	4	1.1
RV/RV VIRGINIA TECH	12/16/17	dnp	-	-	-	-	-	-	-	-	-	-	-	-	-	-	-	-	-
vs UCLA	12/23/17	dnp	-	-	-	-	-	-	-	-	-	-	-	-	-	-	-	-	-
RV/RV LOUISVILLE	12/29/17	dnp	-	-	-	-	-	-	-	-	-	-	-	-	-	-	-	-	-
GEORGIA	12/31/17	7	0-1	.000	0-0	.000	0-0	.000	- 1	0	1	1.8	1	0	0	0	1	0	1.0
at LSU	1/3/18	dnp	-	-	-	-	-	-	-	-	-	-	-	-	-	-	-	-	-
Totals	() 43	3-7	.429	0-0	.000	2-2	1.000	6	8	14	1.8	8	0	3	1	3	8	1.0

Games played: 8 Minutes/game: 5.4 Points/game: 1.0 FG Pct: 42.9 FT Pct: 100.0 Rebounds/game: 1.8 Turnovers/game: 0.4 Steals/game: 0.4 Blocks/game: 0.1

Season Averages

Games played	8
Minutes/game	5.4
Points/game	1.0
FG Pct	42.9
3FG Pct	
FT Pct	100.0
Rebounds/game	1.8
Assists/game	
Turnovers/game	0.4
Steals/game	0.4
Blocks/game:	0.1

Season Highs

Points4, twice, last vs. Monmouth (12/09/17)
FG Made 2, vs. UIC (11/26/17)
FG Attempts
3FG Made
3FG Attempts
FT Made2, vs. Monmouth (12/09/17)
FT Attempts2, vs. Monmouth (12/09/17)
Rebounds6, vs. Monmouth (12/09/17)
Assists
Steals2, vs. Monmouth (12/09/17)
Blocks 1, vs. ETSU (11/17/17)
Minutes12, vs. Monmouth (12/09/17)

Points	4, 3x, last vs. Monmouth (12/09/17)
FG Made	2. twice, last. vs. UIC (11/26/17)
FG Attempts	
3FG Made	
3FG Attempts	
FT Made	
FT Attempts2,	twice, last vs. Monmouth (12/09/17)
Rebounds	6, vs. Monmouth (12/09/17)
Assists	
Steals	
Blocks1	, four times, last vs. ETSU (11/17/17)
Minutes12,	twice, last vs. Monmouth (12/09/17)

			Superlatives
	Season Stats		Career Stats
10+ points	-	10+ points	-
20+ points	-	20+ points	-
3+ blocks	-	3+ blocks	-
3+ steals	-	3+ steals	-
10+ rebounds	-	10+ rebounds	-
Double-doubles	-	Double-doubles	-
Dunks	1	Dunks	1

Career Statistics																
Year	GP-GS	Min-Avg	FG-FGA	Pct	3FG-FGA	Pct	FT-FTA	Pct	Off-Def-Tot-Avg	PF-FO	Ast	то	Blk	Stl	Pts	Avg
2016-17	15-0	54-3.6	5-6	.833	0-0	.000	1-3	.333	5-8-13-0.9	11-0	1	2	3	1	11	0.7
2017-18	8-0	43-5.4	3-7	.429	0-0	.000	2-2	1.000	6-8-14-1.8	8-0	0	3	1	3	8	1.0
TOTAL	23-0	97-4.2	8-13	.615	0-0	.000	3-5	.600	11-16-27-1.2	19-0	1	5	4	4	19	0.8



Shai Gilgeous-Alexander

Freshman • G • 6-6 • 180 lbs • Hamilton, Canada Hamilton Heights • Undeclared/Exploratory Studies in Agriculture



Bio Blast

- Pronunciation: shay GILL-juss
- Named MVP of the Louisville game by the Bluegrass Sports Comission
- Followed up his career-high 24 points vs. Louisville with a second straight 20-point performance from off the bench vs. Georgia and then 18 at LSU. Averaging 21.0 points over the last three
 First Wildcat to score 20 or more points off the bench since Deron Feldhause in January 1992
- Leads the team in assists (58), steals (32), 3-point FG percentage (.45) and FT percentage (.880)
- Just behind Rajon Rondo's single-season school-record pace (2.6 in 2004-05) for steals per game with 2.3. Through 13 games in Rondo's freshman season he had 34 steals
- Scored in double figures in eight of the last 11 games, and in three in a row
- Has tallied at least three assists in all but two games this season
- Originally from Canada, Gilgeous-Alexander was a member of the 2016 Canadian Men's U18 National Team that captured the silver medal at the 2016 FIBA Americas U18 Championship
- Considered a consensus top-50 prospect in the 2017 class and is ranked as high as No. 20 overall by 247Sports
- Played in the Nike Hoop Summit

													(ia	m	e-	Ву	J-C	iar	me
				Total		3-Poir	iters	Free th	rows		Rebou	nds								
Opponent	Date	gs	min	fg-fga	pct	3fg-fga	pct	ft-fta	pct	off	def	tot	avg	pf	а	t/o	blk	stl	pts	avg
UTAH VALLEY	11/10/17	*	36	5-9	.556	1-2	.500	2-2	1.000	0	3	3	3.0	0	4	3	0	4	13	13.0
VERMONT	11/12/17		23	1-2	.500	0-0	.000	2-2	1.000	- 1	1	2	2.5	3	3	3	- 1	2	4	8.5
vs #4/3 Kansas	11/14/17		27	3-7	.429	0-1	.000	0-0	.000	0	4	4	3.0	3	3	6	0	3	6	7.7
ETSU	11/17/17		27	4-6	.667	1-1	1.000	1-1	1.000	1	1	2	2.8	1	6	2	0	2	10	8.3
TROY	11/20/17		27	2-5	.400	0-1	.000	2-2	1.000	0	5	5	3.2	1	2	3	0	1	6	7.8
FORT WAYNE	11/22/17		26	5-8	.625	0-0	.000	1-2	.500	1	2	3	3.2	3	4	2	0	4	11	8.3
UIC	11/26/17		28	6-10	.600	1-1	1.000	1-3	.333	- 1	4	5	3.4	3	6	2	0	2	14	9.1
HARVARD	12/2/17		28	2-8	.250	0-2	.000	8-8	1.000	1	3	4	3.5	0	3	2	1	2	12	9.5
vs Monmouth	12/9/17		32	4-8	.500	2-4	.500	5-6	.833	- 1	5	6	3.8	- 1	9	3	0	1	15	10.1
RV/RV VIRGINIA TECH	12/16/17	*	21	3-5	.600	1-1	1.000	2-2	1.000	0	0	0	3.4	3	- 1	0	0	2	9	10.0
vs UCLA	12/23/17		31	3-7	.429	0-2	.000	0-0	.000	1	2	3	3.4	2	5	1	0	1	6	9.6
RV/RV LOUISVILLE	12/29/17		33	9-16	.563	1-2	.500	5-6	.833	2	3	5	3.5	0	4	- 1	0	3	24	10.8
GEORGIA	12/31/17		33	4-9	.444	1-1	1.000	12-13	.923	3	2	5	3.6	0	4	1	2	3	21	11.6
at LSU	1/3/18		32	7-16	.438	1-2	.500	3-3	1.000	0	2	2	3.5	1	4	3	1	2	18	12.1
Totals		2	404	58-116	.500	9-20	.450	44-50	.880	12	37	49	3.5	21	58	32	5	32	169	12.1

Games played: 14 Minutes/game: 28.9 Points/game: 12.1 FG Pct: 50.0 3FG Pct: 45.0 FT Pct: 88.0 Rebounds/game: 3.5 Assists/game: 4.1 Turnovers/game: 2.3 Assist/turnover ratio: 1.8 Steals/game: 2.3 Blocks/game: 0.4

Season Averages

Games played	14
Minutes/game	28.9
Points/game	12.1
FG Pct	50.0
3FG Pct	45.0
FT Pct	88.0
Rebounds/game	
Assists/game	4.1
Turnovers/game	
Assist/turnover ratio	1.8
Steals/game	2.3
Blocks/game	0.4

Season Highs

Points	24, vs. LOUISVILLE (12/29/17)
FG Made	9, vs. LOUISVILLE (12/29/17)
FG Attempts	16, twice, last at LSU (01/03/18)
3FG Made	2, vs. Monmouth (12/09/17)
3FG Attempts	4, vs. Monmouth (12/09/17)
FT Made	12, vs. GEORGIA (12/31/17)
FT Attempts	13, vs. GEORGIA (12/31/17)
Rebounds	6, vs. Monmouth (12/09/17)
Assists	9, vs. Monmouth (12/09/17)
Steals 4, twice	e, last vs. FORT WAYNE (11/22/17)
Blocks	2, vs. GEORGIA (12/31/17)
Minutes	36, vs. UTAH VALLEY (11/10/17)

Points	24, vs. LOUISVILLE (12/29/17)
FG Made	9, vs. LOUISVILLE (12/29/17)
FG Attempts	16, twice, last at LSU (01/03/18)
3FG Made	2, vs. Monmouth (12/09/17)
3FG Attempts	4, vs. Monmouth (12/09/17)
	12, vs. GEORGIA (12/31/17)
FT Attempts	13, vs. GEORGIA (12/31/17)
Rebounds	6, vs. Monmouth (12/09/17)
Assists	9, vs. Monmouth (12/09/17)
Steals	. 4, twice, last vs. FORT WAYNE (11/22/17)
Blocks	2, vs. GEORGIA (12/31/17)
Minutes	36, vs. UTAH VALLEY (11/10/17)

			Superlatives
Sea	on Stats	Caree	r Stats
10+ points	9	10+ points	9
20+ points	2	20+ points	2
3+ assists	12	3+ assists	12
3+ steals	5	3+ steals	5
10+ rebounds	-	10+ rebounds	-
Double-doubles	-	Double-doubles	-
Dunks	5	Dunks	5

							Career !	Statis	tics							
Year	GP-GS	Min-Avg	FG-FGA	Pct	3FG-FGA	Pct	FT-FTA	Pct	Off-Def-Tot-Avg	PF-FO	Ast	то	Blk	Stl	Pts	Avg
2017-18	14-2	404-28.9	58-116	.500	9-20	.450	44-50	.880	12-37-49-3.5	21-0	58	32	5	32	169	12.1
TOTAL	14-2	404-28.9	58-116	.500	9-20	.450	44-50	.880	12-37-49-3.5	21-0	58	32	5	32	169	12.1



PJ Washington

Freshman • F • 6-7 • 236 lbs • Dallas Findlay Prep • Undeclared/Exploratory Studies in Communication



Bio Blast

- Said to have lost 15 pounds in the two and a half weeks leading up to the Monmouth game, in which he had his first career 20-point game in addition to four blocks
- Posted a double-double against Vermont, the Wildcats' first of the season
- Scored 14 of his team-high-tying 18 points in the Wildcats' first road victory of the year, at LSU
- On the preseason watch list for the Karl Malone Award, presented annually by the Naismith Memorial Basketball Hall of Fame to the nation's top power forward
- Rated as high as the No. 12 overall prospect in the class of 2017 rankings by ESPN
- All-USA Boys Basketball Second Team
- Played in the 2017 McDonald's All American Game and the Jordan Brand Classic
- Won most valuable player honors at the inaugural Allen Iverson Roundball Classic
- Started all five games and averaged 10.0 points and 4.0 rebounds for the gold-medal winning 2016 USA Men's U18 National Team in Chile
- Second-best wingspan on the team at 7-3
- Suited up for Coach Calipari and Team USA at the 2017 FIBA U19 World Cup. Averaged a team-high 12.9 points per game and also added 5.1 rebounds per outing

													C	ia	m	e-	Ву	-G	ar	ne
				Tota	al	3-Poin	ters	Free th	rows		Rebou	nds	I							
Opponent	Date	gs	min	fg-fga	pct	3fg-fga	pct	ft-fta	pct	off	def	tot	avg	pf	а	t/o	blk	stl	pts	avg
UTAH VALLEY	11/10/17	*	19	1-1	1.000	0-0	.000	3-6	.500	1	2	3	3.0	2	2	4	0	0	5	5.0
VERMONT	11/12/17	*	35	7-14	.500	0-0	.000	3-7	.429	2	8	10	6.5	2	2	2	1	0	17	11.0
vs #4/3 Kansas	11/14/17	*	24	0-3	.000	0-0	.000	2-2	1.000	0	2	2	5.0	3	3	4	4	0	2	8.0
ETSU	11/17/17	*	29	6-8	.750	0-0	.000	0-5	.000	5	3	8	5.8	5	4	6	1	0	12	9.0
TROY	11/20/17	*	22	2-4	.500	0-0	.000	0-0	.000	3	5	8	6.2	3	4	4	0	0	4	8.0
FORT WAYNE	11/22/17	*	25	2-5	.400	0-1	.000	3-8	.375	1	2	3	5.7	1	0	0	0	0	7	7.8
UIC	11/26/17	*	24	6-7	.857	0-0	.000	5-7	.714	1	4	5	5.6	3	4	1	1	0	17	9.1
HARVARD	12/2/17	*	18	1-2	.500	0-0	.000	1-2	.500	1	4	5	5.5	5	1	1	0	0	3	8.4
vs Monmouth	12/9/17	*	32	5-8	.625	1-2	.500	9-9	1.000	2	4	6	5.6	2	1	3	4	0	20	9.7
RV/RV VIRGINIA TECH	12/16/17	*	33	4-10	.400	1-2	.500	2-4	.500	2	3	5	5.5	1	5	2	1	1	-11	9.8
vs UCLA	12/23/17	*	27	3-8	.375	0-1	.000	3-3	1.000	3	1	4	5.4	0	1	0	1	1	9	9.7
RV/RV LOUISVILLE	12/29/17	*	31	5-10	.500	0-1	.000	6-6	1.000	2	5	7	5.5	1	2	2	1	0	16	10.3
GEORGIA	12/31/17	*	15	2-5	.400	0-1	.000	3-6	.500	1	1	2	5.2	5	1	0	2	1	7	10.0
at LSU	1/3/18	*	36	8-11	.727	0-1	.000	2-4	.500	3	3	6	5.3	3	2	1	2	0	18	10.6
Totals		14	370	52-96	.542	2-9	.222	42-69	.609	27	47	74	5.3	36	32	30	18	3	148	10.6

Games played: 14 Minutes/game: 26.4 Points/game: 10.6 FG Pct: 54.2 3FG Pct: 22.2 FT Pct: 60.9 Rebounds/game: 5.3 Assists/game: 2.3 Turnovers/game: 2.1 Assist/turnover ratio: 1.1 Steals/game: 0.2 Blocks/game: 1.3

Season Averages

Games played	14
Minutes/game	26.4
Points/game	10.6
FG Pct	54.2
3FG Pct	22.2
FT Pct	60.9
Rebounds/game	5.3
Assists/game	2.3
Turnovers/game	2.1
Assist/turnover ratio	1.1
Steals/game	0.2
Blocks/game	1.3

Season Highs

Points	.20, vs. Monmouth (12/09/17)
FG Made	8, at LSU (01/03/18)
FG Attempts	14, vs. VERMONT (11/12/17)
3FG Made 1, twice, last	vs. VIRGINIA TECH (12/16/17)
3FG Attempts2, twice, la	ast vs. VIRGINIA TECH (12/16/17)
FT Made	9, vs. Monmouth (12/09/17)
FT Attempts	9, vs. Monmouth (12/09/17)
Rebounds	10, vs. VERMONT (11/12/17)
Assists5,	, vs. VIRGINIA TECH (12/16/17)
Steals1, 3	x, last vs. GEORGIA (12/31/17)
Blocks4, twice,	last vs. Monmouth (12/09/17)
Minutes	36, at LSU (01/03/18)

Points20, vs. Monmouth (12/09/2	17)
FG Made 8, at LSU (01/03/2	18)
FG Attempts 14, vs. VERMONT (11/12/2	17)
3FG Made 1, twice, last vs. VIRGINIA TECH (12/16/2	17)
3FG Attempts2, twice, last vs. VIRGINIA TECH (12/16/	17)
FT Made9, vs. Monmouth (12/09/2	
FT Attempts9, vs. Monmouth (12/09/2	
Rebounds 10, vs. VERMONT (11/12/2	17)
Assists	17)
Steals	17)
Blocks4, twice, last vs. Monmouth (12/09/2	17)
Minutes	18)

			Superlatives
	Season Stats	Career Stats	
10+ points	7	10+ points	7
20+ points	1	20+ points	1
3+ blocks	2	3+ blocks	2
3+ assists	5	3+ assists	5
10+ rebounds	1	10+ rebounds	1
Double-doubles	1	Double-doubles	1
Dunks	14	Dunks	14

							Career	Statis	tics							
Year	GP-GS	Min-Avg	FG-FGA	Pct	3FG-FGA	Pct	FT-FTA	Pct	Off-Def-Tot-Avg	PF-FO	Ast	TO	Blk	Stl	Pts	Avg
2017-18	14-14	370-26.4	52-96	.542	2-9	.222	42-69	.609	27-47-74-5.3	36-3	32	30	18	3	148	10.6
TOTAL	14-14	370-26.4	52-96	.542	2-9	.222	42-69	.609	27-47-74-5.3	36-3	32	30	18	3	148	10.6



Dillon Pulliam

RS-Junior • G • 6-3 • 195 lbs • Cynthiana, Ky. Transylvania University • Computer Engineering



Bio Blast

- Made his first two appearances of the season in consecutive games at the end of November, against Fort Wayne and UIC
- Made six appearances during the 2016-17 season
- Sat out the 2015-16 season due to NCAA transfer rules
- Played his freshman season at Transylvania University where he averaged 4.8 points and 3.4 rebounds per game
- SEC Academic Honor Roll member
- Dean's List for the fall 2016 and spring 2017 semesters
- Took a mission trip to Belize during summer 2016 with Sports Reach

Game-By-Game UTAH VALLEY VERMONT 11/10/17 11/12/17 dnp dnp dnp dnp 11/14/17 11/17/17 11/20/17 vs #4/3 Kansas ETSU TROY FORT WAYNE UIC HARVARD 11/22/17 11/26/17 dnp 0 dnp 12/2/17 vs Monmouth RV/RV VIRGINIA TECH 12/9/17 .000 .000 0-0 12/16/17 12/23/17 vs UCLA RV/RV LOUISVILLE GEORGIA 12/29/17 12/31/17 0 0 0 0.0 0 0 0 0 0 0 0.0 0-0 .000 0-0 .000 0-0 at LSU Totals 1/3/18 .000 0-0 .000 0-0 .000 0 0.0 0 0 0 0

Games played: 4 Minutes/game: 0.8

Season Averages

Games played4
Minutes/game0.8
Points/game
FG Pct.
3FG Pct
FT Pct
Rebounds/game
Assists/game
Turnovers/game
Assist/turnover ratio
Steals/game
Blocks/game

Season Highs

Points
FG Made
FG Attempts
3FG Made
3FG Attempts
FT Made
FT Attempts
Rebounds
Assists
Steals
Blocks
Minutes1,3x, last vs. LOUISVILLE (12/29/17)

Career Highs

Points
FG Made
FG Attempts
3FG Made
3FG Attempts
FT Made
FT Attempts
Rebounds
Assists
Steals
Blocks
Minutes2, three times, last vs. TEXAS A&M (1/3/7)

Superlatives

Se	ason Stats	Career Stats						
10+ points	-	10+ points	-					
20+ points	-	20+ points	-					
3+ assists	-	3+ assists	-					
3+ steals	-	3+ steals	-					
10+ rebounds	-	10+ rebounds	-					
Double-doubles	=	Double-doubles	-					
Dunks	-	Dunks	_					

Career Statistics																
Year	GP-GS	Min-Avg	FG-FGA	Pct	3FG-FGA	Pct	FT-FTA	Pct	Off-Def-Tot-Avg	PF-FO	Ast	то	Blk	Stl	Pts	Avg
2016-17	6-0	8-1.3	0-1	.000	0-0	.000	0-0	.000	0-1-1-0.2	0-0	1	1	0	0	0	0.0
2017-18	4-0	3-0.8	0-0	.000	0-0	.000	0-0	.000	0-0-0-0.0	0-0	0	0	0	0	0	0.0
TOTAL	10.0	11 1 1	0.1	000	0.0	000	0.0	000	0 1 1 0 1	0.0	1	1	0	0	0	0.0



Wenyen Gabriel

Sophomore • F • 6-9 • 205 lbs • Manchester, N.H. Wilbraham & Monson Academy • Pre-Communication



Bio Blast

- Pronunciation: WHEN-yen
- Grabbed 10 rebounds and hit two key 3-pointers in the SEC-opening win over Georgia
- Scored a season-high 16 points vs. UCLA, including a career-high-tying three 3s
- It was his most points since his career-high 23 vs. LSU on Feb. 7, 2017
- Second on the team averaging 5.9 rebounds per game, .1 shy of Kevin Knox's team lead
- Tied with Nick Richards for the team lead with 19 blocks this season
- Finished one point shy of a double-double vs. Fort Wayne
- Grabbed a team-high 13 rebounds and tied for the team high with three blocks vs. Utah Valley
- Leading returner for the Wildcats. Top returner in terms of minutes, scoring, rebounds, assists, blocks and steals
- Appeared in 38 games, making 23 starts as a freshman
- Recorded a double-double with 11 points and 10 rebounds in the exhibition win vs. Thomas More
- Transformed his body in the offseason with added muscle
- Had a career-high 23 points, tying his personal bests for 3-pointers made (three) and free throws made (six) to go along with eight rebounds vs. LSU last season

												G	ar	ne	2-E	3 y	-G	an	1e
			Total	T	3-Poin	ters	Free th	rows		Rebou	nds								
Opponent	Date gs	min	fg-fga	pct	3fg-fga	pct	ft-fta	pct	off	def	tot	avg	pf	а	t/o	blk	stl	pts	avg
UTAH VALLEY	11/10/17	23	3-13	.231	1-4	.250	0-0	.000	6	7	13	13.0	3	3	0	3	1	7	7.0
VERMONT	11/12/17	20	1-2	.500	0-1	.000	0-0	.000	0	2	2	7.5	3	1	1	1	0	2	4.5
vs #4/3 Kansas	11/14/17	18	1-3	.333	0-1	.000	1-2	.500	0	2	2	5.7	3	0	1	1	1	3	4.0
ETSU	11/17/17	18	2-4	.500	1-2	.500	0-1	.000	1	3	4	5.3	1	1	0	1	0	5	4.3
TROY	11/20/17	27	3-5	.600	1-2	.500	5-6	.833	1	5	6	5.4	2	1	1	2	0	12	5.8
FORT WAYNE	11/22/17	19	3-4	.750	1-2	.500	2-5	.400	2	8	10	6.2	1	1	4	0	1	9	6.3
UIC	11/26/17	23	1-4	.250	1-3	.333	0-0	.000	1	3	4	5.9	3	2	0	2	1	3	5.9
HARVARD	12/2/17	22	1-3	.333	0-0	.000	3-4	.750	0	2	2	5.4	1	0	1	2	3	5	5.8
vs Monmouth	12/9/17	23	3-5	.600	1-3	.333	1-3	.333	1	3	4	5.2	3	0	0	3	1	8	6.0
RV/RV VIRGINIA TECH	12/16/17	21	3-5	.600	1-2	.500	0-0	.000	3	6	9	5.6	3	0	2	0	1	7	6.1
vs UCLA	12/23/17	26	6-10	.600	3-4	.750	1-2	.500	6	0	6	5.6	3	0	1	1	2	16	7.0
RV/RV LOUISVILLE	12/29/17	23	1-2	.500	1-1	1.000	0-0	.000	2	5	7	5.8	2	1	2	2	0	3	6.7
GEORGIA	12/31/17	34	2-9	.222	2-5	.400	0-0	.000	3	7	10	6.1	4	0	3	1	1	6	6.6
at LSU	1/3/18	22	1-3	.333	1-3	.333	1-2	.500	1	3	4	5.9	3	1	0	0	3	4	6.4
Totals	0	319	31-72	.431	14-33	.424	14-25	.560	27	56	83	5.9	35	11	16	19	15	90	6.4

Games played: 14 Minutes/game: 22.8 Points/game: 6.4 FG Pct: 43.1 3FG Pct: 42.4 FT Pct: 56.0 Rebounds/game: 5.9 Assists/game: 0.8 Turnovers/game: 1.1 Assist/turnover ratio: 0.7 Steals/game: 1.1 Blocks/game: 1.4

Season Averages

Games played	14
Minutes/game	22.8
Points/game	6.4
FG Pct	43.1
3FG Pct	42.4
FT Pct	56.0
Rebounds/game	5.9
Assists/game	0.8
Turnovers/game	1.1
Assist/turnover ratio	0.7
Steals/game	1.1
Blocks/game	1.4

Season Highs

Points	16, vs. UCLA (12/23/17)
FG Made	6, vs. UCLA (12/23/17)
FG Attempts	13, vs. UTAH VALLEY (11/10/17)
3FG Made	3, vs. UCLA (12/23/17)
3FG Attempts	5, vs. GEORGIA (12/31/17)
FT Made	5, vs. TROY (11/20/17)
FT Attempts	6, vs. TROY (11/20/17)
Rebounds	13, vs. UTAH VALLEY (11/10/17)
Assists	3, vs. UTAH VALLEY (11/10/17)
Steals	3, vs. HARVARD (12/02/17)
Blocks	3, twice, last vs. Monmouth (12/09/17)
Minutes	34, vs. GEORGIA (12/31/17)

Career Highs

Points	23, vs. LSU (2/7/17)
FG Made	7, vs. LSU (2/7/17)
FG Attempts	13, vs. UTAH VALLEY (11/10/17)
3FG Made	3, 4x, last vs. UCLA (12/23/17)
3FG Attempts	8 vs. SOUTH CAROLINA (1/21/17)
FT Made	6, twice, last vs. LSU (2/7/17)
	7, vs. LSU (2/7/17)
Rebounds	16, vs. AUBURN (1/14/17)
Assists	6, vs. CLEVELAND STATE (11/23/16)
Steals	. 3, twice, last vs. HARVARD (12/02/17)
Blocks	3, 5x, last vs. Monmouth (12/09/17)
Minutes	34, vs. GEORGIA (12/31/17)

			Superlatives
	Season Stats	Career Stats	
10+ points	2	10+ points	9
20+ points	-	20+ points	1
3+ blocks	2	3+ blocks	5
3+ steals	2	3+ steals	3
10+ rebounds	3	10+ rebounds	5
Double-doubles	-	Double-doubles	1
Dunks	2	Dunks	7

							Career :	Statis	tics							
Year	GP-GS	Min-Avg	FG-FGA	Pct	3FG-FGA	Pct	FT-FTA	Pct	Off-Def-Tot-Avg	PF-FO	Ast	TO	Blk	Stl	Pts	Avg
2016-17	38-23	676-17.8	60-148	.405	20-63	.317	34-55	.618	61-123-184-4.8	91-2	26	29	34	11	174	4.6
2017-18	14-0	319-22.8	31-72	.431	14-33	.424	14-25	.560	27-56-83-5.9	35-0	11	16	19	15	90	6.4
TOTAL	52-23	995-19.1	91-220	.414	34-96	.354	48-80	.600	88-179-267-5.1	126-2	37	45	53	26	264	5.1

BOX SCORES

GAME ONE #5/4 KENTUCKY 73, UTAH VALLEY 63

Official Basketball Box Score -- Game Totals -- Final Statistics Utah Valley vs Kentucky 11/10/17 7:00 pm at Rupp Arena - Lexington, KY

Uta	ah Valley 63 • 0-1														
			Total	3-Ptr			boun								
••	Player		FG-FGA	FG-FGA	FT-FTA	Off	Def	Tot	PF	TP	Α	TO	Blk	StI	Min
00	Manyang, Akolda	С	3-4	0-0	0-3	3	4	7	3	6	1	2	5	0	23
02	Toolson, Jake	q	3-9	1-1	4-4	1	2	3	3	11	2	2	0	2	22
03	Randolph, Brandon	9	4-7	1-2	1-2	1	1	2	2	10	7	4	0	2	35
11	Toolson, Conner	q	3-11	2-9	2-2	0	2	2	4	10	1	2	0	1	34
25	Ogbe, Kenneth	q	4-10	1-4	3-5	2	5	7	2	12	0	3	1	0	35
01	Calvert, Cory		0-0	0-0	0-0	0	0	0	0	0	0	1	0	0	1
10	Nakwaasah, Ben		1-5	0-1	2-2	1	1	2	4	4	1	2	0	1	20
12	Tahvanainen, Joonas		0-0	0-0	0-0	0	0	0	0	0	0	0	0	0	5
22	Neilson, Isaac		5-10	0-1	0-0	3	5	8	2	10	0	1	2	2	25
	Team					5	3	8				3			
	Totals	Τ	23-56	5-18	12-18	16	23	39	20	63	12	20	8	8	200
3FG	% 1st Half: 2-8 25.0%	2nc		-26 42.3 10 30.0 10 40.0	7% Gan	ne:	23-56 5-18 12-18	27	.1% .8% .7%						Deadbal sebound 2,2

Ke	ntucky 73 • 1-0														
			Total	3-Ptr		Rel	bour	ids .							
	Player		FG-FGA	FG-FGA	FT-FTA	Off	Def	Tot	PF	TP	Α	TO	Blk	StI	Min
04	Richards, Nick	f	4-7	0-0	2-3	2	1	3	3	10	0	2	3	1	24
05	Knox, Kevin	f	3-13	1-4	5-6	2	4	6	3	12	4	2	1	4	37
25	Washington, PJ	f	1-1	0-0	3-6	1	2	3	2	5	2	4	0	0	19
03	Diallo, Hamidou	9	8-16	2-4	0-0	2	3	5	2	18	3	1	0	0	25
22	Gilgeous-Alexander	q	5-9	1-2	2-2	0	3	3	0	13	4	3	0	4	36
00	Green, Quade		0-4	0-1	4-4	0	0	0	1	4	1	0	0	0	21
01	Killeya-Jones, Sacha		2-3	0-0	0-2	2	0	2	4	4	0	1	1	1	15
32	Gabriel, Wenyen		3-13	1-4	0-0	6	7	13	3	7	3	0	3	1	23

Team 3 0 3 1 1
Totals 26-66 5-15 16-23 18 20 38 18 73 17 14 8 11 200 FG % 1st Half: 7-34 20.6% 2nd half: 19-32 59.4% Game: 26-66 39.4% 3FG % 1st Half: 2-8 25.0% 2nd half: 3-7 42.9% Game: 5-15 33.3% FT % 1st Half: 9-11 81.8% 2nd half: 7-12 58.3% Game: 16-23 69.6% Officials: Joe Lindsay, Todd Austin, Nate Green Technical fouls: Utah Valley-None. Kentucky-None.

Score by periods	1st	2nd	Total
Utah Valley	34	29	63
Kentucky	25	48	73

| In Off 2nd Fast | Points Paint T/O Chance Break Bench UTVALLE 34 16 8 6 14 UK 34 23 10 20 15 Score tied - 5 times. Lead changed - 4 times. Last FG - UTVALLEY 2nd-00:18, UK 2nd-01:24. Largest lead - UTVALLEY by 12 2nd-19:26, UK by 14 2nd-06:25. UTVALLEY led for 17:08. UK led for 20:04. Game was tied for 02:48.

Score by periods	1st	2nd	Total
Vermont	24	45	69
Kentucky	36	37	73

Last FG - VERMONT 2nd-01:42, UK 2nd-03:13. Largest lead - VERMONT by 2 1st-19:13, UK by 14 2nd-19:51. VERMONT led for 01:05. UK led for 37:03. Game was tied for 01:51.

GAME FOUR #7/4 KENTUCKY 78, ETSU 61

Official Basketball Box Score -- Game Totals -- Final Statistics ETSU vs Kentucky 11/17/17 7:00 pm at Rupp Arena - Lexington, KY

ET:	SU 61 • 1-2														
			Total	3-Ptr		Re	bour	ıds							
••	Player		FG-FGA	FG-FGA	FT-FTA	Off	Def		PF	TP	A	TO	Blk	Stl	Min
02	Burrell, David	f	5-15	1-6	0-0	4	1	5	2	11	1	2	1	0	29
33	Armus, Mladen	f	1-2	0-0	2-4	7	2	9	2	4	1	1	1	1	23
01	Bradford, Desonta	g	2-11	0-4	2-2	2	2	4	1	6	6	5	0	2	38
11	Payne, Devontavius	g	2-12	2-9	0-0	1	0	1	3	6	1	3	0	0	20
12	McCloud, Jalan	g	1-6	1-4	1-2	1	1	2	2	4	2	2	0	1	18
00	Obi-Rapu, Kanayo		2-7	1-3	2-2	1	0	1	2	7	0	0	0	0	15
03	Hodges, Bo		0-0	0-0	0-0	0	1	1	1	0	0	1	0	1	5
04	Williams, Jason		0-0	0-0	0-0	0	0	0	0	0	0	1	0	0	3
05	Jurkin, Peter		7-8	1-1	2-2	0	7	7	4	17	0	0	0	0	25
20	Harrison, James		0-3	0-0	0-2	0	0	0	0	0	0	0	0	0	- 4
24	Long, Jermaine		2-4	2-4	0-0	0	3	3	2	6	3	1	0	3	20
	Team					3	1	4							
	Totals	_	22-68	8-31	9-14	19	18	37	19	61	14	16	2	8	200
3FG FT	% 1st Half: 6-18 33.3%	no	half: 2	-36 27.8 -13 15.4 -14 64.3	1% Gar	ne:	22-61 8-31 9-14	25	.4% .8% .3%						Deadball Sebound 2,2
	,		Total	3-Ptr		Re	bour	rds							
	Player		FG-FGA	FG-FGA	FT-FTA	Off	Def	Tot	PF	TP	A	то	Blk	Stl	Min
04	Richards, Nick	f	1-1	0-0	0-1	0	3	3	3	2	0	0	0	0	11
05	Knox, Kevin	f	6-13	4-7	1-4	0	10	10	3	17	2	6	1	0	34
25	Washington, PJ	f	6-8	0-0	0-5	5	3	8	5	12	4	6	1	0	29
00	Green, Quade	a	9-13	3-5	0-1	0	0	0	1	21	3	3	0	1	26
03	Diallo, Hamidou	å	3-7	0-1	1-2	0	4	4	2	7	0	2	1	1	27
	William Janes Casha		2.0	0.0	0.0	-	-	- 0	-						25

FG % 1st Half: 16-29 55.2% 2nd half: 17-29 58.6% Game: 33-58 56.9% 3FG % 1st Half: 4-9 44.4% 2nd half: 5-7 71.4% Game: 9-16 56.3% FT % 1st Half: 0-3 0.0% 2nd half: 3-12 25.0% Game: 3-15 20.0% Officials: Doug Shows, Don Daily, Gerald Williams Technical fouls: ETSU-None. Kentucky-None.

Largest lead - ETSU 2nd-00:32, UK 2nd-01:15. Largest lead - ETSU by 10 1st-12:18, UK by 22 2nd-01:15. ETSU led for 14:26. UK led for 25:10. Game was tied for 00:24.

Bench 30 19

GAME SEVEN #8/8 KENTUCKY 107, UIC 73

Official Basketball Box Score -- Game Totals -- Final Statistics UIC vs Kentucky 11/26/17 6:00 pm at Rupp Arena - Lexington, KY

			Total	3-Ptr		Rel	boun	ds							
••	Player		FG-FGA	FG-FGA	FT-FTA	Off	Def	Tot	PF	TP	Α	TO	Blk	Sti	Min
10	Dixson, Dikembe	f	4-12	0-3	6-10	0	2	2	3	14	1	3	0	0	31
13	Blount, Jordan	f	0-0	0-0	0-0	0	0	0	5	0	0	5	1	0	13
21	Odiase, Tai	f	6-11	0-0	3-5	5	3	8	1	15	1	1	3	1	34
00	Matthews, Dominique	g	5-12	2-5	0-0	2	0	2	3	12	1	3	0	1	20
04	Ferguson, Tarkus	g	0-4	0-2	0-0	1	1	2	0	0	2	0	0	2	12
01	Ottey, Marcus		2-10	1-3	0-0	1	2	3	5	5	0	3	1	0	21
02	Diggins, Michael		0-2	0-1	0-0	0	1	1	1	0	1	1	0	1	14
03	Wiley, Jacob		0-0	0-0	0-0	0	1	1	0	0	0	0	0	0	3
15	Boahen, Godwin		6-9	2-4	3-5	1	3	4	0	17	1	3	0	2	27
32	Robinson, Clint		3-4	0-0	4-4	3	3	6	4	10	0	0	1	0	25
	Team					2	2	4				2			
	Totals		26-64	5-18	16-24	15	18	33	22	73	7	21	6	7	200
3FC	6 % 1st Half: 12-29 41.4% 6 % 1st Half: 3-11 27.3% 7 % 1st Half: 8-10 80.0%	2nd	half: 2	-35 40.0 -7 28.6 14 57.1	% Gan	16:	26-64 5-18 16-24	27	1.6% 1.8% 1.7%						Deadba Seboun

Ke	ntucky 107 • 6-1, 0-0														
			Total	3-Ptr		Rel	bour	ds							
	Player		FG-FGA	FG-FGA	FT-FTA	Off	Def	Tot	PF	TP	A	TO	Blk	Sti	Min
04	Richards, Nick	f	4-6	0-0	3-5	1	2	3	1	11	1	0	3	0	22
05	Knox, Kevin	f	9-13	0-4	7-10	0	2	2	1	25	1	2	1	1	33
25	Washington, PJ	f	6-7	0-0	5-7	1	4	5	3	17	4	1	1	0	24
00	Green, Quade	g	5-7	2-3	0-0	0	6	6	2	12	4	4	0	1	21
03	Diallo, Hamidou	g	8-11	0-0	3-3	1	2	3	3	19	4	3	0	1	26
01	Killeya-Jones, Sacha		1-2	0-0	0-0	1	2	3	1	2	0	1	0	0	12
10	David, Jonny		0-0	0-0	0-0	0	0	0	1	0	0	2	0	0	2
12	Calipari, Brad		0-1	0-1	0-0	0	0	0	0	0	0	0	0	0	3
14	Wynyard, Tai		2-2	0-0	0-0	1	2	3	1	4	0	0	0	0	5
22	Gilgeous-Alexander		6-10	1-1	1-3	1	4	5	3	14	6	2	0	2	28
30	Pulliam, Dillon		0-0	0-0	0-0	0	0	0	0	0	0	0	0	0	1
32	Gabriel, Wenyen		1-4	1-3	0-0	1	3	4	3	3	2	0	2	1	23
	Team					3	0	3							
_	Totale		42-63	4-17	10.78	10	27	37	10	107	22	15	7	- 6	200

FG % 1st Half: 20-30 66.7% 2nd half: 22-33 66.7% Game: 42-63 66.7% 3FG % 1st Half: 1-5 20.0% 2nd half: 3-7 42.9% Game: 4-12 33.3% FT % 1st Half: 11-14 78.6% 2nd half: 8-14 57.1% Game: 19-28 67.9%

core by periods	1st	2nd	Total		In	Off	2nd	Fast	
IC	35	38	73	Points	Paint	T/O	Chance	Break	Ben
entucky	52	55	107	USC UK	34 60	13 36	14 15	14	32 23
st FG - UIC 2nd-00:14, UK			1.04-10				- 0 times		

GAME TWO #5/4 KENTUCKY 73, VERMONT 69

Official Basketball Box Score -- Game Totals -- Final Statistics Vermont vs Kentucky 11/12/17 3:30 pm at Rupp Arena - Lexington, KY

ve	rmont 69 • 0-1													
		Total	3-Ptr			oun								
	Player	FG-FGA	FG-FGA	FT-FTA		Def '	Tot	PF	TP	Α		Blk	Stl	Min
03	Lamb, Anthony r	5-9	2-4	3-4	2	5	7	4	15	0	1	0	0	28
35	Henson, Payton r	3-9	2-6	1-2	1	5	6	2	9	2	2	0	0	35
02	Bell-Haynes, Trae g	8-15	0-3	0-2	1	0	1	4	16	5	3	0	1	31
20	Duncan, Ernie a	3-11	3-10	1-2	0	2	2	3	10	2	0	1	0	32
21	Duncan, Everett o	1-3	1-3	0-0	0	4	4	0	3	0	0	0	0	24
00	Smith, Stef	0-1	0-0	0-0	0	1	1	1	0	3	0	0	0	9
01	Nash, Skyler	1-1	1-1	0-0	0	0	0	0	3	0	0	0	0	6
14	Ward, Cam	0-1	0-1	0-0	0	0	0	1	0	1	0	0	0	8
25	Urguhart, Drew	5-8	1-1	2-3	1	2	3	3	13	1	1	0	0	27
	Team				1	2	3							
	Totals	26-58	10-29	7-13	6	21	27	18	69	14	7	1	1	200
	r % 1st Half: 1-2 50.0% 2n ntucky 73 • 2-0		-11 54.5	o‰ Gar	ne: :		-	.8%						3,3
		Total	3-Ptr			oun								
**	Player		FG-FGA					PF	TP	Α	TO		Stl	Min
04	Richards, Nick r	1-2	0-0	0-0	2	2	4	2	2	1	0	0	0	13
05	Knox, Kevin r	3-10	1-4	4-4	0	8	8	2	11	1	2	0	0	35
25	Washington, PJ f	7-14	0-0											
				3-7	2		10	2	17	2	2	1	0	
	Green, Quade g	6-11	1-2	2-2	1	3	4	1	15	4	2	0	0	26
03	Diallo, Hamidou q	6-13	1-2	2-2 3-4	1 0	3	4	1 4	15 16	4	1 0	0	0	26
03	Diallo, Hamidou (Killeya-Jones, Sacha	6-13 1-2	1-2 0-0	2-2 3-4 4-4	0 2	1 2	4	1 4 0	15 16 6	4 3 0	2 1 0	0 1 0	0	26 30 18
03 01 22	Diallo, Hamidou q Killeya-Jones, Sacha Gilgeous-Alexander	6-13 1-2 1-2	1-2 0-0 0-0	2-2 3-4 4-4 2-2	1 0 2	3 1 2 1	4 4 2	1 4 0 3	15 16 6 4	4 3 0 3	1 0 0 3	0 1 0	0 1 0 2	26 30 18 23
03 01 22	Diallo, Hamidou Killeya-Jones, Sacha Gilgeous-Alexander Gabriel, Wenyen	6-13 1-2	1-2 0-0	2-2 3-4 4-4	1 0 2 1 0	3 1 2 1 2	4 2 2	1 4 0	15 16 6	4 3 0	2 1 0 0 3 1	0 1 0	0	26 30 18 23
03 01 22	Diallo, Hamidou (Killeya-Jones, Sacha Gilgeous-Alexander Gabriel, Wenyen Team	6-13 1-2 1-2 1-2	1-2 0-0 0-0 0-1	2-2 3-4 4-4 2-2 0-0	1 0 2 1 0 0	3 1 2 1 2	4 2 2 1	1 4 0 3	15 16 6 4 2	4 3 0 3 1	2 1 0 0 3 1	0 1 0 1	0 1 0 2 0	26 30 18 23 20
03 01 22	Diallo, Hamidou Killeya-Jones, Sacha Gilgeous-Alexander Gabriel, Wenyen	6-13 1-2 1-2	1-2 0-0 0-0 0-1	2-2 3-4 4-4 2-2	1 0 2 1 0	3 1 2 1 2	4 2 2	1 4 0 3	15 16 6 4	4 3 0 3 1	2 1 0 0 3 1	0 1 0	0 1 0 2	26 30 18 23 20
3F0 F1 Offic Tect	Diallo, Hamidou q Killeya-Jones, Sacha Gilgeous-Alexander Gabriel, Wenyen Team Totals % 1st Half: 14-31 45.2% 20 20 20 20 20 20 20 20 20 20 20 20 20	6-13 1-2 1-2 1-2 1-2 26-56 d half: 1: d half: 1:	1-2 0-0 0-0 0-1 3-9 2-25 48.6 2-4 50.6 1-14 78.6 floward	2-2 3-4 4-4 2-2 0-0 18-23 0% Gar 5% Gar	1 0 2 1 0 0 8	3 1 2 1 2 1 28 6-56 3-9	4 2 2 1 36	1 4 0 3 3 3 17 .4%	15 16 6 4 2	4 3 0 3 1	2 1 0 0 3 1	0 1 0 1	0 1 0 2 0	26 30 18 23 20 200
03 01 22 32 FC 3FC FT	Diallo, Hamidou qui Killeya-Jones, Sacha Gilgeous-Alexander Gabriel, Wenyen Team Totals 5% 1st Half: 1-5 20.0% 2n % 1st Half: 1-5 20.0% 2n 1st Half: 1-7 77.8% 2n Lais: Tony Henderson, Patrick Ev	6-13 1-2 1-2 1-2 1-2 26-56 d half: 1: d half: 1:	1-2 0-0 0-0 0-1 3-9 2-25 48.6 2-4 50.6 1-14 78.6 floward	2-2 3-4 4-4 2-2 0-0 18-23 0% Gar 5% Gar	1 0 2 1 0 0 8	3 1 2 1 2 1 28 6-56 3-9	4 2 2 1 36	1 4 0 3 3 3 17 .4%	15 16 6 4 2	4 3 0 3 1	2 1 0 0 3 1	0 1 0 1	0 1 0 2 0	26 30 18 23 20 200 200 200 200 200
03 01 22 32 32 FO Offici Atte	Diallo, Hamildou Killeya-Jones, Sacha Gilgeous-Alexander Gabriel, Wenyen Team Totals 5 % 1st Half: 14-31 45.2% 2n % 1st Half: 15- 20.0% 2n % 1st Half: 97 97.8% 2n ials: Tony Henderson, Patrick Evinical Fools: Pormont-Hone. Kent ndance: 20174	6-13 1-2 1-2 1-2 1-2 26-56 d half: 1: d half: 1: ans, Will half: 2: ans, Will half: 2:	1-2 0-0 0-0 0-1 3-9 2-25 48.0 2-4 50.0 1-14 78.6 Howard hington, P	2-2 3-4 4-4 2-2 0-0 18-23 0% Gar 5% Gar	1 0 2 1 0 0 8	3 1 2 1 2 1 28 6-56 3-9 8-23	4 1 4 2 2 1 36 46 33 78	1 4 0 3 3 3 17 .4% .3% .3%	15 16 6 4 2 73	4 3 0 3 1 15	2 1 0 0 3 1 1 1 10	0 1 0 1 1	0 1 0 2 0 3	Deadba ebouni 3,1
03 01 22 32 37 Offic Tech	Diallo, Hamildou Killeya-Jones, Sacha Gilgeous-Alexander Gabriel, Wenyen Team Totals % 1st Half: 14-31 45.2% 2n % 1st Half: 1-5 20.0% 2n % 1st Half: 7-9 77.8% 2n ials: Tony Henderson, Patrick Evindial footbooks Wermont-None. Kentindance: 20174	6-13 1-2 1-2 1-2 1-2 26-56 d half: 1: d half: 1: d half: 1: ans, Will half: 2: d half: 1:	1-2 0-0 0-0 0-1 3-9 2-25 48.0 2-4 50.0 1-14 78.6 foward hington, P	2-2 3-4 4-4 2-2 0-0 18-23 0% Gar 5% Gar	1 0 2 1 0 0 8	3 1 2 1 2 1 28 6-56 3-9	4 1 4 2 2 1 36 46 33 78	1 4 0 3 3 3 17 .4% .3%	15 16 6 4 2 73	4 3 0 3 1 15	2 1 0 0 3 1 1 1 10	0 1 0 1 1 4	0 1 0 2 0 3	26 30 18 23 20 200 200 200 200

GAME FIVE #8/8 KENTUCKY 70, TROY 62

Official Basketball Box Score -- Game Totals -- Final Statistics Troy vs Kentucky 11/20/17 8:00 pm at Rupp Arena - Lexington, KY

Trov 62 • 2-3, 0-0

	y 62 ◆ 2-3, U-U			3-Ptr			oun								
			Total												
	Player			FG-FGA						TP			Blk		
23	Varnado, Jordon	f	7-15	0-4	1-2	1	5	6	3	15	2	0	1	1	32
24	Hopkins, Shawn	f	0-2	0-1	0-0	1	1	2	2	0	0	0	0	0	15
30	Hicks, Alex	f	2-7	0-2	1-1	1	4	5	4	5	- 1	1	3	0	27
00	Baker, Kevin	9	4-14	2-9	5-7	0	2	2	3	15	2	0	0	1	30
03	Person, Wesley	9	6-16	2-8	3-3	2	4	6	3	17	2	2	0	1	37
01	Johnson, Javan		0-1	0-0	0-1	0	2	2	1	0	0	0	0	0	
02	Adams, Darian		0-2	0-1	0-0	0	1	1	1	0	- 1	1	0	1	15
04	Davis, Jr., Juan		0-2	0-2	0-0	0	2	2	1	0	0	0	0	0	16
05	Burnett, Malik		0-0	0-0	0-0	0	0	0	0	0	0	0	0	0	0+
11	Miller, B.J.		4-5	0-0	2-2	0	2	2	2	10	1	2	1	1	23
	Team					1	1	2							
	Totals		23-64	4-27	12-16	6	24	30	20	62	9	6	5	5	200
FT															
	ntucky 70 • 4-1, 0-0		Total	3-Ptr		Reb	oun	ds							
Kei	ntucky 70 • 4-1, 0-0			3-Ptr FG-FGA	FT-FTA				PF	тр	А	то	Blk	Sti	Mir
Ke		f			2-2		Def 4	Tot 8	2	8	0	0	0	Stl 0	12
Ke i	Player	f	FG-FGA	FG-FGA		Off 4	Def 4 4	Tot 8 5	2						12
Kei 04 05	Player Richards, Nick		FG-FGA 3-5	FG-FGA 0-0	2-2 2-5 0-0	0ff 4 1 3	4 4 5	Tot 8 5 8	2 2 3	8 17 4	0 1 4	2 4	0	0 1 0	12 35
Ke i 04 05 25	Player Richards, Nick Knox, Kevin	f	7-12	FG-FGA 0-0 1-3	2-2 2-5	0ff 4 1 3	4 4 5 3	Tot 8 5 8	2 2 3 2	8 17	0	0 2	0	0	12 35 22
04 05 25	Player Richards, Nick Knox, Kevin Washington, PJ Green, Quade Diallo, Hamidou	f	7-12 2-4 5-10 3-12	FG-FGA 0-0 1-3 0-0 1-2 0-1	2-2 2-5 0-0 2-2 2-6	0ff 4 1 3 0 3	4 4 5 3	Tot 8 5 8 3 10	2 2 3 2 3	8 17 4 13 8	0 1 4 3	0 2 4 3 2	0 0 0	0 1 0 0	12 35 20 20 20
Kei 04 05 25 00	Player Richards, Nick Knox, Kevin Washington, PJ Green, Quade Diallo, Hamidou Killeya-Jones, Sacha	f f	7-12 2-4 5-10 3-12 1-4	FG-FGA 0-0 1-3 0-0 1-2 0-1 0-0	2-2 2-5 0-0 2-2 2-6 0-0	0 m 1 m 3 m 1 m 1 m 1 m 1 m 1 m 1 m 1 m 1	Def 4 4 5 3 7	Tot 8 5 8 3 10 4	2 2 3 2 3	8 17 4 13 8 2	0 1 4 3 1	0 2 4 3 2 0	0 0 0	0 1 0 1 0	12 35 22 26 29
Kei 04 05 25 00 03	Player Richards, Nick Knox, Kevin Washington, PJ Green, Quade Diallo, Hamidou Killeya-Jones, Sacha Calipari, Brad	f f	FG-FGA 3-5 7-12 2-4 5-10 3-12 1-4 0-0	FG-FGA 0-0 1-3 0-0 1-2 0-1 0-0 0-0	2-2 2-5 0-0 2-2 2-6 0-0 0-0	0ff 4 1 3 0 3 1	Def 4 4 5 3 7 3	Tot 8 5 8 3 10 4 0	2 2 3 2 3 1	8 17 4 13 8 2 0	0 1 4 3 1 1 0	0 2 4 3 2 0	0 0 0 0 0 0	0 0 0 1 0 0	12 35 22 26 29 17
Kei 04 05 25 00 03 01 12	Player Richards, Nick Knox, Kevin Washington, PJ Green, Quade Diallo, Hamidou Killeya-Jones, Sacha Calipari, Brad Wynyard, Tai	f f	FG-FGA 3-5 7-12 2-4 5-10 3-12 1-4 0-0 0-2	FG-FGA 0-0 1-3 0-0 1-2 0-1 0-0 0-0	2-2 2-5 0-0 2-2 2-6 0-0 0-0	Off 4 1 3 0 3 1 0 2	Def 4 4 5 3 7 3 0	Tot 8 5 8 3 10 4 0	2 2 3 2 3 1 0	8 17 4 13 8 2 0	0 1 4 3 1 1 0 0	0 2 4 3 2 0 0	0 0 0 0 0 0 0	0 1 0 0 0 0 0	12 35 22 26 29 17
## 04 05 25 00 03 01 12 14 22	Player Richards, Nick Knox, Kevin Washington, PJ Green, Quade Diallo, Hamidou Killeya-Jones, Sacha Calipari, Brad Wynyard, Tai Gilgeous-Alexander	f f	FG-FGA 3-5 7-12 2-4 5-10 3-12 1-4 0-0 0-2 2-5	FG-FGA 0-0 1-3 0-0 1-2 0-1 0-0 0-0 0-0 0-1	2-2 2-5 0-0 2-2 2-6 0-0 0-0 0-0	Off 4 1 3 0 3 1 0 2 0	Def 4 4 5 3 7 3 0	Tot 8 5 8 3 10 4 0 3 5	2 2 3 2 3 1 0 0	8 17 4 13 8 2 0 0 6	0 1 4 3 1 1 0 0	0 2 4 3 2 0 0 0 3	0 0 0 0 0 0 0 0	0 1 0 0 1 0 0 0	12 35 22 26 29 17 2
	Player Richards, Nick Knox, Kevin Washington, PJ Green, Quade Diallo, Hamidou Killeya-Jones, Sacha Calipari, Brad Wynyard, Tai Gilgeous-Alexander Gabriel, Wenyen	f f	FG-FGA 3-5 7-12 2-4 5-10 3-12 1-4 0-0 0-2	FG-FGA 0-0 1-3 0-0 1-2 0-1 0-0 0-0	2-2 2-5 0-0 2-2 2-6 0-0 0-0	0ff 1 3 0 3 1 0 2 0	Def 4 4 5 3 7 3 0 1 5	Tot 8 5 8 3 10 4 0 3 5	2 2 3 2 3 1 0	8 17 4 13 8 2 0	0 1 4 3 1 1 0 0	0 2 4 3 2 0 0 0 3 1	0 0 0 0 0 0 0	0 1 0 0 0 0 0	12 35 22 26 29 17
## 04 05 25 00 03 01 12 14 22	Player Richards, Nick Knox, Kevin Washington, PJ Green, Quade Diallo, Hamidou Killeya-Jones, Sacha Calipari, Brad Wynyard, Tai Gilgeous-Alexander Gabriel, Wenyen Team	f f	FG-FGA 3-5 7-12 2-4 5-10 3-12 1-4 0-0 0-2 2-5 3-5	FG-FGA 0-0 1-3 0-0 1-2 0-1 0-0 0-0 0-0 0-1 1-2	2-2 2-5 0-0 2-2 2-6 0-0 0-0 0-0 2-2 5-6	0 1 0 2 0 1 0 0	Def 4 4 5 3 7 3 0 1 5	Tot 8 5 8 3 10 4 0 3 5 6	2 2 3 2 3 1 0 0 1 2	8 17 4 13 8 2 0 0 6 12	0 1 4 3 1 1 0 0 2	0 2 4 3 2 0 0 0 3 1	0 0 0 0 0 0 0 0	0 0 0 0 0 1 0	1; 3! 2: 2: 2: 1; 2: 2:
## 04 05 25 00 03 01 12 14 22	Player Richards, Nick Knox, Kevin Washington, PJ Green, Quade Diallo, Hamidou Killeya-Jones, Sacha Calipari, Brad Wynyard, Tai Gilgeous-Alexander Gabriel, Wenyen	f f	FG-FGA 3-5 7-12 2-4 5-10 3-12 1-4 0-0 0-2 2-5	FG-FGA 0-0 1-3 0-0 1-2 0-1 0-0 0-0 0-0 0-1	2-2 2-5 0-0 2-2 2-6 0-0 0-0 0-0	0 1 0 2 0 1 0 0	Def 4 4 5 3 7 3 0 1 5	Tot 8 5 8 3 10 4 0 3 5	2 2 3 2 3 1 0 0 1 2	8 17 4 13 8 2 0 0 6	0 1 4 3 1 1 0 0 2	0 2 4 3 2 0 0 0 3 1	0 0 0 0 0 0 0 0	0 1 0 0 1 0 0 0	1; 3! 2: 2: 2: 1; 2: 2:

Score by periods

| In Off 2nd Fast | Points | Paint T/O Chance Break Bench TROY 32 17 7 2 10 UK 30 10 11 8 20

GAME EIGHT #7/7 KENTUCKY 79, HARVARD 70

Official Basketball Box Score -- Game Totals -- Final Statistics Harvard vs Kentucky 12/2/17 3:30 pm at Rupp Arena - Lexington, KY

12/2/1/ 3-3-5 p....

Harvard 70 • 3-6, 0-0

Total 3-Ptr Rebounds

Total 3-Ptr Rebounds

Last FG - HARV 2nd-00:22, UK 2nd-02:31. Largest lead - HARV None, UK by 20 2nd-08:19. HARV led for 00:00. UK led for 38:59. Game was tied for 01:01.

	Player		FG-FGA	FG-FGA		Off	Def		PF	TP	Α	то	Blk	Stl	Min
00	Lewis, Chris	ſ	3-12	0-0	3-4	4	2	9	3	9	2	3	0	1	26
35	Baker, Robert 1	f	0-1	0-1	0-0	0	2	2	0	0	1	1	0	0	14
11	Aiken, Bryce	2	2-12	1-7	4-6	0	2	2	1	9	1	4	0	0	31
20	Bassey, Justin	2	1-3	0-1	0-1	0	2	2	0	2	0	2	0	1	22
25	Johnson, Corey	2	1-3	1-3	0-0	0	2	2	4	3	1	0	0	0	16
05	Haskett, Rio	1	1-4	0-2	0-0	1	5	6	0	2	3	1	0	1	21
30	Djuricic, Danilo	1	3-5	2-3	2-2	4	3	7	3	10	1	2	2	0	22
31	Towns, Seth		8-14	6-7	3-4	2	4	6	4	25	3	1	1	0	28
33	Farley, Reed	1	2-4	2-4	0-0	0	0	0	4	6	0	0	0	1	11
44	Welsh, Henry	1	2-4	0-0	0-0	0	0	0	2	4	1	1	0	0	9
	Team	1				1	2	3							
_	Totals	ī	23-62	12-28	12-17	12	24	36	21	70	13	15	3	4	200
FT				-11 45.5 -15 66.7		ne: 1								Я	tebounds 3
ĸe	itucky /9 4 /-1, 0-0		Total	3-Ptr		Dak	oun	de							
	Player	ı	FG-FGA	FG-FGA	FT-FTA	Off	Def	Tot	PF	TP	Α	то	Blk	Sti	Min
04		1	3-5	0-0	3-4	2	5	7	3	9	1	0	3	0	20
05	Knox, Kevin	1	7-13	2-7	4-4	2	5	7	2	20	1	3	1	1	36
25	Washington, PJ	r	1-2	0-0	1-2	1	4	5	5	3	1	1	0	0	18
00	Green, Quade	2	1-5	0-2	0-0	0	2	2	2	2	5	2	0	1	30
03	Diallo, Hamidou	9	7-16	0-3	5-6	1	5	6	2	19	2	1	0	2	26
01	Killeva-Jones, Sacha	1	4-4	0-0	1-2	0	2	2	0	9	0	0	2	0	18
14	Wynyard, Tai	1	0-0	0-0	0-0	0	0	0	0	0	0	0	0	0	2
22	Gilgeous-Alexander	1	2-8	0-2	8-8	1	3	4	0	12	3	2	1	2	28
32	Gabriel, Wenyen	1	1-3	0-0	3-4	0	2	2	1	5	0	1	2	3	22
	Team	1				1	1	2							
	Totals		26-56	2-14	25-30	8	29	37	15	70	13	10	9	9	200
	lotals														
FC				-78 47 9		ne: 7				, , ,			,		Daarthall
	i % 1st Half: 14-28 50.0% 2r		half: 12		l% Gan	ne: 2	6-56	46		,,,			,		tebounds
3FG	i % 1st Half: 14-28 50.0% 2r i % 1st Half: 2-9 22.2% 2r	10	half: 12 half: 0	-28 42.9	1% Gan 1% Gan		6-56 2-14	46	.4%	, , ,			,		

| In Off 2nd Fast | Points | Paint T/O Chance Break | Bench | HARV | 20 | 3 | 8 | 0 | 47 | UK | 42 | 24 | 8 | 15 | 26 | Score tied - 2 times.

GAME THREE #4/3 KANSAS 65, #7/4 KENTUCKY 61

Official Basketball Box Score -- Game Totals -- Final Statistics Kentucky vs Kansas

	-		Total	3-Ptr		Reh	ound	4						
	Player			FG-FGA	FT-FTA	Off I	Def T	ot PF	TP	Α	то	Blk	Sti	Min
25	Washington, PJ	ſ	0-3	0-0	2-2	0	2	2 3	2	3	4	4	0	24
4	Richards, Nick	f	1-4	0-0	0-0	2	7	9 3	2	0	3	1	0	13
5	Knox, Kevin	r	8-13	3-6	1-2	2	5	7 0	20	0	1	1	2	37
)	Green, Quade	g	2-7	0-2	2-2	0	1	1 1	6	2	0	0	0	21
3	Diallo, Hamidou	9	4-11	0-3	6-7	2	3	5 3	14	4	3	0	1	30
	Killeya-Jones, Sacha		4-6	0-0	0-3	4	5	9 3	8	2	0	3	0	23
14	Wynyard, Tai		0-1	0-0	0-0	0	0	0 1	0	0	0	0	0	7
22	Gilgeous-Alexander		3-7	0-1	0-0	0	4	4 3	6	3	6	0	3	27
32	Gabriel, Wenyen		1-3	0-1	1-2	0	2	2 3	3	0	1	1	1	18
	Team					0	0	0						
	Totals		23-55	3-13	12-18	10	29 3	39 20	61	14	18	10	7	200
3FG	% 1st Half: 11-25 44.0% % 1st Half: 3-7 42.9% % 1st Half: 8-10 80.0%	2nc		-30 40.0 -6 0.0 -8 50.0	9% Gan	ne: 2 ne: 3 ne: 1	-13	41.8% 23.1% 66.7%						Deadba eboun 4,2

••	Player		FG-FGA	FG-FGA	FT-FTA	Off	Def	Tot	PF	TP	A	TO	Blk	Sti	Min
35	Azubuike, Udoka	С	5-5	0-0	3-8	5	3	8	3	13	1	1	2	0	34
10	Mykhailiuk, Svi	q	7-18	3-10	0-1	1	2	3	2	17	3	1	0	1	32
14	Newman, Malik	9	4-14	2-6	2-2	1	8	9	3	12	2	1	0	3	33
2	Vick, Lagerald	g	4-13	1-4	0-0	4	2	6	2	9	5	1	0	3	37
4	Graham, Devonte'	9	3-14	1-6	4-5	2	1	3	2	11	5	5	0	2	39
0	Garrett, Marcus		1-3	1-2	0-0	1	2	3	2	3	1	2	0	2	19
44	Lightfoot, Mitch		0-1	0-0	0-0	0	0	0	1	0	0	0	0	1	6
	Team					4	3	7							
	Totals		24-68	8-28	9-16	18	21	39	15	65	17	11	2	12	200
	% 1st Half: 13-38 34.2%		half: 11			ne: 2									Deadba

3FG % 1st Half: 4-15 26.7% 2nd half: 4-13 30.8% Game: 8-28 28.6% FT % 1st Half: 4-7 57.1% 2nd half: 5-9 55.6% Game: 9-16 56.3% Officials: Joe DeRosa, Roger Ayers, Ron Groover Technical fouls: Kentucky-None. Kansas-None.

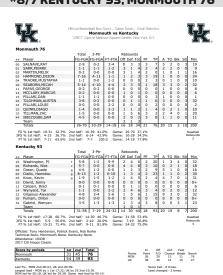
Score by periods	1st	2nd	Total		In	Off	2nd	Fast	
Kentucky	33	28	61	Points	Paint	T/O	Chance	Break	Beni 17
Kansas	34	31	65	UK KU	24 30	17	12 20	9	3
Last FG - UK 2nd-00:08, KL Largest lead - UK by 2 2nd- UK led for 04:10. KU led for	17:52, KU by						- 10 time ged - 12		

GAME SIX #8/8 KENTUCKY 86, FORT WAYNE 67

Official Basketball Box Score -- Game Totals -- Final Statistics Fort Wayne vs Kentucky 11/22/17 8:00 pm at Rupp Arena - Lexington, KY

			Total	3-Ptr			oun								
**	Player				FT-FTA					TP			Blk	Sti	Þ
22	Taylor, Xzavier	f	1-5	0-1	3-4	2	0	2	3	5	1	2	0	1	
01	Scott, Bryson	9	7-16	1-6	3-6	0	2	2	1	18	2	2	0	1	
05	Levitch, Jax	g	1-4	1-4	0-0	0	4	4	1	3	0	1	0	0	
32	Harrell, Kason	9	4-12	4-11	0-0	1	0	1	4	12	1	0	0	2	
55	Konchar, John	9	7-13	5-9	0-2	1	5	6	3	19	6	3	0	3	
11	Carl, Dylan		2-3	0-0	1-2	2	0	2	4	5	0	1	0	0	
21	King, Jordon		1-3	0-2	0-0	0	1	1	2	2	1	0	0	1	
33	Weir, Matt		1-4	1-4	0-0	0	1	1	1	3	2	1	0	0	
34	Benford, Cameron		0-0	0-0	0-0	0	1	1	1	0	0	0	0	0	
35	Stevens, Jairus		0-0	0-0	0-0	0	0	0	0	0	0	0	0	0	
	Team					1	0	1							
	Totals		24-60	12-37	7-14	7	14	21	20	67	13	10	0	8	21
	T % 1st Half: 5-6 83.3% entucky 86 • 5-1, 0-0	zni	I half: 2	-8 25.0	™ Gan	ne:	7-14	-	1.0%						1
					I									- 4	
**	Player	_			FT-FTA				PF	TP	A		Blk	Sti	4
04	Richards, Nick	f	9-10	0-0	7-7	5	10	15	4	25	1	1	2	0	
05	Knox, Kevin	f	4-10	1-3	2-2	0	2	2	1	11	3	1	0	0	:
25	Washington, PJ	f	2-5	0-1	3-8	1	2	3	1	. 7	0	0	0	0	- 2
00	Green, Quade	9	5-6 3-7	1-1	0-0	2	2		1 4	11	5	3	0	0	-
03	Diallo, Hamidou	9			0-0			4							
01	Killeya-Jones, Sacha		2-4	0-0	0-0	1	2	3	2	4	0	1	1	0	
10	David, Jonny		0-0	0-0	0-0	0	0	0	0	0	0	1	0	0	
12	Calipari, Brad						0	0	1	0			0	0	
14	Wynyard, Tai Gilgeous-Alexander		0-0 5-8	0-0	1-2	0	2	3	3	11	0	2	0	4	
22			0-0	0-0	0-0	0	0	0	0	11	0	0	0	0	
30	Pulliam, Dillon Gabriel, Wenven		3-4	1-2	2-5	2	8	10	1	9	1	4	0	1	
32	Team		3-4	1-2	2-5	0	0	0	1	9	1	4	U	1	
-	Totals	-	33-55	5-11	15-24	12	32	44	18	96	17	16	3	6	21
3FC	3 % 1st Half: 19-27 70.4% 3 % 1st Half: 3-7 42.9%	2ni	half: 14	-28 50.0 -4 50.0	1% Gan 1% Gan	ne: 3 ne: ne: 1	3-59 5-11	60	1.0%	00			,		Dead tebo
Tecl Atte	cials: Mike Nance, Rob Rorke, hnical fouls: Fort Wayne-None. indance: 20645	Ke	ntucky-No												
				otal			Poin		In Paint	T/		2nd	Fi or Bro	est	Ber
		7		36			PW		22	- 2	3	4		9	- 2
Fort															
Fort	tucky 4	10	41 4				UK		44	1	•	16	- 1	10	2

GAME NINE #8/7 KENTUCKY 93, MONMOUTH 76





BOX SCORES

GAME 10 **#8/5 KENTUCKY 93, RV/RV VIRGINIA TECH 86**

Virginia Tech 86 • 9-2.0-0

			Total	3-Ptr		Re	bour	nds							
	Player		FG-FGA	FG-FGA	FT-FTA	Off	Def	Tot	PF	TP	Α	TO	Blk	StI	Min
24	Blackshear, Kerry	f	7-11	1-2	3-4	1	4	5	5	18	2	4	0	0	22
04	Alexander-Walker, N	g	3-6	0-1	0-0	1	3	4	2	6	2	4	0	0	26
05	Robinson, Justin	g	6-13	2-5	5-6	2	3	5	4	19	9	3	0	1	38
10	Bibbs, Justin	9	5-10	2-6	0-0	0	1	1	2	12	1	2	1	1	38
13	Hill, Ahmed	g	7-10	5-7	1-1	0	1	1	2	20	0	2	0	0	34
01	Jackson, Tyrie		0-0	0-0	0-0	0	0	0	1	0	0	0	0	0	1
11	Wilson, Devin		1-1	0-0	0-0	0	2	2	2	2	0	2	0	0	10
15	Clarke, Chris		3-4	0-1	3-6	1	10	11	4	9	4	2	0	1	31
	Team					1	0	- 1							
	Totals		32-55	10-22	12-17	6	24	30	22	86	18	19	1	3	200
3FC	6 % 1st Half: 18-29 62.1% 6 % 1st Half: 7-12 58.3% 7 % 1st Half: 4-5 80.0%	2no		-26 53.8 -10 30.0 -12 66.7	1% Gar	ne:	32-55 10-2 12-1	2 45	.2% .5% .6%						Deadball ebounds 2,1

Ke	ntucky 93 • 9-1, 0-0														
			Total	3-Ptr		. Re	boun	ds .							
	Player		FG-FGA	FG-FGA	FT-FTA	Off	Def	Tot	PF	TP	Α	TO	Blk	Stl	Min
04	Richards, Nick	f	3-5	0-0	2-4	3	3	6	2	8	1	1	3	0	22
05	Knox, Kevin	f	7-15	2-5	5-6	2	3	5	2	21	4	2	0	1	35
25	Washington, PJ	f	4-10	1-2	2-4	2	3	5	1	11	5	2	1	1	33
03	Diallo, Hamidou	g	7-16	4-7	2-4	2	3	5	2	20	2	3	0	3	34
22	Gilgeous-Alexander	9	3-5	1-1	2-2	0	0	0	3	9	1	0	0	2	21
00	Green, Quade		6-12	2-5	3-4	1	0	1	1	17	5	1	0	0	27
01	Killeya-Jones, Sacha		0-0	0-0	0-0	0	1	1	2	0	0	0	0	0	7
32	Gabriel, Wenyen		3-5	1-2	0-0	3	6	9	3	7	0	2	0	1	21
	Team					1	0	1							
	Totals		33-68	11-22	16-24	14	19	33	16	93	18	11	4	8	200
	G % 1st Half: 16-35 45.7% G % 1st Half: 7-13 53.8%		half: 17 half: 4	-33 51.5 -9 44.4		ne:			.5%						Deadba

Officials: Tony Greene, Don Daily, Jamie Luckie Technical fouls: Virginia Tech-None. Kentucky-None. Attendance: 22690

Score by periods	1st	2nd	Tota
Virginia Tech	47	39	86
Kentucky	41	52	93

Last FG - VT 2nd-00:11, UK 2nd-00:50. Largest lead - VT by 8 1st-01:08, UK by 8 2nd-03:06. VT led for 15:32. UK led for 19:43. Game was tied for 04:45.

Points VT	In Paint 44	T/O	2nd Chance	Fast Break 8	Bench
UK	34	36	18	6	24

GAME 13 #16/15 KENTUCKY 66, GEORGIA 61

Official Basketball Box Score -- Game Totals -- Final Statistics Georgia vs Kentucky 12/31/17 6:00 pm at Rupp Arena - Lexington, KY

Georgia 61 • 9-3, 0-1 SEC

-	o. g.u or - 5 5, 0 1 520		Total	3-Ptr		Ref	oour	rds							
	Player			FG-FGA	FT-FTA				PF	TP	A	то	Blk	Stl	Min
01	Maten, Yante	f	5-15	1-4	6-8	5	7	12	3	17	2	1	1	0	36
13	Wilridge, E'Torrion	f	0-1	0-1	0-0	0	0	0	0	0	1	1	0	0	11
20	Hammonds, Rayshaun	f	5-7	0-1	2-5	3	2	5	3	12	1	1	0	0	31
34		f	6-7	0-0	1-3	3	3	6	4	13	0	4	0	0	28
00	Jackson II, William	g	2-6	1-5	0-0	1	1	2	5	5	1	0	1	0	23
02	Harris, Jordan		1-4	0-2	0-0	0	3	3	3	2	2	2	0	0	21
03	Parker, Juwan		2-4	0-0	1-1	0	2	2	2	5	0	1	1	1	17
04	Crump, Tyree		1-9	0-6	2-2	0	2	2	3	4	3	2	0	0	12
10	Hightower, Teshaun		0-2	0-2	0-0	0	0	0	2	0	0	1	0	1	5
32	Edwards, Mike		0-1	0-0	1-2	0	3	3	0	1	0	0	0	0	10
33	Claxton, Nicolas		1-2	0-0	0-0	1	0	1	1	2	0	0	0	0	6
	Team					1	1	2				2			
	Totals		23-58	2-21	13-21	14	24	38	26	61	10	15	3	2	200
3FG	% 1st Half: 0-11 0.0% 2	n		-23 47.8 -10 20.0 -16 62.5	1% Gar	ne: 2 ne: 1	2-21	9	.7% .5% .9%						Deadball sebound: 2,2
Ke	ntucky 66 • 11-2, 1-0 S	Ε	С												

| Total | SPF | Sebauts | Total | SPF | SPE | SP

FG % 1st Half: 6-29 20.7% 2nd half: 11-25 44.0% Game: 17-54 31.5% 3FG % 1st Half: 1-8 12.5% 2nd half: 4-8 50.0% Game: 5-16 31.3% FT % 1st Half: 13-15 86.7% 2nd half: 4-23 60.9% Game: 27-38 71.1%

Officials: Tony Greene, Tony Henderson, Ron Groover Technical fouls: Georgia-TEAM. Kentucky-None.

by periods	1st	2nd	Total		In	Off	2nd	Fast	
ía	27	34	61	Points UGA	Paint	T/O 13	Chance 16	Break	
icky	26	40	66	UK	22	19	14	8	

Largest lead - UGA by 8 2nd-16:06, UK by 7 2nd-00:37. UGA led for 28:08. UK led for 06:48. Game was tied for 05:04.

GAME 16 **KENTUCKY VS. TEXAS A&M**

GAME 11 **UCLA 83, #7/6 KENTUCKY 75**

Last FG - UCLA 2nd-00:33, UK 2nd-00:58. Largest lead - UCLA by 12 2nd-07:33, UK by 8 1st-04:32. UCLA led for 28:23. UK led for 08:41. Game was tied for 02:56.

GAME 14 #17/14 KENTUCKY 74, LSU 71

Score tied - 3 times.

Official Basketball Box Score — Game Totals -- Final Statistics Kentucky vs LSU 1/3/18 7:35 PM at Maravich Center (Baton Rouge, La.)

			Total	3-Ptr											
	Discourse		Total	FG-FGA			oun		0.5	TP			Blk	SH	Min
_	Player Richards, Nick	_	1-2	0-0	0-0	n		1	1	2	0	0	O O	0	10
04		f	7-12	2-3	0-0	2	9	11	1	16	1	2	0	0	35
05	Knox, Kevin	f	8-11	0-1	2-4	3	3	6	3	18	2	1	2	0	35
25	Washington, PJ	f	3-6	0-1	1-2	0	3		0	7	2	3	0	0	35
00	Green, Quade	g		1-2				3		7	0		0		22
03	Diallo, Hamidou	q	3-8		0-0	2	1	5	1	2	3	4	0	0	12
01	Killeya-Jones, Sacha		1-3	0-0	0-2										
22	Gilgeous-Alexander		7-16	1-2	3-3	0	2	2	1	18	4	3	1	2	32
32	Gabriel, Wenyen		1-3	1-3	1-2	1	3	4	3	4	1	0	0	3	22
	Team	_	31-61	5-12	7-13	1	0	1		_			3	6	200
	Totals		31-61	5-12	/-13	10	25	35	10	74	13	14	- 3	ь	200
3FG % 12 Half: 3-5 60.0% 2nd half: 2-7 28.6% Game: 5-12 41.7% Rebounds FT % 12t Half: 0-0 0.0% 2nd half: 7-13 53.8% Game: 7-13 53.8% 2,2 LSU 7.1 • 9-4 (0-1)															
-5) / I + 3-4 (U-I)		Total	3-Ptr		Dak	oun	de							
	Discourse			FG-FGA					PF	TP			Blk	cu	Min
**	Player Duop Reath	_	11-17	2-3	0-0	4	7	11	3	24	A 2	2	2	1	35
01	Aaron Epps	f	6-11	1-5	0-0	2	1	3	2	13	1	2	2	0	26
21	Aaron Epps Tremont Waters	f	6-11	2-9	4-4	1	10	11	0	18	3	2		2	37
03	Skylar Mays	q	2-11	1-1	0-0	0	10	11	1	5	3	1	0	2	3/
		g		0-0			1	1	0	0	0				
															10
05	Daryl Edwards	9	0-1		0-0	0						0	0	0	
05	Brandon Sampson	g	1-7	0-5	0-0	1	1	2	3	2	4	1	0	0	29
05 00 14	Brandon Sampson Randy Onwuasor	g	1-7 0-0	0-5 0-0	0-0	1 0	1	2	3	2	4	1	0	0	29
04 05 00 14 35	Brandon Sampson Randy Onwuasor Mayan Kiir	9	1-7 0-0 0-0	0-5 0-0 0-0	0-0 0-0 1-2	0 0	1 1 1	2 1 1	3 2 1	0	4 1 0	1 0	0	0 1 0	10 29 13 2
05	Brandon Sampson Randy Onwuasor	g	1-7 0-0	0-5 0-0	0-0	1 0	1	2	3	2	4	1	0	0	29 13

Last FG = UK 2nd=01:16, LSU 2nd=00:23. Largest lead = UK by 7 1st=17:47, LSU by 7 2nd=19:39. LIK led for 25:18. LSU led for 12:04. Game was tied for 02:32.

Score tied - 5 times. Lead changed - 12 times.

GAME 17 **KENTUCKY AT VANDERBILT**

GAME 12 #16/15 KENTUCKY 90, RV/RV LOUISVILLE 61

	/29/17 1:00 pm at R														
Lo	uisville 61 • 10-3, 0-	0	Total	3-Ptr			noun								
					I I										1
**	Player			A FG-FGA					PF	TP	A	то		Sti	Min
00	King, V.J.	f	5-10		1-1	1	3	11	3	12	0	0	0	0	24
13	Spalding, Ray Mahmoud, Anas	f	2-3	0-0	0-1	6	5	11	3	12	1	2	1	1	16
		- 1	4-17		4-4	0	4	4	0	13	3	3	1	0	36
22	Adel, Deng Snider, Quentin		3-11		1-1	0	3	3	1	7	4	0	0	0	29
	Thomas, Lance	9	0-1	0-2	0-0	0	0	0	3	ó	0	0	1	1	5
01	Perry, Darius		0-1	0-1	0-0	0	0	0	4	0	0	0	0	0	7
05	Williams, Malik		3-8	1-4	1-2	2	3	5	2	8	0	1	1	0	15
24	Sutton, Dwayne		0-2	0-1	0-0	0	0	0	2	0	0	1	Ô	0	5
30	McMahon, Ryan		0-4	0-3	2-2	0	1	1	1	2	2	1	0	0	16
33	Nwora, Jordan		1-4	0-3	1-2	0	Ô	0	1	3	0	ô	0	0	19
33	Team		1 7	0.5		3	2	5	•			1		ŭ	
_	Totals		24-6	9 3-25	10-13	13	24	37	25	61	10	11	5	3	200
F	3 % 1st Half: 1-11 9.1% 6 % 1st Half: 4-5 80.0% entucky 90 • 10-2, 0-1	2ni	i half: i half:	6-8 75.0		ne: :	0-13	76							3
Ke	F % 1st Half: 4-5 80.0% entucky 90 ◆ 10-2, 0-1	2ni	i haif: Total	6-8 75.0	1% Gan	ne: 1	0-13	76 ds		те	Δ	TO	Rik	SH	3
Ke	T % 1st Half: 4-5 80.0%	2ni	i haif: Total	6-8 75.1	1% Gan	ne: 1	0-13	76 ds	.9% PF 2	TP 4	A 0	TO 0	Blk 2		3
F Ke	F % 1st Half: 4-5 80.0% entucky 90 ◆ 10-2, 0-6 Player	2ni	Total	6-8 75.1 3-Ptr A FG-FGA	9% Gan	Ret Off	0-13 ouni Def	ds Tot	.9% PF					Sti	3 Min
## 04 05	F % 1st Haif: 4-5 80.0% entucky 90 ◆ 10-2, 0-6 Player Richards, Nick	2ni	Total	6-8 75.0 3-Ptr A FG-FGA 0-0 0-3 0-1	FT-FTA 2-2 4-5 6-6	Ret Off 2 0 2	0-13 touni Def 4 7	76 ds Tot 6 7	.9% PF 2 5	4 8 16	0 0 2	2 2	0	Sti 0 0 0 0	Min 17 17 31
F Ke 04 05 25	F % 1st Half: 4-5 80.0% entucky 90 • 10-2, 0-1 Player Richards, Nick Knox, Kevin Washinqton, PJ Green, Quade	2ni	Total FG-FG 1-4 2-8 5-10 4-6	6-8 75.1 3-Ptr A FG-FGA 0-0 0-3 0-1 3-4	FT-FTA 2-2 4-5 6-6 2-2	Ret Off 2 0 2	0-13 sound Def 7 5 0	76 ds Tot 6 7 7	.9% PF 2 5 1 3	4 8 16 13	0 0 2 5	2 2 3	2 0 1	Stl 0 0 0 0 0 0	Min 17 17 31 27
04 05 25 00 03	f % 1st Half: 4-5 80.0% entucky 90 ◆ 10-2, 0-1 Player Richards, Nick Knox, Kevin Washinqton, PJ Green, Quade Diallo, Hamidou	o 2ni	Total FG-FG 1-4 2-8 5-10 4-6 5-11	6-8 75.0 3-Ptr A FG-FGA 0-0 0-3 0-1 3-4 1-2	FT-FTA 2-2 4-5 6-6 2-2 3-6	Ret Off 2 0 2 0	0-13 sound Def 1 4 7 5 0 5	76 ds Tot 6 7 0 6	.9% PF 2 5 1 3 2	4 8 16 13 14	0 0 2 5 0	0 2 2 3 1	2 0 1 0	0 0 0 0 2	Min 17 17 31 27 29
## 04 05 25 00 03 01	F % 1st Half: 4-5 80.0% intucky 90 • 10-2, 0-i Player Richards, Nick Knox, Kevin Washinqton, PJ Green, Quade Diallo, Hamidou Killeya-Jones, Sacha	f f f	Total FG-FG 1-4 2-8 5-10 4-6 5-11 3-5	6-8 75.0 3-Ptr A FG-FGA 0-0 0-3 0-1 3-4 1-2 0-0	FT-FTA 2-2 4-5 6-6 2-2 3-6 2-3	Ret Off 2 0 2 0 1	0-13 rouni Def 7 5 0 5	76 ds Tot 6 7 7 0 6 4	9% PF 2 5 1 3 2 4	4 8 16 13 14 8	0 0 2 5 0	0 2 2 3 1	2 0 1 0 0	Sti 0 0 0 0 0 2 0	Min 17 17 31 27 29
## 04 05 25 00 03 01	F % 1st Half: 4-5 80.0% mtucky 90 ◆ 10-2, 0-1 Player Richards, Nick Knox, Kevin Washinqton, PJ Green, Quade Diallo, Hamidou Killeya-Jones, Sacha David, Jonny	f f f	Total FG-FG 1-4 2-8 5-10 4-6 5-11 3-5 0-0	6-8 75.1 3-Ptr A FG-FGA 0-0 0-3 1 0-1 3-4 1-2 0-0 0-0	FT-FTA 2-2 4-5 6-6 2-2 3-6 2-3 0-0	Ret Off 2 0 2 0 1 2	0-13 nouni Def 4 7 5 0 5 2	76 Tot 7 7 0 6 4 0	.9% PF 2 5 1 3 2 4 0	4 8 16 13 14 8 0	0 0 2 5 0 0	0 2 2 3 1 0 0	2 0 1 0 0 0	Sti 0 0 0 0 0 2 0 0 0	Min 17 17 31 27 29 19
F Ke 04 05 25 00 03 01 10 12	F % 1st Half: 4-5 80.0% entucky 90 ◆ 10-2, 0-1 Player Richards, Nick Knox, Kevin Washinqton, PJ Green, Quade Diallo, Hamidou Killeya-Jones, Sacha David, Jonny Calipari, Brad	f f f	Total FG-FG 1-4 2-8 5-10 4-6 5-11 3-5 0-0 0-0	6-8 75.1 3-Ptr A FG-FGA 0-0 0-3 1 0-1 3-4 1-2 0-0 0-0 0-0	FT-FTA 2-2 4-5 6-6 2-2 3-6 2-3 0-0 0-0	Ret Off 2 0 2 0 1 2 0	0-13 rouni Def 7 5 0 5 2 0	76 7 7 0 6 4 0 0	.9% PF 2 5 1 3 2 4 0	4 8 16 13 14 8 0	0 0 2 5 0 0 0	0 2 2 3 1 0 0	2 0 1 0 0 0 0	0 0 0 0 2 0 0	3 Min 17 17 31 27 29 19
## 04 05 00 03 01 10 12 22	F % 1st Half: 4-5 80.0% mtucky 90 • 10-2, 0-1 Player Richards, Nick Knox, Kevin Washinqton, PJ Green, Quade Diallo, Hamidou Killeya-Jones, Sacha David, Jonny Calipari, Brad Gilqeous-Alexander	f f f	Total FG-FG 1-4 2-8 5-10 4-6 5-11 3-5 0-0 9-16	6-8 75.0 3-Ptr A FG-FGA 0-0 0-3 1 0-1 3-4 1-2 0-0 0-0 0-0 1-2	FT-FTA 2-2 4-5 6-6 2-2 3-6 2-3 0-0 0-0 5-6	Ret Off 2 0 2 0 1 2 0 2 0	0-13 round Def 7 5 0 5 2 0 3	76 ds Tot 6 7 7 0 6 4 0 0 5	.9% PF 2 5 1 3 2 4 0 0	4 8 16 13 14 8 0 0 24	0 0 2 5 0 0 0 1 4	0 2 2 3 1 0 0 0	2 0 1 0 0 0 0 0	Sti 0 0 0 0 0 2 0 0 0 3	3 Min 17 17 31 27 29 19 1 2 33
F Ke 04 05 25 00 03 01 10 12 22 30	1% ist Half: 4-5 80.0% mtucky 90 • 10-2, 0-i Player Richards, Nick Knox, Kevin Washington, PJ Green, Quade Diallo, Hamidou Killeya-Jones, Sacha David, Jonny Calipari, Brad Gilqeous-Alexander Pulliam, Dillor	f f f	Total FG-FG 1-4 2-8 5-10 4-6 5-11 3-5 0-0 9-16 0-0	3-Ptr A FG-FGA 0-0 0-3 1 0-1 3-4 1-2 0-0 0-0 0-0 1-2 0-0	FT-FTA 2-2 4-5 6-6 2-2 3-6 2-3 0-0 0-0 5-6 0-0	Ret Off 2 0 2 0 1 2 0 0 2	0-13 bouni Def 7 5 0 5 2 0 3 0	76 ds Tot 6 7 7 0 6 4 0 0 5 0	.9% PF 2 5 1 3 2 4 0 0 0	4 8 16 13 14 8 0 0 24 0	0 0 2 5 0 0 0 1 4	0 2 2 3 1 0 0 0	2 0 1 0 0 0 0 0	Sti 0 0 0 0 0 2 0 0 0 0 3 0 0	Min 17 17 31 27 29 19 1 2 33
F Ke 04 05 25 00 03 01 10 12 22 30	T % 1st Half: 4-5 80.0% mtucky 90 • 10-2, 0-i Player Richards, Nick Knox, Kevin Washington, PJ Green, Quade Diallo, Hamidou Killeya-Jones, Sacha David, Jonny, Brad Gilgeous-Alexander Pulliam, Dillon Gabriel, Wenyen	f f f	Total FG-FG 1-4 2-8 5-10 4-6 5-11 3-5 0-0 9-16	6-8 75.0 3-Ptr A FG-FGA 0-0 0-3 1 0-1 3-4 1-2 0-0 0-0 0-0 1-2	FT-FTA 2-2 4-5 6-6 2-2 3-6 2-3 0-0 0-0 5-6	Ret Off 2 0 2 0 1 2 0 2 0	0-13 round Def 7 5 0 5 2 0 3	76 ds Tot 6 7 7 0 6 4 0 0 5	.9% PF 2 5 1 3 2 4 0 0	4 8 16 13 14 8 0 0 24	0 0 2 5 0 0 0 1 4	0 2 2 3 1 0 0 0	2 0 1 0 0 0 0 0	Sti 0 0 0 0 0 2 0 0 0 3	3 Min 17 17 31 27 29 19 1 2 33
F Ke 04 05 25 00 03 01 10 12 22 30	1% ist Half: 4-5 80.0% mtucky 90 • 10-2, 0-i Player Richards, Nick Knox, Kevin Washington, PJ Green, Quade Diallo, Hamidou Killeya-Jones, Sacha David, Jonny Calipari, Brad Gilqeous-Alexander Pulliam, Dillor	f f f	Total FG-FG 1-4 2-8 5-10 4-6 5-11 3-5 0-0 9-16 0-0	3-Ptr A FG-FGA 0-0 0-0 1-2 0-0 1-1	FT-FTA 2-2 4-5 6-6 2-2 3-6 2-3 0-0 0-0 5-6 0-0	Ret Off 2 0 2 0 0 2 0 2 1 1 2 0 2 1 1 2 1 1 1 1	0-13 sound Def ' 4 7 5 0 5 2 0 0 3 0 5 1	76 ds Tot 6 7 7 0 6 4 0 0 5 0 7	9% 2 5 1 3 2 4 0 0 0 0	4 8 16 13 14 8 0 0 24 0 3	0 0 2 5 0 0 0 1 4	0 2 2 3 1 0 0 0 1 0 2	2 0 1 0 0 0 0 0	Sti 0 0 0 0 0 2 0 0 0 0 3 0 0	Min 17 17 31 27 29 19 1 2 33 1 23
## 04 05 25 00 03 01 10 12 22 30 32	T% 1st Half: 4-5 80.0% mtucky 90 • 10-2, 0-1 Hayer Richards, Nick Knox, Kevin Washington, February P. Washington, P. Washington, P. Washington, P. Washington, P. Washington, P. Washington, Sacha David, Jonny Calipari, Brad Gilqeous-Alexander Pulliam, Dillo Gabriel, Wenyen Team Totals 99 1st Half: 13-32 40.6% 98 1st Half: 13-32 40.6%	2nn f f f g g	Total FG-FG 1-4 2-8 5-10 4-6 5-11 3-5 0-0 9-16 0-0 1-2	6-8 75.1 3-Ptr A FG-FGA 0-0 0-3 1 0-1 3-4 1-2 0-0 0-0 1-2 0-0 1-2 6-13 17-30 56.	FT-FTA 2-2 4-5 6-6 2-2 3-6 2-3 0-0 5-6 0-0 24-30 7% Gain	Reb Off 2 0 2 0 1 2 0 0 2 0 2 0 2 0 2 0 2 0 1 1 2 0 1 2 0 0 2 0 1 1 2 0 0 1 0 1	0-13 count Def 4 7 5 0 5 2 0 0 3 0 5 1 32	76 ds Tot 6 7 7 0 6 4 0 0 5 0 7 2 4 4 4 4 4 4 4 4 4 4 4 4 4 4 4 4 4 4	PF 2 5 1 3 2 4 0 0 0 0 2 2 19 4%	4 8 16 13 14 8 0 0 24 0 3	0 0 2 5 0 0 0 1 4 0	0 2 2 3 1 0 0 0 1 0 2	2 0 1 0 0 0 0 0 0 0	Sti 0 0 0 0 0 2 0 0 0 3 0 0 0 5	3 Min 17 17 31 27 29 19 1 2 33 1 23 200 Deadba
F Ke 04 05 05 00 03 01 10 12 22 30 32 FG 3FG	1% ist Half: 4-5 80.0% mucky 90 • 10-2, 0-1 Player Richards, Nick Knox, Kewin Washington, PJ Green, Quade Diallo, Hamidou Killeya-Jones, Sacha David, Jonny Calipari, Brad Gildeous-Alexander Galbriel, Wentyen Team Team Team Team Team Team Team Team	f f g g g 2nn 2nn 2nn 2nn 2nn 2nn 2nn 2nn 2	Total FG-FG 1-4 2-8 5-10 4-6 5-11 3-5 0-0 9-16 0-0 1-2 30-6: 1 half:	6-8 75.1 3-Ptr A FG-FGA 0-0 0-3 10-1 1-2 0-0 0-0 1-2 0-0 1-2 0-0 17-30 56.3 17-30 56.3 3-7 42.9	FT-FTA 2-2 4-5 6-6 2-2 3-6 2-3 0-0 0-0 24-30 7% Gain	Ret Off 2 0 2 0 1 2 0 0 2 1 12 ne: 3 ne: 4 12	0-13 sound Def 7 5 0 5 2 0 0 3 0 5 1 32 0-62 5-13	76 ds Tot 6 7 7 0 6 4 0 0 5 0 7 2 44 48 48 48	9% 2 5 1 3 2 4 0 0 0 0 2 19	4 8 16 13 14 8 0 0 24 0 3	0 0 2 5 0 0 0 1 4 0	0 2 2 3 1 0 0 0 1 0 2	2 0 1 0 0 0 0 0 0 0	Sti 0 0 0 0 0 2 0 0 0 3 0 0 0 5	Min 17 17 31 27 29 19 1 2 33 1 23
F Ke 04 05 05 00 03 01 10 12 22 30 32 FG 3FG	T% 1st Half: 4-5 80.0% mtucky 90 • 10-2, 0-1 Hayer Richards, Nick Knox, Kevin Washington, February P. Washington, P. Washington, P. Washington, P. Washington, P. Washington, P. Washington, Sacha David, Jonny Calipari, Brad Gilqeous-Alexander Pulliam, Dillo Gabriel, Wenyen Team Totals 99 1st Half: 13-32 40.6% 98 1st Half: 13-32 40.6%	f f g g g 2nn 2nn 2nn 2nn 2nn 2nn 2nn 2nn 2	Total FG-FG 1-4 2-8 5-10 4-6 5-11 3-5 0-0 9-16 0-0 1-2	6-8 75.1 3-Ptr A FG-FGA 0-0 0-3 10-1 1-2 0-0 0-0 1-2 0-0 1-2 0-0 17-30 56.3 17-30 56.3 3-7 42.9	FT-FTA 2-2 4-5 6-6 2-2 3-6 2-3 0-0 0-0 24-30 7% Gain	Reb Off 2 0 2 0 1 2 0 0 2 0 2 0 2 0 2 0 2 0 1 1 2 0 1 2 0 0 2 0 1 1 2 0 0 1 0 1	0-13 sound Def 7 5 0 5 2 0 0 3 0 5 1 32 0-62 5-13	76 ds Tot 6 7 7 0 6 4 0 0 5 0 7 2 44 48 48 48	9% 2 5 1 3 2 4 0 0 0 0 2 19	4 8 16 13 14 8 0 0 24 0 3	0 0 2 5 0 0 0 1 4 0	0 2 2 3 1 0 0 0 1 0 2	2 0 1 0 0 0 0 0 0 0	Sti 0 0 0 0 0 2 0 0 0 3 0 0 0 5	3 Min 17 17 31 27 29 19 1 2 33 1 23 200 Deadba
## 04 05 25 00 03 01 10 12 22 30 37 FC 3FC F	T% is taker. 4-5 80.0% mtucky 90 • 10-2, 0-1 Player Richards, Nick Knox, Kevin Washinuton, PJ Green, Quade Dialo, Hamidou Washinuton, PJ Green, Quade Dialo, Hamidou Kileja-Jones, Sacha Calipani, Brad Giliqous-Hexander Pulliam, Dillon Gabriel, Wenyen Team Team Totatis % ist Hart 13-22 40.6% % % ist Hart 13-32 40.6% % % ist Hart 13-32 40.6% % % ist Hart 13-32 66.7% cate: Pin Adam, Jau Linden, Sau Lind	2nn f f f g g 2nn 2nn 2nn 2nn 2nn 2nn 2nn 2nn 2nn	Total FG-FG 1-4 2-8 5-10 4-6 5-11 3-5 0-0 0-0 1-2 30-6: 1 half: 1 half:	6-8 75.1 3-Ptr A FG-FGA 0-0 0-3 10-1 3-4 1-2 0-0 0-0 1-1 2 6-13 17-30 56 3-7 42.1 12-12 10	FT-FTA 2-2 4-5 6-6 2-3 0-0 5-6 0-0 0-0 24-30 7% Gan	Ret Off 2 0 2 0 1 2 0 0 2 2 1 12 ne: 3 ne: 2	0-13 00uni 00uni 00uni 4 7 5 0 0 5 2 0 0 3 0 5 1 32 0 0 5 1 3 3 3 3 3 3 3 3 3 3 3 3 3	76 ds Tot 6 7 7 0 6 4 0 0 5 0 7 2 44 48 48 48	9% 2 5 1 3 2 4 0 0 0 0 2 19	4 8 16 13 14 8 0 0 24 0 3	0 0 2 5 0 0 0 1 4 0	0 2 2 3 1 0 0 0 1 0 2	2 0 1 0 0 0 0 0 0 0	Sti 0 0 0 0 0 2 0 0 0 3 0 0 0 5	Min 17 17 31 27 29 19 1 2 33 1 23
## 04 05 25 00 03 01 10 12 22 30 37 FC 3FC F	T% 15t Hart. 4-5 80.0% mtucky 90 • 10-2, 0-1 Player Richards, Nick Knox, Kevin Washington, PJ Green, Quade Diallo, Hamidou Washington, PJ Green, Quade Diallo, Hamidou Risleya-Jones, Sacha David, Jonny Calipart, Bredander Galpard, Bredander Gabriel, Wenyen Team Team Team Team Team Team Team Team	2nn f f f g g 2nn 2nn 2nn 2nn 2nn 2nn 2nn 2nn 2nn	Total FG-FG 1-4 2-8 5-10 4-6 5-11 3-5 0-0 0-0 1-2 30-6: 1 half: 1 half:	6-8 75.1 3-Ptr A FG-FGA 0-0 0-3 10-1 3-4 1-2 0-0 0-0 1-1 2 6-13 17-30 56 3-7 42.1 12-12 10	FT-FTA 2-2 4-5 6-6 2-3 0-0 5-6 0-0 0-0 24-30 7% Gan	Ret Off 2 0 2 0 1 2 0 0 2 2 1 12 ne: 3 ne: 2	0-13 00uni 00uni 00uni 4 7 5 0 0 5 2 0 0 3 0 5 1 32 0 0 5 1 3 3 3 3 3 3 3 3 3 3 3 3 3	76 ds Tot 6 7 7 0 6 4 0 0 5 0 7 2 44 48 48 48	9% 2 5 1 3 2 4 0 0 0 0 2 19	4 8 16 13 14 8 0 0 24 0 3	0 0 2 5 0 0 0 1 4 0	0 2 2 3 1 0 0 0 1 0 2	2 0 1 0 0 0 0 0 0 0	Sti 0 0 0 0 0 2 0 0 0 3 0 0 0 5	Min 17 17 31 27 29 19 1 2 33 1 23
F 04 05 25 00 03 11 10 12 22 30 32 FC 3FC F Office Attacks	T% is taker. 4-5 80.0% mtucky 90 • 10-2, 0-1 Player Richards, Nick Knox, Kevin Washinuton, PJ Green, Quade Dialo, Hamidou Washinuton, PJ Green, Quade Dialo, Hamidou Kileja-Jones, Sacha Calipani, Brad Giliqous-Hexander Pulliam, Dillon Gabriel, Wenyen Team Team Totatis % ist Hart 13-22 40.6% % % ist Hart 13-32 40.6% % % ist Hart 13-32 40.6% % % ist Hart 13-32 66.7% cate: Pin Adam, Jau Linden, Sau Lind	f f f g g g . 2ni	Total FG-FG 1-4 2-8 5-10 4-6 6 5-11 3-5 0-0 0-0 1-2 30-6: d half: d half: h balf: d half: h balf: d half: h balf: d half: h balf: h ba	6-8 75.1 3-Ptr A FG-FGA 0-0 0-3 10-1 3-4 1-2 0-0 0-0 1-1 2 6-13 17-30 56 3-7 42.1 12-12 10	FT-FTA 2-2 4-5 6-6 2-3 0-0 5-6 0-0 0-0 24-30 7% Gan	Ret Off 2 0 2 0 1 2 0 0 2 2 1 12 ne: 3 ne: 2	0-13 00uni 00uni 00uni 4 7 5 0 0 5 2 0 0 3 0 5 1 32 0 0 5 1 3 3 3 3 3 3 3 3 3 3 3 3 3	76 ds Tot 6 7 7 0 6 4 0 0 5 0 7 2 4 4 8 6 8 8 0	9% 2 5 1 3 2 4 0 0 0 0 2 19	4 8 16 13 14 8 0 0 24 0 3 3 90 0	0 0 2 5 0 0 0 1 4 0 1	0 2 2 3 1 0 0 0 1 0 2	2 0 1 0 0 0 0 0 0 0 2 5	Stil 0 0 0 0 0 0 0 0 0 0 0 0 0 0 0 0 0 0 0	Min 17 17 31 27 29 19 1 2 33 1 23

GAME 15 KENTUCKY AT TENNESSEE

GAME 18 **KENTUCKY AT SOUTH CAROLINA**





2017-18 Kentucky Men's Basketball Kentucky Combined Team Statistics (as of Jan 03, 2018) All games



RECORD:	OVERALL	HOME	AWAY	NEUTRAL
ALL GAMES	12-2	10-0	1-0	1-2
CONFERENCE	2-0	1-0	1-0	0-0
NON-CONFERENCE	10-2	9-0	0-0	1-2

					Total		3-Poir	nt	F-Thro	W		Rebou	nds									
##	Player	gp-gs	min	avg	fg-fga	fg%	3fg-fga	3fg%	ft-fta	ft%	off	def	tot	avg	pf	dq	а	to	blk	stl	pts	avg
05	Knox, Kevin	14-14	463	33.1	72-163	.442	21-63	.333	39-55	.709	13	71	84	6.0	31	1	28	37	5	14	204	14.6
03	Diallo, Hamidou	14-14	399	28.5	75-167	.449	13-36	.361	38-61	.623	17	52	69	4.9	36	0	24	25	2	17	201	14.4
22	Gilgeous-Alexander	14-2	404	28.9	58-116	.500	9-20	.450	44-50	.880	12	37	49	3.5	21	0	58	32	5	32	169	12.1
25	Washington, PJ	14-14	370	26.4	52-96	.542	2-9	.222	42-69	.609	27	47	74	5.3	36	3	32	30	18	3	148	10.6
00	Green, Quade	14-12	339	24.2	55-110	.500	15-38	.395	22-27	.815	6	25	31	2.2	19	0	47	29	0	3	147	10.5
04	Richards, Nick	14-14	237	16.9	39-64	.609	0-0	.000	22-30	.733	28	51	79	5.6	32	0	7	12	19	1	100	7.1
32	Gabriel, Wenyen	14-0	319	22.8	31-72	.431	14-33	.424	14-25	.560	27	56	83	5.9	35	0	11	16	19	15	90	6.4
01	Killeya-Jones, Sacha	13-0	203	15.6	21-41	.512	0-0	.000	9-18	.500	24	26	50	3.8	26	0	8	8	11	5	51	3.9
14	Wynyard, Tai	8-0	43	5.4	3-7	.429	0-0	.000	2-2	1.000	6	8	14	1.8	8	0	0	3	1	3	8	1.0
30	Pulliam, Dillon	4-0	3	0.8	0-0	.000	0-0	.000	0-0	.000	0	0	0	0.0	0	0	0	0	0	0	0	0.0
12	Calipari, Brad	5-0	16	3.2	0-3	.000	0-3	.000	0-0	.000	0	1	1	0.2	0	0	1	1	0	0	0	0.0
10	David, Jonny	4-0	4	1.0	0-0	.000	0-0	.000	0-0	.000	0	0	0	0.0	1	0	0	2	0	0	0	0.0
	Team										15	9	24					4				
	Total	14	2800		406-839	.484	74-202	.366	232-337	.688	175	383	558	39.9	245	4	216	199	80	93	1118	79.9
	Opponents	14	2800		354-878	.403	107-367	.292	153-225	.680	169	303	472	33.7	277	-	185	191	45	89	968	69.1

TEAM STATISTICS	UK	OPP
SCORING	1118	968
Points per game	79.9	69.1
Scoring margin	+10.7	-
FIELD GOALS-ATT	406-839	354-878
Field goal pct	.484	.403
3 POINT FG-ATT	74-202	107-367
3-point FG pct	.366	.292
3-pt FG made per game	5.3	7.6
FREE THROWS-ATT	232-337	153-225
Free throw pct	.688	.680
F-Throws made per game	16.6	10.9
REBOUNDS	558	472
Rebounds per game	39.9	33.7
Rebounding margin	+6.1	-
ASSISTS	216	185
Assists per game	15.4	13.2
TURNOVERS	199	191
Turnovers per game	14.2	13.6
Turnover margin	-0.6	-
Assist/turnover ratio	1.1	1.0
STEALS	93	89
Steals per game	6.6	6.4
BLOCKS	80	45
Blocks per game	5.7	3.2
ATTENDANCE	213256	52193
Home games-Avg/Game	10-21326	1-11952
Neutral site-Avg/Game	-	3-13414

Score by Periods	1st	2nd	Totals
Kentucky	542	576	1118
Opponents	463	505	968

	Date	Opponent		Score	Att.
	11/10/17	UTAH VALLEY	W	73-63	19807
	11/12/17	VERMONT	W	73-69	20174
1	11/14/17	vs #4/3 Kansas	L	61-65	21684
2	11/17/17	ETSU	W	78-61	20168
2	11/20/17	TROY	W	70-62	19548
2	11/22/17	FORT WAYNE	W	86-67	20645
2	11/26/17	UIC	W	107-73	20212
	12/2/17	HARVARD	W	79-70	22922
3	12/9/17	vs Monmouth	W	93-76	10438
	12/16/17	RV/RV VIRGINIA TECH	W	93-86	22690
4	12/23/17	vs UCLA	L	75-83	8119
	12/29/17	RV/RV LOUISVILLE	W	90-61	24228
*	12/31/17	GEORGIA	W	66-61	22862
*	1/3/18	at LSU	W	74-71	11952

^{* =} Conference game

^{1 =} Champions Classic | United Center (Chicago)
2 = Adolph Rupp Classic | Rupp Arena (Lexington, Ky.)
3 = Citi Hoops Classic | Madison Square Garden (New York)
4 = CBS Sports Classic | Smoothie King Center (New Orleans)



2017-18 Kentucky Men's Basketball Kentucky Category Leaders (as of Jan 03, 2018) All games



Points	G	Pts	Pts/G	Scoring Average	G	Pts	Avg/G
Knox, Kevin	14	204	14.6	Knox, Kevin	14	204	14.6
Diallo, Hamidou	14	201	14.4	Diallo, Hamidou	14	201	14.4
Gilgeous-Alexander	14	169	12.1	Gilgeous-Alexander	14	169	12.1
Washington, PJ	14	148	10.6	Washington, PJ	14	148	10.6
Green, Quade	14	147	10.5	Green, Quade	14	147	10.5
Richards, Nick	14	100	7.1	Richards, Nick	14	100	7.1
Gabriel, Wenyen	14	90	6.4	Gabriel, Wenyen	14	90	6.4
Killeya-Jones, Sacha	13	51	3.9	Killeya-Jones, Sacha	13	51	3.9
Wynyard, Tai	8	8	1.0	Wynyard, Tai	8	8	1.0
				Pulliam, Dillon	4	0	0.0
				Calipari, Brad	5	0	0.0
				David, Jonny	4	0	0.0
FG Percentage	FG	Att	<u>Pct</u>	Field Goal Attempts	G	Att	Att/G
Richards, Nick	39	64	.609	Diallo, Hamidou	14	167	11.9
Washington, PJ	52	96	.542	Knox, Kevin	14	163	11.6
Killeya-Jones, Sacha	21	41	.512	Gilgeous-Alexander	14	116	8.3
Gilgeous-Alexander	58	116	.500	Green, Quade	14	110	7.9
Green, Quade	55	110	.500	Washington, PJ	14	96	6.9
Diallo, Hamidou	75	167	.449	·			
Knox, Kevin	72	163	.442	Field Goals Made	G	Made	Made/G
Gabriel, Wenyen	31	72	.431	Diallo, Hamidou	14	75	5.4
Wynyard, Tai	3	7	.429	Knox, Kevin	14	72	5.1
Calipari, Brad	0	3	.000	Gilgeous-Alexander	14	58	4.1
				Green, Quade	14	55	3.9
				Washington, PJ	14	52	3.7
3-Point Percentage	3FG	Att	Pct	3-Point FG Attempts	G	Att	Att/G
Gilgeous-Alexander	9	20	.450	Knox, Kevin	14	63	4.5
Gabriel, Wenyen	14	33	.424	Green, Quade	14	38	2.7
Green, Quade	15	38	.395	Diallo, Hamidou	14	36	2.6
Diallo, Hamidou	13	36	.361	Gabriel, Wenyen	14	33	2.4
Knox, Kevin	21	63	.333	Gilgeous-Alexander	14	20	1.4
Washington, PJ	2	9	.222	ongoode / no.anae.			
Calipari, Brad	0	3	.000	3-Point FG Made	G	Made	Made/G
	-			Knox, Kevin	14	21	1.5
				Green, Quade	14	15	1.1
				Gabriel, Wenyen	14	14	1.0
				Diallo, Hamidou	14	13	0.9
				Gilgeous-Alexander	14	9	0.6
Free Throw Percent	FG	Att	Pct	Free Throw Attempts	G	Att	Att/G
Wynyard, Tai		2	1.000	Washington, PJ	<u>G</u> 14	69	4.9
Gilgeous-Alexander	44	50	.880	Diallo, Hamidou	14	61	4.9
Green, Quade	22	27	.815	Knox, Kevin	14	55	3.9
Richards, Nick	22		.733		14	50	3.6
		30		Gilgeous-Alexander			
Knox, Kevin	39 20	55 61	.709	Richards, Nick	14	30	2.1
Diallo, Hamidou	38	61 60	.623	Eroo Throws Mode	_	Mada	Madale
Washington, PJ	42 1 <i>4</i>	69 25	.609	Free Throws Made	G 14	Made	Made/G
Gabriel, Wenyen	14 9	25 10	.560 .500	Gilgeous-Alexander Washington, B.I.		44	3.1
Killeya-Jones, Sacha	9	18	.JUU	Washington, PJ Knox, Kevin	14 14	42 30	3.0
					14 14	39 20	2.8
				Diallo, Hamidou	14	38	2.7
				Green, Quade	14 14	22 22	1.6 1.6
				Richards, Nick	14	22	1.6



2017-18 Kentucky Men's Basketball Kentucky Category Leaders (as of Jan 03, 2018) All games



Rebounds	G	Reb	Reb/G	Assists	G	No.	Ast/G
Knox, Kevin	14	84	6.0	Gilgeous-Alexander	14	58	4.1
Gabriel, Wenyen	14	83	5.9	Green, Quade	14	47	3.4
Richards, Nick	14	79	5.6	Washington, PJ	14	32	2.3
Washington, PJ	14	74	5.3	Knox, Kevin	14	28	2.0
Diallo, Hamidou	14	69	4.9	Diallo, Hamidou	14	24	1.7
Rebound Average	G	Reb	Avg/G	Steals	G	No.	StI/G
Knox, Kevin	14	84	6.0	Gilgeous-Alexander	14	32	2.3
Gabriel, Wenyen	14	83	5.9	Diallo, Hamidou	14	17	1.2
Richards, Nick	14	79	5.6	Gabriel, Wenyen	14	15	1.1
Washington, PJ	14	74	5.3	Knox, Kevin	14	14	1.0
Diallo, Hamidou	14	69	4.9	Killeya-Jones, Sacha	13	5	0.4
Offensive Rebounds	G	No.	Avg/G	Blocked Shots	G	No.	Blk/G
Richards, Nick	14	28	2.0	Gabriel, Wenyen	14	19	1.4
Gabriel, Wenyen	14	27	1.9	Richards, Nick	14	19	1.4
Washington, PJ	14	27	1.9	Washington, PJ	14	18	1.3
Killeya-Jones, Sacha	13	24	1.8	Killeya-Jones, Sacha	13	11	0.8
Diallo, Hamidou	14	17	1.2	Gilgeous-Alexander	14	5	0.4
				Knox, Kevin	14	5	0.4
Defensive Rebounds	G	No.	Avg/G				
Knox, Kevin	14	71	5.1	Minutes	G	No.	Min/G
Gabriel, Wenyen	14	56	4.0	Knox, Kevin	14	463	33.1
Diallo, Hamidou	14	52	3.7	Gilgeous-Alexander	14	404	28.9
Richards, Nick	14	51	3.6	Diallo, Hamidou	14	399	28.5
Washington, PJ	14	47	3.4	Washington, PJ	14	370	26.4
-				Green, Quade	14	339	24.2
Fouls	G	No.	Per/G	Turnovers	G	No.	TO/G
Washington, PJ	14	36	2.6	Knox, Kevin	14	37	2.6
Diallo, Hamidou	14	36	2.6	Gilgeous-Alexander	14	32	2.3
Gabriel, Wenyen	14	35	2.5	Washington, PJ	14	30	2.1
Richards, Nick	14	32	2.3	Green, Quade	14	29	2.1
Knox, Kevin	14	31	2.2	Diallo, Hamidou	14	25	1.8
Foulouts	G	No.					
Washington, PJ	14	3					
Knox, Kevin	14	1					



2017-18 Kentucky Men's Basketball Kentucky Overall/Conference Statistics (as of Jan 03, 2018) All games



				Ove	erall Stat	tistics								Confe	rence S	tatistics				
SUMMARY	qp-qs i	min/g	fg%	3fg%	ft%	r/q	a/q	stl	blk	pts/q	ı gp-gs	min/g	fg%	3fg%	ft%	r/q	a/q	stl	blk	pts/g
Knox, Kevin	14-14	33.1	.442	.333	.709	6.0		14	5	14.6	2-2	31.5		.429	.667	7.5	2.0	1	0	11.5
Diallo, Hamidou	14-14	28.5	.449	.361	.623	4.9		17	2	14.4	2-2	28.0	.375	.333	.500	6.0	0.0	2	0	8.5
Gilgeous-Alexander	14-2	28.9	.500	.450	.880	3.5	4.1	32	5	12.1	2-0	32.5		.667	.938	3.5	4.0	5	3	19.5
Washington, PJ	14-14	26.4	.542	.222	.609	5.3	2.3	3	18	10.6	2-2	25.5	.625	.000	.500	4.0	1.5	1	4	12.5
Green, Quade	14-12	24.2	.500	.395	.815	2.2	3.4	3	0	10.5	2-2	28.0		.200	.700	3.5	1.5	0	0	11.0
Richards, Nick	14-14	16.9	.609	.000	.733	5.6	0.5	1	19	7.1	2-2	6.5		.000	.000	0.5	0.0	0	0	1.0
Gabriel, Wenyen	14-0	22.8	.431	.424	.560	5.9	0.8	15	19	6.4	2-0	28.0		.375	.500	7.0	0.5	4	1	5.0
Killeya-Jones, Sacha	13-0	15.6	.512	.000	.500	3.8	0.6	5	11	3.9	2-0	16.5	.250	.000	.000	3.5	2.0	0	1	1.0
Wynyard, Tai	8-0	5.4	.429	.000	1.000	1.8	0.0	3	1	1.0	1-0	7.0		.000	.000	1.0	0.0	1	0	0.0
Pulliam, Dillon	4-0		.000	.000	.000	0.0	0.0	0	0	0.0	1-0	7.0	.000	.000	.000	1.0	0.0		U	0.0
Calipari, Brad	5-0	3.2	.000	.000	.000	0.2	0.0	0	0	0.0										
David, Jonny	4-0	1.0	.000	.000	.000	0.0	0.0	0	0	0.0										
Totals	14	1.0	.484	.366	.688		15.4	93	80	79.9	2		.417	.357	.667	38.5	11.5	14	9	70.0
Opponent	14		.403	.292	.680			89	45	69.1	2		.423	.178	.667	36.0	12.0	8	8	66.0
Орропен	14		.403	.272	.000	33.7	13.2	07	43	07.1	2		.423	.170	.007	30.0	12.0	U	O	00.0
				Ove	erall Sta	tistics								Confe	rence S	tatistics				
SCORING	fg-fga	fgs	% 31	fg-fga	3fg%	ft-fta	ft%	p	ts	pts/g	fg-fg	a	fg% :	3fg-fga	3fg%	ft-ft	a ft9	6	pts	pts/g
Knox, Kevin	72-163	.44	2	21-63	.333	39-55	.709	20	04	14.6	9-22		.409	3-7	.429	2-	.66	7	23	11.5
Diallo, Hamidou	75-167	.44	9	13-36	.361	38-61	.623	20	01	14.4	6-16)	.375	1-3	.333	4-8	.50	0	17	8.5
Gilgeous-Alexander	58-116	.50	0	9-20	.450	44-50	.880	16	69	12.1	11-2	5	.440	2-3	.667	15-1	5 .93	8	39	19.5
Washington, PJ	52-96	.54	2	2-9	.222	42-69	.609	14	48	10.6	10-1	5	.625	0-2	.000	5-10	.50	0	25	12.5
Green, Quade	55-110	.50	0	15-38	.395	22-27	.815	14	47	10.5	7-16)	.438	1-5	.200	7-10	.70	0	22	11.0
Richards, Nick	39-64	.60	9	0-0	.000	22-30	.733	10	00	7.1	1-3		.333	0-0	.000	0-0	.00	0	2	1.0
Gabriel, Wenyen	31-72	.43	1	14-33	.424	14-25	.560	Ç	90	6.4	3-12		.250	3-8	.375	1-2	2 .50	0	10	5.0
Killeya-Jones, Sacha	21-41	.51	2	0-0	.000	9-18	.500	Ę	51	3.9	1-4		.250	0-0	.000	0-2	2 .00	0	2	1.0
Wynyard, Tai	3-7	.42	9	0-0	.000	2-2	1.000		8	1.0	0-1		.000	0-0	.000	0-0	.00	0	0	0.0
Pulliam, Dillon	0-0	.00	0	0-0	.000	0-0	.000		0	0.0										
Calipari, Brad	0-3	.00	0	0-3	.000	0-0	.000		0	0.0										
David, Jonny	0-0	.00	0	0-0	.000	0-0	.000		0	0.0										
Totals	406-839	9 .48	4 7	4-202	.366	232-337	.688	111	18	79.9	48-11	5	.417	10-28	.357	34-5	1 .66	7	140	70.0
Opponent	354-878	.40	3 10	7-367	.292	153-225	.680	96	68	69.1	52-12	!3	.423	8-45	.178	20-30	.66	7	132	66.0
				0										0		4-41-41				
TOTALS	l o-reb	d-reb	total	pf	erall State	a	to	a/	'to	hi pts	l o-rek	d-re	b tota			tatistics a	to	;	a/to	hi pts
Knox, Kevin	13	71	84	31	1	28	37).8	25	3					4	3		1.3	16
Diallo, Hamidou	17	52	69	36	0	24	25		.0	23	2		8 12		-	0	4		0.0	10
Gilgeous-Alexander	12	37	49	21	0		32		.8	24	3		4				4		2.0	21
Washington, PJ	27	47	74	36	3	32	30		.1	20	2		4 8			3	1		3.0	18
Green, Quade	6	25	31	19			29		.6	21	1		6			3	5		0.6	15
Richards, Nick	28	51	79	32	0		12).6	25	(1 1			0	1		0.0	2
Gabriel, Wenyen	27	56	83	35	0		16).7	16	2		0 14			1	3		0.3	6
Killeya-Jones, Sacha	24	26	50	26			8		.0	9	3		4 7			-	2		2.0	2
Wynyard, Tai	6	8	14	8			3		0.0	4	1		0 1				0		0.0	0
Pulliam, Dillon	0	0	0	0			0		0.0	0	'		- '		U	J	3		5.5	J
Calipari, Brad	0	1	1	0			1		.0	0										
David, Jonny	0	0	0	1			2		0.0	0										
Totals	175	383	558	245			199		.1	107	25	5 5	2 77	7 33	1	23	23		1.0	74
Opponent	169	303	472	277		185	191		.0	86	24		8 72			24	26		0.9	71
- F bo	107	500	.,_	2.,,		.00	.,,			00			- /2				20		3.7	, ,



2017-18 Kentucky Men's Basketball Kentucky Team Game-by-Game (as of Jan 03, 2018) All games



TEAM STATISTICS

				Total		3-Point	ers	Free thr	ows		Rebou	nds								
Opponent	Date	Score		fg-fga	pct	3fg-fga	pct	ft-fta	pct	off	def	tot	avg	pf	а	t/o	blk	stl	pts	avg
UTAH VALLEY	11/10/17	73-63	W	26-66	.394	5-15	.333	16-23	.696	18	20	38	38.0	18	17	14	8	11	73	73.0
VERMONT	11/12/17	73-69	W	26-56	.464	3-9	.333	18-23	.783	8	28	36	37.0	17	15	10	4	3	73	73.0
vs #4/3 Kansas	11/14/17	61-65	L	23-55	.418	3-13	.231	12-18	.667	10	29	39	37.7	20	14	18	10	7	61	69.0
ETSU	11/17/17	78-61	W	33-58	.569	9-16	.563	3-15	.200	13	27	40	38.2	20	17	22	8	6	78	71.2
TROY	11/20/17	70-62	W	26-59	.441	3-9	.333	15-23	.652	15	38	53	41.2	16	13	16	2	3	70	71.0
FORT WAYNE	11/22/17	86-67	W	33-55	.600	5-11	.455	15-24	.625	12	32	44	41.7	18	17	16	3	6	86	73.5
UIC	11/26/17	107-73	W	42-63	.667	4-12	.333	19-28	.679	10	27	37	41.0	19	22	15	7	6	107	78.3
HARVARD	12/2/17	79-70	W	26-56	.464	2-14	.143	25-30	.833	8	29	37	40.5	15	13	10	9	9	79	78.4
vs Monmouth	12/9/17	93-76	W	31-58	.534	7-19	.368	24-32	.750	14	30	44	40.9	18	20	19	8	7	93	80.0
RV/RV VIRGINIA TECH	12/16/17	93-86	W	33-68	.485	11-22	.500	16-24	.667	14	19	33	40.1	16	18	11	4	8	93	81.3
vs UCLA	12/23/17	75-83	L	29-68	.426	6-21	.286	11-16	.688	16	20	36	39.7	16	14	14	3	8	75	80.7
RV/RV LOUISVILLE	12/29/17	90-61	W	30-62	.484	6-13	.462	24-30	.800	12	32	44	40.1	19	13	11	5	5	90	81.5
GEORGIA	12/31/17	66-61	W	17-54	.315	5-16	.313	27-38	.711	15	27	42	40.2	23	10	9	6	8	66	80.3
at LSU	1/3/18	74-71	W	31-61	.508	5-12	.417	7-13	.538	10	25	35	39.9	10	13	14	3	6	74	79.9
Kentucky		1118		406-839	.484	74-202	.366	232-337	.688	175	383	558	39.9	245	216	199	80	93	1118	79.9
Opponents		968		354-878	.403	107-367	.292	153-225	.680	169	303	472	33.7	277	185	191	45	89	968	69.1

Games played: 14 Points/game: 79.9 FG Pct: 48.4 3FG Pct: 36.6 FT Pct: 68.8 Rebounds/game: 39.9 Assists/game: 15.4 Turnovers/game: 14.2 Assist/turnover ratio: 1.1 Steals/game: 6.6 Blocks/game: 5.7



2017-18 Kentucky Men's Basketball Kentucky Opponent Game-by-Game (as of Jan 03, 2018) All games



OPPONENT STATISTICS

				Total		3-Point	ers	Free thr	ows		Rebou	nds								
Opponent	Date	Score		fg-fga	pct	3fg-fga	pct	ft-fta	pct	off	def	tot	avg	pf	а	t/o	blk	stl	pts	avg
UTAH VALLEY	11/10/17	73-63	W	23-56	.411	5-18	.278	12-18	.667	16	23	39	39.0	20	12	20	8	8	63	63.0
VERMONT	11/12/17	73-69	W	26-58	.448	10-29	.345	7-13	.538	6	21	27	33.0	18	14	7	1	1	69	66.0
vs #4/3 Kansas	11/14/17	61-65	L	24-68	.353	8-28	.286	9-16	.563	18	21	39	35.0	15	17	11	2	12	65	65.7
ETSU	11/17/17	78-61	W	22-68	.324	8-31	.258	9-14	.643	19	18	37	35.5	19	14	16	2	8	61	64.5
TROY	11/20/17	70-62	W	23-64	.359	4-27	.148	12-16	.750	6	24	30	34.4	20	9	6	5	5	62	64.0
FORT WAYNE	11/22/17	86-67	W	24-60	.400	12-37	.324	7-14	.500	7	14	21	32.2	20	13	10	0	8	67	64.5
UIC	11/26/17	107-73	W	26-64	.406	5-18	.278	16-24	.667	15	18	33	32.3	22	7	21	6	7	73	65.7
HARVARD	12/2/17	79-70	W	23-62	.371	12-28	.429	12-17	.706	12	24	36	32.8	21	13	15	3	4	70	66.2
vs Monmouth	12/9/17	93-76	W	26-70	.371	10-29	.345	14-18	.778	16	18	34	32.9	21	20	15	2	10	76	67.3
RV/RV VIRGINIA TECH	12/16/17	93-86	W	32-55	.582	10-22	.455	12-17	.706	6	24	30	32.6	22	18	19	1	3	86	69.2
vs UCLA	12/23/17	75-83	L	29-61	.475	12-30	.400	13-15	.867	11	26	37	33.0	14	14	14	2	12	83	70.5
RV/RV LOUISVILLE	12/29/17	90-61	W	24-69	.348	3-25	.120	10-13	.769	13	24	37	33.3	25	10	11	5	3	61	69.7
GEORGIA	12/31/17	66-61	W	23-58	.397	2-21	.095	13-21	.619	14	24	38	33.7	26	10	15	3	2	61	69.0
at LSU	1/3/18	74-71	W	29-65	.446	6-24	.250	7-9	.778	10	24	34	33.7	14	14	11	5	6	71	69.1
Opponents		968		354-878	.403	107-367	.292	153-225	.680	169	303	472	33.7	277	185	191	45	89	968	69.1
Kentucky		1118		406-839	.484	74-202	.366	232-337	.688	175	383	558	39.9	245	216	199	80	93	1118	79.9

Games played: 14 Points/game: 69.1 FG Pct: 40.3 3FG Pct: 29.2 FT Pct: 68.0 Rebounds/game: 33.7 Assists/game: 13.2 Turnovers/game: 13.6 Assist/turnover ratio: 1.0 Steals/game: 6.4

Blocks/game: 3.2



2017-18 Kentucky Men's Basketball Kentucky Team High/Low Analysis (as of Jan 03, 2018) All games



Kentucky - TEAM GAME HIGHS

POINTS	107		UIC (11/26/17)
	93		RV/RV VIRGINIA TECH (12/16/17)
	93		vs Monmouth (12/9/17)
	90		RV/RV LOUISVILLE (12/29/17)
	86		FORT WAYNE (11/22/17)
FIELD GOALS MADE	42		UIC (11/26/17)
	33		RV/RV VIRGINIA TECH (12/16/17)
	33		FORT WAYNE (11/22/17)
	33		ETSU (11/17/17)
FIELD GOAL ATTEMPTS	68		vs UCLA (12/23/17)
	68		RV/RV VIRGINIA TECH (12/16/17)
FIELD GOAL PERCENTAGE	.667	(42-63)	UIC (11/26/17)
	.600	(33-55)	FORT WAYNE (11/22/17)
3 PT FIELD GOALS MADE	11	, ,	RV/RV VIRGINIA TECH (12/16/17)
	9		ETSU (11/17/17)
3 PT FG ATTEMPTS	22		RV/RV VIRGINIA TECH (12/16/17)
	21		vs UCLA (12/23/17)
3 PT FG PERCENTAGE	.563	(9-16)	ETSU (11/17/17)
	.500	(11-22)	RV/RV VIRGINIA TECH (12/16/17)
FREE THROWS MADE	27		GEORGIA (12/31/17)
	25		HARVARD (12/2/17)
FREE THROW ATTEMPTS	38		GEORGIA (12/31/17)
	32		vs Monmouth (12/9/17)
FREE THROW PERCENTAGE	.833	(25-30)	HARVARD (12/2/17)
	.800	(24-30)	RV/RV LOUISVILLE (12/29/17)
REBOUNDS	53		TROY (11/20/17)
	44		RV/RV LOUISVILLE (12/29/17)
	44		vs Monmouth (12/9/17)
	44		FORT WAYNE (11/22/17)
ASSISTS	22		UIC (11/26/17)
	20		vs Monmouth (12/9/17)
STEALS	11		UTAH VALLEY (11/10/17)
	9		HARVARD (12/2/17)
BLOCKED SHOTS	10		vs #4/3 Kansas (11/14/17)
	9		HARVARD (12/2/17)
TURNOVERS	22		ETSU (11/17/17)
	19		vs Monmouth (12/9/17)
FOULS	23		GEORGIA (12/31/17)
	20		ETSU (11/17/17)
	20		vs #4/3 Kansas (11/14/17)



2017-18 Kentucky Men's Basketball Kentucky High/Low Analysis (as of Jan 03, 2018) All games



Opponent - GAME HIGHS

POINTS	86		RV/RV VIRGINIA TECH (12/16/17)
1 Olivi 3	83		vs UCLA (12/23/17)
	76		vs Monmouth (12/9/17)
	73		UIC (11/26/17)
	71		at LSU (1/3/18)
FIELD GOALS MADE	32		RV/RV VIRGINIA TECH (12/16/17)
TIELD GOALS MADE	29		at LSU (1/3/18)
	29		vs UCLA (12/23/17)
FIELD GOAL ATTEMPTS	70		vs Monmouth (12/9/17)
TILLE CONE ATTEMITS	69		RV/RV LOUISVILLE (12/29/17)
FIELD GOAL PERCENTAGE	.582	(32-55)	RV/RV VIRGINIA TECH (12/16/17)
TILLE CONET ENCENTINGE	.475	(29-61)	vs UCLA (12/23/17)
3 PT FIELD GOALS MADE	12	(2701)	vs UCLA (12/23/17)
OT THEED GOTES WINDE	12		HARVARD (12/2/17)
	12		FORT WAYNE (11/22/17)
3 PT FG ATTEMPTS	37		FORT WAYNE (11/22/17)
5 6 / 2	31		ETSU (11/17/17)
3 PT FG PERCENTAGE	.455	(10-22)	RV/RV VIRGINIA TECH (12/16/17)
56. 2	.429	(12-28)	HARVARD (12/2/17)
FREE THROWS MADE	16	()	UIC (11/26/17)
	14		vs Monmouth (12/9/17)
FREE THROW ATTEMPTS	24		UIC (11/26/17)
	21		GEORGIA (12/31/17)
FREE THROW PERCENTAGE	.867	(13-15)	vs UCLA (12/23/17)
	.778	(14-18)	vs Monmouth (12/9/17)
	.778	(7-9)	at LSU (1/3/18)
REBOUNDS	39	, ,	vs #4/3 Kansas (11/14/17)
	39		UTAH VALLEY (11/10/17)
ASSISTS	20		vs Monmouth (12/9/17)
	18		RV/RV VIRGINIA TECH (12/16/17)
STEALS	12		vs UCLA (12/23/17)
	12		vs #4/3 Kansas (11/14/17)
BLOCKED SHOTS	8		UTAH VALLEY (11/10/17)
	6		UIC (11/26/17)
TURNOVERS	21		UIC (11/26/17)
	20		UTAH VALLEY (11/10/17)
FOULS	26		GEORGIA (12/31/17)
	25		RV/RV LOUISVILLE (12/29/17)



2017-18 Kentucky Men's Basketball Kentucky High/Low Analysis (as of Jan 03, 2018) All games



Kentucky - GAME LOWS

POINTS	61		vs #4/3 Kansas (11/14/17)
	66		GEORGIA (12/31/17)
	70		TROY (11/20/17)
	73		UTAH VALLEY (11/10/17)
	73		VERMONT (11/12/17)
FIELD GOALS MADE	17		GEORGIA (12/31/17)
	23		vs #4/3 Kansas (11/14/17)
FIELD GOAL ATTEMPTS	54		GEORGIA (12/31/17)
	55		vs #4/3 Kansas (11/14/17)
	55		FORT WAYNE (11/22/17)
FIELD GOAL PERCENTAGE	.315	(17-54)	GEORGIA (12/31/17)
	.394	(26-66)	UTAH VALLEY (11/10/17)
3 PT FIELD GOALS MADE	2	, ,	HARVARD (12/2/17)
	3		VERMONT (11/12/17)
	3		vs #4/3 Kansas (11/14/17)
	3		TROY (11/20/17)
3 PT FG ATTEMPTS	9		VERMONT (11/12/17)
	9		TROY (11/20/17)
3 PT FG PERCENTAGE	.143	(2-14)	HARVARD (12/2/17)
	.231	(3-13)	vs #4/3 Kansas (11/14/17)
FREE THROWS MADE	3	, ,	ETSU (11/17/17)
	7		at LSU (1/3/18)
FREE THROW ATTEMPTS	13		at LSU (1/3/18)
	15		ETSU (11/17/17)
FREE THROW PERCENTAGE	.200	(3-15)	ETSU (11/17/17)
	.538	(7-13)	at LSU (1/3/18)
REBOUNDS	33		RV/RV VIRGINIA TECH (12/16/17)
	35		at LSU (1/3/18)
ASSISTS	10		GEORGIA (12/31/17)
	13		TROY (11/20/17)
	13		HARVARD (12/2/17)
	13		RV/RV LOUISVILLE (12/29/17)
	13		at LSU (1/3/18)
STEALS	3		VERMONT (11/12/17)
	3		TROY (11/20/17)
BLOCKED SHOTS	2		TROY (11/20/17)
	3		FORT WAYNE (11/22/17)
	3		vs UCLA (12/23/17)
	3		at LSU (1/3/18)
TURNOVERS	9		GEORGIA (12/31/17)
	10		VERMONT (11/12/17)
	10		HARVARD (12/2/17)
FOULS	10		at LSU (1/3/18)
	15		HARVARD (12/2/17)



2017-18 Kentucky Men's Basketball Kentucky High/Low Analysis (as of Jan 03, 2018) All games



Opponent - GAME LOWS

POINTS	61		ETSU (11/17/17)
	61		RV/RV LOUISVILLE (12/29/17)
	61		GEORGIA (12/31/17)
	62		TROY (11/20/17)
	63		UTAH VALLEY (11/10/17)
FIELD GOALS MADE	22		ETSU (11/17/17)
	23		UTAH VALLEY (11/10/17)
	23		TROY (11/20/17)
	23		HARVARD (12/2/17)
	23		GEORGIA (12/31/17)
FIELD GOAL ATTEMPTS	55		RV/RV VIRGINIA TECH (12/16/17)
	56		UTAH VALLEY (11/10/17)
FIELD GOAL PERCENTAGE	.324	(22-68)	ETSU (11/17/17)
	.348	(24-69)	RV/RV LOUISVILLE (12/29/17)
3 PT FIELD GOALS MADE	2		GEORGIA (12/31/17)
	3		RV/RV LOUISVILLE (12/29/17)
3 PT FG ATTEMPTS	18		UTAH VALLEY (11/10/17)
	18		UIC (11/26/17)
3 PT FG PERCENTAGE	.095	(2-21)	GEORGIA (12/31/17)
	.120	(3-25)	RV/RV LOUISVILLE (12/29/17)
FREE THROWS MADE	7		VERMONT (11/12/17)
	7		FORT WAYNE (11/22/17)
	7		at LSU (1/3/18)
FREE THROW ATTEMPTS	9		at LSU (1/3/18)
	13		VERMONT (11/12/17)
	13		RV/RV LOUISVILLE (12/29/17)
FREE THROW PERCENTAGE	.500	(7-14)	FORT WAYNE (11/22/17)
	.538	(7-13)	VERMONT (11/12/17)
REBOUNDS	21		FORT WAYNE (11/22/17)
	27		VERMONT (11/12/17)
ASSISTS	7		UIC (11/26/17)
	9		TROY (11/20/17)
STEALS	1		VERMONT (11/12/17)
	2		GEORGIA (12/31/17)
BLOCKED SHOTS	0		FORT WAYNE (11/22/17)
	1		VERMONT (11/12/17)
	1		RV/RV VIRGINIA TECH (12/16/17)
TURNOVERS	6		TROY (11/20/17)
50.11.0	7		VERMONT (11/12/17)
FOULS	14		vs UCLA (12/23/17)
	14		at LSU (1/3/18)



2017-18 Kentucky Men's Basketball Kentucky Player High/Low Analysis (as of Jan 03, 2018) All games



Kentucky - INDIVIDUAL GAME HIGHS

Points	25		Knox, Kevin vs UIC (11/26/17)
	25		Richards, Nick vs Fort Wayne (11/22/17)
	24		Gilgeous-Alexander vs RV/RV LOUISVILLE (12/29/17)
	23		Diallo, Hamidou vs Monmouth (12/9/17)
	21		Gilgeous-Alexander vs Georgia (12/31/17)
	21		Knox, Kevin vs RV/RV Virginia Tech (12/16/17)
	21		Green, Quade vs ETSU (11/17/17)
Field Goals Made	9		Gilgeous-Alexander vs RV/RV LOUISVILLE (12/29/17)
	9		Knox, Kevin vs UIC (11/26/17)
	9		Richards, Nick vs Fort Wayne (11/22/17)
	9		Green, Quade vs ETSU (11/17/17)
Field Goal Att.	18		Diallo, Hamidou vs UCLA (12/23/17)
	16		Gilgeous-Alexander at LSU (1/3/18)
	16		Gilgeous-Alexander vs RV/RV LOUISVILLE (12/29/17)
	16		Diallo, Hamidou vs RV/RV Virginia Tech (12/16/17)
	16		Diallo, Hamidou vs Harvard (12/2/17)
	16		Diallo, Hamidou vs Utah Valley (11/10/17)
FG Pct (min 5 made)	.900	(9-10)	Richards, Nick vs Fort Wayne (11/22/17)
	.857	(6-7)	Washington, PJ vs UIC (11/26/17)
3-Point FG Made	4		Diallo, Hamidou vs RV/RV Virginia Tech (12/16/17)
	4		Knox, Kevin vs ETSU (11/17/17)
3-Point FG Att.	7		Diallo, Hamidou vs RV/RV Virginia Tech (12/16/17)
	7		Knox, Kevin vs Harvard (12/2/17)
	7		Knox, Kevin vs ETSU (11/17/17)
3-Pt FG Pct (min 2 made)	.750	(3-4)	Green, Quade vs RV/RV LOUISVILLE (12/29/17)
	.750	(3-4)	Gabriel, Wenyen vs UCLA (12/23/17)
Free Throws Made	12		Gilgeous-Alexander vs Georgia (12/31/17)
	9		Washington, PJ vs Monmouth (12/9/17)
Free Throw Att.	13		Gilgeous-Alexander vs Georgia (12/31/17)
	10		Diallo, Hamidou vs Monmouth (12/9/17)
	10		Knox, Kevin vs UIC (11/26/17)
FT Pct (min 3 made)	1.000	(9-9)	Washington, PJ vs Monmouth (12/9/17)
	1.000	(8-8)	Gilgeous-Alexander vs Harvard (12/2/17)
	1.000	(7-7)	Richards, Nick vs Fort Wayne (11/22/17)
	1.000	(6-6)	Washington, PJ vs RV/RV LOUISVILLE (12/29/17)
	1.000	(4-4)	Knox, Kevin vs Harvard (12/2/17)
	1.000	(4-4)	Killeya-Jones, Sacha vs Vermont (11/12/17)
	1.000	(4-4)	Knox, Kevin vs Vermont (11/12/17)
	1.000	(4-4)	Green, Quade vs Utah Valley (11/10/17)
	1.000	(3-3)	Gilgeous-Alexander at LSU (1/3/18)
	1.000	(3-3)	Washington, PJ vs UCLA (12/23/17)
	1.000	(3-3)	Diallo, Hamidou vs UIC (11/26/17)
Rebounds	15		Richards, Nick vs Fort Wayne (11/22/17)
	13		Gabriel, Wenyen vs Utah Valley (11/10/17)
Assists	9		Gilgeous-Alexander vs Monmouth (12/9/17)
	6		Gilgeous-Alexander vs UIC (11/26/17)
	6		Gilgeous-Alexander vs ETSU (11/17/17)
Steals	4		Gilgeous-Alexander vs Fort Wayne (11/22/17)
	4		Gilgeous-Alexander vs Utah Valley (11/10/17)
	4		Knox, Kevin vs Utah Valley (11/10/17)
Blocked Shots	4		Washington, PJ vs Monmouth (12/9/17)
	4		Washington, PJ vs #4/3 Kansas (11/14/17)
Turnovers	7		Knox, Kevin vs Monmouth (12/9/17)

6	Washington, PJ vs ETSU (11/17/17)
6	Knox, Kevin vs ETSU (11/17/17)
6	Gilgeous-Alexander vs #4/3 Kansas (11/14/17)
5	Washington, PJ vs Georgia (12/31/17)
5	Knox, Kevin vs RV/RV LOUISVILLE (12/29/17)
5	Washington, PJ vs Harvard (12/2/17)
5	Washington, PJ vs ETSU (11/17/17)
37	Knox, Kevin vs #4/3 Kansas (11/14/17)
37	Knox, Kevin vs Utah Valley (11/10/17)
36	Washington, PJ at LSU (1/3/18)
36	Knox, Kevin vs Harvard (12/2/17)
36	Gilgeous-Alexander vs Utah Valley (11/10/17)
	6 6 5 5 5 5 5 37 37 36 36



2017-18 Kentucky Men's Basketball Kentucky Opponent High/Low Analysis (as of Jan 03, 2018) All games



OPPONENT INDIVIDUAL GAME HIGHS

Points 25 Towns, Seth vs Harvard (12/2/17)	
24 Duop Reath at LSU (1/3/18)	
20 Wilkes, Kris vs UCLA (12/23/17)	
20 Holiday, Aaron vs UCLA (12/23/17)	
20 Hill, Ahmed vs RV/RV Virginia Tech (12/16/17)	
Field Goals Made 11 Duop Reath at LSU (1/3/18)	
8 Towns, Seth vs Harvard (12/2/17)	
8 Bell-Haynes, Trae vs Vermont (11/12/17)	
Field Goal Att. 18 Mykhailiuk, Svi vs #4/3 Kansas (11/14/17)	
17 Duop Reath at LSU (1/3/18)	
FG Pct (min 5 made) 1.000 (5-5) Azubuike, Udoka vs #4/3 Kansas (11/14/17)	
.875 (7-8) Jurkin, Peter vs ETSU (11/17/17)	
3-Point FG Made 6 Towns, Seth vs Harvard (12/2/17)	
5 Hill, Ahmed vs RV/RV Virginia Tech (12/16/17)	
5 Konchar, John vs Fort Wayne (11/22/17)	
3-Point FG Att. 11 HAMMOND, DEION vs Monmouth (12/9/17)	
11 Harrell, Kason vs Fort Wayne (11/22/17)	
3-Pt FG Pct (min 2 made) 1.000 (2-2) Ali, Prince vs UCLA (12/23/17)	
.857 (6-7) Towns, Seth vs Harvard (12/2/17)	
Free Throws Made 6 Maten, Yante vs Georgia (12/31/17)	
6 Dixson, Dikembe vs UIC (11/26/17)	
Free Throw Att. 10 Dixson, Dikembe vs UIC (11/26/17)	
8 Maten, Yante vs Georgia (12/31/17)	
8 Azubuike, Udoka vs #4/3 Kansas (11/14/17)	
FT Pct (min 3 made) 1.000 (4-4) Tremont Waters at LSU (1/3/18)	
1.000 (4-4) Adel, Deng vs RV/RV LOUISVILLE (12/29/17)	
1.000 (4-4) Holiday, Aaron vs UCLA (12/23/17)	
1.000 (4-4) SEABORN, MICAH vs Monmouth (12/9/17)	
1.000 (4-4) Robinson, Clint vs UIC (11/26/17)	
1.000 (4-4) Toolson, Jake vs Utah Valley (11/10/17)	
1.000 (3-3) Person, Wesley vs Troy (11/20/17)	
Rebounds 12 Maten, Yante vs Georgia (12/31/17)	
11 Duop Reath at LSU (1/3/18)	
11 Tremont Waters at LSU (1/3/18)	
11 Spalding, Ray vs RV/RV LOUISVILLE (12/29/17)	
11 Welsh, Thomas vs UCLA (12/23/17)	
11 Clarke, Chris vs RV/RV Virginia Tech (12/16/17)	
Assists 9 Robinson, Justin vs RV/RV Virginia Tech (12/16/17)	
8 Holiday, Aaron vs UCLA (12/23/17)	
Steals 3 Welsh, Thomas vs UCLA (12/23/17)	
3 SALNAVE, RAY vs Monmouth (12/9/17)	
3 TILGHMAN, AUSTIN vs Monmouth (12/9/17)	
3 Konchar, John vs Fort Wayne (11/22/17)	
3 Long, Jermaine vs ETSU (11/17/17)	
3 Vick, Lagerald vs #4/3 Kansas (11/14/17)	
3 Newman, Malik vs #4/3 Kansas (11/14/17)	
Blocked Shots 5 Manyang, Akolda vs Utah Valley (11/10/17)	
3 Odiase, Tai vs UIC (11/26/17)	
3 Hicks, Alex vs Troy (11/20/17)	
Turnovers 7 Holiday, Aaron vs UCLA (12/23/17)	
5 Blount, Jordan vs UIC (11/26/17)	
5 Bradford, Desonta vs ETSU (11/17/17)	
5 Graham, Devonte' vs #4/3 Kansas (11/14/17)	

Fouls	5	Jackson II, William vs Georgia (12/31/17)
	5	Mahmoud, Anas vs RV/RV LOUISVILLE (12/29/17)
	5	Blackshear, Kerry vs RV/RV Virginia Tech (12/16/17)
	5	Blount, Jordan vs UIC (11/26/17)
	5	Ottey, Marcus vs UIC (11/26/17)



2017-18 Kentucky Men's Basketball Kentucky Team Game-by-Game Comparison (as of Jan 03, 2018) All games



Opponent	1st	2nd	Score	Mar	Total FG	FG Pct	3-Pointers	3FG Pct	Free Throws	FT Pct	Rebounds		Assist	T/Over	Block	Steal	Fouls
UTAH VALLEY	25/34	48/29	73-63	+10	26-66/23-56	.394/.411	5-15/5-18	.333/.278	16-23/12-18	.696/.667	38/39	(1)	17/12	14/20	8/8	11/8	18/20
VERMONT	36/24	37/45	73-69	+4	26-56/26-58	.464/.448	3-9/10-29	.333/.345	18-23/7-13	.783/.538	36/27	+9	15/14	10/7	4/1	3/1	17/18
#4/3 Kansas	33/34	28/31	61-65	(4)	23-55/24-68	.418/.353	3-13/8-28	.231/.286	12-18/9-16	.667/.563	39/39	-	14/17	18/11	10/2	7/12	20/15
ETSU	36/30	42/31	78-61	+17	33-58/22-68	.569/.324	9-16/8-31	.563/.258	3-15/9-14	.200/.643	40/37	+3	17/14	22/16	8/2	6/8	20/19
TROY	41/25	29/37	70-62	+8	26-59/23-64	.441/.359	3-9/4-27	.333/.148	15-23/12-16	.652/.750	53/30	+23	13/9	16/6	2/5	3/5	16/20
FORT WAYNE	45/37	41/30	86-67	+19	33-55/24-60	.600/.400	5-11/12-37	.455/.324	15-24/7-14	.625/.500	44/21	+23	17/13	16/10	3/0	6/8	18/20
UIC	52/35	55/38	107-73	+34	42-63/26-64	.667/.406	4-12/5-18	.333/.278	19-28/16-24	.679/.667	37/33	+4	22/7	15/21	7/6	6/7	19/22
HARVARD	42/37	37/33	79-70	+9	26-56/23-62	.464/.371	2-14/12-28	.143/.429	25-30/12-17	.833/.706	37/36	+1	13/13	10/15	9/3	9/4	15/21
Monmouth	54/31	39/45	93-76	+17	31-58/26-70	.534/.371	7-19/10-29	.368/.345	24-32/14-18	.750/.778	44/34	+10	20/20	19/15	8/2	7/10	18/21
RV/RV VIRGINIA TECH	41/47	52/39	93-86	+7	33-68/32-55	.485/.582	11-22/10-22	.500/.455	16-24/12-17	.667/.706	33/30	+3	18/18	11/19	4/1	8/3	16/22
UCLA	39/39	36/44	75-83	(8)	29-68/29-61	.426/.475	6-21/12-30	.286/.400	11-16/13-15	.688/.867	36/37	(1)	14/14	14/14	3/2	8/12	16/14
RV/RV LOUISVILLE	41/27	49/34	90-61	+29	30-62/24-69	.484/.348	6-13/3-25	.462/.120	24-30/10-13	.800/.769	44/37	+7	13/10	11/11	5/5	5/3	19/25
GEORGIA	26/27	40/34	66-61	+5	17-54/23-58	.315/.397	5-16/2-21	.313/.095	27-38/13-21	.711/.619	42/38	+4	10/10	9/15	6/3	8/2	23/26
LSU	31/36	43/35	74-71	+3	31-61/29-65	.508/.446	5-12/6-24	.417/.250	7-13/7-9	.538/.778	35/34	+1	13/14	14/11	3/5	6/6	10/14

Note: Game totals are displayed in the format TEAM/OPPONENT for each category