8 SCHEDUL

KENTHEK

November 2017						
10	SACRAMENTO STATE (N1) SECN+	W, 101-70				
12	GARDNER-WEBB (N1) SECN+	W, 72-34				
16	at Montana	W, 71-54				
19	at Washington State Pac-12.com	W, 73-68				
22	MOREHEAD STATE (N1) SECN+	W, 86-53				
26	MARSHALL SECN+	W, 69-39				
30	at #9/9 Baylor^ FoxCollegeSports	L, 63-90				
-						
	nber 2017					
03	TENNESSEE TECH SECN+	W, 82-54				
05	EVANSVILLE SECN+	W, 100-62				
08	at Florida Gulf Coast ESPN3	L, 70-64				
10	at Miami (Fla.) ACCN Extra	L, 54-65				
17	#3/4 LOUISVILLE SEC NETWORK	L, 87-63				
21	#24/RV CAL SEC NETWORK	L, 62-52				
28	at Middle Tennessee	L, 62-57				
31	#7/7 TENNESSEE*! SEC NETWORK	L, 63-49				
lanua						
04	ry 2018 at #19/19 Texas A&M* SEC Network	1 74 70				
04 07	GEORGIA* SECNET	L, 74-70 L, 56-42				
11		L, 56-42 W, 56-53				
11		· ·				
15 21	at Vanderbilt* SEC Network #10/10 S. CAROLINA*! ESPNU	L, 70-55 L, 81-64				
	•					
25		W, 79-54				
29	at Arkansas* SEC Network	W, 76-65				
Februa	ary 2018					
01	AUBURN* SECN+	7 P.M.				
04	LSU*! SEC NETWORK	NOON				
08	at Missouri* SEC Network	9 p.m.				
11	at Mississippi State* ESPNU	2 p.m.				
15	ARKANSAS* SECN+	7 P.M.				
18	at South Carolina* SEC Network	3 p.m.				
22	at Ole Miss* SEC Network					
25	MISSISSIPPI STATE*ESPNU/ESPN2					
March						
	SEC Tournament (N2)	TBA				
	NCAA First & Second Rounds (N3)	TBA				
23-26	NCAA Regionals (N4)	TBA				

April 2018

30-1 NCAA Final Four (N5)

All Times Eastern (ET); * denotes SEC game; ^ denotes Big 12/ SEC Challenge; ! denotes game played at Rupp Arena; N1 -Matthew Mitchell Classic (multi-team event) - Morehead, Ky. (Johnson Arena); Lexington, Ky. (Memorial Coliseum); N2 SEC Tournament - Nashville, Tenn. (Bridgestone Arena); N3 – NCAA First & Second Rounds – TBD; N4 – NCAA Regionals - Albany, N.Y. (Times Union Center), Kansas City, Mo. (Sprint Center), Lexington, Ky. (Rupp Arena), Spokane, Wash. (Veterans Memorial Arena); N5 - NCAA Final Four - Columbus, Ohio (Nationwide Arena)

#BelieveInBlue

TELEVISION - SEC Network+

Play-by-Play Color Analyst

Jeff Piecoro Christi Thomas

TBA

RADIO - UK Sports Network Play-by-Play Darren Headrick

ONLINE - ESPN3.com

LIVE GAME STATS ON YOUR LAPTOP!

kentucky.statbroadcast.com (home games only) Passcode: ukwbb

TICKETS

Tickets are available on ukathletics.com/tickets



Kentucky Wildcats vs. Auburn Tigers Thursday, Feb. 1, 2018 · 7 p.m. ET · SEC Network+ Lexington, Ky. - Memorial Coliseum (8,000)

UK Media Relations • (859) 257-3838 • www.ukathletics.com Kentucky WBB Contacts: Evan Crane (wesley.crane@uky.edu) and Karlie Kinneer (karlie.kinneer@uky.edu)

Fſ

KENTUCKY Record: 11-11 (3-5 SEC) H: 7-5 | A: 4-6 | N: 0-0 Ranking: not ranked **RPI:** 95

SENTUCKY

Last Game: W, 76-65 vs Arkansas on Jan. 29

Coach: Matthew Mitchell (Mississippi St, 1995) Overall: 282-140 (.668) (13th season) at UK: 252-111 (.694) (11th season)



Last Game: W, 69-60 vs Alabama on Jan. 28

1

Coach: Terri Williams-Flournoy (Penn State, 1991) Overall: 242-189 (.561) (14th season) at AU: 99-85 (.538) (Sixth season)

QUICK NOTES

- Kentucky is in its 44th season of varsity women's basketball with a 794-526 (.601) all-time record.
- The Wildcats have had great success in Memorial Coliseum, sitting at 437-155 (.738) overall in the historic building, including a 147-26 (.849) mark under head coach Matthew Mitchell.
- UK enters Thursday game on a two-game winning streak after two strong performance against Alabama and Arkansas. Against Bama, UK shot 64.7% from the field which was the second-best field-goal% in a game in program history. The Wildcats had 28 points off 16 Alabama miscues, earned a 36-20 advantage in points in the paint and had a 25-5 edge in scoring in the fourth quarter. Against Arkansas, UK shot 45.8 percent from the field and scored 25 points off Auburn miscues. The Wildcats had 31 bench points in the game.
- Taylor Murray has been fantastic the past month scoring in double figures each of the last five games. She was the star for UK against Alabama becoming the only player in school history to record 20 points and 10 assists in a SEC game. Over her last five games, Murray is averaging 18.2 points per game with 24 assists and 16 steals.
- Kentucky's young posts have been a huge part of the recent turnaround as Dorie Harrison has scored in double figures in three straight games while KeKe McKinney had a career-high 12 points against South Carolina and Alabama before a career-best 12 rebounds vs. Arkansas.
- UK has found its offense in the last few weeks as the Wildcats are shooting 51.7 percent (75of-145) from the field in its last 10 quarters (vs. Alabama, vs. Arkansas, second half vs. SC). The Wildcats have had four of more players score in double figures in each of the last three games including five against Arkansas.



- Has started every game she's played in, averaging 11.4 points per game in her career.
- Posted five games of 20+ this season, including 22 at top-20 ranked Baylor and Texas A&M.
- Team leader in career 3s hit with 146, ranking seventh most in program history.

#22 6-1 MAKENZIE CANN G Sr. Lawrenceburg, Ky.

- Shined in season opener with 17 points and six rebounds, hitting four 3s.
 - Had back-to-back double-doubles with 15 points and 10 rebounds vs. Wash. State and MSU.

Has hit a 3 in every game but three this year, including three or more in three games. #24 TAYLOR MURRAY G 5-6 Jr. Odenton. Md. Led all scorers with 22 points, five rebounds and three assists in opener vs. Sac. State. Only player in program history with 20pts/10ast in SEC game, accomplishing the feat vs Bama. In her last five games, she has scored a combined 91 points with 16 steals and 24 assists.

#45 **ALYSSA RICE**

- 6-3 C Sr. Reynoldsburg, Ohio Recorded a double-double at Miami (Fla.) with 11 points and a career-high 12 boards.
- First career double-double vs. Marshall with career-high 19 points and 10 rebounds. Has five or more rebounds in every game but five this season, including 7+ in 12 games.

EIGHT STRAIGHT NCAA TOURNAMENTS

FIVE SWEET 16 & THREE ELITE EIGHT APPEARANCES IN LAST EIGHT SEASONS

TELEVISION CHART



PRONUNCIATION GUIDE

Ogechi Anyagaligbo (oh-GECH-ee on-ya-gull-LEE-bo) 2 LaShae Halsel (luh-SHAY HALL-sull) Jaida Roper (JAY-duh) Tatyana Wyatt (TOT-e-on-uh) Amanda Paschal (PAS-kel)

2017-18 KENTUCKY WBB ROSTER

	NOMENICAL							
No.	Name	Pos.	Cl.	Ht.	Hometown/High School/Previous College			
0	LaShae Halsel	F	Jr.	6-0	Bowling Green, Ky./Warren Central HS			
2	Paige Poffenberger	G	So.	5-8	Morgantown, W.Va./Morgantown HS			
3	KeKe McKinney	F	Fr.	6-1	Knoxville, Tenn./Fulton HS			
4	Maci Morris	G	Jr.	6-0	Pineville, Ky./Bell County HS			
12	Amanda Paschal	G	Jr.	5-7	Brooklyn, N.Y./Chipley HS/Gulf Coast State			
14	Tatyana Wyatt	F	Fr.	6-2	Columbus, Ga./Columbus HS			
15	Jessica Hardin	G	R-Sr.	5-8	Monticello, Ky./Wayne County HS/Bellarmine			
20	Dorie Harrison	С	Fr.	6-3	Nashville, Tenn./Hillsboro HS			
21	Ogechi Anyagaligbo	F	Jr.	6-1	Miami, Fla./Miami Country Day/Stony Brook			
22	Makenzie Cann	G	Sr.	6-1	Lawrenceburg, Ky./Anderson County HS/Cincinnati			
23	Kameron Roach	G	Fr.	5-6	Hopkins, S.C./Lower Richland HS			
24	Taylor Murray	G	Jr.	5-6	Odenton, Md./Annapolis Area Christian			
32	Jaida Roper	G	So.	5-6	Memphis, Tenn./Houston HS			
45	Alyssa Rice	С	Sr.	6-3	Reynoldsburg, Ohio/Reynoldsburg HS			

No.	Name	Pos.	Cl.	Ht.	Hometown/High School/Previous College				
21	Ogechi Anyagaligbo	F	Jr.	6-1	Miami, Fla./Miami Country Day/Stony Brook				
22	Makenzie Cann	G	Sr.	6-1	Lawrenceburg, Ky./Anderson County HS/Cincinnati				
0	LaShae Halsel	F	Jr.	6-0	Bowling Green, Ky./Warren Central HS				
15	Jessica Hardin	G	R-Sr.	5-8	Monticello, Ky./Wayne County HS/Bellarmine				
20	Dorie Harrison	С	Fr.	6-3	Nashville, Tenn./Hillsboro HS				
3	KeKe McKinney	F	Fr.	6-1	Knoxville, Tenn./Fulton HS				
4	Maci Morris	G	Jr.	6-0	Pineville, Ky./Bell County HS				
24	Taylor Murray	G	Jr.	5-6	Odenton, Md./Annapolis Area Christian				
12	Amanda Paschal	G	Jr.	5-7	Brooklyn, N.Y./Chipley HS/Gulf Coast State				
2	Paige Poffenberger	G	So.	5-8	Morgantown, W.Va./Morgantown HS				
45	Alyssa Rice	С	Sr.	6-3	Reynoldsburg, Ohio/Reynoldsburg HS				
23	Kameron Roach	G	Fr.	5-6	Hopkins, S.C./Lower Richland HS				
32	Jaida Roper	G	So.	5-6	Memphis, Tenn./Houston HS				
14	Tatyana Wyatt	F	Fr.	6-2	Columbus, Ga./Columbus HS				

ALPHABETICAL

Coaching Staff

Head Coach: Matthew Mitchell (Mississippi State, 1995) – 12th season, 10th at Kentucky Associate Head Coach: Kyra Elzy (Tennessee, 1999, 2001) – 2nd season, sixth at Kentucky Assistant Coach: Niya Butts (Tennessee, 2000; Tenn. Tech, 2002) – 2nd season, seventh at Kentucky Assistant Coach: Lin Dunn (UT Martin, 1969) – 2nd season

Support Staff

Assistant Athletics Director/Women's Basketball: Amy Tilley (Kentucky, 2007) Director of Player Development: Amber Smith (Kentucky, 2011) Exec. Associate AD/Women's Basketball Admin.: Rachel Baker (Berea, 1999; Ohio State, 2001) Staff Support Associates: Beth Price (Kentucky, 2006), Carrie Marshall (Kentucky, 2003) Coaching Video Coordinator: Daniel Boice (Arizona, 2014, 2016) Creative Director: Kim Troxall (SCAD, 1994) Senior Athletic Trainer: Courtney Jones (Purdue, 2001) Nutrition Coach: Monica Fowler (Kentucky, 2010) Team Physician: Dr. Robert Hosey (Virginia Tech, 1989) Strength & Conditioning Coach: John Spurlock (Hanover College, 2005) Academic Counselor: Tiffany Hayden (Kentucky, 2010) Media Relations Director: Evan Crane (Kentucky, 2010) Media Relations Assistant: Karlie Kinneer (Iowa State, 2015) Equipment Manager: Kortez Wilson (Kentucky, 2014, 2016)

NATIONAL POLLS

	NATIONA	L POLL	S
	The Associated	Press Top	25
1	Connecticut (32)	20-0	800
2	Mississippi State	22-0	764
3	Baylor	19-1	732
4	Louisville	22-1	700
5	Notre Dame	20-2	684
6	Oregon	20-3	613
7	South Carolina	18-3	606
8	Texas	16-4	561
9	UCLA	17-4	522
10	Florida State	18-3	501
11	Maryland	18-3	498
12	Tennessee	17-4	418
13	Michigan	19-4	371
14	Texas A&M	17-5	360
15	Missouri	17-4	342
16	Oregon State	16-5	314
17	Georgia	19-2	308
18	Ohio State	17-5	289
19	Duke	17-5	245
20	Green Bay	19-2	176
21	West Virginia	17-5	159
22	TCU	15-5	103
23	Oklahoma State	15-5	99
23	Stanford	13-3	74
25	California	115-6	33
	er UK opps receivin		
3	er ok opps receiving	g votes. Lot	J 0, FGC0
5			
	USA Today/Co	aches Top 2	25
1	Connecticut (32)	20-0	800
2	Mississippi State	22-0	765
3	Baylor	19-1	729
4	Louisville	22-1	694
5	Notre Dame	20-2	677
6	South Carolina	18-3	619
7	Oregon	20-3	604
8	Texas	16-4	578
9	UCLA	17-4	530
10	Maryland	18-3	505
11	Florida State	18-3	491
12	Texas A&M	17-5	385
13	Tennessee	17-4	384
14	Michigan	19-4	371
15	Missouri	17-4	356
16	Oregon State	16-5	302
17	Ohio State	17-5	300
18	Georgia	19-2	290
19	Duke	17-5	251
20	Green Bay	19-2	190
21	West Virginia	17-5	169
22	TCU	15-5	97
22	South Florida	16-5	81
23	Oklahoma State	15-5	54
24 25	Florida Gulf Coast		40
	er UK opps receivin		
200		0 101001 1410	
	WEEK-BY	/-WEEK	
DAT	E AP	COACHE	S
D	DV/	D\ /	

	VVEEK-D	I-VVEEN
DATE	AP	COACHES
Preseason	RV	RV
Nov. 13/14	25	(no poll)
Nov. 20/21	22	RV
Nov. 27/28	20	22
Dec. 4/5	20	23
Dec. 11/12	RV	RV
Dec. 18/19	RV	RV
Dec. 25	NR	NR
Jan. 1/2	NR	NR
Jan. 8/9	NR	NR
Jan. 15/16	NR	NR
Jan. 22/23	NR	NR
Jan. 29/30	NR	NR

BY THE BIG BLUE NUMBERS

13,225 Season-high attendance vs. Arizona State, 8th highest in school history
5,213 Average attendance for 2016-17, 14th nationally
794Number of wins in UK WBB history
282Career wins for Matthew Mitchell
252 Wins at UK for Matthew Mitchell
47 Number of ranked teams UK had defeated under Matthew Mitchell
12 Consecutive years UK has participated in postseason play
8 Consecutive NCAA Tournament appearances
2 Number of UK players selected in 2017 WNBA Draft

QUICK NOTES CONTINUED...

- Kentucky has had 14+ assists in each of its last two games and is 10-1 this season with 14+ dimes.
- UK is 9-1 this season when it scored 70 or more points and hits 40 percent or better from the field.
 The Wildcats have scored 20+ points off turnovers in each of their last three games and are 4-1 this season when they score 20+ of turnovers. UK had 28 points off turnovers vs. Alabama and 25 at Arkansas.
- The win at Florida snapped a eight-game losing streak for the Cats. The streak came against stiff competition falling on the road at Florida Gulf Coast (currently No. 25 in USA Top 25), Miami (Fla.), Middle Tennessee (who have all been receiving votes this season) and No. 19 Texas A&M, and home setbacks vs. Georgia (currently No. 17 in AP Top 25), No. 3 Louisville, No. 7 Tennessee and No. 24 Cal.
- Ten of Kentucky's 11 losses this season have come to teams that have been ranked or receiving votes in the national rankings. Six of the 10 losses have come to teams that were ranked inside the top-25 at the time UK played in (Baylor, UofL, Cal, Tennessee, Texas A&M, South Carolina).
- Kentucky is the only team in the SEC to play six non-conference true road games this season.
- The Georgia game ended an eight-game stretch against opponents who had been or are ranked/receiving votes this season. The stretch included at FGCU (rv), at Miami (rv), vs. No. 3/4 Louisville, No. 24/ rv Cal, at MTSU (rv), vs. No. 7/7 Tennessee, at No. 19/19 Texas A&M and vs. Georgia (rv). UK is 0-6 vs. ranked foes this season, falling to Baylor, UofL, Cal, Tennessee, Texas A&M and South Carolina. UK is scheduled to play five more games against teams either ranked or receiving votes in the top 25s.
- The Wildcats have played 11 games this season against teams that currently rank top 75 in the NCAA RPI with two wins vs. No. 69 Washington State and vs. No. 73 Alabama.
- UK is in rebuilding mode this season after losing 33.6 of the it's 70.9 points scored from last season with the loss of All-America honorees Makayla Epps and Evelyn Akhator. UK lost 47.4% of its scoring, 42.0% of its rebounding, 49.7% of its made field goals, and 35.3% of its assists.
- The Wildcats are relying on five newcomers including four true freshmen to replace that production. The five newcomers are a part of a top-20 recruiting class last year by Mitchell and Co., but UK got thin in the post prior to the start of the season with the loss of Anyagaligbo.
- Kentucky entered the season with 11 of its 14 players having played only one season or less for the Wildcats. Rice, Murray, Morris are the only three that entered the season having played more than one season with the program. Cann, Hardin, Halsel, Poffenberger and Roper are in their second seasons, while the five newcomers and Anyagaligbo are in their first season.
- Maci Morris played limited minutes in UK's loss vs. Georgia and its win at Florida before missing the Vanderbilt game due to a bone bruise in her knee. She returned to play 30 minutes against South Carolina with a team-high 19 points while she scored 16 points and hit two 3s against Alabama.
- Morris is making her way up the all-time 3-point field goals made list at Kentucky. The native of Pineville, Ky., has hit 144 career 3s which ranks her seventh all-time in UK history. Morris needs 16 more to tie Jenny Pfeiffer (2003-07) for sixth all-time. Earlier this season, Morris hit nine straight 3 attempts, going 3-for-3 in the second half vs. Baylor, 2-for-2 vs. TTU and 4-for-her-first-4 vs. UE.
- Morris needs just 4 points to become the 33rd member of UK's 1,000-Point Club.
- Kentucky ranks top five in the league in assist-turnover ratio, fewest turnovers, three-point field goal percentage and fewest turnovers per game. UK ranks 29th nationally and fourth in the league in fewest turnovers per game at 13.0, while UK ranks 56th nationally and fourth in the SEC in 3-point field-goal percentage. A complete list of UK's national and league rankings can be found on page 11.
- Kentucky is hitting 6.0 3s per game this season. If that shooting continues, the Wildcats are on pace for one of the best 3-point shooting seasons in program history. The 2012-13 team hit a program-record 240 3s. Last year, the Wildcats hit 169 3-pointers, which was sixth-most in program history.
- Kentucky started the season with a 6-0 record for the first time since the 2015-16 season when UK began the year 11-0. This was the fifth time UK started a season 6-0 under Mitchell and the ninth such start in program history.
- Matthew Mitchell became the all-time winningest head coach in Kentucky women's basketball history in March of 2013 with his 139th win at UK. The win at Florida was Mitchell's 250th at Kentucky. Including the storied history of the UK MBB program, he is the fifth Kentucky Basketball head coach to win 250 games with the Wildcats joining Adolph Rupp, Joe B Hall, Tubby Smith and John Calipari.
- UK has scored 80 or more points four time this season, including 100+ twice. The Wildcats have scored 100+ points 18 times under Matthew Mitchell with a 18-0 record in those games. This was the first time since 2013-14 that UK has scored 100+ points in at least two of its first nine games.
- All 13 eligible Wildcats this season have not only played but scored this season. That is the most players to score in a game for a UK team since 2012-13.
- 4 The Wildcats showed their potential for an explosive offense in the season opener vs. Sacramento State by scoring a program-record 31 first-quarter points before breaking that record with 35 first-quarter

SEC STANDINGS (1/26)

Team	SEC	Pct.	All	Pct.
Mississippi State	8-0	1.000	22-0	1.000
Georgia	7-1	.875	19-2	.904
South Carolina	7-2	.777	18-3	.857
Texas A&M	6-2	.750	17-5	.772
Missouri	5-3	.625	17-4	.809
Tennessee	5-3	.625	17-4	.809
LSU	5-3	.625	13-6	.684
Alabama	4-5	.444	14-8	.636
KENTUCKY	3-5	.375	11-11	.500
Auburn	2-6	.250	11-9	.550
Arkansas	2-7	.222	11-11	.500
Florida	2-7	.222	10-12	.454
Ole Miss	1-7	.125	11-10	.523
Vanderbilt	1-7	.125	5-17	.227

- Regular season co-champions

^ - Tournament champions

QUICK FACTS

Location: Lexington, Ky. Founded: 1865 Enrollment: 30,000 Nickname: Wildcats Colors: Blue (PMS 286) and White Conference: Southeastern (Eastern Division) Arena: Memorial Coliseum (8,000) President: Dr. Eli Capilouto Athletics Director: Mitch Barnhart Faculty Representative: Dr. Joseph L Fink III

COACHING STAFF

Head Coach: Matthew Mitchell Assistant Coaches: Kyra Elzy, Niya Butts, Lin Dunn

MEDIA RELATIONS

Asst. Media Relations Dir./WBB Contact Evan Crane 270-559-8120 · cell wesley.crane@uky.edu Twitter: @EvanCraneKy Media Relations Assistant (No. 2 WBB Contact) Karlie Kinneer 515-460-1285 · cell karlie.kinneer@uky.edu Twitter: @KarlieKinneer

WHO'S UP NEXT?



vs. LSU Sunday, Feb. 4 Noon ET Rupp Arena (23,000) SEC Network

UK WBB ON SOCIAL MEDIA

Kentucky women's basketball is one of the most popular programs on Twitter. UK's account ranks fourth nationally, while head coach Matthew Mitchell has the third-most followers among Division I women's basketball coaches.

@KentuckyWBB - 4th Nationally with 38,070 followers @UKCoachMitchell - 3rd Nationally with 33,706 followers

KENTUCKY'S RECORD WHEN...

SEC 3-0 0-5

1-0

1-0

2-5 3-0

0-5

3-4

0-1

0-1 1-3

2-2 2-1

0-0 0-0

0-0

0-0

0-0 0-0

2-1

3-3

3-4

1-4 0-3 0-1

0-0 1-0

2-5 3-4

0-1

0-0 0-1

0-1

0-0

1-1 2-4

2-3

1-2

1-1 1-1

0-0 1-3 1-1

0-0 3-5

0-0

2-1

0-0

0-1 0-0

0-0

1-3

0-0 0-3 0-2

2-4 1-1

3-1

0-4

0-0

2-1 1-4

0-0

3-2 0-3 0-0

1-2

0-3

2-0

0-3 1-0

1-1 0-1 1-0

0-0 0-0

0-0

1-1

0-0 0-0

2-1 0-0

0-0

0-3 0-0

0-1

2-4

0-0

0-0

	A11
Leading or tied at halftime	<u>ALL</u> 10-2
Trailing at halftime	1-9
Shoot 50 percent or higher	4-0
Shoot 60 percent or higher	1-0 7-11
Shoot less than 50 percent Shoot higher percentage than opp.	11-1
Shoot lower percentage than opp	0-10
Opp. shoot worse than 50 percent Opp. shoot 50 percent or higher	11-9
Opp. shoot 50 percent or higher	0-2
Opp. shoot 60 percent or higher Score less than 60 points	0-1 1-6
Score 60 or more points	10-5
Score 70 or more points	9-1
Score 80 or more points	4-0
Score 90 or more points Score 100 or more points	2-0 2-0
Opp. score 30 or less points	0-0
Opp. score 40 or less points	2-0
Opp. score 50 or less points	2-0
Opp. score 60 or less points Opp. score 70 or less points	7-1 11-8
Opp. score 80 or less points	11-9
Opp. score 60 or more points	4-11
Opp. score 70 or more points	1-6
Opp. score 80 or more points Opp. score 90 or more points	0-3 0-0
Outrebound or same as opponent	9-3
Outrebounded by opponent	2-8
Commit fewer turnovers than opp.	9-5
Commit same turnovers as opp. Commit more turnovers than opp.	0-3 2-3
Commit single digit turnovers	2-3
Force 20 or more turnovers	1-1
Force 25 or more turnovers	0-0
Make 6 or more 3-pointers Make 5 or fewer 3-pointers	8-4 3-6
Opp. make 6 or more 3-pointers	3-8
Opp. make 5 or fewer 3-pointers	8-3
Game decided by 10 pts or less:	2-4
Game decided by 1-5 pts:	1-2 0-1
Game decided by 6-10 pts:	1-4
Game decided by 6-10 pts. Game decided by 11-15 pts: Game decided by 16+ pts:	8-3
Overtime games:	0-0
Televised games: ACCN Extra	10-11
SEC Network+	0-1 8-1
Fox College Sports Central	0-1
ESPNU	0-1
ESPN2 ESPN3	0-0 0-1
SEC Network	1-5
Pac-12 Network	1-0
Games vs. AP ranked opponents:	0-6
Games vs. AP Top 10 Games following a loss:	0-4 3-8
Games following a win:	7-3
More points in the paint than opp.:	9-3
Fewer points in the paint than opp.:	1-8
Same points in the paint than opp.:	1-0 10-1
More points off turnovers: Fewer points off turnovers:	1-1
Same points off turnovers:	0-1
More bench points than opp.:	9-5
Fewer bench points than opp.:	2-5 0-1
Same bench points as opp.: More 2nd-chance points than opp.:	7-6
Fewer 2nd-chance points than opp.:	2-5
Same 2nd-chance points as opp.:	2-0
One UK player scores 10+:	0-3
Two UK players score 10+: Three UK players score 10+	2-4 4-1
Four UK players score 10+:	2-3
Five UK players score 10+:	3-0
Six UK players score 10+: Seven UK players score 10+:	0-0 0-0
Eight UK players score 10+:	0-0
On Monday:	1-1
On Tuesday:	1-0
On Wednesday:	1-0 3-4
On Thursday: On Friday:	3-4 1-1
On Saturday:	0-0
On Sunday:	4-5
In November:	6-1
In December: In January:	2-5 2-4
In February:	0-0
In March:	0-0
In April:	0-0

points against Evansville. The 35 points scored is the most in any quarter for UK since the new four-quarter program was created in 2015-16.

- Junior forward Ogechi Anyagaligbo will miss the 2017-18 season due to sustaining a torn ACL in Kentucky's exhibition game vs. Southern Indiana. The loss leaves Kentucky with just one scholarship post player this season that is not a true freshmen.
- For the eighth straight year, UK began its season ranked or receiving votes inside in the USA Today/ Coaches' and AP Preseason Top 25, receiving votes in both listings. The Wildcats' highest ranking this season was No. 20 in the AP Top 25 and No. 23 in the USA Today/Coaches Top 25.
- In 44 years of varsity women's basketball, Kentucky has 88 wins over ranked opponents, including 47 of those wins coming under Mitchell.
- UK will play three regular-season games inside Rupp Arena this year for the first time since the 2007-08 season when UK played five games inside the historic building. UK is 0-2 this season in Rupp Arena.

SERIES HISTORY VS. AUBURN

- Auburn leads the all-time series in games played against Kentucky, 26-21, including a 10-9 mark in games played in Lexington, Ky.
- The Wildcats have had recent success in the series, winning nine of the last 10 meetings including six straight at home.
- Auburn has not won a game against Kentucky in Lexington since a 71-57 victory in Rupp Arena on Jan. 19, 2006.
- Matthew Mitchell is 11-3 against Auburn as the head coach of the Wildcats.

SCOUTING AUBURN

- Entering Thursday's contest, Auburn owns an 11-9 overall record, including a 2-6 record in Southeastern Conference play. Auburn is coming off a 69-60 victory over in-state foe Alabama on Jan. 28. The win snapped a six-game losing streak for the Tigers. Its only additional victory in SEC play came against Florida on Dec. 31.
- In the win over Alabama, junior guard Janiah McKay led all scorers with 18 points, while freshman Unique Thompson had her six double-double with 14 points and 11 rebounds.
- McKay leads Auburn in scoring and assists this season, averaging 16.6 points and 4.5 assists per game. Thompson is averaging a near double-double in her rookie campaign with 11.3 points and 9.6 rebounds per contest. Sophomore guard Daisa Alexander rounds out the double-digit scorers, posting 14.3 points per game.

LAST TIME VS. AUBURN

- Kentucky and Auburn met just once last season with the Wildcats earning a 64-60 come-from-behind win at Auburn Arena. After the start of the game was delayed 30 minutes due to tornado warnings, UK bounced out to a lead before Auburn made a rally in the third quarter to take a seven-point lead. UK rallied back and the game was back-and-forth in the fourth quarter before a Makayla Epps and-one gave UK a 61-58 lead it would not relinquish.
- Maci Morris paced Kentucky with 18 points, nine rebounds and hit four 3s, while Epps scored 17 points with seven rebounds and four assists. Taylor Murray had 14 points and five assists as the Wildcats shot 45.8 percent from the field. Auburn was paced by 22 points from Brandy Montgomery and 16 from Katie Frerking. The Tigers had 23 points off 19 UK turnovers and had a 10-2 edge in fast-break points.

2017-18 GAME NOTES

OFFENSIVE TRENDS TELL THE STORY

There are some key offensive stats that have helped tell why the Wildcats have been successful in their last two games. In its last 10 quarter, UK is shooting 51.7 percent from the field (vs. Arkansas, vs. Alabama, second half vs. South Carolina). The Wildcats have scored 20+ points in six of those 10 quarters. UK has had at least four players in double figures in each of their last three games, including five against Arkansas. UK is 3-0 this season when five players are in double figures.

Other offensive trends that help tell UK's story are:

- Kentucky has had 14+ assists in each of its last two games and is 10-1 this season with 14+ dimes.
- UK is 9-1 this season when it scored 70 or more points and hits 40 percent or better from the field.
- The Wildcats have scored 20+ points off turnovers in each of their last three games and are 4-1 this season when they score 20+ of turnovers. UK had 28 points off turnovers vs. Alabama and 25 at Arkansas.
- Two of UK's best six shooting games this season have come in the past two games.

HARRISON NAMED SEC FRESHMAN OF THE WEEK

Dorie Harrison has been tabbed the Southeastern Conference Freshman of the Week. Harrison started her strong week by posting a then career-high 15 points with five rebounds, one block and one steal. The rookie went 5-of-9 from the field against the Crimson Tide, helping Kentucky shoot 64.7 percent from the field in the game, which was the second-highest field-goal percentage in a game in program history. The native of Nashville posted another career night Monday at Arkansas, scoring a career-high 16 points with four rebounds, two steals and one block. Her performance vs. the Razorbacks marked the first time this season she had led UK in scoring.

Overall for the week, Harrison scored 31 points with nine rebounds, two blocks and three steals, hitting nearly 50 percent from the field. One major area for improvement was her free-throw shooting, going 11-of-12 from the charity stripe after entering the week shooting just 46.8 percent from the line. Harrison has scored in double figures in three straight games.

Harrison's strong play has led the Wildcats to back-to-back wins for the first time since early December.

UK'S OFFENSE EXPLODES VS. ALABAMA

Kentucky had been putting in way too much hard work in practice everyone knew the Wildcats were going to have a breakout performance sooner rather than later. That performance came Thursday against Alabama as UK went 33-of-51 from the field for 64.7 percent - the second best field goal percentage in a game in program history. The Wildcats went on to win the game 79-54 thanks to a 25-5 edge in the fourth quarter. The 25-point margin of victory was UK's largest in a SEC game since defeating Ole Miss 89-57 in Jan, 2017. UK outscored the Tide in the paint, 36-20, and off turnovers, 28-10, while four Kentucky players scored in double figures.

Taylor Murray recorded her fourth career double-double with 20 points and a season-high 10 assists, becoming the first player in program history to have at least 20 points and 10 assists in an SEC game. The performance marked the fourth 20-point, 10-assist performance in UK women's basketball history, and the first since Makayla Epps vs. Morehead State on Nov. 18, 2015. Her 10 assists marked the first double-digit assist performance from a UK player since she had 11 vs. Florida on Feb. 19, 2017. It was the sixth time she's led UK in scoring this season.

Dorie Harrison and KeKe McKinney were also brilliant in the game as they continue to show major progress over the past few weeks. Harrison scored a career-high 15 points and grabbed five boards for UK, going 5-of-9 from the floor. She also made a career-high five free throws on six attempts. McKinney matched her career-high with 12 points to go with five rebounds in the victory. It was her second consecutive game scoring 12 points.

KENTUCKY SHOWS OFFENSIVE POTENTIAL IN SECOND HALF VS. SOUTH CAROLINA

Kentucky scored 28 points in the third quarter against South Carolina, which was its most points in a quarter in conference play this season. It was the type of performance Mitchell and Co. know they can use to move forward. The Wildcats looked much more efficient on the offensive side against the Gamecocks, scoring 44 points in the second half on 42.5% shooting from the field, including four 3s. The Wildcats also showed some improvement in some "hustle areas" as Mitchell calls them with a 15-9 edge in offensive rebounds and 17-7 edge in second-chance points. UK forced South Carolina into 17 turnovers and scored 23 points off those miscues. Although UK ended the game with 16 turnovers, the Wildcats only had two miscues in the second half.

MITCHELL'S DEFENSIVE FUNDAMENTALS WILL PLAY OFF IN LONG RUN

You don't have to spend too much time around Matthew Mitchell to understand his importance on defensive fundamentals. So far this season, the Wildcats have showed they aren't where they need to be but are improving every day. UK's best defensive performance came against Gardner-Webb, limiting the Running' Bulldogs to just 34 points on 14-of-55 shooting in a 72-34 win inside Memorial Coliseum. UK was also strong defensively against Marshall, limiting the Herd to just 29.8% from the field on 14-of-47 shooting. Marshall did not make a field goal in the fourth quarter. UK limited Tennessee Tech to just 33.3 percent from the field and posted a season-best 9 blocks.

In league play, Kentucky limited Tennessee to just 63 points, which was the lowest scoring total of the season for the Lady Vols, who entered the game averaging 88.3 points per game. Against Georgia, the Wildcats limited the Bulldogs to just 56 points on 27.8 percent shooting, forcing 18 turnovers. The Crimson Tide hit just 39.2% from the field against UK scoring just 54 points. UK has scored 20 points or more off opponent turnovers each of the last three games.

WILDCATS HOPE HOME SHOOTING TOUCH HAS RETURNED

Prior to its game against Cal, the Wildcats were shooting 48.7 percent from the field at home, including 43.1 percent from 3 and averaged 81.9 points per game. Against Cal, Tennessee and Georgia, the Wildcats shot 26.1 percent from the field at home, including 25.4 percent from 3 and averaged just 47.7 points per game. UK was 6-1 at home prior to the Cal game with the lone loss coming to top-three ranked UofL, while the Cats have lost to Cal, Tennessee, Georgia and South Carolina since.

Kentucky has hopefully come out of its home shooting slump as the Wildcats have hit over 50 percent from the field in their last two home games and are averaging over 70 points per game. Included in that is the 64.7 percent against Alabama.

GUARDS TAKING CARE OF THE BALL

UK's guard have showed great ball control this season as Taylor Murray and Jaida Roper have combined to play 1191 minutes over 22 games and only committed 76 turnovers while dishing out 140 assists. Murray has played 732 minutes and has 37 turnovers with 89 assists, while Roper has played 459 minutes and has 39 turnovers with 51 assists. Murray has an assist-turnover ratio of 2.4, which ranks 44th nationally and fourth in the SEC. Roper has a 1.3 assist-turnover ratio. UK ranks 67th nationally and fifth in the SEC in assist-turnover ratio at 1.00. Collectively, Murray and Roper - the two guards who run the point the most - have a combined assist-turnover ratio of 1.84. The national leader in team assist-turnover ratio is 1.83 (Mercer). Murray has five games this season without a turnover, while she has one or less in 10 games.

As a team, Kentucky ranks 29th in the nation and fourth in the SEC in fewest turnovers per game.

ITS RAINING 3S

Kentucky returned 76.9% of its 3-point production from last season and a large part of that is due to junior guard Maci Morris and senior guard Makenzie Cann. Their strong shooting and the continued development of other players on the team has UK on pace for a monster season from long range.

Morris is 44-for-99 from 3 this season, which ranks 19th in the nation and third in the SEC in 3-point percentage at 44.4. Cann is 35-for-99 for 35.4 percent and has hit a 3 in every game but four this season. In all, eight Wildcats have hit a 3 this season.

The Wildcats are on pace to have one of the best 3-point shooting seasons in program history. Currently, UK has 131 made 3s through 22 games, averaging 6.0 3s per game. If that per game average continued

$\,6\,$ through UK's 30 game regular-season schedule the Wildcats would hit 180 3-pointers. The school record for

DOUBLE-DOUBLES

TAYLOR MURRAY: 4 CAREER (2 SEASON) 2017-18 (2) 18 points - 12 rebounds at Montana, 11-16-17

20 points - 10 assists vs. Alabama, 1-25-18 2016-17 (2) 11 points - 13 rebounds at LSU, 1-19-17

18 points - 13 rebounds at Missouri, 1-30-17

MACI MORRIS: 1 CAREER (1 SEASON)

2017-18 (1) 10 points, 10 rebounds vs. Gardner-Webb, 11-12-17

MAKENZIE CANN: 2 CAREER (2 SEASON) 2017-18 (3)

15 points, 10 rebounds at Wash. State, 11-19-17 15 points, 10 rebounds vs. Morehead St., 11-22-17

ALYSSA RICE: 2 CAREER (2 SEASON)

2017-18 (2) 19 points, 10 rebounds vs. Marshall, 11-26-17 11 points, 12 rebounds at Miami, 12-10-17

TATYANA WYATT: 1 CAREER (1 SEASON) 2017-18 (1)

20 points, 10 rebounds vs. Evansville, 12-5-17

CARE	EER 20-POINT	GAMES
Maci Mor	ris	6
29	vs. Arizona State	12/11/16
20	at Washington State	11/19/17
22	at Baylor	11/30/17
20	vs. Evansville	12/5/17
21	vs. Cal	12/21/17
22	at Texas A&M	1/4/18
Taylor Mu	irray	5
21	at Louisville	12/4/16
23	at Tennessee	1/1/17
29	at South Carolina	2/26/17
22	vs. Sacramento State	11/10/17
23	at Vanderbilt	1/15/18
20	vs. Alabama	1/25/18
Makenzie	Cann	1
20	vs. New Hampshire	11/17/16
Tatyana V	Vyatt	1
20	vs. Evansville	12/5/17

MATTHEW MITCHELL ERA

(2007-Present)	
	Total
Home Games	
Memorial Coliseum Rupp Arena	
Road Games	
Neutral Sites	
SEC Games:	
Home	
Road	
Regular season, non-conference	
Home Road	
Neutral	
vs. ranked teams in non-conference	
SEC Tournament	15-10
NCAA Tournament	
WNIT	
Leading or tied at halftime	
Trailing at halftime Shoot 50 percent or higher	48-84
Shoot less than 50 percent	
Shoot higher percentage than opp	
Shoot lower percentage than opp	64-93
Shooting same percentage as opp	
Opp. shoots worse than 50 percent	244-77
Opp. shoots 50 percent or higher Score fewer than 60 points	
Score 60 or more points	
Score 70 or more points	
Score 80 or more points	
Score 90 or more points	
Score 100 or more points	
Opp. scores 30 or fewer points	
Opp. scores 40 or fewer points Opp. scores 50 or fewer points	
Opp. scores 60 or fewer points	
Opp. scores 70 or fewer points	
Opp. scores 80 or fewer points	238-77
Opp. scores 60 or more points	
Opp. scores 70 or more points	
Opp. scores 80 or more points Opp. scores 90 or more points	
Outrebounds or same as opponent	
Outrebounded by opponent	
Commits fewer turnovers than opp	
Commits same turnovers as opp	
Commits more turnovers than opp	
Force 30 or more turnovers Makes 6 or more 3-pointers	
Makes 5 or fewer 3-pointers	123-84
Game decided by 10 pts or fewer:	97-63
Game decided by 1-5 pts:	47-27
Game decided by 11-15 pts:	
Game decided by 16+ pts:	
Overtime games Televised games	
Games vs. ranked opponents	
Games vs. top 10 ranked opponents	
Games following a loss	69-31
Games following a win	171-79
More points in the paint than opp	
Fewer points in the paint than opp Same points in the paint than opp	
More bench points than opp.	
Fewer bench points than opp.	
Same bench points as opp.	
More 2nd-chance points than opp	167-58
Fewer 2nd-chance points than opp	64-45
Same 2nd-chance points as opp	
On Monday On Tuesday	
On Wednesday	
On Thursday	
On Friday	
On Saturday	
On Sunday	
In November In December	
In January	
In February	
In March	
In April	0-1

Team	F/G	С	G	G	G	Result
Sacramento St	Harrison	Rice	Cann	Murray	Morris	W, 101-70
Gardner-Webb	Harrison	Rice	Cann	Murray	Morris	W, 72-34
Montana	Harrison	Rice	Cann	Murray	Morris	W, 71-54
Wash. State	Harrison	Rice	Cann	Murray	Morris	W, 73-68
Morehead St.	Harrison	Rice	Cann	Murray	Morris	W, 86-53
Marshall	Harrison	Rice	Cann	Murray	Morris	W, 69-39
Baylor	McKinney	Rice	Cann	Murray	Morris	L, 63-90
Tenn. Tech	McKinney	Rice	Cann	Murray	Morris	W, 82-54
Evansville	McKinney	Rice	Cann	Murray	Morris	W, 100-62
FGCU	Wyatt	Rice	Cann	Murray	Morris	L, 70-64
Miami	Wyatt	Rice	Cann	Murray	Morris	L, 65-54
UofL	Roper	Rice	Cann	Murray	Morris	L, 87-63
Cal	McKinney	Rice	Cann	Murray	Morris	L, 62-52
MTSU	McKinney	Rice	Cann	Murray	Morris	L, 62-57
Tennessee	McKinney	Rice	Cann	Murray	Morris	L, 63-49
TAMU	Harrison	Rice	Cann	Murray	Morris	L, 74-70
Georgia	Harrison	Rice	Cann	Murray	Morris	L, 56-42
Florida	Wyatt	Rice	Cann	Murray	Morris	W, 56-53
Vandy	Wyatt	Rice	Cann	Murray	Roper	L, 70-55
S. Carolina	McKinney	Rice	Cann	Murray	Morris	L, 81-64
Alabama	McKinney	Rice	Cann	Murray	Morris	W, 79-54
Arkansas	McKinney	Rice	Cann	Murray	Morris	W, 76-65
Auburn						
LSU						
Missouri						
Miss. State						
Arkansas						
S. Carolina						
Ole Miss						
Miss. State						
Record by Lineu	ıps:					
1.	Harrison	Rice	Cann	Murray	Morris	6-2
2.	McKinney	Rice	Cann	Murray	Morris	4-5
3.	Wyatt	Rice	Cann	Murray	Morris	1-2
4.	Roper	Rice	Cann	Murray	Morris	0-1
5.	Wyat	Rice	Cann	Murray	Roper	0-1
bold indicates la	ast starting lin	eup used				

STARTING LINEUP RECORDS

3s made in a season is 240 by the 2012-13 team. UK has hit eight or more 3s in five games, including a season-best 11 against Baylor. Kentucky's 169 3-pointers made last season ranked sixth most in a season in UK history. The top six 3s hit in a season have all occurred under Matthew Mitchell.

YOUNG CATS LOOKING FOR IDENTITY AS SEC PLAY ARRIVES

Kentucky entered the season needing to replace nearly 50 percent of its scoring and rebounding and so far the young and inexperienced Cats are still looking for their identity. UK is trying to replace All-America honorees Makayla Epps and Evelyn Akhator, with five newcomers - including four true freshmen - who have shown major potential but not enough consistency yet. Epps and Akhator were responsible for 47.4% of UK's scoring, 42.0% of its rebounding, 49.7% of its made field goals, 23.1% of its made 3-pointers and 35.3% of its assists. Kentucky entered the season with 11 of its 14 players having played only one complete season or less for the Wildcats. Rice, Murray, Morris are the only three that entered the season having played more than one season with the program. Cann, Hardin, Halsel, Poffenberger and Roper are in their second seasons, while the five newcomers and Anyagaligbo are in their first season.

WILDCATS GET BACK IN THE WIN COLUMN AT FLORIDA

Kentucky used its defense and some clutch shooting to end an eight-game losing streak and get back in the win column with a 56-53 victory at Florida. The Wildcats shot 58.3 percent from the field in the fourth quarter and 51.8 percent in the second half to earn the win. Taylor Murray scored a team-high 19 points with six rebounds going 8-of-12 from the field, while Amanda Paschal went 5-of-8 from the field to score 12 points off the bench. The Wildcats had a 22-18 advantage in points in the paint, 13-9 advantage in second-chance points and 23-4 edge in bench points.

SHOOTING SLUMP HURT CATS DURING LOSING SKID

Prior to Kentucky's eight-game losing streak, the Wildcats were shooting 45.9 percent from the field, 40.9 percent from 3 and scoring 79.7 points per game. Those numbers dipped during the streak as the Cats shot 34.3 percent from the field, 29.1 percent from 3 and scored just 56.4 points per game.

Those shooting woes are hopefully gone as in its last three four games the Wildcats are shooting 44.1 percent from the floor and 33.3 percent from long range averaging 63.5 points per game. In UK's last two games, the Wildcats are hitting over 50 percent from the field and scoring 70+ points per game.

TOP-10 HOME GAMES ATTENDANCES (! INCLUDES RUPP ARENA)

1.	23,705	Duke !	12/22/13
2.	22,075	Baylor !	11/17/14
3.	18,488	DePaul !	12/07/12
4.	17,150	Duke !	12/20/15
5.	14,508	Duke !	12/08/11
6.	14,425	Louisville !	12/10/15
7.	13,689	Tennessee !	01/26/06
8.	10,622	Old Dominion	02/05/83
9.	10,390	Rutgers !	01/12/80
10.	10,192	Louisville !	12/28/06

TOP-10 MEMORIAL COLISEUM ATTENDANCES

1.	10,622	Old Dominion	02/06/83
2.	8,429	Tennessee	01/29/04
3.	8,223	Auburn	02/18/83
4.	8,200	Tennessee	02/09/83
5.	8,130	Tennessee	01/23/00
6.	7,965	Tennessee	03/03/13
7.	7,963	Louisville	12/11/13
8.	7,961	Tennessee	01/12/12
9.	7,951	Louisville	12/04/11
10.	7.888	Florida	01/22/12

HOME COURT WINNING STREAKS (INCLUDES RUPP ARENA)

	Games	Began	Ended
1.	34	Feb. 13, 2011	Feb. 3, 2013
2	30	Feb. 12, 1980	Jan. 31, 1982
3.	25	March 19, 2009	Jan. 9, 2010
4.	19	Feb. 23, 1982	Feb. 9, 1983
5.	14	Jan. 31, 1990	Jan. 27, 1991
6.	13	Jan. 30, 1984	Jan. 13, 1985
	13	March 2, 2014	Jan. 29, 2015
8.	11	Feb. 7, 1987	Jan. 7, 1988
	11	Feb. 10, 1979	Feb. 2, 1980
10.	10	Nov. 19, 2004	Jan. 27, 2005

KENTUCKY ATTENDANCE AVERAGES LAST 13 YEARS

Year Total		(Games) Rank Avg. P	
2003-04	72,533	(14 games) 16th	5,182
2004-05	90,663	(19 games) 20th	4,772
2005-06	77,411	(15 games) 20th	5,161
2006-07	87,943	(15 games) 13th	5,863
2007-08	85,769	(18 games) 23rd	4,756
2008-09	75,194	(17 games) 21st	4,423
2009-10	95,615	(17 games) 14th	5,624
2010-11	95,453	(15 games) 11th	6,364
2011-12	113,068	(18 games) 13th	6,282
2012-13	104,447	(17 games) 11th	6,144
2013-14	121,089*	(18 games) 9th	6,727*
2014-15	108,436	(17 games) 8th	6,379
2015-16	116,164	(18 games) 8th	6,454
2016-17	104,252	(20 games) 14th	5,213
* - SCHOO	L RECORD		



Memorial Coliseum (8,000)

• The Cats own a 437-155 (.738) overall in the historic building, including a 147-26 (.864) mark under head coach Matthew Mitchell.

• UK is 133-21 (.863) at home over the last nine seasons (including 8 games in Rupp Arena).

• The Cats have ranked in the top 25 nationally, and in the SEC's top four, in average attendance 14 straight seasons. UK ranked 14th nationally in average attendance with 5,213 fans per game last year.

• UK's 13-game home winning streak (the sixth-longest in school history) was snapped on Jan. 29, 2015 vs. Tennessee.



Rupp Arena (23,000)

• The Cats are 25-17 all-time in Rupp Arena (.595), including a 6-9 mark under Matthew Mitchell. (NOTE: UK's game against Washington in the 2016 Sweet 16 did not count as a home game, but does count in UK's record in the all-time building.)

• The second-highest attendance mark in school history was set on Nov. 17, 2014 when

22,075 fans witnessed UK's upset of No. 8/9 Baylor, 74-64.

• For the first time since the women's basketball Final Four in 1986, Rupp Arena and the University of Kentucky have been selected to host the NCAA regional tournament in 2016, 2017 and 2018 for women's basketball.

• Kentucky will play three games in Rupp Arena this season, squaring off against SEC foes South Carolina, LSU and Tennessee.

2016-17 NATIONAL AVERAGE ATTENDANCE				2016- TOTAL					
	Team	Total	Avg	Games		Team	Total	Avg	Games
1. 2.	So. Carolina Tennessee	196,431 146,948	12,277 9,184	16 16	1.	So. Carolina	196,431	12,277	16
3.	lowa State	173,018	9,106	19	2.	Iowa State	173,018	9,106	19
4. 5.	UConn Louisville	142,213 165,115	8,888 8,256	16 20	3.	Louisville	165,115	8,256	20
6.	Notre Dame	137,764	8,230 8,104	17	4.	Tennessee	146,948	9,184	16
7.	Miss. St.	86,328	6,641	13	5.	UConn	142,213	8,888	16
8. 9.	Michigan St. Purdue	84,152 89,099	6,011 5,940	14 15	6.	Notre Dame	137,8+5	8,104	17
10.	Baylor	106,812	5,934	18	7.	Baylor	106,812	5,934	18
11. 12.	Maryland Gonzaga	97,497 84,266	5,735 5,618	17 15	8.	Kentucky	104,252	5,213	20
13.	Ohio St.	93,921	5,218	18	9.	Maryland	97,497	5,735	17
14. 15.	Kentucky Kansas St.	104,252 92,454	5,213 5,136	20 18	10.	Ohio State	93,921	5,218	18

MEDIA REQUESTS

CREDENTIAL REQUESTS

Requests for media credentials and parking passes for 2017-18 Kentucky WBB home games should be made to Evan Crane at wesley.crane@ uky.edu. Requests for UK away games should go to the media relations office of the home team.

UK WEBSITE -- UKATHLETICS.COM

Visit the official University of Kentucky Athletics web site at ukathletics.com. The official Southeastern Conference web site is secsports. com. A more interactive web site can be found at kentuckywomensbasketball.com.

GET LIVE STATS ON YOUR LAPTOP!

The University of Kentucky has partnered with StatBroadcast Systems to provide stats technologies, namely its StatMonitr wireless stat monitors and online media stats, at Kentucky home women's basketball games this season.

To access live game stats on your personal laptop, go to: http://kentucky.statbroadcast.com.

UK MEDIA CONFERENCE

Each game week in the UK Media Room head coach Matthew Mitchell will hold a press conference to discuss the upcoming game. Selected players are available following the press conference. Check with UK media relations for exact times and dates. Selected quotes from the media conference are available via ukathletics.com.

WEEKDAY INTERVIEWS

Interview Policies-General — All interviews with Kentucky women's basketball players or staff members must be arranged through the Media Relations office. Media should never contact a player or coach directly. In accordance with NCAA time management legislation, player interview requests must be submitted by Sunday at noon for the following week. Team locker rooms, and other team quarters are private team areas. Media members are not permitted in these areas unless accompanied by appropriate University personnel.

POST GAME INTERVIEWS

The visiting team coach and select players will be available in the Memorial Coliseum media room following a 10-minute cooling off period. UK's Matthew Mitchell will follow the visiting coach and UK players will be last. A member of the UK Media Relations staff will solicit media requests for players at the final media timeout. After the game, those players will be escorted to the interview area along with their coaches by a member of that school's media relations office as well as a representative of UK Media Relations. Quotes will be available for all working media in the UK Media Relations Office and on the official UK web site, ukathletics.com.

PRACTICE SCHEDULE

Practice usually runs from 3:30 - 6 p.m. ET in the Joe Craft Center. Practices are open to the media. However, we ask you to please call in advance due to changing practice schedules during the season. Contact Evan Crane for further information.

DIFFICULT STRETCH

Starting with the game at Florida Gulf Coast and ending with its game vs. Georgia, the Wildcats played eight straight teams that had been/are ranked or receiving votes in the national rankings this season. UK's losses have come to teams that are having success this season with 10 of the 11 teams currently having a winning record: Baylor (19-1), FGCU (20-3), Miami (Fla.) (15-7), Louisville (22-1), Cal (15-6), Middle Tennessee (13-8), Tennessee (17-4), Texas A&M (17-5), Georgia (19-2) and South Carolina (18-3). Kentucky is the only team in the league to play six non-conference road games.

COMEBACK CATS STRIKE IN PULLMAN

Kentucky erased a 11-point deficit in the second quarter to earn a hard-fought, come-from-behind victory at Washington State on Nov. 19. UK trailed by 11 with 3:26 left in the second quarter before Makenzie Cann hit three 3s in UK's next four possessions to help cut the lead to 35-34 at halftime. In the second half, Maci Morris answered the call scoring 17 points to power the Wildcats to the win. Cann ended the game with her first career double-double with 15 points and 10 rebounds, while Taylor Murray had 13 points, eight assists and seven rebounds. The 11-point comeback tied the 12th largest come-from-behind victory under Mitchell.

UK's defense came up big late in the game. After a jumper by Amanda Paschal with just over two minutes to go, Alyssa Rice got a big-time block and was fouled on the ensuing possession. After Rice made 1-of-2 from the free-throw line, Morris came up with a huge steal near midcourt and was fouled making both foul shots to give UK a threepoint lead. Taylor Murray followed suit with a steal at midcourt again to give UK another possession. The Wildcats iced the game after two free throws from Cann with 7 seconds to go after a missed 3 by Washington State. Paschal was huge in the game, playing 15 minutes going 4-of-7 from the field for a career-best eight points. She also added three assists and three rebounds.

CATS PASS FIRST TRUE-ROAD TEST AT MONTANA

Matthew Mitchell got exactly what he wanted out of Kentucky's first true road test of the season: a victory and a test. After Montana took its only lead of the game in the second quarter and a loud crowd got into the game the Wildcats were staring down a tough road ahead. But after evening the score going into the break, UK outscored Montana 44-27 in the second half to earn the win. The road win was important for the Wildcats, who did not have success on the road early last season. Kentucky didn't earn its first true-road win last season until Jan. 12 against Alabama going 0-5 before that in true road tests.

TOP TO BOTTOM SCORING

With five newcomers on the squad Matthew Mitchell knew before the season started that depth was going to be to his advantage this season after having a short bench the past two years. With 13 eligible players on the team - including five that have played in their first career games this season -UK has shown it has a balanced scoring attack with all 13 players seeing playing time this season and scoring at least one point. Having 13 players score a point in a season is the most players to score at least one point in a season for the Wildcats since the 2012-13 season.

Kentucky has played nine or more players in every game but two, including 11 or more in nine games and 12 or more in six games. The bench has

MITCHELL IN THE SEC

SEC Record Under Mitchell: 105-59 (.640) Home: 60-22 Away: 45-37

SEC Standings in the Mitchell Era:

2008: 4th (8-6) 4-3 (H) - 4-3 (A) 2009: 10th (5-9) 3-4 (H) - 2-5 (A) 2010: 2nd (11-5) 8-0 (H) - 3-5 (A) 2011: 2nd (11-5) 6-2 (H) - 5-3 (A) 2012: 1st (13-3) 8-0 (H) - 5-3 (A) 2013: 2nd (13-3) 7-1 (H) - 6-2 (A) 2014: 4th (10-6) 5-3 (H) - 5-3 (A) 2015: t4th (10-6) 6-2 (H) - 4-4 (A) 2016: t4th (10-6) 6-2 (H) - 4-4 (A) 2017: t3rd (11-5) 6-2 (H) - 5-3 (A) 2018: 8th (3-5) 1-3 (H) - 2-2 (A)

SEC Championships: 2012

SEC Coach of the Year: 2010, 2012

SEC Player of the Year:

Victoria Dunlap: 2010 and 2011 A'dia Mathies: 2012 and 2013

SEC Freshman of the Year:

A'dia Mathies: 2010 Bria Goss: 2012

SEC Defensive Player of the Year: Victoria Dunlap: 2011

SEC 6th Woman of the Year:

Keyla Snowden: 2012 (Co-player) Jen O'Neill: 2015 and 2014 (Co-player)

All-SEC First Team Members:

Victoria Dunlap: 2010 and 2011 A'dia Mathies: 2012 and 2013 DeNesha Stallworth: 2013 Makayla Epps: 2015 and 2016 and 2017 Evelyn Akhator: 2017

All-SEC Second Team Members:

Sarah Elliott: 2008 Samantha Mahoney: 2008 Victoria Dunlap: 2009 Eleia Roddy: 2009 A'dia Mathies: 2010 Samarie Walker: 2013 Jennifer O'Neill: 2014 and 2015 DeNesha Stallworth: 2014 Janee Thompson: 2016 Evelyn Akhator: 2016

All-SEC Freshman Team:

Victoria Dunlap: 2008 Amber Smith: 2008 A'dia Mathies: 2010 Bernisha Pinkett: 2011 Bria Goss: 2012 Linnae Harper: 2014 Alexis Jennings: 2015 Maci Morris: 2016

SEC All-Defensive Team:

Victoria Dunlap: 2010 and 2011 A'dia Mathies: 2011 and 2012 Samarie Walker: 2013 Linnae Harper: 2015

2017-18 HONORS

Taylor Murray

• Preseason All-SEC Second Team by league coaches

Dorie Harrison

• SEC Freshman of the Week (1/30)

Alyssa Rice

- SEC WBB Leadership Council Chair SEC Representative for NCAA Competition Committee
- Lisa Leslie Award Watch List

MITCHELL TOP 10 SEC WINS

Kentucky women's basketball head coach Matthew Mitchell has had a great tenure with the Wildcats and earned 103 career wins in Southeastern Conference play. That win total ranks him second amongst active coaches in the league in career SEC head coaching wins and 10th all-time. An updated career win list is below.

- 1. 306 Pat Summitt, Tennessee 2. 273 - Andy Landers, Georgia 3. 141 - Van Chancellor, Ole Miss/LSU
- (100 Ole Miss / 41 LSU) 4. 139 - Joe Ciampi, Auburn 5. 132 - Sue Gunter, LSU 6. 120 - Sharon Fanning, Kentucky/Miss. State (29 - Kentucky / 96 - Mississippi State) 7. 115 - Melanie Balcomb, Vanderbilt 8. 113 - Carol Ross, Florida/Ole Miss (84 - Florida / 29 - Ole Miss) 9. 114 - Gary Blair, A&M/Arkansas* (60 – A&M / 54 – Arkansas) **10. 105 - MATTHEW MITCHELL, KENTUCKY*** 11. 104 - Dawn Staley, South Carolina* 12. 96 - Rick Moody, Alabama
- * denotes active coach

COMEBACK CATS

The Cats are 95-59 (.616) in "close games" (games decided by 10 points or fewer) under Matthew Mitchell. UK is 1-0 in close games this season, including a come-from-behind win at Washington State.

BIGGEST COMEBACKS

4.

7.

11.

12.

1.

3.

4.

9.

10.

- Miami (Ohio), 53-34, 16:27 in second half, (won, 77-71) 11/21/00 1. -19
- 2. -18 Miami (Ohio), 14:35 in second half, (won, 108-102, OT) 12/21/02
 - MTSU, 31-13, 3:54 in first half (also down 46-29, 14:29 in 2nd half) (won, 68-66) 1/8/89 -18
 - -17 Oregon State, 38-21, 2:29 in first half (won 73-70) 11/25/04
 - -17 WKU, 30-47, 17:09 in second half, (won 76-63) 12/22/03
 - -17 Villanova, 19-2, 11:52 in first half (won 63-54) 12/29/96
 - -16 Louisville, 32-16, 6:44 in first half (won 77-68) 12/7/14
 - South Carolina, 30-46 in second half, (won, 78-74) 2/14/13 -16 Vanderbilt, 53-37, 11:19 in second half (won, 74-68) 1/6/89 -16

 - -16 Ole Miss, 24-8, 6:51 in first half (won, 69-61) 2/8/07 -15 Mississippi State, 54-39, 15:18 in second half (won, 76-67) 3/6/15
 - Baylor, 40-26, 18:31 in the second half (won, 74-64) 11/17/14 -14
 - Louisville, 21-7, 11:16 in first half (won 69-64) 12/1/13 -14
 - -14 Louisville, 35-21, 15:08 in second half (won, 48-47) 2/2/12
 - -14 Florida, 20-6, 12:46 in first half (won, 71-67) 3/2/12
 - Mississippi St., 40-26, 18:52 in second half, (won, 76-65) 3/6/10 -14
 - -14 Xavier, 40-26, 18:49 in second half (won, 67-62) 3/24/05
 - -14 Toledo, 32-18, 5:43 in second half (won, 85-76) 3/24/90
 - Auburn, 22-8, 8:36 in first half (won 91-90 2OT) 2/2/86 -14

BIGGEST COMEBACKS IN THE MITCHELL ERA

- Louisville, 32-16, 6:44 in first half (won 77-68) 12/7/14 -16
- -16 South Carolina, 30-46 in second half, (won, 78-74) 2/14/13
- Mississippi State, 54-39, 15:18 in second half (won, 76-67) 3/6/15 -15
- -14 Baylor, 40-26, 18:31 in the second half (won, 74-64) 11/17/14
- -14 Louisville, 21-7, 11:16 in first half (won 69-64) 12/1/13
- -14 Louisville, 35-21, 15:08 in second half, (won, 48-47) 12/2/12
 - -14 Florida, 20-6, 12:46 in first half, (won, 71-67) 3/2/12
- Mississippi St., 40-26, 18:52 in second half, (won, 76-65) 3/6/10 -14
- -13 Auburn, 25-12, 9:52 in first half, (won, 73-71) 1/19/14
- Arizona State, 37-25, 5:01 in second half, (won, 68-64ot) 11/15/15 -12
- -12 Cincinnati, 18-6, 13:18 in first half, (won, 58-55) 11/17/08
- 12. -11 Washington State, 30-19, 3:26 in second quarter, (won, 73-68), 11/17/19
 - -11 Middle Tenn., 52-41, 15:41 in second half, (won 81-72) 12/29/10
 - -11 Ole Miss, 36-25, 00:27 in first half, (won 74-68) 1/27/11
 - -11 Middle Tenn., 23-12, 9:54 in first half (won, 68-66 OT) 3/21/08
 - Arkansas, 30-19 in first half (won, 80-74 OT) 2/7/13 -11
 - DePaul, 21-10 in first half (won, 96-85) 12/12/13 -11

not only played key minutes, but scored key baskets. UK has had 10 or more players score a point in seven games, including 11 or more in three games. All five newcomers not only played in the season opener, but scored, helping UK win the bench point battle 36-11 against Sacramento State. UK also won the bench point battle 28-0 against GWU and 33-13 against Morehead State. UK had a season-high 46 bench points against Evansville.

UK's freshmen posts shined against Tennessee Tech as KeKe McKinney started and scored a season-best nine points with five rebounds, while Dorie Harrison and Tatyana Wyatt came off the bench. Harrison scored seven points and seven rebounds, while Wyatt had 12 points, three rebounds, three blocks and two assists. All five newcomers combined to play 70 minutes against Evansville, scoring 37 points. Wyatt paced the squad with her first career double-double, earning 20 points with 10 rebounds.

UK had a 23-4 edge in bench points against Florida, including 12 from Amanda Paschal and seven from Dorie Harrison. UK was 31-10 in bench points against Arkansas.

SPECIALTY STATS GIVING UK THE EDGE

Kentucky's success the past few seasons could be attributed to its success in the specialty stats. Below is a look at how the Wildcats have used these typically very important stats to their advantage:

Points in the Paint	UK 644, Opps. 588
Points off Turnovers	UK 364, Opps. 286
Second-Chance Points	UK 371, Opps. 185
Fast Break Points	UK 92, Opps. 71
Bench Points	UK 371, Opps. 311

CATS VS. RANKED TEAMS

Kentucky is 0-6 this season against teams either ranked or receiving votes in the national listings, falling at No. 9 Baylor, No. 3 Louisville, No. 24 Cal, No. 7 10 Tennessee, No. 19 Texas A&M and No. 10 South Carolina. UK does have a win

against Washington State, who was receiving votes in the Preseason AP Top 25 and is currently top 80 in the NCAA RPI.

In order to be one of the nation's best, you have to play against the nation's best. In 2016-17, Kentucky was 3-7 against ranked opponents with wins against then-No. 14 Miami (Fla.), then-No. 12 Oklahoma and then-No. 3 Mississippi State. In 44 years of varsity women's basketball, Kentucky has 88 wins over ranked opponents, including 47 of those wins coming under Matthew Mitchell.

TOUGH SCHEDULE CONTINUES

UK will have a chance to earn wins against highly ranked teams as it has five more games against teams either ranked or receiving votes in either poll, including three coming against top-10 teams. In the AP Top 25, UK is scheduled to play vs. No. 2 Mississippi State (twice), No. 7 South Carolina, No. 15 Missouri and LSU, who is receiving votes.

In the Coaches' Top 25, UK will play No. 2 Mississippi State (twice), No. 6 South Carolina and No. 15 Missouri.

RICE LOOKING TO END CAREER WITH BEST SEASON

Senior post Alyssa Rice is having her best season as a Wildcat so far in 2017-18. The native of Reynoldsburg, Ohio, has five or more rebounds in 17 games, including 12 games of seven or more rebounds. Rice has two double-doubles this season with a career-high 19 points and 10 rebounds against Marshall before a career-high 12 rebounds and 11 points at Miami (Fla.) Offensively, she is hitting 48.2 percent from the field and has scored seven or more points in 12 games. Against Marshall, Rice shot a career best 72.7 percent from the field in games of five or more field goal attempts.

In the season opener vs. Sacramento State, Rice had four points and seven rebounds with a block. She followed that with a team-best 11 points against Gardner-Webb with eight rebounds and two blocks. Rice had a near double-double against Montana and Wash. State with 8 points, 9 rebounds vs. the Griz before 9 points and 8 rebounds vs. the Cougars.

The native of Reynoldsburg, Ohio, has played in 115 career games with 65 career starts, averaging 4.0 points per game and 3.9 rebounds per game throughout her career. So far this season, Rice is averaging 7.3 points and 6.7 rebounds per game.

MURRAY IS UK'S ALL-EVERYTHING PLAYER

Taylor Murray showed everyone last season that she is a special player and needs to continue to improve her consistency for the Wildcats to be successful. The junior started strong and seems to have found her old self after leading UK with 19 points and six rebounds at Florida before 23 points and seven steals at Vandy. She followed with 17 points against South Carolina and an impressive 20 points and 10 assists vs. Alabama becoming the first UK player to do that in a SEC game in program history. Murray is averaging 11.5 points per game and 4.6 rebounds per game. Murray has led Kentucky in scoring six times, rebounding three times, assists 14 times, steals 14 times and blocked shots twice. Her overall stat lines show her versatility and impact on the Wildcats.

In her last five games, Murray is averaging 18.2 points per game with 24 assists and 16 steals. She is hitting 58.6 percent from the field and is 6-of-10 from long range.

Murray led all scorers with 22 points, adding five rebounds and three assists vs. Sacramento State in the season opener. She went 8-of-12 from the field, 1-of-3 from 3 and 5-of-5 from the free-throw line in the game. Murray posted her third career double-double at Montana with 18 points and 12 rebounds and followed that performance by flirting with a triple-double at Washington State with 13 points, eight assists and seven rebounds. Murray had 10 points, six rebounds and five assists at Baylor and an impressive 19 points and seven rebounds against FGCU.

Murray was brilliant against Florida, scoring 19 points on 8-of-12 shooting including 2-of-2 from long range. The guard no doubt gained confidence in the game evidence by hitting a huge 3 with :54 left in the game to put Kentucky on top 54-49 and secure the win. She had a season-best 23 points at Vandy.

"MA-MO" TURNING INTO LETHAL WEAPON

Junior Maci Morris - known by her teammates as "Ma-Mo" - knew she was going to have to increase her game overall to be the player that she and the staff wanted her to be this season. She's done just that by leading Kentucky in scoring with 15.4 points per game. Morris is also averaging 3.9 rebounds per game and has hit a team-best 44 3s this season.

The guard has scored in double figures in every game but three this season (the last two due to limited minutes due to injury). Morris really got her offense going in the second half vs. Washington State where she scored 17 points in the second half only, hitting three 3s. She followed that with 19 points and five 3s against Morehead State. Against Marshall, Morris hit three 3s to score 15 points with two assists and two steals. Morris really shined against Baylor, scoring a game-high 22 points with five rebounds and hit five 3s. She led UK in scoring again vs. Tennessee Tech with 16 points, 6 rebounds and three blocked shots. Against Evansville, Morris was lights off from the floor going 8-of-9 from the field, including 4-of-5 from 3 for 20 points and three assists. She tied her season high with 22 points at Texas A&M going 9-of-18 from the field with three rebounds and four assists.

Earlier this season she hit nine straight 3-point

attempts after going 3-for-3 in the second half vs. Baylor, 2-for-2 vs. Tennessee Tech and hit her first four tries against Evansville.

Morris has been rebounding better and defending better this season evidence by her first career double-double against Gardner-Webb with 10 points and 10 rebounds. She also ranks second on the team in steals and third in blocks.

Morris only played 21 minutes against Georgia and 20 minutes at Florida due to a bruised knee she sustained in practice. She missed the game against Vanderbilt but returned against South Carolina scoring a team-high 19 points with two 3s and four assists. She had 16 points and hit two 3s vs. Bama and 11 points against Arkansas.

MORRIS TOP 10 ALL-TIME IN CAREER 3S

Maci Morris is making her way up the all-time 3-point field goals made list at Kentucky. The native of Pineville, Ky., has hit 146 career 3s which ranks her seventh all-time in UK history. Morris needs 16 more to tie Jenny Pfeiffer (2003-07) for sixth alltime. So far this season, Morris is 44-of-99 (.444) from long range. She has hit three+ 3s eight times, including five or more 3s twice.

Morris is only the second player in school history to have 100 or more 3s made at the conclusion of their true sophomore season.

MORRIS NEARING 1,000 POINT CLUB

Maci Morris is just 4 points away from being the 33rd player in program history to score 1,000 career points. Currently, Morris has 996 points. She needs 27 points to tie Sandy Harding for 32nd all-time with 1,023 points.

IF ANYONE CAN - MAKENZIE CANN - CAN

Last year, due to Kentucky's lack of depth in the post, Makenzie Cann had to play in more of a four position in the post when on the floor. And although she excelled by having a great season, she is much more comfortable this season having more flexibility to play around the perimeter.

Cann, who has started every game this season, was huge for the Wildcats in the early going. She is averaging 7.3 points per game and 3.4 rebounds per game while sitting second with 35 made 3s. Cann has two double-doubles this season with 15 points and 10 rebounds each against Washington State and Morehead State.

ROPER FITTING RIGHT IN FROM THE START

Watch the Kentucky women's basketball team huddle together right before time expires on the 60-minute pregame clock and you will see guard Jaida Roper in the middle of the huddle getting her teammates pumped up for the game. That is just how the fiery guard operates, never shy and always looking to encourage her teammates. That mentality has spilled over to her on-court development.

The native of Memphis, Tenn., played in 32 games last season with two starts. She started her sophomore season strong by scoring a career-high nine points with three assists vs. Sacramento State. Roper was 3-for-6 form the field, 1-for-2 from 3 and 2-for-2 from the free-throw line. She followed by breaking that career high with 10 points and two assists against GWU in 25 minutes. Roper recorded her third straight career game at Montana with 14 points, five rebounds and three assists, making several key shots late in the shot clock.

Roper is currently averaging 6.6 points per game while sitting second on the team with 51 assists. Roper had five assists and five rebounds against Marshall before 12 points and one assist against

UK IN THE SEC/NCAA STATS

Team (as of Jan. 31, 2018)				
Category	NCAA	SEC	Stat	
Ast/TO Ratio	67	5	1.04	
Assists	118	9	297	
Assists/game	162	9	13.5	
Blocks	104	9	808	
Blocks/game	123	9	3.6	
Fewest Fouls	222	9	373	
Fewest TOs	61	5	285	
FG%	120	9	41.5	
FG% defense	158	9	39.6	
FT Attempts	169	10	361	
FT Made	154	9	255	
FT%	138	7	70.6	
Personal Fouls/game	163	8	17.0	
Rebound margin	128	9	2.3	
Rebounds	119	10	816	
Rebounds/game	210	11	37.09	
Scoring Defense	129	8	63.0	
Scoring Margin	114	10	5.1	
Scoring Offense	128	10	68.1	
Steals	184	8	155	
Steals/game	225	8	7.0	
3FG% defense	248	12	33.0	
3FG made	130	6	131	
3FG/game	167	7	6.0	
3FG%	56	4	35.7	
TO margin	88	6	2.45	
TOs Forced	214	7	15.4	
TOs/game	29	4	13.0	
W-L%	183	11	50.0	

Individual

Category	NCAA	SEC	Stat
Ast-TO ratio- Murray	44	4	2.41
Assists-Murray	108	6	89
Assists/game - Murra	y 153	8	4.0
FG Made- Morris	133	8	121
FG%- Morris	147	11	46.5
Final pts- Morris	164	14	324
FT%- Murray	62	5	83.6
Minutes- Murray	113	4	732:00
Pts/game- Morris	183	14	15.4
Steals- Murray	77	5	50
Steals/game- Murray	108	5	2.27
3FG/game- Morris	177	6	2.10
3FG%- Morris	19	3	44.4

STAT SUPERLATIVES

Here are some UK career statistical superlatives among current players:

Most Games Played: 115 Alyssa Rice

Most Games Started:

87 by Maci Morris

Consecutive Games Started: 45 by Alyssa Rice

Games with Double-Figure Scoring:

	2017-18	Career
Maci Morris	18	56
Taylor Murray	12	39
Jaida Roper	6	6
Tatyana Wyatt	6	6
Makenzie Ćann	8	14
Alyssa Rice	7	10
Jessica Hardin	0	1
Dorie Harrison	4	4
Amanda Paschal	3	3
KeKe McKinney	2	2

Current Streak of Consecutive Games with

Double-Figure Scoring:				
3 by Taylor Murray				
3 by Maci Morris				
3 by Dorie Harrison				
1 by Amanda Paschal				
1 by Makenzie Cann				

Games with Double-Figure Rebounding:

	2017-18	Career
Makenzie Cann	3	3
Alyssa Rice	3	3
Taylor Murray	1	3
Maci Morris	1	1
Tatyana Wyatt	1	1
KeKe McKinney	1	1

Consecutive Games with Double-Figure Rebounding:

1 by KeKe McKinney

Games with a Double-Double:

	<u>2017-18</u>	Career
Makenzie Cann	2	2
Alyssa Rice	2	2
Taylor Murray	2	4
Maci Morris	1	1
Tatyana Wyatt	1	1

Consecutive Games with Double-Double: n/a

40-point games: n/a	<u>2017-18</u>	Career
30-point games: n/a	2017-18	Career
20-point games: Maci Morris Taylor Murray Makenzie Cann Tatyana Wyatt	2017-18 5 3 0 1	Career 6 6 1 1

Consecutive 20-point games: n/a

Consecutive Games with a 3-pointer:

3 by Maci Morris

3 by Makenzie Cann 3 by Taylor Murray

Consecutive Games with at least one steal: 11 by Taylor Murray

- 4 by Makenzie Cann
- 4 by Dorie Harrison
- 2 by Jaida Roper
- 1 by KeKe McKinney
- 1 by Alyssa Rice 1 by Amanda Paschal

Baylor. She had an impressive line vs. Tennessee Tech with seven points, six assists and four rebounds before 10 points and six assists against Evansville. Roper did not play at Miami (coach's decision) but started her first game of the season against Louisville.

HARRISON. MCKINNEY SHINNING IN SEC PLAY

It has been a great few weeks for freshman posts Dorie Harrison and KeKe McKinney, who has been huge in Kentucky's success the past few weeks.

Harrison has scored in double figures in three straight games, improving her career high point total all three times. Against South Carolina, Harrison had 11 points with seven rebounds before 15 points and five rebounds against Alabama. The native of Nashville, Tenn., topped those with 16 points and four rebounds against Arkansas. UK is 3-1 this season when she scored 10 or more points.

McKinney has also performed well lately with two career-high performances in her last three games scoring 12 points each against South Carolina and Alabama. Although she didn't score in double figures against Arkansas, she had a career-high 12 rebounds. McKinney has started the last three games and has played 26 or more minutes in each of the last four games.

ANYAGALIGBO TO MISS 2017-18 DUE TO INJURY

Junior Ogechi Anyagaligbo will miss the 2017-18 season due to sustaining a torn ACL in Kentucky's exhibition game vs. Southern Indiana. Anyagaligbo, who missed the 2016-17 season due to NCAA Transfer rules, was expected to add depth in the post this season. She transfer to UK in the summer of 2016 after being named the America East Conference Rookie of the Year following her freshman season at Stony Brook. Anyagaligbo had successful surgery to repair her torn ACL on, Nov. 22.

MURRAY NAMED PRESEASON ALL-SEC 2ND TEAM

Junior guard Taylor Murray was tabbed to the Preseason All-Southeastern Conference Second Team by league coaches. Murray earned the honor due to her impressive sophomore season where she started all 30 games she played and averaged 12.2 points per game while leading the Wildcats with 3.9 assists per game. She has lived up the expectations, averaging 11.5 points per game this season while leading UK in assists and steals and sitting second with 4.6 rebounds per game.

RICE ON NCAA D1 WBB COMPETITION COMMITTEE

Alyssa Rice has been appointed to represent the Southeastern Conference on the NCAA Division I Women's Basketball Competition Committee. Her term begins immediately and continues through June 30, 2018. The NCAA Division I Women's Basketball Oversight Competition Committee is comprised of 12 members and is responsible for reviewing specific areas, and as appropriate, develop and recommend strategic principles in order to maintain the women's college basketball game true to its original rules, playable, watchable, popular and relevant. The committee reviews the areas of student-athlete health and safety, sportsmanship, integrity, game operations, game presentation, technology, and statistical trends.

RICE NAMED CHAIR OF SEC LEADERSHIP COUNCIL

Alyssa Rice has been named by her peers in the league as the chair of the 2017-18 Southeastern Conference Women's Basketball Leadership Council. The SEC Basketball Leadership Council met in September in Birmingham with each men's and

women's basketball program sending one representative. Rice was selected by the women's council as the chair and represented the SEC as an SEC autonomy representative during the NCAA Convention in January. She will also attend a portion of the SEC Spring Meetings in May, and potentially the SEC Athletics Directors meeting in March. In 2016, the SEC introduced new Student-Athlete Leadership Councils in the sports of football and men's and women's basketball in which, in addition to the conference's longstanding Student-Athlete Advisory Council (SAAC), provide student-athletes with additional opportunities to engage with campus leaders and conference office staff.

RICE ON LISA LESLIE AWARD WATCH LIST

The Naismith Memorial Basketball Hall of Fame and the Women's Basketball Coaches Association announced Alyssa Rice as one of 20 watch list candidates for the 2018 Lisa Leslie Award. Named after the three-time All-American and 1994 National Player of the Year, the annual award in its inaugural year recognizes the top centers in women's NCAA Division I college basketball.

NEWCOMERS TO ADD DEPTH IN 2017-18

Through its success in 2016-17 the Wildcats battled depth only regularly playing seven players. That appears to be fixed heading into 2017-18 as the Wildcats' roster is 13 deep and Coach Mitchell believes he will have all the depth he needs to be successful. Part of that fix is the emergence of five newcomers.

Kentucky's five newcomers are getting some quality time on the floor early this season. The five have combined to play 1,364 minutes so far this season with Harrison, McKinney and Wyatt all earning starts. All five newcomers played and scored in UK's season opener.

UK added junior college transfer Amanda Paschal, who won a national championship at Gulf Coast State College her freshman season before sitting out last year due to injury. Kentucky also adds four true freshmen who were stars in high school in Dorie Harrison (6-2, F/C, Nashville, Tenn.), KeKe McKinney (6-1, G/F, Knoxville, Tenn.), Kameron Roach (5-6, G, Hopkins, S.C.) and Tatyana Wyatt (6-3, F, Columbus, Ga.). Mitchell describes all five as extremely athletic with a strong work ethic and all four are expected to see minutes this season.

CATS HIT CENTURY MARK TWICE IN 2017-18

Kentucky's best offensive showings have come against Sacramento State and Evansville. The Wildcats scored a season-best 101 points against Sacramento State, including a then-program record 31 first-quarter points. That record was broken against Evansville as UK scored 35 first-guarter points. The 35 points vs. UE is the most points scored in a quarter for UK since going to the four-quarter format in 2015-16.

The Wildcats' scored 100 or more points in two of its first nine games, marking the first time UK has done that to start a season since 2013-14. This was only the second time under Matthew Mitchell that UK has scored 100+ twice in its first nine games. Kentucky has scored 100+ under Mitchell 18 times and sit 18-0 in those games.

MITCHELL MOVES INTO ELITE SEC COMPANY

Kentucky's dominating 89-57 victory over Ole Miss on Jan. 26, 2017 was an historic one for Kentucky head coach Matthew Mitchell. The win was his 97th all-time in SEC play as a head coach, which ranked him 10th all-time on the SEC's career wins

list. UK's win at Arkansas on Feb. 16 was Mitchell's 100th career SEC win.

Since arriving in Lexington in 2007, Mitchell has led Kentucky to unprecedented success. On top of leading UK to its first SEC Regular Season Championship in 30 years in 2012, Mitchell has four SEC Tournament title game appearances, nine top-four finishes in the league and has coached 18 all-conference performances, including four SEC Player of the Year honors.

Mitchell won his 250th game at Kentucky against Florida on Jan. 11, 2018. Including the storied history of the UK MBB program, he is the fifth Kentucky Basketball head coach to win 250 games with the Wildcats joining Adolph Rupp, Joe B Hall, Tubby Smith and John Calipari.

SHOOTING WORK CONTINUES TO PAY OFF

After the 2014-15 season, Coach Mitchell put a point of emphasis on Kentucky becoming a better shooting team, asking his Wildcats to increase their field goal percentage from that season - which was 38% - to 42-45%.

The 2015-16 team responded by putting in a ton of offseason work and working hard on their shooting during preseason practice. It worked as the Wildcats shot 45.5% from the field that season, which was the highest field-goal percentage for a UK team since 1989-90, while its 35.6% from 3 was the highest since 2002-03. Overall, UK ranked top-10 in single-season UK history in points, scoring margin and field goals made, while its 154 3-pointers made and 475 assists just missed the top 10 by two 3-pointers and five assists.

The Wildcats strong shooting continued last season as UK hit 42.7% from the field, which was the third highest field-goal percentage since 2005-06. UK hit 169 3s last year, which was the sixth most in a single season in program history.

AKHATOR, EPPS SELECTED IN WNBA DRAFT

Evelyn Akhator and Makayla Epps began their professional careers in the Women's National Basketball Association as both were selected in the 2017 WNBA Draft. Akhator was selected third overall by the Dallas Wings, becoming the highest draft pick in school history. Akhator is the third player in program history to be a first-round selection and the first since A'dia Mathies in 2013. Epps became the fifth Matthew Mitchell coached player to be selected, going 33rd overall to the Chicago Sky.

Akhator and Epps are the first Kentucky players selected in the WNBA Draft since DeNesha Stallworth was taken 25th overall in the 2014 draft. In his 10-year tenure with the Wildcats, Matthew Mitchell has had five players selected in the WNBA Draft. Victoria Dunlap was the second-ever UK player selected back in 2011, while Mathies was previously the highest pick in school history going 10th in 2013.

MITCHELL INKS 2 HIGH SCHOOL STARS TO NLIS

Matthew Mitchell continues to sign some of the best high school basketball players in the country to play at Kentucky as he inked high school stars Blair Green (Harlan, Ky.) and Rhyne Howard (Cleveland, Tenn.) to National Letters of Intent on Nov. 8.

Green is a four-start prospect by ESPN.com which ranks her as the ninth best wing in the 2018 class. Green had a great junior season for Harlan County High School averaging 23.1 points per game, 7.2 rebounds per game and hit 53.8% from the field, including 43.8% from 3.

All-Star Girl's Report ranks Howard as the eighth best player overall in the 2018 class while ESPN tabbed her the 10th best guard in the class. Howard averaged 19.6 points per game, 7.2 rebounds per game, 4.6 steals per game, 3.8 assists per game and 1.2 blocks per game as a junior at Bradley Central High School. She scored 647 points last year for the Bears, hitting 55 percent from the field, 40 percent from 3 and 74 percent from the free throw line.

HOWARD, GREEN ON NAISMITH HS WATCH LIST

Kentucky WBB signees Rhyne Howard (Cleveland, Tenn.) and Blair Green (Harlan, Ky.) have been named to the 2017 Naismith Girls' High School Watch List, which annually names the top player in high school basketball. Howard and Green are two of 50 players nationally to make the list. Howard was named to the mid-season top 25 in early January while both have been tabbed nominees for the 2018 McDonald's All-American Game.

THE MAGIC "80"

The Wildcats hold a remarkable 341-23 (.936) record since 1974 when scoring 80 points or more. The last loss came at South Carolin on Feb. 26, 2017 when the Cats fell 95-87 in the regular-season finale. UK is 95-5 (.950) under Mitchell when scoring 80 points or more, including a 3-0 mark this season.

UK IN OVERTIME

UK is 29-26 all-time in overtime games, including a 10-3 mark under Matthew Mitchell, who is 12-5 in his 11-year career as a head coach in extra minutes.

KENTUCKY ALL-TIME

Kentucky is 794-525 (.602) in its 43rd year of varsity women's basketball, including 252-110 (.696) in 11 seasons under Matthew Mitchell. Win No. 750 came against Auburn on Jan. 17, 2016 in Memorial.

MITCHELL TURNS PROGRAM AROUND

In 2009-10, Coach Mitchell implemented the "40 minutes of dread" style of play. Although UK doesn't play that style as much anymore, it started Kentucky on an impressive run of success.

- Recorded an impressive 219-79 overall record, including a 134-21 mark at home.
- Won 20-plus games every year, averaging 26.5 wins over the last seven years.
- Advanced to a school-record eight straight NCAA Tournaments, including three Elite Eight trips during that span with 15 NCAA Tournament wins.
- Nine top-four SEC finishes, including winning the SEC regular season title in 2012, its first in 30 years.
- Advanced to the SEC Tournament championship game four times
- Four SEC Player of the Year Award Winners
- Two SEC Freshman of the Year Winners

20+ WIN SEASONS UNDER MITCHELL

The Wildcats have won 20 or more games 18 times in 43 years of varsity basketball, including a school-record eight in a row. It's important to note that UK had just 10 20-win seasons in its first 33 years of varsity women's basketball, but has eight in 10 seasons of the Matthew Mitchell era.

THE KENTUCKY WBB COACHING STAFF HAS ...

Combined the Kentucky women's basketball coaching staff has compiled over 80 years of experience at the Division I level, including coaching or playing in a combined 38 NCAA Tournaments with eight Final Fours, four national championships and a WNBA Championship. Elzy and Butts are in their second stint in Lexington after serving on Mitchell's staffs before. Butts was an associate head coach on

CATS IN RECORD BOOK ...

Career 3PFG Made

- 1. Sara Potts, 271
- 2. Jennifer O'Neill, 197
- 3. A'dia Mathies, 177 4. Keyla Snowden, 176
- 5. Stacey Reed, 175
- 6. Jenny Pfeiffer, 162
- 7. MACI MORRIS, 146
- 8. Tiffany Wait, 115
- 9. Sam Mahoney, 113
- 10. Bria Goss, 112

Career Blocks

- 1. Sarah Elliott, 195
- 2. Victoria Dunlap, 178
- 3. Valerie Still, 156
- 4. Azia Bishop, 152
- 5. J. Humphrey, 107
- 6. Leslie Nichols, 102 7. Samarie Walker, 96
- 7. Sallialle Walker, 9
- 8. Laura Meadows, 95
 9. Rita Adams/Shantia Owen, 81
- --- ALYSSA RICE, 79

1,000 Point Club

- 1. Valerie Still, 2,763
- 2. A'dia Mathies, 2,014
- 3. Victoria Dunlap, 1,846
- 4. Leslie Nichols, 1,797
- 5. Makayla Epps, 1,790
- 6. Samantha Mahoney, 1,601
- 7. Pam Browning, 1,598
- 8. Sara Potts, 1,563
- 9. Sarah Elliott, 1,502
- 10. Elisabeth Lukschu, 1,488
- 11. Selia "SeSe" Helm, 1,487
- 12. Stacey Reed, 1,482
- 13. Jennifer O'Neill, 1,449
- 14. Tiffany Wait, 1,445 15. Jodie Whitaker, 1,433
- 16. Kristi Cushenberry, 1,358
- 17. Belitta Croley, 1,339
- 18. Bria Goss, 1,318
- 19. Stacy McIntyre, 1,215
- 20. Maria Donhoff, 1,187
- 21. LaTonya McDole, 1,180
- 22. Lea Wise, 1,179
- 23. Patty Jo Hedges, 1,176
- 24. Jocelyn Mills, 1,170
- 25. Karen Mosley, 1,135
- 26. Janet Timperman, 1,080
- 27. Tedra Eberhart, 1,071
- 28. Kim Denkins, 1,057
- 29. Debbie Miller, 1,031
- 30. Laura Meadows, 1,024 Janee Thompson, 1,024
- 32. Sandy Harding, 1,023
- --- MACI MORRIS, 996
- --- TAYLOR MURRAY, 846

Mitchell's first staff at Kentucky before Elzy joined the staff for four successful seasons. Dunn, who is a Women's Basketball Hall of Famer, has over 40 years of coaching experience, including three decades in the collegiate ranks.

RECAPPING THE 2016-17 SEASON

Kentucky is coming off a 22-11 record last season that saw the Wildcats make a school-record eighth straight appearance in the NCAA Tournament. The Wildcats also hosted the first and second rounds of the event for the fourth straight season. UK finished No. 18 in The Associated Press Top 25 and No. 25 in the USA Today/Coaches Top 25. It was the eighth straight season the Wildcats have finished inside the top 25 of both national listings. Mitchell's 2016-17 squad, which finished with the No. 14 overall RPI in the final NCAA RPI report, played the second-toughest schedule in the nation in 2016-17 with 25 of its 33 games being played against teams that finished in the top 100 of the NCAA RPI report. The Wildcats played 13 games against top-25 RPI teams with four wins, while it had six wins against RPI top 50 teams.

CATS TABBED TO WBCA ACADEMIC TOP 25

UK ended the 2016-17 season with a 3.492 team grade point average, which ranked 24th nationally in the Women's Basketball Coaches Association's Academic Top 25 Team Honor Roll. Kentucky is the only Southeastern Conference team to make the WBCA Academic Top 25 and one of only three teams to claim the honor while also sitting top 20 in the final Association Press Top 25.

Matthew Mitchell has put an emphasis on academics since arriving on campus as the Wildcats have had a 3.0 team GPA or better each of the last nine semesters. Last fall, the Wildcats posted a 3.517 team GPA, which was the highest GPA for a semester in the Mitchell era. UK followed that with a 3.464 team GPA in the spring with four players earning 4.0s. UK earned a 3.3 team GPA in the fall of 2017. Under Mitchell, 34 Wildcats have been tabbed to the SEC Academic Honor Roll and 100 percent of Mitchell's players have received their degrees.

SIX CATS PLAYING OVERSEAS

Kentucky women's basketball currently has six alumnae who signed professional contracts to play overseas for the 2017-18 season.

- Azia Bishop is playing for Feko Ilgaz in Turkey.
- Bria Goss is playing for Maccabi Raanana in Israel.
- DeNesha Stallworth and Jennifer O'Neill are playing Artego Bydg. in Poland.
- Janee Thompson is playing for Mark in Sweden.
- Evelyn Akhator is playing for Dynamo NR in Russia.
- Makayla Epps is playing for Hoops Club in Lebanon.

A WINNING INSTITUTION

Both the Kentucky men's and women's basketball team have been national contenders the past few years with great success on the court. UK has tallied a 575-131 combined record between its two programs since 2009-10. That record includes a 272-25 mark in Lexington. UK was one of three schools to have both men's and women's programs as a top four seed in the 2016 NCAA Tournament.

Both the UK men's and women's basketball teams have posted an eighth straight 20-win season in 2016-17. Kentucky is one of just three institutions 14 (Duke and BYU) in the NCAA that have seen both their men's and women's basketball programs tally 20 or more wins in the last eight straight seasons.

MATTHEW AND JENNA MITCHELL DONATE \$1 MILLION TO UK ATHLETICS

In June of 2014, Coach Matthew Mitchell and his wife, Jenna, pledged \$1 million over the next 10 years to the University of Kentucky Athletics Department. The donation will provide UK Athletics \$100,000 per year over the next 10 years to be used for a variety of capital projects, including updates and renovations for football. The donation is the largest ever given by a UK athletics employee to the athletics department.

Matthew and Jenna have been very active in the Lexington community since arriving in Lexington. In October 2016, Matthew and Jenna were presented the Community Service Award by the Urban League of Lexington.

RUPP ARENA CHOSEN FOR 3 STRAIGHT NCAA REGIONAL TOURNAMENTS

For the first time since the women's basketball Final Four in 1986, Rupp Arena and the University of Kentucky hosted the NCAA regional tournament in 2016 and 2017 and will again 2018 for women's basketball. In 2018, Lexington will again play host at Rupp Arena, joined by Albany, N.Y. (Times Union Center), Kansas City, Mo. (Sprint Center) and Spokane, Wash. (Spokane Veterans Memorial Arena), with regional play taking place March 23-26.

WHEN WAS THE LAST TIME ...

SCORING

A player scored 40+ points: 42, Makayla Epps vs. Miss. State, 1-12-15

A player scored 30+ points: 30, Makayla Epps vs. Belmont, 3-17-17

- A player scored 25+ points: 30, Makayla Epps vs. Belmont, 3-17-17 A player scored 20+ points: 20 by Taylor Murray vs. Alabama, 1-25-18
- Player came off the bench to score 20 or more points: 20, Tatyana
- Wyatt vs. Evansville, 12-5-17
- Two players score 20 or more points in a game: 20 by Maci Morris/ Tatyana Wyatt, vs. Evansville, 12-5-17
- Three players had 20 or more points in a game: vs. Morehead St.,
- 11-18-15 (28, Alexis Jennings; 22, Janee Thompson; 21 Makayla Epps) Two players score 30 points or more in a game: n/a
- A player record five or more consecutive 20-plus point games: 7 by Kim Denkins (27 vs. Indiana, 12-8-95; 22 vs. Florida, 12-16-95; 20 vs. Syracuse, 12-21-95; 24 vs. Miami (OH), 12-32-95; 21 vs. Duke, 12-29-95; 31 vs. N.C. State, 12-30-95; 20 vs. Ole Miss, 1-3-96)
- A player record four or more consecutive 20-plus point games: 4 by Makayla Epps (20 vs. Ole Miss, 1-26-17; 20 at Missouri, 1-30-17; 23 vs. South Carolina, 2-2-17; 23 vs. Vandy, 2-5-17)
- A player record three or more consecutive 20-plus point games: 3 by Makayla Epps (31 vs. South Carolina, 3/4/17; 30 vs. Belmont, 3-17-17; 21 vs. Ohio State, 3-19-17)
- A player record back-to-back 20-plus point games: 3 by Makayla Epps (31 vs. South Carolina, 3/4/17; 30 vs. Belmont, 3-17-17; 21 vs. Ohio State, 3-19-17)
- A player record back-to-back 30-plus point games: Makayla Epps 31 vs. S. Carolina, 3-4-17; 30 vs. Belmont, 3-17-17
- A player score 15 or more points in the 1st half: 18, Maci Morris vs. Evansville, 12-5-17
- A player score 15 or more points in the 2nd half and OT: 17, Maci Morris at Washington State, 11-19-17
- A player score 20+ points in the 1st half: 20, Taylor Murray vs. Sacramento State, 11-10-17
- A player score 20+ points in the 2nd half and OT: 22, Evelyn Akhator vs. Miss. State, 2-23-17
- A player hit a last-second shot to win the game: Makayla Epps vs. Mississippi State, 2-23-17 (hit the game-winning basket with 8.7 remaining in the contest to put Kentucky up 77-75 in OT)
- A freshman score 25 points or more: 27, Alexis Jennings vs. Tennessee State, 12-28-14
- All five starters in double figures: vs. Oklahoma, 3-21-16 No player scored in double figures: vs. LSU, 1-16-03

DOUBLE-DOUBLES

- A player record a double-double: Taylor Murray (20pts/10asts), vs. Alabama, 1-25-18
- **10-20 Game:** Evelyn Akhator (14pts/23rebs), vs. Ohio State, 3-19-17
- **20-20 Game:** Valerie Still (42 pts/20 rbs) vs. Charleston, 12-19-82
- **20-10 Game:** Taylor Murray (20pts/10asts), vs. Alabama, 1-25-18 **30-10 Game:** Victoria Dunlap (33 pts/18 rbs) vs. Butler, 11-15-09
- More than one player with a double-double in the same game:
- Evelyn Akhator (20 pts/11 rbs) and Taylor Murray (11 pts/13 rbs) at LSU, 1-19-17
- Three players with a double-double in the same game: Alexis Jennings (28pts/13rebs), Evelyn Akhator (12pts, 16rebs), Makayla Epps (21pts, 11rebs,12asts) vs. Morehead State, 11-18-15
- A player record back-to-back double-doubles: Makenzie Cann (2) (15pts/10rebs) at Wash. State, 11-19-17; (15pts/10rebs) vs. Morehaed State, 11-22-17
- More than one player record back-to-back double-doubles: Victoria Dunlap (11 pts/12 rbs) and Eleia Roddy (13 pts/10 rbs) vs. NCAT, 1-1-09; Victoria Dunlap (20 pts/15 rbs) and Eleia Roddy (11 pts/10 rbs) vs. Miami (Ohio), 1-3-09

15 Double-Double in Points and Rebs: Alyssa Rice (11pts/12rebs), at

Miami (Fla.), 12-10-17

- Double-Double in Points and Assists: Taylor Muray (20 pts/10 ast) vs. Alabama, 1-25-18
- Double-Double in Points and Blocks: n/a
- **Double-Double in Points and Steals:** Leslie Nichols (18 pts/11 steals) vs. Louisville, 2-14-86
- A player record four or more consecutive double-doubles: 5 by Evelyn Akhator (10pts/14rebs) vs. Washington, 3-25-16, (18pts/10rebs) vs. Miami, 11-11-16, (28pts/13rebs) vs. Albany, 11-12-16, (17pts/11rebs) vs. New Hampshire, 11-17-16, (12pts/14rebs) at Colorado, 11-19-16

A player record five or more consecutive double-doubles: 5 by Evelyn Akhator (10pts/14rebs) vs. Washington, 3-25-16, (18pts/10rebs) vs. Miami, 11-11-16, (28pts/13rebs) vs. Albany, 11-12-16, (17pts/11rebs) vs. New Hampshire, 11-17-16, (12pts/14rebs) at Colorado, 11-19-16

- A player record a triple-double in a game: (2nd in school history) Makayla Epps, vs. Morehead State, (21pts, 12ast, 11 rebs) 11-18-15
- A player record a perfect game (at least five FGs made): Makayla Epps vs. Middle Tennessee, 12-12-14 (6-of-6 FGs)
- 5 or more players score in double figures: 5 at Arkansas (1-29-18) -Harrison (16), Cann (12), Murray (12), Morris (11), Paschal (10)

6 or more players score in double figures: 6 vs. New Hampshire (11-17-16) - Makenzie Cann (20), Eveyln Akhator (17), Makayla Epps (14), Jessica Hardin (11), Alyssa Rice (10), Maci Morris (10)

7 or more players score in double figures: 8 vs. Lipscomb (11-21-13) - Stallworth (14), Walker (10), Thompson (16), Goss (18), Evans (12), O'Neill (11), Pinkett (15), Harper (12)

FIELD GOALS

Made 12 FG in a game: 12, Makayla Epps vs. S. Carolina, 3-4-17 Made 13 FG in a game: 13, Makayla Epps vs. Washington, 3-25-16 Made 14 FG in a game: 18, Makayla Epps vs. Mississippi State, 1-12-15 Made 15 FG in a game: 18, Makayla Epps vs. Mississippi State, 1-12-15 Made 16 FG in a game: 18, Makayla Epps vs. Mississippi State, 1-12-15 Made 17 FG in a game: 18, Makayla Epps vs. Mississippi State, 1-12-15 Made 17 FG in a game: 18, Makayla Epps vs. Mississippi State, 1-12-15 Made 18 FG in a game: 18, Makayla Epps vs. Mississippi State, 1-12-15

FIELD GOALS ATTEMPTED

Attempted 29 FG in a game: 30, Makayla Epps vs. Miss. State, 1-12-15 Attempted 28 FG in a game: 30, Makayla Epps vs. Miss. State, 1-12-15 Attempted 26 FG in a game: 26, Maci Morris vs. Cal, 12-21-17 Attempted 25 FG in a game: 26, Maci Morris vs. Cal, 12-21-17 Attempted 24 FG in a game: 26, Maci Morris vs. Cal, 12-21-17 Attempted 23 FG in a game: 26, Maci Morris vs. Cal, 12-21-17 Attempted 22 FG in a game: 26, Maci Morris vs. Cal, 12-21-17 Attempted 21 FG in a game: 26, Maci Morris vs. Cal, 12-21-17 Attempted 21 FG in a game: 26, Maci Morris vs. Cal, 12-21-17 Attempted 21 FG in a game: 26, Maci Morris vs. Cal, 12-21-17 Attempted 20 FG in a game: 26, Maci Morris vs. Cal, 12-21-17

THREE-POINTERS

A player with 5 in a game: 5, Maci Morris at Baylor, 11-30-17 A player with 6 in a game: 6, Makenzie Cann, vs. New Hamp., 11-17-16 A player with 7 in a game: *7, Sara Potts vs. Chattanooga, 3-20-05 (7-14) Attempted 10 or more in a game: 10, Jennifer O'Neill vs. Vandy, 3-5-15

FREE THROWS

Made 10 FT in a game: 10, Taylor Murray at Missouri, 1-30-16 Made 11 FT in a game: 12, Makayla Epps at Ole Miss, 01-21-16 Made 12 FT or more in a game: 12, Makayla Epps at Ole Miss, 01-21-16 Attempted 10 FT in a game: 10, Makayla Epps vs. Vandy, 2-5-17 Attempted 11 FT in a game: 12, Evelyn Akhator, vs. Wash. St., 12-21-16 Attempted 12 FT in a game: 12, Evelyn Akhator, vs. Wash. St., 12-21-16 Attempted 15 or more FTs in a game: 15, Makayla Epps vs. Miami,

11-11-16

WHEN WAS THE LAST TIME ...

Hit 100% (10 or more attempts): Taylor Murray, 01-30-17 (10-10)

REBOUNDS

- A player with 10+ rebounds: 12, KeKe McKinney at Arkansas, 1-29-18 A player with 11+ rebounds: 12, KeKe McKinney at Arkansas, 1-29-18 A player with 12+ rebounds: 12, KeKe McKinney at Arkansas, 1-29-18 A player with 13+ rebounds: 23, Evelyn Akhator vs. Ohio St., 3-19-17
- A player with 14+ rebounds: 23, Evelyn Akhator vs. Ohio St., 3-19-17
- A player with 15+ rebounds: 23, Evelyn Akhator vs. Ohio St., 3-19-17
- A player with 16+ rebounds: 23, Evelyn Akhator vs. Ohio St., 3-19-17
- A player with 17+ rebounds: 23, Evelyn Akhator vs. Ohio St., 3-19-17 A player with 18+ rebounds: 23, Evelyn Akhator vs. Ohio St., 3-19-17
- A player with 19+ rebounds: 23, Evelyn Akhator vs. Ohio St., 3-19-17 A player with 19+ rebounds: 23, Evelyn Akhator vs. Ohio St., 3-19-17
- A player with 20+ rebounds: 23, Evelyn Akhator vs. Ohio St., 3-19-17
- A player with 21+ rebounds: 23, Evelyn Akhator vs. Ohio St., 3-19-17
- A player with 25+ rebounds: *27, Valerie Still vs. National College, 2-9-82
- A player with back-to-back games with 15+ rebounds: Evelyn Akhator 15 rebs at Alabama (1-12-17); 16 rebs vs. Georgia (1-15-17)
- **10+ Rebs in three consecutive games:** 3, Evelyn Akhator (3-4-17 to 3-1917)
- 10+ Rebs in four consecutive games: 5, Evelyn Akhator (3-25-16 11-19-16)
- 10+ Rebs in five consecutive games: 5, Evelyn Akhator (3-25-16 11-19-16)
- 10+ Rebs in six consecutive games: 7, Eleia Roddy (2008)
- Two players grab 10+ rebounds in a game: 11, Akhator; 13, Murray at LSU, 1-19-17
- Three players grab 10+ rebounds in a game: 16, Akhator; 13, Jennings; 11, Epps vs. Morehead State, 11-18-15

ASSISTS

- A player with 8 or more assists in a game: 10, Taylor Murray vs. Alabama, 1-25-18
- A player with 9 or more assists in a game: 10, Taylor Murray vs. Alabama, 1-25-18
- A player with 10 or more assists in a game: 10, Taylor Murray vs. Alabama, 1-25-18
- A player with 11 or more assists in a game: 11, Taylor Murray vs. Florida, 2-19-17
- A player with 12 or more assists in a game: 12, Makayla Epps vs. Morehead State, 11-18-15

BLOCKS

- A player with 5 or more blocks in a game: 5, Dorie Harrison vs. Evansville, 12-5-17
- A player with 6 or more blocks in a game: 6, Alexis Jennings vs. Oklahoma, 3-21-16
- A player with 7 or more blocks in a game: *7, DeNesha Stallworth vs. Texas A&M, 2-18-13

STEALS

A player with 5 steals in a game: 7, Taylor Murray at Vandy, 1-15-18
A player with 6 steals in a game: 7, Taylor Murray at Vandy, 1-15-18
A player with 7 steals in a game: 7, Taylor Murray at Vandy, 1-15-18
A player with 8 steals in a game: 9, A'dia Mathies vs. Neb.-Omaha, 11-23-11
A player with 9 steals in a game: 9, A'dia Mathies vs. Neb.-Omaha, 11-23-11
A player with 10 steals in a game: 10, Erica Jackson vs. EKU, 2-16-99
A player with 11 or more steals in a game: *11, Leslie Nichols vs. Louisville, 2-14-86

MINUTES

Played every minute of a game: 40 Taylor Murray vs. South Carolina, 1-21-18

Played over 40 minutes: 44, Makayla Epps/Evelyn Akhator vs. Miss. State, 2-23-17 Played over 45 minutes: 45, Makayla Epps & Makenzie Cann at Louisville, 12-4-16

Played over 50 minutes: 51, Kastine Evans vs. Baylor - 4OT, 12-6-13

FOULS

```
Four or more UK players foul out in a game: Jennifer Humphrey,
Sarah Elliott, Chanté Bowman, Brittany Edelen vs. Louisville, 12-3-06
```

THE LAST TIME KENTUCKY...

Won a game by 20 or more pts: +25 (79-54) vs. Alabama, 1-25-18 Won an SEC game by 20 or more pts: +25 (79-54) vs. Alabama, 1-25-18 Won a game by 30 or more pts: +38 (100-62) vs. Evansville, 12-5-17 Won an SEC game by 30 or more pts: +32 (89-57) vs. Ole Miss, 1-26-17 Won a game by 40 or more pts: +49 (92-53) vs. UNH, 11-17-16 Won an SEC game by 40 or more points: +44 (97-53) vs. Auburn, 1-20-13 Won a game by 50 or more pts: +54 (85-31) vs. UNC Asheville, 3-19-16 Won an SEC game by 50 or more pts: *+53 (100-47) vs. Miss. State, 1-17-13

Won a game by 60 or more pts: +68 (92-24) vs. Jackson St., 11-29-15 Won a game by 70 or more pts: +75 (100-25) vs. Jacksonville St., 11-15-11

Scored 100 pts or more in a game: 100 vs. Evansville, 12-5-17 Scored 100 pts or more in an SEC game: 108 vs. Ole Miss, 2-13-14 Scored 90 points or more in a game: 100 vs. Evansville, 12-5-17 Scored 90 points or more in three straight games: 96 vs. Wagner, 11-10-13; 103 vs. Georgia Southern, 11-13-13; 96 vs. Central

Michigan, 11-17-13 Scored 90 points or more in four straight games: 4 - 96 vs. Wagner, 11-10-13; 103 vs. Georgia Southern, 11-13-13; 96 vs. Central

Michigan, 11-17-13, 116 vs. Lipscomb 11-12-13

- Scored 80 points or more in a game: 100 vs. Evansville, 12-5-17 Scored 50 points or more in the first half: 55 vs. Evansville, 12-5-17 Scored 50 points or more in the second half: 50 vs. Florida, 3-4-16 Scored 60 points or more in first half: 60 vs. Grambling, 12-29-13 Scored 60 points or more in second half: 60 vs. Ole Miss, 2-13-14 Lost a game by 20 or more points: -24 (87-63) vs. UofL, 12-17-17 Lost a game by 30 or more points: -30 (93-63) vs. South Carolina, 3-5-16 Lost a game by 40 or more points: -44 (39-83) vs. Tennessee, 1-27-2001 Lost an SEC game by 40 or more points: -72 (38-110) vs. Tennessee, 1-21-01 Lost a game by 60 or more points: -72 (38-110) vs. Tennessee, 1-21-01 Lost a game by 70 or more points: -72 (38-110) vs. Tennessee, 1-21-01 Allowed 100 points: 130 by Baylor, 12-6-13
- Allowed 90 or more points: 90 by Baylor, 11-30-17
- Scored fewer than 50 points: 42 vs. Georgia, 1-7-17
- Scored fewer than 40 points: 36 vs. LSU, 12-18-2005

Scored fewer than 25 points in a half: 20 (1st) vs. South Carolina, 1-21-18 Scored fewer than 20 points in a half: 20 (1st) vs. South Carolina, 1-21-18 Held opponent to 50 points or fewer: 34 vs. Gardner-Webb, 11-12-17 Held opponent to 40 points or fewer: 34 vs. Gardner-Webb, 11-12-17 Held opponent to 30 points or fewer: 24 by Jackson St., 11-29-15 Held opponent to 20 pts or fewer in the 1st half: 18 at Florida, 1-11-18 Held opponent to 20 pts or fewer in the 2nd half: 18 vs. Gardner-Webb, 11-12-17

Held SEC opp. to 20 pts or fewer in the 1st half: 18 at Florida, 1-11-18 Held an opponent to 10 points or fewer in the first half: *9 by Charleston Southern, 12-10-04

Held an opponent to 10 points or fewer in the second half: *7 by Jackson St., 11-29-15

Won a game after trailing at the half: at Wash. State, 11-19-17 (35-34) Won a game after trailing 10+ at the half: at Arizona St., 11-15-15 (29-17) Won an SEC game after trailing at the half: vs. Miss. ST., 2-23-17, (31-30) Won after trailing at the half at home: vs. Miss. State, 2-23-16 (31-30) Won a game after trailing at the half on the road: at Wash. State,

WHEN WAS THE LAST TIME ...

11-19-17 (35-34)

Scored 100 or more points and lost: n/a

- Scored 80 points or more and lost: at S. Carolina, 2-26-175 (95-87)
- Scored 50 points or fewer and won: 48 vs. Louisville, 12-2-12 Game decided by one point: vs. Tennessee, 1-25-16 (W, 64-63)
- Game decided by two points: vs. Mizzou, 1-5-17 (W, 64-62)
- Game decided by three points: vs. Horida, 1-11-18 (56-53)
- Shot 50 percent or better vs. non-conference opponent: 64.7% (33of-51) vs. Alabama, 1-25-18
- Shot 50% or better vs. SEC opponent: 64.7% (33-of-51) vs. Alabama, 1-25-18
- Shot 50 percent or better in consecutive games: two NKU (55.2%) 12-2-15; Louisville (51.8%) 12-10-15
- Shot 55 percent or better: 64.7 vs. Alabama, 1-25-18
- Shot 60 percent or better: 64.7 vs. Alabama, 1-25-18
- Shot 70 percent or higher in a half: 72.0 (2nd half) vs. Alabama, 1-25-18
- Shot 60 percent or higher from 3: 61.1 vs. Colorado, 11-22-15
- Shot 30 percent or lower: 25.6 vs. Cal, (18-of-68), 12-21-17
- Shot 20 percent or lower: 20.0 vs. Georgia, (12-of-60), 3-02-07
- Shot 15% or lower in a half: 13.6 (1st half) vs. USC (3-of-22), 3-2-08
- Held an opponent to lower than 30 percent: 27.8% (15-of-54) by Georgia, 1-7-18
- Held an opponent to lower than 20 percent: 15.6% (7-of-45) by Jackson State, 11-29-15
- Held an opponent to lower than 15 percent in a half: 4.2% (2nd half) vs. Jackson State, 11-29-15
- Opponent shot 50 percent or better: 60.4% by South Carolina (32-of-53), 1-21-18
- Opponent shot 60 percent or better: 60.4% by South Carolina (32-of-53), 1-21-18
- **Opponent shot 50 percent or better in consecutive games:** Two straight - Florida, 58.0% (29-of-50), 1-31-16; South Carolina, 52.0% (26-of-50), 2-4-16
- Did not hit a 3-pointer: vs. Middle Tenn., 12-9-16 (0-of-9)
- Held opponent without a 3-pointer: Texas A&M (0-3), 2-28-16
- Held consecutive opponents without a **3-pointer**: Delaware State, 11-10-12 (0-of-0) and Baylor, 11-13-12 (0-3)
- Opponent hit 10 or more 3-pointers: 10 by Florida, 1-11-18
- Hit 10 or more 3-pointers: 11 at Baylor, 11-30-17
- Hit 11 or more 3-pointers: 11 at Baylor, 11-30-17
- Hit 12 or more 3-pointers: 12 vs. New Hampshire, 11-17-16
- Hit 13 or more 3-pointers: *14 vs. Mississippi State, 1-8-12 (14-of-30)
- Pulled down 60 or more rebounds: *67 vs. Morehead State, 11-18-15
- Pulled down 65 or more rebounds: *67 vs. Morehead State, 11-18-15
- Had 20 or more Reb. than Opp: 25 vs. Marshall, 11-26-17 (47-22)
- Had 30 or more assists in a game: 32 vs. Morehead St., 11-18-15
- Had 20 or more assists in a game: 23 vs. Evansville, 12-5-17
- Had 20 or more assists in three straight games: 4 32 vs. Morhead St.,11-18-15; 24 vs. Colorado 11-22-15; 26 vs. Eastern Michigan 11-25-15; 22 vs. Jackson State 11-29-15
- Had 20 or more assists in four straight games: 32 vs. Morhead St., 11-18-15; 24 vs. Colorado 11-22-15; 26 vs. Eastern Michigan 11-25-15; 22 vs. Jackson State 11-29-15
- Had 20 or more assists in five straight games: 26 vs. Louisville (2/23/82); 25 vs. Alabama (2/26/82); 29 vs. LSU (2/27/82), 27 vs. Tennessee (2/28/82) and 24 vs. Illinois (3/14/82)

Had 19 or more blocks in a game: *19 vs. North Carolina A&T, 12-6-05 Had 10 or more blocks in a game: 10 vs. Evansvillee, 12-5-17 Opponent had 10 or more blocks in a game: 10 vs. Ohio State, 3-19-17 Had 10 or more steals in a game: 12 at Arkansas, 1-29-18 Had 20 or more steals in a game: 24 vs. Georgia Southern, 11-13-13 Had 25 or more steals in a game: *28 vs. West Virginia, 12-12-93 Opponent had 10 or more steals in a game: 10 by Alabama, 1-12-17 Forced 30 or more turnovers in a game: 37 vs. Jackson State, 11-29-15 Forced 30 or more turnovers in an SEC game: 31 vs. Tennessee, 3-3-13 Forced 40 or more turnovers in a game: *49 vs. ARK-Pine Bluff, 12-11-11 Committed 30 or more turnovers in a game: 30 at Florida, 1-31-16 Committed 30 or more turnovers and won: 34 vs. Green Bay, 3-19-12 Committed five turnovers or fewer: 5 vs. New Hampshire, 11-17-16 Committed 10 turnovers or fewer in a non-con game: 6 vs. Evansville,

- 12-5-17 Committed 10 turnovers or fewer in an SEC game: 9 at TAMU, 1-8-18
- **Opponent committed fewer than 10 turnovers:** 6 by Ohio St., 3-19-17 **Attempted 40 FT:** 42 vs. Tennessee St., 3-20-15
- Attempted fewer than five FT: 4 vs. South Carolina, 1-13-11
- Made 30 FT: 31 vs. Tennessee St., 3-20-15
- Made 40 FT: 49* vs. Baylor, 12-6-13
- Hit 100 percent from the free-throw line (min. 10 made): *12-of-12 vs. Missouri, 1-13-13

Won an overtime game: vs. Miss. State, 2-23-17, (78-75) (H) 1OT Lost an overtime game: vs. Arizona State, 12-11-16 (73-71) (A) 1OT Played a double-overtime game: vs. Miss. State, 2-12-15 (92-90) (H) Played a triple-overtime game: vs. Baylor, 12-6-13 (133-130) (N) 4OT Played a quadruple-overtime game: vs. Baylor, 12-6-13 (133-130) (N) 4OT Started three freshmen in a game: (Evans, Conwright, Drake) vs. UTC, 12-11-10

- Started four freshmen in a game: (Mendeng, Helm, Hawthorne, Stoglin) vs. Tennessee, 1-27-2001
- Defeated a Top-5 opponent: 2-23-17 #22/rv UK 78 #3/2 vs. Miss. State 75 (OT) (H)
- Defeated a Top-10 opponent: 2-23-17 #22/rv UK 78 #3/2 vs. Miss. State 75 (OT) (H)
- Defeated a Top-25 opponent: 2-23-17 #22/rv UK 78 #3/2 vs. Miss. State 75 (OT) (H)

Defeated a Top-25 non-conference opponent at home: 12-1-16 - #17 UK 82 - #12 Oklahoma 68 (H)

Defeated a Top-25 non-conference opponent on the road: 11-15-15 -#17/18 UK 68 - #15/15 Arizona State 64 (A)

- Defeated a Top-25 opponent at a neutral site: 3-4-16 #13/13 UK 92 -#25/24 Florida 69 (N) - SEC Tournament Quarterfinals
- Defeated a Top-10 SEC opponent at home: 2-23-17 #22/rv UK 78 #3/2 vs. Miss. State 75 (OT) (H)
- Defeated a Top-25 SEC opponent at home: 2-23-17 #22/rv UK 78 #3/2 vs. Miss. State 75 (OT) (H)
- Defeated a Top-25 opponent on the road: 2-18-16 #16/16 UK 83 #14/14 Mississippi State 60 (A)
- Defeated a Top-25 SEC opponent on the road: 2-18-16 #16/16 UK 83 - #14/14 Mississippi State 60 (A)
- Defeated a Top-10 opponent on the road: 12-7-14 UK 77 #7/7 Louisville 68 (A)
- Defeated a Top-10 SEC opponent on the road: 2-16-14 UK 75 #8/8 Tennessee 71 (A)
- Was defeated by an unranked opp. (while ranked) at home: vs. Texas A&M (77-68), 1-8-17 (#24/rv)
- Was defeated by an unranked opp. (while ranked) on the road: at Miami (Fla.) (54-65), 12-10-17 (#20/23)

Was defeated by an unranked opp. (while ranked) at a neutral site: vs. Illinois (77-71), 11-27-14 (#9/10)

* Denotes a school record

Head Coach Matthew Mitchell

UK's All-Time Winningest Coach



11th Season at Kentuckv

- Became UK's all-time winningest coach on March 3, 2013 with 139 wins in just six seasons.
- Including the storied history of the UK MBB program, he is the fifth Kentucky Basketball head coach to win 250 games with the Wildcats joining Adolph Rupp, Joe B Hall, Tubby Smith and John Calipari. Has 104 career SEC wins, which ranks 10th most in league history
- Two-time AP SEC Coach of the Year (2010 & 2012).
- Led UK to postseason event every season. (2 WNIT, 8 NCAA)
- School-record eight consecutive NCAA Tournament appearances.
- Three NCAA Elite Eight finishes. (2010, 2012 and 2013)
- Five Sweet 16 appearances. (2010, 2012, 2013, 2014, 2016)

Led UK to its first SEC Regular Season Championship in 30 years during the 2011-12 season.

- Nine top-four finishes in the SEC in his 10 seasons.
- Four SEC Tournament title game appearances in the last six years. (2010, 2011, 2013, 2014)

 132 consecutive appearances in the AP Top 25 poll from 2009-10 to 2016-17 (eighth longest streak in poll history.)

- School-record eight straight 20-win seasons.
- Compiled an impressive 153-34 (.818) mark at home (includes Rupp Arena), including a 133-21 (.863) over the last nine seasons.
- Led UK to a school-record 30 wins in 2012-13
- Led UK to a school-record 13 SEC wins in 2011-12 and 2012-13.
- Sixteen NCAA Tournament wins.
- Forty-seven wins over ranked opponents, including 16 over top 10.
- Eight top-20 recruiting classes, including the nation's fifth-ranked class in 2009-10 and 2012-13 and 18th-ranked class in 2017-18. • Has coached 18 All-Conference Performers, including two who

were named SEC Player of the Year in Victoria Dunlap (twice) and A'dia Mathies (twice), two who were SEC Freshman of the Year win-

ners in A'dia Mathies and Bria Goss, and two SEC (Co) 6th Women of the Year winners in Keyla Snowden and Jennifer O'Neill (2014 and 2015).

A UK player won the AP SEC Player of the Year 4 straight years, the 1st SEC school to accomplish that feat. Under his leadership, 34 different players have been named to the SEC Academic Honor Roll, seven have been All-SEC Freshmen honorees, three were named All-Americans, including just the second State Farm/WBCA All-American in school history in Victoria Dunlap and one player (Chelsea Chowning) was

named an Academic All-American, the first in school history.
Five WNBA draft picks, including three in the first round - Dunlap was UK's first WNBA first round draft pick when she was chosen as the 11th overall pick in the 2011 WNBA Draft and A'dia Mathies was selected 10th overall by the Los Angeles Sparks in the 2013 draft. Last year, Evelyn Akhator became UK's highest ever pick when she went third overall to the Dallas Wings before Makayla Epps went 33rd overall to Chicago. DID YOU KNOW?

Coach Mitchell and his three brothers (David, Mark, Stephen) are all Eagle Scouts.

Named an honorary Rotarian in the Lexington chapter in 2011.

Has three daughters, Lacy Lea Arant, Saylor Rose and Presley Blue ... Lacy is a 2012 graduate of Mississippi State ... Daughter, Saylor Rose, is named after former Wildcat, Victoria Essence Rose Dunlap.

Became a grandfather in October 2017 as Lacy and her husband Stephen had their first son. Used to be the lead singer of a band called "Coach Mitchell and the B Team" and is now the lead singer

of "Matthew Mitchell and the Go Big Blue Band" which played prior to the football team's season opener at The New CWS.

Gave \$100,000 of his new seven-year contract (May, 2012) back to the University of Kentucky for academic purposes

In 2014, pledged \$1 million over the next 10 years to UK Athletics through the Mitchell Family Foundation.

In 2016, Matthew and Jenna were presented the Community Service Award by the Urban League of Lexington.

Year	School	Pos.	Record	SEC	Postseason
17-18	Kentucky	Head Coach	11-11	3-5	n/a
16-17	Kentucky	Head Coach	22-11	11-5	NCAA Second Round/SEC Semifinals
15-16	Kentucky	Head Coach	25-8	10-6	NCAA Sweet 16/SEC Semifinals
14-15	Kentucky	Head Coach	24-10	10-6	NCAA Second Round/SEC Semifinals
13-14	Kentucky	Head Coach	26-9	10-6	NCAA Sweet 16/SEC Tournament Finals
12-13	Kentucky	Head Coach	30-6	13-3	NCAA Elite Eight/SEC Tournament Finals
11-12	Kentucky	Head Coach	28-7	13-3	NCAA Elite Eight/SEC Regular Season Champions
10-11	Kentucky	Head Coach	25-9	11-5	NCAA Second Round/SEC Tournament Finals
09-10	Kentucky	Head Coach	28-8	11-5	NCAA Elite Eight/SEC Tournament Finals
08-09	Kentucky	Head Coach	16-16	5-9	WNIT Second Round
07-08	Kentucky	Head Coach	17-16	8-6	WNIT Quarterfinals/SEC Tournament Semifinals
06-07	Morehead St.	Head Coach	14-16		Third-place OVC finish
05-06	Morehead St.	Head Coach	16-13		OVC Tournament Semifinals
04-05	Kentucky	Asst. Coach	18-16		WNIT final four
03-04	Kentucky	Asst. Coach	11-17		-
02-03	Florida	Asst. Coach	9-19		-
01-02	Florida	Asst. Coach	18-11		NCAA Tournament
2000-01	Florida	Asst. Coach	24-6		NCAA Tournament
1999-00	Tennessee	Grad. Asst.	33-4		NCAA Runner-up

MITCHELL VS. OPPONENTS

	UK	Overall
Alabama	2-0	12-2 2-0
Albany. Alcorn State Appalachian State	1-0	1-0 1-0
Appalachian State	1-0	1-0
Arizona State	1-1	1-1
Arkansas . Arkansas Pine-Bluff	2-0	12-1 2-0
Auburn	11-3	11-3 4-1
Baylor	2-3	2-3
Belmont Binghamton Bradley	2-0	2-0
Bradlev	- 1-0	1-0 1-0
Boston	1-0	1-0
Cal	0-1	1-0 0-1
Centenary		1-0 2-0
Chattanooga	1-0	1-0
Cincinnati	2-0	2-0 1-0
Colorado	1-1	1-1
Jutler Lal. Centenary. Central Michigan Thattanooga Jolege of Charleston Colorado Connecticut Dayton Delaware Delaware Delaware State Delaware Delaware Delaware Delaware Delaware Delaware Delaware Delaware Delaware State	0-2	0-2 1-1
Delaware	1-0	1-0
Delaware State	1-0	1-0 2-0
Duke	2-4	2-4
ast Tennessee State	1-1	1-1 3-1
astern Kentucky		3-1
DePaul. Duke East Tennessee State. Eastern Klinois Eastern Kentucky. Eastern Michigan Vansville. GCU.	1-0 1-0	1-1 1-1
GCU	0-1	0-1
lorida Atlantic	1_0	12-5 1-0
Jorida A&M. Jurman Gardner-Webb.	1-0	1-0
-urman	1-0 1-0	1-0 1-0
Georgia	9-8	9-8
aaroner-webb Georgia Seorgia Southern Seorge Washington Sonzaga Srambling State Green Bay.	1-0 1-1	1-0 1-1
Gonzaga	1-0	1-0
arampiing State	1-0 1-0	2-0 1-0
		1-0
llinois	1-0 0-1	1-0 0-1
ligh Point. Illinois UPUI. ackson State acksonville State.	1-0	1-1
ackson state	1-0 1-0	1-0 4-1
ames Madison	1-0	1-0 1-0
iberty	- 1-0	1-0
.ipscomb	2-0	2-0 1-0
acksonville State ames Madison (entucky Christian. 	8-8	8-8
ouisville	0-3	6-5 2-0
Marchall	1_0	1-2
Varquette McNeese State. Viami (Fla.) Viami Ohio.	0-1 2-0	0-1 2-0
Viami (Fla.)	1-1	1-1
Vilami Ohio	4-0 0-2	4-0 0-2
Vichigan Vichigan State Viddle Tennessee	1-0	1-0
Viiddle Tennessee	6-3 0-1	6-3 0-1
Vinnesota Vississippi State Vississippi Valley State	12-1	12-2 2-0
Vissosi Visey Sate Vontana Vorehead State. Vurray State Vary Vebraska.	5-1	5-1
Montana	1-0	1-0 8-0
Murray State	1-0	2-3
Navy	1-0 1-0	1-0 1-0
NEDIdSKd Uffidfid	1-0	1-0
New Hampshire	1-0	1-0 1-0
Vorthern Kentucky North Carolina North Carolina A&T	2-0	2-0
North Carolina	0-1 1-0	0-1 1-0
Notre Dame	1-1	1-1
Oklahoma	3-1	0-1 3-1
Dle Miss	8-3 0-1	8-3 0-1
Pepperdine	1-0	1-0
Pikeville College	-	1-0 1-0
Rice	1-0	1-0
Sacramento State	1-0 2-0	1-0 3-3
Sacramento State Samford Sam Houston State	1-0	1-0
South Alabama	1-0 10-14	1-0 10-14
South Carolina-Upstate	2-0	2-0
outh Florida outheast Missouri outhern Miss		1-0 1-3
Southern Miss	2-0	2-0
Syracuse	5-14	1-0 5-14
Fennessee-Chattanooga	2-0	2-0 5-2
Fennessee-Martin	3-0	3-0
Tennessee Tech	2-0	3-4 0-1
Fexas	4-4	4-4
JC Santa Barbara	3-0	3-0 1-0
JNC Asheville. /anderbilt. /irginia Tech.	12-5	12-5
/irginia Tech	- 1-0	0-1 1-0
Nashington	0-1	0-1
Washington State Western Kentucky	2-0 0-2	2-0 0-3
Western Kentucky Nilliam & Mary Nisconsin	1-0	1-0
Nisconsin	0-1 1-0	0-1 1-0
Nofford	1-0	1-0
Kavier		0-3 1-0
- + - I	353 111	202 440

MISCELLANEOUS STATS

LEADING SCORER	
Taylor Murray	6
Maci Morris Alyssa Rice	12 2
Tatyana Wyatt	1
Makenzie Cann	1
Dorie Harrison	1
LEADING REBOUNDER	
Makenzie Cann	4
Dorie Harrison Maci Morris	2
Taylor Murray	3
Alyssa Rice	7
Tatyana Wyatt	2
Jaida Roper	1
KeKe McKinney	4
LEADER IN ASSISTS	
Makenzie Cann	4
Dorie Harrison	2
Maci Morris	5
Taylor Murray	15
Kameron Roach	1
Jaida Roper	6
CHARGES DRAWN	
Kentucky	32
Alyssa Rice	15
Tatyana Wyatt	2
Jaida Roper	5
Jessica Hardin	1 1
LaShae Halsel Amanda Paschal	1 2
Taylor Murray	1
Maci Morris	4
Keke McKinney	1
Opponents	6
	00050
10-SEC. BACKCOURT VIOLATION F Kentucky	1
Opponent	0
- F F	
5-SEC. OUT-OF-BOUNDS CALLS FO	
Kentucky	1
Opponent	1
SHOT CLOCK VIOLATIONS FO	
Kentucky	6
Opponent	10
20-POINT SCORING GAMES	
Maci Morris	5 3
Taylor Murray Tatyana Wyatt	3 1
	1
30-POINT SCORING GAMES	
TBD	
DOUBLE-FIGURE SCORING G	
Makenzie Cann Taylor Murray	8 12
Maci Morris	12
Tatyana Wyatt	6
Dorie Harrison	4
Alyssa Rice	7
Jaida Roper	6
Amanda Paschal	3
KeKe McKinney	2
DOUBLE-FIGURE REBOUND O	SAMES
Makenzie Cann	3
Maci Morris	1
Taylor Murray	1
Alyssa Rice	3
Tatvana Wvatt	1

Tatyana Wyatt

KeKe McKinney

1

1

MIJCELI	
20-PLUS REBOUNDING GAMES	s
TBD	
SEASON DOUBLE-DOUBLES	
Makenzie Cann	2
Maci Morris	1
Taylor Murray	2
Alyssa Rice	2 1
Tatyana Wyatt	T
TECHNICAL FOULS	
Kentucky	2
Matthew Mitchell	1
Jaida Roper	1
Opponent	2
-	
UK'S FIRST SUBSTITUTION	
Jaida Roper	14
Amanda Paschal	4
Dorie Harrison	4
Tatyana Wyatt	4
Keke McKinney	4
FIRST TO SCORE Makenzie Cann	
Dorie Harrison	3 2
Taylor Murray	4
Alyssa Rice	5
Maci Morris	5
Tatyana Wyatt	2
KeKe McKinney	1
JUMP BALLS CONTROLLED	
Kentucky	10
Opponent	13
RUNS OF 10 OR BETTER	1.0
Kentucky	13
Opponent	10
LARGEST HALFTIME LEAD	
vs. Evansville	32
	02
LARGEST HALFTIME LEAD (SEC	2)
at Arkansas	17
LARGEST HALFTIME DEFICIT	
vs. Louisville	22
LARGEST HALFTIME DEFICIT (S vs. Tennessee	16
vs. rennessee	10
LARGEST UK LEAD	
vs. Gardner-Webb	38
vs. Morehead State	38
LARGEST UK WIN	
vs. Gardner-Webb	38
vs. Evansville	38
LARGEST UK WIN (SEC)	
vs. Alabama	25
LARGEST UK DEFICIT at Baylor	33
at Baylor	55
LARGEST UK DEFICIT (SEC)	
vs. Tennessee	23
LARGEST UK LOSS	
at Baylor	27
LARGEST UK LOSS (SEC)	
vs. South Carolina	17
MOST CONSECUTIVE POINTS vs. Marshall	20
v.s. iviai si all	20

Opponent			a 1		
Opponent	PP	POT	2nd	FB	BP
vs. Sacramento State	48/40	18/9	17/7	0/0	36/11
vs. Gardner-Webb	42/8	17/6	15/2	8/0	28/0
at Montana	26/20	18/10	9/12	6/0	14/22
at Washington State	26/36	17/10	17/13	14/4	12/25
vs. Morehead State	28/28	20/10	11/16	2/0	33/13
vs. Marshall	32/18	17/2	18/2	0/0	14/7
at Baylor	12/46	17/22	12/11	0/4	19/31
vs. Tennessee Tech	36/24	19/10	21/5	2/4	36/10
vs. Evansville	60/24	31/2	22/3	8/2	46/12
at FGCU	40/28	18/18	16/5	8/7	15/22
at Miami	22/38	10/12	10/9	2/14	10/9
vs. Louisville	26/36	5/22	8/20	2/8	16/16
vs. Cal	16/20	13/17	19/8	0/8	20/1
at MTSU	20/18	14/20	2/10	6/2	18/10
vs. Tennessee	24/30	8/12	6/13	0/4	18/4
at Texas A&M	26/18	8/11	11/9	2/0	13/16
vs. Georgia	12/22	12/17	7/12	0/4	18/14
at Florida	22/18	11/17	13/9	6/2	23/4
at Vanderbilt	26/30	15/17	15/9	8/2	19/26
vs. South Carolina	28/42	23/15	17/7	8/8	13/34
vs. Alabama	36/20	28/10	6/6	0/0	19/14
at Arkansas	36/20	25/17	9/9	8/2	31/10
Total	644/588	364/286	371/197	88/75	471/311
TOTAL		14-18		.778	
TOTAL		14 10			
NOST CONSECUTIVE I t Arkansas MOST CONSECUTIVE (t Vanderbilt	OPP. POIN	EC) LAR 12 at F TS LAR	lorida	HALF DEF	7
1OST CONSECUTIVE t Arkansas 1OST CONSECUTIVE	OPP. POIN	EC) LAP 12 at F 15 VS. EC) LAP	⁻ lorida R GEST 1ST H/ Alabama	HALF DEF	7 T IN SEC WIN 6
NOST CONSECUTIVE t Arkansas NOST CONSECUTIVE t Vanderbilt NOST CONSECUTIVE C	OPP. POIN	EC) LAF IZ at F ITS LAF VS. EC) LAF IS at F	⁻ lorida RGEST 1ST H/ Alabama RGEST 2ND H	HALF DEFICI ALF DEFICI ALF DEFICI NING STI	7 T IN SEC WIN 6 IT IN SEC WIN 7
NOST CONSECUTIVE t Arkansas NOST CONSECUTIVE t Vanderbilt NOST CONSECUTIVE C t Vanderbilt ARGEST LEAD IN 1ST	OPP. POIN	EC) LAF 12 at F 15 LAF 15 LAF 15 at F 15 at F 132 LOI	Elorida RGEST 1ST HA Alabama RGEST 2ND H Florida NGEST WIN	HALF DEFICI ALF DEFICI ALF DEFICI NING STI	T IN SEC WIN 6 IT IN SEC WIN 7 REAK 6
AOST CONSECUTIVE of t Arkansas AOST CONSECUTIVE of t Vanderbilt AOST CONSECUTIVE Of t Vanderbilt ARGEST LEAD IN 1ST s. Evansville ARGEST DEFICIT IN 1 s. Louisville	OPP. POIN	EC) LAF 12 at F 15 VS. EC) LAF 15 at F 15 at F 10 132 LOI 132 LOI 122 Jan	RGEST 1ST H/ Alabama RGEST 2ND H Florida NGEST WIN W 10-Nov. 26 NGEST SEC 25-29	HALF DEFICI ALF DEFICI NING STI 5 WINNING	7 T IN SEC WIN 6 IT IN SEC WIN 7 REAK 6 S STREAK 2
AND T CONSECUTIVE I t Arkansas AND T CONSECUTIVE I t Vanderbilt AND T CONSECUTIVE I t Vanderbilt ARGEST LEAD IN 1ST S. Evansville ARGEST DEFICIT IN 1 S. Louisville ARGEST LEAD IN 2NE	OPP. POIN	EC) LAF 12 at F 15 VS. EC) LAF 15 at F 15 at F 10 12 Nov 12 Jan 10	RGEST 1ST H/ Alabama RGEST 2ND H Florida NGEST WIN V. 10-Nov. 20 NGEST SEC . 25-29 NGEST LOSI	HALF DEFICI ALF DEFICI NING STI 5 WINNING	7 T IN SEC WIN 6 IT IN SEC WIN 7 REAK 6 S STREAK 2 AK
AND THE TRANSPORT TO THE TAKE TO THE TRANSPORT TO THE TO THE TAKE TO THE TAKE TAKE TAKE TAKE TAKE TAKE TAKE TAK	OPP. POIN PPP. PTS (S HALF ST HALF D HALF	EC) LAF 12 at F 15 LAF 15 VS. EC) LAF 15 at F 15 LOI 12 LOI 12 Jan 10 10 10 10 10 10 10 10 10 10	RGEST 1ST H/ Alabama RGEST 2ND H Florida NGEST WIN W 10-Nov. 26 NGEST SEC 25-29	HALF DEFICI ALF DEFICI NING STI 5 WINNING	7 T IN SEC WIN 6 IT IN SEC WIN 7 REAK 6 S STREAK 2
AND T CONSECUTIVE I t Arkansas AND T CONSECUTIVE I t Vanderbilt AND T CONSECUTIVE I t Vanderbilt ARGEST LEAD IN 1ST S. Evansville ARGEST DEFICIT IN 1 S. Louisville ARGEST LEAD IN 2NE	OPP. POIN OPP. PTS (S HALF ST HALF O HALF	EC) LAF 12 at F TS LAF 15 LAF 15 at F 15 LOI 132 Nov 100 132 LOI 132 LOI 133 LOI 133 LOI 133 LOI 133 LOI 133 LOI	RGEST 1ST H/ Alabama RGEST 2ND H Florida NGEST WIN V. 10-Nov. 26 NGEST SEC . 25-29 NGEST LOSI C. 8-Jan. 7.	HALF DEFICI ALF DEFICI NING STI WINNING NG STRE	7 T IN SEC WIN 6 IT IN SEC WIN 7 REAK 6 S STREAK 2 AK 8
AOST CONSECUTIVE t Arkansas AOST CONSECUTIVE of t Vanderbilt AOST CONSECUTIVE of t Vanderbilt ARGEST LEAD IN 1ST s. Evansville ARGEST DEFICIT IN 1 s. Louisville ARGEST LEAD IN 2NIC s. Gardner-Webb s. Morehead State	OPP. POIN OPP. PTS (S HALF ST HALF	EC) LAF 12 at F TS LAF 15 LAF 15 at F 15 LOI 132 Nov 100 132 LOI 132 LOI 133 LOI 133 LOI 133 LOI 133 LOI 133 LOI	RGEST 1ST H/ Alabama RGEST 2ND H Florida NGEST WIN V. 10-Nov. 20 NGEST SEC . 25-29 NGEST LOSI C. 8-Jan. 7. RGEST MEN	HALF DEFICI ALF DEFICI NING STI WINNING NG STRE	7 T IN SEC WIN 6 IT IN SEC WIN 7 REAK 6 S STREAK 2 AK 8 OL. CROWD
AOST CONSECUTIVE I t Arkansas AOST CONSECUTIVE I t Vanderbilt AOST CONSECUTIVE I t Vanderbilt ARGEST LEAD IN 1ST s. Evansville ARGEST LEAD IN 2NI s. Gardner-Webb s. Morehead State s. Evansville	OPP. POIN OPP. PTS (S HALF ST HALF	EC) LAF 12 at F 15 VS. EC) LAF 15 LAF 15 LOI 132 LOI 133 LOI 138 LOI 138 LOI 138 LAF VS. 133 LAF	RGEST 1ST H/ Alabama RGEST 2ND H Clorida NGEST WIN V. 10-Nov. 26 NGEST SEC 25-29 NGEST LOSI C. 8-Jan. 7. RGEST MEM Louisville RGEST HON	HALF DEFICI ALF DEFICI NING STI WINNING NG STRE IORIAL CO	7 T IN SEC WIN 6 IT IN SEC WIN 7 REAK 6 S STREAK 2 AK 8 OL. CROWD 5,871 D
AOST CONSECUTIVE I t Arkansas AOST CONSECUTIVE (t Vanderbilt AOST CONSECUTIVE (t Vanderbilt ARGEST LEAD IN 1ST s. Evansville ARGEST DEFICIT IN 1 s. Louisville ARGEST LEAD IN 2NE s. Gardner-Webb s. Morehead State s. Evansville ARGEST DEFICIT IN 2 t Baylor	OPP. POIN OPP. PTS (S HALF ST HALF O HALF	EC) LAF 12 at F 15 VS. EC) LAF 15 LAF 15 LOI 132 LOI 133 LOI 138 LOI 138 LOI 138 LAF VS. 133 LAF	RGEST 1ST H/ Alabama RGEST 2ND H Clorida NGEST WIN V. 10-Nov. 26 NGEST SEC . 25-29 NGEST LOSI C. 8-Jan. 7. RGEST MEN Louisville	HALF DEFICI ALF DEFICI NING STI WINNING NG STRE IORIAL CO	7 T IN SEC WIN 6 IT IN SEC WIN 7 REAK 6 S STREAK 2 AK 8 OL. CROWD 5,871 D
AOST CONSECUTIVE I t Arkansas AOST CONSECUTIVE (t Vanderbilt ARGEST LEAD IN 1ST s. Evansville ARGEST DEFICIT IN 1 s. Louisville ARGEST LEAD IN 2NI s. Gardner-Webb s. Morehead State s. Evansville ARGEST DEFICIT IN 2	OPP. POIN OPP. PTS (S HALF ST HALF O HALF ND HALF	EC)LAF12at F15LAF15LAF15LAF15LAF15LAF32LOI32Jan38LAF38LAF38LAF33LAFvs.	RGEST 1ST H/ Alabama RGEST 2ND H Clorida NGEST WIN V. 10-Nov. 26 NGEST SEC 25-29 NGEST LOSI C. 8-Jan. 7. RGEST MEM Louisville RGEST HON	HALF DEFICI ALF DEFICI ALF DEFICI NING STI WINNING MG STRE IORIAL C IORIAL C IE CROW	7 T IN SEC WII 6 IT IN SEC WIN 7 REAK 6 S STREAK 2 AK 8 OL. CROWD 5,871 D D 1a) 8,921

LARGEST 1ST HALF DEFICIT IN WIN at Washington State

11

TBD

LARGEST NEUTRAL CROWD

SPECIALTY STATS PP - Points in the paint; POT - Points off turnovers; 2nd - Second-chance points;

KENTUCKY/OPPONENT

FB - Fast break points; BP - Bench points

LASHAE HALSEL • 6-0 • FORWARD • JUNIOR

BOWLING GREEN, KY. (WARREN CENTRAL HS)

2017-18 (Junior)

- Has six points this season, and is 3-of-3 from the floor.
- Scored her first career points against Morehead State on Nov. 22, scoring two points with one rebound and one assist in three minutes of action.
- Recorded her first career assist vs. Gardner-Webb on Nov. 12.
- Saw three minutes of action in the season opener vs. Sacramento State, grabbing one • defensive board.
- Physical post/wing that has worked hard to improve her game since walking on to the program in the fall of 2016.
- Saw action in seven games last season, recording four rebounds and one block in 12 minutes.

2017-18 Season Highs

POINTS:	2, 3x, last vs. Tennessee Tech, 12/03/17
FGM:	1, 3x, last vs. Tennessee Tech, 12/03/17
FGA:	1, 3x, last vs. Tennessee Tech, 12/03/17
FTM:	-
FTA:	-
3FGM:	-
3FGA:	-
O-REBOUNDS:	-
D-REBOUNDS:	1, 3x, last vs. Evansville, 12/05/17
TOTAL REBOUN	DS: 1, 3x, last vs. Evansville, 12/05/17
Assists:	1, twice, last vs. Morehead State, 11/22/17
BLOCKS:	-
STEALS:	-
MINUTES:	3. 4x. last vs. Tennessee Tech. 12/03/17

Career Highs

POINTS:	2, 3x, last vs. Tennessee Tech, 12/03/17
FGM:	1, 3x, last vs. Tennessee Tech, 12/03/17
FGA:	2 vs. Radford, 12/18/16
FTM:	-
FTA:	-
3FGM:	-
3FGA:	-
O-REBOUNDS:	2 vs. Radford, 12/18/16
D-REBOUNDS:	1, 5x, last vs. Evansville, 12/05/17
TOTAL REBOUN	DS: 3 vs. Radford, 12/18/16
Assists:	1, twice, last vs. Morehead State, 11/22/17
BLOCKS:	1 vs. Radford, 12/18/16
STEALS:	-
MINUTES:	3, 5x, last vs. Tennessee Tech, 12/03/17

Extras								
	17-18	Career						
Scored 10+ Points	-	-						
Scored 15+ Points	-	-						
Scored 20+ Points	-	-						
Made 3+ 3FG	-	-						
Double-figure Rebounds	-	-						
Double-doubles	-	-						
3+ Assists	-	-						
2+ Steals	-	-						
Led UK in Scoring	-	-						
Led UK in Rebounds	-	-						
Led UK in Assists	-	-						
Led UK in Steals	-	-						
Led UK in Blocks	-	-						

	Halsel's 2017-18 Game-by-Game Statistics											
Opponent	Min	FG-A	3PT-A	FT-A	O-D-T	PF	А	то	BS	ST	PTS	
vs. Sacramento St.	3	0-0	0-0	0-0	0-1-1	0	0	0	0	0	0	
vs. Gardner-Webb	2	0-0	0-0	0-0	0-0-0	0	1	0	0	0	0	
at Montana				DN	P - Coach	ı's Decisi	on					
t Washington St. DNP - Coach's Decision												
vs. Morehead St.	3	1-1	0-0	0-0	0-1-1	0	1	1	0	0	2	
vs. Marshall	3	1-1	0-0	0-0	0-0-0	0	0	1	0	0	2	
at Baylor				DN	P - Coach	's Decisi	on					
vs. Tennessee Tech	3	1-1	0-0	0-0	0-0-0	0	0	0	0	0	2	
vs. Evansville	2	0-0	0-0	0-0	0-1-1	0	0	0	0	0	0	
at FGCU				DN	P - Coach	's Decisi	on					
at Miami (Fla.)				DN	P - Coach	's Decisi	on					
vs. Louisville				DN	P - Coach	's Decisi	on					
vs. California	DNP - Coach's Decision											
at Middle Tennessee	DNP - Coach's Decision											
vs. Tennessee				DN	P - Coach	's Decisi	on					
at TAMU	DNP - Coach's Decision											
vs Georgia				DN	P - Coach	's Decisi	on					
at Florida				DN	P - Coach	's Decisi	on					
at Vanderbilt				DN	P - Coach	's Decisi	on					
vs. South Carolina				DN	P - Coach	's Decisi	on					
vs. Alabama	2	0-0	0-0	0-0	0-0-0	0	0	0	0	0	0	
at Arkansas	1	0-0	0-0	0-0	0-0-0	0	0	0	0	0	0	
vs. Auburn												
vs. LSU												
at Missouri												
at Mississippi St.												
vs. Arkansas												
at South Carolina												
at Ole Miss												
vs. Mississippi St.												
* Started game												

OFF-DEF GP-GS MIN FG-FGA PCT 3FG-FGA PCT FT-FTA РСТ TOT-AVG PF-FO Α то BLK ST PTS-AVG Year 2016-17 0-3 .000 0-0 .000 0-0 .000 4-0.6 0 0-0.0 7-0 12-1.7 2-2 1-0 0 0 1 2017-18 8-0 19-2.4 3-3 1.000 0-0 .000 0-0 .000 0-3 3-0.4 0-0 2 2 0 0 6-0.8 20 TOTAL 15-0 31-2.1 3-6 .500 0-0 .000 0-0 .000 2-5 7-0.5 1-0 2 2 1 0 6-0.4

LaShae Halsel's Career Stats



PAIGE POFFENBERGER • 5-8 • GUARD • SOPHOMORE

MORGANTOWN, W.VA. (MORGANTOWN HS)

2017-18 (Sophomore)

- Joined the team as a walk-on in the fall of 2016, and has been given more and more
- playing time due to her strong effort and hustle on the defensive end.
- Scored her first basket of the season against Marshall, adding one rebound and one steal.
- Hard-nosed player who prides herself in her defensive intensity.
- Played in 21 games during her freshman campaign, averaging 5.9 minutes per game.
 Scored 19 total points on the 2016-17 season with 15 rebounds and six steals.

2017-18 Season Highs

POINTS:	4 vs. Georgia, 01/07/18
FGM:	1, twice, last at MTSU, 12/28/17
FGA:	2, 4x, last vs. Georgia, 01/07/18
FTM:	4 vs. Georgia, 01/07/18
FTA:	4 vs. Georgia, 01/07/18
3FGM:	-
3FGA:	1, twice, last vs. Tennessee Tech, 12/03/17
O-REBOUNDS:	-
D-REBOUNDS:	2 vs. Georgia, 01/07/18
TOTAL REBOUN	DS: 2 vs. Georgia, 01/07/18
Assists:	1 at Montana, 11/16/17
BLOCKS:	-
STEALS:	2 at Vanderbilt, 01/15/18
MINUTES:	14 vs. Georgia, 01/07/18

Career Highs

5 vs. TAMU, 01/08/17
2 vs. TAMU, 01/08/17
5 vs. New Hampshire, 11/17/16
4 vs. Georgia, 01/07/18
4 vs. Georgia, 01/07/18
1, twice, last vs. TAMU, 01/08/17
2 vs. Missouri, 01/05/17
1, twice, last vs. New Hampshire, 11/17/16
4 at Alabama, 01/12/17
DS: 4 at Alabama, 01/12/17
1, twice, last at Montana, 11/16/17
-
3 vs. Vanderbilt, 02/05/17
18 vs. Ole Miss, 01/26/17

	Po	offenbe	rger's 2	017-1	8 Game	-by-Ga	me Sta	atistics			
Opponent	Min	FG-A	3PT-A	FT-A	O-D-T	PF	Α	то	BS	ST	PTS
vs. Sacramento St.				DN	P - Concu	ssion					
vs. Gardner-Webb	vs. Gardner-Webb DNP - Concussion										
at Montana	4	0-2	0-1	0-0	0-0-0	1	1	0	0	0	0
at Washington St.	t Washington St. DNP - Coach's Decision										
vs. Morehead St.	5	0-0	0-0	0-0	0-0-0	1	0	0	0	0	0
vs. Marshall	4	1-1	0-0	0-0	0-1-1	0	0	0	0	1	2
at Baylor				DN	P - Coach	's Decis	ion				
vs. Tennessee Tech	9	0-1	0-1	0-0	0-0-0	1	0	0	0	0	0
vs. Evansville	6	0-2	0-0	0-0	0-0-0	0	0	0	0	0	0
at FGCU				DN	P - Coach	's Decis	ion				
at Miami (Fla.)				DN	P - Coach	's Decis	ion				
vs. Louisville				DN	P - Coach	's Decis	ion				
vs. California				DN	P - Coach	's Decis	ion				
at Middle Tennessee	5	1-2	0-0	0-1	0-0-0	1	0	0	0	0	2
vs. Tennessee				DN	P - Coach	's Decis	ion				
at TAMU	9	0-0	0-0	2-2	0-0-0	2	0	0	0	0	2
vs Georgia	14	0-2	0-2	4-4	0-2-2	3	0	1	0	1	4
at Florida	3	0-0	0-0	1-2	0-1-1	0	0	1	0	0	1
at Vanderbilt	7	0-0	0-0	0-0	0-0-0	1	0	1	0	2	0
vs. South Carolina				DN	P - Coach	's Decis	ion				
vs. Alabama	1	0-0	0-0	0-0	0-0-0	0	0	0	0	0	0
at Arkansas	1	0-0	0-0	0-0	0-0-0	0	0	0	0	0	0
vs. Auburn											
vs. LSU											
at Missouri											
at Mississippi St.											
vs. Arkansas											
at South Carolina											
at Ole Miss											
vs. Mississippi St.	s. Mississippi St.										

* Started game

E	xtras	;
	17-18	Career
Scored 10+ Points	-	-
Scored 15+ Points	-	-
Scored 20+ Points	-	-
Made 3+ 3FG	-	-
Double-figure Rebounds	-	-
Double-doubles	-	-
3+ Assists	-	-
2+ Steals	1	2
Led UK in Scoring	-	-
Led UK in Rebounds	-	-
Led UK in Assists	-	-
Led UK in Steals	-	-

Led UK in Blocks

Paige Poffenberger's Career Stats

								. <u>.</u>									
Year	GP-GS	MIN	FG-FGA	PCT	3FG-FGA	PCT	FT-FTA	PCT	OFF-DEF	TOT-AVG	PF-FO	Α	то	BLK	ST	PTS-AVG	
2016-17	21-0	123-5.9	7-19	.368	2-6	.333	3-4	.750	2-13	15-0.7	11-0	1	9	0	6	19-0.9	
2017-18	12-0	68-5.7	2-10	.200	0-3	.000	7-9	.778	0-4	4-0.3	10-0	1	3	0	4	11-0.9	
TOTAL	33-0	191-5.8	9-29	.310	2-9	.222	10-13	.769	2-17	19-0.6	21-0	2	12	0	10	30-0.9	21



KeKe McKinney • 6-1 • Forward • Freshman

KNOXVILLE, TENN. (FULTON HS)

2017-18 (Freshman)

- Led Kentucky on the boards with a career-high 12 rebounds against Arkansas.
- Matched her career high with 12 points in the win over Alabama, playing a career-high 35 minutes in the contest.
- Had a breakout game vs. No. 10 South Carolina, scoring a career-high 12 points and matching her career high with seven rebounds.
- Made a season-high two 3s against Middle Tennessee on Dec. 28.
- Scored a then season-high nine points on 4-of-5 shooting against Tennessee Tech on Dec. 3.
- Made her first career start at No. 9/9 Baylor.
- Played a season-high 23 minutes against Marshall, providing seven points and five rebounds.
- Against Morehead State on Nov. 22, added a team/career high three blocks.
- A four-star prospect by ESPN.com, which tabbed her the 88th overall player in the 2017 class, including the 17th best wing
- An impressive wing that led Fulton High School to a state tournament berth and 27 wins her senior season, averaging a double-double with over 16 points and 11 rebounds per game.
- All-around athlete that can play multiple positions and really defend the post or the perimeter.

	McKinney's 2017-18 Game-by-Game Statistics											
Opponent	Min	FG-A	3PT-A	FT-A	O-D-T	PF	А	то	BS	ST	PTS	
vs. Sacramento St.	12	1-5	0-3	1-2	1-1-2	1	0	1	0	2	3	
vs. Gardner-Webb	18	3-9	1-3	0-0	5-2-7	1	0	1	0	0	7	
at Montana	15	0-2	0-1	0-0	0-2-2	4	1	0	0	1	0	_
at Washington St.	12	0-1	0-1	0-0	0-0-0	1	0	0	0	0	0	
vs. Morehead St.	20	2-5	0-1	1-2	3-3-6	3	0	2	3	1	5	
vs. Marshall	23	2-6	1-1	2-4	2-3-5	2	1	2	1	1	7	_
at Baylor	15*	0-2	0-1	0-0	0-1-1	2	1	0	0	0	0	
vs. Tennessee Tech	21*	4-5	1-1	0-0	1-4-5	0	1	0	2	0	9	
vs. Evansville	15*	1-4	0-2	0-0	3-1-4	2	1	2	0	0	2	_
at FGCU	5	0-2	0-0	0-0	0-0-0	1	0	1	0	0	0	
at Miami (Fla.)	4	0-1	0-0	0-0	0-1-1	0	0	1	0	1	0	
vs. Louisville	8	1-2	1-1	0-0	0-1-1	4	0	3	0	0	3	_
vs. California	15*	0-3	0-1	0-0	0-0-0	0	0	1	0	1	0	
at Middle Tennessee	19*	2-4	2-4	2-2	0-2-2	2	0	2	0	0	8	
vs. Tennessee	16*	0-5	0-2	0-0	0-0-0	0	1	3	1	1	0	_
at TAMU	22	1-4	0-2	0-0	1-4-5	3	0	1	0	2	2	
vs Georgia	20	1-6	1-3	0-0	0-2-2	2	0	2	1	1	3	
at Florida	7	0-2	0-1	0-0	1-0-1	0	0	1	0	0	0	
at Vanderbilt	26	3-6	1-3	2-2	3-3-6	3	0	2	0	1	9	
vs. South Carolina	32*	5-12	1-3	1-1	5-2-7	3	1	2	2	1	12	
vs. Alabama	35*	6-7	0-1	0-0	2-3-5	1	1	2	0	0	12	_
at Arkansas	27*	3-5	0-0	0-0	3-9-12	4	2	3	1	2	6	
vs. Auburn												
vs. LSU												_
at Missouri												
at Mississippi St.												
vs. Arkansas												_
at South Carolina												
at Ole Miss												
vs. Mississippi St.												

* Started game

2017-18 Season Highs

POINTS:	12, twice, last vs. Alabama, 01/25/18
FGM:	6 vs. Alabama, 01/25/18
FGA:	12 vs. South Carolina, 01/21/18
FTM:	2, twice, last at Vanderbilt, 01/15/18
FTA:	4 vs. Marshall, 11/26/17
3FGM:	2 at MTSU, 12/28/17
3FGA:	4 at MTSU, 12/28/17
O-REBOUNDS:	5, twice, last vs. South Carolina, 01/21/18
D-REBOUNDS:	9 at Arkansas, 01/29/18
TOTAL REBOUND	os: 12 at Arkansas, 01/29/18
Assists:	2 at Arkansas, 01/29/18
BLOCKS:	3 vs. Morehead State, 11/22/17
STEALS:	2, 3x, last at Arkansas, 01/29/18
MINUTES:	35 vs. Alabama, 01/25/18

Career Highs

POINTS:	12, twice, last vs. Alabama, 01/25/18
FGM:	6 vs. Alabama, 01/25/18
FGA:	12 vs. South Carolina, 01/21/18
FTM:	2, twice, last at Vanderbilt, 01/15/18
FTA:	4 vs. Marshall, 11/26/17
3FGM:	2 at MTSU, 12/28/17
3FGA:	4 at MTSU, 12/28/17
O-REBOUNDS:	5, twice, last vs. South Carolina, 01/21/18
D-REBOUNDS:	9 at Arkansas, 01/29/18
TOTAL REBOUND	os: 12 at Arkansas, 01/29/18
Assists:	2 at Arkansas, 01/29/18
BLOCKS:	3 vs. Morehead State, 11/22/17
STEALS:	2, 3x, last at Arkansas, 01/29/18
MINUTES:	35 vs. Alabama, 01/25/18

E	xtra	5
	17-18	Career
Scored 10+ Points	2	2
Scored 15+ Points	-	-
Scored 20+ Points	-	-
Made 3+ 3FG	-	-
Double-figure Rebounds	1	1
Double-doubles	-	-
3+ Assists	-	-
2+ Steals	3	3
Led UK in Scoring	-	-
Led UK in Rebounds	4	4
Led UK in Assists	-	-
Led UK in Steals	2	2
Led UK in Blocks	4	4

KeKe McKinnev's Career Stats

Year	GP-GS	MIN	FG-FGA	PCT	3FG-FGA	PCT	FT-FTA	PCT	OFF-DEF	TOT-AVG	PF-FO	Α	то	BLK	ST	PTS-AVG
2017-18	22-9	386-17.5	35-98	.357	9-35	.257	9-13	.692	30-44	74-3.4	39-0	10	32	11	15	88-4.0
TOTAL	22-9	386-17.5	35-98	.357	9-35	.257	9-13	.692	30-44	74-3.4	39-0	10	32	11	15	88-4.0



McKinney	's 2017-18	Game-by	y-Game	Statistics



MACI MORRIS • 6-0 • GUARD • JUNIOR

PINEVILLE, KY. (BELL COUNTY HS)

2017-18 (Junior)

- Morris leads UK with 15.4 points per game.
- Leads the team in 3s made this season with 44.
- Ranks 19th nationally (Div. I) and third in SEC in 3-point shooting percentage at 44.4 percent.
- Scored in double digits in all but three contests this season.
- Missed the Vanderbilt game battling a bruised knee bone.

Has scored 20 or more points in five games this season, after only having one game with 20+ points prior to this season.

Is just four points away from entering UK's 1,000 point club.

- Led Kentucky with 19 points and a career-high four assists vs. No. 10 South Carolina.
- Matched a season-high 22 points to lead all scorers vs. No. 19 Texas A&M.
- Added a game-high 16 points in just 17 minutes of action against Tennessee Tech.
- Posted her second 20+ point game of the season against No. 9/9 Baylor, scoring a season-
- high 22 points to go along with five rebounds.
- Went 5-of-8 from the 3-point line against Baylor, tying a career-high with five 3s made.
- Ranks No. 7 on Kentucky's list of all-time three pointers made with 146.
- Posted 20 points in the win at Washington State for her second career 20+ performance.
- Recorded her first career double-double vs. Gardner-Webb on Nov. 12, adding 10 points and a career-high 10 boards.

Opponent Min FG-A 3PT-A FT-A O-D-T PF A TO BS ST vs. Sacramento St. 16* 4-8 2-3 2-2 1-3-4 3 2 1 0 1 vs. Gardner-Webb 32* 4-13 0-5 2-2 1-9-10 2 4 2 3 1 at Montana 31* 5-8 3-6 3-3 0-2-2 4 2 2 1 0 at Washington St. 32* 7-16 3-6 3-4 2-4-6 2 1 4 0 1 vs. Morehead St. 23* 7-8 5-6 0-0 0-2-2 2 3 2 0 3	PTS 12 10 16
vs. Gardner-Webb 32* 4-13 0-5 2-2 1-9-10 2 4 2 3 1 at Montana 31* 5-8 3-6 3-3 0-2-2 4 2 2 1 0 at Washington St. 32* 7-16 3-6 3-4 2-4-6 2 1 4 0 1	10
at Montana 31* 5-8 3-6 3-3 0-2-2 4 2 2 1 0 at Washington St. 32* 7-16 3-6 3-4 2-4-6 2 1 4 0 1	
at Washington St. 32* 7-16 3-6 3-4 2-4-6 2 1 4 0 1	16
vs. Morehead St. 23* 7-8 5-6 0-0 0-2-2 2 3 2 0 3	20
	19
vs. Marshall 28* 6-13 3-6 0-0 1-2-3 2 2 0 0 2	15
at Baylor 35* 7-17 5-8 3-6 0-5-5 2 0 3 0 0	22
vs. Tennessee Tech 17* 6-7 2-2 2-2 1-5-6 2 2 1 3 1	16
vs. Evansville 21* 8-9 4-5 0-0 0-2-2 1 3 0 2 0	20
at FGCU 33* 2-4 1-1 1-2 0-3-3 5 2 0 0 0	6
at Miami (Fla.) 35* 7-22 2-8 2-2 2-5-7 3 1 4 1 2	18
vs. Louisville 40* 6-13 1-3 3-4 0-5-5 1 0 4 1 0	16
vs. California 34* 9-26 3-7 0-0 3-5-8 3 0 1 0 1	21
at Middle Tennessee 35* 5-12 0-3 3-3 0-4-4 2 3 2 0 2	13
vs. Tennessee 29* 6-14 3-8 3-3 0-2-2 4 0 1 0 3	18
at TAMU 38* 9-18 2-6 2-2 0-3-3 2 4 4 0 0	22
vs Georgia 21* 4-10 0-3 1-3 0-0-0 1 0 1 1 2	9
at Florida 20* 2-4 0-1 1-2 1-5-6 0 2 1 0 1	5
at Vanderbilt DND - Left Knee	
vs. South Carolina 30* 6-15 2-5 5-5 0-1-1 3 4 2 0 2	19
vs. Alabama 28* 7-11 2-4 0-0 0-1-1 3 1 2 1 1	16
at Arkansas 28* 4-12 1-3 2-2 1-1-2 1 0 1 0 0	11
vs. Auburn	
vs. LSU	
at Missouri	
at Mississippi St.	
vs. Arkansas	
at South Carolina	
at Ole Miss	
vs. Mississippi St.	

* Started game

Year	GP-GS MIN	FG-FGA	PCT	3FG-FGA	PCT	FT-FTA	PCT	OFF-DEF	TOT-AVG	PF-FO	Α	то	BLK	ST	PTS-AVG	
2015-16	33-33 820-24.8	101-254	.398	49-125	.392	30-35	.857	8-77	85-2.6	78-4	31	54	7	19	281-8.5	
2016-17	33-33 1078-32.7	/ 132-383	.345	53-164	.323	74-84	.881	13-78	91-2.8	90-2	52	83	20	20	391-11.8	
2017-18	21-21 606-28.9	121-260	.465	44-99	.444	38-47	.809	13-69	82-3.9	48-1	36	38	13	23	324-15.4	
TOTAL	87-87 2504-28.8	354-897	.395	146-388	.376	142-166	.855	34-224	258-3.0	216-7	119	175	40	62	996-11.4	23
																· ∟_

Maci Morric' Caroor State

2017-18 Season Highs

POINTS:	22, twice, last at TAMU, 01/04/18
FGM:	9, twice, last at TAMU, 01/04/18
FGA:	26 vs. Cal, 12/21/17
FTM:	5 vs. South Carolina, 01/21/18
FTA:	6 at Baylor, 11/30/17 7
3FGM:	5, twice, last at Baylor, 11/30/17
3FGA:	8, 3x, last vs. Tennessee, 12/31/17
O-REBOUNDS:	3 vs. Cal, 12/21/17
D-REBOUNDS:	9 vs. Gardner-Webb, 11/12/17
TOTAL REBOUN	DS: 10 vs. Gardner-Webb, 11/12/17
Assists:	4, 3x, last vs. South Carolina, 01/21/18
BLOCKS:	3, twice, last vs. Tennessee Tech, 12/03/17
STEALS:	3, twice, last vs. Tennessee, 12/31/17
MINUTES:	40 vs. Louisville, 12/17/17

POINTS:	29 vs. Arizona St., 12/11/16
FGM:	9, 3x, last at TAMU, 01/04/18
FGA:	26 vs. Cal, 12/21/17
FTM:	9 vs. Arizona St., 12/11/16
FTA:	9 vs. Arizona St., 12/11/16
3FGM:	5, 4x, last at Baylor, 11/30/17
3FGA:	10 at Auburn, 01/22/17
O-REBOUNDS:	3, twice, last vs. Cal, 12/21/17
D-REBOUNDS:	9, twice, last vs. Gardner-Webb, 11/12/17
TOTAL REBOUN	DS: 10 vs. Gardner-Webb, 11/12/17
Assists:	4, 5x, last vs. South Carolina, 01/21/18
BLOCKS:	3, twice, last vs. Tennessee Tech, 12/03/17
STEALS:	3, twice, last vs. Tennessee, 12/31/17
MINUTES:	42 at Louisville, 12/04/16

E	xtra	5	
	17-18	Career	
Scored 10+ Points	18	56	
Scored 15+ Points	14	25	
Scored 20+ Points	5	6	
Made 3+ 3FG	8	20	
Double-figure Rebounds	1	1	
Double-doubles	1	1	
3+ Assists	6	17	
2+ Steals	7	14	
Led UK in Scoring	12	17	
Led UK in Rebounds	2	4	
Led UK in Assists	5	9	
Led UK in Blocks	5	16	



Amanda Paschal • 5-7 • Guard • Junior

BROOKLYN, N.Y. (GULF COAST STATE COLLEGE/CHIPLEY HS)

2017-18 (Junior)

• Matched her career high with five made field goals in the win at Arkansas.

• Came in clutch off the bench in the win over Florida, adding 12 points, 10 of which were in the second half.

- Made a career-high two 3s against the Gators.
- Matched a season-high three assists against No. 9/9 Baylor.
- Played a season-high 20 minutes against Morehead State, going 5-of-8 from the floor to score in double-digits for the first time with 11 points.
- Provided important minutes on both ends of the court against Washington State, posting a career-high eight points with a career-best three assists and three rebounds.
- MTHOIRS.
 - Had four points, five rebounds and two dimes vs. GWU on Nov. 12.
 - Added five points in 17 minutes of action in her Kentucky debut vs. Sacramento State. Experienced player that won a junior college national championship.
- Missed her second year of junior college with an injury, but came into summer workouts motivated and was able to participate in summer workouts.

		Pascha	l's 201	7-18 0	ame-by	-Game	Statis	tics				
Opponent	Min	FG-A	3PT-A	FT-A	O-D-T	PF	А	то	BS	ST	PTS	
vs. Sacramento St.	17	1-2	0-1	3-4	0-0-0	0	2	0	0	0	5	
vs. Gardner-Webb	15	2-4	0-1	0-0	1-4-5	1	2	0	0	0	4	_
at Montana	8	0-2	0-1	0-0	0-1-1	1	1	1	0	0	0	
at Washington St.	15	4-7	0-1	0-0	2-1-3	0	3	1	0	0	8	
vs. Morehead St.	20	5-8	0-1	1-3	1-1-2	0	2	0	0	0	11	
vs. Marshall	11	0-4	0-0	2-2	4-1-5	0	0	1	0	0	2	
at Baylor	17	0-2	0-0	0-2	2-1-3	1	3	0	0	0	0	
vs. Tennessee Tech	15	1-2	0-0	1-2	1-1-2	1	2	2	0	0	3	
vs. Evansville	8	2-3	1-1	0-0	0-2-2	0	0	0	0	0	5	
at FGCU	9	1-5	0-1	0-0	0-1-1	0	0	0	0	0	2	
at Miami (Fla.)	20	1-3	0-1	2-2	1-1-2	3	1	0	0	1	4	
vs. Louisville	4	0-1	0-0	1-2	0-0-0	1	0	0	0	0	1	
vs. California				DN	P - Coach	's Decisi	on					
at Middle Tennessee	10	1-2	0-0	0-0	0-2-2	1	0	0	0	0	2	
vs. Tennessee				DN	P - Coach	's Decisi	on					
at TAMU	3	0-1	0-0	0-0	0-0-0	0	0	1	0	0	0	
vs Georgia	4	0-0	0-0	1-2	0-0-0	0	0	0	0	0	1	
at Florida	21	5-8	2-3	0-0	0-0-0	1	1	1	0	2	12	
at Vanderbilt	31	1-8	0-2	0-2	2-0-2	1	2	2	0	0	2	
vs. South Carolina	4	0-0	0-0	0-0	1-0-1	0	0	0	0	0	0	
vs. Alabama	10	1-1	0-0	0-0	1-0-1	0	2	0	0	0	2	
at Arkansas	22	5-10	0-1	0-0	1-2-3	2	0	1	0	2	10	
vs. Auburn												
vs. LSU												
at Missouri												
at Mississippi St.												
vs. Arkansas												
at South Carolina												
at Ole Miss												
vs. Mississippi St.												
* ~												

* Started game

Amanda Paschal's Career Stats	

Year	GP-GS MIN	FG-FGA	РСТ	3FG-FGA	РСТ	FT-FTA	PCT	OFF-DEF	TOT-AVG	PF-FO	Α	то	BLK	ST	PTS-AVG
2017-18	20-0 264-13.2	30-73	.411	3-14	.214	11-21	.524	17-18	35-1.8	13-0	21	10	0	5	74-3.7
TOTAL	20-0 264-13.2	30-73	.411	3-14	.214	11-21	.524	17-18	35-1.8	13-0	21	10	0	5	74-3.7

2017-18 Season Highs

12 at Florida, 01/11/18
5, 3x, last at Arkansas, 01/29/18
10 at Arkansas, 01/29/18
3 vs. Sacramento St., 11/10/17
4 vs. Sacramento St., 11/10/17
2 at Florida, 01/11/18
3 at Florida, 01/11/18
4 vs. Marshall, 11/26/17
4 vs. Gardner-Webb, 11/12/17
5, twice, last vs. Marshall, 11/26/17
3, twice, last at Baylor, 11/30/17
-
2, twice, last at Arkansas, 01/29/18
31 at Vanderbilt, 01/15/18

POINTS:	12 at Florida, 01/11/18
FGM:	5, 3x, last at Arkansas, 01/29/18
FGA:	10 at Arkansas, 01/29/18
FTM:	3 vs. Sacramento St., 11/10/17
FTA:	4 vs. Sacramento St., 11/10/17
3FGM:	2 at Florida, 01/11/18
3FGA:	3 at Florida, 01/11/18
O-REBOUNDS:	4 vs. Marshall, 11/26/17
D-REBOUNDS:	4 vs. Gardner-Webb, 11/12/17
TOTAL REBOUNDS:	5, twice, last vs. Marshall, 11/26/17
Assists:	3, twice, last at Baylor, 11/30/17
BLOCKS:	-
STEALS:	2, twice, last at Arkansas, 01/29/18
MINUTES:	31 at Vanderbilt, 01/15/18

E	xtra	5	
	17-18	Career	
Scored 10+ Points	3	3	
Scored 15+ Points	-	-	
Scored 20+ Points	-	-	
Double-figure Rebounds	-	-	
Double-doubles	-	-	
3+ Assists	2	2	
2+ Steals	2	2	
Led UK in Scoring	-	-	
Led UK in Rebounds	-	-	
Led UK in Assists	-	-	
Led UK in Steals	1	1	
Led UK in Blocks	-	-	



TATYANA WYATT • 6-2 • FORWARD • FRESHMAN

COLUMBUS, GA. (COLUMBUS HS)

2017-18 (Freshman)

- Is third on the team in scoring, averaging 8.1 points per game.
- Made her third career start at Florida, adding six points and a career-high six defensive rebounds.
- Had a career-high five defensive boards vs. No. 7 Tennessee.
- Added 10 points vs. No. 24 Cal on Dec. 21.
 - Scored in double figures for the fifth time this season against No. 3 Louisville, adding 10 points.
 - Made her first career start against FGCU, playing a season-high 20 minutes, scoring 11 points with eight rebounds.
- Recorded her first career double-double against Evansville with 20 points and 10 rebounds. • The first player on the team to record a 20-10 game this season.
- Played a then-season-high 16 minutes against Tennessee Tech, adding 12 points on 6-of-9
- shooting.

Ø

- Recorded a career-high and team-high three blocks in the win over Tennessee Tech.
- Sat out five games due to concussion protocol at the beginning of the season, and made her return to the court vs. No. 9 Baylor.
- Made one 3-pointer and grabbed a season-high four rebounds at Baylor.
- Added 13 points in just 15 minutes of play in her collegiate debut vs. Sacramento State,
- going 5-of-6 from the floor, and 2-of-3 from the charity stripe in the contest.
- Was the highest-scoring newcomer in Kentucky's season opener.

Wyatt's 2017-18 Game-by-Game Statistics

Opponent	Min	FG-A	3PT-A	FT-A	O-D-T	PF	Α	то	BS	ST	PTS
vs. Sacramento St.	15	5-6	1-2	2-3	0-2-2	2	0	1	0	1	13
vs. Gardner-Webb		DND - Concussion									
at Montana		DND - Concussion									
at Washington St.		DND - Concussion									
vs. Morehead St.				DN	D - Concu	ssion					
vs. Marshall				DN	D - Concu	ssion					
at Baylor	13	1-7	1-3	0-2	3-1-4	4	0	2	0	0	3
vs. Tennessee Tech	16	6-9	0-1	0-1	2-1-3	3	2	2	3	0	12
vs. Evansville	19	8-11	1-2	3-4	8-2-10	0	0	2	1	1	20
at FGCU	20*	5-12	0-2	1-1	5-3-8	4	1	4	1	1	11
at Miami (Fla.)	20*	2-8	2-4	0-0	1-1-2	2	0	1	0	0	6
vs. Louisville	19	3-6	1-2	3-4	0-2-2	2	0	0	0	0	10
vs. California	23	3-7	2-3	2-2	4-2-6	4	1	1	0	1	10
at Middle Tennessee	22	2-4	1-3	4-4	0-2-2	3	1	2	1	0	9
vs. Tennessee	18	2-5	0-1	0-0	1-5-6	0	0	0	0	1	4
at TAMU	12	2-2	0-0	2-2	0-1-1	1	0	0	0	0	6
vs Georgia	10	0-4	0-0	2-4	0-1-1	1	0	1	1	0	2
at Florida	33*	3-11	0-2	0-0	0-6-6	2	0	2	0	0	6
at Vanderbilt	18*	1-8	0-1	0-0	0-4-4	5	0	1	0	1	2
vs. South Carolina				DN	D - Concu	ssion					
vs. Alabama				DN	D - Concu	ssion					
at Arkansas				DN	D - Concu	ssion					
vs. Auburn											
vs. LSU											
at Missouri											
at Mississippi St.											
vs. Arkansas											
at South Carolina											
at Ole Miss											
vs. Mississippi St.											
* ~											

* Started game

2017-18 Season Highs

POINTS:	20 vs. Evansville, 12/05/17
FGM:	8 vs. Evansville, 12/05/17
FGA:	12 at FGCU, 12/08/17
FTM:	4 at MTSU, 12/28/17
FTA:	4, 4x, last vs. Georgia, 01/07/18
3FGM:	2, twice, last vs. Cal, 12/21/17
3FGA:	4 at Miami, 12/10/17
O-REBOUNDS:	8 vs. Evansville, 12/05/17
D-REBOUNDS:	6 at Florida, 01/11/18
TOTAL REBOUNDS:	10 vs. Evansville, 12/05/17
Assists:	2 vs. Tennessee Tech, 12/03/17
BLOCKS:	3 vs. Tennessee Tech, 12/03/17
STEALS:	1, 6x, last at Vanderbilt, 01/15/18
MINUTES:	33 at Florida, 01/11/18

Career Highs

POINTS:	20 vs. Evansville, 12/05/17
	, , , ,
FGM:	8 vs. Evansville, 12/05/17
FGA:	12 at FGCU, 12/08/17
FTM:	4 at MTSU, 12/28/17
FTA:	4, 4x, last vs. Georgia, 01/07/18
3FGM:	2, twice, last vs. Cal, 12/21/17
3FGA:	4 at Miami, 12/10/17
O-REBOUNDS:	8 vs. Evansville, 12/05/17
D-REBOUNDS:	5 vs. Tennessee, 12/31/17
TOTAL REBOUNDS:	10 vs. Evansville, 12/05/17
ASSISTS:	2 vs. Tennessee Tech, 12/03/17
BLOCKS:	3 vs. Tennessee Tech, 12/03/17
STEALS:	1, 6x, last at Vanderbilt, 01/15/18
MINUTES:	33 at Florida, 01/11/18

E	xtra	5	
Scored 10+ Points Scored 15+ Points Scored 20+ Points Made 3+ 3FG Double-figure Rebounds Double-doubles 3+ Assists 2+ Steals Led UK in Scoring Led UK in Rebounds Led UK in Steals Led UK in Steals Led UK in Blocks	17-18 6 1 1 - 1 1 2 - 1 2 2	Career 6 1 1 - 1 1 - 1 2 - 1 2	

GP-GS MIN FG-FGA PCT 3FG-FGA PCT FT-FTA PCT OFF-DEF TOT-AVG PF-FO Α то BLK ST PTS-AVG Year .346 19-27 .704 24-33 57-4.1 114-8.1 2017-18 14-4 258-18.4 43-100 .430 9-26 33-1 5 19 7 6 TOTAL 14-4 258-18.4 43-100 9-26 .346 19-27 .704 24-33 57-4.1 114-8.1 .430 33-1 5 19 7 6

Tatyana Wyatt's Career Stats



JESSICA HARDIN • 5-8 • GUARD • R-SENIOR

MONTICELLO, KY. (BELLARMINE/WAYNE COUNTY HS)

2017-18 (Redshirt-Senior)

- Scored three points vs. Morehead State on 1-of-2 3-point shooting.
- Added one 3-pointer and one assist in the win over GWU.
- Played five minutes with one assist in UK's 2017-18 season opener.

Hardin's 2017-18 Game-by-Game Statistics

- Former Kentucky high school standout that played at Bellarmine her freshman season before transferring to UK to focus on academics.
- Walked on the team during the summer of 2016 and impressed the coaches with her work ethic and skill and was awarded a scholarship at the end of summer workouts.
- Played in 16 games with 12.3 minutes per game in 2016-17, missing significant time after non-conference play due to a concussion.
- Led the Wildcats in 3-point percentage last season, going 12-of-33 from long range.

2017-18 Season Highs

POINTS:	3, 3x, last vs. Tennessee Tech, 12/03/17
FGM:	1, 3x, last vs. Tennessee Tech, 12/03/17
FGA:	3 vs. Morehead State, 11/22/17
FTM:	1 vs. Evansville, 12/05/17
FTA:	2 vs. Evansville, 12/05/17
3FGM:	1, 3x, last vs. Tennessee Tech, 12/03/17
3FGA:	2, 4x, last vs. Tennessee Tech, 12/03/17
O-REBOUNDS:	-
D-REBOUNDS:	1, 4x, last at Miami, 12/10/17
TOTAL REBOUNDS:	1, 4x, last at Miami, 12/10/17
Assists:	1, 3x, last vs. Marshall, 11/26/17
BLOCKS:	-
STEALS:	1 vs. Tennessee Tech, 12/03/17
MINUTES:	8 at Montana, 11/16/17

Career Highs

POINTS:	19 vs. Quincy , 02/06/14
FGM:	7 vs. Quincy , 02/06/14
FGA:	14, 3x, last vs. Maryville, 03/02/14
FTM:	6, vs North Alabama, 11/17/13
FTA:	7 vs. Truman State, 02/08/14
3FGM:	5, 3x, last vs. Quincy, 02/06/14
3FGA:	11, at Maryville, 03/02/14
O-REBOUNDS:	5, vs. William Jewell, 01/03/14
D-REBOUNDS:	5, vs. Missouri-St. Louis, 02/13/14
TOTAL REBOUND	s: 7, 2x, last vs. Missouri-St. Louis, 02/13/14
Assists:	3, vs. Indianapolis, 02/22/14
BLOCKS:	1, 4x, last vs. Missouri-St. Louis, 02/13/14
STEALS:	3, vs. Kentucky State, 11/24/13
MINUTES:	29, vs. Southern Indiana, 01/2014

Extras							
	17-18	Career					
Scored 10+ Points	-	12					
Scored 15+ Points	-	4					
Scored 20+ Points	-	-					
Made 3+ 3FG	-	10					
Double-figure Rebounds	-	-					
Double-doubles	-	-					
3+ Assists	-	1					
2+ Steals	-	4					
Led UK in Scoring	-	-					
Led UK in Rebounds	-	-					
Led UK in Assists	-	-					
Led UK in Steals	-	1					
Led UK in Blocks	-	1					

Opponent	Min	FG-A	3PT-A	FT-A	O-D-T	PF	Α	то	BS	ST	PTS
vs. Sacramento St.	5	0-0	0-0	0-0	0-0-0	0	1	1	0	0	0
vs. Gardner-Webb	7	1-2	1-2	0-0	0-1-1	1	1	0	0	0	3
at Montana	8	0-2	0-1	0-0	0-0-0	0	0	0	0	0	0
at Washington St.	3	0-2	0-2	0-0	0-0-0	1	0	0	0	1	0
vs. Morehead St.	6	1-3	1-2	0-0	0-1-1	1	0	0	0	0	3
vs. Marshall	7	0-1	0-1	0-0	0-0-0	0	1	0	0	0	0
at Baylor				DN	P - Coach	's Decisi	on				
vs. Tennessee Tech	6	1-2	1-2	0-0	0-1-1	1	0	1	0	1	3
vs. Evansville	6	0-1	0-1	1-2	0-0-0	0	0	0	0	0	1
at FGCU				DN	P - Coach	's Decisi	on				
at Miami (Fla.)	3	0-0	0-0	0-0	0-1-1	0	0	0	0	0	0
vs. Louisville				DN	P - Coach	's Decisi	on				
vs. California				DN	P - Coach	's Decisi	on				
at Middle Tennessee				DN	P - Coach	's Decisi	on				
vs. Tennessee	DNP - Coach's Decision										
at TAMU	DNP - Coach's Decision										
vs Georgia				DN	P - Coach	's Decisi	on				
at Florida				DN	P - Coach	's Decisi	on				
at Vanderbilt				DN	P - Coach	's Decisi	on				
vs. South Carolina				DN	P - Coach	's Decisi	on				
vs. Alabama	1	0-1	0-1	0-0	0-1-1	0	0	0	0	0	0
at Arkansas				DN	P - Coach	's Decisi	on				
vs. Auburn											
vs. LSU											
at Missouri											
at Mississippi St.											
vs. Arkansas											
at South Carolina											
at Ole Miss											
vs. Mississippi St.											
* Started game											

Jessica Hardin's Career Stats

									•						
Year	GP-GS MIN	FG-FGA	РСТ	3FG-FGA	PCT	FT-FTA	РСТ	OFF-DEF	TOT-AVG	PF-FO	Α	то	BLK	ST	PTS-AVG
2013-14*	26-16 535-20.5	80-217	.369	52-140	.371	37-54	.685	28-45	73-2.8	74-2	23	33	4	20	249-9.6
2016-17	16-0 196-12.3	15-52	.288	12-33	.364	7-9	.778	7-14	21-1.3	19-0	5	2	1	2	49-3.1
2017-18	10-0 52-5.2	3-13	.231	3-11	.273	1-2	.500	0-4	4-0.4	4-0	3	2	0	2	10-1.0
TOTAL	52-16 783-15.2	98-282	.348	67-184	.364	45-65	.692	35-63	98-1.9	97-2	31	37	5	24	308-5.9

26 * at Bellarmine

Dorie Harrison • 6-3 • Center • Freshman

NASHVILLE, TENN. (HILLSBORD HS)

2017-18 (Freshman)

20

NTIICUW

- Has recorded new career scoring marks in each of Kentucky's last three games.
- Led Kentucky in scoring for the first time in her career against Arkansas, scoring 16 points
- off the bench. Made a career-high six free throws, going 6-of-6 from the line at Arkansas.
- Matched her career high with nine rebounds vs. Georgia.
- Had a career-high five blocks against Evansville.
- Led UK in rebounds for the third time this season against Tennessee Tech, grabbing a season-high five offensive boards and seven total.
- Was Kentucky's leading rebounder at No. 9 Baylor, grabbing seven boards.
- Had five points and three boards in just 12 minutes of play vs. Morehead State. • Had five points with five rebounds vs. GWU on Nov. 12.
- Earned the starting spot in her regular season debut for Kentucky.
- Was just one rebound shy of a double-double vs. Sacramento State, posting 10 points and nine boards in her freshman debut.
- Scored all 10 of her points vs. Sacramento State in the second half.

Harrison's 2017-18 Game-by-Game Statistics											
Opponent	Min	FG-A	3PT-A	FT-A	O-D-T	PF	А	то	BS	ST	PTS
vs. Sacramento St.	20*	4-11	0-0	2-5	2-7-9	3	3	2	1	0	10
vs. Gardner-Webb	21*	2-12	0-0	1-2	4-1-5	1	0	0	0	0	5
at Montana	26*	4-8	0-0	1-2	3-5-8	0	1	2	0	0	9
at Washington St.	14*	2-5	0-0	0-0	1-3-4	2	0	3	0	1	4
vs. Morehead St.	12*	2-4	0-0	1-2	0-3-3	5	2	2	1	0	5
vs. Marshall	14*	0-6	0-0	1-2	1-2-3	2	1	2	0	1	1
at Baylor	14	1-6	0-0	2-4	3-4-7	1	1	1	1	0	4
vs. Tennessee Tech	15	3-12	0-0	1-2	5-2-7	2	1	3	0	0	7
vs. Evansville	17	2-4	0-0	2-6	0-3-3	2	1	1	5	0	6
at FGCU	3	1-3	0-0	0-0	0-0-0	2	0	0	0	0	2
at Miami (Fla.)	5	1-3	0-0	0-0	0-0-0	3	0	0	0	0	2
vs. Louisville	4	1-2	0-0	0-0	0-0-0	0	0	0	0	0	2
vs. California	5	2-4	0-0	0-0	3-0-3	0	0	1	0	0	4
at Middle Tennessee	7	0-2	0-0	1-2	1-0-1	4	0	1	1	0	1
vs. Tennessee	17	4-9	0-0	1-1	0-1-1	0	0	1	1	0	9
at TAMU	9*	2-3	0-0	0-0	1-2-3	4	0	1	0	0	4
vs Georgia	25*	2-11	0-0	1-2	4-5-9	2	2	4	0	1	5
at Florida	22	3-7	0-0	1-2	1-4-5	1	2	2	0	0	7
at Vanderbilt	22	3-7	0-0	0-0	2-3-5	1	0	2	2	2	6
vs. South Carolina	30	4-11	0-0	3-5	3-4-7	3	0	3	1	1	11
vs. Alabama	27	5-9	0-0	5-6	0-5-5	3	0	1	1	1	15
at Arkansas	23	5-14	0-0	6-6	2-2-4	3	0	3	1	2	16
vs. Auburn											
vs. LSU											
at Missouri											
at Mississippi St.											
vs. Arkansas											
at South Carolina											
at Ole Miss											
vs. Mississippi St.											

* Started game

						Dorie	e Harriso	n's Car	eer Stats							
Year	GP-GS	MIN	FG-FGA	РСТ	3FG-FGA	PCT	FT-FTA	PCT	OFF-DEF	TOT-AVG	PF-FO	Α	то	BLK	ST	PTS-AVG
2017-18	22-8	352-16.0	53-153	.346	0-0	.000	29-49	.592	36-56	92-4.2	44-1	14	35	15	9	135-6.1
TOTAL	22-8	352-16.0	53-153	.346	0-0	.000	29-49	.592	36-56	92-4.2	44-1	14	35	15	9	135-6.1

2017-18 Season Highs

POINTS:	16 at Arkansas, 01/29/18
FGM:	5, twice, last at Arkansas, 01/29/18
FGA:	14 at Arkansas, 01/29/18
FTM:	6 at Arkansas, 01/29/18
FTA:	6, 3x, last at Arkansas, 01/29/18
3FGM:	-
3FGA:	-
O-REBOUNDS:	5 vs. Tennessee Tech, 12/03/17
D-REBOUNDS:	7 vs. Sacramento St., 11/10/17
TOTAL REBOUNDS:	9 vs. Sacramento St., 11/10/17
Assists:	3 vs. Sacramento St., 11/10/17
BLOCKS:	5 vs. Evansville, 12/05/17
STEALS:	2, twice, last at Arkansas, 01/29/18
MINUTES:	30 vs. South Carolina, 01/21/18

POINTS:	16 at Arkansas, 01/29/18
FGM:	5, twice, last at Arkansas, 01/29/18
FGA:	14 at Arkansas, 01/29/18
FTM:	6 at Arkansas, 01/29/18
FTA:	6, 3x, last at Arkansas, 01/29/18
3FGM:	-
3FGA:	-
O-REBOUNDS:	5 vs. Tennessee Tech, 12/03/17
D-REBOUNDS:	7 vs. Sacramento St., 11/10/17
TOTAL REBOUNDS:	9 vs. Sacramento St., 11/10/17
Assists:	3 vs. Sacramento St., 11/10/17
BLOCKS:	5 vs. Evansville, 12/05/17
STEALS:	2, twice, last at Arkansas, 01/29/18
MINUTES:	30 vs. South Carolina, 01/21/18

Extras							
Scored 10+ Points Scored 20+ Points Made 3+ 3FG Double-figure Rebounds Double-doubles 3+ Assists 2+ Steals Led UK in Scoring Led UK in Assists Led UK in Assists Led UK in Steals Led UK in Steals Led UK in Blocks	17-18 4 2 1 1 2 1 6 2 1 6 6 2 1 6	Career 4 2 - - 1 2 1 6 2 1 6					



Ogechi Anyagaligbo • 6-1 • Forward • Junior

MIAMI, FLA. (STONY BROOK/MIAMI COUNTRY DAY)

2017-18 (Junior)

- Sustained a torn ACL in her left knee during the exhibition vs. Southern Indiana and will miss the entire 2017-18 season.
- Transfer from Stony Brook that had to sit out last season due to NCAA transfer rules, but practiced with the team.
- Was named the America East Conference Rookie of the Year last season at Stony Brook after averaging 10.1 points and 9.0 rebounds per game.

2017-18 Season Highs

POINTS:	-
FGM:	-
FGA:	-
FTM:	-
FTA:	-
3FGM:	-
3FGA:	-
O-REBOUNDS:	-
D-REBOUNDS:	-
TOTAL REBOUNDS:	-
Assists:	-
BLOCKS:	-
STEALS:	-
Minutes:	-

Career Highs

POINTS:	23 vs. LIU, 12/21/15
FGM:	10 vs. LIU, 12/21/15
FGA:	16 vs. LIU, 12/21/15
FTM:	4 vs. Hartford, 03/05/16
FTA:	6 vs. Syracuse, 12/06/15
3FGM:	-
3FGA:	-
O-REBOUNDS:	5, 2x, last vs. Hartford, 12/30/15
D-REBOUNDS:	16 vs. Wagner, 12/18/15
TOTAL REBOUNDS:	19 vs. Wagner, 12/18/15
Assists:	3 vs. UMBC, 01/13/16
BLOCKS:	4 vs. New Hampshire, 1/16/16
Steals:	3 vs. New Hampshire, 1/16/16
MINUTES:	39 vs. St, Bonaventure, 12/01/15

STEALS:	3 vs. N	ew Hampshire, 1/16/16					
	39 vs. St, Bonaventure, 12/01/15						
E	xtra	5					
	17-18	Career					
Scored 10+ Points	-	16					
Scored 15+ Points	-	4					
Scored 20+ Points	-	1					
Made 3+ 3FG	-	-					
Double-figure Rebounds	-	12					
Double-doubles	-	9					
3+ Assists	-	-					
2+ Steals	-	7					
Led UK in Scoring	-	-					
Led UK in Rebounds	-	-					
Led UK in Assists	-	-					
Led UK in Steals	-	-					

Led UK in Blocks

Anyagaligbo's 2017-18 Game	e-by-Game Statistics
----------------------------	----------------------

Opponent	Min	FG-A	3PT-A FT-A	O-D-T	PF	А	то	BS	ST	PTS
vs. Sacramento St.										
vs. Gardner-Webb										
at Montana										
at Washington St.										
vs. Morehead St.										
vs. Marshall										
at Baylor										
vs. Tennessee Tech										
vs. Evansville										
at FGCU										
at Miami (Fla.)										
vs. Louisville										
vs. California										
at Middle Tennessee										
vs. Tennessee										
at TAMU										
vs Georgia										
at Florida										
at Vanderbilt										
vs. South Carolina										
vs. Alabama										
at Arkansas										
vs. Auburn										
vs. LSU										
at Missouri										
at Mississippi St.										
vs. Arkansas										
at South Carolina										
at Ole Miss										
vs. Mississippi St.										
* Started game										

Ogechi Anyagaligbo's Career Stats

					geen	/ liyagai	.980 J C								
Year	GP-GS MIN	FG-FGA	РСТ	3FG-FGA	PCT	FT-FTA	PCT	OFF-DEF	TOT-AVG	PF-FO	Α	то	BLK	ST	PTS-AVG
2015-16*	32-31 916-28.6	135-243	.556	0-0	.000	54-89	.607	75-214	289-9.0	81-2	23	81	41	26	324-10.1
2016-17						DI	NP - Trans	fer							
2017-18						DN	NP - Torn A	ACL							
TOTAL	32-31 916-28.6	135-243	.556	0-0	.000	54-89	.607	75-214	289-9.0	81-2	23	81	41	26	324-10.1
*	D I														

MAKENZIE CANN • 6-1 • GUARD • SENIOR

LAWRENCEBURG, KY. (CINCINNATI/ANDERSON COUNTY HS)

2017-18 (Senior)

- Led Kentucky in scoring with 10 points against Georgia.
- Went 4-of-8 from beyond the arc vs. No. 19 Texas A&M, adding 14 points for UK.
- Matched her career high with 10 rebounds against FGCU.
- Is second on the team in 3-pointers made this season with 35.
- Leads UK in free throw percentage, having gone 15-of-17 (.882) from the line.
- Recorded her first career double-double in the win over Washington State, adding 15 points and a career-high 10 rebounds.
- Followed that with her second consecutive double-double, matching her 15 and 10 line.
- Also had a career-high five assist in the win over Morehead State.
- Went 3-of-9 from beyond the arc against WSU and went 4-of-4 from the charity stripe in the final three minutes of the game to ice it.
- Was 3-of-5 from long range in the win over Morehead State.
- Kentucky's second-highest scoring performer in the season opening win, adding 17 points on 4-of-6 3-point shooting.
- Tied a career high vs. Sacramento State with three offensive boards.
- Her 17 points vs. Sacramento State marked her highest point production since Nov. 17 of last season, where she scored a career-high 20 points vs. New Hampshire.

Cann's 2017-18 Game-by-Game Statistics											
Opponent	Min	FG-A	3PT-A	FT-A	O-D-T	PF	А	то	BS	ST	PTS
vs. Sacramento St.	29*	6-9	4-6	1-1	3-3-6	1	1	2	0	0	17
vs. Gardner-Webb	24*	4-7	2-4	0-0	4-3-7	1	0	1	1	1	10
at Montana	23*	2-5	2-5	0-0	0-0-0	4	2	1	0	2	6
at Washington St.	37*	4-10	3-9	4-4	1-9-10	0	3	0	0	1	15
vs. Morehead St.	29*	5-8	3-5	2-2	2-8-10	1	5	2	1	1	15
vs. Marshall	27*	3-6	1-3	0-0	1-3-4	0	3	0	0	0	7
at Baylor	33*	4-8	2-3	0-0	1-0-1	1	0	3	1	0	10
vs. Tennessee Tech	19*	3-6	1-4	1-1	0-1-1	2	2	0	0	0	8
vs. Evansville	27*	3-7	1-3	0-0	0-2-2	2	6	0	0	0	7
at FGCU	38*	1-6	0-3	0-0	2-8-10	0	2	1	0	2	2
at Miami (Fla.)	33*	0-6	0-4	1-2	2-2-4	5	2	2	0	1	1
vs. Louisville	28*	2-4	2-3	0-0	0-0-0	2	1	1	0	0	6
vs. California	20*	1-5	1-5	0-0	1-1-2	1	0	1	0	0	3
at Middle Tennessee	22*	1-6	0-3	0-0	0-1-1	0	3	1	0	1	2
vs. Tennessee	24*	1-8	1-7	0-0	0-1-1	0	2	2	0	0	3
at TAMU	29*	4-13	4-8	2-2	0-0-0	0	4	1	0	0	14
vs Georgia	34*	2-8	2-6	4-4	0-5-5	2	0	2	0	0	10
at Florida	15*	1-2	1-1	0-0	0-0-0	0	1	0	0	0	3
at Vanderbilt	15*	0-3	0-3	0-0	0-1-1	1	0	0	0	2	0
vs. South Carolina	36*	1-7	1-5	0-0	0-2-2	1	0	1	0	1	3
vs. Alabama	31*	2-4	2-4	0-0	1-4-5	0	1	0	0	2	6
at Arkansas	31*	5-9	2-5	0-1	1-1-2	0	2	0	0	2	12
vs. Auburn											
vs. LSU											
at Missouri											
at Mississippi St.											
vs. Arkansas											
at South Carolina											
at Ole Miss											
vs. Mississippi St.											
* Started game											

* Started game

					Make	enzie Car	n's Car	eer State	5						
Year	GP-GS MIN	FG-FGA	PCT	3FG-FGA	PCT	FT-FTA	PCT	OFF-DEF	TOT-AVG	PF-FO	Α	то	BLK	ST	PTS-AVG
2014-15*	31-1 710-22.9	66-191	.346	51-139	.367	33-39	.846	8-50	58-1.9	36-0	37	21	5	11	216-7.0
2015-16						D	NP-Transf	er							
2016-17	32-4 897-28.0	63-198	.318	42-152	.276	16-25	.640	40-72	112-3.5	44-0	37	30	3	18	184-5.8
2017-18	22-22 604-27.5	55-147	.374	35-99	.354	15-17	.882	19-55	74-3.4	24-1	40	21	3	16	160-7.3
TOTAL	85-27 2211-26.0	184-536	.343	128-390	.328	64-81	.790	67-177	244-2.9	104-1	114	72	11	45	560-6.6
* at Cincinr	nati														L

2017-18 Season Highs

POINTS:	17 vs. Sacramento St., 11/10/17
FGM:	6 vs. Sacramento St., 11/10/17
FGA:	13 at TAMU, 01/04/18
FTM:	4, twice, last vs. Georgia, 01/07/18
FTA:	4, twice, last vs. Georgia, 01/07/18
3FGM:	4, twice, last at TAMU, 01/04/18
3FGA:	9 at Washington State, 11/19/17
O-REBOUNDS:	4 vs. Gardner-Webb, 11/12/17
D-REBOUNDS:	9 at Washington State, 11/19/17
TOTAL REBOUNDS:	10, 3x, last at FGCU, 12/08/17
Assists:	6 vs. Evansville, 12/05/17
BLOCKS:	1, twice, last at Baylor, 11/30/17
STEALS:	2, 5x, last at Arkansas, 01/29/18
MINUTES:	38 at FGCU, 12/08/17

POINTS:	23 vs. UCF, 03/06/15
POINTS:	23 VS. UCF, 03/00/15
FGM:	6, 4x, last vs. Sacramento St., 11/10/17
FGA:	13 at TAMU, 01/04/18
FTM:	5, twice, last vs. UCF, 03/06/15
FTA:	6 vs. UCF, 03/06/15
3FGM:	6, twice, last vs. New Hampshire, 11/17/16
3FGA:	12 vs. USF, 02/07/15
O-REBOUNDS:	4 vs. Gardner-Webb, 11/12/17
D-REBOUNDS:	9 at Washington State, 11/19/17
TOTAL REBOUN	DS: 10, 3x, last at FGCU, 12/08/17
Assists:	6 vs. Evansville, 12/05/17
BLOCKS:	1, 9x, last at Baylor, 11/30/17
STEALS:	5 at Duke, 12/29/16
MINUTES:	45 at Louisville, 12/04/16

E	xtra	5	
Scored 10+ Points Scored 15+ Points Scored 20+ Points Made 3+ 3FG Double-figure Rebounds Double-doubles 3+ Assists 2+ Steals Led UK in Scoring Led UK in Rebounds Led UK in Steals Led UK in Steals Led UK in Blocks	17-18 8 3 - 4 3 2 6 5 1 3 4 3 4 3 1	Career 23 7 2 14 3 2 16 9 2 3 6 8 3	

KAMERON ROACH • 5-6 • GUARD • FRESHMAN

HOPKINS, S.C. (LOWER RICHLAND HS)

2017-18 (Freshman)

- Had four points on 2-of-2 shooting and added two defensive boards in nine minutes vs. Gardner-Webb.
- Added six points, two boards, three assists, one block and one steal in her collegiate debut.
- Played 16 minutes in the season opener vs. Sacramento State.
- Went 4-of-4 from the charity stripe in the season opener.
- Missed her senior year of high school with an injury, but performed well during summer conditioning and workouts.
- Was a four-star prospect according to ProspectsNation.com and three-star guard by ESPN.com.

2017-18 Season Highs

POINTS:	6 vs. Sacramento St., 11/10/17
FGM:	2, 3x, last at Miami, 12/10/17
FGA:	6 vs. Tennessee Tech, 12/03/17
FTM:	4 vs. Sacramento St., 11/10/17
FTA:	4 vs. Sacramento St., 11/10/17
3FGM:	-
3FGA:	2 vs. Tennessee Tech, 12/03/17
O-REBOUNDS:	1 vs. Sacramento St., 11/10/17
D-REBOUNDS: 2	, twice, last vs. Tennessee Tech, 12/03/17
TOTAL REBOUNDS	: 2, 3x. last vs. Tennessee Tech, 12/03/17
Assists:	3 vs. Sacramento St., 11/10/17
BLOCKS:	1 vs. Sacramento St., 11/10/17
STEALS:	1, 3x, last vs. Evansville, 12/05/17
MINUTES:	16 vs. Sacramento St., 11/10/17

Career Highs

POINTS:	6 vs. Sacramento St., 11/10/17
FGM:	2, 3x, last at Miami, 12/10/17
FGA:	6 vs. Tennessee Tech, 12/03/17
FTM:	4 vs. Sacramento St., 11/10/17
FTA:	4 vs. Sacramento St., 11/10/17
3FGM:	-
3FGA:	2 vs. Tennessee Tech, 12/03/17
O-REBOUNDS:	1 vs. Sacramento St., 11/10/17
D-REBOUNDS:	2, twice, last vs. Tennessee Tech, 12/03/17
TOTAL REBOUN	DS: 2, 3x. last vs. Tennessee Tech, 12/03/17
ASSISTS:	3 vs. Sacramento St., 11/10/17
BLOCKS:	1 vs. Sacramento St., 11/10/17
STEALS:	1, 3x, last vs. Evansville, 12/05/17
MINUTES:	16 vs. Sacramento St., 11/10/17

E	xtra	5
	17-18	Career
Scored 10+ Points	-	-
Scored 15+ Points	-	-
Scored 20+ Points	-	-
Made 3+ 3FG	-	-
Double-figure Rebounds	-	-
Double-doubles	-	-
3+ Assists	1	1
2+ Steals	-	-
Led UK in Scoring	-	-
Led UK in Rebounds	-	-
Led UK in Assists	1	1
Led UK in Steals	1	1
Led UK in Blocks	1	1

		Roach	n's 2017	7-18 G	ame-by	-Game	Statis	tics				
Opponent	Min	FG-A	3PT-A	FT-A	O-D-T	PF	А	то	BS	ST	PTS	
vs. Sacramento St.	16	1-5	0-0	4-4	1-1-2	0	3	2	1	1	6	_
vs. Gardner-Webb	9	2-2	0-0	0-0	0-2-2	1	0	2	0	0	4	
at Montana	4	0-0	0-0	0-0	0-0-0	1	0	0	0	0	0	_
at Washington St.				DN	P - Coach	's Decisi	ion					
vs. Morehead St.	14	1-3	0-0	0-0	0-0-0	2	0	1	0	0	2	
vs. Marshall	6	0-0	0-0	0-0	0-1-1	0	1	0	0	0	0	_
at Baylor		DNP - Coach's Decision										
vs. Tennessee Tech	14	1-6	0-2	0-0	0-2-2	3	0	1	0	1	2	
vs. Evansville	11	2-3	0-0	0-0	0-0-0	2	0	0	0	1	4	_
at FGCU				DN	P - Coach	's Decisi	ion					
at Miami (Fla.)	15	2-4	0-1	0-0	0-0-0	0	0	4	0	0	4	
vs. Louisville				DN	P - Coach	's Decisi	ion					_
vs. California	8	0-1	0-0	0-0	0-0-0	1	0	0	0	0	0	
at Middle Tennessee	1	0-0	0-0	0-0	0-0-0	1	0	0	0	0	0	
vs. Tennessee				DN	P - Coach	's Decisi	ion					_
at TAMU				DN	P - Coach	's Decisi	ion					
vs Georgia				DN	P - Coach	's Decisi	ion					
at Florida				DN	P - Coach	's Decisi	ion					_
at Vanderbilt	4	1-1	0-0	0-0	0-0-0	0	0	2	0	0	2	
vs. South Carolina				DN	P - Coach	's Decisi	ion					
vs. Alabama	2	0-0	0-0	0-0	0-0-0	0	0	0	0	0	0	_
at Arkansas				DN	P - Coach	's Decisi	ion					
vs. Auburn												
vs. LSU												_
at Missouri												
at Mississippi St.												
vs. Arkansas												_
at South Carolina												
at Ole Miss												
vs. Mississippi St.												_
* Started game												

Kameron Roach's Career Stats

										-						
Year	GP-GS	MIN	FG-FGA	PCT	3FG-FGA	РСТ	FT-FTA	PCT	OFF-DEF	TOT-AVG	PF-FO	Α	то	BLK	ST	PTS-AVG
2017-18	12-0	104-8.7	10-26	.385	0-4	.000	4-4	1.000	1-6	7-0.6	11-0	4	14	1	3	24-2.0
TOTAL	12-0	104-8.7	10-26	.385	0-4	.000	4-4	1.000	1-6	7-0.6	11-0	4	14	1	3	24-2.0



TAYLOR MURRAY • 5-6 • GUARD • JUNIOR

ODENTON, MD. (ANNAPOLIS AREA CHRISTIAN)

2017-18 (Junior)

- Recorded her fourth career double-double vs. Alabama with 20 points and 10 assists.
- The first player in program history to have at least 20 points and 10 assists in an SEC game. · Has scored in double digits in five consecutive games, including two games with 20 or more points.
- Recorded a season-high 23 points and career-high seven steals against Vanderbilt. • Led UK in every category against Florida with 19 points, six rebounds, two assists, three
- steals and one block.
- Had a team-high six assists with no turnovers against No. 19 Texas A&M. • Recorded an impressive stat line against No. 3 Louisville with eight points, seven rebounds
- seven assists and a season-best five steals. • Leads the team in total steals with 50 and assists with 89.
- Provided a balanced force for Kentucky against Washington State, posting a near
- triple-double with 13 points, seven rebounds and eight assists.
- Was the stat leader in points, rebounds, assists and steals at Montana on Nov. 16.
- Recorded her third career double-double at Montana, adding 18 points and 12 boards. Led the Wildcats with 22 points in the season opener against Sacramento State, going
- 8-of-12 from the floor and 5-of-5 from the free throw line.

		Murra	y's 201	.7-18 (Game-by	-Game	e Statis	tics			
Opponent	Min	FG-A	3PT-A	FT-A	O-D-T	PF	А	то	BS	ST	PTS
vs. Sacramento St.	29*	8-12	1-3	5-5	0-5-5	2	3	0	1	1	22
vs. Gardner-Webb	25*	3-12	0-3	2-2	0-4-4	1	3	0	0	1	8
at Montana	32*	5-11	2-6	6-6	3-9-12	4	3	2	0	3	18
at Washington St.	36*	5-8	1-2	2-2	3-4-7	2	8	4	0	4	13
vs. Morehead St.	24*	1-4	1-1	4-4	1-1-2	1	6	1	0	1	7
vs. Marshall	31*	5-9	2-3	1-2	3-3-6	1	2	1	0	1	13
at Baylor	33*	1-4	0-0	8-8	2-4-6	1	5	4	0	1	10
vs. Tennessee Tech	26*	3-7	0-1	0-0	2-2-4	1	5	0	0	3	6
vs. Evansville	26*	4-8	1-2	2-4	2-2-4	2	2	0	0	1	11
at FGCU	38*	6-14	0-1	7-8	3-4-7	4	1	3	0	2	19
at Miami (Fla.)	34*	3-8	1-1	1-2	1-7-8	4	2	1	0	0	8
vs. Louisville	40*	3-8	0-1	2-4	1-6-7	1	7	1	0	5	8
vs. California	39*	1-6	0-2	2-2	1-0-1	1	3	2	0	2	4
at Middle Tennessee	26*	2-7	0-2	1-1	1-1-2	4	2	2	0	2	5
vs. Tennessee	37*	2-12	0-3	0-0	1-3-4	2	3	2	0	4	4
at TAMU	40*	3-9	0-1	1-2	2-2-4	1	6	0	0	1	7
vs Georgia	25*	0-6	0-0	0-0	2-2-4	3	4	3	0	2	0
at Florida	37*	8-12	2-2	1-1	3-3-6	2	2	2	1	3	19
at Vanderbilt	40*	8-15	0-1	7-9	0-2-2	3	3	2	0	7	23
vs. South Carolina	40*	7-15	1-4	2-2	0-2-2	1	2	4	0	1	17
vs. Alabama	38*	8-11	1-1	3-4	0-3-3	0	10	1	0	3	20
at Arkansas	36*	3-5	2-2	4-5	0-1-1	1	7	2	0	2	12
vs. Auburn											
vs. LSU											
at Missouri											
at Mississippi St.											
vs. Arkansas											
at South Carolina											
at Ole Miss											
vs. Mississippi St.											

* Started game

2017-18 Season Highs

POINTS:	23 at Vanderbilt, 01/15/18
FGM:	8, 4x, last vs. Alabama, 01/25/18
FGA: 1	L5, twice, last vs. South Carolina, 01/21/18
FTM:	8 at Baylor, 11/30/17
FTA:	9 at Vanderbilt, 01/15/18
3FGM:	2, 4x, last at Arkansas, 01/29/18
3FGA:	6 at Montana, 11/16/17
O-REBOUNDS:	3, 5x, last at Florida, 01/11/18
D-REBOUNDS:	9 at Montana, 11/16/17
TOTAL REBOUNDS	5: 12 at Montana, 11/16/17
Assists:	10 vs. Alabama, 01/25/18
BLOCKS:	1, twice, last at Florida, 01/11/18
STEALS:	7 at Vanderbilt, 01/15/18
MINUTES:	40, 3x, last vs. South Carolina, 01/21/18

29 at South Carolina, 02/26,17
9 at South Carolina, 02/26,17
15, 3x, last vs. South Carolina, 01/21/18
10 at Missouri, 01/30/17
10, twice, last at Missouri, 01/30/17
2, 10x, last at Arkansas, 01/29/18
6, 3x, last at Montana, 11/16/17
8 at Missouri, 01/30/17
11 at LSU, 01/19/17
13, twice, last at Missouri, 01/30/17
11 vs. Florida, 02/19/17
1, 4x, last at Florida, 01/11/18
7 at Vanderbilt, 01/15/18
44 at Louisville, 12/04/16

E	xtra≤	5
	17-18	Career
Scored 10+ Points	12	40
Scored 15+ Points	7	18
Scored 20+ Points	3	6
Double-Doubles	2	4
Made 3+ 3FG	-	-
Double-figure Rebounds	1	3
5+ Assists	8	21
3+ Steals	7	28
Led UK in Scoring	6	14
Led UK in Rebounds	3	6
Led UK in Assists	15	34
Led UK in Steals	14	47

					Tayl	or Murra	y's Car	eer Stats								
Year	GP-GS MIN	FG-FGA	PCT	3FG-FGA	PCT	FT-FTA	PCT	OFF-DEF	TOT-AVG	PF-FO	Α	то	BLK	ST	PTS-AVG	_
2015-16	33-0 757-22.9	81-185	.538	14-52	.269	50-60	.833	20-68	88-2.7	72-0	73	52	1	56	226-6.8	
2016-17	30-30 1027-34.2	2 127-275	.462	11-51	.216	101-120	.842	43-104	147-4.9	57-0	118	48	1	61	366-12.2	
2017-18	22-22 732-33.3	89-203	.438	15-42	.357	61-73	.836	31-70	101-4.6	42-0	89	37	2	50	254-11.5	~ 1
TOTAL	85-52 2516-29.6	5 297-663	.448	40-145	.276	212-253	.838	94-242	336-4.0	171-0	280	137	4	167	846-10.0	31



JAIDA ROPER • 5-6 • GUARD • SOPHOMORE

MEMPHIS, TENN. (HOUSTON HS)

2017-18 (Sophomore)

- Started her second game of the season against Vanderbilt.
- Grabbed a career-high six rebounds in the win over Florida.
- Played a career-high 32 minutes vs. Georgia, adding eight points.
- Made her third career start and first of the season against No. 3 Louisville, adding nine points and two dimes.
- Played a then-career-high 29 minutes at FGCU, adding 11 points and a career-high two steals.
- Recorded a career-high three made 3s against No. 9 Baylor.
- Dished out a season-high five assists, plus had career highs with 5 rebounds and 2 blocks vs. Marshall on Nov. 26.
- Has scored in double-digits in six games this season after not scoring in double-figures a single time last season.
- Recorded a career-high scoring in each of her first three games this season.
- Added a career-high 14 points on 5-of-10 shooting against Montana on Nov. 16.
- Also recorded a career-high five rebounds at Montana.
- Played a career-high 26 minutes in the win over Montana.
- Went 5-of-5 from the floor in the win over GWU.

		Rope	r's 2017	7-18 G	ame-by	-Game	Statis	tics			
Opponent	Min	FG-A	3PT-A	FT-A	O-D-T	PF	А	то	BS	ST	PTS
vs. Sacramento St.	21	3-6	1-2	2-2	2-0-2	2	3	1	1	0	9
vs. Gardner-Webb	25	5-5	0-0	0-0	0-1-1	3	2	0	0	0	10
at Montana	26	5-10	1-5	3-3	1-4-5	1	3	3	0	1	14
at Washington St.	21	1-6	0-1	2-3	2-1-3	1	2	2	1	0	4
vs. Morehead St.	25	3-6	0-1	4-7	0-2-2	4	3	2	0	1	10
vs. Marshall	22	0-5	0-1	1-2	0-5-5	0	5	1	2	0	1
at Baylor	24	4-7	3-4	1-4	0-0-0	0	1	1	0	1	12
vs. Tennessee Tech	24	1-5	1-3	4-6	1-3-4	3	6	2	1	1	7
vs. Evansville	23	4-8	0-1	2-5	1-1-2	3	6	1	1	1	10
at FGCU	29	5-8	1-1	0-0	1-3-4	3	2	5	0	2	11
at Miami (Fla.)				DN	P - Coach	's Decisi	on				
vs. Louisville	24*	3-5	1-2	2-2	0-1-1	2	2	3	0	0	9
vs. California	25	2-10	1-2	1-2	0-1-1	2	2	3	0	2	6
at Middle Tennessee	21	1-3	1-2	1-2	0-1-1	1	1	3	0	1	4
vs. Tennessee	32	2-7	1-4	0-0	0-4-4	4	2	2	0	1	5
at TAMU	5	1-3	1-1	0-0	0-0-0	2	1	0	0	0	3
vs Georgia	32	2-6	0-1	4-4	0-4-4	5	0	2	0	1	8
at Florida	24	1-7	1-2	0-0	1-5-6	1	1	2	0	0	3
at Vanderbilt	18*	0-4	0-0	3-4	0-2-2	0	2	1	0	1	3
vs. South Carolina	12	1-1	0-0	0-0	0-0-0	1	3	1	0	0	2
vs. Alabama	12	1-3	0-1	0-0	0-0-0	0	2	3	0	1	2
at Arkansas	14	1-2	0-0	3-4	0-2-2	2	2	1	0	1	5
vs. Auburn											
vs. LSU											
at Missouri											
at Mississippi St.											
vs. Arkansas											
at South Carolina											
at Ole Miss											
vs. Mississippi St.											

* Started game

					Jai	da Roper	's Care	er Stats							
Year	GP-GS MIN	FG-FGA	PCT	3FG-FGA	PCT	FT-FTA	PCT	OFF-DEF	TOT-AVG	PF-FO	Α	то	BLK	ST	PTS-AVG
2016-17	32-2 385-12.0	28-88	.318	10-32	.313	17-21	.810	11-18	29-0.9	35-0	39	29	1	12	83-2.6
2017-18	21-2 459-21.9	46-117	.393	13-34	.382	33-50	.660	9-40	49-2.3	40-1	51	39	6	15	138-6.6
TOTAL	53-4 844-15.9	74-205	.361	23-66	.348	50-71	.704	20-58	78-1.5	75-1	90	68	7	27	221-4.2

2017	7_10	East		
2017	/-TO	2605	LL.	ШE

POINTS:	14 at Montana, 11/16/17
FGM:	5, 3x, last at FGCU, 12/08/17
FGA:	10, twice, last vs. Cal, 12/21/17
FTM:	4, 3x, last vs. Georgia, 01/07/18
FTA:	7 vs. Morehead State, 11/22/17
3FGM:	3 at Baylor, 11/30/17
3FGA:	5 at Montana, 11/16/17
O-REBOUNDS: 2, tv	wice, last at Washington State, 11/19/17
D-REBOUNDS:	5, twice, last at Florida, 01/11/18
TOTAL REBOUNDS:	6 at Florida, 01/11/18
Assists:	6, twice, last vs. Evansville, 12/05/17
BLOCKS:	2 vs. Marshall, 11/26/17
STEALS:	2, twice, last vs. Cal, 12/21/17
MINUTES:	32 vs. Georgia, 01/07/18

POINTS:	14 at Montana, 11/16/17
FGM:	5, 3x, last at FGCU, 12/08/17
FGA:	10, twice, last vs. Cal, 12/21/17
FTM:	4, 3x, last vs. Georgia, 01/07/18
FTA:	7 vs. Morehead State, 11/22/17
3FGM:	3 at Baylor, 11/30/17
3FGA:	5 at Montana, 11/16/17
O-REBOUNDS: 2, tw	vice, last at Washington State, 11/19/17
D-REBOUNDS:	5, twice, last at Florida, 01/11/18
TOTAL REBOUNDS:	6 at Florida, 01/11/18
Assists:	6, twice, last vs. Evansville, 12/05/17
BLOCKS:	2 vs. Marshall, 11/26/17
STEALS:	2, twice, last vs. Cal, 12/21/17
MINUTES:	32 vs. Georgia, 01/07/18

E	xtras	5
	17-18	Career
Scored 10+ Points	6	6
Scored 15+ Points	-	-
Scored 20+ Points	-	-
Made 3+ 3FG	1	1
Double-figure Rebounds	-	-
Double-doubles	-	-
3+ Assists	4	9
2+ Steals	1	3
Led UK in Scoring	-	-
Led UK in Rebounds	1	1
Led UK in Assists	6	9
Led UK in Steals	4	5
Led UK in Blocks	3	4



ALYSSA RICE • 6-3 • CENTER • SENIOR

REYNOLDSBURG, OHIO (REYNOLDSBURG HS)

2017-18 (Senior)

- Just one block away from entering Kentucky's top 10 in career blocks.
- Kentucky's leading rebounder this season, grabbing 6.7 per game.
- Averaging a career-high 7.3 points per game in her senior season.
- Added double-digit rebounds against No. 24 Cal with 10, including a season-high five
 offensive boards.
- Played a career-high 33 minutes against No. 3 Louisville, adding eight points, four rebounds, two assists and a team-best one block.
- Recorded her second career double-double against Miami with 11 points and a career-best 12 rebounds.
- Dished out a career-high four assists in the win over Evansville.
- Had a career game vs. Marshall on Nov. 26, posting her first career double-double behind a career-best 19 points and career-high 10 rebounds.
- Matched a then-career high with 11 points vs. Gardner-Webb to lead UK in scoring.
- Led UK in scoring for the first time in her career against Gardner-Webb.
- Named one of 20 centers nationally to the Lisa Leslie Award Watch List.

		Rice'	s 2017-	18 Ga	ame-by-O	Game S	tatisti	cs			
Opponent	Min	FG-A	3PT-A	FT-A	O-D-T	PF	Α	то	BS	ST	PTS
vs. Sacramento St.	17*	2-6	0-0	0-0	3-4-7	2	0	0	1	0	4
vs. Gardner-Webb	22*	5-7	0-0	1-2	1-7-8	2	1	1	2	0	11
at Montana	23*	4-8	0-0	0-1	3-6-9	3	0	0	1	0	8
at Washington St.	30*	4-10	0-0	1-2	4-4-8	3	0	2	1	0	9
vs. Morehead St.	20*	3-5	0-0	1-2	2-6-8	2	3	1	1	1	7
vs. Marshall	24*	8-11	0-0	3-4	5-5-10	2	1	1	2	0	19
at Baylor	16*	1-6	0-0	0-0	3-2-5	2	0	0	1	0	2
vs. Tennessee Tech	15*	2-3	0-0	3-4	2-4-6	1	1	2	0	0	7
vs. Evansville	19*	6-10	0-0	2-3	2-3-5	1	4	0	1	1	14
at FGCU	25*	5-12	0-0	1-3	4-4-8	3	0	2	1	1	11
at Miami (Fla.)	31*	4-8	0-0	3-4	4-8-12	5	0	2	1	0	11
vs. Louisville	33*	3-8	0-0	2-4	1-3-4	4	2	4	1	0	8
vs. California	31*	0-6	0-0	4-6	5-5-10	3	1	2	1	2	4
at Middle Tennessee	32*	4-6	0-0	3-4	2-6-8	5	2	2	4	1	11
vs. Tennessee	27*	3-6	0-0	0-2	4-4-8	3	1	0	0	0	6
at TAMU	33*	5-8	0-0	0-0	4-4-8	4	0	1	0	0	10
vs Georgia	15*	0-1	0-0	0-0	0-3-3	3	0	1	2	0	0
at Florida	18*	0-2	0-0	0-0	1-2-3	1	1	0	0	0	0
at Vanderbilt	19*	3-7	0-0	2-2	3-3-6	4	0	1	0	0	8
vs. South Carolina	16*	0-1	0-0	0-2	4-1-5	2	1	2	0	0	0
vs. Alabama	13*	3-4	0-0	0-0	0-3-3	4	2	2	2	0	6
at Arkansas	17*	1-2	0-0	2-4	1-2-3	4	1	1	0	1	4
vs. Auburn											
vs. LSU											
at Missouri											
at Mississippi St.											
vs. Arkansas											
at South Carolina											
at Ole Miss											
vs. Mississippi St.											

* Started game

						Aly	'ssa Rice'	s Caree	er Stats							
Year	GP-GS	MIN	FG-FGA	PCT	3FG-FGA	PCT	FT-FTA	PCT	OFF-DEF	TOT-AVG	PF-FO	Α	то	BLK	ST	PTS-AVG
2014-15	34-11	484-14.2	32-89	.360	0-0	.000	36-57	.632	37-54	91-2.7	98-3	7	37	24	9	100-2.9
2015-16	26-2	246-9.5	22-50	.440	0-0	.000	18-32	.563	27-34	61-2.3	54-1	6	23	11	3	62-2.4
2016-17	33-30	718-21.8	55-134	.410	0-0	.000	28-52	.538	58-90	148-4.5	95-5	24	39	22	11	138-4.2
2017-18	22-22	496-22.5	66-137	.482	0-0	.000	28-49	.571	58-89	147-6.7	64-2	21	27	22	7	160-7.3
TOTAL	115-65	1944-16.9	175-410	.427	0-0	.000	110-190	.579	180-267	447-3.9	311-11	58	126	79	30	460-4.0

2017-18 Season Highs

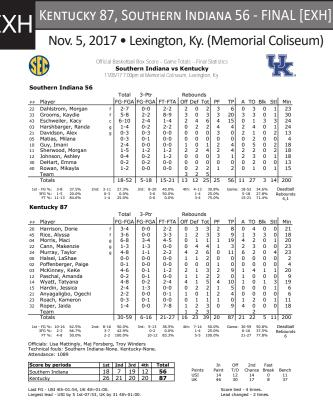
POINTS:	19 vs. Marshall, 11/26/17
FGM:	8 vs. Marshall, 11/26/17
FGA:	11 vs. Marshall, 11/26/17
FTM:	4 vs. Cal, 12/21/17
FTA:	6 vs. Cal, 12/21/17
3FGM:	-
3FGA:	-
O-REBOUNDS:	5, twice, last vs. Cal, 12/21/17
D-REBOUNDS:	8 at Miami, 12/10/17
TOTAL REBOUNDS:	12 at Miami, 12/10/17
Assists:	4 vs. Evansville, 12/05/17
BLOCKS:	4 at MTSU, 12/28/17
STEALS:	2 vs. Cal, 12/21/17
MINUTES:	33 vs. Louisville, 12/17/17

POINTS:	19 vs. Marshall, 11/26/17
FGM:	8 vs. Marshall, 11/26/17
FGA:	11 vs. Marshall, 11/26/17
FTM:	4, 3x, last vs. Cal, 12/21/17
FTA:	8 vs. Albany, 11/12/16
3FGM:	-
3FGA:	-
O-REBOUNDS:	5, 3x, last vs. Cal, 12/21/17
D-REBOUNDS:	8 at Miami, 12/10/17
TOTAL REBOUNDS:	12 at Miami, 12/10/17
Assists:	4 vs. Evansville, 12/05/17
BLOCKS:	4 at MTSU, 12/28/17
STEALS:	2, 4x, last vs. Cal, 12/21/17
MINUTES:	33 vs. Louisville, 12/17/17

E	xtras	5
Scored 10+ Points	17-18	Career
Scored 15+ Points	6	9
Scored 20+ Points	1	1
Made 3+ 3FG Double-figure Rebounds Double-doubles	- - 2 2	- - 2 2
3+ Assists	1	2
2+ Steals	-	1
Led UK in Scoring	2	2
Led UK in Rebounds	7	8
Led UK in Assists	-	-
Led UK in Steals	2	13
Led UK in Blocks	11	24

2017-18 GAME REVIEWS

1



Notables: Kentucky opened the game on an 11-1 run and went on a 12-0 run midway through the second ... The Wildcats held USI to just seven points in the second quarter ... Junior guard Maci Morris led Kentucky in scoring with 19 points to go along with four assists ... Kentucky's bench outscored USI's 37-11... The Wildcats allowed just four USI points to come off of layups and just 14 points in the paint.

6		20	1	7 • I	exi	ngto	n,	Ky.	(∿	1er	no	ria	l Coli
2				Gard	Box Scor ner-We m at Memo	bb vs l	Kent	ucky		CS			k
Ga	rdner-Webb 34 •	1-1											
				Total	3-Ptr			ounds	يا مو	-			
14	Player Tibbs, Celia			1-4	FG-FGA 0-0	1-2	2	Def To		TP 3		0 Blk 0 3	Stl Min 2 23
14	Huntsman, Tierra		c g	9-19	3-6	0-0	ĺó	3		21		20	0 36
10	Plentovich, Savanr	hah	9	1-6	0-1	2-2	۱ŏ		5 2	4		3 0	0 27
20	Stanford, Ky'Asia	lan	9	1-7	0-1	0-2	۱ŏ		1 1	2		5 0	0 36
25	Hill, Alexus		9	2-8	0-1	0-2	1		2 3	4		3 1	0 24
01	Stainer, Kate			0-0	0-0	0-0	0	0		0	0	0 0	0 2
02	Kelley, Taylor			0-2	0-1	0-0	0	0	0 0	0	0	0 0	0 2
05	Plentovich, Carley			0-2	0-1	0-0	0		1 0	0		0 0	0 11
22	Lee, Nia			0-1	0-0	0-0	0		0 1	0		1 0	0 12
32	Pointer, Morgan			0-2	0-2	0-0	0		3 1	0		1 1	0 17
34	Hueston, Alexis			0-3	0-2	0-0	0		1 1	0		1 0	0 8
44	Wiegand, Corinna			0-1	0-0	0-0	0		1 0	0	0	0 0	0 2
_	Team Totals			14-55	3-15	3-8	5	23 2		34	7 1	6 5	2 200
		2nd: 2-		14.3%	3rd: 6-15	40.0%		1-14	7 1%		14-55	25.5%	
13	3FG %: 2-4 50.0% FT %: 0-0 0.0%	0	-4 -2	0.0%	1-2 1-2	50.0% 50.0%	401.	0-5 2-4	0.0%	Game	3-15 3-8	20.0%	Rebound
Ke	entucky 72 • 2-0			_									
				Total	3-Ptr			ounds		mal			ميا بي
22	Player			FG-FGA	FG-FGA	FT-FTA		Def To		TP 5		O Blk	
20	Harrison, Dorie Cann, Makenzie		f f	2-12 4-7	0-0 2-4	1-2 0-0	4	1 3	51 71	10		$ \begin{array}{ccc} 0 & 0 \\ 1 & 1 \end{array} $	0 21 1 24
			c	5-7	0-0	1-2	1		B 2	11		1 2	0 22
22			9	4-13	0-5	2-2	1	9 1		10		2 3	1 32
22 45 04	Rice, Alyssa Morris, Maci		э		0-3	2-2	l ô	4 4		8		0 0	1 25
45	Morris, Maci		a	3-12									
45 04			g	3-12 0-0	0-0	0-0	l ő	0 1	0 0	0	1	0 0	0 2
45 04 24	Morris, Maci Murray, Taylor		9					2	7 1	0		0 0 1 0	0 2 0 18
45 04 24 00	Morris, Maci Murray, Taylor Halsel, LaShae McKinney, KeKe Paschal, Amanda		g	0-0 3-9 2-4	0-0 1-3 0-1	0-0 0-0 0-0	051	2	71 51	7 4	0 2	1 0 0 0	0 18 0 15
45 04 24 00 03	Morris, Maci Murray, Taylor Halsel, LaShae McKinney, KeKe Paschal, Amanda Hardin, Jessica		g	0-0 3-9 2-4 1-2	0-0 1-3 0-1 1-2	0-0 0-0 0-0 0-0	0 5 1 0	2 4 1	7 1 5 1 1 1	7 4 3	0 2 1	1 0 0 0 0 0	0 18 0 15 0 7
45 04 24 00 03 12 15 23	Morris, Maci Murray, Taylor Halsel, LaShae McKinney, KeKe Paschal, Amanda Hardin, Jessica Roach, Kameron		g	0-0 3-9 2-4 1-2 2-2	0-0 1-3 0-1 1-2 0-0	0-0 0-0 0-0 0-0 0-0	0 5 1 0 0	2 4 1 2	7 1 5 1 1 1 2 1	7 4 3 4	0 2 1 0	1 0 0 0 0 0 2 0	0 18 0 15 0 7 0 9
45 04 24 00 03 12 15	Morris, Maci Murray, Taylor Halsel, LaShae McKinney, KeKe Paschal, Amanda Hardin, Jessica Roach, Kameron Roper, Jaida		g	0-0 3-9 2-4 1-2	0-0 1-3 0-1 1-2	0-0 0-0 0-0 0-0	0 5 1 0 0 0	2 4 1 2	7 1 5 1 1 1 2 1 1 3	7 4 3	0 2 1 0	1 0 0 0 0 0	0 18 0 15 0 7
45 04 24 00 03 12 15 23	Morris, Maci Murray, Taylor Halsel, LaShae McKinney, KeKe Paschal, Amanda Hardin, Jessica Roach, Kameron Roper, Jaida Team		9	0-0 3-9 2-4 1-2 2-2 5-5	0-0 1-3 0-1 1-2 0-0 0-0	0-0 0-0 0-0 0-0 0-0 0-0	0 5 1 0 0 0 1	2 4 1 2 1 2	7 1 5 1 1 1 2 1 1 3 3	7 4 3 4 10	0 2 1 0 2	1 0 0 0 0 0 2 0 0 0	0 18 0 15 0 7 0 9 0 25
45 04 24 00 03 12 15 23 32	Morris, Maci Murray, Taylor Halsel, LaShae McKinney, KeKe Paschal, Amanda Hardin, Jessica Roach, Kameron Roper, Jaida Team Totals			0-0 3-9 2-4 1-2 2-2 5-5 31-73	0-0 1-3 0-1 1-2 0-0 0-0 0-0 4-18	0-0 0-0 0-0 0-0 0-0 0-0 0-0	0 5 1 0 0 0 1 17	2 4 1 2 1 2 36 5	7 1 5 1 1 1 2 1 1 3 3 3 14	7 4 3 4 10 72	0 2 1 0 2 14	1 0 0 0 2 0 0 0 7 6	0 18 0 15 0 7 0 9 0 25 3 200
45 04 24 00 03 12 15 23 32	Morris, Maci Murray, Taylor Halsel, LaShae McKinney, KeKe Paschal, Amanda Hardin, Jessica Roach, Kameron Roper, Jaida Team Totals	2nd: 7-		0-0 3-9 2-4 1-2 2-2 5-5	0-0 1-3 0-1 1-2 0-0 0-0	0-0 0-0 0-0 0-0 0-0 0-0 0-0	0 5 1 0 0 0 1 17	2 4 1 2 1 36 5	7 1 5 1 1 1 2 1 1 3 3	7 4 3 4 10 72	0 2 1 0 2	1 0 0 0 0 0 2 0 0 0	0 18 0 15 0 7 0 9 0 25 3 200 Deadba
45 04 24 00 03 12 15 23 32 1s 1s	Morris, Maci Murray, Taylor Halsel, LaShae McKinney, Keke Paschal, Amanda Hardin, Jessica Roach, Kameron Roper, Jaida Team Totals	0 4 Garlanc	-21 -6 -6	0-0 3-9 2-4 1-2 2-2 5-5 31-73 33.3% 0.0% 66.7% ylie Gallor	0-0 1-3 0-1 1-2 0-0 0-0 0-0 4-18 3rd: 7-19 2-5 0-0 way	0-0 0-0 0-0 0-0 0-0 0-0 6-8 36.8% 40.0%	0 5 1 0 0 0 1 17	2 4 1 2 36 5	7 1 5 1 1 1 2 1 1 3 3 3 14 52.6% 33.3%	7 4 3 4 10 72	0 2 1 0 2 14 14 31-73 4-18	1 0 0 0 0 0 2 0 0 0 7 6 42.5%	0 18 0 15 0 7 0 9 0 25 3 200 a Deadba
45 04 24 00 03 12 15 23 32 1s 1s 1s 0ff Teo Att	Morris, Maci Murray, Taylor Halsel, LaShae McKinney, KeKe Paschal, Amanda Hardin, Jessica Roach, Kameron Roper, Jaida Team Totals 176 %: 7:4 \$250% 176 %: 7:4 \$200% 176 %: 7:4 \$200% 176 %: 7:4 \$200% cials: Gina Cross, Brian hincal fouls: Gardner-We endance: 4256	0 4 Garlanc ebb-Noi	-21 -6 -6 1, K ne.	0-0 3-9 2-4 1-2 2-2 5-5 31-73 33.3% 66.7% ylie Gallor Kentucky	0-0 1-3 0-1 1-2 0-0 0-0 4-18 3rd: 7-19 2-5 0-0 way -None.	0-0 0-0 0-0 0-0 0-0 0-0 0-0 6-8 36.8% 40.0%	0 5 1 0 0 0 1 17	2 4 1 2 36 5	7 1 5 1 1 1 2 1 1 3 3 3 14 52.6% 33.3%	7 4 3 4 10 72 Game	0 2 1 0 2 14 14 31-73 4-18 6-8	1 0 0 0 2 0 0 0 7 6 42.5% 22.2% 75.0%	0 18 0 15 0 7 0 9 0 25 3 200 a Deadba
45 04 24 00 03 12 15 23 32 15 23 32 15 23 32	Morris, Maci Murray, Taylor Halsel, LaShae McKinney, KeKe Paschal, Amanda Hardin, Jessica Roach, Kameron Roper, Jaida <u>Team</u> <u>Totals</u>	0 4 Garlanc ebb-Noi	-21 -6 -6 1, K ne.	0-0 3-9 2-4 1-2 2-2 5-5 31-73 33.3% 0.0% 66.7% ylie Gallor	0-0 1-3 0-1 1-2 0-0 0-0 4-18 3rd: 7-19 2-5 0-0 way -None.	0-0 0-0 0-0 0-0 0-0 0-0 6-8 36.8% 40.0%	0 5 1 0 0 0 1 17	2 4 1 2 36 5	7 1 5 1 1 1 2 1 1 3 3 3 3 14 52.6% 33.3% 0.0%	7 4 3 4 10 72 Game	0 2 1 0 2 14 31-73 4-18 6-8	1 0 0 0 2 0 0 0 7 6 42.5% 22.2% 75.0%	0 18 0 15 0 7 0 9 0 25 3 200 Deadba Rebound

Notables: Kentucky went on two 19-0 runs in the game, one in the first half and one in the second ... UK allowed only four points from GWU in both the second and fourth quarters ... Ten different Wildcats scored in the game ... Kentucky outrebounded GWU, 53-28 ... UK's bench outscored the Runnin' Bulldogs' 28-0 ... UK held its opponent to less than 40 points for the first time since Dec. 18, 2016 (36 by Radford).

Kentucky 101, Sacramento St. 70 - FINAL

Nov. 10, 2017 • Lexington, Ky. (Memorial Coliseum)

4	D OI	fficial	Basketbal	Box Scor	e Game	Totals	s Fir	nal S	tatist	ics				Ľ	T
	17		Sacrar	nento S	State vs	Kei	ntuc	кy						4	24
V		11/1	0/17 7:00p	m at Mem	orial Colis	eum, l	Lexin	gton.	Ky.					۲	52
6-	cramento State 70 •	0-1													
34		0-1	Total	3-Ptr		Ret	boun	de							
**	Player			FG-FGA	ET-ETA		Def		PF	TP	A	то	Blk	Sti	м
30	Doughty, Kyhonta	f	6-9	0-0	0-0	2	1	3	3	12	0	0	1	1	2
32	Friend, Hannah	f	6-13	3-6	4-5		4	5	5	19	ō	3	ō	1	2
32 04	Dawson, Justyce	q	2-10	0-3	1-2	5	0	5	2	19	5	2	0	1	3
11	Degraffenreid, Dana	g	2-8	0-4	6-9		4	5	3	10	4	4	1	2	2
22	Johnson, Maranne	9	6-19	1-6	0-0	3	6	9	4	13	3	2	ō	1	3
03	Scott, Tiara	g	2-6	0-2	0-0		1	1	3	4	2	1	ŏ	1	1
05	Johnson, Tiana		1-4	1-4	0-0	۱ŏ	î	1	ő	3	õ	1	1	1	1
12	Weibel, Anna		0-0	0-0	0-0	۱ŏ	ō	ō	ő	õ	ő	Ô	ō	Ô	-
14	Harris, Quayonna		0-2	0-0	0-0	۱ŏ	3	3	1	ŏ	1	1	ŏ	õ	
33	Nicholas, Kennedy		1-1	0-0	2-2		3	4	â	4	Ô	1	1	ŏ	2
22	Team		1-1	0.0	²⁻²		2	6	4	4	0	1	1	0	- 2
	Totals		26-72	5-25	13-18	17	25	42	25	70	15	16	4	8	20
	10(113		20 72	1 5 25	115 10	1 1 /	25	74	25	70	15	10	-		
1st	- FG %: 8-18 44.4% 2nd: 3FG %: 2-7 28.6%	7-22	31.8%	3rd: 5-13 1-3	38.5% 33.3%	4th:	: 6-19 1-8		1.6%	Gam	e: 26-		36.1%		Dead ebou
	FT %: 6-8 75.0%	3-6	50.0%	2-2	100.0%		2-2		0.0%		13		72.2%	к	200L
×~	ntucky 101 • 1-0														.,
re	Intucky 101 • 1-0		Total	3-Ptr		0.1	boun								
	Discourse		FG-FGA				Def		PF	TO		то		Sti	
\$\$	Player		4-11	0-0	FT-FTA 2-5					TP 10	A 3	TO	Blk 1	0	M
20	Harrison, Dorie	f				2	7	9	3			2			
22	Cann, Makenzie	f	6-9	4-6	1-1	3	3	6	1	17	1	2	0	0	2
45	Rice, Alyssa	c	2-6	0-0	0-0	3	4	7	2	4	0	0	1	0	1
04	Morris, Maci	g	4-8 8-12	2-3	2-2	1	5	4	3	12		1	0	1	2
24	Murray, Taylor	g							0	22	3				
00	Halsel, LaShae		0-0	0-0	0-0	0	1	1	1	0	0	0	0	0	1
03	McKinney, KeKe		1-5	0-3	1-2		0	6	0	5	2	0	0	2	1
12	Paschal, Amanda										0				
14	Wyatt, Tatyana		5-6	1-2	2-3		2	2	2	13	-	1	0	1	1
15	Hardin, Jessica		0-0	0-0	0-0	0	0	0	0	0	1	1	0	0	
23	Roach, Kameron		1-5	0-0	4-4	1	1	2	0	6	3	2	1	1	1
32	Roper, Jaida		3-6	1-2	2-2	2	0		2	9	3	1	1	0	2
	Team Totals		35-70	9-20	22-28	14		2 42	16	101	10	11	5	6	20
	rotais		122-10	1 9-20	22-28	1 14	20	42	10	101	110	11	Э	o	20
1st		8-15	53.3% 75.0%	3rd: 8-17		4th:	9-18	5 51	0.0%	Gam	e: 35		50.0%		Dead
	3FG %: 3-5 60.0% FT %: 8-9 88.9%	3-4 6-6	75.0%	0-5 6-8	0.0%		3-6 2-5).0%).0%		9- 22-		45.0% 78.6%	R	ebou 1,:
Offic	ials: Tina Napier, Missy Bro	oke B	In an Entr	rlino											-,-
	nical fouls: Sacramento Sta														
	ndance: 4313			,											
	ro by poriods	1st	2nd 3rd	1 4th	Total				In	0	"	2nd	Fa		
	re by periods ramento State	1st 24	2nd 3rd 18 13		70		Point	s	Pain	t T/	0 0	hanc	e Bre	ak	Ben
	tucky	31	25 22		101		SAC		40	ģ	9	7)	11
<u>rreu</u>	LUCKY	11	23 22	. 1 2 3	101		UK		48	1	8	17		1	36
Last	FG - SAC 4th-01:12, UK 4th-01	1:26.								Score t	ied - ·	4 tim	es.		
	est lead - SAC by 2 1st-09:28,		32 4th-01	26.						Lead ch					

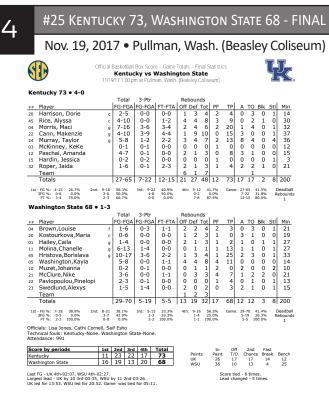
Notables: Kentucky won its ninth straight home opener with a dominating performance against Sacramento State ... The Wildcats scored a program-record 31 first-quarter points ... All five Kentucky newcomers that played in the game scored ... Taylor Murray paced the Wildcats' scoring efforts with 22 points on 8-of-12 shooting ... Makenzie Cann posted 17 points in the contest, going 4-of-6 from beyond the arc ... The Wildcats' bench outscored Sacramento State's, 36-11.




Notables: After being tied 27-27 at halftime, Kentucky came out of the locker room and outscored the Griz 44-27 in the second half ... Taylor Murray led the Wildcats in scoring, rebounds, assists and steals, recording her third career double-double ... UK recorded its second-most 3s in a game this season, going 8-of-26 from long range ... Kentucky held Montana to just 28.6 percent shooting in the contest.

2017-18 GAME REVIEWS

5



Notables: Kentucky erased an 11-point first-half deficit to mount a come-from-behind win at Washington State ... Maci Morris scored 20 points, including 17 in the second half, to lift UK ... Makenzie Cann recorded her first career double-double with 15 points and 10 rebounds ... Cann hit three 3s in four trips in the second quarter to give the Wildcats momentum heading into the break ... Kentucky is now 3-0 all-time against the Cougars in women's basketball.



Notables: Kentucky used a 20-0 run, its longest of the season, to pull ahead in the second quarter ... In total, UK held Marshall scoreless for 8:31 during that run ... The Wildcats also held Marshall without a single field goal in the fourth quarter, marking the first time Kentucky has accomplished the feat since the four-quarter format began ... Marshall's three points in the fourth quarter marked the lowest opponent total in a single quarter this season.

#22 Kentucky 86, Morehead St. 53 - FINAL

Nov. 22, 2017 • Lexington, Ky. (Memorial Coliseum)

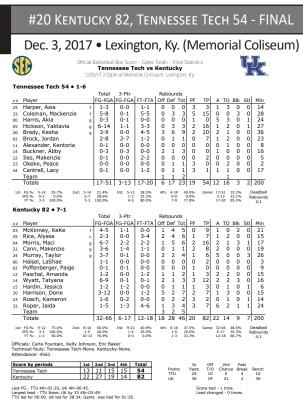
-inc	orehead State 53 • 2-3	Total	3-Ptr		Ret	ound	s						
**	Player	FG-FG	A FG-FGA	FT-FTA	Off	Def T	ot PI	тр	A	то	Blk	Stl	Mir
02	Blaine, Erin	2-6	0-1	4-6	0	5	5 3	3 8	0	2	0	0	20
32		4-13	1-3	4-6	2	4	6 2	13	1	5	1	2	32
22	Mcgowan, Tierra	1-5	0-0	1-2	5	5 1	10 2	2 3	1	2	2	1	30
04	Seward, Darianne	4-13	1-5	0-0	0	0	0 3		1	2	1	2	28
11	Crockett, Miranda		0-0	1-3	4	0	4 3		1	2	0	0	33
01	Jackson, Breuna	1-3	0-2	2-2	1	0	1 2		0	2	0	0	11
20	Todd, Brooke	1-2	0-0	2-2	2	2	4 2		2	0	2	0	20
21	Lopez, Ashlei	2-8	1-6	0-0	0	0	0 0		0	0	0	0	16
25	Norman, Sisalynn	0-1	0-0	0-0	1	0	1 0		0	0	0	0	4
33	St. Louis, Dominique Team	0-1	0-0	0-0	1	0	1 0) 0	1	0	0	0	e
_	Totals	18-66	5 3-17	14-21	19		37 17	53	7	15	6	5	200
1st	- FG %: 4-14 28.6% 2nd: 6-10 3FG %: 1-2 50.0% 1-4 FT %: 3-4 75.0% 2-2		3rd: 3-13 0-1 6-10	0.0%	4th:	5-23 1-10 3-5	21.7% 10.0% 60.0%			17 :	27.3% 17.6% 56.7%		Deadb tebour 5,1
Ke	ntucky 86 • 5-0												
		Total	3-Ptr		Ret	ound	s						
==	Plaver	FG-FG	ALFG-FGA	FT-FTA	Off	Def T	ot PI	тр	ΙA	то	BIk	Stl	Mir
	Harrison, Dorie	2-4	0.0										
20			0-0	1-2	0	3	3 5	; 5	2	2	1	0	12
20		5-8	3-5	1-2 2-2	2	8 1	10 1	. 15	5				
22 45	Cann, Makenzie Rice, Alyssa	5-8 3-5	3-5 0-0	2-2 1-2	2	8 1 6	10 1	15	5	2 2 1	1 1 1	011	29
22 45 04	Cann, Makenzie Rice, Alyssa Morris, Maci	5-8 3-5 7-8	3-5 0-0 5-6	2-2 1-2 0-0	2 2 0	8 1 6 2	10 1 8 2 2 2	15 7 19	5 3 3	2 2 1 2	1 1 1 0	0 1 1 3	29 20 23
22 45 04 24	Cann, Makenzie Rice, Alyssa Morris, Maci Murray, Taylor	5-8 3-5 7-8 1-4	3-5 0-0 5-6 1-1	2-2 1-2 0-0 4-4	2 2 0 1	8 1 6 2 1	10 1 8 2 2 2	15 7 19 7	5 3 3 6	2 2 1 2 1	1 1 1 0 0	0 1 1 3 1	29 20 23 24
22 45 04 24 00	Cann, Makenzie Rice, Alyssa Morris, Maci Murray, Taylor Halsel, LaShae	5-8 3-5 7-8 1-4 1-1	3-5 0-0 5-6 1-1 0-0	2-2 1-2 0-0 4-4 0-0	2 2 0 1 0	8 1 6 2 1 1	10 1 8 2 2 2 1 0	15 7 19 7	5 3 6 1	2 2 1 2 1 1	1 1 0 0 0	0 1 1 3 1 0	29 20 23 24
22 45 04 24 00 02	Cann, Makenzie Rice, Alyssa Morris, Maci Murray, Taylor Halsel, LaShae Poffenberger, Paige	5-8 3-5 7-8 1-4 1-1 0-0	3-5 0-0 5-6 1-1 0-0 0-0	2-2 1-2 0-0 4-4 0-0 0-0	2 2 0 1 0 0	8 1 6 2 1 1 0	10 1 8 2 2 1 1 0	15 7 19 7 0 2	5 3 6 1 0	2 2 1 2 1 1 0	1 1 0 0 0 0	0 1 1 3 1 0 0	29 20 23 24
22 45 04 24 00 02 03	Cann, Makenzie Rice, Alyssa Morris, Maci Murray, Taylor Halsel, LaShae Poffenberger, Paige McKinney, KeKe	5-8 3-5 7-8 1-4 1-1 0-0 2-5	3-5 0-0 5-6 1-1 0-0 0-0 0-1	2-2 1-2 0-0 4-4 0-0 0-0 1-2	2 2 0 1 0 3	8 1 6 2 1 1 3	10 1 8 2 2 1 1 0 6 3	15 7 19 7 19 2 0 2 5	5 3 6 1 0 0	2 2 1 2 1 1 0 2	1 1 0 0 0 0 3	0 1 3 1 0 0 1	29 20 23 24 19
22 45 04 24 00 02 03 12	Cann, Makenzie Rice, Alyssa Morris, Maci Murray, Taylor Halsel, LaShae Poffenberger, Paige McKinney, KeKe Paschal, Amanda	5-8 3-5 7-8 1-4 1-1 0-0 2-5 5-8	3-5 0-0 5-6 1-1 0-0 0-0 0-1 0-1	2-2 1-2 0-0 4-4 0-0 0-0 1-2 1-3	2 2 0 1 0 0 3 1	8 1 6 1 1 0 3	10 1 2 2 1 0 0 1 6 3 2 0	15 7 19 7 19 7 0 2 0 5 11	5 3 6 1 0 2	2 2 1 2 1 1 0 2 0	1 1 0 0 0 3 0	0 1 1 3 1 0 0 1 0	29 20 23 24 19 20
22 45 04 24 00 02 03 12 15	Cann, Makenzie Rice, Alyssa Morris, Maci Murray, Taylor Halsel, LaShae Poffenberger, Paige McKinney, KeKe Paschal, Amanda Hardin, Jessica	5-8 3-5 7-8 1-4 1-1 0-0 2-5 5-8 1-3	3-5 0-0 5-6 1-1 0-0 0-0 0-1 0-1 1-2	2-2 1-2 0-0 4-4 0-0 0-0 1-2 1-3 0-0	2 2 0 1 0 0 3 1 0	8 1 6 2 1 1 0 3 1 1	10 1 8 2 2 1 1 0 6 3 2 0 1 1	15 7 19 7 0 2 0 5 5 11 3	5 3 6 1 0 2 0	2 2 1 2 1 1 0 2 0 0	1 1 0 0 0 3 0 0	0 1 1 3 1 0 0 1 0 0	29 20 23 24 3 19 20 6
22 45 04 24 00 02 03 12	Cann, Makenzie Rice, Alyssa Morris, Maci Murray, Taylor Halsel, LaShae Poffenberger, Paige McKinney, KeKe Paschal, Amanda Hardin, Jessica Roach, Kameron	5-8 3-5 7-8 1-4 1-1 0-0 2-5 5-8	3-5 0-0 5-6 1-1 0-0 0-0 0-1 0-1	2-2 1-2 0-0 4-4 0-0 0-0 1-2 1-3	2 2 0 1 0 0 3 1	8 1 6 1 1 0 3	10 1 2 2 1 0 0 1 6 3 2 0	15 7 19 7 19 2 0 2 0 5 5 11 3 2 2	5 3 6 1 0 2	2 2 1 2 1 1 0 2 0	1 1 0 0 0 3 0	0 1 1 3 1 0 0 1 0	29 20 23 24 19 20 6 14
22 45 04 24 00 02 03 12 15 23	Cann, Makenzie Rice, Alyssa Morris, Maci Murray, Taylor Halsel, LaShae Poffenberger, Paige McKinney, KeKe Paschal, Amanda Hardin, Jessica	5-8 3-5 7-8 1-4 1-1 0-0 2-5 5-8 1-3 1-3	3-5 0-0 5-6 1-1 0-0 0-0 0-1 0-1 1-2 0-0	2-2 1-2 0-0 4-4 0-0 0-0 1-2 1-3 0-0 0-0	2 2 0 1 0 3 1 0 0	8 1 6 2 1 1 0 3 1 1 0	10 1 8 2 2 1 1 0 6 3 2 0 1 1 0 1 6 3 2 0 1 1 0 2	15 7 19 7 19 2 0 2 0 5 5 11 3 2 2	5 3 6 1 0 2 0 0	2 2 1 2 1 1 0 2 0 0 1	1 1 0 0 0 3 0 0 0 0 0	0 1 1 3 1 0 0 1 0 0 0 0 0	29 20 23 24 19 20 6 14
22 45 04 24 00 02 03 12 15 23	Cann, Makenzie Rice, Alyssa Morris, Maci Murray, Taylor Halsel, LaShae Poffenberger, Paige McKinney, KeKe Paschal, Amanda Hardin, Jessica Roach, Kameron Roper, Jaida	5-8 3-5 7-8 1-4 1-1 0-0 2-5 5-8 1-3 1-3	3-5 0-0 5-6 1-1 0-0 0-1 0-1 1-2 0-0 0-1	2-2 1-2 0-0 4-4 0-0 0-0 1-2 1-3 0-0 0-0	2 2 0 1 0 3 1 0 0 0 0	8 1 6 2 1 1 0 3 1 1 0 2 2 2	10 1 8 2 2 1 1 0 6 3 2 0 1 1 0 2 2 0 1 1 0 2 2 4	15 7 19 0 2 0 2 0 3 5 0 11 3 2 2 10	5 3 6 1 0 2 0 3	2 2 1 2 1 1 0 2 0 0 1	1 1 0 0 0 3 0 0 0 0 0	0 1 1 3 1 0 0 1 0 0 0 0 0	29 20 23 24 19 20 6 14 25
22 45 04 24 00 02 03 12 15 23 32	Cann, Makenzie Rice, Alyssa Morris, Maci Halsel, LaShae Poffenberger, Paige McKinney, Keke Paschal, Amanda Hardin, Jessica Roach, Kameron Roper, Jaida Team	5-8 3-5 7-8 1-4 1-1 0-0 2-5 5-8 1-3 1-3 3-6 31-55	3-5 0-0 5-6 1-1 0-0 0-1 0-1 1-2 0-0 0-1	2-2 1-2 0-0 4-4 0-0 0-0 1-2 1-3 0-0 0-0 4-7 14-22	2 2 0 1 0 3 1 0 0 0 1	8 1 6 1 1 0 3 1 1 0 2 2 30 4 9-11 1-1	10 1 8 2 2 1 1 0 6 3 7 0 1 1 0 1 6 3 2 0 1 1 0 2 2 4 3	15 7 19 0 2 0 2 0 19 7 0 2 0 2 0 19 0 2 0 2 10 11 3 2 2 10 2 8 6 an	5 3 6 1 0 0 2 0 0 3 25 **********************************	2 2 1 2 1 1 2 1 1 2 0 0 0 1 2 2 1 4 	1 1 0 0 0 0 3 0 0 0 0 0	0 1 1 3 1 0 0 1 0 0 1 0 0 1 8	12 29 20 23 24 35 20 20 20 20 20 20 20 20 20 20 20 20 20
22 45 04 24 00 02 03 12 15 23 32 1st Offic Tecl	Cann, Makenzie Rice, Alyssa Morris, Taylor Halsel, LaShae Poffenberger, Paige McKinney, Keke Paschal, Amanda Hardin, Jessica Roach, Kameron Roper, Jaida Team Totals	5-8 3-5 7-8 1-4 1-1 0-0 2-5 5-8 1-3 1-3 3-6 31-55 3.9% 50.0% 50.0% 50.0%	3-5 0-0 5-6 1-1 0-0 0-0 0-1 0-1 1-2 0-0 0-1 0-1 3rd: 5-11 2-3 7-12 9y Bird	2-2 1-2 0-0 4-4 0-0 0-0 1-2 1-3 0-0 0-0 4-7 14-22	2 2 0 1 0 0 3 1 0 0 0 1 10	8 1 6 1 1 0 3 1 1 0 2 2 30 4 9-11 1-1	10 1 8 2 2 1 1 0 0 1 6 3 2 0 1 1 0 1 6 3 2 0 1 1 0 2 2 4 3 4 0 22 81.8%	15 7 19 0 2 0 2 0 19 7 0 2 0 2 0 19 0 2 0 2 10 11 3 2 2 10 2 8 6 an	5 3 6 1 0 0 2 0 0 3 25 **********************************	2 2 1 2 1 1 2 1 1 2 0 0 0 1 2 2 1 4 	1 1 1 0 0 0 0 0 0 0 0 0 0 0 0 0 0 0 0 0	0 1 1 3 1 0 0 1 0 0 1 0 0 1 8	29 20 23 24 19 20 6 14 29 200 200 200 200 200 200
22 45 04 24 00 02 03 12 15 23 32 1st 0ffie Tecl Atte	Cann, Makenzie Rice, Alyssa Morris, Taylor Halsel, LaShae Poffenberger, Paige McKinney, KeKe Paschal, Amanda Hardin, Jessica Roach, Kameron Roper, Jaida Team Totals	5-8 3-5 7-8 1-1 0-0 2-5 5-8 1-3 3-6 31-55 3.8-9% 60.0% 50.0% 50.0% 50.0% 1-3 3-6 31-55 5.8 1-3 3-6 31-55 5.8 1-3 3-6 1-3 1-3 3-6 1-3 1-3 3-6 1-3 1-3 1-3 1-3 1-3 1-3 1-3 1-3	3-5 0-0 5-6 1-1 0-0 0-0 0-1 0-1 1-2 0-0 0-1 0-1 3rd: 5-11 2-3 7-12 9y Bird	2-2 1-2 0-0 4-4 0-0 0-0 1-2 1-3 0-0 0-0 4-7 14-22	2 2 0 1 0 0 3 1 0 0 0 1 10	8 1 6 1 1 0 3 1 1 0 2 2 30 4 9-11 1-1	10 1 8 2 2 2 1 1 0 0 1 6 3 2 0 1 0 2 2 3 40 22 81.08 9100.09	152 72 192 792 199 70 22 199 70 20 20 20 20 20 20 20 20 20 20 20 20 20	533 361 002 003 25 25 me: 31: 10 14	2 2 1 2 1 1 1 0 2 0 0 1 2 2 1 1 2 1 1 1 1	1 1 1 0 0 0 0 0 0 0 0 0 0 0 0 0 0 0 0 0	0 1 1 3 1 0 0 1 0 0 1 1 8 8	29 20 23 24 19 20 6 14 29 200 200 200 200 200 200

Notables: The Wildcats raced out to a quick 18-7 lead, using a 12-2 run to begin the game ... UK built up its largest first-half lead of the season, ahead 26 points in the first half ... Kentucky matched its largest overall lead of the season as it took a 38-point lead in the fourth quarter ... UK had 31 made field goals on 25 assists ... It was the first time Kentucky has had 20+ assists in a game this season.

			Centuck	y vs Ba	aylor						ן	HZ
1 Kentucky 63 • 6-1 #	1/30/1	77p.n	1. at Fe	rrell Ce	nter	(Wa	со, Те	exas)			
Kentucky 05 • 0-1 #	20/22	Total	3-Ptr			ounds						
ss Player			FG-FGA					TP		TO		
 McKinney, KeKe Rice, Alyssa 	f	0-2	0-1	0-0	0		1 2 5 3	0	1	0	0	0 15
45 Nice, Alyssa 04 Morris, Maci	g	7-17	5-8	3-6			5 2	22	Ő	3	ō	0 35
22 Cann, Makenzie	9	4-8	2-3	0-0	1	õ	1 1	10	ō	3	1	0 33
24 Murray, Taylor	9	1-4	0-0	8-8	2		6 1	10	5	4	0	1 33
12 Paschal, Amanda		0-2	0-0	0-2	2		3 1	0	3	0	0	0 17
14 Wyatt, Tatyana 20 Harrison, Dorie		1-7 1-6	1-3 0-0	0-2 2-4	3		4 4 7 1	3	0	2	0 1	0 13
32 Roper, Jaida		4-7	3-4	1-4				12	1	1	0	1 24
Team			5.		3		4	**	-	î	Ŭ	
Totals		19-59	11-19	14-26	17	19 3	6 15	63	11	15	3	2 200
1st - FG %: 6-15 40.0% 3FG %: 5-8 62.5% FT %: 0-0 0.0% Baylor 90 ● 6-1 #9/9	2nd: 7-13 1-3 2-6	53.8% 33.3% 33.3%	3rd: 0-13 0-1 6-12	0.0% 0.0% 50.0%	4th:	6-18 5-7 6-8	33.3% 71.4% 75.0%	Gam	e: 19- 11- 14-	19 5	2.2% 7.9% 3.8%	Deadball Rebounds 6,1
Daylor 50 - 0 1 # 5/												
		Total	3-Ptr	·		ounds						
		FG-FGA	FG-FGA		Off I	Def To	t PF	TP		TO		Stl Min
01 Cohen, Dekeiya	f	FG-FGA 5-9	FG-FGA 0-0	0-2	Off I 3	Def To	nt PF 9 2	10	1	3	1	3 30
01 Cohen, Dekeiya 15 Cox, Lauren	f	FG-FGA	FG-FGA		Off I	Def To 6 7	t PF					
01 Cohen, Dekeiya 15 Cox, Lauren	f	FG-FGA 5-9 6-14	FG-FGA 0-0 0-1 0-0 3-4	0-2 1-2 3-4 3-4	0ff 1 3 2 1 1	0ef To 6 7 5 2	ot PF 9 2 9 3 6 2 3 3	10 13 13 20	1 3 2 3	3 0 4 4	1 1 3 1	3 30 1 34 0 24 0 28
01 Cohen, Dekeiya 15 Cox, Lauren 21 Brown, Kalani 04 Wallace, Kristy 24 Chou, Natalie	f c	FG-FGA 5-9 6-14 5-6 7-9 1-7	FG-FGA 0-0 0-1 0-0 3-4 1-5	0-2 1-2 3-4 3-4 0-0	Off 1 2 1 1 1	Def To 6 7 5 2 4	et PF 9 2 9 3 6 2 3 3 5 0	10 13 13 20 3	1 3 2 3 3	3 0 4 4 1	1 1 3 1	3 30 1 34 0 24 0 28 1 23
01 Cohen, Dekeiya 15 Cox, Lauren 21 Brown, Kalani 04 Wallace, Kristy 24 Chou, Natalie 02 Richards, Didi	f c g	FG-FGA 5-9 6-14 5-6 7-9 1-7 0-1	FG-FGA 0-0 0-1 0-0 3-4 1-5 0-0	0-2 1-2 3-4 3-4 0-0 0-0	0ff 1 2 1 1 1 1	Def To 6 7 5 2 4 0	et PF 9 2 9 3 6 2 3 3 5 0 1 2	10 13 13 20 3 0	1 2 3 3 2	3 0 4 4 1 0	1 3 1 1 0	3 30 1 34 0 24 0 28 1 23 0 9
01 Cohen, Dekeiya 15 Cox, Lauren 21 Brown, Kalani 04 Wallace, Kristy 24 Chou, Natalie 20 Richards, Didi 03 Oliver, Trinity	f c g	FG-FGA 5-9 6-14 5-6 7-9 1-7 0-1 1-1	FG-FGA 0-0 0-1 0-0 3-4 1-5 0-0 0-0	0-2 1-2 3-4 3-4 0-0 0-0 0-0	0ff 1 3 2 1 1 1 1 1 0	Def To 6 7 5 2 4 0 0	t PF 9 2 9 3 6 2 3 3 5 0 1 2 0 0	10 13 13 20 3 0 2	1 2 3 3 2 0	3 0 4 4 1 0 0	1 3 1 1 0 0	3 30 1 34 0 24 0 28 1 23 0 9 0 3
01 Cohen, Dekeiya 15 Cox, Lauren 21 Brown, Kalani 04 Wallace, Kristy 24 Chou, Natalie 27 Richards, Didi 20 Oliver, Trinity 21 Morris, Alexis	f c g	FG-FGA 5-9 6-14 5-6 7-9 1-7 0-1	FG-FGA 0-0 0-1 0-0 3-4 1-5 0-0	0-2 1-2 3-4 3-4 0-0 0-0	0ff 1 2 1 1 1 1	Def To 6 7 5 2 4 0 0 1	et PF 9 2 9 3 6 2 3 3 5 0 1 2	10 13 13 20 3 0	1 2 3 3 2	3 0 4 4 1 0	1 3 1 1 0	3 30 1 34 0 24 0 28 1 23 0 9
01 Cohen, Dekeiya 15 Cox, Lauren 21 Brown, Kalani 04 Wallace, Kristy 24 Chou, Natalie 03 Oliver, Trinity 11 Morris, Alexis	f c g	FG-FGA 5-9 6-14 5-6 7-9 1-7 0-1 1-1 5-11	FG-FGA 0-0 0-1 0-0 3-4 1-5 0-0 0-0 1-3	0-2 1-2 3-4 3-4 0-0 0-0 0-0 4-4	Off 1 3 2 1 1 1 1 1 0 0 0 2	Def To 6 7 5 2 4 0 0 1 0 4	tt PF 9 2 9 3 6 2 3 3 5 0 1 2 0 2 6 3	10 13 20 3 0 2 15	1 3 2 3 3 2 0 4	3 4 4 1 0 0 1	1 3 1 1 0 0	3 30 1 34 0 24 0 28 1 23 0 9 0 3 1 22
01 Cohen, Dekeiya 15 Cox, Lauren 21 Brown, Kalani 04 Wallace, Kristy 24 Chou, Natalie 03 Oliver, Trinity 11 Morris, Alexis 12 Ursin, Moon 12 Landrum, Juicy Team Team	f c g	FG-FGA 5-9 6-14 5-6 7-9 1-7 0-1 1-1 5-11 0-0 5-7	FG-FGA 0-0 0-1 0-0 3-4 1-5 0-0 0-0 1-3 0-0 4-4	0-2 1-2 3-4 3-4 0-0 0-0 0-0 4-4 0-0 0-0	Off 1 3 2 1 1 1 1 1 0 0 0 2 2	Def To 6 7 5 2 4 0 0 1 0 4 0 4 0	pt pF 9 2 9 3 6 2 3 3 5 0 1 2 0 0 1 3 0 2 6 3 2 3	10 13 20 3 0 2 15 0 14	1 2 3 2 0 4 0 3	3 0 4 1 0 0 1 0	1 3 1 0 0 0 1	3 30 1 34 0 24 0 28 1 23 0 9 0 3 1 22 0 4 0 23
or Cohen, Dekeiya 15 Cox, Lauren 21 Brown, Kalani 24 Brown, Kalani 24 Chou, Natalie 27 Richards, Didi 26 Richards, Didi 20 Oliver, Trinity 21 Morris, Alexis 21 Ursin, Moon 20 Landrum, Juicy <u>Team</u> Totals	f c 9 9	FG-FGA 5-9 6-14 5-6 7-9 1-7 0-1 1-1 5-11 0-0 5-7 35-65	FG-FGA 0-0 0-1 0-0 3-4 1-5 0-0 0-0 1-3 0-0 4-4 9-17	0-2 1-2 3-4 3-4 0-0 0-0 0-0 4-4 0-0 0-0 11-16	Off 1 3 2 1 1 1 1 1 0 0 0 2 2 13	Def To 6 7 5 2 4 0 1 0 1 0 4 0 2 9 4	pt pf 9 2 9 3 6 2 3 3 5 0 1 2 0 0 1 3 0 2 6 3 2 20	10 13 20 3 0 2 15 0 14 90	1 3 3 2 0 4 0 3 2 21	3 0 4 1 0 0 1 0 0 1 3	1 1 1 1 0 0 0 1 8	3 30 1 34 0 24 0 28 1 23 0 9 0 3 1 22 0 4 0 23 6 200
or Cohen, Dekelya 15 Cox, Lauren 21 Brown, Kalani 22 Wallace, Kristy 24 Chou, Natalie 20 Richards, Didi 20 Oliver, Trinity 21 Morris, Alexis 20 Ursin, Moon 20 Landrum, Juicy Team Totals	f c g	FG-FGA 5-9 6-14 5-6 7-9 1-7 0-1 1-1 5-11 0-0 5-7 35-65	FG-FGA 0-0 0-1 0-0 3-4 1-5 0-0 0-0 1-3 0-0 4-4	0-2 1-2 3-4 3-4 0-0 0-0 0-0 4-4 0-0 0-0 11-16	Off 1 3 2 1 1 1 1 1 0 0 0 2 2 13	Def To 6 7 5 2 4 0 0 1 0 4 0 4 0	pt pF 9 2 9 3 6 2 3 3 5 0 1 2 0 0 1 3 0 2 6 3 2 3	10 13 20 3 0 2 15 0 14 90	1 2 3 2 0 4 0 3	3 0 4 1 0 0 1 0 0 1 3 65 5	1 3 1 0 0 0 1	3 30 1 34 0 24 0 28 1 23 0 9 0 3 1 22 0 4 0 23
01 Cohen, Dekeiya 15 Cox, Lauren 15 Cox, Lauren 16 Mallace, Kristy 24 Chou, Natalie 02 Richards, Didi 03 Oliver, Trinity 11 Morris, Alexis 12 Ursin, Moon 12 Ursin, Moon 13 Morris, 24 3476 %: 24 3176 %: 24	f c g g 2nd: 11-16 4-4 3-6 Dickerson	FG-FGA 5-9 6-14 5-6 7-9 1-7 0-1 1-1 5-11 0-0 5-7 35-65 68.8% 100.0% 50.0% , Cameroi	FG-FGA 0-0 0-1 0-0 3-4 1-5 0-0 0-0 1-3 0-0 4-4 9-17 3rd: 8-14 1-4 6-6	0-2 1-2 3-4 3-4 0-0 0-0 0-0 4-4 0-0 0-0 11-16	Off 1 3 2 1 1 1 1 1 0 0 0 2 2 13	Def To 6 7 5 2 4 0 0 1 0 4 0 29 4 29 4 7-14 2-3	pt PF 9 2 9 3 6 2 3 3 5 0 1 2 0 0 1 3 0 2 2 20 50.0% 66.7%	10 13 20 3 0 2 15 0 14 90	1 3 2 3 2 0 4 0 3 2 1 21	3 0 4 1 0 0 1 0 0 1 3 65 5	1 1 3 1 0 0 0 1 8 3.8% 2.9%	3 30 1 34 0 24 0 28 1 23 0 9 0 3 1 22 0 4 0 23 6 200 Deadball Rebounds
oi Cohen, Dekeiya 5 Cox, Lauren 21 Brown, Kalani 0 Wallace, Kristy 24 Chou, Natalie 29 Richards, Didi 33 Oliver, Trinity 10 Worts, Alexis 12 Ursin, Moon 20 Landrum, Juicy Totals 14 - 175 %: 9-21 42.9% 50 Trist: Nat Cart, Jesse Fechnical fouls: Kentus/PM	f c g g 2nd: 11-16 4-4 3-6 Dickerson	FG-FGA 5-9 6-14 5-6 7-9 1-7 0-1 1-1 5-11 0-0 5-7 35-65 68.8% 100.0% 50.0% , Cameroi	FG-FGA 0-0 0-1 0-0 3-4 1-5 0-0 0-1 0-0 1-3 0-0 4-4 9-17 3rd: 8-14 6-6 nouve	0-2 1-2 3-4 3-4 0-0 0-0 0-0 4-4 0-0 0-0 11-16	Off 1 3 2 1 1 1 1 1 1 1 0 0 0 2 2 1 3 4th:	Def To 6 7 5 2 4 0 0 1 0 4 0 29 4 29 4 7-14 2-3	pt PF 9 2 9 3 6 2 3 3 5 0 1 2 0 0 1 3 0 2 2 20 50.0% 66.7%	10 13 13 20 3 0 2 15 0 14 90 Gam	1 3 2 3 3 2 0 4 0 3 2 1 2 1 11-	3 0 4 1 0 0 1 0 0 1 3 65 5	1 1 3 1 1 0 0 0 0 0 1 1 8 3.8% 5 8.8%	3 30 1 34 0 24 1 23 0 9 0 3 1 22 0 4 0 23 6 200 Deadball Rebounds

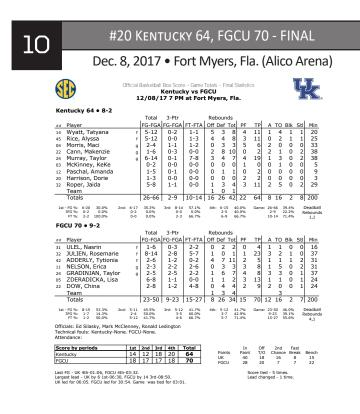
Notables: Kentucky made a season-high 11 3-pointers on 19 attempts in the game, led by junior guard Maci Morris who went 5-of-8 from beyond the arc ... Four Wildcats scored in double figures in the contest for the fourth time this season ... UK outrebounded the Bears on the offensive glass, 17-13 ... Morris led Kentucky with a season-high 22 points in the game, marking the third time in her career she's scored 20+ points and the second time this season.

2017-18 GAME REVIEWS



8

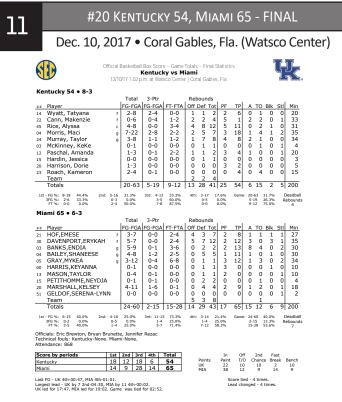
Notables: Kentucky got out to a hot start, shooting 9-of-12 from the field in the first quarter, including 3-of-3 from long range ... Kentucky used a 13-0 run and 10-0 run in the first half to earn its largest halftime lead of the season, 49-24 (25) ... Maci Morris added a game-high 16 points in just 17 minutes of play ... For the first time this season, 12 Kentucky players scored in the game, and UK recorded a season-high nine blocks in the contest.



Notables: Kentucky opened the game on an 8-2 run, but the Eagles responded with a 16-6 run to end the first quarter ... UK opened the fourth quarter on a 12-5 run to tie the game at 57-57 with 5:04 left in the game ... The Wildcats outscored FGCU 40-28 in the paint and outrebounded the Eagles, 42-33 ... Taylor Murray led UK in scoring with 19 points, while Makenzie Cann matched a career-high 10 rebounds to lead Kentucky on the boards.



Notables: Kentucky reached the 100-point mark for the second time this season ... The Wildcats started the game on a 19-0 run - their second longest of the season - and never trailed in the game ... UK's 35 first-quarter points were the most scored in any single quarter since moving to the four-quarter format ... UK shot a season-high 57.1 percent in the game ... Kentucky had a season-high 60 points in the paint, 12 more than the prior season-best over Sacramento State.



Notables: Junior guard Maci Morris led all scorers with 18 points ... Senior post Alyssa Rice recorded her second career double-double with 11 points and a career-best 12 rebounds ... Kentucky led for most of the first half, but Miami outscored the Wildcats 42-24 in the second half ... It was the first game UK has lost after leading at halftime this season ... Kentucky shot a season-low 31.7 percent from the floor.

2017-18 GAME REVIEWS

13

l	Kent	TU (CKY	63, [:]	#3 L	0	UIS	SV	ILI	.E	87	7 -	·F	IN	JAL			
	Dec. 17, 2	01	7 • I	Lexi	ngto	n,	Ку	/. (M	ler	nc	or	ial	С	olis	eu	m)	
	D. °		Basketball Lo 7/17 3:02p	uisville	vs Ker	tuc	ky			S				G	K.			
Lou	ıisville 87 ● 13-0																	
	Plaver		Total FG-FGA	3-Ptr	FT-FTA		ound Def		PF	тр	А	то	Blk	Sti	Min			
02	Hines-Allen, Myisha	f	9-15	0-0	0-4	4	5	9	3	18	1	1	0	1	25			
03	Fuehring, Sam	ŕ	4-8	0-1	2-2	5		10	4	10	ō	1	ŏ	ō	34			
11	Carter, Arica	9	4-8	3-6	0-0	1	1	2	3	11	8	1	ŏ	ĭ	32			
23	Jones, Jazmine	9	0-3	0-0	0-0	1	0	1	4	0	2	2	0	0	16			
25	Durr, Asia	9	12-22	6-11	2-2	1	2	3	1	32	1	1	0	1	36			
01	Evans, Dana		2-6	0-2	7-8	0	3	3	4	11	10	2	0	1	27			
10	Zambrotta, Sydney		0-1	0-1	0-0	1	0	1	0	0	0	1	0	0	10			
21	Shook, Kylee Laemmle, Jessica		1-4 0-0	1-2 0-0	0-0	0	3 0	3	1	3	0	1 0	2	0	16 1			
24 33	Dunham, Bionca		1-1	0-0	0-0	1	1	2	4	2	0	1	1	0	3			
22	Team		1-1	0-0	0-0	1	1	2	4	2	0	1	1	"	5			
	Totals		33-68	10-23	11-16	15			24	87	22	11	3	4	200			
	- FG %: 10-20 50.0% 2nd: 3FG %: 2-4 50.0% FT %: 1-1 100.0%	8-18 3-9 5-6	44.4% 33.3% 83.3%	3rd: 9-17 2-4 2-4	52.9% 50.0%	4th:	6-13 3-6 3-5	46. 50. 60	0%	Game	: 33-6 10-2	23 4	48.5% 43.5% 58.8%		Deadball ebounds			
w		50	03.370	14	30.0 %		55		0.0				20.0 %		4,1			
ĸei	ntucky 63 • 8-4		Total	3-Ptr		Rei	ound	1c										
==	Player		FG-FGA		FT-FTA		Def '		PF	TP	А	то	Blk	Stil	Min			
22	Cann, Makenzie	f	2-4	2-3	0-0	0	0	0	2	6	1	1	0	0	28			
45	Rice, Alyssa	с	3-8	0-0	2-4	1	3	4	4	8	2	4	1	0	33			
04	Morris, Maci	9	6-13	1-3	3-4	0	5	5	1	16	0	4	1	0	40			
24	Murray, Taylor	g	3-8	0-1	2-4	1	6	7	1	8	7	1	0	5	40			
32	Roper, Jaida	9	3-5	1-2	2-2	0	1	1	2	9	2	3	0	0	24			
03	McKinney, KeKe		1-2	1-1 0-0	0-0 1-2	0	1	1	4 1	3	0	3 0	0	0	8 4			
12	Paschal, Amanda Wyatt, Tatyana		0-1 3-6	1-2	3-4	0	2	2	2	10	0	0	0	ő	4 19			
20	Harrison, Dorie		1-2	0-0	0-0	0	ő	0	õ	2	0	0	0	ő	4			
	Team					3	2	5		~	č	č	0	"				
	Totals		22-49	6-12	13-20	5		25	17	63	12	16	2	5	200			
	- FG %: 6-13 46.2% 2nd: 3FG %: 2-5 40.0% FT %: 2-4 50.0%	3-13 0-2 3-4	23.1% 0.0% 75.0%	3rd: 6-12 3-4 5-8	50.0% 75.0% 62.5%	4th:	7-11 1-1 3-4	63. 100. 75.	0%		: 22-4 6-1 13-2	2 5	14.9% 50.0% 55.0%		eadball ebounds 7.1			
Tech Attei	ials: Mark Zentz, Michael M nical fouls: Louisville-None. ndance: 5871	. Kent	ucky-None	2.														
	re by periods	1st 23	2nd 3rd		Total		Point:		In Paint	Of T/		2nd hance	Fa e Bre		Bench			
	sville tuckv	23	24 22		87 63		UL	-	36	22		20	8	3	16			
.ast I .arge	FG - UL 4th-00:52, UK 4th-03: st lead - UL by 28 4th-08:45, d for 39:24. UK led for 00:00.	:06. UK No	ne.	1-01	03		UK			5 ore ti ad ch				-	16			

16

Notables: The second quarter was the difference maker as Louisville outscored UK 24-9 in the period ... After shooting just 9-of-26 (.346) in the first half, UK had much improved shooting in the second half, going 13-of-23 (.565) from the floor ... Junior guard Maci Morris led UK in scoring for the seventh time this season with 16 points ... It was the first time Kentucky has lost to Louisville inside Memorial Coliseum since Feb. 6, 1979.

14	KENTL	скү 57, Middle Tenn. 62 - FINAL	
	Dec. 28, 201	7 • Murfreesboro, Tenn. (Murphy C	Center)
		al Basketball Box Score Game Totals Final Statistics Kentucky vs Middle Tennessee 28/17 6:30 PM at Murfreesboro, Tenn.	
	Kentucky 57 • 8-6		
	Kentucky 57 v 0-0	Total 3-Ptr Rebounds	
	## Player	FG-FGA FG-FGA FT-FTA Off Def Tot PF TP A TO Blk Stl Min	
	03 McKinney, KeKe	r 2-4 2-4 2-2 0 2 2 8 0 2 0 19 c 4-6 0-0 3-4 2 6 8 5 11 2 2 4 1 32	
	45 Rice, Alyssa 04 Morris, Maci	c 4-6 0-0 3-4 2 6 8 5 11 2 2 4 1 32 g 5-12 0-3 3-3 0 4 4 2 13 3 2 0 2 35	
	22 Cann, Makenzie	9 1-6 0-3 0-0 0 1 1 0 2 3 1 0 1 22	
	24 Murray, Taylor	g 2-7 0-2 1-1 1 1 2 4 5 2 2 0 2 26	
	02 Poffenberger, Paige	1-2 0-0 0-1 0 0 0 1 2 0 0 0 0 5	
	 Paschal, Amanda Wyatt, Tatyana 	1-2 0-0 0-0 0 2 2 1 2 0 0 0 10 2-4 1-3 4-4 0 2 3 9 1 2 1 0 22	
	20 Harrison, Dorie		
	23 Roach, Kameron	0-0 0-0 0-0 0 0 0 1 0 0 0 0 1	
	32 Roper, Jaida	1-3 1-2 1-2 0 1 1 1 4 1 3 0 1 21	
	Team		
	Totals	19-48 4-17 15-19 5 21 26 24 57 12 15 6 7 200	
	1st - FG %: 5-12 41.7% 2nd: 6 3FG %: 1-5 20.0% 1 FT %: 3-5 60.0% 5	8 75,0% 3rd: 5-17 29.4% 4th: 3-11 27.3% Game: 19-48 39.6% Deadball 1 100.0% 1-6 16.7% 1-5 20.0% 1-17 23.5% Rebounds 5 100.0% 1-1 100.0% 6-8 75.0% 15-19 78.9% 2	
	Middle Tennessee 62 • 8		
		Total 3-Ptr Rebounds	
	## Player	FG-FGA FG-FGA FT-FTA Off Def Tot PF TP A TO Blk Stl Min	
	 LYON, Gabby REUTER, Rebecca 	r 2-4 0-0 1-2 2 1 3 3 5 2 2 0 1 37 r 4-10 0-2 8-10 1 4 5 5 16 3 4 1 3 29	
	05 SISSOM, Abbey	g 6-11 5-7 5-6 0 2 2 3 22 3 1 0 2 39	
	12 LOURO, Jess	9 2-9 2-7 0-0 0 8 8 2 6 0 2 1 3 36	
	14 COLLIER, Katie	g 0-1 0-1 3-4 0 4 4 4 3 1 3 0 0 37	
	11 DAVIS, Jadona	0-2 0-0 0-0 0 1 1 1 0 0 1 0 0 3	
	 MAJORS, Jordan JONES, Anna 	0-1 0-0 0-0 0 0 1 0 0 0 0 6 1-1 0-0 0-0 2 2 4 0 2 0 1 0 0 7	
	21 EDWARDS, LaSonja		
	35 SAVAGE, Charity		
	Team	3 2 5	
	Totals	17-45 7-17 21-26 8 26 34 19 62 9 15 2 9 200	
	1st - FG %: 2-9 22.2% 2nd: 4 3FG %: 1-2 50.0% 2 FT %: 4-6 66.7% 1	12 33,3% 3rd: 6-11 54,5% 4th: 5-13 38,5% Game: 17-45 37,8% Deadball 4 50,0% 2-3 66,7% 2-8 25,0% 7-17 41,2% Rebounds 5 50,0% 8-10 0.6% 21-26 80,5% 4	
	Officials: Bob Trammell, Bill Laran Technical fouls: Kentucky-None. M Attendance: 4209		
		t 2nd 3rd 4th Total In Off 2nd Fast	
	Kentucky 1	UK 20 14 2 6 18	
	Middle Tennessee	11 22 20 62 MT 18 20 10 2 10	
	Last FG - UK 4th-00:30, MT 4th-00:50 Largest lead - UK by 12 2nd-00:17, M UK led for 27:54. MT led for 08:57. Ga		

Notables: Middle Tennessee scored the first point of the game, but UK followed with an 8-0 run and did not trail again in the first half ... The Wildcats ended the first half with its largest lead of the game, stretching it to 12 (32-20) by ending the half on a 5-0 run ... MTSU used a 14-0 run across the third and fourth quarters to take a 48-44 lead with 6:37 to go ... The 12-point lead marked UK's largest lead in a loss this season.

KENTUCKY 52, #24 CALIFORNIA 62 - FINAL

Dec. 21, 2017 • Lexington, Ky. (Memorial Coliseum)

			Ca	lifornia	vs Ker	Totals Final ! 1tucky seum, Lexingto		:5		J
Ca	lifornia 62 • 9-2									
			Total	3-Ptr		Rebounds		-		
\$\$	Player			FG-FGA				TP A		Mi
03	Cowling, Mikayla	f	7-15	1-2	0-0	0 0 0	0	15 1		4
12	Davidson, Penina	f	4-6	1-1	4-4	3 4 7		13 3		3
31	Anigwe, Kristine	c	1-3	0-0	0-2	2 5 7		2 0		1
01	Thomas, Asha	9	4-6	3-5	6-8	0 1 1		17 3		3
14	Smith, Kianna	9	0-0	0-0	1-2	0 4 4		14 0		2
04 30	Styles, Alaysia West, CJ		0-0	0-0	0-0	3 7 10				2
30	Brown, Jaelyn		0-2	0-0	0-0	0 0 0				2
33	Team		0-2	0-0	0-0	0 2 2	0	9	0 1 0 0	
	Totals		21-44	8-14	12-18	8 23 31	12	62 15	17 6 6	20
1st	- FG %: 5-9 55.6% 2n 3FG %: 4-6 66.7% FT %: 1-2 50.0%	d: 6-11 1-2 2-2	54.5% 50.0% 100.0%	3rd: 6-15 2-3 2-4	40.0% 66.7% 50.0%	4th: 4-9 4	4.4% 3.3% 0.0%			ead bou
**	ntucky 52 • 8-5 Player McKinney, KeKe		Total FG-FGA 0-3	3-Ptr FG-FGA	FT-FTA	Rebounds Off Def Tot	PF 0		TO BIK Sti	Mi 1
03 22	Cann, Makenzie	f	1-5	1-5	0-0	1 1 2		3 0		2
45	Rice, Alyssa	c	0-6	0-0	4-6	5 5 10		4 1		3
04	Morris, Maci	q	9-26	3-7	0-0	3 5 8		21 0		3
24	Murray, Taylor	9	1-6	0-2	2-2	1 0 1		4 3		3
14	Wyatt, Tatyana	a	3-7	2-3	2-2	4 2 6		10 1		2
20	Harrison, Dorie		2-4	0-0	0-0	3 0 3		4 (~
23	Roach, Kameron		0-1	0-0	0-0	0 0 0		ol d		
32	Roper, Jaida		2-10	1-2	1-2	0 1 1	2	6 2	3 0 2	2
	Team			l –	-	8 4 12	-			
	Totals		18-68	7-20	9-12	25 18 43	15	52 7	12 1 9	20
1st	- FG %: 6-20 30.0% 2n 3FG %: 3-8 37.5% FT %: 5-6 83.3%	d: 2-11 1-4 2-4	18.2% 25.0% 50.0%	3rd: 4-16 0-1 2-2	25.0% 0.0% 100.0%		8.6% 2.9% 0.0%			ead bou
Tech Atte	ials: Kevin Pethtel, Frank Inical fouls: California-Nor Indance: 4753			e.						
	re by periods	1st	2nd 3rd		Total	Points	In Paint	Off T/O	2nd Fast Chance Break B	Benc
	fornia	15	15 16		62	CAL	20	17	8 8	1
Ken	tucky	20	7 10	15	52	ŬК	16	13	19 0	20
Large	FG - CAL 4th-03:33, UK 4th- est lead - CAL by 12 4th-00:3 led for 20:33, UK led for 14:4	22, UK b						ore tied and chang	4 times. ed - 11 times.	

Notables: The Wildcats used a 10-1 run in the middle of the first quarter to take a 20-15 lead at the end of the first stanza, but went without a field goal for the final 8:05 of the second quarter, and shot just 2-of-11 from the floor in the period ... Cal used a 10-0 run to end the third quarter and never trailed again ... The Wildcats recorded a season-high 25 offensive rebounds ... UK also led the steals category, with nine steals to Cal's six.




Notables: Tennessee opened the game on a 10-0 run and UK would never lead in the game ... The Wildcats outscored UT 42-37 across the last three quarters ... Kentucky held the seventh-highest scoring offense in the country to a season-low 63 points ... The Wildcats forced a season-high 21 turnovers from its opponent in the contest, and gave up just 12 turnovers ... Maci Morris led all scorers in the game with 18 points.

2017-18 GAME REVIEWS

-	Kentu	CI	ky 7	0, #	19 1	ĒXAS A&M 74 - FINAL	
	Jan. 4, 20	18	• C	olle	ge S	tation, Texas. (Reed Arena	a)
S	Of		Ke	ntucky	vs Texa	Totals Final Statistics s A&M Texas (Reed Arena)	
Ke	ntucky 70 • 8-8, 0-2	SEC					
	Diama		Total	3-Ptr FG-FGA		Rebounds Off Def Tot PF TP A TO Blk Stil Min	
## 04	Player Morris, Maci		9-18	2-6	2-2	Off Def Tot PF TP A TO Blk Stl Min 0 3 3 2 22 4 4 0 0 38	
20	Harrison, Dorie	*	2-3	0-0	0-0	1 2 3 4 4 0 1 0 0 9	
22	Cann, Makenzie	*	4-13	4-8	2-2		
24	Murray, Taylor	*	3-9	0-1	1-2	2 2 4 1 7 6 0 0 1 40	
45	Rice, Alyssa	*	5-8	0-0	0-0	4 4 8 4 10 0 1 0 0 33	
	Poffenberger, Paige		0-0	0-0	2-2	0 0 0 2 2 0 0 0 0 9	
03	McKinney, KeKe		1-4	0-2	0-0	1 4 5 3 2 0 1 0 2 22	
12	Paschal, Amanda		0-1	0-0	0-0	$\begin{array}{cccccccccccccccccccccccccccccccccccc$	
14 32	Wyatt, Tatyana Roper, Jaida		2-2	0-0	2-2		
32	Team		1-5	1-1	0-0	3 0 3	
_	Totals		27-61	7-18	9-10	11 16 27 19 70 15 9 0 3 200	
lst	- FG %: 6-15 40.0% 2nd: 3FG %: 3-6 50.0% FT %: 3-4 75.0%	6-11 2-4 4-4	54.5% 50.0% 100.0%	3rd: 8-19 1-5 2-2	42.1% 20.0% 100.0%	4th: 7-16 43.8% Game: 27-61 44.3% Deadball 1-3 33.3% 7-18 38.9% Rebounds 0-0 0.0% 9-10 90.0% 1	
Те	xas A&M 74 • 12-4, 1	-1 5					
			Total	3-Ptr		Rebounds	
22	Player			FG-FGA		Off Def Tot PF TP A TO Blk Stl Min	
00	Hillsman, Khaalia	*	6-8	0-0	8-8	3 6 9 3 20 0 1 1 1 40	
04 05	McKinney, Lulu Howard, Anriel		2-3	1-2 0-1	0-0 8-12	0 0 0 3 5 2 0 0 0 11 8 4 12 2 10 0 2 0 1 40	
	Williams, Danni	*	7-12	5-8	0-02		
	Lumpkin, Jasmine	*	2-4	0-0	0-0		
03	Carter, Chennedy		5-11	2-3	2-2	0 3 3 3 14 5 4 0 1 29	
11	Wells, Kayla		1-2	0-1	0-0	0 0 0 0 2 3 1 0 0 8	
	Team					1 1 2	
	Totals		24-51	8-15	18-22	12 22 34 16 74 15 12 2 4 200	
1st	- FG %: 7-13 53.8% 2nd: 3FG %: 3-3 100.0% FT %: 7-8 87.5%	7-16 0-2 1-2	43.8% 0.0% 50.0%	3rd: 6-10 3-5 5-6	60.0% 60.0% 83.3%	4th: 4-12 33.3% Game: 24-51 47.1% Deadball 2-5 40.0% 8-15 53.3% Rebounds 5-6 83.3% 18-22 81.8% 3,1	
Tech	cials: Roy Gulbeyan, Amy Bo nnical fouls: Kentucky-None. ndance: 3662						
Sco	re by periods	1st	2nd 3re	i 4th	Total	In Off 2nd Fast	
Ker	tucky	18	18 19		70	Points Paint T/O Chance Break Bench UK 26 8 11 2 13	
Tex	as A&M	24	15 20	15	74	TAMU 18 11 9 0 16	
Larg	FG - UK 4th-00:10, TAMU 4th-0 est lead - UK by 1 1st-09:16, TA ed for 05:08. TAMU led for 34:2	MU b			3.	Score tied - 1 time. Lead changed - 10 times.	

Notables: After Kentucky trailed by three at halftime, the third quarter saw six lead changes ... The Wildcats never led in the fourth quarter, but came within two points twice ... UK's 44.9 percent shooting marked its best shooting performance since Dec. 21 vs No. 3 Louisville when the Wildcats shot 44.9 percent (22-49) ... UK outscored the Aggies in the paint, 26-18 ... Maci Morris led all scorers with 22 points, matching her season high.



Notables: Matthew Mitchell earned his 250th win at Kentucky as the Wildcats won their first conference game of the season ... It was UK's first win in Gainesville since Jan. 1, 2012 ... Kentucky led 20-18 at halftime, moving to 8-2 when leading at halftime this season ... Kentucky's seven-point hird quarter deficit was the largest second half deficit it's overcome this season ... Taylor Murray led Kentucky in every category with 19 points, 6 rebounds, 2 assists, 3 steals and 1 block.

KENTUCKY 42, GEORGIA 56 - FINAL 17 Jan. 7, 2018 • Lexington, Ky. (Memorial Coliseum) K -- Final Statistics Official Baskett Georgia vs Kentucky 01/07/18 2:02pm at Memorial Coliseum. Le: Georgia 56 • 14-2, 2-1 SEC Total 3-Ptr Rebounds A TO Blk Player Robinson, Caliya ## 04 33 00 12 23 02 03 11 24 51 Min 25 36 21 12 35 27 16 9 16 3 12 2 14 10 2 2 2 0 3 2 3 2 1 2 4 2 3 0 6 5 0 0 1 0 1 0 Robinson, Caliya Engram, Mackenzie Cole, Taja Clark, Haley Morrison, Que Connally, Gabby Paul, Stephanie Caldwell, Maya Costa, Simone Blanzri, Biasca 2 3 0 1 0 4 3 1 1 2 0 2 1 2 0 0 2 3 0 0 1 1 2 0 1 1 2 0 Blanaru, Bianca Team Totals 15-54 4-15 22-26 13 33 46 22 56 9 18 13 9 200
 1st - FG %:
 5-12
 41.7%
 2nd:
 3-13
 23.1%

 3FG %:
 3-5
 60.0%
 0-4
 0.0%

 FT %:
 2-3
 66.7%
 5-5
 100.0%
 3rd: 2-18 11.1% 1-4 25.0% 4-6 66.7% 4th: 5-11 45.5% 0-2 0.0% 11-12 91.7% Game: 15-54 27.8% Deadball 4-15 26.7% Rebounds 22-26 84.6% 4 Kentucky 42 • 8-9, 0-3 SEC Total 3-Ph Rebound Player Harrison, Dorie Cann, Makenzie Rice, Alyssa Morris, Maci Murray, Taylor Poffenberger, Paige McKinney, Keke Paschal, Amanda Wyatt, Tatyana Roper, Jaida Team
 A
 TO
 Blk

 2
 4
 0

 0
 2
 0

 0
 1
 2

 0
 1
 1

 4
 3
 0

 0
 1
 0

 0
 2
 0

 0
 0
 1

 0
 0
 0

 0
 1
 1

 0
 2
 0
 TP 5 10 9 0 4 3 1 2 8 Stl PF 2 3 1 3 2 0 1 5 Min 25 34 15 21 25 14 20 4 10 32 20 22 45 04 24 02 03 12 14 32 1 0 2 2 1 1 0 0 1 0 0 4 0 0 0 0 0 0 0 0 0 1 0 1 0 11-54 3-14 17-23 11 26 37 22 _ Team Totals 6 18 5 8 200 42
 1st - FG %:
 4-14
 28.6%
 2nd:
 3-11
 27.3%
 3rd:
 1-11
 9.1%

 3FG %:
 1-5
 20.0%
 0-3
 0.0%
 1-2
 50.0%

 FT %:
 1-4
 25.0%
 8-11
 72.7%
 2-2
 100.0%
 4th: 3-18 16.7% 1-4 25.0% 6-6 100.0% Game: 11-54 20.4% Deadball 3-14 21.4% Rebounds 17-23 73.9% 5 Officials: Bryan Enterline, Carla Fountain, Jody Cantrell Technical fouls: Georgia-Costa, Simone. Kentucky-Roper, Jaida. Attendance: 5782 Score by periods 1st 2nd 3rd 4th Total In Paint 22 12 Off 2nd T/O Chance 17 12 12 7 Fast Break 4 0 Points UGA UK Bench 14 18 Georgia Kentucky 15 11 9 21 56 10 14 5 13 42 Last FG - UGA 4th-02:42, UK 4th-01:14. Largest lead - UGA by 15 4th-02:42, UK by 2 1st-04:01. UGA led for 29:39. UK led for 06:11. Game was tied for 04:04. Score tied - 7 times. Lead changed - 12 times

Notables: The Wildcats had a 10-8 lead with 4:01 left in the first quarter, but Georgia ended the quarter on a 7-0 run ... UK outscored the Bulldogs 14-11 in the second stanza to cut the deficit to two (26-24) heading into halftime ... The first half alone saw 10 lead changes and seven ties ... Both teams struggled offensively, shooting below 30 percent in the contest ... UK shot a season-low 20.4 percent (11-of-54) in the game.

Jan. 2	15, 20	18•	Nas	shvil	le,	Те	enr	n. (N	Лe	em	10	rial	Gyn
	Official I 01/15/18	Ke	Box Scor ntucky t Nashv	vs Van	derb	ilt			1)		Į		
Kentucky 55 • 9-	10, 1-4 SE	C											
		Total	3-Ptr			ounds							
## Player		FG-FGA		FT-FTA		Def To				TO		Stl Min	
14 Wyatt, Tatyana	a r	1-8	0-1	0-0	0		4 5		0	1	0	1 18	
45 Rice, Alyssa	c	3-7	0-0	2-2	3		6 4		0	1	0	0 19	
 22 Cann, Makenzi 24 Murray, Taylor 		0-3 8-15	0-3	0-0			1 1 2 3		0	0	0	2 15 7 40	
 Murray, Taylor Roper, Jaida 		0-15	0-1	3-4			2 2		2	1	0	1 18	
02 Poffenberger, F	g Paine	0-4	0-0	0-0	۱ŏ				ő	1	0	2 7	
03 McKinney, KeK		3-6	1-3	2-2	l 3		6 3		ŏ	2	õ	1 26	
12 Paschal, Aman		1-8	0-2	0-2	2		2 1		2	2	ō	0 31	
20 Harrison, Dorie		3-7	0-0	0-0	2	3	5 1	6	0	2	2	2 22	2
23 Roach, Kamero	n	1-1	0-0	0-0	0	0	0 0	2	0	2	0	0 4	Ļ.
Team					3	0	3						_
Totals		20-59	1-10	14-19	13	18 3	1 19	55	7	14	2	16 200)
1st - FG %: 5-18 27.8% 3FG %: 0-2 0.0% FT %: 0-0 0.0%	1-3	25.0% 33.3% 75.0%	3rd: 7-14 0-1 4-6	50.0% 0.0% 66.7%	4th:	5-15 0-4 7-9	33.3% 0.0% 77.8%	Gam	e: 20-9 1-1 14-1	0 1	3.9% 0.0% 3.7%	Deadb Rebour	
Vanderbilt 70 • 5	5-14 1-4 5	ec.											
Vanaci biit / C - C		Total	3-Ptr		Reb	ounds	5						
## Player		FG-FGA	FG-FGA	FT-FTA	Off	Def To	ot PF	ТР	Α	то	Blk	Stl Min	ı
24 Newby, Autum	n f	4-8	0-0	3-3	1	6	7 2	11	2	1	0	0 18	3
02 Hall, Chelsie	g	2-7	0-1	0-0	0		4 4		5	5	0	5 25	
03 Bell, Rachel	9	1-4	0-3	0-0	1		2 0		0	1	1	0 12	
10 Walker, Cierra	9	5-8	5-7	0-0	0		4 2		0	2	0	0 40	
33 Reed, Christa	9	3-8	1-2	5-6	2		7 3		2	5	0	0 35	
00 Overbeck, Kayl	Id	6-7 3-7	0-0 1-2	7-7	1	4 2	5 2 5 2		3	2 2	0	0 25	
 Whalen, Erin Horrocks, Bree 		0-0	0-0	0-0			0 1		0	0	0	0 1/	
30 Carter, Lealea		0-0	0-0	0-0					0	0	0	0 1	
31 Eiiofor, Blessin	a	0-0	0-0	0-0	۱ŏ	1	1 0		ő	1	0	0 1	
		0-2	0-1	0-0	2	î	3 4		3	ō	ŏ	0 22	
35 Clemons-Greer		0-1	0-0	0-0	Ιō		0 1		ō	ō	ō	0 1	
 35 Clemons-Greer 41 Warren, Paige 			00										
41 Warren, Paige Team					2	2	4						-
41 Warren, Paige		24-53	7-16	15-16		2	4	70	17	19	1	5 200)
41 Warren, Paige Team	3-3			15-16	2	2 30 4 6-15 0-2		-	17 e: 24-! 7-1 15-:	53 4 6 4		5 200 Deadb Rebour	all
41 Warren, Paige Team Totals 1st - FG %: 3-17 17.6% 3FG %: 1-7 14.3%	3-3 5-5 U1:Bryan Enti	24-53 70.0% 100.0% erline, U2	7-16 3rd: 8-11 3-4 7-8 :Metta Ro	15-16 72.7% 75.0% 87.5%	2	2 30 4 6-15 0-2	40.0%	-	e: 24-! 7-1	53 4 6 4	5.3% 3.8%	Deadb Rebour	all
41 Warren, Paige Team Totals 1st - FG %: 3-17 17.6% 3FG %: 1-7 14.3% FT %: 0-0 0.0% Officials: R:Sue Blauch, Technical fouls: Kentuc Attendance: 2215 Score by periods	3-3 5-5 , U1:Bryan Entr ky-None. Vand	24-53 70.0% 100.0% erline, U2 erbilt-Nor 2nd 3rd	7-16 ^{3rd: 8-11} ³⁻⁴ 7-8 Metta Ro ie.	15-16 72.7% 75.0% 87.5% berts	2	2 30 4 6-15 0-2 3-3	2 21 40.0% 0.0% 100.0%	Gam	e: 24-! 7-1 15-:	53 4 6 4 16 9 2nd	5.3% 3.8% 3.8% Fa	Deadb Rebour 0	all nds
41 Warren, Paige Team Totals 1st - 66 % 3-17 17.5% 3FG % 1-7 14.3% FT %: 0-0 0.0% Officials: R:Sue Blauch, Technical fouls: Kentuc Attendance: 2215	3-3 5-5 , U1:Bryan Entr ky-None. Vand	24-53 70.0% 100.0% arline, U2 erbilt-Nor	7-16 ^{3rd: 8-11} ³⁻⁴ 7-8 Metta Ro ie.	15-16 72.7% 75.0% 87.5% berts	2	2 30 4 6-15 0-2	40.0% 0.0% 100.0%	Gam n C nt T,	e: 24-! 7-1 15-: ff	53 4 6 4 16 9	5.3% 3.8% 3.8% Fa	Deadb Rebour 0	all nds

Notables: The Wildcats ended the first quarter on a 5-0 run to take a three-point lead to end the quarter, but Vanderbilt opened the second stanza on a 15-0 run and UK would not recover ... Kentucky outscored the Commodores in second-chance points, 15-9, and fast break points, 8-2 ... Taylor Murray had a season-high 23 points to go with a career-high seven steals to lead the Wildcats in the contest.

2017-18 GAME REVIEWS

					-									
01		Basketball Souti 8 12:02	h Carol	ina vs I	Kent	uck	y					ן	J	K
South Carolina 81 • 1	16-3, 5													
Discourse		Total	3-Ptr FG-FGA	FT-FTA		oun Def		PF	TP		то		stil	Min
## Player		0-3	0-0	1-2	2	Der 4	6	4	1	A 1	3	2	1	26
24 Grissett, Lele 35 Jennings, Alexis	ŗ	7-10	0-0	3-4		4	7	3	17	1	2	2	ó	20 30
35 Jennings, Alexis 04 Cliney, Doniyah	f	4-7	0-0	3-4	0	4	ó	2	9	5	2	0	1	30
10 Jackson, Bianca	9 9	3-8	2-4	0-0		4	4	3	8	0	2	0		33
52 Harris, Tyasha	g	5-8	1-2	1-2		1	2	1	12	13	3	0	1	34
00 Patrick, Victoria	э	3-5	2-4	0-0	Ô	2	2	2	8	2	4	õ	ō	16
22 Wilson, A'Ja		10-12	1-1	5-8	2	6	8	2	26	ĩ	2	4	3	21
23 Williams, Ladazhia		0-0	0-0	0-0	Ō	ō	ō	ō	0	ō	ō	Ó	ō	3
Team					1	4	5							
Totals		32-53	6-12	11-18	9	25	34	17	81	23	17	8	6	200
3FG %: 0-3 0.0% FT %: 5-6 83.3%	2nd: 9-13 1-2 2-6	69.2% 50.0% 33.3%	3rd: 9-11 3-4 4-6	81.8% 75.0% 66.7%	4th:	10-13 2-3 0-0	66	5.9% 5.7% 0.0%		2: 32-9 6-1 11-1	53 61 2 51	0.4% 0.0% 1.1%	D	eadball bounds 7
^{3FG} %: 0-3 0.0% FT%: 5-6 83.3% Kentucky 64 ● 9-11,	1-2 2-6	50.0% 33.3% C Total	3-4 4-6 3-Ptr	75.0% 66.7%	Ret	2-3 0-0	ds .	5.7% 0.0%	Gam	8: 32-5 6-1 11-1	53 61 2 51 18 6	0.0% 1.1%	D Re	bounds 7
3FG %: 0-3 0.0% FT %: 5-6 83.3% Kentucky 64 • 9-11, ## Player	1-2 2-6 1-5 SE	50.0% 33.3% C Total FG-FGA	3-4 4-6 3-Ptr FG-FGA	75.0% 66.7%	Ret Off	2-3 0-0 Dound	ds Tot	5.7% 0.0% PF	Game	A	53 61 2 51 18 6 TO	0.0% 1.1% Blk	Di Re	bounds 7 Min
3FG %: 0-3 0.0% FT %: 5-6 83.3% Kentucky 64 • 9-11, ## Player 03 McKinney, KeKe	1-2 2-6 1-5 SE	50.0% 33.3% C Total	3-4 4-6 3-Ptr	75.0% 66.7%	Ret	2-3 0-0 000000 Def 2	ds Tot 7	0.0% PF 3	Game TP 12	A	TO 2 10 10 10 10 10 10 10 10 10 10 10 10 10	Blk 2	D Re Stl	bounds 7
3FG %: 0-3 0.0% FT %: 5-6 83.3% Kentucky 64 • 9-11, ## Player 03 McKinney, KeKe 22 Cann, Makenzie	1-2 2-6 1-5 SE	50.0% 33.3% Total FG-FGA 5-12 1-7	3-4 4-6 3-Ptr FG-FGA 1-3	75.0% 66.7% FT-FTA 1-1	Ret Off 5	2-3 0-0 000000 <u>Def</u> 2 2 2	ds Tot 7 2	PF 3 1	Game TP 12 3	A	TO 1 1 1 1 1 1 1 1 1 1 1 1 1	0.0% 1.1% Blk 2 0	D Re Stl	7 Min 32 36
#r 0-3 0.0% FT %: 5-6 83.3% Kentucky 64 9-11, ## Player 03 McKinney, KeKe 22 Cann, Makenzie 4 Rice, Alyssa	1-2 2-6 1-5 SE	50.0% 33.3% C Total FG-FGA 5-12	3-4 4-6 3-Ptr FG-FGA 1-3 1-5	75.0% 66.7% FT-FTA 1-1 0-0	Ret Off 5 0	2-3 0-0 000000 Def 2	ds Tot 7 2 5	PF 3 1 2	Game TP 12	A	TO 2 10 10 10 10 10 10 10 10 10 10 10 10 10	Blk 2	D Re Stl 1 1 0	Min 32
arcs %: 0-3 0.0% FT %: 5-6 83.3% Kentucky 64 • 9-11, ## Player 03 McKinney, KeKe 22 Cann, Makenzie 45 Rice, Alyssa 04 Morris, Maci	1-2 2-6 1-5 SE	50.0% 33.3% C Total FG-FGA 5-12 1-7 0-1	3-4 4-6 3-Ptr FG-FGA 1-3 1-5 0-0	75.0% 66.7% FT-FTA 1-1 0-0 0-2	Ret Off 5 0 4	2-3 0-0 000000 00000 00000 00000 00000 00000 0000	ds Tot 7 2	PF 3 1	Game TP 12 3 0	A A A A A A A A A A A A A A A A A A A	TO 1 2 1 2 5 1 2 5 1 2 5 1 2 2 1 2 2 1 2	Blk 0 0	D Re Stl	7 7 <u>Min</u> 32 36 16
3FG %: 0-3 0.0% FT %: 5-8 8.3% Kentucky 64 • 9-11, 4 ## Player 0 00 McKinney, KeKe 22 Cann, Makenzie 45 Rice, Alyssa 04 Morris, Maci 24 24 Murray, Taylor	1-2 2-6 1-5 SE	50.0% 33.3% C Total FG-FGA 5-12 1-7 0-1 6-15	3-4 4-6 3-Ptr FG-FGA 1-3 1-5 0-0 2-5	75.0% 66.7% FT-FTA 1-1 0-0 0-2 5-5	Ret 0 0 4 0 1	2-3 0-0 0 0 0 0 0 0 0 0 0 0 0 0 0 0 0 0 0	ds Tot 7 2 5 1 2	PF 3 1 2 3 1 0	Game TP 12 3 0 19	A A A A A A A A A A A A A A A A A A A	TO 1 2 1 2 1 2 4 0	Blk 2 0 0 0	D Re Stl 1 1 0 2	Min 32 36 16 30
3FG %: 0-3 0.0% FT %: 5-3 0.0% FT %: 5-4 8.3.3% Kentucky 64 • 9-11,	1-2 2-6 1-5 SE	50.0% 33.3% C Total FG-FGA 5-12 1-7 0-1 6-15 7-15 0-0 4-11	3-4 4-6 3-Ptr FG-FGA 1-3 1-5 0-0 2-5 1-4 0-0 0-0	75.0% 66.7% FT-FTA 1-1 0-0 0-2 5-5 2-2 0-0 3-5	Ret 0 0 4 0 1 3	2-3 0-0 Def 2 2 1 1 2 0 4	ds Tot 7 2 5 1 2 1 2 7	PF 3 1 2 3 1 0 3	Game TP 12 3 0 19 17 0 11	A 1 0 1 4 2 0 0 0	TO 1 2 4 0 3	Blk 2 0 0 0 0 1	D Re Stl 1 1 0 2 1 0 1 0	Min 32 36 16 30 40 4 30
376 %: 0-3 0.0% FT %: 5-8 8.3.3% Kentucky 64 • 9-11, ## Player 03 McKinney, KeKe 22 Cann, Makenzie 45 Rice, Alyssa 04 Morris, Maci 24 Murray, Taylor 12 Paschal, Amanda 20 Rapris, Jaida	1-2 2-6 1-5 SE	50.0% 33.3% C Total FG-FGA 5-12 1-7 0-1 6-15 7-15 0-0	3-4 4-6 3-Ptr FG-FGA 1-3 1-5 0-0 2-5 1-4 0-0	75.0% 66.7% FT-FTA 1-1 0-0 0-2 5-5 2-2 0-0	Ret 0ff 0 4 0 1 3 0	2-3 0-0 Def 2 2 1 1 2 0 4 0	ds Tot 7 2 5 1 2 1 7 0	PF 3 1 2 3 1 0 3 1 0 3 1	Game TP 12 3 0 19 17 0	A 1 0 1 4 2 0	TO 2 1 2 1 2 4 0 3 1	Blk 2 0 0 0 0 0	Di Re Stl 1 1 0 2 1 0	Min 32 36 16 30 40 4
3rG %: 0.3 0.0% FT %: 5.4 8.3% Kentucky 64 • 9-11, 3.3% zz Player 3.3% 22 Cann, Makenzie 45 Rice, Alyssa 04 Morris, Maci 40 Morris, Maci 24 Murray, Taylor 12 Paschal, Amanda 12 20 Harrison, Dorie 32 Roper, Jaida Team	1-2 2-6 1-5 SE	50.0% 33.3% C Total FG-FGA 5-12 1-7 0-1 6-15 7-15 0-0 4-11 1-1	3-4 4-6 FG-FGA 1-3 1-5 0-0 2-5 1-4 0-0 0-0 0-0	75.0% 66.7% 1-1 0-0 0-2 5-5 2-2 0-0 3-5 0-0	Ret Off 5 0 4 0 1 3 0 2	2-3 0-0 0 0 0 0 0 1 2 2 1 2 1 2 1 2 0 4 0 0 0	ds Tot 7 2 5 1 2 1 7 0 2	PF 3 1 2 3 1 0 3 1 1 1 1	Game TP 12 3 0 19 17 0 11 2	A 1 0 1 4 2 0 3	TO 2 2 1 2 2 1 2 2 4 0 3 1 1	Blk 2 0 0 0 0 0 1 0 0 0 0 0 0 0 0 0 0 0 0 0	Stl 1 1 0 2 1 0 1 0	Min 32 36 16 30 40 4 30 12
376 %: 0-3 0.0% FT %: 5-8 8.3.3% Kentucky 64 • 9-11, ## Player 03 McKinney, KeKe 22 Cann, Makenzie 45 Rice, Alyssa 04 Morris, Maci 24 Murray, Taylor 12 Paschal, Amanda 20 Rapris, Jaida	1-2 2-6 1-5 SE	50.0% 33.3% C Total FG-FGA 5-12 1-7 0-1 6-15 7-15 0-0 4-11	3-4 4-6 3-Ptr FG-FGA 1-3 1-5 0-0 2-5 1-4 0-0 0-0	75.0% 66.7% FT-FTA 1-1 0-0 0-2 5-5 2-2 0-0 3-5	Ret 0ff 0 4 0 1 3 0	2-3 0-0 Def 2 2 1 1 2 0 4 0	ds Tot 7 2 5 1 2 1 7 0	PF 3 1 2 3 1 0 3 1 0 3 1	Game TP 12 3 0 19 17 0 11	A 1 0 1 4 2 0 0 0	TO 2 1 2 1 2 4 0 3 1	Blk 2 0 0 0 0 1	Stl 1 1 0 2 1 0 1 0	Min 32 36 16 30 40 4 30
3rG w; 0.3rG w; 0.3rG w; 0.3rG w; rr w; 5.0 arG w; 0.3rG w; 0.3rG w; sz Player 0.3rG w; 0.3rG w; 0.3rG w; 0.3 McKinney, KeKe 0.2 G w; 0.3rG w; 0.3rG w; 0.3 McKinney, KeKe 0.4 Morris, Maci 0.4 Morris, Maci 0.4 Morris, Maci 2.4 Murray, Kajo 4 Murray, Kajo 0.4 Morris, Maci 0.4 Horrison, Dorie 0.2 Horrison, Dorie 2.3 Roper, Jaida Team Totals 1.4r6 %; 5.14 357% 2	1-2 2-6 1-5 SE f f c g g g	50.0% 33.3% C Total FG-FGA 5-12 1-7 0-1 6-15 7-15 0-0 4-11 1-1 24-62 30.8%	3-4 4-6 FG-FGA 1-3 1-5 0-0 2-5 1-4 0-0 0-0 0-0 5-17 3rd: 10-2:	75.0% 66.7% FT-FTA 1-1 0-0 0-2 5-5 2-2 0-0 3-5 0-0 111-15 2 45.5%	Ret Off 5 0 4 0 1 3 0 2 15	2-3 0-0 00000 00000 2 2 2 1 1 2 0 4 0 0 4 0 0 12 5-13	ds Tot 7 2 5 1 2 1 7 0 2 27	PF 3 1 2 3 1 0 3 1 15 5%	Game TP 12 3 0 19 17 0 11 2 64	A A 1 0 1 4 2 0 0 3 1 1 :-1 -1 -1 -1 -1 -1 -1 -1 -1 -1 -1 -1 -1 -	TO TO TO TO TO TO TO TO TO TO	0.0% 1.1% Blk 2 0 0 0 0 0 0 1 0 0 3 3.7%	Dr Re Stl 1 1 1 0 2 1 0 1 0 1 0 0 1 0 0	Min 32 36 16 30 40 4 30 12 200 eadball
Jaro w. p. J. 0.0% (Tr %: 54 8:3.3%) Kentucky 64 • 9-11, <i>sz</i> Player Ol McKinney, KeKe Can, Makenzie Si McKinney, KeKe Can, Makenzie Ken, Alyssa Wurrs, Maci Wurrs, Maci Hurrisy, Maci Jaroson, Dorie Roper, Jaida Team Totals	1-2 2-6 1-5 SE f f c g g	50.0% 33.3% C Total FG-FGA 5-12 1-7 0-1 6-15 7-15 7-15 7-0-0 4-11 1-1 24-62	3-4 4-6 FG-FGA 1-3 1-5 0-0 2-5 1-4 0-0 0-0 0-0 0-0 5-17	75.0% 66.7% FT-FTA 1-1 0-0 0-2 5-5 2-2 0-0 3-5 0-0 111-15	Ret Off 5 0 4 0 1 3 0 2 15	2-3 0-0 0 0 0 0 0 1 2 2 1 1 2 2 1 1 2 0 4 0 0 0 12	ds Tot 7 2 5 1 2 1 7 0 2 27	PF 3 1 2 3 1 0 3 1 1 1 5	Game TP 12 3 0 19 17 0 11 2 64	A A 1 0 1 4 2 0 0 3 1 1	TO TO TO TO TO TO TO TO TO TO	Blk 2 0 0 0 0 0 1 0 3	Dr Re Stl 1 1 1 0 2 1 0 1 0 1 0 0 1 0 0	Min 32 36 16 30 40 4 30 12 200
3°C %: 0.3°K 0.5% 7 %: 5.4 3.5% Kentucky 64 • 9-11, 3.5% 3.5% 30 McKinney, KeKe 20.3 McKinney, KeKe 20.3 McKinney, KeKe 24.4 Murray, Taylor 12 Paschal, Amanda 24.4 24.4 Murray, Taylor, Dorie 23.6 20.4 Murray, Taylor, Dorie 20.4 20.4 Murray, Taylor, Dorie 20.4 20.4 Murray, Taylor, Dorie 20.4 21.7 Association 14.6 7.6% 5.14 15.7% 2 7.6% 5.14 15.7% 2 7.7% 12 30.6% 16.7%	1-2 2-6 1-5 SE f f c g g g 2nd: 4-13 0-1 0-2	50.0% 33.3% C Total FG-FGA 5-12 1-7 0-1 6-15 7-15 0-0 4-11 1-1 24-62 30.8% 0.0%	3-4 4-6 3-Ptr FG-FGA 1-3 1-5 0-0 2-5 1-4 0-0 0-0 0-0 0-0 5-17 3rd: 10-2: 4-4	75.0% 66.7% FT-FTA 1-1 0-0 0-2 5-5 2-2 0-0 3-5 0-0 111-15 2 45.5% 57.1%	Ret Off 5 0 4 0 1 3 0 2 15	2-3 0-0 Def 2 2 1 1 2 0 4 0 0 0 12 5-13 0-3	ds Tot 7 2 5 1 2 1 7 0 2 27	PF 3 1 2 3 1 0 3 1 1 5 5%	Game TP 12 3 0 19 17 0 11 2 64	A A 1 0 1 4 2 0 0 3 11 :: 24-6 5-1 :: 11-1 :: 24-6 :: 5-1 :: 24-6 :: 5-1 :: 11-1 :: 11-1 :	TO TO TO TO TO TO TO TO TO TO	0.0% 1.1% Blk 2 0 0 0 0 0 0 1 0 0 3 3 3.7% 6.4%	Dr Re Stl 1 1 1 0 2 1 0 1 0 1 0 0 1 0 0	Min 32 36 16 30 40 4 30 12 200 eeadball ebounds
31°G %: 0.3°G %: 0.3°G %: 1°T %: 5.4°G %: 0.3°G %: Kentucky 64 • 9-11, 3.3°G %: 3.3°G %: 30 McKinney, KeKe 20.3°G %: 3.3°G %: 20 McKinney, KeKe 20.3°G %: 3.3°G %: 21 Morris, Maci 3.6°G %: 3.3°G %: 24 Murray, Taylor 12 Paschal, Amanda 20 Harrison, Dorie 20.4°G %: 3.4°G %: 20 Harrison, Dorie 20.4°G %: 1.4°G %: 76 %: 1.4°G %: 1.4°G %:	1-2 2-6 1-5 SE f f f c g g g 2nd: 4-13 0-1 0-2 2d McConn	50.0% 33.3% C Total FG-FGA 5-12 1-7 0-1 6-15 7-15 0-0 4-11 1-1 24-62 30.8% 0.0% 0.0% bell, Carla	3-4 4-6 3-Ptr FG-FGA 1-3 1-5 0-0 2-5 1-4 0-0 0-0 0-0 5-17 3rd: 10-2: 4-7 4-7 4-7 4-7 4-7	75.0% 66.7% FT-FTA 1-1 0-0 0-2 5-5 2-2 0-0 3-5 0-0 111-15 2 45.5% 57.1%	Ret Off 5 0 4 0 1 3 0 2 15	2-3 0-0 Def 2 2 1 1 2 0 4 0 0 0 12 5-13 0-3	ds Tot 7 2 5 1 2 1 7 0 2 27	PF 3 1 2 3 1 0 3 1 1 5 5%	Game TP 12 3 0 19 17 0 11 2 64	A A 1 0 1 4 2 0 0 3 11 :: 24-6 5-1 :: 11-1 :: 24-6 :: 5-1 :: 24-6 :: 5-1 :: 11-1 :: 11-1 :	TO TO TO TO TO TO TO TO TO TO	0.0% 1.1% Blk 2 0 0 0 0 0 0 1 0 0 3 3 3.7% 6.4%	Dr Re Stl 1 1 1 0 2 1 0 1 0 1 0 0 1 0 0	Min 32 36 16 30 40 4 30 12 200 eeadball ebounds
3rG %; 0-3 0.0% rr% :5-4 0.2% Kentucky 64 9-11, sz Player 0.0 McKinney, KeKe 0.0% 20.0 McKe 0.0% 20.0 McKe <td>1-2 2-6 1-5 SE f f c c g g g 2nd: 4-13 0-1 0-2 el McConn na-None. 1st</td> <td>50.0% 33.3% C Total FG-FGA 5-12 1-7 0-1 6-15 7-15 0-0 4-11 1-1 24-62 30.9% 0.0% 0.0%</td> <td>3-4 4-6 3-Ptr FG-FGA 1-3 1-5 0-0 2-5 1-4 0-0 0-0 0-0 0-0 5-17 3rd: 10-2: 4-7 4-7 Fountain -TEAM.</td> <td>75.0% 66.7% FT-FTA 1-1 0-0 0-2 5-5 2-2 0-0 3-5 0-0 111-15 2 45.5% 57.1% 100.0%</td> <td>Ret Off 5 0 4 0 1 3 0 2 15</td> <td>2-3 0-0 00000 00000 2 2 1 2 2 1 2 2 1 2 0 4 0 0 4 0 0 12 5-13 6-7</td> <td>ds Tot 7 2 5 1 2 1 7 0 2 27</td> <td>PF 3 1 2 3 1 2 3 1 1 5 5% 5.5% 5.7%</td> <td>Game TP 12 3 0 19 17 0 11 2 64 Game</td> <td>A 1 0 1 4 2 0 0 3 11 11-1</td> <td>TO TO TO TO TO TO TO TO TO TO</td> <td>0.0% 1.1% Blk 2 0 0 0 0 0 0 0 0 1 0 3.3% Fa</td> <td>Stl 1 1 0 2 1 0 1 0 6 B Res</td> <td>Min 32 36 16 30 40 4 30 12 200 eadball 2</td>	1-2 2-6 1-5 SE f f c c g g g 2nd: 4-13 0-1 0-2 el McConn na-None. 1st	50.0% 33.3% C Total FG-FGA 5-12 1-7 0-1 6-15 7-15 0-0 4-11 1-1 24-62 30.9% 0.0% 0.0%	3-4 4-6 3-Ptr FG-FGA 1-3 1-5 0-0 2-5 1-4 0-0 0-0 0-0 0-0 5-17 3rd: 10-2: 4-7 4-7 Fountain -TEAM.	75.0% 66.7% FT-FTA 1-1 0-0 0-2 5-5 2-2 0-0 3-5 0-0 111-15 2 45.5% 57.1% 100.0%	Ret Off 5 0 4 0 1 3 0 2 15	2-3 0-0 00000 00000 2 2 1 2 2 1 2 2 1 2 0 4 0 0 4 0 0 12 5-13 6-7	ds Tot 7 2 5 1 2 1 7 0 2 27	PF 3 1 2 3 1 2 3 1 1 5 5% 5.5% 5.7%	Game TP 12 3 0 19 17 0 11 2 64 Game	A 1 0 1 4 2 0 0 3 11 11-1	TO TO TO TO TO TO TO TO TO TO	0.0% 1.1% Blk 2 0 0 0 0 0 0 0 0 1 0 3.3% Fa	Stl 1 1 0 2 1 0 1 0 6 B Res	Min 32 36 16 30 40 4 30 12 200 eadball 2
3°G %: 0.3°G %: 0.3°G %: 1°T %: 5.4°G %: 0.3°G %: 1°T %: 5.4°G %: 3.3°G %: KENTUCKY 64 • 9-11, 5.3°G %: 1.4°G %: 03 McKinney, KeKe 20 03 McKinney, KeKe 2.2°G %: 04 Morris, Maci 2.4 12 Paschal, Amada 2.6 20 Harrison, Dorie 2.3 21 Paschal, Amada 2.6 22 Roper, Jaida Team Totals 16.7% 16.7%	1-2 2-6 1-5 SE f f c g g g 2nd: 4-13 0-1 0-2 el McConn na-None.	50.0% 33.3% C Total FG-FGA 5-12 1-7 0-1 6-15 7-15 0-0 4-11 1-1 24-62 30.8% 0.0% 0.0% bell, Carla Kentucky	3-4 4-6 3-Ptr FG-FGA 1-3 1-5 0-0 2-5 1-4 -7 4-7 4-7 4-7 4-7 4-7 4-7 4-7 4-7 4-	75.0% 66.7% FT-FTA 1-1 0-0 0-2 5-5 2-2 0-0 3-5 0-0 11-15 2 45.5% 57.1% 100.0%	Ret Off 5 0 4 0 1 3 0 2 15	2-3 0-0 Def 2 2 1 1 2 0 4 0 0 0 12 5-13 0-3	ds Tot 7 2 5 1 2 1 7 0 2 27	PF 3 1 2 3 1 0 3 1 1 5 .7%	Game TP 12 3 0 19 17 0 11 2 64 Game	A 1 0 1 4 2 0 0 3 11 11-1	TO TO TO TO TO TO TO TO TO TO	0.0% 1.1% Blk 2 0 0 0 0 0 0 0 0 1 0 3.3% Fa	Di Res Stl 1 1 0 2 1 0 1 0 6 0 8 8 8 8 8 8 8 8 8 8 8 8 8 8 8 8 8	Min 32 36 16 30 40 4 30 12 200 eeadball ebounds

2

Notables: Kentucky scored 28 points in the third quarter, which was its most scored in a single quarter in conference play this season ... The Wildcats had four players score in double digits in the game for the first time in SEC play this season ... Kentucky forced 17 turnovers in the contest, and scored 23 points off those turnovers ... Freshmen KeKe McKinney (12) and Dorie Harrison (11) each recorded career highs in scoring.

22	Ken	тискү 76, А	Auburn 65 - F	INAL
	Jan. 29, 201	8 • Fayettevi	ille, Ark. (Bud V	Walton Arena)
	Officia	I Basketball Box Score Game	Totals Final Statistics	T.T.
	01/	Kentucky vs ARE 29/18 6 p.m. at Fayetteville, Ark		
	Kentucky 76 • 11-11, 3-5	SEC		
	,	Total 3-Ptr	Rebounds	
	## Player	FG-FGA FG-FGA FT-FTA	Off Def Tot PF TP A T	O Blk Stl Min
		r 3-5 0-0 0-0		3 1 2 27
		1-2 0-0 2-4		1 0 1 17
		4-12 1-3 2-2		1 0 0 28
		5-9 2-5 0-1 3-5 2-2 4-5		0 0 2 31 2 0 2 36
	24 Murray, Taylor 00 Halsel, LaShae	3-5 2-2 4-5		
	02 Poffenberger, Paige			
	12 Paschal, Amanda	5-10 0-1 0-0		1 0 2 22
	20 Harrison, Dorie	5-14 0-0 6-6		3 1 2 23
	32 Roper, Jaida	1-2 0-0 3-4	0 2 2 2 5 2	1 0 1 14
	Team		4 2 6	1
	Totals	27-59 5-11 17-22	13 22 35 17 76 14 1	3 2 12 200
	1st - FG %: 9-16 56.3% 2nd: 9-10 3FG %: 3-4 75.0% 1-2 FT %: 0-0 0.0% 3-5	50.0% 0-2 0.0%	4th: 3-12 25.0% Game: 27-59 1-3 33.3% 5-11 5-6 83.3% 17-22	45.5% Rebounds
	ARKANSAS 65 • 11-11, 2-	7 SEC		
		Total 3-Ptr	Rebounds	
	## Player	FG-FGA FG-FGA FT-FTA	Off Def Tot PF TP A T	O Blk Stl Min
	10 WILLIAMS, KIARA	r 3-7 0-0 0-1		0 1 0 19
		2-6 2-4 2-2		5 0 2 30
		2-10 1-6 6-6		2 1 0 35
		4-10 3-6 2-2		1 0 0 34
		6-12 3-6 2-2 1-5 0-3 1-2		4 1 0 26 2 0 0 14
	01 NORTHCROSS-BAKER, 04 SWENSON, KEIRYN	1-3 0-2 0-0		2 0 0 14
	20 STOUT, SYDNEY	0-1 0-1 0-0		
	24 THOMAS, TAYLAH	2-2 0-0 0-0	0 1 1 3 4 0	1 0 1 16
	30 WEAVER, MACY	0-0 0-0 1-2	1 0 1 4 1 0	1 0 0 10
	Team		3 2 5 1	
	Totals	21-56 9-28 14-17	14 19 33 19 65 15 1	8 3 3 200
	1st - FG %: 5-13 38.5% 2nd: 3-1 3FG %: 2-6 33.3% 1-6 FT %: 2-2 100.0% 5-6	L 27.3% 3rd: 4-17 23.5% 16.7% 3-8 37.5% 83.3% 4-4 100.0%	4th: 9-15 60.0% Game: 21-56 3-8 37.5% 9-28 3-5 60.0% 14-17	32.1% Rebounds
	Officials: Beverly Roberts, Bryan Ent			82.4% 2,2
	Technical fouls: Kentucky-None. ARI			
	Attendance: 1313			
	Estimated Actual Attendance: 771			
	Score by periods 1st	2nd 3rd 4th Total		nd Fast
	Kentucky 21			ance Break Bench 9 8 31
	ARKANSAS 14	12 15 24 65		9 2 10
	Last FG - UK 4th-01:54, AR 4th-00:43.		Score tied - 2 t	
	Largest lead - UK by 28 3rd-02:51, AR b UK led for 35:28. AR led for 02:49. Gam		Lead changed -	2 times.

Notables: Kentucky used a 12-0 run in the middle of the first quarter to take the lead, and the Wildcats never trailed in the remaining three stanzas ... UK led by as many as 28 in the win ... The Wildcats led 43-26 (17) at the half, which was its largest halftime lead in conference play this season ... It was the first time Kentucky had won back-to-back games in conference play this season ... Dorie Harrison had a career-high 16 points.

Kentucky 79, Alabama 54 - FINAL 21 Jan. 25, 2018 • Lexington, Ky. (Memorial Coliseum) Official Basketball Box Sco -- Final Statistics 喉 Alabama vs Kentucky 01/25/18 7:02pm at Memorial Coliseum, Lex naton. Kv. Alabama 54 • 14-7, 4-4 SEC Total 3-Ptr Rebounds FG-FGA FG-FGA FT-FTA Off Def Tot
 #s
 Player

 01
 Bolton, Quanetria

 03
 Lewis, Jordan

 11
 Cook, Hanhale

 20
 Williams, Ashley

 20
 Wade, Shoquera

 02
 Radi, Bonquera

 03
 Lewis, Jordan

 13
 Knight, Coco

 15
 Knight, Ashley

 40
 Walker, Jashlea

 15
 Knight, Ashley

 16
 Totals
 Min 18 29 28 33 23 4 8 6 1 21 20 8 2-5 2-5 1-8 6-6 3-10 0-1 1-2 0-0 0-0 2-9 0-0 2-3 1-2 1-1 2-3 0-5 0-0 1-4 0-0 1-1 0-0 0-0 0-3 0-0 0-0 0-0 0-1 2-2 1-2 2-2 3-4 0-0 0-0 0-0 0-0 0-0 1-2 0-0 0-0 0-0 0-0 7 4 15 7 0 3 0 0 5 0 4 2 1 0 1 2 2 0 0 0 0 0 1 0 1 0 1 0 1 2 4 1 0 1 2 0 1 0 1 1 0 0 1 0 0 0 0 0 0 0 0 0 0 0 0 0 0 242101000000000 20-51 5-18 9-12 11 54 13 16 2 2 200 2nd: 4-14 28.6% 2-6 33.3% 2-2 100.0% 1st - FG %: 8-14 57.1% 3FG %: 1-3 33.3% FT %: 0-0 0.0% 3rd: 6-14 42.9% 2-5 40.0% 6-8 75.0% 4th 2-9 22.2% 0-4 0.0% 1-2 50.0% Game: 20-51 39.2% Deadball 5-18 27.8% Rebounds 9-12 75.0% 3 Kentucky 79 • 10-11, 2-5 SEC Total 3-Ptr Rebounds Player McKinney, KeKe Cann, Makenzie Rice, Alyssa Morris, Mad Murray, Taylor Halsel, LaShae Poffenberger, Paige Paschal, Amanda Harrison, Dorie Roach, Kameron Roper, Jaida Team Totals Min 35 31 13 28 38 2 1 10 ## 03 22 45 04 24 00 02 12 15 20 23 32 12 6 16 20 0 2 0 15 0 2 0 2 1 0 0 0 0 0 1 0 0 1 1 10 0 2 0 0 2 0 0 2 0 2 0 1 3 0 0 0 0 1 1 27 0 1 2 12 33-51 5-12 8-10 20 24 11 79 19 11 4 8 200 3rd: 8-12 66.7% 1-3 33.3% 3-3 100.0% 1st - FG %: 8-12 66.7% 3FG %: 0-2 0.0% FT %: 0-0 0.0% 2nd: 7-14 50.0% 1-3 33.3% 3-4 75.0% 10-13 76.9% 3-4 75.0% 2-3 66.7% 33-51 64.7% 5-12 41.7% 8-10 80.0% Deadball Rebounds 1 Officials: Lisa Mattingly, Scott Yarbrough, Metta Roberts Technical fouls: Alabama-None. Kentucky-None. Attendance: 4957
 1st
 2nd
 3rd
 4th
 Total

 17
 12
 20
 5
 54

 16
 18
 20
 25
 79
 Score by periods 2nd Chance 6 6 Points UA UK In Paint 20 36 Off T/O 10 28 Fast Break 0 0 Bencl 14 19 Kentucky Last FG - UA 4th-02:10, UK 4th-01:21. Largest lead - UA by 6 2nd-06:02, UK by 26 4th-01:21. UA led for 12:47. UK led for 24:15. Game was tied for 02:58. Score tied - 4 times.

Notables: Kentucky won its fifth straight against Alabama, outscoring Alabama 25-5 in the fourth quarter to pull away ... Kentucky shot 64.7 percent from the floor in the game, which was its first game shooting 60.0 percent or better since Feb. 18, 2007 vs. Arkansas ... The shooting performance was UK's second-best in school history behind a 74.1 percent game vs. Alabama in 1987 ... Kentucky led by as many as 26 points in the final stanza.



Home games-Avg/Game Neutral site-Avg/Game

Score by Periods

Kentucky

Opponents

12-5249

380 388

1st 2nd 3rd 4th

340 317 391 338

383 347

10-2726 0-0

Totals

1498

1386

Kentucky Women's Basketball Kentucky Combined Team Statistics (as of Jan 29, 2018) All games



RECORD:	OVERALL	HOME	AWAY	NEUTRAL
ALL GAMES	11-11	7-5	4-6	0-0
CONFERENCE	3-5	1-3	2-2	0-0
NON-CONFERENCE	8-6	6-2	2-4	0-0

					Total		3-Poir	nt	F-Thro	w		Rebou	inds									
##	Player	gp-gs	min	avg	fg-fga	fg%	3fg-fga	3fg%	ft-fta	ft%	off	def	tot	avg	pf	dq	а	to	blk	stl	pts	avg
04	Morris, Maci	21-21	606	28.9	121-260	.465	44-99	.444	38-47	.809	13	69	82	3.9	48	1	36	38	13	23	324	15.4
24	Murray, Taylor	22-22	732	33.3	89-203	.438	15-42	.357	61-73	.836	31	70	101	4.6	42	0	89	37	2	50	254	11.5
14	Wyatt, Tatyana	14-4	258	18.4	43-100	.430	9-26	.346	19-27	.704	24	33	57	4.1	33	1	5	19	7	6	114	8.1
22	Cann, Makenzie	22-22	604	27.5	55-147	.374	35-99	.354	15-17	.882	19	55	74	3.4	24	1	40	21	3	16	160	7.3
45	Rice, Alyssa	22-22	496	22.5	66-137	.482	0-0	.000	28-49	.571	58	89	147	6.7	64	2	21	27	22	7	160	7.3
32	Roper, Jaida	21-2	459	21.9	46-117	.393	13-34	.382	33-50	.660	9	40	49	2.3	40	1	51	39	6	15	138	6.6
20	Harrison, Dorie	22-8	352	16.0	53-153	.346	0-0	.000	29-49	.592	36	56	92	4.2	44	1	14	35	15	9	135	6.1
03	McKinney, KeKe	22-9	386	17.5	35-98	.357	9-35	.257	9-13	.692	30	44	74	3.4	39	0	10	32	11	15	88	4.0
12	Paschal, Amanda	20-0	264	13.2	30-73	.411	3-14	.214	11-21	.524	17	18	35	1.8	13	0	21	10	0	5	74	3.7
23	Roach, Kameron	12-0	104	8.7	10-26	.385	0-4	.000	4-4	1.000	1	6	7	0.6	11	0	4	14	1	3	24	2.0
15	Hardin, Jessica	10-0	52	5.2	3-13	.231	3-11	.273	1-2	.500	0	4	4	0.4	4	0	3	2	0	2	10	1.0
02	Poffenberger, Paige	12-0	68	5.7	2-10	.200	0-3	.000	7-9	.778	0	4	4	0.3	10	0	1	3	0	4	11	0.9
00	Halsel, LaShae	8-0	19	2.4	3-3	1.000	0-0	.000	0-0	.000	0	3	3	0.4	0	0	2	2	0	0	6	0.8
	Team										58	29	87		1			6				
	Total	22	4400		556-1340	.415	131-367	.357	255-361	.706	296	520	816	37.1	373	7	297	285	80	155	1498	68.1
	Opponents	22	4400		488-1232	.396	133-403	.330	277-378	.733	250	516	766	34.8	381	-	304	339	92	116	1386	63.0

TEAM STATISTICS	UK	OPP	Date	Opponent		Score	Att.
SCORING	1498	1386	11/10/17	SACRAMENTO STATE	W	101-70	4313
Points per game	68.1	63.0	11/12/17	GARDNER-WEBB	W	72-34	4256
Scoring margin	+5.1	-	11/16/17	at Montana	W	71-54	2808
FIELD GOALS-ATT	556-1340	488-1232	11/19/17	at Washington State	W	73-68	991
Field goal pct	.415	.396	11/22/17	MOREHEĂD STATE	W	86-53	4710
3 POINT FG-ATT	131-367	133-403	11/26/17	MARSHALL	W	69-39	4276
3-point FG pct	.357	.330	11/30/17	at Baylor	L	63-90	5356
3-pt FG made per game	6.0	6.0	12/03/17	TENNESSEE TECH	W	82-54	4561
FREE THROWS-ATT	255-361	277-378	12/05/17	EVANSVILLE	W	100-62	4071
Free throw pct	.706	.733	12/08/17	at FGCU	L	64-70	4333
F-Throws made per game	11.6	12.6	12/10/17	at Miami	L	54-65	868
REBOUNDS	816	766	12/17/17	LOUISVILLE	L	63-87	5871
Rebounds per game	37.1	34.8	12/21/17	CALIFORNIA	L	52-62	4753
Rebounding margin	+2.3	-	12/28/17	at Middle Tennessee	L	57-62	4209
ASSISTS	297	304	* 12/31/17	TENNESSEE	L	49-63	8921
Assists per game	13.5	13.8	* 01/04/18	at Texas A&M	L	70-74	3662
TURNOVERS	285	339	* 01/07/18	GEORGIA	L	42-56	5782
Turnovers per game	13.0	15.4	* 01/11/18	at Florida	W	56-53	1509
Turnover margin	+2.5	-	* 01/15/18	at Vanderbilt	L	55-70	2215
Assist/turnover ratio	1.0	0.9	* 01/21/18	SOUTH CAROLINA	L	64-81	6521
STEALS	155	116	* 01/25/18	ALABAMA	W	79-54	4957
Steals per game	7.0	5.3	* 01/29/18	at ARKANSAS	W	76-65	1313
BLOCKS	80	92					
Blocks per game	3.6	4.2	* - SEC game				
ATTENDANCE	62992	27264	5				



ASSISTS

STEALS

BLOCKS

Assists per game

Turnover margin

Steals per game

Blocks per game

Turnovers per game

Assist/turnover ratio

TURNOVERS

Kentucky Women's Basketball Kentucky Combined Team Statistics (as of Jan 29, 2018) SEC games only



RECORD:	OVERALL	HOME	AWAY	NEUTRAL
ALL GAMES	3-5	1-3	2-2	0-0
CONFERENCE	3-5	1-3	2-2	0-0
NON-CONFERENCE	0-0	0-0	0-0	0-0

					Total		3-Poi	nt	F-Thro	w		Rebou	inds									
##	Player	gp-gs	min	avg	fg-fga	fg%	3fg-fga	3fg%	ft-fta	ft%	off	def	tot	avg	pf	dq	а	to	blk	stl	pts	avg
04	Morris, Maci	7-7	194	27.7	38-84	.452	10-30	.333	14-17	.824	2	13	15	2.1	14	0	11	12	2	9	100	14.3
24	Murray, Taylor	8-8	293	36.6	39-85	.459	6-14	.429	18-23	.783	8	18	26	3.3	13	0	37	16	1	23	102	12.8
20	Harrison, Dorie	8-2	175	21.9	28-71	.394	0-0	.000	17-22	.773	13	26	39	4.9	17	0	4	17	6	7	73	9.1
22	Cann, Makenzie	8-8	215	26.9	16-54	.296	13-39	.333	6-7	.857	2	14	16	2.0	4	0	10	6	0	7	51	6.4
03	McKinney, KeKe	8-4	185	23.1	19-47	.404	3-15	.200	3-3	1.000	15	23	38	4.8	16	0	5	16	5	8	44	5.5
45	Rice, Alyssa	8-8	158	19.8	15-31	.484	0-0	.000	4-10	.400	17	22	39	4.9	25	0	6	8	4	1	34	4.3
14	Wyatt, Tatyana	5-2	91	18.2	8-30	.267	0-4	.000	4-6	.667	1	17	18	3.6	9	1	0	4	1	2	20	4.0
32	Roper, Jaida	8-1	149	18.6	9-33	.273	3-9	.333	10-12	.833	1	17	18	2.3	15	1	13	12	0	5	31	3.9
12	Paschal, Amanda	7-0	95	13.6	12-28	.429	2-6	.333	1-4	.250	5	2	7	1.0	4	0	5	5	0	4	27	3.9
02	Poffenberger, Paige	6-0	35	5.8	0-2	.000	0-1	.000	7-8	.875	0	3	3	0.5	6	0	0	3	0	3	7	1.2
23	Roach, Kameron	2-0	6	3.0	1-2	.500	0-1	.000	0-0	.000	0	0	0	0.0	0	0	0	2	0	0	2	1.0
00	Halsel, LaShae	2-0	3	1.5	0-0	.000	0-0	.000	0-0	.000	0	0	0	0.0	0	0	0	0	0	0	0	0.0
15	Hardin, Jessica	1-0	1	1.0	0-0	.000	0-0	.000	0-0	.000	0	0	0	0.0	0	0	0	0	0	0	0	0.0
	Team										22	7	29		1			4				
	Total	8	1600		185-467	.396	37-119	.311	84-112	.750	86	162	248	31.0	124	2	91	105	19	69	491	61.4
	Opponents	8	1600		179-436	.411	54-157	.344	104-130	.800	101	202	303	37.9	133	-	125	134	39	39	516	64.5

TEAM STATISTICS	UK	OPP	_	Date	Opponent		Score	Att.
SCORING	491	516	*	12/31/17	TENNESSEE	L	49-63	8921
Points per game	61.4	64.5	*	01/04/18	at Texas A&M	L	70-74	3662
Scoring margin	-3.1	-	*	01/07/18	GEORGIA	L	42-56	5782
FIELD GOALS-ATT	185-467	179-436	*	01/11/18	at Florida	W	56-53	1509
Field goal pct	.396	.411	*	01/15/18	at Vanderbilt	L	55-70	2215
3 POINT FG-ATT	37-119	54-157	*	01/21/18	SOUTH CAROLINA	L	64-81	6521
3-point FG pct	.311	.344	*	01/25/18	ALABAMA	W	79-54	4957
3-pt FG made per game	4.6	6.8	*	01/29/18	at ARKANSAS	W	76-65	1313
FREE THROWS-ATT	84-112	104-130						
Free throw pct	.750	.800	*	- SEC game				
F-Throws made per game	10.5	13.0		5				
REBOUNDS	248	303						
Rebounds per game	31.0	37.9						
Rebounding margin	-6.9	-						
ACCICTC	01	105						

ATTENDANČE			2618	31	8699		
Home games-Avg/Ga		4-654	5	4-2175			
Neutral site-Avg/Game	e			-	0-0		
Score by Periods	1st	2nd	3rd	4th	Totals		
Kentucky	105	112	138	136	491		
Opponents	126	111	149	130	516		

91

11.4

105

13.1

+3.6

0.9

69

8.6

19

2.4

125 15.6

134

16.8

-0.9

39

4.9

39 4.9



STEALS

BLOCKS

Kentucky

Opponents

Steals per game

Blocks per game

Home games-Avg/Game

Neutral site-Avg/Game

ATTENDANČE

Score by Periods

81

6.8

58

4.8

62992

1st 2nd 3rd 4th Totals

194 161 196 164

210 221

229 199

12-5249

56

4.7

59

4.9

0-0

0-0

859

715

0

Kentucky Women's Basketball Kentucky Combined Team Statistics (as of Jan 25, 2018) Home games



RECORD:	OVERALL	HOME	AWAY	NEUTRAL
ALL GAMES	7-5	7-5	0-0	0-0
CONFERENCE	1-3	1-3	0-0	0-0
NON-CONFERENCE	6-2	6-2	0-0	0-0

					Total		3-Poi	nt	F-Thro	w		Rebou	nds									
##	Player	gp-gs	min	avg	fg-fga	fg%	3fg-fga	3fg%	ft-fta	ft%	off	def	tot	avg	pf	dq	а	to	blk	stl	pts	avg
04	Morris, Maci	12-12	319	26.6	73-147	.497	27-57	.474	18-21	.857	7	37	44	3.7	27	0	21	17	11	17	191	15.9
14	Wyatt, Tatyana	7-0	120	17.1	27-48	.563	5-11	.455	12-18	.667	15	15	30	4.3	12	0	3	7	5	4	71	10.1
24	Murray, Taylor	12-12	380	31.7	45-110	.409	7-24	.292	23-29	.793	13	33	46	3.8	16	0	50	15	1	25	120	10.0
22	Cann, Makenzie	12-12	328	27.3	33-79	.418	21-55	.382	8-8	1.000	12	33	45	3.8	13	0	21	12	2	5	95	7.9
45	Rice, Alyssa	12-12	252	21.0	35-68	.515	0-0	.000	16-29	.552	29	48	77	6.4	29	0	17	16	13	4	86	7.2
20	Harrison, Dorie	12-5	207	17.3	31-95	.326	0-0	.000	18-33	.545	22	33	55	4.6	23	1	10	20	10	4	80	6.7
32	Roper, Jaida	12-1	277	23.1	27-67	.403	5-18	.278	20-30	.667	4	22	26	2.2	29	1	36	21	5	8	79	6.6
03	McKinney, KeKe	12-6	234	19.5	26-69	.377	6-22	.273	5-9	.556	22	22	44	3.7	19	0	6	21	10	8	63	5.3
12	Paschal, Amanda	10-0	108	10.8	12-25	.480	1-4	.250	9-15	.600	9	9	18	1.8	3	0	10	3	0	0	34	3.4
23	Roach, Kameron	8-0	80	10.0	7-21	.333	0-3	.000	4-4	1.000	1	6	7	0.9	9	0	4	8	1	3	18	2.3
15	Hardin, Jessica	7-0	38	5.4	3-9	.333	3-8	.375	1-2	.500	0	3	3	0.4	3	0	3	2	0	1	10	1.4
02	Poffenberger, Paige	6-0	39	6.5	1-6	.167	0-2	.000	4-4	1.000	0	3	3	0.5	5	0	0	1	0	2	6	1.0
00	Halsel, LaShae	7-0	18	2.6	3-3	1.000	0-0	.000	0-0	.000	0	3	3	0.4	0	0	2	2	0	0	6	0.9
	Team										31	21	52		1			3				
	Total	12	2400		323-747	.432	75-204	.368	138-202	.683	165	288	453	37.8	189	2	183	148	58	81	859	71.6
	Opponents	12	2400		255-665	.383	63-198	.318	142-192	.740	126	272	398	33.2	214	-	161	199	59	56	715	59.6

TEAM STATISTICS	UK	OPP	Date	Opponent		Score	Att.
SCORING	859	715					
			11/10/17	SACRAMENTO STATE	W	101-70	4313
Points per game	71.6	59.6	11/12/17	GARDNER-WEBB	W	72-34	4256
Scoring margin	+12.0	-	11/22/17	MOREHEAD STATE	W	86-53	4710
FIELD GOALS-ATT	323-747	255-665	11/26/17	MARSHALL	W	69-39	4276
Field goal pct	.432	.383	12/03/17	TENNESSEE TECH	W	82-54	4561
3 POINT FG-ATT	75-204	63-198	12/05/17	EVANSVILLE	W	100-62	4071
3-point FG pct	.368	.318	12/17/17	LOUISVILLE	L	63-87	5871
3-pt FG made per game	6.3	5.3	12/21/17	CALIFORNIA	L	52-62	4753
FREE THROWS-ATT	138-202	142-192	* 12/31/17	TENNESSEE	L	49-63	8921
Free throw pct	.683	.740	* 01/07/18	GEORGIA	L	42-56	5782
F-Throws made per game	11.5	11.8	* 01/21/18	SOUTH CAROLINA	L	64-81	6521
REBOUNDS	453	398	* 01/25/18	ALABAMA	W	79-54	4957
Rebounds per game	37.8	33.2					
Rebounding margin	+4.6	-	* - SEC game				
ASSISTS	183	161	J. J.				
Assists per game	15.3	13.4					
TURNOVERS	148	199					
Turnovers per game	12.3	16.6					
Turnover margin	+4.3	-					
Assist/turnover ratio	1.2	0.8					



Kentucky Women's Basketball Kentucky Combined Team Statistics (as of Jan 29, 2018) Away games



RECORD:	OVERALL	HOME	AWAY	NEUTRAL
ALL GAMES	4-6	0-0	4-6	0-0
CONFERENCE	2-2	0-0	2-2	0-0
NON-CONFERENCE	2-4	0-0	2-4	0-0

					Total		3-Poir	nt	F-Thro	w		Rebou	nds									
##	Player	gp-gs	min	avg	fg-fga	fg%	3fg-fga	3fg%	ft-fta	ft%	off	def	tot	avg	pf	dq	а	to	blk	stl	pts	avg
04	Morris, Maci	9-9	287	31.9	48-113	.425	17-42	.405	20-26	.769	6	32	38	4.2	21	1	15	21	2	6	133	14.8
24	Murray, Taylor	10-10	352	35.2	44-93	.473	8-18	.444	38-44	.864	18	37	55	5.5	26	0	39	22	1	25	134	13.4
45	Rice, Alyssa	10-10	244	24.4	31-69	.449	0-0	.000	12-20	.600	29	41	70	7.0	35	2	4	11	9	3	74	7.4
32	Roper, Jaida	9-1	182	20.2	19-50	.380	8-16	.500	13-20	.650	5	18	23	2.6	11	0	15	18	1	7	59	6.6
22	Cann, Makenzie	10-10	276	27.6	22-68	.324	14-44	.318	7-9	.778	7	22	29	2.9	11	1	19	9	1	11	65	6.5
14	Wyatt, Tatyana	7-4	138	19.7	16-52	.308	4-15	.267	7-9	.778	9	18	27	3.9	21	1	2	12	2	2	43	6.1
20	Harrison, Dorie	10-3	145	14.5	22-58	.379	0-0	.000	11-16	.688	14	23	37	3.7	21	0	4	15	5	5	55	5.5
12	Paschal, Amanda	10-0	156	15.6	18-48	.375	2-10	.200	2-6	.333	8	9	17	1.7	10	0	11	7	0	5	40	4.0
03	McKinney, KeKe	10-3	152	15.2	9-29	.310	3-13	.231	4-4	1.000	8	22	30	3.0	20	0	4	11	1	7	25	2.5
23	Roach, Kameron	4-0	24	6.0	3-5	.600	0-1	.000	0-0	.000	0	0	0	0.0	2	0	0	6	0	0	6	1.5
02	Poffenberger, Paige	6-0	29	4.8	1-4	.250	0-1	.000	3-5	.600	0	1	1	0.2	5	0	1	2	0	2	5	0.8
00	Halsel, LaShae	1-0	1	1.0	0-0	.000	0-0	.000	0-0	.000	0	0	0	0.0	0	0	0	0	0	0	0	0.0
15	Hardin, Jessica	3-0	14	4.7	0-4	.000	0-3	.000	0-0	.000	0	1	1	0.3	1	0	0	0	0	1	0	0.0
	Team										27	8	35					3				
	Total	10	2000		233-593	.393	56-163	.344	117-159	.736	131	232	363	36.3	184	5	114	137	22	74	639	63.9
	Opponents	10	2000		233-567	.411	70-205	.341	135-186	.726	124	244	368	36.8	167	-	143	140	33	60	671	67.1

TEAM STATISTICS	UK	OPP	Date	Opponent		Score	Att.
SCORING	639	671	11/16/17	at Montana	W	71-54	2808
Points per game	63.9	67.1	11/19/17	at Washington State	Ŵ	73-68	991
Scoring margin	-3.2	-	11/30/17	at Baylor	L	63-90	5356
FIELD GOALS-ATT	233-593	233-567	12/08/17	at FGCU	L	64-70	4333
Field goal pct	.393	.411	12/10/17	at Miami	L	54-65	868
3 POINT FG-ATT	56-163	70-205	12/28/17	at Middle Tennessee	L	57-62	4209
3-point FG pct	.344	.341	* 01/04/18	at Texas A&M	L	70-74	3662
3-pt FG made per game	5.6	7.0	* 01/11/18	at Florida	W	56-53	1509
FREE THROWS-ATT	117-159	135-186	* 01/15/18	at Vanderbilt	L	55-70	2215
Free throw pct	.736	.726	* 01/29/18	at ARKANSAS	W	76-65	1313
F-Throws made per game	11.7	13.5					
REBOUNDS	363	368	* - SEC game				
Rebounds per game	36.3	36.8	5				
Rebounding margin	-0.5	-					
ASSISTS	114	143					
Assists per game	11.4	14.3					
TURNOVERS	137	140					
Turnovers per game	13.7	14.0					
Turnover margin	+0.3	-					
Assist/turnover ratio	0.8	1.0					
STEALS	74	60					
Steals per game	7.4	6.0					
BLOCKS	22	33					
Diagles mar games	2.2	2.2					

3.3

0-0

639

671

27264

10-2726

2.2

0

0-0

1st 2nd 3rd 4th Totals

146 156 195 174

170 167

154 148

.

Blocks per game

Home games-Avg/Game

Neutral site-Avg/Game

ATTENDANČE

Score by Periods

Kentucky

Opponents



Kentucky Women's Basketball Kentucky Combined Team Statistics (as of Jan 29, 2018) Last 5 Games



RECORD:	OVERALL	HOME	AWAY	NEUTRAL
ALL GAMES	3-2	1-1	2-1	0-0
CONFERENCE	3-2	1-1	2-1	0-0
NON-CONFERENCE	0-0	0-0	0-0	0-0

					Total		3-Poi	nt	F-Thro	WC		Rebou	unds									
##	Player	gp-gs	min	avg	fg-fga	fg%	3fg-fga	3fg%	ft-fta	ft%	off	def	tot	avg	pf	dq	а	to	blk	stl	pts	avg
24	Murray, Taylor	5-5	191	38.2	34-58	.586	6-10	.600	17-21	.810	3	11	14	2.8	7	0	24	11	1	16	91	18.2
04	Morris, Maci	4-4	106	26.5	19-42	.452	5-13	.385	8-9	.889	2	8	10	2.5	7	0	7	6	1	4	51	12.8
20	Harrison, Dorie	5-0	124	24.8	20-48	.417	0-0	.000	15-19	.789	8	18	26	5.2	11	0	2	11	5	6	55	11.0
03	McKinney, KeKe	5-3	127	25.4	17-32	.531	2-8	.250	3-3	1.000	14	17	31	6.2	11	0	4	10	3	4	39	7.8
12	Paschal, Amanda	5-0	88	17.6	12-27	.444	2-6	.333	0-2	.000	5	2	7	1.4	4	0	5	4	0	4	26	5.2
22	Cann, Makenzie	5-5	128	25.6	9-25	.360	6-18	.333	0-1	.000	2	8	10	2.0	2	0	4	1	0	7	24	4.8
14	Wyatt, Tatyana	2-2	51	25.5	4-19	.211	0-3	.000	0-0	.000	0	10	10	5.0	7	1	0	3	0	1	8	4.0
45	Rice, Alyssa	5-5	83	16.6	7-16	.438	0-0	.000	4-8	.500	9	11	20	4.0	15	0	5	6	2	1	18	3.6
32	Roper, Jaida	5-1	80	16.0	4-17	.235	1-3	.333	6-8	.750	1	9	10	2.0	4	0	10	8	0	3	15	3.0
23	Roach, Kameron	2-0	6	3.0	1-2	.500	0-1	.000	0-0	.000	0	0	0	0.0	0	0	0	2	0	0	2	1.0
02	Poffenberger, Paige	4-0	12	3.0	0-0	.000	0-0	.000	1-2	.500	0	1	1	0.3	1	0	0	2	0	2	1	0.3
00	Halsel, LaShae	2-0	3	1.5	0-0	.000	0-0	.000	0-0	.000	0	0	0	0.0	0	0	0	0	0	0	0	0.0
15	Hardin, Jessica	1-0	1	1.0	0-0	.000	0-0	.000	0-0	.000	0	0	0	0.0	0	0	0	0	0	0	0	0.0
	Team										11	3	14		1			2				
	Total	5	1000		127-286	.444	22-62	.355	54-73	.740	55	98	153	30.6	70	1	61	66	12	48	330	66.0
	Opponents	5	1000		117-274	.427	37-110	.336	52-67	.776	62	111	173	34.6	80	-	83	83	17	21	323	64.6

TEAM STATISTICS	UK	OPP		Date	Opponent		Score	Att.
SCORING	330	323	*	01/11/18	at Florida	W	56-53	1509
Points per game	66.0	64.6	*	01/15/18	at Vanderbilt	L	55-70	2215
Scoring margin	+1.4	-	*	01/21/18	SOUTH CAROLINA	L	64-81	6521
FIELD GOALS-ATT	127-286	117-274	*	01/25/18	ALABAMA	W	79-54	4957
Field goal pct	.444	.427	*	01/29/18	at ARKANSAS	W	76-65	1313
3 POINT FG-ATT	22-62	37-110						
3-point FG pct	.355	.336	*	- SEC game				
3-pt FG made per game	4.4	7.4		5				
FREE THROWS-ATT	54-73	52-67						
Free throw pct	.740	.776						
F-Throws made per game	10.8	10.4						
REBOUNDS	153	173						
Rebounds per game	30.6	34.6						
Rebounding margin	-4.0	-						
ASSISTS	61	83						
Assists per game	12.2	16.6						
TURNOVERS	66	83						
Turnovers per game	13.2	16.6						
Turnover margin	+3.4	-						
Assist/turnover ratio	0.9	1.0						
STEALS	48	21						
Steals per game	9.6	4.2						
BLOCKS	12	17						
Blocks per game	2.4	3.4						
ATTENDANCE	11478	5037						
Home games-Avg/Game	2-5739	3-1679						
Neutral site-Avg/Game	-	0-0						
Score by Periods 1st	2nd 3rd 4th							
Kentucky 70	67 103 90							
Opponents 61	75 107 80) 323						



Kentucky Women's Basketball Kentucky Season Schedule/Results & Leaders (as of Jan 29, 2018) All games



RECORD:	OVERALL	HOME	AWAY	NEUTRAL	
ALL GAMES	11-11	7-5	4-6	0-0	
CONFERENCE NON-CONFER		1-3 6-2	2-2 2-4	0-0 0-0	
NON-CONLER	ENCL 0-0	0-2	2-4	0-0	
Date	Opponent	Score	Att	. High Points	High Rebounds
11/10/17	SACRAMENTO STATE	W 101-70	4313	3 (22)Murray, Taylor	(9)Harrison, Dorie
11/12/17	GARDNER-WEBB	W 72-34	4256	6 (11)Rice, Alyssa	(10)Morris, Maci
11/16/17	at Montana	W 71-54	2808	3 (18)Murray, Taylor	(12)Murray, Taylor
11/19/17	at Washington State	W 73-68	991	I (20)Morris, Maci	(10)Cann, Makenzie
11/22/17	MOREHEAD STATE	W 86-53	4710) (19)Morris, Maci	(10)Cann, Makenzie
11/26/17	MARSHALL	W 69-39	4276	5 (19)Rice, Alyssa	(10)Rice, Alyssa
11/30/17	at Baylor	63-90	L 5356	5 (22)Morris, Maci	(7)Harrison, Dorie
12/03/17	TENNESSEE TECH	W 82-54	4561	I (16)Morris, Maci	(7)Harrison, Dorie
12/05/17	EVANSVILLE	W 100-62	4071	I (20)Morris, Maci	(10)Wyatt, Tatyana
				(20)Wyatt, Tatyana	
12/08/17	at FGCU	64-70	L 4333	3 (19)Murray, Taylor	(10)Cann, Makenzie
12/10/17	at Miami	54-65	L 868	3 (18)Morris, Maci	(12)Rice, Alyssa
12/17/17	LOUISVILLE	63-87	L 5871	I (16)Morris, Maci	(7)Murray, Taylor
12/21/17	CALIFORNIA	52-62	L 4753	3 (21)Morris, Maci	(10)Rice, Alyssa
12/28/17	at Middle Tennessee	57-62	L 4209	9 (13)Morris, Maci	(8)Rice, Alyssa
12/31/17	*TENNESSEE	49-63	L 8921	I (18)Morris, Maci	(8)Rice, Alyssa
01/04/18	*at Texas A&M	70-74	L 3662	2 (22)Morris, Maci	(8)Rice, Alyssa
01/07/18	*GEORGIA	42-56	L 5782	2 (10)Cann, Makenzie	(9)Harrison, Dorie
01/11/18	*at Florida	W 56-53	1509	9 (19)Murray, Taylor	(6)Murray, Taylor
					(6)Roper, Jaida
					(6)Morris, Maci
01/15/18	*at Vanderbilt	55-70	L 2215	5 (23)Murray, Taylor	(6)Rice, Alyssa
					(6)McKinney, KeKe
01/21/18	*SOUTH CAROLINA	64-81	L 6521	I (19)Morris, Maci	(7)McKinney, KeKe
					(7)Harrison, Dorie
01/25/18	*ALABAMA	W 79-54	4957	7 (20)Murray, Taylor	(5)McKinney, KeKe
					(5)Harrison, Dorie
					(5)Cann, Makenzie
01/29/18	*at ARKANSAS	W 76-65	1313	3 (16)Harrison, Dorie	(12)McKinney, KeKe

* - SEC game

Attendance Summary	Games	Attend	Avg/Game
Home	12	62992	5249
Away	10	27264	2726
Neutral	0	0	0
Total	22	90256	4103



Kentucky Women's Basketball Kentucky Team Game-by-Game (as of Jan 29, 2018) All games



TEAM STATISTICS

				Total		3-Pointers Free t			Free throws Rebounds											
Opponent	Date	Score		fg-fga	pct	3fg-fga	pct	ft-fta	pct	off	def	tot	avg	pf	а	t/o	blk	stl	pts	avg
SACRAMENTO STATE	11/10/17	101-70	W	35-70	.500	9-20	.450	22-28	.786	14	28	42	42.0	16	18	11	5	6	101	101.0
GARDNER-WEBB	11/12/17	72-34	W	31-73	.425	4-18	.222	6-8	.750	17	36	53	47.5	14	14	7	6	3	72	86.5
at Montana	11/16/17	71-54	W	25-58	.431	8-26	.308	13-15	.867	12	29	41	45.3	23	14	11	2	7	71	81.3
at Washington State	11/19/17	73-68	W	27-65	.415	7-22	.318	12-15	.800	21	27	48	46.0	12	17	17	2	8	73	79.2
MOREHEAD STATE	11/22/17	86-53	W	31-55	.564	10-17	.588	14-22	.636	10	30	40	44.8	22	25	14	6	8	86	80.6
MARSHALL	11/26/17	69-39	W	26-63	.413	7-15	.467	10-16	.625	20	27	47	45.2	9	17	11	5	6	69	78.7
at Baylor	11/30/17	63-90	L	19-59	.322	11-19	.579	14-26	.538	17	19	36	43.9	15	11	15	3	2	63	76.4
TENNESSEE TECH	12/03/17	82-54	W	32-66	.485	6-17	.353	12-18	.667	18	28	46	44.1	20	22	14	9	7	82	77.1
EVANSVILLE	12/05/17	100-62	W	40-70	.571	8-17	.471	12-24	.500	17	21	38	43.4	15	23	6	10	5	100	79.7
at FGCU	12/08/17	64-70	L	26-66	.394	2-9	.222	10-14	.714	16	26	42	43.3	22	8	16	2	8	64	78.1
at Miami	12/10/17	54-65	L	20-63	.317	5-19	.263	9-12	.750	13	28	41	43.1	25	6	15	2	5	54	75.9
LOUISVILLE	12/17/17	63-87	L	22-49	.449	6-12	.500	13-20	.650	5	20	25	41.6	17	12	16	2	5	63	74.8
CALIFORNIA	12/21/17	52-62	L	18-68	.265	7-20	.350	9-12	.750	25	18	43	41.7	15	7	12	1	9	52	73.1
at Middle Tennessee	12/28/17	57-62	L	19-48	.396	4-17	.235	15-19	.789	5	21	26	40.6	24	12	15	6	7	57	71.9
TENNESSEE	12/31/17	49-63	L	20-66	.303	5-25	.200	4-6	.667	9	22	31	39.9	13	9	12	2	10	49	70.4
at Texas A&M	01/04/18	70-74	L	27-61	.443	7-18	.389	9-10	.900	11	16	27	39.1	19	15	9	0	3	70	70.4
GEORGIA	01/07/18	42-56	L	11-54	.204	3-14	.214	17-23	.739	11	26	37	39.0	22	6	18	5	8	42	68.7
at Florida	01/11/18	56-53	W	23-55	.418	6-12	.500	4-7	.571	10	26	36	38.8	8	10	12	1	6	56	68.0
at Vanderbilt	01/15/18	55-70	L	20-59	.339	1-10	.100	14-19	.737	13	18	31	38.4	19	7	14	2	16	55	67.3
SOUTH CAROLINA	01/21/18	64-81	L	24-62	.387	5-17	.294	11-15	.733	15	12	27	37.8	15	11	16	3	6	64	67.2
ALABAMA	01/25/18	79-54	W	33-51	.647	5-12	.417	8-10	.800	4	20	24	37.2	11	19	11	4	8	79	67.7
at ARKANSAS	01/29/18	76-65	W	27-59	.458	5-11	.455	17-22	.773	13	22	35	37.1	17	14	13	2	12	76	68.1
Kentucky		1498		556-1340	.415	131-367	.357	255-361	.706	296	520	816	37.1	373	297	285	80	155	1498	68.1
Opponents		1386		488-1232	.396	133-403	.330	277-378	.733	250	516	766	34.8	381	304	339	92	116	1386	63.0

Games played: 22 Points/game: 68.1 FG Pct: 41.5 3FG Pct: 35.7 FT Pct: 70.6 Rebounds/game: 37.1 Assists/game: 13.5 Turnovers/game: 13.0 Assist/turnover ratio: 1.0 Steals/game: 7.0 Blocks/game: 3.6



Kentucky Women's Basketball Kentucky Opponent Game-by-Game (as of Jan 29, 2018) All games



OPPONENT STATISTICS

				Total		3-Pointers		Free throws		Rebounds										
Opponent	Date	Score		fg-fga	pct	3fg-fga	pct	ft-fta	pct	off	def	tot	avg	pf	а	t/o	blk	stl	pts	avg
SACRAMENTO STATE	11/10/17	101-70	W	26-72	.361	5-25	.200	13-18	.722	17	25	42	42.0	25	15	16	4	8	70	70.0
GARDNER-WEBB	11/12/17	72-34	W	14-55	.255	3-15	.200	3-8	.375	5	23	28	35.0	13	7	16	5	2	34	52.0
at Montana	11/16/17	71-54	W	16-56	.286	4-19	.211	18-25	.720	14	22	36	35.3	13	12	10	3	4	54	52.7
at Washington State	11/19/17	73-68	W	29-70	.414	5-19	.263	5-5	1.000	13	19	32	34.5	17	12	12	3	8	68	56.5
MOREHEAD STATE	11/22/17	86-53	W	18-66	.273	3-17	.176	14-21	.667	19	18	37	35.0	17	7	15	6	5	53	55.8
MARSHALL	11/26/17	69-39	W	14-47	.298	3-10	.300	8-9	.889	5	17	22	32.8	15	6	16	1	4	39	53.0
at Baylor	11/30/17	63-90	L	35-65	.538	9-17	.529	11-16	.688	13	29	42	34.1	20	21	13	8	6	90	58.3
TENNESSEE TECH	12/03/17	82-54	W	17-51	.333	3-13	.231	17-20	.850	6	17	23	32.8	19	12	16	3	2	54	57.8
EVANSVILLE	12/05/17	100-62	W	22-47	.468	8-19	.421	10-11	.909	4	19	23	31.7	22	14	20	1	3	62	58.2
at FGCU	12/08/17	64-70	L	23-50	.460	9-23	.391	15-27	.556	8	26	34	31.9	15	12	16	2	7	70	59.4
at Miami	12/10/17	54-65	L	24-60	.400	2-15	.133	15-28	.536	14	29	43	32.9	17	15	12	6	9	65	59.9
LOUISVILLE	12/17/17	63-87	L	33-68	.485	10-23	.435	11-16	.688	15	21	36	33.2	24	22	11	3	4	87	62.2
CALIFORNIA	12/21/17	52-62	L	21-44	.477	8-14	.571	12-18	.667	8	23	31	33.0	12	15	17	6	6	62	62.2
at Middle Tennessee	12/28/17	57-62	L	17-45	.378	7-17	.412	21-26	.808.	8	26	34	33.1	19	9	15	2	9	62	62.1
TENNESSEE	12/31/17	49-63	L	23-57	.404	5-17	.294	12-15	.800	14	36	50	34.2	15	18	21	7	5	63	62.2
at Texas A&M	01/04/18	70-74	L	24-51	.471	8-15	.533	18-22	.818	12	22	34	34.2	16	15	12	2	4	74	62.9
GEORGIA	01/07/18	42-56	L	15-54	.278	4-15	.267	22-26	.846	13	33	46	34.9	22	9	18	13	9	56	62.5
at Florida	01/11/18	56-53	W	20-61	.328	10-36	.278	3-4	.750	16	22	38	35.1	10	15	13	3	5	53	62.0
at Vanderbilt	01/15/18	55-70	L	24-53	.453	7-16	.438	15-16	.938	12	30	42	35.4	21	17	19	1	5	70	62.4
SOUTH CAROLINA	01/21/18	64-81	L	32-53	.604	6-12	.500	11-18	.611	9	25	34	35.3	17	23	17	8	6	81	63.3
ALABAMA	01/25/18	79-54	W	20-51	.392	5-18	.278	9-12	.750	11	15	26	34.9	13	13	16	2	2	54	62.9
at ARKANSAS	01/29/18	76-65	W	21-56	.375	9-28	.321	14-17	.824	14	19	33	34.8	19	15	18	3	3	65	63.0
Opponents		1386		488-1232	.396	133-403	.330	277-378	.733	250	516	766	34.8	381	304	339	92	116	1386	63.0
Kentucky		1498		556-1340	.415	131-367	.357	255-361	.706	296	520	816	37.1	373	297	285	80	155	1498	68.1

Games played: 22 Points/game: 63.0 FG Pct: 39.6 3FG Pct: 33.0 FT Pct: 73.3 Rebounds/game: 34.8 Assists/game: 13.8 Turnovers/game: 15.4 Assist/turnover ratio: 0.9 Steals/game: 5.3 Blocks/game: 4.2



Kentucky Women's Basketball Kentucky Team Game-by-Game Comparison (as of Jan 29, 2018) All games



Opponent	1st	2nd	Score	Mar	Total FG	FG Pct	3-Pointers	3FG Pct	Free Throws	FT Pct	Rebo	unds	Assist	T/Over	Block	Steal	Fouls
SACRAMENTO STATE	56/42	45/28	101-70	+31	35-70/26-72	.500/.361	9-20/5-25	.450/.200	22-28/13-18	.786/.722	42/42	-	18/15	11/16	5/4	6/8	16/25
GARDNER-WEBB	35/16	37/18	72-34	+38	31-73/14-55	.425/.255	4-18/3-15	.222/.200	6-8/3-8	.750/.375	53/28	+25	14/7	7/16	6/5	3/2	14/13
Montana	27/27	44/27	71-54	+17	25-58/16-56	.431/.286	8-26/4-19	.308/.211	13-15/18-25	.867/.720	41/36	+5	14/12	11/10	2/3	7/4	23/13
Washington State	34/35	39/33	73-68	+5	27-65/29-70	.415/.414	7-22/5-19	.318/.263	12-15/5-5	.800/1000	48/32	+16	17/12	17/12	2/3	8/8	12/17
MOREHEAD STATE	46/27	40/26	86-53	+33	31-55/18-66	.564/.273	10-17/3-17	.588/.176	14-22/14-21	.636/.667	40/37	+3	25/7	14/15	6/6	8/5	22/17
MARSHALL	37/21	32/18	69-39	+30	26-63/14-47	.413/.298	7-15/3-10	.467/.300	10-16/8-9	.625/.889	47/22	+25	17/6	11/16	5/1	6/4	9/15
Baylor	34/50	29/40	63-90	(27)	19-59/35-65	.322/.538	11-19/9-17	.579/.529	14-26/11-16	.538/.688	36/42	(6)	11/21	15/13	3/8	2/6	15/20
TENNESSEE TECH	49/24	33/30	82-54	+28	32-66/17-51	.485/.333	6-17/3-13	.353/.231	12-18/17-20	.667/.850	46/23	+23	22/12	14/16	9/3	7/2	20/19
EVANSVILLE	55/23	45/39	100-62	+38	40-70/22-47	.571/.468	8-17/8-19	.471/.421	12-24/10-11	.500/.909	38/23	+15	23/14	6/20	10/1	5/3	15/22
FGCU	26/35	38/35	64-70	(6)	26-66/23-50	.394/.460	2-9/9-23	.222/.391	10-14/15-27	.714/.556	42/34	+8	8/12	16/16	2/2	8/7	22/15
Miami	30/23	24/42	54-65	(11)	20-63/24-60	.317/.400	5-19/2-15	.263/.133	9-12/15-28	.750/.536	41/43	(2)	6/15	15/12	2/6	5/9	25/17
LOUISVILLE	25/47	38/40	63-87	(24)	22-49/33-68	.449/.485	6-12/10-23	.500/.435	13-20/11-16	.650/.688	25/36	(11)	12/22	16/11	2/3	5/4	17/24
CALIFORNIA	27/30	25/32	52-62	(10)	18-68/21-44	.265/.477	7-20/8-14	.350/.571	9-12/12-18	.750/.667	43/31	+12	7/15	12/17	1/6	9/6	15/12
Middle Tennessee	32/20	25/42	57-62	(5)	19-48/17-45	.396/.378	4-17/7-17	.235/.412	15-19/21-26	.789/.808	26/34	(8)	12/9	15/15	6/2	7/9	24/19
TENNESSEE	20/36	29/27	49-63	(14)	20-66/23-57	.303/.404	5-25/5-17	.200/.294	4-6/12-15	.667/.800	31/50	(19)	9/18	12/21	2/7	10/5	13/15
Texas A&M	36/39	34/35	70-74	(4)	27-61/24-51	.443/.471	7-18/8-15	.389/.533	9-10/18-22	.900/.818	27/34	(7)	15/15	9/12	0/2	3/4	19/16
GEORGIA	24/26	18/30	42-56	(14)	11-54/15-54	.204/.278	3-14/4-15	.214/.267	17-23/22-26	.739/.846	37/46	(9)	6/9	18/18	5/13	8/9	22/22
Florida	20/18	36/35	56-53	+3	23-55/20-61	.418/.328	6-12/10-36	.500/.278	4-7/3-4	.571/.750	36/38	(2)	10/15	12/13	1/3	6/5	8/10
Vanderbilt	20/29	35/41	55-70	(15)	20-59/24-53	.339/.453	1-10/7-16	.100/.438	14-19/15-16	.737/.938	31/42	(11)	7/17	14/19	2/1	16/5	19/21
SOUTH CAROLINA	20/34	44/47	64-81	(17)	24-62/32-53	.387/.604	5-17/6-12	.294/.500	11-15/11-18	.733/.611	27/34	(7)	11/23	16/17	3/8	6/6	15/17
ALABAMA	34/29	45/25	79-54	+25	33-51/20-51	.647/.392	5-12/5-18	.417/.278	8-10/9-12	.800/.750	24/26	(2)	19/13	11/16	4/2	8/2	11/13
ARKANSAS	43/26	33/39	76-65	+11	27-59/21-56	.458/.375	5-11/9-28	.455/.321	17-22/14-17	.773/.824	35/33	+2	14/15	13/18	2/3	12/3	17/19

Note: Game totals are displayed in the format TEAM/OPPONENT for each category