

Joh

Ove

Rec

Ove

At I

RV/RV KENTUCKY (15-5, 5-3) at #7/7 West Virginia (16-4, 5-3) Saturday, Jan. 27 • 7 p.m. ET • WVU Coliseum (14,000) • Morgantown, W.Va. #UKvsWVU ● @KentuckvMBB 🔰

Starters Last Game



Hamidou Diallo 6-5 • 198 • Guard • Freshman

Queens, N.Y. | Putnam Science Academy

Logging 12.7 points and 4.7 rebounds a game | Scored in double figures in 12 games | Top vertical on team at 44.5 inches | SEC Freshman of the Week on Dec. 18



Δ

5

Nick Richards 6-11 • 240 • Forward • Freshman Kingston, Jamaica | The Patrick School

Breakout game with 25 points and 15 rebounds vs. Fort Wayne | Averaging 6.8 points and 5.4 rebounds | Leads the team with 1.3 blocks per game



Kevin Knox 6-9 • 215 • Forward • Freshman Tampa, Fla. | Tampa Catholic

Leading UK with 14.6 points points per game | Scored 20 or more points in six games | Made a team-best 29 3-pointers, including a career-high-tying four last game

22

Shai Gilgeous-Alexander 6-6 • 180 • Guard • Freshman Hamilton, Ontario | Hamilton Heights

PJ Washington

6-7 • 236 • Forward • Freshman

Averaging 15.1 points, 4.6 assists and 4.1 rebounds over the last nine games | Scored in double figures in 13 games, including seven of last nine | SEC FOW on Jan. 15



Dallas | Findlay Prep Scored in double figures in six of last seven games | Career-high 21 points in win over Mississippi State | Averaging 11.3 points and 5.2 boards a game

Need to Know

25

- With a win over UIC. John Calipari earned his 700th on-court win as a collegiate head coach. He is the fourth-fastest coach to 700 wins
- Calipari moved past Tubby Smith for the third-most wins (264) in UK history with a victory at home vs. Mississippi State. He's behind only Adolph Rupp (876) and Joe B. Hall (297) for wins in school history
- This Kentucky team is considered the least experienced team in the history of Ken Pomeroy's experience rankings Since the SEC's inception in 1932-33, the Wildcats have been the most dominant team in the league, recording a 977-273 mark (.782) in regular-season conference play

• UK is the only school with six fresh men leading the team in scoring

 The Wildcats are holding opponents to just 27.9 percent from the 3-point line, the third-best mark in the country · Kentucky's visit to Morgantown will mark just the third in school history · Calipari has won the last two games

vs. Bob Huggins and three of the last six

Last Time Out

- Kentucky ended its two-game skid with a 78-65 win over Mississippi State
- PJ Washington scored a career-high 22 points on 6-of-10 shooting and a 10-for-14 performance from the freethrow line. He also added six boards. three steals and two blocks
- Kevin Knox added 19 points thanks to a career-high-tying four 3-pointers. He also snagged six rebounds
- Shai Gilgeous-Alexander posted 16 points, a team-best six assists and four rebounds
- UK held Mississippi State to just 38.8 percent from the field, including 17.2 percent from 3-point range
- Trailing 52-49 midway through the second half, the Wildcats outscored the Bulldogs 29-13 over the final 12:30 of the game
- Kentucky has still never lost three consecutive games under John Calipari with the victory. UK improved to 42-9 in bounce-back games following a loss, including 4-1 this season

The Basics				
Series Breakdown Overall - UK leads 15-5 In Morgantown, WVa Tied 1-1 Calipari vs. WVU - 12-7 Huggins vs. UK - 1-4 Current UK Streak - Won 2				
nn Calipari	Bob Huggins			
erall Record: 709-198*	Overall Record: 835-334			
cord at UK: 264-58	Record at WVU: 245-123			
erall Seasons: 26th	Overall Seasons: 36th			
UK: Ninth	At WVU: 11th			

*on-court record **By the Numbers**

2,252	UK all-time wins, NCAA leader
.860	Perentage of scoring by the Wildcats' freshmen
19.43	Average age of UK's roster to start season
0	Three-game losing streaks under Calipari

Tale of the Tape

UK	STAT	WVU
77.1	Points PG	81.1
69.6	Opp. Points PG	65.8
38.8	Rebounds PG	39.8
14.1	Assists PG	15.6
5.4	Blocks PG	5.2
6.2	Steals PG	9.3
.479	FG Pct.	.425
.344	3-Pt FG Pct.	.331
.683	FT Pct.	.754
.403	Opp. FG Pct.	.402
.279	Opp. 3-Pt FG Pct.	.343

LEADERS

Points Per Game UK - Kevin Knox (14.6) WVU - Jevon Carter (16.9) **Rebounds Per Game** UK - Jarred Vanderbilt (6.0) WVU - Sagaba Konate (8.2) Assists Per Game UK - Shai Gilgeous-Alexander (4.4) WVU - Jevon Carter (6.5) Steals Per Game UK - Shai Gilgeous-Alexander (1.8) WVU - Jevon Carter (3.4) **Blocks Per Game** UK - Nick Richards (1.3) WVU - Sagaba Konate (3.3) 3-Pointers UK - Kevin Knox (29) WVU - Jevon Carter (43) **Field-Goal Percentage** UK - Nick Richards (.642) WVU - Sagaba Konate (.496) Free-Throw Percentage UK - Shai Gilgeous-Alexander (.824) WVU - Jevon Carter (.853) 3-Point Field-Goal Percentage UK - Shai Gilgeous-Alexander (.423)

WVU - James Bolden (.420)

SCHEDULE OVERALL: 15-5 | SEC: 5-3

me: 12-1 | Away: 2-2 | Neutral: 1-

October ATUONAACNAODE

	-		
Fri. 27	^THOMAS MORE	SEC	W, 103-61
Mon. 30	^MOREHEAD STAT	E1 -	W, 92-67

November

Fri.	3	^CENTRE COLLEGE	SEC	W, 106-63
Fri.	10	UTAH VALLEY	SEC	W, 73-63
Sun.	12	VERMONT	ESPN	W, 73-69
Tues.	14	#4/3 Kansas ²	ESPN	L, 65-61
Fri.	17	ETSU ³	SEC	W, 78-61
Mon.	20	TROY ³	SEC	W, 70-62
Wed.	22	FORT WAYNE ³	SEC	W, 86-67
Sun.	26	UIC ³	SEC	W, 107-73

December

Sat.	2	HARVARD	ESPN	W, 79-70
Sat.	9	Monmouth⁴	ESPNU	W, 93-76
Sat.	16	RV/RV VIRGINIA TECH	ESPN2	W, 93-86
Sat.	23	UCLA ⁵	CBS	L, 83-75
Fri.	29	RV/RV LOUISVILLE	CBS	W, 90-61
Sun.	31	GEORGIA*	ESPN	W, 66-61
Janu	ary			
Wod	2	at I CI I *	SEC	VA/ 7/ 71

Wed.	3	at LSU*	SEC	W, 74-71
Sat.	6	at #23/22 Tennessee*	SEC	L, 76-65
Tue.	9	vs. RV/RV TEXAS A&M*	*ESPN	W, 74-73
Sat.	13	at Vanderbilt*	ESPN	W, 74-67
Tue.	16	at South Carolina*	ESPN	L, 76-68
Sat.	20	RV/RV FLORIDA*	ESPN	L, 66-64
Tue.	23	MISSISSIPPI STATE*	ESPN	W, 78-65
Sat.	27	at #7/7 West Virginia ⁶	ESPN	7 p.m.
Tue.	30	VANDERBILT*	ESPN	9 p.m.

February

1001	aui	7		
Sat.	3	at Missouri*	CBS	2 p.m.
Tue.	6	TENNESSEE*	ESPN	7 p.m.
Sat.	10	at Texas A&M*	ESPN/2	4/6/8 p.m.
Wed.	14	at Auburn*	ESPN2	9 p.m.
Sat.	17	ALABAMA*	CBS	2 p.m.
Tue.	20	at Arkansas*	ESPN	9 p.m.
Sat.	24	MISSOURI*	ESPN/2	6/8 p.m.
Wed.	28	OLE MISS*	ESPN2	7 p.m.

March Sat

3	at Florida*	CBS	No	on
7-1	L1 ⁷ SEC Tournament	SEC/E	SPN	TBA

All times Eastern | *SEC confernece aame | HOME GAMES IN CAPS ^Exhibition | ¹Kentucky Cares Classic (Rupp Arena | Lexington, Ky.) | ²Champions Classic (United Center | Chicago) | ³Adolph Rupp Classic (Rupp Arena | Lexington, Ky.) | ⁴Citi Hoops Classic (Madison Square Garden | New York) | ⁵CBS Sports Classic (Smoothie King Arena | New Orleans) | ⁶SEC/Bia 12 Challenae (WVU Coliseum | Moraantown. W.Va.) | ⁷SEC Tournament (Scottrade Center | St. Louis)



- Sirius channel 81 | XM channel 81 | Internet channel N/A



TV CHART



Quade Green 6-0 | 180 | Freshman Philadelphia | Neumann-Goretti 🄰 @Q Green1 Ø @q_boogi



Sacha Killeya-Jones 6-10 | 221 | Sophomore Chapel Hill, N.C. | Virginia Episcopal @SKI @the_skj



Jarred Vanderbilt 6-9 | 214 | Freshman Houston | Victory Prep @IVando (O) @jvando



Hamidou Diallo 6-5 | 198 | RS-Freshman Queens, N.Y. |Putnam Science Acad. @hamidoudiallo Ø @hami.diallo



Nick Richards 6-11 | 240 | Freshman Kingston, Jamaica | The Patrick School @iamnickrichards Ø @nickrichards

GUARD

Shai Gilgeous-Alexander

6-6 | 180 | Freshman



Kevin Knox 6-9 | 215 | Freshmar Tampa, Fla. | Tampa Catholic @KevKnox 0 @kknox_23



Jonny David 6-2 | 183 | Junior Pittsburgh | Mt. Lebanon 🎔 @JonnyDavid (i) @jdavid010



Brad Calipari 6-0 | 176 | Sophomore Franklin Lakes, N.J. | MacDuffie School 🍯 @bradcalipari (O) @brad.calipari

FORWARD

Wenyen Gabriel

6-9 | 205 | Sophomore

🎐 @WenyenGabriel

(i) @wenvengabriel



Jemarl Baker 6-4 | 182 | Freshman 🤕 jemarlbakerjr O @_jeyb3



Tai Wynyard 6-10 | 250 | RS-Sophomore Menifee, Calif. | Eleanor Roosevelt Auckland, New Zealand | Rangitoto College Hamilton, Canada | Hamilton Heights 1 @taiwynyard

O @taiwynyard



22

TONY BARBEE

Assistant Coach Fourth season at UK

Assistant Coach Fourth season at UK Second season as assistant

JOEL JUSTUS



FORWARD

PJ Washington

6-7 | 236 | Freshman

Dallas | Findlay Prep

@PJWashington

@pj_washington

0

Special Asstistant

Ninth season at UK Second season as special asst.



30 GUARD **Dillon Pulliam** 6-3 | 195 | RS-Junior Cynthiana, Ky. | Transylvania Univ. Manchester, N.H. | Wilbraham & Monson Acad.

🎐 @dillonpulliam30 @ @dillon_pulliam

Pronunciation Guide

32

JEMARL Baker	(Jamal)
HAMIDOU DIALLO (HA	-muh-dew) (dee-AH-low)
Brad/John CALIPARI	(cal-uh-PEAR-ee)
WENYEN Gabriel	(WHEN-yen)
SHAI GILGEOUS-Alexan	der (shay) (GILL-juss)
QUADE Green	(KWAH-day)
SACHA KILLEYA-Jones	(SAH-shuh) (kuh-LEE-uh)
TAI WYNYARD	(tie) (WIN-yard)



@ @UKCoachCalipari

ALPHABETICAL

NAME

Jemarl Baker

Brad Calipari

Jonny David

Hamidou Diallo

Quade Green

Dillon Pulliam

Nick Richards

Tai Wynyard

Jarred Vanderbilt

PJ Washington

Kevin Knox

Wenyen Gabriel

Sacha Killeya-Jones

Shai Gilgeous-Alexander

Head Coach: John Calipari (Clarion, 1982)

Joel Justus (UNC Wilmington, 2004)

Associate Head Coach: Kenny Payne (Louisville, 2003)

Special Asst. to the Head Coach: John Robic (Denison, 1986)

Assistant Coaches: Tony Barbee (UMass, 1993)

No.

13

12

10

3

32

22

0

1

5

4

25

14

30

KENNY PAYNE Assoc. Head Coach Eighth season at UK Fourth season as associate HC

Ηт

6-4

6-0

6-2

6-5

6-9

6-6

6-0

6-10

6-9

6-3

6-11

6-9

6-7

6-10

180

180

221

215

195

240

214

236

250

Pos

G

G

G

G

F

G

G

F

F

G

F

F

HOMETOWN (PREVIOUS SCHOOL) CL Menifee, Calif. (Eleanor Roosevelt) Franklin Lakes, N.J. (MacDuffie School) Pittsburgh (Mt. Lebanon) Queens, N.Y. (Putnam Science Academy) Manchester, N.H. (Wilbraham & Monson Academy) So. Fr. Hamilton, Canada (Hamilton Heights) Fr. Philadelphia (Neumann-Goretti) So. Chapel Hill, N.C. (Virginia Episcopal) Fr. Tampa, Fla. (Tampa Catholic) RS Jr. Cynthiana, Ky. (Transylvania University) Fr. Kingston, Jamaica (The Patrick School) Houston (Victory Prep Academy) Fr. Fr. Dallas (Findlay Prep) Auckland, New Zealand (Rangitoto College) RS So. Assoc. AD/Basketball Operations: Chris Woolard (UCLA, 1997) Director of Basketball Admin.: Will Barton (Kentucky, 2013) Strength Coach: Robert Harris (Kentucky State, 2009)

Athletic Trainer: Chris Simmons (Memphis, 2002) Equipment Manager: Mark Evans (Kentucky, 2013)





POLLS, STATS, MEDIA INFO

		Weel	kly Med	ia Sch	edule		all times ET
27 _{Sat}	28 _{Sun}	29 _{Mon}	30 T	ues	31_{Wed}	1 _{Thurs}	2 _{Fri}
at West Virginia 7 p.m. ESPN	Practice 5 p.m.	Practice: 2:30 p.m. Media avaialability TBD	9 p.m. ESPN Media avaialability		Player off day	Practice: 2:30 p.m.	Practice: 2:30 p.m. Media avaialability TBD
UK Media R	elations Staff		The F	Polls		UK in the R	ankings
Eric Lir		Associated Pres			ay Coaches Poll	Team Rankings (T	
Associate Cell - 859. Email - eri Cell - 859. Email - eri Deb M Associate Cell - 859. Email - de Cell - 859. Email - de Massistant Cell - 516. Email - jak Medicul Cell - 516. Email	Media Relations Director 619.0944 ic.lindsey@uky.edu DOORE Media Relations Director 559.5781 b.moore@uky.edu IOST Media Relations Director	Jan. 22 1. Villanova (63) 2. Virginia (1) 3. Purdue (1) 4. Duke 5. Kansas 6. Michigan State 7. West Virginia 8. Xavier 9. Cincinnati 10. North Carolina 11. Arizona 12. Oklahoma 13. Ohio State 14. Texas Tech 15. Gonzaga 16. Saint Mary's 17. Wichita State), Louisville, TCU, 1 Hall, Creighton,	 Villanova Virginia Purdue (1 Duke Kansas Michigan West Virg Xavier Cincinnat North C Oklahor Arizona Ohio Sta Texas Te Gonzagi Wichita Clemson St. Mary Auburn Arizona Tenness Florida Rhode I Mami (25. Michiga Receiving Vote Hall, Louisville, Alabama, Kansa 	Jan. 22 (31) (31) State ginia di arolina na ate ech a State n 's State ee sland Fla.) n s: Kentucky, Nevada, Seton Creighton, TCU, Providence, sis State, Boise State, Middle v Mexico State, Florida State,	Category State Scoring Defense 69.6 Scoring Margin +7.5 Free Throw % .683 Field Goal % Def. .403 3-Point FG % .344 3-Point FG % .344 3-Point FG % .344 3-Point FG % .344 3-Point FG % Def. .279 Rebounding Off. .38.8 Rebounding Margin +5.0 Blocks Per Game 5.4 Assists Per Game 1.4.1 Steals Per Game 6.2 Turnover Margin -1.7 Def. Rebs. Per Game 1.7 Def. Rebs. Per Game 1.7 Def. Rebound % .350 3-Point FG Per Game 4.9 Individual F Assist/Gilgeous-Alexander Assists/Gilgeous-Alexander 4.4 Def. Rebounds/Knox 4.9 Minutes/Knox 12.3 Minutes/Gilgeous-Alexander 4.9 Steals/Gilgeous-Alexander 5.8 Steals/Gilgeous-Alexander 1.8 <td>SEC (NCAA) 7th (104th) 7th (114th) 9th (91st) 11th (259th) 3rd (45th) 5th (31st) 7th (213th) 1st (3rd) 5th (52nd) 4th (N/A) 6th (55th) 5th (24th) 10th (28th) 11th (211th) T6th (85th) 5th (80th) 11th (N/A) 3rd (N/A) 14th (339th) Rankings</td>	SEC (NCAA) 7th (104th) 7th (114th) 9th (91st) 11th (259th) 3rd (45th) 5th (31st) 7th (213th) 1st (3rd) 5th (52nd) 4th (N/A) 6th (55th) 5th (24th) 10th (28th) 11th (211th) T6th (85th) 5th (80th) 11th (N/A) 3rd (N/A) 14th (339th) Rankings
GENERAL INTERVIEW POLI All interviews with Universit staff members must be arra office. Media should never c The Wildcat Coal Lodge, do other team quarters are priv. not permitted in these areas university personnel. PRACTICE/PRESS CONFERI Other than announced exce Closed to the media. UK will All requests must be made b In cases in which practices a are allowed in the practice fa Player interviews are conduce a game and will be available t seum media room. UK will ac a game and will be available tseum media room. UK will ac but they must be submitte availability. Coach John Calipari or an as bers of the media immediate Memorial Coliseum media c Gameday shoot-arounds are TELEPHONE PLAYER INTER Telephone interviews are av basis. Individual player and c given to members of the med Players are instructed not to 0 directly by telephone. The UM of telephone interviews at a dent-athlete. Other special requests are ha POSTGAME INTERVIEWS	y of Kentucky basketball players or inged through the Media Relations ontact a player or coach directly. irmitories, team locker rooms and ate team areas. Media members are unless accompanied by appropriate ENCES ptions, UK basketball practices are accept requests to attend practice. y 10 a.m. on the day of the practice. e open to the media, no cell phones icility. ted prior to practices the day before o all UK media in the Memorial Coli- cept requests for player interviews, d 24 hours prior to the scheduled sistant coach will meet with mem- ion. closed to the media. VIEWS allable to the media on a call-back acch telephone numbers will not be lia. conduct interviews when contacted (Media Relations office will arrange a time most convenient for the stu- andled on a case-by-case basis. Is a 20-minute cooling-off period, is shower and dress. Anorroymately	Nov. 13 Nov. 20 Nov. 27 Dec. 4 Dec. 11 Dec. 18 Dec. 25 Jan. 1 SEC Stor Team Auburn	by Week 5/4 8/8 7/7 8/7 8/7 8/5 7/6 16/15 17/14 SEC Record 6-1 (.857) 6-2 (.750) 5-3 (.625) 5-3 (.625) 5-3 (.625) 5-3 (.625) 5-3 (.625) 4-4 (.500) 4-4 (.500) 4-4 (.500) 3-4 (.429) 3-5 (.375)		Games Back 0) 0.0 0) 0.5 0) 1.5 0) 1.5 0) 2.5 0) 2.5 0) 2.5 0) 3.0	Upcoming in Jan. 27 Contest Saturday, Jan. 27 Texas Tech at South Carolina Baylor at Florida Ole Miss at Texas Georgia at Kansas State Oklahoma at Alabama Tennessee at Iowa State TCU at Vanderbili Texas A&M at Kansas Oklahoma State at Arkansas LSU at Auburn Kentucky ot West Virginia Missouri at Mississippi State Tuesday, Jan. 30 Florida at Georgia Auburn at Ole Miss Vanderbilit at Kentucky Arkansas at Texas A&M	
Sports Network.	ends. Coach Calipari conducts his while a player is taken to the UK ress conference and the cooling-off are brought to the media interview	Mississippi State	2-5 (.286) 2-6 (.250) 2-6 (.250)	14-6 (.700 13-7 (.650 7-13 (.350) 4.0)) 4.5	LSU at Tennessee Mississippi State at South Carolin Missouri at Alabama All times Eastern	6:30 p.m. SEC Network a 8:30 p.m. SEC Network 9 p.m. ESPN2

@KentuckyMBB

NOTES

Honoring the Cats

Hamidou Diallo

- SEC Freshman of the Week (Dec. 18)
- John R. Wooden Award Preseason Top 50
 Naismith Trophy Preseason Watch List
- Oscar Robertson Trophy Preseason Watch List
- Preseason All-SEC First Team (Media)
- Preseason All-SEC Second Team (Coaches)
- Jerry West Award Preseason Watch List
- Blue Ribbon College Basketball Yearbook
 Preseason All-American Fourth Team

Shai Gilgeous-Alexander

- SEC Freshman of the Week (Jan. 15) • Bluegrass Sports Commission MVP of Ken-
- tucky-Louisville game
 NetScouts International Player of the Week on Jan. 2

Kevin Knox

- Lute Olson Award Midseason Watch List
- John R. Wooden Award Preseason Top 50
 Naismith Trophy Preseason Watch List
- Oscar Robertson Trophy Preseason Watch List
- Preseason All-SEC First Team (Coaches)
- Preseason All-SEC Second Team (Media)
- Julius Erving Award Preseason Watch List

Nick Richards

Kareem Abdul-Jabbar Award Preseason
Watch List

PJ Washington

Karl Malone Award Preseason Watch List

Tracking the Cats

Charges Drawn

Shai Gilgeous-Alexander - 1 Wenyen Gabriel - 1 Quade Green - 1 Nick Richards - 1

First Sub

Wenyen Gabriel - 11 Sacha Killeya-Jones - 10 Shai Gilgeous-Alexander - 7 Quade Green - 2 Jarred Vanderbilt - 1 Tai Wynyard - 1

Shot-Clock Violations

Forced by Kentucky - 14 Forced by Opponent - 6

Traditional 3-Point Plays

Hamidou Diallo - 8 Shai Gilgeous-Alexander - 5 Kevin Knox - 5 PJ Washington - 5 Wenyen Gabriel - 2 Sacha Killeya-Jones - 1

Clutch Free Throws

Free-throw totals during a single-digit game with 5:00 to play or OT:

Player	FTs (Pct.)
Sacha Killeya-Jones	2-2 (1.000)
Quade Green	9-10 (.900)
Shai Gilgeous-Alexander	6-8 (.750)
Kevin Knox	13-18 (.722)
PJ Washington	11-24 (.458)
Hamidou Diallo	3-11 (.273)
Wenyen Gabriel	1-4 (.250)
Kentucky	45-77 (.584)

Washington, Knox Lead Cats Past Bulldogs

Kentucky didn't need to be pretty or dominating, just effective enough at the right times to break out of its recent slump.

Kevin Knox got things started with his jumper, PJ Washington created opportunities at the foul line and other Wildcats chipped in as needed to get it done. Washington had a career-high 22 points, Knox scored 19 with four 3-pointers and Kentucky pulled away late for a 78-65 victory over Mississippi State Tuesday night to end a two-game losing streak.

A day after the Wildcats fell out of the Associated Press Top 25 for the first time since March 2014, freshman forwards Washington and Knox helped end their skid from the foul line and perimeter respectively. Washington made 10 of 14 free throws along with 6-of-10 shooting to top his previous best against Monmouth by two points. Knox overcame an initial missed layup to hit all four from behind the arc to finish 5-of-6 shooting from the floor and from the line.

Shai Gilgeous-Alexander added 16 points, including eight in the second half, and six assists to help Kentucky (15-5, 5-3 Southeastern Conference) eventually seize a back-and-forth game between schools coming off losses. The Wildcats shot 43.1 percent but made 23 of 30 free throws.

UK trailed Mississippi State 52-49 midway through the second half but went on a 13-2 run to seize a 62-54 lead. Ahead 68-63, the Wildcats added a 6-0 run for a 74-63 lead. All totaled, Kentucky closed the game on a 29-13 run over the final 12:30 of game time. Quinndary Weatherspoon had 19 points and Nick Weatherspoon 10 for the Bulldogs (14-6, 2-5).

NOTABLES:

- UK still hasn't lost three games in a row under John Calipari. The Wildcats are now 42-9 under Calipari in bounce-back games after a loss, including 4-1 this season
- Kentucky held an opponent to less than 40 percent from the field for the fourth straight game. Mississippi State also shot just 17.2 percent from 3-point range, the fourth straight game UK has limited an opponent to 25 percent or less from long range
- UK outrebounded Mississippi State 41-31 to improve to 14-1 this season when winning the battle of the boards
- The Wildcats only committed 11 turnovers and are 8-0 this season with 12 or fewer miscues
- Wenyen Gabriel contributed seven points and six rebounds, his fourth straight game with six or more boards
- Washington also contributed six rebounds, three steals, two assists and two blocks
- Wildcats Draw Tough Opponent for Big 12/SEC Challenge Once Again

The Kentucky-West Virginia matchup will headline the annual Big 12/SEC Challenge.

It will mark the Wildcats' third all-time trip to Morgantown, West Virginia, to play the Mountaineers and the first since defeating WVU 106-100 on Dec. 7, 1970. UK is 1-1 in games at West Virginia, but the Wildcats own the all-time head-to-head edge 15-5, including a 9-1 record over the last 10 games.

The last three meetings between the two schools have all taken place in the NCAA Tournament. The last game was in 2015, when UK rolled past the Mountaineers 78-39 and into the Elite Eight in Cleveland.

The 2018 slate of Big 12/SEC Challenge games will mark the fifth season of the annual event between the Southeastern Conference and the Big 12 and the third straight season where all 10 games of the challenge will be played on the same day. A bye in the league schedule for participating teams was created to accommodate for the format.

Ten of the SEC's 14 teams will participate in the 2018 challenge against all 10 of the Big 12's institutions, with each conference hosting five games apiece. Each of the 10 SEC teams that will participate in the 2018 games will play in the 2019 event as well. The four SEC teams not participating will play each other in conference games the same day.

UK is 1-3 in the challenge but has beaten West Virginia in its last two matchups, including a 78-39 win in the 2015 NCAA Tournament.

West Virginia, ranked No. 7 in this week's polls, was ranked as high as No. 2 a couple of weeks ago but have lost three of its last four. Led by Jevon Carter (17.6 points per game), the Mountaineers ranked top 10 nationally in scoring margin, offensive rebounds per game, steals per game and turnovers forced.

Back on ESPN College GameDay

With the Florida-Kentucky game as its backdrop, ESPN College GameDay began its season in Rupp Arena for last week's game and will continue with the Wildcats this week for its matchup with West Virginia in Morgantown, West Virginia.

It will be UK's 16th ESPN College GameDay appearance overall, behind only North Carolina (17). Kentucky has made at least one appearance in eight straight seasons. This will mark the third consecutive year that Kentucky will appear on College GameDay twice in a single season. Following a loss to Florida, Kentucky is now 5-10 in College GameDay appearances.

Wildcats Welcome Midseason Addition of Jarred Vanderbilt

Jarred Vanderbilt has been on the roster all season, but his presence in the lineup is expected to feel like a midseason addition with the freshman forward returning from a left foot injury. The injury kept him out of the first 17 games of the season.

Vanderbilt made his debut at South Carolina after suffering the injury in late September. In 14 minutes of action, Vanderbilt looked the part of a player who can make an immediate impact on this team. He posted six points, five rebounds and a team-high three assists -- numbers that don't tell the whole story of just how active he was at both ends of the floor. He made his home debut against Florida where he chipped in four points and six rebounds, then grabbed seven boards in just 11 minutes vs. Mississippi State.

In recent weeks, head coach John Calipari raved about his presence in practice and mentioned that he didn't remember how physical Vanderbilt being. Equipped with elite ball-handling skills, especially for someone listed as a 6-foot-9 forward, Vanderbilt has the ability to play "point forward" -- and was needed to against South Carolina.

Although the initial plan was -- and still is -- to ease him into games to get him caught up in the offense and because of a lack of conditioning, Vanderbilt was forced to run the point vs. the Gamecocks when the Wildcats' backcourt (already absent Quade Green because of a back injury) got into foul trouble. He played key minutes down the stretch vs. Florida.

It was announced at the end of September that Vanderbilt would be out until at least January after suffering the injury to his left foot. After consulting with his family and medical personnel, Vanderbilt decided to delay surgery and let the injury heal on its own.

Vanderbilt, a 6-foot-9 forward from Houston, was one of the top signees out of the 2017 class. A consensus top-20 prospect, Vanderbilt was ranked as high as the No. 9 overall prospect by 247Sports and the No. 12 overall player by Scout.

As a senior last season at Victory Prep Academy, Vanderbilt averaged 28.5 points, 13.4 rebounds and 8.8 assists. The lefty appeared in the McDonald's All American Game, the Jordan Brand Classic and the Nike Hoop Summit alongside the nation's top talent. He shined in the Nike Hoop Summit, posting 19 points and 10 rebounds while shooting 8 of 12 from the field.

Vanderbilt was also a member of the USA U16 National Team that captured the gold medal at the 2015 FIBA Americans U16 Championship.

Next Man Up

Even with the return of Jarred Vanderbilt, the Wildcats have already dealt with a season's worth of injuries and are still banged up.

Quade Green missed three games (Vanderbilt, Texas A&M and South Carolina) with a back strain and returned for 17 minutes against Florida. Tai Wynyard has had buzzard's luck when it comes to injuries this season. After missing UK's first exhibition game vs. Thomas More College with a facial injury, Wynyard has missed most of the last month with a back injury.

Jemarl Baker underwent left knee surgery on Oct. 27 and was expected to miss three months from the time of his surgery. He has started to work out recently.





2017-18 Lead-Deficit Comparison

Opponent	Biggest Lead	Biggest Deficit	Biggest Run	Changes	Ties	Led	Trailed	Result
UTAH VALLEY	14 (2nd)	12 (2nd)	18-0	4	5	20:04	17:08	W, 73-63
VERMONT	14 (2nd)	2 (1st)	10-0	5	2	37:03	1:06	W, 73-69
vs. Kansas	2 (2nd)	11 (1st)	6-0	12	10	4:10	31:00	L, 65-61
ETSU	22 (2nd)	10 (1st)	16-0	3	0	25:10	14:26	W, 78-61
TROY	21 (2nd)	None	8-0	0	2	39:14	0:00	W, 70-62
FORT WAYNE	30 (2nd)	4 (1st)	15-0	8	2	33:16	4:14	W, 86-67
UIC	38 (2nd)	1 (1st)	10-0	2	0	39:30	0:20	W, 107-73
HARVARD	20 (2nd)	None	13-0	0	2	38:59	0:00	W, 79-70
vs. Monmouth	29 (2nd)	1 (1st)	13-0	2	0	39:28	0:18	W, 93-76
VIRGNIA TECH	8 (2nd)	8 (1st)	10-0	11	8	19:43	15:32	W, 93-86
vs. UCLA	8 (1st)	12 (2nd)	13-0	8	3	8:41	28:23	L, 83-75
LOUISVILLE	32 (2nd)	6 (1st)	12-0	4	4	30:44	6:18	W, 90-61
GEORGIA	7 (2nd)	8 (2nd)	8-0	5	4	6:48	28:08	W, 66-61
at LSU	7 (1st)	7 (2nd)	9-0	12	5	25:18	12:04	W, 74-71
at Tennessee	9 (1st)	11 (2nd)	8-0	5	7	19:17	13:58	L, 76-65
TEXAS A&M	6 (1st)	6 (2nd)	7-0	12	14	12:57	21:16	W, 74-73
at Vanderbilt	9 (1st)	4 (1st)	11-0	3	3	32:43	2:17	W, 74-67
at South Carolin	a 14 (2nd)	9 (1st)	12-0	4	7	19:34	16:14	L, 76-68
FLORIDA	8 (1st)	8 (2nd)	7-0	4	12	14:05	20:42	L, 66-64
MISSISSIPPI STA	TE 13 (2nd)	6 (1st)	7-0	8	10	24:36	10:29	W, 78-65
at West Virginia								
VANDERBILT								
at Missouri								
TENNESSEE								
at Texas A&M								
at Auburn								
ALABAMA								
at Arkansas								
MISSOURI								
OLE MISS								
at Florida								
BIGGEST/MOST	38	12	18-0	12	14	39:3	0 31:0	00
TOTALS						491	20 188:	53

Time to Start Some New Streaks

Last week ended a few notable streaks for the Wildcats.

With the loss to Florida, Kentucky's 16-game home winning streak came to an end, as did its 30-game streak vs. Southeastern Conference foes at home and its 57-game winning streak vs. unranked opponents in Rupp Arena. The 30-game winning streak vs. conference foes was the fourth-longest such streak in school history and the longest of the John Calipari era.

Back-to-back losses last week also removed Kentucky from both major polls, including the Associated Press Top 25. Kentucky had been a part of 68 consecutive polls prior to falling out of the rankings on Jan. 22. It was the longest such streak under Calipari.

The streak began with the preseason poll prior to the 2014-15 season in which UK was ranked No. 1 for the entire season. Calipari's previous long streak included 61 consecutive polls, beginning with the preseason poll prior to the 2009-10 season and ending with the fourth poll during the 2012-13 season.

Bounce Back

The Wildcats don't lose very often during the John Calipari era, but when they do, they almost always bounce back.

UK improved to 42-9 under Calipari following a loss after its victory over Mississippi State on Tuesday. The victory came after a rare set of back-to-back losses at South Carolina and Florida, the first consecutive losses since falling to Tennessee and Kansas in 2016-17.

The Wildcats have only lost back-to-back games nine times during the Calipari era and they've never lost three in a row with Calipari on the sidelines. The last time UK lost three games in a row was in February 2009, when the Wildcats dropped four straight games to end the regular season.

Kentucky's average margin of victory following consecutive losses under Calipari is 14.7 points.

S-E-C! S-E-C! S-E-C!

Kentucky has the unquestionable reputation as the league's gold standard. Since the SEC's inception in 1932-33, the Wildcats have been the most dominant team in the league, recording a 977-273 mark (.782) in regular-season conference play. Only two other teams have won more than 700 regular-season SEC games (Alabama and Tennessee), and no other team has a better winning percentage.

- \bullet UK has averaged 11.6 wins and only 3.2 losses per season in 84 seasons in the SEC
- Kentucky has won 48 SEC titles and 30 SEC Tournament championships
- The Wildcats have won 15 of the last 25 SEC Tournament titles
- UK has won at least a share of five of the last eight SEC regular-season championships under head coach John Calipari
- Kentucky has played in the championship game of the SEC Tournament in seven of Calipari's eight seasons following its 2017 title
- The SEC was 11-5 in NCAA Tournament games in 2017 with three teams in the Elite Eight
- Nine SEC schools have recruiting classes that ranked in the top 40 of ES-PN's 2017 national rankings. A quarter of all ESPN's top 100 players signed with SEC schools
- Three SEC teams are ranked in the Associated Press Top 25 and four are receiving votes, a testament to the league's strength this season

• Nine SEC teams are in the top 54 of the NCAA's RPI, through games on Jan. 20, and 11 rank in the top 100

Kentucky Picked to Win 49th SEC Title

A select panel of media voted the Wildcats to once again win the Southeastern Conference championship. Should Kentucky achieve that standard, it would mark the sixth regular-season title under Calipari and the program's 49th overall.

It's the 13th time since the 1998-99 season the Wildcats are the overall preseason favorite. UK was picked to win the title a season ago and did not disappoint. Calipari has directed his teams to regular-season SEC crowns in 2010, 2012, 2015, 2016 and 2017.

Each school selected media members that cover their team and additional media from across the nation were selected by the conference office to comprise the voting panel. Points were compiled on a 14-13-12-11-10-9-8-7-6-5-4-3-2-1 basis. Each media member also voted for two All-SEC teams.

Historically Young

It seems like with every John Calipari team youth is the story, but this year's team is on a whole new level.

Zero seniors. Eight freshmen. Nearly 93 percent of last season's scoring and almost 77 percent of the rebounding gone. And the leading returner, Wenyen Gabriel, averaged just 4.6 points and 4.8 rebounds a year ago.

The Wildcats began the season with 0.18 years of experience in the Ken-Pom.com experience rankings. Not only is that the least experience of any team this season, it's the most inexperienced team since KenPom.com began tracking its experience rankings in 2006-07. As the season has progressed, UK



NOTES

CATS IN THE NBA

At the beginning of the 2017-18 season, 27 former Wildcats were on an opening-day roster, more than any other school in the country. The following listing is as of Jan. 20.

Name	Team
Bam Adebayo	Miami Heat
Eric Bledsoe	Milwaukee Bucks
Devin Booker	Phoenix Suns
Willie Cauley-Stein	Sacramento Kings
DeMarcus Cousins	New Orleans Pelicans
Anthony Davis	New Orleans Pelicans
De'Aaron Fox	Sacramento Kings
Andrew Harrison	Memphis Grizzlies
Dakari Johnson	Oklahoma City Thunder New York Knicks
Enes Kanter	
Michael Kidd-Gilchrist	Charlotte Hornets
Brandon Knight	Phoenix Suns
Skal Labissiere	Sacramento Kings
DeAndre Liggins	New Orleans Pelicans
Trey Lyles	Denver Nuggets
Jodie Meeks	Washington Wizards
Darius Miller	New Orleans Pelicans
Malik Monk	Charlotte Hornets
Jamal Murray	Denver Nuggets
Nerlens Noel	Dallas Mavericks
Patrick Patterson	Oklahoma City Thunder
Alex Poythress	Indiana Pacers
Julius Rándle	Los Angeles Lakers
Rajon Rondo	Sacramento Kings
Karl-Anthony Towns	Minnesota Timberwolves
Tyler Ulis	Phoenix Suns
John Wall	Washington Wizards
James Young	Philadelphia 76ers

Several former Wildcats are among the NBA league leaders in the major statistical categories. Stats are through Jan. 23. Former UK players are in BOLD.

Points Per Game

1. James Harden (Rockets) - 31.4
4. Anthony Davis (Pelicans) - 26.7
6. DeMarcus Cousins (Pelicans) - 25.6
T8. Devin Booker (Suns) - 25.0

Rebounds Per Game

1. Andre Drummond (Pistons) 15.0 3. DeMarcus Cousins (Pelicans) - 12.9 5. Karl-Anthony Towns (Timberwolves) - 12.1 8. Anthony Davis (Pelicans) - 10.5 11. Enes Kanter (Knicks) - 10.0

Assists Per Game 1. Russell Westbrook (Thunder) - 10.0 2. John Wall (Wizards) - 9.2

Steals Per Game 1. Eric Bledsoe (Bucks) - 2.21 T13. DeMarcus Cousins (Pelicans) - 1.63

Blocks Per Game

1. Kristaps Porzingis (Knicks) - 2.34
T3. Anthony Davis (Pelicans) - 2.05
8. Karl-Anthony Towns (Timberwolves) - 1.55
9. DeMarcus Cousins (Pelicans) - 1.54

Field-Goal Percentage

1. Clint Capela (Rockets)664
4. Enes Kanter (Knicks)595
8. Anthony Davis (Pelicans)559
10. Julius Randle (Lakers)551
17. Karl-Anthony Towns (Timeberwolves)537

Free-Throw Percentage 1. JJ Redick (76ers) - .946 3. Jamal Murray (Nuggets) - .924 11. Devin Booker (Suns) - .887

3-Point Field-Goal Percentage 1. Marvin Williams (Hornets) - .45 T17. Darius Miller (Pelicans) - .420 T17. Trey Lyles (Nuggets) - .420

Double Double

now has 0.19 years of experience, through games on Jan. 24.

For another perspective, only Mississippi Valley State (386) and Pittsburgh (648) return fewer minutes from last season than the Wildcats (890), according to a survey sent to all Division I men's basketball schools.

Even for a Calipari-coached team, this team is extremely young. Entering the 2017-18 season, the average age of the Wildcats' roster is just 19.43 years old. In an updated survey, no other team is younger than the Cats after Chattanooga added a player to its roster at the semester.

Although all of Calipari's teams have been young, they've all had some sort of veteran presence. The 2010 team with John Wall and DeMarcus Cousins had Patrick Patterson. The 2012 national title squad featured Darius Miller. The unforgettable 2015 team that flirted with an undefeated season had Willie Cauley-Stein and Alex Poythress.

In another survey, Kentucky's lineup features more underclassmen without a senior on the roster than any other school in the country. The Wildcats are one of just a handful of schools without any seniors on the roster and are tied for the fewest amount of upperclassmen (juniors and seniors) with just two. It's worth noting that those upperclassmen are walk-ons.

Freshman Production Better Than Ever

Coach John Calipari's youngest team during his tenure and the youngest among all of college basketball this season is quickly growing up and contributing at an unprecedented rate.

With no other choice than to produce after mass losses from the 2016-17 team, this group of freshmen is being relied upon more than any other freshman class under Calipari. The freshmen are producing 79.5 percent of the minutes, 86.0 percent of the scoring load and 69.7 percent of the rebounding numbers.

The Wildcats' top six scorers are all freshmen and six of the top eight rebounders are first-year players. UK is the only school in the country with six freshmen leading the team in scoring.

Outside of blocks per game, this version of the young Cats leads in every other category in average production from the freshmen. The three teams that are better in blocks per game featured two of the best shot blockers in school history in Anthony Davis and Nerlens Noel. The other squad? The 2010 team featuring John Wall, DeMarcus Cousins and Eric Bledsoe. Here's a look at UK's freshman production vs. other freshman classes under Calipari:

Year	PPG	RPG	APG	SPG	BPG	Year	PPG	RPG	APG	SPG	BPG
2017-18	66.3	27.1	13.0	4.9	3.6	2012-13	40.3	22.9	5.3	3.6	5.9
2016-17	54.5	20.0	8.2	3.3	3.4	2011-12	41.3	22.2	8.3	3.4	6.3
2015-16	38.6	16.5	5.9	2.7	2.7	2010-11	45.6	15.1	7.4	2.4	2.3
2014-15	33.4	15.2	6.6	2.3	2.8	2009-10	46.3	20.7	10.7	4.7	3.9
2013-14	61.5	26.4	9.6	3.2	2.5						

The Cal-Zone?

John Calipari isn't shy in voicing his aversion to zone defenses. The way he explains it, it doesn't hold players personally accountable like man-to-man defense does and it isn't the defense his players will have to play if they are fortunate enough to make it to the NBA.

But, as Calipari has conceded at times this season, he also has a responsibility to win, and the best way to do that with this team given its length may just be to use a zone from time to time.

According to Synergy Sports, UK has played zone defense on 21.7 percent of its defensive possessions this season, by far the most of the Calipari era at Kentucky. The 2013-14 team played zone 5.3 percent of the time, but no other Calipari team featured it more than 3.4 percent of the time.

Calipari is still primarily a man-to-man defensive coach, but the success of the zone has given the Wildcats a change-of-pace defense it can go to at times.

"The issue becomes I have a responsibility to teach these kids how to play pick-and-roll defense, how to stay in front of people, man-to-man," Calipari said after the Utah Valley game. "I mean, from here on there is no more zone. I mean, they're going to have to learn. But I also have a responsibility to win, so I'll play as much as I have to, to win a game. ... Whatever this team needs, I'm going to have to do."

Tall Order Facing These Cats

John Calipari has said before that you can teach shooting, defense and effort, among other things, but you can't teach height and you can't teach length. This group of Wildcats has both.

The average wingspan of this Kentucky team is just over 6-foot-9. Take out walk-ons Jonny David and Dillon Pulliam and the average wingspan of the scholarship players increases to more than 6-10.

Seven players on the roster have a wingspan of 7 feet or more, making this is a potentially devastating shot-blocking team. Just in terms of pure height, the Wildcats average better than 6-6 in height. According to kenpom.com, UK's average playing height of 79.0 inches is the fourth tallest in the country. Syracuse, San Jose State, and Duke are the only teams taller than the Cats. The Orange lead the country at 79.8.

Top Wing Span

- 1. Nick Richards 7'5'
- 2. PJ Washington 7'3" 3. Sacha Killeya-Jones - 7'2" 4. Jarred Vanderbilt - 7'1" T5. Hamido Diallo - 7'0.25"

T5. Kevin Knox - 7'0.25'

Top Reach 1. Nick Richards - 9'2.50" 2. Sacha Killeya-Jones - 9'2" T3. Wenyen Gabriel - 9'0" T3. Kevin Knox - 9'0" T3. Jarred Vanderbilt - 9'0" T3. Tai Wynyard - 9'0"

Measurables

- Maximum Vertical
- 1. Hamidou Diallo 44.5" 2. PJ Washington - 43.0" 3. Jarred Vanderbilt - 39.5" T4. Wenyen Gabriel - 37.5" T4. Kevin Knox - 37.5"

No-Step Vertical

- 1. Hamidou Diallo 36.0" 2. PJ Washington - 35.5"
- 3. Jarred Vanderbilt 34.0"
- 4. Wenyen Gabriel 32.5"
- 5. Nick Richards 32.0"

@KentuckvMBB

Top Hand Width

1. Sacha Killeya-Jones - 11.0" 2. Nick Richards - 10.5" 3. PJ Washington - 10.25" T4. Jarred Vanderbilt - 10.0" T4. Tai Wynyard -10.0"

3/4 Court Sprint

- 1. Hamidou Diallo 3.10
- 2. Kevin Knox 3.22 3. Jarred Vanderbilt - 3.28
- 4. Shai Gilgeous-Alexander 3.29
- 5. Wenyen Gabriel 3.32





No Fly Zone Behind the 3-Point Line

With all that Kentucky length, especially when the Wildcats go to the 2-3 zone, it's been difficult for opponents to get a clear look from behind the 3-point line.

Kentucky is holding opponents to just 27.9 percent from behind the arc, easily first in the Southeastern Conference and third overall in the country, through games on Jan. 23.

Historically it ranks as the second-best mark in school history, behind only the historic 2014-15 team's 27.1-percent record. As a matter of fact, since the 3-point line was adopted during for the 1986-87 season, only the 2014-15 team held its opponents to less than 30 percent from long range.

Kentucky's perimeter defense has been especially sharp of late, limiting opponents to just 48 of 220 (21.8 percent) from the 3-point line over the last nine games.

Gilgeous-Alexander's Play Forces Him into Starting Lineup

Originally filling in as the starter at point guard after a back strain that sidelined Quade Green for three games, Shai Gilgeous-Alexander has played so well of late that the super sub couldn't be put back on the bench.

In Gilgeous-Alexander's last five games as a starter, he's averaging 14.0 points, 4.6 assists and 4.5 rebounds in 35.2 minutes of action. In the road win at Vanderbilt, he scored a gamehigh 22 points, while also dishing out six assists. He scored or assisted on 13 of UK's 23 made field goals.

Whether he's serving as the man running the show or the energy guy off the bench that he was for most of the nonconference season, he's changing the game in a multiude of ways. First, there's the defense. Gilgeous-Alexander is averaging 1.8 steals per game through UK's first 20 games. Under Calipari, John Wall's 1.8 steals and 66 for the season are the most of any player. Gilgeous-Alexander currently is third among all Southeastern Conference players with 36 steals (through games on Jan. 24).

But what has really taken Gilgeous-Alexander's game to another level in recent games is his poise and consistency on the offensive end.

The Canadian was Kentucky's best player during five critical wins vs. Louisville, Georgia, at LSU, Texas A&M and at Vanderbilt. He averaged a team-best 20.2 points per game during those victories, including back-to-back games of 20 points or more vs. Louisville and Georgia and another at Vanderbilt.

The back-to-back games of 20 points or more vs. Louisville and Georgia marked the first time a player has scored 20 or more points off the bench since Deron Feldhaus turned the trick Jan. 21 and 25, 1992. Gilgeous-Alexander nearly made it three in a row with 18 points in Baton Rouge, Louisiana, in the Wildcats' first road victory of the season.

And Gilgeous-Alexander is far from a score-first point guard.He's proven to be an adept passer, leading the team in assists with a 4.4 average, ranked fifth in the SEC. He's led the team in assists in a team-best 12 games.

Said Calipari after the back-to-back 20-point performances vs. Louisville and Georgia: "He's our best player. The greatest thing about him, he's coming off the bench and not saying any-thing. Doesn't worry about his shots or anything. He's just playing."

Weight Went Down and the Numbers Went Up for Washington

It started with losing 15 pounds in the two weeks leading up to the Monmouth game (thanks to grueling treadmill sessions before practice each day). Then the numbers started to go up. And now the leadership has followed.

PJ Washington has emerged as a leader for this Kentucky team, according to head coach John Calipari. As he's played well recently, so have the Wildcats.

"PJ is not even the same player he was a month and a half ago, would you say?" John Calipari said after the home win over Texas A&M. "He's not even the same player."

Numbers wise, he certainly isn't. Since shedding the weight and growing more comfortable in his role in the offense, Washington has averaged 13.2 points and 1.3 blocks over the last 12 games. He averaged 8.4 points and 0.9 blocks in the previous eight.

Washington's value was probably best represented in the loss at Tennessee. In the first half, Washington was dominant with 11 points and three steals. As a result, UK ran out to a 37-29 lead at halftime. In the second half, however, Washington's legs cramped up and he missed most of the second half. The Wildcats had no answer without him and were outscored by 19 after halftime, the biggest second-half margin of defeat in the Calipari era.

"Can you see how bad we were missing him at Tennessee in the second half?" Calipari said after Washington made key buckets down the stretch in a one-point win over Texas A&M. "Had no chance of winning the game without him on the floor at least 15 minutes. No chance."

Calipari called Washington the toughest player on the team following the victory vs. the Aggies and is counting on him to take the leadership reins of the team. He scored a career-high 22 points in the win vs. Mississippi State.

"I just asked him, he has to take the leadership of this team," Calipari said. "He has to do it now. He's the toughest guy. If a guys iS not doing what he has to, you have the ability and the right now to tell him."

Schedule Presents Early Lessons

Kentucky certainly didn't ease into its 2017-18 schedule.

The Wildcats opened the season with three games in five days, including a matchup vs. Kansas in Chicago for the State Farm Champions Classic. UK played three more over a six-day stretch and six total games in 13 days. All told, the Wildcats played seven games in 17 days to start the season.

After that busy stretch, Kentucky played just five games in 33 days, concluding with Louisville. That gave the Wildcats considerably more time between games, an important development for a team that wasn't able to get on the practice court all that much early in the season to fix any problems and improve. Part of that period took place while classes were out of session, allowing for John Calipari to institute what he calls "Camp Cal."

During that time period when there are no restrictions on practice hours and the Wildcats are free of any academic responsibilities, the Wildcats often practice two times a day and sometimes even three if one includes a workout session with strength and conditioning coach Rob Harris. The team basically eats, sleeps and drinks basketball during that time of the season, and it's often when Calipari's teams improve the most.

	U	JK's	Re	cor	d vs	5. Al	PRo	inke	ed C	pp	one	nts	an	d as	5 an	ΑP	Ra	nke	d Ö	ppo	ner	nt U	nde	er Co	Dac	hC	al	
														Op	pone	nt Ra	nk											
Kentucky (кк)	1	2	3	4	5	6	7	8	9	10	11	12	13	14	15	16	17	18	19	20	21	22	23	24	25	RV	NR	TOTAL
1	-	0-1	0-1	1-0	2-0	2-0	-	2-0	1-0	-	0-1	-	-	-	-	2-0	1-0	1-0	-	1-0	3-0	1-0	-	-	-	6-2	46-2	69-7
2	-	-	-	-	1-0	0-1	-	-	-	-	-	1-0	1-0	-	1-0	-	1-0	-	0-1	-	-	-	-	-	-	4-0	22-0	31-2
3	-	-	-	-	-	-	-	-	0-1	-	-	1-0	-	-	-	-	-	-	-	0-1	-	-	-	-	-	1-0	17-0	19-2
4	-	0-1	-	1-0	-	-	-	-	-	-	-	-	-	1-0	-	-	-	-	-	-	-	-	-	-	1-0	1-0	6-2	10-3
5	-	-	-	-	-	-	-	-	-	1-0	-	-	-	-	-	-	-	-	-	-	-	-	-	1-0	-	-	8-0	10-0
6	-	-	-	-	0-1	-	1-0	1-0	-	0-1	-	-	-	-	-	-	-	-	1-0	-	-	-	-	-	-	1-0		10-2
7	-	-	-	0-1	-	-	-	-	-	-	-	-	-	-	-	-	-	-	-	-	-	-	-	-	-	-	2-1	2-2
8	-	-	-	-	-	-	-	-	-	-	-	-	1-0	-	-	-	-	-	-	-	-	-	-	0-1	-	2-3	11-0	14-4
9	-	-	-	-	-	-	-	-	-	-	-	-	-	-	-	-	-	-	-	-	-	-	-	-	-	-	3-1	3-1
10	-	-	-	-	-	-	-	-	-	-	-	-	-	0-1	-	-	-	-	-	-	-	-	-	-	-	0-3	4-1	4-5
11	1-0	-	-	-	-	-	1-0	-	0-1	-	-	-	1-0	-	-	-	-	0-1	-	-	-	2-0	-	-	-	-	6-1	11-3
12	-	-	-	-	-	-	-	-	-	-	-	-	-	-	-	1-0	-	-	-	-	-	-	-	-	-	1-0	1-1	3-1
13	-	-	-	-	-	-	-	-	-	-	-	-	-	-	-	-	-	-	-	-	-	-	-	-	-	-	6-1	6-1
14	-	-	0-1	-	-	-	-	-	-	-	-	-	-	-	-	-	-	-	-	-	-	-	-	-	-	1-1	7-1	8-3
15	-	-	-	-	-	-	-	-	-	-	-	1-0	-	-	-	-	-	-	-	-	-	-	-	-	-	1-0	3-0	5-0
16	-	-	-	-	-	-	-	-	-	-	-	-	-	-	-	-	1-0	-	-	-	-	-	-	-	-	1-0	4-1	6-1
17	-	-	-	-	-	-	-	-	-	-	-	-	-	-	-	-	-	-	-	-	-	-	1-1	-	-	-	3-2	4-3
18	-	-	-	-	-	-	-	-	-	-	-	-	-	-	-	-	-	-	-	-	-	-	0-1	-	-	1-1	4-2	5-3
19	-	-	-	1-0	-	-	-	-	-	-	-	-	-	-	-	-	-	-	-	-	-	-	-	-	-	-	1-0	2-0
20	-	-	-	0-1	-	-	-	-	-	-	-	-	-	-	-	-	-	-	-	-	1-0	-	-	-	-	-	3-1	4-2
21	-	-	-	-	-	-	-	-	-	-	-	-	-	-	-	-	-	-	-	-	-	-	-	-	-	1-0	1-0	2-0
22	-	-	-	-	-	-	-	-	-	-	-	-	1-0	-	-	-	-	-	-	-	-	-	-	-	-	1-0	5-1	7-1
23	-	-	-	-	-	-	-	-	-	-	-	-	-	-	-	-	-	-	-	-	-	-	-	-	-	-	2-0	2-0
24	-	-	-	-	-	-	-	-	-	-	-	-	-	-	-	-	-	-	-	-	-	-	-	-	-	-	-	-
25	0-1	-	-	-	-	-	0-1	-	-	-	-	-	-	-	-	-	-	-	-	-	-	-	-	-	-	-	1-1	1-3
RV	0-1	1-0	-	-	1-0	-	1-0	-	-	-	-	1-0	-	-	-	-	-	0-1	-	-	-	-	-	-	-	-	3-0	7-2
NR	-	-	-	0-1	-	-	-	-	-	-	1-0	-	-	-	-	1-0	-	-	-	-	-	-	-	-	-	-	-	2-1
																											Total	247-52
TOTAL	1-2	1-2	0-2	3-3	4-1	2-1	3-1	3-0	1-2	1-1	1-1	4-0	4-0	1-1	1-0	4-0	3-0	1-2	1-1	1-1	4-0	3-0	1-2	1-1	1-0	-	Total	50-24

@KentuckvMBB

NOTES

But now that the conference season is here, the Wildcats are busy again. They had a quick turnaround with just one day in between its game with Louisville before playing Georgia. UK's game at Tennessee was Kentucky's fourth in eight days. UK will follow the format of two games a week for the rest of the season.

Camp Cal concluded with classes back in session on Jan. 10.

Wildcats Near End of Solid Nonconference Schedule

Kentucky's young team was put to the test early and often with another formidable nonconference schedule.

Twelve of UK's 13 nonconference opponents made a postseason tournament in 2017, including eight who made the NCAA Tournament. Three of those advanced to the Sweet 16 or better.

Five nonconference teams finished the 2016-17 season with an RPI in the top 50 and four ended the season in both the Associated Press Top 25 and USA Today Coaches Poll. All told, Kentucky's 2017-18 nonconference opponents combined for a record of 314-134 in 2016-17, a .701 winning percentage.

As of games through Jan. 23, UK's nonconference schedule ranked 16th in the country in the NCAA's RPI report.

Kentucky's nonconference schedule saw the Wildcats play in premier venues such as the United Center in Chicago (vs. Kansas) and Madison Square Garden in New York (vs. Monmouth), took them to a Big Blue Nation favorite in New Orleans (vs. UCLA), and still features a difficult trip to Morgantown, West Virginia, to play the West Virginia Mountaineers in January.

And that doesn't even include an arduous league schedule in what is expected to be a much-improved Southeastern Conference.

A quarter of ESPN's top-100 recruits in the 2017 class signed to play in the SEC. The league is coming off a season in which its teams combined to go 11-5 in the NCAA Tournament and had three teams advance to the Elite Eight.

Seven UK opponents entered the 2017-18 season ranked in one or both of the major polls, including three top-10 opponents.

Always Efficient

According to Ken Pomeroy's calculations on kenpom.com, UK's teams under John Calipari have consistently ranked among the most efficient teams in the country per possession.

Year	Offense (Rank)	Defense (Rank)	Overall	
2018	111.9 (54)	94.8 (26)	33rd	
2017	119.1 (12)	91.4 (7)	4th	
2016	120.4 (5)	98.0 (53)	6th	
2015	119.3 (5)	86.5 (2)	1st	
2014	117.6 (10)	96.9 (41)	11th	
2013	108.8 (42)	99.1 (129)	42nd	
2012	122.9 (2)	88.2 (9)	1st	
2011	118.1 (7)	90.4 (15)	6th	
2010	116.1 (15)	86.2 (6)	3rd	
			,	

numbers through Jan. 24

Three is Better Than Two

Kentucky and UNLV went back and forth all season long last year for the claim of having the longest active streak of consecutive games with a made 3-pointer. Fittingly, both schools reached a historic milestone -- 1,000 straight games -- within a few hours of each other.

UK just beat out the Runnin' Rebels by mere hours, becoming the first school ever to hit a 3-pointer in 1,000 straight games with a trey at Alabama on Feb. 11, 2017. Malik Monk, UK's leader in 3-point field goals last season, got the Wildcats to 1,000 straight games with a 3-pointer from the right wing with 15:26 to go in the first half. UNLV would match it later in the day.

Kentucky passed UNLV for the nation's longest active streak of consecutive games with a made 3-pointer in its final game of 2015-16. UK has now knocked down at least one 3-pointer in 1,033 consecutive games. UNLV has hit one in 1,026 straight, through games on Jan. 23.

The Cats' last game without a made 3-pointer came against Seton Hall on Nov. 26, 1988 a "three-point" loss in the Great Alaska Shootout. The streak began on Nov. 28, 1998, in an 89-71 win vs. California.

The Wildcats' record during the 1,033-game streak is 798-235.

Knowing When to Shoot the 3 is Important, Too

Kentucky is currently taking the fewest number of 3-point shots in the John Calipari era but until back-to-back poor nights was shooting it at one of the most efficent rates in Calipari's nine seaons.

As of games played on Jan. 20, Kentucky is attempting a 3-point shot on just 24.8 percent of its total field-goal attempts, far and away the lowest of the Calipari era. As a matter of fact, that's ranked 347th out of 351 teams in the country, according to KenPom.com.

Prior to back-to-back nights where the Cats shot 9.1 percent (South Carolina) and 23.5 percent (Florida), UK was having success when it was shooting 3-pointers. Before those two games, UK was shooting it at a 36.2-percent rate. UK is now shooting it with a 34.4-percent clip.

UK's program record low for percentage of 3-point attempts is 13.7 percent in 1987-88, just the second year of existence for the 3-point shot. Only one other team (1988-89) had a rate less than 20 percent at 16.9 percent.

Kentucky's current rate is the lowest since Kentucky attempted a 3-pointer on 27.2 percent of its attempts during the 1995-96 season. That same team holds the program record for the best 3-point field-goal percent with a 39.7 rate.

Here's a look at UK's percentages of 3-point attempts and 3-point field-goal percentages in the Calipari era:

Year	Pct. of FG Attempts that were 3-pointers	3-Point FG Pct.
2009-10:	.313	.331 (lowest)
2010-11:	.324 (highest)	.397 (highest)
2011-12:	.265	.378
2012-13:	.293	.346
2013-14:	.276	.332
2014-15:	.271	.349
2015-16:	.310	.366
2016-17:	.316	.353
2017-18:	.248 (lowest)	.344
	2009-10: 2010-11: 2011-12: 2012-13: 2013-14: 2014-15: 2015-16: 2016-17:	Pct. of FG Attempts that were 3-pointers 2009-10: .313 2010-11: .324 (highest) 2011-12: .265 2012-13: .293 2013-14: .276 2014-15: .271 2015-16: .310 2016-17: .316 2017-18: .248 (lowest)

Cats Deliver the Knockout Punch

UK is 224-5 (.978) in the John Calipari era when leading by at least 10 points at any time in the contest.

When Kentucky failed to put away South Carolina on Jan. 16 after leading by as many as 14 points in the second half, it was the first time the Wildcats let a double-digit lead wind up in a loss since losing two such games in the 2015-16 campaign.

Kentucky also blew two double-digit leads during the 2012-13 season. Four of the five losses have been to conference opponents.

Perhaps most impressive of all is that 71.1 percent of games Calipari has coached in at Kentucky have produced 10-point leads at some point during the game for UK. The Wildcats have led by 10 points or more in a whopping 84.8 percent of Calipari's 264 career wins at Kentucky.

Big-Game Cal, Cats

John Calipari's teams aren't just good against the best teams in the country, they're great. Not only does Kentucky have a 50-24 record (.676) vs. Associated Press Top 25 teams, UK is 5-3 when both teams are ranked in the AP top five under Calipari.

All-time, Calipari is 11-7 when both teams are ranked in the AP top five. When both teams are ranked in the AP Top 25, Calipari's all-time record is 75-48, including a 44-20 mark at Kentucky. When both are ranked in the top 10 he has a 24-15 record, including 13-8 at UK.

Taking Care of Business

Kentucky's 50-24 record vs. opponents ranked in the Associated Press Top 25 in John Calipari's tenure is impressive, but the Wildcats' ability to beat all-comers can't be overlooked. Under Calipari, UK is 214-34 vs. unranked competition, an .863 winning percentage.

UK has three losses to unraked to ponents this season. It's the first time UK has had multiple losses to unraked teams since the 2015-16 season.

Hold Them to 55

Defense has always been a recipe for success for the Wildcats under John Calipari. The special ingredient: 55 points. UK is a perfect 63-0 under Calipari when holding the opponent to 55 points or fewer. The Wildcats are 150-5 under Calipari when limiting the opponent to 63 points or less.

Best in the Bluegrass

Kentucky has been dominant against teams in the state under John Calipari. UK is 16-2 against in-state foes with Calipari at the helm.

The mark also includes an 9-2 mark vs. Louisville. Two of the victories over the Cardinals came in postseason play. UK had its four-game winning streak snapped in 2016-17 but has won all five meetings played in Rupp Arena, including a 29-point blowout this season, the third-biggest margin of victory in the history of the series. Louisville's two wins have come by a combined six points.

Here's a list of the meetings between the state's two premier programs since Cal took over at UK:

- Jan. 2, 2010 UK won 71-62 at Rupp Arena
- Dec. 31, 2010 UK won 78-63 at KFC YUM! Center
- Dec. 31, 2011 UK won 69-62 at Rupp Arena
- March 31, 2012 UK won 69-61 at the Superdome (NCAA Final Four in New Orleans)
- Dec. 29, 2012 Louisville won 80-77 at KFC YUM! Center
- Dec. 28, 2013 UK won 73-66 at Rupp Arena
- March 28, 2014 UK won 74-69 at Lucas Oil Stadium (NCAA Sweet 16 in Indianapolis)
- Dec. 27, 2014 UK won 58-50 at KFC YUM! Center
- Dec. 26, 2015 UK won 75-73 at Rupp Arena
- Dec. 21, 2016 Louisville won 73-70 at KFC YUM! Center
- Dec. 29, 2017 UK won 90-61 at Rupp Arena

Recruit and Reload

With everything the Wildcats lost last season to the professional ranks and graduation, UK reloaded with a historic recruiting class.

The Recruiting Services Consensus Index, which tallies major recruiting rankings and plugs them into a formula to calculate a consensus ranking, not only rated UK's 2017 class the best of the season – it measures this group as the best ever.

With 582 points in its recruiting calculations, this 2017 Kentucky group beat out another Wildcat class – the 2013 haul – to claim the title as the best recruiting class ever. That 2013 group had 557 points and consisted of Julius Randle, Andrew Harrison, Aaron Harrison, Dakari Johnson, James Young, Marcus Lee and Derek Willis. The RSCI rankings began in 1998.





Points	Per Poss	ession	
Game	Off. PPP	Def. PPP	
UTAH VALLEY	1.03	0.89	
VERMONT	1.09	1.03	
vs. Kansas	0.87	0.93	
ETSU	1.07	0.84	
TROY	0.99	0.87	
FORT WAYNE	1.23	0.96	
UIC	1.32	0.90	
HARVARD	1.08	0.96	
vs. Monmouth	1.19	0.97	
VIRGINIA TECH	1.22	1.13	
vs. UCLA	1.04	1.15	
LOUISVILLE	1.22	0.82	
GEORGIA	0.97	0.90	
at LSU	1.04	1.00	
at Tennessee	0.97	1.13	
TEXAS A&M	1.14	1.12	
at Vanderbilt	1.17	1.06	
at South Carolina	0.91	1.01	
FLORIDA	0.90	0.93	
MISSISSIPPI STATE	1.08	0.90	
at West Virginia			
VANDERBILT			
at Missouri			
TENNESSEE			
at Texas A&M			
at Auburn			
ALABAMA			
at Arkansas			
MISSOURI			
OLE MISS			
at Florida			

Overall

Kentucky offensive high - 1.32 vs. UIC Kentucky offensive low - 0.87 vs. Kansas Kentucky SEC offensive high - 1.17 at Vanderbilt Kentucky SEC offensive low - 0.90 vs. Florida Kentucky postseason high -Kentucky postseason low -

Opponent offensive high - 1.15 vs. UCLA Opponent offensive low - 0.82 vs. Louisville Opponent SEC offensive high - 1.12 vs. Texas A&M Opponent SEC offensive low - 0.90 vs. Georgia, Mississippi St. Opponent postseason high -Opponent postseason low - The 2017 class consists of Kevin Knox (No. 10), Jarred Vanderbilt (No. 13), PJ Washington (No. 14), Nick Richards (No. 18), Quade Green (No. 23), Shai Gilgeous-Alexander (No. 30), Hamidou Diallo (No. 46) and Jemarl Baker (No. 72).

The RSCI includes individual player rankings from all of the major recruiting services, which this season featured Rivals, Scout, 247Sports and longtime recruiting analyst Van Coleman. The RSCI formula uses each of those services' rankings (only the top 100) players to assign a point value to each recruit. Using the point totals for all the five major services, it then adds the totals for all players in a class for the team's final score.

If all five RSCI sources had counted Diallo with the 2017 class, the Wildcats' score would have been closer to 630, according to the site.

UK has ranked No. 1 in the RSCI in seven of Calipari's nine classes at Kentucky.

Keep a Watchful Eye on the Cats

Stocked full of some of the nation's top talent, a handful of Wildcats are on a number of national preseason watch lists:

- Hamidou Diallo Naismith Trophy, Oscar Robertson Trophy, John R. Wooden Award, Jerry West Award
- Kevin Knox Naismith Trophy, Oscar Robertson Trophy, John R. Wooden Award, Julius Erving Award, Lute Olson Award Midseason
- Nick Richards Kareem Abdul-Jabbar Award
- PJ Washington Karl Malone Award

UK Starts Season in Top Five

Despite losing nearly 93 percent of its scoring and almost 77 percent of its rebounding from a season ago, Kentucky began the season in the top five of both major polls. The Wildcats were No. 4 in the USA Today Coaches Poll and No. 5 in the Associated Press Top 25 to start the year.

It's the ninth consecutive season under head coach John Calipari that Kentucky began the season ranked among the top 25 teams in the country in both polls. As a matter of fact, the Wildcats have been ranked in the preseason top five in both polls in eight of Calipari's nine seasons, including seven straight.

Two Wildcats Selected to Preseason All-SEC Teams

Two players were selected to the preseason All-SEC squads. Freshman Hamidou Diallo was picked to the first team by the league's media and the second team by the coaches, while classmate Kevin Knox was tabbed to the second team by the media and the first team by the head coaches.

Conference play opens Dec. 30 and the 2018 SEC Tournament is set to begin March 7 at the Scottrade Center in St. Louis.

A Winning Institution

Both the UK men's and women's basketball teams posted an eighth straight 20-win season in 2016-17. Kentucky is one of just three institutions (Duke and BYU) in the NCAA that have seen both their men's and women's basketball programs tally 20 or more wins in each of the last eight seasons.

With UK women's basketball coach Matthew Mitchell earning his 250th win on Jan. 11, Kentucky is one of 11 schools with both their men's and women's head coaches having registered at least 250 wins at that school. They join Baylor, BYU, Duke, Florida State, Middle Tennessee State, North Carolina, Notre Dame, Saint Joseph's, Syracuse and Villanova.

International Cats

The Wildcats were well represented in international basketball this summer.

Hamidou Diallo, PJ Washington, Tai Wynyard and John Calipari all were part of the 2017 FIBA World Cup in Cairo. Sacha Killeya-Jones and Brad Calipari also traveled abroad this summer to play basketball.

Diallo and Washington, coached by John Calipari, captured a bronze medal for Team USA, while Wynyard was the star for the New Zealand Junior Tall Blacks.

Washington led Team USA in scoring at 12.9 points per game and added 5.1 rebounds and 2.2 assists. Diallo contributed 10.9 points, 3.9 rebounds, 2.3 assists and 1.1 steals per game. Wynyard led the Junior Tall Blacks in scoring at 14.3 points per game and rebounding with 9.3 boards per outing.

Kevin Knox made the final 16 cuts for Team USA before the roster was trimmed to 12, but he pulled his name from contention after suffering a minor hamstring injury. Shai Gilgeous-Alexander declined an invite to join the Canadian national team for its training camp.

Meanwhile, Killeya-Jones attended Great Britain's national training camp in August to compete for a spot on Great Britain's FIBA EuroBasket 2017 team, while Brad Calipari went on an international basketball trip with Global Sports Academy to Croatia. He averaged 14.3 points, 6.5 assists and 3.3 rebounds in four games.

Calipari Inks Three for 2018 During Fall Signing Period

In what's become somewhat of a fall tradition in college basketball and a celebration of riches in the Big Blue Nation, the Kentucky men's basketball team has begun building one of the strongest recruiting classes in the country, signing three of the nation's top players during the early fall signing period. Highly rated prospects Tyler Herro, Keldon Johnson and Immanuel Quickley have all inked national letters of intent with UK.

All three players are consensus four- or five-star prospects and all are ranked in the top 50 by the major national recruiting services. Although it's still early in the recruiting process with a number of dominoes still to fall, national analysts once again believe UK's class will be one of the top hauls for 2018.

In every season in the John Calipari era, the Wildcats have signed a top-three recruiting class according to the Recruiting Services Consensus Index, which tallies major recruiting rankings and plugs them into a formula to calculate a consensus ranking.

• Tyler Herro - At 6-foot-5, Herro has length, and now listed at 195 pounds by 247Sports, he's quickly adding muscle to his frame. The shooting guard out of Whitnall High School in Greenfield, Wisconsin, averaged 23.9 points and shot 39 percent from 3-point range in his junior season in high school. The top-ranked player out of Wisconsin, Herro is considered one of the top shooting guards in the 2018 class. A consensus four-star recruit, Herro is ranked as high as No. 27 in ESPN's rankings, No. 38 by Rivals and No. 40 by 247Sports. Herro was one of 54 players selected for the USA Basketball Junior National Team minicamp in October. He also averaged 14.8 points, 5.9 rebounds and 3.1 assists per game on the Nike circuit this past summer, shooting 36 percent from 3-point range

• Keldon Johnson - A 6-6 shooting guard out of Oak Hill Academy in Mouth of Wilson, Virginia, Johnson is a consensus fivestar player and one of the best in the class of 2018. A native of South Hill, Virginia, he previously played for Huntington Prep in Huntington, West Virginia, before transferring to Oak Hill for the 2017-18 season. Johnson is ranked as high as the No. 7 overall prospect by ESPN, including third at his position. 247Sports ranks him as the nation's No. 11 overall player, while Rivals has him at No. 18. He led his Boo Williams (Va.) AAU team to the semifinals of the Peach Jam after averaging 20.7 points, 8.5 rebounds and 3.1 assists during the Nike regular season. Johnson took home MVP honors at the NBPA Top 100 Camp in June. Like Herro, Johnson was one of 54 players selected for the USA Basketball Junior National Team minicamp in October



NOTES

• Immanuel Quickley - A 6-4 guard out of the John Carroll School in Bel Air, Maryland, Quickley is a consensus five-star prospect. Considered a consensus top-three player at his position, he's ranked as high as No. 10 by Rivals, No. 12 by ESPN and No. 13 by 247Sports. In his junior season at John Carroll, Quickley averaged 23.7 points and 7.2 assists. He scored 30 or more in five games, 20 or more in 14 games and finished with eight double-doubles. He also averaged 25.7 points, 4.7 rebounds and shot 42.1 percent from 3-point range in the Adidas Summer Championships in July. Quickley was a member of the 2017 USA Men's U19 World Cup Team that competed in Cairo. Playing under Calipari, Quickley averaged 6.7 points and 2.4 assists in 18.3 minutes per game. He was named the Baltimore Sun Metro Player of the Year in 2016

Johnson, Quickley Selected for McDonald's All American Game

The Kentucky men's basketball team's 2018 recruiting class will be well represented during the 2018 McDonald's All American Game in March with the selections of Keldon Johnson and Immanuel Quickley.

Joining an elite list that features some of the greatest players to play for Kentucky, incoming Wildcats Johnson and Quickley were selected to participate in the 41st annual Mc-Donald's All American Game on March 28 in Philips Arena in Atlanta. The game will tip off at 7 p.m. ET and air on ESPN.

With the selections of Johnson and Quickley, UK has signed 32 players during the John Calipari era who have been named to the prestigious high school event, more than any other school in the country during that time period. Multiple players from each signing class have been tabbed McDonald's All Americans during the Calipari era, including five in the 2013 and 2017 classes.

Kentucky has signed 64 McDonald's All Americans since the team began in 1977, including current Wildcats Sacha Killeya-Jones (2016), Quade Green, (2017), Kevin Knox (2017), Nick Richards (2017), Jarred Vanderbilt (2017) and PJ Washington (2017).

UK Tops Nation with 27 Players on NBA Opening-Day Rosters

Kentucky's unprecedented success with helping players reach the NBA has surpassed a new level of extreme. At the start of the 2017-18 NBA season, a whopping 27 players on NBA opening-day rosters played and finished their college basketball careers at the University of Kentucky, the nation's most prolific NBA player-producing program in the country. UK's 27 players are once again far and away the most of any college basketball program. Duke was second with 20 former players and North Carolina and Kansas each have 16 on opening-day rosters.

Of the 489 players in the NBA to start the 2017-18 season, more than 5.5 percent played and finished their college basketball careers at UK. Seven NBA teams feature multiple Wildcats.

All told, UK's 27 players represented on 15 of the league's 30 teams. Of the 27 Wildcats on an opening-day NBA roster, head coach John Calipari has coached 25 of them. With Tyreke Evans (Memphis Grizzlies) and Derrick Rose (Cleveland Cavaliers), who played for Calipari at Memphis, Calipari has coached 27 players on 2017-18 opening-day rosters, the most of any coach.

The Wildcats also have a handful of players on the doorstep of the league in the NBA G-League, including Aaron Harrison, Mychal Mulder, Marquis Teague, Derek Willis and James Young, and several others playing professionally internationally.

Kentucky has experienced unprecedented success at putting players in the NBA under Calipari. In the eight seasons of the Calipari era, 31 players have been selected in the NBA Draft, more than any other school. Included in the recent run are 24 first-round picks, three No. 1 overall selections (Anthony Davis, Karl-Anthony Towns and John Wall), seven top-five picks and 17 lottery selections.

Using figures compiled by basketball-reference.com and spotrac.com, Calipari-coached players only (which includes Rose and Evans but not Jodie Meeks or Rajon Rondo) have amassed nearly \$1.5 billion in career NBA contracts (\$1.455 billion). In the eight seasons Calipari has been the head coach at Kentucky, his players have totaled more than \$1.09 billion in NBA contracts.

In just the 2017-18 season alone, UK players are slated to make more than \$178 million. Calipari-coached players only (which includes Rose and Evans but not Meeks or Rondo) will make more than \$177 million.

UK's growing NBA contingent is already off to a fast start to the 2017-18 season:

 According to Basketball Reference, Davis is the only player since 1983-84 to post 95plus points and 50-plus rebounds in the first three games of a season

• DeMarcus Cousins returned to Sacramento, his former team, for the first time by recording 41 points, 23 rebounds and six assists. It was the first time a player scored at least 40 points, grabbed at least 20 rebounds and dished out at least five assists since Chris Webber did it on Jan. 5, 2001. According to NBA.com/stats, he iwasthe first player with at least 40 points, at least 20 rebounds and at least six assists on 50-percent shooting since Bob McAdoo did it on Jan. 15, 1976

• Malik Monk became the first Charlotte rookie to score 25 or more points in a game since Michael Kidd-Gilchrist in December of 2012 when he netted 25 on Nov. 1

• In November, Devin Booker became the fourth-youngest player in league history to reach 3,000 points behind LeBron James, Kevin Durant and Carmelo Anthony

• Towns recorded his 122th double-double of his career in his 175th career game. According to Timberwolves public relations, in the past 35 years, only Shaquille O'Neal, Tim Duncan and David Robinson have recorded more double-doubles in their first 175 games • On Nov. 21, Davis recorded his 16th 35-point, 15-rebound game. According to Basketball Reference, the only other player since 1983 who recorded more than 10 before turning 25 was Shaquille O'Neal, who had 27. As of Dec. 6, Davis and Cousins had more combined 35-point, 15-rebound games than the rest of the league combined since 2012-13

Young, playing in the NBA G-League, recorded back-to-back 40-point games in November
With 29 points on Nov. 22, Davis passed Chris Paul to become the Pelicans' second all-time leading scorer. He's behind only David West

• Cousins (Oct. 30), Towns (Nov. 20) and Davis (Nov. 27) have all won NBA Player of the Week

• Cousins became the first player this season to record 500 points and 250 rebounds

• On Nov. 28, Towns recorded his 27th career game with at least 20 points and 15 rebounds. According to ESPN Stats & Info, only Davis has more since 2015-16

• Booker scored 46 points in a win over The Philadelphia 76ers on Dec. 4 for his 10th 30-point game of the season. Only LeBron James reached 10 30-point games faster than Booker in 2017-18

• Cousins recorded 40 points and 22 rebounds on Dec. 6 vs. Denver. According to NBA. com/stats, he's the first player with multiple 40-point, 20-rebound games in a season since Patrick Ewing had two such games in 1989-90. Add in his four blocks that game and he became the first player to record 40 points, 20 rebounds and four blocks in a game since Hakeem Olajuwon in March 1989

• With Rondo's triple-double on Dec. 11, Rondo and Cousins marked the first time in Pelicans franchise history teammates posted triple-doubles in the same season

• Enes Kanter became the fifth player and first since Bob Lanier in 1971 to have at least 30 points and 20 rebounds in a game on Christmas Day when he had 31 points and 22 boards vs. the 76ers

• Rondo set a Pelicans franchise record with 25 assists on Dec. 27 in a win over the Nets. He became the first player with 25 assists in an NBA game since Jason Kidd (1996), according to NBA.com/stats. He's one of only seven players to ever dish out 25 or more assists and the only player to do it in 30 minutes or less of action, according to ESPN Stats & Info

• Davis recorded a 48-point, 17-rebound game on Jan. 14 followed by a 45-point, 16-rebound effort on Jan. 16. According to SportsCenter, he's just the third player in NBA history with back-to-back games of at least 45 points and at least 15 rebounds. Davis has done it twice (he did it in 2016-17 as well)

• Davis recorded a 48-point, 17-rebound game on Jan. 14 followed by a 45-point, 16-rebound effort on Jan. 16. According to SportsCenter, he's just the third player in NBA history with back-to-back games of at least 45 points and at least 15 rebounds. Davis has done it twice (he did it in 2016-17 as well)

• Cousins posted a monster stat line of 44 points 24 rebounds and 10 assiss game on Jan. 22 in a win over Chicago. Cousins became just the fifth NBA player and first since Hall of Famer Kareem Abdul-Jabbar in 1972 to have as many as 40 points, 20 rebounds and 10 assists in a game, according to the Elias Sports Bureau

Record Four Wildcats Headed to NBA All-Star Game

John Calipari said he hasn't given up hope to one day fill the NBA All-Star Game with half the players from Kentucky. There's reason for him to stay optimistic with four players in this year's annual showcase of talent.

2017-18 Lineup Comparison

A breakdown of Kentucky's most used lineups, including a breakdown of each lineup's +/- statistics:

Most Frequent Lineups	Total Minutes	Points For	Points Against	+/-	+/- per 40 min.
Diallo, Richards, Knox, Washington, Green	81:03	169	157	+12	+5.92
Diallo, Richards, Knox, Gilgeous-Alexander, Washington	68:30	133	132	+1	+0.58
Diallo, Knox, Gilgeous-Alexander, Washington, Gabriel	59:13	126	108	+18	+12.16
Diallo, Knox, Gilgeous-Alexander, Washington, Killeya-Jones	42:48	69	69	+0	+0.00
Diallo, Knox, Gilgeous-Alexander, Gabriel, Killeya-Jones	39:08	86	55	+31	+31.69
Diallo, Richards, Knox, Gilgeous-Alexander, Gabriel	36:31	74	52	+22	+24.10
Knox, Gilgeous-Alexander, Washington, Gabriel, Green	34:55	72	63	+9	+10.31
Knox, Gilgeous-Alexander, Gabriel, Green, Killeya-Jones	34:48	50	65	-15	-17.24
Richards, Knox, Gilgeous-Alexander, Washington, Green	31:18	51	58	-7	-8.95
Diallo, Gilgeous-Alexander, Washington, Gabriel, Killeya-Jones	s 26:51	53	31	+22	+32.77



NOTES

Four former UK basketball players will play in this year's All-Star Game on Feb. 18 at the Staples Center in Los Angeles. DeMarcus Cousins and Anthony Davis, both from the New Orleans Pelicans, were voted in as starters, while Karl-Anthony Towns (Minnesota Timberwolves) and John Wall (Washington Wizards) were selected as reserves.

Only one other time in the history of the NBA All-Star Game has a college featured four or more of its former players in an NBA All-Star Game. That took place in 1983 with UCLA's four representatives (Kareem Abdul-Jabbar, Marques Johnson, Kiki Vandeweghe and Jamaal Wilkes).

Davis will make his fifth consecutive appearance and third overall as a starter. Cousins is heading for his fourth All-Star Game but first as a starter. For Towns, this will be his first career All-Star appearance. Wall will make his fifth straight appearance.

Davis and Cousins were voted in by the fans, their peers and media members. Fans could vote via Twitter, Facebook, NBA.com, the NBA app and Google search. Towns and Wall were voted in by the league's coaches.

Kentucky is the only school in the country with two former players in the 2018 All-Star Game starting lineup. When Cousins and Davis suit up for the game, it will mark the first time a school has had two players in the starting lineup of the NBA All-Star Game since Wake Forest had Chris Paul and Tim Duncan in the 2011 game. UK had two players – Davis and Wall – voted into the starting lineup in 2015, but Davis could not play due to injury.

A season ago, Davis won MVP honors as the game was played in New Orleans. Davis scored an All-Star Game record 52 points in addition to contributing 10 rebounds. He broke Wilt Chamberlain's previous scoring record of 42 points set in 1962.

Those four won't be the only Wildcats in at NBA All-Star weekend. Jamal Murray (Denver Nuggets) will look to defend his MVP crown from last year's game in the Rising Stars Challenge, a matchup of some of the league's best first- and second-year players. That game will be played Feb. 16 at 9 p.m. on TNT at the Staples Center.

Murray scored a game-high 36 points, the fourth most in the game's history, to go along with 11 assists en route to MVP honors. Murray put on a show last season in New Orleans, going 13 of 19 from the field, including 9 for 14 from behind the arc. He did all that in just 20 minutes and scored 27 of his points after halftime.

Success Rate

The Wildcats received an NCAA award in the spring of 2017 for placing in the top 10 percent of all men's basketball teams in the country in the NCAA's annual Academic Progress Rate. UK scored a perfect 1,000.

It's the third straight year the men's basketball team received the award and the fourth time since 2009.

The APR provides a real-time look at a team's academic success by the progress of each student-athlete on scholarship. The APR measures academic eligibility, retention and graduation. The scores are a four-year composite, covering the 2012-13 through 2015-16 school years.

Every Division I sports team across the nation calculates its APR each academic year, similar to a report card. Scholarship student-athletes each semester earn one point for remaining eligible and one point for staying in school or graduating.

UK has received a perfect 1,000 mark in each of the last four single-year APR rates. The NCAA cut score to compete in the 2016-17 postseason is a 930 four-year APR. Teams

scoring below 930 can face consequences intended to direct additional focus on academics. Those penalties can include practice restrictions and playing-season reductions.

<u>UK to Tip Off 2018-19 Season as a Part of Champions Classic</u>

Already one of the premier events of the college basketball season, the annual State Farm Champions Classic's spotlight is about to get even brighter with the announcement Wednesday that the event will tip off the 2018-19 season.

The event, which features Kentucky, Duke, Kansas and Michigan State, will move up a week next season to Nov. 6, coinciding with the new start of the college basketball season.

The 2018 Champions Classic, which will continue to be a neutral-site doubleheader, will feature UK vs. Duke and Michigan State vs. Kansas. Indianapolis' Bankers Life Fieldhouse will serve as the backdrop for the 2018 games, with the 2019 Champions Classic returning to Madison Square Garden in New York.

The Champions Classic will be in its eighth season in 2018 with Kentucky and Duke leading the way with 4-3 records. Kansas and Michigan State are 3-4 in the series.

Since the Champions Classic began in 2011, all four teams have reached the NCAA Final Four at least once, with Kentucky and Duke winning national titles, in 2012 and 2015, respectively. Over the last 14 games of the Classic, there have been 13 top-25 matchups, including two games featuring No. 1 vs. No. 2 (according to the AP Top 25).

UK has played Duke in the Champions Classic two times. The Blue Devils defeated the Wildcats 75-68 in 2012 in Atlanta but Kentucky beat Duke 74-63 in 2015 in Chicago.

Wall Inducted into UK Athletics Hall of Fame

John Wall was inducted into the UK Athletics Hall of Fame as a member of the 2017 class in September.

Wall was the first national player of the year in program history as winner of the Adolph Rupp Trophy. He was named 2010 USBWA National Freshman of the Year, a Consensus First Team All-American, 2010 SEC Player of the Year by Associated Press and SEC Coaches, SEC Freshman of the Year by the AP, First Team All-SEC and SEC Tournament MVP.

Wall led UK to a No. 1 national ranking, SEC regular-season championship and the SEC Tournament championship. He set the single-season assists record with 241 assists (broken in 2016 by Tyler Ulis) and averaged 16.6 points and 6.5 assists. He was the first No. 1 overall NBA Draft pick in UK history. A four-time NBA All-Star through his first seven seasons, he has averaged double-figure scoring every season. Wall was tabbed to the All-NBA Third Team in 2017. He is the Washington franchise career leader in assists and steals.



KENTUCKY BY THE NUMBERS

Date	Opponent	Result	Points	Rebounds	Blocks	Steals	Assists
N.10	[-/-] UTAH VALLEY	W, 73-63	Diallo - 18^	Gabriel - 13^	Two with 3	Two with 4^	Two with 4
N.12	[-/-] VERMONT	W, 73-69	Washington - 17^	Washington - 10 [^]	Four with 1 [^]	GAlexander - 2^	Green - 4
N.14	[4/3] Kansas ²	L, 65-61	Knox - 20^	Two with 9^	Washington - 4 [^]	GAlexander - 3^	Diallo - 4
N.17	[-/-] ETSU ³	U, 78-61	Green - 21^	Knox - 10^	Killeya-Jones - 3^	Two with 2	GAlexander - 6^
N.20	[-/-] TROY ³	W, 70-62	Knox - 17^	Diallo - 10 ^A	Gabriel - 2	Three with 1^	Washington - 4^
N.22	[-/-] FORT WAYNE ³	W, 70-82 W, 86-67	Richards - 25^	Richards - 15 ^A	Richards - 2^	GAlexander - 4^	Green - 5
N.26	[-/-] UIC⁴		Knox - 25^				GAlexander - 6^
D.2	[-/-] HARVARD	W, 107-73	Knox - 25 ⁴ Knox - 20	Green - 6 Two with 7^	Richards - 3^ Richards - 3^	GAlexander - 2^ Gabriel - 3^	Green - 5^
D.2 D.9	[-/-] Monmouth ⁴	W, 79-70 W, 93-76	Diallo - 23^	Richards - 8^		Two with 2	GAlexander - 9^
-	[RV/RV] VIRGINIA TECH				Washington - 4^		
D.16		W, 93-86	Knox - 21^	Gabriel - 9	Richards - 3^	Diallo - 3^	Two with 5
D.23	[-/-] UCLA ⁵	L, 83-75	Diallo - 18	Two with 6	Three with 1	Three with 2	GAlexander - 5
D.29		W, 90-61	GAlexander - 24^	Three with 7	Two with 2^	GAlexander - 3^	Green - 5^
D.31	[-/-] GEORGIA*	W, 66-61	G Alexander - 21^	Two with 10^	Two with 2^	GAlexander - 3^	GAlexander - 4^
J.3	[-/-] at LSU*	W, 74-71	Two with 18	Knox - 11^	Washington - 2 [^]	Gabriel - 3^	GAlexander - 4^
J.6	[23/22] at Tennessee*	L, 76-65	Green - 14	Richards - 8	Washington - 2 [^]	Washington - 3	GAlexander - 6^
J.9	[RV/RV] TEXAS A&M*	W, 74-73	Diallo - 18	GAlexander - 7	GAlexander - 2^	Washington - 2 [^]	GAlexander - 5
J.13	[-/-] at Vanderbilt*	W, 74-67	GAlexander - 22^	Gabriel - 9^	Three with 2^	Three with 1	GAlexander - 6^
J.16	[-/-] at South Carolina*	L, 76-68	Knox - 21	Knox - 8^	Five with 1 [^]	Two with 2	Vanderbilt - 3
J.20	[RV/RV] FLORIDA*	L, 66-64	Two with 10	Richards - 9^	Richards - 2^	Four with 1	GAlexander - 6
J.23	[-/-] MISSISSIPPI STATE*	W, 78-65	Washington - 22 [^]	Two with 7	Two with 2	Washington - 3 [^]	GAlexander - 6^
J.27	[-/-] at West Virginia ⁶						
J.30	[-/-] VANDERBILT*						
F.3	[-/-] at Missouri*						
F.6	[-/-] TENNESSEE*						
F.10	[-/-] at Texas A&M*						
F.14	[-/-] at Auburn*						
F.17	[-/-] ALABAMA*						
F.20	[-/-] at Arkansas*						
F.24	[-/-] MISSOURI*						
F.28	[-/-] OLE MISS*						
M.3	[-/-] at Florida*						
•	es in BOLD CAPS ; Exhibition games in <i>i</i>	talics; *SEC	Times Led	Times Led	Times Led	Times Led	Times Led
1 - Kent 2 - Char 3 - Ado 4 - CITI 5 - CBS	game leader nucky Cares Classic (Rupp Arena) npions Classic (United Center Chicage ph Rupp Classic (Rupp Arena) Sports Classic (Madison Square Garder Sports Classic (Smoothie King Center L2/SEC Challenge (WVU Coliseum Mo) New York) New Orleans)	Knox - 6 GAlexander - 5 Diallo - 4 Washington - 3 Green - 2 Gabriel - 1 Richards - 1	Richards - 7 Gabriel - 6 Knox - 5 Diallo - 3 Washington - 2 GAlexander - 1 Green - 1 Killeya-Jones - 1 Vanderbilt - 1	Richards - 10 Washington - 8 Gabriel - 7 GAlexander - 4 Diallo - 3 Killeya-Jones - 2 Vanderbilt - 1	GAlexander - 10 Knox - 6 Washington - 5 Gabriel - 4 Diallo - 4 Killeya-Jones - 3 Wynyard - 1	GAlexander - 12 Green - 5 Washington - 2 Diallo - 1 Knox - 1 Vanderbilt - 1
,			1	1	1		1

	1			
ins 1		1.0	55	ес

Result	FG%	Opp. FG%	3-Pt. FG%	Opp 3-Pt. FG%	FT%	RPG	APG	TOPG	BPG	SPG	PPG	Opp PPG
Wins	.495	.405	.377	.273	.691	39.1	14.7	13.4	5.4	6.2	80.5	68.3
Losses	.429	.395	.259	.293	.686	38.2	12.4	16.2	5.2	6.2	66.6	73.2

Comparing the Calipari Era

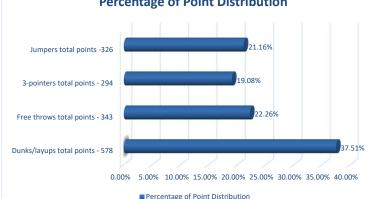
A look at statistics through 20 games throughout the John Calipari era ... Year FG% Opp. FG% 3-Pt. FG% FT% RPG Assists TOs. Blocks Steals Points PPG Record 15-5 2017-18 .479 .403 .344 .683 38.8 282 282 107 124 1541 77.1 2016-17 .496 .417 .353 .691 40.9 356 230 123 127 1845 92.2 17-3 2015-16 .471 .401 .327 .671 39.8 272 245 116 127 1558 77.9 16-4 2014-15 .457 .321 .356 .691 40.2 306 228 156 153 1486 74.3 20-0 2013-14 .471 .393 .323 .676 42.4 247 253 136 94 1595 79.8 15-5 2012-13 .486 .380 .356 .643 39.5 300 258 158 137 1528 76.4 14-6 2011-12 .485 .363 .366 .715 40.1 267 260 186 139 1590 79.5 19-1 2010-11 .379 399 39.7 1559 .458 .696 261 221 134 121 77.9 16-4 2009-10 .493 .378 .376 .687 42.1 319 302 144 146 1642 82.1 19-1



MISCELLANEOUS STATS

							Team	Leade	rs					
		GAN	1E LEADE	RS			GAMES V	VITH						
No.	NAME	PTS.	REBS.	BLKS.	Assts.	STLS.	10+ PTS	20+ Ртѕ	10+REBS	3+Assts	3+Blks	3+Stls	3+3s	DOUBLE-DOUBLE
0	Quade Green	2 (2)	1 (1)	-	5 (5)	-	9 (9)	1 (1)	-	10 (10)	-	-	3 (3)	-
1	Sacha Killeya-Jones	-	1 (1)	2 (5)	-	3 (3)	- (1)	-	-	1 (1)	2 (2)	-	-	-
2	Jarred Vanderbilt	-	1 (1)	1 (1)	1 (1)	-	-	-	-	1 (1)	-	-	-	-
3	Hamidou Diallo	4 (4)	3 (3)	3 (3)	1 (1)	4 (4)	12 (12)	2 (2)	2 (2)	6 (6)	-	1 (1)	1 (1)	1 (1)
4	Nick Richards	1 (1)	7 (7)	10 (10)	-	-	5 (5)	1 (1)	1 (1)		4 (4)	- (-)	-	1(1) -
5	Kevin Knox	6 (6)	5 (5)	-	1 (1)	6 (6)	15 (15)	5 (5)	2 (2)	6 (6)	-	1 (1)	3 (3)	2 (2)
10	Jonny David	-	-	-	-	-	-	-	-	-	-	-	-	-
12	Brad Calipari	-	-	- (1)	-	-	-	-	-	-	-	-	-	-
13	Jemarl Baker	-	-	-	-	-	-	-	-	-	-	-	-	-
14	Tai Wynyard	-	-	-	-	1(1)	-	-	-	-	-	-	-	-
22	Shai Gilgeous-Alexander	5 (5)	1(1)	4 (4)	12 (12)	10 (10)	13 (13)	3 (3)	-	17 (17)	-	5 (5)	-	-
25	PJ Washington	3 (3)	2 (2)	8 (8)	2 (2)	5 (5)	12 (12)	2 (2)	1 (1)	6 (6)	2 (2)	2 (2)	-	1 (1)
30	Dillon Pulliam	-	-	-	-	-	-	-	-	-	-	-	-	-
32	Wenyen Gabriel	1 (2)	6 (14)	7 (18)	-	4 (6)	4 (11)	- (1)	3 (5)	- (2)	2 (5)	2 (3)	2 (5)	- (1)
						-			Career	Total in (Pa	rentheses)		

Starting Lineups Kentucky's Record When KENTUCKY RECORD ALL KENTUCKY RECORD ALL Guard Guard G/F Forward Forward Games W-L SEC SEC Leading at halftime: Tied at the half: On CBS 0-0 Diallo Knox Washington Richards 13 10-3 11-2 3-2 1 - 17 On ESPN/ESPN2/ESPNU: G.Alexander Diallo Washington 0-1 0-0 8-3 4-2 Richards 5-2 Knox Trailing at halftime 4-2 2-1 On Fox Sports1: 0-0 0-0 Shoot > 50%: 8-1 4-1 On SEC Network/(+) 6-1 1-1 Shoot < 50%: 7-4 1-2 On FSN: Shoot higher % than opp. 12-3 4-3 vs. SEC at Home: 3-1 3-1 Shoot lower % than opp.: Opp. shoot worse than 50%: 2-2 3-2 1-0 vs. SEC on Road: 2-2 13-5 Games vs. AP ranked opp.: 0-1 Starter Games Started Wins Losses 4-3 0-2 Opp. shoot 50% or higher: 2-0 1-0 Games following a loss: 4-1 2-1 Diallo 20 15 5 Score less than 60 points: 0-0 0-0 Games following a win: 10-4 3-2 20 5 Knox 15 Score 60-69 points 1-4 More points in the paint: 11-4 4-3 1-3 Richards 20 5 15 Score 70-79 points: 9-1 4-0 Fewer/Same points in the paint: 4-1 1-0 Washington 20 15 5 Score 80-89 points: 1-0 More bench points than opp. 7-4 2-2 3-1 Green 13 10 3 Score 90-99 points: 3-0 0-0 Fewer or same bench pts. 8-1 Score 100+ points: 1-0 0-0 More 2nd-chance points: 8-0 1-0 Gilgeous-Alexander 7 5 2 Opp. score less than 60 pts.: 0-0 0-0 Fewer or same 2nd chance pts. 7-5 4-3 <u>Win-Loss Margins</u> Streaks Opp. score 60-69 pts.: 9-2 3-1 More or same points off TOs: 11-4 3-3 Opp. score 70-79 pts. 5-2 2-2 Fewer points off TOs: 4-1 Margin Games Won Games Lost Opp. score 80-89 points: 1-1 On Monday: 1 - 0Overall Unranked AP teams anywhere Won 2 Opp. score 90-99 points: 1 1 0-0 0-0 On Tuesday: 2-2 2-1 Won 1 Opp. score 100+ points: 0-0 0-0 On Wednesday 2-0 1-0 Ranked AP teams anywhere Lost 3 2 1 On Thursday: Won Outrebounded opponent 14-1 5-1 0-0 0-0 Home AP ranked teams Won 3 1 Outrebounded by opponent 1-3 0-2 On Friday: 3-0 0-0 Home AP unranked teams Won 1 Equal number of rebounds: 0-1 0-0 On Saturday 4-3 1-1 Home SEC Won 4 1 1 Home nonconference Home AP ranked SEC Home AP unranked SEC Won Won Fewer turnovers than opp. 5-0 1-0 On Sunday: 3-0 1-0 5 1 3-1 0-0 Same turnovers as opp. In November 6-1 Won 1 More turnovers than opp. 7-4 2-3 5-1 1-0 In December 6 Home AP ranked nonconference Lost 1 Make 8 or more 3-pointers: 0-0 In January 4-3 4-3 Home AP unranked nonconference Won 43 2 Make 7 or fewer 3-pointers: 13-5 5-3 In February 0-0 0-0 Lost 1 Road AP ranked teams Lost 4 Games decided by 5 or fewer 4-2 3-1 In March 0-0 8 1 2 Road AP unranked teams Road SEC Lost Lost Overtime games: In April 0-0 9 1 Road nonconference Lost 2 Road AP ranked SEC Lost 2 10 1 How the Cats are Scoring Road AP unranked SEC Road AP ranked nonconference Lost 11 1 Lost Road AP unranked nonconference Lost 4 **Percentage of Point Distribution** 12 Neutra Lost Neutral AP ranked teams Neutral AP unranked teams



Dunk Tracker			Fast Fac	How UK S	How UK Scored Its First Points				
Player PJ Washington Nick Richards Hamidou Diallo Sacha Killeya-Jones Kevin Knox Wenyen Gabriel Shai Gilgeous-Alexander5 Jarred Vanderbilt Tai Wynyard	Dunks in 2017-18 18 17 12 7 10 2 5 1 1	Dunks in Career 18 17 12 11 10 7 5 1 1	Points Per Possession Def. Points Per Possession Points Off Turnovers Second-Chance Points Points in the Paint Fast Break Points Bench Points Avg. Time of Possession Turnover Percent	1.078 0.977 17.0 11.8 36.5 9.9 20.2 16.3 19.7	Player Hamidou Diallo Quade Green S.Gilgeous-Alexander Kevin Knox Nick Richards PJ Washingon	Dunk/Layup 7 1 1 5	Jumper 1 3 1	3PT	FT 1

Green

Home

Road

Active Consecutive Made Starts

Active Consecutive Made Free Throws

Active Consecutive Games with a 3-Pointer

Hamidou Diallo

PJ Washington Shai Gilgeous-Alexander

Shai Gilgeous-Alexande Quade Green

Kevin Knox

Nick Richards

Jonny David

Jarred Vanderbilt Tai Wynyard

Wenyen Gabriel

PJ Washington

Wenyen Gabriel

Kevin Knox

Lost

Lost :

20

20

13

14

15

16

17 2

18

19 1

20

21

22

23

24

25+ 2

1

THE LAST TIME ...

INDIVIDUALS

SCORING

Scored 25 points: Kevin Knox (25) vs. UIC, 11/26/17 Scored 30 points: De'Aaron Fox (39) vs. UCLA, 3/24/17 Scored 35 Points: De'Aaron Fox (39) vs. UCLA, 3/24/17 Scored 40 points: Malik Monk (47) vs. North Carolina, 12/17/16

- Scored 45 points: Malik Monk (47) vs. North Carolina, 12/17/16
- Scored 50 points: Jodie Meeks (54) at Tennessee, 1/13/09 Two players had 20 points: Kevin Knox (21), Hamidou Diallo (20), vs. Virginia Tech, 12/16/17
- Three players had 20 points: DeMarcus Cousins (27)/John Wall (21)/Patrick Patterson (20) vs. Sam Houston State, 11/19/09
- Two players had 30 points: Patrick Patterson (33) and Jodie Meeks (32) vs. Tennessee State, 12/22/08
- Scored 20 points in two straight games: Shai Gilgeous-Alexander (2) 12/29/17 - 12/31/17
- Scored 20 points in three straight games: Malik Monk (4) 11/23/16 12/3/16
- Scored 20 points in four straight games: Malik Monk (4) 11/23/16 - 12/3/16

Scored 20 points in five straight games: Jamal Murray (12) 2/2/16 - 3/12/16

- (12) 2/2/16 3/12/16
- Scored 20 points in seven straight games: Jamal Murray (12) 2/2/16 - 3/12/16
- Scored 20 points in eight straight games: Jamal Murray (12) 2/2/16 3/12/16
- Scored 20 points in nine straight games: Jamal Murray (12) 2/2/16 3/12/16
- Scored 20 points in 10 straight games: Jamal Jamal Murray (12) 2/2/16 - 3/12/16
- Scored 20 points in 11 straight games: Jamal Jamal Murray (12) 2/2/16 - 3/12/16
- Scored 20 points in 12 straight games: Jamal Murray (12) 2/2/16 3/12/16
- Scored 20 points in 15 straight games: Dan Issel (18) 12/1/69 - 2/7/70
- Scored 25 points in three straight games: Tayshaun Prince (3) 3/11/01-3/17/01
- Scored 30 points in two straight games: Jodie Meeks vs. Appalachian State (46) 12/20/08; vs. Tennessee State (32) 12/22/08
- Scored 30 points in three straight games: Dan Issel (6) 2/14/70 3/2/70
- Scored in double figures in 10 straight games: De'Aaron Fox (12) 2/14/17-3/26/17
- Scored in double figures in 15 straight games: Malik Monk (30) 11/11/16-2/28/17
- Scored in double figures in 20 straight games: Malik Monk (30) 11/11/16-2/28/17
- Scored in double figures in 25 straight games: Malik Monk (30) 11/11/16-2/28/17
- Scored in double figures in 30 straight games: Malik Monk (30) 11/11/16-2/28/17
- Scored in double figures in 33 straight games: Jamal Murray (34) 11/17/15 - 3/19/16
- Scored in double figures in 34 straight games: Jamal Murray (34) 11/17/15 - 3/19/16
- (36) 11/14/85 3/22/86
- Five players scored in double figures: Kevin Knox (25), Hamidou DIallo (19), PJ Washington (17), Shai Gilgeous-Alexander (14), Nick Richards (11) vs. UIC, 11/26/17
- Six players scored in double figures: Kevin Knox (25), Hamidou DIallo (19), PJ Washington (17), Shai Gilgeous-Alexander (14), Nick Richards (11) vs. UIC, 11/26/17
- Seven players scored in double figures: Randolph Morris (17), Kelenna Azubuike (15), Patrick Sparks (14), Chuck Hayes (12), Rajon Rondo (11), Ravi Moss (10) and Ramel Bradley (10) vs. Mississippi State 2/19/05,
- Four players with 15 or more points: Hamidou Diallo (18), Shai Gilgeous-Alexander (16), PJ Washington (16), Kevin Knox (15) vs. Texas A&M, 1/9/18

DOUBLE-DOUBLES

- Double-double: Kevin Knox (16 points, 11 rebounds) at LSU, 1/3/18
- Triple-double: Isaiah Briscoe (19 points, 11 rebounds, 10 assists) at Ole Miss, 12/29/16

2017-18 Kentucky Men's Basketball

- 20-10 (rebs) game: Nick Richards (25 points, 15 rebounds) vs. Fort Wayne, 11/22/17
- 20-10 (assts) game: De'Aaron Fox (24 points, 10 assists) vs. North Carolina, 12/17/16
- 20-15 game: Nick Richards (25 points, 15 rebounds) vs. Fort Wayne, 11/22/17
- **30-10 game:** Tayshaun Prince (33 points, 11 rebounds) vs. Tennessee State, 12/22/98
- Back-to-back 20-10 games: Julius Randle (3) 11/8/13 11/10/13
- Three straight 20-10 games: Julius Randle (3) 11/8/13 11/12/13
- Double-double in points and rebs.: Kevin Knox (16 points, 11 rebounds) at LSU, 1/3/18
- Double-double in points and assists: Isaiah Briscoe (19 points, 10 assists) at Ole Miss, 12/29/16
- Double-double in points and blocks: Never
- Double-double in points and steals: Never
- Double-double in two consecutive games: Bam Adebayo (15 pts, 18 rebs) vs. NKU, (3/17/17), (13 pts, 10 rebs) vs. Wichita State, 3/19/17)
- Double-double in three consecutive games: Julius Randle (19p, 15r) vs. Kansas State, 3/21/14; (13 p, 10 r), vs. Wichita State, 3/23/14; (15 p, 12 r), vs. Louisville, 3/28/14; (16 p, 11 r), vs. Michigan, 3/30/14

Double-double in four consecutive games: Julius Randle (19p, 15r) vs. Kansas State, 3/21/14; (13 p, 10 r), vs. Wichita State, 3/23/14; (15 p, 12 r), vs. Louisville, 3/28/14; (16 p, 11 r), vs. Michigan, 3/30/14

- Double-double in five consecutive games: Julius Randle (14p, 10r) at Arkansas, (2/27/14); (10p, 15r) at South Carolina (3/1/14); (12 p, 11 r) vs. Alabama, (3/4/14); (16 p, 10 r) at Florida, (3/8/14); (17 p, 16 r) vs. LSU, (3/14/14); (12 p, 11 r) vs. Georgia, (3/15/14)
- Double-double in six consecutive games: Julius Randle (14p, 10r) at Arkansas, (2/27/14); (10p, 15r) at South Carolina (3/1/14); (12 p, 11 r) vs. Alabama, (3/4/14); (16 p, 10 r) at Florida, (3/8/14); (17 p, 16 r) vs. LSU, (3/14/14); (12 p, 11 r) vs. Georgia, (3/15/14)
- Double-double in seven consecutive games: Julius Randle (7) 11/18/13-11/27/13
- Double-double in 10 consecutive games: Jim Andrews, 1972-73 season
- Two players record double-doubles: De'Aaron Fox (16 points, 11 assists), Wenyen Gabriel (10 points, 10 rebounds) vs. Cleveland State, 11/23/16
- Three players record double-doubles: DeMarcus Cousins (19 pts, 14 rebs)/Patrick Patterson (19 pts, 10 rebs)/John Wall (18 pts, 10 rebs) at Mississippi State, 2/16/10
- Four players record double-doubles: Jack Givens (30 pts, 13 rebs)/Kyle Macy (16 pts, 10 assts)/Mike Phillips (22 pts, 18 rebs)/Rick Robey (23 pts, 13 rebs) vs. Southern Methodist, 11/26/77
- Five players record double-doubles: Never

FIELD GOALS

- Made 12 FG in a game: De'Aaron Fox (13) vs. UCLA, 3/24/17 Made 15 FG in a game: Malik Monk (18) vs. North Carolina, 12/17/16
- Made 16 FG in a game: Malik Monk (18) vs. North Carolina, 12/17/16
- Made 17 FG in a game: Malik Monk (18) vs. North Carolina, 12/17/16
- Made 18 FG in a game: Malik Monk (18) vs. North Carolina, 12/17/16
- Made 19 FG in a game: Dan Issel (19) vs. Alabama, 2/23/70
- Made 20 FG in a game: Dan Issel (23) vs. Ole Miss, 2/7/70
- Made 21 FG in a game: Dan Issel (23) vs. Ole Miss, 2/7/70
- Made 22 FG in a game: Dan Issel (23) vs. Ole Miss, 2/7/70 Made 23 FG in a game: Dan Issel (23) vs. Ole Miss, 2/7/70
- Attempted 17 FG in a game: Dall issel (23) vs. Ole Miss, 27/70 Attempted 17 FG in a game: Hamidou Diallo (18) vs. UCLA, 12/23/17
- Attempted 18 FG in a game: Hamidou Diallo (18) vs. UCLA, 12/23/17
- Attempted 19 FG in a game: De'Aaron Fox (20) vs. UCLA, 3/24/17
- Attempted 20 FG in a game: De'Aaron Fox (20) vs. UCLA, 3/24/17
- Attempted 25 FG in a game: Malik Monk (28) vs. North Carolina, 12/17/16

3-POINTERS

- Made 5 3-pointers in a game: Malik Monk (5) vs. Florida, 2/25/17
- Made 6 3-pointers in a game: Malik Monk (7) vs. Georgia, 1/31/17

- Made 7 3-pointers in a game: Malik Monk (7) vs. Georgia, 1/31/17
- Made 8 3-pointers in a game: Malik Monk (8) vs. North Carolina, 12/17/16
- Made 9 3-pointers in a game: Jodie Meeks (10) at Tennessee, 1/13/09
- Made 10 3-pointers in a game: Jodie Meeks (10) at Tennessee, 1/13/09
- Made 11 3-pointers in a game: Never
- Attempted 10 3-pointers in a game: Malik Monk (11) vs. Georgia, 1/31/17
- Attempted 15 3-pointers in a game: Jodie Meeks (15) at Tennessee. 1/13/09
- Attempted 16 3-pointers in a game: Derrick Miller (16) vs. LSU 2/15/90
- Attempted 17 3-pointers in a game: Derrick Miller (19) vs. Kansas 12/6/89
- Attempted 18 3-pointers in a game: Derrick Miller (19) vs. Kansas 12/6/89
- Attempted 19 3-pointers in a game: Derrick Miller (19) vs. Kansas 12/6/89
- Made a 3-pointer in 10 straight games: Malik Monk (12), 1/21/17-2/28/17
- Made a 3-pointer in 15 straight games: Jamal Murray (36), 11/13/15 - 3/19/16, Derek Willis (17), 1/12/16 - 3/17/16
- Made a Spointer in 20 straight games: Jamal Murray (36), 11/13/15 - 3/19/16
- Made a 3-pointer in 30 straight games: Jamal Murray (36), 11/13/15 - 3/19/16
- Made two 3-pointers in 10 straight games: Jamal Murray (17), 1/23/16 3/17/16
- Made three 3-pointers in 10 straight games: Gerald Fitch (20) 1/14/03 - 3/23/03
- Made three 3-pointers in 15 straight games: Gerald Fitch (20) 1/14/03 - 3/23/03
- Made three 3-pointers in 20 straight games: Gerald Fitch (20) 1/14/03 3/23/03

Made three 3-pointers in 25 straight games: Keith Bogans (29) 3/14/02 - 2/26/03

FREE THROWS

- Made 8 FT in a game: PJ Washington (10) vs. Mississippi State, 1/23/18
- Made 9 FT in a game: PJ Washington (10) vs. Mississippi State, 1/23/18

Made 11 FT in a game: Shai Gilgeous-Alexander (12) vs. Geor-

Made 12 FT in a game: Shai Gilgeous-Alexander (12) vs. Geor-

Made 13 FT in a game: De'Aaron Fox (13) vs. UCLA, 3/24/17

Made 14 FT in a game: Tyler Ulis (14) at Arkansas, 1/21/16

Made 17 FT in a game: Dwight Anderson (18) vs. Mississippi

Made 18 FT in a game: Dwight Anderson (18) vs. Mississippi

Attempted 10 FT in a game: Kevin Knox (10) and PJ Washing-

Attempted 20 FT in a game: Heshimu Evans (20) vs. Ole Miss

REBOUNDS

16 Rebs: Bam Adebayo (18) vs. Northern Kentucky, 3/17/17

17 Rebs: Bam Adebayo (18) vs. Northern Kentucky, 3/17/17

18 Rebs: Bam Adebayo (18) vs. Northern Kentucky, 3/17/17

19 Rebs: Michael Kidd-Gilchrist (19) vs. Louisville, 12/31/11

15 Rebs: Nick Richards (15) vs. Fort Wayne, 11/22/17

20 Rebs: Jared Prickett (20) vs. Arkansas 2/9/94

30 Rebs: Cotton Nash (30) vs. Ole Miss 2/8/64

34 Rebs: Bob Burrow (34) vs. Temple 12/10/55

3/21/14 - 3/30/14

2/12/14 - 3/15/14

- 3/30/14

- 3/15/14

@KentuckyMBB

25 Rebs: Mike Phillips (28) vs. Tennessee 1/10/76

10+ Rebs in three consecutive games: Julius Randle (4)

10+ Rebs in five consecutive games: Julius Randle (10)

10+ Rebs in four consecutive games: Julius Randle (4) 3/21/14

10+ Rebs in six consecutive games: Julius Randle (10) 2/12/14

Attempted 15 FT in a game: De'Aaron Fox (15), vs. UCLA,

Made 15 FT in a game: Rodrick Rhodes (16)

Made 16 FT in a game: Rodrick Rhodes (16)

ton (10) at South Carolina, 1/16/18

Made 10 FT in a game: PJ Washington (10) vs. Mississippi State, 1/23/18

gia, 12/31/17

gia, 12/31/17

vs. Ole Miss 1/18/95

vs. Ole Miss 1/18/95

State 2/12/79

State 2/12/79

3/24/17

3/5/99

- 10+ Rebs in seven consecutive games: Julius Randle (10) 2/12/14 - 3/15/14
- **10+ rebs in eight consecutive games:** Julius Randle (10) 2/12/14 3/15/14
- 10+ rebs in nine consecutive games: Julius Randle (10) 2/12/14 - 3/15/14
- **10+ rebs in 10 consecutive games:** Julius Randle (10) 2/12/14 3/15/14
- Two players had 10 rebounds: Hamidou Diallo (10) and Wenyen Gabriel (10) vs. Georgia, 12/31/17

Three players had 10 rebounds: Michael Kidd-Gilchrist (19), Terrence Jones (11), Anthony Davis (10) vs. Louisville, 12/31/11

ASSISTS

6 assists: Shai Gilgeous-Alexander (6) vs. Mississippi State, 1/23/18

- **7 assists:** Shai Gilgeous-Alexander (9) vs. Monmouth, 12/9/17
- 8 assists: Shai Gilgeous-Alexander (9) vs. Monmouth, 12/9/17 9 assists: Shai Gilgeous-Alexander (9) vs. Monmouth, 12/9/17
- **10 assists:** Isaiah Briscoe (11) at Ole Miss, 12/29/16
- 11 assists: Isaiah Briscoe (11) at Ole Miss, 12/29/16
- 12 assists: De'Aaron Fox (12) vs. Stephen F. Austin, 11/11/16
- 13 assists: Tyler Ulis (14) vs. LSU, 3/5/16
- 14 assists: Tyler Ulis (14) vs. LSU, 3/5/16
- **15 assists:** John Wall (16) vs. Hartford, 12/29/09
- **16** assists: John Wall (16) vs. Hartford, 12/29/09 **5+** assists in four consecutive games: De'Aaron Fox (6) 11/15/16 - 12/3/16
- 8+ assists in two consecutive games: De'Aaron Fox (2) 11/25/16 12/3/16

BLOCKS

- 4 blocks: PJ Washington (4) vs. Monmouth, 12/9/17
 5 blocks: Skal Labissiere (6) vs. Stony Brook, 3/17/16
 6 blocks: Skal Labissiere (6) vs. Stony Brook, 3/17/16
 7 blocks: Karl-Anthony Towns (7) vs. Vanderbilt, 1/20/15
 8 blocks: Willie Cauley-Stein (9) vs. Boise State, 12/10/13
 10 blocks: Nerlens Noel (12) at Ole Miss, 1/29/13
- **11 blocks:** Nerlens Noel (12) at Ole Miss, 1/29/13
- 12 blocks: Nerlens Noel (12) at Ole Miss, 1/29/13

STEALS

4 steals: Shai Gilgeous-Alexander vs. Fort Wayne, 11/22/17

- 5 steals: Malik Monk (5) vs. UCLA, 12/3/16
- 6 steals: Tyler Ulis (6) vs. Ole Miss, 1/2/16
- 7 steals: Rajon Rondo (8) vs. Mississippi State, 2/19/05
- 8 steals: Rajon Rondo (8) vs. Mississippi State, 2/19/05

MINUTES

- Played every minute: Isaiah Briscoe (45) vs. Georgia, 1/31/17 Played 40+ minutes: Malik Monk (44), Isaiah Briscoe (45) vs. Georgia, 1/31/17
- Played more than 50 minutes: Patrick Patterson (50) vs. Vanderbilt, 1/12/08

FOULS

- Fouled out: Hamidou Diallo, Wenyen Gabriel, Nick Richards at South Carolina, 1/16/18
- Two players fouled out: Hamidou Diallo, Wenyen Gabriel, Nick Richards at South Carolina, 1/16/18
- Three players fouled out: Hamidou Diallo, Wenyen Gabriel, Nick Richards at South Carolina, 1/16/18
- Four players fouled out: Skal Labissiere, Marcus Lee, Alex Poythress, Derek Willis at Kansas, 1/30/16
- Technical foul: Sacha Killeya-Jones & John Calipari at Tennessee, 1/6/18

TEAM

STARTS

- Started four freshmen: Hamidou Diallo, Shai Gilgeous-Alexander, Kevin Knox, Nick Richards, PJ Washington vs. Mississippi State, 1/23/18
- Started five freshmen: Hamidou Diallo, Shai Gilgeous-Alexander, Kevin Knox, Nick Richards, PJ Washington vs. Mississippi State, 1/23/18

SCORING

- Scored 90 or more points: 90 vs. Louisville, 12/29/17 (W, 90-61)
- Scored 90 or more points (SEC game): 92 vs. LSU, 2/7/17 (W, 92-85)
- Scored 100 or more points: 107 vs. UIC, 11/26/17 (W, 107-73)

- Scored 100 or more points (SEC game): 100 vs. Texas A&M, 1/3/17 (W, 100-58)
- Scored 110 or more points: 115 vs. Arizona State, 11/28/16 (W, 115-69)
- Scored 110 or more points (SEC game): 110 vs. Auburn, 2/21/15 (W, 110-75)
- Scored 120 or more points: 120 vs. Vanderbilt, 2/7/96 (W, 120-81)
- Scored 120 or more points (SEC game): 120 vs. Vanderbilt, 2/7/96 (W, 120-81)
- Scored 130 or more points: 143 vs. Georgia, 2/27/56 (W, 143-66)
- Scored 140 or more points: 143 vs. Georgia, 2/27/56 (W, 143-66)
- Scored 150 or more points: Never
- Scored less than 50 points: 48 vs. Vanderbilt, 3/15/13 (L, 64-48)
- Scored 100 points in two consecutive games: vs. Cleveland State (11/23/16), vs. UT Martin (11/25/16), vs. Arizona State (11/28/16)
- Scored 100 Points in three consecutive games: vs. Cleveland State (11/23/16), vs. UT Martin (11/25/16), vs. Arizona State (11/28/16)
- Scored 100 points in consecutive SEC games: 2/27/56-3/3/56

OPPONENT SCORING

- Allowed 90 or more points: 100 vs. North Carolina, 12/17/16 (W, 103-100)
- Allowed 90 or more points (SEC game): 90 by Georgia, 3/4/09 (L, 90-85)
- Allowed 100 or more points: 100 vs. North Carolina, 12/17/16 (W, 103-100)
- Allowed 100 or more points (SEC game): 101 by Arkansas, 2/10/93 (L, 101-94)
- Allowed less than 50 points: 48 vs. Michigan State, 11/15/16 (W, 69-48)
- Allowed less than 50 points (SEC game): 48 vs. Georgia, 2/9/16 (W, 82-48)

SHOOTING PERCENTAGES

Shot 70% from the field: .722 vs. Mississippi St., 2/15/86 Shot 65% from the field: .667 vs. UIC, 11/26/17 Shot 30% or less from the field: .281 at Texas A&M (1/10/15) Allowed 50% shooting: .500 vs. Texas A&M, 1/9/18

Allowed 60% shooting: .640 by Florida, 3/4/07

Allowed 20% or less shooting: .197 by Montana State, 11/23/14 (12-61)

Allowed 30% or less shooting: .263 by Stony Brook, 3/17/16 (20-76)

Held opponent to zero 3-pointers: at Auburn, 1/19/13 (0-15)

FREE THROWS

Shot 90% or better from FT line: 90.0 (9-10) vs. Wisconsin (4/4/15) Shot 100% from FT Line: 11-11 vs. Florida, 2/7/12 Shot 50% or less from FT line: .200 (3-15) vs. ETSU, 11/11/17 Attempted 40 FT: vs. Arkansas (40), 1/7/17

Attempted five or less FT: vs. South Carolina (4) 1/21/06 Made 30 FT: 30 vs. Auburn, 3/14/15 (30-35)

3-POINTERS

- Hit 10 3-pointers: 11 vs. Virginia Tech, 12/16/17 (11-22) Hit 11 3-pointers: 11 vs. Virginia Tech, 12/16/17 (11-22) Hit 12 3-pointers: 13 vs. Texas A&M, 1/3/17 (13-25)
- Hit 13 3-pointers: 13 vs. Texas A&M, 1/3/17 (13-25)
- Hit 14 3-pointers: 15 vs. Georgia, 3/1/12 (15-27)
- Hit 15 3-pointers: 15 vs. Georgia, 3/1/12 (15-27)
- Hit 16 3-pointers: 16 vs. UNC-Asheville, 12/23/96 (16-33) Hit 17 3-pointers: 20 vs. LSU, 3/4/95 (20-35)
- Hit 18 3-pointers: 20 vs. LSU, 3/4/95 (20-35)
- Hit 19 3-pointers: 20 vs. LSU, 3/4/95 (20-35)
- Hit 20 3-pointers: 20 vs. LSU, 3/4/95 (20-35)
- Hit 21 3-pointers: 21 vs. North Carolina, 12/27/89 (21-48)
- Hit 22 3-pointers: Never

SCORING MARGINS

- Won game by 50 points or more: 58 vs. Montana State (W, 86-28) 11/23/14
- Won game by 60 points or more: 62 vs. Vanderbilt (W, 106-44) 3/5/03
- Won game by 70 points or more: 74 vs. Tennessee-Martin (W, 124-50) 11/26/94
- Lost game by 30 points or more: 30 at Tennessee (L, 88-58) 2/16/13
- Lost game by 40 points or more: 41 at Vanderbilt (L, 93-52) 2/12/08

THE LAST TIME ...

- Lost game by 50 points or more: 55 at Kansas (L, 150-95) 12/9/89
- Lost game by 60 points or more: 70 vs. Central (L, 87-17) 1/28/1910
- Lost game by 70 points or more: 70 vs. Central (L, 87-17) 1/28/1910
- Game decided by one point: vs. Texas A&M, 1/9/18 (W, 74-73)

Game decided by two points: vs. Florida, 1/20/18 (L, 66-64) Game decided by three points: at LSU, 1/3/18 (W, 74-71)

- Two consecutive games decided by one point: vs. North Carolina (W, 73-72) 12/3/11 and at Indiana (L, 73-72) 12/10/11 Three consecutive games decided by one point: Never
 - Two consecutive games decided by two points: at Ole Miss (L, 71-69) 2/1/11 and Florida (L, 70-68) 2/5/11
 - Came back from 10-point deficit for win: W, 78-61 vs. ETSU (11/17/17); Trailed by 10 at 18-8 (12:18 in 1st) Came back from 11-point deficit for win: W, 73-62 vs. Utah

Valley (11/10/17); Trailed by 12 at 37-25 (19:26 in 2nd)

Came back from 12-point deficit for win: W, 73-62 vs. Utah

Valley (11/10/17); Trailed by 12 at 37-25 (19:26 in 2nd)

Came back from 13-point deficit for win: W, 71-63 at Texas

Came back from 14-point deficit for win: W, 71-63 at Texas

Came back from 15-point deficit for win: W, 71-63 at Texas

Came back from 16-point deficit for win: W, 73-67 vs. Van-

Came back from 17-point deficit for win: W, 73-67 vs. Van-

Came back from 18-point deficit for win: W, 73-67 vs. Van-

Came back from 19-point deficit for win: W, 73-67 vs. Van-

Came back from 20-point deficit for win: W, 82-79 at Vander-

derbilt (2/28/17); Trailed by 19 at 25-6 (8:03 in 1st)

derbilt (2/28/17); Trailed by 19 at 25-6 (8:03 in 1st)

derbilt (2/28/17); Trailed by 19 at 25-6 (8:03 in 1st)

derbilt (2/28/17); Trailed by 19 at 25-6 (8:03 in 1st)

Came back from 30-point deficit for win: W, 99-95 at LSU

Came back from 31-point deficit for win: W, 99-95 at LSU

Pulled down 50 rebounds: 53 (15-38) vs. Troy, 11/20/17

Pulled down 60 rebounds: 62 (19-43) vs. Morehead State,

OVERTIME GAMES

Played an overtime game: vs. Georgia, 1/31/17 (W, 90-81 OT)

Played an SEC overtime game: vs. Georgia, 1/31/17 (W, 90-81

Won an overtime game: vs. Georgia, 1/31/17 (W, 90-81 OT)

Won an SEC overtime game: vs. Georgia, 1/31/17 (W, 90-81

Lost an overtime game: at Texas A&M, 2/20/16 (L, 79-77 OT)

Lost an SEC overtime game: at Texas A&M, 2/20/16 (L, 79-77

Played an overtime game in SEC Tournament: vs. Texas A&M,

Won an overtime game in SEC Tournament: vs. Texas A&M,

Played two overtimes: at Texas A&M, 1/10/15 (W, 70-64 2ot)

Played consecutive games that went to overtime: 1/6/15 vs.

Ole Miss (W, 89-86) and 1/10/15 at Texas A&M (70-64)

Played three overtimes: vs. Temple 12/7/57 (W, 85-83) Played four overtimes: Never played four overtime game

Pulled down 55 rebounds: 59 (20-39) vs. Arizona State,

11/28/16

12/16/96

OT)

OT)

OT)

3/13/16 (W, 82-77 OT)

3/13/16 (W, 82-77 OT)

@KentuckyMBB

REBOUNDS

bilt (2/22/97); Trailed by 22 at 40-18 (3:51 in 1st)

(2/15/94); Trailed by 31 at 68-37 (15:34 in 2nd)

(2/15/94); Trailed by 31 at 68-37 (15:34 in 2nd)

A&M (3/4/17); Trailed by 15 at 19-4 (12:09 in 1st)

A&M (3/4/17); Trailed by 15 at 19-4 (12:09 in 1st)

A&M (3/4/17); Trailed by 15 at 19-4 (12:09 in 1st)

RUPP ARENA

Year-by-Year Record Season W-L Percetange 2017-18 12-1 .923 2016-17 15-2 .882 2015-16 17-0 1.000 2014-15 19-0 1.000	
2016-1715-2.8822015-1617-01.0002014-1519-01.000	
2015-1617-01.0002014-1519-01.000	
2014-15 19-0 1.000	
2013-14 16-2 .889	
2012-13 16-2 .889	
2011-12 18-0 1.000	
2010-1115-01.0002009-1018-01.000	
2009-10 18-0 1.000 2008-09 12-6 .667	
2008-09 12-6 .667 2007-08 14-4 .778	
2007-08 14-4 .778 2006-07 14-2 .875	
2005-06 10-5 .667	
2004-05 14-1 .933	
2003-04 11-2 .846	
2002-03 12-1 .923	
2001-02 12-3 .800	
2000-01 11-1 .917	
1999-2000 14-0 1.000	
1998-99 12-1 .923	
1997-98 9-3 .750	
1996-97 12-1 .923	
1995-96 13-0 1.000	
1994-95 12-1 .923	
1993-94 13-1 .929	
1992-93 16-0 1.000	
1991-92 15-2 .882	
1990-91 13-0 1.000 1000 1000 1000 1000	
1989-9013-2.8671988-898-6.571	
1988-89 8-6 .571 1987-88 14-2 .875	
1986-87 13-2 .867	
1985-86 18-0 1.000	
1984-85 11-3 .786	
1983-84 16-0 1.000	
1982-83 14-1 .933	
1981-82 15-1 .938	
1980-81 15-0 1.000	
1979-80 12-3 .800	
1978-79 11-4 .733	
1977-78 16-0 1.000	
1976-77 12-2 .857	
Total 573-67 .895	

То	p 10 A	ll-Time	Attend	lances
No.	Att.	Opp.	Date	Result
1.	24,479	Louisville	1/20/10	W, 71-62
2.	24,468	N. Carolina	12/5/09	W, 68-66
3.	24,465	Florida	2/10/07	L, 64-61
4.	24,459	Florida	2/4/03	W, 70-55
5.	24,432	Louisville	12/17/05	W, 73-61
6.	24,431	Florida	2/25/17	W, 76-66
7.	24,428	Florida	3/7/15	W, 67-50
8.	24,425	Florida	2/15/14	L, 69-59
9.	24,418	Kansas	1/28/17	L, 79-73
10.	24,416	Arkansas	2/28/15	W, 84-67

Top 10 Attendances of 17-18

No.	Att.	Орр.	Date	Result
1.	24,394	Florida	1/20/18	L, 66-64
2.	24,228	Louisville	12/29/17	W, 90-61
3.	22,922	Harvard	12/2/17	W, 79-70
4.	22,862	Georgia	12/31/17	W, 66-61
5.	22,690	Virginia Tech	n 12/16/17	W, 93-86
6.	22,643	Texas A&M	1/6/18	W, 74-73
7.	20,645	Fort Wayne	11/22/17	W, 86-67
8.	20,609	Mississippi S	St. 1/23/18	W, 78-65
9.	20,378	Centre*	11/3/17	W, 106-63
10.	20,212	UIC	11/26/17	W, 107-73

Cats Rock at Rupp

UK has won 229 of its last 259 home games, including a 54-game winning streak in the venerable arena to begin the John Calipari era. All-time, the Wildcats are 573-67 (.895) in Rupp Arena.

Among the most notable marks of dominance in the nation's toughest venue to play include:

• The Wildcats are 305-41 (.882) in regular-season SEC games in the building

• Kentucky set a new program home record of 19 wins in 2014-15 • The Wildcats have gone undefeated at home in five of John Calipari's nine seasons

• Overall, UK has posted a perfect mark in 13 of Rupp Arena's 42 seasons

Cal Owns Longest Win Streaks in Rupp

With UK's 2011-12 season-opening victory over Marist, UK head coach John Calipari recorded his 34th consecutive win in Rupp Arena as UK's head coach. It broke former UK head coach Rick Pitino's longest streak of 33 games in the venue.

The winning streak reached as long as 54 games. Calipari didn't suffer his first loss in Rupp Arena until losing to Baylor in his fourth season. The 54-game run, however, was his longest career winning streak. He also had the second-longest streak in the arena as the Cats won 42 straight from March 4, 2014 to Nov. 25, 2016.

Pack the House

Kentucky has led the nation in average home attendance in 19 of the last 22 seasons entering this year, including a Rupp Arena record of 24,110 in John Calipari's first season (2009-10) as head coach.

- Kentucky averaged 23,461 fans during the 2016-17 season
- UK has averaged 23,000 or more fans in seven of Calipari's eight seasons
- The Wildcats currently lead the nation in average attendance in 2017-18

The Top-Ranked Team at Home

Kentucky has lost just three times at home as the Associated Press topranked team in the history of the program and just twice in Rupp Arena. Prior to the loss to UCLA by three on Dec. 3, 2016, the other two losses came by just one point.

The Wildcats are 53-2 all-time as the AP No. 1 team in Rupp Arena since its opening in 1976. The first loss was to Auburn, 53-52, on Jan. 9, 1988.

Coach Cal in Rupp Arena

It's been downright difficult to beat the Wildcats at Rupp Arena during the John Calipari era. UK is 146-7 (.954) at Rupp Arena under Calipari. • UK is 18-3 (.857) vs. ranked opponents in Rupp in the

Calipari era

• The Wildcats are 128-4 (.970) vs. unranked teams in Rupp under Cal

• UK is 77-3 (.963) at home vs. nonconference foes under Calipari

• Calipari notched his 100th career win at Rupp Arena as UK's coach with the Wildcats' 110-75 rout of Auburn on Feb. 21, 2014. It took Calipari just 104 games to reach the century mark at home, the fastest of any UK coach

Cal Passes Hall for Rupp Record

With a 101-70 victory over Cleveland State on Nov. 23, 2016, John Calipari passed former UK head coach Joe B. Hall for wins in Rupp Arena history.

Calipari currently has 146 victories inside the historic venue. Hall won 122.

Rupp Arena Quick Facts

Year Opened: First Game: All-Time Record: **Record Under Calipari:** Capacity: **Record Crowd:** Longest Winning Streak: **Current Winning Streak:**

1976 Nov. 27, 1976 573-67 (89.5) 146-7 (95.4) 23.000 24,479 (1/20/10) 54 (11/9/10-12/1/12) 1 (1/23/18 - Present)

2017-18 Opponent Breakdown

Utah Valley (Nov. 10) All-time games in Rupp Arena: One UK record in Rupp vs. Utah Valley: 1-0 Last time in Rupp Arena: UK, 73-63 (11/10/17)

Vermont (Nov. 12)

All-time games in Rupp Arena: One UK record in Rupp vs. Vermont: 1-0 Last time in Rupp Arena: UK, 73-69 (11/12/17)

FTSU (Nov. 17)

All-time games in Rupp Arena: Four UK record in Rupp vs. ETSU: 4-0 Last time in Rupp Arena: UK, 78-61 (11/17/17)

Troy (Nov. 20)

All-time games in Rupp Arena: One UK record in Rupp vs. Troy: 1-0 Last time in Rupp Arena: UK, 70-62 (11/20/17)

Fort Wayne (Nov. 22)

All-time games in Rupp Arena: One UK record in Rupp vs. Fort Wayne: 1-0 Last time in Rupp Arena: UK, 86-67 (11/22/17)

UIC (Nov. 26)

All-time games in Rupp Arena: One UK record in Rupp vs. UIC: 1-0 Last time in Rupp Arena: UK, 107-73 (11/26/17)

Harvard (Dec. 2)

All-time games in Rupp Arena: One UK record in Rupp vs. Harvard 1-0 Last time in Rupp Arena: UK, 79-70 (12/26/17)

Virginia Tech (Dec. 16) All-time games in Rupp Arena: One UK record in Rupp vs. Virginia Tech: 1-0 Last time in Rupp Arena: UK, 93-86 (12/16/17)

Louisville (Dec. 29)

All-time games in Rupp Arena: 19 UK record in Rupp vs. UofL: 15-4 Last time in Rupp Arena: UK, 90-61 (12/27/17)

Georgia (Dec. 31)

UK record in Rupp VS. UGA: 36-4 Last time in Rupp Arena: UK, 66-61(12/31/17)

Texas A&M (Jan. 9)

All-time games in Rupp Arena: Five UK record in Rupp vs. TAMU: 3-2 Last time in Rupp Arena: UK, 74-73 (1/9/18)

Florida (Jan. 20)

All-time games in Rupp Arena: 42 UK record in Rupp vs. UF: 34-8 Last time in Rupp Arena: UF, 66-64 (1/20/18)

Mississippi State (Jan. 23) All-time games in Rupp Arena: 29 UK record in Rupp vs. MSU: 27-2 Last time in Rupp Arena: UK, 78-65 (1/23/18)

Vanderbilt (Jan. 30)

All-time games in Rupp Arena: 39 UK record in Rupp vs. VU: 37-2 Last time in Rupp Arena: UK, 73-67 (2/28/17)

Tennessee (Feb. 6)

All-time games in Rupp Arena: 41 UK record in Rupp vs. UT: 37-4 Last time in Rupp Arena: UK, 83-58 (2/14/17)

Alabama (Feb. 17)

All-time games in Rupp Arena: 30 UK record in Rupp vs. UA: 24-6 Last time in Rupp Arena: UK, 78-53 (2/23/16)

Missouri (Feb. 24)

All-time games in Rupp Arena: Three UK record in Rupp vs. Mizzou: 3-0 Last time in Rupp Arena: UK, 88-54 (1/27/16)

Ole Miss (Feb. 28) All-time games in Rupp Arena: 30 UK record in Rupp vs. OM: 29-2 Last time in Rupp Arena: UK, 83-61 (1/2/16)



UK vs. AP Ranked Foes Under Cal

In John Calipari Era (2009-Present)

50	-24	
at No. 23 Tennessee	Jan. 6, 2018	L, 76-65
vs. No. 4 Kansas (Chicago)	Nov. 14, 2017	L, 65-61
vs. No. 5 North Carolina (NCAA)		L, 75-73
vs. No. 8 UCLA (NCAA) vs. No. 19 Wichita St. (NCAA)	March 24, 2017 March 19, 2017	W, 86-75
vs. No. 13 Florida	Feb. 25, 2017	W, 65-62 W, 76-66
at No. 24 Florida	Feb. 4, 2017	L, 88-66
vs. No. 2 Kansas	Jan. 28, 2017	L, 79-73
vs. No. 24 South Carolina at No. 10 Louisville	Jan. 21, 2017	W, 85-69 L, 73-70
vs. No. 7 North Carolina (Las Vegas)	Dec. 21, 2016 Dec. 17, 2016	W, 103-100
vs. No. 11 UCLA	Dec. 17, 2016 Dec. 3, 2016	L, 97-92
vs. No. 13 Michigan St. (New York)	Nov. 15, 2016	W, 69-48
vs. No. 14 Indiana vs. No. 17 Texas A&M (SECT)	March 19, 2016 March 13, 2016	L, 73-67 W, 82-77
at No. 4 Kansas	Jan. 30. 2016	L, 90-84
vs. No. 16 Louisville	Dec. 27, 2015 Nov. 17, 2015	W, 75-73 W, 74-63
vs. No. 5 Duke (Chicago)	Nov. 17, 2015	W, 74-63
vs. No. 3 Wisconsin (NCAA)	April 4, 2015	L, 71-64
vs. No. 8 Notre Dame (NCAA) vs. No. 20 W. Virginia (NCAA)	March 28, 2015 March 26, 2015	W, 68-66 W, 78-39
vs. No. 21 Arkansas (SECT)	March 15, 2015	W, 78-63
vs. No. 18 Arkansas	Feb. 28, 2015	W, 84-67 W, 58-50
at No. 4 Louisville	Dec. 27, 2014	
vs. No. 21 North Carolina vs. No. 6 Texas	Dec. 13, 2014 Dec. 5, 2014	W, 84-70 W, 63-51
vs. No. 5 Kansas (Indianapolis)	Nov. 18, 2014	W, 63-51 W, 72-40
vs. No. 18 UConn (NCAA)	April 7, 2014	L, 60-54
vs. No. 12 Wisconsin (NCAA)	April 5, 2014 March 30, 3014	W, 74-73
vs. No. 7 Michigan (NCAA) vs. No. 5 Louisville (NCAA)	March 28, 2014	W, 75-72 W, 74-69
vs. No. 2 Wichita St. (NCAA)	March 23, 2014	W, 78-76
vs. No. 1 Florida (SECT)	March 16, 2014	L, 61-60
at No. 1 Florida	March 8, 2014	L, 84-65
vs. No. 3 Florida vs. No. 4 Louisville	Feb. 15, 2014 Dec. 28, 2013	L, 69-59 W, 73-66
at No. 18 North Carolina	Dec. 14, 2013	L, 82-77
vs. No. 20 Baylor (Dallas) vs. No. 2 Michigan St. (Chicago)	Dec. 6, 2013	L, 67-62
	Nov. 12, 2013	L, 78-74
vs. No. 11 Florida at No. 7 Florida	March 9, 2013 Feb. 12, 2013	W, 61-57 L, 69-52
at No. 16 Ole Miss	Jan. 29, 2013	W, 87-74
at No. 4 Louisville	Dec. 29, 2012	L, 80-77
vs. No. 9 Duke (Atlanta)	Nov. 13, 2012 April 2, 2012	L, 75-68 W, 67-59
vs. No. 6 Kansas (NCAA) vs. No. 17 Louisville (NCAA)	March 31, 2012	W, 69-61
vs. No. 9 Baylor (NCAA)	March 25, 2012	W, 82-70
vs. No. 16 Indiana (NCAA)	March 23, 2012	W,87-71
vs. No. 22 Florida	March 10, 2012	W, 74-71
at No. 16 Florida vs. No. 8 Florida	March 4, 2012 Feb. 7, 2012	W, 74-59 W, 78-58
vs. No. 4 Louisville		W. 69-62
vs. No. 5 North Carolina	Dec. 31, 2011 Dec. 3, 2011	W, 73-72 W, 75-65
vs. No. 12 Kansas (New York) vs. No. 9 UConn (NCAA)	Nov. 15, 2011	w, 75-65 L, 56-55
vs. No. 7 N. Carolina (NCAA)	April 2, 2011 March 27, 2011	W, 76-69
vs. No. 1 Ohio State (NCAA)	March 25, 2011	VV, 02-0U
vs. No. 22 W. Virginia (NCAA)	March 19, 2011	W, 71-63 W, 70-54
vs. No. 12 Florida (SECT) vs. No. 21 Vanderbilt	March 13, 2011 March 1, 2011	W, 70-54
vs. No. 13 Florida	Feb. 26. 2011	W, 68-66 W, 76-68
at No. 21 Vanderbilt	Feb. 12, 2011	L, 81-77
at No. 22 Louisville		W, 78-63 W, 72-58
vs. No. 23 N. Dame (Louisville) vs. No. 13 Washington (Maui)	Dec. 8, 2010 Nov. 23, 2010	W, 72-58 W 74-67
vs. No. 6 W. Virginia (NCAA)	March 27, 2010	W, 74-67 L, 73-66
vs. No. 15 Tennessee (SECT)	March 13, 2010	W, 74-45
at No. 19 Tennessee	Feb. 27, 2010	L, 74-65
at No. 17 Vanderbilt vs. No. 12 Tennessee	Feb. 20, 2010 Feb. 13, 2010	W, 58-56 W, 73-62
vs. No. 25 Ole Miss	Feb. 2, 2010	W, 85-75
vs. No. 21 Vanderbilt	Jan. 30, 2010	W, 85-72
vs. No. 14 UConn (New York)	Dec. 9, 2009 Dec. 5, 2009	W, 64-61
vs. No. 10 North Carolina	Dec. 3, 2009	W, 68-66

Calipari's Record at UK vs:

vs. No. 1	1-2
vs. Top 3	2-6
vs. Top 5	9-10
vs. Top 10	19-15
vs. Top 15	30-17
vs. Top 20	40-21
vs. Top 25	50-24
Home	18-3
Away	5-10
Neutral	27-11
SEC Tourney	4-1
NCAA Tourney	15-6

Another Milestone Reached: 700 Victories

With Kentucky's win over UIC on Nov. 26, 2017, John Calipari became just the 39th coach to reach 700 on-court wins, regardless of classification. Only 27 coaches have done it with at least 10 seasons at the Division I level. Calipari became the fourth-fastest coach to 700 on-court wins ever. Only Adolph Rupp (836 games), Jerry Tarkanian (876 games) and

Roy Williams (879 games) did it faster.

Moving Up the Kentucky Career Wins List

With a 78-65 victory vs. Mississippi State on Jan. 23, John Calipari notched his 264th career win at Kentucky, moving him past Tubby Smith, who finished his UK career with a 263-83 mark. Calipari trails only the legendary Adolph Rupp (876 wins) and Joe B. Hall (297) for most wins at Kentucky.

Although he's still climbing the charts, he's doing it faster than anyone else in school history. With a thrilling 75-73 victory over rival Louisville on Dec. 26, 2015, John Calipari captured his 200th career win at Kentucky faster than any coach in UK history -- and nearly faster than anyone has ever done it at any school.

Calipari reached the 200-win plateau in his 240th career game at Kentucky. Rick Pitino, previously the fastest to 200 wins at UK prior to Calipari, didn't capture his 200th Wildcat win until his 249th game. Rupp reached 200 during his 250th game.

Not only did Calipari reach the 200-win mark in record pace at Kentucky, he also nearly set the all-time Division I mark. With the win over U of L, he became the second-fastest Division I men's basketball coach to reach 200 victories at a single school, behind only LIU-Brooklyn's Clair Bee, who achieved the feat in 231 games.

Calipari is one of just 11 head coaches in Division I men's basketball history with at least 200 victories at two different schools and just the fifth coach at Kentucky to reach the 200-win plateau. He's currently the only coach in NCAA history with at least 189 victories at three different schools.

Calipari reached his 250th career win at Kentucky with a 73-63 come-from-behind victory vs. Utah Valley for the 2017-18 season opener. Calipari reached 250 wins at UK faster than any other Wildcat coach. It took Rupp 312 games to reach 250 wins, whereas it took Calipari just 303.

First-Ballot Hall of Famer

Kentucky men's basketball coach John Calipari joined basketball's fraternity of legends in September 2015 after being elected to the Naismith Memorial Basketball Hall of Fame on the first ballot.

Calipari joined an elite group of basketball players and coaches in the Naismith Hall of Fame, considered to be one of the ultimate honors in the sport. The Class of 2015 included Calipari, Dick Bevetta, Wildcat Louie Dampier, Lindsay Gaze, Tom Heinsohn, John Isaacs, Spencer Haywood, Lisa Leslie, Dikembe Mutombo, George Raveling and JoJo White.

Calipari in Elite Company with Conference Championships

Kentucky men's basketball coach John Calipari added another first to his Hall of Fame career in 2017.

When Kentucky clinched at least a share of the 2017 Southeastern Conference championship by beating Vanderbilt on Feb. 28. 2017, he made history as a head coach. Calipari is the first NCAA Division I coach to lead three different programs (UMass, Memphis, Kentucky) to five on-court regular-season league titles five different times. He won the Atlantic 10 at the helm of UMass in 1992, 93, 94, 95 and 96. Memphis claimed the Conference USA crown in 2004, 06, 07, 08 and 09. Kentucky has captured the SEC five times in 2010, 12, 15, 16 and 17.

Perhaps more impressive is that Calipari has 29 combined regular-season and tournament championships. That trails only Mark Few of Gonzaga (30 titles) among all active coaches. All-time, Calipari trails only the great Adolph Rupp (41), Dean Smith (30) and Few.

There's No Place Like Home

Since the 2000-01 season, John Calipari-coached teams have posted a 299-26 (.920) record at home. At UK, Coach Cal is 146-7 (.954) in Rupp Arena

In five of Calipari's eight full seasons at Kentucky, the Wildcats have posted an undefeated record at home, including a school-record 19-0 mark during the 2014-15 season.

Calipari owns both of UK's longest winning streaks in the arena. He began his career at UK with a 54-game winning streak at Rupp Arena. It was the longest winning streak since the arena opened in 1976. With a win over Georgia on Feb. 9, 2016, he secured the second-longest streak in the storied building at 34 games (which ended at 42).

	Coach	Streak (Yrs)
1.	John Calipari	54 (2010-13)
2.	John Calipari	42 (2014-17)
3.	Rick Pitino	33 (1992-94)
4.	Joe B. Hall	30 (1981-82)
5.	Rick Pitino	27 (1995-97)

Life Away From Home Isn't So Bad Either

As good as John Calipari's team's have been at home, they're nearly as good in hostile environments on the road. Dating back to the 2005-06 season, Calipari has recorded an 90-39 (.698) record on the road. At neutral-site venues, Kentucky is 67-16 all-time under Calipari.

Calipari at No. 1

John Calipari is one of just two coaches (Frank McGuire) to lead three programs to a No. 1 ranking. With UK's No. 1 ranking in 2016-17, Calipari has guided six of his last eight and seven of his last 10 teams to the No. 1 ranking (and the ninth time he's done it overall).

- When Coach Cal's teams have been at the top, they've been difficult to knock off:
- Calipari is 110-12 (.902) as the top-ranked Associated Press Top 25 coach in the country
 - He's 69-7 (.908) when his team is at the top of the AP Top 25 as UK's head coach

• Calipari tallied a 32-4 mark at UMass when the Minutemen were No. 1 and he was 9-1 at Memphis when he had the Tigers at the pinnacle of the rankings

AHEAD OF THE BARON OF THE BLUEGRASS

• Legendary coach Adolph Rupp won 876 career games while he was the coach of UK. He also led Kentucky to five NCAA titles during his 41-year tenure.

 John Calipari is ahead of the pace set by the legend as far as victories to begin his career at UK. Also, Calipari (.820) is only slightly behind Rupp (.822) in total UK career winning percentage.

Coach	Games	Record	Next Game (323rd Game)
John Calipari	322	264-58	at West Virginia (Jan. 27)
Adolph Rupp	322	259-63	def. Cincinnati 67-31 (Dec. 15, 1945)
Tubby Smith	322	248-74	def. Santa Clara 74-60 (Dec. 19, 2006)
Joe B. Hall	322	243-79	def. Florida 73-61 (Feb. 14, 1983)
Rick Pitino	270	220-50	End of UK coaching career at 270th game
	John Calipari Adolph Rupp Tubby Smith Joe B. Hall	John Calipari322Adolph Rupp322Tubby Smith322Joe B. Hall322	John Calipari 322 264-58 Adolph Rupp 322 259-63 Tubby Smith 322 248-74 Joe B. Hall 322 243-79

UK vs. AP Ranked Foes Under Cal

Record as AP Top-Ranked Coach Since 2009-10

Coach	Schools	Records
1. John Calipari	Kentucky	69-7
2. Mike Krzyzewski	Duke	39-6
3. Bill Self	Kansas	39-7
4. Jay Wright	Villanova	24-5
5. Jim Boeheim	Syracuse	15-4
6. Tom Crean	Indiana	14-3
7. Thad Matta	Ohio State	13-2
8. Sean Miller	Arizona	12-1
9. Billy Donovan	Florida	11-1
10. Mark Few	Gonzaga	10-2

Record as AP Top-Ranked Coach Active

Coach	Schools	Records
1. Mike Krzyzewski	Duke	205-30
John Calipari	UK, Memphis, UMass	110-12
3. Roy Williams	UNC, Kansas	95-18
4. Bill Self	Kansas	41-8
5. Bruce Weber	Illinois	30-2
6. Jim Boeheim	Syracuse	24-5
Jay Wright	Villanova	24-5
8. Thad Matta	Ohio State	22-3
9. Bob Huggins	Cincinnati	20-4
10. Tom Crean	Indiana	14-3

through games on Jan. 23, 2018

All-Time Calipari Draft Picks

Player (School)	Round	Year (Overall)
Bam Adebayo (UK)	First	2017 (14)
Eric Bledsoe (UK)	First	2010 (18)
Devin Booker (UK)	First	2015 (13)
Antonio Burks (MEM)	Second	2004 (36)
Marcus Camby (UMASS)	First	1996 (2)
Rodney Carney (MEM)	First	2006 (16)
DeMarcus Cousins (UK)	First	2010 (5)
Willie Cauley-Stein (UK)	First	2015 (6)
Anthony Davis (UK)	First	2012 (1)
Joey Dorsey (MEM)	Second	2008 (33)
C. Douglas-Roberts (MEM)	Second	2008 (40)
Robert Dozier (MEM)	Second	2009 (60)
Tyreke Evans (MEM)	First	2009 (4)
De'Aaron Fox (UK)	First	2017 (5)
Archie Goodwin (UK)	First	2013 (29)
Josh Harrellson (UK)	Second	2011 (45)
Andrew Harrison (UK)	Second	2015 (44)
Dakari Johnson (UK)	Second	2015 (48)
Terrence Jones (UK)	First	2012 (18)
Enes Kanter (UK)	First	2011 (3)
Michael Kidd-Gilchrist	First	2012 (2)
Brandon Knight (UK)	First	2011 (8)
Skal Labissiere (UK)	First	2016 (28)
Doron Lamb (UK)	Second	2012 (42)
DeAndre Liggins (UK)	Second	2011 (53)
Trey Lyles (UK)	First	2015 (12)
Darius Miller (UK)	Second	2012 (46)
Malik Monk (UK)	First	2017 (11)
Jamal Murray (UK)	First	2016 (7)
Nerlens Noel (UK)	First	2013 (6)
Daniel Orton (UK)	First	2010 (29)
Patrick Patterson (UK)	First	2010 (14)
Julius Randle (UK)	First	2014 (7)
Lou Roe (UMass)	Second	1995 (30)
Derrick Rose (MEM)	First	2008 (1)
Marquis Teague (UK)	First	2012 (29)
Karl-Anthony Towns (UK)	First	2015 (1)
Tyler Ulis (UK)	Second	2016 (34)
Dajuan Wagner (MEM)	First	2002 (6)
John Wall (UK)	First	2010 (1)
Shawne Williams (MEM)	First	2006 (17)
James Young (UK)	First	2014 (17)

• Through games on Dec. 29, Calipari (110) trails only Duke's Mike Krzyzewski (205) in active coaches with victories at No. 1 • Calipari has coached 122 career games as a No. 1 team, the fourth most in NCAA history, trailing Krzyzewski (235), John Wooden (228) and Adolph Rupp (131)

Among coaches who have owned a No. 1 ranking in at least 119 games, Calipari's winning percentage of .902 trails only Wooden (.952) and is ahead of active coach Krzyzewski (.872)

Calipari Unrivaled in Conference

John Calipari has won 15 league regular-season championships (including the 2010, 2012, 2015, 2016 and 2017 SEC championships) eight more than the next-closest coach in the SEC (Ben Howland has seven conference titles). With a 2017 SEC Tournament championship -- Calipari's third straight and fifth at UK -- he owns 14 conference tournament titles, nine more than his closest competitor (Howland).

He's tallied a 324-96 (.771) all-time record within conference play as a head coach and owns a 116-30 (.795) record since joining the SEC.

30 is the new 20

With a road win at Alabama on Feb. 11, John Calipari notched his 23rd consecutive season of 20 or more on-court wins as a collegiate head coach. He leads all active coaches with that streak, ahead of Mike Krzyzewski (21), Bill Self (19) and Jim Boeheim (17).

With a first-round win over Northern Kentucky in the 2017 NCAA Tournament, Calipari and the Cats clinched a 30-win season for the fourth time in his eight seasons as head coach. Calipari has 10 seasons with 30 or more on-court wins. Only Krzyzewski (13) and Roy Williams (11) have more 30-win seasons as an active head coach. Calipari is the first coach in NCAA Division I history to record five straight on-court 30-win seasons, notching 30 wins in consecutive seasons from 2005-06 to 2009-10.

The Success Rate

John Calipari has graduated 100 percent of the players (17 of 17) who have been eligible to receive their diploma by the end of their senior years and exhausted their athletic eligibility. Of that group, Patrick Patterson, Jarrod Polson and Alex Poythress completed their degrees in three years.

In the NCAA's Academic Progress Rate, which measures eligibility, retention and graduation, UK has posted a single-year Academic Progress Rate of 977 or higher in every season under Calipari, including a perfect 1,000 in the last four single-year reports. Kentucky's four-year composite score in the most recent report, which was released in May, was a 1,000, earning the team an NCAA academic award for the third year in a row for finishing in the top 10 percent of Division I men's basketball programs. Under Calipari, the Wildcats routinely post a 3.0 grade-point average or better.

Dream Maker

All De AP

Jo AF

Ar AF Mi AP Ju N/ W NA Ка

Ty AF

Ma SN SE Jol An Ty Ma

SE Pla An Ne Wi Ty

SE of Jol Te An Ne Jul Ka

SE Da Ky De

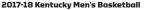
Co Ale

As someone who prides himself on helping young men reach their dreams, Coach Cal has helped 42 players get selected in the NBA Draft during his college coaching career, including 31 over his first eight seasons at Kentucky, which is more than any other coach. • Four No. 1 overall selections (Derrick Rose, John Wall, Anthony Davis and Karl-Anthony Towns) during the nine drafts from 2008

- to 2016. No other coach has more than two No. 1 picks
- In 2010, five of his UK players were selected in the first round for the first time in NBA history

UK Collegiate Awards Under Calipari

II-America Honors	24.0)	All-SEC		NCAA Regional Tour	
eMarcus Cousins (2		D. Cousins (2010)	1st (Coaches/AP)	DeMarcus Cousins John Wall	2010 2010
P (1), NABC (2), USBV	VA (2), SIV (2)	P. Patterson (2010) John Wall (2010)	1st (Coaches)/2nd (AP) 1st (Coaches/AP)	Josh Harrellson	2010
ohn Wall (2010)		T. Jones (2011)	1st (Coaches/AP)	B. Knight (MVP)	2011
P (1), NABC (2), USBV	VA (2), SN (2)	B. Knight (2011)	1st (Coaches)/2nd (AP)	DeAndre Liggins	2011
		Anthony Davis (2012		M. Kidd-Gilchrist (MVP)	2012
nthony Davis (2012)		M. Kidd-Gilchrist (201	2)1st (Coaches/AP)	Anthony Davis	2012
P (1), NABC (2), USBV	VA (2), SN (2)	T. Jones (2012)	2nd (Coaches/AP)	Doron Lamb	2012
1ichael Kidd-Gilchrist	(2012)	Doron Lamb (2012)	2nd (Coaches)	Aaron Harrison Marcus Lee	2014 2014
P (3), USBWA (2), NA		Nerlens Noel (2013) Julius Randle (2014)	1st (Coaches/AP)	Julius Randle (MVP)	
1 (3), 030 001 (2), 101	DC (3), 314 (2)	James Young (2014)	2nd (Coaches)	Willie Cauley-Stein	2015
ulius Randle (2014)		Devin Booker (2015)		Andrew Harrison	2015
ABC (3)		W. Cauley-Stein (2015		K. Towns (MVP)	2015
		Aa. Harrison (2015)		De'Aaron Fox	2017
Villie Cauley-Stein (20		K. Towns (2015)	1st (Coaches/AP)	Isaac Humphries	2017
ABC (1), USBWA (1),	SIN (1)	Tyler Ulis (2016) Jamal Murray (2016)	1st (Coaches/AP)	SEC All-Tournament	Toom
arl-Anthony Towns (2	2015) SN (3)	Malik Monk (2017)	1st (Coaches/AP)	John Wall	2010
	010/01/(0)	De'Aaron Fox (2017)	1st (Coaches/AP)	Eric Bledsoe	2010
yler Ulis (2016)		Bam Adebayo (2017)			2010
P (1), SN (1), USBWA	(2), NABC (2)			Darius Miller	2011
		All-SEC Defensive Te		Brandon Knight	2011
1alik Monk (2017)	PC (2) AD (2)	Patrick Patterson	2010	Josh Harrellson	2011
N (2), USBWA (2), NA	BC (2), AP (2)	DeAndre Liggins Anthony Davis	2011 2012	Anthony Davis Terrence Jones	2012 2012
EC Player of the Yea	ar	Michael Kidd-Gilchris		Aaron Harrison	2012
ohn Wall	2010 (Coaches/AP)	Nerlens Noel	2013	Julius Randle	2014
nthony Davis	2012 (Coaches/AP)	Willie Cauley-Stein	2013	Willie Cauley-Stein	2015
yler Ulis	2016 (Coaches/AP)	Willie Cauley-Stein	2015	Aaron Harrison	2015
1alik Monk	2017 (AP)	Tyler Ulis	2016	Andrew Harrison	2015
EC Defensive		Coaches' All-SEC Fre	shman Taam	Jamal Murray Tyler Ulis	2016 2016
layer of the Year		Eric Bledsoe	2010	Bam Adebayo	2018
nthony Davis	2012 (Coaches)	DeMarcus Cousins	2010	De'Aaron Fox	2017
erlens Noel	2013 (Coaches)	John Wall	2010	Dominique Hawkins	
	2015 (Coaches)	Brandon Knight	2011		
yler Ulis	2016 (Coaches)	Terrence Jones	2011	SEC Tournament MV	
50 5		Doron Lamb	2011	John Wall	2010
EC Freshman(Coach f the Year	es)/Newcomer(AP)	Anthony Davis	2012 st 2012	Darius Miller	2011 2015
eMarcus Cousins	2010 (Coaches)	Michael Kidd-Gilchris Willie Cauley-Stein	2012	Willie Cauley-Stein Tyler Ulis	2015
ohn Wall	2010 (AP)	Archie Goodwin	2013	De'Aaron Fox	2017
errence Jones	2011 (Coaches/AP)	Nerlens Noel	2013		
nthony Davis	2012 (Coaches/AP)	Alex Poythress	2013		
erlens Noel	2013 (Coaches/AP)	Julius Randle	2014		
ulius Randle	2014 (Coaches/AP)	James Young	2014		
arl-Anthony Towns Ialik Monk	2015 (Coaches/AP) 2017 (Coaches/AP)	Devin Booker Trey Lyles	2015 2015		
	2017 (Coaches/Al)	Karl-Anthony Towns			
EC Sixth Man of the	Year	Tyler Ulis	2015		
	2012 (Coaches)	Jamal Murray	2016		
yle Wiltjer	2013 (Coaches)	Malik Monk	2017		
evin Booker	2015 (Coaches)	De'Aaron Fox Bam Adebayo	2017 2017		
oSIDA Academic All		NCAA Final Four Tea			
lex Poythress (2nd)	2016	Anthony Davis (MVP			
		Michael Kidd-Gilchris Doron Lamb	st 2012 2012		
		Julius Randle	2012		
		James Young	2014		
		-			



• His six players in the 2012 and 2015 NBA drafts are the most in the two-round era

• Churned out 31 NBA Draft picks, 24 first-rounders, three No. 1 overall selections, seven top-five picks and 17 lottery picks at Kentucky

• Of the 49 players who have finished their college careers at Kentucky under Calipari, 31 have been selected in the NBA Draft (63.3 percent)

• Of the 21 players at UK who have declared for the NBA Draft after their freshman seasons, all 21 have been first-round picks. He is 25 for 25 in that regard when including his players from Memphis

• Dating back to the 2008 draft, 36 players under Coach Cal have been taken in the NBA Draft, including 26 first-rounders

• Only coach to produce the top two picks in the same draft (2012 - Anthony Davis and Michael Kidd-Gilchrist)

• Produced a top-10 pick in 10 straight drafts since 2008. No other school has had a first-rounder in each of the last nine drafts

Developing Talent

John Calipari hasn't just signed the best talent in the country while he's been at Kentucky; he's been the best at developing that talent and getting it ready for the next level.

Of the 27 top-25 Rivals.com players Kentucky has signed and have completed their college eligibility, 24 were drafted and 21 were selected in the first round. Those draft numbers don't include Wenyen Gabriel, Sacha Killeya-Jones, transfers or the 2017 class, all of whom are still in school.

But that's only half the story. Calipari's players don't just make it to the pros; they're better prepared than anyone else. The proof is in the numbers.

Over the course of his career, Calipari's more than 45 NBA pros have nearly \$1.5 billion in NBA contracts alone, which doesn't include endorsement deals and overseas contracts. Of his UK players in the NBA, they've earned more than \$1 billion in guaranteed contracts.

Double-Digit Win Streaks

Kentucky's 38-game winning streak in 2014-15 was historic, but it wasn't completely out of the norm for John Calipari. With UK's 14-game winning streak at the end of the 2016-17 season, Calipari has 18 streaks in his career where his teams have won 10 or more consecutive games during the season.

They've won 15 or more straight games nine times, 20 or more six times, 25 or more five times, and 30 or more one time. Kentucky 14-game winning streak before its season-ending loss last season was its longest since the 38-game winning streak in 2014-15.

1. 38 Kentucky, 2014-15	10. 14 Kentucky, 2016-17
2. 27 Memphis, 2008-09	14 UMass, 1991-92
3. 26 Memphis, 2007-08	12. 12 Memphis, 2007-08
26 UMass, 1995-96	12 Memphis, 2002-03
5. 25 Memphis, 2006-07	12 UMass, 1992-93
6. 24 Kentucky, 2011-12	15. 11 Memphis, 2003-04
7. 19 Kentucky, 2009-10	16. 10 Memphis, 2001-02
8. 16 UMass, 1994-95	10 UMass, 1993-94
9. 15 Memphis, 2005-06	10 Kentucky, 2010-11

Calipari Knows Defense

NB Kai Tyr De

NB the Ma NB Aw De Joh

All An

Joł De

John Calipari's 2014-15 Kentucky Wildcat team was heralded as one of the best defensive teams ever. However, defense has always been a staple of Calipari-coached teams. Dating back to complete NCAA records beginning in 2001-02, Calipari's teams have been among national leaders in several critical defensive categories.

Year	FG % Def.	Rebound Margin	Scoring Margin	Blocks	
2001-02 (UM)	13th (39.5)	11th (+6.6)	15th (+11.2)	54th (4.4)	
2002-03 (UM)	28th (40.6)	44th (+4.1)	32nd (+8.0)	26th (5.1)	
2003-04 (UM)	34th (40.5)	58th (+3.4)	48th (+7.1)	20th (5.0)	
2004-05 (UM)	4th (38.4)	75th (+2.9)	62nd (+5.9)	13th (5.4)	
2005-06 (UM)	2nd (38.0)	9th (+6.7)	5th (+14.6)	8th (6.4)	
2006-07 (UM)	12th (39.0)	28th (+5.3)	5th (+5.8)	12th (5.9)	
2007-08 (UM)	12th (39.1)	16th (+6.2)	2nd (+18.0)	8th (6.1)	
2008-09 (UM)	1st (37.1)	19th (+6.1)	2nd (+16.3)	7th (6.0)	
2009-10 (UK)	3rd (37.8)	4th (+8.1)	6th (+14.3)	4th (7.2)	
2010-11 (UK)	15th (39.4)	60th (+3.6)	13th (+11.4)	3rd (6.3)	
2011-12 (UK)	1st (37.4)	12th (+6.8)	1st (+16.8)	1st (8.6)	
2012-13 (UK)	30th (39.2)	48th (+4.3)	48th (+8.2)	3rd (6.6)	
2013-14 (UK)	59th (41.1)	2nd (+9.4)	43rd (+8.2)	13th (5.9)	
2014-15 (UK)	1st (35.4)	15th (+6.8)	1st (+20.1)	2nd (6.9)	
2015-16 (UK)	24th (39.7)	39th (+5.2)	17th (+11.4)	6th (5.8)	
2016-17 (UK)	98th (42.4)	39th (+4.7)	9th (+13.4)	15th (5.3)	
2017-18 (UK)	31st (40.3)	55th (+5.1)	91st (+7.5)	24th (5.4)	

		Former F	Playe	rs' NBA Awar	ds		
BA Player of the Yea	r	Anthony Davis (1st)	2015	All-NBA Defensive Tea	am	Anthony Davis	2015
errick Rose	2011	DeMarcus Cousins (2nd)	2015	Anthony Davis (2nd)	2017	John Wall	2015
		Derrick Rose (1st)	2012	Anthony Davis (2nd)	2015	Anthony Davis	2014
BA Rookie of the Ye	ar	Derrick Rose (1st)	2011	John Wall (2nd)	2015	John Wall	2014
arl-Anthony Towns	2016			Marcus Camby (1st)	2008	Derrick Rose	2012
yreke Evans	2010	All-NBA Rookie Team		Marcus Camby (1st)	2007	Derrick Rose	2011
errick Rose	2009	Jamal Murray (2nd)	2017	Marcus Camby (2nd)	2006	Derrick Rose	2010
		K. Towns (1st)	2016	Marcus Camby (2nd)	2005		
BA Defensive Player	of	Devin Booker (1st)	2016			NBA All-Star Game	MVP
ne Year		W.Cauley-Stein (2nd)	2016	NBA All-Star Team		Anthony Davis	2017
larcus Camby	2007	Nerlens Noel (1st)	2015	DeMarcus Cousins	2018		
		Anthony Davis (1st)	2013	Anthony Davis	2018	NBA Rising Stars C	hallenge
BA Cares Communit	y Assist	M. Kidd-Gilchrist (2nd)	2013	Karl-Anthony Towns	2018	MVP	
ward		Brandon Knight (1st)	2012	John Wall	2018	Jamal Murray	2017
eMarcus Cousins	2017	D. Cousins (1st)	2011	DeMarcus Cousins	2017	John Wall	2011
ohn Wall	2016	John Wall (1st)	2011	Anthony Davis	2017	Tyreke Evans	2010
		Eric Bledsoe (2nd)	2011	John Wall	2017		
II-NBA Team		Tyreke Evans (1st)	2010	DeMarcus Cousins	2016		
nthony Davis (1st)	2017	Derrick Rose (1st)	2010	Anthony Davis	2016		
ohn Wall (3rd)	2017	Marcus Camby (1st)	1997	John Wall	2016		
eMarcus Cousins (2nd) 2016			DeMarcus Cousins	2015		

Recruiting Trail
The Wildcats have signed more top-25 players under John

Calipari's leadership than any other school. Nearly a quarter of all Rivals' top-10 prospects nationally over the past nine classes have signed with Coach Cal and the Cats.

Player (year)	ESPN	RIVALS	247	MCD	JB
Tyler Herro ('18)	27	38	40		
Keldon Johnson ('18)	7	18	11	Υ	
Immanuel Quickley ('18)	12	10	13	Y	
Jemarl Baker ('17)	66	82	90		
Hamidou Diallo ('17)	11~	10~	11		
Shai Gilgeous-Alexander ('17)	35	34	20		
Quade Green ('17)	24	22	33	Y	Y
Kevin Knox ('17)	10	10	18	Y	Y
Nick Richards ('17)	17	17	15	Y	Y
Jarred Vanderbilt ('17)	19	14	12	Y	Y
PJ Washington ('17)	12	15	9	Y	Y
Bam Adebayo ('16)	5	7	12	Y	Y
Brad Calipari ('16)	NR	NR	NR		
De'Aaron Fox ('16)	6	6	6	Y	Y
Wenyen Gabriel ('16)	14	13	14		Y
Sacha Killeya-Jones ('16)	24	24	25	Y	
Malik Monk ('16)	9	9	10	Y	Y
Tai Wynyard ('16)	NR	NR	NR		
Isaiah Briscoe ('15)	13	10	16	Y	Y
Jonny David ('15)	NR@	NR@			
Isaac Humphries ('15)	49	NR^	62		
Skal Labissiere ('15)	2	1	2		Y
Charles Matthews ('15)	42	48	74		Y
Jamal Murray ('15)	NA^	9	10		
Dillon Pulliam ('15)	NA [#]	NA#	NA#		
Devin Booker ('14)	18	29	22	Υ	Y
Trey Lyles ('14)	6	13	17	Y	Y
Karl-Anthony Towns ('14)	9	5	2	Y	Y
Tyler Ulis ('14)	25	21	20	Y	Y
EJ Floreal ('13)	NR@	NR@	NR@		
Aaron Harrison ('13)	9	7	5	Y	Y
Andrew Harrison ('13)	5	5	3	Y	Y
Dominique Hawkins ('13)	NR	NR	151		
Dakari Johnson ('13)	7	9	8	Y	Y
Marcus Lee ('13)	25	19	14	Y	Y
Julius Randle ('13)	3	2	2	Y	Y
Derek Willis ('13)	NR	115	58		
James Young ('13)	8	11	10	Y	Y
Archie Goodwin ('12)	15	14	18	Y	Y
Willie Cauley-Stein ('12)	40	40	47		
Tod Lanter ('12)	NA#@	NA#@) NA#@		
Julius Mays ('12)	NA#	NA#	NA#		
Nerlens Noel ('12)	1	2	1		Y
Alex Poythress ('12)	13	8	7	Y	Y
Twany Beckham ('11)	NA#	NA#	NA#		
Anthony Davis ('11)	1	2	1	Y	Y
Ryan Harrow ('11)	NA#	NA#	NA#		
M. Kidd-Gilchrist ('11)	4	3	2	Y	Y
Sam Malone ('11)	NR@	NR@	NR@		
Brian Long ('11)	NR@	NR@	NR@		
Marquis Teague ('11)	8	5	6	Y	Y
Kyle Wiltjer ('11)	19	22	21	Y	Y
Terrence Jones ('10)	9	13	8*	Y	Y
Enes Kanter ('10)	25	3	3*		
Brandon Knight ('10)	4	6	6*	Y	Y
Doron Lamb ('10)	29	21	28*	Y	Y
Jarrod Polson ('10)	NR@	NR@	NR*@)	
Stacey Poole, Jr. ('10)	51	33	67*		
Eloy Vargas ('10)	NA#	NA#	NA*#		
Eric Bledsoe ('09)	NR	23	37*		
DeMarcus Cousins ('09)	4	2	3*	Y	Y
Darnell Dodson ('09)	NA#	NA#	NA*#		
Jon Hood ('09)	92	40	46*		
Daniel Orton ('09)	13	22	17*		Y
John Wall ('09)	5	1	2*		Y
Top-10 Players	21	23 2	21		
Top-25 Players	38		39		
Top-50 Players	44		15		
iop of layers		-17 1			
McDonald's All-Americans				32	
Jordan Brand Classic All-Americ	ans			35	
				-	

* Scout.com ranking | ~ final ranking in the 2017 class before early enrollment | ^ reclassified after final rankings were released | # transfer | @ joined team as walk-on

 $\mathcal{D} =$

rankinas through Jan. 24

A "players-first" coach with a penchant for helping people reach their dreams, John Calipari, a Naismith Memorial Basketball Hall of Famer, has guided six teams to the Final Four, led one to a national championship and helped 42 players get selected in the NBA Draft during his 25-year college coaching career.

Calipari guided Kentucky to its eighth national championship and his first national title in 2012. In becoming only the second coach in NCAA history to lead three different schools to the Final Four, he has racked up more than 600 victories, 18 NCAA Tournament appearances, six Final Fours and numerous national coach of the year honors.

In 2015, Coach Cal led college basketball's first ever 38-0 team, and became one of just three coaches to make four Final Fours in a five-year span. At the end of the season, Calipari became the 96th coach to join the Naismith Memorial Basketball Hall of Fame.

While building a program out of obscurity at Massachusetts, laying the foundation at Memphis and restoring luster at the sport's greatest program at Kentucky, he has totaled the second-most wins in NCAA history in the first 20 years of a college coaching career.

Quite honestly, though, Calipari's on-court success overshadows a much more significant picture. In his goal to lead a players-first program, he has helped 42 players realize their dreams and guide them to NBA Draft selections, including a record five first-round draft picks in 2010. Two years later, six Wildcats heard their names called at the 2012 draft, the most in the two-round draft era. UK, with Calipari's help, would tie those six picks again in 2015, including a record-tying four lottery selections. His four No. 1 overall picks are twice as many as any other coach, and he's had 31 players drafted during his first eight years at Kentucky, including 24 first-round picks.

Calipari's players have entered the league NBA-ready. He's coached an MVP, four All-NBA players, three Rookie of the Year winners, and 10 players from Calipari's first six teams at Kentucky have made the NBA All-Rookie teams.

Much like he did at UMass, where his players graduated at nearly 80 percent, Calipari has stressed academics. Fifteen of his last 18 seniors at Memphis earned their bachelor's degrees, and all 17 players at UK who were eligible to graduate by the end of their senior years walked away with a diploma in hand, including three players who earned their degree in just three years. Calipari's teams routinely have posted a combined team grade-point averages of 3.0 or better.

His foundation, The Calipari Foundation, has raised millions of dollars to help the lives of those in need in the Commonwealth and across the country. In 2010, he used a telethon to raise more than \$1 million for victims of the devastating earthquake in Haiti. He organized another one in 2012 for victims of Superstorm Sandy and another one in 2017 for victims of Hurricane Harvey.

In 2013, Calipari came up with the idea of hosting an annual alumni weekend around his basketball fantasy experience with the intent to raise money for charity. After generating \$350,000 for selected organizations and charities during the inaugural game, the weekend (the game and the fantasy experience) has generated more than \$1 million for charity every year since, including in 2014 without the funds from an alumni game and 2016 with a celebrity softball game in place of the traditional basketball game.

In 2017, Coach Cal was named the head coach of the 2017 USA Basketball Men's U19 World Cup Team, which finished third at the 2017 FIBA U19 World Cup in Cairo.

Author of five books, including the New York Times Best Seller "Players First: Coaching from the Inside Out," Calipari is a master of communication and maximizing talent. He lives by the motto that "it's never a matter of how far you have fallen, but instead it's about how high you bounce back."



BIOGRAPHICAL INFORMATION

Date of Birth: Feb. 10, 1959 | Wife: Ellen Children: Erin, Megan, Brad

Education

Clarion State (1982)

Head Coaching Experience

University of Massachusetts (1989-96) New Jersey Nets (NBA) (1997-99) University of Memphis (2001-09) University of Kentucky (2010-present)

COACHING AWARDS

• 2015 Naismith Memorial Basketball Hall of Fame Inductee

- 2015 AP National Coach of the Year
- 2015 Naismith National Coach of the Year
- 2015 NABC National Coach of the Year
- 2015 The Sporting News National Coach of the Year
- 2015 Adolph Rupp National Coach of the Year
- 2015 SEC Coach of the Year (AP/Coaches)
- 2015 USBWA District IV Coach of the Year

• 2012 Nell & John Wooden Coach of the Year Leadership Award

- 2012 Naismith National Coach of the Year Finalist
- 2012 SEC Coach of the Year (AP/Coaches)
- 2010 Adolph Rupp National Coach of the Year
- 2010 Naismith National Coach of the Year Finalist
- 2010 SEC Coach of the Year (AP)
- 2010 Sporting News SEC Coach of the Year
- 2010 Yahoo! Sports SEC Coach of the Year
- 2010 USBWA District IV Coach of the Year
- 2009 NABC National Co-Coach of the Year
- 2009 Sports Illustrated National Coach of the Year
- 2009 Phelan National Coach of the Year
- 2009 Iba National Coach of the Year Finalist
- 2009 C-USA Coach of the Year
- 2008 Naismith National Coach of the Year
- 2008 C-USA Coach of the Year
- 2008 Iba National Coach of the Year Finalist
- 2008 Phelan National Coach of the Year Finalist
- 2007 Phelan National Coach of the Year Finalist
- 2007 USBWA District IV Coach of the Year
- 2007 Basketball Times South Region Coach of the Year
- 2006 C-USA Coach of the Year
- 2004 NABC District 7 Coach of the Year
- 1996 Naismith National Coach of the Year
- 1996 NABC National Coach of the Year
- 1996 The Sporting News National Coach of the Year
- 1996 Atlantic 10 Coach of the Year
- 1995 Naismith National Coach of the Year Finalist
- 1994 Naismith National Coach of the Year Finalist
- 1994 Atlantic 10 Coach of the Year
- 1993 USBWA District I Coach of the Year
- 1993 Atlantic 10 Coach of the Year
- 1992 Eastern Basketball Coach of the Year



NCAA DIVISION I ACTIVE WINNINGEST COACHES

(On-Court By Percentage - Min. 10 yrs. at Division I level)

NO.	COACH/TEAM	YRS.	PCT.
1.	Mark Few/Gonzaga	18	.817
2.	Roy Williams/UNC	29	.791
3.	John Calipari/Kentucky	25	.782
4.	Mike Krzyzewski/Duke	42	.764
5.	Bill Self/Kansas	24	.763

*numbers going into the 2017-18 season

SINCE 2005-06 ...

Since the 2005-06 season, John Calipari's on-court record ranks him as the winningest coach. Totals through Jan. 23, 2018.

	Соасн	RECORD	
1.	John Calipari	401-72	
2.	Bill Self	385-75	
3.	Mike Krzyzewski	368-86	
4.	Roy Williams	362-105	
5.	Mark Few	361-80	

MISCELLANEOUS ON-COURT RECORDS

Overall On-Court Record:	709-198 (.782)
March/April Record:	152-42 (.784)
NCAA Record:	51-17 (.750)
Record in Conference Games:	324-96 (.771)
Record in Conference Tournament:	53-12 (.815)

- Calipari owns the most single-season wins with 38, tying his own record (Memphis in '08 and UK in '12) in 2016 with 38 wins
- Calipari is one of two coaches (Roy Williams) in NCAA Division I history to have 400 or more wins in the first 16 years as a head coach. Calipari had 416 wins in his first 16 years
- Calipari is the winningest coach in NCAA Division I history for a five-year span with 173 victories (2008-12)
- Calipari is the first coach in NCAA Division I history to record five straight on-court 30-win seasons. Memphis hit the 30-win plateau from 2006-09
- Calipari is one of only two coaches (Rick Pitino) to lead three different schools to a Final Four
- Calipari is one of only three coaches (John Wooden, Mike Kzryzewski) to go to four Final Fours in five seasons
- Calipari started with a 54-0 record in Rupp Arena as head coach of the Wildcats
- Calipari has 31 players that have been chosen in the NBA
 Draft (24 first-round picks) over the last eight seasons
- Calipari has more wins (327) in a 10-year period (2006-15) than any other coach in college basketball history
- Calipari is the second-fastest Division I men's basketball coach to reach 200 victories at a single school, behind only LIU-Brooklyn's Claire Bee
- Calipari's 29 combined regular season and tournament league titles trail only Mark Few of Gonzaga for the most among active coaches
- Calipari became the fourth-fastest coach to 700 on-court wins, behind only Adolph Rupp, Jerry Tarkanian and Roy Williams
- Calipari has the third-most wins in school history, behind only Adolph Rupp and Joe B. Hall

CAL IN CONFERENCE

	CONFERENCE	Tournament	Conference
SEC COACHES	CHAMPIONSHIPS	Championships	Coach of the Year
Avery Johnson, Alabama	0	0	0
Mike Anderson, Arkansas	1	1	1
Bruce Pearl, Auburn	7	2	7
Michael White, Florida	3	0	3
Mark Fox, Georgia	4	0	3
John Calipari, Kentucky	15	14	9
Will Wade, LSU	0	0	1
Cuonzo Martin, Missouri	1	0	1
Andy Kennedy, Ole Miss	0	1	2
Ben Howland, Mississippi State	7	5	3
Frank Martin, South Carolina	0	0	1
Rick Barnes, Tennessee	3	1	5
Billy Kennedy, Texas A&M	5	2	4
Bryce Drew, Vanderbilt	4	2	3
TOTALS	50	28	43

CALIPARI VS. ALL OPPONENTS

12.2

Alabama 13-3
Albany 1-0
Arizona 1-1
Arizona State 2-1
Arkansas 10-6
Arkansas-Little Rock 3-0
Arkansas-Pine Bluff 1-0
Arkansas State 4-0
Auburn
Austin Peay 6-1
Baylor 1-2
Belmont 2-0
Boise State 1-0
Boston 7-1
Boston College 2-0
Bradley 1-0
Bucknell 1-0
Buffalo 2-0
BYU 1-0
Cal State Northridge 1-0
Canisius 1-0
Central Conn. St 2-0
Charlotte 2-3
Chattanooga 2-0
Christian Brothers 2-0
Cincinnati 6-7
Cleveland State 4-0
Coastal Carolina 1-0
Colorado 1-1
Colorado State 0-1
Columbia 1-0
Connecticut 2-5
Coppin State 1-0
Cornell 1-0
Dartmouth 1-0
Dayton 1-0
Detroit 1-0
Drexel 2-0
Duke 1-2
Duquesne 12-4
East Carolina
East Tennessee State 4-0
Eastern Kentucky
Eastern Michigan 2-0
Fairfield 1-0
Florida 15-7
Florida State 1-1
Florida Tech 0-1
Fordham 5-0
Fort Wayne 1-0
Furman 1-0
1 0111011 1-0

Alabama

George Mason 1-0
George Washington 8-9
Georgetown 2-1
Georgia 15-2
Georgia Tech 1-1
Gonzaga 4-0
Grand Canyon 1-0
Hampton 1-0
Hartford 2-0
Harvard2-0
Hofstra1-0
Holy Cross 4-1
Houston
Howard 1-0
Illinois 1-1
Illinois State 1-0
Indiana
lowa0-1
lowa State 2-0
Jackson State 2-0
Kansas
Kansas State 2-0
Keene State 1-0
Kentucky 2-4
La Salle 3-0
Lafayette (Pa.) 1-0
Lamar 4-0
LIU-Brooklyn 1-0
Lipscomb 1-0
Long Beach State 1-0
Louisiana Tech 1-1
Louisville 15-7
Loyola 1-0
Lowell 2-1
LSU 11-2
Manhattan 2-0
Marist 2-0
Marguette 3-1
Marshall 6-0
Maryland 5-3
Massachusetts 1-0
Memphis 1-0
Miami (Fla.) 0-1
Miami (Ohio) 2-0
Michigan 1-0
Michigan State 2-1
Middle Tennessee 3-0
Mississippi State 12-0
Mississippi Valley St 1-0
Missouri
Monmouth 1-0

Montana State 1	-0
Morehead State 2	-0
	-0
	-0
	-0
	-0
	-0
	-0
	-3
	-0
	-0
	-1
	-0
	-0
	-1
	-0
	-2
	-1
Oklahoma State 0	
	-0
Ole Miss	
	-4
	-0 -0
	-0 -0
Penn State 4	-4
	-0
0	-1
	-0
Princeton 2	
Providence 3	
Purdue 2	
	-0
Rhode Island 16	-2
Rice 4	
	-0
	-0
	-1
Rutgers 11	
Saint Louis 4	
	-0
Samford 3	-0
	-0
Savannah State 1	-0
Seton Hall 1	-0
Siena 4	-0
SMU7	-0
South Carolina 13	-3
South Connecticut 1	
S. Louisiana 3	
Southern Cal 2	
Southern Miss 15	
	-0
	_

Ct. Danastrum	171
St. Bonaventure	
St. John's	
St. Joseph's	
St. Mary's	
St. Peter's	
Stanford	
Stephen F. Austin	
Stony Brook	
Syracuse	3-2
TCU	7-1
Temple	13-11
Tennessee	. 14-8
Tennessee Tech	1-0
Texas	2-2
Texas A&M	8-2
Towson State	
Troy	
Tulane	
Tulsa	
UAB	
UCF	
UCLA	
UNC Asheville	
UNC Greensboro	
UNC Wilmington	
UIC	
USF	
Utah	
Utah Valley	
UTEP	
UT Arlington	3-0
UT Martin	5-0
Valparaiso	1-0
Vanderbilt	. 14-4
Vermont	3-0
Villanova	2-0
Virginia	
Virginia Tech	
Wake Forest	
Washington	
West Virginia	
Western Kentucky	
Wichita State	
Winthrop	
Wisconsin	
Wofford	
Wright State	
Xavier	
Yale	1-0

NDIVIDUAL GAME RECORDS CAL E MOST POINTS-REBOUNDS-ASSISTS

12

18

18

17 17

15

MOST POINTS			
Pts.	Player vs. Opponent	Date	
47	Malik Monk vs. North Carolina	12-17-16	
39	De'Aaron Fox vs. UCLA	3-24-17	
37	Malik Monk vs. GEORGIA	1-31-17	
35	Jamal Murray vs. FLORIDA	2-6-16	
35	Terrence Jones vs. AUBURN	1-11-11	
34	Malik Monk at Ole Miss	12-29-16	
33	Malik Monk vs. FLORIDA	2-25-17	
33	Jamal Murray at Vanderbilt	2-27-16	
33	Jamal Murray vs. Ohio State	12-19-15	
32	Doron Lamb vs. WINTHROP	12-22-10	
30	Tyler Ulis vs. Texas A&M	3-13-16	
30	Brandon Knight vs. West Virginia	3-19-11	
29	Julius Randle vs. BELMONT	12-21-13	
29	Terrence Jones vs. Oklahoma	11-22-10	
29	Eric Bledsoe vs. East Tennessee St.	3-18-10	
28	De'Aaron Fox vs. Alabama	3-11-17	
28	Aaron Harrison vs. ROBERT MORRIS	11-17-13	
28	Archie Goodwin vs. MOREHEAD ST.	11-21-12	
28	Anthony Davis vs. VANDERBILT	2-25-12	

SEC: 37, Malik Monk vs. GEORGIA, 1-31-17 Postseason: 39, De'Aaron Fox vs. UCLA, 3-24-17 SEC Tourney: 30, Tyler Ulis vs. Texas A&M, 3-13-16 NCAA Tourney: 39, De Aaron Fox S. Acada, S. J. 24-17 Rupp Arena: 37, Malik Monk vs. GEORGIA, 1-31-17 On the Road: 34, Malik Monk at Ole Miss, 12-29-16 Neutral: 47, Malik Monk vs. North Carolina, 12-17-16 SEC Road: 34, Malik Monk at Ole Miss, 12-29-16 SEC Road: 34, Malik Monk at Ole Miss, 12-29-16 Ranked Opp.: 47, Malik Monk vs. North Carolina, 12-17-16 Freshman: 47, Malik Monk vs. North Carolina, 12-17-16 Sophomore: 30, Tyler Ulis vs. Texas A&M, 3-13-16 Junior: 25, Derek Willis vs. TENNESSEE, 2-18-16 Senior: 25, Alex Poythress at Alabama, 1-19-16 Opener: 25, Terrence Jones vs. ETSU, 11-12-10 SEC Opener: 34, Malik Monk at Ole Mis, 12-29-16 **In some cases, the most recent occurrence is listed

MOST POINTS IN AN SEC GAME

101031		Dete
Pts.	Player vs. Opponent	Date
37	Malik Monk vs. GEORGIA	1-31-17
35	Jamal Murray vs. FLORIDA	2-6-16
35	Terrence Jones vs. AUBURN	1-11-11
34	Malik Monk at Ole Miss	12-29-16
33	Malik Monk vs. FLORIDA	2-25-17
33	Jamal Murray at Vanderbilt	2-27-16
28	Jamal Murray vs. TENNESSEE	2-18-16
28	Anthony Davis vs. VANDERBILT	2-25-12
27	Malik Monk vs. VANDERBILT	2-28-17
27		
	Malik Monk vs. SOUTH CAROLINA	1-21-17
27	De'Aaron Fox vs. ARKANSAS	1-7-17
27	Tyler Ulis at South Carolina	2-13-16
27	Terrence Jones at LSU	1-28-12
27	Anthony Davis vs. ARKANSAS	1-17-12
27	DeMarcus Cousins at South Carolina	1-26-10
26	Malik Monk vs. TEXAS A&M	1-3-17
26	Jamal Murray at South Carolina	2-13-16
26	Aaron Harrison vs. OLE MISS	1-6-15
26	Andrew Harrison vs. TENNESSEE	1-18-14
26	James Young vs. MISSISSIPPI ST.	1-8-14
26	Kyle Wiltjer at Ole Miss	1-29-13
26	Brandon Knight at Arkansas	2-23-11
	POINTS IN A HALF	
Pts.	Player vs. Opponent	Date
30	Malik Monk ² vs. FLORIDA	2-25-17
27	Malik Monk ¹ vs. North Carolina	12-17-16
27	Jamal Murray ² vs. Ohio State	12-19-15
24	De'Aaron Fox ² vs. UCLA	3-24-17
24	Malik Monk ¹ at Ole Miss	12-29-16
23	Malik Monk ² vs. GEORGIA	1-31-17
23	Julius Randle ² vs. Michigan St.	11-12-13
22		
22	Terrence Jones ² vs. AUBURN	1-11-11
22	Eric Bledsoe ² vs. MOREHEAD ST.	11-13-09
	1 - First Half; 2 - Second Half	
MOST		
	POINTS OFF THE BENCH	Data
Pts.	Player vs. Opponent	Date
35	Terrence Jones vs. AUBURN	1-11-11
32	Doron Lamb vs. WINTHROP	12-22-10
27	Malik Monk vs. VANDERBILT	2-28-17
26	Kyle Wiltjer at Ole Miss	1-29-13
24	Shai Gilgeous-Alexander vs. LOUISVILLE	12-29-17
24	Kyle Wiltjer vs. LOYOLA	12-22-11
24	Doron Lamb at North Carolina	12-4-10
23		
	KVIE WIITIER VS. LIPSCOIVIB	
21	Kyle Wiltjer vs. LIPSCOMB	12-15-12 12-31-17
21	Shai Gilgeous-Alexander vs. GEORGIA	12-31-17
20	Shai Gilgeous-Alexander vs. GEORGIA Doron Lamb at Ole Miss	12-31-17 2-1-11
	Shai Gilgeous-Alexander vs. GEORGIA	12-31-17
20 20	Shai Gilgeous-Alexander vs. GEORGIA Doron Lamb at Ole Miss Doron Lamb vs. ETSU	12-31-17 2-1-11
20 20 MOST	Shai Gilgeous-Alexander vs. GEORGIA Doron Lamb at Ole Miss Doron Lamb vs. ETSU 3-POINTERS MADE	12-31-17 2-1-11 11-12-10
20 20 MOST 3's	Shai Gilgeous-Alexander vs. GEORGIA Doron Lamb at Ole Miss Doron Lamb vs. ETSU 3-POINTERS MADE Player vs. Opponent	12-31-17 2-1-11 11-12-10 Date
20 20 MOST <u>3's</u> 8	Shai Gilgeous-Alexander vs. GEORGIA Doron Lamb at Ole Miss Doron Lamb vs. ETSU 3-POINTERS MADE Player vs. Opponent Malik Monk vs. North Carolina	12-31-17 2-1-11 11-12-10 Date 12-17-16
20 20 MOST <u>3's</u> 8 8	Shai Gilgeous-Alexander vs. GEORGIA Doron Lamb at Ole Miss Doron Lamb vs. ETSU 3-POINTERS MADE Player vs. Opponent Malik Monk vs. North Carolina Jamal Murray vs. FLORIDA	12-31-17 2-1-11 11-12-10 Date 12-17-16 2-6-16
20 20 MOST <u>3's</u> 8	Shai Gilgeous-Alexander vs. GEORGIA Doron Lamb at Ole Miss Doron Lamb vs. ETSU 3-POINTERS MADE Player vs. Opponent Malik Monk vs. North Carolina	12-31-17 2-1-11 11-12-10 Date 12-17-16
20 20 MOST <u>3's</u> 8 8 8 8	Shai Gilgeous-Alexander vs. GEORGIA Doron Lamb at Ole Miss Doron Lamb vs. ETSU 3-POINTERS MADE Player vs. Opponent Malik Monk vs. North Carolina Jamal Murray vs. FLORIDA Eric Bledsoe vs. ETSU	12-31-17 2-1-11 11-12-10 Date 12-17-16 2-6-16
20 20 MOST <u>3's</u> 8 8 8 8 8 8	Shai Gilgeous-Alexander vs. GEORGIA Doron Lamb at Ole Miss Doron Lamb vs. ETSU 3-POINTERS MADE Player vs. Opponent Malik Monk vs. North Carolina Jamal Murray vs. FLORIDA Eric Bledsoe vs. ETSU FREE THROWS	12-31-17 2-1-11 11-12-10 Date 12-17-16 2-6-16 3-18-10
20 20 MOST 3's 8 8 8 8 8 8 8 8 8 8 8 7	Shai Gilgeous-Alexander vs. GEORGIA Doron Lamb at Ole Miss Doron Lamb vs. ETSU 3-POINTERS MADE Player vs. Opponent Malik Monk vs. North Carolina Jamal Murray vs. FLORIDA Eric Bledsoe vs. ETSU FREE THROWS Player vs. Opponent	12-31-17 2-1-11 11-12-10 Date 12-17-16 2-6-16 3-18-10 Date
20 20 MOST 3's 8 8 8 8 8 8 8	Shai Gilgeous-Alexander vs. GEORGIA Doron Lamb at Ole Miss Doron Lamb vs. ETSU 3-POINTERS MADE Player vs. Opponent Malik Monk vs. North Carolina Jamal Murray vs. FLORIDA Eric Bledsoe vs. ETSU FREE THROWS	12-31-17 2-1-11 11-12-10 Date 12-17-16 2-6-16 3-18-10 Date 1-21-16
20 20 MOST 3's 8 8 8 8 8 8 8 8 8 8 8 7	Shai Gilgeous-Alexander vs. GEORGIA Doron Lamb at Ole Miss Doron Lamb vs. ETSU 3-POINTERS MADE Player vs. Opponent Malik Monk vs. North Carolina Jamal Murray vs. FLORIDA Eric Bledsoe vs. ETSU FREE THROWS Player vs. Opponent	12-31-17 2-1-11 11-12-10 Date 12-17-16 2-6-16 3-18-10 Date
20 20 MOST 3's 8 8 8 8 8 MOST FTs 14	Shai Gilgeous-Alexander vs. GEORGIA Doron Lamb at Ole Miss Doron Lamb vs. ETSU 3-POINTERS MADE Player vs. Opponent Malik Monk vs. North Carolina Jamal Murray vs. FLORIDA Eric Bledsoe vs. ETSU FREE THROWS Player vs. Opponent Tyler Ulis at Arkansas	12-31-17 2-1-11 11-12-10 Date 12-17-16 2-6-16 3-18-10 Date 1-21-16
20 20 MOST 3's 8 8 8 8 MOST FTs 14 13	Shai Gilgeous-Alexander vs. GEORGIA Doron Lamb at Ole Miss Doron Lamb vs. ETSU 3-POINTERS MADE Player vs. Opponent Malik Monk vs. North Carolina Jamal Murray vs. FLORIDA Eric Bledsoe vs. ETSU FREE THROWS Player vs. Opponent Tyler Ulis at Arkansas De'Aaron Fox vs. UCLA	12-31-17 2-1-11 11-12-10 Date 12-17-16 2-6-16 3-18-10 Date 1-21-16 3-24-17

Shai Gilgeous-Alexander vs. GEORGIA Tyler Ulis at Tennessee Dakari Johnson vs. UT ARLINGTON 12 12 12 12-31-17 2-2-16 12 12 Archie Goodwin at Ole Miss Archie Goodwin vs. MOREHEAD ST. 1-29-13 11-21-12 12-31-11 Anthony Davis vs. LOUISVILLE MOST REBOUNDS Player vs. Opponent Michael Kidd-Gilchrist vs. LOUISVILLE Date Rebs 12-31-11 19 Michael Kidd-Gilchrist vs. LOUISVILLE Bam Adebayo vs. Northern Kentucky Anthony Davis vs. CHATTANOOGA DeMarcus Cousins vs. LOUISVILLE Patrick Patterson vs. RIDER DeMarcus Cousins vs. SAM HOUSTON ST. Terrence Jones vs. Notre Dame Terrence Jones at Washington Wenyen Gabriel vs. URUPN 3-17-17 12-17-11 18 1-2-10 11-21-09 18 18 11-19-09 12-8-10 11-23-10 Wenyen Gabriel vs. AUBURN Julius Randle vs. LSU Julius Randle vs. UNC ASHEVILLE Nerlens Noel vs. BAYLOR 16 16 1-14-17 3-14-14 16 16 16 11-8-13 12-1-12 Anthony Davis vs. Kansas Anthony Davis vs. LITTLE ROCK Nick Richards vs. FORT WAYNE 4-2-12 16 15 1-3-12 11-22-17 15 15 Bam Adebayo vs. FLORIDA Bam Adebayo at Missouri 2-25-17 2-21-17 Julius Randle vs. Kansas State Julius Randle at South Carolina 3-21-14 3-1-14 15 15 Julius Randle vs. LSU Julius Randle vs. LSU Julius Randle vs. CLEVELAND STATE Julius Randle vs. R. MORRIS Anthony Davis vs. ST. JOHN'S Terrence Jones vs. UConn 15 15 2-22-14 11-25-13 11-17-13 15 15 15 15 12-1-11 4-2-11 DeMarcus Cousins vs. Tennessee 3-13-10

SEC: 16, Wenyen Gabriel, vs. AUBURN, 1-14-17 Postseason: 18, Bam Adebayo, vs. NKU, 3-17-17 SEC Tourney: 16, Julius Randle vs. LSU, 3-14-14 NCAA Tourney: 18, Bam Adebayo, vs. NKU, 3-17-17 Rupp Arena: 19, M. Kidd-Gilchrist vs. LOUISVILLE, 12-31-11 On the Road: 17, Terrence Jones at Wash., 11-23-10 SEC Road: 15, Bam Adebayo at Missouri, 2-21-17 Ranked Opp.: 19, M. Kidd-Gilchrist vs. LOUISVILLE, 12-31-11 Sophomore: 14, Isaiah Briscoe at Tennessee, 1-24-17 Junior: 18, Patrick Patterson vs. RIDER, 11-21-09 Senior: 14, Josh Harrellson at Arkansas, 2-23-11 Opener: 16, Julius Randle vs. UNC ASHEVILLE, 11-8-13 SEC Opener: 12, W. Cauley-Stein vs. OLE MISS, 1-6-15 **In some cases, the most recent occurrence is listed SEC: 16. Wenven Gabriel, vs. AUBURN, 1-14-17

MOST OFFENSIVE REBOUNDS

Rebs	Player vs. Opponent	Date		
9	Player vs. Opponent Willie Cauley-Stein vs. ARKANSAS	2-27-14		
9	DeMarcus Cousins vs. OLE MISS	2-2-10		
9	Patrick Patterson vs. RIDER	11-21-09		
8	Bam Adebayo vs. UT MARTIN	11-25-16		
8	Dakari Johnson vs. GRAND CANYON	11-14-14		
8	DeMarcus Cousins vs. VANDERBILT	1-30-10		
8	Patrick Patterson at Indiana	12-12-09		
8	DeMarcus Cousins vs. S. HOUSTON ST.	11-19-09		
	DEFENSIVE REBOUNDS			
Rebs	Player vs. Opponent	Date		
15	Terrence Jones vs. Notre Dame	12-8-10		
14	DeMarcus Cousins vs. LOUISVILLE	1-2-10		
13	Anthony Davis vs. LSU	3-9-12		
13	Michael Kidd-Gilchrist vs. LOUISVILLE	12-31-11		
13	Anthony Davis vs. CHATTANOOGA	12-17-11		
13	Terrence Jones vs. Washington	11-23-10		
12	Bam Adebayo vs. Northern Kentucky	3-17-17		
12	Karl-Anthony Towns vs. GEORGIA	2-3-15		
12	Julius Randle vs. Kansas State	3-21-14		
12 12	Anthony Davis vs. Kansas	4-2-12		
12	Anthony Davis vs. Louisville Anthony Davis vs. LITTLE ROCK	3-31-12 1-3-12		
12	AITCHORY DAVIS VS. LITTLE ROCK	1-2-12		
MOST	ASSISTS			
Assts.	Player vs. Opponent	Date		
16	John Wall vs. HARTFORD	12-29-09		
14	Tyler Ulis vs. LSU	3-5-16		
14	John Wall vs. UNC Asheville	11-30-09		
12	De'Aaron Fox vs. STEPHEN F. AUSTIN	11-11-16		
12	Tyler Ulis at South Carolina	2-13-16		
11	Isaiah Briscoe at Ole Miss	12-29-16		
11	De'Aaron Fox vs. CLEVELAND ST.	11-23-16		
11	Tyler Ulis at Florida	3-1-16		
11	Tyler Ulis at Texas A&M	2-20-16		
11	Tyler Ulis vs. FLORIDA	2-6-16		
11 11	John Wall vs. East Tennessee State	3-18-10		
11	John Wall vs. RIDER	11-21-09		
SEC: 14	, Tyler Ulis vs. LSU, 3-5-16			
	son: 11, J. Wall vs. E. Tennessee State,	3-18-10		
	rney: 9, Andrew Harrison vs. Georgia, 3			
	ourney: 11, J. Wall vs. E. Tennessee St.,			
Rupp A	rena: 16, John Wall vs. HARTFORD, 12-2	29-09		
On the Road: 12, Tyler Ulis, at South Carolina, 2-13-16				
SEC Road: 12, Tyler Ulis, at South Carolina, 2-13-16				
Ranked Opp.: 12, Tyler Ulis, at South Carolina, 2-13-16				
Freshman: 16, John Wall vs. HARTFORD, 12-29-09				
Sophomore: 14, Tyler Ulis vs. LSU, 3-5-16				
Junior:	DeAndre Liggins vs. WINTHROP, 12-2	2-10		
	10, Julius Mays vs. LAFAYETTE, 11-16-1	2		
Opener: 12, De'Aaron Fox vs. SFA, 11-11-16				
SEC Opener: 11, Isaiah Briscoe at Ole Miss, 12-29-16				

45 (27-18-0) 44 (24-19-1) DeMarcus Cousins vs. S. HOUSTON 11-19-09 Michael Kidd-Gilchrist vs. LOUISVILLE 12-31-11 43 (33-9-2) 43 (35-8-0) Jamal Murray at Vanderbilt Terrence Jones vs. AUBURN 2-27-16 1-11-11 42 (33-4-5) 42 (23-11-8) Malik Monk vs. FLORIDA Isaiah Briscoe vs. GEORGIA 2-25-17 1-31-17 Jamal Murray vs. FLORIDA Nick Richards vs. FORT WAYNE 42 (35-6-1) 41 (25-15-1) 11-22-17 41 (37-3-1) 41 (34-6-1) Malik Monk vs. GEORGIA Malik Monk at Ole Miss 1-31-17 12-29-16 41 (26-10-5) James Young vs. MISSISSIPPI STATE Julius Randle vs. Michigan State Anthony Davis vs. ARKANSAS 41 (27-13-1) 11-12-13 41 (27-14-0) 1-17-12 MOST MINUTES WITHOUT A TURNOVER Player vs. Opponent Darius Miller at Arkansas Mins. 44 2-23-11 41 Aaron Harrison vs. LSU 2-22-14 Tyler Ulis vs. Duke 11-17-15 40 Aaron Harrison vs. OLE MISS Alex Poythress vs. MISSOURI 1-6-15 2-23-13 40 40 39 Nerlens Noel vs. TEXAS A&M Ryan Harrow at Louisville 1-12-13 39 12-29-12 Anthony Davis vs. ALABAMA M. Kidd-Gilchrist vs. LOUISVILLE 1-21-12 12-31-11 39 39 38 Aaron Harrison at LSU Patrick Patterson vs. Mississippi State 1-28-14 38 3-14-10

Player vs. Opponent Malik Monk vs. UNC Terrence Jones vs. Notre Dame

De'Aaron Fox vs. UCLA Terrence Jones vs. Oklahoma

Date

12-17-16 12-8-10

3-24-17

11-22-10

2-6-16

1-8-14

Date

MOST BLOCKED SHOTS

P-R-A

49 (47-0-2) 47 (27-17-3)

46 (39-3-4) 45 (29-13-3)

Player vs. Opponent	Date
	1-29-13
Willie Cauley-Stein vs. BOISE STATE	12-10-13
Willie Cauley-Stein vs. Providence	12-1-13
Nerlens Noel at Alabama	1-22-13
Anthony Davis at South Carolina	2-4-12
Anthony Davis vs. ST. JOHN'S	12-1-11
Karl-Anthony Towns vs. VANDERBILT	1-20-15
Willie Cauley-Stein vs. E. MICHIGAN	11-27-13
Willie Cauley-Stein vs. MISSOURI	2-23-13
Nerlens Noel at Auburn	1-19-13
Nerlens Noel vs. TEXAS A&M	1-12-13
Nerlens Noel vs. LIPSCOMB	12-15-12
Nerlens Noel vs. PORTLAND	12-8-12
Anthony Davis vs. Western Kentucky	3-15-12
Anthony Davis at Vanderbilt	2-11-12
Anthony Davis vs. TENNESSEE	1-31-12
Anthony Davis vs. ARKANSAS	1-17-12
Anthony Davis vs. SOUTH CAROLINA	1-7-12
Anthony Davis vs. Kansas	11-15-11
	Nerlens Noel at Ole Miss Willie Cauley-Stein vs. BOISE STATE Willie Cauley-Stein vs. Providence Nerlens Noel at Alabama Anthony Davis at South Carolina Anthony Davis vs. ST. JOHN'S Karl-Anthony Towns vs. VANDERBILT Willie Cauley-Stein vs. E. MICHIGAN Willie Cauley-Stein vs. MISSOURI Nerlens Noel at Auburn Nerlens Noel vs. TEXAS A&M Nerlens Noel vs. ILPSCOMB Nerlens Noel vs. UPSCOMB Nerlens Noel vs. Western Kentucky Anthony Davis vs. TENNESSEE Anthony Davis vs. ARKANSAS Anthony Davis vs. ARKANSAS

SEC: 12. Nerlens Noel at Ole Miss. 1-29-13 Postseason: 7, A. Davis vs. Western Kentucky, 3-15-12 SEC Tourney: 6, Anthony Davis vs. Western Reinducky, 5-15-12 SEC Tourney: 6, Anthony Davis vs. USJ, 3-11-12 NCAA Tourney: 7, A. Davis vs. Western Kent., 3-15-12 Rupp Arena: 9, W. Cauley-Stein vs. BOISE ST., 12-10-13 On the Road: 12, Nerlens Noel at Ole Miss, 1-29-13 SEC Road: 12, Nerlens Noel at Ole Miss, 1-29-13 Ranked Opp.: 12, Nerlens Noel at Ole Miss, 1-29-13 Freshmar. 12, Nerlens Noel at Ole Miss, 1-29-13 Freshmar. 12, Nerlens Noel at Ole Miss, 1-29-13 Sophomore: 9, W. Cauley-Stein vs. BOISE ST., 12-10-13 Junior: 4, Willie Cauley-Stein vs. ARKANSAS, 2-28-15 Senior: 6, Josh Harrellson vs. PENN, 1-3-11 Opener: 5, Anthony Davis vs. MARIST, 11-11-11 SEC Opener: 7, A. Davis vs. SOUTH CAROLINA, 1-7-12 **In some cases, the most recent occurrence is listed

MOST STEALS

> 5 5

tls.	Player vs. Opponent	Date
5	Tyler Ulis vs. OLE MISS	1-2-16
;	Willie Cauley-Stein vs. GEORGIA	1-25-14
;	Nerlens Noel vs. BAYLOR	12-1-12
;	John Wall vs. UConn	12-9-09
;	John Wall vs. UNC Asheville	11-30-09
,	Malik Monk vs. UCLA	12-3-16
,	Aaron Harrison vs. ARKANSAS	2-28-15
	Willie Cauley-Stein vs. Texas	12-5-14
,	DeAndre Liggins vs. TENNESSEE	2-8-11
,	Darius Miller at Portland	11-19-10

SEC: 6, Tyler Ulis vs. OLE MISS, 1-2-16 Postseason: 5, John Wall vs. Mississippi State, 3-14-10 SEC Tourney: 5, John Wall vs. Mississippi State, 3-14-10 SEC Tourney: 5, John Wall vs. Mississippi State, 3-14-10 NCAA Tourney: 4, An. Harrison vs. W. Virginia, 3-26-15 Rupp Arena: 6, Tyler Ulis vs. OLE MISS, 1-2-16 On the Road: 5, Darius Miller at Portland, 11-19-10 SEC Road: 3, Fox/Monk at Ole Miss, 12-29-16 Ranked Opp.: 5, Malik Monk vs. UCLA, 12-316 Freshman: 6, Nerlens Noel vs. BAYLOR, 12-12 Sophomore: 6, Tyler Ulis vs. OLE MISS, 1-2-16 Junior: 5, Willie Cauley-Stein vs. TEXAS, 12-5-14 Senior: 4, Dominique Hawkins vs. Arkansas, 3-12-17 Opener: 4, Knox/Gilgeous-Alexander vs.UTAH VALLEY, 11-10-17 SEC Opener: 6, Tyler Ulis vs. OLE MISS, 1-2-16 In some cases, the most recent occurrence is listed



TEAM GAME RECORDS CAL ERA

MOST POI	NTS		10
Pts.(Score)	Opp.	Date	10
115 (115-69)	vs. Arizona State	11-28-16	10
111 (111-76)	UT MARTIN	11-25-16	10
110 (110-75)	AUBURN	2-21-15	10
108 (108-58)	MARIST	11-11-11	м
107 (107-73)	UIC	11-26-17	Pts
105 (105-76)	UT ARLINGTON	11-19-13	99
104 (104-75) 104 (104-61)	LIU BROOKLYN HARTFORD	11-23-12 12-29-09	90
104 (104-01)			89
102 (102-90)	vs. Indiana	3-23-12	89
102 (102-92)	SAM HOUSTON ST		88
MOSTRO			88 87
	NTS IN A LOSS	Date	87
92 (97-92)	Opp. UCLA	12-3-16	86
85 (85-87)	at Arkansas	1-14-14	
84 (90-84)	at Kansas	1-30-16	M
82 (87-82)	at LSU	1-28-14	Pts 63
80 (82-80)	at Tennessee	1-24-17	63
77 (79-77)	at Texas A&M	2-20-16	60
77 (87-77) 77 (77-82)	at UCLA at North Carolina	12-3-15 12-14-13	58
77 (77-80)	at Louisville	12-19-12	58
76 (76-77)	at Arkansas	2-23-11	58
			57 ⁻ 57 ⁻
RANKED T	NTS IN A WIN	OVERAP	57
Pts.(Score)	Opp.	Date	56
103 (103-100)	vs. North Carolina		56
102 (102-90)	vs. Indiana	3-23-12	56
87 (87-74)	at Ole Miss	1-29-13	56 ¹ -
86 (86-75)	vs. UCLA	3-24-17	-
85 (85-69)	SOUTH CAROLINA		FE
85 (85-75) 85 (85-72)	OLE MISS VANDERBILT	2-2-10 1-30-10	Pts
84 (84-67)	ARKANSAS	2-28-15	48
84 (84-70)	NORTH CAROLINA		50 52
82 (82-77)	vs. Texas A&M	3-13-16	54
82 (82-70)	vs. Baylor	3-25-12	55
MOST PTS.	AT NEUTRAL	SITE	55
Pts.(Score)	Opp.	Date	55 55
115 (115-69)	vs. Arizona State	11-28-16	55 56
103 (103-100)	vs. North Carolina	12-17-16	56
102 (102-90) 100 (100-71)	vs. Indiana vs. ETSU	3-23-12 3-18-10	
96 (96-73)	vs. Hofstra	12-11-16	FE
94 (94-57)	vs. UNC Asheville	11-30-09	Pts 55
93 (93-76)	vs. Monmouth	12-9-17	55
93 (93-80)	vs. Georgia	3-12-16	56
91 (91-67) 90 (90-60)	vs. Auburn vs. Wake Forest	3-14-15 3-20-10	57
90 (90-00)	VS. WARE FUIESU	3-20-10	58
	ΙΝ ΝΟΑΑ ΤΟυ		58 58
Pts.(Score)	Opp.	Date	58
102 (102-90)	vs. Indiana vs. ETSU	3-23-12	59
100 (100-71) 90 (90-60)	vs. ETSU vs. Wake Forest	3-18-10 3-20-10	60
87 (87-71)	vs. Iowa State	3-17-12	60
86 (86-75)	vs. UCLA	3-24-17	FE
85 (85-57)	vs. Stony Brook	3-17-16	Pts
82 (82-70)	vs. Baylor	3-25-12	48
81 (81-66)	vs. Western Kentuc		54
79 (79-70) 79 (79-56)	vs. NKU vs. Hampton	3-17-17 3-19-15	55
/5 (/5 50)	vs. nampton	5 15 15	56
	IN SEC TOUR		59 60
Pts.(Score)	Opp.	Date	60
93 (93-80) 91 (91-67)	vs. Georgia vs. Auburn	3-12-16 3-14-15	61
85 (85-59)	vs. Alabama	3-11-16	62
85 (85-67)	vs. LSU	3-14-14	62 62
82 (82-65)	vs. Arkansas	3-12-17	62
82 (82-77)	vs. Texas A&M	3-13-16	02
79 (79-74) 78 (78-63)	vs. Alabama vs. Arkansas	3-11-17 3-15-15	FE
75 (75-66)	vs. Ole Miss	3-11-11	T
75 (75-74)	vs. Miss. State	3-14-10	Pts 54
			55
Pts.(Score)	IN RUPP AREN Opp.	Date	56
111 (111-76)	UT MARTIN	11-25-16	59
110 (110-75)	AUBURN	2-21-15	62 62
108 (108-58)	MARIST	11-11-11	64
107 (107-73) 105 (105-76)	UIC UT ARLINGTON	11-26-17 11-19-13	64
103 (103-76)	LIU BROOKLYN	11-19-13	65
			66

104 (104-61)	HARTFORD	12-29-09	
102 (102-92)	SAM HOUSTON ST.	11-19-09	
101 (101-70	CLEVELAND STATE	11-23-16	
101 (101-49)	LAFAYETTE	11-16-12	
101 (101-70)	ARKANSAS	1-23-10	
MOST PTS.	IN ROAD GAN	1E WIN	
Pts.(Score)	Орр.	Date	
99 (99-76)	at Ole Miss	12-29-16	
90 (90-73)	at Indiana	12-12-09	
89 (89-62)	at South Carolina	2-13-16	
89 (89-77)	at Florida	1-12-10	
88 (88-81)	at Mississippi St.	1-17-17	
88 (88-79)	at Florida	3-1-16	
87 (87-81)	at Vanderbilt	1-10-17	
87 (87-74)	at Ole Miss	1-29-13	
86 (86-52)	at South Carolina	2-4-12	
	NTS IN A HALF		
Pts.	Opp.	Date	
63 ²	UT ARLINGTON	11-19-13	
63 ²	MARIST	11-11-11	
60 ¹ 58 ¹	at Ole Miss	12-29-16	
	vs. Arizona State	11-28-16	
58 ²	UT MARTIN	11-25-16	
58 ² 57 ²	AUBURN	2-21-15	
57 ⁻	vs. Arizona State ARKANSAS	11-28-16 1-23-10	
57 ¹	HARTFORD	12-29-09	
57 56 ²	ARKANSAS	12-29-09	
50 56 ¹	vs. North Carolina	12-17-16	
56 ¹	CLEVELAND STATE		
50 ¹	DREXEL	12-21-09	
¹ - First Half; ² - 2		12-21-09	
- 1113111011, -	Second Hall		
FEWEST PC			
Pts.(Score)	Opp.	Date	
48 (48-64)	vs. Vanderbilt	3-15-13	_
50 (50-64)	at Notre Dame	11-29-12	
52 (52-69)	at Florida	2-12-13	
54 (54-60)	vs. UConn	4-7-14	
55 (55-48)	ALABAMA	3-4-14	
55 (55-59)	at Alabama	1-22-13	
55 (55-64)	BAYLOR	12-1-12	
55 (55-56)	vs. UConn	4-2-11	
56 (56-49)	vs. Kansas State	3-21-14	
56 (56-46)	COLUMBIA	12-10-14	
()			
FEWEST PC	DINTS IN A WI	N	
Pts.(Score)	Opp.	Date	
55 (55-48)	ALABAMA	3-4-14	
56 (56-49)	vs. Kansas State	3-21-14	
56 (56-46)	COLUMBIA	12-10-14	
57 (57-44)	at Georgia	1-24-12	
58 (58-50)	at Louisville	12-27-14	
58 (58-38)	PROVIDENCE	11-30-14	
58 (58-43)	at South Carolina	1-24-14	
58 (58-56)	at Vanderbilt	2-20-10	
59 (59-57)	vs. Princeton	3-1-11	
60 (60-58)	at Vanderbilt	1-10-13	
60 (60-51)	vs. LSU	3-9-12	
	S. AT NEUTRA		
Pts.(Score)	Opp.	Date	
48 (48-64) 54 (54-60)	vs. Vanderbilt vs. UConn	3-15-13 4-7-14	
55 (55-56)	vs. UConn	4-7-14	
56 (56-49)	vs. Kansas State	3-21-14	
59 (59-57)	vs. Princeton	3-17-11	
60 (60-61)	vs. Florida	3-16-14	
60 (60-51)	vs. LSU	3-9-12	
61 (61-65)	vs. Kansas	11-14-17	
62 (62-67)	vs. Baylor	12-6-13	
62 (62-60)	vs. Ohio State	3-25-11	
62 (62-45)	vs. Cornell	3-25-11	
62 (62-52)	vs. Old Dominion	11-20-11	
(02 02)			
FEWEST PC	INTS IN NCA	4	
TOURNEY			
Pts.(Score)	Opp.	Date	
54 (54-60)	vs. UConn	4-7-14	
55 (55-56)	vs. UConn	4-2-11	
56 (56-49)	vs. Kansas State	3-21-14	
59 (59-57)	vs. Princeton	3-17-11	
62 (62-60)	vs. Ohio State	3-25-11	
62 (62-45)	vs. Cornell	3-25-10	
64 (64-71)	vs. Wisconsin	4-4-15	
64 (64-51)	vs. Cincinnati	3-21-15	
65 (65-62)	vs. Wichita State	3-19-17	
66 (66-73)	vs. West Virginia	2-27-10	

	ELUP			<u>al e</u>
FEWES	r pts. IN SEC TOU	JRNEY	41	ALABAMA
Pts.(Score) Opp.	Date	41	TENNESSEE
48 (48-64)	vs. Vanderbilt	3-15-13	42	FLORIDA
60 (60-61)		3-16-14	42	vs. Providence
60 (60-51)	vs. LSU	3-9-12	42	vs. LSU
64 (64-49)	vs. Florida	3-13-15	42	vs. Cleveland State
64 (64-71)	vs. Vanderbilt	3-11-12	мост	FREE THROWS
70 (70-58) 70 (70-54)	vs. Georgia	3-15-14	FTs.	Opp.
70 (70-54)	vs. Florida vs. Georgia	3-13-11 3-10-17	35	vs. Indiana
72 (72-58)		3-12-11	33	at South Carolina
()			32	LOUISVILLE
FEWEST	FPTS. IN RUPP A		31	MOREHEAD STATE
Pts.(Score		Date	31	INDIANA
55 (55-64)	BAYLOR	12-1-12	30 30	vs. Auburn UNC ASHEVILLE
56 (56-46)	COLUMBIA	12-10-14 11-30-14	30	vs. Baylor
58 (58-38) 61 (61-57)	PROVIDENCE FLORIDA	3-9-13	29	ILLINOIS STATE
01 (01 57)	1 LONID/T	5 5 15	29	at North Carolina
	FPTS. IN ROAD G		FFWF	ST FREE THROW
Pts.(Score) 50 (50-64)) Opp. at Notre Dame	Date 11-29-12	FTs.	Opp.
52 (52-69)	at Florida	2-12-13	3	ETSU
55 (55-48)	at Alabama	3-4-14	4	vs. UConn
55 (55-59)	at Alabama	1-22-13	4	VANDERBILT
57 (57-59)	at Robert Morris	3-19-13	6	vs. Michigan
57 (57-44)	at Georgia	1-24-12	6	at Florida
58 (58-50)	at Louisville	12-27-14	6	at Alabama
58 (58-43)	at South Carolina	1-24-14	6	vs. Princeton
58 (58-88)	at Tennessee	2-16-13	7	at LSU at LSU
58 (58-56)	at Vanderbilt	2-20-10	7 7	vs. UCLA
EEW/EST	F POINTS IN A HA		7	at Florida
Pts.			7	at Georgia
19 ²	opp. at Georgia	Date 1-24-12	7	vs. Wake Forest
21 ¹	vs. UConn	4-2-11		
22 ¹	at Louisville	12-27-14	MOST	FREE-THROW A
22 ²	at Alabama	1-22-13	FTs.	Opp.
22 ¹	at Tennessee	3-6-11	48	UNC ASHEVILLE
23 ¹	COLUMBIA	12-10-14	46	ILLINOIS STATE
23 ²	vs. UConn	4-7-14	44	vs. Baylor
23 ¹	vs. Vanderbilt	3-15-13	44 43	INDIANA
23 ²	vs. Maryland	11-9-12	43 43	at North Carolina LOUISVILLE
23 ¹	vs. UConn f; ² - Second Half	12-9-09	42	at South Carolina
- FIrst Ha	it; Second Half		41	vs. LSU
	IELD GOALS	Data	41	MOREHEAD STATE
FGs. 46	Opp. MARIST	Date 11-11-11	FEWE	ST FREE-THROW
40	vs. Arizona State	11-28-16	ATTEN	
44	AUBURN	2-21-15	FTs.	Opp.
42	UIC	11-26-17	6	VANDERBILT
42	LIU-BROOKLYN	11-23-12	10	vs. Wisconsin
41	UT MARTIN	11-25-16	11	at LSU
41	HARTFORD	12-29-09	11	vs. Michigan
40	vs. North Carolina	12-17-16	11	MISSISSIPPI STATE
40	LAFAYETTE	11-16-12	11	at Florida
38	CLEVELAND STATE	11-23-16	11 11	at Alabama at Florida
38	LSU	3-5-16	11	GEORGIA
38	vs. Wake Forest	3-20-10	11	FLORIDA
FEWEST	FIELD GOALS		11	vs. Princeton
FGs.	Орр.	Date		
14	at South Carolina	3-1-14		3-POINTERS
16	ALABAMA	3-4-14	<u>3s.</u>	Opp.
17	GEORGIA	12-31-17	15 15	GEORGIA vs. East Tennessee
17	LOUISVILLE	12-31-11	13	HARTFORD
17	at Auburn	2-12-14	14	TEXAS A&M
18 18	vs. LSU vs. Vanderbilt	3-9-12 3-15-13	13	vs. Alabama
18	vs. Florida	3-16-14	13	EAST TENNESSEE S
18	vs. UConn	4-7-14	12	FLORIDA
18	at Texas A&M	1-10-15	12	vs. UCLA
18	at South Carolina	1-24-15	12	CHATTANOOGA
			12	vs. North Carolina
	IELD-GOAL ATTE		12	WINTHROP
FGs.	Opp.	Date	12	VANDERBILT
84	vs. Arizona State	11-28-16	FF\//F	ST 3-POINTERS
80 77	UCLA	12-3-16	SS.	Opp.
11	ARKANSAS	1-23-10	1	at South Carolina
	ADKANSAS			ac oo a cir cui cinitu
76	ARKANSAS MARIST	2-27-14 11-11-11	1	at Vanderbilt
76 75	MARIST	11-11-11		at Vanderbilt Texas
76			1	
76 75 74	MARIST at Ole Miss	11-11-11 12-29-16	1 1 1 1	Texas LSU vs. LSU
76 75 74 74 74	MARIST at Ole Miss vs. North Carolina	11-11-11 12-29-16 12-17-16 11-25-16	1 1 1	Texas LSU

FEWEST FIELD-GOAL ATTEMPTS FGs. Opp.

39	at South Carolina	1-24-15
40	at Robert Morris	3-19-13

1	ALABAMA	1-31-15
1	TENNESSEE	1-31-12
2	FLORIDA	2-15-14
2		12-1-13
	vs. Providence	
2	vs. LSU	3-9-12
2	vs. Cleveland State	11-24-09
	REE THROWS	
		Date
Ts. 5	Opp. vs. Indiana	3-23-12
3	at South Carolina	3-1-14
2	LOUISVILLE	12-31-11
1	MOREHEAD STATE	11-21-12
1	INDIANA	12-11-10
0	vs. Auburn	3-14-15
0	UNC ASHEVILLE	11-8-13
0	vs. Baylor	3-25-12
9	ILLINOIS STATE	11-30-15
9	at North Carolina	12-14-13
	FREE THROWS	
Ts.	Opp.	Date
13.	ETSU	11-17-17
	vs. UConn	4-2-11
	VANDERBILT	1-23-16
	vs. Michigan	3-30-14
		2-12-13
	at Florida	1-22-13
	at Alabama	
	vs. Princeton	3-17-11
	at LSU	1-3-18
	at LSU	2-10-15
	vs. UCLA	12-20-14
	at Florida	3-4-12
	at Georgia vs. Wake Forest	1-24-12 3-20-10
	VS. WARE FUIESI	5-20-10
NOST F	REE-THROW ATT	EMPTS
Ts.	Opp.	Date
8	UNC ASHEVILLE	11-8-13
6	ILLINOIS STATE	11-30-15
4	vs. Baylor	3-25-12
4	INDIANA	12-11-10
3	at North Carolina	12-14-13
3	LOUISVILLE	12-31-11
2	at South Carolina	3-1-14
1	vs. LSU	3-14-14
1	MOREHEAD STATE	11-21-12
	FREE-THROW	
TTEM		
Ts.	Opp. VANDERBILT	Date
		1-23-16 4-4-15
0	vs. Wisconsin at LSU	
1		2-10-15
1	vs. Michigan MISSISSIPPI STATE	3-30-14
1		2-27-13
1	at Florida	2-12-13
1	at Alabama	1-22-13
1	at Florida	3-4-12
1	GEORGIA	3-1-12
1	FLORIDA	2-7-12 3-17-11
1	vs. Princeton	3-17-11
иоsт з	-POINTERS	
s.	Opp.	Date
5	GEORGIA	3-1-12
5	vs. East Tennessee State	e 3-18-10
4	HARTFORD	12-29-09
3	TEXAS A&M	1-3-17
3	vs. Alabama	3-11-16
3	EAST TENNESSEE STATE	11-12-10
2	FLORIDA	2-6-16
2	vs. UCLA	12-20-14
2	CHATTANOOGA	12-17-11
2	vs. North Carolina	3-27-11
2	WINTHROP	12-22-10

@KentuckyMBB

12-22-10

1-30-10

Date 1-16-18

1-10-17

12-5-14

2-22-14

3-9-12 1-31-12

3-12-10

66 (66-73)

vs. West Virginia 3-27-10

TEAM GAME RECORDS CAL ERA

моят	3-POINT ATTEMP	тѕ	FEWE
3s.	Opp.	Date	Rebs.
33	CHATTANOOGA	12-17-11	9
33	vs. East Tennessee Stat		13
33 32	ARKANSAS	1-23-10 3-27-10	15 15
28	vs. West Virginia vs. Arizona State	11-28-16	16
28	at Texas A&M	1-10-15	16
28	ALABAMA	3-4-14	16
28	vs. Vanderbilt	3-11-12	16
28	HARTFORD	12-29-09	16
27 27	GEORGIA vs. UConn	3-1-12 4-2-11	MOST
27	vs. oconn	4-2-11	Assts.
FEWES	T 3-POINT ATTEM	IPTS	33
3s.	Орр.	Date	30
5	vs. Wisconsin	4-4-15 4-5-14	28
5 5	vs. Wisconsin at Tennessee	4-5-14 1-14-12	28 25
6	FLORIDA	3-7-15	25
6	Vanderbilt	1-20-15	25
7	at Missouri	1-29-15	24
7	PROVIDENCE	11-30-14	24
7 7	vs. Louisville at Indiana	3-31-12 12-10-11	24 24
/	at mulana	12-10-11	24
MOST	REBOUNDS		
Rebs.	Орр.	Date	FEWE
59	vs. Arizona State	11-28-16	Assts.
59 57	ARKANSAS	1-23-10	5
57 56	LOUISVILLE ROBERT MORRIS	12-31-11 11-17-13	6 7
54	NJIT	11-14-15	7
53	TROY	11-20-17	, 7
53	at Texas A&M	1-10-15	7
53	MONTANA STATE	11-23-14	7
53	at Mississippi State	2-16-10	7
53	at LSU	2-6-10	7 7
FEWES	T REBOUNDS		7
Rebs.	Opp.	Date	7
21	ALABAMA	1-31-15	7
21	at Tennessee	2-16-13	
22	vs. Wisconsin	4-4-15	MOST
24 24	GEORGIA NORTH CAROLINA	2-3-15 12-13-14	<u>TOs.</u> 24
24	TENNESSEE	1-18-14	23
25	vs. Baylor	12-6-13	22
25	at Robert Morris	3-19-13	21
MOST			21
Rebs.	OFFENSIVE REBO		21 20
26	Opp. ARKANSAS	Date 2-27-14	20
24	GRAND CANYON	11-14-14	20
24	vs. West Virginia	3-27-10	
22	NJIT	11-14-15	FEWE
22	at Auburn	2-2-14 1-23-10	<u>TOs.</u> 3
22 21	ARKANSAS VALPARAISO	12-7-16	3
21	COLUMBIA	12-10-14	4
21	at South Carolina	3-1-14	4
21	BAYLOR	12-1-12	4
21	at Indiana	12-12-09	4
FFW/FS	T OFFENSIVE REB		5 5
Rebs.	Opp.	Date	5
3	at South Carolina	1-24-14	
5	GEORGIA	2-3-15	MOST
5	ALABAMA	1-31-15	Blks.
5 5	MISSISSIPPI STATE	2-15-11	18
Э	GEORGIA	1-29-11	15 14
MOST	DEFENSIVE REBO	UNDS	13
Rebs.	Opp.	Date	13
39	vs. Arizona State	11-28-16	13
39	ROBERT MORRIS	11-17-13	13
39 38	EASTERN MICHIGAN TROY	1-2-13 11-20-17	13
38	vs. Hampton	3-19-15	FEWE
38	EASTERN KENTUCKY	12-7-14	Blks.
38	vs. Cleveland State	11-24-09	1
37	at Texas A&M	1-10-15	1
37	LOUISVILLE	12-31-11	1 1
37 36	ARKANSAS vs. FLORIDA	1-23-10 2-25-17	1
36	at Florida	3-1-16	1
36	RADFORD	11-23-11	1
36	MARIST	11-11-11	1

EWES ebs.	T DEFENSIVE REB	OUNDS Date	MO Stls.
	at Tennessee	2-16-13	15
3	NORTH CAROLINA	12-13-14	13
5	vs. Baylor	12-6-13	13
5	at Alabama	1-18-11	12
6	vs. Wisconsin	4-4-15	12
6	ALABAMA	1-31-15	12
6	TEXAS A&M	1-12-13	12
6	at Auburn	1-11-12	12
6	vs. UConn	11-24-10	12
0	v3. 000111	11 24 10	12
105Τ	ASSISTS		12
ssts.	Opp.	Date	12
3	vs. Arizona State	11-28-16	12
0	HARTFORD	12-29-09	FEW
8	LIU-BROOKLYN	11-23-12	Stis.
8	vs. UNC Asheville	11-30-09	0
5	CLEVELAND STATE	11-23-16	1
5	AUBURN	2-21-15	1
5	vs. UCLA	12-20-14	1
4	at Ole Miss	12-29-16	1
4	UT MARTIN	11-25-16	T
4	BOSTON	11-21-14	MO
4	MARIST	11-21-14	Fls.
4	vs. East Tennessee Stat		33
+	vs. Last lennessee stat	.e 3-10-10	32
FW/F	ST ASSISTS		31
		Data	
ssts.	Opp. LSU	Date 2-22-14	31
	VANDERBILT	3-1-11	29
	at South Carolina		28
	at Florida	1-16-18	27
		2-4-17	27
	vs. Wisconsin	4-4-15	27
	vs. Florida	3-13-15	27
	ARKANSAS	2-27-14	FF 14
	at Auburn	2-12-14	FEW
	BOISE STATE	12-10-13	Fls.
	vs. Vanderilt	3-15-13	7
	VANDERBILT	2-20-13	8
	at Tennessee	1-14-12	8
	vs. Washington	11-23-10	8
	TURNOVERS		8
Os.	Opp.	Date	8
4	MOREHEAD STATE	11-13-09	8
3	SAM HOUSTON STATE		
2	ETSU	11-17-17	HIG
1	LOUISVILLE	12-31-11	Pct.
1	vs. Old Dominion	11-20-11	.677
1	NORTH CAROLINA	12-5-09	.667
0	EASTERN MICHIGAN		.647
0	ALBANY	11-13-15	.645
0	vs. Cleveland State	11-24-09	.643
	ST TURNOVERS		.614
		Dete	.613
Os.	Opp.	Date	.603
	at Georgia	3-3-15	.603
	at South Carolina	2-4-12	.600 .600
	ALABAMA	2-23-16	.600
	COLUMBIA vs. Wisconsin	12-10-14	LOV
		4-5-14	
	PORTLAND vs. Georgia	11-26-11 3-12-16	Pct. .269
	at Vanderbilt		
		2-27-16 1-31-15	.281
	ALABAMA	1-31-15	.296
1067	BLOCKS		.298
		Data	.309
lks.	Opp. ST. JOHN'S	Date	.315
8 5		12-1-11 3-17-16	.327 .339
5 4	vs. Stony Brook	3-17-16 3-3-10	.339 .342
4 3	at Georgia vs. UCLA	3-3-10 12-20-14	.342
5 3	at Ole Miss	12-20-14	.545
3	ARKANSAS	1-29-13 1-17-12	HIG
3	vs. Kansas	1-17-12	Pct.
3	MARIST	11-15-11 11-11-11	1.000
	MPANIS I	TT-TT-TT	
	ST BLOCKS		1.000 .958
		Data	
lks.	Opp. at Vanderbilt	Date 1-10-17	.955 .946
	vs. Alabama		.946
	at LSU	3-11-16 1-5-16	.923
	WRIGHT STATE	1-5-16	.900
	ALABAMA	1-31-15	.900
	at Missouri	1-31-15 1-29-15	.895 .889
	vs. Wisconsin	4-5-14	.889 .889
	at Florida	4-5-14 3-8-14	.889 min 1
	at 1 10110a	5-0-14	

MOST Stls.	STEALS Opp.	Date	LOWE	ST FREE-THROW P Opp.	ст.
15	LAFAYETTE	11-16-12	.200	ETSU	11-1
13	OLE MISS	1-2-16	.333	vs. UConn	4
13	vs. UConn	12-9-09	.391	ETSU	11-1
12	STEPHEN F. AUSTIN	11-11-16	.412	vs. Wake Forest	3-2
12	BOSTON	11-24-15	.435	at Vanderbilt	2-2
12	NORTH CAROLINA	12-13-14	.471	PROVIDENCE	11-3
12	PROVIDENCE	11-30-14	.478	at Louisville	12-2
12	LIPSCOMB	12-15-12	.500	OLE MISS	1.
12	PORTLAND	11-26-11	.500	BOSTON	11-2
12	vs. Cornell	3-25-10	.500	vs. Georgia	3-1
12	GEORGIA	1-9-10	.500	vs. Vanderbilt	3-1
12	vs. UNC Asheville	11-30-09	.500	vs. Oklahoma	11-2
		11 50 05	min 10 a		11 2
FEWES Stls.	ST STEALS Opp.	Date	HIGHE	ST 3-POINT PERCE	ENT
0	vs. Baylor	12-6-13	Pct.	Opp.	
1	vs. Michigan State	11-12-13	.700	at Florida	3.
1	at Robert Morris	3-19-13	.692	DREXEL	12-2
1	vs. West Virginia	3-19-11	.667	AUSTIN PEAY	12-1
1	FLORIDA	2-26-11	.636	vs. Michigan	3-3
			.625	BOSTON	11-3
MOST	PERSONAL FOUL	S	.600	FLORIDA	2.
Fls.	Орр.	Date	.600	FLORIDA	2
33	at Kansas	1-30-16	.591	vs. Alabama	3-1
32	at South Carolina	1-16-18	.583	vs. Arkansas	3-1
31	at Arkansas	1-14-14	.583	at Florida	2.
31	at North Carolina	12-14-13	min 10 a	ittempts	
29	at South Carolina	3-1-14			
28	VANDERBILT	1-30-10	LOWE	ST 3-POINT PERCE	ΝΤΔ
			-		
27	vs. Hofstra	12-11-16	Pct.	Opp.	
27	at Florida	3-1-16	.077	vs. Alabama	3-1
27	at UCLA	12-3-15	.083	TEXAS	12-
27	vs. West Virginia	3-27-10	.091	at South Carolina	1-1
			.091	at Tennessee	2-2
	ST PERSONAL FOU	11 C			
			.100	TENNESSEE	1-3
Fls.	Орр.	Date	.111	at Vanderbilt	1-1
7	HARTFORD	12-29-09	.118	COLUMBIA	12-1
8	MONTANA STATE	11-23-14	.125	vs. LSU	3.
8	LAFAYETTE	11-16-12	.125	vs. West Virginia	3-2
8	vs. Florida	3-10-12	.125	vs. Cornell	3-2
8	vs. Princeton	3-17-11	.143	HARVARD	12-
8	WINTHROP	12-22-10	.143	GEORGIA	1.
8	DREXEL	12-21-09	.143	LOUISVILLE	1.
8	vs. UNC Asheville	11-30-09	min 10 a		-
HIGHE	ST FIELD-GOAL P	ст.	HIGHE	ST REBOUND MA	RGII
Pct.	Opp.	Date	Mg.	Opp.	-
.677	LIU-BROOKLYN	11-23-12	+31	NJIT	11-1
.667	UIC	11-26-17	+30	GRAND CANYON	11-1
.647	AUBURN	2-21-15	+28	NORTHERN KY.	11-1
.645	LAFAYETTE	11-16-12	+27	vs. Little Rock	1.
.643	vs. Providence	12-1-13	+26	vs. Arizona State	11-2
.614	SOUTH CAROLINA	2-5-13	+26	LOUISVILLE	12-3
.613	MARIST	11-11-11	+25	EASTERN KENTUCKY	12
.603	vs. Wake Forest	3-20-10	+25	EASTERN MICHIGAN	1.
.603	HARTFORD	12-29-09	+25	at Indiana	12-1
.600	FORT WAYNE	11-22-17	+24	SOUTH CAROLINA	2-1
.600	SAM HOUSTON STAT				
			LOWE	ST REBOUND MAP	lGIN
LOWE	ST FIELD-GOAL P	CT.	Mg.	Opp.	
Pct.	Opp.	Date	-25	at Florida	2
.269	at South Carolina	3-1-14	-18	at Tennessee	2-1
.281	at Texas A&M	1-10-15	-16	vs. Baylor	12
.296	BAYLOR	12-1-12	-16	vs. Maryland	11
.298	LOUISVILLE	12-31-11	-15	TENNESSEE	1-1
.309	at Auburn	2-12-14	-14	at LSU	1.
.315	GEORGIA	12-31-17	-12	vs. Wisconsin	4
.327	ALABAMA	3-4-14	-12	GEORGIA	2.
.339	vs. UConn	4-2-11	-12	at South Carolina	1-2
.342	ARKANSAS	2-27-14	-12	vs. Alabama	3-1
.343	vs. West Virginia	3-27-10	-11	at Kansas	1-3
	-		-11	TEXAS	12
HIGHE Pct.	ST FREE-THROW	Date			
1.000	FLORIDA	2-7-12			
1.000	AUSTIN PEAY	12-19-09			
.958	TENNESSEE	1-18-14			
.955	at Florida	2-7-15			
.946	vs. Indiana	3-23-12			
.923	at Mississippi State	2-25-15			
.900	vs. Wisconsin	4-4-15			
.900	at Ole Miss	2-18-14			

	ST FREE-THROW P	
Pct.	Opp.	Date
.200	ETSU	11-17-17
.333	vs. UConn	4-2-11
.391	ETSU	11-12-10
.412	vs. Wake Forest	3-20-10
.435	at Vanderbilt	2-27-16
.471	PROVIDENCE	11-30-14
.478	at Louisville	12-29-12
.500	OLE MISS	1-2-16
.500	BOSTON	11-24-15
.500	vs. Georgia	3-15-14
.500	vs. Vanderbilt	3-15-13
.500	vs. Oklahoma	11-22-10
	attempts	11-22-10
		-
	EST 3-POINT PERCE	
Pct.	Opp.	Date
.700	at Florida	3-1-16
.692	DREXEL	12-21-09
.667	AUSTIN PEAY	12-19-09
.636	vs. Michigan	3-30-14
.625	BOSTON	11-30-10
.600	FLORIDA	2-6-16
.600	FLORIDA	2-7-12
.591	vs. Alabama	3-11-16
.583	vs. Arkansas	3-15-15
.583	at Florida	2-5-11
	attempts	
LOWE Pct.	ST 3-POINT PERCE	NTAGE Date
.077	vs. Alabama	3-12-10
.083	TEXAS	12-5-14
.091	at South Carolina	1-16-18
.091	at Tennessee	2-27-10
.100	TENNESSEE	1-31-12
.111	at Vanderbilt	1-10-17
.118	COLUMBIA	12-10-14
.125	vs. LSU	3-9-12
.125		3-27-10
.125	vs. West Virginia vs. Cornell	3-27-10
.143	HARVARD	12-2-17
.143	GEORGIA	1-9-10
.143 min 10 i	LOUISVILLE attempts	1-2-10
	allempts	
	EST REBOUND MAI	
Mg. +31	Opp.	Date
	NJIT	11-14-15
+30	GRAND CANYON	11-14-14
+28	NORTHERN KY.	11-10-13
+27	vs. Little Rock	1-3-12
+26	vs. Arizona State	11-28-16
+26	LOUISVILLE	12-31-11
+25	EASTERN KENTUCKY	12-9-15
+25	EASTERN MICHIGAN	1-2-13
+25	at Indiana	12-12-09
+24	SOUTH CAROLINA	2-14-15
-	ST REBOUND MAR	-
Mg.	Opp.	Date
-25	at Florida	2-4-17

	0001110111021101	2 2 1 20
owe	ST REBOUND MAI	RGIN
g.	Opp.	Date
5	at Florida	2-4-17
3	at Tennessee	2-16-13
5	vs. Baylor	12-6-13
5	vs. Maryland	11-9-12
5	TENNESSEE	1-18-14
Ļ	at LSU	1-5-16
2	vs. Wisconsin	4-4-15
2	GEORGIA	2-3-15
2	at South Carolina	1-24-14
2	vs. Alabama	3-12-10
_	at Kansas	1-30-16
_	TEXAS	12-5-14

2-18-14

12-21-09

1-17-15

1-31-12

at Ole Miss

DREXEL

min 10 attempts

at Alabama

TENNESSEE



Season Averages

Games played	
Minutes/game	
Points/game	9.8
FG Pct	
3FG Pct	
FT Pct	
Rebounds/game	1.8
Assists/game	
Turnovers/game	1.9
Assist/turnover ratio	1.7
Steals/game	0.2

Season High	5
Points	
FG Made	9, vs. ETSU (11/17/17)
FG Attempts	14, at Tennessee (01/06/18)
3FG Made	3, 3x, last at Tennessee (01/06/18)
3FG Attempts	
FT Made	6, vs. GEORGIA (12/31/17)
FT Attempts	
Rebounds	6, vs. UIC (11/26/17)
Assists	5, 5x, last vs. LOUISVILLE (12/29/17)
Steals	1, 4x, last at Tennessee (01/06/18)
Blocks	
Minutes	

Career Highs

Year

TOTAL

17-13

Points	
FG Made	
FG Attempts	
3FG Made	3, 3x, last at Tennessee (01/06/18)
3FG Attempts	
FT Made	
FT Attempts	
Rebounds	
Assists	5, 5x, last vs. LOUISVILLE (12/29/17)
Steals	1, 4x, last at Tennessee (01/06/18)
Blocks	
Minutes	

409-24.1

61-134

.455

18-50

.360

27-33

Quade Green

Freshman • G • 6-0 • 180 lbs • Philadelphia Neumann-Goretti • Undeclared/Exploratory Studies in Agriculture



Bio Blast

Avg

9.8

9.8

167

- Pronunciation: KWAH-DAY
- Returned from a three-games absense due to a back strain vs. Florida
- Scored in double figures in eight of the last 14 games he's appeared in, but neither of the last two
- Has at least three assists in 10 games
- Hit three 3-pointers in a team-leading three games this season
- Five-star point guard prospect by Rivals, ESPN and Scout
- Enjoyed a prolific high school career that saw him capture four state championships, including a 22-point, eight-assist and two-steal performance in the title game during his senior season
- 2016 and 2017 Pennsylvania Class 3A Player of the Year
- On the USA Basketball 2016 FIBA Americas U18 Championship team that won a gold medal in Chile
- McDonald's High School All-American, Jordan Brand Classic & HoopHall Classic (MVP) participant Chose Kentucky because of the elite talent every day in practice
- Born 80 percent deaf and didn't speak for years but overcame those challenges with the help of auditory implants and speech therapists

													G	aı	me	e-	By	-G	an	ne
				Tota		3-Poin	ters	Free th	rows		Rebou	nds								
Opponent	Date	gs	min	fg-fga	pct	3fg-fga	pct	ft-fta	pct	off	def	tot	avg	pf	а	t/o	blk	stl	pts	avg
UTAH VALLEY	11/10/17		21	0-4	.000	0-1	.000	4-4	1.000	0	0	0	0.0	1	1	0	0	0	4	4.0
VERMONT	11/12/17	*	26	6-11	.545	1-2	.500	2-2	1.000	1	3	4	2.0	1	4	1	0	0	15	9.5
vs #4/3 Kansas	11/14/17	*	21	2-7	.286	0-2	.000	2-2	1.000	0	1	1	1.7	1	2	0	0	0	6	8.3
ETSU	11/17/17	*	26	9-13	.692	3-5	.600	0-1	.000	0	0	0	1.3	1	3	3	0	1	21	11.5
TROY	11/20/17	*	26	5-10	.500	1-2	.500	2-2	1.000	0	3	3	1.6	2	3	3	0	0	13	11.8
FORT WAYNE	11/22/17	*	22	5-6	.833	1-1	1.000	0-0	.000	2	2	4	2.0	1	5	3	0	0	11	11.7
UIC	11/26/17	*	21	5-7	.714	2-3	.667	0-0	.000	0	6	6	2.6	2	4	4	0	1	12	11.7
HARVARD	12/2/17	*	30	1-5	.200	0-2	.000	0-0	.000	0	2	2	2.5	2	5	2	0	1	2	10.5
vs Monmouth	12/9/17	*	16	4-6	.667	1-2	.500	0-0	.000	1	2	3	2.6	2	5	1	0	0	9	10.3
RV/RV VIRGINIA TECH	12/16/17		27	6-12	.500	2-5	.400	3-4	.750	1	0	1	2.4	1	5	1	0	0	17	11.0
vs UCLA	12/23/17	*	20	1-7	.143	0-4	.000	0-0	.000	0	0	0	2.2	0	2	3	0	0	2	10.2
RV/RV LOUISVILLE	12/29/17	*	27	4-6	.667	3-4	.750	2-2	1.000	0	0	0	2.0	3	5	3	0	0	13	10.4
GEORGIA	12/31/17	*	25	4-10	.400	1-4	.250	6-8	.750	1	3	4	2.2	2	1	2	0	0	15	10.8
at LSU	01/03/18	*	31	3-6	.500	0-1	.000	1-2	.500	0	3	3	2.2	0	2	3	0	0	7	10.5
at #23/22 Tennessee	01/06/18	*	33	5-14	.357	3-7	.429	1-2	.500	0	0	0	2.1	3	4	2	0	1	14	10.7
TEXAS A&M	01/09/18		dnp	-	-	-	-	-	-	-	-	-	-	-	-	-	-	-	-	-
at Vanderbilt	01/13/18		dnp	-		-	-	-		-	-	-	-	-	-	-	-	-	-	-
at South Carolina	01/16/18		dnp	-	-	-	-	-	-	-	-	-	-	-	-	-	-	-	-	-
FLORIDA	01/20/18		17	1-8	.125	0-4	.000	0-0	.000	0	0	0	1.9	1	2	0	0	0	2	10.2
MISSISSIPPI STATE	01/23/18		20	0-2	.000	0-1	.000	4-4	1.000	0	0	0	1.8	1	0	1	0	0	4	9.8
Totals		13	409	61-134	.455	18-50	.360	27-33	.818	6	25	31	1.8	24	53	32	0	4	167	9.8

Games played: 17 Minutes/game: 24.1 Points/game: 9.8 FG Pct: 45.5 3FG Pct: 36.0 FT Pct: 81.8

Rebounds/game: 1.8 Assists/game: 3.1 Turnovers/game: 1.9 Assist/turnover ratio: 1.7 Steals/game: 0.2

			Superlatives
Seaso	n Stats	Career Stats	
10+ points	9	10+ points	9
20+ points	1	20+ points	1
3+ assists	10	3+ assists	10
3+ steals	-	3+ steals	-
10+ rebounds	-	10+ rebounds	-
Double-doubles	-	Double-doubles	-
Dunks	-	Dunks	-

24-0

53

32

0 4

Career Statistics GP-GS Min-Avg FG-FGA Pct 3FG-FGA Pct FT-FTA Pct Off-Def-Tot-Avg PF-FO Ast то Blk Stl Pts 2017-18 17-13 18-50 .360 27-33 .818 6-25-31-1.8 24-0 53 32 0 409-24.1 61-134 .455 4 167

.818

6-25-31-1.8

#O • Quade Green • 🛩 @Q_Green1 • 💿 @q_boogi



Season Averages

Games played	
Minutes/game	
Points/game	
FG Pct	
3FG Pct	0.0
FT Pct	53.6
Rebounds/game	
Assists/game	0.4
Turnovers/game	0.7
Assist/turnover ratio	0.6
Steals/game	0.3
Blocks/game	0.7

Points9, vs. HARVARD (12/02/17)
FG Made4, twice, last vs. HARVARD (12/02/17)
FG Attempts6, twice, last vs. ETSU (11/17/17)
3FG Made
3FG Attempts1, vs. TEXAS A&M (01/09/18)
FT Made 4, vs. VERMONT (11/12/17)
FT Attempts 4, vs. VERMONT (11/12/17)
Rebounds
Assists
Steals 2, twice, last vs. UCLA (12/23/17)
Blocks
Minutes 25, vs. ETSU (11/17/17)

Career Highs

Season Hiahs

Points	12, vs. UT-MARTIN (11/25/16)
FG Made	
FG Attempts	
3FG Made	
3FG Attempts	1, vs. TEXAS A&M (01/09/18)
FT Made	4, vs. VERMONT (11/12/17)
FT Attempts	. 5, vs. CLEVELAND STATE (11/23/16)
Rebounds	
Assists	
Steals	2, twice, last vs. UCLA (12/23/17)
Blocks	3, twice, last vs. ETSU (11/17/17)
Minutes	25, vs. ETSU (11/17/17)

Sacha Killeya-Jones

Sophomore • F • 6-10 • 221 lbs • Chapel Hill, N.C. Virginia Episcopal • Communication



Bio Blast

Pronunciation: SAH-shuh kuh-LEE-uh

- Returned to the UK rotation vs. Virginia Tech after missing the Monmouth game with a sprained left ankle
- Was 4 of 4 from the field and scored a season-high nine points against Harvard. He also had two rebounds and two blocks in 18 minutes of action
- Played well against Kansas, notching career highs in rebounds (nine) and blocks (three)
- After the Vermont game, Calipari said of Killeya-Jones: "Sacha played his butt off today. You just saw him, the work that he's put in"
- Attended Great Britain's national training camp in August for FIBA EuroBasket 2017
- Made 15 appearances last season, but none after the Jan. 21 game vs South Carolina
- Scored 40 points, grabbed 31 rebounds and blocked 10 shots in his freshman season
- Posted 13 games with at least 20 points and 10 rebounds as a senior in high school
- Named the Virginia Player of the Year as a senior
- Won a state title and two AAU national championships during his prep career

													Ga	m	IC'	·B	y-(Ga	m
			Tot	al	3-Poin	ters	Free th	rows		Rebou	nds								
Opponent	Date g	s min	fg-fga	pct	3fg-fga	pct	ft-fta	pct	off	def	tot	avg	pf	а	t/o	blk	stl	pts	avo
UTAH VALLEY	11/10/17	15	2-3	.667	0-0	.000	0-2	.000	2	0	2	2.0	4	0	1	1	1	4	4.
VERMONT	11/12/17	18	1-2	.500	0-0	.000	4-4	1.000	2	2	4	3.0	0	0	0	0	0	6	5.
vs #4/3 Kansas	11/14/17	23	4-6	.667	0-0	.000	0-3	.000	4	5	9	5.0	3	2	0	3	0	8	6.
ETSU	11/17/17	25	2-6	.333	0-0	.000	0-0	.000	6	2	8	5.8	3	1	3	3	2	4	5.
TROY	11/20/17	17	1-4	.250	0-0	.000	0-0	.000	1	3	4	5.4	1	1	0	0	0	2	4
FORT WAYNE	11/22/17	10	2-4	.500	0-0	.000	0-0	.000	1	2	3	5.0	2	0	1	1	0	4	4
UIC	11/26/17	12	1-2	.500	0-0	.000	0-0	.000	1	2	3	4.7	1	0	1	0	0	2	4
HARVARD	12/2/17	18	4-4	1.000	0-0	.000	1-2	.500	0	2	2	4.4	0	0	0	2	0	9	4
vs Monmouth	12/9/17	dnp	-	-	-	-	-	-	-	-	-	-	-	-	-	-	-	-	
RV/RV VIRGINIA TECH	12/16/17	7	0-0	.000	0-0	.000	0-0	.000	0	1	1	4.0	2	0	0	0	0	0	4
vs UCLA	12/23/17	6	0-1	.000	0-0	.000	2-2	1.000	2	1	3	3.9	3	0	0	0	2	2	4
RV/RV LOUISVILLE	12/29/17	19	3-5	.600	0-0	.000	2-3	.667	2	2	4	3.9	4	0	0	0	0	8	4
GEORGIA	12/31/17	21	0-1	.000	0-0	.000	0-0	.000	1	1	2	3.8	3	1	1	1	0	0	4
at LSU	01/03/18	12	1-3	.333	0-0	.000	0-2	.000	2	3	5	3.8	0	3	1	0	0	2	3
at #23/22 Tennessee	01/06/18	16	1-1	1.000	0-0	.000	2-2	1.000	1	2	3	3.8	4	0	1	0	0	4	3
TEXAS A&M	01/09/18	19	1-2	.500	0-1	.000	2-3	.667	3	2	5	3.9	2	0	0	0	0	4	3
at Vanderbilt	01/13/18	15	2-2	1.000	0-0	.000	0-0	.000	1	1	2	3.8	3	0	0	1	1	4	3
at South Carolina	01/16/18	19	2-2	1.000	0-0	.000	1-3	.333	0	3	3	3.7	4	0	1	1	0	5	4
FLORIDA	01/20/18	12	3-3	1.000	0-0	.000	1-1	1.000	2	1	3	3.7	3	0	3	0	0	7	4.
MISSISSIPPI STATE	01/23/18	10	1-3	.333	0-0	.000	0-1	.000	2	1	3	3.6	0	0	1	0	0	2	4
Totals	0	294	31-54	.574	0-1	.000	15-28	.536	33	36	69	3.6	42	8	14	13	6	77	4

Games played: 19 Minutes/game: 15.5 Points/game: 4.1 FG Pct: 57.4 3FG Pct: 0.0 FT Pct: 53.6

Rebounds/game: 3.6 Assists/game: 0.4 Turnovers/game: 0.7 Assist/turnover ratio: 0.6 Steals/game: 0.3 Blocks/game: 0.7

			Superlatives
Seaso	on Stats	Care	eer Stats
10+ points	-	10+ points	1
20+ points	-	20+ points	-
3+ blocks	2	3+ blocks	2
3+ steals	-	3+ steals	-
10+ rebounds	-	10+ rebounds	-
Double-doubles	-	Double-doubles	-
Dunks	7	Dunks	11

Career Statistics

Year	GP-GS	Min-Avg	FG-FGA	Pct	3FG-FGA	Pct	FT-FTA	Pct	Off-Def-Tot-Avg	PF-FO	Ast	то	Blk	Stl	Pts	Avg
2016-17	15-0	96-6.4	17-29	.586	0-0	.000	6-15	.400	12-19-31-2.1	19-0	2	7	10	1	40	2.7
2017-18	19-0	294-15.5	31-54	.574	0-1	.000	15-28	.536	33-36-69-3.6	42-0	8	14	13	6	77	4.1
TOTAL	34-0	390-11.5	48-83	.578	0-1	.000	21-43	.488	45-55-100-2.9	61-0	10	21	23	7	117	3.4

#1 • Sacha Killeya-Jones 🔹 🛩 @SKJ • 💿 @the_skj



Season Averages

Games played	3
Minutes/game	12.7
Points/game	4.0
FG Pct	
FT Pct	50.0
Rebounds/game	6.0
Assists/game	1.0
Turnovers/game	0.7
Assist/turnover ratio	1.5
Steals/game	
Blocks/game	0.7

Season Highs
Points6, at South Carolina (01/16/18)
FG Made
FG Attempts 7, vs. MISSISSIPPI STATE (01/23/18)
3FG Made
3FG Attempts
FT Made2, at South Carolina (01/16/18)
FT Attempts4, at South Carolina (01/16/18)
Rebounds7, vs. MISSISSIPPI STATE (01/23/18)
Assists
Steals
Blocks 1, twice, last vs. MISSISSIPPI STATE (01/23/18)
Minutes14, at South Carolina (01/16/18)

Career Highs

FG Made	. 2, twice, last vs. FLORIDA (01/20/18)
FG Attempts	7, vs. MISSISSIPPI STATE (01/23/18)
3FG Made	
3FG Attempts	
FT Made	2, at South Carolina (01/16/18)
FT Attempts	4, at South Carolina (01/16/18)
Rebounds	7, vs. MISSISSIPPI STATE (01/23/18)
Assists	
Steals	
Blocks 1, twice,	last vs. MISSISSIPPI STATE (01/23/18)
Minutes	14, at South Carolina (01/16/18)

Jarred Vanderbilt

Freshman • F • 6-9 • 214 lbs • Houston Victory Prep Academy • Undeclared/Exploratory Studies in Agriculture



Bio Blast

- Made his debut at South Carolina and is averaging 12.7 minutes in three games
- Displayed his versatility late in the first half at South Carolina when he took over the "point forward" duties when Shai Gilgeous-Alexander and Hamidou Diallo picked up two fouls apiece
- Missed the first 17 games of the season with a foot injury. Initially diagnosed to return in January but decided to delay surgery and re-evaluate
- Rated as one of the nation's top 20 prospects
- Averaged 28.5 points, 13.4 rebounds and 8.8 assists a game for Victory Prep Academy as a senior
- AAU teammate of former UK All-America guard De'Aaron Fox
- A McDonald's All-American and Jordan Brand Classic participant
- McDonald's High School All-American, Jordan Brand Classic and HoopHall Classic participant
- Honor-roll high-school student
- High school salutatorian for the Honor Society
- Returned to his hometown of Houston with Coach Calipari after the team raised \$1 million for a telethon for Hurricane Harvey victims

													G	an	ne	e-E	3y	-G	an	e
				Total		3-Poin	ers	Free th	rows		Rebou	nds								
Opponent	Date	gs	min	fg-fga	pct	3fg-fga	pct	ft-fta	pct	off	def	tot	avg	pf	а	t/o	blk	stl	pts	avg
at South Carolina	01/16/18		14	2-5	.400	0-0	.000	2-4	.500	1	4	5	5.0	2	3	2	1	0	6	6.0
FLORIDA	01/20/18		13	2-5	.400	0-0	.000	0-0	.000	2	4	6	5.5	2	0	0	0	0	4	5.0
MISSISSIPPI STATE	01/23/18		11	1-7	.143	0-0	.000	0-0	.000	4	3	7	6.0	2	0	0	1	0	2	4.0
Totals		0	38	5-17	.294	0-0	.000	2-4	.500	7	11	18	6.0	6	3	2	2	0	12	4.0

Games played: 3 Minutes/game: 12.7 Points/game: 4.0 FG Pct: 29.4 FT Pct: 50.0 Rebounds/game: 6.0 Assists/game: 1.0 Turnovers/game: 0.7 Assist/turnover ratio: 1.5 Blocks/game: 0.7

			Superlatives
Sea	son Stats	Career Stats	
10+ points	-	10+ points	-
20+ points	-	20+ points	-
3+ blocks	-	3+ blocks	-
3+ assists	1	3+ assists	1
10+ rebounds	-	10+ rebounds	-
Double-doubles	-	Double-doubles	-
Dunks	1	Dunks	1

	Career Statistics															
Year	GP-GS	Min-Avg	FG-FGA	Pct	3FG-FGA	Pct	FT-FTA	Pct	Off-Def-Tot-Avg	PF-FO	Ast	то	Blk	Stl	Pts	Avg
2017-18	3-0	38-12.7	5-17	.294	0-0	.000	2-4	.500	711-18-6.0	6-0	3	2	2	0	12	4.0
TOTAL	3-0	38-12.7	5-17	.294	0-0	.000	2-4	.500	711-18-6.0	6-0	3	2	2	0	12	4.0



Season Averages

Games played	
Minutes/game	
Points/game	
FG Pct	
3FG Pct	
FT Pct	60.9
Rebounds/game	
Assists/game	
Turnovers/game	
Assist/turnover ratio	
Steals/game	
Blocks/game	0.4

Season Highs	
Points23, vs. Monmouth (12/09/17)	
FG Made	
FG Attempts18, vs. UCLA (12/23/17)	
3FG Made4, vs. VIRGINIA TECH (12/16/17)	
3FG Attempts7, vs. VIRGINIA TECH (12/16/17)	
FT Made6, 3x, last vs. TEXAS A&M (01/09/18)	
FT Attempts10, vs. Monmouth (12/09/17)	
Rebounds10, twice, last vs. GEORGIA (12/31/17)	
Assists 4, twice, last vs. UIC (11/26/17)	
Steals 3, vs. VIRGINIA TECH (12/16/17)	
Blocks 2, twice, last vs. MISSISSIPPI STATE (01/23/18)	
Minutes 39, at Vanderbilt (01/13/18)	

Career Highs

Points	
FG Made	8, 3x, last vs. Monmouth (12/09/17)
FG Attempts	
3FG Made	4, vs. VIRGINIA TECH (12/16/17)
3FG Attempts	
FT Made	.6, 3x, last vs. TEXAS A&M (01/09/18)
FT Attempts	
Rebounds1	0, twice, last vs. GEORGIA (12/31/17)
Assists	4, twice, last vs. UIC (11/26/17)
Steals	
Blocks 2, twice,	last vs. MISSISSIPPI STATE (01/23/18)
Minutes	

Hamidou Diallo

RS-Freshman • G • 6-5 • 198 lbs • Queens, N.Y. Putnam Science Academy • Undeclared/Exploratory Studies in Agriculture



Bio Blast

- Pronunciation: HA-muh-dew dee-AH-low
- Scored 10 or more points in nine of the last 14 games • UK's second-leading scorer with a 12.7 average
- Hauled in at least three rebounds in 17 of 20 games
- · Posted his first-career double-double in the SEC opener vs. Georgia • SEC Freshman of the Week for Dec. 18 following 20-point, three-steal effort vs. Virginia Tech
- Preseason All-SEC pick by the media (first team) and the league's coaches (second team)
- Preseason watch list for three national player of the year awards: the Naismith Trophy, the Oscar Robertson Trophy and the Wooden Award
- On the preseason watch list for the Jerry West Award, presented annually by the Naismith Memorial Basketball Hall of Fame to the nation's top shooting guard
- Participated in the 2017 FIBA U19 World Cup with USA Basketball. Averaged 10.9 points and 3.9 rebounds in 18.4 minutes a game in seven games
- 2016-17 midyear enrollee. Joined UK in January from Putnam Science Academy in Connecticut
- Did not play in 2017-18 but became a key component in practice once he learned the system
- Tested the NBA Draft waters but decided to come back to school in May

													C	āđ	m	e-	B	y- (G	m
				Total		3-Point	ters	Free th	rows		Rebou	nds	1							
Opponent	Date	gs	min	fg-fga	pct	3fg-fga	pct	ft-fta	pct	off	def	tot	avg	pf	а	t/o	blk	stl	pts	avo
UTAH VALLEY	11/10/17	*	25	8-16	.500	2-4	.500	0-0	.000	2	3	5	5.0	2	3	1	0	0	18	18.0
VERMONT	11/12/17	*	30	6-13	.462	1-2	.500	3-4	.750	0	1	1	3.0	4	3	0	1	1	16	17.0
vs #4/3 Kansas	11/14/17	*	30	4-11	.364	0-3	.000	6-7	.857	2	3	5	3.7	3	4	3	0	1	14	16.0
ETSU	11/17/17	*	27	3-7	.429	0-1	.000	1-2	.500	0	4	4	3.8	2	0	2	1	1	7	
TROY	11/20/17	*	29	3-12	.250	0-1	.000	2-6	.333	3	7	10	5.0	3	1	2	0	1	8	12.6
FORT WAYNE	11/22/17	*	28	3-7	.429	2-3	.667	0-0	.000	0	4	4	4.8	4	3	2	0	1	8	11.8
UIC	11/26/17	*	26	8-11	.727	0-0	.000	3-3	1.000	1	2	3	4.6	3	4	3	0	1	19	12.9
HARVARD	12/2/17	*	26	7-16	.438	0-3	.000	5-6	.833	1	5	6	4.8	2	2	1	0	2	19	13.6
vs Monmouth	12/9/17	*	30	8-13	.615	1-2	.500	6-10	.600	1	3	4	4.7	2	1	1	0	2	23	14.7
RV/RV VIRGINIA TECH	12/16/17	*	34	7-16	.438	4-7	.571	2-4	.500	2	3	5	4.7	2	2	3	0	3	20	15.2
vs UCLA	12/23/17	*	29	7-18	.389	1-5	.200	3-5	.600	0	4	4	4.6	3	1	2	0	0	18	15.5
RV/RV LOUISVILLE	12/29/17	*	29	5-11	.455	1-2	.500	3-6	.500	1	5	6	4.8	2	0	1	0	2	14	15.3
GEORGIA	12/31/17	*	34	3-8	.375	0-1	.000	4-8	.500	3	7	10	5.2	3	0	0	0	1	10	14.9
at LSU	01/03/18	*	22	3-8	.375	1-2	.500	0-0	.000	1	1	2	4.9	1	0	4	0	1	7	14.4
at #23/22 Tennessee	01/06/18	*	16	2-5	.400	1-2	.500	0-0	.000	0	4	4	4.9	5	2	1	0	0	5	13.7
TEXAS A&M	01/09/18	*	34	6-9	.667	0-2	.000	6-9	.667	0	1	1	4.6	3	2	0	0	0	18	14.0
at Vanderbilt	01/13/18	*	39	2-7	.286	1-2	.500	5-8	.625	1	2	3	4.5	4	1	1	2	0	10	13.8
at South Carolina	01/16/18	*	25	1-5	.200	0-0	.000	3-6	.500	1	2	3	4.4	5	0	2	0	1	5	13.3
FLORIDA	01/20/18	*	31	3-8	.375	1-4	.250	1-2	.500	1	5	6	4.5	2	3	2	1	1	8	13.0
MISSISSIPPI STATE	01/23/18	*	27	3-8	.375	0-2	.000	0-1	.000	0	7	7	4.7	2	2	3	2	2	6	12.7
Totals		20	571	92-209	.440	16-48	.333	53-87	.609	20	73	93	4.7	57	34	34	7	21	253	12.7
Games played: 20							Re	hounds/	game: 4.	7										
Minutes/game: 28.6								sists/gar												
Points/game: 12.7									game: 1.7	7										
FG Pct: 44.0									over ratio											
1010.44.0								5150 (0111)												

Turnovers/game: 1.7 Assist/turnover ratio: 1.0 Steals/game: 1.1 Blocks/game: 0.4

			Superlatives
Seaso	n Stats	Caree	er Stats
10+ points	12	10+ points	12
20+ points	2	20+ points	2
3+ assists	6	3+ assists	6
3+ steals	1	3+ steals	1
10+ rebounds	2	10+ rebounds	2
Double-doubles	1	Double-doubles	1
Dunks	12	Dunks	12

Career Statistics

3FG Pct: 33.3 FT Pct: 60.9

Year	GP-GS	Min-Avg	FG-FGA	Pct	3FG-FGA	Pct	FT-FTA	Pct	Off-Def-Tot-Avg	PF-FO	Ast	то	Blk	Stl	Pts	Avg
2017-18	20-20	571-28.6	92-209	.440	16-48	.333	53-87	.609	20-73-93-4.7	57-2	34	34	7	21	253	12.7
TOTAL	20-20	571-28.6	92-209	.440	16-48	.333	53-87	.609	20-73-93-4.7	57-2	34	34	7	21	253	12.7



Season Averages

Games played	
Minutes/game	
Points/game	6.8
FG Pct	
FT Pct	
Rebounds/game	5.4
Assists/game	0.4
Turnovers/game	0.9
Assist/turnover ratio	0.5
Steals/game	0.1
Blocks/game	

Season Highs
Points 25, vs. FORT WAYNE (11/22/17)
FG Made 9, vs. FORT WAYNE (11/22/17)
FG Attempts 10, vs. FORT WAYNE (11/22/17)
3FG Made
3FG Attempts
FT Made 7, vs. FORT WAYNE (11/22/17)
FT Attempts 7, vs. FORT WAYNE (11/22/17)
Rebounds 15, vs. FORT WAYNE (11/22/17)
Assists2, vs. UCLA (12/23/17)
Steals1, twice, last vs. TEXAS A&M (01/09/18)
Blocks
Minutes 26, twice, last vs. UCLA (12/23/17)

Career Highs

	10, vs. FORT WAYNE (11/22/17)
3FG Attempts	
FT Made	7, vs. FORT WAYNE (11/22/17)
FT Attempts	7, vs. FORT WAYNE (11/22/17)
	15, vs. FORT WAYNE (11/22/17)
	2, vs. UCLA (12/23/17)
	, twice, last vs. TEXAS A&M (01/09/18)
	, 4x, last vs. VIRGINIA TECH (12/16/17)
Minutes	26, twice, last vs. UCLA (12/23/17)

Nick **Richards**

Freshman • F • 6-11 • 240 lbs • Kingston, Jamaica The Patrick School • Undeclared/Exploratory Studies in Agriculture



Bio Blast

Game-By-Game

- Leads the team with 25 blocks on the year and is third on the team in rebounding (108 for a 5.4 average minimum five games)
- Had a resurgent week last week, scoring double figures at South Carolina and grabbing nine rebounds vs. Florida
- Had a breakout performance with his first career double-double (25 points, 15 rebounds) vs. Fort
 Wayne
- Became the third UK player in the Calipari era with 25 points and 15 rebounds in a game (Terrence Jones vs. Notre Dame, (12/8/10); DeMarcus Cousins vs. Sam Houston State, 11/19/09)
- Going 9 of 10 from the field vs. Fort Wayne, he became the first UK player to shoot at least 90 percent from in a game (min. 10 FG att.) since Alex Poythress vs. Lafayette on Nov. 16, 2012
- On the preseason watch list for the Kareem Abdul-Jabbar Award, presented annually by the Naismith Memorial Basketball Hall of Fame to the nation's top center
- Ranked in the top 20 by the major recruiting services, including 247Sports (No. 15), ESPN (No. 17), and Rivals (No. 17)
- Joined UK players Karl-Anthony Towns and Isaiah Briscoe as other future Wildcat high school stars to lead their teams to the New Jersey Tournament of Champions when he led The Patrick School

				Tota	al	3-Point	ers	Free th	OWS		Rebou	inds								
Opponent	Date	gs	min	fg-fga	pct	3fg-fga	pct	ft-fta	pct	off	def	tot	avg	pf	а	t/o	blk	stl	pts	avg
UTAH VALLEY	11/10/17	*	24	4-7	.571	0-0	.000	2-3	.667	2	1	3	3.0	3	0	2	3	1	10	10.0
VERMONT	11/12/17	*	13	1-2	.500	0-0	.000	0-0	.000	2	2	4	3.5	2	1	0	0	0	2	6.0
vs #4/3 Kansas	11/14/17	*	13	1-4	.250	0-0	.000	0-0	.000	2	7	9	5.3	3	0	3	1	0	2	4.7
ETSU	11/17/17	*	11	1-1	1.000	0-0	.000	0-1	.000	0	3	3	4.8	3	0	0	0	0	2	4.0
TROY	11/20/17	*	12	3-5	.600	0-0	.000	2-2	1.000	4	4	8	5.4	2	0	0	0	0	8	4.8
FORT WAYNE	11/22/17	*	26	9-10	.900	0-0	.000	7-7	1.000	5	10	15	7.0	4	1	1	2	0	25	8.2
UIC	11/26/17	*	22	4-6	.667	0-0	.000	3-5	.600	1	2	3	6.4	1	1	0	3	0	11	8.6
HARVARD	12/2/17	*	20	3-5	.600	0-0	.000	3-4	.750	2	5	7	6.5	3	1	0	3	0	9	8.6
vs Monmouth	12/9/17	*	18	5-7	.714	0-0	.000	0-0	.000	4	4	8	6.7	3	0	2	1	0	10	8.8
RV/RV VIRGINIA TECH	12/16/17	*	22	3-5	.600	0-0	.000	2-4	.500	3	3	6	6.6	2	1	1	3	0	8	8.7
vs UCLA	12/23/17	*	26	3-5	.600	0-0	.000	1-2	.500	1	5	6	6.5	1	2	2	1	0	7	8.5
RV/RV LOUISVILLE	12/29/17	*	17	1-4	.250	0-0	.000	2-2	1.000	2	4	6	6.5	2	0	0	2	0	4	8.2
GEORGIA	12/31/17	*	3	0-1	.000	0-0	.000	0-0	.000	0	0	0	6.0	2	0	1	0	0	0	7.5
at LSU	01/03/18	*	10	1-2	.500	0-0	.000	0-0	.000	0	1	1	5.6	1	0	0	0	0	2	7.1
at #23/22 Tennessee	01/06/18	*	24	4-4	1.000	0-0	.000	1-2	.500	2	6	8	5.8	1	0	0	1	0	9	7.3
TEXAS A&M	01/09/18	*	16	0-0	.000	0-0	.000	2-2	1.000	0	4	4	5.7	2	0	1	0	1	2	6.9
at Vanderbilt	01/13/18	*	12	2-2	1.000	0-0	.000	0-0	.000	0	3	3	5.5	3	0	1	2	0	4	6.8
at South Carolina	01/16/18	*	23	5-7	.714	0-0	.000	2-2	1.000	2	2	4	5.4	5	0	1	1	0	12	7.1
FLORIDA	01/20/18	*	20	2-3	.667	0-0	.000	4-6	.667	4	5	9	5.6	0	1	2	2	0	8	7.1
MISSISSIPPI STATE	01/23/18	*	11	0-1	.000	0-0	.000	0-0	.000	0	1	1	5.4	0	0	0	0	0	0	6.8
Totals		20	343	52-81	.642	0-0	.000	31-42	.738	36	72	108	5.4	43	8	17	25	2	135	6.8

Games played: 20 Minutes/game: 17.2 Points/game: 6.8 FG Pct: 64.2 FT Pct: 73.8 Rebounds/game: 5.4 Assists/game: 0.4 Turnovers/game: 0.9 Assist/turnover ratio: 0.5 Steals/game: 0.1 Blocks/game: 1.3

			Superlatives
Sea	son Stats	Career Stats	
10+ points	5	10+ points	5
20+ points	1	20+ points	1
3+ blocks	4	3+ blocks	4
3+ steals	-	3+ steals	-
10+ rebounds	1	10+ rebounds	1
Double-doubles	1	Double-doubles	1
Dunks	17	Dunks	17

	Career Statistics															
Year	GP-GS	Min-Avg	FG-FGA	Pct	3FG-FGA	Pct	FT-FTA	Pct	Off-Def-Tot-Avg	PF-FO	Ast	то	Blk	Stl	Pts	Avg
2017-18	20-20	343-17.2	52-81	.642	0-0	.000	31-42	.738	36-72-108-5.4	43-1	8	17	25	2	135	6.8
TOTAL	20-20	343-17.2	52-81	.642	0-0	.000	31-42	.738	36-72-108-5.4	43-1	8	17	25	2	135	6.8



Season Averages

Games played	20
Minutes/game	
Points/game	
FG Pct	
3FG Pct	
FT Pct	
Rebounds/game	5.7
Assists/game	
Turnovers/game	
Assist/turnover ratio	0.6
Steals/game	1.0
Blocks/game	0.3

Season Highs
Points
FG Made 9, vs. UIC (11/26/17)
FG Attempts16, at South Carolina (01/16/18)
3FG Made 4, twice, last vs. MISSISSIPPI STATE (01/23/18)
3FG Attempts8, at South Carolina (01/16/18)
FT Made8, at South Carolina (01/16/18)
FT Attempts. 10, twice, last at South Carolina (01/16/18)
Rebounds 11, at LSU (01/03/18)
Assists4, 3x, last vs. VIRGINIA TECH (12/16/17)
Steals 4, vs. UTAH VALLEY (11/10/17)
Blocks1, 6x, last atTennessee (01/06/18)
Minutes

Career Highs

Points	
FG Made	
FG Attempts	16, at South Carolina (01/16/18)
3FG Made 4, twice, la	ast vs. MISSISSIPPI STATE (01/23/18)
3FG Attempts	8, at South Carolina (01/16/18)
FT Made	8, at South Carolina (01/16/18)
FT Attempts. 10, twice	, last at South Carolina (01/16/18)
Rebounds	
Assists4, 3x,	last vs. VIRGINIA TECH (12/16/17)
Steals	4, vs. UTAH VALLEY (11/10/17)
Blocks	1, 6x, last atTennessee (01/06/18)
Minutes	39, at South Carolina (01/16/18)

Kevin **Knox**

Freshman • F • 6-9 • 215 lbs • Tampa, Fla. Tampa Catholic • Undeclared/Exploratory Studies in Agriculture



Bio Blast

- Leads the team in scoring (14.6 per game) and 3-pointers made (29)
- Tied for second on the team in rebounding (5.7 per game)
- Has scored in double figures in all but five games
- Has a team-best two double-doubles and five 20-point games
- Hit UK's only 3-pointer of the game at South Carolina, extending UK's streak of consecutive games with a 3-pointer to 1,031
- Scored nine of the team's final 15 points in the win at Vanderbilt
- Preseason All-SEC pick by the league's coaches (first team) and media (second team)
 Preseason watch list for three national player of the year awards: the Naismith Trophy, the Oscar
- Robertson Trophy and the Wooden Award
- On the preseason watch list for the Julius Erving Award, presented annually by the Naismith Memorial Basketball Hall of Fame to the nation's top small forward
- 2017 Mr. Florida Basketball scored 2,760 total points in his high-school career
- 2017 Naismith High School All-America Second Team selection
- Won two gold medals with USA Basketball at the 2015 FIBA Americas U16 Championship and the 2016 FIBA U17 World Cup

													G	d	me	2-k	3y	-0	an	ne
				Tota	1	3-Poin	iters	Free th	rows		Rebou	nds								
Opponent	Date	gs	min	fg-fga	pct	3fg-fga	pct	ft-fta	pct	off	def	tot	avg	pf	а		blk	stl	pts	avg
UTAH VALLEY	11/10/17	*	37	3-13	.231	1-4	.250	5-6	.833	2	4	6	6.0	3	4	2	1	4	12	12.0
VERMONT	11/12/17	*	35	3-10	.300	1-4	.250	4-4	1.000	0	8	8	7.0	2	1	2	0	0	11	11.5
vs #4/3 Kansas	11/14/17	*	37	8-13	.615	3-6	.500	1-2	.500	2	5	7	7.0	0	0	1	1	2	20	14.3
ETSU	11/17/17	*	34	6-13	.462	4-7	.571	1-4	.250	0	10	10	7.8	3	2	6	1	0	17	15.0
TROY	11/20/17	*	35	7-12	.583	1-3	.333	2-5	.400	1	4	5	7.2	2	1	2	0	1	17	15.4
FORT WAYNE	11/22/17	*	35	4-10	.400	1-3	.333	2-2	1.000	0	2	2	6.3	1	3	1	0	0	11	14.7
UIC	11/26/17	*	33	9-13	.692	0-4	.000	7-10	.700	0	2	2	5.7	1	1	2	1	1	25	16.1
HARVARD	12/2/17	*	36	7-13	.538	2-7	.286	4-4	1.000	2	5	7	5.9	2	1	3	1	1	20	16.6
vs Monmouth	12/9/17	*	31	1-9	.111	1-5	.200	1-2	.500	1	4	5	5.8	2	4	7	0	1	4	15.2
RV/RV VIRGINIA TECH	12/16/17	*	35	7-15	.467	2-5	.400	5-6	.833	2	3	5	5.7	2	4	2	0	1	21	15.8
vs UCLA	12/23/17	*	35	6-12	.500	2-5	.400	1-2	.500	0	5	5	5.6	4	3	4	0	2	15	15.7
RV/RV LOUISVILLE	12/29/17	*	17	2-8	.250	0-3	.000	4-5	.800	0	7	7	5.8	5	0	2	0	0	8	15.1
GEORGIA	12/31/17	*	28	2-10	.200	1-4	.250	2-3	.667	1	3	4	5.6	3	3	1	0	1	7	14.5
at LSU	01/03/18	*	35	7-12	.583	2-3	.667	0-0	.000	2	9	11	6.0	1	1	2	0	0	16	14.6
at #23/22 Tennessee	01/06/18	*	31	1-9	.111	0-5	.000	4-4	1.000	0	5	5	5.9	4	0	2	1	0	6	14.0
TEXAS A&M	01/09/18	*	25	5-5	1.000	2-2	1.000	3-4	.750	0	2	2	5.7	2	0	4	0	0	15	14.1
at Vanderbilt	01/13/18	*	28	5-9	.556	0-2	.000	7-7	1.000	1	3	4	5.6	2	1	1	0	1	17	14.2
at South Carolina	01/16/18	*	39	6-16	.375	1-8	.125	8-10	.800	1	7	8	5.7	3	2	1	0	2	21	14.6
FLORIDA	01/20/18	*	25	4-10	.400	1-4	.250	0-0	.000	0	4	4	5.6	3	1	3	0	1	9	14.3
MISSISSIPPI STATE	01/23/18	*	36	5-6	.833	4-4	1.000	5-6	.833	1	5	6	5.7	1	1	4	0	2	19	14.6
Totals		20	647	98-218	.450	29-88	.330	66-86	.767	16	97	113	5.7	46	33	52	6	20	291	14.6

Games played: 20 Minutes/game: 32.3 Points/game: 14.6 FG Pct: 45.0 3FG Pct: 33.0 FT Pct: 76.7

Rebounds/game: 5.7 Assists/game: 1.7 Turnovers/game: 2.6 Assist/turnover ratio: 0.6 Steals/game: 1.0 Blocks/game: 0.3

			Superlatives
Seaso	n Stats	Career Stats	
10+ points	15	10+ points	15
20+ points	5	20+ points	5
3+ assists	6	3+ assists	6
3+ steals	1	3+ steals	1
10+ rebounds	2	10+ rebounds	2
Double-doubles	2	Double-doubles	2
Dunks	10	Dunks	10

Career Statistics GP-GS FG-FGA Pct 3FG-FGA Pct FT-FTA Pct Off-Def-Tot-Avg PF-FO то Blk Stl Pts Avg Min-Avg Ast Year 2017-18 20-20 647-32.3 98-218 .450 29-88 .330 66-86 .767 16-97-113-5.7 46-1 33 52 6 20 291 14.6 TOTAL 20-20 647-32.3 98-218 .450 29-88 .330 66-86 .767 16-97-113-5.7 46-1 33 52 20 291 14.6 6

Jonny David



Junior • G • 6-2 • 183 lbs • Pittsburgh

Mt. Lebanon • Kinesiology

Bio Blast

- Logged his first action of the season against Fort Wayne and UIC
- Played in all three exhibition games, scoring against Thomas More
- Appeared in seven games as a sophomore, totaling five points
- Appeared in 11 games during his freshman campaign
- SEC Academic Honor Roll member the past two years
- Dean's List in fall 2016
- 1,000-point scorer in high school
- His father was a letterwinner at the University of Pittsburgh while head coach John Calipari was an assistant coach

					0.0.1.1	- 1	5	-		0.1									
			Tota	al	3-Point	ers	Free th	OWS		Rebour									
Opponent	Date	gs min	fg-fga	pct	3fg-fga	pct	ft-fta	pct	off	def	tot	avg	pf	а	t/o	blk	stl	pts	а
UTAH VALLEY	11/10/17	dnp	-	-	-	-	-	-	-	-	-	-	-	-	-	-	-	-	
VERMONT	11/12/17	dnp	-	-	-	-	-	-	-	-	-	-	-	-	-	-	-	-	
vs #4/3 Kansas	11/14/17	dnp	-	-	-	-	-	-	-	-	-	-	-	-	-	-	-	-	
ETSU	11/17/17	dnp	-	-	-	-	-	-	-	-	-	-	-	-	-	-	-	-	
TROY	11/20/17	dnp	-	-	-	-	-	-	-	-	-	-	-	-	-	-	-	-	
FORT WAYNE	11/22/17	1	0-0	.000	0-0	.000	0-0	.000	0	0	0	0.0	0	0	0	0	0	0	(
UIC	11/26/17	2	0-0	.000	0-0	.000	0-0	.000	0	0	0	0.0	1	0	2	0	0	0	1
HARVARD	12/2/17	dnp	-	-	-	-	-	-	-	-	-	-	-	-	-	-	-	-	
vs Monmouth	12/9/17	0	0-0	.000	0-0	.000	0-0	.000	0	0	0	0.0	0	0	0	0	0	0	(
RV/RV VIRGINIA TECH	12/16/17	dnp	-	-	-	-	-	-	-	-	-	-	-	-	-	-	-	-	
vs UCLA	12/23/17	dnp		-	-	-	-	-	-	-	-	-	-	-	-	-	-	-	
RV/RV LOUISVILLE	12/29/17	1	0-0	.000	0-0	.000	0-0	.000	0	0	0	0.0	0	0	0	0	0	0	(
GEORGIA	12/31/17	dnp	-	-	-	-	-	-	-	-	-	-	-	-	-	-	-	-	
at LSU	01/03/18	dnp	-	-	-	-	-	-	-	-	-	-	-	-	-	-	-	-	
at #23/22 Tennessee	01/06/18	dnp		-		-		-		-	-	-	-	-	-	-			
TEXAS A&M	01/09/18	dnp	-	-	-	-	-	-	-	-	-	-	-	-	-	-	-	-	
at Vanderbilt	01/13/18	dnp		-		-		-		-	-	-	-	-	-	-			
at South Carolina	01/16/18	dnp	-	-	-	-	-	-	-	-	-	-	-	-	-	-	-	-	
FLORIDA	01/20/18	dnp		-		-		-		-	-	-	-	-	-	-			
MISSISSIPPI STATE	01/23/18	dnp	-	-	-	-	-	-	-	-	-	-	-	-	-	-	-	-	
Totals		0 4	0-0	.000	0-0	.000	0-0	.000	0	0	0	0.0	1	0	2	0	0	0	(

Games played: 4 Minutes/game: 1.0

Career Highs

Season Highs

Points	7)
FG Made1, vs. TEXAS A&M (1/3/1	7)
FG Attempts 1, four times, last vs. TEXAS A&M (1/3/1	7)
3FG Made1, vs. TEXAS A&M (1/3/1	7)
3FG Attempts1, three times, last vs. TEXAS A&M (1/3/1	7)
FT Made2, twice, last vs. TEXAS A&M (1/3/1	7)
FT Attempts 2, three times, last vs. TEXAS A&M (1/3/1	7)
Rebounds	
Assists	
Steals	
Blocks	
Minutes	5)

ENTUCKY

Games played 4 Minutes/game 1.0 Points/game FG Pct. 3FG Pct FT Pct..... Rebounds/game Assists/game.....

Turnovers/game0.5 Assist/turnover ratio Steals/game..... Blocks/game

Points..... FG Made FG Attempts 3FG Made 3FG Attempts FT Made..... FT Attempts Rebounds Assists.....

Steals.....

Blocks Minutes 2, vs. UIC (11/26/17)

Season Averages

			Superlatives							
Seas	on Stats	Ca	Career Stats							
10+ points	-	10+ points	-							
20+ points	-	20+ points	-							
3+ assists	-	3+ assists	-							
3+ steals	-	3+ steals	-							
10+ rebounds	-	10+ rebounds	-							
Double-doubles	-	Double-doubles	-							
Dunks	-	Dunks	-							

	Career Statistics															
Year	GP-GS	Min-Avg	FG-FGA	Pct	3FG-FGA	Pct	FT-FTA	Pct	Off-Def-Tot-Avg	PF-FO	Ast	то	Blk	Stl	Pts	Avg
2015-16	11-0	11-1.0	0-2	.00	0-2	.000	2-2	1.000	0-0-0-0.0	1-0	0	1	0	0	2	0.2
2016-17	7-0	11-1.6	1-2	.500	1-1	1.000	2-4	.500	0-0-0-0.0	0-0	0	3	0	0	5	0.7
2017-18	4-0	4-1.0	0-0	.000	0-0	.000	0-0	.000	0-0-0-0.0	1-0	0	2	0	0	0	0.0
TOTAL	22-0	26-1.2	1-4	.250	1-3	.333	4-6	.667	0-0-0-0.0	2-0	0	6	0	0	7	0.3



Season Averages

Games played	7
Minutes/game	
Points/game	
FG Pct	
3FG Pct	0.0
FT Pct	
Rebounds/game	0.1
Assists/game	0.1
Turnovers/game	0.1
Assist/turnover ratio	1.0
Blocks/game:	

Season Highs
Points
FG Made
FG Attempts 1, 5x, last at South Carolina (01/16/18)
3FG Made
3FG Attempts 1, 5x, last at South Carolina (01/16/18)
FT Made
FT Attempts
Rebounds1, vs. Monmouth (12/09/17)
Assists1, vs. LOUISVILLE (12/29/17)
Steals
Blocks
Minutes 6, last vs. Monmouth (12/09/17)

Career Highs

Points	

Brad Calipari

Sophomore • G • 6-0 • 176 lbs • Franklin Lakes, N.J.

MacDuffie School • Pre-Marketing

Bio Blast

- Pronunciation: cal-uh-PEAR-ee
- Has played limited minutes in seven games this season, but did see significant action vs. Texas A&M and at South Caroina
- Notched an assist at the end of the game vs. Louisville
- Played in all three exhibtion games, scoring a 3-pointer against Centre College
- Part of an international basketball trip with Global Sports Academy in Croatia
- Averaged 14.3 points, 6.5 assists and 3.3 rebounds a game in four games on the trip
- Played in 15 games scoring eight points as a freshman
- Spent two seasons at MacDuffie after starting his high-school career at Lexington Christian Academy
- Developed into a sharpshooter during his final season at MacDuffie, where he shot a team-high 47
 percent from behind the 3-point line
- Averaged 15.3 points, 3.6 assists and 2.6 rebounds per game as a senior
- Finished his career as a 1,000-point scorer

												G	a	m	2-	By	-G	an	ne
			Tota		3-Point	ers	Free th	rows		Rebour	nds	1							
Opponent	Date c	as min	fg-fga	pct	3fq-fqa	pct	ft-fta	pct	off	def	tot	avg	pf	а	t/o	blk	stl	pts	avq
UTAH VALLEY	11/10/17	dnp	-	-	-	-	-	-	-	-	-	-	-	-	-	-	-	-	
VERMONT	11/12/17	dnp	-	-	-	-	-	-	-	-	-	-	-	-	-	-	-	-	
vs #4/3 Kansas	11/14/17	dnp	-	-	-	-	-	-	-	-	-	-	-	-	-	-	-	-	
ETSU	11/17/17	dnp	-	-	-	-	-	-	-	-	-	-	-	-	-	-	-	-	
TROY	11/20/17	2	0-0	.000	0-0	.000	0-0	.000	0	0	0	0.0	0	0	0	0	0	0	0.0
FORT WAYNE	11/22/17	3	0-1	.000	0-1	.000	0-0	.000	0	0	0	0.0	0	0	1	0	0	0	0.0
UIC	11/26/17	3	0-1	.000	0-1	.000	0-0	.000	0	0	0	0.0	0	0	0	0	0	0	0.0
HARVARD	12/2/17	dnp	-	-	-	-	-	-	-	-	-	-	-	-	-	-	-	-	
vs Monmouth	12/9/17	6	0-1	.000	0-1	.000	0-0	.000	0	1	1	0.3	0	0	0	0	0	0	0.0
RV/RV VIRGINIA TECH	12/16/17	dnp	-	-	-	-	-	-	-	-	-	-	-	-	-	-	-	-	
vs UCLA	12/23/17	dnp	-	-	-	-	-	-	-	-	-	-	-	-	-	-	-	-	
RV/RV LOUISVILLE	12/29/17	2	0-0	.000	0-0	.000	0-0	.000	0	0	0	0.2	0	1	0	0	0	0	0.0
GEORGIA	12/31/17	dnp	-	-	-	-	-	-	-				-	-	-	-	-	-	
at LSU	01/03/18	dnp	-	-	-	-	-	-	-	-	-	-	-	-	-	-	-	-	
at #23/22 Tennessee	01/06/18	dnp	-	-	-	-	-	-	-				-	-	-	-	-	-	
TEXAS A&M	01/09/18	3	0-1	.000	0-1	.000	0-0	.000	0	0	0	0.2	0	0	0	0	0	0	0.0
at Vanderbilt	01/13/18	dnp	-	-	-	-	-	-	-				-	-	-	-	-	-	
at South Carolina	01/16/18	4	0-1	.000	0-1	.000	0-0	.000	0	0	0	0.1	0	0	0	0	0	0	0.0
FLORIDA	01/20/18	dnp	-	-	-	-	-	-	-	-	-	-	-	-	-	-	-	-	
MISSISSIPPI STATE	01/23/18	dnp	-	-	-	-	-	-	-	-	-	-	-	-	-	-	-	-	
Totals		0 23	0-5	.000	0-5	.000	0-0	.000	0	1	1	0.1	0	1	1	0	0	0	0.0
Games played: 7						Re	bounds/	game: 0.1	1										

Minutes/game: 3.3 FG Pct: 0.0 3FG Pct: 0.0 Assists/game: 0.1 Turnovers/game: 0.1 Assist/turnover ratio: 1.0

			Superlatives
Sea	son Stats		Career Stats
10+ points	-	10+ points	-
20+ points	-	20+ points	-
8+ assists	-	3+ assists	-
+ steals	-	3+ steals	-
0+ rebounds	-	10+ rebounds	-
Double-doubles	-	Double-doubles	-
Dunks	-	Dunks	-

Career Statistics FG-FGA Pct 3FG-FGA Pct FT-FTA Off-Def-Tot-Avg PF-FO Blk Stl Year GP-GS Min-Avg Pct Ast TO Pts Avg .154 .167 2-5 .400 1-2-3-0.2 1 0 8 0.5 2016-17 15-0 45-3.0 2-13 2-12 3-0 1 2 2017-18 7-0 23-3.3 0-5 .000 0-5 .000. 0-0 .000 0-1-1-0.1 0-0 0 0 0 0.0 1 1 TOTAL 22-0 68-3.1 2-18 .111 2-17 .118 2-5 .400 1-3-4-0.2 3-0 2 3 1 0 8 0.4



Season Averages

Games played
Minutes/game
Points/game
FG Pct
3FG Pct
FT Pct
Rebounds/game
Assists/game
Turnovers/game
Assist/turnover ratio
Blocks/game:
-

Season Highs

Points
FG Made
FG Attempts
3FG Made
3FG Attempts
FT Made
FT Attempts
Rebounds
Assists
Steals
Blocks
Minutes

Career Highs

Points
FG Made
FG Attempts
3FG Made
3FG Attempts
FT Made
FT Attempts
Rebounds
Assists
Steals
Blocks
Minutes

			Superlatives
	Season Stats		Career Stats
10+ points	-	10+ points	-
20+ points	-	20+ points	-
3+ assists	-	3+ assists	-
3+ steals	-	3+ steals	-
10+ rebounds	-	10+ rebounds	-
Double-doubles	-	Double-doubles	-
Dunks	-	Dunks	-

						Career	Stati	istics							
Year 2017-18	GP-GS	Min-Avg	FG-FGA	Pct	3FG-FGA Pct	FT-FTA	Pct	Off-Def-Tot-Avg	PF-FO	Ast	то	Blk	Stl	Pts	Avg
TOTAL															

Jemarl **Baker**

Freshman • G • 6-4 • 182 lbs • Menifee, Calif. Eleanor Roosevelt • Undeclared/Exploratory Studies in Arts and Sciences



Bio Blast

- Pronunciation: like Jamal
- Underwent left knee surgery at the end of October and is expected to miss three months from the time of the surgery. Has begun working out
- Considered one of the premier shooters in the country whose range extends well beyond the college 3-point arc
- A consensus four-star prospect ranked among the top 100
- Averaged 17.1 points, 4.1 assists and 3.5 rebounds per game as a senior
- Led Roosevelt to its first-ever state title
- Honor-roll student in high school

Game-By-Game



Season Averages

Games played	8
Minutes/game	5.4
Points/game	1.0
FG Pct	
3FG Pct	
FT Pct	100.0
Rebounds/game	1.8
Assists/game	
Turnovers/game	0.4
Steals/game	0.4
Blocks/game:	0.1

Season right
Points4, twice, last vs. Monmouth (12/09/17)
FG Made 2, vs. UIC (11/26/17)
FG Attempts 2, twice, last vs. UIC (11/26/17)
3FG Made
3FG Attempts
FT Made2, vs. Monmouth (12/09/17)
FT Attempts2, vs. Monmouth (12/09/17)
Rebounds6, vs. Monmouth (12/09/17)
Assists
Steals2, vs. Monmouth (12/09/17)
Blocks1, vs. ETSU (11/17/17)
Minutes12, vs. Monmouth (12/09/17)

Career Highs

Points	4, 3x, last vs. Monmouth (12/09/17)
FG Made	2. twice, last. vs. UIC (11/26/17)
FG Attempts	
3FG Made	
3FG Attempts	
FT Made	2, vs. Monmouth (12/09/17)
FT Attempts2, tv	wice, last vs. Monmouth (12/09/17)
Rebounds	6, vs. Monmouth (12/09/17)
Assists	
Steals	2, vs. Monmouth (12/09/17)
Blocks1,	four times, last vs. ETSU (11/17/17)
Minutes	wice, last vs. Monmouth (12/09/17)

Tai Wynyard

RS-Sophomore • F • 6-10 • 250 lbs • Auckland, New Zealand Rangitoto College • Undergraduate Studies



Bio Blast

Pronunciation: tie WIN-yard

- Appeared in seven games in a row between Nov. 14 and Dec. 9. Missed time recently with a nagging back injury
- Played well in a season-high 12 minutes vs. Monmouth, trying his career high with four points while grabbing a career-high six boards. After the game, Calipari said of Wynyard: "One guy's misery is another guy's opportunity, and Tai was ready for his chance"
- Suited up for New Zealand at the 2017 FIBA U19 World Cup
- Averaged team highs in points (13.8) and rebounds (9.2) in six games for the Junior Tall Blacks
- Made 15 appearances in his redshirt freshman campaign
- Scored 11 points, had 13 rebounds and three blocks, while averaging 3.6 minutes a game
- Redshirted after enrolling midyear during the 2015-16 season
- Played for the New Zealand National Team in the FIBA 3-on-3 World Championships for a secondstraight year this summer
- Was the most valuable player in the 3-on-3 tournament in 2015 when he lead New Zealand to a

												C	a	m	e-l	By	-G	ar	ne
			Tot	al	3-Point	ters	Free th	rows		Rebou	nds	1							
Opponent	Date gs	min	fg-fga	pct	3fg-fga	pct	ft-fta	pct	off	def	tot	avg	pf	а	t/o	blk	stl	pts	avg
UTAH VALLEY	11/10/17	dnp	-	-	-	-	-	-	-	-	-	-	-	-	-	-	-	-	-
VERMONT	11/12/17	dnp	-	-	-	-	-	-	-	-	-	-	-	-	-	-	-	-	-
vs #4/3 Kansas	11/14/17	7	0-1	.000	0-0	.000	0-0	.000	0	0	0	0.0	1	0	0	0	0	0	0.0
ETSU	11/17/17	3	0-0	.000	0-0	.000	0-0	.000	0	1	1	0.5	1	0	0	1	0	0	0.0
TROY	11/20/17	3	0-2	.000	0-0	.000	0-0	.000	2	1	3	1.3	0	0	0	0	0	0	0.0
FORT WAYNE	11/22/17	4	0-0	.000	0-0	.000	0-0	.000	0	0	0	1.0	1	0	1	0	0	0	0.0
UIC	11/26/17	5	2-2	1.000	0-0	.000	0-0	.000	1	2	3	1.4	1	0	0	0	0	4	0.8
HARVARD	12/2/17	2	0-0	.000	0-0	.000	0-0	.000	0	0	0	1.2	0	0	0	0	0	0	0.7
vs Monmouth	12/9/17	12	1-1	1.000	0-0	.000	2-2	1.000	2	4	6	1.9	3	0	2	0	2	4	1.1
RV/RV VIRGINIA TECH	12/16/17	dnp	-	-	-	-	-	-	-	-	-	-	-	-	-	-	-	-	-
vs UCLA	12/23/17	dnp	-	-	-	-	-	-	-	-	-	-	-	-	-	-	-	-	-
RV/RV LOUISVILLE	12/29/17	dnp	-	-	-	-	-	-	-	-	-	-	-	-	-	-	-	-	-
GEORGIA	12/31/17	7	0-1	.000	0-0	.000	0-0	.000	1	0	1	1.8	1	0	0	0	1	0	1.0
at LSU	01/03/18	dnp	-	-	-	-	-	-	-	-	-	-	-	-	-	-	-	-	-
at #23/22 Tennessee	01/06/18	dnp	-	-	-	-	-	-	-	-	-	-	-	-	-	-	-	-	-
TEXAS A&M	01/09/18	dnp	-	-	-	-	-	-	-	-	-	-	-	-	-	-	-	-	-
at Vanderbilt	01/13/18	dnp	-	-	-	-	-	-	-	-	-	-	-	-	-	-	-	-	-
at South Carolina	01/16/18	dnp	-	-	-	-	-	-	-	-	-	-	-	-	-	-	-	-	-
FLORIDA	01/20/18	dnp	-	-		-	-	-	-	-	-	-	-	-	-	-	-	-	-
MISSISSIPPI STATE	01/23/18	dnp	-	-	-	-	-	-	-	-	-	-	-	-	-	-	-	-	-
Totals	0	43	3-7	.429	0-0	.000	2-2	1.000	6	8	14	1.8	8	0	3	1	3	8	1.0

Games played: 8 Minutes/game: 5.4 Points/game: 1.0 FG Pct: 42.9 FT Pct: 100.0 Rebounds/game: 1.8 Turnovers/game: 0.4 Steals/game: 0.4 Blocks/game: 0.1

			Superlatives
Sea	son Stats	0	areer Stats
10+ points	-	10+ points	-
20+ points	-	20+ points	-
8+ blocks	-	3+ blocks	-
8+ steals	-	3+ steals	-
LO+ rebounds	-	10+ rebounds	-
Double-doubles	-	Double-doubles	-
Dunks	1	Dunks	1

Career Statistics

Year	GP-GS	Min-Avg	FG-FGA	Pct	3FG-FGA	Pct	FT-FTA	Pct	Off-Def-Tot-Avg	PF-FO	Ast	то	Blk	Stl	Pts	Avg
2016-17	15-0	54-3.6	5-6	.833	0-0	.000	1-3	.333	5-8-13-0.9	11-0	1	2	3	1	11	0.7
2017-18	8-0	43-5.4	3-7	.429	0-0	.000	2-2	1.000	6-8-14-1.8	8-0	0	3	1	3	8	1.0
TOTAL	23-0	97-4.2	8-13	.615	0-0	.000	3-5	.600	11-16-27-1.2	19-0	1	5	4	4	19	0.8



Season Averages

Games played	20
Minutes/game	
Points/game	
FG Pct	
3FG Pct	
FT Pct	
Rebounds/game	
Assists/game	
Turnovers/game	
Assist/turnover ratio	1.6
Steals/game	
Blocks/game	0.4

Season Highs
Points
FG Made9, vs. LOUISVILLE (12/29/17)
FG Attempts 16, twice, last at LSU (01/03/18)
3FG Made2, vs. Monmouth (12/09/17)
3FG Attempts4, vs. Monmouth (12/09/17)
FT Made 12, vs. GEORGIA (12/31/17)
FT Attempts 13, vs. GEORGIA (12/31/17)
Rebounds7, vs. TEXAS A&M (01/09/18)
Assists9, vs. Monmouth (12/09/17)
Steals 4, twice, last vs. FORT WAYNE (11/22/17)
Blocks2, twice, last vs. TEXAS A&M (01/09/18)
Minutes

Career Highs

Points	
FG Made	
FG Attempts	
3FG Made	2, vs. Monmouth (12/09/17)
3FG Attempts	4, vs. Monmouth (12/09/17)
FT Made	
FT Attempts	
Rebounds	7, vs. TEXAS A&M (01/09/18)
Assists	
Steals 4	4, twice, last vs. FORT WAYNE (11/22/17)
Blocks	.2, twice, last vs. TEXAS A&M (01/09/18)
Minutes	39, twice, last at Vanderbilt (01/13/18)

Shai Gilgeous-Alexander

Freshman • G • 6-6 • 180 lbs • Hamilton, Canada Hamilton Heights • Undeclared/Exploratory Studies in Agriculture



Bio Blast

Pronunciation: shay GILL-juss

- Has started in each of the past five games
- Leads the team in assists (87), steals (36), 3-point FG percentage (.423) and FT percentage (.824)
- Scored in double figures in 12 of the last 17 games and in seven of the last nine
- Has tallied at least three assists in all but three games this season
 Has at least four assists in nine of the last 10
- Named MVP of the Louisville game by the Bluegrass Sports Comission
- Followed up his career-high 24 points vs. Louisville with a second straight 20-point performance from off the bench vs. Georgia and then 18 at LSU.
- •First Wildcat to score 20 or more points off the bench since Deron Feldhause in January 1992 • Originally from Canada, Gilgeous-Alexander was a member of the 2016 Canadian Men's U18 Na-
- tional Team that captured the silver medal at the 2016 FIBA Americas U18 Championship • Considered a consensus top-50 prospect in the 2017 class and is ranked as high as No. 20 overall by
 - 247Sports
- Mom competed in track at Alabama and at the 1992 Summer Olympics for Canada

													C	a	m	6-	B	/- 0	a	me
				Total		3-Poin	ters	Free th	rows		Rebou	nds								
Opponent	Date	gs	min	fg-fga	pct	3fg-fga	pct	ft-fta	pct	off	def	tot	avg	pf	а	t/o	blk	stl	pts	avg
UTAH VALLEY	11/10/17	*	36	5-9	.556	1-2	.500	2-2	1.000	0	3	3	3.0	0	4	3	0	4	13	13.0
VERMONT	11/12/17		23	1-2	.500	0-0	.000	2-2	1.000	1	1	2	2.5	3	3	3	1	2	4	8.5
vs #4/3 Kansas	11/14/17		27	3-7	.429	0-1	.000	0-0	.000	0	4	4	3.0	3	3	6	0	3	6	7.7
ETSU	11/17/17		27	4-6	.667	1-1	1.000	1-1	1.000	1	1	2	2.8	1	6	2	0	2	10	8.3
TROY	11/20/17		27	2-5	.400	0-1	.000	2-2	1.000	0	5	5	3.2	1	2	3	0	1	6	7.8
FORT WAYNE	11/22/17		26	5-8	.625	0-0	.000	1-2	.500	1	2	3	3.2	3	4	2	0	4	11	8.3
UIC	11/26/17		28	6-10	.600	1-1	1.000	1-3	.333	1	4	5	3.4	3	6	2	0	2	14	9.1
HARVARD	12/2/17		28	2-8	.250	0-2	.000	8-8	1.000	1	3	4	3.5	0	3	2	1	2	12	9.5
vs Monmouth	12/9/17		32	4-8	.500	2-4	.500	5-6	.833	1	5	6	3.8	1	9	3	0	1	15	10.1
RV/RV VIRGINIA TECH	12/16/17	*	21	3-5	.600	1-1	1.000	2-2	1.000	0	0	0	3.4	3	1	0	0	2	9	10.0
vs UCLA	12/23/17		31	3-7	.429	0-2	.000	0-0	.000	1	2	3	3.4	2	5	1	0	1	6	9.6
RV/RV LOUISVILLE	12/29/17		33	9-16	.563	1-2	.500	5-6	.833	2	3	5	3.5	0	4	1	0	3	24	10.8
GEORGIA	12/31/17		33	4-9	.444	1-1	1.000	12-13	.923	3	2	5	3.6	0	4	1	2	3	21	11.6
at LSU	01/03/18		32	7-16	.438	1-2	.500	3-3	1.000	0	2	2	3.5	1	4	3	1	2	18	12.1
at #23/22 Tennessee	01/06/18		38	1-6	.167	0-0	.000	1-2	.500	2	1	3	3.5	0	6	5	0	2	3	11.5
TEXAS A&M	01/09/18	*	39	6-10	.600	0-0	.000	4-6	.667	1	6	7	3.7	1	5	3	2	1	16	11.8
at Vanderbilt	01/13/18	*	39	7-11	.636	1-1	1.000	7-10	.700	0	4	4	3.7	3	6	3	0	0	22	12.4
at South Carolina	01/16/18	*	28	3-9	.333	0-1	.000	0-0	.000	0	3	3	3.7	4	0	6	1	0	6	12.0
FLORIDA	01/20/18	*	35	4-12	.333	1-1	1.000	1-2	.500	0	4	4	3.7	2	6	4	0	1	10	11.9
MISSISSIPPI STATE	01/23/18	*	35	6-15	.400	0-3	.000	4-4	1.000	0	4	4	3.7	1	6	0	0	0	16	12.1
Totals		7	618	85-179	.475	11-26	.423	61-74	.824	15	59	74	3.7	32	87	53	8	36	242	12.1

Games played: 20 Minutes/game: 30.9 Points/game: 12.1 FG Pct: 47.5 3FG Pct: 42.3 FT Pct: 82.4 Rebounds/game: 3.7 Assists/game: 4.4 Turnovers/game: 2.7 Assist/turnover ratio: 1.6 Steals/game: 1.8 Blocks/game: 0.4

			Superlatives
Seasor	n Stats	Caree	r Stats
10+ points	13	10+ points	13
20+ points	3	20+ points	3
3+ assists	17	3+ assists	17
3+ steals	5	3+ steals	5
LO+ rebounds	-	10+ rebounds	-
Double-doubles	-	Double-doubles	-
Dunks	5	Dunks	5

Career Statistics GP-GS Min-Avg FG-FGA Pct 3FG-FGA Pct FT-FTA Pct Off-Def-Tot-Avg PF-FO Ast то Blk Stl Pts Avg Year 618-30.9 85-179 .475 61-74 .824 15-59-74-3.7 32-0 87 36 242 12.1 2017-18 20-7 11-26 .423 53 8 TOTAL 20-7 618-30.9 85-179 .475 11-26 .423 61-74 .824 15-59-74-3.7 32-0 87 53 8 36 242 12.1



Season Averages

Games played	
Minutes/game	
Points/game	
FG Pct	
3FG Pct	
FT Pct	60.5
Rebounds/game	5.2
Assists/game	
Turnovers/game	
Assist/turnover ratio	1.0
Steals/game	0.7
Blocks/game	1.2

Season Highs

Points	22, vs. MISSISSIPPI STATE (01/23/18)
FG Made	
FG Attempts	14, vs. VERMONT (11/12/17)
3FG Made	1, 4x, last at Vanderbilt (01/13/18)
3FG Attempts2,	4x, last vs. MISSISSIPPI STATE (01/23/18)
FT Made	10, vs. MISSISSIPPI STATE (01/23/18)
FT Attempts	14, vs. MISSISSIPPI STATE (01/23/18)
Rebounds	10, vs. VERMONT (11/12/17)
Assists	5, vs. VIRGINIA TECH (12/16/17)
Steals 3, twice,	last vs. MISSISSIPPI STATE (01/23/18)
Blocks4	, twice, last vs. Monmouth (12/09/17)
Minutes	

Career Highs

Points22, vs. MISSISSIPPI STATE (01/23/18)
FG Made
FG Attempts 14, vs. VERMONT (11/12/17)
3FG Made 1, 4x, last at Vanderbilt (01/13/18)
3FG Attempts2, 4x, last vs. MISSISSIPPI STATE (01/23/18)
FT Made10, vs. MISSISSIPPI STATE (01/23/18)
FT Attempts14, vs. MISSISSIPPI STATE (01/23/18)
Rebounds 10, vs. VERMONT (11/12/17)
Assists 5, vs. VIRGINIA TECH (12/16/17)
Steals 3, twice, last vs. MISSISSIPPI STATE (01/23/18)
Blocks4, twice, last vs. Monmouth (12/09/17)
Minutes

PJ Washington

Freshman • F • 6-7 • 236 lbs • Dallas Findlay Prep• Undeclared/Exploratory Studies in Communication



Bio Blast

- Coming off a career-high 22 points in the win Tuesday vs. Mississippi State
- Scored in double figures in six of seven. Has scored 10 or more in 10 of the last 14
- Two blocks behind Nick Richards for the team lead with 23
- Said to have lost 15 pounds in the two and a half weeks leading up to the Monmouth game, in which he had his first career 20-point game in addition to four blocks. Averaging 12.4 points since
- Posted a double-double against Vermont, the Wildcats' first of the season
- On the preseason watch list for the Karl Malone Award, presented annually by the Naismith Memorial Basketball Hall of Fame to the nation's top power forward
- Rated as high as the No. 12 overall prospect in the class of 2017 rankings by ESPN
- All-USA Boys Basketball Second Team
- Played in the 2017 McDonald's All American Game and the Jordan Brand Classic
- Won most valuable player honors at the inaugural Allen Iverson Roundball Classic
- Started all five games and averaged 10.0 points and 4.0 rebounds for the gold-medal winning 2016 USA Men's U18 National Team in Chile
- Suited up for Coach Calipari and Team USA at the 2017 FIBA U19 World Cup.

													C	a	m	e-	By	-G	an	ne
				Tota	ıl	3-Poin	ters	Free th	rows		Rebou	nds								
Opponent	Date	gs	min	fg-fga	pct	3fg-fga	pct	ft-fta	pct	off	def	tot	avg	pf	а	t/o	blk	stl	pts	avg
UTAH VALLEY	11/10/17	*	19	1-1	1.000	0-0	.000	3-6	.500	1	2	3	3.0	2	2	4	0	0	5	5.0
VERMONT	11/12/17	*	35	7-14	.500	0-0	.000	3-7	.429	2	8	10	6.5	2	2	2	1	0	17	11.0
vs #4/3 Kansas	11/14/17	*	24	0-3	.000	0-0	.000	2-2	1.000	0	2	2	5.0	3	3	4	4	0	2	8.0
ETSU	11/17/17	*	29	6-8	.750	0-0	.000	0-5	.000	5	3	8	5.8	5	4	6	1	0	12	9.0
TROY	11/20/17	*	22	2-4	.500	0-0	.000	0-0	.000	3	5	8	6.2	3	4	4	0	0	4	8.0
FORT WAYNE	11/22/17	*	25	2-5	.400	0-1	.000	3-8	.375	1	2	3	5.7	1	0	0	0	0	7	7.8
UIC	11/26/17	*	24	6-7	.857	0-0	.000	5-7	.714	1	4	5	5.6	3	4	1	1	0	17	9.1
HARVARD	12/2/17	*	18	1-2	.500	0-0	.000	1-2	.500	1	4	5	5.5	5	1	1	0	0	3	8.4
vs Monmouth	12/9/17	*	32	5-8	.625	1-2	.500	9-9	1.000	2	4	6	5.6	2	1	3	4	0	20	9.7
RV/RV VIRGINIA TECH	12/16/17	*	33	4-10	.400	1-2	.500	2-4	.500	2	3	5	5.5	1	5	2	1	1	11	9.8
vs UCLA	12/23/17	*	27	3-8	.375	0-1	.000	3-3	1.000	3	1	4	5.4	0	1	0	1	1	9	9.7
RV/RV LOUISVILLE	12/29/17		31	5-10	.500	0-1	.000	6-6	1.000	2	5	7	5.5	1	2	2	1	0	16	10.3
GEORGIA	12/31/17	*	15	2-5	.400	0-1	.000	3-6	.500	1	1	2	5.2	5	1	0	2	1	7	10.0
at LSU	01/03/18		36	8-11	.727	0-1	.000	2-4	.500	3	3	6	5.3	3	2	1	2	0	18	10.6
at #23/22 Tennessee	01/06/18		23	6-8	.750	0-1	.000	1-3	.333	0	3	3	5.1	1	1	2	2	3	13	10.7
TEXAS A&M	01/09/18	*	32	5-11	.455	1-2	.500	5-10	.500	1	3	4	5.1	4	3	0	0	2	16	11.1
at Vanderbilt	01/13/18		38	2-4	.500	1-1	1.000	5-8	.625	3	5	8	5.2	2	2	4	0	0	10	11.0
at South Carolina	01/16/18	*	33	2-3	.667	0-1	.000	6-10	.600	0	2	2	5.1	4	2	2	0	2	10	10.9
FLORIDA	01/20/18	*	28	3-10	.300	0-1	.000	0-0	.000	3	4	7	5.2	1	0	1	1	1	6	10.7
MISSISSIPPI STATE	01/23/18		31	6-10	.600	0-2	.000	10-14	.714	2	4	6	5.2	2	2	2	2	3	22	11.3
Totals		20	555	76-142	.535	4-17	.235	69-114	.605	36	68	104	5.2	50	42	41	23	14	225	11.3

Games played: 20 Minutes/game: 27.8 Points/game: 11.3 FG Pct: 53.5 3FG Pct: 23.5 FT Pct: 60.5

Rebounds/game: 5.2 Assists/game: 2.1 Turnovers/game: 2.1 Assist/turnover ratio: 1.0 Steals/game: 0.7 Blocks/game: 1.2

			Superlatives
Seaso	n Stats	Career Stats	
10+ points	12	10+ points	12
20+ points	2	20+ points	2
3+ blocks	2	3+ blocks	2
3+ assists	6	3+ assists	6
10+ rebounds	1	10+ rebounds	1
Double-doubles	1	Double-doubles	1
Dunks	18	Dunks	18

	Career Statistics															
Year	GP-GS	Min-Avg	FG-FGA	Pct	3FG-FGA	Pct	FT-FTA	Pct	Off-Def-Tot-Avg	PF-FO	Ast	то	Blk	Stl	Pts	Avg
2017-18	20-20	555-27.8	76-142	.535	4-17	.235	69-114	.605	36-68-104-5.2	50-3	42	41	23	14	225	11.3
TOTAL	20-20	555-27.8	76-142	.535	4-17	.235	69-114	.605	36-68-104-5.2	50-3	42	41	23	14	225	11.3

PLAYER BIOS



Season Averages

Games played	4
Minutes/game	0.8
Points/game	
FG Pct	
3FG Pct.	
FT Pct	
Rebounds/game	
Assists/game	
Turnovers/game	
Assist/turnover ratio	
Steals/game	
Blocks/game	

Season Highs

Career Highs

Points
FG Made
FG Attempts1, vs. Arizona St. (11/28/16)
3FG Made
3FG Attempts
FT Made
FT Attempts
Rebounds1, vs. DUQUESNE (11/20/16)
Assists1, vs. DUQUESNE (11/20/16)
Steals
Blocks
Minutes2, three times, last vs. TEXAS A&M (1/3/7)

Dillon Pulliam

RS-Junior • G • 6-3 • 195 lbs • Cynthiana, Ky.



Transylvania University • Computer Engineering

Bio Blast

- Made his first two appearances of the season in consecutive games at the end of November, against Fort Wayne and UIC
- Made six appearances during the 2016-17 season
- Sat out the 2015-16 season due to NCAA transfer rules
- Played his freshman season at Transylvania University where he averaged 4.8 points and 3.4 rebounds per game
- SEC Academic Honor Roll member
- Dean's List for the fall 2016 and spring 2017 semesters
- Took a mission trip to Belize during summer 2016 with Sports Reach

Game-By-Game UTAH VALLEY VERMONT 11/10/17 11/12/17 dnp dnp dnp dnp 11/14/17 11/17/17 11/20/17 vs #4/3 Kansas ETSU TROY dnp FORT WAYNE UIC HARVARD 11/22/17 11/26/17 0-0 0-0 .000 .000 0-0 0-0 .000 .000 0-0 0-0 .000 .000 0.0 0.0 0.0 1 0 0 0 0 0 0 0 0 0 0 0 0 0 0 0 0 12/2/17 dnp 0 vs Monmouth RV/RV VIRGINIA TECH 0-0 0 0 0 0 0.0 12/9/17 .000 0-0 .000 0-0 .000 0 0 0 0.0 0 0 12/16/17 12/23/17 dnp vs UCLA RV/RV LOUISVILLE GEORGIA at LSU dnp 1 12/29/17 12/31/17 01/03/18 0 0 0.0 0 0 0 0 0 0-0 .000 0-0 .000 0-0 .000 0 0 0.0 dnp . . dnp dnp dnp at #23/22 Tennessee TEXAS A&M 01/06/18 01/09/18 01/13/18 at Vanderbilt dnp dnp at South Carolina FLORIDA MISSISSIPPI STATE 01/16/18 01/20/18 dnp 01/23/18 dnp 3 Totals 0-0 .000 0-0 .000 0-0 .000 0 0 0 0.0 0 0 0 0 0 0 0.0

Games played: 4 Minutes/game: 0.8

			Superlatives
Seas	on Stats	Car	eer Stats
10+ points	-	10+ points	-
20+ points	-	20+ points	-
3+ assists	-	3+ assists	-
3+ steals	-	3+ steals	-
10+ rebounds	-	10+ rebounds	-
Double-doubles	-	Double-doubles	-
Dunks	-	Dunks	-

Career Statistics																
Year	GP-GS	Min-Avg	FG-FGA	Pct	3FG-FGA	Pct	FT-FTA	Pct	Off-Def-Tot-Avg	PF-FO	Ast	то	Blk	Stl	Pts	Avg
2016-17	6-0	8-1.3	0-1	.000	0-0	.000	0-0	.000	0-1-1-0.2	0-0	1	1	0	0	0	0.0
2017-18	4-0	3-0.8	0-0	.000	0-0	.000	0-0	.000	0-0-0-0.0	0-0	0	0	0	0	0	0.0
TOTAL	10-0	11-1.1	0-1	.000	0-0	.000	0-0	.000	0-1-1-0.1	0-0	1	1	0	0	0	0.0

PLAYER BIOS



Season Averages

Games played	20
Minutes/game	22.6
Points/game	6.6
FG Pct	
3FG Pct	40.0
FT Pct	
Rebounds/game	5.8
Assists/game	0.7
Turnovers/game	
Assist/turnover ratio	0.5
Steals/game	0.9
Blocks/game	

Season Highs

Points	
	6, vs. UCLA (12/23/17)
FG Attempts	13, vs. UTAH VALLEY (11/10/17)
3FG Made	3, twice, last at Tennessee (01/06/18)
3FG Attempts	5, vs. GEORGIA (12/31/17)
FT Made	
FT Attempts	
Rebounds	13, vs. UTAH VALLEY (11/10/17)
Assists	
Steals	
Blocks	3, twice, last vs. Monmouth (12/09/17)
Minutes	

Career Highs

Points	23, vs. LSU (2/7/17)
FG Made	7, vs. LSU (2/7/17)
FG Attempts	13, vs. UTAH VALLEY (11/10/17)
3FG Made	3, 5x, last at Tennessee (01/06/18)
3FG Attempts	8 vs. SOUTH CAROLINA (1/21/17)
FT Made	6, twice, last vs. LSU (2/7/17)
FT Attempts	7, vs. LSU (2/7/17)
Rebounds	
Assists	6, vs. CLEVELAND STATE (11/23/16)
Steals	
Blocks	3, 5x, last vs. Monmouth (12/09/17)
Minutes	

Wenyen Gabriel

Sophomore • F • 6-9 • 205 lbs • Manchester, N.H. Wilbraham & Monson Academy • Pre-Communication



Bio Blast

Du-Com

• Pronunciation: WHEN-yen

- Three back of Nick Richards for the team lead with 22 blocks this season
- · Had his eight-game streak of at least one made 3-point field goal snapped at Vanderbilt
- Grabbed 10 rebounds and hit two key 3-pointers in the SEC-opening win over Georgia
- Scored a season-high 16 points vs. UCLA, including a career-high-tying three 3s
- It was his most points since his career-high 23 vs. LSU on Feb. 7, 2017
- Averaging 5.8 rebounds per game, most on the team (minimum five games played)
 Grabbed a team-high 13 rebounds and tied for the team high with three blocks vs. Utah Valley
- Leading returner for the Wildcats. Top returner in terms of minutes, scoring, rebounds, assists, blocks and steals
- Appeared in 38 games, making 23 starts as a freshman
- Recorded a double-double with 11 points and 10 rebounds in the exhibition win vs. Thomas More
- Transformed his body in the offseason with added muscle
- Had a career-high 23 points, tying his personal bests for 3-pointers made (three) and free throws made (six) to go along with eight rebounds vs. LSU last season

													u	ar	ne		зу	-u	an	le
				Tota		3-Poin	ters	Free th	rows		Rebou	nds								
Opponent	Date	gs	min	fg-fga	pct	3fg-fga	pct	ft-fta	pct	off	def	tot	avg	pf	а	t/o	blk	stl	pts	avg
UTAH VALLEY	11/10/17		23	3-13	.231	1-4	.250	0-0	.000	6	7	13	13.0	3	3	0	3	1	7	7.0
VERMONT	11/12/17		20	1-2	.500	0-1	.000	0-0	.000	0	2	2	7.5	3	1	1	1	0	2	4.5
vs #4/3 Kansas	11/14/17		18	1-3	.333	0-1	.000	1-2	.500	0	2	2	5.7	3	0	1	1	1	3	4.0
ETSU	11/17/17		18	2-4	.500	1-2	.500	0-1	.000	1	3	4	5.3	1	1	0	1	0	5	4.3
TROY	11/20/17		27	3-5	.600	1-2	.500	5-6	.833	1	5	6	5.4	2	1	1	2	0	12	5.8
FORT WAYNE	11/22/17		19	3-4	.750	1-2	.500	2-5	.400	2	8	10	6.2	1	1	4	0	1	9	6.3
UIC	11/26/17		23	1-4	.250	1-3	.333	0-0	.000	1	3	4	5.9	3	2	0	2	1	3	5.9
HARVARD	12/2/17		22	1-3	.333	0-0	.000	3-4	.750	0	2	2	5.4	1	0	1	2	3	5	5.8
vs Monmouth	12/9/17		23	3-5	.600	1-3	.333	1-3	.333	1	3	4	5.2	3	0	0	3	1	8	6.0
RV/RV VIRGINIA TECH	12/16/17		21	3-5	.600	1-2	.500	0-0	.000	3	6	9	5.6	3	0	2	0	1	7	6.1
vs UCLA	12/23/17		26	6-10	.600	3-4	.750	1-2	.500	6	0	6	5.6	3	0	1	1	2	16	7.0
RV/RV LOUISVILLE	12/29/17		23	1-2	.500	1-1	1.000	0-0	.000	2	5	7	5.8	2	1	2	2	0	3	6.7
GEORGIA	12/31/17		34	2-9	.222	2-5	.400	0-0	.000	3	7	10	6.1	4	0	3	1	1	6	6.6
at LSU	01/03/18		22	1-3	.333	1-3	.333	1-2	.500	1	3	4	5.9	3	1	0	0	3	4	6.4
at #23/22 Tennessee	01/06/18		19	4-5	.800	3-4	.750	0-1	.000	0	1	1	5.6	5	1	1	0	1	11	6.7
TEXAS A&M	01/09/18		32	1-5	.200	1-4	.250	0-0	.000	0	3	3	5.4	4	0	3	0	1	3	6.5
at Vanderbilt	01/13/18		29	3-8	.375	0-4	.000	1-4	.250	2	7	9	5.6	2	1	1	2	1	7	6.5
at South Carolina	01/16/18		15	1-1	1.000	0-0	.000	1-1	1.000	1	5	6	5.7	5	0	1	1	0	3	6.3
FLORIDA	01/20/18		19	4-6	.667	1-3	.333	1-1	1.000	1	6	7	5.7	3	0	2	0	0	10	6.5
MISSISSIPPI STATE	01/23/18		19	3-6	.500	1-2	.500	0-0	.000	3	3	6	5.8	4	0	0	0	0	7	6.6
Totals		0	452	47-103	.456	20-50	.400	17-32	.531	34	81	115	5.8	58	13	24	22	18	131	6.6

Games played: 20 Minutes/game: 22.6 Points/game: 6.6 FG Pct: 45.6 3FG Pct: 40.0 FT Pct: 53.1 Rebounds/game: 5.8 Assists/game: 0.7 Turnovers/game: 1.2 Assist/turnover ratio: 0.5 Steals/game: 0.9 Blocks/game: 1.1

			Superlatives
Seaso	n Stats	Career Stats	
10+ points	4	10+ points	11
20+ points	-	20+ points	1
3+ blocks	2	3+ blocks	5
3+ steals	2	3+ steals	3
10+ rebounds	3	10+ rebounds	5
Double-doubles	-	Double-doubles	1
Dunks	2	Dunks	7

Career Statistics

Year	GP-GS	Min-Avg	FG-FGA	Pct	3FG-FGA	Pct	FT-FTA	Pct	Off-Def-Tot-Avg	PF-FO	Ast	то	Blk	Stl	Pts	Avg
2016-17	38-23	676-17.8	60-148	.405	20-63	.317	34-55	.618	61-123-184-4.8	91-2	26	29	34	11	174	4.6
2017-18	20-0	452-22.6	47-103	.456	20-50	.400	17-32	.531	34-81-115-5.8	58-2	13	24	22	18	131	6.6
TOTAL	58-23	1128-19.4	107-251	.426	40-113	.354	51-87	.586	95-204-299-5.2	149-4	39	53	56	29	305	5.3

GAME ONE #5/4 KENTUCKY 73, UTAH VALLEY 63

Ut	ah Valley 63 • 0-1														
			Total	3-Ptr			ound	ds .							
••	Player		FG-FGA	FG-FGA	FT-FTA	Off	Def 1	Tot	PF	TP	Α	то	Blk	StI	Mir
00	Manyang, Akolda	с	3-4	0-0	0-3	3	4	7	3	6	1	2	5	0	23
02	Toolson, Jake	9	3-9	1-1	4-4	1	2	3	3	11	2	2	0	2	22
03	Randolph, Brandon	9	4-7	1-2	1-2	1	1	2	2	10	7	- 4	0	2	35
11	Toolson, Conner	9	3-11	2-9	2-2	0	2	2	4	10	1	2	0	1	34
25	Oqbe, Kenneth	q	4-10	1-4	3-5	2	5	7	2	12	0	3	1	0	3
01	Calvert, Cory		0-0	0-0	0-0	0	0	0	0	0	0	1	0	0	
10	Nakwaasah, Ben		1-5	0-1	2-2	1	1	2	4	- 4	1	2	0	1	20
12	Tahvanainen, Joonas		0-0	0-0	0-0	0	0	0	0	0	0	0	0	0	
22	Neilson, Isaac		5-10	0-1	0-0	3	5	8	2	10	0	1	2	2	2
	Team					5	3	8				3			
	Totals		23-56	5-18	12-18	16	23	39	20	63	12	20	8	8	20
	r % 1st Half: 8-8 100.0 ntucky 73 • 1-0	2nd	i half: 4-		9% Gan		2-18		.7%						2,2
			Total	3-Ptr			ound								
	Player				FT-FTA		Def '			TP	Α	TO		StI	Mit
04	Richards, Nick	f	4-7	0-0	2-3	2	1	3	3	10	0	2	3	1	24
05	Knox, Kevin	f	3-13	1-4	5-6	2	4	6	3	12	- 4	2	1	- 4	3
25	Washington, PJ	f	1-1	0-0	3-6	1	2	3	2	5	2	4	0	0	19
03	Diallo, Hamidou	9	8-16	2-4	0-0	2	3	5	2	18	3	1	0	0	2!
22	Gilgeous-Alexander	q	5-9	1-2	2-2	0	3	3	0	13	4	3	0	4	31
00	Green, Quade		0-4	0-1	4-4	2	0	2	1	4	1	1	0	1	2:
01	Killeya-Jones, Sacha		3-13	1-4	0-2	6		13	4	4	3	0	3	1	2
32	Gabriel, Wenyen		3-13	1-4	0-0	3	0	13	3	- 1	- 3	1	- 3	1	2.
_	Team Totals	_	26-66	5-15	16-23	18		38	18	73	17	14	8	11	20
	10LdIS	2	20-00 balf- 19				20		10	12	1/	14	0		201 Seadt
	5 % 1st Half: 2-8 25.0%			-7 42.9		ne: 2			.3%						ebou
F	7 % 1st Half: 9-11 81.8%	2nc	i half: 7-	12 58.3	5% Gan	ne: 1	6-23	69	.6%						4,1
lec Atte	cials: Joe Lindsay, Todd Aust hnical fouls: Utah Valley-Non indance: 19807		ntucky-No	ine.					In	0	_	2nd	B		
	h Valley	1st 34		53			Point		Paint	τ/	0 0	hanc	e Bri	ak	Benc
	itucky	25		73			UTVA	LLE	34 34	1		8 10	1	5	14 15
arg	FG - UTVALLEY 2nd-00:18, UK est lead - UTVALLEY by 12 2nd- ALLEY led for 17:08. UK led for	19:26	. UK by 14	2nd-06:29	i.)2:48.					core ti aad ch	ed -	5 tim	16.		

GAME FOUR **#7/4 KENTUCKY 78, ETSU 61**

ET	SU 61 • 1-2														
			Total	3-Ptr			oun								
	Player				FT-FTA					TP		TO		Stl	Mir
02			5-15	1-6	0-0	-4	1	5	2	11	1	2	1	0	29
33		£	1-2	0-0	2-4	7	2	9	2	- 4	1	1	1	1	23
01			2-11	0-4	2-2	2	2	- 4	1	6	6	5	0	2	38
11		9	2-12	2-9	0-0	1	0	1	3	6	1	3	0	0	20
12		9	1-6	1-4	1-2	1	1	2	2	- 4	2	2	0	1	18
00	Obi-Rapu, Kanayo		2-7	1-3	2-2	1	0	1	2	7	0	0	0	0	15
03	Hodges, Bo		0-0	0-0	0-0	0	1	1	1	0	0	1	0	1	
04	Williams, Jason		0-0	0-0	0-0	0	0	0	0	0	0	1	0	0	3
05	Jurkin, Peter		7-8	1-1	2-2	0	7	7	4	17	0	0	0	0	25
20	Harrison, James		0-3	0-0	0-2	0	0	0	0	0	0	0	0	0	- 4
24	Long, Jermaine Team		2-4	2-4	0-0	0	3	3	2	6	3	1	0	3	20
	Totals	12	22-68	8-31	9-14	19	18	37	19	61	14	16	2	8	200
F	T % 1st Half: 0-0 0.0% 2			13 15.4 14 64.3		1e: 1	8-31 ∋-14		.8%						2,2
F		nd h	Total	14 64.3 3-Ptr	1% Gan	Ret	€-14	64 ds	.3%						2,2
Ke	T% 1st Half: 0-0 0.0% 2 entucky 78 • 3-1 Player	nd h	Total G-FGA	14 64.3 3-Ptr FG-FGA	% Gan	Ret	9-14 oun Def	64 ds Tot	.3%	TP	А	то	Blk	Sti	2,2
F Ke	T % 1st Half: 0-0 0.0% 2 entucky 78 • 3-1 Player Richards, Nick	nd h	Total G-FGA	14 64.3 3-Ptr FG-FGA 0-0	FT-FTA 0-1	Ret Off	9-14 toun Def 3	64 ds Tot 3	.3%	2	0	0	0	Stl	2,2 Mir 11
F Ke	T % 1st Half: 0-0 0.0% 2 entucky 78 + 3-1 Player Richards, Nick Knox, Kevin	nd h	Total G-FGA 1-1 6-13	14 64.3 3-Ptr FG-FGA 0-0 4-7	% Gan FT-FTA 0-1 1-4	Ret Off 0	-14 boun Def 3 10	64 ds Tot 3 10	.3% PF 3 3	2 17	0	0	0	Sti 0	2,2 Min 11 34
F Ke 04 05	T % 1st Half: 0-0 0.0% 2 entucky 78 • 3-1 Player Richards, Nick Knox, Kevin Washington, PJ	f f	Total G-FGA 1-1 6-13 6-8	14 64.3 3-Ptr FG-FGA 0-0 4-7 0-0	FT-FTA 0-1 1-4 0-5	Ret Off 0 5	00000 00000 0000 00000 00000 00000 00000	64 ds Tot 3 10 8	.3% PF 3 3 5	2 17 12	0 2 4	0 6 6	0 1 1	Sti 0 0	2,2 Min 11 34 29
F Ke 04 05 25	T % Ist Half: 0-0 0.0% 2 mtucky 78 • 3-1 Player Richards, Nick Knox, Kevin Washington, PJ Green, Quade	f f	Total G-FGA 1-1 6-13 6-8 9-13	14 64.3 3-Ptr FG-FGA 0-0 4-7 0-0 3-5	FT-FTA 0-1 1-4 0-5 0-1	Ret Off 0 5 0	00000 00000 00000 00000 000000 00000000	64 ds Tot 3 10 8 0	PF 3 3 5 1	2 17 12 21	0 2 4 3	0 6 3	0 1 1 0	Stl 0 0 1	2,2 Min 11 34 29 26
F Ke 04 05 25 00	T % Ist Half: 0-0 0.0% 2i mtucky 78 + 3-1 Player Richards, Nick Knox, Kevin Washington, PJ Green, Quade Diallo, Hamidou	f f	Total G-FGA 1-1 6-13 6-8 9-13 3-7	14 64.3 3-Ptr FG-FGA 0-0 4-7 0-0 3-5 0-1	FT-FTA 0-1 1-4 0-5 0-1 1-2	Ret Off 0 5 0	00000 00000 00000 00000 000000 00000000	64 Tot 3 10 8 0 4	PF 3 3 5 1 2	2 17 12 21 7	0 2 4 3 0	0 6 3 2	0 1 1 0 1	Stl 0 0 1 1	2,2 Min 11 34 29 26 21
F 04 05 25 00 03	T % lat Half: 0-0 0.0% 2i intucky 78 • 3-1 Player Richards, Nick Knox, Kevin Washington, PJ Green, Quade Diallo, Hamidou Killeya-Jones, Sacha	f f	Total G-FGA 1-1 6-13 6-8 9-13 3-7 2-6	14 64.3 3-Ptr FG-FGA 0-0 4-7 0-0 3-5 0-1 0-0	FT-FTA 0-1 1-4 0-5 0-1 1-2 0-0	Ret Off 0 5 0 6	0000 0000 0000 0000 0000 00000 00000 0000	64 Tot 3 10 8 0 4 8	.3% PF 3 3 5 1 2 3	2 17 12 21 7 4	0 2 4 3 0	0 6 3 2 3	0 1 1 0 1 3	Stl 0 0 1 1 2	2,2 Min 11 34 29 26 21 25
F Ke 04 05 25 00 03 01 14	T % 1st Hair: 0-0 0.0% 2i ntucky 78 • 3-1 Player Richards, Nick Knox, Kevin Washington, PJ Green, Quade Diallo, Hamidou Killeya-Jones, Sacha Wynyard, Tai	f f	Total <u>G-FGA</u> 1-1 6-13 6-8 9-13 3-7 2-6 0-0	14 64.3 3-Ptr <u>FG-FGA</u> 0-0 4-7 0-0 3-5 0-1 0-0 0-0 0-0	FT-FTA 0-1 1-4 0-5 0-1 1-2 0-0 0-0	Ret Off 0 5 0 0 6 0	0000 0000 0000 0000 0000 00000 00000 0000	64 ds Tot 3 10 8 0 4 8 1	PF 3 3 5 1 2 3 1	2 17 12 21 7 4 0	0 2 4 3 0 1	0 6 3 2 3 0	0 1 1 0 1 3 1	Stl 0 0 1 1 2 0	2,2 Min 11 34 29 26 21 25
F Ke 04 05 25 00 03 01 14 22	T % 18 Hair: 0-0 0.0% 2 ntucky 78 + 3-1 Player Richards, Nick Knox, Kevin Washington, PJ Green, Quade Diallo, Hamidou Killeya-Jones, Sacha Wynyard, Tai Gilgeous-Nexander	f f	Total G-FGA 1-1 6-13 6-8 9-13 3-7 2-6 0-0 4-6	14 64.3 3-Ptr FG-FGA 0-0 4-7 0-0 3-5 0-1 0-0 0-0 1-1	5 Gan 5	Ret Off 0 5 0 0 6 0	0000 0000 0000 0000 0000 0000 00000 0000	64 Tot 3 10 8 0 4 8 1 2	PF 3 3 5 1 2 3 1 1	2 17 12 21 7 4 0 10	0 2 4 3 0 1 0 6	0 6 3 2 3 0 2	0 1 1 1 3 1 0	Stl 0 0 1 1 2 0 2	2,2 Min 11 34 25 25 25 25
F Ke 04 05 25 00 03 01 14 22	T % 1st Hair: 0-0 0.0% 2i ntucky 78 • 3-1 Player Richards, Nick Knox, Kevin Washington, PJ Green, Quade Diallo, Hamidou Killeya-Jones, Sacha Wynyard, Tai	f f	Total <u>G-FGA</u> 1-1 6-13 6-8 9-13 3-7 2-6 0-0	14 64.3 3-Ptr <u>FG-FGA</u> 0-0 4-7 0-0 3-5 0-1 0-0 0-0 0-0	FT-FTA 0-1 1-4 0-5 0-1 1-2 0-0 0-0	Ret Off 0 5 0 0 6 0 1 1	0000 0000 000 000 000 0000 0000 00000 0000	64 ds Tot 3 10 8 0 4 8 1 2 4	PF 3 3 5 1 2 3 1	2 17 12 21 7 4 0	0 2 4 3 0 1	0 6 3 2 3 0	0 1 1 0 1 3 1	Stl 0 0 1 1 2 0	2,2 Min 11 34 25 25 25 25
F 04 05 25 00 03 01 14 22	T % 124 Hair: 0-0 0.0% 2: ntucky 78 • 3-1 Player Richards, Nick Rinox, Revin Washington, Pl Giallon, Hamidou Killeya-Jones, Sacha Wynyard, Tai Gialgeous-Alexander Gabriel, Wenyen Team	nd h f f 9	Total G-FGA 1-1 6-13 6-8 9-13 3-7 2-6 0-0 4-6 2-4	14 64.3 3-Ptr FG-FGA 0-0 4-7 0-0 3-5 0-1 0-0 0-0 1-1 1-2	FT-FTA 0-1 1-4 0-5 0-1 1-2 0-0 0-0 0-0 1-1 0-1	Ret Off 0 5 0 0 6 0 1 1	9-14 boun Def 3 10 3 0 4 2 1 1 3 0 4 2 1 1 3 0 4 2 1 0 0 4 2 1 0 0 4 2 1 0 0 0 0 0 0 0 0 0 0 0 0 0	64 ds Tot 3 10 8 0 4 8 1 2 4 0	PF 3 3 5 1 2 3 1 1 1	2 17 21 7 4 0 10 5	0 2 4 3 0 1 0 6 1	0 6 3 2 3 0 2 0	0 1 1 3 1 0 1	Sti 0 0 1 1 2 0 2 0	2,2 Mii 3 2 2 2 2 2 2 1
F Ke 04 05 25 00 03 01 14 22 32 FC 3FC FC 07 Ted	The LEP Hart, 6+0 0,0% 2 mtucky 78 + 3-1 Payer Richards, Nick Knox, Kevin Washington, PJ Dallo, Hamido Creen, Quade Dallo, Hamido Gilgeous-Alexander Gabriel, Wenyen Team Team Totals Statistic Constraints Statistic	nd h	Total G-FGA 1-1 6-13 6-8 9-13 3-7 2-6 0-0 4-6 2-4 33-58 nalf: 17 nalf: 3- d Williar	14 64.3 3-Ptr FG-FGA 0-0 4-7 0-0 3-5 0-1 0-0 1-1 1-2 9-16 -29 58.6 -7 71.4 12 25.0	FT-FTA 0-1 1-4 0-5 0-1 1-2 0-0 1-1 0-1 3-15 % Gan % Gan % Gan	Ret Off 0 0 5 0 0 6 0 1 1 1 3 13 16: 3	9-14 00000 Def 3 10 3 0 4 2 1 1 3 0 27 3-58	64 ds Tot 3 10 8 0 4 8 1 2 4 0 40 565	PF 3 3 5 1 2 3 1 1 1 1 2 0	2 17 12 21 7 4 0 10	0 2 4 3 0 1 0 6 1	0 6 3 2 3 0 2	0 1 1 1 3 1 0	Stl 0 0 1 1 2 0 2 0 6	2,2 Min 11 34 25 26 27 25 27 25 27 18 200
F 64 05 25 00 03 01 14 22 32 FC 3FC FC Office Atte	T# Lite Just, 0+0 0.0% 2 ntucky 78 + 3-1 Player Richards, Nick Richards, Nick Knox, Kevin 7 Schwards, Nick Schwards, Nick Killeya-Jones, Sacha Vinward, Tai Schwards, Nick Winward, Tai Schwards, Nick Schwards, Nick Yonyard, Tai Schwards, Nick Schwards, Nick Yonyard, Tai Schwards, Nick Schwards, Nick Yong, Schward, Nick Schwards, Nick Schwards, Nick Schward, Nick Schwards, Nick Schwards, Nick Schward, Nick Schwards, Nick Schwards, Nick Schward, Ni	nd h	Total G-FGA 1-1 6-13 6-8 9-13 3-7 2-6 0-0 4-6 2-4 33-58 alf: 17 alf: 5 alf: 17 alf: 5 alf: 17 alf: 5 alf: 13 d williar kone.	14 64.3 3-Ptr FG-FGA 0-0 4-7 0-0 3-5 0-1 0-0 0-0 1-1 1-2 9-16 -29 58.6 -7 71.4 12 25.0 ns	FT-FTA 0-1 1-4 0-5 0-1 1-2 0-0 1-1 0-1 3-15 % Gan % Gan % Gan	Ret Off 0 0 5 0 0 6 0 1 1 1 3 13 16: 3	9-14 00000 0000 0000 0000 0000 0000 0000 0000 0000 0000 000000	64 ds Tot 3 10 8 0 4 8 1 2 4 0 40 565	PF 3 3 5 1 2 3 1 1 1 1 2 0 9% .3%	2 17 12 21 7 4 0 10 5 78	0 2 4 3 0 1 0 6 1 1 7	0 6 3 2 3 0 2 0 2 2 2 2	0 1 1 3 1 0 1 1 8	Sti 0 0 1 1 2 0 2 0 0	2,2 Min 11 34 26 27 25 27 25 27 18 200 0 eaddu
F 64 05 25 00 03 01 14 22 32 FC 3FC FC Office Atte	T# 12 Hair 6-0 0.0% 2 ntucky 78 3-1 3 3 1 3 3 1 <td>nd h</td> <td>Total G-FGA 1-1 6-13 3-7 2-6 0-0 4-6 2-4 33-58 half: 17 half: 5 half: 3- d Williar Vone. nd To</td> <td>14 64.3 3-Ptr FG-FGA 0-0 4-7 0-0 3-5 0-1 0-0 1-1 1-2 9-16 -29 58.6 -7 71.4 12 25.0</td> <td>FT-FTA 0-1 1-4 0-5 0-1 1-2 0-0 1-1 0-1 3-15 % Gan % Gan % Gan</td> <td>Ret Off 0 0 5 0 0 6 0 1 1 1 3 13 16: 3</td> <td>9-14 00000 0000 0000 0000 0000 0000 0000 0000 0000 0000 000000</td> <td>64 ds Tot 3 10 8 0 4 8 1 2 4 0 40 56 20</td> <td>PF 3 3 5 1 2 3 1 1 1 1 2 0 </td> <td>2 17 21 7 4 0 10 5</td> <td>0 2 4 3 0 1 0 6 1 1 7</td> <td>0 6 3 2 3 0 2 0</td> <td>0 1 1 0 1 3 1 1 0 1 1 8</td> <td>Stl 0 0 1 1 2 0 2 0 6</td> <td>Min 11 34 26 27 25 27 18 200 200</td>	nd h	Total G-FGA 1-1 6-13 3-7 2-6 0-0 4-6 2-4 33-58 half: 17 half: 5 half: 3- d Williar Vone. nd To	14 64.3 3-Ptr FG-FGA 0-0 4-7 0-0 3-5 0-1 0-0 1-1 1-2 9-16 -29 58.6 -7 71.4 12 25.0	FT-FTA 0-1 1-4 0-5 0-1 1-2 0-0 1-1 0-1 3-15 % Gan % Gan % Gan	Ret Off 0 0 5 0 0 6 0 1 1 1 3 13 16: 3	9-14 00000 0000 0000 0000 0000 0000 0000 0000 0000 0000 000000	64 ds Tot 3 10 8 0 4 8 1 2 4 0 40 56 20	PF 3 3 5 1 2 3 1 1 1 1 2 0 	2 17 21 7 4 0 10 5	0 2 4 3 0 1 0 6 1 1 7	0 6 3 2 3 0 2 0	0 1 1 0 1 3 1 1 0 1 1 8	Stl 0 0 1 1 2 0 2 0 6	Min 11 34 26 27 25 27 18 200 200

GAME SEVEN **#8/8 KENTUCKY 107, UIC 73**

Official Basketball Box Score -- Game Totals -- Final Statistics UIC vs Kentucky 11/26/17 6:00 pm at Rupp Arena - Lexington, KY

10 I 13 I 21 (Player		DC DCA	EG-EGA	CT CTA	Off	net :	r	PF	TP					Min
13 8	Dixson. Dikembe		4-12	0-3	6-10	0	2	2	3	14	1	3	Blk	50	31
21 (Blount, Jordan	f	4-12	0-3	0-10	0	0	6	5	14	0	5	1	0	13
			6-11	0-0	3-5	5	3		1	15	1	2			34
	Odiase, Tai	f	5-12	2-5	3-5	2	3	8	1	12	1	1	3	1	20
	Matthews, Dominique	g													
	Ferguson, Tarkus	g	0-4	0-2	0-0	1	1	2	0	0	2	0	0	2	12
	Ottey, Marcus		2-10	1-3	0-0	1	2		5	5	0	3	1	0	21
	Diggins, Michael		0-2	0-1	0-0	0		1	1		1	1	0	1	14
	Wiley, Jacob		0-0	0-0	0-0	0	1		0	0	0	0	0		3
	Boahen, Godwin		6-9	2-4	3-5	1	3	4	0	17	1	3	0	2	27
	Robinson, Clint		3-4	0-0	4-4	3	3	6	-4	10	0	0	1	0	25
	Team					2	2	-4		_		2		_	
	Totals		26-64	5-18	16-24	15	18	33	22	73	7	21	6	7	200
(en	tucky 107 • 6-1, 0-0		Total	3-Ptr		Ret	iouni	14							
	Player			FG-FGA	ET-ETA	Off			PF	TP	۵	то	Bik	сн	Min
	Richards, Nick	6	4-6	0-0	3-5	1	2	3	1	11	1	0	3	0	22
	Knox, Kevin	1	9-13	0-4	7-10	0	2	2	1	25	1	2	1	1	33
	Washington, PJ	÷	6-7	0-0	5-7	1	4	ŝ	3	17	- A	1	1	ô	24
	Green, Ouade	g	5-7	2-3	0-0	0	6	6	2	12	4	4	0	1	21
	Diallo, Hamidou	9	8-11	0-0	3-3	1	2	3	3	19	4	3	ő	1	26
	Killeva-Jones, Sacha		1-2	0-0	0-0	1	2	3	1	2	0	1	0	0	12
	David, Jonny		0-0	0-0	0-0	ô	õ	0	1	ô	ő	2	ő	ŏ	2
	Calipari, Brad		0-1	0-1	0-0	0	0	0	0	0	õ	0	0	õ	3
	Wynyard, Tai		2-2	0-0	0-0	1	2	3	1	4	ő	ŏ	ő	ŏ	5
	Gilgeous-Alexander		6-10	1-1	1-3	1	4	5	3	14	6	2	0	2	28
22 (Pulliam, Dillon		0-0	0-0	0-0	0	0	0	0	0	õ	0	0	0	1
								4	3	3	2	ő	2	1	
30 B	Gabriel, Wenven		1-4	1-3	0-0	1	3								23
10 8			1-4	1-3	0-0	1	3	3	3	_		U	2	-	23

GAME TWO #5/4 KENTUCKY 73, VERMONT 69

Official Basketball Box Score -- Game Totals -- Final Statistics Vermont vs Kentucky 11/12/17 3:30 pm at Rupp Arena - Lexington, KY Vermont 69 • 0-1 Player Lamb, Arthony r Henson, Payton r Bell-Haynes, Trae e Duncan, Everett e Smith, Skyler Ward, Cam Urquart, Drew Team Totals Totalis Z65-30 IU-Z9 7-13 0 Z1 Z7 10 FG % 1st Half: 10-31 32.3% Zdn half: 16-27 59.3% Game: 26-58 44.8% 3FG % 1st Half: 3-13 23.1% Zdn half: 7-16 43.8% Game: 10-29 34.5% FT% 1st Half: 1-2 50.0% Zdn half: 6-11 54.5% Game: 7-13 53.8% Deadball Rebounds 3,3 Kentucky 73 • 2-0 ee Player 04 Richards, Nick Richards, Nick Knox, Kevin Washington, PJ Green, Quade Diallo, Hamidou Killeya-Jones, Sacha Gilgeous-Alexander Gabriel, Wenyen Team Team Totals FG % 1st Half: 14-31 45.2% 2nd half: 12-25 48.0% Game: 26-56 46.4% 3FG % 1st Half: 15 20.0% 2nd half: 2-4 50.0% Game: 3-9 33.3% FT % 1st Half: 7-9 77.3% 2nd half: 11-14 78.6% Game: 18-23 78.3% Deadball Rebounds 3,1 Officials: Tony Henderson, Patrick Evans, Will Howard Technical fouls: Vermont-None. Kentucky-Washington, PJ. Attendance: 20174 Score by periods 1st 2nd Total Vermont 24 45 69 Kentucky 36 37 73 In Off 2nd Fast Points Paint T/O Chance Break Bench VERMON 26 7 4 2 16 UK 32 9 10 10 12 Last FG - VERMONT 2nd-01:42, UK 2nd-03:13. Largest lead - VERMONT by 2 1st-19:13, UK by 14 2nd-19:51. VERMONT led for 01:06. UK led for 37:03. Game was tied for 01:51. Score tied - 2 times. Lead changed - 5 times.

GAME FIVE **#8/8 KENTUCKY 70, TROY 62**

Tre	oy 62 • 2-3, 0-0													
		Total	3-Ptr			oun								
**	Player		FG-FGA					PF	TP		TO		Stl	Min
23	Varnado, Jordon r	7-15	0-4	1-2	1	5	6	3	15	2	0	1	1	32
24	Hopkins, Shawn r	0-2	0-1	0-0	1	1	2	2	0	0	0	0	0	15
30	Hicks, Alex f	2-7	0-2	1-1	1	-4	5	- 4	5	1	1	3	0	27
00	Baker, Kevin g	4-14	2-9	5-7	0	2	2	3	15	2	0	0	1	30
03	Person, Wesley g	6-16	2-8	3-3	2	-4	6	3	17	2	2	0	1	37
01	Johnson, Javan	0-1	0-0	0-1	0	2	2	1	0	0	0	0	0	5
02	Adams, Darian	0-2	0-1	0-0	0	1	1	1	0	1	1	0	1	15
04	Davis, Jr., Juan	0-2	0-2	0-0	0	2	2	1	0	0	0	0	0	16
05	Burnett, Malik	0-0	0-0	0-0	0	0	0	0	0	0	0	0	0	0+
11	Miller, B.J.	4-5	0-0	2-2	0	2	2	2	10	1	2	1	1	23
	Team				1	1	2							
	Totals	23-64	4-27	12-16	6	24	30	20	62	9	6	5	5	200
- 1	% 1st Half: 6-9 66.7% 2n	d half:	6-7 85.	7% Gan	ne: 1	-27 2-16		.0%					R	1
	ntucky 70 • 4-1, 0-0	d hair: Total	6-7 85. 3-Ptr	7% Gan	ne: 1		75	.0%					ĸ	1
Ke		Total			Reb	2-16	75 ds	.0%	TP	А	то	Bik	Sti	-
Ke	ntucky 70 • 4-1, 0-0	Total	3-Ptr		Reb	2-16	75 ds		TP	A	<u>то</u> 0	Bik		Min
	ntucky 70 • 4-1, 0-0	Total FG-FG/ 3-5 7-12	3-Ptr FG-FGA 0-0 1-3	FT-FTA	Reb Off 4	2-16 iouni Def 4 4	75 ds Tot 8 5	PF 2 2		0	0	0	Stl 0 1	Min 12 35
Kei	Player Richards, Nick f	Total FG-FG	3-Ptr FG-FGA	FT-FTA 2-2 2-5 0-0	Reb Off 4 1 3	2-16 ioun Def 4 5	75 ds Tot 8 5 8	PF 2 2 3	8 17 4	0 1 4	0 2 4	0	Stl 0 1	Min 12 35 22
Kei 04 05 25	htucky 70 • 4-1, 0-0 Player Richards, Nick r Knox, Kevin r Washington, PJ r Green, Quade g	Total FG-FG 3-5 7-12 2-4 5-10	3-Ptr FG-FGA 0-0 1-3 0-0 1-2	FT-FTA 2-2 2-5 0-0 2-2	Reb 0ff 4 1 3 0	2-16 iouni Def 4 4 5 3	75 ds Tot 8 5 8 3	PF 2 2 3 2	8 17 4 13	0 1 4 3	0 2 4 3	000000000000000000000000000000000000000	Stl 0 1 0	Min 12 35 22 26
Kei 04 05 25 00 03	ntucky 70 • 4-1, 0-0 Player Richards, Nick fr Knox, Kevin f Washington, PJ f Green, Quade g Diallo, Hamidou g	Total FG-FG/ 3-5 7-12 2-4 5-10 3-12	3-Ptr FG-FGA 0-0 1-3 0-0 1-2 0-1	FT-FTA 2-2 2-5 0-0 2-2 2-6	Reb Off 4 1 3 0 3	2-16 iouni Def 4 5 3 7	75 ds Tot 8 5 8 3 10	PF 2 2 3 2 3	8 17 4 13 8	0 1 4 3	0 2 4 3 2	000000000000000000000000000000000000000	Stl 0 1 0 1	Mir 12 35 22 26 29
Kei 04 05 25 00 03 01	htucky 70 • 4-1, 0-0 Player Richards, Nick f Knox, Kevin f Washington, PJ f Green, Quade g Diallo, Hamidou g Killeya-Jones, Sacha	Total FG-FG/ 3-5 7-12 2-4 5-10 3-12 1-4	3-Ptr FG-FGA 0-0 1-3 0-0 1-2 0-1 0-0	FT-FTA 2-2 2-5 0-0 2-2 2-6 0-0	Reb Off 4 1 3 0 3 1	2-16 oun Def 4 5 3 7 3	75 ds Tot 8 5 8 3 10 4	PF 2 2 3 2 3 1	8 17 4 13 8 2	0 1 4 3 1 1	0 2 4 3 2 0	000000000000000000000000000000000000000	Stl 0 1 0 1 0	Min 12 35 22 26 29 17
Kei 04 05 25 00 03 01	htucky 70 + 4-1, 0-0 Player Richards, Nick r Knox, Kevin r Washington, PJ r Green, Quade 9 Diallo, Hamidou 9 Killeya-Jones, Sacha Calipari, Brad	Total FG-FG 3-5 7-12 2-4 5-10 3-12 1-4 0-0	3-Ptr FG-FGA 0-0 1-3 0-0 1-2 0-1 0-0 0-0 0-0	FT-FTA 2-2 2-5 0-0 2-2 2-6 0-0 0-0	Reb Off 4 1 3 0 3 1 0	2-16 oun 4 4 5 3 7 3 0	75 ds Tot 8 5 8 3 10 4 0	PF 2 3 2 3 1 0	8 17 4 13 8 2 0	0 1 4 3 1 1 0	0 2 4 3 2 0 0	000000000000000000000000000000000000000	Stl 0 1 0 1 0 0	Mir 12 35 22 26 29 17
Ker 99 04 05 25 00 03 01 12 14	htucky 70 + 4-1, 0-0 Player Richards, Nick r Knox, Kevin r Washington, PJ r Green, Quade g Diallo, Hamidou g Killeya-Jones, Sacha Calipari, Brad Wynyard, Tai	Total FG-FG 3-5 7-12 2-4 5-10 3-12 1-4 0-0 0-2	3-Ptr FG-FGA 0-0 1-3 0-0 1-2 0-1 0-0 0-0 0-0 0-0	FT-FTA 2-2 2-5 0-0 2-2 2-6 0-0 0-0 0-0 0-0	Reb Off 4 1 3 0 3 1 0 2	2-16 oun <u>Def</u> 4 5 3 7 3 0 1	75 ds Tot 8 5 8 3 10 4 0 3	PF 2 3 2 3 1 0 0	8 17 4 13 8 2 0 0	0 1 4 3 1 1 0 0	0 2 4 3 2 0 0 0		Sti 0 1 0 1 0 0	Min 12 35 22 26 29 17 2 3
Kei 04 05 03 01 12 14 22	htucky 70 + 4-1, 0-0 Player Richards, Nick r Knox, Kevin r Washington, PJ r Green, Quade 9 Dialo, Hamidou 9 Killeya-Jones, Sacha Calipari, Brad Wynyard, Tai Gilgeous-Alexander	Total FG-FG 3-5 7-12 2-4 5-10 3-12 1-4 0-0 0-2 2-5	3-Ptr FG-FGA 0-0 1-3 0-0 1-2 0-1 0-1 0-0 0-0 0-0 0-0 0-1	FT-FTA 2-2 2-5 0-0 2-2 2-6 0-0 0-0 0-0 0-0 2-2	Reb Off 4 1 3 0 3 1 0 2 0	2-16 oun 2ef 4 4 5 3 7 3 0 1 5	75 ds Tot 8 5 8 3 10 4 0 3 5	PF 2 3 2 3 1 0 0	8 17 4 13 8 2 0 0 6	0 1 4 3 1 1 0 0 2	0 2 4 3 2 0 0 0 0 3		Stl 0 1 0 0 1 0 0 1 0 0	Min 12 35 22 26 29 17 2 3 27
Kei 04 05 03 01 12 14 22	htucky 70 + 4-1, 0-0 Player Richards, Nick r Knox, Kevin r Washington, PJ r Green, Quade 9 Diallo, Hamidou 9 Killeya-Jones, Sacha Calipari, Brad Wynyard, Tai Gilgeous-Alexander Gabriel, Wenyen	Total FG-FG 3-5 7-12 2-4 5-10 3-12 1-4 0-0 0-2	3-Ptr FG-FGA 0-0 1-3 0-0 1-2 0-1 0-0 0-0 0-0 0-0	FT-FTA 2-2 2-5 0-0 2-2 2-6 0-0 0-0 0-0 0-0	Reb Off 4 1 3 0 3 1 0 2 0 1	2-16 count Def 4 4 5 3 7 3 0 1 5 5	75 ds Tot 8 5 8 3 10 4 0 3 5 6	PF 2 3 2 3 1 0 0	8 17 4 13 8 2 0 0	0 1 4 3 1 1 0 0	0 2 4 3 2 0 0 0 3 1		Sti 0 1 0 1 0 0	Min 12 35 22 26 29 17 2 3
Kei 14 15 15 10 13 12 14 12	htucky 70 • 4-1, 0-0 Player Richards, Nick r Knox, Kevin r Washington, PJ r Green, Quade o Diallo, Hamidoo e Calipari, Brad Wynyard, Tai Gilgeous, Alexander Gabriel, Wenyen Team	Total FG-FG 2-4 5-10 3-12 1-4 0-0 0-2 2-5 3-5	3-Ptr FG-FGA 0-0 1-3 0-0 1-2 0-1 0-0 0-0 0-0 0-1 1-2 1-2	FT-FTA 2-2 2-5 0-0 2-2 2-6 0-0 0-0 0-0 0-0 0-0 2-2 5-6	Reb Off 4 1 3 0 3 1 0 2 0 1 0	2-16 Def 4 4 5 3 7 3 0 1 5 5 1	ds Tot 8 5 8 3 10 4 0 3 5 6 1	PF 2 3 2 3 1 0 0 1 2	8 17 4 13 8 2 0 0 6 12	0 1 4 3 1 1 0 0 2 1	0 2 4 3 2 0 0 0 3 1 1	0 0 0 0 0 0 0 0 0 2	Sti 0 1 0 0 1 0 0 0 0 0	Mi 1. 3. 2. 2. 2. 1. 2. 1. 2. 2. 2. 2. 2. 2. 2. 2. 2. 2. 2. 2. 2.
Kei // // // // // // // // // /	Hucky 70 • 4-1, 0-0 Player Richards, Nick r Richards, Nick r Richards, Nick r Washington, P1 r Green, Quade D Diallo, Hamidou e Killeya-Jones, Sacha Caliparti, Brad Wynyard, Tal Gilgeous-Alexander Team Team Must Hast 1-6-37 42.5% 20-5% Sacha Caliparti, Brad Wist Hast 1-6-37 42.5% 20-5% Sacha Califordia Must Hast 1-6-37 42.5% 20-5% Sacha Califordia Must Hast 1-6-37 42.5% 20-5% Sacha Califordia Must Hast 1-6-37 42.5% 20-5% Sacha Califordia Must Hast 1-6-37 42.5% 20-5% Califordia Must Hast 1-6-37 42.5% 20-5% Califordia Must Hast 1-6-37 42.5% 20-5% Must Hast 1-6-37 42.5% 20-5% Must Hast 1-6-37 42.5% 20-5% Califordia Must Hast 1-6-37 42.5% 20-5% Must Hast 1-6-37 42.5% 20-5% Must Hast 1-6-37 42.5% 20-5% Califordia Must Hast 1-6-37 42.5% 20-5% Must Hast 1-6-37 42.5% 20-5% 42.5% 20-	Total FG-FG 3-5 7-12 2-4 5-10 3-12 1-4 0-0 0-2 2-5 3-5 3-5 26-59 d hair: d hair: d hair:	3-Ptr FG-FGA 0-0 1-3 0-0 1-2 0-1 0-0 0-0 0-0 0-1 1-2 3-9 0-22 45.1 2-5 40.1 7-10 70.1	FT-FTA 2-2 2-5 0-0 2-2 2-6 0-0 0-0 0-0 2-2 5-6 15-23 5% Gan 3% Gan	Reb Off 4 1 3 0 3 1 0 2 0 1 0 1 5 me: 2	2-16 Def 4 4 5 3 7 3 0 1 5 5 1 38 6-59 3-9	75 ds Tot 8 5 8 3 10 4 0 3 5 6 1 5 3 44 33	PF 2 2 3 3 1 0 0 1 2 1 6 1 % 3%	8 17 4 13 8 2 0 0 6	0 1 4 3 1 1 0 0 2 1	0 2 4 3 2 0 0 0 3 1		Sti 0 1 0 0 1 0 0 1 0 0 1 0 0 3	Mir 12 35 22 26 29 17 27 27
Ker 04 05 25 00 03 01 12 14 22 32 FG 3FG FT Office Vitte	Richards, Nick f Right f Richards, Nick f Kinbards, Nick f Kobards, Nick f Killeya-Jones, Sacha f Gabriel, Hamidou f Gabriel, Venyen f Gabriel, Wenyen f Gabriel, Wenyen f Gabriel, Wenyen f Gabriel, Wenyen f Maist Bert, B-13, GL20, M f Maist Bert, B-13, GL20, M f Maist Bert, B-14, GL20, M f Maist Bert, B-13, GL20, M f Maist Bert, B-14, GL20, M f </td <td>Total FG-FGJ 3-5 7-12 2-4 5-10 3-12 1-4 0-0 0-2 2-5 3-5 26-59 d half: 1 d half: d half: d half: non, Nat- None.</td> <td>3-Ptr FG-FGA 0-0 1-3 0-0 1-2 0-1 0-0 0-0 0-0 0-1 1-2 3-9 0-22 45.1 2-5 40.1 7-10 70.1</td> <td>FT-FTA 2-2 2-5 0-0 2-2 2-6 0-0 0-0 0-0 2-2 5-6 15-23 5% Gan 3% Gan</td> <td>Ret: Off 4 1 3 0 3 1 0 2 0 1 15 ne: 1</td> <td>2-16 Def 4 4 5 3 7 3 0 1 5 5 1 38 6-59 3-9</td> <td>75 ds Tot 8 5 8 3 10 4 0 3 5 6 1 5 3 6 5 4 4 33 65</td> <td>PF 2 2 3 3 1 0 0 1 2 1 6 1 % 3%</td> <td>8 17 4 13 8 2 0 0 6 12</td> <td>0 1 4 3 1 1 1 0 0 2 1 1 3</td> <td>0 2 4 3 2 0 0 0 3 1 1</td> <td>0 0 0 0 0 0 0 0 2 2</td> <td>Sti 0 1 0 0 1 0 0 1 0 8 8</td> <td>Mir 12 35 22 26 29 17 27 27 27 27 27 27 200</td>	Total FG-FGJ 3-5 7-12 2-4 5-10 3-12 1-4 0-0 0-2 2-5 3-5 26-59 d half: 1 d half: d half: d half: non, Nat- None.	3-Ptr FG-FGA 0-0 1-3 0-0 1-2 0-1 0-0 0-0 0-0 0-1 1-2 3-9 0-22 45.1 2-5 40.1 7-10 70.1	FT-FTA 2-2 2-5 0-0 2-2 2-6 0-0 0-0 0-0 2-2 5-6 15-23 5% Gan 3% Gan	Ret: Off 4 1 3 0 3 1 0 2 0 1 15 ne: 1	2-16 Def 4 4 5 3 7 3 0 1 5 5 1 38 6-59 3-9	75 ds Tot 8 5 8 3 10 4 0 3 5 6 1 5 3 6 5 4 4 33 65	PF 2 2 3 3 1 0 0 1 2 1 6 1 % 3%	8 17 4 13 8 2 0 0 6 12	0 1 4 3 1 1 1 0 0 2 1 1 3	0 2 4 3 2 0 0 0 3 1 1	0 0 0 0 0 0 0 0 2 2	Sti 0 1 0 0 1 0 0 1 0 8 8	Mir 12 35 22 26 29 17 27 27 27 27 27 27 200

GAME EIGHT #7/7 KENTUCKY 79, HARVARD 70

	Total FG-FGA	3-Ptr	FT-FTA		ounds		TP		то		-	
** Player	3-12	FG-FGA	3-4	4	Def To		1P 9	A 2	3			Min 26
00 Lewis, Chris r	3-12	0-0	3-4	4		6 3 2 0		2	3	0	1	26
35 Baker, Robert r	2-12	1-7	4-6				0	1	4		0	14
11 Aiken, Bryce g	2-12	0-1	4-6		2	2 1 2 0	9	1	4	0	1	31
20 Bassey, Justin g												
25 Johnson, Corey 9	1-3	1-3	0-0	0		2 4	3	1	0	0	0	16
os Haskett, Rio	1-4	0-2	0-0	1		6 0	2		1	0		21
a) Djuricic, Danilo	3-5	2-3	2-2	4		7 3	10	1	2	2	0	22
Towns, Seth	8-14	6-7	3-4	2		6 4	25	3	1	1	0	28
33 Farley, Reed	2-4	2-4	0-0	0		0 4	6	0	0	0	1	11
4 Welsh, Henry	2-4	0-0	0-0	0		0 2	- 4	1	1	0	0	9
Team Totals	23-62	12-28		112		3 6 21	-	13	15	3	4	200
(entucky 79 a 7-1 0-0	half: 10-	-15 66.7			2-28						R	aboun 3
Player Richards, Nick r Knox, Kevin r Knox, Kevin r Green, Quade g No Green, Quade g Killeya-Jones, Sacha Wynyard, Tai	Total FG-FGA 3-5 7-13 1-2 1-5 7-16 4-4 0-0	3-Ptr FG-FGA 0-0 2-7 0-0 0-2 0-3 0-0 0-0 0-0	% Gan FT-FTA 3-4 4-4 1-2 0-0 5-6 1-2 0-0	Ret Off 2 1 0 1 0 0	22-17 5 5 4 2 5 2 0	70.6% t PF 7 3 7 2 5 5 2 2 6 2 2 0 0 0	TP 9 20 3 2 19 9 0	1 1 5 2 0 0	TO 0 3 1 2 1 0 0	3 1 0 0 0 2 0	Stl 0 1 0 1 2 0 0	3 Min 20 36 18 30 26 18 2
Player Player Richards, Nick r Knox, Kevin r Snox, Kevin r Green, Quade g Joai Diallo, Hamidou g Killeya-Jones, Sacha Wynyard, Tai Z Gilgeous-Alexander	Total FG-FGA 3-5 7-13 1-2 1-5 7-16 4-4 0-0 2-8	3-Ptr FG-FGA 0-0 2-7 0-0 0-2 0-3 0-0 0-0 0-0 0-2	% Gan FT-FTA 3-4 4-4 1-2 0-0 5-6 1-2 0-0 8-8	Ret Off 2 2 1 0 1 0 1	2-17 5 5 4 2 5 2 0 3	70.6% PF 7 3 7 2 5 5 2 2 6 2 2 0 0 0 4 0	9 20 3 2 19 9 0 12	1 1 5 2 0 0 3	031220000000000000000000000000000000000	3 1 0 0 2 0 1	Stl 0 1 0 1 2 0 0 2	3 Min 20 36 18 30 26 18 28 28
Player Richards, Nick r Knox, Kevin r Washington, PJ r Washington, PJ r Garen, Quade 9 Xilleya-Jones, Sacha Wynyard, Tai Glapous-Alexander Gabriel, Wenyen	Total FG-FGA 3-5 7-13 1-2 1-5 7-16 4-4 0-0	3-Ptr FG-FGA 0-0 2-7 0-0 0-2 0-3 0-0 0-0 0-0	% Gan FT-FTA 3-4 4-4 1-2 0-0 5-6 1-2 0-0	Ret Off 2 2 1 0 1 0 1 0 0	2-17 bounds Def To 5 5 4 2 5 2 0 3 2 0 3	70.6% PF 7 3 7 2 5 5 2 2 2 0 0 0 4 0 2 1	9 20 3 2 19 9 0	1 1 5 2 0 0	0312210000	3 1 0 0 0 2 0	Stl 0 1 0 1 2 0 0	3 Min 20 36 18 30 26 18 2
Player Richards, Nick (Kick, Kevin (Kov, Kevin (Washington, PJ (Green, Quade (g) Diallo, Hamidou (Green, Quade (g) Diallo, Hamidou (Green, Quade (Gre	Total FG-FGA 3-5 7-13 1-2 1-5 7-16 4-4 0-0 2-8 1-3 26-56	3-Ptr FG-FGA 0-0 2-7 0-0 0-2 0-3 0-0 0-0 0-0 0-2 0-0 2-14	FT-FTA 3-4 4-4 1-2 0-0 5-6 1-2 0-0 8-8 3-4 25-30	Ret Off 2 2 1 0 1 0 1 0 1 0 1 0 1 8	22-17 bounds Def To 5 5 4 2 5 2 0 3 2 2 2 1 29 3	70.6% rt PF 7 3 7 2 5 5 2 2 2 0 0 0 4 0 2 1 2 7 15	9 20 3 2 19 9 0 12 5	1 1 5 2 0 0 3	031220000000000000000000000000000000000	3 1 0 0 2 0 1	Sti 0 1 2 0 0 2 3 9	3 Min 20 36 18 20 20 200
Player	Total FG-FGA 3-5 7-13 1-2 1-5 7-16 4-4 0-0 2-8 1-3 26-56 half: 12- half: 13- rt Felder ky-Richar	3-Ptr FG-FGA 0-0 2-7 0-0 0-2 0-0 0-2 0-0 0-2 0-0 2-14 -28 42.9 -5 0.0 -17 76.5 ds, Nick;	FT-FTA 3-4 4-4 1-2 0-0 5-6 1-2 0-0 8-8 3-4 25-30 1% Gan %	Ret Off 2 2 2 1 0 1 0 0 1 0 0 1 0 0 1 0 0 1 0 0 1 0 0 1 0 0 1 0 0 1 0 0 1 0 0 1 0 0 1 0 0 1 0 0 1 0 0 1 0 0 1 0 0 0 1 0	22-17 bounds Def To 5 5 4 2 5 2 0 3 2 2 1 29 3 86-56	tt PF 7 3 7 2 5 5 2 2 2 0 0 0 0 0 4 0 2 1 7 15 7 46.4% 833.3%	9 20 3 2 19 9 0 12 5 79	1 1 1 5 2 0 0 3 0 13	0 3 1 2 1 0 0 2 1 1 10	3 1 0 0 2 0 1 2 9	Sti 0 1 0 2 3 9	3 Min 20 36 18 30 26 18 20 20 200 200
Player	Total FG-FGA 3-5 7-13 1-2 1-5 7-16 4-4 0-0 2-8 1-3 26-56 half: 12 half: 13 rt Felder ky-Richar 2nd To	3-Ptr FG-FGA 0-0 2-7 0-2 0-2 0-2 0-0 0-2 0-0 2-14 -28 42.9 -5 0.0 -17 76.5	FT-FTA 3-4 4-4 1-2 0-0 5-6 1-2 0-0 8-8 3-4 25-30 1% Gan %	Ret Off 2 2 2 1 0 1 0 0 1 0 0 1 0 0 1 0 0 1 0 0 1 0 0 1 0 0 1 0 0 1 0 0 1 0 0 1 0 0 1 0 0 1 0 0 1 0 0 1 0 0 1 0 0 0 1 0	22-17 bounds Def To 5 5 4 2 5 2 0 3 2 2 0 3 2 2 1 29 3 2 5 2 1 29 3 2 5 2 1 2 9 3 2 2 1 2 9 3	70.6% t PF 7 3 7 2 5 5 2 2 2 0 0 0 4 0 2 1 2 7 15 46.4% 14.3%	9 20 3 2 19 9 0 12 5 79	1 1 1 1 5 2 0 0 3 0 1 3	0 3 1 2 1 0 0 2 1	3 1 0 0 0 2 0 1 2 9	Stl 0 1 2 0 0 2 3 9 1 R	3 Min 20 36 18 30 26 18 20 20 200 200
or Richards, Nick r os Knox, Kevin r os Knox, Nevin r os Green, Quade g os Dalalo, Hamidou g os Dalalo, Hamidou g os Naleya-Jones, Sacha g 12 Gilgeous-Alexander 32 23 Gabrel, Wenyen Team Totals To 2 76% 1st Hair 14-28 50.0% nd	Total FG-FGA 3-5 7-13 1-2 1-5 7-16 4-4 0-0 2-8 1-3 26-56 half: 12- half: 12- half: 12-	3-Ptr FG-FGA 0-0 2-7 0-0 0-2 0-0 0-0 0-0 0-2 0-0 2-14 -28 42.9 -5 0.0	% Gan FT-FTA 3-4 4-4 1-2 0-0 5-6 1-2 0-0 8-8 3-4 25-30 % Gan	Ret Off 2 2 2 1 0 1 0 0 1 0 0 1 0 0 1 0 0 1 0 0 1 0 0 1 0 0 1 0 0 1 0 0 1 0 0 1 0 0 1 0 0 1 0 0 1 0 0 1 0 0 1 0 0 0 1 0	22-17 bounds Def To 5 5 4 2 5 2 0 3 2 2 0 3 2 2 1 29 3 2 5 2 1 29 3 2 5 2 1 2 9 3 2 2 1 2 9 3	70.6% t PF 7 3 7 2 5 5 2 2 2 0 0 0 4 0 2 1 2 7 15 46.4% 14.3%	9 20 3 2 19 9 0 12 5	1 1 5 2 0 0 3 0	0 3 1 2 1 0 0 2 1	3 1 0 0 2 0 1 2		tl 0 1 0 2 3 9

BOX SCORES

GAME THREE

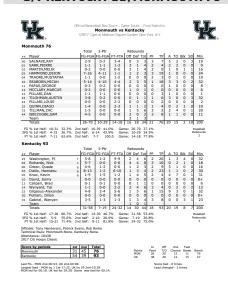
#4/3 KANSAS 65, #7/4 KENTUCKY 61

Ker	icial Basketball Box Sc ntucky vs Kansas						Stat	isti	cs						
	/14/17 8:30 pm at Unit	ter	d Cente	er Chi	cago, 1	L									
Ke	ntucky 61 • 2-1		Total	3-Ptr			houn								
	Plaver			IFG-FGA	ET-ETA				PF	тр	۸ ا	то	BIL	SH	Min
25	Washington, PJ	r	0-3	0-0	2-2	0	2	2	3	2	3	4	4	0	24
4	Richards, Nick	r	1-4	0-0	0-0	2	7	9	3	2	ő	3	1	ŏ	13
5	Knox, Kevin	r	8-13	3-6	1-2	2	5	7	0	20	0	1	1	2	37
0	Green, Quade	9	2-7	0-2	2-2	0	1	1	1	6	2	0	0	0	21
3	Diallo, Hamidou	q	4-11	0-3	6-7	2	3 5	5	3	14	4	3	0	1	30
1	Killeya-Jones, Sacha		4-6	0-0	0-3	4	5	9	3	8	2	0	3	0	23
14	Wynyard, Tai Gilgeous-Alexander		3-7	0-0	0-0	0	4	4	3	6	3	6	0	3	27
32	Gabriel, Wenven		1-3	0-1	1-2	0	2	2	3	3	0	1	1	1	18
34	Team		1.5	0.1		ŏ	õ	õ				-	-	1	10
_	Totals		23-55	3-13	12-18	10	29	39	20	61	14	18	10	7	200
3FG FT	% 1st Half: 3-7 42.9%	2nc	i half: 4	0-6 0.0 1-8 50.0	% Gar	ne: ne: 1	2-18	23 66	8% 1.1% 1.7%						Deadball ebounds 4,2
	-		Total	3-Ptr FG-FGA			boun		PF	тр			Blk		Min
35	Player Azubuike, Udoka	c	5-5	0-0	3-8	5	3	8	3	13	A 1	10	2	0	34
10	Mykhailiuk, Syi	q	7-18	3-10	0-1	1	2	3	2	17	3	1	õ	1	32
14	Newman, Malik	9	4-14	2-6	2-2	1	8	9	3	12	2	1	0	3	33
2	Vick, Lagerald	9	4-13	1-4	0-0	4	2	6	2	9	5	1	0	3	37
4	Graham, Devonte'	9	3-14	1-6	4-5	2	1	3	2	11	5	5	0	2	39
0	Garrett, Marcus Lightfoot, Mitch		1-3	1-2	0-0	1	2	3	2	3	1	2	0	2	19
44	Lightroot, Mitch Team		0-1	0-0	0-0	4	3	7	1	0	0	0	0	1	6
_	Totals	-	24-68	8-28	9-16	18	21	39	15	65	17	11	2	12	200
EG		200	balf: 11				4-68		396	0.5	17		~		Deadball
3FG	% 1st Half: 4-15 26.7%	2nc	half: 4	-13 30.8 5-9 55.6	% Gar	ne:		28	1.6%						ebounds 2,3
Tech	ials: Joe DeRosa, Roger Ayers, inical fouls: Kentucky-None. Ka ndance: 21684			r											
	re by periods 11s tucky 33 sas 34	3	28 0	otal 61 65			Point UK KU	s	In Paint 24 30	0 T/ 1	0 0 2	2nd thanc 12 20	Fa Bru 1	aak 3	Bench 17 3
Large	FG - UK 2nd-00:08, KU 2nd-02:10 ast lead - UK by 2 2nd-17:52, KU I id for 04:10. KU led for 31:00. Ga	y :								core t ead ch				s.	

GAME SIX **#8/8 KENTUCKY 86, FORT WAYNE 67**

22 01	t Wayne 67 • 3-2, 0- Player Taylor, Xzavier		Total												
22 01				3-Ptr		Rat	hound								
22 01			EG-EGA	FG-FGA	ET-ETA		Def 1		PF	TP	۵	то	BIL	Sti	Min
11		6	1-5	0-1	3-4	2	0	2	3	5	1	2	0	1	25
	Scott, Bryson	a	7-16	1-6	3-6	ô	2	2	1	18	2	2	õ	1	33
16	Levitch. Jax	9	1-4	1-4	0-0	ő	â	4	1	3	ô	1	0	ô	28
	Harrell, Kason	a	4-12	4-11	0-0	1	0	1	4	12	1	Ô	ő	2	26
	Konchar, John	9	7-13	5-9	0-2	1	5	6	3	19	6	3	ŏ	3	36
	Carl. Dylan		2-3	0-0	1-2	2	0	2	4	5	0	1	0	0	9
	King, Jordon		1-3	0-2	0-0	ô	1	1	2	2	1	ô	ŏ	1	10
	Weir, Matt		1-4	1-4	0-0	0	1	1	1	3	2	1	0	Ô	25
	Benford, Cameron		0-0	0-0	0-0	ő	1	1	î	ő	ô	ô	ŏ	ő	7
	Stevens, Jairus		0-0	0-0	0-0	ő	Ô	ô	Ô	ŏ	ő	0	ő	ő	1
	Team		- 0	- 0	- 0	1	0	1		- °	0	0	-		
	Totals		24-60	12-37	7-14	7		21	20	67	13	10	0	8	200
	Player		Total EG-EGA	3-Ptr FG-FGA	ET-ETA		ound Def 1		PF	тр	A	то	BIK	Sti	Min
	Richards, Nick	1	9-10	0-0	7-7	5		15	4	25	A 1	10	2	0	26
	Knox, Kevin	f	4-10	1-3	2-2	0	2	2	1	11	3	1	0	0	35
	Washington, PJ		2-5	0-1	3-8	1	2	3	1	7	0	0	0	õ	25
	Green, Ouade	a	5-6	1-1	0-0	2	2	4	1	11	5	3	ō	ō	22
33	Diallo, Hamidou	g	3-7	2-3	0-0	0	-4	4	4	8	3	2	0	1	28
1	Killeya-Jones, Sacha		2-4	0-0	0-0	1	2	3	2	4	0	1	1	0	10
10	David, Jonny		0-0	0-0	0-0	0	0	0	0	0	0	0	0	0	1
12	Calipari, Brad		0-1	0-1	0-0	0	0	0	0	0	0	1	0	0	3
	Wynyard, Tai		0-0	0-0	0-0	0	0	0	1	0	0	1	0	0	- 4
	Gilgeous-Alexander		5-8	0-0	1-2	1	2	3	3	11	- 4	2	0	4	26
	Pulliam, Dillon		0-0	0-0	0-0	0	0	0	0	0	0	0	0	0	1
	Gabriel, Wenyen		3-4	1-2	2-5	2	8	10	1	9	1	-4	0	1	19
	Team					0		0					3	_	
	Totals		33-55	5-11	15-24	12	32	44	18	86	1/	16	3	6	200
	% 1st Half: 19-27 70.4% % 1st Half: 3-7 47.9%		half: 14				3-55								ebourn
				-4 50.0			5-11							R	4.3
3FG	% 1st Half: 4-4 100.0														
3FG FT															
3FG FT Offici	als: Mike Nance, Rob Rorke			0.00											
3FG FT Offici				one.											
3FG FT Offici Techi Atten	als: Mike Nance, Rob Rorke nical fouls: Fort Wayne-Non	e. Ke	2nd Te	one. otal 57			Dainta		In Paint	0		2nd	Fa		Bench

GAME NINE **#8/7 KENTUCKY 93, MONMOUTH 76**



@KentuckvMBB

GAME 10

#8/5 KENTUCKY 93, RV/RV VIRGINIA TECH 86

Vi	rginia Tech 86 • 9-2,0-0	D													
			Total	3-Ptr			bound								
**	Player			FG-FGA			Def 1		PF	TP			Blk		Mir
24	Blackshear, Kerry	f	7-11	1-2 0-1	3-4	1	4	5	5	18 6	2	4	0	0	22
04	Alexander-Walker, N	9	3-6	2-5	5-6	1	3	4	4	19	9	4			26
05	Robinson, Justin	Q	5-13		0-0	0	1	1	4		1	2	0	1	38
10	Bibbs, Justin	9		2-6					2	12		2	1	0	36
13	Hill, Ahmed	q	7-10	5-7 0-0	1-1	0	1	1	1	20	0	0	0	0	34
01	Jackson, Tyrie					0	2		2					0	10
11	Wilson, Devin		1-1	0-0	0-0			2	4	2	0	2	0	1	31
15	Clarke, Chris		3-4	0-1	3-6	1	10	11	4	9	4	2	0	1	31
	Team		32-55	10-22	13.17	6		30	22	86	10	19	1	3	200
	TOLAIS		32-35	10-22	12-1/	0	24	201	22	00	10	19	1	2	200
			half: 14				2-55								Deadb
			inar: 3- ihalf: 8-			10:1	12-17	45	.5%						2.1
**	Player		FG-FGA 3-5	FG-FGA 0-0	FT-FTA 2-4	Off 3	Def 3	Tot 6	PF 2	TP 8	A 1	то 1	Blk 3	Sti 0	Mit 21
04	Richards, Nick Knox, Kevin	f f	3-5	2-5	2-4	2	3	5	2	21	4	2	3	1	30
25	Washington, PJ	r	4-10	1-2	2-4	2	3	5	1	11	- *	2	1	1	33
03	Diallo, Hamidou	9	7-16	4-7	2-4	2	3	5	2	20	2	3	0	3	34
22	Gilgeous-Alexander	9	3-5	1-1	2-2	0	0	0	3	20	1	0	ŏ	2	21
00	Green, Ouade		6-12	2-5	3-4	1	0	1	1	17	5	1	0	õ	27
00	Killeya-Jones, Sacha		0-12	0-0	0-0	0	1	1	2	10	0	ô	0	0	21
32	Gabriel, Wenven		3-5	1-2	0-0	3	6	9	3	7	0	2	0	1	21
34	Team		55		00	1	ő	1	2	- 1	0	~	0	-	~ ~
-	Totals	-	33-68	11-22	16-24	14	19	33	16	93	18	11	4	8	200
	5 % 1st Half: 16-35 45.7%		I half: 17	-33 51 5	× c		3-68		EN						head
			i half: 4				1-22								ebour
		2nc	half: 14	-20 70.0	% Gan		6-24								4,1
~~~															
	cials: Tony Greene, Don Daily, : hnical fouls: Virginia Tech-None			lone											
	ndance: 22690		encocky i	torne.											
	pre by periods 1s			otal 86			Point		In Paint	01 T/		2nd	Fa Bre		Bencl
							VT	-	44	13	8	12	6	в	11
Ker	tucky 4:	1	52 9	93			UK		34	36	5	18	€	6	24
ast	FG - VT 2nd-00:11. UK 2nd-00:50								S	ore ti	ed - 1	8 time			
arg	est lead - VT by 8 1st-01:08, UK b	y 8	2nd-03:06	i.									i time	IS.	
πı	ed for 15:32. UK led for 19:43. Gar	ne	was tied f	or 04:45.											

## **#16/15 KENTUCKY 66, GEORGIA 61**

Ge	orgia 61 • 9-3, 0-1 SE	с		0.04											
			Total	3-Ptr FG-FGA			oun								
**	Player									TP		TO		Stl	Mir
01	Maten, Yante	f	5-15	1-4	6-8	5	7	12	3	17	2	1	1	0	36
13	Wilridge, E'Torrion	f	0-1	0-1	0-0	0	0	0	0	0	1	1	0	0	11
20	Hammonds, Rayshaun	f	5-7	0-1	2-5	3	2	5	3	12	1	1	0	0	31
34	Ogbeide, Derek	f	6-7	0-0	1-3	3	3	6	4	13	0	- 4	0	0	28
00	Jackson II, William	9	2-6	1-5	0-0	1	1	2	5	5	1	0	1	0	23
02	Harris, Jordan		1-4	0-2	0-0	0	3	3	3	2	2	2	0	0	21
03	Parker, Juwan		2-4	0-0	1-1	0	2	2	2	5	0	1	1	1	17
04	Crump, Tyree		1-9	0-6	2-2	0	2	2	3	- 4	3	2	0	0	12
10	Hightower, Teshaun		0-2	0-2	0-0	0	0	0	2	0	0	1	0	1	
32	Edwards, Mike		0-1	0-0	1-2	0	3	3	0	1	0	0	0	0	10
33	Claxton, Nicolas		1-2	0-0	0-0	1	0	1	1	2	0	0	0	0	6
_	Team Totals	_	23-58	2-21	13-21	1	24	2	26	61	10	2	3	2	20
3FC	5 % 1st Half: 0-11 0.0%	2nd	1 half: 2		1% Gan	1e: 2 1e: 1	2-21	9	.7%						sebou
3FC F	5 % 1st Half: 0-11 0.0%	2nd 2nd	i half: 2 i half: 10 C	-10 20.0 -16 62.5	1% Gan	ne: 1	2-21 3-21	9 61	.5%						
3FC FT	5 % 1st Half: 0-11 0.0% F % 1st Half: 3-5 60.0% ntucky 66 • 11-2, 1-0	2nd 2nd	i half: 2 i half: 10 C Total	10 20.0	1% Gan 1% Gan	ne: 1 ne: 1 Ret	2-21 3-21	61 ds	.5%						2,2
3FC F	5 % 1st Half: 0-11 0.0% 6 % 1st Half: 3-5 60.0% ntucky 66 • 11-2, 1-0 Player	2nd 2nd SE	t half: 2 t half: 10 C Total FG-FGA	-10 20.0 -16 62.5 3-Ptr FG-FGA	96 Gan 96 Gan FT-FTA	ne: 1 ne: 1 Ret Off	2-21 3-21 oun Def	61 ds Tot	.5% .9%	TP	A	то		Stl	2,2 Mir
3F0 F1 Ke	5 % 1st Half: 0-11 0.0% 7 % 1st Half: 3-5 60.0% ntucky 66 • 11-2, 1-0 Player Richards, Nick	2nd 2nd SE	t half: 2 t half: 10 C Total FG-FGA 0-1	-10 20.0 -16 62.5 3-Ptr FG-FGA 0-0	95 Gan 95 Gan FT-FTA 0-0	ne: 1 ne: 1 Ret Off	2-21 3-21 ooun <u>Def</u>	9 61 ds Tot 0	.5% .9% PF 2	0	0	1	0	sti	Approximation with a second se
3F0 F1 Ke 04 05	5% 1st Half: 0-11 0.0% % 1st Half: 3-5 60.0% ntucky 66 • 11-2, 1-0 Player Richards, Nick Knox, Kevin	2nd 2nd SE	thaif: 2 haif: 10 Total FG-FGA 0-1 2-10	-10 20.0 -16 62.5 3-Ptr FG-FGA 0-0 1-4	<ul> <li>96 Gan</li> <li>96 Gan</li> <li>97 FT-FTA</li> <li>97 O</li> <li>97 O</li> </ul>	Ret Off 1	2-21 3-21 ooun Def 0 3	9 61 ds Tot 0 4	.5% .9% PF 2	0	0	1	0	Sti 0	Approximation with a second se
3F0 F1 04 05 25	5% 1st Half: 0-11 0.0% 7% 1st Half: 3-5 60.0% ntucky 66 • 11-2, 1-0 Player Richards, Nick Knox, Kevin Washington, PJ	2nd 2nd 5E	thaif: 2 thaif: 10 Total FG-FGA 0-1 2-10 2-5	-10 20.0 -16 62.5 3-Ptr FG-FGA 0-0 1-4 0-1	5 Gan Gan FT-FTA 0-0 2-3 3-6	Ret Off 0 1	2-21 3-21 soun Def 0 3 1	9 61 ds Tot 0 4 2	.5% .9% PF 2 3 5	0 7 7	031	1 1 0	0 0 2	sti 0 1	Min 2,2 Min 28
3F0 F1 04 05 25 00	5 % 12t Half: 0-11 0.0% 7% 12t Half: 3-5 60.0% <b>ntucky 66 • 11-2, 1-0</b> <u>Player</u> Richards, Nick Knox, Kevin Washington, PJ Green, Quade	2nc 2nc 5E f f 9	C Total FG-FGA 0-1 2-10 2-5 4-10	-10 20.0 -16 62.5 -16 FGA FG-FGA 0-0 1-4 0-1 1-4	5 Gan Gan FT-FTA 0-0 2-3 3-6 6-8	Ret Off 0 1 1	2-21 3-21 00un Def 0 3 1 3	9 61 ds Tot 0 4 2 4	.5% .9% PF 2 3 5 2	0 7 7 15	0311	1 1 0 2	0 0 2 0	9 Sti 0 1 1 0	Mir 2,2 Mir 28 15 25
3F0 F1 04 05 25 00 03	5% 1st Haif: 0-11 0.0% 7% 1st Haif: 3-5 60.0% <b>ntucky 66 • 11-2, 1-0</b> <u>Player</u> Richards, Nick Knox, Kevin Washington, P3 Green, Quade Diallo, Hamidou	2nd 2nd 5E	thaif: 2 thaif: 10 C Total FG-FGA 0-1 2-5 4-10 3-8	-10 20.0 -16 62.5 3-Ptr FG-FGA 0-0 1-4 0-1 1-4 0-1	5 Gan 5 Gan 5 Gan 5 Gan 5 Gan 6 -0 2 - 3 3 - 6 6 - 8 4 - 8	Ret Off 0 1 1 3	2-21 3-21 0000 0 3 1 3 7	9 61 ds Tot 0 4 2 4 10	PF 2 3 5 2 3	0 7 7 15 10	031100	1 1 0 2 0	0 0 2 0 0 0 0	sti 0 1 1 0	Min 2,2 Min 28 15 25 34
3F0 F 04 05 25 00 03 01	3% ist Hair: 0-11 0.0% % ist Hair: 3-5 60.0% <b>ntucky 66 • 11-2, 1-0</b> Player Richards, Nick Knox, Kevin Washington, PJ Green, Quade Diallo, Hamidou Killeya-Jones, Sacha	2nc 2nc 5E f f 9	C Total FG-FGA 0-1 2-5 4-10 3-8 0-1	3-Ptr FG-FGA 0-0 1-4 0-1 1-4 0-1 0-0	%         Gan           % <t< td=""><td>Ret Off 0 1 1 3 1</td><td>2-21 3-21 00un Def 0 3 1 3 7 1</td><td>9 61 ds Tot 0 4 2 4 10 2</td><td>PF 2 3 5 2 3 3 3</td><td>0 7 7 15 10 0</td><td>0311001</td><td>1 1 0 2 0 1</td><td>0 0 2 0 0 1</td><td>sti 0 1 1 0 1 0</td><td>Min 2,2 Min 28 15 25 34 21</td></t<>	Ret Off 0 1 1 3 1	2-21 3-21 00un Def 0 3 1 3 7 1	9 61 ds Tot 0 4 2 4 10 2	PF 2 3 5 2 3 3 3	0 7 7 15 10 0	0311001	1 1 0 2 0 1	0 0 2 0 0 1	sti 0 1 1 0 1 0	Min 2,2 Min 28 15 25 34 21
3F0 F 04 05 25 00 03 01 14	3% ist Hair: 0-11 0.0% % ist Hair: 3-5 60.0% ntucky 66 • 11-2, 1-0 Player Richards, Nick Knox, Kevin Washington, PJ Green, Quade Diallo, Hamidou Killeya-Jones, Sacha Wynyard, Tai	2nc 2nc 5E f f 9	thaif: 2 thaif: 10 C Total FG-FGA 0-1 2-10 2-5 4-10 3-8 0-1 0-1	-10 20.0 -16 62.5 3-Ptr FG-FGA 0-0 1-4 0-1 1-4 0-1 1-4 0-1 0-0 0-0	Million         Gan           Million<	Ret Off 1 1 1 3 1 1	2-21 3-21 00un Def 0 3 1 3 7 1 0	9 61 ds Tot 0 4 2 4 10 2 1	PF 2 3 5 2 3 3 1	0 7 7 15 10 0	03110010	1 1 0 2 0 1	0 2 0 0 1 0	sti 0 1 1 0 1 0	Mir 2,2 Mir 28 19 25 34 21
3F0 F 04 05 25 00 03 01 14 22	1% ist Hair: 0-11 0.0% % ist Hair: 35 60.0% <b>ntucky 66 • 11-2, 1-0</b> Player Richards, Nick Knox, Kevin Washington, PJ Green, Quade Diallo, Hamidou Killeya-Jones, Sacha Wynyard, Tai Gilgeous-Alexander	2nc 2nc 5E f f 9	t half: 2 t half: 10 FG-FGA 0-1 2-10 2-5 4-10 3-8 0-1 0-1 4-9	10 20.0 1-16 62.5 3-Ptr FG-FGA 0-0 1-4 0-1 0-0 0-0 1-4 0-1 0-0 1-4	FT-FTA 0-0 2-3 3-6 6-8 4-8 0-0 0-0 12-13	Ret Off 0 1 1 3 1 3 3	2-21 3-21 00un 0 3 1 3 7 1 0 2	9 61 ds Tot 0 4 2 4 10 2 1 5	PF 2 3 5 2 3 1 0	0 7 15 10 0 21	0 3 1 1 0 1 0 4	1 1 0 2 0 1 0 1	0 0 2 0 0 1 0 2	sti 0 1 0 1 0 1 3	Min 28 15 25 34 21
3F0 F 04 05 25 00 03 01 14	3% ist Hair: 0-11 0.0% % lst Hair: 3-5 60.0% httcky 66 • 11-2, 1-0 Player Richards, Nick Knox, Kewin Washington, PJ Green, Quade Diallo, Hamidou Killeya-Jones, Sacha Wynyard, Tai Gilgeous-Alexander Gabriel, Wenyen	2nc 2nc 5E f f 9	thaif: 2 thaif: 10 C Total FG-FGA 0-1 2-10 2-5 4-10 3-8 0-1 0-1	-10 20.0 -16 62.5 3-Ptr FG-FGA 0-0 1-4 0-1 1-4 0-1 1-4 0-1 0-0 0-0	Million         Gan           Million<	Ret Off 0 1 1 3 1 3 3 3	2-21 3-21 0000 0 3 1 3 7 1 0 2 7 7	4 10 2 10 10	PF 2 3 5 2 3 3 1	0 7 7 15 10 0	03110010	1 1 0 2 0 1	0 2 0 0 1 0	sti 0 1 1 0 1 0	Mir 2,2 Mir 28 19 25 34 21
3F0 F 04 05 25 00 03 01 14 22	1% ist Hait: 0-11 0.0% % ist Hait: 3-5 60.0% ntucky 66 + 11-2, 1-0 Player Richards, Nick Knox, Kevin Washington, PJ Green, Quade Diallo, Hamidou Killeya-Jones, Sacha Wynyard, Tai Gilgeous-Alexander Gabriel, Wenyen Team	2nc 2nc 5E f f 9	thalf: 2 thalf: 10 C Total FG-FGA 0-1 2-10 2-5 4-10 3-8 0-1 0-1 3-8 0-1 0-1 4-9 2-9	-10 20.0 +-16 62.5 3-Ptr FG-FGA 0-0 1-4 0-1 1-4 0-1 0-0 0-0 1-1 2-5	%         Gan           % <t< th=""><th>Ret Off 0 1 1 3 1 3 1 3 1</th><th>2-21 3-21 0000 0 3 1 3 7 1 0 2 7 3</th><th>4 4 10 2 10 4 10 4 10 4 10 4 5 10 4</th><th>PF 2 3 5 2 3 1 0 4</th><th>0 7 15 10 0 21 6</th><th>0 3 1 1 0 1 0 4 0</th><th>1 1 0 2 0 1 0 1 3</th><th>0 0 2 0 1 0 2 1</th><th>8 5tl 0 1 1 0 1 3 1</th><th>Mi 2,1 2 1 2 3 2 3 3 3 3</th></t<>	Ret Off 0 1 1 3 1 3 1 3 1	2-21 3-21 0000 0 3 1 3 7 1 0 2 7 3	4 4 10 2 10 4 10 4 10 4 10 4 5 10 4	PF 2 3 5 2 3 1 0 4	0 7 15 10 0 21 6	0 3 1 1 0 1 0 4 0	1 1 0 2 0 1 0 1 3	0 0 2 0 1 0 2 1	8 5tl 0 1 1 0 1 3 1	Mi 2,1 2 1 2 3 2 3 3 3 3
3FC F 04 05 25 00 03 01 14 22 32 FC 3FC F 00 f	1% ist Half: 0-11 0.0% (% ist Half: 35 60.0% httucky 66 • 11-2, 1-0 Player Richards, Nick Knox, Kevin Washin dour Pl Washin dour Pl Washin dour Pl Washin dour Pl Washin dour Pl Washin dour Pl Milleya-Jones, Sacha Wynyard, Tai Gabriel, Wenyen Gabriel, Wenyen Gabriel, Wenyen Totals 1% ist Half: 12.5% % ist Half: 12.5% % ist Half: 12.5%	2nc 2nc 5E f f f f g g g 2nc 2nc 2nc 2nc 2nc 2nc 2nc 2nc 2nc 2nc	C Total FG-FGA 0-1 2-10 2-5 4-10 3-8 0-1 0-1 4-9 2-9 17-54 f half: 11 f half: 14 f half: 14	-10 20.0 +16 62.5 3-Ptr FG-FGA 0-0 1-4 0-1 1-4 0-1 0-0 0-0 1-1 2-5 5-16 -25 44.0 -8 50.5 -23 60.5 roover	%         Gan           %         Gan           0-0         2-3           3-6         6-8           4-8         0-0           12-13         0-0           12-13         0-0           27-38         8%           %         Gan	Ret Off 0 1 1 3 1 3 3 3	2-21 3-21 500m Def 0 3 1 3 7 1 0 2 7 3 27 7-54 5-16	ds Tot 0 4 2 4 10 2 10 4 42 10 4 42 10 4 2 10 4 31 31	PF 2 3 5 2 3 3 1 0 4 23 .5% .3%	0 7 15 10 0 21	0 3 1 1 0 1 0 4 0	1 1 0 2 0 1 0 1	0 0 2 0 0 1 0 2	5ti 0 1 1 0 1 3 1 8	Min 2,2 15 25 34 21 33 34
3FC F 04 05 25 00 03 01 14 22 32 F 3FC F Offic Atte	Yi Lit Hait - 2:1         0.0%           Nation - 2:5         0.0%           Nation - 2:5         0.0%           Parer         0.0%           Rober Alexa         0.0%           Rober Alexa         Nota           Rober Alexa         Nota	2nc 2nc SE f f f g g g 2nc 2nc 2nc 2nc 2nc 2nc 2nc 2nc 2nc sE	thalf: 2: thalf: 10 C Total FG-FGA 0-1 2-10 2-5 4-10 3-8 0-1 0-1 0-1 0-1 0-1 0-1 0-1 0-1 0-1 0-1	-10 20.0 +16 62.5 3-Ptr FG-FGA 0-0 1-4 0-1 1-4 0-1 0-0 0-0 1-1 2-5 5-16 -25 44.0 -8 50.5 -23 60.5 roover	%         Gan           %         Gan           0-0         2-3           3-6         6-8           4-8         0-0           12-13         0-0           12-13         0-0           27-38         8%           %         Gan	Ret Off 0 1 1 3 1 1 3 3 1 1 5 ne: 1	2-21 3-21 500m Def 0 3 1 3 7 1 0 2 7 3 27 7-54 5-16	ds Tot 0 4 2 4 10 2 10 2 10 4 2 10 4 2 10 4 2 10 4 2 10 10 2 1 1 1 1 1 1 1 1 1 1 1 1 1	PF 2 3 5 2 3 3 1 0 4 23 .5% .3%	0 7 7 15 10 0 0 21 6 6 6 6 6 6 6 6 6 6 6 6 6 6 6 6 6 6	0 3 1 1 0 1 0 4 0 10	1 1 0 2 0 1 0 1 3 9 9	0 0 2 0 1 0 2 1	8 Sti 0 1 1 0 1 1 0 1 1 0 1 1 8 8 8 8 8 8 8 8 8 8 8 8 8	Min 2,2 2,2 2,2 2,2 2,2 2,2 2,2 2,2 2,2 2,

### **GAME 16** #21/20 KENTUCKY 74, RV/RV TEXAS A&M 73

01 Ho 10 Tro 34 Da	ayer ogg, DJ														
01 Ho 10 Tro 34 Da			Total	3-Ptr			oun								
10 Tri 34 Da	ogg, DJ		FG-FGA	FG-FGA	FT-FTA	Off		Tot	PF	TP		то	Blk		Min
84 Da		f	4-12	1-7	0-1	1	3	4	2	9	3	2	1	1	35
	ocha-Morelos, Tonny	с	0-0	0-0	1-2	0	1	1	4	1	2	1	2	0	17
13 Gil	avis, Tyler	с	8-10	1-1	4-4	2	3	5	4	21	2	3	0	0	30
	lder, Admon	9	4-12	3-7	3-4	0	1	1	3	14	1	2	0	0	35
	aldwell, JJ	9	1-3	1-2	1-2	0	1	1	3	- 4	6	1	1	2	26
	nandler, Jay Jay		0-0	0-0	0-0	0	0	0	2	0	0	0	0	0	2
	arks, TJ		3-7	1-3	3-5	1	1	2	2	10	0	0	1	0	15
	agg, Savion		1-1	0-0	0-0	0	2	2	1	2	0	1	0	0	15
	sey, Isiah		0-0	0-0	0-0	0	0	0	0	0	0	0	0	0	- 3
	illiams, Robert		5-7	0-1	2-6	4	4	8	4	12	0	2	0	1	22
	am Itals		26-52	7-21	14-24	2	1	3	25		14	12	5	4	200
FT %	1st Half: 12-28 42.9% 1st Half: 4-11 36.4% 1st Half: 7-10 70.0% icky 74 • 13-3, 3-1	2nc 2nc	half: 14 half: 3- half: 7-	10 30.0	% Gar	ne: 2 ne: 1	7-21	33	.3%						
FT %	1st Half: 4-11 36.4% 1st Half: 7-10 70.0% Jcky 74 • 13-3, 3-1	2nc 2nc	half: 3- half: 7- Total	-10 30.0 -14 50.0 3-Ptr	% Gar % Gar	ne: 1 ne: 1	7-21 .4-24	33 58	.3% .3%					R	4,1
FT % Kentu	1st Half: 4-11 36.4% 1st Half: 7-10 70.0% acky 74 • 13-3, 3-1 ayer	2nc 2nc	Total	-10 30.0 -14 50.0 3-Ptr FG-FGA	% Gar % Gar FT-FTA	ne: 1 Ret Off	7-21 4-24 bouni Def	33 58 ds Tot	.3% .3% PF	TP		то		R	ebour 4,1 Mir
FT % Kentu	Ist Half: 4-11 36.4% Ist Half: 7-10 70.0% Ist Yalf: 7-10 70.0% Ist Yalf: 7-10 70.0% Ist Yalf: 7-10 70.0%	2nd 2nd	Total FG-FGA	-10 30.0 -14 50.0 3-Ptr FG-FGA 0-0	% Gar % Gar FT-FTA 2-2	Ret Off	7-21 4-24 bouni Def	33 58 ds Tot 4	.3% .3% PF 2	2	0	1	0	R Stl	ebour 4,1 Mir 16
FT % Kentu # Pla 04 Rid 05 Kn	lst Half: 4-11 36.4% lst Half: 7-10 70.0% scky 74 • 13-3, 3-1 ayer chards, Nick hox, Kevin	2nc 2nc f	Total FG-FGA 0-0 5-5	-10 30.0 -14 50.0 3-Ptr FG-FGA 0-0 2-2	% Gar % Gar FT-FTA 2-2 3-4	Ret Off 0	7-21 4-24 500000 Def 4 2	33 58 ds Tot 4 2	.3% .3% PF 2 2	2 15	0	1	0	R Stl	ebour 4,1 Min 16 25
FT % Kentu Mentu Pla D4 Rid D5 Kn D5 Wa	1st Half: 4-11 36,4% 1st Half: 7-10 70.0% icky 74 • 13-3, 3-1 ayer chards, Nick tox, Kevin ashington, PJ	2nc 2nc f f	Total FG-FGA 0-0 5-5 5-11	-10 30.0 -14 50.0 3-Ptr FG-FGA 0-0 2-2 1-2	% Gar % Gar <u>FT-FTA</u> 2-2 3-4 5-10	Ret Off 0 1	7-21 4-24 Douni Def 4 2 3	33 58 ds Tot 4 2 4	.3% .3% PF 2 2 4	2 15 16	0	1 4 0	0	R Stl 1 0 2	ebour 4,1 Mir 16 25 32
FT % Kentu M Pla D4 Rid D5 Kn 25 Wa D3 Dii	1st Half: 4-11 36,4% 1st Half: 7-10 70.0% scky 74 • 13-3, 3-1 ayer chards, Nick tox, Kevin ashinqton, PJ allo, Hamidou	2nc 2nc 1 f f g	Total FG-FGA 0-0 5-5 5-11 6-9	-10 30.0 -14 50.0 FG-FGA 0-0 2-2 1-2 0-2	% Gar % Gar 2-2 3-4 5-10 6-9	Ret Off 0 1 0	7-21 4-24 500000 Def 4 2 3 1	33 58 ds Tot 4 2 4 1	.3% .3% PF 2 2 4 3	2 15 16 18	0 0 3 2	1 4 0 0	0 0 0 0	R Stl 1 0 2 0	ebour 4,1 Mir 16 25 32 34
FT % Kentu Pla 04 Rio 05 Kn 25 Wa 03 Dii 22 Gil	Ist Half: 4-11 36.4% Ist Half: 7-10 70.0% ucky 74 • 13-3, 3-1 ayer chards, Nick tox, Kevin ashington, PJ allo, Hamidou Igeous-Alexander	2nc 2nc f f	Total FG-FGA 0-0 5-5 5-11 6-9 6-10	-10 30.0 -14 50.0 FG-FGA 0-0 2-2 1-2 0-2 0-0	% Gar % Gar 2-2 3-4 5-10 6-9 4-6	Ret Off 0 1 0	7-21 4-24 Douni Def 4 2 3 1 6	33 58 ds Tot 4 2 4 1 7	.3% .3% PF 2 4 3 1	2 15 16 18 16	0325	1 4 0 0 3	000000000000000000000000000000000000000	R Stl 1 0 2 0	4,1 4,1 16 25 32 34 39
FT % Kentu Markov FT % Kentu Pla Markov S Kn S Kn S Kn S Kn S Kn S Kn S Kn S Kn	Ist Half: 4-11 36.4% Ist Half: 7-10 70.0% JICKY 74 • 13-3, 3-1 ayer Chards, NiCk Tox, Kevin ashinqton, PJ allo, Hamidou Iqeous-Alexander Ilega-Jones, Sacha	2nc 2nc 1 f f g	Total FG-FGA 0-0 5-5 5-11 6-9 6-10 1-2	-10 30.0 -14 50.0 FG-FGA 0-0 2-2 1-2 0-2 0-0 0-1	% Gar % Gar 2-2 3-4 5-10 6-9 4-6 2-3	Ret Off 0 1 0 1 3	7-21 4-24 Def 4 2 3 1 6 2	33 58 Tot 4 2 4 1 7 5	3% 3% PF 2 4 3 1 2	2 15 16 18 16 4	03250	1 4 0 3 0	0 0 0 0	R Stl 1 0 2 0 1 0	Mir 4,1 16 25 32 34 39 19
FT % Kentu Markov FT % Kentu Pla Markov S Kn S Kn S Kn S Kn S Kn S Kn S Kn S Kn	Ist Half: 4-11 36.4% Ist Half: 7-10 70.0% Jucky 74 • 13-3, 3-1 ayer chards, Nick tox, Kevin ashington, PJ allo, Hamidou Igeous-Alexander Ileya-Jones, Sacha allopari, Brad	2nc 2nc 1 f f g	Total FG-FGA 0-0 5-5 5-11 6-9 6-10	-10 30.0 -14 50.0 FG-FGA 0-0 2-2 1-2 0-2 0-0	% Gar % Gar 2-2 3-4 5-10 6-9 4-6	Ret Off 0 1 0	7-21 4-24 Douni Def 4 2 3 1 6	33 58 Tot 4 2 4 1 7 5 0	.3% .3% PF 2 4 3 1	2 15 16 18 16	0325	1 4 0 0 3	000000000000000000000000000000000000000	R Stl 1 0 2 0	Mir 16 25 32 34 39
FT % Kentu Pla Pla Pla Pla Pla Pla Pla Pla	Ist Half: 4-11 36.4% Ist Half: 7-10 70.0% JICKY 74 • 13-3, 3-1 ayer Chards, NiCk Tox, Kevin ashinqton, PJ allo, Hamidou Iqeous-Alexander Ilega-Jones, Sacha	2nc 2nc 1 f f g	Total FG-FGA 0-0 5-5 5-5 5-11 6-9 6-10 1-2 0-1	-10 30.0 -14 50.0 FG-FGA 0-0 2-2 1-2 0-2 0-2 0-1 0-1	% Gan % Gan 2-2 3-4 5-10 6-9 4-6 2-3 0-0	Ret Off 0 1 0 1 3 0	7-21 4-24 00000 00000 00000 00000 00000 00000 0000	33 58 Tot 4 2 4 1 7 5	3% 3% PF 2 4 3 1 2 0	2 15 16 18 16 4 0	0 0 3 2 5 0 0	1 4 0 3 0 0	000000000000000000000000000000000000000	R Stl 0 2 0 1 0 0	Mir 4,1 16 25 32 34 39 19

### GAME 11 UCLA 83, #7/6 KENTUCKY 75

	LA 83 • 9-3														
			Total	3-Ptr			oun								
**	Player	_		FG-FGA						TP		TO			
14	Goloman, Gyorgy	f	1-2	0-0	0-0	2	5	7	4	2	2	0	2	2	25
40	Welsh, Thomas	с	5-11	3-6	0-0	2	9	11	4	13	1	2	0	3	35
03	Holiday, Aaron	9	7-14	2-6	4-4	1	2	3	2	20	8	7	0	2	36
13	Wilkes, Kris	9	7-15	3-9	3-4	2	3	5	1	20	1	1	0	1	35
23	Ali, Prince	q	4-7	2-2	2-3	1	2	3	1	12	0	2	0	1	20
00	Olesinski, Alex		0-2	0-1	2-2	3	1	-4	2	2	0	0	0	2	18
04	Hands, Jaylen		5-10	2-6	2-2	0	2	2	0	14	2	1	0	1	24
05	Smith, Chris		0-0	0-0	0-0	0	0	0	0	0	0	1	0	0	5
34	Okwarabizie, Ikenna		0-0	0-0	0-0	0	1	1	0	0	0	0	0	0	2
_	Team Totals	_	29-61	12-30	13-15	0	26	1	14	-	14	14	2	12	200
3FC FT	5 % 1st Half: 6-16 37.5% 7 % 1st Half: 1-2 50.0%	2n	half: 6	-28 46.4 -14 42.9 -13 92.3	% Gan	ne: 2 ne: 1 ne: 1	2-30	40	.0%						beadba ebouni 2
Ke	ntucky 75 • 9-2		Total	3-Ptr			oun								
••	Player		FG-FGA	FG-FGA	FT-FTA	Off I	Def	Tot	PF	TP	A	то	Blk	Stl	Min
	Richards, Nick	f	3-5	0-0	1-2	1	5		1	7	2	2	1	0	26
								6							
	Knox, Kevin	f	6-12	2-5	1-2	0	5	5	4	15	3	4	0	2	35
04 05 25	Washington, PJ	f f	3-8	2-5 0-1	1-2 3-3	0	5	5	4	15 9	3	4	0	2	27
05	Washington, PJ Green, Quade		3-8 1-7	2-5 0-1 0-4	1-2 3-3 0-0	030	5 1 0	5 4 0	4 0 0	15 9 2	3 1 2	4 0 3	0 1 0	2	27 20
05 25	Washington, PJ Green, Quade Diallo, Hamidou	f	3-8 1-7 7-18	2-5 0-1 0-4 1-5	1-2 3-3 0-0 3-5	0300	5 1 0 4	5 4 0 4	4 0 0 3	15 9 2 18	3 1 2 1	4 0 3 2	0 1 0 0 0	2 1 0	27 20 29
05 25 00	Washington, PJ Green, Quade Diallo, Hamidou Killeya-Jones, Sacha	f 9	3-8 1-7 7-18 0-1	2-5 0-1 0-4 1-5 0-0	1-2 3-3 0-0 3-5 2-2	030000000000000000000000000000000000000	5 1 0 4 1	5 4 0 4 3	4 0 0 3 3	15 9 2 18 2	3 1 2 1 0	4 0 3 2 0	0 1 0 0 0 0	2 1 0 2 2	27 20 29 6
05 25 00 03	Washington, PJ Green, Quade Diallo, Hamidou Killeya-Jones, Sacha Gilgeous-Alexander	f 9	3-8 1-7 7-18 0-1 3-7	2-5 0-1 0-4 1-5 0-0 0-2	1-2 3-3 0-0 3-5 2-2 0-0	0 3 0 2 1	5 1 0 4 1 2	5 4 0 4 3 3	4 0 3 3 2	15 9 2 18 2 6	3 1 2 1 0 5	4 0 3 2 0 1	0 1 0 0 0 0 0 0	2 1 0 2 2	27 20 29 6 31
05 25 00 03 01	Washington, PJ Green, Quade Diallo, Hamidou Killeya-Jones, Sacha Gilqeous-Alexander Gabriel, Wenyen	f 9	3-8 1-7 7-18 0-1	2-5 0-1 0-4 1-5 0-0	1-2 3-3 0-0 3-5 2-2	030216	5 1 0 4 1 2 0	5404336	4 0 0 3 3	15 9 2 18 2	3 1 2 1 0	4 0 3 2 0 1	0 1 0 0 0 0	2 1 0 2 2	27 20 29 6
05 25 00 03 01 22	Washington, PJ Green, Quade Diallo, Hamidou Killeya-Jones, Sacha Gilqeous-Alexander Gabriel, Wenyen Team	f 9	3-8 1-7 7-18 0-1 3-7 6-10	2-5 0-1 0-4 1-5 0-0 0-2 3-4	1-2 3-3 0-0 3-5 2-2 0-0 1-2	03021633	5 1 4 1 2 0 2	54043365	4 0 3 3 2 3	15 9 2 18 2 6 16	3 1 2 1 0 5 0	4 0 3 2 0 1 1 1	0 1 0 0 0 0 1 1 1 1 1 1 1 1 1 1 1 1 1 1	2 1 0 2 1 2	27 20 29 6 31 26
05 25 00 03 01 22 32	Washington, PJ Green, Quade Diallo, Hamidou Killeya-Jones, Sacha Gilqeous-Alexander Gabriel, Wenyen Team Totals	r 9 9	3-8 1-7 7-18 0-1 3-7 6-10 29-68	2-5 0-1 0-4 1-5 0-0 0-2 3-4 6-21	1-2 3-3 0-0 3-5 2-2 0-0 1-2 11-16	0 3 0 2 1 6 3 16	5 1 4 1 2 0 2 20	5 4 0 4 3 6 5 36	4 0 3 2 3 16	15 9 2 18 2 6 16	3 1 2 1 0 5	4 0 3 2 0 1	0 1 0 0 0 0 0 0	2 1 0 2 2	27 20 29 6 31 26
05 25 00 03 01 22 32 FC 3FC	Washington, PJ           Green, Quade           Diallo, Hamidou           Killeya-Jones, Sacha           Gilgeous-Alexander           Gabriel, Wenyen           Team           Totals           S% Ist Half: 16-41           S% Ist Half: 15-64           S% Ist Half: 5-6           S% Ist Half: 5-6	f 9 9 2ni 2ni 2ni	3-8 1-7 7-18 0-1 3-7 6-10 29-68 half: 13 half: 4 half: 6	2-5 0-1 0-4 1-5 0-0 0-2 3-4 6-21	1-2 3-3 0-0 3-5 2-2 0-0 1-2 11-16 % Gan	03021633	5 1 0 4 1 2 0 2 20 9-68 5-21	5 4 0 4 3 6 5 36 42 28	4 0 3 3 2 3 16 .6%	15 9 2 18 2 6 16	3 1 2 1 0 5 0	4 0 3 2 0 1 1 1	0 1 0 0 0 0 1 1 1 1 1 1 1 1 1 1 1 1 1 1	2 1 0 2 1 2 8	27 20 29 6 31 26 200
05 25 00 03 01 22 32 FC 3FC FT Offic Call Atte CBS	Washington, PJ Green, Quade Diallo, Hamidou Killeya-Jones, Sacha Gilgeous-Alexander Gabriel, Wenyen Team Team Year (1641) 9% 181487: 210 200% % 181487: 2100% % 181487: 2100% % 181487: 2100% % 181487: 210	2ni 2ni 2ni 2ni 2ni 2ni 2ni 2ni 2ni 2ni	3-8 1-7 7-18 0-1 3-7 6-10 29-68 half: 13 half: 4 half: 4 half: 6 eff Clark -None. 2nd Te 44 8	2-5 0-1 0-4 1-5 0-0 0-2 3-4 6-21 6-21	1-2 3-3 0-0 3-5 2-2 0-0 1-2 11-16 % Gan	0 3 0 0 2 1 6 3 16 16 ne: 2 ne: (	5 1 0 4 1 2 0 2 20 9-68 5-21	5 4 0 4 3 3 6 5 3 6 5 3 6 5 3 6 5 3 6 5 3 6 5 3 6 5 3 6 5 3 6 5 3 6 5 3 6 5 3 6 5 3 6 5 5 5 5	4 0 3 3 2 3 16 .6%	15 9 2 18 2 6 16	3 1 2 1 0 5 0 14	4 0 3 2 0 1 1 1	0 1 0 0 0 0 1 3	2 1 0 2 1 2 8 8 8 8 8 8 8 8 8 8 8 8 8 8 8 8 8	27 20 29 6 31 26 200 200

### GAME 14 #17/14 KENTUCKY 74, LSU 71

### Official Basketball Box Score -- Game Totals -- Final Statistics Kentucky vs LSU 1/3/18 7:35 PM at Maravich Center (Baton Rouge, La.) Kentucky 74 • 12-2 (2-0)

			Total	3-Ptr			bour								
••	Player			FG-FGA	FT-FTA		Def	Tot	PF	TP	Α	то	Blk		Min
04		f	1-2	0-0	0-0	0	1	1	1	2	0	0	0	0	10
05		f	7-12	2-3	0-0	2	9	11	1	16	1	2	0	0	35
25		f	8-11	0-1	2-4	3	3	6	3	18	2	1	2	0	36
00		9	3-6	0-1	1-2	0	3	3	0	7	2	3	0	0	31
03	Diallo, Hamidou	9	3-8	1-2	0-0	1	1	2	1	7	0	4	0	1	22
01	Killeya-Jones, Sacha		1-3	0-0	0-2	2	3	5	0	2	3	1	0	0	12
22	Gilgeous-Alexander		7-16	1-2	3-3	0	2	2	1	18	4	3	1	2	32
32	Gabriel, Wenyen		1-3	1-3	1-2	1	3	4	3	4	1	0	0	3	22
	Team					1	0	1							
	Totals	Т	31-61	5-12	7-13	10	25	35	10	74	13	14	3	6	200
FC	5 % 1st Half: 14-28 50 0% 2	nd	half: 17	-33 51 9	is Gar	ne:	31-6	50	8%						hadhall
				-7 28.6			5-12		.7%					8	ebounds
F	F % 1st Half: 0-0 0.0% 2	nd	half: 7	-13 53.8	3% Gar	ne:	7-13	53	.8%						2,2
	U 71 • 9-4 (0-1)														
LS	0 71 • 9-4 (0-1)		Total	3-Ptr			bour								
	01	1			ET-ETA				PF	TP		то		~	Min
	Player		11-17	2-3	0-0	4	7	11	3	24	A 2	2	2	1	35
01				2-3		4	1		2		2	2	2	0	26
21		f	6-11	2-9	0-0		10	3	2	13	3				37
03		q	6-13		4-4	1		11	1	18 5	3	2	1	2	30
54		9	0-1	1-1	0-0		1	1	0	5	3	1	0	2	30
05		9													
00	Brandon Sampson		1-7	0-5	0-0	1	1	2	3	2	4	1	0	0	29
14	Randy Onwuasor		0-0	0-0	0-0	0	1	1		0	1	1	0	1	
35	Mayan Kiir		0-0	0-0	1-2			1	1	1					2
44	Wayde Sims		3-5	0-1	2-3	1	0	1	2	8	0	1	0	0	18
_	Team	-	29-65	6-24		10		2				1	6	-	200
	Totals	1	29-65	6-24	7-9	110	24	34	14	71	14	11	5	6	200
			half: 14				29-6		.6%						Deadball
				-13 7.3			6-24		.0%					8	ebounds 1
F	1 % 1st Half: 1-2 50.0% 2	nd	half: 6	-7 85.3	7% Gar	ne:	7-9	77	.8%						1
166	cials: Terry Oglesby, Byron Jarre	-	Kinn Kis	sinner											
'ect	inical fouls: Kentucky-None. LSU	J-Ń	lone.												
utte	ndance: 11952														
6//	re by periods 1st	d i	2nd Te	tal					In	0	~	2nd		st	
	tucky 31			74			Poir	ts	Paint	Τ/	0 0	Chano	a Br	eak	Bench
Ker I SI				71			UK		46	1	2	8		2	24
	, [30	4	100	1			LSU		44	s	9	12		2	11
ast	FG - UK 2nd-01:16. LSU 2nd-00:23	ε.							s	core t	ied -	5 tim	s.		
arg	est lead - UK by 7 1st-17:47, LSU b	iy 7								ad ch				15.	
K li	ed for 25:18. LSU led for 12:04. Ga	me	was tied	for 02:32.											

### GAME 17 #21/20 KENTUCKY 74, VANDERBILT 67

A TO Blk Stl Min 0 1 2 0 12 1 1 0 1 28 2 4 0 0 38 1 1 2 0 39 6 3 0 0 30

etball Box Score -- Game Totals -- Final Statistics Kentucky vs Vanderbilt 01/13/18 3 p.m. at Nashville, Tenn. (Memorial Gym) Kentucky 74 • 14-3, 4-1 SEC 
 #
 Player
 Total
 3-Pr
 Rebounds

 64
 Rider, Rick
 Rider, Rick
 10
 01
 11
 17

 64
 Rider, Kein
 1
 2.2
 0-0
 0-3
 3
 3
 1

 64
 Rider, Kein
 1
 2.2
 0-0
 0-3
 3
 3
 1
 1

 55
 Maximutation, Pi
 1
 2.4
 1.1
 5-8
 3
 5
 8
 2
 10

 50
 Dialio, Hamidou
 6
 2-7
 1-2
 5-8
 1
 2
 3
 4
 1
 3
 2
 1
 1
 5-8
 1
 2
 3
 4
 10
 3
 2
 1
 1
 1
 1
 1
 1
 1
 1
 1
 1
 1
 1
 1
 1
 1
 1
 1
 1
 1
 1
 1
 1
 1
 1
 1
 1
 1
 1
 1
 1
 <t Player
 Player
 Richards, Nick
 Knox, Kevin

Official Basi

01	Killeya-Jones, Sacha		2-2	0-0	0-0	1	1	2	3	4	0	0	1	1	15
32	Gabriel, Wenven		3-8	0-4	1-4	2	7	9	2	7	1	1	2	1	29
	Team					1	1	2							
	Totals		23-43	3-10	25-37	9	26	35	19	74	11	11	7	3	200
3FG % ist Hair:         2-6         33.3% 2nd hair:         1-4         25.0% Game:         3-10         30.0% Refe           F% ist Hair:         12-18         65.7% 2nd hair:         13-19         68.4% Game:         25-37         67.6%         3           Vanderbilt 67 • 6-11, 1-4 SEC         1-4         1-4         25.0%         1-4         1-4         1-4         1-4         1-4         1-4         1-4         1-4         1-4         1-4         1-4         1-4         1-4         1-4         1-4         1-4         1-4         1-4         1-4         1-4         1-4         1-4         1-4         1-4         1-4         1-4         1-4         1-4         1-4         1-4         1-4         1-4         1-4         1-4         1-4         1-4         1-4         1-4         1-4         1-4         1-4         1-4         1-4         1-4         1-4         1-4         1-4         1-4         1-4         1-4         1-4         1-4         1-4         1-4         1-4         1-4         1-4         1-4         1-4         1-4         1-4         1-4         1-4         1-4         1-4         1-4         1-4         1-4         1-4         1-4         1-4														leadball ebounds 5	
٧a	ideibiic 07 • 0-11, 1-4	3	Total	3-Ptr		Ret	oun	ds							
	Player		FG-FGA	FG-FGA	FT-FTA	Off	Def	Tot	PF	TP	Α	то	Blk	Stl	Min
11	ROBERSON, Jeff	f	6-12	2-7	6-6	2	5	7	4	20	1	0	0	0	38
12	BAPTISTE, Djery	с	0-2	0-0	2-2	2	2	4	4	2	0	1	2	0	21
00	LEE, Saben	9	4-10	1-3	3-4	2	1	3	3	12	3	3	0	2	31
05	FISHER-DAVIS, Matthe	9	2-6	0-3	5-5	1	2	3	2	9	0	0	0	1	16
13	LaCHANCE, Riley	9	3-7	0-4	0-4	0	2	2	1	6	4	1	0	0	27
01	WILLIS, Payton		3-7	2-6	0-0	0	3	3	3	8	3	1	0	2	22
02	TOYE, Joe		1-6	0-1	2-3	1	0	1	3	4	0	0	0	0	21
10	EVANS, Maxwell		0-1	0-0	0-0	0	1	1	2	0	0	0	0	0	4
15	BROWN, Clevon		2-3	1-1	0-1	2	2	4	1	5	0	0	2	1	17
50	OBINNA, Ejike		0-1	0-0	1-2	1	0	1	0	1	0	0	0	0	3
	Team					1	0	1				1			

21-55 6-25 19-27 12 18 30 23 67 11 7 4 6 200 Totals FG % 1st Half: 7-27 25.9% 2nd half: 14-28 50.0% Game: 21-55 38.2% 3FG % 1st Half: 1-11 9.1% 2nd half: 5-14 35.7% Game: 6-25 24.0% FT % 1st Half: 12-13 92.3% 2nd half: 7-14 55.0% Game: 19-27 70.4% Deadball Rebounds Officials: Tony Greene, Byron Jarrett, Garrick Shannon Technical fouls: Kentucky-None. Vanderbilt-None. Attendance: 13389

 
 Score by periods
 1st
 2nd
 Total

 Kentucky
 36
 38
 74

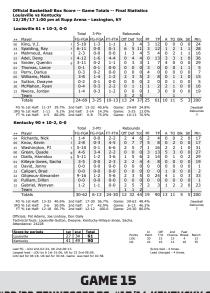
 Vanderbilt
 27
 40
 67
 In Off 2nd Fast Points Paint T/O Chance Break Bench UK 36 6 13 2 11 VU 26 10 6 0 18 Score tied - 3 times. Lead changed - 3 times.

## Last FG = UK 2nd-01:17, VU 2nd-00:34. Largest lead = UK by 9 1st-00:02, VU by 4 1st-17:03. UK led for 32:43. VU led for 02:17. Game was tied for 04:58.

## **BOX SCORES**

### GAME 12

#16/15 KENTUCKY 90, RV/RV LOUISVILLE 61



### #23/22 TENNESSEE 76, #17/14 KENTUCKY 65

01/06/18 9:02 p.m. at Knoxville, Tenn. (Thompson-Boling Arena) Kentucky 65 • 12-3, 2-1 SEC															
ve	ntucky 65 • 12-3, 2-1	SE	Total	3-Ptr		Pah	ound	le l							
	Player				FT-FTA		Def 1		PF	TP	Δ	то	DIL.	Stil	Min
4	Richards, Nick	f	4-4	0-0	1-2	2	6	8	1	9	0	0	1	0	24
4 5	Knox, Kevin	f	1-9	0-0	4-4	0	5	ŝ	4	6	0	2	1	0	31
5	Washington, PJ	f	6-8	0-1	1-3	0	3	3	1	13	1	2	2	3	23
2	Green, Ouade		5-14	3-7	1-3	0	0	6	3	14	4	2	0	1	33
3	Diallo, Hamidou	9	2-5	1-2	0-0	0	4	4	5	14	2	1	0	0	16
3	Killeva-Jones, Sacha	q	1-1	0-0	2-2	1	2	3	4	4	0	1	0	0	16
	Gilgeous-Alexander		1-1	0-0	1-2	2	1	3	0	4	6	5	0	2	38
2	Gabriel, Wenven		4-5	3-4	0-1	0	1	1	5	11	1	1	0	1	19
2	Team		4-5	3-4	0-1	3	0	3	2	11	1	2	U	1	19
-	Totals	_	24-52	7-19	10-16	8		30	23	65	14	16	4	7	200
						-				0.0	7.4	10			
	% 1st Half: 15-27 55.6%			-25 36.0		ne: 2									Deadba
	% 1st Half: 4-8 50.0%			-11 27.3		ne: 7			.8%					R	eboun 1
FI	% 1st Half: 3-4 75.0%	2nd	i half: 7-	-12 58.3	3% Gar	ne: 1	0-16	62	.5%						1
•	nnessee 76 • 10-4, 1-	2.5	EC												
			Total	3-Ptr		Reb	ound	le.							
	Player				ET-ETA				DE	тр		то	RIF	снI	Min
	Player Williams Grant		FG-FGA	FG-FGA	FT-FTA	Off I	Def 1	Fot	PF	TP		TO		Stl	Min 35
2	Williams, Grant	f	FG-FGA 7-13	FG-FGA 0-0	4-5	Off I	Def 1 4	Fot 8	4	18	4	3	1	1	35
2	Williams, Grant Schofield, Admiral	f	FG-FGA 7-13 8-13	FG-FGA 0-0 3-7	4-5 1-1	0ff   4 3	Def 1 4 6	Fot 8 9	4 3	18 20	4	3 2	1	1 4	35 33
2 5	Williams, Grant Schofield, Admiral Alexander, Kyle	f	FG-FGA 7-13	FG-FGA 0-0	4-5	Off I	Def 1 4	Fot 8	4	18 20 9	4	3	1	1	35
251	Williams, Grant Schofield, Admiral Alexander, Kyle Bone, Jordan	f f g	FG-FGA 7-13 8-13 3-3 2-3	FG-FGA 0-0 3-7 0-0 1-1	4-5 1-1 3-5 0-0	0ff   4 3 2 0	0 0 0 0 0 0 0 0 0 0 0 0 0 0 0 0 0 0 0	8 9 5 0	4 3 4 0	18 20 9 5	4 4 0	3 2 0	1 1 1 0	1 4 2 0	35 33 24 9
2 5 1 0 3	Williams, Grant Schofield, Admiral Alexander, Kyle Bone, Jordan Bowden, Jordan	f	FG-FGA 7-13 8-13 3-3 2-3 1-7	FG-FGA 0-0 3-7 0-0 1-1 1-3	4-5 1-1 3-5 0-0 4-4	0ff 4 3 2 0 0	Def 1 4 6 3 0 3	8 9 5 0 3	4 3 4 0	18 20 9 5 7	4 4 0 1	3 2 0 1	1 1 0 0	1 4 2 0	35 33 24 9 21
2 5 1 0 3	Williams, Grant Schofield, Admiral Alexander, Kyle Bone, Jordan Bowden, Jordan Turner, Lamonte	f f g	FG-FGA 7-13 8-13 3-3 2-3 1-7 2-11	FG-FGA 0-0 3-7 0-0 1-1 1-3 2-8	4-5 1-1 3-5 0-0 4-4 5-7	Off 4 3 2 0 0 0	Def 1 4 6 3 0 3 4	Fot 8 9 5 0 3 4	4 3 4 0 0	18 20 9 5 7 11	4 4 0 1 0 5	3 2 0 1 1 1	1 1 0 0 0	1 4 2 0 1 0	35 33 24 9 21 30
2 5 1 3 1 3	Williams, Grant Schofield, Admiral Alexander, Kyle Bone, Jordan Bowden, Jordan Turner, Lamonte Daniel, James	f f g	FG-FGA 7-13 8-13 3-3 2-3 1-7 2-11 1-3	FG-FGA 0-0 3-7 0-0 1-1 1-3 2-8 1-3	4-5 1-1 3-5 0-0 4-4 5-7 0-0	0ff 4 3 2 0 0 0 1	Def 1 4 6 3 0 3 4 2	Fot 8 9 5 0 3 4 3	4 3 4 0 0 1 2	18 20 9 5 7 11 3	4 4 0 1 0 5 6	3 2 0 1 1 1 1	1 1 0 0 0 0	1 4 2 0 1 0 0	35 33 24 9 21 30 27
2 5 1 3 1 3 0	Williams, Grant Schofield, Admiral Alexander, Kyle Bone, Jordan Bowden, Jordan Turner, Lamonte Daniel, James Fulkerson, John	f f g	FG-FGA 7-13 8-13 3-3 2-3 1-7 2-11 1-3 1-2	FG-FGA 0-0 3-7 0-0 1-1 1-3 2-8 1-3 0-0	4-5 1-1 3-5 0-0 4-4 5-7 0-0 1-2	Off   4 3 2 0 0 0 1 1	Def 1 4 6 3 0 3 4	Fot 8 9 5 0 3 4 3 3	4 3 4 0 0	18 20 9 5 7 11 3 3	4 4 0 1 5 6 3	3 2 0 1 1 1 1 1 0	1 1 0 0 0 0 1	1 4 2 0 1 0 0 0 0	35 33 24 9 21 30 27 19
	Williams, Grant Schofield, Admiral Alexander, Kyle Bone, Jordan Bowden, Jordan Turner, Lamonte Daniel, James Fulkerson, John Walker, Derrick	f f g	FG-FGA 7-13 8-13 3-3 2-3 1-7 2-11 1-3	FG-FGA 0-0 3-7 0-0 1-1 1-3 2-8 1-3	4-5 1-1 3-5 0-0 4-4 5-7 0-0	Off   4 3 2 0 0 0 1 1 1 0	Def 1 4 6 3 0 3 4 2 2 0	Fot 8 9 5 0 3 4 3 0 3 4 3 0	4 3 4 0 1 2 2	18 20 9 5 7 11 3	4 4 0 1 0 5 6	3 2 0 1 1 1 1	1 1 0 0 0 0	1 4 2 0 1 0 0	35 33 24 9 21 30 27
	Williams, Grant Schofield, Admiral Alexander, Kyle Bone, Jordan Bowden, Jordan Turner, Lamonte Daniel, James Fulkerson, John	f f g	FG-FGA 7-13 8-13 3-3 2-3 1-7 2-11 1-3 1-2 0-0	FG-FGA 0-0 3-7 0-0 1-1 1-3 2-8 1-3 0-0	4-5 1-1 3-5 0-0 4-4 5-7 0-0 1-2	Off   4 3 2 0 0 0 1 1 1 0 1	Def 1 4 6 3 0 3 4 2 2 0 1	Fot 8 9 5 0 3 4 3 3	4 3 4 0 1 2 2	18 20 9 5 7 11 3 3	4 4 0 1 5 6 3 0	3 2 0 1 1 1 1 1 0	1 1 0 0 0 0 1	1 4 2 0 1 0 0 0 0	35 33 24 9 21 30 27 19 2
	Williams, Grant Schöfield, Admiral Alexander, Kyle Bone, Jordan Bowden, Jordan Turner, Lamonte Daniel, James Fulkerson, John Walker, Derrick Team Totals	r r 9 0	FG-FGA 7-13 8-13 3-3 2-3 1-7 2-11 1-3 1-2 0-0 25-55	FG-FGA 0-0 3-7 0-0 1-1 1-3 2-8 1-3 0-0 0-0 8-22	4-5 1-1 3-5 0-0 4-4 5-7 0-0 1-2 0-0 18-24	Off 4 3 2 0 0 0 1 1 1 0 1 12	Def 1 4 6 3 0 3 4 2 2 0 1 25	Fot 8 9 5 0 3 4 3 3 0 2 37	4 3 4 0 1 2 2 0	18 20 9 5 7 11 3 3 0	4 4 0 1 5 6 3 0	3 2 0 1 1 1 1 3	1 1 0 0 0 0 1 0	1 4 2 0 1 0 0 0 0 8	35 33 24 9 21 30 27 19 2 200
2 5 1 3 1 3 5 5 70	Williams, Grant Schofield, Admiral Alexander, Kyle Bone, Jordan Bowden, Jordan Turmer, Lamonte Daniel, James Fulkerson, John Walker, Derrick Team Totals % Lat Half: 8-24 33.3%	f f 9 9	FG-FGA 7-13 8-13 3-3 2-3 1-7 2-11 1-3 1-2 0-0 25-55 half: 17	FG-FGA 0-0 3-7 0-0 1-1 1-3 2-8 1-3 0-0 0-0 8-22 -31 54.8	4-5 1-1 3-5 0-0 4-4 5-7 0-0 1-2 0-0 18-24 3% Gar	Off 4 3 2 0 0 1 1 1 0 1 12 ne: 2	Def 1 4 6 3 0 3 4 2 2 0 1 25 5-55	Fot 8 9 5 0 3 4 3 0 2 37 45.	4 3 4 0 1 2 2 0 16 5%	18 20 9 5 7 11 3 3 0	4 4 0 1 5 6 3 0	3 2 0 1 1 1 1 3	1 1 0 0 0 0 1 0	1 4 2 0 1 0 0 0 0 0 8	35 33 24 9 21 30 27 19 2 200 200
2 5 1 3 1 3 5 5 FC	Williams, Grant Schofield, Admiral Alexander, Kyle Bone, Jordan Bowden, Jordan Turner, Lamonte Daniel, James Fulkerson, John Walker, Derrick Team Totals % Ist Half: 8-24 33.3% % Ist Half: 8-24 04.0%	f f g q 2nc 2nc 2nc	FG-FGA 7-13 8-13 3-3 2-3 1-7 2-11 1-3 1-2 0-0 25-55 half: 17 half: 4	FG-FGA 0-0 3-7 0-0 1-1 1-3 2-8 1-3 0-0 0-0 8-22 -31 54.8 -12 33.2	4-5 1-1 3-5 0-0 4-4 5-7 0-0 1-2 0-0 18-24 3% Gar 3% Gar	Off 4 3 2 0 0 0 1 1 1 0 1 12	Def 1 4 6 3 4 2 2 0 1 25 5-55 8-22	Fot 8 9 5 0 3 4 3 0 2 37 45. 36	4 3 4 0 1 2 2 0 16 5%	18 20 9 5 7 11 3 3 0	4 4 0 1 5 6 3 0	3 2 0 1 1 1 1 3	1 1 0 0 0 0 1 0	1 4 2 0 1 0 0 0 0 0 8	35 33 24 9 21 30 27 19 2 200
F	Williams, Grant Schofield, Admiral Alexander, Kyle Bone, Jordan Bowden, Jordan Turmer, Lamonte Daniel, James Fuikerson, John Walker, Derrick Team Walker, Derrick Team Walker, Schoff,	f f 9 9 2nd 2nd 2nd	FG-FGA 7-13 8-13 3-3 2-3 1-7 2-11 1-3 1-2 0-0 25-55 half: 17 half: 4 half: 9	FG-FGA 0-0 3-7 0-0 1-1 1-3 2-8 1-3 0-0 0-0 8-22 -31 54.8 -12 33.3 -15 60.0	4-5 1-1 3-5 0-0 4-4 5-7 0-0 1-2 0-0 18-24 3% Gar 3% Gar	Off 4 3 2 0 0 0 1 1 12 ne: 2 ne: 8	Def 1 4 6 3 4 2 2 0 1 25 5-55 8-22	Fot 8 9 5 0 3 4 3 0 2 37 45. 36	4 3 4 0 1 2 2 0 16 5%	18 20 9 5 7 11 3 3 0	4 4 0 1 5 6 3 0	3 2 0 1 1 1 1 3	1 1 0 0 0 0 1 0	1 4 2 0 1 0 0 0 0 0 8	35 33 24 9 21 30 27 19 2 200 200
2 6 1 3 1 3 1 3 5 FC FC	Williams, Grant Schofield, Admiral Alexander, Kyle Bone, Jordan Bowden, Jordan Turner, Lamonte Daniel, James Fulkerson, John Walker, Derrick Team Totals % 1at Haif: 8-24 33.3% % 1at Haif: 8-24 04.0% % 1at Haif: 8-29 100.0	f f g g 2nd 2nd 2nd 2nd	FG-FGA 7-13 8-13 3-3 2-3 1-7 2-11 1-3 1-2 0-0 25-55 half: 17 half: 4 half: 9 Brian Sh	FG-FGA 0-0 3-7 0-0 1-1 1-3 2-8 1-3 0-0 0-0 8-22 8-22 8-22 8-23 1-5 60.0 90 90 90 90 90 90 90 90 90 90 90 90 90	4-5 1-1 3-5 0-0 4-4 5-7 0-0 1-2 0-0 18-24 3% Gar 3% Gar	Off 4 3 2 0 0 0 1 1 0 1 12 ne: 2 ne: 1	Def 1 4 6 3 0 3 4 2 2 0 1 25 5 5 5 5 5 5 5 22 8 -22	Fot 8 9 5 0 3 4 3 0 2 37 45. 36	4 3 4 0 1 2 2 0 16 5%	18 20 9 5 7 11 3 3 0	4 4 0 1 5 6 3 0	3 2 0 1 1 1 1 3	1 1 0 0 0 0 1 0	1 4 2 0 1 0 0 0 0 0 8	35 33 24 9 21 30 27 19 2 200 200
2 5 1 3 1 3 5 5 7 6 7 7 7 7 7 7 7 7 7 7 7 7 7 7 7 7	Williams, Grant Schoffeld, Admiral Alexander, Kyle Bone, Jordan Turner, Lamonte Daniel, James Fulkerson, John Walker, Derrick Team Totals % 1st Haif: 8-24 33.3% % 1st Haif: 8-24 09 100.0 siat: Nike Nance, Arthony 30 siat: Nike Nance, Arthony 30	f f g g 2nd 2nd 2nd 2nd	FG-FGA 7-13 8-13 3-3 2-3 1-7 2-11 1-3 1-2 0-0 25-55 half: 17 half: 4 half: 9 Brian Sh	FG-FGA 0-0 3-7 0-0 1-1 1-3 2-8 1-3 0-0 0-0 8-22 8-22 8-23 1-5 4.8 1-3 0-0 0-0 8-22 8-23 1-5 4.8 1-3 0-0 0-0 8-22	4-5 1-1 3-5 0-0 4-4 5-7 0-0 1-2 0-0 18-24 3% Gar 3% Gar	Off 4 3 2 0 0 0 1 1 0 1 12 ne: 2 ne: 1	Def 1 4 6 3 0 3 4 2 2 0 1 25 5 5 5 5 5 5 5 22 8 -22	Fot 8 9 5 0 3 4 3 0 2 37 45. 36	4 3 4 0 1 2 2 0 16 5%	18 20 9 5 7 11 3 3 0	4 4 0 1 5 6 3 0	3 2 0 1 1 1 1 3	1 1 0 0 0 0 1 0	1 4 2 0 1 0 0 0 0 0 8	35 33 24 9 21 30 27 19 2 200 200
2 5 1 3 1 3 0 5 FC FC	Williams, Grant Schofield, Admiral Alexander, Kyle Bone, Jordan Turner, Lamonte Daniel, James Unikerson, John Walker, Derrick Team Totals % List Haff: 9-24 33-39 % List Haff: 9-300.05 % List Haff: 8-000000000000000000000000000000000000	f f g g 2nd 2nd 2nd 2nd	FG-FGA 7-13 8-13 3-3 2-3 1-7 2-11 1-3 1-2 0-0 25-55 half: 17 half: 4 half: 9 Brian Sh	FG-FGA 0-0 3-7 0-0 1-1 1-3 2-8 1-3 0-0 0-0 8-22 8-22 8-23 1-5 4.8 1-3 0-0 0-0 8-22 8-23 1-5 4.8 1-3 0-0 0-0 8-22	4-5 1-1 3-5 0-0 4-4 5-7 0-0 1-2 0-0 18-24 3% Gar 3% Gar	Off 4 3 2 0 0 0 1 1 0 1 12 ne: 2 ne: 1	Def 1 4 6 3 0 3 4 2 2 0 1 25 5 5 5 5 5 5 5 22 8 -22	Fot 8 9 5 0 3 4 3 0 2 37 45. 36	4 3 4 0 1 2 2 0 16 5%	18 20 9 5 7 11 3 3 0	4 4 0 1 5 6 3 0	3 2 0 1 1 1 1 3	1 1 0 0 0 0 1 0	1 4 2 0 1 0 0 0 0 0 8	35 33 24 9 21 30 27 19 2 200 200
2 5 1 3 1 3 0 5 FC FC	Williams, Grant           Schoffeld, Admiral           Alexander, Kyle           Bone, Jordan           Turner, Lamonte           Daniel, James           Pulkerson, John           Walker, Derrick           Team           Totals           % 1at Haff: 8-24           % 1at Haff: 8-24           % 1at Haff: 9-30           Jake: Nike Nance, Anthony Jonical foul:           Inden: 21678	f f g g g 2nd 2nd 2nd 2nd 2nd	FG-FGA 7-13 8-13 3-3 1-7 2-11 1-3 1-2 0-0 25-55 1 half: 17 1 half: 4 1 half: 9 , Brian Sh es, Sacha;	FG-FGA 0-0 3-7 0-0 1-1 1-3 2-8 1-3 0-0 0-0 8-22 '-31 54.8 -12 33.3 -15 60.0 ley : TEAM. To	4-5 1-1 3-5 0-0 4-4 5-7 0-0 1-2 0-0 18-24 3% Gar 3% Gar	Off 4 3 2 0 0 0 1 1 0 1 12 ne: 2 ne: 1	Def 1 4 6 3 0 3 4 2 2 0 1 25 5 5 5 5 5 5 5 22 8 -22	Fot 8 9 5 0 3 4 3 0 2 37 45. 36	4 3 4 0 1 2 2 0 16 5%	18 20 9 5 7 11 3 3 0 76	4 4 0 1 5 6 3 0 23	3 2 0 1 1 1 1 3	1 1 0 0 0 1 0 4	1 4 2 0 1 0 0 0 0 0 0 8 8	35 33 24 9 21 30 27 19 2 200 200
2 5 1 3 1 3 5 5 7 7 7 7 7 7 7 7 7 7 7 7 7 7 7 7 7	Williams, Grant Schoffeld, Admiral Alexander, Kyle Bone, Jordan Turner, Lamonte Daniel, James Unikesson, John Turker, Jamoste Daniel, James Purkesson, John Team Denrick Team 70 tals % Ist Half: 8-24 33.5% % Ist Half: 8-10 40.0% %	f f g q 2nc 2nc 2nc 2nc 2nc 2nc 2nc 2nc 2nc 2nc	FG-FGA 7-13 8-13 3-3 2-3 1-7 2-11 1-3 1-2 0-0 25-55 half: 17 half: 17 half: 9 , Brian Shis, Sacha; 2nd To	FG-FGA 0-0 3-7 0-0 1-1 1-3 2-8 1-3 0-0 0-0 8-22 8-22 8-23 -31 54.8 -12 33.5 15 60.0 ey : TEAM. To	4-5 1-1 3-5 0-0 4-4 5-7 0-0 1-2 0-0 18-24 3% Gar 3% Gar	Off 1 4 3 2 0 0 0 1 1 1 2 0 0 1 1 1 2 ne: 2 7 me: 1 Turne	Def 1 4 6 3 0 3 4 2 2 0 1 2 5 -555 	Fot 8 9 5 0 3 4 3 0 2 37 45 366 75	4 3 4 0 0 1 2 2 0 0 16 5% 4% 0%	18 20 9 5 7 7 11 3 3 0 76	4 4 0 1 0 5 6 3 0 23	3 2 0 1 1 1 1 1 3 12	1 1 0 0 0 0 1 0 4	1 4 2 0 1 0 0 0 0 0 0 0 0 0 0 0 0 0 0 0 0 0	355 333 24 9 21 300 277 19 2 200 Neadba aboun 2
	Williams, Grant Schofield, Admiral Alexander, Kyle Bone, Jordan Bowden, Jordan Bowden, Jordan Bowden, Jordan Gantel, James Fulkerson, John Walker, Derrick Team Walker, Derrick Team Walker, Bornes Walker, Bornes Walke	f f g g g 2nd 2nd 2nd 2nd 2nd	FG-FGA           7-13           8-13           3-3           2-3           1-7           2-11           1-3           1-2           0-0           25-55           half: 17           half: 4           half: 9           , Brian Sh           sc, Sacha;           28	FG-FGA 0-0 3-7 0-0 1-1 1-3 2-8 1-3 0-0 0-0 8-22 '-31 54.8 -12 33.3 -15 60.0 ley : TEAM. To	4-5 1-1 3-5 0-0 4-4 5-7 0-0 1-2 0-0 18-24 3% Gar 3% Gar	Off 1 4 3 2 0 0 0 1 1 1 0 1 1 1 2 0 0 1 1 1 2 12 ne: 2 8 me: 1 Turne	Def 1 4 6 3 0 3 4 2 2 0 1 25 5 5 5 5 5 5 5 22 8 -22	Fot 8 9 5 0 3 4 3 0 2 37 45 366 75	4 3 4 0 0 1 2 2 0 1 6 5% 5% 5% 5%	18 20 9 5 7 7 11 3 3 0 76	4 4 0 1 0 5 6 3 0 23	3 2 0 1 1 1 1 1 0 3	1 1 0 0 0 1 0 4	1 4 2 0 1 0 0 0 0 0 0 8 8 8 8 8	35 33 24 9 21 30 27 19 2 200 200

### GAME 18 SOUTH CAROLINA 76, #18/16 KENTUCKY 68

$ \begin{array}{cccccccccccccccccccccccccccccccccccc$	1 0 0 2 0 2 0 1 1 0 1 0	1 0 0 0
$ \begin{array}{cccccccccccccccccccccccccccccccccccc$	1 0 0 2 0 2 0 1 1 0 1 0	1 0 0 0
$\begin{array}{cccccccccccccccccccccccccccccccccccc$	0 2 0 2 0 1 0 1 0 1 0 1 0 1 0 1 0 1 0 1	000000000000000000000000000000000000000
$ \begin{array}{cccccccccccccccccccccccccccccccccccc$	0 2 2 1 1 1 1 1 1 1 1 1 1 1 1 1 1 1 1 1	001
01         Dialo, Hamidou         0         1-5         0-0         3-6         1         2         3         5         5         0         2           22         Gilqeous-Alexander         0         3-9         0-1         0         0         3         3         4         6         0         6           0         Killeya-Jones, Sacha         2-2         0-0         1-3         0         3         3         4         5         0         1           02         Vanderbilt, Jarred         2-5         0-0         2-4         1         4         5         2         6         3         2           10         10         10         0         0         0         0         0         0         0         0         0         0         0         0         0         0         0         0         0         0         0         0         0         0         0         0         0         0         0         0         0         0         0         0         0         0         0         0         0         0         0         0         0         0         0         0         0	0 1 1 1 1 1 1 1 1 1 1 1 1 1 1 1 1 1 1 1	0
22         Gilqeous-Alexander         0         3-9         0-1         0-0         0         3         3         4         6         0         6           01         Kilkeya-Jones, Sacha         2-2         0-0         1-3         0         3         3         4         5         0         1           02         Vanderbilt, Jarred         2-5         0-0         2-4         1         4         5         2         6         3         2           2         Calipari, Brad         0-1         0-1         0-0         0         0         0         0         0         0         0         0         0         0         0         0         0         0         0         0         0         0         0         0         0         0         0         0         0         0         0         0         0         0         0         0         0         0         0         0         0         0         0         0         0         0         0         0         0         0         0         0         0         0         0         0         0         0         0         0         0	1 0	1
xilleya-Jones, Sacha         2-2         0-0         1-3         0         3         3         4         5         0         1           22         Vanderbilt, Jarred         2-5         0-0         2-4         1         4         5         2         6         3         2           12         Calipari, Brad         0-1         0-1         0-0         0         0         0         0         0         0         0         0         0         0         0         0         0         0         0         0         0         0         0         0         0         0         0         0         0         0         0         0         0         0         0         0         0         0         0         0         0         0         0         0         0         0         0         0         0         0         0         0         0         0         0         0         0         0         0         0         0         0         0         0         0         0         0         0         0         0         0         0         0         0         0         0         0         <	1 0	
02 Vanderbilt, Jarred 2-5 0-0 2-4 1 4 5 2 6 3 2 12 Calipari, Brad 0-1 0-1 0-0 0 0 0 0 0 0 0		
12 Calipari, Brad 0-1 0-1 0-0 0 0 0 0 0 0	1 0 1	
		1
32 Gabriel, Wenyen 1-1 0-0 1-1 1 5 6 5 3 0 1		0
	1 0 :	1
Team 0 1 1		
Totals 22-49 1-11 23-36 6 29 35 32 68 7 16	5 5 21	5
South Carolina 76 • 12-6, 3-3 SEC		
	k Stil M	
		0
		0
		0 0 1
	0 1	0 0 1 0
23 HINSON, Evan 9 1-2 1-2 0-0 0 1 1 2 3 0 1	0 1 2	0 0 1 0 0
23 HINSON, Evan 9 1-2 1-2 0-0 0 1 1 2 3 0 1 00 BEATTY, David 0-3 0-2 0-0 1 0 1 0 0 0 1	0 1 2	0 0 1 0 0
23         HINSON, Evan         0         1-2         1-2         0-0         0         1         1         2         3         0         1           00         BEATTY, David         0-3         0-2         0-0         1         0         1         0         0         0         1         0         0         0         1         0         0         0         1         0         0         0         1         0         0         0         1         0         0         0         1         0         0         0         1         0         0         0         1         0         0         0         1         0         0         0         1         0         0         0         1         0         0         0         1         0         0         0         1         0         0         0         1         0         0         0         1         0         0         0         1         0         0         0         1         0         0         1         0         0         0         1         0         0         0         1         0         0         0         1	0 1 2 0 0 0 0 0 0 0 0 0 0 0 0 0 0 0 0 0	0 1 0 0 0 0 0 0 0 0 0
23         HINSON, Evan         9         1-2         1-2         0-0         0         1         1         2         3         0         1           00         BEATTY, David         0-3         0-2         0-0         1         0         0         1         0         0         1         0         0         1         0         0         1         0         0         1         0         0         1         0         0         1         0         0         1         0         0         1         0         0         1         0         0         1         0         0         1         0         0         1         0         0         1         0         0         1         0         0         1         0         0         1         0         0         1         0         0         1         0         0         1         0         0         1         0         0         1         0         0         1         0         0         1         0         0         0         1         0         0         0         0         0         0         0         0         0	0 1 2 0 0 0 0 0 0 0 0 0 0 0 0 0 0 0 0 0	0 0 1 0 0 0 0 0
23         HINSON, Evan'         0         1-2         1-2         0-0         0         1         1         2         3         0         1           00         BEATTY, David         0-3         0-2         0-0         1         0         1         0         0         0         1           00         GRAVETTY, Hassani         0-2         0-1         0         0         3         3         2         0         5         3         6         BOOKER, Frank         5-12         2-9         6-7         1         3         4         3         1         1         2         0         0         0         1         0         0         0         0         0         0         0         0         0         0         0         0         0         0         0         0         0         0         0         0         0         0         0         0         0         0         0         0         0         0         0         0         0         0         0         0         0         0         0         0         0         0         0         0         0         0         0         0	0 1 2 0 0 0 0 0 0 0 0 0 0 0 0 0 0 0 0 0	0 1 0 0 0 0 0 0 0 0 0
23         HINSON, Evan'         1         2         1         2         0         0         1         1         2         3         0         1         0         1         0         1         0         1         0         1         0         1         0         1         0         1         0         1         0         1         0         1         0         1         0         1         0         1         0         1         0         1         0         1         0         1         0         1         0         1         0         1         0         1         0         1         0         1         0         1         0         1         0         1         0         1         0         1         0         1         0         1         0         1         0         1         0         1         1         0         1         0         1         1         0         1         1         0         1         1         0         1         1         0         1         0         1         1         1         1         1         1         1         1	0 1 0 0 0 0 0 0 0 0 0 0 0 0 0 0 0 0 0 0	0 0 1 0 0 0 0 0 0
21         HINSON, Feven         1-2         1-2         0-0         0         1         1         2         3         0         1           21         HINSON, Feven         0-2         0-1         0         1         0         1         0         1         0         1         0         1         0         1         0         1         0         1         0         1         0         1         0         1         0         1         0         1         0         1         0         1         0         1         0         1         0         1         0         1         0         1         0         1         0         1         0         1         0         1         0         1         0         1         0         1         0         0         0         0         0         0         0         0         0         0         0         0         1         0         0         0         0         0         0         0         0         0         0         0         0         0         0         0         0         0         0         0         0         0	0 1 0 0 0 0 0 0 0 3 0 0 0 0 0 0 0 0	0 0 1 0 0 0 0 0 0 0 0 0 0
21         HINSON, Feven         1-2         1-2         0-0         0         1         1         2         3         0         1           21         HINSON, Feven         0-2         0-1         0         1         0         1         0         1         0         1         0         1         0         1         0         1         0         1         0         1         0         1         0         1         0         1         0         1         0         1         0         1         0         1         0         1         0         1         0         1         0         1         0         1         0         1         0         1         0         1         0         1         0         1         0         1         0         0         0         0         0         0         0         0         0         0         0         0         1         0         0         0         0         0         0         0         0         0         0         0         0         0         0         0         0         0         0         0         0         0	0 1 0 0 0 0 0 0 0 3 0 0 0 0 0 0 0 0	0 0 1 0 0 0 0 0 0 0 0 0 0 0 0 0

#### @KentuckvMBB

## **BOX SCORES**

### GAME 19 RV/RV FLORIDA 66, #18/16 KENTUCKY 64

			Total	3-Ptr			oun								
••	Player		FG-FGA	FG-FGA	FT-FTA	Off	Def		PF	TP	Α	TO	Blk	Stl	Min
25	Stone, Keith	f	5-9	2-4	2-3	1	2	3	4	14	1	1	0	2	23
13	Hayes, Kevarrius	с	4-6	0-0	1-6	4	5	9	3	9	0	1	1	2	32
04	Koulechov, Egor	9	0-8	0-5	2-2	3	6	9	1	2	0	0	1	1	31
05	Allen, KeVaughn	0	4-16	1-7	2-2	1	0	1	0	11	2	2	0	1	38
11	Chiozza, Chris	9	5-11	1-5	2-2	0	6	6	1	13	8	1	0	0	34
00	Okauru, Mike		0-0	0-0	0-0	0	0	0	1	0	0	0	0	0	6
03	Hudson, Jalen		4-13	2-8	7-10	1	-4	5	2	17	1	1	1	0	29
21	Bassett, Dontay		0-1	0-0	0-0	0	0	0	2	0	0	0	1	0	5
24	Ballard, Deaundrae		0-2	0-1	0-0	0	0	0	0	0	0	0	0	0	2
	Team					4	1	5				1		1	
-	Totals		22-66	6-30	16-25	14	24	38	14	66	12	7	4	6	200
3FC F	5 % 1st Half: 11-32 34.49 5 % 1st Half: 3-13 23.19 7 % 1st Half: 8-12 66.79 ntucky 64 • 14-5, 4-	% 2nd % 2nd	half: 11 half: 3 half: 8	17 17.6	5% Gan	ne: 2 ne: 6 ne: 1	5-30	20	.0%					Ri	eadb iboun 5,1
ĸe	ntucky 64 • 14-5, 4-	-3	Total	3-Ptr		Ret	ioun	de .							
	Player			FG-FGA					PF	TP		то	DII.	Sti	Min
			2-3	0-0	4-6	4	5	9	0	8	A 1	2		0	20
04	Richards, Nick Knox, Kevin	1	4-10	1-4	4-6	4	4	4	3	8	1	2	2	1	20
25	Washington, PJ		4-10	0-1	0-0	3	4	-4	3	9	1	3	1	1	25
25	Diallo, Hamidou		3-10	1-4	1-2	1	4	6	2	8	3	2	1	1	31
22	Gilgeous-Alexander	9	4-12	1-1	1-2	ô	4	4	2	10	6	4	0	1	35
22	Green, Ouade	9	4-12	0-4	0-0	0	4	-4	1	2	2	9	0	0	17
00	Killeva-Jones, Sacha		3-3	0-0	1-1	2	1	3	3	7	0	3	0	0	12
01	Vanderbilt, Jarred		2-5	0-0	0-0	2	4	6	2	4	0	0	0	0	13
32	Gabriel, Wenven		4-6	1-3	1-1	1	6	- 9	3	10	0	2	0	0	19
32	Team		-+-0	1-2	1-1	3	0	3	2	10	0	2	0	9	19
-	Totals	_	26-65	4-17	8-12	16	33	49	17	64	13	17	4	4	200
										0.4	13	1/	.4		
3FC	5 % 1st Half: 13-32 40.69 5 % 1st Half: 0-6 0.09 7 % 1st Half: 5-6 83.39	% 2nd	half: 13 half: 4 half: 3		% Gan	ne: 2 ne: 4 ne: 1	1-17	23	.0% .5% .7%						eadba aboun 2,1
Tecl	cials: Anthony Jordan, Terry hnical fouls: rv/rv Florida-Ne ndance: 24394	one. Ke	antucky-N	one.											
	ere by periods			otal			Point		In Paint	0 T/		2nd hance	Fa Bre		Bench
	rv Florida	33		56			UF		26		í	12			17
ĸer	itucky	101	22	940			UK		38			12	e		23
	FG - UF 2nd-02:02, UK 2nd-00 est lead - UF by 8 2nd-15:39, ed for 20:42, UK led for 14:05.	UK by 8	1st-05:0	i.						core ti aad ch					

**GAME 22 KENTUCKY VS. VANDERBILT** 

## GAME 20

RV/RV KENTUCKY 78, MISSISSIPPI ST. 65

Official Basketball Box Score -- Game Totals -- Final Statistics Mississippi State vs Kentucky

### **GAME 21 KENTUCKY AT WEST VIRGINIA**

MI	ssissippi State 65 • 14-6	<b>,</b> .	Z-3 Total	3-Ptr			20110								
		Ŀ			ET-ETA				PF	тр		-	Blk	~	Min
**															
24	Ado, Abdul		0-4	0-0	2-3	2	3	5	1	2	0	2	1	0	31
35	Holman, Aric		3-6	0-3	0-0	1		6	4	6	0	2	3	1	21
00	Weatherspoon, Nick		4-8	1-3	1-2	1	3	4	2		0	2	0	0	22
01	Peters, Lamar Weatherspoon, O		4-11 8-16	1-5	0-0	3	0	9	3	9	5	2	0	1	33
		2			2-2		0	1	1	4	1	0	0	0	11
02	Wright, Eli	÷	1-2	0-1	0-0	1	2	1	1	4	2	0	0	0	21
03	Stapleton, Xavian						2	2	0		2			0	
22		÷	0-0	0-0	0-0	0				0		0	0		3
23			2-11	2-10	1-1	0	1	1	2	7	2	0	0	2	21
45	Datcher, EJ Team	÷	1-3	0-0	0-0	1	1	1	2	- 2	0	0	0	0	6
-	Totals	+	26-67	5-29	8-10	10	21	31	23	65	16	11	4	5	200
		ь	Total	3-Ptr			oun			70				~	Luc.
	Player		FG-FGA	FG-FGA	FT-FTA	Off	Def	Tot		TP	A	то		Sti	
<i>**</i>	Richards, Nick	r	FG-FGA 0-1	FG-FGA 0-0	0-0	Off 0	Def 1	Tot 1	0	0	0	0	0	0	11
## 04 05	Richards, Nick Knox, Kevin	f	FG-FGA 0-1 5-6	FG-FGA 0-0 4-4	0-0 5-6	Off 0 1	Def 1 5	Tot 1 6	0	0	0	0	0	0	11 36
04 05 25	Richards, Nick Knox, Kevin Washington, PJ	f f	FG-FGA 0-1 5-6 6-10	FG-FGA 0-0 4-4 0-2	0-0 5-6 10-14	0ff 1 2	Def 1 5 4	Tot 1 6 6	0 1 2	0 19 22	0 1 2	0 4 2	0	0 2 3	11 36 31
04 05 25 03	Richards, Nick Knox, Kevin Washington, PJ Diallo, Hamidou	f f f	FG-FGA 0-1 5-6 6-10 3-8	FG-FGA 0-0 4-4 0-2 0-2	0-0 5-6 10-14 0-1	0 1 2 0	Def 1 5 4 7	Tot 1 6 7	0 1 2 2	0 19 22 6	0 1 2 2	0 4 2 3	0 2 2	0 2 3 2	11 36 31 27
04 05 25 03 22	Richards, Nick Knox, Kevin Washington, PJ Diallo, Hamidou Gilgeous-Alexander	f f f	FG-FGA 0-1 5-6 6-10 3-8 6-15	FG-FGA 0-0 4-4 0-2 0-2 0-3	0-0 5-6 10-14 0-1 4-4	0 1 2 0 0	Def 1 5 4 7 4	Tot 1 6 6 7 4	0 1 2 2 1	0 19 22 6 16	0 1 2 6	0 4 2 3 0	0 2 2 0	0 2 3 2 0	11 36 31 27 35
04 05 25 03 22 00	Richards, Nick Knox, Kevin Washington, PJ Diallo, Hamidou Gilgeous-Alexander Green, Quade	f f f	FG-FGA 0-1 5-6 6-10 3-8 6-15 0-2	FG-FGA 0-0 4-4 0-2 0-2 0-3 0-1	0-0 5-6 10-14 0-1 4-4 4-4	Off 0 1 2 0 0 0	Def 1 5 4 7 4 0	Tot 1 6 6 7 4 0	0 1 2 2 1 1	0 19 22 6 16 4	0 1 2 6 0	0 4 2 3 0 1	0 2 2 0 0	0 2 3 2 0 0 0	11 36 31 27 35 20
04 05 25 03 22 00 01	Richards, Nick Knox, Kevin Washington, PJ Diallo, Hamidou Gilgeous-Alexander Green, Quade Killeya-Jones, Sacha	f f f	FG-FGA 0-1 5-6 6-10 3-8 6-15 0-2 1-3	FG-FGA 0-0 4-4 0-2 0-2 0-3 0-1 0-0	0-0 5-6 10-14 0-1 4-4 4-4 0-1	Off 0 1 2 0 0 0 0 2	Def 1 5 4 7 4 0 1	Tot 1 6 7 4 0 3	0 1 2 1 1 0	0 19 22 6 16 4 2	0 1 2 2 6 0 0	0 4 2 3 0 1	0 2 2 0 0 0 0 0 0 0	0 2 3 2 0 0 0	11 36 31 27 35 20 10
04 05 25 03 22 00 01 02	Richards, Nick K Knox, Kevin M Washington, PJ Diallo, Hamidou G Gilgeous-Alexander G Green, Quade Killeya-Jones, Sacha Vanderbilt, Jarred	f f f	FG-FGA 0-1 5-6 6-10 3-8 6-15 0-2	FG-FGA 0-0 4-4 0-2 0-2 0-3 0-1	0-0 5-6 10-14 0-1 4-4 4-4	Off 0 1 2 0 0 0	Def 1 5 4 7 4 0	Tot 1 6 6 7 4 0	0 1 2 2 1 1	0 19 22 6 16 4	0 1 2 6 0	0 4 2 3 0 1	0 2 2 0 0	0 2 3 2 0 0 0	11 36 31 27 35 20
04 05 25 03 22 00 01 02	Richards, Nick Knox, Kevin Washington, PJ Diallo, Hamidou Gilgeous-Alexander Green, Quade Killeya-Jones, Sacha Vanderbilt, Jarred Gabriel, Wenyen	f f f	FG-FGA 0-1 5-6 6-10 3-8 6-15 0-2 1-3 1-7	FG-FGA 0-0 4-4 0-2 0-2 0-2 0-3 0-1 0-0 0-0	0-0 5-6 10-14 0-1 4-4 4-4 0-1 0-0	Off 0 1 2 0 0 0 2 4	Def 1 5 4 7 4 0 1 3	Tot 1 6 7 4 0 3 7	0 1 2 1 1 0 2	0 19 22 6 16 4 2 2	0 1 2 2 6 0 0 0 0	0 4 2 3 0 1 1 0	0 2 2 0 0 0	0 2 3 2 0 0 0 0 0 0	11 36 31 27 35 20 10 11
04 05 25 03 22 00 01 02	Richards, Nick K Knox, Kevin M Washington, PJ Diallo, Hamidou G Gilgeous-Alexander G Green, Quade Killeya-Jones, Sacha Vanderbilt, Jarred	f f a	FG-FGA 0-1 5-6 6-10 3-8 6-15 0-2 1-3 1-7	FG-FGA 0-0 4-4 0-2 0-2 0-2 0-3 0-1 0-0 0-0	0-0 5-6 10-14 0-1 4-4 4-4 0-1 0-0	Off 0 1 2 0 0 0 2 4 3 1	Def 1 5 4 7 4 0 1 3 3	Tot 1 6 7 4 0 3 7 6	0 1 2 1 1 0 2 4	0 19 22 6 16 4 2 2 7	0 1 2 2 6 0 0 0 0	0 4 2 3 0 1 1 0	0 2 2 0 0 0	023200000000000000000000000000000000000	11 36 31 27 35 20 10 11
3Fi F Dffi Tec	Richards, Nick frank, Sinkk frank, Skynk (* 1994) Washington, PJ of Diallo, Hamildou (* 1016) Giligeus-Alexander (* 1016) Green, Quade (* 1017) Kunderbilt, Jarred Gabriel, Wenyen Tasin (* 1017) Totals * 1017, Jarred (* 1017) No List Haft, 131, 11, 11, 11, 11, 11, 11, 11, 11, 1	r r a a a a d nd nd lim	FG-FGA 0-1 5-6 6-10 3-8 6-15 0-2 1-3 1-7 3-6 25-58 half: 12 half: 14 ir Voyard	FG-FGA 0-0 4-4 0-2 0-2 0-2 0-1 0-0 1-2 5-14 -27 44.4 -6 33.3 -18 77.8	0-0 5-6 10-14 0-1 4-4 4-4 0-1 0-0 0-0 23-30 % Gan	Off 0 1 2 0 0 0 2 4 3 1	Def 1 5 4 7 4 0 1 3 3 0 28 5-58 5-14	Tot 1 6 6 7 4 0 3 7 6 1 41 43 35	0 1 2 2 1 1 0 2 4 13 .1%	0 19 22 6 16 4 2 2 7	0 1 2 2 6 0 0 0 0 0 0	0 4 2 3 0 1 1 0 0	0 2 2 0 0 0 1	0 2 3 2 0 0 0 0 0 7	11 36 31 27 35 20 10 11 19
04 05 25 03 22 00 01 02 32 FI 3FI F	Richards, Nick III Knox, Kevin III Washington, PJ Diallo, Hamidou III Green, Quade Green, Quade Gabriel, Wenyen Team Team 1, 1, 1, 1, 1, 1, 1, 1, 1, 1, 1, 1, 1, 1	nd nd nd	FG-FGA 0-1 5-6 6-10 3-8 6-15 0-2 1-3 1-7 3-6 25-58 half: 12 half: 12 half: 14 ir Voyard Kentuch	FG-FGA 0-0 4-4 0-2 0-3 0-1 0-0 0-0 1-2 5-14 -27 44.4 -33.3 -18 77.8 5-14 sy-None.	0-0 5-6 10-14 0-1 4-4 4-4 0-1 0-0 0-0 23-30 % Gan	Off 0 1 2 0 0 0 2 4 3 1 13	Def 1 5 4 7 4 0 1 3 3 0 28 5-58 5-14	Tot 1 6 6 7 4 0 3 7 6 1 41 43 35	0 1 2 2 1 1 0 2 4 13 .1%	0 19 22 6 16 4 2 2 7	0 1 2 2 6 0 0 0 0 0 0	0 4 2 3 0 1 1 0 0	0 2 2 0 0 0 1	0 2 3 2 0 0 0 0 0 7	11 36 31 27 35 20 10 11 19 200 200
04 05 25 03 22 00 01 02 32 32 Fi 3Fi F Dffi Tec Atto	Richards, Nick III Knox, Kevin III Washington, PJ Diallo, Hamidou III Green, Quade Green, Quade Gabriel, Wenyen Team Team 1, 1, 1, 1, 1, 1, 1, 1, 1, 1, 1, 1, 1, 1	nd nd nd	FG-FGA 0-1 5-6 6-10 3-8 6-15 0-2 1-3 1-7 3-6 25-58 half: 12 half: 14 ir Voyard Kentuck	FG-FGA 0-0 4-4 0-2 0-2 0-2 0-1 0-0 1-2 5-14 -27 44.4 -6 33.3 -18 77.8	0-0 5-6 10-14 0-1 4-4 4-4 0-1 0-0 0-0 23-30 % Gan	Off 0 1 2 0 0 0 2 4 3 1 13	Def 1 5 4 7 4 0 1 3 3 0 28 5-58 5-14	Tot 1 6 7 4 0 3 7 6 1 41 35 76 1 41 35 76	0 1 2 2 1 1 0 2 4 13 .1%	0 19 22 6 4 2 2 7 7 78	0 1 2 2 6 0 0 0 0 0 1 1	0 4 2 3 0 1 1 0 0	0 2 2 0 0 0 1 0 5	0 2 3 2 0 0 0 0 0 7	11 36 31 27 35 20 10 11 19 200 200

Last FG - MS 2nd-01:09, UK 2nd-01:16. Largest lead - MS by 6 1st-14:04, UK by 13 2nd-00:40. MS led for 10:29. UK led for 24:36. Game was tied for 04:53.

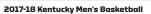
Score tied - 10 times. Lead changed - 8 times.

**GAME 23 KENTUCKY AT MISSOURI**  GAME 24 KENTUCKY VS. TENNESSEE

**GAME 25 KENTUCKY AT TEXAS A&M** 

**GAME 26 KENTUCKY AT AUBURN** 

**GAME 27 KENTUCKY VS. ALABAMA** 





@KentuckvMBB



# 2017-18 Kentucky Men's Basketball Kentucky Combined Team Statistics (as of Jan 24, 2018) All games



RECORD:	OVERALL	HOME	AWAY	NEUTRAL
ALL GAMES	15-5	12-1	2-2	1-2
CONFERENCE	5-3	3-1	2-2	0-0
NON-CONFERENCE	10-2	9-0	0-0	1-2

					Total		3-Poir	nt	F-Thro	W		Rebou	inds									
##	Player	gp-gs	min	avg	fg-fga	fg%	3fg-fga	3fg%	ft-fta	ft%	off	def	tot	avg	pf	dq	а	to	blk	stl	pts	avg
05	Knox, Kevin	20-20	647	32.3	98-218	.450	29-88	.330	66-86	.767	16	97	113	5.7	46	1	33	52	6	20	291	14.6
03	Diallo, Hamidou	20-20	571	28.6	92-209	.440	16-48	.333	53-87	.609	20	73	93	4.7	57	2	34	34	7	21	253	12.7
22	Gilgeous-Alexander	20-7	618	30.9	85-179	.475	11-26	.423	61-74	.824	15	59	74	3.7	32	0	87	53	8	36	242	12.1
25	Washington, PJ	20-20	555	27.8	76-142	.535	4-17	.235	69-114	.605	36	68	104	5.2	50	3	42	41	23	14	225	11.3
00	Green, Quade	17-13	409	24.1	61-134	.455	18-50	.360	27-33	.818	6	25	31	1.8	24	0	53	32	0	4	167	9.8
04	Richards, Nick	20-20	343	17.2	52-81	.642	0-0	.000	31-42	.738	36	72	108	5.4	43	1	8	17	25	2	135	6.8
32	Gabriel, Wenyen	20-0	452	22.6	47-103	.456	20-50	.400	17-32	.531	34	81	115	5.8	58	2	13	24	22	18	131	6.6
01	Killeya-Jones, Sacha	19-0	294	15.5	31-54	.574	0-1	.000	15-28	.536	33	36	69	3.6	42	0	8	14	13	6	77	4.1
02	Vanderbilt, Jarred	3-0	38	12.7	5-17	.294	0-0	.000	2-4	.500	7	11	18	6.0	6	0	3	2	2	0	12	4.0
14	Wynyard, Tai	8-0	43	5.4	3-7	.429	0-0	.000	2-2	1.000	6	8	14	1.8	8	0	0	3	1	3	8	1.0
12	Calipari, Brad	7-0	23	3.3	0-5	.000	0-5	.000	0-0	.000	0	1	1	0.1	0	0	1	1	0	0	0	0.0
30	Pulliam, Dillon	4-0	3	0.8	0-0	.000	0-0	.000	0-0	.000	0	0	0	0.0	0	0	0	0	0	0	0	0.0
10	David, Jonny	4-0	4	1.0	0-0	.000	0-0	.000	0-0	.000	0	0	0	0.0	1	0	0	2	0	0	0	0.0
	Team										25	11	36					7				
	Total	20	4000		550-1149	.479	98-285	.344	343-502	.683	234	542	776	38.8	367	9	282	282	107	124	1541	77.1
	Opponents	20	4000		497-1234	.403	144-517	.279	253-373	.678	241	434	675	33.8	405	-	272	249	67	125	1391	69.6

TEAM STATISTICS	UK	OPP	D	ate	Opponent		Score	Att.
SCORING	1541	1391	1	1/10/17	UTAH VALLEY	W	73-63	19807
Points per game	77.1	69.6	1	1/12/17	VERMONT	W	73-69	20174
Scoring margin	+7.5	-	1 1	1/14/17	vs #4/3 Kansas	L	61-65	21684
FIELD GOALS-ATT	550-1149	497-1234	2 1	1/17/17	ETSU	W	78-61	20168
Field goal pct	.479	.403	2 1	1/20/17	TROY	W	70-62	19548
3 POINT FG-ATT	98-285	144-517	2 1	1/22/17	FORT WAYNE	W	86-67	20645
3-point FG pct	.344	.279	2 1	1/26/17	UIC	W	107-73	20212
3-pt FG made per game	4.9	7.2	12	2/2/17	HARVARD	W	79-70	22922
FREE THROWS-ATT	343-502	253-373	3 12	2/9/17	vs Monmouth	W	93-76	10438
Free throw pct	.683	.678	12	2/16/17	RV/RV VIRGINIA TECH	W	93-86	22690
F-Throws made per game	17.2	12.7	4 12	2/23/17	vs UCLA	L	75-83	8119
REBOUNDS	776	675	12	2/29/17	RV/RV LOUISVILLE	W	90-61	24228
Rebounds per game	38.8	33.8	* 12	2/31/17	GEORGIA	W	66-61	22862
Rebounding margin	+5.1	-	* 1/	/3/18	at LSU	W	74-71	11952
ASSISTS	282	272	* 01	1/06/18	at #23/22 Tennessee	L	65-76	21678
Assists per game	14.1	13.6	* 01	1/09/18	RV/RV TEXAS A&M	W	74-73	22643
TURNOVERS	282	249	* 01	1/13/18	at Vanderbilt	W	74-67	13389
Turnovers per game	14.1	12.5	* 1/	/16/18	at South Carolina	L	68-76	16210
Turnover margin	-1.6	-	* 01	1/20/18	FLORIDA	L	64-66	24394
Assist/turnover ratio	1.0	1.1	* 01	1/23/18	MISSISSIPPI STATE	W	78-65	20609
STEALS	124	125						
Steals per game	6.2	6.3	* = C	Conference	game			
BLOCKS	107	67			Classic   United Center (Chicag	0)		
Blocks per game	5.4	3.4			p Classic   Rupp Arena (Lexingt			
ATTENDANČE	280902	103470			Classic   Madison Square Garde			

a Citi Hoops Classic | Madison Square Garden (New York)
 a = CBS Sports Classic | Smoothie King Center (New Orleans)

1st	2nd	Totals
758	783	1541
657	734	1391
	758	

13-21608

-

4-15807 3-13414

Home games-Avg/Game Neutral site-Avg/Game



# 2017-18 Kentucky Men's Basketball Kentucky Combined Team Statistics (as of Jan 24, 2018) Conference games



RECORD:	OVERALL	HOME	AWAY	NEUTRAL
ALL GAMES	5-3	3-1	2-2	0-0
CONFERENCE	5-3	3-1	2-2	0-0
NON-CONFERENCE	0-0	0-0	0-0	0-0

<u>gp-gs</u> der 8-5 8-8 8-8 8-8	279 247 236	34.9 30.9	35-77	fg% .432 .455	3fg-fga 4-9	3fg% .444	ft-fta 32-40	ft%	off	def	tot	avg		dq	а	to	blk	stl	pts	avg
8-8 8-8 8-8	247 236	30.9	35-77			.444	32-40	000	,	~ /										
8-8 8-8	236			.455			02 10	.800	6	26	32	4.0	12	0	37	25	6	9	112	14.0
8-8		29.5	o 4 / o		11-32	.344	29-34	.853	6	38	44	5.5	19	0	9	18	1	7	110	13.8
	220		34-62	.548	2-10	.200	32-55	.582	13	25	38	4.8	22	1	13	12	9	12	102	12.8
	228	28.5	23-58	.397	4-15	.267	19-34	.559	7	29	36	4.5	25	2	10	13	5	6	69	8.6
5-3	126	25.2	13-40	.325	4-17	.235	12-16	.750	1	6	7	1.4	7	0	9	8	0	1	42	8.4
8-0	189	23.6	19-43	.442	9-25	.360	4-9	.444	11	35	46	5.8	30	2	3	11	4	7	51	6.4
8-8	119	14.9	14-20	.700	0-0	.000	9-12	.750	8	22	30	3.8	14	1	1	6	6	1	37	4.6
3-0	38	12.7	5-17	.294	0-0	.000	2-4	.500	7	11	18	6.0	6	0	3	2	2	0	12	4.0
cha 8-0	124	15.5	11-17	.647	0-1	.000	6-12	.500	12	14	26	3.3	19	0	4	8	3	1	28	3.5
1-0	7	7.0	0-1	.000	0-0	.000	0-0	.000	1	0	1	1.0	1	0	0	0	0	1	0	0.0
2-0	7	3.5	0-2	.000	0-2	.000	0-0	.000	0	0	0	0.0	0	0	0	0	0	0	0	0.0
									12	5	17					3				
8	1600		192-425	.452	34-111	.306	145-216	.671	84	211	295	36.9	155	6	89	106	36	45	563	70.4
8	1600		195-479	.407	45-195	.231	120-178	.674	96	179	275	34.4	168	-	111	84	30	44	555	69.4
	8-8 3-0 cha 8-0 1-0 2-0	8-0 189 8-8 119 3-0 38 cha 8-0 124 1-0 7 2-0 7 8 1600	8-0 189 23.6 8-8 119 14.9 3-0 38 12.7 cha 8-0 124 15.5 1-0 7 7.0 2-0 7 3.5 8 1600	8-0         189         23.6         19-43           8-8         119         14.9         14-20           3-0         38         12.7         5-17           cha         8-0         124         15.5         11-17           1-0         7         7.0         0-1           2-0         7         3.5         0-2	8-0         189         23.6         19-43         .442           8-8         119         14.9         14-20         .700           3-0         38         12.7         5-17         .294           cha         8-0         124         15.5         11-17         .647           1-0         7         7.0         0-1         .000           2-0         7         3.5         0-2         .000	8-0         189         23.6         19-43         .442         9-25           8-8         119         14.9         14-20         .700         0-0           3-0         38         12.7         5-17         .294         0-0           3-0         38         12.7         5-17         .294         0-0           cha         8-0         124         15.5         11-17         .647         0-1           1-0         7         7.0         0-1         .000         0-0           2-0         7         3.5         0-2         .000         0-2	8-0         189         23.6         19-43         .442         9-25         .360           8-8         119         14.9         14-20         .700         0-0         .000           3-0         38         12.7         5-17         .294         0-0         .000           3-0         38         12.7         5-17         .294         0-0         .000           cha         8-0         124         15.5         11-17         .647         0-1         .000           1-0         7         7.0         0-1         .000         0-0         .000           2-0         7         3.5         0-2         .000         0-2         .000           8         1600         192-425         .452         34-111         .306	8-0       189       23.6       19-43       .442       9-25       .360       4-9         8-8       119       14.9       14-20       .700       0-0       .000       9-12         3-0       38       12.7       5-17       .294       0-0       .000       2-4         cha       8-0       124       15.5       11-17       .647       0-1       .000       6-12         1-0       7       7.0       0-1       .000       0-0       .000       0-0         2-0       7       3.5       0-2       .000       0-2       .000       0-0         8       1600       192-425       .452       34-111       .306       145-216	8-0       189       23.6       19-43       .442       9-25       .360       4-9       .444         8-8       119       14.9       14-20       .700       0-0       .000       9-12       .750         3-0       38       12.7       5-17       .294       0-0       .000       2-4       .500         cha       8-0       124       15.5       11-17       .647       0-1       .000       6-12       .500         1-0       7       7.0       0-1       .000       0-0       .000       0-0       .000         2-0       7       3.5       0-2       .000       0-2       .000       0-0       .000         8       1600       192-425       .452       34-111       .306       145-216       .671	8-0       189       23.6       19-43       .442       9-25       .360       4-9       .444       11         8-8       119       14.9       14-20       .700       0-0       .000       9-12       .750       8         3-0       38       12.7       5-17       .294       0-0       .000       2-4       .500       7         cha       8-0       124       15.5       11-17       .647       0-1       .000       6-12       .500       12         1-0       7       7.0       0-1       .000       0-0       .000       0-0       .000       1         2-0       7       3.5       0-2       .000       0-2       .000       0-0       .000       0         L         8       1600       192-425       .452       34-111       .306       145-216       .671       84	8-0       189       23.6       19-43       .442       9-25       .360       4-9       .444       11       35         8-8       119       14.9       14-20       .700       0-0       .000       9-12       .750       8       22         3-0       38       12.7       5-17       .294       0-0       .000       2-4       .500       7       11         cha       8-0       124       15.5       11-17       .647       0-1       .000       6-12       .500       12       14         1-0       7       7.0       0-1       .000       0-0       .000       0-0       .000       1       0         2-0       7       3.5       0-2       .000       0-2       .000       0-0       .000       0       0       0         2-0       7       3.5       0-2       .000       0-2       .000       0-0       .000       0       0       12       15         8       1600       192-425       .452       34-111       .306       145-216       .671       84       211	8-0       189       23.6       19-43       .442       9-25       .360       4-9       .444       11       35       46         8-8       119       14.9       14-20       .700       0-0       .000       9-12       .750       8       22       30         3-0       38       12.7       5-17       .294       0-0       .000       2-4       .500       7       11       18         cha       8-0       124       15.5       11-17       .647       0-1       .000       6-12       .500       12       14       26         1-0       7       7.0       0-1       .000       0-0       .000       0-0       .000       1       0       1         2-0       7       3.5       0-2       .000       0-2       .000       0-0       .000       0       0       0       0       0       12       15       17         8       1600       192-425       .452       34-111       .306       145-216       .671       84       211       295	8-0       189       23.6       19-43       .442       9-25       .360       4-9       .444       11       35       46       5.8         8-8       119       14.9       14-20       .700       0-0       .000       9-12       .750       8       22       30       3.8         3-0       38       12.7       5-17       .294       0-0       .000       2-4       .500       7       11       18       6.0         cha       8-0       124       15.5       11-17       .647       0-1       .000       6-12       .500       12       14       26       3.3         1-0       7       7.0       0-1       .000       0-0       .000       0-0       .000       1       0       1       1.0         2-0       7       3.5       0-2       .000       0-2       .000       0-0       .000       0       0       0       0       0       0       0       0       0       0       0       0       0       0       0       0       0       0       0       0       0       0       0       0       0       0       0       0       0	8-0       189       23.6       19-43       .442       9-25       .360       4-9       .444       11       35       46       5.8       30         8-8       119       14.9       14-20       .700       0-0       .000       9-12       .750       8       22       30       3.8       14         3-0       38       12.7       5-17       .294       0-0       .000       2-4       .500       7       11       18       6.0       6         cha       8-0       124       15.5       11-17       .647       0-1       .000       6-12       .500       12       14       26       3.3       19         1-0       7       7.0       0-1       .000       6-0       .000       1       0       1       1.0       1         2-0       7       3.5       0-2       .000       0-2       .000       0-0       .000       0       0       0       0       0       0       0       0       0       0       0       0       0       0       0       0       0       0       0       0       0       0       0       0       0       0       <	8-0       189       23.6       19-43       .442       9-25       .360       4-9       .444       11       35       46       5.8       30       2         8-8       119       14.9       14-20       .700       0-0       .000       9-12       .750       8       22       30       3.8       14       1         3-0       38       12.7       5-17       .294       0-0       .000       2-4       .500       7       11       18       6.0       6       0         cha       8-0       124       15.5       11-17       .647       0-1       .000       6-12       .500       12       14       26       3.3       19       0         1-0       7       7.0       0-1       .000       0-0       .000       10       1       0       1       10       1       0         2-0       7       3.5       0-2       .000       0-2       .000       0-0       .000       0       0       0       0       0       0       0       0       0       0       0       0       0       0       0       0       0       0       0       0       <	8-0       189       23.6       19-43       .442       9-25       .360       4-9       .444       11       35       46       5.8       30       2       3         8-8       119       14.9       14-20       .700       0-0       .000       9-12       .750       8       22       30       3.8       14       1       1         3-0       38       12.7       5-17       .294       0-0       .000       2-4       .500       7       11       18       6.0       6       0       3         cha       8-0       124       15.5       11-17       .647       0-1       .000       6-12       .500       12       14       26       3.3       19       0       4         1-0       7       7.0       0-1       .000       0-0       .000       1       0       1       1.0       1       0       0       0       0       0       0       0       0       0       0       0       0       0       0       0       0       0       0       0       0       0       0       0       0       0       0       0       0       0       0	8-0       189       23.6       19-43       .442       9-25       .360       4-9       .444       11       35       46       5.8       30       2       3       11         8-8       119       14.9       14-20       .700       0-0       .000       9-12       .750       8       22       30       3.8       14       1       1       6         3-0       38       12.7       5-17       .294       0-0       .000       2-4       .500       7       11       18       6.0       6       0       3       2         cha       8-0       124       15.5       11-17       .647       0-1       .000       6-12       .500       12       14       26       3.3       19       0       4       8         1-0       7       7.0       0-1       .000       0-0       .000       1       0       1       1.0       1       0       0       0       0       0       0       0       0       0       0       0       0       0       0       0       0       0       0       0       0       0       0       0       0       0	8-0       189       23.6       19-43       .442       9-25       .360       4-9       .444       11       35       46       5.8       30       2       3       11       4         8-8       119       14.9       14-20       .700       0-0       .000       9-12       .750       8       22       30       3.8       14       1       1       6       6         3-0       38       12.7       5-17       .294       0-0       .000       2-4       .500       7       11       18       6.0       6       0       3       2       2         cha       8-0       124       15.5       11-17       .647       0-1       .000       6-12       .500       12       14       26       3.3       19       0       4       8       3         1-0       7       7.0       0-1       .000       0-0       .000       10       1       1.0       1       0       0       0       0       0       0       0       0       0       0       0       0       0       0       0       0       0       0       0       0       0       0 <td< td=""><td>8-0       189       23.6       19-43       .442       9-25       .360       4-9       .444       11       35       46       5.8       30       2       3       11       4       7         8-8       119       14.9       14-20       .700       0-0       .000       9-12       .750       8       22       30       3.8       14       1       1       6       6       1         3-0       38       12.7       5-17       .294       0-0       .000       2-4       .500       7       11       18       6.0       6       0       3       2       2       0         cha       8-0       124       15.5       11-17       .647       0-1       .000       6-12       .500       12       14       26       3.3       19       0       4       8       3       1         1-0       7       7.0       0-1       .000       0-0       .000       1       0       1       10       1       0       0       0       0       0       0       0       0       0       0       0       0       0       0       0       0       0       0</td><td>8-0       189       23.6       19-43       .442       9-25       .360       4-9       .444       11       35       46       5.8       30       2       3       11       4       7       51         8-8       119       14.9       14-20       .700       0-0       .000       9-12       .750       8       22       30       3.8       14       1       1       6       6       1       37         3-0       38       12.7       5-17       .294       0-0       .000       2-4       .500       7       11       18       6.0       6       0       3       2       2       0       12         20       38       12.7       5-17       .294       0-0       .000       6-12       .500       7       11       18       6.0       6       0       3       2       2       0       12         20       124       15.5       11-17       .647       0-1       .000       0-0       .000       1       0       1       10       0       0       0       0       0       0       0       0       0       0       0       0       0</td></td<>	8-0       189       23.6       19-43       .442       9-25       .360       4-9       .444       11       35       46       5.8       30       2       3       11       4       7         8-8       119       14.9       14-20       .700       0-0       .000       9-12       .750       8       22       30       3.8       14       1       1       6       6       1         3-0       38       12.7       5-17       .294       0-0       .000       2-4       .500       7       11       18       6.0       6       0       3       2       2       0         cha       8-0       124       15.5       11-17       .647       0-1       .000       6-12       .500       12       14       26       3.3       19       0       4       8       3       1         1-0       7       7.0       0-1       .000       0-0       .000       1       0       1       10       1       0       0       0       0       0       0       0       0       0       0       0       0       0       0       0       0       0       0	8-0       189       23.6       19-43       .442       9-25       .360       4-9       .444       11       35       46       5.8       30       2       3       11       4       7       51         8-8       119       14.9       14-20       .700       0-0       .000       9-12       .750       8       22       30       3.8       14       1       1       6       6       1       37         3-0       38       12.7       5-17       .294       0-0       .000       2-4       .500       7       11       18       6.0       6       0       3       2       2       0       12         20       38       12.7       5-17       .294       0-0       .000       6-12       .500       7       11       18       6.0       6       0       3       2       2       0       12         20       124       15.5       11-17       .647       0-1       .000       0-0       .000       1       0       1       10       0       0       0       0       0       0       0       0       0       0       0       0       0

TEAM STATISTICS			UK	OPP
SCORING			563	555
Points per game			70.4	69.4
Scoring margin			+1.0	-
FIELD GOALS-ATT		-	192-425	195-479
Field goal pct			.452	.407
3 POINT FG-ATT			34-111	45-195
3-point FG pct			.306	.231
3-pt FG made per game	9		4.3	5.6
FREE THROWS-ATT			145-216	120-178
Free throw pct			.671	.674
F-Throws made per gar	me		18.1	15.0
REBOUNDS			295	275
Rebounds per game			36.9	34.4
Rebounding margin			+2.5	-
ASSISTS			89	111
Assists per game			11.1	13.9
TURNOVERS			106	84
Turnovers per game			13.3	10.5
Turnover margin			-2.7	-
Assist/turnover ratio			0.8	1.3
STEALS			45	44
Steals per game			5.6	5.5
BLOCKS			36	30
Blocks per game			4.5	3.8
ATTENDANCE			90508	63229
Home games-Avg/Gam	ie	4	4-22627	4-15807
Neutral site-Avg/Game			-	0-0
Score by Periods	1st	2nd	Totals	
Kentucky	273	290	563	
Opponents	257	298	555	

Date	Opponent		Score	Att.
12/31/17	GEORGIA	W	66-61	22862
1/3/18	at LSU	W	74-71	11952
01/06/18	at #23/22 Tennessee	L	65-76	21678
01/09/18	RV/RV TEXAS A&M	W	74-73	22643
01/13/18	at Vanderbilt	W	74-67	13389
1/16/18	at South Carolina	L	68-76	16210
01/20/18	FLORIDA	L	64-66	24394
01/23/18	MISSISSIPPI STATE	W	78-65	20609

* = Conference game
1 = Champions Classic | United Center (Chicago)
2 = Adolph Rupp Classic | Rupp Arena (Lexington, Ky.)
3 = Citi Hoops Classic | Madison Square Garden (New York)
4 = CBS Sports Classic | Smoothie King Center (New Orleans)



# 2017-18 Kentucky Men's Basketball Kentucky Combined Team Statistics (as of Jan 24, 2018) Last five games



RECORD:	OVERALL	HOME	AWAY	NEUTRAL
ALL GAMES	3-2	2-1	1-1	0-0
CONFERENCE	3-2	2-1	1-1	0-0
NON-CONFERENCE	0-0	0-0	0-0	0-0

					Total		3-Poi	nt	F-Thro	W		Rebou	nds									
##	Player	gp-gs	min	avg	fg-fga	fg%	3fg-fga	3fg%	ft-fta	ft%	off	def	tot	avg	pf	dq	а	to	blk	stl	pts	avg
05	Knox, Kevin	5-5	153	30.6	25-46	.543	8-20	.400	23-27	.852	3	21	24	4.8	11	0	5	13	0	6	81	16.2
22	Gilgeous-Alexander	5-5	176	35.2	26-57	.456	2-6	.333	16-22	.727	1	21	22	4.4	11	0	23	16	3	2	70	14.0
25	Washington, PJ	5-5	162	32.4	18-38	.474	2-7	.286	26-42	.619	9	18	27	5.4	13	0	9	9	3	8	64	12.8
03	Diallo, Hamidou	5-5	156	31.2	15-37	.405	2-10	.200	15-26	.577	3	17	20	4.0	16	1	8	8	5	4	47	9.4
32	Gabriel, Wenyen	5-0	114	22.8	12-26	.462	3-13	.231	3-6	.500	7	24	31	6.2	18	1	1	7	3	2	30	6.0
04	Richards, Nick	5-5	82	16.4	9-13	.692	0-0	.000	8-10	.800	6	15	21	4.2	10	1	1	5	5	1	26	5.2
01	Killeya-Jones, Sacha	5-0	75	15.0	9-12	.750	0-1	.000	4-8	.500	8	8	16	3.2	12	0	0	5	2	1	22	4.4
02	Vanderbilt, Jarred	3-0	38	12.7	5-17	.294	0-0	.000	2-4	.500	7	11	18	6.0	6	0	3	2	2	0	12	4.0
00	Green, Quade	2-0	37	18.5	1-10	.100	0-5	.000	4-4	1.000	0	0	0	0.0	2	0	2	1	0	0	6	3.0
12	Calipari, Brad	2-0	7	3.5	0-2	.000	0-2	.000	0-0	.000	0	0	0	0.0	0	0	0	0	0	0	0	0.0
	Team										7	2	9					1				
	Total	5	1000		120-258	.465	17-64	.266	101-149	.678	51	137	188	37.6	99	3	52	67	23	24	358	71.6
	Opponents	5	1000		118-301	.392	29-128	.227	82-124	.661	60	106	166	33.2	112	-	64	46	18	28	347	69.4

TEAM STATISTICS	UK	OPP	
SCORING	358	347	
Points per game	71.6	69.4	
Scoring margin	+2.2	-	
FIELD GOALS-ATT	120-258	118-301	
Field goal pct	.465	.392	
3 POINT FG-ATT	17-64	29-128	
3-point FG pct	.266	.227	
3-pt FG made per game	3.4	5.8	
FREE THROWS-ATT	101-149	82-124	
Free throw pct	.678	.661	
F-Throws made per game	20.2	16.4	
REBOUNDS	188	166	
Rebounds per game	37.6	33.2	
Rebounding margin	+4.4	-	
ASSISTS	52	64	
Assists per game	10.4	12.8	
TURNOVERS	67	46	
Turnovers per game	13.4	9.2	
Turnover margin	-4.2	-	
Assist/turnover ratio	0.8	1.4	
STEALS	24	28	
Steals per game	4.8	5.6	
BLOCKS	23	18	
Blocks per game	4.6	3.6	
ATTENDANCE	67646	29599	
Home games-Avg/Game	3-22549	2-14800	
Neutral site-Avg/Game	-	0-0	
Score by Periods 1st	2nd Totals		
Kentucky 179	179 358		
Opponents 165	182 347		

_	Date	Opponent		Score	Att.
*	01/09/18	RV/RV TEXAS A&M	W	74-73	22643
*	01/13/18	at Vanderbilt	W	74-67	13389
*	1/16/18	at South Carolina	L	68-76	16210
*	01/20/18	FLORIDA	L	64-66	24394
*	01/23/18	MISSISSIPPI STATE	W	78-65	20609

* = Conference game
1 = Champions Classic | United Center (Chicago)
2 = Adolph Rupp Classic | Rupp Arena (Lexington, Ky.)
3 = Citi Hoops Classic | Madison Square Garden (New York)
4 = CBS Sports Classic | Smoothie King Center (New Orleans)



## 2017-18 Kentucky Men's Basketball Kentucky Category Leaders (as of Jan 24, 2018) All games



Points	G	Pts	Pts/G
Knox, Kevin	20	291	14.6
Diallo, Hamidou	20	253	12.7
Gilgeous-Alexander	20	242	12.1
Washington, PJ	20	225	11.3
Green, Quade	17	167	9.8
Richards, Nick	20	135	6.8
Gabriel, Wenyen	20	131	6.6
Killeya-Jones, Sacha	19	77	4.1
Vanderbilt, Jarred	3	12	4.0
Wynyard, Tai	8	8	1.0

FG Percentage	FG	Att	Pct
Richards, Nick	52	81	.642
Killeya-Jones, Sacha	31	54	.574
Washington, PJ	76	142	.535
Gilgeous-Alexander	85	179	.475
Gabriel, Wenyen	47	103	.456
Green, Quade	61	134	.455
Knox, Kevin	98	218	.450
Diallo, Hamidou	92	209	.440
Wynyard, Tai	3	7	.429
Vanderbilt, Jarred	5	17	.294
Calipari, Brad	0	5	.000
3-Point Percentage	3FG	Att	Pct
Gilgeous-Alexander	11	26	.423
Gabriel, Wenyen	20	50	.400
Green, Quade	18	50	.360
Diallo, Hamidou	16	48	.333
Knox, Kevin	29	88	.330
Washington, PJ	4	17	.235
Calipari, Brad	0	5	.000
Killeya-Jones, Sacha	0	1	.000

Free Throw Percent	FG	Att	Pct
Wynyard, Tai	2	2	1.000
Gilgeous-Alexander	61	74	.824
Green, Quade	27	33	.818
Knox, Kevin	66	86	.767
Richards, Nick	31	42	.738
Diallo, Hamidou	53	87	.609
Washington, PJ	69	114	.605
Killeya-Jones, Sacha	15	28	.536
Gabriel, Wenyen	17	32	.531
Vanderbilt, Jarred	2	4	.500

Scoring Average	C	Dto	Avalo
Scoring Average Knox, Kevin	<u> </u>	<u>Pts</u> 291	<u>Avg/G</u> 14.6
Diallo, Hamidou	20	253	14.0
Gilgeous-Alexander	20	233	12.7
Washington, PJ	20	242	12.1
Green, Quade	17	167	9.8
Richards, Nick	20	135	6.8
Gabriel, Wenyen	20	133	6.6
Killeya-Jones, Sacha	19	77	4.1
Vanderbilt, Jarred	3	12	4.0
Wynyard, Tai	8	8	1.0
Pulliam, Dillon	4	0	0.0
Calipari, Brad	7	0	0.0
David, Jonny	4	0	0.0
David, sonny		0	0.0
Field Goal Attempts	G	Att	Att/G
Knox, Kevin	20	218	10.9
Diallo, Hamidou	20	209	10.5
Gilgeous-Alexander	20	179	9.0
Washington, PJ	20	142	7.1
Green, Quade	17	134	7.9
Field Goals Made	G	Made	Made/G
Knox, Kevin	20	98	4.9
Diallo, Hamidou	20	92	4.6
Gilgeous-Alexander	20	85	4.3
Washington, PJ	20	76	3.8
Green, Quade	17	61	3.6
2 Daint EC Attampta	C	۸++	A++/C
3-Point FG Attempts Knox, Kevin	<u> </u>	<u>Att</u> 88	<u>Att/G</u> 4.4
	20	80 50	4.4 2.5
Gabriel, Wenyen Green, Quade	20 17	50 50	2.3
Diallo, Hamidou	20	50 48	2.9
Gilgeous-Alexander	20	40 26	2.4 1.3
Gilyeous-Alexander	20	20	1.3
3-Point FG Made	G	Made	Made/G
Knox, Kevin	20	29	1.5
Gabriel, Wenyen	20	20	1.0
Green, Quade	17	18	1.1
Diallo, Hamidou	20	16	0.8
Gilgeous-Alexander	20	11	0.6
Free Throw Attempts	G	Att	Att/G
Washington, PJ	20	114	5.7
Diallo, Hamidou	20	87	4.4
Knox, Kevin	20	86	4.3
Gilgeous-Alexander	20	74	3.7
Richards, Nick	20	42	2.1
	-		
Free Throws Made	<u> </u>	Made	Made/G
Washington, PJ	20	69	3.5
Knox, Kevin	20	66	3.3
Gilgeous-Alexander	20	61 52	3.1
Diallo, Hamidou Diabarda, Niak	20	53	2.7
Richards, Nick	20	31	1.6



## 2017-18 Kentucky Men's Basketball Kentucky Category Leaders (as of Jan 24, 2018) All games



Rebounds	G	Reb	Reb/G
Gabriel, Wenyen	20	115	5.8
Knox, Kevin	20	113	5.7
Richards, Nick	20	108	5.4
Washington, PJ	20	104	5.2
Diallo, Hamidou	20	93	4.7
Rebound Average	G	Reb	Avg/G
Vanderbilt, Jarred	3	18	6.0
Gabriel, Wenyen	20	115	5.8
Knox, Kevin	20	113	5.7
Richards, Nick	20	108	5.4
Washington, PJ	20	104	5.2
Offensive Rebounds	G	No.	Avg/G
Richards, Nick	20	36	1.8
Washington, PJ	20	36	1.8
Gabriel, Wenyen	20	34	1.7
Killeya-Jones, Sacha	19	33	1.7
Diallo, Hamidou	20	20	1.0
Defensive Rebounds	G	No.	Avg/G
Knox, Kevin	20	97	4.9
Gabriel, Wenyen	20	81	4.1
Diallo, Hamidou	20	73	3.7
Richards, Nick	20	72	3.6
Washington, PJ	20	68	3.4
Fouls	G	No.	Per/G
Gabriel, Wenyen	20	58	2.9
Diallo, Hamidou	20	57	2.9
Washington, PJ	20	50	2.5
Knox, Kevin	20	46	2.3
Richards, Nick	20	43	2.2
Foulouts	G	No.	
Washington, PJ	20	3	
Gabriel, Wenyen	20	2	
Diallo, Hamidou	20	2	
Richards, Nick	20	1	
Knox, Kevin	20	1	

Assists	G	No.	Ast/G
Gilgeous-Alexander	20	87	4.4
Green, Quade	17	53	3.1
Washington, PJ	20	42	2.1
Diallo, Hamidou	20	34	1.7
Knox, Kevin	20	33	1.7
Steals	G	No.	StI/G
Gilgeous-Alexander	20	36	1.8
Diallo, Hamidou	20	21	1.1
Knox, Kevin	20	20	1.0
Gabriel, Wenyen	20	18	0.9
Washington, PJ	20	14	0.7
Blocked Shots	G	No.	Blk/G
Richards, Nick	20	25	1.3
Washington, PJ	20	23	1.2
Gabriel, Wenyen	20	22	1.1
Killeya-Jones, Sacha	19	13	0.7
Gilgeous-Alexander	20	8	0.4
Minutes	G	No.	Min/G
Knox, Kevin	20	647	32.3
Gilgeous-Alexander	20	618	30.9
Diallo, Hamidou	20	571	28.6
Washington, PJ	20	555	27.8
Gabriel, Wenyen	20	452	22.6
Turnovers	G	No.	TO/G
Gilgeous-Alexander	20	53	2.7
Knox, Kevin	20	52	2.6
Washington, PJ	20	41	2.1
Diallo, Hamidou	20	34	1.7
Green, Quade	17	32	1.9



## 2017-18 Kentucky Men's Basketball Kentucky Overall/Conference Statistics (as of Jan 24, 2018) All games



SUMMARY         opos         minu         fix         minu         fix         minu         fix         minu         minu <thminu< th="">         minu         minu         <thm< th=""><th></th><th colspan="9">Overall Statistics</th><th></th><th></th><th></th><th>Confe</th><th>rence</th><th>Statistics</th><th></th><th></th><th></th><th></th></thm<></thminu<>		Overall Statistics												Confe	rence	Statistics				
Koox, Koonin         2020         23.3         45.6         330         767         1.7         21         7         17         21         7         17         18         28.7         247         483         5.5         1.1         6         1.6         5         5.6         5.6         5.6         5.6         5.6         5.7         1.7         21         7         1.7         1.8         28.7         28.7         28.7         28.7         28.7         28.7         28.7         28.7         28.7         1.8         1.8         1.8         1.1         1.8         1.8         3.8         3.7         1.4         38         1.8         3.8         3.8         1.1         1.8         1.8         1.1         1.8         1.8         1.1         1.8         1.8         1.1         1.8         1.8         1.8         1.1         1.8         1.8         1.1         1.8         1.8         1.1         1.8         1.8         1.1         1.8         1.1         1.8         1.1         1.8         1.1         1.8         1.1         1.8         1.1         1.8         1.1         1.8         1.1         1.8 <th1.1< th="">         1.1         <th1.8< th=""> <th1.1< <="" td=""><td>SUMMARY</td><td>I I</td><td>min/a</td><td>fa%</td><td></td><td></td><td></td><td>ala</td><td>stl hlk</td><td>l nts/a</td><td>I I</td><td>min/a</td><td>fa%</td><td></td><td></td><td></td><td>ala</td><td>stl</td><td>hlk</td><td>l nts/a</td></th1.1<></th1.8<></th1.1<>	SUMMARY	I I	min/a	fa%				ala	stl hlk	l nts/a	I I	min/a	fa%				ala	stl	hlk	l nts/a
Dello, Hamibou         20:0         286         440         333         609         47         17         21         7         12.7         8         38.9         28.5         397         267         590         45         13         6         5         6.6         5         6.6         10.0           Genero, Cuado         17.13         24.1         455         380         418         18         11         1         8         349         25.5         548         0.80         4.1         1.8         6         1         0         8.4           Richards, Nick         2000         12.6         456         400         53         58         0.8         7.1         7         1.7         1         8.6         8.0         1.8         0.8         1.4         1.0         0.4         0.0         0.0         0.0         0.0         0.0         0.0         0.0         0.0         0.0         0.0         0.0         0.0         0.0         0.0         0.0         0.0         0.0         0.0         0.0         0.0         0.0         0.0         0.0         0.0         0.0         0.0         0.0         0.0         0.0         0.0																				
Cilgeous-Alexander         207         30.9         4.75         4.23         8.24         8.55         34.9         4.42         8.40         8.40         8.40         8.40         9.40         9.40         9.40         9.40         9.40         9.40         9.40         9.40         9.40         9.40         9.40         9.40         9.40         9.40         9.40         9.40         9.40         9.40         9.40         9.40         9.40         9.40         9.40         9.40         9.40         9.40         9.40         9.40         9.40         9.40         9.40         9.40         9.40         9.40         9.40         9.40         9.40         9.40         9.40         9.40         9.40         9.40         9.40         9.40         9.40         9.40         9.40         9.40         9.40         9.40         9.40         9.40         9.40         9.40         9.40         9.40         9.40         9.40         9.40         9.40         9.40         9.40         9.40         9.40         9.40         9.40         9.40         9.40         9.40         9.40         9.40         9.40         9.40         9.40         9.40         9.40         9.40         9.40         9.40 <td></td>																				
Weshinglon, PJ         2020         27.8         5.52         2.1         1.4         2.3         1.3         8.8         29.5         5.48         0.00         7.53         0.00         7.53         0.00         7.50         1.4         1.8         1         0         8.4          Rehards, Nick         2020         1.72         6.44         0.00         7.53         5.4         0.4         2.2         5         6.8         8.4         1.49         7.00         0.00         7.8         2.2         6.8         8.0         1.55         6.47         6.4         6.4         6.4         6.4         6.4         6.4         6.4         6.4         6.4         6.4         6.4         6.4         6.4         6.4         7.4         6.4         6.4         6.4         7.4         7.4         7.4         7.4         7.4         7.4         7.4         7.4         7.4         7.4         7.4         7.4         7.4         7.4         7.4         7.4         7.4         7.4         7.4         7.4         7.4         7.4         7.4         7.4         7.4         7.4         7.4         7.4         7.4         7.4         7.4         7.4         7.4         7.4																				
Green         Green <th< td=""><td></td><td></td><td></td><td></td><td></td><td></td><td></td><td></td><td></td><td></td><td></td><td></td><td></td><td></td><td></td><td></td><td></td><td></td><td></td><td></td></th<>																				
Bichards, Nick         2020         172         642         000         758         54         0.4         2         25         648         84         14         7<00         500         750         38         0.1         1         6         45           Gabriel, Merryn         200         225         456         400         531         58         0.7         18         226         452         400         500         60         10         0         2         400         500         60         10         0         2         400         30         127         244         000         500         60         10         0         2         0         0         20         0.0         0.00         0.0         0         0         0         0         0         0         0         0         0         0         0         0         0         0         0         0         0         0         0         0         0         0         0         0         0         0         0         0         0         0         0         0         0         0         0         0         0         0         0         0	J ,																			
Cabriel, Verryen         20-0         22.6         45.6         400         53         58         0.7         18         22         6.6         8-0         23.6         84.2         300         44.4         5.8         0.7         1         3         35           Vanderbilt, Jarred         3-0         12.7         244         000         500         1.0         0.0         2.4         0.0         500         1.0         0.0         2.4         0.00         1.00         0.00         1.0         0.0         0.00         0.00         0.00         0.00         0.00         0.00         0.00         0.00         0.00         0.00         0.00         0.00         0.00         0.00         0.00         0.00         0.00         0.00         0.00         0.00         0.00         0.00         0.00         0.00         0.00         0.00         0.00         0.00         0.00         0.00         0.00         0.00         0.00         0.00         0.00         0.00         0.00         0.00         0.00         0.00         0.00         0.00         0.00         0.00         0.00         0.00         0.00         0.00         0.00         0.00         0.00         0.00																				
Kilkey-Lonex, Sacha       19-0       15.5       5.74       .000       5.56       .27       .28       .000       .000       .000       .000       .000       .000       .000       .000       .000       .000       .000       .000       .000       .000       .000       .000       .000       .000       .000       .000       .000       .000       .000       .000       .000       .000       .000       .000       .000       .000       .000       .000       .000       .000       .000       .000       .000       .000       .000       .000       .000       .000       .000       .000       .000       .000       .000       .000       .000       .000       .000       .000       .000       .000       .000       .000       .000       .000       .000       .000       .000       .000       .000       .000       .000       .000       .000       .000       .000       .000       .000       .000       .000       .000       .000       .000       .000       .000       .000       .000       .000       .000       .000       .000       .000       .000       .000       .000       .000       .000       .000       .000       .0	Richards, Nick										8-8								6	4.6
Vandrehit         Jame         Ja         Jo         JZ         Z         M         M         M         M         M         M         M         M         M         M         M         M         M         M         M         M         M         M         M         M         M         M         M         M         M         M         M         M         M         M         M         M         M         M         M         M         M         M         M         M         M         M         M         M         M         M         M         M         M         M         M         M         M         M         M         M         M         M         M         M         M         M         M         M         M         M         M         M         M         M         M         M         M         M         M         M         M         M         M         M         M         M         M         M         M         M         M         M         M         M         M         M         M         M         M         M         M         M         M         M	Gabriel, Wenyen	20-0	22.6	.456	.400	.531	5.8	0.7	18 22	6.6	8-0	23.6	.442	.360	.444	5.8	0.4	7	4	6.4
Wymyart Tai         8-0         5.4         4.29         000         1.00         1.0         1.0         1.0         1.0         1.0         1.0         1.0         1.0         0.00         0.00         0.00         0.00         0.00         0.00         0.00         0.00         0.00         0.00         0.00         0.00         0.00         0.00         0.00         0.00         0.00         0.00         0.00         0.00         0.00         0.00         0.00         0.00         0.00         0.00         0.00         0.00         0.00         0.00         0.00         0.00         0.00         0.00         0.00         0.00         0.00         0.00         0.00         0.00         0.00         0.00         0.00         0.00         0.00         0.00         0.00         0.00         0.00         0.00         0.00         0.00         0.00         0.00         0.00         0.00         0.00         0.00         0.00         0.00         0.00         0.00         0.00         0.00         0.00         0.00         0.00         0.00         0.00         0.00         0.00         0.00         0.00         0.00         0.00         0.00         0.00         0.00         0.0	Killeya-Jones, Sacha	19-0	15.5	.574	.000	.536	3.6	0.4	6 13	4.1	8-0	15.5	.647	.000	.500	3.3	0.5	1	3	3.5
Caliperi, Bard         7-0         3.3         0.00         0.00         0.00         0.00         0.00         0.00         0.00         0.00         0.00         0.00         0.00         0.00         0.00         0.00         0.00         0.00         0.00         0.00         0.00         0.00         0.00         0.00         0.00         0.00         0.00         0.00         0.00         0.00         0.00         0.00         0.00         0.00         0.00         0.00         0.00         0.00         0.00         0.00         0.00         0.00         0.00         0.00         0.00         0.00         0.00         0.00         0.00         0.00         0.00         0.00         0.00         0.00         0.00         0.00         0.00         0.00         0.00         0.00         0.00         0.00         0.00         0.00         0.00         0.00         0.00         0.00         0.00         0.00         0.00         0.00         0.00         0.00         0.00         0.00         0.00         0.00         0.00         0.00         0.00         0.00         0.00         0.00         0.00         0.00         0.00         0.00         0.00         0.00         0.00	Vanderbilt, Jarred	3-0	12.7	.294	.000	.500	6.0	1.0	0 2	4.0	3-0	12.7	.294	.000	.500	6.0	1.0	0	2	4.0
Calipar, IPad         7-0         3.3         0.00         0.00         0.00         0.00         0.00         0.00         0.00         0.00         0.00         0.00         0.00         0.00         0.00         0.00         0.00         0.00         0.00         0.00         0.00         0.00         0.00         0.00         0.00         0.00         0.00         0.00         0.00         0.00         0.00         0.00         0.00         0.00         0.00         0.00         0.00         0.00         0.00         0.00         0.00         0.00         0.00         0.00         0.00         0.00         0.00         0.00         0.00         0.00         0.00         0.00         0.00         0.00         0.00         0.00         0.00         0.00         0.00         0.00         0.00         0.00         0.00         0.00         0.00         0.00         0.00         0.00         0.00         0.00         0.00         0.00         0.00         0.00         0.00         0.00         0.00         0.00         0.00         0.00         0.00         0.00         0.00         0.00         0.00         0.00         0.00         0.00         0.00         0.00         0.00	Wynyard, Tai	8-0	5.4	.429	.000	1.000	1.8	0.0	3 1	1.0	1-0	7.0	.000	.000	.000	1.0	0.0	1	0	0.0
Pullam         4.0         0.8         0.00         0.00         0.0         0.0         0.0         0.0         0.0         0.0         0.0         0.0         0.0         0.0         0.0         0.0         0.0         0.0         0.0         0.0         0.0         0.0         0.0         0.0         0.0         0.0         0.0         0.0         0.0         0.0         0.0         0.0         0.0         0.0         0.0         0.0         0.0         0.0         0.0         0.0         0.0         0.0         0.0         0.0         0.0         0.0         0.0         0.0         0.0         0.0         0.0         0.0         0.0         0.0         0.0         0.0         0.0         0.0         0.0         0.0         0.0         0.0         0.0         0.0         0.0         0.0         0.0         0.0         0.0         0.0         0.0         0.0         0.0         0.0         0.0         0.0         0.0         0.0         0.0         0.0         0.0         0.0         0.0         0.0         0.0         0.0         0.0         0.0         0.0         0.0         0.0         0.0         0.0         0.0         0.0         0.	Calipari, Brad	7-0	3.3	.000	.000	.000	0.1	0.1	0 0	0.0	2-0		.000	.000	.000	0.0	0.0	0	0	0.0
David_Jonny         4-0         10.0         000         000         0.0         0.0         0.0           Totals         20         .479         .344         .683         .388         14.1         124         107         77.1         .8         .452         .366         .671         3.44         .13.9         44         .30         676.4           Opponent         20         .403         .279         .678         .33.8         1.5         1.25         .67         69.6         8         .077         .455         .366         .671         3.64         1.1         .44         .30         69.1         .16.         .757         .455         .366         .671         .434         .10         .84         .94         .44         .293         .455         .10         .13.8         .10         .11.2         .44         .292.4         .291         .44         .292.4         .293         .416         .293.4         .550         .690         .12         .13.0         .442         .242         .12         .13.8         .41         .20         .255         .52         .102         .12.8         .536         .417         .256         .417         .256         .417																				
Totals         20         .479         .344         .683         38.8         14.1         124         107         77.1         8         .452         .366         .671         36.9         11.1         45         36         70.4           Opponent         20         .403         .279         .678         .33.8         13.6         125         .67         69.6         8         .407         .231         .614         .314         .13.9         .44         30         .66.4           CORING         fpf.fga         fpf.8         .fpf.a         .fpf.a <td></td>																				
Opponent         20         .403         .279         .678         33.8         13.6         125         67         69.6         8         .407         .231         .674         34.4         13.9         44         30         69.4           SCORING         fg-fga         fg/%         3/g/%         ft/fta         ft/%         21         64.4         35.77         .450         21/g/%         11.42         34.4         29.34         42.93         44         29.3         13.8         14.4         35.77         .451         21.44         29.24         4.01         42.9         4.00         13.8         13.0         4.15         42.9         4.00         13.8         13.6         13.2         24.9         2.01         23.5         12.7         23.58         3.97         4.15         2.07         19.34         55.9         6.9         8.6           Gilgeous-Alexander         85-179         4.75         1.42         .42         12.1         34.86         4.20         0.00         0.00         0.25         5.26         10.2         11.8         6.6         19.43         .422         9.4         0.4         35.0         17.4         11.177         4.04         0.00         0.00 </td <td></td> <td></td> <td>1.0</td> <td></td> <td></td> <td></td> <td></td> <td></td> <td></td> <td></td> <td>0</td> <td></td> <td>452</td> <td>206</td> <td>671</td> <td>26.0</td> <td>11 1</td> <td>15</td> <td>26</td> <td>70.4</td>			1.0								0		452	206	671	26.0	11 1	15	26	70.4
Score         Overall Statistics         Contertence Statistics         Contertence Statistics           SCORING         fg-fga         fg%         3fg-fa         3fg/%         ft-ffa         ff%         gr fga         3fg/%         ft-ffa         ff%         3fg-fa         3fg/%         ft-ffa         ff%         3fg-fa         3fg/%         ft-ffa         ff%         3fg-fa         afg/%         ft-ffa         ff%         3fg-fa         afg/%         ft-ffa         ff%         3fg-fa         afg/%         ft-ffa         ff%         3fg-fa         afg/%         ft-ffa         ff%         afg-fa         afg/%         ft-ffa         ff%         afg-fa         afg/%         ft-ffa         ff%         afg-fa         afg/%         ft-ffa         afg/%         afg/fa																				
SCORING         fg-fga         fg/k         3fg-fga         fg/k         3fg-fga         fg/k         3fg-fga         fg/k         3fg-fga         fg/k         3fg/k         ft-fa         ff/k         pts/g           Krox, Kevin         98-218         .450         29-88         .330         66.86         .77         29         14.6         35-77         .455         11-32         .344         29-34         .858         110         13.8           Gilgoux-Alexander         85-179         .475         11-26         .423         61-74         .824         242         12.1         38-88         .432         4-9         .444         32-40         .800         112         14.0           Washington, PJ         76.142         .535         4-17         .235         69-114         .600         25.3         13.3         6.6         14.42         .700         0.0         0.00         91-2         .750         37         4.6           Rehards, Nick         52-81         .642         .000         0.72         .353         131         6.6         14.42         .925         .400         16.4           Kulges-Jones, Sacha         31-54         .574         .011         .000 <td< td=""><td>Opponent</td><td>20</td><td></td><td>.403</td><td>.219</td><td>.0/8</td><td>33.8</td><td>13.0 1</td><td>25 67</td><td>09.0</td><td>8</td><td></td><td>.407</td><td>.231</td><td>.074</td><td>34.4</td><td>13.9</td><td>44</td><td>30</td><td>69.4</td></td<>	Opponent	20		.403	.219	.0/8	33.8	13.0 1	25 67	09.0	8		.407	.231	.074	34.4	13.9	44	30	69.4
SCORING         fg-fga         fg/k         3fg-fga         fg/k         3fg-fga         fg/k         3fg-fga         fg/k         3fg-fga         fg/k         3fg/k         ft-fa         ff/k         pts/g           Krox, Kevin         98-218         .450         29-88         .330         66.86         .77         29         14.6         35-77         .455         11-32         .344         29-34         .858         110         13.8           Gilgoux-Alexander         85-179         .475         11-26         .423         61-74         .824         242         12.1         38-88         .432         4-9         .444         32-40         .800         112         14.0           Washington, PJ         76.142         .535         4-17         .235         69-114         .600         25.3         13.3         6.6         14.42         .700         0.0         0.00         91-2         .750         37         4.6           Rehards, Nick         52-81         .642         .000         0.72         .353         131         6.6         14.42         .925         .400         16.4           Kulges-Jones, Sacha         31-54         .574         .011         .000 <td< td=""><td></td><td></td><td></td><td></td><td>0</td><td></td><td>tictics</td><td></td><td></td><td></td><td></td><td></td><td></td><td>Canto</td><td></td><td>Natiotics</td><td></td><td></td><td></td><td></td></td<>					0		tictics							Canto		Natiotics				
Knox, Kevin         98-218         450         29-88         330         66-86         767         291         14.6         375.7         4.55         11-32         344         29-34         853         110         138.           Dialo, Hamidou         92-209         440         16-48         333         53.87         609         253         12.7         23.8         377         4.15         267         19.34         450         100         12         140           Gilgeous-Alexander         81.179         475         11-26         4.23         61.74         255         61.1         38.88         14.20         5.41         20.0         32.55         5.82         102         12.8           Green, Quade         61-13.4         4.55         16.42         0.0         000         17.42         5.31         131         6.6         14.40         7.00         0.0         10.2         37.7         4.11         11.17         6.47         0.41         0.00         0.24         5.00         12         4.00         5.00         0.0         0.01         5.00         12         4.00         5.00         12         4.00         5.00         12         4.00         5.00	SCODING	fa fao	fo	.0/ J				£+0/	nto	nto/a	 fa fa	•	f~0/				. FHO	/	nto	ntola
Diallo, Hamidou         92-209         440         16-48         333         53-87         609         253         12.7         23-58         377         4-15         2.67         19-34         .559         69         8.6           Gilgeoux-Alexander         85-179         475         11-26         423         61-174         .824         242         12.1         38-88         .432         4-9         .444         32-40         .800         112         14.0           Washington, P1         76-142         555         18-50         .360         27-33         .818         167         9.8         14-40         .325         .417         .225         .12.16         .700         .00         .912         .750         .37         .442         .925         .360         .49         .444         .51         .64.           Schards, Nick         52-81         .642         .00         .000         17-32         .511         13         .66         19-43         .442         .925         .360         .49         .444         .51         .64.           Killeya-Jones, Sacha         31-54         .571         .000         .000         .00         .00         .00         .000		0 0	Ŭ			0							0	0 0	0					
Gilgeous-Alexander       85-179       4.75       11-26       4.23       61-74       82.4       242       12.1       38-88       .4.32       4.9       4.44       32-40       800       112       14.0         Washington, PJ       76-142       .535       4.17       .235       69-114       .605       225       11.3       34-62       .548       2-10       .00       32-55       .582       102       12.8       .642       .00       .325       .518       13.5       .68       14-20       .700       0-0       000       9-12       .750       .37       .46         Gabriel, Wenyen       47.703       .456       20-0       .000       17.32       .531       131       6.6       19-43       .442       -9.24       .500       12       4.0       .517       .294       0-0       .000       6-12       .500       12       4.0       5-17       .294       0-0       .000       0-2       .000       0-2       .000       0-0       .000       0-0       .000       0-0       .000       0-0       .000       0-0       .000       0-0       .000       .000       .000       .000       .000       .000       .000       .000																				
Washington, PJ       76-142       5.35       4-17       2.35       69-114       605       225       11.3       34-62       548       2-10       200       32-55       5.82       102       12.8         Green, Quade       61-134       .455       18-50       .360       27.33       .818       167       9.8       13.40       .325       .4-17       .235       12.16       .750       42       8.4         Kichards, Nick       52.81       .642       0-0       000       0.447       .738       135       6.6       19.43       .442       9-25       .360       4-9       .444       51       6.4         Killeya-Jones, Sacha       31-54       .574       0-1       .000       15-28       .530       77       4.1       11.17       .647       0.40       0.00       0.24       .500       12       4.00       .500       12       4.00       .500       0.00       0.00       0.00       0.00       0.00       0.00       0.00       0.00       0.00       0.00       0.00       0.00       0.00       0.00       0.00       0.00       0.00       0.00       0.00       0.00       0.00       0.00       0.00       0.00       0																				
Green, Ouade       61-134       .4.55       18-50       .360       27.33       .818       167       9.8       13-40       .325       4.17       .235       12-16       .750       42       8.4         Richards, Nick       52-81       .642       .0-0       .000       31-42       .738       135       6.8       14-20       .700       .0-0       .000       9-12       .750       37       4.6         Gabriel, Wernyen       47.103       .456       20.50       .000       122       .530       17       4.1       11-17       .647       0.1       .000       6-12       .500       12       4.0       5.17       .294       0.00       0.00       0.00       0.00       0.00       0.00       0.00       0.00       0.00       0.00       0.00       0.00       0.00       0.00       0.00       0.00       0.00       0.00       0.00       0.00       0.00       0.00       0.00       0.00       0.00       0.00       0.00       0.00       0.00       0.00       0.00       0.00       0.00       0.00       0.00       0.00       0.00       0.00       0.00       0.00       0.00       0.00       0.00       0.00       0.00	Gilgeous-Alexander			75	11-26		61-74	.824						4-9						14.0
Richards, Nick       52-81       6.42       0-0       .000       31-42       .738       135       6.8       14-20       .700       0-0       .000       9-12       .750       37       4.6         Gabriel, Wenyen       47.103       .456       20-50       .400       17-32       .531       131       6.6       19-43       .442       9-25       .360       4-9       .444       51       .64         Vanderbill, Jarred       5-17       .294       0-0       .000       2-2       1.000       12       4.0       517       .294       0-0       .000       2-4       .500       12       4.0         Wynyard, Tai       3-7       .429       0-0       .000       0-2       .000       0-0       .000       0-0       .000       0-0       .000       0-0       .000       0-0       .000       0-0       .000       0-0       .000       0-0       .000       0-0       .000       0-0       .000       0-0       .000       0-0       .000       .000       .000       .000       .000       .000       .000       .000       .000       .000       .000       .000       .000       .000       .000       .000       .000<	Washington, PJ	76-142	25	35	4-17	.235	69-114	.605	225	11.3	34-62	2	.548	2-10	.200	32-55	.58	2	102	12.8
Gabriel, Wenyen       47.103       4.56       20-50       4.00       17.32       5.31       131       6.6       19-43       4.42       9-25       3.60       4.9       4.44       51       6.4         Kllleya-ones, Sacha       31-54       5.74       0.1       0.00       15-28       5.36       77       4.1       11.17       6.47       0.1       0.00       6.12       5.00       28       3.5         Vanderbilt, Jarred       5.17       2.94       0.0       0.00       2.2       1.00       8       1.0       0.1       0.00       0.00       0.0       0.00       0.0       0.00       0.00       0.00       0.00       0.00       0.00       0.00       0.00       0.00       0.00       0.00       0.00       0.00       0.00       0.00       0.00       0.00       0.00       0.00       0.00       0.00       0.00       0.00       0.00       0.00       0.00       0.00       0.00       0.00       0.00       0.00       0.00       0.00       0.00       0.00       0.00       0.00       0.00       0.00       0.00       0.00       0.00       0.00       0.00       0.00       0.00       0.00       0.00       0.00	Green, Quade	61-134	.4	55	18-50	.360	27-33	.818	167	9.8	13-40	)	.325	4-17	.235	12-16	.75	0	42	8.4
Killega-Jones, Sacha       31-54       .574       0-1       .000       15-28       .536       77       4.1       11-17       .647       0-1       .000       6-12       .500       28       .3.5         Vanderbilt, Jarred       5-17       .294       0-0       .000       2-4       .500       12       4.0       5-17       .294       0-0       .000       2-4       .500       12       4.0         Calipari, Brad       0-5       .000       0-5       .000       0-0       0.00       0       0.0       0.00       0.0       0.00       0.0       0.00       0.00       0.00       0.00       0.00       0.00       0.00       0.00       0.00       0.00       0.00       0.00       0.00       0.00       0.00       0.00       0.00       0.00       0.00       0.00       0.00       0.00       0.00       0.00       0.00       0.00       0.00       0.00       0.00       0.00       0.00       0.00       0.00       0.00       0.00       0.00       0.00       0.00       0.00       0.00       0.00       0.00       0.00       0.00       0.00       0.00       0.00       0.00       0.00       0.00       0.00	Richards, Nick	52-81	.6	42	0-0	.000	31-42	.738	135	6.8	14-20	)	.700	0-0	.000	9-12	.75	0	37	4.6
Killeya-Jones, Sacha       31-54       .574       0-1       .000       15-28       .536       77       4.1       11-17       .647       0-1       .000       6-12       .500       28       3.5         Vanderbiit, Jarred       5-17       .294       0-0       .000       2-4       .500       12       4.0         Wynyard, Tai       3.7       .429       0-0       .000       0-2       1.000       8       1.0       0-1       .000       0-0       .000       0.00       0.00       0.00       0.00       0.00       0.00       0.00       0.00       0.00       0.00       0.00       0.00       0.00       0.00       0.00       0.00       0.00       0.00       0.00       0.00       0.00       0.00       0.00       0.00       0.00       0.00       0.00       0.00       0.00       0.00       0.00       0.00       0.00       0.00       0.00       0.00       0.00       0.00       0.00       0.00       0.00       0.00       0.00       0.00       0.00       0.00       0.00       0.00       0.00       0.00       0.00       0.00       0.00       0.00       0.00       0.00       0.00       0.00       0.00       <	Gabriel, Wenyen	47-103	.4	56	20-50	.400	17-32	.531	131	6.6	19-43	3	.442	9-25	.360	4-9	.44	4	51	6.4
Vanderbilt, Jarred       5.17       .294       0.0       .000       2.4       .500       12       4.0       5.17       .294       0.0       .000       2.4       .500       12       4.0         Wynyard, Tai       3.7       .429       0.0       .000       2.2       1.000       8       1.0       0.1       .000       0.0       0.00       0.00       0.00       0.00       0.00       0.00       0.00       0.00       0.00       0.00       0.00       0.00       0.00       0.00       0.00       0.00       0.00       0.00       0.00       0.00       0.00       0.00       0.00       0.00       0.00       0.00       0.00       0.00       0.00       0.00       0.00       0.00       0.00       0.00       0.00       0.00       0.00       0.00       0.00       0.00       0.00       0.00       0.00       0.00       0.00       0.00       0.00       0.00       0.00       0.00       0.00       0.00       0.00       0.00       0.00       0.00       0.00       0.00       0.00       0.00       0.00       0.00       0.00       0.00       0.00       0.00       0.00       0.00       0.00       0.00       0.00	Killeva-Jones, Sacha	31-54	.5	74	0-1	.000	15-28		77	4.1	11-17	7	.647	0-1	.000	6-12	.50	0	28	3.5
Wynyard, Tai       3-7       .429       0-0       .000       2-2       1.000       8       1.0       0-1       .000       0-0       .000       0-0       .000       0       0.00       0-0       .000       0-0       .000       0-0       .000       0-0       .000       0-0       .000       0-0       .000       0-0       .000       0-0       .000       0-0       .000       0-0       .000       0-0       .000       0-0       .000       0-0       .000       0-0       .000       0-0       .000       0-0       .000       0-0       .000       0-0       .000       0-0       .000       0-0       .000       0-0       .000       0-0       .000       0-0       .000       0-0       .000       0-0       .000       0-0       .000       0-0       .000       0-0       .000       0-0       .000       0-0       .000       0-0       .000       0-0       .000       0-0       .000       .000       .000       .000       .000       .000       .000       .000       .000       .000       .000       .000       .000       .000       .000       .000       .000       .000       .000       .000       .000	, , , , , , , , , , , , , , , , , , ,													0-0						
Calipari, Brad         0-5         .000         0-5         .000         0-0         .000         0         0.0         0.0         0.0         0.0         0.0         0.00         0.0         0.00         0.00         0.00         0.00         0.00         0.00         0.00         0.00         0.00         0.00         0.00         0.00         0.00         0.00         0.00         0.00         0.00         0.00         0.00         0.00         0.00         0.00         0.00         0.00         0.00         0.00         0.00         0.00         0.00         0.00         0.00         0.00         0.00         0.00         0.00         0.00         0.00         0.00         0.00         0.00         0.00         0.00         0.00         0.00         0.00         0.00         0.00         0.00         0.00         0.00         0.00         0.00         0.00         0.00         0.00         0.00         0.00         0.00         0.00         0.00         0.00         0.00         0.00         0.00         0.00         0.00         0.00         0.00         0.00         0.00         0.00         0.00         0.00         0.00         0.00         0.00         0.00         0																				
Pullian, Dillon         0-0         .000         0-0         .000         0-0         .000         0-0         .000         0.0         0.0           David, Jonny         0-0         .000         0-0         .000         0-0         .000         0.0         0.0         0.00         0.00         0.00         0.00         0.00         0.00         0.00         0.00         0.00         0.00         0.00         0.00         0.00         0.00         0.00         0.00         0.00         0.00         0.00         0.00         0.00         0.00         0.00         0.00         0.00         0.00         0.00         0.00         0.00         0.00         0.00         0.00         0.00         0.00         0.00         0.00         0.00         0.00         0.00         0.00         0.00         0.00         0.00         0.00         0.00         0.00         0.00         0.00         0.00         0.00         0.00         0.00         0.00         0.00         0.00         0.00         0.00         0.00         0.00         0.00         0.00         0.00         0.00         0.00         0.00         0.00         0.00         0.00         0.00         0.00         0.00	,,,																			
David, Jonny         0-0         .000         0-0         .000         0-0         .000         0         0.00           Totals         550-1149         .479         98-285         .344         343-502         .683         1541         77.1         192-425         .452         34.111         .306         145-216         .671         563         70.4           Opponent         497-1234         .403         144-517         .279         253.373         .678         1391         69.6         195-479         .407         45-195         .231         120-178         .674         555         69.4           Overall Statistics											0-2		.000	0-2	.000	0-0	.00	0	0	0.0
Totals         550-1149         .479         98-285         .344         343-502         .683         1541         77.1         192-425         .452         34-111         .306         145-216         .671         563         70.4           Opponent         497-1234         .403         144-517         .279         253-373         .678         1391         69.6         195-479         .407         45-195         .231         120-178         .674         555         69.4           TOTALS         o-reb         d-reb         total         pf         fo         a         to         hipts         o-reb         d-reb         total         pf         fo         a         to         a/to         hipts           Knox, Kevin         16         97         113         46         1         33         52         0.6         25         6         38         44         19         0         9         18         0.5         21           Diallo, Hamidou         20         73         93         57         2         34         34         1.0         22         13         25         38         22         1         13         0.5         21																				
Opponent         497-1234         .403         144-517         .279         253-373         .678         1391         69.6         195-479         .407         45-195         .231         120-178         .674         555         69.4           TOTALS         o-reb         d-reb         total         pf         fo         a         to         a/to         hipts         o-reb         d-reb         total         pf         fo         a         to         a/to         hipts           Knox, Kevin         16         97         113         46         1         33         52         0.6         25         6         38         44         19         0         9         18         0.5         21           Dialo, Hamidou         20         73         93         57         2         34         31         0         23         7         29         36         25         2         10         13         0.8         13         0.8         23         14         10         23         17         21         1         67         7         0         9         8         1.1         155           Bidgeous-Alexander         15         58											100.4/		450	04 111	20/	145 01/	(7	1	F ( )	70.4
Overall Statistics       Conference Statistics         TOTALS       o-reb       d-reb       total       pf       fo       a       to       a/to       hipts       o-reb       d-reb       total       pf       fo       a       to       a/to       hipts       o-reb       d-reb       total       pf       fo       a       to       a/to       hipts         Knox, Kevin       16       97       113       46       1       33       52       0.6       25       6       38       44       19       0       9       18       0.5       21         Diallo, Hamidou       20       73       93       57       2       34       34       1.0       23       7       29       36       25       2       10       13       0.8       18       Gilgeous-Alexander       15       59       74       32       0       87       53       1.6       24       6       26       32       12       0       37       25       1.5       22       13       12       1.1       12       26       Green, Quade       6       25       31       24       0.5       16       11       35																				
TOTALS         o-reb         d-reb         total         pf         fo         a         to         a/to         hipts         o-reb         d-reb         total         pf         fo         a         to         a/to         hipts           Knox, Kevin         16         97         113         46         1         33         52         0.6         25         6         38         44         19         0         9         18         0.5         21           Diallo, Hamidou         20         73         93         57         2         34         34         1.0         23         7         29         36         25         2         10         13         0.8         18           Gilgeous-Alexander         15         59         74         32         0         87         53         1.6         24         6         26         32         12         0         37         25         1.5         22           Washington, PJ         36         68         104         50         3         32         1.7         21         1         6         7         7         0         9         8         1.1         155 </td <td>Opponent</td> <td>497-123</td> <td>.4</td> <td>03 14</td> <td>44-517</td> <td>.279</td> <td>253-373</td> <td>.6/8</td> <td>1391</td> <td>69.6</td> <td>195-4</td> <td>/9</td> <td>.407</td> <td>45-195</td> <td>.231</td> <td>120-178</td> <td>.67</td> <td>4</td> <td>555</td> <td>69.4</td>	Opponent	497-123	.4	03 14	44-517	.279	253-373	.6/8	1391	69.6	195-4	/9	.407	45-195	.231	120-178	.67	4	555	69.4
TOTALS         o-reb         d-reb         total         pf         fo         a         to         a/to         hipts         o-reb         d-reb         total         pf         fo         a         to         a/to         hipts           Knox, Kevin         16         97         113         46         1         33         52         0.6         25         6         38         44         19         0         9         18         0.5         21           Diallo, Hamidou         20         73         93         57         2         34         34         1.0         23         7         29         36         25         2         10         13         0.8         18           Gilgeous-Alexander         15         59         74         32         0         87         53         1.6         24         6         26         32         12         0         37         25         1.5         22           Washington, PJ         36         68         104         50         3         32         1.7         21         1         6         7         7         0         9         8         1.1         155 </td <td></td>																				
Knox, Kevin       16       97       113       46       1       33       52       0.6       25       6       38       44       19       0       9       18       0.5       21         Diallo, Hamidou       20       73       93       57       2       34       34       1.0       23       7       29       36       25       2       10       13       0.8       18         Gilgeous-Alexander       15       59       74       32       0       87       53       1.6       24       6       26       32       12       0       37       25       1.5       22         Washington, PJ       36       68       104       50       3       42       41       1.0       22       13       25       38       22       1       13       12       1.1       22         Green, Quade       6       25       31       24       0       53       32       1.7       21       1       6       7       7       0       9       8       1.1       15         Richards, Nick       36       72       108       43       1       8       17       0.5<	TOTALO	۱.								I	Ι.									
Diallo, Hamidou       20       73       93       57       2       34       34       1.0       23       7       29       36       25       2       10       13       0.8       18         Gilgeous-Alexander       15       59       74       32       0       87       53       1.6       24       6       26       32       12       0       37       25       1.5       22         Washington, PJ       36       68       104       50       3       42       41       1.0       22       13       25       38       22       1       13       12       1.1       22         Green, Quade       6       25       31       24       0       53       32       1.7       21       1       6       7       7       0       9       8       1.1       15         Richards, Nick       36       72       108       43       1       8       17       0.5       25       8       22       30       14       1       1       6       0.2       12         Gabriel, Wenyen       34       81       115       58       2       13       24       0																		ć		
Gilgeous-Alexander       15       59       74       32       0       87       53       1.6       24       6       26       32       12       0       37       25       1.5       22         Washington, PJ       36       68       104       50       3       42       41       1.0       22       13       25       38       22       1       13       12       1.1       22         Green, Quade       6       25       31       24       0       53       32       1.7       21       1       6       7       7       0       9       8       1.1       15       5         Richards, Nick       36       72       108       43       1       8       17       0.5       25       8       22       30       14       1       1       6       0.2       12         Gabriel, Wenyen       34       81       115       58       2       13       24       0.5       16       11       35       46       30       2       3       11       0.3       11         Killeya-Jones, Sacha       33       36       69       42       0       8 <t< td=""><td></td><td></td><td></td><td></td><td></td><td></td><td></td><td></td><td></td><td></td><td></td><td></td><td></td><td></td><td></td><td></td><td></td><td></td><td></td><td></td></t<>																				
Washington, PJ       36       68       104       50       3       42       41       1.0       22       13       25       38       22       1       13       12       1.1       22         Green, Quade       6       25       31       24       0       53       32       1.7       21       1       6       7       7       0       9       8       1.1       15         Richards, Nick       36       72       108       43       1       8       17       0.5       25       8       22       30       14       1       1       6       0.2       12         Gabriel, Wenyen       34       81       115       58       2       13       24       0.5       16       11       35       46       30       2       3       11       0.3       11         Killeya-Jones, Sacha       33       36       69       42       0       8       14       0.6       9       12       14       26       19       0       4       8       0.5       7         Vanderbilt, Jarred       7       11       18       6       0       3       2       1.5<																				18
Green, Ouade       6       25       31       24       0       53       32       1.7       21       1       6       7       7       0       9       8       1.1       15         Richards, Nick       36       72       108       43       1       8       17       0.5       25       8       22       30       14       1       1       6       0.2       12         Gabriel, Wenyen       34       81       115       58       2       13       24       0.5       16       11       35       46       30       2       3       11       0.3       11         Killeya-Jones, Sacha       33       36       69       42       0       8       14       0.6       9       12       14       26       19       0       4       8       0.5       7         Vanderbilt, Jarred       7       11       18       6       0       3       2       1.5       6       7       11       18       6       0       3       2       1.5       6         Wynyard, Tai       6       8       14       8       0       0       3       0.0 <td< td=""><td>Gilgeous-Alexander</td><td></td><td></td><td></td><td></td><td></td><td></td><td></td><td></td><td></td><td></td><td></td><td></td><td></td><td></td><td></td><td></td><td></td><td></td><td>22</td></td<>	Gilgeous-Alexander																			22
Richards, Nick       36       72       108       43       1       8       17       0.5       25       8       22       30       14       1       1       6       0.2       12         Gabriel, Wenyen       34       81       115       58       2       13       24       0.5       16       11       35       46       30       2       3       11       0.3       11         Killeya-Jones, Sacha       33       36       69       42       0       8       14       0.6       9       12       14       26       19       0       4       8       0.5       7         Vanderbilt, Jarred       7       11       18       6       0       3       2       1.5       6       7       11       18       6       0       3       2       1.5       6       7       11       18       6       0       3       2       1.5       6       7       11       18       6       0       3       2       1.5       6       7       11       18       6       0       3       2       1.5       6         Wynyard, Tai       6       8       <	Washington, PJ	36	68	104	50	3	42	41	1.0	22	13	2	5 38	3 22	1	13	12		1.1	22
Gabriel, Wenyen       34       81       115       58       2       13       24       0.5       16       11       35       46       30       2       3       11       0.3       111         Killeya-Jones, Sacha       33       36       69       42       0       8       14       0.6       9       12       14       26       19       0       4       8       0.5       7         Vanderbilt, Jarred       7       11       18       6       0       3       2       1.5       6       7       11       18       6       0       3       2       1.5       6       7       11       18       6       0       3       2       1.5       6       7       11       18       6       0       3       2       1.5       6       7       11       18       6       0       3       2       1.5       6       7       11       18       6       0       3       2       1.5       6       7       11       18       6       0       3       2       1.5       6       0       0       0       0       0       0       0       0       <	Green, Quade	6	25	31	24	0	53	32	1.7	21	1		6	7 7	0	9	8		1.1	15
Gabriel, Wenyen       34       81       115       58       2       13       24       0.5       16       11       35       46       30       2       3       11       0.3       111         Killeya-Jones, Sacha       33       36       69       42       0       8       14       0.6       9       12       14       26       19       0       4       8       0.5       7         Vanderbilt, Jarred       7       11       18       6       0       3       2       1.5       6       7       11       18       6       0       3       2       1.5       6       7       11       18       6       0       3       2       1.5       6       7       11       18       6       0       3       2       1.5       6       7       11       18       6       0       3       2       1.5       6       7       11       18       6       0       3       2       1.5       6       7       11       18       6       0       3       2       1.5       6       0       0       0       0       0       0       0       0       <	Richards, Nick	36	72	108	43	1	8	17	0.5	25	8	2	2 30	) 14	1	1	6		0.2	12
Killeya-Jones, Sacha       33       36       69       42       0       8       14       0.6       9       12       14       26       19       0       4       8       0.5       7         Vanderbilt, Jarred       7       11       18       6       0       3       2       1.5       6       7       11       18       6       0       3       2       1.5       6       7       11       18       6       0       3       2       1.5       6       7       11       18       6       0       3       2       1.5       6       7       11       18       6       0       3       2       1.5       6       7       11       18       6       0       3       2       1.5       6         Wynyard, Tai       6       8       14       8       0       0       3       0.0       4       1       0       1       1       0       0       0       0       0       0       0       0       0       0       0       0       0       0       0       0       0       0       0       0       0       0       0       0 </td <td></td> <td>2</td> <td>3</td> <td></td> <td></td> <td></td> <td>11</td>															2	3				11
Vanderbilt, Jarred         7         11         18         6         0         3         2         1.5         6         7         11         18         6         0         3         2         1.5         6         7         11         18         6         0         3         2         1.5         6           Wynyard, Tai         6         8         14         8         0         0         3         0.0         4         1         0         1         1         0         0         0         0         0         0         0         0         0         0         0         0         0         0         0         0         0         0         0         0         0         0         0         0         0         0         0         0         0         0         0         0         0         0         0         0         0         0         0         0         0         0         0         0         0         0         0         0         0         0         0         0         0         0         0         0         0         0         0         0         0         0 <td></td> <td>7</td>																				7
Wynyard, Tai         6         8         14         8         0         0         3         0.0         4         1         0         1         1         0         0         0.0         0           Calipari, Brad         0         1         1         0         0         1         1         1         0         0         0         0         0         0         0         0         0         0         0         0         0         0         0         0         0         0         0         0         0         0         0         0         0         0         0         0         0         0         0         0         0         0         0         0         0         0         0         0         0         0         0         0         0         0         0         0         0         0         0         0         0         0         0         0         0         0         0         0         0         0         0         0         0         0         0         0         0         0         0         0         0         0         0         0         0 <td< td=""><td></td><td></td><td></td><td></td><td></td><td></td><td></td><td></td><td></td><td></td><td></td><td></td><td></td><td></td><td></td><td></td><td></td><td></td><td></td><td></td></td<>																				
Calipari, Brad       0       1       1       0       0       1       1       1.0       0       0       0       0       0       0       0       0       0       0       0       0       0       0       0       0       0       0       0       0       0       0       0       0       0       0       0       0       0       0       0       0       0       0       0       0       0       0       0       0       0       0       0       0       0       0       0       0       0       0       0       0       0       0       0       0       0       0       0       0       0       0       0       0       0       0       0       0       0       0       0       0       0       0       0       0       0       0       0       0       0       0       0       0       0       0       0       0       0       0       0       0       0       0       0       0       0       0       0       0       0       0       0       0       0       0       0       0       0																				
Pulliam, Dillon         0         0         0         0         0         0         0         0         0         0         0         0         0         0         0         0         0         0         0         0         0         0         0         0         0         0         0         0         0         0         0         0         0         0         0         0         0         0         0         0         0         0         0         0         0         0         0         0         0         0         0         0         0         0         0         0         0         0         0         0         0         0         0         0         0         0         0         0         0         0         0         0         0         0         0         0         0         0         0         0         0         0         0         0         0         0         0         0         0         0         0         0         0         0         0         0         0         0         0         0         0         0         0         0         0																				
David, Jonny         0         0         1         0         2         0.0         0           Totals         234         542         776         367         9         282         282         1.0         107         84         211         295         155         6         89         106         0.8         78											L		0 (	, U	0	U	U		0.0	U
Totals 234 542 776 367 9 282 282 1.0 107 84 211 295 155 6 89 106 0.8 78																				
												-								
Opponent 241 434 675 405 - 272 249 1.1 86 96 179 275 168 - 111 84 1.3 76																				
	Opponent	241	434	675	405	-	272	249	1.1	86	96	o 17	9 27	5 168	-	111	84		1.3	76



## 2017-18 Kentucky Men's Basketball Kentucky Team Game-by-Game (as of Jan 24, 2018) All games



### TEAM STATISTICS

				T-+-1	1		1	Euro de a	[		Daham		I							
<b>0</b>	<b>D</b> .	0		Total		3-Pointe		Free thr			Rebou			c		.,				
Opponent	Date	Score		fg-fga	pct	3fg-fga	pct	ft-fta	pct	off	def	tot	avg	pf	a	t/o	blk	stl	pts	avg
UTAH VALLEY	11/10/17	73-63	W	26-66	.394	5-15	.333	16-23	.696	18	20	38	38.0	18	17	14	8	11	73	73.0
VERMONT	11/12/17	73-69	W	26-56	.464	3-9	.333	18-23	.783	8	28	36	37.0	17	15	10	4	3	73	73.0
vs #4/3 Kansas	11/14/17	61-65	L	23-55	.418	3-13	.231	12-18	.667	10	29	39	37.7	20	14	18	10	7	61	69.0
ETSU	11/17/17	78-61	W	33-58	.569	9-16	.563	3-15	.200	13	27	40	38.2	20	17	22	8	6	78	71.2
TROY	11/20/17	70-62	W	26-59	.441	3-9	.333	15-23	.652	15	38	53	41.2	16	13	16	2	3	70	71.0
FORT WAYNE	11/22/17	86-67	W	33-55	.600	5-11	.455	15-24	.625	12	32	44	41.7	18	17	16	3	6	86	73.5
UIC	11/26/17	107-73	W	42-63	.667	4-12	.333	19-28	.679	10	27	37	41.0	19	22	15	7	6	107	78.3
HARVARD	12/2/17	79-70	W	26-56	.464	2-14	.143	25-30	.833	8	29	37	40.5	15	13	10	9	9	79	78.4
vs Monmouth	12/9/17	93-76	W	31-58	.534	7-19	.368	24-32	.750	14	30	44	40.9	18	20	19	8	7	93	80.0
RV/RV VIRGINIA TECH	12/16/17	93-86	W	33-68	.485	11-22	.500	16-24	.667	14	19	33	40.1	16	18	11	4	8	93	81.3
vs UCLA	12/23/17	75-83	L	29-68	.426	6-21	.286	11-16	.688	16	20	36	39.7	16	14	14	3	8	75	80.7
RV/RV LOUISVILLE	12/29/17	90-61	W	30-62	.484	6-13	.462	24-30	.800	12	32	44	40.1	19	13	11	5	5	90	81.5
GEORGIA	12/31/17	66-61	W	17-54	.315	5-16	.313	27-38	.711	15	27	42	40.2	23	10	9	6	8	66	80.3
at LSU	1/3/18	74-71	W	31-61	.508	5-12	.417	7-13	.538	10	25	35	39.9	10	13	14	3	6	74	79.9
at #23/22 Tennessee	01/06/18	65-76	L	24-52	.462	7-19	.368	10-16	.625	8	22	30	39.2	23	14	16	4	7	65	78.9
RV/RV TEXAS A&M	01/09/18	74-73	W	24-43	.558	4-12	.333	22-34	.647	7	21	28	38.5	18	10	12	2	5	74	78.6
at Vanderbilt	01/13/18	74-67	W	23-43	.535	3-10	.300	25-37	.676	9	26	35	38.3	19	11	11	7	3	74	78.3
at South Carolina	1/16/18	68-76	L	22-49	.449	1-11	.091	23-36	.639	6	29	35	38.1	32	7	16	5	5	68	77.7
FLORIDA	01/20/18	64-66	L	26-65	.400	4-17	.235	8-12	.667	16	33	49	38.7	17	13	17	4	4	64	77.0
MISSISSIPPI STATE	01/23/18	78-65	W	25-58	.431	5-14	.357	23-30	.767	13	28	41	38.8	13	11	11	5	7	78	77.1
Kentucky		1541		550-1149	.479	98-285	.344	343-502	.683	234	542	776	38.8	367	282	282	107	124	1541	77.1
Opponents		1391		497-1234	.403	144-517	.279	253-373	.678	241	434	675	33.8	405	272	249	67	125	1391	69.6

Games played: 20 Points/game: 77.1 FG Pct: 47.9 3FG Pct: 34.4 FT Pct: 68.3 Rebounds/game: 38.8 Assists/game: 14.1 Turnovers/game: 14.1 Assist/turnover ratio: 1.0 Steals/game: 6.2 Blocks/game: 5.4



## 2017-18 Kentucky Men's Basketball Kentucky Opponent Game-by-Game (as of Jan 24, 2018) All games



### **OPPONENT STATISTICS**

					I	2 Daint					Dahau		1							
Ownerset	Data	<b>C</b>		Total		3-Pointe		Free thre			Rebou						L. II.	- 44		
Opponent	Date	Score		fg-fga	pct	3fg-fga	pct	ft-fta	pct	off	def	tot	avg	pf	а	t/o	blk	stl	pts	avg
UTAH VALLEY	11/10/17	73-63	W	23-56	.411	5-18	.278	12-18	.667	16	23	39	39.0	20	12	20	8	8	63	63.0
VERMONT	11/12/17	73-69	W	26-58	.448	10-29	.345	7-13	.538	6	21	27	33.0	18	14	7	1	1	69	66.0
vs #4/3 Kansas	11/14/17	61-65	L	24-68	.353	8-28	.286	9-16	.563	18	21	39	35.0	15	17	11	2	12	65	65.7
ETSU	11/17/17	78-61	W	22-68	.324	8-31	.258	9-14	.643	19	18	37	35.5	19	14	16	2	8	61	64.5
TROY	11/20/17	70-62	W	23-64	.359	4-27	.148	12-16	.750	6	24	30	34.4	20	9	6	5	5	62	64.0
FORT WAYNE	11/22/17	86-67	W	24-60	.400	12-37	.324	7-14	.500	7	14	21	32.2	20	13	10	0	8	67	64.5
UIC	11/26/17	107-73	W	26-64	.406	5-18	.278	16-24	.667	15	18	33	32.3	22	7	21	6	7	73	65.7
HARVARD	12/2/17	79-70	W	23-62	.371	12-28	.429	12-17	.706	12	24	36	32.8	21	13	15	3	4	70	66.2
vs Monmouth	12/9/17	93-76	W	26-70	.371	10-29	.345	14-18	.778	16	18	34	32.9	21	20	15	2	10	76	67.3
RV/RV VIRGINIA TECH	12/16/17	93-86	W	32-55	.582	10-22	.455	12-17	.706	6	24	30	32.6	22	18	19	1	3	86	69.2
vs UCLA	12/23/17	75-83	L	29-61	.475	12-30	.400	13-15	.867	11	26	37	33.0	14	14	14	2	12	83	70.5
RV/RV LOUISVILLE	12/29/17	90-61	W	24-69	.348	3-25	.120	10-13	.769	13	24	37	33.3	25	10	11	5	3	61	69.7
GEORGIA	12/31/17	66-61	W	23-58	.397	2-21	.095	13-21	.619	14	24	38	33.7	26	10	15	3	2	61	69.0
at LSU	1/3/18	74-71	W	29-65	.446	6-24	.250	7-9	.778	10	24	34	33.7	14	14	11	5	6	71	69.1
at #23/22 Tennessee	01/06/18	65-76	L	25-55	.455	8-22	.364	18-24	.750	12	25	37	33.9	16	23	12	4	8	76	69.6
RV/RV TEXAS A&M	01/09/18	74-73	W	26-52	.500	7-21	.333	14-24	.583	10	17	27	33.5	25	14	12	5	4	73	69.8
at Vanderbilt	01/13/18	74-67	W	21-55	.382	6-25	.240	19-27	.704	12	18	30	33.3	23	11	7	4	6	67	69.6
at South Carolina	1/16/18	68-76	L	23-61	.377	5-23	.217	25-38	.658	14	26	40	33.7	27	11	9	1	7	76	70.0
FLORIDA	01/20/18	64-66	L	22-66	.333	6-30	.200	16-25	.640	14	24	38	33.9	14	12	7	4	6	66	69.8
MISSISSIPPI STATE	01/23/18	78-65	W	26-67	.388	5-29	.172	8-10	.800	10	21	31	33.8	23	16	11	4	5	65	69.6
Opponents		1391		497-1234	.403	144-517	.279	253-373	.678	241	434	675	33.8	405	272	249	67	125	1391	69.6
Kentucky		1541		550-1149	.479	98-285	.344	343-502	.683	234	542	776	38.8	367	282	282	107	124	1541	77.1

Games played: 20 Points/game: 69.6 FG Pct: 40.3 3FG Pct: 27.9 FT Pct: 67.8 Rebounds/game: 33.8 Assists/game: 13.6 Turnovers/game: 12.5 Assist/turnover ratio: 1.1 Steals/game: 6.3 Blocks/game: 3.4



## 2017-18 Kentucky Men's Basketball Kentucky Team High/Low Analysis (as of Jan 24, 2018) All games



## Kentucky - TEAM GAME HIGHS

POINTS	107		UIC (11/26/17)
	93		RV/RV VIRGINIA TECH (12/16/17)
	93		vs Monmouth (12/9/17)
	90		RV/RV LOUISVILLE (12/29/17)
	86		FORT WAYNE (11/22/17)
FIELD GOALS MADE	42		UIC (11/26/17)
	33		RV/RV VIRGINIA TECH (12/16/17)
	33		FORT WAYNE (11/22/17)
	33		ETSU (11/17/17)
FIELD GOAL ATTEMPTS	68		vs UCLA (12/23/17)
	68		RV/RV VIRGINIA TECH (12/16/17)
FIELD GOAL PERCENTAGE	.667	(42-63)	UIC (11/26/17)
	.600	(33-55)	FORT WAYNE (11/22/17)
3 PT FIELD GOALS MADE	11		RV/RV VIRGINIA TECH (12/16/17)
	9		ETSU (11/17/17)
3 PT FG ATTEMPTS	22		RV/RV VIRGINIA TECH (12/16/17)
	21		vs UCLA (12/23/17)
3 PT FG PERCENTAGE	.563	(9-16)	ETSU (11/17/17)
	.500	(11-22)	RV/RV VIRGINIA TECH (12/16/17)
FREE THROWS MADE	27		GEORGIA (12/31/17)
	25		at Vanderbilt (01/13/18)
	25		HARVARD (12/2/17)
FREE THROW ATTEMPTS	38		GEORGIA (12/31/17)
	37		at Vanderbilt (01/13/18)
FREE THROW PERCENTAGE	.833	(25-30)	HARVARD (12/2/17)
	.800	(24-30)	RV/RV LOUISVILLE (12/29/17)
REBOUNDS	53		TROY (11/20/17)
	49		FLORIDA (01/20/18)
ASSISTS	22		UIC (11/26/17)
	20		vs Monmouth (12/9/17)
STEALS	11		UTAH VALLEY (11/10/17)
	9		HARVARD (12/2/17)
BLOCKED SHOTS	10		vs #4/3 Kansas (11/14/17)
	9		HARVARD (12/2/17)
TURNOVERS	22		ETSU (11/17/17)
	19		vs Monmouth (12/9/17)
FOULS	32		at South Carolina (1/16/18)
	23		at #23/22 Tennessee (01/06/18)
	23		GEORGIA (12/31/17)



## 2017-18 Kentucky Men's Basketball Kentucky High/Low Analysis (as of Jan 24, 2018) All games



## Opponent - GAME HIGHS

POINTS	86		RV/RV VIRGINIA TECH (12/16/17)
	83		vs UCLA (12/23/17)
	76		at South Carolina (1/16/18)
	76		at #23/22 Tennessee (01/06/18)
	76		vs Monmouth (12/9/17)
FIELD GOALS MADE	32		RV/RV VIRGINIA TECH (12/16/17)
	29		at LSU (1/3/18)
	29		vs UCLA (12/23/17)
FIELD GOAL ATTEMPTS	70		vs Monmouth (12/9/17)
	69		RV/RV LOUISVILLE (12/29/17)
FIELD GOAL PERCENTAGE	.582	(32-55)	RV/RV VIRGINIA TECH (12/16/17)
	.500	(26-52)	RV/RV TEXAS A&M (01/09/18)
3 PT FIELD GOALS MADE	12		vs UCLA (12/23/17)
	12		HARVARD (12/2/17)
	12		FORT WAYNE (11/22/17)
3 PT FG ATTEMPTS	37		FORT WAYNE (11/22/17)
	31		ETSU (11/17/17)
3 PT FG PERCENTAGE	.455	(10-22)	RV/RV VIRGINIA TECH (12/16/17)
	.429	(12-28)	HARVARD (12/2/17)
FREE THROWS MADE	25	. ,	at South Carolina (1/16/18)
	19		at Vanderbilt (01/13/18)
FREE THROW ATTEMPTS	38		at South Carolina (1/16/18)
	27		at Vanderbilt (01/13/18)
FREE THROW PERCENTAGE	.867	(13-15)	vs UCLA (12/23/17)
	.800	(8-10)	MISSISSIPPI STATE (01/23/18)
REBOUNDS	40		at South Carolina (1/16/18)
	39		vs #4/3 Kansas (11/14/17)
	39		UTAH VALLEY (11/10/17)
ASSISTS	23		at #23/22 Tennessee (01/06/18)
	20		vs Monmouth (12/9/17)
STEALS	12		vs UCLA (12/23/17)
	12		vs #4/3 Kansas (11/14/17)
BLOCKED SHOTS	8		UTAH VALLEY (11/10/17)
	6		UIC (11/26/17)
TURNOVERS	21		UIC (11/26/17)
	20		UTAH VALLEY (11/10/17)
FOULS	27		at South Carolina (1/16/18)
	26		GEORGIA (12/31/17)



## 2017-18 Kentucky Men's Basketball Kentucky High/Low Analysis (as of Jan 24, 2018) All games



## Kentucky - GAME LOWS

POINTS	61		vs #4/3 Kansas (11/14/17)
	64		FLORIDA (01/20/18)
	65		at #23/22 Tennessee (01/06/18)
	66		GEORGIA (12/31/17)
	68		at South Carolina (1/16/18)
FIELD GOALS MADE	17		GEORGIA (12/31/17)
	22		at South Carolina (1/16/18)
FIELD GOAL ATTEMPTS	43		RV/RV TEXAS A&M (01/09/18)
	43		at Vanderbilt (01/13/18)
FIELD GOAL PERCENTAGE	.315	(17-54)	GEORGIA (12/31/17)
	.394	(26-66)	UTAH VALLEY (11/10/17)
3 PT FIELD GOALS MADE	.071	(20 00)	at South Carolina (1/16/18)
	2		HARVARD (12/2/17)
3 PT FG ATTEMPTS	9		VERMONT (11/12/17)
	9		TROY (11/20/17)
3 PT FG PERCENTAGE	.091	(1-11)	at South Carolina (1/16/18)
STITUTEROEMINGE	.143	(2-14)	HARVARD (12/2/17)
FREE THROWS MADE	3	(2 17)	ETSU (11/17/17)
	5 7		at LSU (1/3/18)
FREE THROW ATTEMPTS	12		FLORIDA (01/20/18)
	12		at LSU (1/3/18)
FREE THROW PERCENTAGE	.200	(3-15)	ETSU (11/17/17)
	.538	(7-13)	at LSU (1/3/18)
REBOUNDS	28	(7 13)	RV/RV TEXAS A&M (01/09/18)
REDGONDS	30		at #23/22 Tennessee (01/06/18)
ASSISTS	7		at South Carolina (1/16/18)
1001010	, 10		GEORGIA (12/31/17)
	10		RV/RV TEXAS A&M (01/09/18)
STEALS	3		VERMONT (11/12/17)
STERES	3		TROY (11/20/17)
	3		at Vanderbilt (01/13/18)
BLOCKED SHOTS	2		TROY (11/20/17)
	2		RV/RV TEXAS A&M (01/09/18)
TURNOVERS	9		GEORGIA (12/31/17)
	10		VERMONT (11/12/17)
	10		HARVARD (12/2/17)
FOULS	10		at LSU (1/3/18)
	13		MISSISSIPPI STATE (01/23/18)
	15		



## 2017-18 Kentucky Men's Basketball Kentucky High/Low Analysis (as of Jan 24, 2018) All games



## Opponent - GAME LOWS

POINTS	61		ETSU (11/17/17)
	61		RV/RV LOUISVILLE (12/29/17)
	61		GEORGIA (12/31/17)
	62		TROY (11/20/17)
	63		UTAH VALLEY (11/10/17)
FIELD GOALS MADE	21		at Vanderbilt (01/13/18)
	22		ETSU (11/17/17)
	22		FLORIDA (01/20/18)
FIELD GOAL ATTEMPTS	52		RV/RV TEXAS A&M (01/09/18)
TIELD GOAL ATTEMITS	55		RV/RV VIRGINIA TECH (12/16/17)
	55		at #23/22 Tennessee (01/06/18)
	55		at Vanderbilt (01/13/18)
FIELD GOAL PERCENTAGE	.324	(22-68)	ETSU (11/17/17)
TIEED GOAL FERCENTAGE	.324	(22-00)	FLORIDA (01/20/18)
3 PT FIELD GOALS MADE	.333	(22-00)	GEORGIA (12/31/17)
3 FTTTEED GOALS MADE	3		RV/RV LOUISVILLE (12/29/17)
3 PT FG ATTEMPTS	18		UTAH VALLEY (11/10/17)
3 FT FG ATTEMFT3	18		UIC (11/26/17)
3 PT FG PERCENTAGE	.095	(2-21)	GEORGIA (12/31/17)
3 PT FG PERCENTAGE	.095	(3-25)	RV/RV LOUISVILLE (12/29/17)
FREE THROWS MADE		(3-20)	VERMONT (11/12/17)
FREE THROWS MADE	7 7		FORT WAYNE (11/12/17)
	7		at LSU (1/3/18)
FREE THROW ATTEMPTS	9		at LSU (1/3/18)
FREE THROW ATTEMPTS	10		MISSISSIPPI STATE (01/23/18)
FREE THROW PERCENTAGE	.500	(7 1 4)	· · ·
FREE THROW PERCENTAGE		(7-14)	FORT WAYNE (11/22/17)
	.538	(7-13)	VERMONT (11/12/17)
REBOUNDS	21		FORT WAYNE (11/22/17)
	27		VERMONT (11/12/17)
ACCICTC	27		RV/RV_TEXAS A&M (01/09/18)
ASSISTS	7		UIC (11/26/17)
CTEN C	9		TROY (11/20/17)
STEALS	1		VERMONT (11/12/17)
	2		GEORGIA (12/31/17)
BLOCKED SHOTS	0		FORT WAYNE (11/22/17)
	1		VERMONT (11/12/17)
	1		RV/RV VIRGINIA TECH (12/16/17)
	1		at South Carolina (1/16/18)
TURNOVERS	6		TROY (11/20/17)
	7		VERMONT (11/12/17)
	7		at Vanderbilt (01/13/18)
	7		FLORIDA (01/20/18)
FOULS	14		vs UCLA (12/23/17)
	14		at LSU (1/3/18)
	14		FLORIDA (01/20/18)



## 2017-18 Kentucky Men's Basketball Kentucky Player High/Low Analysis (as of Jan 24, 2018) All games



## Kentucky - INDIVIDUAL GAME HIGHS

Points	25		Knox, Kevin vs UIC (11/26/17)
	25		Richards, Nick vs Fort Wayne (11/22/17)
	24		Gilgeous-Alexander vs RV/RV LOUISVILLE (12/29/17)
	23		Diallo, Hamidou vs Monmouth (12/9/17)
	22		Washington, PJ vs Mississippi State (01/23/18)
	22		Gilgeous-Alexander at Vanderbilt (01/13/18)
Field Goals Made	9		Gilgeous-Alexander vs RV/RV LOUISVILLE (12/29/17)
	9		Knox, Kevin vs UIC (11/26/17)
	9		Richards, Nick vs Fort Wayne (11/22/17)
	9		Green, Quade vs ETSU (11/17/17)
Field Goal Att.	18		Diallo, Hamidou vs UCLA (12/23/17)
	16		Knox, Kevin at South Carolina (1/16/18)
	16		Gilgeous-Alexander at LSU (1/3/18)
	16		Gilgeous-Alexander vs RV/RV LOUISVILLE (12/29/17)
	16		Diallo, Hamidou vs RV/RV Virginia Tech (12/16/17)
	16		Diallo, Hamidou vs Harvard (12/2/17)
	16		Diallo, Hamidou vs Itah Valley (11/10/17)
FG Pct (min 5 made)	1.000	(5-5)	Knox, Kevin vs RV/RV TEXAS A&M (01/09/18)
	.900	(9-10)	Richards, Nick vs Fort Wayne (11/22/17)
3-Point FG Made	. 700	(7-10)	Knox, Kevin vs Mississippi State (01/23/18)
5-1 Olifer O Made	4		Diallo, Hamidou vs RV/RV Virginia Tech (12/16/17)
	4		Knox, Kevin vs ETSU (11/17/17)
3-Point FG Att.	8		Knox, Kevin at South Carolina (1/16/18)
5-1 Unit 1 O Att.	7		Green, Quade at #23/22 Tennessee (01/06/18)
	7		Diallo, Hamidou vs RV/RV Virginia Tech (12/16/17)
	7		Knox, Kevin vs Harvard (12/2/17)
	7		Knox, Kevin vs Halvald (12/2/17) Knox, Kevin vs ETSU (11/17/17)
3-Pt FG Pct (min 2 made)	1.000	(4-4)	Knox, Kevin vs Erső (11/17/17) Knox, Kevin vs Mississippi State (01/23/18)
5-FTTGFCt(min 2 made)	1.000	(2-2)	Knox, Kevin vs Mississippi State (01/23/10) Knox, Kevin vs RV/RV TEXAS A&M (01/09/18)
Free Throws Made	1.000	(2-2)	Gilgeous-Alexander vs Georgia (12/31/17)
	12		Washington, PJ vs Mississippi State (01/23/18)
Free Throw Att.	14		Washington, PJ vs Mississippi State (01/23/18)
The Thow All.	13		Gilgeous-Alexander vs Georgia (12/31/17)
FT Pct (min 3 made)	1.000	(9-9)	Washington, PJ vs Monmouth (12/9/17)
	1.000	(8-8)	Gilgeous-Alexander vs Harvard (12/2/17)
	1.000	(7-7)	Knox, Kevin at Vanderbilt (01/13/18)
	1.000	(7-7)	Richards, Nick vs Fort Wayne (11/22/17)
	1.000	(6-6)	Washington, PJ vs RV/RV LOUISVILLE (12/29/17)
	1.000	(4-4)	Gilgeous-Alexander vs Mississippi State (01/23/18)
	1.000	(4-4)	Green, Quade vs Mississippi State (01/23/18)
	1.000	(4-4)	Knox, Kevin at #23/22 Tennessee (01/06/18)
	1.000	(4-4)	Knox, Kevin vs Harvard (12/2/17)
	1.000	(4-4)	Knox, Kevin vs Vermont (11/12/17)
	1.000	(4-4)	Killeya-Jones, Sacha vs Vermont (11/12/17)
	1.000	(4-4)	Green, Quade vs Utah Valley (11/10/17)
	1.000	(3-3)	Gilgeous-Alexander at LSU (1/3/18)
	1.000	(3-3)	Washington, PJ vs UCLA (12/23/17)
	1.000	(3-3)	Diallo, Hamidou vs UIC (11/26/17)
Rebounds	15	(0.0)	Richards, Nick vs Fort Wayne (11/22/17)
	13		Gabriel, Wenyen vs Utah Valley (11/10/17)
Assists	9		Gilgeous-Alexander vs Monmouth (12/9/17)
	6		Gilgeous-Alexander vs Mississippi State (01/23/18)
	6		Gilgeous-Alexander vs Florida (01/20/18)
			J

	6	Gilgeous-Alexander at Vanderbilt (01/13/18)
	6	Gilgeous-Alexander at #23/22 Tennessee (01/06/18)
	6	Gilgeous-Alexander vs UIC (11/26/17)
	6	Gilgeous-Alexander vs ETSU (11/17/17)
Steals	4	Gilgeous-Alexander vs Erso (11/17/17) Gilgeous-Alexander vs Fort Wayne (11/22/17)
Jicais	4	Gilgeous-Alexander vs Fort Wayne (11/2/17)
	4	Knox, Kevin vs Utah Valley (11/10/17)
Blocked Shots		Washington, PJ vs Monmouth (12/9/17)
DIUCKEU SITUIS	4	<b>o i i</b>
Turneware	4	Washington, PJ vs #4/3 Kansas (11/14/17)
Turnovers	,	Knox, Kevin vs Monmouth (12/9/17)
	6	Gilgeous-Alexander at South Carolina (1/16/18)
	6	Knox, Kevin vs ETSU (11/17/17)
	6	Washington, PJ vs ETSU (11/17/17)
	6	Gilgeous-Alexander vs #4/3 Kansas (11/14/17)
Fouls	5	Diallo, Hamidou at South Carolina (1/16/18)
	5	Gabriel, Wenyen at South Carolina (1/16/18)
	5	Richards, Nick at South Carolina (1/16/18)
	5	Gabriel, Wenyen at #23/22 Tennessee (01/06/18)
	5	Diallo, Hamidou at #23/22 Tennessee (01/06/18)
	5	Washington, PJ vs Georgia (12/31/17)
	5	Knox, Kevin vs RV/RV LOUISVILLE (12/29/17)
	5	Washington, PJ vs Harvard (12/2/17)
	5	Washington, PJ vs ETSU (11/17/17)
Minutes	39	Knox, Kevin at South Carolina (1/16/18)
	39	Gilgeous-Alexander at Vanderbilt (01/13/18)
	39	Diallo, Hamidou at Vanderbilt (01/13/18)
	39	Gilgeous-Alexander vs RV/RV TEXAS A&M (01/09/18)
	38	Washington, PJ at Vanderbilt (01/13/18)
	38	Gilgeous-Alexander at #23/22 Tennessee (01/06/18)



## 2017-18 Kentucky Men's Basketball Kentucky Opponent High/Low Analysis (as of Jan 24, 2018) All games



## OPPONENT INDIVIDUAL GAME HIGHS

Points	27		SILVA, Chris at South Carolina (1/16/18)
	25		Towns, Seth vs Harvard (12/2/17)
	24		Duop Reath at LSU (1/3/18)
	21		Davis, Tyler vs RV/RV TEXAS A&M (01/09/18)
	20		ROBERSON, Jeff at Vanderbilt (01/13/18)
	20		Schofield, Admiral at #23/22 Tennessee (01/06/18)
	20		Wilkes, Kris vs UCLA (12/23/17)
	20		Holiday, Aaron vs UCLA (12/23/17)
	20		Hill, Ahmed vs RV/RV Virginia Tech (12/16/17)
Field Goals Made	11		Duop Reath at LSU (1/3/18)
	9		SILVA, Chris at South Carolina (1/16/18)
Field Goal Att.	18		Mykhailiuk, Svi vs #4/3 Kansas (11/14/17)
	17		SILVA, Chris at South Carolina (1/16/18)
	17		Duop Reath at LSU (1/3/18)
FG Pct (min 5 made)	1.000	(5-5)	Azubuike, Udoka vs #4/3 Kansas (11/14/17)
	.875	(7-8)	Jurkin, Peter vs ETSU (11/17/17)
3-Point FG Made	.075	(70)	Towns, Seth vs Harvard (12/2/17)
	5		Hill, Ahmed vs RV/RV Virginia Tech (12/16/17)
	5		Konchar, John vs Fort Wayne (11/22/17)
3-Point FG Att.	11		HAMMOND, DEION vs Monmouth (12/9/17)
J-I UIIII I U All.	11		Harrell, Kason vs Fort Wayne (11/22/17)
3-Pt FG Pct (min 2 made)	1.000	(2-2)	Ali, Prince vs UCLA (12/23/17)
5-FTT G FCT (IIIII Z IIIdue)	.857	(6-7)	Towns, Seth vs Harvard (12/2/17)
Free Throws Made	.037	(0-7)	SILVA, Chris at South Carolina (1/16/18)
FIEE THIOWS MADE	7		Hudson, Jalen vs Florida (01/20/18)
Free Throw Att.	13		SILVA, Chris at South Carolina (1/16/18)
THEE THIOW ALL.	10		Hudson, Jalen vs Florida (01/20/18)
	10		Dixson, Dikembe vs UIC (11/26/17)
FT Pct (min 3 made)	1.000	(6-6)	ROBERSON, Jeff at Vanderbilt (01/13/18)
T T F CL (IIIII 5 IIIdue)	1.000	(5-5)	FISHER-DAVIS, Matthew at Vanderbilt (01/13/18)
	1.000	(4-4)	Davis, Tyler vs RV/RV TEXAS A&M (01/09/18)
	1.000	(4-4)	Bowden, Jordan at #23/22 Tennessee (01/06/18)
	1.000	(4-4)	Tremont Waters at LSU (1/3/18)
	1.000	(4-4)	Adel, Deng vs RV/RV_LOUISVILLE (12/29/17)
	1.000	(4-4)	Holiday, Aaron vs UCLA (12/23/17)
	1.000	(4-4)	SEABORN,MICAH vs Monmouth (12/9/17)
	1.000	(4-4)	Robinson, Clint vs UIC (11/26/17)
	1.000	(4-4)	Toolson, Jake vs Utah Valley (11/10/17)
	1.000	(3-3)	Person, Wesley vs Troy (11/20/17)
Rebounds	12	(3 3)	Maten, Yante vs Georgia (12/31/17)
Rebounds	11		Duop Reath at LSU (1/3/18)
	11		Tremont Waters at LSU (1/3/18)
	11		Spalding, Ray vs RV/RV_LOUISVILLE (12/29/17)
	11		Welsh, Thomas vs UCLA (12/23/17)
	11		Clarke, Chris vs RV/RV Virginia Tech (12/16/17)
Assists	9		Robinson, Justin vs RV/RV Virginia Tech (12/16/17)
	8		Chiozza, Chris vs Florida (01/20/18)
	8		Holiday, Aaron vs UCLA (12/23/17)
Steals	4		Schofield, Admiral at #23/22 Tennessee (01/06/18)
	3		BOOKER, Frank at South Carolina (1/16/18)
	3		KOTSAR, Maik at South Carolina (1/16/18)
	3		Welsh, Thomas vs UCLA (12/23/17)
	3		SALNAVE,RAY vs Monmouth (12/9/17)
	5		

	3	TILGHMAN, AUSTIN vs Monmouth (12/9/17)
	3	Konchar, John vs Fort Wayne (11/22/17)
	3	Long, Jermaine vs ETSU (11/17/17)
	3	Vick, Lagerald vs #4/3 Kansas (11/14/17)
	3	Newman, Malik vs #4/3 Kansas (11/14/17)
Blocked Shots	5	Manyang, Akolda vs Utah Valley (11/10/17)
	3	Holman, Aric vs Mississippi State (01/23/18)
	3	Odiase, Tai vs UIC (11/26/17)
	3	Hicks, Alex vs Troy (11/20/17)
Turnovers	7	Holiday, Aaron vs UCLA (12/23/17)
	5	Blount, Jordan vs UIC (11/26/17)
	5	Bradford, Desonta vs ETSU (11/17/17)
	5	Graham, Devonte' vs #4/3 Kansas (11/14/17)
Fouls	5	Stapleton, Xavian vs Mississippi State (01/23/18)
	5	HAASE, Felipe at South Carolina (1/16/18)
	5	Jackson II, William vs Georgia (12/31/17)
	5	Mahmoud, Anas vs RV/RV LOUISVILLE (12/29/17)
	5	Blackshear, Kerry vs RV/RV Virginia Tech (12/16/17)
	5	Blount, Jordan vs UIC (11/26/17)
	5	Ottey, Marcus vs UIC (11/26/17)



## 2017-18 Kentucky Men's Basketball Kentucky Team Game-by-Game Comparison (as of Jan 24, 2018) All games



Opponent	1st	2nd	Score	Mar	Total FG	FG Pct	3-Pointers	3FG Pct	Free Throws	FT Pct	Rebou	unds	Assist	T/Over	Block	Steal	Fouls
UTAH VALLEY	25/34	48/29	73-63	+10	26-66/23-56	.394/.411	5-15/5-18	.333/.278	16-23/12-18	.696/.667	38/39	(1)	17/12	14/20	8/8	11/8	18/20
VERMONT	36/24	37/45	73-69	+4	26-56/26-58	.464/.448	3-9/10-29	.333/.345	18-23/7-13	.783/.538	36/27	+9	15/14	10/7	4/1	3/1	17/18
#4/3 Kansas	33/34	28/31	61-65	(4)	23-55/24-68	.418/.353	3-13/8-28	.231/.286	12-18/9-16	.667/.563	39/39	-	14/17	18/11	10/2	7/12	20/15
ETSU	36/30	42/31	78-61	+17	33-58/22-68	.569/.324	9-16/8-31	.563/.258	3-15/9-14	.200/.643	40/37	+3	17/14	22/16	8/2	6/8	20/19
TROY	41/25	29/37	70-62	+8	26-59/23-64	.441/.359	3-9/4-27	.333/.148	15-23/12-16	.652/.750	53/30	+23	13/9	16/6	2/5	3/5	16/20
FORT WAYNE	45/37	41/30	86-67	+19	33-55/24-60	.600/.400	5-11/12-37	.455/.324	15-24/7-14	.625/.500	44/21	+23	17/13	16/10	3/0	6/8	18/20
UIC	52/35	55/38	107-73	+34	42-63/26-64	.667/.406	4-12/5-18	.333/.278	19-28/16-24	.679/.667	37/33	+4	22/7	15/21	7/6	6/7	19/22
HARVARD	42/37	37/33	79-70	+9	26-56/23-62	.464/.371	2-14/12-28	.143/.429	25-30/12-17	.833/.706	37/36	+1	13/13	10/15	9/3	9/4	15/21
Monmouth	54/31	39/45	93-76	+17	31-58/26-70	.534/.371	7-19/10-29	.368/.345	24-32/14-18	.750/.778	44/34	+10	20/20	19/15	8/2	7/10	18/21
RV/RV VIRGINIA TECH	41/47	52/39	93-86	+7	33-68/32-55	.485/.582	11-22/10-22	.500/.455	16-24/12-17	.667/.706	33/30	+3	18/18	11/19	4/1	8/3	16/22
UCLA	39/39	36/44	75-83	(8)	29-68/29-61	.426/.475	6-21/12-30	.286/.400	11-16/13-15	.688/.867	36/37	(1)	14/14	14/14	3/2	8/12	16/14
RV/RV LOUISVILLE	41/27	49/34	90-61	+29	30-62/24-69	.484/.348	6-13/3-25	.462/.120	24-30/10-13	.800/.769	44/37	+7	13/10	11/11	5/5	5/3	19/25
GEORGIA	26/27	40/34	66-61	+5	17-54/23-58	.315/.397	5-16/2-21	.313/.095	27-38/13-21	.711/.619	42/38	+4	10/10	9/15	6/3	8/2	23/26
LSU	31/36	43/35	74-71	+3	31-61/29-65	.508/.446	5-12/6-24	.417/.250	7-13/7-9	.538/.778	35/34	+1	13/14	14/11	3/5	6/6	10/14
#23/22 Tennessee	37/29	28/47	65-76	(11)	24-52/25-55	.462/.455	7-19/8-22	.368/.364	10-16/18-24	.625/.750	30/37	(7)	14/23	16/12	4/4	7/8	23/16
RV/RV TEXAS A&M	37/35	37/38	74-73	+1	24-43/26-52	.558/.500	4-12/7-21	.333/.333	22-34/14-24	.647/.583	28/27	+1	10/14	12/12	2/5	5/4	18/25
Vanderbilt	36/27	38/40	74-67	+7	23-43/21-55	.535/.382	3-10/6-25	.300/.240	25-37/19-27	.676/.704	35/30	+5	11/11	11/7	7/4	3/6	19/23
South Carolina	37/34	31/42	68-76	(8)	22-49/23-61	.449/.377	1-11/5-23	.091/.217	23-36/25-38	.639/.658	35/40	(5)	7/11	16/9	5/1	5/7	32/27
FLORIDA	31/33	33/33	64-66	(2)	26-65/22-66	.400/.333	4-17/6-30	.235/.200	8-12/16-25	.667/.640	49/38	+11	13/12	17/7	4/4	4/6	17/14
MISSISSIPPI STATE	38/36	40/29	78-65	+13	25-58/26-67	.431/.388	5-14/5-29	.357/.172	23-30/8-10	.767/.800	41/31	+10	11/16	11/11	5/4	7/5	13/23

Note: Game totals are displayed in the format TEAM/OPPONENT for each category