

# 2017-18 SCHEDULE

Nover	nber 2017			
10	SACRAMENTO ST	ATE (N1)	SECN+	W, 101-70
12	<b>GARDNER-WEBB</b>	(N1)	SECN+	W, 72-34
16	at Montana			W, 71-54
19	at Washington Sta	ate Pac-	12.com	W, 73-68
22	MOREHEAD STAT	E (N1)	SECN+	W, 86-53
26	MARSHALL		SECN+	W, 69-39
30	at #9/9 Baylor^	FoxColleg	eSports	L, 63-90

#### December 2017

03	TENNESSEE TECH	SECN+	W, 82-54
05	EVANSVILLE	SECN+	W, 100-62
80	at Florida Gulf Coast	ESPN3	L, 70-64
10	at Miami (Fla.)	ACCN Extra	L, 54-65
17	#3/4 LOUISVILLE SE	C NETWORK	L, 87-63
21	#24/RV CAL SE	C NETWORK	L, 62-52
28	at Middle Tennessee		L, 62-57
31	#7/7 TENNESSEE*I SE	CNFTWORK	1 63-49

#### January 2018

04	at #19/19 Texas A&M*	SEC Network	L, 74-70
07	GEORGIA*	SECN+	2 P.M.
11	at Florida*	SECN+	7 p.m.
15	at Vanderbilt*	SEC Network	7 p.m.
21	<b>SOUTH CAROLINA*!</b>	ESPNU	NOON
25	ALABAMA*	SECN+	7 P.M.
29	at Arkansas*	SEC Network	7 p.m.

#### February 2018

	,		
01	AUBURN*	SECN+	7 P.M.
04	LSU*!	SEC NETWORK	NOON
80	at Missouri*	SEC Network	9 p.m.
11	at Mississippi State	* ESPNU	2 p.m.
15	ARKANSAS*	SECN+	7 P.M.
18	at South Carolina*	SEC Network	3 p.m.
22	at Ole Miss*	SEC Network	8:30 p.m.
25	MISSISSIPPI STATI	E*ESPNU/ESPN2	12/4 P.M.

# March 2018

28-4	SEC Tournament (N2)	TBA
16-19	NCAA First & Second Rounds (N3)	TBA
23-26	NCAA Regionals (N4)	TBA

#### April 2018

30-1 NCAA Final Four (N5) TBA

All Times Eastern (ET); \* denotes SEC game; ^ denotes Big 12/ SEC Challenge; ! denotes game played at Rupp Arena; N1 -Matthew Mitchell Classic (multi-team event) - Morehead, Ky. (Johnson Arena); Lexington, Ky. (Memorial Coliseum); N2 - SEC Tournament - Nashville, Tenn. (Bridgestone Arena); N3 - NCAA First & Second Rounds - TBD; N4 - NCAA Regionals - Albany, N.Y. (Times Union Center), Kansas City, Mo. (Sprint Center), Lexington, Ky. (Rupp Arena), Spokane, Wash. (Veterans Memorial Arena); N5 – NCAA Final Four – Columbus, Ohio

# #BelieveInBlue

#### **TELEVISION - SEC Network+**

Play-by-Play Jeff Piecoro Christi Thomas Color Analyst

**RADIO - UK Sports Network** 

Play-by-Play Darren Headrick

ONLINE - ESPN3.com

#### LIVE GAME STATS ON YOUR LAPTOP!

kentucky.statbroadcast.com (home games only) Passcode: ukwbb

#### **TICKETS**

Tickets are available on ukathletics.com/tickets





SOCIAL MEDIA @KentuckyWBB





# Kentucky Wildcats vs. Georgia Bulldogs

Sunday, Jan. 7, 2018 · 2 p.m. ET · SEC Network+ Lexington, Ky. - Memorial Coliseum (8,000)

UK Media Relations · (859) 257-3838 · www.ukathletics.com

Kentucky WBB Contacts: Evan Crane (wesley.crane@uky.edu) and Karlie Kinneer (karlie.kinneer@uky.edu)

#### **KENTUCKY**

Record: 8-8 (0-2 SEC) **H**: 6-3 | **A**: 2-5 | **N**: 0-0 Ranking: not ranked **RPI**: 91

Last Game: L, 74-70 vs. No. 19 Georgia on Jan. 4

Coach: Matthew Mitchell (Mississippi St, 1995) Overall: 279-137 (.670) (13th season) at UK: 249-108 (.697) (11th season)

#### **GEORGIA**

Record: 13-2 (1-1 SEC) H: 8-2 | A: 5-0 | N: 0-0 Ranking: not ranked **RPI:** 39

Last Game: W, 81-52 at Vanderbilt, Jan. 4



Coach: Joni Taylor (Alabama, 2002) **Overall:** 50-27 (.649) (Third season) at UGA: 50-27 (.649) (Third season)

# **QUICK NOTES**

- Kentucky is in its 44th season of varsity women's basketball with a 791-523 (.601) all-time record.
- The Wildcats have had great success in Memorial Coliseum, sitting at 436-154 (.738) overall in the historic building, including a 146-25 (.853) mark under head coach Matthew Mitchell.
- UK enters Sunday's game on a seven-game losing streak after falling on the road at Florida Gulf Coast, Miami (Fla.), Middle Tennessee (who have both been receiving votes this season) and No. 19 Texas A&M, and home setbacks vs. No. 3 Louisville, No. 7 Tennessee and No. 24 Cal.
- · All eight of Kentucky's losses this season have come to teams that have been ranked or receiving votes in the national rankings. Five of the eight losses have come to top-25 teams, while the other three losses have come on the road at some tough environments.
- Kentucky is the only team in the SEC to play six non-conference true road games this season.
- This game ends a eight-game stretch against opponents who are have been ranked/receiving votes this season. The stretch includes at FGCU (rv), at Miami (rv), vs. No. 3/4 Louisville, No. 24/rv Cal, at MTSU (rv), vs. No. 7/7 Tennessee, at No. 19/19 Texas A&M and vs. Gerogia (rv). UK is 0-5 vs. ranked foes this season, falling to Baylor, UofL, Cal, Tennessee and Texas A&M.
- UK is in rebuilding mode this season after losing 33.6 of the it's 70.9 points scored from last season with the loss of All-America honorees Makayla Epps and Evelyn Akhator. UK lost 47.4% of its scoring, 42.0% of its rebounding, 49.7% of its made field goals, and 35.3% of its assists.
- The Wildcats are relying on five newcomers including four true freshmen to replace that production. The five newcomers are a part of a top-20 recruiting class last year by Mitchell and Co. but UK got thin in the post prior to the start of the season with the loss of Anyagaligbo.











**MACI MORRIS** Jr. Pineville, Ky.

- Has started every game of her UK career, averaging 11.4 points per game in her career.
- Posted five games of 20+ this season, including 22 at top-20 ranked Baylor and Texas A&M.
- Team leader in career 3s hit with 141, ranking seventh most in program history.
- #20 **DORIE HARRISON** F 6-3 Fr. Nashville. Tenn.
- Started in season opener vs. Sac. State with 10 points, nine rebounds and three assists.
- Had nine points and eight rebounds in Kentucky's win at Montana, adding and assist.
- Gifted rebounder and shows great focus and intensity on the defensive end.

#### **MAKENZIE CANN** G 6-1 Sr. Lawrenceburg, Ky.

- Shined in season opener with 17 points and six rebounds, hitting four 3s.
- Had back-to-back double-doubles with 15 points and 10 rebounds vs. Wash. State and MSU.
- Has hit a 3-pointer in every game but two this year, including three or more in three games.

#### TAYLOR MURRAY G 5-6 Jr.

- Led all scorers with 22 points, five rebounds and three assists in opener vs. Sac. State.
- Third career double-double against Montana with 18 points, 12 rebounds and 3 assists.
- Incredible line vs. Wash. State with 13 points, seven rebounds, eight assists and four steals.

#### Sr. Reynoldsburg, Ohio

- Recorded a double-double at Miami (Fla.) with 11 points and a career-high 12 boards.
- First career double-double vs. Marshall with career-high 19 points and 10 rebounds.
- Has five or more rebounds in every game but one this season, including 7+ in 12 games.

# **TELEVISION CHART**



6-0 - Jr. Bowling Green, Ky. (Warren Central HS)



PAIGE POFFENBERGER GUARD

5-8 - Soph. Morgantown, W.Va. (Morgantown HS)



KEKE MCKINNEY FORWARD

Knoxville, Tenn. (Fulton HS)



**MACI MORRIS** GUARD

Pineville, Ky. (Bell County HS)



GUARD

Brooklyn, N.Y. (Chipley HS/Gulf Coast St. JC)



Columbus, Ga. (Columbus HS)



JESSICA HARDIN GUARD

5-8 - R-Sr. Monticello, Ky. (Wayne County HS/ Bellarmine)



CENTER

Nashville, Tenn. (Hillsboro HS)



OGECHI ANYAGALIGBO FORWARD

Miami, Fla. (Miami County Day HS/ Stony Brook)



MAKENZIE CANN GUARD

Lawrenceburg, Ky. (Anderson County HS/ Cincinnati)



KAMERON ROACH GUARD

Hopkins, S.C. (Lower Richland HS)



**TAYLOR MURRAY** GUARD

Odenton, Md. (Annapolis Area Christian HS)

# **COACHING STAFF**



GUARD

5-6 - Soph. Memphis, Tenn. (Houston HS)



FORWARD

Reynoldsburg, Ohio (Reynoldsburg HS)



**MATTHEW MITCHELL** HEAD COACH

llth Louisville, Miss. (Mississippi State, '95)



ASSOCIATE HEAD COACH

(6th overall at UK) LaGrange, Ky. (Tennessee, '99, '01)



**NIYA BUTTS** ASSISTANT COACH

2nd (7th overall at UK) Americus, Ga. (Tennessee, '00/TTU, '02)



LIN DUNN ASSISTANT COACH

Dresden, Tenn. (UT Martin, '69)

# PRONUNCIATION GUIDE

# 2017-18 KENTUCKY WBB ROSTER

NUMERICAL						
No.	Name	Pos.	CI.	Ht.	Hometown/High School/Previous College	
0	LaShae Halsel	F	Jr.	6-0	Bowling Green, Ky./Warren Central HS	
2	Paige Poffenberger	G	So.	5-8	Morgantown, W.Va./Morgantown HS	
3	KeKe McKinney	F	Fr.	6-1	Knoxville, Tenn./Fulton HS	
4	Maci Morris	G	Jr.	6-0	Pineville, Ky./Bell County HS	
12	Amanda Paschal	G	Jr.	5-7	Brooklyn, N.Y./Chipley HS/Gulf Coast State	
14	Tatyana Wyatt	F	Fr.	6-2	Columbus, Ga./Columbus HS	
15	Jessica Hardin	G	R-Sr.	5-8	Monticello, Ky./Wayne County HS/Bellarmine	
20	Dorie Harrison	С	Fr.	6-3	Nashville, Tenn./Hillsboro HS	
21	Ogechi Anyagaligbo	F	Jr.	6-1	Miami, Fla./Miami Country Day/Stony Brook	
22	Makenzie Cann	G	Sr.	6-1	Lawrenceburg, Ky./Anderson County HS/Cincinnati	
23	Kameron Roach	G	Fr.	5-6	Hopkins, S.C./Lower Richland HS	
24	Taylor Murray	G	Jr.	5-6	Odenton, Md./Annapolis Area Christian	
32	Jaida Roper	G	So.	5-6	Memphis, Tenn./Houston HS	
45	Alyssa Rice	С	Sr.	6-3	Reynoldsburg, Ohio/Reynoldsburg HS	

	ALPHABETICAL						
No.	Name	Pos.	Cl.	Ht.	Hometown/High School/Previous College		
21	Ogechi Anyagaligbo	F	Jr.	6-1	Miami, Fla./Miami Country Day/Stony Brook		
22	Makenzie Cann	G	Sr.	6-1	Lawrenceburg, Ky./Anderson County HS/Cincinnati		
0	LaShae Halsel	F	Jr.	6-0	Bowling Green, Ky./Warren Central HS		
15	Jessica Hardin	G	R-Sr.	5-8	Monticello, Ky./Wayne County HS/Bellarmine		
20	Dorie Harrison	С	Fr.	6-3	Nashville, Tenn./Hillsboro HS		
3	KeKe McKinney	F	Fr.	6-1	Knoxville, Tenn./Fulton HS		
4	Maci Morris	G	Jr.	6-0	Pineville, Ky./Bell County HS		
24	Taylor Murray	G	Jr.	5-6	Odenton, Md./Annapolis Area Christian		
12	Amanda Paschal	G	Jr.	5-7	Brooklyn, N.Y./Chipley HS/Gulf Coast State		
2	Paige Poffenberger	G	So.	5-8	Morgantown, W.Va./Morgantown HS		
45	Alyssa Rice	С	Sr.	6-3	Reynoldsburg, Ohio/Reynoldsburg HS		
23	Kameron Roach	G	Fr.	5-6	Hopkins, S.C./Lower Richland HS		
32	Jaida Roper	G	So.	5-6	Memphis, Tenn./Houston HS		
14	Tatyana Wyatt	F	Fr.	6-2	Columbus, Ga./Columbus HS		

# **Coaching Staff**

Head Coach: Matthew Mitchell (Mississippi State, 1995) – 12th season, 10th at Kentucky Associate Head Coach: Kyra Elzy (Tennessee, 1999, 2001) - 2nd season, sixth at Kentucky

Assistant Coach: Niya Butts (Tennessee, 2000; Tenn. Tech, 2002) - 2nd season, seventh at Kentucky

Assistant Coach: Lin Dunn (UT Martin, 1969) - 2nd season

## **Support Staff**

Assistant Athletics Director/Women's Basketball: Amy Tilley (Kentucky, 2007)

**Director of Player Development:** Amber Smith (Kentucky, 2011)

Exec. Associate AD/Women's Basketball Admin.: Rachel Baker (Berea, 1999; Ohio State, 2001)

Staff Support Associates: Beth Price (Kentucky, 2006), TBD Coaching Video Coordinator: Daniel Boice (Arizona, 2014, 2016)

Creative Director: Kim Troxall (SCAD, 1994)

Senior Athletic Trainer: Courtney Jones (Purdue, 2001) Nutrition Coach: Monica Fowler (Kentucky, 2010) Team Physician: Dr. Robert Hosey (Virginia Tech, 1989)

Strength & Conditioning Coach: John Spurlock (Hanover College, 2005)

Academic Counselor: Tiffany Hayden (Kentucky, 2001) Media Relations Director: Evan Crane (Kentucky, 2010) Media Relations Assistant: Karlie Kinneer (Iowa State, 2015) Equipment Manager: Kortez Wilson (Kentucky, 2014, 2016)

# **NATIONAL POLLS**

	The Associated	Press Top 25	
1	Connecticut (32)	11-0	800
2	Notre Dame	13-1	750
3	Louisville	16-0	736
4	South Carolina	12-1	680
5	Mississippi State	15-0	677
6	Baylor	12-1	634
7	Tennessee	13-0	619
8	Texas	11-1	600
9	Oregon	13-2	515
10	Ohio State	13-2	485
11	Florida State	13-1	455
12	West Virginia	13-1	453
13	Maryland	13-2	420
14	UCLA	10-3	371
15	Missouri	13-1	362
16	Oregon State	11-2	323
17	Duke	11-3	291
18	lowa	14-1	228
19		11-4	172
20		11-2	161
21	Villanova	11-1	126
22		12-3	105
23		10-3	94
24		8-6	85
25		11-3	67
Oth	er UK opps receivin	g votes: Mian	ոi (Fla.)
14			

USA Today/Coaches Top 2!	US	A Toda	v/Coache	s Top 25
--------------------------	----	--------	----------	----------

	00/11/04/4/00	aciico iop	
1	Connecticut (32)	11-0	800
2	Notre Dame	13-1	745
3	Mississippi State	15-0	725
4	Louisville	16-0	718
5	South Carolina	12-1	676
6	Baylor	12-1	634
7	Tennessee	13-0	596
8	Texas	11-1	586
9	Oregon	13-2	529
10	Ohio State	13-2	494
11	West Virginia	13-1	466
12	Florida State	13-1	463
13	Maryland	13-2	423
14	UCLA	10-3	377
15	Missouri	13-1	353
16	Oregon State	11-2	318
17	lowa	14-1	255
18	Duke	11-3	254
19	Texas A&M	11-4	157
20	Michigan	12-3	152
21	Villanova	11-1	144
22	South Florida	11-3	131
23	Oklahoma State	11-2	115
24	Green Bay	11-2	59
25	Rutgers	14-2	54
Oth	er UK opps receivin	g votes: C	alifornia 17

Miami (Fla.) 10

#### **WEEK-BY-WEEK**

DATE	AP	COACHES
Preseason	RV	RV
Nov. 13/14	25	(no poll)
Nov. 20/21	22	RV
Nov. 27/28	20	22
Dec. 4/5	20	23
Dec. 11/12	RV	RV
Dec. 18/19	RV	RV
Dec. 25	NR	NR
lan 1/2	NR	NR

# BY THE BIG BLUE NUMBERS

3,225 Season-high attendance vs. Arizona State, 8th highest in school history	1
,213 Average attendance for 2016-17, 14th nationally	5
91Number of wins in UK WBB history	7
79Career wins for Matthew Mitchell	2
49 Wins at UK for Matthew Mitchell	2
7 Number of ranked teams UK had defeated under Matthew Mitchell	4
2	1
Consecutive NCAA Tournament appearances	8
Number of UK players selected in 2017 WNBA Draft	2

# QUICK NOTES CONTINUED...

- Kentucky entered the season with 11 of its 14 players having played only one season or less for the
  Wildcats. Rice, Murray, Morris are the only three that entered the season having played more than one
  season with the program. Cann, Hardin, Halsel, Poffenberger and Roper are in their second seasons,
  while the five newcomers and Anyagaligbo are in their first season.
- Morris is making her way up the all-time 3-point field goals made list at Kentucky. The native of Pineville, Ky., has hit 141 career 3s which ranks her seventh all-time in UK history. Morris needs 21 more to tie Jenny Pfeiffer (2003-07) for sixth all-time. Earlier this season, Morris hit nine straight 3 attempts, going 3-for-3 in the second half vs. Baylor, 2-for-2 vs. TTU and 4-for-her-first-4 vs. UE.
- Kentucky ranks third in the SEC and 45th nationally with a 1.14 assist-turnover ratio. The Wildcats are also 48th in the nation and fourth in the SEC in 3-point field goal percentage at 36.4 percent and 23rd in the nation and fourth in the SEC in fewest turnovers per game at 12.6. Kentucky also ranks 36th nationally and sixth in the SEC in total rebounds with 626 and 63rd nationally and eighth in the league in blocked shots with 63. A complete list of UK's national and league rankings can be found on page 11.
- Kentucky is hitting 6.6 3s per game this season. If that hot shooting continues, the Wildcats are on pace for one of the best 3-point shooting seasons in program history. The 2012-13 team hit a program-record 240 3s. Last year, the Wildcats hit 169 3-pointers, which was sixth-most in program history.
- Kentucky started the season with a 6-0 record for the first time since the 2015-16 season when UK began the year 11-0. This was the fifth time UK started a season 6-0 under Mitchell and the ninth such start in program history.
- Matthew Mitchell became the all-time winningest head coach in Kentucky women's basketball history in March of 2013 with his 139th win at UK. He is one win away from his 250th at Kentucky. Including the storied history of the UK MBB program, he would become the fifth Kentucky Basketball head coach to win 250 games with the Wildcats joining Adolph Rupp, Joe B Hall, Tubby Smith and John Calipari.
- Kentucky may have found its offensive efficiency against Texas A&M, hitting 44.3 percent from the field
  and 38.9 percent from long range. It was the first time UK had scored 70 or more points since is win
  against Evansville. The TAMU game is the only loss this season where UK scored 65 or more points and
  shoot better than 40 percent from the field.
- UK has scored 80 or more points four time this season, including 100+ twice. The Wildcats have scored 100+ points 18 times under Matthew Mitchell with a 18-0 record in those games. This was the first time since 2013-14 that UK has scored 100+ points in at least two of its first nine games.
- All 13 eligible Wildcats this season have not only played but scored this season. That is the most players
  to score in a game for a UK team since 2012-13.
- · Kentucky has played 11 or more players in eight games this season, including 12 or more in five games.
- The Wildcats showed their potential for an explosive offense in the season opener vs. Sacramento State
  by scoring a program-record 31 first-quarter points before breaking that record with 35 first-quarter
  points against Evansville. The 35 points scored is the most in any quarter for UK since the new four-quarter program was created in 2015-16.
- Conversely, against Gardner-Webb the Wildcats showed they can play some elite defense, limiting the Bulldogs to just 34 points in the game, including four points in both the second quarter and fourth quarter. GWU hit only one field goal in the fourth quarter.
- UK went on two 19-0 runs against Gardner-Webb and have been on nine runs of 10-0 or more this season while only allowing opponents to go on seven such runs. UK started vs. Evansville with a 19-0 run.
- The Wildcats have played seven games this season against teams that currently rank top 100 in the NCAA RPI with one top-50 win vs. No. 42 Washington State.
- Junior forward Ogechi Anyagaligbo will miss the 2017-18 season due to sustaining a torn ACL in Kentucky's exhibition game vs. Southern Indiana. The loss leaves Kentucky with just one scholarship post player this season that is not a true freshmen.
- For the eighth straight year, UK began its season ranked or receiving votes inside in the USA Today/Coaches' and AP Preseason Top 25, receiving votes in both listings. The Wildcats' highest ranking this season was No. 20 in the AP Top 25 and No. 23 in the USA Today/Coaches Top 25.
- Kentucky is 0-5 this season against ranked opponents. UK is scheduled to play five more games against teams either ranked or receiving votes in the national rankings.
- In 44 years of varsity women's basketball, Kentucky has 88 wins over ranked opponents, including 47 of those wins coming under Mitchell.
- UK will play three regular-season games inside Rupp Arena this year for the first time since the 2007-08 season when UK played five games inside the historic building. UK is 0-1 this season in Rupp Arena.

# 2017-18 SEC STANDINGS

<u>Team</u>	SEC	Pct.	All	Pct.
Mississippi State	2-0	1.000	16-0	1.000
Tennessee	2-0	1.000	14-0	1.000
South Carolina	2-0	1.000	13-1	.928
LSU	2-0	1.000	10-3	.769
Missouri	1-1	.500	13-2	.866
Georgia	1-1	.500	13-2	.866
Texas A&M	1-1	.500	12-4	.750
Alabama	1-1	.500	11-4	.733
Auburn	1-1	.500	11-4	.733
Arkansas	1-1	.500	10-5	.666
Ole Miss	0-2	.000	10-5	.666
Florida	0-2	.000	8-7	.533
KENTUCKY	0-2	.000	8-8	.500
Vanderbilt	0-2	.000	4-12	.250
1				

- # Regular season co-champions
- ^ Tournament champions

# **QUICK FACTS**

Location: Lexington, Ky. Founded: 1865 Enrollment: 30,000 Nickname: Wildcats

Colors: Blue (PMS 286) and White

Conference: Southeastern (Eastern Division) Arena: Memorial Coliseum (8,000)

Arena: Memorial Collseum (8,000)
President: Dr. Eli Capilouto
Athletics Director: Mitch Barnhart

Faculty Representative: Dr. Joseph L Fink III

#### COACHING STAFF

Head Coach: Matthew Mitchell

Assistant Coaches: Kyra Elzy, Niya Butts, Lin Dunn

# MEDIA RELATIONS

Asst. Media Relations Dir./WBB Contact Evan Crane

270-559-8120 · cell wesley.crane@uky.edu Twitter: @EvanCraneKy

Media Relations Assistant (No. 2 WBB Contact)

Karlie Kinneer 515-460-1285 · cell karlie.kinneer@uky.edu Twitter: @KarlieKinneer

# WHO'S UP NEXT?



at Florida Thursday, Jan. 11 7 p.m. ET Exactech Arena (10,133) SEC Network+

# **UK WBB ON SOCIAL MEDIA**

Kentucky women's basketball is one of the most popular programs on Twitter. UK's account ranks fourth nationally, while head coach Matthew Mitchell has the third-most followers among Division I women's basketball coaches.

@KentuckyWBB - 4th Nationally with 38,070 followers @UKCoachMitchell - 3rd Nationally with 33,706 followers

# KENTUCKY'S RECORD WHEN...

```
ALL
7-2
1-6
                                               SEC 0-0
Leading or tied at halftime
Trailing at halftime
Shoot 50 percent or higher
                                                0-2
                                           3-0
                                                0-0
Shoot 60 percent or higher
                                           0-0
                                                0-0
                                                0-2
0-0
Shoot less than 50 percent
Shoot higher percentage than opp.
                                           8-1
0-7
Shoot lower percentage than opp
                                                0-2
0-2
Opp. shoot worse than 50 percent
                                           8-7
Opp. shoot 50 percent or higher
                                                0-0
                                           0-1
                                                0-0
Opp. shoot 60 percent or higher
                                           0-0
Score less than 60 points
                                           0-4
                                                0-1
                                           8-4
7-1
Score 60 or more points
                                                0-1
Score 70 or more points
                                                0-1
Score 80 or more points
                                           4-0
                                                0-0
Score 90 or more points
                                           2-0
                                                0-0
                                           2-0
                                                0-0
Score 100 or more points
                                           0-0
                                                0-0
Opp. score 30 or less points
Opp. score 40 or less points
                                           2-0
                                                0-0
Opp. score 50 or less points
                                           2-0
                                                0-0
Opp. score 60 or less points
                                           5-0
                                                0-0
                                                0-1
0-2
Opp. score 70 or less points
                                           8-6
Opp. score 80 or less points
                                           8-7
                                                0-2
0-1
0-0
Opp. score 60 or more points
                                           3-8
Opp. score 70 or more points
                                           1-4
                                           0-2
Opp. score 80 or more points
Opp. score 90 or more points
                                                0-0
                                           0-0
                                                0-0
Outrebound or same as opponent
                                           8-3
                                                0-2
0-2
Outrebounded by opponent
Commit fewer turnovers than opp.
Commit same turnovers as opp.
                                           0-2
                                                0-0
Commit more turnovers than opp.
                                           2-3
                                                0-0
                                                0-1
0-1
Commit single digit turnovers
                                           2-1
Force 20 or more turnovers
Force 25 or more turnovers
                                           1-1
                                           0-0
                                                0-0
Make 6 or more 3-pointers
                                                0-1
Make 5 or fewer 3-pointers
                                           1-3
                                                0-1
Opp. make 6 or more 3-pointers
                                                0-1
                                           1-6
Opp. make 5 or fewer 3-pointers
                                           7-2
                                                0-1
Game decided by 10 pts or less:
                                           1-4
                                                0-1
Game decided by 1-5 pts:
                                           0-2
                                                0-1
Game decided by 6-10 pts:
                                           0-1
0-2
                                                0-0
0-1
Game decided by 11-15 pts:
Game decided by 16+ pts:
                                           7-2
                                                0-0
                                           0-0
                                                0-0
Overtime games:
Televised games:
      ACCN Extra
                                           0-1
      SEC Network+
                                           6-0
                                                0-0
     Fox College Sports Central
                                           0-1
                                                0-0
                                           0-0
                                                0-0
0-0
     FSPN
                                           0-0
     ESPN2
      ESPN3
                                           0-1
                                                0-0
     SEC Network
                                           0-4
                                                0-2
     Pac-12 Network
                                           1-0
Games vs. AP ranked opponents:
                                           0-5
                                                0-2
Games vs. AP Top 10
                                           0-3
                                                0-1
Games following a loss:
                                           1-6
                                                0-2
Games following a win:
More points in the paint than opp.:
                                           6-2
                                                0-0
                                                0-1
0-1
                                           6-3
Fewer points in the paint than opp.:
                                           1-5
Same points in the paint than opp.:
                                                0-0
                                           1-0
More points off turnovers:
                                           8-0
                                                0-0
Fewer points off turnovers:
                                                0-2
Same points off turnovers:
                                           0-1
                                                0-0
More bench points than opp.:
                                           6-4
                                                0-1
                                                0-1
0-0
Fewer bench points than opp.:
                                           2-3
                                           0 - 1
Same bench points as opp.
More 2nd-chance points than opp.:
                                           6-5
                                                0-1
                                           2-3
                                                0-1
Fewer 2nd-chance points than opp.:
                                                0-0
Same 2nd-chance points as opp.:
                                           0-0
                                           0-1
                                                0-1
One UK player scores 10+:
Two UK players score 10+
                                           1-4
                                                0-0
Three UK players score 10+
                                           3-1
                                                0-1
                                           2-2
2-0
                                                0-0
0-0
Four UK players score 10+:
Five UK players score 10+:
                                           0-0
                                                0-0
Six UK players score 10+:
                                                0-0
Seven UK players score 10+:
                                           0-0
Eight UK players score 10+:
                                           0-0
                                                0-0
On Monday:
                                           0-0
                                                0-0
On Tuesday:
                                           1-0
                                                0-0
On Wednesday:
                                           1-0
                                                0-0
On Thursday:
                                           1-4
                                                0-1
0-0
On Friday:
                                           1-1
                                           0-0
                                                0-0
On Saturday:
                                                0-1
                                           4-3
On Sunday:
In November:
                                           6-1
                                                0-0
In December:
                                           2-5
                                                0-0
                                           0-2
In January:
In February:
                                           0-0
                                                0-0
In March:
                                           0 - 0
                                                0-0
In April:
                                           0-0
                                                0-0
```

# SERIES HISTORY VS. GEORGIA

- Georgia leads the all-time series against Kentucky, 36-18, including a 13-10 mark in games played in Lexington. The Wildcats have won four straight in the series including two straight in Lexington.
- The two teams have met at least once every season dating back to 1980.
- Kentucky won both meetings between the two teams last year, earning a 66-56 victory on Feb. 9 in Athens and a 82-61 win on Jan. 15 in Memorial Coliseum. More on those two wins below.

# **SCOUTING GEORGIA**

- Georgia owns a 13-2 overall record this season, including 8-2 mark at home and 5-0 record in true road
  games. The Bulldogs had been receiving votes in the USA Today/Coaches Top 25 before its SEC opening loss
  at Mississippi State. Both of UGA's losses have come to highly ranked teams in top-five Mississippi State
  and Texas. The Bulldogs best two wins have come against Virginia and Georgia Tech.
- Georgia is coming off an impressive 81-52 win at Vanderbilt. In the game, UGA shot 48.5 percent from the
  field including 34 points in the paint and 21 second-chance points. Junior forward Caliya Robinson scored
  16 points with seven rebounds, while Stephanie Paul had 18 points and four rebounds.
- Georgia is led in scoring by Robinson who is averaging 12.3 points per contest while leading the team with 6.7 rebounds per game. Senior Mackenzie Engram is posting 11.9 points and 6.0 rebounds per game, hitting 46.5 percent from the field. Que Morrison leads the team with 39 assists adding 8.5 points per game.
- Georgia shares the ball well, averaging a league-best 17.9 assists per game. The Bulldogs are hitting 45.7 percent from the field this season, including 36.0 percent from 3 and are out-rebounding teams by 6.1 rebounds per game.

## LAST TIME VS. GEORGIA

- Kentucky earned two wins against Georgia last season, defeating the Bulldogs 82-61 in Memorial Coliseum in January before a 66-56 victory over UGA in Athens in February. It was Evelyn Akhator that stole the show in the first meeting, scoring 24 points with 16 rebounds, two blocks and two steals. UK shot 51.7 percent in the game with 24 points off UGA turnovers and 16 second-chance points. Taylor Murray had 14 points in the game, while Makenzie Cann added 11 with three 3s.
- It was a low-scoring contest in Athens with the Wildcats hitting 39.6 percent from the field. UK was paced by Makayla Epps who scored 16 points, while Akhator had another double-double with 11 points and 17 rebounds. Maci Morris scored 15 points going 8-of-8 from the charity stripe.

#### 2017-18 GAME NOTES

#### CATS OFFENSE LOOKING FOR CONSISTENCY

Kentucky has shown it has a chance to have a high-powered offense this season, scoring 70+ points in eight games, including 80 or more points four times but the Wildcats are looking for some consistency offensively during this seven-game losing streak. Kentucky's best offensive showings have come against Sacramento State and Evansville. The Wildcats scored a season-best 101 points against Sacramento State, including a then-program record 31 first-quarter points. That record was broken against Evansville as UK scored 35 first-quarter points. The 35 points vs. UE is the most points scored in a quarter for UK since going to the four-quarter format in 2015-16.

The Wildcats' scored 100 or more points in two of its first nine games, marking the first time UK has done that to start a season since 2013-14. This was only the second time under Matthew Mitchell that UK has scored 100+ twice in its first nine games. Kentucky has scored 100+ under Mitchell 18 times and sit 18-0 in those games.

Kentucky has hit 41.3% from the field or better in 10 games, including 50 percent from the field against Sacrament State, 56.4 percent from the field against Morehead State and a season-best 57.1 percent from the field against Evansville. For the season, UK is hitting 41.8 percent from the field.

UK has not shot the ball as well on the road. Against top-10 ranked Baylor, UK hit a then season-low 32.2% from the field. UK also struggled from the field against both FGCU and Miami. The Wildcats shot just 39.4 percent from the field against the Eagles and 31.7 percent against the Hurricanes. Kentucky shot a season-low 26.5 percent from the field against Cal. In seven of UK's eight losses the Cats have scored less than 65 points. The Cats are 8-1 this season when they score 65 or more points and shoot better than 40 percent from the field. The only exception is UK's loss at TAMU.

#### MITCHELL'S DEFENSIVE FUNDAMENTALS WILL PLAY OFF IN LONG RUN

You don't have to spend too much time around Matthew Mitchell to understand his importance on defensive fundamentals. So far this season, the Wildcats have showed they aren't where they need to be but are improving every day. UK's best defensive performance came against Gardner-Webb, limiting the Running' Bulldogs to just 34 points on 14-of-55 shooting in a 72-34 win inside Memorial Coliseum. UK was also strong defensively against Marshall, limiting the Herd to just 29.8% from the field on 14-of-47 shooting. Marshall did not make a field goal in the fourth quarter. UK limited Tennessee Tech to just 33.3 percent from the field and posted a season-best 9 blocks.

#### **HOME SWEET HOME**

Kentucky is playing its best basketball this season inside Memorial Coliseum/Rupp Arena. The Wildcats are 6-3 at home this year and have some impressive offensive and defensive numbers. In its nine home games, UK is averaging 74.9 points per game, hitting 44.0 percent from the field, 38.5 percent from 3, outrebounding teams by 8.1 rebounds per game, have a 1.4 assist-turnover ratio and +5.0 turnover margin. Defensively, UK is limiting opponents to just 58.2 points per game, 37.1 percent from the field and 31.4 percent from 3.

#### **GUARDS TAKING CARE OF THE BALL**

UK's guard have showed great ball control this season as Taylor Murray and Jaida Roper have combined to play 863 minutes over 16 games and only committed 52 turnovers. Murray has played 516 minutes and has 23 turnovers, while Roper has played 347 minutes and has 29 turnovers. Murray has an assist-turnover ratio of 2.65, which ranks 30th nationally and fourth in the SEC. Roper has a 1.4 assist-turnover ratio. UK ranks 45th nationally and third in the SEC in assist-turnover ratio at 1.14. Murray has five games this season without a turnover, while she has one or less in nine games.

#### **ITS RAINING 3S**

Kentucky returned 76.9% of its 3-point production from last season and a large part of that is due to junior guard Maci Morris and senior guard Makenzie Cann. Their strong shooting and the continued development of other players on the team has UK on pace for a monster season from long range.

Morris is 39-for-83 from 3 this season, which ranks 52nd nationally and third in the SEC in total 3s hit and 16th in the nation and second in the SEC in 3-point percentage. Cann is 27-for-75 for 36.0 percent and has hit a 3 in every game but three this season. In all, eight Wildcats have hit a 3 this season.

The Wildcats are on pace to get close to breaking the school record for 3s hit in a season. Currently, UK has 106 made 3s through 16 games, averaging 6.6 3s per game. If that per game average continued through UK's 30 game regular-season schedule the Wildcats would hit 198 3-pointers. The school record for 3s made in a season is 240 by the 2012-13 team. UK has hit eight or more 3s in five games, including a season-best 11 against Baylor. Kentucky's 169 3-pointers made last season ranked sixth most in a season in UK history. The top six 3s hit in a season have all occurred under Matthew Mitchell.

#### YOUNG CATS LOOKING FOR IDENTITY AS SEC PLAY ARRIVES

Kentucky entered the season needing to replace nearly 50 percent of its scoring and rebounding and so far the young and inexperienced Cats are still looking for their identity. UK is trying to replace All-America honorees Makayla Epps and Evelyn Akhator, with five newcomers - including four true freshmen - who have shown major potential but not enough consistency yet. Epps and Akhator were responsible for 47.4% of UK's scoring, 42.0% of its rebounding, 49.7% of its made field goals, 23.1% of its made 3-pointers and 35.3% of its assists. Kentucky entered the season with 11 of its 14 players having played only one complete season or less for the Wildcats. Rice, Murray, Morris are the only three that entered the season having played more than one season with the program. Cann, Hardin, Halsel, Poffenberger and Roper are in their second seasons, while the five newcomers and Anyagaligbo are in their first season.

#### CATS TRYING TO GET OUT OF SHOOTING SLUMP

Prior to Kentucky's seven-game losing streak, the Wildcats were shooting 45.9 percent from the field, 40.9 percent from 3 and scoring 79.7 points per game. Those numbers have dipped a bit during the streak as UK tries to get out of a shooting slump. In Kentucky's seven-game losing streak, the Cats are shooting 36.1 percent from the field, 30.0 percent from 3 and scoring just 58.4 points per game.

Kentucky hopefully started to get out of the slump against Texas A&M, shooting 44.3 percent from the field, 38.9 percent from 3 and scoring 70 points. It was the first time UK had scored 70 points since its win vs. Evansville and the best field-goal percentage since shooting 44.9 percent against Louisville.

#### DIFFICULT STRETCH

Starting with the game at Florida Gulf Coast and ending with its game vs. Georgia, the Wildcats will play eight straight teams that have been ranked or receiving votes in the national rankings this season. UK's losses have comes to teams that are having good success this season with all eight teams currently having a winning record: Baylor (13-1), FGCU (14-3), Miami (Fla.) (11-4), Louisville (17-0), Cal (10-3), Middle Tennessee (8-6), Tennessee (14-0) and Texas A&M (12-4)

#### **COMEBACK CATS STRIKE IN PULLMAN**

Kentucky erased a 11-point deficit in the second quarter to earn a hard-fought, come-from-behind victory at Washington State on Nov. 19. UK trailed by 11 with 3:26 left in the second quarter before Makenzie Cann hit three 3s in UK's next four possessions to help cut the lead to 35-34 at halftime. In the second half, junior Maci Morris answered the call scoring 17 points to power the Wildcats to the win. Cann ended the game with her first career double-double with 15 points and 10 rebounds, while Taylor Murray had 13 points, eight assists and seven rebounds. The 11-point comeback tied the 12th largest come-from-behind victory in the Mitchell era at UK.

UK's defense came up big late in the game. After a jumper by Amanda Paschal with just over two minutes to go, Alyssa Rice got a big-time block and was fouled on the ensuing possession. After Rice made 1-of-2 from the free-throw line, Morris came up with a huge steal near midcourt and was fouled making both foul shots to give UK a three-point lead. Taylor Murray followed suit with a steal at midcourt again to give UK another possession. The Wildcats iced the game after two free throws from Cann with 7 seconds to go after a missed 3 by Washington State. Paschal was huge in the game, playing 15 minutes going 4-of-7 from the field for a career-best eight points. She also added three assists and three rebounds.

#### CATS PASS FIRST TRUE-ROAD TEST AT MONTANA

Matthew Mitchell got exactly what he wanted out of Kentucky's first true road test of the season: a victory and a test. After Montana took its only lead of the game in the second quarter and a loud crowd got into the game the Wildcats were staring down a tough road ahead. But after evening the score going into the break, UK outscored Montana 44-27 in the second half to earn the win. The road win was important for the Wildcats, who did not have success on the road early last season. Kentucky didn't earn its first true-road win last season until Jan. 12 against Alabama going 0-5 before that in true road tests.

# DOUBLE-DOUBLES

# TAYLOR MURRAY: 3 CAREER (3 SEASON)

2017-18 (1)

18 points - 12 rebounds at Montana, 11-16-17 2016-17 (2)

11 points - 13 rebounds at LSU, 1-19-17 18 points - 13 rebounds at Missouri, 1-30-17

#### MACI MORRIS: 1 CAREER (1 SEASON)

2017-18 (1)

10 points, 10 rebounds vs. Gardner-Webb, 11-12-17

#### **MAKENZIE CANN: 2 CAREER (2 SEASON)**

2017-18 (3)

15 points, 10 rebounds at Wash. State, 11-19-17 15 points, 10 rebounds vs. Morehead St., 11-22-17

#### ALYSSA RICE: 2 CAREER (2 SEASON)

2017-18 (2)

19 points, 10 rebounds vs. Marshall, 11-26-17 11 points, 12 rebounds at Miami, 12-10-17

## TATYANA WYATT: 1 CAREER (1 SEASON)

2017-18 (1)

20 points, 10 rebounds vs. Evansville, 12-5-17

# **CAREER 20-POINT GAMES**

Maci Mor	ris	6
29	vs. Arizona State	12/11/16
20	at Washington State	11/19/17
22	at Baylor	11/30/17
20	vs. Evansville	12/5/17
21	vs. Cal	12/21/17
22	at Texas A&M	1/4/18
Taylor Mu	ırray	3
21	at Louisville	12/4/16
23	at Tennessee	1/1/17
29	at South Carolina	2/26/17
22	vs. Sacramento State	11/10/17
Makenzie	Cann	1
20	vs. New Hampshire	11/17/16
Tatyana V	Vyatt	1
20	vs. Evansville	12/5/17

# **MATTHEW MITCHELL ERA**

MATTH	EW	M	ITC	HE	LL	. E	RA
	(20	07-P	resen	t)			<b>-</b>
Home Games						1	<u>Total</u> 52-32
Wiemonai con	seum.				•••••	+	40-23
Rupp Arena Road Games							
Neutral Sites							
SEC Games:							
Home Road							
Regular season	, non-c	confe	erence	e		1	19-32
Home Road							
Neutral							6-3
vs. ranked tea SEC Tournamer							
NCAA Tournam							
WNIT Leading or tied							
Trailing at halft							
Shoot 50 perce	nt or h	ighe	r				. 40-3
Shoot less than Shoot higher pe							
Shoot lower pe	rcenta	ge tl	han o	рр			64-90
Shooting same Opp. shoots wo							
Opp. shoots wo							
Score fewer that	an 60 p	ooint	S				19-43
Score 60 or mo Score 70 or mo							
Score 80 or mo	re poi	nts					. 95-5
Score 90 or mo Score 100 or m							
Opp. scores 30	or few	er p	oints.				2-0
Opp. scores 40 Opp. scores 50							
Opp. scores 60							
Opp. scores 70							
Opp. scores 80 Opp. scores 60							
Opp. scores 70	or mo	re p	oints .				33-58
Opp. scores 80 Opp. scores 90	or mo	re po	oints . oints .		•••••	•••••	5-29 2-9
Outrebounds o	r same	as o	oppor	ent		1	71-41
Outrebounded Commits fewer							
Commits same	turnov	/ers	as op	p			3-9
Commits more Force 30 or mo							
Makes 6 or mo							
Makes 5 or few							
Game decided Game decided							
Game decided	by 11-	15 p	ts:				37-20
Game decided Overtime game							
Televised game	S					1	60-77
Games vs. rank Games vs. top 2							
Games followin	g a los	S					67-29
Games followin							
More points in Fewer points in	the pa	aint	than o	 орр		±	82-29 58-69
Same points in	the pa	int t	han o	рр			9-10
More bench po Fewer bench po							
Same bench po	ints as	opp	)				3-2
More 2nd-chan Fewer 2nd-char							
Same 2nd-chan							
On Monday On Tuesday							
On Wednesday							
On Thursday							61-35
On Friday On Saturday							
On Sunday							91-40
In November In December							
In January							
In February							
In March In April							

	5	TARTII	NG LINEL	JP RECOR	RDS	
Team	F/G	С	G	G	G	Result
Sacramento St	Harrison	Rice	Cann	Murray	Morris	W, 101-70
Gardner-Webb	Harrison	Rice	Cann	Murray	Morris	W, 72-34
Montana	Harrison	Rice	Cann	Murray	Morris	W, 71-54
Wash. State	Harrison	Rice	Cann	Murray	Morris	W, 73-68
Morehead St.	Harrison	Rice	Cann	Murray	Morris	W, 86-53
Marshall	Harrison	Rice	Cann	Murray	Morris	W, 69-39
Baylor	McKinney	Rice	Cann	Murray	Morris	L, 63-90
Tenn. Tech	McKinney	Rice	Cann	Murray	Morris	W, 82-54
Evansville	McKinney	Rice	Cann	Murray	Morris	W, 100-62
FGCU	Wyatt	Rice	Cann	Murray	Morris	L, 70-64
Miami	Wyatt	Rice	Cann	Murray	Morris	L, 65-54
UofL	Roper	Rice	Cann	Murray	Morris	L, 87-63
Cal	McKinney	Rice	Cann	Murray	Morris	L, 62-52
MTSU	McKinney	Rice	Cann	Murray	Morris	L, 62-57
Tennessee	McKinney	Rice	Cann	Murray	Morris	L, 63-49
TAMU	Harrison	Rice	Cann	Murray	Morris	L, 74-70
Georgia						
Florida						
Vandy						
S. Carolina						
Alabama						
Arkansas						
Auburn						
LSU						
Missouri						
Miss. State						
Arkansas						
S. Carolina						
Ole Miss						
Miss. State						
Record by Lineu	ıps:					
1.	Harrison	Rice	Cann	Murray	Morris	6-1
2.	McKinney	Rice	Cann	Murray	Morris	2-4
3.	Wyatt	Rice	Cann	Murray	Morris	0-2
4.	Roper	Rice	Cann	Murray	Morris	0-1
bold indicates last starting lineup used						

#### TOP TO BOTTOM SCORING

With five newcomers on the squad Matthew Mitchell knew before the season started that depth was going to be to his advantage this season after having a short bench the past two years. With 13 eligible players on the team - including five that have played in their first career games this season - UK has shown it has a balanced scoring attack with all 13 players seeing playing time this season and scoring at least one point. Having 13 players score a point in a season is the most players to score at least one point in a season for the Wildcats since the 2012-13 season.

Kentucky has played nine or more players in every game but one, including 11 or more in eight games and 12 or more in five games. The bench has not only played key minutes, but scored key baskets. UK has had 10 or more players score a point in seven games, including 11 or more in three games. All five newcomers not only played in the season opener, but scored, helping UK win the bench point battle 36-11 against Sacramento State. UK also won the bench point battle 28-0 against GWU and 33-13 against Morehead State. UK had a season-high 46 bench points against Evansville.

UK's freshmen posts shined against Tennessee Tech as KeKe McKinney started and scored a season-best nine points with five rebounds, while Dorie Harrison and Tatyana Wyatt came off the bench. Harrison scored seven points and seven rebounds, while Wyatt had 12 points, three rebounds, three blocks and two assists. All five newcomers combined to play 70 minutes against Evansville, scoring 37 points. Wyatt paced the squad with her first career double-double, earning 20 points with 10 rebounds.

#### SPECIALTY STATS GIVING UK THE EDGE

Kentucky's success the past few seasons could be attributed to its success in the specialty stats. Below is a look at how the Wildcats have used these typically very important stats to their advantage:

Points in the Paint UK 484, Opps. 436
Points off Turnovers UK 250, Opps. 193
Second-Chance Points UK 304, Opps. 133
Fast Break Points UK 62, Opps. 53
Bench Points UK 348, Opps. 209

#### CATS VS. RANKED TEAMS

Kentucky is 0-5 this season against teams either ranked or receiving votes in the national listings, falling at No. 9 Baylor 90-63, before a 87-63 setback to No. 3/4 Louisville, 62-52 loss to No. 24 Cal, 63-49 loss to No. 7 Tennessee and 74-70 loss at No. 19 Texas A&M. UK does have a win against Washington State, who was receiving votes in the Preseason AP Top 25 and is currently top 50 in the NCAA RPI. In order to be one

# TOP-10 HOME GAMES ATTENDANCES (! INCLUDES RUPP ARENA)

1.	23,705	Duke!	12/22/13
2.	22,075	Baylor!	11/17/14
3.	18,488	DePaul!	12/07/12
4.	17,150	Duke!	12/20/15
5.	14,508	Duke!	12/08/11
6.	14,425	Louisville!	12/10/15
7.	13,689	Tennessee!	01/26/06
8.	10,622	Old Dominion	02/05/83
9.	10,390	Rutgers!	01/12/80
10.	10,192	Louisville!	12/28/06

# TOP-10 MEMORIAL COLISEUM ATTENDANCES

1.	10,622	Old Dominion	02/06/83
2.	8,429	Tennessee	01/29/04
3.	8,223	Auburn	02/18/83
4.	8,200	Tennessee	02/09/83
5.	8,130	Tennessee	01/23/00
6.	7,965	Tennessee	03/03/13
7.	7,963	Louisville	12/11/13
8.	7,961	Tennessee	01/12/12
9.	7,951	Louisville	12/04/11
10.	7,888	Florida	01/22/12

# HOME COURT WINNING STREAKS (INCLUDES RUPP ARENA)

	Games	Began	Ended
1.	34	Feb. 13, 2011	Feb. 3, 2013
2	30	Feb. 12, 1980	Jan. 31, 1982
3.	25	March 19, 2009	Jan. 9, 2010
4.	19	Feb. 23, 1982	Feb. 9, 1983
5.	14	Jan. 31, 1990	Jan. 27, 1991
6.	13	Jan. 30, 1984	Jan. 13, 1985
	13	March 2, 2014	Jan. 29, 2015
8.	11	Feb. 7, 1987	Jan. 7, 1988
	11	Feb. 10, 1979	Feb. 2, 1980
10.	. 10	Nov. 19, 2004	Jan. 27, 2005

# KENTUCKY ATTENDANCE AVERAGES LAST 13 YEARS

Year	Total	(Games) Rank	Avg. PG
2003-04	72,533	(14 games) 16th	5,182
2004-05	90,663	(19 games) 20th	4,772
2005-06	77,411	(15 games) 20th	5,161
2006-07	87,943	(15 games) 13th	5,863
2007-08	85,769	(18 games) 23rd	4,756
2008-09	75,194	(17 games) 21st	4,423
2009-10	95,615	(17 games) 14th	5,624
2010-11	95,453	(15 games) 11th	6,364
2011-12	113,068	(18 games) 13th	6,282
2012-13	104,447	(17 games) 11th	6,144
2013-14	121,089*	(18 games) 9th	6,727*
2014-15	108,436	(17 games) 8th	6,379
2015-16	116,164	(18 games) 8th	6,454
2016-17	104,252	(20 games) 14th	5,213
* - SCHOO	L RECORD		



# Memorial Coliseum (8,000)

- The Cats own a 436-154 (.738) overall in the historic building, including a 146-25 (.853) mark under head coach Matthew Mitchell.
- UK is 132-19 (.885) at home over the last nine seasons (including 7 games in Rupp Arena).
- The Cats have ranked in the top 25 nationally, and in the SEC's top four, in average attendance 14 straight seasons. UK ranked 14th nationally in average attendance with 5,213 fans per game last year.
- UK's 13-game home winning streak (the sixth-longest in school history) was snapped on Jan. 29, 2015 vs. Tennessee.



# Rupp Arena (23,000)

- The Cats are 25-16 all-time in Rupp Arena (.609), including a 6-8 mark under Matthew Mitchell. (NOTE: UK's game against Washington in the 2016 Sweet 16 did not count as a home game, but does count in UK's record in the all-time building.)
- The second-highest attendance mark in school history was set on Nov. 17, 2014 when 22,075 fans witnessed UK's upset of No. 8/9 Baylor, 74-64.
- For the first time since the women's basketball Final Four in 1986, Rupp Arena and the University of Kentucky have been selected to host the NCAA regional tournament in 2016, 2017 and 2018 for women's basketball.
- Kentucky will play three games in Rupp Arena this season, squaring off against SEC foes South Carolina, LSU and Tennessee.

#### **2016-17 NATIONAL 2016-17 NATIONAL** AVERAGE ATTENDANCE **TOTAL ATTENDANCE** Total Games Total Team Avg Avg Games So. Carolina 196,431 12,277 16 So. Carolina 196,431 12,277 Tennessee 146,948 9,184 16 3. Iowa State 173,018 9.106 19 2. Iowa State 173,018 9,106 19 4. **UConn** 142,213 8,888 16 3. Louisville 165,115 8,256 20 5. Louisville 165,115 8,256 20 4. 9,184 Tennessee 146,948 16 6. Notre Dame 137.764 17 8.104 6,641 Miss. St. 86,328 13 5. **UConn** 8,888 142,213 16 8. Michigan St. 84.152 6.011 14 6. Notre Dame 137,8+5 8,104 17 9. Purdue 89,099 5.940 15 10. Baylor 106,812 5,934 18 7. **Baylor** 5,934 106,812 18 Maryland 11. 97,497 5,735 17 5,213 20 8. Kentucky 104,252 84,266 12. Gonzaga 5,618 15 93.921 Maryland 97,497 5,735 17 Ohio St. 5.218 18 13. 14. Kentucky 104,252 5,213 20 Ohio State 93.921 5.218 18 15. Kansas St. 92,454 5,136

# **MEDIA REQUESTS**

#### **CREDENTIAL REQUESTS**

Requests for media credentials and parking passes for 2017-18 Kentucky WBB home games should be made to Evan Crane at wesley.crane@uky.edu. Requests for UK away games should go to the media relations office of the home team.

#### **UK WEBSITE -- UKATHLETICS.COM**

Visit the official University of Kentucky Athletics web site at ukathletics.com. The official Southeastern Conference web site is secsports. com. A more interactive web site can be found at kentuckywomensbasketball.com.

#### **GET LIVE STATS ON YOUR LAPTOP!**

The University of Kentucky has partnered with StatBroadcast Systems to provide stats technologies, namely its StatMonitr wireless stat monitors and online media stats, at Kentucky home women's basketball games this season.

To access live game stats on your personal laptop, go to: http://kentucky.statbroadcast.com.

#### **UK MEDIA CONFERENCE**

Each game week in the UK Media Room head coach Matthew Mitchell will hold a press conference to discuss the upcoming game. Selected players are available following the press conference. Check with UK media relations for exact times and dates. Selected quotes from the media conference are available via ukathletics.com.

#### WEEKDAY INTERVIEWS

Interview Policies-General — All interviews with Kentucky women's basketball players or staff members must be arranged through the Media Relations office. Media should never contact a player or coach directly. In accordance with NCAA time management legislation, player interview requests must be submitted by Sunday at noon for the following week. Team locker rooms, and other team quarters are private team areas. Media members are not permitted in these areas unless accompanied by appropriate University personnel.

#### POST GAME INTERVIEWS

The visiting team coach and select players will be available in the Memorial Coliseum media room following a 10-minute cooling off period. UK's Matthew Mitchell will follow the visiting coach and UK players will be last. A member of the UK Media Relations staff will solicit media requests for players at the final media timeout. After the game, those players will be escorted to the interview area along with their coaches by a member of that school's media relations office as well as a representative of UK Media Relations. Quotes will be available for all working media in the UK Media Relations Office and on the official UK web site, ukathletics.com.

#### PRACTICE SCHEDULE

Practice usually runs from 3:30 - 6 p.m. ET in the Joe Craft Center. Practices are open to the media. However, we ask you to please call in advance due to changing practice schedules during the season. Contact Evan Crane for further information.

of the nation's best, you have to play against the nation's best. In 2016-17, Kentucky was 3-7 against ranked opponents with wins against then-No. 14 Miami (Fla.), then-No. 12 Oklahoma and then-No. 3 Mississippi State. In 44 years of varsity women's basketball, Kentucky has 88 wins over ranked opponents, including 47 of those wins coming under Matthew Mitchell.

#### **TOUGH SCHEDULE AWAITS**

UK will have a chance to earn wins against highly ranked teams as it has five more games against teams either ranked or receiving votes in either poll, including four coming against top-10 teams. In the AP Top 25, UK is scheduled to play vs. No. 4 South Carolina (twice), No. 5 Mississippi State (twice) and No. 15 Missouri.

In the Coaches' Top 25, UK will play No. 3 Mississippi State (twice), No. 5 South Carolina (twice) and No. 15 Missouri.

#### RICE LOOKING TO END CAREER WITH BEST SEASON

Senior post Alyssa Rice is having her best season as a Wildcat so far in 2017-18. The native of Reynoldsburg, Ohio, has five or more rebounds in 15 games, including 12 games of seven or more rebounds. Rice has two double-doubles this season with a career-high 19 points and 10 rebounds against Marshall before a career-high 12 rebounds and 11 points at Miami (Fla.) Offensively, she is hitting 49.2 percent from the field and has scored seven or more points in 11 games. Against Marshall, Rice shot a career best 72.7 percent from the field in games of five or more field goal attempts.

In the season opener vs. Sacramento State, Rice had four points and seven rebounds with a block. She followed that with a team-best 11 points against Gardner-Webb with eight rebounds and two blocks. Rice had a near double-double against Montana and Wash. State with 8 points, 9 rebounds vs. the Griz before 9 points and 8 rebounds vs. the Cougars.

The native of Reynoldsburg, Ohio, has played in 109 career games with 59 career starts, averaging 4.1 points per game and 3.9 rebounds per game throughout her career. So far this season, Rice is averaging 8.9 points and 7.8 rebounds per game.

## MURRAY IS UK'S ALL-EVERYTHING PLAYER

Taylor Murray showed everyone last season that she is a special player and that has only continued to blossom this year. The junior started strong and although she is not posting huge numbers the last few weeks her overall numbers this season are still impressive. Murray is averaging 10.2 points per game and 5.2 rebounds per game. Murray has led Kentucky in scoring three times, rebounding two times, assists 10 times, steals 11 times and blocked shots once. Her overall stat lines show her versatility and impact on the Wildcats.

Murray led all scorers with 22 points, adding five rebounds and three assists vs. Sacramento State in the season opener. She went 8-of-12 from the field, 1-of-3 from 3 and 5-of-5 from the free-throw line in the game. Murray posted her third career double-double at Montana with 18 points and 12 rebounds and followed that performance by flirting with a triple-double at Washington State with 13 points, eight assists and seven rebounds. Murray had 10 points, six rebounds and five assists at Baylor and an impressive 19 points and seven rebounds against FGCU.

# MITCHELL IN THE SEC

**SEC Record Under Mitchell:** 102-56 (.645) Home: 59-20 Away: 43-36

#### SEC Standings in the Mitchell Era:

2008: 4th (8-6) 4-3 (H) - 4-3 (A) 2009: 10th (5-9) 3-4 (H) - 2-5 (A) 2010: 2nd (11-5) 8-0 (H) - 3-5 (A) 2011: 2nd (11-5) 6-2 (H) - 5-3 (A) 2012: 1st (13-3) 8-0 (H) - 5-3 (A) 2013: 2nd (13-3) 7-1 (H) - 6-2 (A) 2014: 4th (10-6) 5-3 (H) - 5-3 (A) 2015: t4th (10-6) 6-2 (H) - 4-4 (A) 2015: t4th (10-6) 6-2 (H) - 4-4 (A) 2017: t3rd (11-5) 6-2 (H) - 5-3 (A) 2018: T10th (0-2) 0-1 (H) - 0-1 (A)

SEC Championships: 2012

SEC Coach of the Year: 2010, 2012

#### SEC Player of the Year:

Victoria Dunlap: 2010 and 2011 A'dia Mathies: 2012 and 2013

#### SEC Freshman of the Year:

A'dia Mathies: 2010 Bria Goss: 2012

#### SEC Defensive Player of the Year:

Victoria Dunlap: 2011

# SEC 6th Woman of the Year:

Keyla Snowden: 2012 (Co-player) Jen O'Neill: 2015 and 2014 (Co-player)

#### All-SEC First Team Members:

Victoria Dunlap: 2010 and 2011 A'dia Mathies: 2012 and 2013 DeNesha Stallworth: 2013

Makayla Epps: 2015 and 2016 and 2017

Evelyn Akhator: 2017

#### All-SEC Second Team Members:

Sarah Elliott: 2008 Samantha Mahoney: 2008 Victoria Dunlap: 2009 Eleia Roddy: 2009 A'dia Mathies: 2010 Samarie Walker: 2013

Jennifer O'Neill: 2014 and 2015 DeNesha Stallworth: 2014 Janee Thompson: 2016 Evelyn Akhator: 2016

#### All-SEC Freshman Team:

Victoria Dunlap: 2008 Amber Smith: 2008 A'dia Mathies: 2010 Bernisha Pinkett: 2011 Bria Goss: 2012 Linnae Harper: 2014 Alexis Jennings: 2015 Maci Morris: 2016

#### SEC All-Defensive Team:

Victoria Dunlap: 2010 and 2011 A'dia Mathies: 2011 and 2012 Samarie Walker: 2013 Linnae Harper: 2015

# 2017-18 HONORS

#### **Taylor Murray**

• Preseason All-SEC Second Team by league coaches

#### Alyssa Rice

- SEC WBB Leadership Council Chair
- SEC Representative for NCAA Competition Committee
- Lisa Leslie Award Watch List

# MITCHELL TOP 10 SEC WINS

Kentucky women's basketball head coach Matthew Mitchell has had a great tenure with the Wildcats and earned 102 career wins in Southeastern Conference play. That win total ranks him second amongst active coaches in the league in career SEC head coaching wins and 10th all-time. An updated career win list is below.

- 1. 306 Pat Summitt, Tennessee
- 2. 273 Andy Landers, Georgia
- 3. 141 Van Chancellor, Ole Miss/LSU (100 - Ole Miss / 41 - LSU)
- 4. 139 Joe Ciampi, Auburn
- 5. 132 Sue Gunter, LSU
- 6. 120 Sharon Fanning, Kentucky/Miss. State (29 - Kentucky / 96 - Mississippi State)
- 7. 115 Melanie Balcomb, Vanderbilt
- 8. 113 Carol Ross, Florida/Ole Miss (84 - Florida / 29 - Ole Miss)
- 9. 109 Gary Blair, A&M/Arkansas\* (54 - A&M / 54 - Arkansas)

#### 10. 102 - MATTHEW MITCHELL, KENTUCKY\*

- 11. 99 Dawn Staley, South Carolina\*
- 12. 96 Rick Moody, Alabama
- \* denotes active coach

# **COMEBACK CATS**

The Cats are 95-59 (.616) in "close games" (games decided by 10 points or fewer) under Matthew Mitchell. UK is 1-0 in close games this season, including a come-from-behind win at Washington State.

#### **BIGGEST COMEBACKS**

7.

9.

10.

12.

- Miami (Ohio), 53-34, 16:27 in second half, (won, 77-71) 11/21/00 1. -19
- 2. -18 Miami (Ohio), 14:35 in second half, (won, 108-102, OT) 12/21/02
  - MTSU, 31-13, 3:54 in first half (also down 46-29, 14:29 in 2nd half) (won, 68-66) 1/8/89 -18
- 4. -17 Oregon State, 38-21, 2:29 in first half (won 73-70) 11/25/04
  - -17 WKU, 30-47, 17:09 in second half, (won 76-63) 12/22/03 -17 Villanova, 19-2, 11:52 in first half (won 63-54) 12/29/96
  - -16 Louisville, 32-16, 6:44 in first half (won 77-68) 12/7/14
  - - South Carolina, 30-46 in second half, (won, 78-74) 2/14/13 -16
    - Vanderbilt, 53-37, 11:19 in second half (won, 74-68) 1/6/89 -16
    - -16 Ole Miss, 24-8, 6:51 in first half (won, 69-61) 2/8/07
- 11. -15 Mississippi State, 54-39, 15:18 in second half (won, 76-67) 3/6/15
- 12. -14 Baylor, 40-26, 18:31 in the second half (won, 74-64) 11/17/14
  - Louisville, 21-7, 11:16 in first half (won 69-64) 12/1/13 -14
    - -14 Louisville, 35-21, 15:08 in second half (won, 48-47) 2/2/12
    - -14 Florida, 20-6, 12:46 in first half (won, 71-67) 3/2/12
    - Mississippi St., 40-26, 18:52 in second half, (won, 76-65) 3/6/10 -14
    - -14 Xavier, 40-26, 18:49 in second half (won, 67-62) 3/24/05
    - -14 Toledo, 32-18, 5:43 in second half (won, 85-76) 3/24/90
    - -14 Auburn, 22-8, 8:36 in first half (won 91-90 2OT) 2/2/86

#### **BIGGEST COMEBACKS IN THE MITCHELL ERA**

- Louisville, 32-16, 6:44 in first half (won 77-68) 12/7/14 1. -16
  - -16 South Carolina, 30-46 in second half, (won, 78-74) 2/14/13
- 3. Mississippi State, 54-39, 15:18 in second half (won, 76-67) 3/6/15 -15
- 4. -14 Baylor, 40-26, 18:31 in the second half (won, 74-64) 11/17/14
  - -14 Louisville, 21-7, 11:16 in first half (won 69-64) 12/1/13
    - -14 Louisville, 35-21, 15:08 in second half, (won, 48-47) 12/2/12

    - -14 Florida, 20-6, 12:46 in first half, (won, 71-67) 3/2/12
    - Mississippi St., 40-26, 18:52 in second half, (won, 76-65) 3/6/10 -14
  - -13 Auburn, 25-12, 9:52 in first half, (won, 73-71) 1/19/14
    - Arizona State, 37-25, 5:01 in second half, (won, 68-64ot) 11/15/15 -12
    - -12 Cincinnati, 18-6, 13:18 in first half, (won, 58-55) 11/17/08
  - -11 Washington State, 30-19, 3:26 in second quarter, (won, 73-68), 11/17/19
    - -11 Middle Tenn., 52-41, 15:41 in second half, (won 81-72) 12/29/10
    - -11 Ole Miss, 36-25, 00:27 in first half, (won 74-68) 1/27/11
    - -11 Middle Tenn., 23-12, 9:54 in first half (won, 68-66 OT) 3/21/08
    - -11 Arkansas, 30-19 in first half (won, 80-74 OT) 2/7/13
    - -11 DePaul, 21-10 in first half (won, 96-85) 12/12/13

#### "MA-MO" TURNING INTO LETHAL WEAPON

Junior Maci Morris - known by her teammates as "Ma-Mo" - knew she was going to have to increase her game overall to be the player that she and the staff wanted her to be this season. She's done just that by leading Kentucky in scoring with 16.2 points per game. Morris is also averaging 4.5 rebounds per game and has hit a team-best 39 3s already this season.

The guard has scored in double figures in every game but one this season. Morris really got her offense going in the second half vs. Washington State where she scored 17 points in the second half only, hitting three 3s. She followed that with 19 points and five 3s against Morehead State. Against Marshall, Morris hit three 3s to score 15 points with two assists and two steals. Morris really shined against Baylor, scoring a game-high 22 points with five rebounds and hit five 3s. She led UK in scoring again vs. Tennessee Tech with 16 points, 6 rebounds and three blocked shots. Against Evansville, Morris was lights off from the floor going 8-for-9 from the field, including 4-of-5 from 3 for 20 points and three assists. Morris had an off night against FGCU, going 2-for-4 from the field for six points. She tied her season high with 22 points at Texas A&M going 9-of-18 from the field with three rebounds and four assists.

Morris recently hit nine straight 3-point attempts after going 3-for-3 in the second half vs. Baylor, 2-for-2 vs. Tennessee Tech and hit her first four tries against Evansville.

Morris has been rebounding better and defending better this season evidence by her first career double-double against Gardner-Webb with 10 points and 10 rebounds. She also ranks second on the team in steals and blocks.

#### **MORRIS TOP 10 ALL-TIME IN CAREER 3S**

Maci Morris is making her way up the all-time 3-point field goals made list at Kentucky. The native of Pineville, Ky., has hit 141 career 3s which ranks her seventh all-time in UK history. Morris needs 21 more to tie Jenny Pfeiffer (2003-07) for sixth all-time. So far this season, Morris is 39-of-83 (.470) from long 10 range. She has hit three+ 3s eight times, including five or more 3s twice.

Morris is only the second player in school history to have 100 or more 3s made at the conclusion of their true sophomore season.

#### IF ANYONE CAN - MAKENZIE CANN - CAN

Last year, due to Kentucky's lack of depth in the post, Makenzie Cann had to play in more of a four position in the post when on the floor. And although she excelled by having a great season, she is much more comfortable this season having more flexibility to play around the perimeter.

Cann, who has started every game this season, was huge for the Wildcats in the early going. She is averaging 7.9 points per game and 3.7 rebounds per game while sitting second with 27 made 3s. Cann has two double-doubles this season with 15 points and 10 rebounds each against Washington State and Morehead State.

#### ROPER FITTING RIGHT IN FROM THE START

Watch the Kentucky women's basketball team huddle together right before time expires on the 60-minute pregame clock and you will see guard Jaida Roper in the middle of the huddle getting her teammates pumped up for the game. That is just how the fiery guard operates, never shy and always looking to encourage her teammates. That mentality has spilled over to her development on the court as well.

The native of Memphis, Tenn., played in 32 games last season with two starts. She started her sophomore season strong by scoring a career-high nine points with three assists vs. Sacramento State. Roper was 3-for-6 form the field, 1-for-2 from 3 and 2-for-2 from the free-throw line. She followed by breaking that career high with 10 points and two assists against GWU in 25 minutes. Roper recorded her third straight career game at Montana with 14 points, five rebounds and three assists, making several key shots late in the shot clock.

Roper is currently averaging 7.7 points per game while sitting second on the team with 41 assists. Roper had five assists and five rebounds against Marshall before 12 points and one assist against Baylor. She had an impressive line vs.

Tennessee Tech with seven points, six assists and four rebounds before 10 points and six assists against Evansville. Roper did not play at Miami (coach's decision) but started her first game of the season against Louisville.

#### MITCHELL CALLS JESSICA HARDIN A "GODSEND"

Matthew Mitchell has not shied away on his feelings about redshirt senior and Bellarmine transfer Jessica Hardin. The guard started her college career at Division II Bellarmine before transferring to UK academically. The native of Monticello, Ky., played intramural basketball for several years before trying out for the team in the summer of 2016 and being awarded a scholarship. Hardin played in 16 games, averaging 12.3 minutes per game with 3.1 points per game last season. She hit 12-of-33 from 3 and 15-of-52 overall. Hardin missed the first 13 SEC games as she went through concussion protocol. She returned vs. Florida, playing three minutes and hitting a 3. Mitchell calls Hardin, who came into the program at a time of upheaval, a "Godsend".

#### ANYAGALIGBO TO MISS 2017-18 DUE TO INJURY

Junior forward Ogechi Anyagaligbo will miss the 2017-18 season due to sustaining a torn ACL in Kentucky's exhibition game vs. Southern Indiana. Anyagaligbo, who missed the 2016-17 season due to NCAA Transfer rules, was expected to add depth in the post this season. She transfer to UK in the summer of 2016 after being named the America East Conference Rookie of the Year following her freshman season at Stony Brook. Anyagaligbo had successful surgery to repair her torn ACL on Wednesday, Nov. 22.

# MURRAY NAMED PRESEASON ALL-SEC 2ND TEAM BY SEC COACHES

Junior guard Taylor Murray was tabbed to the Preseason All-Southeastern Conference Second Team by league coaches. Murray earned the honor due to her impressive sophomore season where she started all 30 games she played and averaged 12.2 points per game while leading the Wildcats with 3.9 assists per game. She has lived up the expectations, averaging 10.2 points per game this season while leading UK in assists and steals and sitting second with 5.2 rebounds per game.

#### RICE ON NCAA D1 WBB COMPETITION COMMITTEE

Alyssa Rice has been appointed to represent the Southeastern Conference on the NCAA Division I Women's Basketball Competition Committee. Her term begins immediately and continues through June 30, 2018. The NCAA Division I Women's Basketball Oversight Competition Committee is comprised of 12 members and is responsible for reviewing specific areas, and as appropriate, develop and recommend strategic principles in order to maintain the women's college basketball game true to its original rules, playable, watchable, popular and relevant. The committee reviews the areas of student-athlete health and safety, sportsmanship, integrity, game operations, game presentation, technology, and statistical trends.

#### RICE NAMED CHAIR OF SEC LEADERSHIP COUNCIL

Alyssa Rice has been named by her peers in the league as the chair of the 2017-18 Southeastern Conference Women's Basketball Leadership Council. The SEC Basketball Leadership Council met in September in Birmingham with each men's and women's basketball program sending one representative. Rice was selected by the women's council as the chair and will represent the SEC as

an SEC autonomy representative during the NCAA Convention in January. She will also attend a portion of the SEC Spring Meetings in May, and potentially the SEC Athletics Directors meeting in March. In 2016, the SEC introduced new Student-Athlete Leadership Councils in the sports of football and men's and women's basketball in which, in addition to the conference's longstanding Student-Athlete Advisory Council (SAAC), provide student-athletes with additional opportunities to engage with campus leaders and conference office staff.

#### RICE ON LISA LESLIE AWARD WATCH LIST

The Naismith Memorial Basketball Hall of Fame and the Women's Basketball Coaches Association announced Alyssa Rice as one of 20 watch list candidates for the 2018 Lisa Leslie Award. Named after the three-time All-American and 1994 National Player of the Year, the annual award in its inaugural year recognizes the top centers in women's NCAA Division I college basketball.

#### WILDCATS PICKED TO FINISH SIXTH IN SEC

The Southeastern Conference announced its Preseason Coaches Poll on Nov. 1, as voted by league coaches and Kentucky was picked to finish sixth in the league, while 2017 SEC champion South Carolina was tabbed as the top team in the conference. The complete poll and number of votes for each team is as follows: 1. South Carolina; 2. Mississippi State; 3. Missouri; 4. Texas A&M; 5. Tennessee; 6. Kentucky; 7. LSU; 8. Georgia; 9. Alabama; 10. Vanderbilt; 11. Auburn; 12. Ole Miss; 13. Florida; 14. Arkansas

#### **NEWCOMERS TO ADD DEPTH IN 2017-18**

Through its success in 2016-17 the Wildcats battled depth only regularly playing seven players. That appears to be fixed heading into 2017-18 as the Wildcats' roster is 13 deep and Coach Mitchell believes he will have all the depth he needs to be successful. Part of that fix is the emergence of five newcomers.

Kentucky's five newcomers are getting some quality time on the floor early this season. The five have combined to play 909 minutes so far this season with Harrison, McKinney and Wyatt all earning starts. All five newcomers played and scored in UK's season opener.

UK added junior college transfer Amanda Paschal, who won a national championship at Gulf Coast State College her freshman season before sitting out last year due to injury. Kentucky also adds four true freshmen who were stars in high school in Dorie Harrison (6-2, F/C, Nashville, Tenn.), KeKe McKinney (6-1, G/F, Knoxville, Tenn.), Kameron Roach (5-6, G, Hopkins, S.C.) and Tatyana Wyatt (6-3, F, Columbus, Ga.). Mitchell describes all five as extremely athletic with a strong work ethic and all four are expected to see minutes this season.

#### MITCHELL MOVES INTO ELITE SEC COMPANY

Kentucky's dominating 89-57 victory over
Ole Miss on Jan. 26, 2017 was an historic one for
Kentucky head coach Matthew Mitchell. The win
was his 97th all-time in SEC play as a head coach,
which ranked him 10th all-time on the SEC's career
wins list. UK's win at Arkansas on Feb. 16 was
Mitchell's 100th career SEC win.

Since arriving in Lexington in 2007, Mitchell has led Kentucky to unprecedented success. On top of leading UK to its first SEC Regular Season Championship in 30 years in 2012, Mitchell has four SEC Tournament title game appearances, nine top-four finishes in the league and has coached

# **UK IN THE SEC/NCAA STATS**

		10/1/2	
Team (as	of Jan	. 5, 2018)	
Category	NCAA	SEC	Stat
Ast/TO Ratio	45	3	1.14
Assists	63	6	230
Assists/game	131	8	14.4
Blocks	63	8	63
Blocks/game	108	9	3.9
Fewest Fouls	300	13	281
Fewest TOs	75	5	201
FG%	125	11	41.8
FG% defense	162	11	39.4
FT Attempts	112	9	265
FT Made	116	9	184
FT%	163	7	69.4
Personal Fouls/game	184	9	17.6
Rebound margin	86	9	4.9
Rebounds	36	6	626
Rebounds/game	138	10	39.1
Scoring Defense	129	9	62.9
Scoring Margin	98	10	7.4
Scoring Offense	101	10	70.4
Steals	219	11	99
Steals/game	293	11	6.2
3FG% defense	255	11	33.1
3FG attempts	110	6	291
3FG made	65	5	106
3FG/game	122	5	6.6
3FG%	48	4	36.4
TO margin	99	8	2.31
TOs Forced	252	9	14.8
TOs/game	232	4	12.6
W-L%	182	13	50.0
VV-L/0	102	15	30.0
li	ndividu	al	
Category	NCAA	SEC	Stat
Ast-TO ratio- Murray	30	4	2.65
Assists- Murray	113	9	61
Assists/game - Murra	y 189	10	3.8
Blocks- Rice	149	11	18
Blocks/game- Rice	213	13	1.13
FG Attempts-Morris	72	8	208
FG Made- Morris	50	5	98
FG%- Morris	148	10	47.1
Final pts- Morris	63	6	264
FT%- Murray	57	4	84.6
Minutes- Murray	63	3	516:00
Pts/game- Morris	128	8	16.5
Rebounds- Rice	77	8	124
Rebs/game- Rice	178	12	7.8
Steals- Murray	100	6	32
Steals/game- Murray	169	8	2.0
3FG Made- Morris	52	3	39
3FG/game- Morris	109	5	2.4
3FG%- Morris	16	2	47.0

# **STAT SUPERLATIVES**

Here are some UK career statistical superlatives among current players:

#### Most Games Played:

109 Alyssa Rice

#### Most Games Started:

82 by Maci Morris

#### **Consecutive Games Started:**

82 by Maci Morris

# Games with Double-Figure Scoring:

	2017-18	Career
Maci Morris	15	53
Taylor Murray	7	34
Jaida Roper	6	6
Tatyana Wyatt	6	6
Makenzie Cann	6	12
Alyssa Rice	7	10
Jessica Hardin	0	1
Dorie Harrison	1	1
Amanda Paschal	1	1

#### Current Streak of Consecutive Games with Double-Figure Scoring:

6 by Maci Morris

1 by Makenzie Cann

1 by Alyssa Rice

#### Games with Double-Figure Rebounding:

	2017-18	Career
Makenzie Cann	3	3
Alyssa Rice	3	3
Taylor Murray	1	3
Maci Morris	1	1
Tatyana Wyatt	1	1

#### Consecutive Games with Double-Figure Rebounding:

n/a

#### Games with a Double-Double:

	2017-18	Career
Makenzie Cann	2	2
Alyssa Rice	2	2
Taylor Murray	1	3
Maci Morris	1	1
Tatyana Wyatt	1	1

# **Consecutive Games with Double-Double:** n/a

<b>40-point games:</b> n/a	2017-18	Career
<b>30-point games:</b> n/a	2017-18	Career
20-point games: Maci Morris	<u>2017-18</u> 5	Career 6
Taylor Murray	1	4
Makenzie Cann	0	1
Tatyana Wyatt	1	1

#### Consecutive 20-point games:

1 by Makenzie Cann

#### Consecutive Games with a 3-pointer:

5 by Jaida Roper

2 by Makenzie Cann

2 by Maci Morris

#### Consecutive Games with at least one steal:

5 by Taylor Murray

1 by KeKe McKinney

18 all-conference performances, including four SEC Player of the Year honors.

#### SHOOTING WORK CONTINUES TO PAY OFF

After the 2014-15 season, Coach Mitchell put a point of emphasis on Kentucky becoming a better shooting team, asking his Wildcats to increase their field goal percentage from that season - which was 38% - to 42-45%.

The 2015-16 team responded by putting in a ton of offseason work and working hard on their shooting during preseason practice. It worked as the Wildcats shot 45.5% from the field that season, which was the highest field-goal percentage for a UK team since 1989-90, while its 35.6% from 3 was the highest since 2002-03. Overall, UK ranked top-10 in single-season UK history in points, scoring margin and field goals made, while its 154 3-pointers made and 475 assists just missed the top 10 by two 3-pointers and five assists.

The offensive showcase was noticed on the national level in 2015-16 as Kentucky ranked 24th in the nation in scoring offense, 16th in scoring margin, 18th in field goal percentage and 26th in 3-point field goal percentage. And although the turnovers and steals didn't come in at the pace they had in the past, UK's defense stayed fundamentally strong, limiting opponents to 60.6 points per game and a .372 mark from the field with 131 blocks, 507 turnovers forced and 222 steals.

The Wildcats strong shooting continued last season as UK hit 42.7% from the field, which was the third highest field-goal percentage since 2005-06. UK hit 169 3s last year, which was the sixth most in a single season in program history.

So far this season, UK is hitting 41.8 percent from the field and 36.4 percent from 3.

#### AKHATOR, EPPS SELECTED IN WNBA DRAFT

Evelyn Akhator and Makayla Epps began their professional careers in the Women's National Basketball Association as both were selected in the 2017 WNBA Draft. Akhator was selected third overall by the Dallas Wings, becoming the highest draft pick in school history. Akhator is the third player in program history to be a first-round selection and the first since A'dia Mathies in 2013. Epps became the fifth Matthew Mitchell coached player to be selected, going 33rd overall to the Chicago Sky.

Akhator and Epps are the first Kentucky players selected in the WNBA Draft since DeNesha Stallworth was taken 25th overall in the 2014 draft. In his 10-year tenure with the Wildcats, Matthew Mitchell has had five players selected in the WNBA Draft. Victoria Dunlap was the second-ever UK player selected back in 2011, while Mathies was previously the highest pick in school history going 10th in 2013.

#### MITCHELL INKS 2 HIGH SCHOOL STARS TO NLIS

Matthew Mitchell continues to sign some of the best high school basketball players in the country to play at Kentucky as he inked high school stars Blair Green (Harlan, Ky.) and Rhyne Howard (Cleveland, Tenn.) to National Letters of Intent on Nov. 8.

Green is a four-start prospect by ESPN.com which ranks her as the ninth best wing in the 2018 class. Green had a great junior season for Harlan County High School averaging 23.1 points per game, 7.2 rebounds per game and hit 53.8% from the field, including 43.8% from 3.

All-Star Girl's Report ranks Howard as the eighth best player overall in the 2018 class while ESPN tabbed her the 10th best guard in the class. Howard averaged 19.6 points per game, 7.2 rebounds per game, 4.6 steals per game, 3.8 assists per game and 1.2 blocks per game as a junior at Bradley Central High School. She scored 647 points last year for the Bears, hitting 55 percent from the field, 40 percent from 3 and 74 percent from the free throw line.

#### HOWARD, GREEN ON NAISMITH HS WATCH LIST

University of Kentucky women's basketball signees Rhyne Howard (Cleveland, Tenn.) and Blair Green (Harlan, Ky.) have been named to the 2017 Naismith Girls' High School Watch List, which annually names the top player in high school basketball. Howard and Green are two of just 50 players nationally to make the list.

#### MITCHELL TURNS PROGRAM AROUND

In 2009-10, Coach Mitchell implemented the "40 minutes of dread" style of play. Although UK doesn't play that style as much anymore, it started Kentucky on an impressive run of success.

- Recorded an impressive 216-76 overall record, including a 132-19 mark at home.
- Won 20-plus games every year, averaging 26.5 wins over the last seven years.
- Advanced to a school-record eight straight NCAA Tournaments, including three Elite Eight trips during that span with 15 NCAA Tournament wins.
- Nine top-four SEC finishes, including winning the SEC regular season title in 2012, its first in 30 years.
- Advanced to the SEC Tournament championship game four times
- Four SEC Player of the Year Award Winners
- Two SEC Freshman of the Year Winners

#### THE MAGIC "80"

The Wildcats hold a remarkable 341-23 (.936) record since 1974 when scoring 80 points or more. The last loss came at South Carolin on Feb. 26, 2017 when the Cats fell 95-87 in the regular-season finale. UK is 95-5 (.950) under Mitchell when scoring 80 points or more, including a 3-0 mark this season.

#### **UK IN OVERTIME**

UK is 29-26 all-time in overtime games, including a 10-3 mark under Matthew Mitchell, who is 12-5 in his 11-year career as a head coach in extra minutes.

#### KENTUCKY ALL-TIME

Kentucky is 791-523 (.601) in its 43rd year of varsity women's basketball, including 249-108 (.6947) in 11 seasons under Matthew Mitchell. Win No. 750 came against Auburn on Jan. 17, 2016 in Memorial.

#### 20+ WIN SEASONS UNDER MITCHELL

The Wildcats have won 20 or more games 18 times in 43 years of varsity basketball, including a school-record eight in a row. It's important to note that UK had just 10 20-win seasons in its first 33 years of varsity women's basketball, but has eight in 10 seasons of the Matthew Mitchell era.

#### SEC TOURNAMENT SEMIFINAL STREAK

The Wildcats advanced to the semifinals of the SEC Tournament for the eighth straight season, which is the longest active streak in the league.

### THE KENTUCKY WBB COACHING STAFF HAS $\dots$

Combined the Kentucky women's basketball coaching staff has compiled over 80 years of experience at the Division I level, including coaching or playing in a combined 38 NCAA Tournaments with eight Final Fours, four national championships and a WNBA Championship. Elzy and Butts are in their second stint in Lexington after serving on Mitchell's

staffs before. Butts was an associate head coach on Mitchell's first staff at Kentucky before Elzy joined the staff for four successful seasons. Dunn, who is a Women's Basketball Hall of Famer, has over 40 years of coaching experience, including three decades in the collegiate ranks.

#### **CATS REPLACING 2 ALL-AMERICANS IN 2017-18**

A key task this season will be replacing the All-America production of Makayla Epps and Evelyn Akhator, who combined to average 33.6 of the team's 70.9 points last season. Even with the loss of Epps/Akhator, UK still returns 52.6% of its scoring, 58.0% of its rebounding, 50.3% of its made field goals, 76.9% of its made 3-pointers and 64.7% of its assists from last season. In all, the Wildcats return eight of 11 eligible players.

#### **RECAPPING THE 2016-17 SEASON**

Kentucky is coming off a 22-11 record last season that saw the Wildcats make a school-record eighth straight appearance in the NCAA Tournament. The Wildcats also hosted the first and second rounds of the event for the fourth straight season. UK finished No. 18 in The Associated Press Top 25 and No. 25 in the USA Today/Coaches Top 25. It was the eighth straight season the Wildcats have finished inside the top 25 of both national listings. Mitchell's 2016-17 squad, which finished with the No. 14 overall RPI in the final NCAA RPI report, played the second-toughest schedule in the nation in 2016-17 with 25 of its 33 games being played against teams that finished in the top 100 of the NCAA RPI report. The Wildcats played 13 games against top-25 RPI teams with four wins, while it had six wins against RPI top 50 teams.

#### CATS TABBED TO WBCA ACADEMIC TOP 25

UK ended the 2016-17 season with a 3.492 team grade point average, which ranked 24th nationally in the Women's Basketball Coaches Association's Academic Top 25 Team Honor Roll. Kentucky is the only Southeastern Conference team to make the WBCA Academic Top 25 and one of only three teams to claim the honor while also sitting top 20 in the final Association Press Top 25.

Matthew Mitchell has put an emphasis on academics since arriving on campus as the Wildcats have had a 3.0 team GPA or better each of the last nine semesters. Last fall, the Wildcats posted a 3.517 team GPA, which was the highest GPA for a semester in the Mitchell era. UK followed that with a 3.464 team GPA in the spring with four players earning 4.0s. UK earned a 3.3 team GPA in the fall of 2017. Under Mitchell, 34 Wildcats have been tabbed to the SEC Academic Honor Roll and 100 percent of Mitchell's players have received their degrees.

#### SIX CATS PLAYING OVERSEAS

Kentucky women's basketball currently has six alumnae who signed professional contracts to play overseas for the 2017-18 season.

- Azia Bishop is playing for Feko Ilgaz in Turkey.
- Bria Goss is playing for Maccabi Raanana in
- DeNesha Stallworth and Jennifer O'Neill are playing Artego Bydg. in Poland.
- · Janee Thompson is playing for Mark in Sweden.
- Evelyn Akhator is playing for Dynamo NR in
- · Makayla Epps will go overseas and play at some point this year.

#### A WINNING INSTITUTION

Both the Kentucky men's and women's basketball team have been national contenders the past few years with great success on the court. UK has tallied a 568-125 combined record between its two programs since 2009-10. That record includes a 268-22 mark in Lexington. UK was one of three schools to have both men's and women's programs as a top four seed in the 2016 NCAA Tournament.

Both the UK men's and women's basketball teams have posted an eighth straight 20-win season in 2016-17. Kentucky is one of just three institutions (Duke and BYU) in the NCAA that have seen both their men's and women's basketball programs tally 20 or more wins in the last eight straight seasons.

#### MATTHEW AND JENNA MITCHELL DONATE \$1 MILLION TO UK ATHLETICS

In June of 2014, Coach Matthew Mitchell and his wife, Jenna, pledged \$1 million over the next 10 years to the University of Kentucky Athletics Department. The donation will provide UK Athletics \$100,000 per year over the next 10 years to be used for a variety of capital projects, including updates and renovations for football. The donation is the largest ever given by a UK athletics employee to the athletics department.

Matthew and Jenna have been very active in the Lexington community since arriving in Lexington. In October 2016, Matthew and Jenna were presented the Community Service Award by the Urban League of Lexington.

#### **RUPP ARENA CHOSEN FOR 3 STRAIGHT NCAA** REGIONAL TOURNAMENTS

For the first time since the women's basketball Final Four in 1986, Rupp Arena and the University of Kentucky hosted the NCAA regional tournament in 2016 and 2017 and will again 2018 for women's basketball. In 2018, Lexington will again play host at Rupp Arena, joined by Albany, N.Y. (Times Union Center), Kansas City, Mo. (Sprint Center) and Spokane, Wash. (Spokane Veterans Memorial Arena), with regional play taking place March 23-26.

# CATS IN RECORD BOOK ...

#### Career 3PFG Made

- 1. Sara Potts, 271
- 2. Jennifer O'Neill, 197
- 3. A'dia Mathies. 177
- 4. Keyla Snowden, 176
- 5. Stacey Reed, 175
- 6. Jenny Pfeiffer, 162 7. MACI MORRIS, 141
- 8. Tiffany Wait, 115
- 9. Sam Mahoney, 113
- 10. Bria Goss, 112

#### Career Blocks

- 1. Sarah Elliott, 195
- 2. Victoria Dunlap, 178
- 3. Valerie Still, 156
- 4. Azia Bishop, 152
- 5. J. Humphrey, 107
- 6. Leslie Nichols, 102
- 7. Samarie Walker, 96
- 8. Laura Meadows, 95
- 9. Rita Adams/Shantia Owen, 81
- --- ALYSSA RICE, 75

#### 1,000 Point Club

- 1. Valerie Still, 2,763
- 2. A'dia Mathies, 2,014
- 3. Victoria Dunlap, 1,846
- 4. Leslie Nichols, 1,797
- 5. Makayla Epps, 1,790
- 6. Samantha Mahoney, 1,601
- 7. Pam Browning, 1,598
- 8. Sara Potts, 1,563
- 9. Sarah Elliott, 1,502
- 10. Elisabeth Lukschu, 1,488
- 11. Selia "SeSe" Helm, 1,487
- 12. Stacey Reed, 1,482
- 13. Jennifer O'Neill, 1,449
- 14. Tiffany Wait, 1,445
- 15. Jodie Whitaker, 1,433 16. Kristi Cushenberry, 1,358
- 17. Belitta Croley, 1,339
- 18. Bria Goss, 1,318
- 19. Stacy McIntyre, 1,215
- 20. Maria Donhoff, 1,187
- 21. LaTonya McDole, 1,180
- 22. Lea Wise, 1,179
- 23. Patty Jo Hedges, 1,176
- 24. Jocelyn Mills, 1,170
- 25. Karen Mosley, 1,135
- 26. Janet Timperman, 1,080
- 27. Tedra Eberhart, 1,071
- 28. Kim Denkins, 1,057 29. Debbie Miller, 1,031
- 30. Laura Meadows, 1,024 Janee Thompson, 1,024
- 32. Sandy Harding, 1,023
- --- MACI MORRIS, 936

# WHEN WAS THE LAST TIME ...

#### **SCORING**

A player scored 40+ points: 42, Makayla Epps vs. Miss. State, 1-12-15 A player scored 30+ points: 30, Makayla Epps vs. Belmont, 3-17-17 A player scored 25+ points: 30, Makayla Epps vs. Belmont, 3-17-17 A player scored 20+ points: 22 by Maci Morris, at TAMU, 1-04-18 Player came off the bench to score 20 or more points: 20, Tatyana Wyatt vs. Evansville, 12-5-17

Two players score 20 or more points in a game: 20 by Maci Morris/ Tatyana Wyatt, vs. Evansville, 12-5-17

Three players had 20 or more points in a game: vs. Morehead St., 11-18-15 (28, Alexis Jennings; 22, Janee Thompson; 21 Makayla Epps)

Two players score 30 points or more in a game: n/a

- A player record five or more consecutive 20-plus point games: 7 by Kim Denkins (27 vs. Indiana, 12-8-95; 22 vs. Florida, 12-16-95; 20 vs. Syracuse, 12-21-95; 24 vs. Miami (OH), 12-32-95; 21 vs. Duke, 12-29-95; 31 vs. N.C. State, 12-30-95; 20 vs. Ole Miss, 1-3-96)
- A player record four or more consecutive 20-plus point games: 4 by Makayla Epps (20 vs. Ole Miss, 1-26-17; 20 at Missouri, 1-30-17; 23 vs. South Carolina, 2-2-17; 23 vs. Vandy, 2-5-17)
- A player record three or more consecutive 20-plus point games: 3 by Makayla Epps (31 vs. South Carolina, 3/4/17; 30 vs. Belmont, 3-17-17; 21 vs. Ohio State, 3-19-17)
- A player record back-to-back 20-plus point games: 3 by Makayla Epps (31 vs. South Carolina, 3/4/17; 30 vs. Belmont, 3-17-17; 21 vs. Ohio State, 3-19-17)
- A player record back-to-back 30-plus point games: Makayla Epps 31 vs. S. Carolina, 3-4-17; 30 vs. Belmont, 3-17-17
- A player score 15 or more points in the 1st half: 18, Maci Morris vs. Evansville, 12-5-17
- A player score 15 or more points in the 2nd half and OT: 17, Maci Morris at Washington State, 11-19-17
- A player score 20+ points in the 1st half: 20, Taylor Murray vs. Sacramento State, 11-10-17
- A player score 20+ points in the 2nd half and OT: 22, Evelyn Akhator vs. Miss. State, 2-23-17
- A player hit a last-second shot to win the game: Makayla Epps vs. Mississippi State, 2-23-17 (hit the game-winning basket with 8.7 remaining in the contest to put Kentucky up 77-75 in OT)
- A freshman score 25 points or more: 27, Alexis Jennings vs. Tennessee State, 12-28-14

All five starters in double figures: vs. Oklahoma, 3-21-16 No player scored in double figures: vs. LSU, 1-16-03

## **DOUBLE-DOUBLES**

A player record a double-double: Alyssa Rice (11pts/12rebs), at Miami (Fla.), 12-10-17

**10-20 Game:** Evelyn Akhator (14pts/23rebs), vs. Ohio State, 3-19-17 **20-20 Game:** Valerie Still (42 pts/20 rbs) vs. Charleston, 12-19-82

**20-10 Game:** Tatyana Wyatt (20pts/10rebs), vs. Evansville, 12-5-17 **30-10 Game:** Victoria Dunlap (33 pts/18 rbs) vs. Butler, 11-15-09

More than one player with a double-double in the same game: Evelyn Akhator (20 pts/11 rbs) and Taylor Murray (11 pts/13 rbs) at LSU, 1-19-17

- Three players with a double-double in the same game: Alexis
  Jennings (28pts/13rebs), Evelyn Akhator (12pts, 16rebs),
  Makayla Epps (21pts, 11rebs,12asts) vs. Morehead State, 11-18-15
- A player record back-to-back double-doubles: Makenzie Cann (2) (15pts/10rebs) at Wash. State, 11-19-17; (15pts/10rebs) vs. Morehaed State, 11-22-17
- More than one player record back-to-back double-doubles: Victoria Dunlap (11 pts/12 rbs) and Eleia Roddy (13 pts/10 rbs) vs. NCAT, 1-1-09; Victoria Dunlap (20 pts/15 rbs) and Eleia Roddy (11 pts/10 rbs) vs. Miami (Ohio), 1-3-09

Double-Double in Points and Rebs: Alyssa Rice (11pts/12rebs), at

Miami (Fla.), 12-10-17

**Double-Double in Points and Assists:** Janee Thompson (16 pts/10 ast) vs. LSU, 2-7-16

Double-Double in Points and Blocks: n/a

**Double-Double in Points and Steals:** Leslie Nichols (18 pts/11 steals) vs. Louisville, 2-14-86

- A player record four or more consecutive double-doubles: 5 by Evelyn Akhator (10pts/14rebs) vs. Washington, 3-25-16, (18pts/10rebs) vs. Miami, 11-11-16, (28pts/13rebs) vs. Albany, 11-12-16, (17pts/11rebs) vs. New Hampshire, 11-17-16, (12pts/14rebs) at Colorado, 11-19-16
- A player record five or more consecutive double-doubles: 5 by Evelyn Akhator (10pts/14rebs) vs. Washington, 3-25-16, (18pts/10rebs) vs. Miami, 11-11-16, (28pts/13rebs) vs. Albany, 11-12-16, (17pts/11rebs) vs. New Hampshire, 11-17-16, (12pts/14rebs) at Colorado, 11-19-16
- A player record a triple-double in a game: (2nd in school history)
  Makayla Epps, vs. Morehead State, (21pts, 12ast, 11 rebs) 11-18-15
- A player record a perfect game (at least five FGs made): Makayla Epps vs. Middle Tennessee, 12-12-14 (6-of-6 FGs)
- **5** or more players score in double figures: 5 at S. Carolina (2-26-17) Epps (10), Cann (15), Akhator (14), Murray (29), Morris (14)
- 6 or more players score in double figures: 6 vs. New Hampshire (11-17-16) - Makenzie Cann (20), Eveyln Akhator (17), Makayla Epps (14), Jessica Hardin (11), Alyssa Rice (10), Maci Morris (10)
- 7 or more players score in double figures: 8 vs. Lipscomb (11-21-13) Stallworth (14), Walker (10), Thompson (16), Goss (18), Evans (12), O'Neill (11), Pinkett (15), Harper (12)

#### **FIELD GOALS**

Made 12 FG in a game: 12, Makayla Epps vs. S. Carolina, 3-4-17
Made 13 FG in a game: 13, Makayla Epps vs. Washington, 3-25-16
Made 14 FG in a game: 18, Makayla Epps vs. Mississippi State, 1-12-15
Made 15 FG in a game: 18, Makayla Epps vs. Mississippi State, 1-12-15
Made 16 FG in a game: 18, Makayla Epps vs. Mississippi State, 1-12-15
Made 17 FG in a game: 18, Makayla Epps vs. Mississippi State, 1-12-15
Made 18 FG in a game: 18, Makayla Epps vs. Mississippi State, 1-12-15

#### FIELD GOALS ATTEMPTED

Attempted 29 FG in a game: 30, Makayla Epps vs. Miss. State, 1-12-15 Attempted 28 FG in a game: 30, Makayla Epps vs. Miss. State, 1-12-15 Attempted 26 FG in a game: 26, Maci Morris vs. Cal, 12-21-17 Attempted 25 FG in a game: 26, Maci Morris vs. Cal, 12-21-17 Attempted 24 FG in a game: 26, Maci Morris vs. Cal, 12-21-17 Attempted 23 FG in a game: 26, Maci Morris vs. Cal, 12-21-17 Attempted 22 FG in a game: 26, Maci Morris vs. Cal, 12-21-17 Attempted 21 FG in a game: 26, Maci Morris vs. Cal, 12-21-17 Attempted 20 FG in a game: 26, Maci Morris vs. Cal, 12-21-17

#### THREE-POINTERS

A player with 5 in a game: 5, Maci Morris at Baylor, 11-30-17

A player with 6 in a game: 6, Makenzie Cann, vs. New Hamp., 11-17-16

A player with 7 in a game: \*7, Sara Potts vs. Chattanooga, 3-20-05 (7-14)

Attempted 10 or more in a game: 10, Jennifer O'Neill vs. Vandy, 3-5-15

#### **FREE THROWS**

Made 10 FT in a game: 10, Taylor Murray at Missouri, 1-30-16
Made 11 FT in a game: 12, Makayla Epps at Ole Miss, 01-21-16
Made 12 FT or more in a game: 12, Makayla Epps at Ole Miss, 01-21-16
Attempted 10 FT in a game: 10, Makayla Epps vs. Vandy, 2-5-17
Attempted 11 FT in a game: 12, Evelyn Akhator, vs. Wash. St., 12-21-16
Attempted 12 FT in a game: 12, Evelyn Akhator, vs. Wash. St., 12-21-16
Attempted 15 or more FTs in a game: 15, Makayla Epps vs. Miami, 11-11-16

# WHEN WAS THE LAST TIME ...

Hit 100% (10 or more attempts): Taylor Murray, 01-30-17 (10-10)

#### REBOUNDS

A player with 10+ rebounds: 10, Alyssa Rice vs. Cal, 12-21-17
A player with 11+ rebounds: 12, Alyssa Rice at Miami (Fla.), 12-10-17
A player with 12+ rebounds: 12, Alyssa Rice at Miami (Fla.), 12-10-17
A player with 13+ rebounds: 23, Evelyn Akhator vs. Ohio St., 3-19-17
A player with 14+ rebounds: 23, Evelyn Akhator vs. Ohio St., 3-19-17
A player with 15+ rebounds: 23, Evelyn Akhator vs. Ohio St., 3-19-17
A player with 16+ rebounds: 23, Evelyn Akhator vs. Ohio St., 3-19-17
A player with 17+ rebounds: 23, Evelyn Akhator vs. Ohio St., 3-19-17
A player with 18+ rebounds: 23, Evelyn Akhator vs. Ohio St., 3-19-17
A player with 19+ rebounds: 23, Evelyn Akhator vs. Ohio St., 3-19-17
A player with 20+ rebounds: 23, Evelyn Akhator vs. Ohio St., 3-19-17
A player with 21+ rebounds: 23, Evelyn Akhator vs. Ohio St., 3-19-17
A player with 25+ rebounds: \*27, Valerie Still vs. National College, 2-9-82
A player with back-to-back games with 15+ rebounds: Evelyn Akhator
15 rebs at Alabama (1-12-17); 16 rebs vs. Georgia (1-15-17)

**10+ Rebs in three consecutive games:** 3, Evelyn Akhator (3-4-17 to 3-1917)

**10+ Rebs in four consecutive games:** 5, Evelyn Akhator (3-25-16 - 11-19-16)

**10+ Rebs in five consecutive games:** 5, Evelyn Akhator (3-25-16 - 11-19-16)

10+ Rebs in six consecutive games: 7, Eleia Roddy (2008)

Two players grab 10+ rebounds in a game: 11, Akhator; 13, Murray at LSU, 1-19-17

Three players grab 10+ rebounds in a game: 16, Akhator; 13, Jennings; 11, Epps vs. Morehead State, 11-18-15

#### **ASSISTS**

A player with 8 or more assists in a game: 8, Taylor Murray at Washington State, 11-19-17

A player with 9 or more assists in a game: 11, Taylor Murray vs. Florida. 2-19-17

A player with 10 or more assists in a game: 11, Taylor Murray vs. Florida, 2-19-17

A player with 11 or more assists in a game: 11, Taylor Murray vs. Florida, 2-19-17

A player with 12 or more assists in a game: 12, Makayla Epps vs. Morehead State, 11-18-15

#### **BLOCKS**

A player with 5 or more blocks in a game: 5, Dorie Harrison vs. Evansville, 12-5-17

A player with 6 or more blocks in a game: 6, Alexis Jennings vs. Oklahoma, 3-21-16

A player with 7 or more blocks in a game: \*7, DeNesha Stallworth vs. Texas A&M, 2-18-13

#### **STEALS**

A player with 5 steals in a game: 5, Taylor Murray vs. Louisville, 12-17-17
A player with 6 steals in a game: 6, Taylor Murray at Arkansas, 2-17-17
A player with 7 steals in a game: 7, Janee Thompson vs. TSU, 12-28-14
A player with 8 steals in a game: 9, A'dia Mathies vs. Neb.-Omaha, 11-23-11
A player with 9 steals in a game: 9, A'dia Mathies vs. Neb.-Omaha, 11-23-11
A player with 10 steals in a game: 10, Erica Jackson vs. EKU, 2-16-99
A player with 11 or more steals in a game: \*11, Leslie Nichols vs.
Louisville, 2-14-86

#### **MINUTES**

Played every minute of a game: 40 Taylor Murray vs. TAMU, 1-4-18
Played over 40 minutes: 44, Makayla Epps/Evelyn Akhator vs. Miss.
State, 2-23-17

Played over 45 minutes: 45, Makayla Epps & Makenzie Cann at

Louisville, 12-4-16

Played over 50 minutes: 51, Kastine Evans vs. Baylor - 4OT, 12-6-13

#### **FOULS**

Four or more UK players foul out in a game: Jennifer Humphrey, Sarah Elliott, Chanté Bowman, Brittany Edelen vs. Louisville, 12-3-06

#### THE LAST TIME KENTUCKY...

Won a game by 20 or more pts: +38 (100-62) vs. Evansville, 12-5-17 Won an SEC game by 20 or more pts: +32 (89-57) vs. Ole Miss, 1-26-17 Won a game by 30 or more pts: +38 (100-62) vs. Evansville, 12-5-17 Won an SEC game by 30 or more pts: +32 (89-57) vs. Ole Miss, 1-26-17 Won a game by 40 or more pts: +49 (92-53) vs. UNH, 11-17-16 Won an SEC game by 40 or more points: +44 (97-53) vs. Auburn, 1-20-13 Won a game by 50 or more pts: +54 (85-31) vs. UNC Asheville, 3-19-16 Won an SEC game by 50 or more pts: \*+53 (100-47) vs. Miss. State, 1-17-13

Won a game by 60 or more pts: +68 (92-24) vs. Jackson St., 11-29-15 Won a game by 70 or more pts: +75 (100-25) vs. Jacksonville St., 11-15-11

Scored 100 pts or more in a game: 100 vs. Evansville, 12-5-17
Scored 100 pts or more in an SEC game: 108 vs. Ole Miss, 2-13-14
Scored 90 points or more in a game: 100 vs. Evansville, 12-5-17
Scored 90 points or more in three straight games: 96 vs. Wagner, 11-10-13; 103 vs. Georgia Southern, 11-13-13; 96 vs. Central Michigan, 11-17-13

Scored 90 points or more in four straight games: 4 - 96 vs. Wagner, 11-10-13; 103 vs. Georgia Southern, 11-13-13; 96 vs. Central Michigan, 11-17-13, 116 vs. Lipscomb 11-12-13

Scored 80 points or more in a game: 100 vs. Evansville, 12-5-17
Scored 50 points or more in the first half: 55 vs. Evansville, 12-5-17
Scored 50 points or more in the second half: 50 vs. Florida, 3-4-16
Scored 60 points or more in first half: 60 vs. Grambling, 12-29-13
Scored 60 points or more in second half: 60 vs. Ole Miss, 2-13-14
Lost a game by 20 or more points: -24 (87-63) vs. UofL, 12-17-17
Lost a game by 30 or more points: -30 (93-63) vs. South Carolina, 3-5-16
Lost a game by 40 or more points: -44 (39-83) vs. Tennessee, 1-27-2001
Lost an SEC game by 40 or more points: -72 (38-110) vs. Tennessee, 1-21-01
Lost a game by 60 or more points: -72 (38-110) vs. Tennessee, 1-21-01
Lost a game by 70 or more points: -72 (38-110) vs. Tennessee, 1-21-01
Allowed 100 points: 130 by Baylor, 12-6-13

Allowed 90 or more points: 90 by Baylor, 11-30-17
Scored fewer than 50 points: 49 vs. Tennessee, 12-31-17
Scored fewer than 40 points: 36 vs. LSU, 12-18-2005

Scored fewer than 20 points in a half: 20 (1st) vs. Tennessee, 12-31-17 Held opponent to 50 points or fewer: 34 vs. Gardner-Webb, 11-12-17 Held opponent to 40 points or fewer: 34 vs. Gardner-Webb, 11-12-17 Held opponent to 30 points or fewer: 24 by Jackson St., 11-29-15

Scored fewer than 25 points in a half: 20 (1st) vs. Tennessee, 12-31-17

**Held opponent to 20 pts or fewer in the 1st half:** 20 at Middle Tennessee, 12-28-17

**Held opponent to 20 pts or fewer in the 2nd half:** 18 vs. Gardner-Webb, 11-12-17

**Held SEC opp. to 20 pts or fewer in the 1st half:** 20 at Arkansas, 2-16-17

**Held an opponent to 10 points or fewer in the first half:** \*9 by Charleston Southern, 12-10-04

Held an opponent to 10 points or fewer in the second half: \*7 by Jackson St., 11-29-15

Won a game after trailing at the half: at Wash. State, 11-19-17 (35-34) Won a game after trailing 10+ at the half: at Arizona St., 11-15-15 (29-17) Won an SEC game after trailing at the half: vs. Miss. ST., 2-23-17, (31-30) Won after trailing at the half at home: vs. Miss. State, 2-23-16 (31-30)

# WHEN WAS THE LAST TIME ...

```
Won a game after trailing at the half on the road: at Wash. State,
                                                                         Forced 30 or more turnovers in an SEC game: 31 vs. Tennessee, 3-3-13
    11-19-17 (35-34)
                                                                         Forced 40 or more turnovers in a game: *49 vs. ARK-Pine Bluff, 12-11-11
Scored 100 or more points and lost: n/a
                                                                         Committed 30 or more turnovers in a game: 30 at Florida, 1-31-16
Scored 80 points or more and lost: at S. Carolina, 2-26-175 (95-87)
                                                                         Committed 30 or more turnovers and won: 34 vs. Green Bay, 3-19-12
                                                                         Committed five turnovers or fewer: 5 vs. New Hampshire, 11-17-16
Scored 50 points or fewer and won: 48 vs. Louisville, 12-2-12
Game decided by one point: vs. Tennessee, 1-25-16 (W, 64-63)
                                                                         Committed 10 turnovers or fewer in a non-con game: 6 vs. Evansville,
Game decided by two points: vs. Mizzou, 1-5-17 (W, 64-62)
Game decided by three points: vs. Belmont, 3-17-17 (73-70)
Shot 50 percent or better vs. non-conference opponent: 57.1% (40-
    of-70) vs. Evansville, 12-5-17
Shot 50% or better vs. SEC opponent: 58.6% (34-58) vs. Ole Miss, 1-26-17
Shot 50 percent or better in consecutive games: two - NKU (55.2%)
    12-2-15; Louisville (51.8%) 12-10-15
Shot 55 percent or better: 57.1 vs. Evansville, 12-5-17
Shot 60 percent or better: 60.7 vs. Arkansas, 2-18-07
Shot 70 percent or higher in a half: 72.2 (2nd half) vs. Liberty, 3-20-10
Shot 60 percent or higher from 3: 61.1 vs. Colorado, 11-22-15
Shot 30 percent or lower: 25.6 vs. Cal, (18-of-68), 12-21-17
Shot 20 percent or lower: 20.0 vs. Georgia, (12-of-60), 3-02-07
Shot 15% or lower in a half: 13.6 (1st half) vs. USC (3-of-22), 3-2-08
Held an opponent to lower than 30 percent: 29.8% (14-of-47) by
    Marshall, 11-26-17
Held an opponent to lower than 20 percent: 15.6% (7-of-45)
    by Jackson State, 11-29-15
Held an opponent to lower than 15 percent in a half: 4.2% (2nd half)
    vs. Jackson State, 11-29-15
Opponent shot 50 percent or better: 53.8% by Baylor (35-of-65),
    11-30-17
Opponent shot 60 percent or better: 61.8% by S. Carolina (34-of-55),
    2-26-17
Opponent shot 50 percent or better in consecutive games: Two
    straight - Florida, 58.0% (29-of-50), 1-31-16; South Carolina, 52.0%
    (26-of-50), 2-4-16
Did not hit a 3-pointer: vs. Middle Tenn., 12-9-16 (0-of-9)
Held opponent without a 3-pointer: Texas A&M (0-3), 2-28-16
Held consecutive opponents without a 3-pointer: Delaware State,
    11-10-12 (0-of-0) and Baylor, 11-13-12 (0-3)
Opponent hit 10 or more 3-pointers: 10 by Louisville, 12-17-17
Hit 10 or more 3-pointers: 11 at Baylor, 11-30-17
Hit 11 or more 3-pointers: 11 at Baylor, 11-30-17
Hit 12 or more 3-pointers: 12 vs. New Hampshire, 11-17-16
Hit 13 or more 3-pointers: *14 vs. Mississippi State, 1-8-12 (14-of-30)
Pulled down 60 or more rebounds: *67 vs. Morehead State, 11-18-15
Pulled down 65 or more rebounds: *67 vs. Morehead State, 11-18-15
Had 20 or more Reb. than Opp: 25 vs. Marshall, 11-26-17 (47-22)
Had 30 or more assists in a game: 32 vs. Morehead St., 11-18-15
Had 20 or more assists in a game: 23 vs. Evansville, 12-5-17
Had 20 or more assists in three straight games: 4 - 32 vs. Morhead
```

St.,11-18-15; 24 vs. Colorado 11-22-15; 26 vs. Eastern Michigan

11-18-15; 24 vs. Colorado 11-22-15; 26 vs. Eastern Michigan 11-25-

(2/23/82); 25 vs. Alabama (2/26/82); 29 vs. LSU (2/27/82), 27 vs.

Had 19 or more blocks in a game: \*19 vs. North Carolina A&T, 12-6-05

Had 20 or more steals in a game: 24 vs. Georgia Southern, 11-13-13 Had 25 or more steals in a game: \*28 vs. West Virginia, 12-12-93 Opponent had 10 or more steals in a game: 10 by Alabama, 1-12-17 Forced 30 or more turnovers in a game: 37 vs. Jackson State, 11-29-15

Had 20 or more assists in four straight games: 32 vs. Morhead St.,

Had 20 or more assists in five straight games: 26 vs. Louisville

Had 10 or more blocks in a game: 10 vs. Evansvillee, 12-5-17 Opponent had 10 or more blocks in a game: 10 vs. Ohio State, 3-19-17

Tennessee (2/28/82) and 24 vs. Illinois (3/14/82)

Had 10 or more steals in a game: 15 at TAMU, 1-4-18

11-25-15; 22 vs. Jackson State 11-29-15

15; 22 vs. Jackson State 11-29-15

12-5-17 Committed 10 turnovers or fewer in an SEC game: 9 at TAMU, 1-8-18 Opponent committed fewer than 10 turnovers: 6 by Ohio St., 3-19-17 Attempted 40 FT: 42 vs. Tennessee St., 3-20-15 Attempted fewer than five FT: 4 vs. South Carolina, 1-13-11 Made 30 FT: 31 vs. Tennessee St., 3-20-15 Made 40 FT: 49\* vs. Baylor, 12-6-13 Hit 100 percent from the free-throw line (min. 10 made): \*12-of-12 vs. Missouri, 1-13-13 Won an overtime game: vs. Miss. State, 2-23-17, (78-75) (H) 10T Lost an overtime game: vs. Arizona State, 12-11-16 (73-71) (A) 10T Played a double-overtime game: vs. Miss. State, 2-12-15 (92-90) (H) Played a triple-overtime game: vs. Baylor, 12-6-13 (133-130) (N) 4OT Played a quadruple-overtime game: vs. Baylor, 12-6-13 (133-130) (N) 4OT Started three freshmen in a game: (Evans, Conwright, Drake) vs. UTC, 12-11-10 Started four freshmen in a game: (Mendeng, Helm, Hawthorne, Stoglin) vs. Tennessee, 1-27-2001 **Defeated a Top-5 opponent:** 2-23-17 - #22/rv UK 78 - #3/2 vs. Miss. State 75 (OT) (H) **Defeated a Top-10 opponent:** 2-23-17 - #22/rv UK 78 - #3/2 vs. Miss. State 75 (OT) (H) **Defeated a Top-25 opponent:** 2-23-17 - #22/rv UK 78 - #3/2 vs. Miss. State 75 (OT) (H) Defeated a Top-25 non-conference opponent at home: 12-1-16 - #17 UK 82 - #12 Oklahoma 68 (H) Defeated a Top-25 non-conference opponent on the road: 11-15-15 -#17/18 UK 68 - #15/15 Arizona State 64 (A) Defeated a Top-25 opponent at a neutral site: 3-4-16 #13/13 UK 92 -#25/24 Florida 69 (N) - SEC Tournament Quarterfinals Defeated a Top-10 SEC opponent at home: 2-23-17 - #22/rv UK 78 -#3/2 vs. Miss. State 75 (OT) (H) Defeated a Top-25 SEC opponent at home: 2-23-17 - #22/rv UK 78 -#3/2 vs. Miss. State 75 (OT) (H) Defeated a Top-25 opponent on the road: 2-18-16 - #16/16 UK 83 -#14/14 Mississippi State 60 (A) Defeated a Top-25 SEC opponent on the road: 2-18-16 - #16/16 UK 83 - #14/14 Mississippi State 60 (A) **Defeated a Top-10 opponent on the road:** 12-7-14 - UK 77 - #7/7 Louisville 68 (A) Defeated a Top-10 SEC opponent on the road: 2-16-14 - UK 75 - #8/8 Tennessee 71 (A) Was defeated by an unranked opp. (while ranked) at home: vs. Texas A&M (77-68), 1-8-17 (#24/rv) Was defeated by an unranked opp. (while ranked) on the road: at Miami (Fla.) (54-65), 12-10-17 (#20/23) Was defeated by an unranked opp. (while ranked) at a neutral site: vs. Illinois (77-71), 11-27-14 (#9/10) \* Denotes a school record

# Head Coach Matthew Mitchell

# **UK's All-Time Winningest Coach**

# 11th Season at Kentucky

- Became UK's all-time winningest coach on March 3, 2013 with 139 wins in just six seasons.
- Has 102 career SEC wins, which ranks 10th most in league history
- Two-time AP SEC Coach of the Year (2010 & 2012).
- Led UK to postseason event every season. (2 WNIT, 8 NCAA)
- School-record eight consecutive NCAA Tournament appearances.
- Three NCAA Elite Eight finishes. (2010, 2012 and 2013)
- Five Sweet 16 appearances. (2010, 2012, 2013, 2014, 2016)
- Led UK to its first SEC Regular Season Championship in 30 years during the 2011-12 season.
- Nine top-four finishes in the SEC in his 10 seasons.
- Four SEC Tournament title game appearances in the last six years. (2010, 2011, 2013, 2014)
- 132 consecutive appearances in the AP Top 25 poll from 2009-10 to 2016-17 (eighth longest streak in poll history.)
- · School-record eight straight 20-win seasons.
- Compiled an impressive 152-32 (.826) mark at home (includes Rupp Arena), including a 132-19 (.885) over the last nine seasons.
- Led UK to a school-record 30 wins in 2012-13.
- Led UK to a school-record 13 SEC wins in 2011-12 and 2012-13.
- Sixteen NCAA Tournament wins.
- Forty-seven wins over ranked opponents, including 16 over top 10.
   Seven top-20 recruiting classes, including the nation's fifth-ranked class in 2009-10 and 2012-13 and 16th-ranked class in 2016-17.
- Has coached 18 All-Conference Performers, including two who were named SEC Player of the Year in Victoria Dunlap (twice) and A'dia Mathies (twice), two who were SEC Freshman of the Year winners in A'dia Mathies and Bria Goss, and two SEC (Co) 6th Women of the Year winners in Keyla Snowden and Jennifer O'Neill (2014 and 2015).
- A UK player won the AP SEC Player of the Year 4 straight years, the 1st SEC school to accomplish that feat. Under his leadership, 34 different players have been named to the SEC Academic Honor Roll, seven
- have been All-SEC Freshmen honorees, three were named All-Americans, including just the second State Farm/WBCA All-American in school history in Victoria Dunlap and one player (Chelsea Chowning) was named an Academic All-American, the first in school history.

  • Five WNBA draft picks, including three in the first round - Dunlap was UK's first WNBA first round draft
- pick when she was chosen as the 11th overall pick in the 2011 WNBA Draft and A'dia Mathies was selected 10th overall by the Los Angeles Sparks in the 2013 draft. Last year, Evelyn Akhator became UK's highest ever pick when she went third overall to the Dallas Wings before Makayla Epps went 33rd overall to Chicago. DID YOU KNOW?
- Coach Mitchell and his three brothers (David, Mark, Stephen) are all Eagle Scouts.
- Named an honorary Rotarian in the Lexington chapter in 2011.
- Has three daughters, Lacy Lea Arant, Saylor Rose and Presley Blue ... Lacy is a 2012 graduate of Mississippi State ... Daughter, Saylor Rose, is named after former Wildcat, Victoria Essence Rose Dunlap.
- Became a grandfather in October 2017 as Lacy and her husband Stephen had their first son.
- Used to be the lead singer of a band called "Coach Mitchell and the B Team" and is now the lead singer "Matthew Mitchell and the Go Big Blue Band" which played prior to the football team's season opener at The New CWS.
- Gave \$100,000 of his new seven-year contract (May, 2012) back to the University of Kentucky for academic purposes.
- In 2014, pledged \$1 million over the next 10 years to UK Athletics through the Mitchell Family Foundation.
- In 2016, Matthew and Jenna were presented the Community Service Award by the Urban League of Lexington.

Year	School	Pos.	Record	SEC	Postseason
17-18	Kentucky	Head Coach	8-8	0-2	n/a
16-17	Kentucky	Head Coach	22-11	11-5	NCAA Second Round/SEC Semifinals
15-16	Kentucky	Head Coach	25-8	10-6	NCAA Sweet 16/SEC Semifinals
14-15	Kentucky	Head Coach	24-10	10-6	NCAA Second Round/SEC Semifinals
13-14	Kentucky	Head Coach	26-9	10-6	NCAA Sweet 16/SEC Tournament Finals
12-13	Kentucky	Head Coach	30-6	13-3	NCAA Elite Eight/SEC Tournament Finals
11-12	Kentucky	Head Coach	28-7	13-3	NCAA Elite Eight/SEC Regular Season Champions
10-11	Kentucky	Head Coach	25-9	11-5	NCAA Second Round/SEC Tournament Finals
09-10	Kentucky	Head Coach	28-8	11-5	NCAA Elite Eight/SEC Tournament Finals
08-09	Kentucky	Head Coach	16-16	5-9	WNIT Second Round
07-08	Kentucky	Head Coach	17-16	8-6	WNIT Quarterfinals/SEC Tournament Semifinals
06-07	Morehead St	. Head Coach	14-16		Third-place OVC finish
05-06	Morehead St	. Head Coach	16-13		OVC Tournament Semifinals
04-05	Kentucky	Asst. Coach	18-16		WNIT final four
03-04	Kentucky	Asst. Coach	11-17		-
02-03	Florida	Asst. Coach	9-19		-
01-02	Florida	Asst. Coach	18-11		NCAA Tournament
2000-01	Florida	Asst. Coach	24-6		NCAA Tournament
1999-00	Tennessee	Grad. Asst.	33-4		NCAA Runner-up

# MITCHELL VS. OPPONENTS

	UK Overa	
Alabama	11-2 2-0 11-	-2 -0
Albany. Alcorn State Appalachian State Arizona State Arkansas Arkansas Pine-Bluff	1-0	-0
Alcorn State	1-0 1-	-0
Arizona State	1-0 1-1	-0 -1
Arkansas	11-1 11-	-1
Arkansas Pine-Bluff	2-0 2-	-0
Arkansas Pine-Bluff Auburn Austin Peay. Baylor Belmont Binghamton Bradley Boston Butler Cal Centenary	11-3 11-	·3 -1
Baylor	2-3	-3
Belmont	2-0 2-	
Bradley	1-0	-0 -0
Boston.	1-0	-0
Butler	1-0 1-	-0
Centenary	0-1 0-	-0 -1
Central Michigan	2-0 2	-0
Cincinnati	1-0 1-	-0 -0
College of Charleston	- 1	-0 -0
Colorado	1-1 1-	-1
Connecticut	0-2 1-1 0-	-2
Delaware	1-0 1-	-ō
Delaware State	1-0 1	-0
Cal Centenary. Central Michigan Chattanoga Cincinnati College of Charleston Colorado Connecticut Dayton Delaware Delaware State DePaul Duke East Tennessee State. Eastern Illinois	2-0 2-	-0 -4
East Tennessee State	1-1 1-	-1
Eastern Illinois	- 3-	-1
Eastern Kentucky Eastern Michigan	1_0 1.	-1 -1
Evansville	1-0 1-	-1
Evansville FGCU Florida Florida Atlantic Florida A&M	0-1 0- 11-4 11-	.1
Florida Atlantic.	1-0 1	-5 -0
Florida A&M	1-0 1-	-0
Furman	1-0 1-	-0 -0
Georgia	9-7 9-	-7
Georgia Southern	1-0 1-	-0
George Washington	1-1 1-	-1 -0
Grambling State	1-0 2-	-0
Green Bay	1-0 1-	-0
Hampton	1-0 1-	-0 -0
Illinois	0-1 0	-1
Florida A&M Furman Gardner-Webb Georgia Georgia Southern George Washington Gonzaga Grambling State Green Bay Hampton High Point Illinois IUPUI Jackson State	1-0 1-	-1
Jackson State	1-0 1-	-0 -1
James Madison	1-0	-0
Jackson State Jacksonville State James Madison Kentucky Christian	- 1·	-0
Liberty	2-0 2-	-0 -0
Long Island	1-0 1-	-0
LSU	8-8 8- 6-5 6-	
Marist	2-0 2-	
Marshall	1-0 1-	-2
LSU Louisville Marist Marshall Maryatet McNeese State Miami (Fla.) Miami Ohio. Michigan Michigan Michigan State Middle Tennessee Minnesota Mississippi State Mississippi State Mississippi Valley State Missouri Montana Morehead State Murray State Murray State	0-1 0- 2-0 2-	-1 -0
Miami (Fla.)	1-1 1-	-1
Miami Ohio	4-0 0-2 0-2	٠0
Michigan State	1-0	-2 -0
Middle Tennessee	6-3 6-	-3
Minnesota	0-1 0- 12-1 12-	-1
Mississippi Valley State	2-0 2-	-0
Missouri	5-1 5-	-1
Morehead State	8-0	-0 -0
Murray State	1-0 2-	-3
Navv	1-0	-0 -0
Nebraska Nebraska Omaha	1-0	-0 -0
New Hampshire	1_∩ 1.	-0
Northeastern Northern Kentucky	1-0 1-	-0 -0
North Carolina	0-1 0	-1
North Carolina	1-0 1-	-0 -1
Notre Dame Ohio State. Oklahoma	0-1	
Oklahoma	3-1 3-	-1
Ole Miss	8-3 0-1 8-	-3 -1
Pepperaine	1-0	-0
Pikeville College	- 1	-0
RadfordRice	1-0 1-	-0 -0
Sacramento State	1-0 1-	-0
Samford	2-0 3-	-3
South Alabama.	1-0 1-	-0 -0
South Carolina	10-13 10-1	13
South Carolina-Upstate	2-0 2-	-0
South Florida		-0 -3
Southern Miss	2-0 2-	-0
Syracuse	1-0 1- 5-14 5-1	-0
Tennessee-Chattanooga	2-0 2-	-0
Tennessee-Martin	2-0 5-	-2
Tennessee State		-0 -4
Texas A&M	0-1 0-	-1
I exas A&M	4-4 4-	-4 -0
UC Santa BarbaraUNC Asheville	1-0 1-	-0
Vanderbilt	12-4 12-	-4
Virginia Tech	- 0-	-1 -0
WagnerWashington	0-1	-1
Washington State	2-0 2-	-0
Western Kentucky	0-2 0- 1-0 1-	-3 -0
Wisconsin	0-1 0-	-1
Wright State	1-0 1-	-0 -0
Wofford	0-2	
Yale	1-0 1-	-0
Total	249-108 279-13	./

		MISCEL	LAN	EOUS STATS
LEADING SCORER		SEASON DOUBLE-DOUBLES		
Taylor Murray	3	Makenzie Cann	2	PP - Points in the pa
Maci Morris	11	Maci Morris	1	ER - East brook point

LEADING COORER	
LEADING SCORER	3
Taylor Murray Maci Morris	3 11
	2
Alyssa Rice	
Tatyana Wyatt	1
LEADING REBOUNDER	
Makenzie Cann	3
Dorie Harrison	3
Maci Morris	1
Taylor Murray	2
Alyssa Rice	6
Tatyana Wyatt	1
LEADER IN ASSISTS	
Makenzie Cann	4
Dorie Harrison	1
Maci Morris	3
Taylor Murray	10
Kameron Roach	1
Jaida Roper	6
CHARGES DRAWN	
Kentucky	28
Alyssa Rice	12
Tatyana Wyatt	2
Jaida Roper	5
Jessica Hardin	1
LaShae Halsel	1
Amanda Paschal	1
	1
Taylor Murray	4
Maci Morris	-
Keke McKinney Opponents	1 5
орронения	
10-SEC. BACKCOURT VIOLATION FOR Kentucky	ORCED 1
Opponent	0
Орронен	O
5-SEC. OUT-OF-BOUNDS CALLS FOR	
Kentucky	1
Opponent	1
SHOT CLOCK VIOLATIONS FO	
Kentucky	5
Opponent	7
20-POINT SCORING GAMES	
Maci Morris	5
Taylor Murray	1
Tatyana Wyatt	1
30-POINT SCORING GAMES TBD	
100	

SHOT CLOCK VIOLATIONS FOR	CED
Kentucky	5
•	<i>7</i>
Opponent	/
20-POINT SCORING GAMES	
Maci Morris	5
Taylor Murray	1
Tatyana Wyatt	1
30-POINT SCORING GAMES	
TBD	
40-POINT SCORING GAMES	
TBD	
DOUBLE-FIGURE SCORING GA	MES
Makenzie Cann	6

DOUBLE-FIGURE SCORING GA	AMES
Makenzie Cann	6
Taylor Murray	7
Maci Morris	15
Tatyana Wyatt	6
Dorie Harrison	1
Alyssa Rice	7
Jaida Roper	6
Amanda Paschal	1
DOUBLE-FIGURE REBOUND 6	SAMES
Makenzie Cann	3
A A 1 A A 1 -	

DOODLE LIGORE REDOOND	OAIVIL
Makenzie Cann	3
Maci Morris	1
Taylor Murray	1
Alyssa Rice	3
Tatyana Wyatt	1

20-PLUS REBOUNDING GAME
-------------------------

SEASON DOUBLE-DOUBLES	
Makenzie Cann	2
Maci Morris	1
Taylor Murray	1
Alyssa Rice	2
Tatyana Wyatt	1

TECHNICAL FOULS		
Kentucky	0	
Opponent	0	
LIK'S FIRST SUBSTITUTION		

UK'S FIRST SUBSTITUTION	
Jaida Roper	11
Amanda Paschal	1
Dorie Harrison	2
Tatyana Wyatt	4
Keke McKinney	2
FIRST TO SCORE	
Makanzia Cann	2

FIRST TO SCORE	
Makenzie Cann	2
Dorie Harrison	1
Taylor Murray	3
Alyssa Rice	5
Maci Morris	4
Tatyana Wyatt	1
JUMP BALLS CONTROLLED	

Kentucky	7
Opponent	9
RUNS OF 10 OR BETTER	
Kentucky	9

Opponent	7
LARGEST HALFTIME LEAD	
vs. Evansville	32

LARGEST HALFTIME LEAD	(SEC)
TDD	

LARGEST HALFTIME DEFICIT	
vs. Louisville	2

LARGEST HALFTIME DEFICIT (SEC)
TBD

LARGEST UK LEAD	
vs. Gardner-Webb	38
vs. Morehead State	38
LARGEST UK WIN	
vs. Gardner-Webb	38
vs Evansville	38

I ARGEST LIK WIN (SEC)	
vs. Evansville	38
vs. Garuner-webb	50

TBD

LARGEST UK DEFICIT	
at Baylor	33
LARGEST UK DEFICIT (SEC)	
vs. Tennesee	23
LARGEST UK LOSS	
at Baylor	27
LARGEST UK LOSS (SEC)	
vs. Tennesee	14

MOST CONSECUTIVE POINTS		
vs. Marshall	20	

MOST CONSECUTIVE POINTS (SI	EC)
vs. Tennessee	7

# **SPECIALTY STATS**

paint; POT - Points off turnovers; 2nd - Second-chance points; FB - Fast break points; BP - Bench points

KENTUCKY/OPPONENT					
Opponent	PP	POT	2nd	FB	BP
vs. Sacramento State	48/40	18/9	17/7	0/0	36/11
vs. Gardner-Webb	42/8	17/6	15/2	8/0	28/0
at Montana	26/20	18/10	9/12	6/0	14/22
at Washington State	26/36	17/10	17/13	14/4	12/25
vs. Morehead State	28/28	20/10	11/16	2/0	33/13
vs. Marshall	32/18	17/2	18/2	0/0	14/7
at Baylor	12/46	17/22	12/11	0/4	19/31
vs. Tennessee Tech	36/24	19/10	21/5	2/4	36/10
vs. Evansville	60/24	31/2	22/3	8/2	46/12
at FGCU	40/28	18/18	16/5	8/7	15/22
at Miami	22/38	10/12	10/9	2/14	10/9
vs. Louisville	26/36	5/22	8/20	2/8	16/16
vs. Cal	16/20	13/17	19/8	0/8	20/1
at MTSU	20/18	14/20	2/10	6/2	18/10
vs. Tennessee	24/30	8/12	6/13	0/4	18/4
at Texas A&M	26/18	8/11	11/9	2/0	13/16
Total	484/436	250/193	304/145	58/57	348/209

# **CLUTCH FREE THROWS - INDIVIDUAL/SEASON TOTALS**

(final three minutes of regulation and overtime in a six-point game)

Player	FT-FTA	Pct.
Makenzie Cann	4-4	1.000
Maci Morris	4-4	1.000
Alyssa Rice	4-6	.667
TOTAL	12-14	.857

MOST CONSECUTIVE OPP.	POINTS
at FGCU	14
at MTSU	14

MOST CONSECUTIVE OPP. PTS	(SEC)
vs. Tennessee	10

LARGEST LEAD IN 1ST HALF	
vs. Evansville	32

**LARGEST DEFICIT IN 1ST HALF** 

vs. Louisville	22
LARGEST LEAD IN 2ND HALF	
vs Gardner-Wehh	38

LARGEST LEAD IN 2ND HALF					
vs. Gardner-Webb	38				
vs. Morehead State	38				
vs. Evansville	38				

LARGEST DEFICIT IN 2ND HALF		
at Baylor	33	
LARGEST LEAD IN LOSS		

at MTSU

LARGEST 1ST HALF DEFICIT IN	WIN
at Washington State	11

LARGEST 2ND HALF DEFICIT IN	WIN
at Washington State	2

LARGEST	1ST	HALF	DEFICIT	IN	SEC	WIN
TDD						

#### LARGEST 2ND HALF DEFICIT IN SEC WIN TBD

LONGEST WINNING STREAK	
Nov. 10-Nov. 26	6

LONGE21	SEC	WINNING STREAK	
TBD			

LONGEST LOSING STREAK	
Dec. 8-Pres.	7

LARGEST MEMORIAL COL.	CROWD
vs. Louisville	5,871

LARGEST HOME CROWD	
vs. Tennessee (Rupp Arena)	8,921

LARGEST ROAD CROWD	
at Baylor	5,356

## LARGEST NEUTRAL CROWD TBD

0

# LaShae Halsel • 6-0 • Forward • Junior

# BOWLING GREEN, KY. (WARREN CENTRAL HS)



#### 2017-18 (Junior)

- Has six points this season, and is 3-of-3 from the floor.
- Scored her first career points against Morehead State on Nov. 22, scoring two points with one rebound and one assist in three minutes of action.
- Recorded her first career assist vs. Gardner-Webb on Nov. 12.
- Saw three minutes of action in the season opener vs. Sacramento State, grabbing one defensive board.
- Physical post/wing that has worked hard to improve her game since walking on to the program in the fall of 2016.
- Saw action in seven games last season, recording four rebounds and one block in 12 minutes.

		Haise	1 3 2017	/-10 G	arric-by-	Garric	Julis	LICS			
Opponent	Min	FG-A	3PT-A	FT-A	O-D-T	PF	Α	то	BS	ST	PTS
vs. Sacramento St.	3	0-0	0-0	0-0	0-1-1	0	0	0	0	0	0
vs. Gardner-Webb	2	0-0	0-0	0-0	0-0-0	0	1	0	0	0	0
at Montana	Montana DNP - Coach's Decision										
at Washington St.				DN	P - Coach	's Decisi	on				
vs. Morehead St.	3	1-1	0-0	0-0	0-1-1	0	1	1	0	0	2
vs. Marshall	3	1-1	0-0	0-0	0-0-0	0	0	1	0	0	2
at Baylor				DN	P - Coach	's Decisi	on				
vs. Tennessee Tech	3	1-1	0-0	0-0	0-0-0	0	0	0	0	0	2
vs. Evansville	2	0-0	0-0	0-0	0-1-1	0	0	0	0	0	0
at FGCU				DN	P - Coach	's Decisi	on				
at Miami (Fla.)				DN	P - Coach	's Decisi	on				
vs. Louisville				DN	P - Coach	's Decisi	on				
vs. California				DN	P - Coach	's Decisi	on				
at Middle Tennessee				DN	P - Coach	's Decisi	on				
vs. Tennessee				DN	P - Coach	's Decisi	on				
at TAMU				DN	P - Coach	's Decisi	on				
vs Georgia											
at Florida											
at Vanderbilt											
vs. South Carolina											
vs. Alabama											
at Arkansas											
vs. Auburn											
vs. LSU											
at Missouri											
at Mississippi St.											
vs. Arkansas											
at South Carolina											
at Ole Miss											
vs. Mississippi St.											
* Started game											

Halsel's 2017-18 Game-by-Game Statistics

# 2017-18 Season Highs

POINTS:	2, 3x, last vs. Tennessee Tech, 12/03/17
FGM:	1, 3x, last vs. Tennessee Tech, 12/03/17
FGA:	1, 3x, last vs. Tennessee Tech, 12/03/17
FTM:	
FTA:	-
3FGM:	-
3FGA:	-
O-REBOUNDS:	-
D-REBOUNDS:	1, 3x, last vs. Evansville, 12/05/17
TOTAL REBOUN	DS: 1, 3x, last vs. Evansville, 12/05/17
Assists:	1, twice, last vs. Morehead State, 11/22/17
BLOCKS:	-
STEALS:	-
MINUTES:	3, 4x, last vs. Tennessee Tech, 12/03/17

# Career Highs

POINTS:	2, 3x, last vs. Tennessee Tech, 12/03/17
FGM:	1, 3x, last vs. Tennessee Tech, 12/03/17
FGA:	2 vs. Radford, 12/18/16
FTM:	-
FTA:	-
3FGM:	
3FGA:	-
O-REBOUNDS:	2 vs. Radford, 12/18/16
D-REBOUNDS:	1, 5x, last vs. Evansville, 12/05/17
TOTAL REBOUN	DS: 3 vs. Radford, 12/18/16
Assists:	1, twice, last vs. Morehead State, 11/22/17
BLOCKS:	1 vs. Radford, 12/18/16
STEALS:	-
MINUTES:	3, 5x, last vs. Tennessee Tech, 12/03/17

# Extras

	17-18	Career
Scored 10+ Points	-	-
Scored 15+ Points	-	-
Scored 20+ Points	-	-
Made 3+ 3FG	-	-
Double-figure Rebounds	-	-
Double-doubles	-	-
3+ Assists	-	-
2+ Steals	-	-
Led UK in Scoring	-	-
Led UK in Rebounds	-	-
Led UK in Assists	-	-
Led UK in Steals	-	-
Led UK in Blocks	-	-

### LaShae Halsel's Career Stats

Year	GP-GS	MIN	FG-FGA	PCT	3FG-FGA	PCT	FT-FTA	PCT	OFF-DEF	TOT-AVG	PF-FO	Α	TO	BLK	ST	PTS-AVG
2016-17	7-0	12-1.7	0-3	.000	0-0	.000	0-0	.000	2-2	4-0.6	1-0	0	0	1	0	0-0.0
2017-18	6-0	16-2.7	3-3	1.000	0-0	.000	0-0	.000	0-3	3-0.5	0-0	2	2	0	0	6-1.0
TOTAL	13-0	28-2.2	3-6	.500	0-0	.000	0-0	.000	2-5	7-0.5	1-0	2	2	1	0	6-0.5

то

BS

PTS

ST

2

# Paige Poffenberger • 5-8 • Guard • Sophomore

# Morgantown, W.Va. (Morgantown HS)



Opponent

vs. Sacramento St.

Min

- Joined the team as a walk-on in the fall of 2016, and has been given more and more
  playing time due to her strong effort and hustle on the defensive end.
- Scored her first basket of the season against Marshall, adding one rebound and one steal.
- Hard-nosed player who prides herself in her defensive intensity.
- Played in 21 games during her freshman campaign, averaging 5.9 minutes per game.
- Scored 19 total points on the 2016-17 season with 15 rebounds and six steals.

# 2017-18 Season Highs

POINTS:	2, 3x, last at TAMU, 01/04/18
FGM:	1, twice, last at MTSU, 12/28/17
FGA:	2, 3x, last at MTSU, 12/28/17
FTM:	2 at TAMU, 01/04/18
FTA:	2 at TAMU, 01/04/18
3FGM:	-
3FGA:	1, twice, last vs. Tennessee Tech, 12/03/17
O-REBOUNDS:	
D-REBOUNDS:	-
TOTAL REBOUN	DS: 1 vs. Marshall, 11/26/17
Assists:	1 at Montana, 11/16/17
Вьоскя:	-
STEALS:	1 vs. Marshall, 11/26/17
MINUTES:	9, twice, last at TAMU, 01/04/18

# **Career Highs**

POINTS:	5 vs. TAMU, 01/08/17
FGM:	2 vs. TAMU, 01/08/17
FGA:	5 vs. New Hampshire, 11/17/16
FTM:	2, twice, last at TAMU, 01/04/18
FTA:	2, 3x, last at TAMU, 01/04/18
3FGM:	1, twice, last vs. TAMU, 01/08/17
3FGA:	2 vs. Missouri, 01/05/17
O-REBOUNDS:	1, twice, last vs. New Hampshire, 11/17/16
D-REBOUNDS:	4 at Alabama, 01/12/17
TOTAL REBOUN	DS: 4 at Alabama, 01/12/17
Assists:	1 , twice, last at Montana, 11/16/17
BLOCKS:	
STEALS:	3 vs. Vanderbilt, 02/05/17
MINUTES:	18 vs. Ole Miss, 01/26/17

#### Extras

	17-18	Career					
Scored 10+ Points	-	-					
Scored 15+ Points	_	_					
Scored 20+ Points	_	_					
Made 3+ 3FG	_	_					
Double-figure Rebounds	_	_					
Double-doubles	_	_					
3+ Assists							
2+ Steals	-	1					
	-	1					
Led UK in Scoring	-	-					
Led UK in Rebounds	-	-					
Led UK in Assists	-	-					
Led UK in Steals	-	-					
Led UK in Blocks	-	-					

vs. Gardner-Webb				DN	P - Concu	ssion						
at Montana	4	0-2	0-1	0-0	0-0-0	1	1	0	0	0	0	
at Washington St.				DN	P - Coach'	's Decis	ion					
vs. Morehead St.	5	0-0	0-0	0-0	0-0-0	1	0	0	0	0	0	
vs. Marshall	4	1-1	0-0	0-0	0-1-1	0	0	0	0	1	2	
at Baylor				DN	P - Coach	's Decis	ion					
vs. Tennessee Tech	9	0-1	0-1	0-0	0-0-0	1	0	0	0	0	0	
vs. Evansville	6	0-2	0-0	0-0	0-0-0	0	0	0	0	0	0	
at FGCU				DN	P - Coach	's Decis	ion					
at Miami (Fla.)				DN	P - Coach	's Decis	ion					
vs. Louisville				DN	P - Coach	's Decis	ion					
vs. California				DN	P - Coach	's Decis	ion					
at Middle Tennessee	5	1-2	0-0	0-1	0-0-0	1	0	0	0	0	2	
vs. Tennessee				DN	P - Coach	's Decis	ion					
at TAMU	9	0-0	0-0	2-2	0-0-0	2	0	0	0	0	2	
vs Georgia												
at Florida												
at Vanderbilt												
vs. South Carolina												
vs. Alabama												
at Arkansas												
vs. Auburn												

Poffenberger's 2017-18 Game-by-Game Statistics

DNP - Concussion

3PT-A FT-A O-D-T

# vs. Mississippi St. \* Started game

vs. LSU at Missouri at Mississippi St. vs. Arkansas at South Carolina at Ole Miss

# Paige Poffenberger's Career Stats

Year	GP-GS	MIN	FG-FGA	PCT	3FG-FGA	PCT	FT-FTA	PCT	OFF-DEF	TOT-AVG	PF-FO	Α	TO	BLK	ST	PTS-AVG
2016-17	21-0	123-5.9	7-19	.368	2-6	.333	3-4	.750	2-13	15-0.7	11-0	1	9	0	6	19-0.9
2017-18	7-0	42-6.0	2-8	.250	0-2	.000	2-3	.667	0-1	1-0.1	6-0	1	0	0	1	6-0.9
TOTAL	28-0	165-5.9	9-27	.333	2-8	.250	5-7	.714	2-14	16-0.6	17-0	2	9	0	7	25-0.9

3

# KEKE McKinney • 6-1 • Forward • Freshman

# KNOXVILLE, TENN. (FULTON HS)



#### 2017-18 (Freshman)

- Made a season-high two 3s against Middle Tennessee on Dec. 28.
- Scored a season-high nine points on 4-of-5 shooting against Tennessee Tech on Dec. 3.
- Made her first career start at No. 9/9 Baylor.
- Played a season-high 23 minutes against Marshall, providing seven points and five rebounds.
- Against Morehead State on Nov. 22, added a team/career high three blocks.
- Led the Wildcats with five offensive boards vs. Gardner-Webb.
- A four-star prospect by ESPN.com, which tabbed her the 88th overall player in the 2017 class, including the 17th best wing
- An impressive wing that led Fulton High School to a state tournament berth and 27 wins her senior season, averaging a double-double with over 16 points and 11 rebounds per game.
- All-around athlete that can play multiple positions and really defend the post or the perimeter.

Opponent         Min         FG-A         3PT-A         FT-A         O-D-T         PF         A         TO         BS         ST         PTS           vs. Sacramento St.         12         1-5         0-3         1-2         1-1-2         1         0         1         0         2         3           vs. Gardner-Webb         18         3-9         1-3         0-0         5-2-7         1         0         1         0         0         7           at Montana         15         0-2         0-1         0-0         0-0-0         1         0         0         0         0         0         0         0         0         0         0         0         0         0         0         0         0         0         0         0         0         0         0         0         0         0         0         0         0         0         0         0         0         0         0         0         0         0         0         0         0         0         0         0         0         0         0         0         0         0         0         0         0         0         0         0         0		Westimey 3 2017-10 dame-by-dame Statistics													
vs. Gardner-Webb 18 3-9 1-3 0-0 5-2-7 1 0 1 0 0 7 at Montana 15 0-2 0-1 0-0 0-2-2 4 1 0 0 0 1 0 at Washington St. 12 0-1 0-1 0-0 0-0-0 1 0 0 0 0 0 vs. Morehead St. 20 2-5 0-1 1-2 3-3-6 3 0 2 3 1 5 vs. Marshall 23 2-6 1-1 2-4 2-3-5 2 1 2 1 1 7 at Baylor 15* 0-2 0-1 0-0 0-1-1 2 1 0 0 0 0 0 vs. Tennessee Tech 21* 4-5 1-1 0-0 1-4-5 0 1 0 2 0 9 vs. Evansville 15* 1-4 0-2 0-0 3-1-4 2 1 2 0 0 2 at FGCU 5 0-2 0-0 0-0 0-0 1 0 1 0 1 0 0 0 vs. Louisville 8 1-2 1-1 0-0 0-1-1 0 0 1 0 1 0 0 vs. California 15* 0-3 0-1 0-0 0-1-1 4 0 1 0 1 0 1 at Middle Tennessee 19* 2-4 2-4 2-2 0-2-2 2 0 2 0 0 at TAMU 22 1-4 0-2 0-0 1-4-5 3 0 1 0 2 2 vs. Georgia at Florida at Vanderbilt vs. South Carolina vs. Alabama at Arkansas vs. Auburn vs. LSU at Mississippi St. vs. Mississippi St.	Opponent	Min	FG-A	3PT-A	FT-A	O-D-T	PF	Α	то	BS	ST	PTS			
at Montana  15 0-2 0-1 0-0 0-2-2 4 1 0 0 0 1 0 at Washington St. 12 0-1 0-1 0-0 0-0-0 1 0 0 0 0 0 vs. Morehead St. 20 2-5 0-1 1-2 3-3-6 3 0 2 3 1 5 vs. Marshall 23 2-6 1-1 2-4 2-3-5 2 1 2 1 1 7 at Baylor 15* 0-2 0-1 0-0 0-1-1 2 1 0 0 0 0 0 vs. Tennessee Tech 21* 4-5 1-1 0-0 1-4-5 0 1 0 2 0 9 vs. Evansville 15* 1-4 0-2 0-0 3-1-4 2 1 2 0 0 2 at FGCU 5 0-2 0-0 0-0 0-0 1 0 1 0 1 0 1 0 0 at Miami (Fla.) 4 0-1 0-0 0-0 0-1-1 0 0 1 0 1 0 1 0 vs. Louisville 8 1-2 1-1 0-0 0-1-1 4 0 3 0 0 3 vs. California 15* 0-3 0-1 0-0 0-1-1 4 0 3 0 0 3 vs. California 15* 0-3 0-1 0-0 0-0 0 0 1 0 1 0 1 out Middle Tennessee 16* 0-5 0-2 0-0 0-0 0-0 0 1 3 1 1 0 at TAMU 22 1-4 0-2 0-0 1-4-5 3 0 1 0 2 2 vs. Georgia at Florida at Vanderbilt vs. South Carolina vs. Alabama at Arkansas vs. Auburn vs. LSU at Missouri at Misssuri at Misssuri at Misssuri at Misssissippi St.	vs. Sacramento St.	12	1-5	0-3	1-2	1-1-2	1	0	1	0	2	3			
at Washington St. 12 0-1 0-1 0-0 0-0-0 1 0 0 0 0 0 0 vs. Morehead St. 20 2-5 0-1 1-2 3-3-6 3 0 2 3 1 5 vs. Marshall 23 2-6 1-1 2-4 2-3-5 2 1 2 1 1 7 at Baylor 15* 0-2 0-1 0-0 0-1-1 2 1 0 0 0 0 0 0 vs. Tennessee Tech 21* 4-5 1-1 0-0 1-4-5 0 1 0 2 0 9 vs. Evansville 15* 1-4 0-2 0-0 3-1-4-5 0 1 0 2 0 9 vs. Evansville 15* 1-4 0-2 0-0 3-1-4 2 1 2 0 0 2 at FGCU 5 0-2 0-0 0-0 0-0 1 0 1 0 1 0 0 0 at Miami (Fla.) 4 0-1 0-0 0-0 0-1-1 0 0 1 0 1 0 1 0 vs. Louisville 8 1-2 1-1 0-0 0-1-1 4 0 3 0 0 3 vs. California 15* 0-3 0-1 0-0 0-0-0 0 0 1 0 1 0 1 0 at Middle Tennessee 16* 0-5 0-2 0-0 0-0 0-0 0 0 1 3 1 1 0 at TAMU 22 1-4 0-2 0-0 1-4-5 3 0 1 0 2 2 vs Georgia at Florida at Vanderbilt vs. South Carolina vs. Alabama at Arkansas vs. Auburn vs. LSU at Missouri at Missouri at South Carolina at Ole Miss vs. Mississippi St.	vs. Gardner-Webb	18	3-9	1-3	0-0	5-2-7	1	0	1	0	0	7			
vs. Morehead St. 20 2-5 0-1 1-2 3-3-6 3 0 2 3 1 5 vs. Marshall 23 2-6 1-1 2-4 2-3-5 2 1 2 1 1 7 at Baylor 15* 0-2 0-1 0-0 0-1-1 2 1 0 0 0 0 0 vs. Tennessee Tech 21* 4-5 1-1 0-0 1-4-5 0 1 0 2 0 9 vs. Evansville 15* 1-4 0-2 0-0 3-1-4 2 1 2 0 0 2 at FGCU 5 0-2 0-0 0-0 0-0 1 0 1 0 1 0 1 0 0 at Miami (Fla.) 4 0-1 0-0 0-0 0-1-1 0 0 1 0 1 0 1 vs. Louisville 8 1-2 1-1 0-0 0-1-1 4 0 3 0 0 3 vs. California 15* 0-3 0-1 0-0 0-0-0 0 1 0 1 0 1 0 at Middle Tennessee 19* 2-4 2-4 2-2 0-2-2 2 0 2 0 0 8 vs. Tennessee 16* 0-5 0-2 0-0 0-0-0 0 1 3 1 1 0 at TAMU 22 1-4 0-2 0-0 1-4-5 3 0 1 0 2 2 vs Georgia at Florida at Vanderbilt vs. South Carolina vs. Alabama at Arkansas vs. Auburn vs. LSU at Mississippi St. vs. Arkansas at South Carolina at Ole Miss vs. Mississippi St.	at Montana	15	0-2	0-1	0-0	0-2-2	4	1	0	0	1	0			
vs. Marshall 23 2-6 1-1 2-4 2-3-5 2 1 2 1 1 7 at Baylor 15* 0-2 0-1 0-0 0-1-1 2 1 0 0 0 0 vs. Tennessee Tech 21* 4-5 1-1 0-0 1-4-5 0 1 0 2 0 9 vs. Evansville 15* 1-4 0-2 0-0 3-1-4 2 1 2 0 0 2 at FGCU 5 0-2 0-0 0-0 0-0 0-1 1 0 1 0 0 0 outline Tennessee Tech 10 1 0 0 0 0 0 0 at Miami (Fla.) 4 0-1 0-0 0-0 0-1-1 0 0 1 0 1 0 1 outline Tennessee 19* 15* 0-3 0-1 0-0 0-1-1 4 0 3 0 0 3 vs. California 15* 0-3 0-1 0-0 0-0-0 0 1 0 1 0 1 0 at Middle Tennessee 19* 2-4 2-4 2-2 0-2-2 2 0 2 0 0 8 vs. Tennessee 16* 0-5 0-2 0-0 0-0-0 0 1 3 1 1 0 at TAMU 22 1-4 0-2 0-0 1-4-5 3 0 1 0 2 2 vs Georgia at Florida at Vanderbilt vs. South Carolina vs. Alabama at Arkansas vs. Auburn vs. LSU at Mississippi St. vs. Arkansas at South Carolina at Ole Miss vs. Mississippi St.	at Washington St.	12	0-1	0-1	0-0	0-0-0	1	0	0	0	0	0			
at Baylor 15* 0-2 0-1 0-0 0-1-1 2 1 0 0 0 0 0 vs. Tennessee Tech 21* 4-5 1-1 0-0 1-4-5 0 1 0 2 0 9 vs. Evansville 15* 1-4 0-2 0-0 3-1-4 2 1 2 0 0 2 at FGCU 5 0-2 0-0 0-0 0-0 1 0 1 0 1 0 0 0 at Miami (Fla.) 4 0-1 0-0 0-0 0-1-1 0 0 1 0 1 0 1 0 vs. Louisville 8 1-2 1-1 0-0 0-1-1 4 0 3 0 0 3 vs. California 15* 0-3 0-1 0-0 0-0-0 0 0 1 0 1 0 1 0 at Middle Tennessee 19* 2-4 2-4 2-2 0-2-2 2 0 2 0 0 8 vs. Tennessee 16* 0-5 0-2 0-0 0-0-0 0 1 3 1 1 0 0 at TAMU 22 1-4 0-2 0-0 1-4-5 3 0 1 0 2 2 vs Georgia at Florida at Vanderbilt vs. South Carolina vs. Alabama at Arkansas vs. Alabama at Arkansas vs. Auburn vs. LSU att Missouri at Mississippi St. vs. Arkansas at South Carolina at Ole Miss vs. Mississippi St.	vs. Morehead St.	20	2-5	0-1	1-2	3-3-6	3	0	2	3	1	5			
vs. Tennessee Tech 21* 4-5 1-1 0-0 1-4-5 0 1 0 2 0 9  vs. Evansville 15* 1-4 0-2 0-0 3-1-4 2 1 2 0 0 2  at FGCU 5 0-2 0-0 0-0 0-0 0-0 1 0 1 0 1 0 0  at Miami (Fla.) 4 0-1 0-0 0-0 0-1-1 0 0 1 0 1 0  vs. Louisville 8 1-2 1-1 0-0 0-1-1 4 0 3 0 0  vs. California 15* 0-3 0-1 0-0 0-0-0 0 0 1 0 1 0 1  at Middle Tennessee 19* 2-4 2-4 2-2 0-2-2 2 0 2 0 0 8  vs. Tennessee 16* 0-5 0-2 0-0 0-0-0 0 1 3 1 1 0  at TAMU 22 1-4 0-2 0-0 1-4-5 3 0 1 0 2 2  vs Georgia  at Vanderbilt  vs. South Carolina  vs. Alabama  at Arkansas  vs. Auburn  vs. LSU  at Missouri  at Mississippi St.  vs. Arkansas  at South Carolina  at Ole Miss  vs. Mississippi St.	vs. Marshall	23	2-6	1-1	2-4	2-3-5	2	1	2	1	1	7			
vs. Evansville 15* 1-4 0-2 0-0 3-1-4 2 1 2 0 0 2 at FGCU 5 0-2 0-0 0-0 0-0 1 0 1 0 1 0 0 0 at Miami (Fla.) 4 0-1 0-0 0-0 0-1 1 0 1 0 1 0 1 0 vs. Louisville 8 1-2 1-1 0-0 0-1-1 4 0 3 0 0 3 vs. California 15* 0-3 0-1 0-0 0-0-0 0 0 1 0 1 0 1 0 1 0 at Middle Tennessee 19* 2-4 2-4 2-2 0-2-2 2 0 2 0 0 8 vs. Tennessee 16* 0-5 0-2 0-0 0-0-0 0 1 3 1 1 0 0 at TAMU 22 1-4 0-2 0-0 1-4-5 3 0 1 0 2 2 vs Georgia at Florida at Vanderbilt vs. South Carolina vs. Alabama at Arkansas vs. Auburn vs. LSU at Missouri at Missouri at Mississippi St. vs. Arkansas at South Carolina at Ole Miss vs. Mississippi St.	at Baylor	15*	0-2	0-1	0-0	0-1-1	2	1	0	0	0	0			
at FGCU 5 0-2 0-0 0-0 0-0 1 0 1 0 0 0 0 at Miami (Fla.) 4 0-1 0-0 0-0 0-1-1 0 0 1 0 1 0 1 0 0 1 0 vs. Louisville 8 1-2 1-1 0-0 0-1-1 4 0 3 0 0 3 vs. California 15* 0-3 0-1 0-0 0-0-0 0 0 1 0 1 0 1 0 at Middle Tennessee 19* 2-4 2-4 2-2 0-2-2 2 0 2 0 0 8 vs. Tennessee 16* 0-5 0-2 0-0 0-0-0 0 1 3 1 1 0 0 at TAMU 22 1-4 0-2 0-0 1-4-5 3 0 1 0 2 2 vs Georgia at Florida at Vanderbilt vs. South Carolina vs. Alabama at Arkansas vs. Auburn vs. LSU at Missouri at Missouri at Mississippi St. vs. Arkansas at South Carolina at Ole Miss vs. Mississippi St.	vs. Tennessee Tech	21*	4-5	1-1	0-0	1-4-5	0	1	0	2	0	9			
at Miami (Fla.)	vs. Evansville	15*	1-4	0-2	0-0	3-1-4	2	1	2	0	0	2			
vs. Louisville 8 1-2 1-1 0-0 0-1-1 4 0 3 0 0 3 vs. California 15* 0-3 0-1 0-0 0-0-0 0 0 1 0 1 0 1 0 at Middle Tennessee 19* 2-4 2-4 2-2 0-2-2 2 0 2 0 0 8 vs. Tennessee 16* 0-5 0-2 0-0 0-0-0 0 1 3 1 1 0 at TAMU 22 1-4 0-2 0-0 1-4-5 3 0 1 0 2 2 vs Georgia at Florida at Vanderbilt vs. South Carolina vs. Alabama at Arkansas vs. Auburn vs. LSU at Missouri at Missouri at Missouri at Mississippi St. vs. Arkansas at South Carolina at Ole Miss vs. Mississippi St.	at FGCU	5	0-2	0-0	0-0	0-0-0	1	0	1	0	0	0			
vs. California 15* 0-3 0-1 0-0 0-0-0 0 0 1 0 1 0 at Middle Tennessee 19* 2-4 2-4 2-2 0-2-2 2 0 2 0 0 8 vs. Tennessee 16* 0-5 0-2 0-0 0-0-0 0 1 3 1 1 0 at TAMU 22 1-4 0-2 0-0 1-4-5 3 0 1 0 2 2 vs Georgia at Florida at Vanderbilt vs. South Carolina vs. Alabama at Arkansas vs. Auburn vs. LSU at Missouri at Mississippi St. vs. Arkansas at South Carolina at Ole Miss vs. Mississippi St.	at Miami (Fla.)	4	0-1	0-0	0-0	0-1-1	0	0	1	0	1	0			
at Middle Tennessee 19* 2-4 2-4 2-2 0-2-2 2 0 2 0 0 8 vs. Tennessee 16* 0-5 0-2 0-0 0-0-0 0 1 3 1 1 0 at TAMU 22 1-4 0-2 0-0 1-4-5 3 0 1 0 2 2 vs Georgia at Florida at Vanderbilt vs. South Carolina vs. Alabama at Arkansas vs. Auburn vs. LSU at Missouri at Mississippi St. vs. Arkansas at South Carolina at Ole Miss vs. Mississippi St.			1-2	1-1	0-0	0-1-1	4	0	3	0	0	3			
vs. Tennessee 16* 0-5 0-2 0-0 0-0-0 0 1 3 1 1 0 at TAMU 22 1-4 0-2 0-0 1-4-5 3 0 1 0 2 2 vs Georgia at Florida at Vanderbilt vs. South Carolina vs. Alabama at Arkansas vs. Auburn vs. LSU at Missouri at Mississippi St. vs. Arkansas at South Carolina at Ole Miss vs. Mississippi St.	vs. California	15*	0-3	0-1	0-0	0-0-0	0	0	1	0	1	0			
at TAMU 22 1-4 0-2 0-0 1-4-5 3 0 1 0 2 2 vs Georgia at Florida at Vanderbilt vs. South Carolina vs. Alabama at Arkansas vs. Auburn vs. LSU at Missouri at Mississippi St. vs. Arkansas at South Carolina at Ole Miss vs. Mississippi St.	at Middle Tennessee	19*	2-4	2-4	2-2	0-2-2	2	0	2	0	0	8			
vs Georgia at Florida at Vanderbilt vs. South Carolina vs. Alabama at Arkansas vs. Auburn vs. LSU at Missouri at Mississippi St. vs. Arkansas at South Carolina at Ole Miss vs. Mississippi St.	vs. Tennessee	16*	0-5	0-2	0-0	0-0-0	0	1	3	1	1	0			
at Florida at Vanderbilt vs. South Carolina vs. Alabama at Arkansas vs. Auburn vs. LSU at Missouri at Mississippi St. vs. Arkansas at South Carolina at Ole Miss vs. Mississippi St.	at TAMU	22	1-4	0-2	0-0	1-4-5	3	0	1	0	2	2			
at Vanderbilt vs. South Carolina vs. Alabama at Arkansas vs. Auburn vs. LSU at Missouri at Mississippi St. vs. Arkansas at South Carolina at Ole Miss vs. Mississippi St.															
vs. South Carolina vs. Alabama at Arkansas vs. Auburn vs. LSU at Missouri at Mississippi St. vs. Arkansas at South Carolina at Ole Miss vs. Mississippi St.	at Florida														
vs. Alabama at Arkansas vs. Auburn vs. LSU at Missouri at Mississippi St. vs. Arkansas at South Carolina at Ole Miss vs. Mississippi St.	at Vanderbilt														
at Arkansas vs. Auburn vs. LSU at Missouri at Mississippi St. vs. Arkansas at South Carolina at Ole Miss vs. Mississippi St.	vs. South Carolina														
vs. Auburn vs. LSU at Missouri at Mississippi St. vs. Arkansas at South Carolina at Ole Miss vs. Mississippi St.	vs. Alabama														
vs. LSU at Missouri at Mississippi St. vs. Arkansas at South Carolina at Ole Miss vs. Mississippi St.	at Arkansas														
at Missouri at Mississippi St. vs. Arkansas at South Carolina at Ole Miss vs. Mississippi St.															
at Mississippi St. vs. Arkansas at South Carolina at Ole Miss vs. Mississippi St.	vs. LSU														
vs. Arkansas at South Carolina at Ole Miss vs. Mississippi St.	at Missouri														
at South Carolina at Ole Miss vs. Mississippi St.															
at Ole Miss vs. Mississippi St.															
vs. Mississippi St.															
• • • • • • • • • • • • • • • • • • • •	at Ole Miss														
* Started game	vs. Mississippi St.														
	* Started game														

McKinney's 2017-18 Game-by-Game Statistics

# 2017-18 Season Highs

POINTS:	9 vs. Tennessee Tech, 12/03/17
FGM:	4 vs. Tennessee Tech, 12/03/17
FGA:	9 vs. Gardner-Webb, 11/12/17
FTM:	2 vs. Marshall, 11/26/17
FTA:	4 vs. Marshall, 11/26/17
3FGM:	2 at MTSU, 12/28/17
3FGA:	4 at MTSU, 12/28/17
O-REBOUNDS:	5 vs. Gardner-Webb, 11/12/17
D-REBOUNDS:	4 at TAMU, 01/04/18
TOTAL REBOUNDS:	7 vs. Gardner-Webb, 11/12/17
ASSISTS:	1, 6x, last vs. Tennessee, 12/31/17
Вьоскя:	3 vs. Morehead State, 11/22/17
STEALS:	2, twice, last at TAMU, 01/04/18
MINUTES:	23 vs. Marshall, 11/26/17

L	areer Higns
POINTS:	9 vs. Tennessee Tech, 12/03/17
FGM:	4 vs. Tennessee Tech, 12/03/17
FGA:	9 vs. Gardner-Webb, 11/12/17
FTM:	2 vs. Marshall, 11/26/17
FTA:	4 vs. Marshall, 11/26/17
3FGM:	2 at MTSU, 12/28/17
3FGA:	4 at MTSU, 12/28/17
O-REBOUNDS:	5 vs. Gardner-Webb, 11/12/17
D-REBOUNDS:	4 at TAMU, 01/04/18
TOTAL REBOUNDS:	<u>` ' ' ' '</u>
	7 vs. Gardner-Webb, 11/12/17
ASSISTS:	1, 6x, last vs. Tennessee, 12/31/17
BLOCKS.	3 vs. Morehead State 11/22/17

MINUTES:

2, twice, last at TAMU, 01/04/18

23 vs. Marshall, 11/26/17

E	xtras	5
	17-18	Career
Scored 10+ Points	-	-
Scored 15+ Points	-	-
Scored 20+ Points	-	-
Made 3+ 3FG	-	-
Double-figure Rebounds	-	-
Double-doubles	-	-
3+ Assists	-	-
2+ Steals	1	1
Led UK in Scoring	-	-
Led UK in Rebounds	-	-
Led UK in Assists	-	-
Led UK in Steals	2	2
Led UK in Blocks	2	2

# KeKe McKinney's Career Stats

Year	GP-GS M	IIN F	G-FGA	PCT	3FG-FGA	PCT	FT-FTA	PCT	OFF-DEF	TOT-AVG	PF-FO	Α	TO	BLK	ST	PTS-AVG
2017-18	16-6 239-	-14.9	17-60	.283	6-24	.250	6-10	.600	16-25	41-2.6	26-0	6	20	7	10	46-2.9
TOTAL	16-6 239-	-14.9	17-60	.283	6-24	.250	6-10	.600	16-25	41-2.6	26-0	6	20	7	10	46-2.9

4

# Maci Morris • 6-0 • Guard • Junior

# PINEVILLE, KY. (BELL COUNTY HS)



#### 2017-18 (Junior)

- Morris leads UK with 16.5 points per game.
- Leads the team in 3s made this season with 39.
- Ranks 13th nationally (Div. I) in 3-point shooting percentage at 47.0 percent.
- Has scored in double-figures in all but one game this season.
- Has led the Wildcats in scoring in six consecutive games.
- Matched a season-high 22 points to lead all scorers vs. No. 19 Texas A&M.
- Recorded 20 points on 8-of-9 shooting, including 4-of-5 from 3, in the win over Evansville.
- Added a game-high 16 points in just 17 minutes of action against Tennessee Tech.
- Posted her second 20+ point game of the season against No. 9/9 Baylor, scoring a season-high 22 points to go along with five rebounds.
- Went 5-of-8 from the 3-point line against Baylor, tying a career-high with five 3s made.
- Ranks No. 7 on Kentucky's list of all-time three pointers made with 139.
- Posted 20 points in the win at Washington State for her second career 20+ performance.
- Recorded her first career double-double vs. Gardner-Webb on Nov. 12, adding 10 points and a career-high 10 boards.

Morris' 2017-18 Game-by-Game Statistics													
Opponent	Min	FG-A	3PT-A	FT-A	O-D-T	PF	Α	то	BS	ST	PTS		
vs. Sacramento St.	16*	4-8	2-3	2-2	1-3-4	3	2	1	0	1	12		
vs. Gardner-Webb	32*	4-13	0-5	2-2	1-9-10	2	4	2	3	1	10		
at Montana	31*	5-8	3-6	3-3	0-2-2	4	2	2	1	0	16		
at Washington St.	32*	7-16	3-6	3-4	2-4-6	2	1	4	0	1	20		
vs. Morehead St.	23*	7-8	5-6	0-0	0-2-2	2	3	2	0	3	19		
vs. Marshall	28*	6-13	3-6	0-0	1-2-3	2	2	0	0	2	15		
at Baylor	35*	7-17	5-8	3-6	0-5-5	2	0	3	0	0	22		
vs. Tennessee Tech	17*	6-7	2-2	2-2	1-5-6	2	2	1	3	1	16		
vs. Evansville	21*	8-9	4-5	0-0	0-2-2	1	3	0	2	0	20		
at FGCU	33*	2-4	1-1	1-2	0-3-3	5	2	0	0	0	6		
at Miami (Fla.)	35*	7-22	2-8	2-2	2-5-7	3	1	4	1	2	18		
vs. Louisville	40*	6-13	1-3	3-4	0-5-5	1	0	4	1	0	16		
vs. California	34*	9-26	3-7	0-0	3-5-8	3	0	1	0	1	21		
at Middle Tennessee	35*	5-12	0-3	3-3	0-4-4	2	3	2	0	2	13		
vs. Tennessee	29*	6-14	3-8	3-3	0-2-2	4	0	1	0	3	18		
at TAMU	38*	9-18	2-6	2-2	0-3-3	2	4	4	0	0	22		
vs Georgia													
at Florida													
at Vanderbilt													
vs. South Carolina													
vs. Alabama													
at Arkansas													
vs. Auburn													
vs. LSU													
at Missouri													
at Mississippi St.													
vs. Arkansas													
at South Carolina													
at Ole Miss													
vs. Mississippi St.													
di e													

# 2017-18 Season Highs

POINTS:	22, twice, last at TAMU, 01/04/18
FGM:	9, twice, last at TAMU, 01/04/18
FGA:	26 vs. Cal, 12/21/17
FTM:	3, 5x, last vs. Tennessee, 12/31/17
FTA:	6 at Baylor, 11/30/17 7
3FGM:	5, twice, last at Baylor, 11/30/17
3FGA:	8, 3x, last vs. Tennessee, 12/31/17
O-REBOUNDS:	3 vs. Cal, 12/21/17
D-REBOUNDS:	9 vs. Gardner-Webb, 11/12/17
TOTAL REBOUN	DS: 10 vs. Gardner-Webb, 11/12/17
Assists:	4, twice, last at TAMU, 01/04/18
Вьоскя:	3, twice, last vs. Tennessee Tech, 12/03/17
STEALS:	3, twice, last vs. Tennessee, 12/31/17
MINUTES:	40 vs. Louisville, 12/17/17

# **Career Highs**

POINTS:	29 vs. Arizona St., 12/11/16
FGM:	9, 3x, last at TAMU, 01/04/18
FGA:	26 vs. Cal, 12/21/17
FTM:	9 vs. Arizona St., 12/11/16
FTA:	9 vs. Arizona St., 12/11/16
3FGM:	5, 4x, last at Baylor, 11/30/17
3FGA:	10 at Auburn, 01/22/17
O-REBOUNDS:	3, twice, last vs. Cal, 12/21/17
D-REBOUNDS:	9, twice, last vs. Gardner-Webb, 11/12/17
TOTAL REBOUN	DS: 10 vs. Gardner-Webb, 11/12/17
Assists:	4, 4x, last at TAMU, 01/04/18
BLOCKS:	3, twice, last vs. Tennessee Tech, 12/03/17
STEALS:	3, twice, last vs. Tennessee, 12/31/17
MINUTES:	42 at Louisville, 12/04/16

# Extras

	17-18	Career
Scored 10+ Points	15	53
Scored 15+ Points	12	23
Scored 20+ Points	5	6
Made 3+ 3FG	8	20
Double-figure Rebounds	1	1
Double-doubles	1	1
3+ Assists	5	16
2+ Steals	5	12
Led UK in Scoring	11	16
Led UK in Rebounds	1	3
Led UK in Assists	3	7
Led UK in Blocks	5	16

#### Maci Morris' Career Stats

Year	GP-GS MIN	FG-FGA	PCT	3FG-FGA	PCT	FT-FTA	PCT	OFF-DEF	TOT-AVG	PF-FO	Α	TO	BLK	ST	PTS-AVG
2015-16	33-33 820-24.8	101-254	.398	49-125	.392	30-35	.857	8-77	85-2.6	78-4	31	54	7	19	281-8.5
2016-17	33-33 1078-32.7	132-383	.345	53-164	.323	74-84	.881	13-78	91-2.8	90-2	52	83	20	20	391-11.8
2017-18	16-16 479-29.9	98-208	.471	39-83	.470	29-35	.829	11-61	72-4.5	40-1	29	31	11	17	264-16.5
TOTAL	82-82 2377-29.0	331-845	.392	141-372	.379	133-154	.864	32-216	248-3.0	208-7	112	168	38	56	936-11.4

\* Started game



# Amanda Paschal • 5-7 • Guard • Junior

# BROOKLYN, N.Y. (GULF COAST STATE COLLEGE/CHIPLEY HS)



#### 2017-18 (Junior)

- Matched a season-high three assists against No. 9/9 Baylor.
- Played a season-high 20 minutes against Morehead State, going 5-of-8 from the floor to score in double-digits for the first time with 11 points.
- Provided important minutes on both ends of the court against Washington State, posting a career-high eight points with a career-best three assists and three rebounds.
- Had four points, five rebounds and two dimes vs. GWU on Nov. 12.
- Added five points in 17 minutes of action in her Kentucky debut vs. Sacramento State.
- Experienced player that won a junior college national championship.
- Missed her second year of junior college with an injury, but came into summer workouts motivated and was able to participate in summer workouts.

Paschal's 2017-18 Game-by-Game Statistics											
Opponent	Min	FG-A	3PT-A	FT-A	O-D-T	PF	Α	то	BS	ST	PTS
vs. Sacramento St.	17	1-2	0-1	3-4	0-0-0	0	2	0	0	0	5
vs. Gardner-Webb	15	2-4	0-1	0-0	1-4-5	1	2	0	0	0	4
at Montana	8	0-2	0-1	0-0	0-1-1	1	1	1	0	0	0
at Washington St.	15	4-7	0-1	0-0	2-1-3	0	3	1	0	0	8
vs. Morehead St.	20	5-8	0-1	1-3	1-1-2	0	2	0	0	0	11
vs. Marshall	11	0-4	0-0	2-2	4-1-5	0	0	1	0	0	2
at Baylor	17	0-2	0-0	0-2	2-1-3	1	3	0	0	0	0
vs. Tennessee Tech	15	1-2	0-0	1-2	1-1-2	1	2	2	0	0	3
vs. Evansville	8	2-3	1-1	0-0	0-2-2	0	0	0	0	0	5
at FGCU	9	1-5	0-1	0-0	0-1-1	0	0	0	0	0	2
at Miami (Fla.)	20	1-3	0-1	2-2	1-1-2	3	1	0	0	1	4
vs. Louisville	4	0-1	0-0	1-2	0-0-0	1	0	0	0	0	1
vs. California	DNP - Coach's Decision										
at Middle Tennessee	10	1-2	0-0	0-0	0-2-2	1	0	0	0	0	2
vs. Tennessee		DNP - Coach's Decision									
at TAMU	3	0-1	0-0	0-0	0-0-0	0	0	1	0	0	0
vs Georgia											
at Florida											
at Vanderbilt											
vs. South Carolina											
vs. Alabama											
at Arkansas											
vs. Auburn											
vs. LSU											
at Missouri											
at Mississippi St.											
vs. Arkansas											
at South Carolina											
at Ole Miss											
vs. Mississippi St.											
* Started game											

#### 2017-18 Season Highs POINTS: 11 vs. Morehead State, 11/22/17 FGM: 5 vs. Morehead State, 11/22/17 FGA: 8 vs. Morehead State, 11/22/17 FTM: 3 vs. Sacramento St., 11/10/17 4 vs. Sacramento St., 11/10/17 FTA: 3FGM: 1 vs. Evansville, 12/05/17 3FGA: 1, 5x. last at Miami, 12/10/17 O-REBOUNDS: 4 vs. Marshall, 11/26/17 4 vs. Gardner-Webb, 11/12/17 D-REBOUNDS: TOTAL REBOUNDS:

ASSISTS:

BLOCKS: STEALS:

MINUTES:

5, twice, last vs. Marshall, 11/26/17

3, twice, last at Baylor, 11/30/17

20, twice, last at Miami, 12/10/17

1 at Miami, 12/10/17

C	areer Highs
POINTS:	11 vs. Morehead State, 11/22/17
FGM:	5 vs. Morehead State, 11/22/17
FGA:	8 vs. Morehead State, 11/22/17
FTM:	3 vs. Sacramento St., 11/10/17
FTA:	4 vs. Sacramento St., 11/10/17
3FGM:	1 vs. Evansville, 12/05/17
3FGA:	1, 5x. last at Miami, 12/10/17
O-REBOUNDS:	4 vs. Marshall, 11/26/17
D-REBOUNDS:	4 vs. Gardner-Webb, 11/12/17
TOTAL REBOUNDS:	5, twice, last vs. Marshall, 11/26/17
ASSISTS:	3, twice, last at Baylor, 11/30/17
Вьоскя:	-
STEALS:	1 at Miami, 12/10/17
MINUTES:	20 twice last at Miami 12/10/17

Extras								
	17-18	Career						
Scored 10+ Points	1	1						
Scored 15+ Points	-	-						
Scored 20+ Points	-	-						
Double-figure Rebounds	-	-						
Double-doubles	-	-						
3+ Assists	2	2						
2+ Steals	-	-						
Led UK in Scoring	-	-						
Led UK in Rebounds	-	-						
Led UK in Assists	-	-						
Led UK in Steals	-	-						
Led UK in Blocks	-	-						

#### Amanda Paschal's Career Stats

									_						
Year	GP-GS MIN	FG-FGA	PCT	3FG-FGA	PCT	FT-FTA	PCT	OFF-DEF	TOT-AVG	PF-FO	Α	TO	BLK	ST	PTS-AVG
2017-18	14-0 172-12.3	18-46	.391	1-8	.125	10-17	.588	12-16	28-2.0	9-0	16	6	0	1	47-3.4
TOTAL	14-0 172-12 3	18-46	391	1-8	125	10-17	588	12-16	28-2 N	9-0	16	6	n	1	47-3 4

14

# Tatyana Wyatt • 6-2 • Forward • Freshman

# COLUMBUS, GA. (COLUMBUS HS)



# 2017-18 (Freshman)

- Is third on the team in scoring, averaging 9.5 points per game.
- Had a career-high five defensive boards vs. No. 7 Tennessee.
- Added 10 points vs. No. 24 Cal on Dec. 21.
- Scored in double figures for the fifth time this season against No. 3 Louisville, adding 10 points.
- Made her first career start against FGCU, playing a season-high 20 minutes, scoring 11 points with eight rebounds.
- Recorded her first career double-double against Evansville with 20 points and 10 rebounds.
- The first player on the team to record a 20-10 game this season.

Wyatt's 2017-18 Game-by-Game Statistics

- Played a then-season-high 16 minutes against Tennessee Tech, adding 12 points on 6-of-9 shooting.
- Recorded a career-high and team-high three blocks in the win over Tennessee Tech.
- Sat out five games due to concussion protocol, and made her return to the court vs. No. 9 Baylor.
- Made one 3-pointer and grabbed a season-high four rebounds at Baylor.
- Added 13 points in just 15 minutes of play in her collegiate debut vs. Sacramento State, going 5-of-6 from the floor, and 2-of-3 from the charity stripe in the contest.
- Was the highest-scoring newcomer in Kentucky's season opener.

		vvyat	1 5 2017	-10 (	Jame-by-	Gaine	Statis	LICS			
Opponent	Min	FG-A	3PT-A	FT-A	O-D-T	PF	Α	то	BS	ST	PTS
vs. Sacramento St.	15	5-6	1-2	2-3	0-2-2	2	0	1	0	1	13
vs. Gardner-Webb				DN	IP - Concu	ssion					
at Montana				DN	P - Concu	ssion					
at Washington St.				DN	P - Concu	ssion					
vs. Morehead St.				DN	P - Concu	ssion					
vs. Marshall				DN	P - Concu	ssion					
at Baylor	13	1-7	1-3	0-2	3-1-4	4	0	2	0	0	3
vs. Tennessee Tech	16	6-9	0-1	0-1	2-1-3	3	2	2	3	0	12
vs. Evansville	19	8-11	1-2	3-4	8-2-10	0	0	2	1	1	20
at FGCU	20*	5-12	0-2	1-1	5-3-8	4	1	4	1	1	11
at Miami (Fla.)	20*	2-8	2-4	0-0	1-1-2	2	0	1	0	0	6
vs. Louisville	19	3-6	1-2	3-4	0-2-2	2	0	0	0	0	10
vs. California	23	3-7	2-3	2-2	4-2-6	4	1	1	0	1	10
at Middle Tennessee	22	2-4	1-3	4-4	0-2-2	3	1	2	1	0	9
vs. Tennessee	18	2-5	0-1	0-0	1-5-6	0	0	0	0	1	4
at TAMU	12	2-2	0-0	2-2	0-1-1	1	0	0	0	0	6
vs Georgia											
at Florida											
at Vanderbilt											
vs. South Carolina											
vs. Alabama											
at Arkansas											
vs. Auburn											
vs. LSU											
at Missouri											
at Mississippi St.											
vs. Arkansas											
at South Carolina											
at Ole Miss											
vs. Mississippi St.											
* Started game											

# 2017-18 Season Highs

POINTS:	20 vs. Evansville, 12/05/17
FGM:	8 vs. Evansville, 12/05/17
FGA:	12 at FGCU, 12/08/17
FTM:	4 at MTSU, 12/28/17
FTA:	4, 3x, last at MTSU, 12/28/17
3FGM:	2, twice, last vs. Cal, 12/21/17
3FGA:	4 at Miami, 12/10/17
O-REBOUNDS:	8 vs. Evansville, 12/05/17
D-REBOUNDS:	5 vs. Tennessee, 12/31/17
TOTAL REBOUNDS:	10 vs. Evansville, 12/05/17
ASSISTS:	2 vs. Tennessee Tech, 12/03/17
Вьоскя:	3 vs. Tennessee Tech, 12/03/17
STEALS:	1, 5x, last vs. Tennessee, 12/31/17
MINUTES:	23 vs. Cal, 12/21/17

# Career Highs

POINTS:	20 vs. Evansville, 12/05/17
FGM:	8 vs. Evansville, 12/05/17
FGA:	12 at FGCU, 12/08/17
FTM:	4 at MTSU, 12/28/17
FTA:	4, 3x, last at MTSU, 12/28/17
3FGM:	2, twice, last vs. Cal, 12/21/17
3FGA:	4 at Miami, 12/10/17
O-REBOUNDS:	8 vs. Evansville, 12/05/17
D-REBOUNDS:	5 vs. Tennessee, 12/31/17
TOTAL REBOUNDS:	10 vs. Evansville, 12/05/17
Assists:	2 vs. Tennessee Tech, 12/03/17
BLOCKS:	3 vs. Tennessee Tech, 12/03/17
STEALS:	1, 5x, last vs. Tennessee, 12/31/17
MINUTES:	23 vs. Cal, 12/21/17

# Extras

Scored 10+ Points Scored 15+ Points Scored 20+ Points Made 3+ 3FG Double-figure Rebounds Double-doubles 3+ Assists 2+ Steals Led UK in Scoring Led UK in Rebounds Led UK in Steals Led UK in Steals Led UK in Steals Led UK in Blocks	17-18 6 1 1 - 1 1 1 - 1 1 2	Career 6 1 1 1 1 - 1 1 1 1 1 1 - 1 1 2 2
---------------------------------------------------------------------------------------------------------------------------------------------------------------------------------------------------------------------------------------	-----------------------------	------------------------------------------

### Tatyana Wyatt's Career Stats

Year	GP-GS MIN	FG-FGA	PCT	3FG-FGA	PCT	FT-FTA	PCT	OFF-DEF	TOT-AVG	PF-FO	Α	то	BLK	ST	PTS-AVG
2017-18	11-2 197-17.9	39-77	.506	9-23	.391	17-23	.739	24-22	46-4.2	25-0	5	15	6	5	104-9.5
TOTAL	11-2 197-17.9	39-77	.506	9-23	.391	17-23	.739	24-22	46-4.2	25-0	5	15	6	5	104-9.5



# Jessica Hardin • 5-8 • Guard • R-Senior

# MONTICELLO, KY. (BELLARMINE/WAYNE COUNTY HS)



#### 2017-18 (Redshirt-Senior)

- Scored three points vs. Morehead State on 1-of-2 3-point shooting.
- Added one 3-pointer and one assist in the win over GWU.
- Played five minutes with one assist in UK's 2017-18 season opener.
- Former Kentucky high school standout that played at Bellarmine her freshman season before transferring to UK to focus on academics.
- Walked on the team during the summer of 2016 and impressed the coaches with her work ethic and skill and was awarded a scholarship at the end of summer workouts.
- Played in 16 games with 12.3 minutes per game in 2016-17, missing significant time after non-conference play due to a concussion.
- Led the Wildcats in 3-point percentage last season, going 12-of-33 from long range.

Hardin's 2017-18 Game-by-Game Statistics											
Opponent	Min	FG-A	3PT-A	FT-A	O-D-T	PF	Α	то	BS	ST	PTS
vs. Sacramento St.	5	0-0	0-0	0-0	0-0-0	0	1	1	0	0	0
vs. Gardner-Webb	7	1-2	1-2	0-0	0-1-1	1	1	0	0	0	3
at Montana	8	0-2	0-1	0-0	0-0-0	0	0	0	0	0	0
at Washington St.	3	0-2	0-2	0-0	0-0-0	1	0	0	0	1	0
vs. Morehead St.	6	1-3	1-2	0-0	0-1-1	1	0	0	0	0	3
vs. Marshall	7	0-1	0-1	0-0	0-0-0	0	1	0	0	0	0
at Baylor	DNP - Coach's Decision										
vs. Tennessee Tech	6	1-2	1-2	0-0	0-1-1	1	0	1	0	1	3
vs. Evansville	6	0-1	0-1	1-2	0-0-0	0	0	0	0	0	1
at FGCU		DNP - Coach's Decision									
at Miami (Fla.)	3	0-0	0-0	0-0	0-1-1	0	0	0	0	0	0
vs. Louisville	DNP - Coach's Decision										
vs. California	ifornia DNP - Coach's Decision										
at Middle Tennessee				DN	P - Coach	's Decisi	on				
vs. Tennessee				DN	P - Coach	's Decisi	on				
at TAMU				DN	P - Coach	's Decisi	on				
vs Georgia											
at Florida											
at Vanderbilt											
vs. South Carolina											
vs. Alabama											
at Arkansas											
vs. Auburn											
vs. LSU											
at Missouri											
at Mississippi St.											
vs. Arkansas											
at South Carolina											
at Ole Miss											
vs. Mississippi St.											
* Started game											

# 2017-18 Season Highs

POINTS:	3 , 3x, last vs. Tennessee Tech, 12/03/17
FGM:	1, 3x, last vs. Tennessee Tech, 12/03/17
FGA:	3 vs. Morehead State, 11/22/17
FTM:	1 vs. Evansville, 12/05/17
FTA:	2 vs. Evansville, 12/05/17
3FGM:	1, 3x, last vs. Tennessee Tech, 12/03/17
3FGA:	2, 4x, last vs. Tennessee Tech, 12/03/17
O-REBOUNDS:	-
D-REBOUNDS:	1, 4x, last at Miami, 12/10/17
TOTAL REBOUNDS:	1, 4x, last at Miami, 12/10/17
Assists:	1, 3x, last vs. Marshall, 11/26/17
BLOCKS:	-
STEALS:	1 vs. Tennessee Tech, 12/03/17
MINUTES:	8 at Montana, 11/16/17

# **Career Highs**

POINTS:	19 vs. Quincy, 02/06/14
	* * * * * * * * * * * * * * * * * * * *
FGM:	7 vs. Quincy , 02/06/14
FGA:	14, 3x, last vs. Maryville, 03/02/14
FTM:	6, vs North Alabama, 11/17/13
FTA:	7 vs. Truman State, 02/08/14
3FGM:	5, 3x, last vs. Quincy, 02/06/14
3FGA:	11, at Maryville, 03/02/14
O-REBOUNDS:	5, vs. William Jewell, 01/03/14
D-REBOUNDS:	5, vs. Missouri-St. Louis, 02/13/14
TOTAL REBOUNDS:	7, 2x, last vs. Missouri-St. Louis, 02/13/14
Assists:	3, vs. Indianapolis, 02/22/14
BLOCKS: 1	I, 4x, last vs. Missouri-St. Louis, 02/13/14
STEALS:	3, vs. Kentucky State, 11/24/13
MINUTES:	29, vs. Southern Indiana, 01/2014

# Extras

	17-18	Career
Scored 10+ Points	-	12
Scored 15+ Points	-	4
Scored 20+ Points	-	-
Made 3+ 3FG	-	10
Double-figure Rebounds	-	-
Double-doubles	-	-
3+ Assists	-	1
2+ Steals	-	4
Led UK in Scoring	-	-
Led UK in Rebounds	-	-
Led UK in Assists	-	-
Led UK in Steals	-	1
Led UK in Blocks	-	1

# Jessica Hardin's Career Stats

Year	GP-GS	MIN	FG-FGA	PCT	3FG-FGA	PCT	FT-FTA	PCT	OFF-DEF	TOT-AVG	PF-FO	Α	TO	BLK	ST	PTS-AVG
2013-14*	26-16 53	35-20.5	80-217	.369	52-140	.371	37-54	.685	28-45	73-2.8	74-2	23	33	4	20	249-9.6
2016-17	16-0 19	96-12.3	15-52	.288	12-33	.364	7-9	.778	7-14	21-1.3	19-0	5	2	1	2	49-3.1
2017-18	9-0	51-5.7	3-13	.231	3-11	.273	1-2	.500	0-4	4-0.4	4-0	3	2	0	2	10-1.1
TOTAL	51-16 78	82-15.3	98-282	.348	67-184	.364	45-65	.692	35-63	98-1.9	97-2	31	37	5	24	308-6.0



# Dorie Harrison • 6-3 • Center • Freshman

# Nashville, Tenn. (Hillsboro HS)



# 2017-18 (Freshman)

- Had a career-high five blocks against Evansville.
- Led UK in rebounds for the third time this season against Tennessee Tech, grabbing a season-high five offensive boards and seven total.
- Was Kentucky's leading rebounder at No. 9 Baylor, grabbing seven boards.
- Had five points and three boards in just 12 minutes of play vs. Morehead State.
- Had five points with five rebounds vs. GWU on Nov. 12.
- Earned the starting spot in her regular season debut for Kentucky.
- Was just one rebound shy of a double-double vs. Sacramento State, posting 10 points and nine boards in her freshman debut.
- Scored all 10 of her points vs. Sacramento State in the second half.

Harrison's 2017-18 Game-by-Game Statistics

			5 201	, 10	Jaille-by	Guine	Juli	otics .			
Opponent	Min	FG-A	3PT-A	FT-A	O-D-T	PF	Α	то	BS	ST	PTS
vs. Sacramento St.	20*	4-11	0-0	2-5	2-7-9	3	3	2	1	0	10
vs. Gardner-Webb	21*	2-12	0-0	1-2	4-1-5	1	0	0	0	0	5
at Montana	26*	4-8	0-0	1-2	3-5-8	0	1	2	0	0	9
at Washington St.	14*	2-5	0-0	0-0	1-3-4	2	0	3	0	1	4
vs. Morehead St.	12*	2-4	0-0	1-2	0-3-3	5	2	2	1	0	5
vs. Marshall	14*	0-6	0-0	1-2	1-2-3	2	1	2	0	1	1
at Baylor	14	1-6	0-0	2-4	3-4-7	1	1	1	1	0	4
vs. Tennessee Tech	15	3-12	0-0	1-2	5-2-7	2	1	3	0	0	7
vs. Evansville	17	2-4	0-0	2-6	0-3-3	2	1	1	5	0	6
at FGCU	3	1-3	0-0	0-0	0-0-0	2	0	0	0	0	2
at Miami (Fla.)	5	1-3	0-0	0-0	0-0-0	3	0	0	0	0	2
vs. Louisville	4	1-2	0-0	0-0	0-0-0	0	0	0	0	0	2
vs. California	5	2-4	0-0	0-0	3-0-3	0	0	1	0	0	4
at Middle Tennessee	7	0-2	0-0	1-2	1-0-1	4	0	1	1	0	1
vs. Tennessee	17	4-9	0-0	1-1	0-1-1	0	0	1	1	0	9
at TAMU	9*	2-3	0-0	0-0	1-2-3	4	0	1	0	0	4
vs Georgia											
at Florida											
at Vanderbilt											
vs. South Carolina											
vs. Alabama											
at Arkansas											
vs. Auburn											
vs. LSU											
at Missouri											
at Mississippi St.											
vs. Arkansas											
at South Carolina											
at Ole Miss											
vs. Mississippi St.											
* Started game											

# 2017-18 Season Highs

POINTS:	10 vs. Sacramento St., 11/10/17
FGM:	4, 3x, last vs. Tennessee, 12/31/17
FGA:	12, twice, last vs. Tennessee Tech, 12/03/17
FTM:	2, 3x, last vs. Evansville, 12/05/17
FTA:	6 vs. Evansville, 12/05/17
3FGM:	-
3FGA:	-
O-REBOUNDS:	5 vs. Tennessee Tech, 12/03/17
D-REBOUNDS:	7 vs. Sacramento St., 11/10/17
TOTAL REBOU	NDS: 9 vs. Sacramento St., 11/10/17
Assists:	3 vs. Sacramento St., 11/10/17
Вьоскя:	5 vs. Evansville, 12/05/17
STEALS:	1, twice, last vs. Marshall, 11/26/17
MINUTES:	26 at Montana, 11/16/17

	Career Highs
POINTS:	10 vs. Sacramento St., 11/10/17
FGM:	4, 3x, last vs. Tennessee, 12/31/17
FGA:	12, twice, last vs. Tennessee Tech, 12/03/17
FTM:	2, 3x, last vs. Evansville, 12/05/17
FTA:	6 vs. Evansville, 12/05/17
3FGM:	-
3FGA:	-
O-REBOUNDS:	5 vs. Tennessee Tech, 12/03/17
D-REBOUNDS:	7 vs. Sacramento St., 11/10/17
TOTAL REBOU	IDS: 9 vs. Sacramento St., 11/10/17
Assists:	3 vs. Sacramento St., 11/10/17
BLOCKS:	5 vs. Evansville, 12/05/17
STEALS:	1, twice, last vs. Marshall, 11/26/17

MINUTES:

E	xtras	
	17-18	Career
Scored 10+ Points	1	1
Scored 15+ Points	-	-
Scored 20+ Points	-	-
Made 3+ 3FG	-	-
Double-figure Rebounds	-	-
Double-doubles	-	-
3+ Assists	1	1
2+ Steals	-	-
Led UK in Scoring	-	-
Led UK in Rebounds	3	3
Led UK in Assists	1	1
Led UK in Steals	-	-
Led UK in Blocks	4	4

26 at Montana, 11/16/17

### Dorie Harrison's Career Stats

Year	GP-GS	MIN	FG-FGA	PCT	3FG-FGA	PCT	FT-FTA	PCT	OFF-DEF	TOT-AVG	PF-FO	Α	TO	BLK	ST	PTS-AVG
2017-18	16-7	203-12.7	31-94	.330	0-0	.000	13-28	.464	24-33	57-3.6	31-1	10	20	10	2	75-4.7
TOTAL	16-7	203-12.7	31-94	.330	0-0	.000	13-28	464	24-33	57-3.6	31-1	10	20	10	2	75-4.7

21

# Ogechi Anyagaligbo • 6-1 • Forward • Junior

MIAMI, FLA. (STONY BROOK/MIAMI COUNTRY DAY)



#### 2017-18 (Junior)

- Sustained a torn ACL in her left knee during the exhibition vs. Southern Indiana and will
  miss the entire 2017-18 season.
- Transfer from Stony Brook that had to sit out last season due to NCAA transfer rules, but practiced with the team.
- Was named the America East Conference Rookie of the Year last season at Stony Brook after averaging 10.1 points and 9.0 rebounds per game.

# 

Ca	reer Highs
POINTS:	23 vs. LIU, 12/21/15
FGM:	10 vs. LIU, 12/21/15
FGA:	16 vs. LIU, 12/21/15
FTM:	4 vs. Hartford, 03/05/16
FTA:	6 vs. Syracuse, 12/06/15
3FGM:	-
3FGA:	-
O-REBOUNDS:	5, 2x, last vs. Hartford, 12/30/15
D-REBOUNDS:	16 vs. Wagner, 12/18/15
TOTAL REBOUNDS:	19 vs. Wagner, 12/18/15
Assists:	3 vs. UMBC, 01/13/16
Вьоскя:	4 vs. New Hampshire, 1/16/16
STEALS:	3 vs. New Hampshire, 1/16/16
MINUTES:	39 vs. St, Bonaventure, 12/01/15

E	xtras	;
Scored 10+ Points Scored 15+ Points Scored 20+ Points Made 3+ 3FG Double-figure Rebounds Double-doubles 3+ Assists 2+ Steals Led UK in Scoring Led UK in Rebounds	17-18	Career 16 4 1 1 - 12 9 - 7
Led UK in Assists Led UK in Steals	-	-
Led UK in Blocks	-	-

	Aı	nyagali	gbo's 2	017-1	8 Game-	by-Gam	e Sta	tistics			
Opponent	Min	FG-A	3PT-A	FT-A	O-D-T	PF	Α	то	BS	ST	PTS
vs. Sacramento St.											
vs. Gardner-Webb											
at Montana											
at Washington St.											
vs. Morehead St.											
vs. Marshall											
at Baylor											
vs. Tennessee Tech											
vs. Evansville											
at FGCU											
at Miami (Fla.)											
vs. Louisville											
vs. California											
at Middle Tennessee											
vs. Tennessee											
at TAMU											
vs Georgia											
at Florida											
at Vanderbilt											
vs. South Carolina											
vs. Alabama											
at Arkansas											
vs. Auburn											
vs. LSU											
at Missouri											
at Mississippi St.											
vs. Arkansas											
at South Carolina											
at Ole Miss											
vs. Mississippi St.											
* Started game											

# Ogechi Anyagaligbo's Career Stats

Year	GP-GS MIN	FG-FGA	PCT	3FG-FGA	PCT	FT-FTA	PCT	OFF-DEF	TOT-AVG	PF-FO	Α	TO	BLK	ST	PTS-AVG
2015-16*	32-31 916-28.6	135-243	.556	0-0	.000	54-89	.607	75-214	289-9.0	81-2	23	81	41	26	324-10.1
2016-17						DN	IP - Transf	er							
2017-18						DN	P - Torn A	CL							
TOTAL	32-31 916-28.6	135-243	.556	0-0	.000	54-89	.607	75-214	289-9.0	81-2	23	81	41	26	324-10.1



# Makenzie Cann • 6-1 • Guard • Senior

# LAWRENCEBURG, Ky. (CINCINNATI/ANDERSON COUNTY HS)



#### 2017-18 (Senior)

- Went 4-of-8 from beyond the arc vs. No. 19 Texas A&M, adding 14 points for UK.
- Matched her career high with 10 rebounds against FGCU.
- Is second on the team in 3-pointers made this season with 27.
- Leads UK in free throw percentage, having gone 11-of-12 (.917) from the line.
- Recorded her first career double-double in the win over Washington State, adding 15 points and a career-high 10 rebounds.
- Followed that with her second consecutive double-double, matching her 15 and 10 line.
- Also had a career-high five assist in the win over Morehead State.
- Went 3-of-9 from beyond the arc against WSU and went 4-of-4 from the charity stripe in the final three minutes of the game to ice it.
- Was 3-of-5 from long range in the win over Morehead State.
- Kentucky's second-highest scoring performer in the season opening win, adding 17 points on 4-of-6 3-point shooting.
- Tied a career high vs. Sacramento State with three offensive boards.
- Her 17 points vs. Sacramento State marked her highest point production since Nov. 17 of last season, where she scored a career-high 20 points vs. New Hampshire.

		Cann	's <b>2017</b>	-18 G	ame-by-	Game S	Statist	ics			
Opponent	Min	FG-A	3PT-A	FT-A	O-D-T	PF	Α	то	BS	ST	PTS
vs. Sacramento St.	29*	6-9	4-6	1-1	3-3-6	1	1	2	0	0	17
vs. Gardner-Webb	24*	4-7	2-4	0-0	4-3-7	1	0	1	1	1	10
at Montana	23*	2-5	2-5	0-0	0-0-0	4	2	1	0	2	6
at Washington St.	37*	4-10	3-9	4-4	1-9-10	0	3	0	0	1	15
vs. Morehead St.	29*	5-8	3-5	2-2	2-8-10	1	5	2	1	1	15
vs. Marshall	27*	3-6	1-3	0-0	1-3-4	0	3	0	0	0	7
at Baylor	33*	4-8	2-3	0-0	1-0-1	1	0	3	1	0	10
vs. Tennessee Tech	19*	3-6	1-4	1-1	0-1-1	2	2	0	0	0	8
vs. Evansville	27*	3-7	1-3	0-0	0-2-2	2	6	0	0	0	7
at FGCU	38*	1-6	0-3	0-0	2-8-10	0	2	1	0	2	2
at Miami (Fla.)	33*	0-6	0-4	1-2	2-2-4	5	2	2	0	1	1
vs. Louisville	28*	2-4	2-3	0-0	0-0-0	2	1	1	0	0	6
vs. California	20*	1-5	1-5	0-0	1-1-2	1	0	1	0	0	3
at Middle Tennessee	22*	1-6	0-3	0-0	0-1-1	0	3	1	0	1	2
vs. Tennessee	24*	1-8	1-7	0-0	0-1-1	0	2	2	0	0	3
at TAMU	29*	4-13	4-8	2-2	0-0-0	0	4	1	0	0	14
vs Georgia											
at Florida											
at Vanderbilt											
vs. South Carolina											
vs. Alabama											
at Arkansas											
vs. Auburn											
vs. LSU											
at Missouri											
at Mississippi St.											
vs. Arkansas											
at South Carolina											
at Ole Miss											
vs. Mississippi St.											
* Started game											

# 2017-18 Season Highs

POINTS:	17 vs. Sacramento St., 11/10/17
FGM:	6 vs. Sacramento St., 11/10/17
FGA:	13 at TAMU, 01/04/18
FTM:	4 at Washington State, 11/19/17
FTA:	4 at Washington State, 11/19/17
3FGM:	4, twice, last at TAMU, 01/04/18
3FGA:	9 at Washington State, 11/19/17
O-REBOUNDS:	4 vs. Gardner-Webb, 11/12/17
D-REBOUNDS:	9 at Washington State, 11/19/17
TOTAL REBOUNDS:	10, 3x, last at FGCU, 12/08/17
Assists:	6 vs. Evansville, 12/05/17
BLOCKS:	1, twice, last at Baylor, 11/30/17
STEALS:	2, twice, last at FGCU, 12/08/17
MINUTES:	38 at FGCU, 12/08/17

# **Career Highs**

POINTS:	23 vs. UCF, 03/06/15
FGM:	6, 4x, last vs. Sacramento St., 11/10/17
FGA:	13 at TAMU, 01/04/18
FTM:	5, twice, last vs. UCF, 03/06/15
FTA:	6 vs. UCF, 03/06/15
3FGM:	6, twice, last vs. New Hampshire, 11/17/16
3FGA:	12 vs. USF, 02/07/15
O-REBOUNDS:	4 vs. Gardner-Webb, 11/12/17
D-REBOUNDS:	9 at Washington State, 11/19/17
TOTAL REBOUN	DS: 10, 3x, last at FGCU, 12/08/17
Assists:	6 vs. Evansville, 12/05/17
BLOCKS:	1, 9x, last at Baylor, 11/30/17
STEALS:	5 at Duke, 12/29/16
MINUTES:	45 at Louisville, 12/04/16

# Extras

	17-18	Career
Scored 10+ Points	6	21
Scored 15+ Points	3	7
Scored 20+ Points	-	2
Made 3+ 3FG	4	14
Double-figure Rebounds	3	3
Double-doubles	2	2
3+ Assists	6	16
2+ Steals	-	4
Led UK in Scoring	-	1
Led UK in Rebounds	3	3
Led UK in Assists	4	6
Led UK in Steals	2	7
Led UK in Blocks	1	3

## Makenzie Cann's Career Stats

Year	GP-GS MIN	FG-FGA	PCT	3FG-FGA	PCT	FT-FTA	PCT	OFF-DEF	TOT-AVG	PF-FO	Α	то	BLK	ST	PTS-AVG
2014-15*	31-1 710-22.9	66-191	.346	51-139	.367	33-39	.846	8-50	58-1.9	36-0	37	21	5	11	216-7.0
2015-16						D	NP-Transfe	er							
2016-17	32-4 897-28.0	63-198	.318	42-152	.276	16-25	.640	40-72	112-3.5	44-0	37	30	3	18	184-5.8
2017-18	16-16 442-27.6	44-114	.386	27-75	.360	11-12	.917	17-42	59-3.7	20-1	36	18	3	9	126-7.9
TOTAL	79-21 2049-25.9	173-503	.344	120-366	.328	60-76	.789	65-164	229-2.9	100-1	110	69	11	38	526-6.7



# KAMERON ROACH • 5-6 • GUARD • FRESHMAN

# HOPKINS, S.C. (LOWER RICHLAND HS)



#### 2017-18 (Freshman)

- Only player on the team who is 100 percent (4-of-4) from the charity stripe.
- Had four points on 2-of-2 shooting and added two defensive boards in nine minutes vs. Gardner-Webb.
- Added six points, two boards, three assists, one block and one steal in her collegiate debut.
- Played 16 minutes in the season opener vs. Sacramento State.
- Went 4-of-4 from the charity stripe in the season opener.
- Missed her senior year of high school with an injury, but performed well during summer conditioning and workouts.
- Was a four-star prospect according to ProspectsNation.com and three-star guard by ESPN.com.

Opponent	Min	FG-A	3PT-A	FT-A	O-D-T	PF	Α	то	BS	ST	PTS
vs. Sacramento St.	16	1-5	0-0	4-4	1-1-2	0	3	2	1	1	6
vs. Gardner-Webb	9	2-2	0-0	0-0	0-2-2	1	0	2	0	0	4
at Montana	4	0-0	0-0	0-0	0-0-0	1	0	0	0	0	0
at Washington St.				DN	P - Coach	's Decisi	on				
vs. Morehead St.	14	1-3	0-0	0-0	0-0-0	2	0	1	0	0	2
vs. Marshall	6	0-0	0-0	0-0	0-1-1	0	1	0	0	0	0
at Baylor				DN	P - Coach	's Decisi	on				
vs. Tennessee Tech	14	1-6	0-2	0-0	0-2-2	3	0	1	0	1	2
vs. Evansville	11	2-3	0-0	0-0	0-0-0	2	0	0	0	1	4
at FGCU					P - Coach		•				
at Miami (Fla.)	15	2-4	0-1	0-0	0-0-0	0	0	4	0	0	4
vs. Louisville				DN	P - Coach	's Decisi	on				
vs. California	8	0-1	0-0	0-0	0-0-0	1	0	0	0	0	0
at Middle Tennessee	1	0-0	0-0	0-0	0-0-0	1	0	0	0	0	0
vs. Tennessee				DN	P - Coach	's Decisi	on				
at TAMU				DN	P - Coach	's Decisi	on				
vs Georgia											
at Florida											
at Vanderbilt											
vs. South Carolina											
vs. Alabama											
at Arkansas											
vs. Auburn											
vs. LSU											
at Missouri											
at Mississippi St.											
vs. Arkansas											
at South Carolina											
at Ole Miss											
vs. Mississippi St.											
* Started game											

Roach's 2017-18 Game-by-Game Statistics

# 2017-18 Season Highs

POINTS:	6 vs. Sacramento St., 11/10/17
FGM:	2, 3x, last at Miami, 12/10/17
FGA:	6 vs. Tennessee Tech, 12/03/17
FTM:	4 vs. Sacramento St., 11/10/17
FTA:	4 vs. Sacramento St., 11/10/17
3FGM:	-
3FGA:	2 vs. Tennessee Tech, 12/03/17
O-REBOUNDS:	1 vs. Sacramento St., 11/10/17
D-REBOUNDS:	2, twice, last vs. Tennessee Tech, 12/03/17
TOTAL REBOUN	DS: 2, 3x. last vs. Tennessee Tech, 12/03/17
Assists:	3 vs. Sacramento St., 11/10/17
BLOCKS:	1 vs. Sacramento St., 11/10/17
STEALS:	1, 3x, last vs. Evansville, 12/05/17
MINUTES:	16 vs. Sacramento St., 11/10/17

	Career Highs
POINTS:	6 vs. Sacramento St., 11/10/17
FGM:	2, 3x, last at Miami, 12/10/17
FGA:	6 vs. Tennessee Tech, 12/03/17
FTM:	4 vs. Sacramento St., 11/10/17
FTA:	4 vs. Sacramento St., 11/10/17
3FGM:	-
3FGA:	2 vs. Tennessee Tech, 12/03/17
O-REBOUNDS:	1 vs. Sacramento St., 11/10/17
D-REBOUNDS: 2,	twice, last vs. Tennessee Tech, 12/03/17
TOTAL REBOUNDS:	2, 3x. last vs. Tennessee Tech, 12/03/17
Assists:	3 vs. Sacramento St., 11/10/17
Вьоскя:	1 vs. Sacramento St., 11/10/17
STEALS:	1, 3x, last vs. Evansville, 12/05/17

16 vs. Sacramento St., 11/10/17

MINUTES:

Extras										
	17-18	Career								
Scored 10+ Points	-	-								
Scored 15+ Points	-	-								
Scored 20+ Points	-	-								
Made 3+ 3FG	-	-								
Double-figure Rebounds	-	-								
Double-doubles	-	-								
3+ Assists	1	1								
2+ Steals	-	-								
Led UK in Scoring	-	-								
Led UK in Rebounds	-	-								
Led UK in Assists	1	1								
Led UK in Steals	1	1								
Led UK in Blocks	1	1								

### Kameron Roach's Career Stats

Year	GP-GS	MIN	FG-FGA	PCT	3FG-FGA	PCT	FT-FTA	PCT	OFF-DEF	TOT-AVG	PF-FO	Α	TO	BLK	ST	PTS-AVG
2017-18	10-0	98-9.8	9-24	.375	0-3	.000	4-4	1.000	1-6	7-0.7	11-0	4	12	1	3	22-2.2
TOTAL	10-0	98-9.8	9-24	.375	0-3	.000	4-4	1.000	1-6	7-0.7	11-0	4	12	1	3	22-2.2

24

# Taylor Murray • 5-6 • Guard • Junior

# ODENTON, MD. (ANNAPOLIS AREA CHRISTIAN)



#### 2017-18 (Junior)

- Had a team-high six assists with no turnovers against No. 19 Texas A&M.
- Recorded an impressive stat line against No. 3 Louisville with eight points, seven rebounds seven assists and a season-best five steals.
- · Had a team-high 19 points against FGCU.
- Leads the team in total steals with 31 and assists with 55.
- Ranks 31st nationally (Div. I) and fourth in the SEC in assist-turnover ratio at 2.65.
- Dished out a team-high six assists in the win over Morehead State.
- Provided a balanced force for Kentucky against Washington State, posting a near triple-double with 13 points, seven rebounds and eight assists.
- Her eight dimes against WSU were a season high.
- Was the stat leader in points, rebounds, assists and steals at Montana on Nov. 16.
- Recorded her third career double-double at Montana, adding 18 points and 12 boards.
- Led the Wildcats with 22 points in the season opener against Sacramento State, going 8-of-12 from the floor and 5-of-5 from the free throw line.
- Murray's 22 points vs. Sacramento State marked the third-highest of her Kentucky career and the fourth 20-point game of her career, with all three previous 20-point games coming in her sophomore campaign.

	Murray's 2017-18 Game-by-Game Statistics										
Opponent	Min	FG-A	3PT-A	FT-A	O-D-T	PF	Α	то	BS	ST	PTS
vs. Sacramento St.	29*	8-12	1-3	5-5	0-5-5	2	3	0	1	1	22
vs. Gardner-Webb	25*	3-12	0-3	2-2	0-4-4	1	3	0	0	1	8
at Montana	32*	5-11	2-6	6-6	3-9-12	4	3	2	0	3	18
at Washington St.	36*	5-8	1-2	2-2	3-4-7	2	8	4	0	4	13
vs. Morehead St.	24*	1-4	1-1	4-4	1-1-2	1	6	1	0	1	7
vs. Marshall	31*	5-9	2-3	1-2	3-3-6	1	2	1	0	1	13
at Baylor	33*	1-4	0-0	8-8	2-4-6	1	5	4	0	1	10
vs. Tennessee Tech	26*	3-7	0-1	0-0	2-2-4	1	5	0	0	3	6
vs. Evansville	26*	4-8	1-2	2-4	2-2-4	2	2	0	0	1	11
at FGCU	38*	6-14	0-1	7-8	3-4-7	4	1	3	0	2	19
at Miami (Fla.)	34*	3-8	1-1	1-2	1-7-8	4	2	1	0	0	8
vs. Louisville	40*	3-8	0-1	2-4	1-6-7	1	7	1	0	5	8
vs. California	39*	1-6	0-2	2-2	1-0-1	1	3	2	0	2	4
at Middle Tennessee	26*	2-7	0-2	1-1	1-1-2	4	2	2	0	2	5
vs. Tennessee	37*	2-12	0-3	0-0	1-3-4	2	3	2	0	4	4
at TAMU	40*	3-9	0-1	1-2	2-2-4	1	6	0	0	1	7
vs Georgia											
at Florida											
at Vanderbilt											
vs. South Carolina											
vs. Alabama											
at Arkansas											
vs. Auburn											
vs. LSU											
at Missouri											
at Mississippi St.											
vs. Arkansas											
at South Carolina											
at Ole Miss											
vs. Mississippi St.											
* Started game											

# 2017-18 Season Highs

POINTS:	22 vs. Sacramento St., 11/10/17
FGM:	8 vs. Sacramento St., 11/10/17
FGA:	14 at FGCU, 12/08/17
FTM:	8 at Baylor, 11/30/17
FTA:	8, twice, last at FGCU, 12/08/17
3FGM:	2, twice, last vs. Marshall, 11/26/17
3FGA:	6 at Montana, 11/16/17
O-REBOUNDS:	3, 4x, last at FGCU, 12/08/17
D-REBOUNDS:	9 at Montana, 11/16/17
TOTAL REBOUNDS:	12 at Montana, 11/16/17
Assists:	8 at Washington State, 11/19/17
BLOCKS:	1 vs. Sacramento St., 11/10/17
STEALS:	5 vs. Louisville, 12/17/17
MINUTES:	40 vs. Louisville, 12/17/17

# Career Highs

POINTS:	29 at South Carolina, 02/26,17
FGM:	9 at South Carolina, 02/26,17
FGA:	15, twice, last vs. Vanderbilt, 02/05/17
FTM:	10 at Missouri, 01/30/17
FTA:	10, twice, last at Missouri, 01/30/17
3FGM:	2, 8x, last vs. Marshall, 11/26/17
3FGA:	6, 3x, last at Montana, 11/16/17
O-REBOUNDS:	8 at Missouri, 01/30/17
D-REBOUNDS:	11 at LSU, 01/19/17
TOTAL REBOUNDS:	13, twice, last at Missouri, 01/30/17
Assists:	11 vs. Florida, 02/19/17
BLOCKS:	1, 3x, last vs. Sacramento St., 11/10/17
STEALS:	6, twice, last at Arkansas, 02/16/17
MINUTES:	44 at Louisville, 12/04/16

# Extras

	17-18	Career
Scored 10+ Points	7	35
Scored 15+ Points	3	14
Scored 20+ Points	1	4
Double-Doubles	1	3
Made 3+ 3FG	-	-
Double-figure Rebounds	1	3
5+ Assists	6	19
3+ Steals	4	25
Led UK in Scoring	3	11
Led UK in Rebounds	2	5
Led UK in Assists	10	29
Led UK in Steals	11	44

# Taylor Murray's Career Stats

	Year	GP-GS MIN	FG-FGA	PCT	3FG-FGA	PCT	FT-FTA	PCT	OFF-DEF	TOT-AVG	PF-FO	Α	TO	BLK	ST	PTS-AVG
	2015-16	33-0 757-22.9	81-185	.538	14-52	.269	50-60	.833	20-68	88-2.7	72-0	73	52	1	56	226-6.8
	2016-17	30-30 1027-34.2	127-275	.462	11-51	.216	101-120	.842	43-104	147-4.9	57-0	118	48	1	61	366-12.2
	2017-18	16-16 516-32.2	55-139	.396	9-32	.281	44-52	.846	26-57	83-5.2	32-0	61	23	1	32	163-10.2
)	TOTAL	79-46 2300-29.1	263-599	.439	34-135	.252	195-232	.841	89-229	318-4.0	161-0	252	123	3	149	755-9.6



# Jaida Roper • 5-6 • Guard • Sophomore

# MEMPHIS, TENN. (HOUSTON HS)



#### 2017-18 (Sophomore)

- Made her third career start and first of the season against No. 3 Louisville, adding nine points and two dimes.
- Played a career-high 29 minutes against FGCU, adding 11 points and a career-high two steals.
- Recorded a career-high three made 3s against No. 9 Baylor.
- Dished out a season-high five assists, plus had career highs with 5 rebounds and 2 blocks vs. Marshall on Nov. 26.
- Has scored in double-digits in six games this season after not scoring in double-figures a single time last season.
- Recorded a career-high scoring in each of her first three games this season.

Roper's 2017-18 Game-by-Game Statistics

- Added a career-high 14 points on 5-of-10 shooting against Montana on Nov. 16.
- Also recorded a career-high five rebounds at Montana.
- Played a career-high 26 minutes in the win over Montana.
- Went 5-of-5 from the floor in the win over GWU.

vs. Sacramento St. 21 3-6 1-2 2-2 2-0-2 2 3 1 1 1 0 9 vs. Gardner-Webb 25 5-5 0-0 0-0 1-1 3 2 0 0 0 10 at Montana 26 5-10 1-5 3-3 1-4-5 1 3 3 0 1 14 at Washington St. 21 1-6 0-1 2-3 2-1-3 1 2 2 1 1 0 4 vs. Morehead St. 25 3-6 0-1 4-7 0-2-2 4 3 2 0 1 10 vs. Marshall 22 0-5 0-1 1-2 0-5-5 0 5 1 2 0 1 at Baylor 24 4-7 3-4 1-4 0-0-0 0 1 1 1 0 1 12 vs. Tennessee Tech 24 1-5 1-3 4-6 1-3-4 3 6 2 1 1 7 vs. Evansville 23 4-8 0-1 2-5 1-1-2 3 6 1 1 1 10 at FGCU 29 5-8 1-1 0-0 1-3-4 3 2 5 0 2 11 at Miami (Fla.)  vs. Louisville 24* 3-5 1-2 2-2 0-1-1 2 2 3 0 0 2 11 at Miami (Fla.) vs. California 25 2-10 1-2 1-2 0-1-1 2 2 3 0 2 6 at Middle Tennessee 21 1-3 1-2 1-2 0-1-1 1 1 3 0 1 4 vs. Tennessee 32 2-7 1-4 0-0 0-4-4 4 2 2 0 1 5 at TAMU 5 1-3 1-1 0-0 0-0-0 2 1 0 0 0 3 vs. Galbama at TAMU 5 1-3 1-1 0-0 0-0-0 2 1 0 0 0 3 at Arkansas vs. Auburn vs. LSU at Missouri at Missouri at Missouri at Sississippi St. vs. Arkansas at South Carolina at Ole Miss vs. Mississippi St.			Ropei	3 201	-18 G	arrie-by	Gaille	Julis	LICS			
vs. Gardner-Webb	Opponent	Min	FG-A	3PT-A	FT-A	O-D-T	PF	Α	то	BS	ST	PTS
at Montana 26 5-10 1-5 3-3 1-4-5 1 3 3 0 1 14 at Washington St. 21 1-6 0-1 2-3 2-1-3 1 2 2 1 0 4 vs. Morehead St. 25 3-6 0-1 4-7 0-2-2 4 3 2 0 1 10 vs. Marshall 22 0-5 0-1 1-2 0-5-5 0 5 1 2 0 1 10 vs. Marshall 22 0-5 0-1 1-2 0-5-5 0 5 1 2 0 1 12 vs. Tennessee Tech 24 1-5 1-3 4-6 1-3-4 3 6 2 1 1 7 vs. Evansville 23 4-8 0-1 2-5 1-1-2 3 6 1 1 1 10 at FGCU 29 5-8 1-1 0-0 1-3-4 3 2 5 0 2 11 at Miami (Fla.)  DNP - Coach's Decision vs. Louisville 24* 3-5 1-2 2-2 0-1-1 2 2 3 0 0 9 vs. California 25 2-10 1-2 1-2 0-1-1 2 2 3 0 2 6 at Middle Tennessee 32 2-7 1-4 0-0 0-4-4 4 2 2 0 1 5 at TAMU 5 1-3 1-1 0-0 0-0-0 2 1 0 0 0 3 vs. Georgia at Florida at Vanderbilt vs. South Carolina vs. Alabama at Arkansas vs. Alabama at Arkansas vs. Alabama at Ole Miss vs. Arkansas at South Carolina dat Ole Miss vs. Mississippi St.	vs. Sacramento St.	21	3-6	1-2	2-2	2-0-2	2	3	1	1	0	9
at Washington St. 21 1-6 0-1 2-3 2-1-3 1 2 2 1 0 4 vs. Morehead St. 25 3-6 0-1 4-7 0-2-2 4 3 2 0 1 10 vs. Marshall 22 0-5 0-1 1-2 0-5-5 0 5 1 2 0 1 at Baylor 24 4-7 3-4 1-4 0-0-0 0 1 1 0 0 1 12 vs. Tennessee Tech 24 1-5 1-3 4-6 1-3-4 3 6 2 1 1 7 vs. Evansville 23 4-8 0-1 2-5 1-1-2 3 6 1 1 1 10 at Right Fig. 10 1 10 1-2 1-2 0-1-1 2 2 3 0 2 11 at Miami (Fla.) vs. Louisville 24* 3-5 1-2 2-2 0-1-1 2 2 3 0 0 9 vs. California 25 2-10 1-2 1-2 0-1-1 2 2 3 0 2 6 at Middle Tennessee 31 1-3 1-2 1-2 0-1-1 1 1 3 0 1 4 vs. Tennessee 32 2-7 1-4 0-0 0-4-4 4 2 2 0 1 5 at TAMU 5 1-3 1-1 0-0 0-0-0 2 1 0 0 0 3 vs. Georgia at Florida at Vanderbilt vs. South Carolina vs. Alabama at Arkansas vs. Auburn vs. LSU at Missouri at Missouri at Missouri at South Carolina at Ole Miss vs. Mississispip St.	vs. Gardner-Webb	25	5-5	0-0	0-0	0-1-1	3	2	0	0	0	10
vs. Morehead St. 25 3-6 0-1 4-7 0-2-2 4 3 2 0 1 10 vs. Marshall 22 0-5 0-1 1-2 0-5-5 0 5 1 2 0 1 at Baylor 24 4-7 3-4 1-4 0-0-0 0 1 1 1 0 1 12 vs. Tennessee Tech 24 1-5 1-3 4-6 1-3-4 3 6 2 1 1 7 vs. Evansville 23 4-8 0-1 2-5 1-1-2 3 6 1 1 1 10 1 10 at FGCU 29 5-8 1-1 0-0 1-3-4 3 2 5 0 2 11 at Miami (Fla.)  vs. Louisville 24* 3-5 1-2 2-2 0-1-1 2 2 3 0 0 9 vs. California 25 2-10 1-2 1-2 0-1-1 2 2 3 0 0 2 6 at Middle Tennessee 21 1-3 1-2 1-2 0-1-1 1 1 3 0 1 4 vs. Tennessee 32 2-7 1-4 0-0 0-4-4 4 2 2 0 1 5 at TAMU 5 1-3 1-1 0-0 0-0-0 2 1 0 0 0 3 vs. Georgia at Florida at Vanderbilt vs. South Carolina vs. Alabama at Arkansas vs. Auburn vs. LSU at Missouri at Missouri at Missouri at Missouri at Missouri at Missouri at South Carolina at South Carolina at Ole Miss vs. Mississippi St. vs. Arkansas at South Carolina at Ole Miss vs. Mississippi St.	at Montana	26	5-10	1-5	3-3	1-4-5	1	3	3	0	1	14
vs. Marshall 22 0-5 0-1 1-2 0-5-5 0 5 1 2 0 1 at Baylor 24 4-7 3-4 1-4 0-0-0 0 1 1 0 1 12 vs. Tennessee Tech 24 1-5 1-3 4-6 1-3-4 3 6 2 1 1 7 vs. Evansville 23 4-8 0-1 2-5 1-1-2 3 6 1 1 1 1 10 at FGCU 29 5-8 1-1 0-0 1-3-4 3 2 5 0 2 11 at Mismi (Fla.)  DNP - Coach's Decision vs. Louisville 24* 3-5 1-2 2-2 0-1-1 2 2 3 0 0 9 vs. California 25 2-10 1-2 1-2 0-1-1 2 2 3 0 0 0 9 vs. California 25 2-10 1-2 1-2 0-1-1 1 1 3 0 1 4 vs. Tennessee 32 2-7 1-4 0-0 0-4-4 4 2 2 0 1 5 at TAMU 5 1-3 1-1 0-0 0-0-0 2 1 0 0 0 3 vs Georgia at Florida at Vanderbilt vs. South Carolina vs. Alabama at Arkansas vs. Auburn vs. LSU at Mississippi St. vs. Arkansas at South Carolina at Ole Miss vs. Mississippi St.	at Washington St.	21	1-6	0-1	2-3	2-1-3	1	2	2	1	0	4
at Baylor	vs. Morehead St.	25	3-6	0-1	4-7	0-2-2	4	3	2	0	1	10
vs. Tennessee Tech	vs. Marshall	22	0-5	0-1	1-2	0-5-5	0	5	1	2	0	1
vs. Evansville 23 4-8 0-1 2-5 1-1-2 3 6 1 1 1 1 10 at FGCU 29 5-8 1-1 0-0 1-3-4 3 2 5 0 2 11 at Miami (Fla.)  DNP - Coach's Decision  vs. Louisville 24* 3-5 1-2 2-2 0-1-1 2 2 3 0 0 0 9 vs. California 25 2-10 1-2 1-2 0-1-1 2 2 3 0 0 2 6 at Middle Tennessee 21 1-3 1-2 1-2 0-1-1 1 1 3 0 1 4 vs. Tennessee 32 2-7 1-4 0-0 0-4-4 4 2 2 0 1 5 at TAMU 5 1-3 1-1 0-0 0-0-0 2 1 0 0 0 3 vs. Georgia at Florida at Vanderbilt vs. South Carolina vs. Alabama at Arkansas vs. Auburn vs. LSU at Missouri at Missouri at Missouri at Missouri at South Carolina vs. Arkansas at South Carolina at Ole Miss vs. Mississippi St.	at Baylor	24	4-7	3-4	1-4	0-0-0	0	1	1	0	1	12
at FGCU 29 5-8 1-1 0-0 1-3-4 3 2 5 0 2 11  at Miami (Fla.)	vs. Tennessee Tech	24	1-5	1-3	4-6	1-3-4	3	6	2	1	1	7
at Miami (Fla.)  DNP - Coach's Decision  vs. Louisville 24* 3-5 1-2 2-2 0-1-1 2 2 3 0 0 9  vs. California 25 2-10 1-2 1-2 0-1-1 2 2 3 0 0 2 6  at Middle Tennessee 21 1-3 1-2 1-2 0-1-1 1 1 3 0 1 4  vs. Tennessee 32 2-7 1-4 0-0 0-4-4 4 2 2 0 1 5  at TAMU 5 1-3 1-1 0-0 0-0-0 2 1 0 0 0 3  vs Georgia  at Florida  at Vanderbilt  vs. South Carolina  vs. Alabama  at Arkansas  vs. Auburn  vs. LSU  at Missouri  at Mississippi St.  vs. Arkansas  at South Carolina  at Ole Miss  vs. Mississippi St.	vs. Evansville	23	4-8	0-1	2-5	1-1-2	3	6	1	1	1	10
vs. Louisville 24* 3-5 1-2 2-2 0-1-1 2 2 3 0 0 9 9 vs. California 25 2-10 1-2 1-2 0-1-1 2 2 3 0 0 2 6 at Middle Tennessee 21 1-3 1-2 1-2 0-1-1 1 1 3 0 1 4 vs. Tennessee 32 2-7 1-4 0-0 0-4-4 4 2 2 0 1 5 at TAMU 5 1-3 1-1 0-0 0-0-0 2 1 0 0 0 3 vs. Georgia at Florida at Vanderbilt vs. South Carolina vs. Alabama at Arkansas vs. Auburn vs. LSU at Missouri at Missouri at Missoiri at South Carolina at Ole Miss vs. Arkansas at South Carolina at Ole Miss vs. Mississippi St.	at FGCU	29	5-8	1-1	0-0	1-3-4	3	2	5	0	2	11
vs. California 25 2-10 1-2 1-2 0-1-1 2 2 3 0 2 6 at Middle Tennessee 21 1-3 1-2 1-2 0-1-1 1 1 3 0 1 4 vs. Tennessee 32 2-7 1-4 0-0 0-4-4 4 2 2 0 1 5 at TAMU 5 1-3 1-1 0-0 0-0-0 2 1 0 0 0 3 vs Georgia at Florida at Vanderbilt vs. South Carolina vs. Alabama at Arkansas vs. Auburn vs. LSU at Missouri at Missouri at Mississippi St. vs. Arkansas at South Carolina at Ole Miss vs. Mississippi St.	at Miami (Fla.)				DN	P - Coach	's Decisi	on				
at Middle Tennessee 21 1-3 1-2 1-2 0-1-1 1 1 3 0 1 4 4 vs. Tennessee 32 2-7 1-4 0-0 0-4-4 4 2 2 0 1 5 at TAMU 5 1-3 1-1 0-0 0-0-0 2 1 0 0 0 3 vs. Georgia at Florida at Vanderbilt vs. South Carolina vs. Alabama at Arkansas vs. Auburn vs. LSU at Missouri at Mississippi St. vs. Arkansas at South Carolina at Ole Miss vs. Mississippi St.	vs. Louisville	24*	3-5	1-2	2-2	0-1-1	2	2	3	0	0	9
vs. Tennessee 32 2-7 1-4 0-0 0-4-4 4 2 2 0 1 5 at TAMU 5 1-3 1-1 0-0 0-0-0 2 1 0 0 0 3  vs Georgia at Florida at Vanderbilt vs. South Carolina vs. Alabama at Arkansas vs. Auburn vs. LSU at Missouri at Mississippi St. vs. Arkansas at South Carolina at Ole Miss vs. Mississippi St.	vs. California	25	2-10	1-2	1-2	0-1-1	2	2	3	0	2	6
at TAMU 5 1-3 1-1 0-0 0-0-0 2 1 0 0 0 3  vs Georgia  at Florida  at Vanderbilt  vs. South Carolina  vs. Alabama  at Arkansas  vs. Auburn  vs. LSU  at Missouri  at Mississippi St.  vs. Arkansas  at South Carolina  at Ole Miss  vs. Mississippi St.	at Middle Tennessee	21	1-3	1-2	1-2	0-1-1	1	1	3	0	1	4
vs Georgia at Florida at Vanderbilt vs. South Carolina vs. Alabama at Arkansas vs. Auburn vs. LSU at Missouri at Mississippi St. vs. Arkansas at South Carolina at Ole Miss vs. Mississippi St.	vs. Tennessee	32	2-7	1-4	0-0	0-4-4	4	2	2	0	1	5
at Florida at Vanderbilt vs. South Carolina vs. Alabama at Arkansas vs. Auburn vs. LSU at Missouri at Mississippi St. vs. Arkansas at South Carolina at Ole Miss vs. Mississippi St.	at TAMU	5	1-3	1-1	0-0	0-0-0	2	1	0	0	0	3
at Vanderbilt vs. South Carolina vs. Alabama at Arkansas vs. Auburn vs. LSU at Missouri at Mississippi St. vs. Arkansas at South Carolina at Ole Miss vs. Mississippi St.	vs Georgia											
vs. South Carolina vs. Alabama at Arkansas vs. Auburn vs. LSU at Missouri at Mississippi St. vs. Arkansas at South Carolina at Ole Miss vs. Mississippi St.	at Florida											
vs. Alabama at Arkansas vs. Auburn vs. LSU at Missouri at Mississippi St. vs. Arkansas at South Carolina at Ole Miss vs. Mississippi St.	at Vanderbilt											
at Arkansas vs. Auburn vs. LSU at Missouri at Mississippi St. vs. Arkansas at South Carolina at Ole Miss vs. Mississippi St.	vs. South Carolina											
vs. Auburn vs. LSU at Missouri at Mississippi St. vs. Arkansas at South Carolina at Ole Miss vs. Mississippi St.	vs. Alabama											
vs. LSU at Missouri at Mississippi St. vs. Arkansas at South Carolina at Ole Miss vs. Mississippi St.	at Arkansas											
at Missouri at Mississippi St. vs. Arkansas at South Carolina at Ole Miss vs. Mississippi St.	vs. Auburn											
at Mississippi St. vs. Arkansas at South Carolina at Ole Miss vs. Mississippi St.	vs. LSU											
vs. Arkansas at South Carolina at Ole Miss vs. Mississippi St.	at Missouri											
at South Carolina at Ole Miss vs. Mississippi St.	at Mississippi St.											
at Ole Miss vs. Mississippi St.	vs. Arkansas											
vs. Mississippi St.	at South Carolina											
· '	at Ole Miss											
* Started game	vs. Mississippi St.											
	* Started game											

# 2017-18 Season Highs

POINTS:	14 at Montana, 11/16/17
FGM:	5, 3x, last at FGCU, 12/08/17
FGA:	10, twice, last vs. Cal, 12/21/17
FTM:	4, twice, last vs. Tennessee Tech, 12/03/17
FTA:	7 vs. Morehead State, 11/22/17
3FGM:	3 at Baylor, 11/30/17
3FGA:	5 at Montana, 11/16/17
O-REBOUNDS: 2,	twice, last at Washington State, 11/19/17
D-REBOUNDS:	5 vs. Marshall, 11/26/17
TOTAL REBOUNDS	s: 5, twice, last vs. Marshall, 11/26/17
Assists:	6, twice, last vs. Evansville, 12/05/17
Вьоскя:	2 vs. Marshall, 11/26/17
STEALS:	2, twice, last vs. Cal, 12/21/17
MINUTES:	29 at FGCU, 12/08/17

# **Career Highs**

POINTS:	14 at Montana, 11/16/17
FGM:	5, 3x, last at FGCU, 12/08/17
FGA:	10, twice, last vs. Cal, 12/21/17
FTM: 4	, twice, last vs. Tennessee Tech, 12/03/17
FTA:	7 vs. Morehead State, 11/22/17
3FGM:	3 at Baylor, 11/30/17
3FGA:	5 at Montana, 11/16/17
O-REBOUNDS: 2,	twice, last at Washington State, 11/19/17
D-REBOUNDS:	5 vs. Marshall, 11/26/17
TOTAL REBOUNDS	5, twice, last vs. Marshall, 11/26/17
Assists:	6, twice, last vs. Evansville, 12/05/17
Вьоскя:	2 vs. Marshall, 11/26/17
STEALS:	2, twice, last vs. Cal, 12/21/17
MINUTES:	29 at FGCU, 12/08/17

# Extras

	17-18	Career
Scored 10+ Points	6	6
Scored 15+ Points	-	-
Scored 20+ Points	-	-
Made 3+ 3FG	1	1
Double-figure Rebounds	-	-
Double-doubles	-	-
3+ Assists	4	9
2+ Steals	1	3
Led UK in Scoring	-	-
Led UK in Rebounds	-	-
Led UK in Assists	6	9
Led UK in Steals	4	5
Led UK in Blocks	3	4
Led UK in Scoring Led UK in Rebounds Led UK in Assists Led UK in Steals	4	- - 9

#### Jaida Roper's Career Stats

Year	GP-GS	MIN	FG-FGA	PCT	3FG-FGA	PCT	FT-FTA	PCT	OFF-DEF	TOT-AVG	PF-FO	Α	то	BLK	ST	PTS-AVG
2016-17	32-2 38	85-12.0	28-88	.318	10-32	.313	17-21	.810	11-18	29-0.9	35-0	39	29	1	12	83-2.6
2017-18	15-1 34	47-23.1	40-94	.426	12-30	.400	23-38	.605	8-27	35-2.3	31-0	41	29	6	11	115-7.7
TOTAL	47-3 73	32-15.6	68-182	.374	22-62	.355	40-59	.678	19-45	64-1.4	66-0	80	58	7	23	198-4.2

45

# ALYSSA RICE • 6-3 • CENTER • SENIOR

# REYNOLDSBURG, OHIO (REYNOLDSBURG HS)



#### 2017-18 (Senior)

- Kentucky's leading rebounder this season, grabbing 7.8 per game.
- Has led UK in rebounding by recording eight or more boards in each of the last four games.
- Added double-digit rebounds against No. 24 Cal with 10, including a season-high five
  offensive boards.
- Played a career-high 33 minutes against No. 3 Louisville, adding eight points, four rebounds, two assists and a team-best one block.
- Recorded her second career double-double against Miami with 11 points and a career-best 12 rebounds.
- Dished out a career-high four assists in the win over Evansville.
- Had a career game vs. Marshall on Nov. 26, posting her first career double-double behind a career-best 19 points and career-high 10 rebounds.
- Matched a then-career high with 11 points vs. Gardner-Webb to lead UK in scoring.
- Led UK in scoring for the first time in her career against Gardner-Webb.
- Named one of 20 centers nationally to the Lisa Leslie Award Watch List.

Rice's 2017-18 Game-by-Game Statistics													
Opponent	Min	FG-A	3PT-A	FT-A	O-D-T	PF	Α	то	BS	ST	PTS		
vs. Sacramento St.	17*	2-6	0-0	0-0	3-4-7	2	0	0	1	0	4		
vs. Gardner-Webb	22*	5-7	0-0	1-2	1-7-8	2	1	1	2	0	11		
at Montana	23*	4-8	0-0	0-1	3-6-9	3	0	0	1	0	8		
at Washington St.	30*	4-10	0-0	1-2	4-4-8	3	0	2	1	0	9		
vs. Morehead St.	20*	3-5	0-0	1-2	2-6-8	2	3	1	1	1	7		
vs. Marshall	24*	8-11	0-0	3-4	5-5-10	2	1	1	2	0	19		
at Baylor	16*	1-6	0-0	0-0	3-2-5	2	0	0	1	0	2		
vs. Tennessee Tech	15*	2-3	0-0	3-4	2-4-6	1	1	2	0	0	7		
vs. Evansville	19*	6-10	0-0	2-3	2-3-5	1	4	0	1	1	14		
at FGCU	25*	5-12	0-0	1-3	4-4-8	3	0	2	1	1	11		
at Miami (Fla.)	31*	4-8	0-0	3-4	4-8-12	5	0	2	1	0	11		
vs. Louisville	33*	3-8	0-0	2-4	1-3-4	4	2	4	1	0	8		
vs. California	31*	0-6	0-0	4-6	5-5-10	3	1	2	1	2	4		
at Middle Tennessee	32*	4-6	0-0	3-4	2-6-8	5	2	2	4	1	11		
vs. Tennessee	27*	3-6	0-0	0-2	4-4-8	3	1	0	0	0	6		
at TAMU	33*	5-8	0-0	0-0	4-4-8	4	0	1	0	0	10		
vs Georgia													
at Florida													
at Vanderbilt													
vs. South Carolina													
vs. Alabama													
at Arkansas													
vs. Auburn													
vs. LSU													
at Missouri													
at Mississippi St.													
vs. Arkansas													
at South Carolina													
at Ole Miss													
vs. Mississippi St.													
* Started game													

# 2017-18 Season Highs

POINTS:	19 vs. Marshall, 11/26/17
FGM:	8 vs. Marshall, 11/26/17
FGA:	11 vs. Marshall, 11/26/17
FTM:	4 vs. Cal, 12/21/17
FTA:	6 vs. Cal, 12/21/17
3FGM:	-
3FGA:	
O-REBOUNDS:	5, twice, last vs. Cal, 12/21/17
D-REBOUNDS:	8 at Miami, 12/10/17
TOTAL REBOUNDS:	12 at Miami, 12/10/17
Assists:	4 vs. Evansville, 12/05/17
BLOCKS:	4 at MTSU, 12/28/17
STEALS:	2 vs. Cal, 12/21/17
MINUTES:	33 vs. Louisville, 12/17/17

# Career Highs

POINTS:	19 vs. Marshall, 11/26/17
FGM:	8 vs. Marshall, 11/26/17
FGA:	11 vs. Marshall, 11/26/17
FTM:	4, 3x, last vs. Cal, 12/21/17
FTA:	8 vs. Albany, 11/12/16
3FGM:	-
3FGA:	-
O-REBOUNDS:	5, 3x, last vs. Cal, 12/21/17
D-REBOUNDS:	8 at Miami, 12/10/17
TOTAL REBOUNDS:	12 at Miami, 12/10/17
ASSISTS:	4 vs. Evansville, 12/05/17
BLOCKS:	4 at MTSU, 12/28/17
STEALS:	2, 4x, last vs. Cal, 12/21/17
MINUTES:	33 vs. Louisville, 12/17/17

# Extras

Scored 10+ Points Scored 15+ Points Scored 20+ Points Made 3+ 3FG Double-figure Rebounds Double-doubles 3+ Assists 2+ Steals	17-18 6 1 - - 2 2 1	Career 9 1 2 2 2 1 1
Made 3+ 3FG	-	-
Double-figure Rebounds	2	2
Double-doubles	2	2
3+ Assists	1	2
2+ Steals	-	1
Led UK in Scoring	2	2
Led UK in Rebounds	6	7
Led UK in Assists	-	-
Led UK in Steals	2	13
Led UK in Blocks	9	22

## Alyssa Rice's Career Stats

Year	GP-GS	MIN	FG-FGA	PCT	3FG-FGA	PCT	FT-FTA	PCT	OFF-DEF	TOT-AVG	PF-FO	Α	то	BLK	ST	PTS-AVG
2014	-15 34-11	484-14.2	32-89	.360	0-0	.000	36-57	.632	37-54	91-2.7	98-3	7	37	24	9	100-2.9
2015	-16 26-2	246-9.5	22-50	.440	0-0	.000	18-32	.563	27-34	61-2.3	54-1	6	23	11	3	62-2.4
2016	-17 33-30	718-21.8	55-134	.410	0-0	.000	28-52	.538	58-90	148-4.5	95-5	24	39	22	11	138-4.2
2017	-18 16-16	398-24.9	59-120	.492	0-0	.000	24-41	.585	49-75	124-7.8	46-2	16	20	18	6	142-8.9
TOTA	L 109-59	1846-16.9	168-393	.427	0-0	.000	106-182	.582	171-253	424-3.9	293-11	53	119	75	29	442-4.1

KENTUCKY 87, SOUTHERN INDIANA 56 - FINAL [EXH]

Nov. 5, 2017 • Lexington, Ky. (Memorial Coliseum)



Southern Indiana 56



			Total	3-Ptr		Reb	oun	ds							
22	Player		FG-FGA	FG-FGA	FT-FTA	Off I	Def '	Tot	PF	TP	Α	TO	Blk	Stl	Min
22	Dahlstrom, Morgan	f	2-7	0-0	2-2	2	0	2	3	6	0	3	0	1	23
33	Grooms, Kaydie	f	5-8	2-2	8-9	3	0	3	3	20	3	3	0	1	30
43	Eschweiler, Kacy	c	6-10	2-4	1-4	2	4	6	4	15	0	1	3	3	24
03	Harshbarger, Randa	q	1-4	0-2	2-2	0	2	2	4	4	2	4	0	1	24
21	Davidson, Alex	q	0-3	0-3	0-0	0	0	0	3	0	2	1	0	2	13
05	Matias, Milana		0-3	0-1	0-0	0	0	0	0	0	0	2	0	0	4
10	Guy, Imani		2-4	0-0	0-0	1	0	1	2	4	0	5	0	2	18
11	Sherwood, Morgan		1-5	1-2	1-2	2	2	4	2	4	2	2	0	2	18
12	Johnson, Ashley		0-4	0-2	1-2	0	0	0	3	1	2	3	0	1	18
30	DeHart, Emma		0-2	0-2	0-0	0	0	0	0	0	0	2	0	0	13
40	Rowan, Mikayla		1-2	0-0	0-0	0	2	2	1	2	0	1	0	1	15
	Team					3	2	5							
	Totals		18-52	5-18	15-21	13	12	25	25	56	11	27	3	14	200
1st	- FG %: 3-8 37.5%	2nd: 3-11	27.3%	3rd: 8-20	40.0%	4th:	4-13	31	0.8%	Game	: 18	-52	34.6%		Deadball
	3FG %: 1-5 20.0%	0-3	0.0%	3-6	50.0%		1-4		5.0%		5-		27.8%	R	ebounds
	FT %: 11-13 84.6%	1-4	25.0%	0-0	0.0%		3-4	7	5.0%		15	-21	71.4%		4,1

			Total	3-Ptr		Reh	oun	de							
	Player			FG-FGA	FT-FTA				PF	TP	Α	то	Blk	Stl	Min
20	Harrison, Dorie	f	3-4	0-0	2-2	0	3	3	2	8	0	4	0	0	21
45	Rice, Alvssa	f	3-6	0-0	3-3	1	2	3	3	9	1	3	3	0	18
04	Morris, Maci	q	6-8	3-4	4-5	0	1	1	1	19	4	2	0	1	20
22	Cann, Makenzie	g	1-3	1-3	0-0	0	4	4	1	3	2	3	0	0	23
24	Murray, Taylor	g	4-8	1-1	2-2	4	2	6	0	11	6	2	0	4	23
00	Halsel, LaShae	-	0-0	0-0	0-0	1	1	2	0	0	0	0	0	0	2
02	Poffenberger, Paige		0-1	0-0	0-0	0	0	0	1	0	0	0	0	0	4
03	McKinney, KeKe		4-6	0-1	1-2	2	1	3	2	9	1	4	1	1	20
12	Paschal, Amanda		0-2	0-1	0-0	1	1	2	2	0	1	0	0	0	9
14	Wyatt, Tatyana		4-8	0-2	2-4	4	1	5	4	10	1	0	1	3	19
15	Hardin, Jessica		2-4	1-3	0-0	0	2	2	1	5	0	0	0	1	6
21	Anyagaligbo, Ogechi		2-2	0-0	0-1	1	0	1	2	4	0	0	0	0	6
23	Roach, Kameron		0-3	0-1	0-0	0	1	1	1	0	1	2	0	1	11
32	Roper, Jaida		1-4	0-0	7-8	1	2	3	0	9	4	0	0	0	18
	Team					1	2	3		- 1		2			
	Totals		30-59	6-16	21-27	16	23	39	20	87	21	22	5	11	200
1st	- FG %: 10-16 62.5% 2nd:		50.0%	3rd: 5-13		4th:			0.0%	Game	: 30-		50.8%		Deadball
	3FG %: 2-3 66.7% FT %: 4-8 50.0%	3-7 2-2	42.9% 100.0%	0-2 10-1	0.0%		1-4		5.0%		6- 21-		37.5% 77.8%	R	ebounds
	F1 %: 4-8 50.0%	2-2	100.0%	10-1.	2 83.3%		5-5	100	3.0%		21	21	77.8%		6

Technical fouls: Southern Indiana-None. Kentucky-None. Attendance: 1089

Score by periods	1st	2nd	3rd	4th	Total		In	Off	2nd	Fast	
Southern Indiana	18	7	19	12	56	Points	Paint	T/0	Chance	Break	Ber
Kentucky	26	21	20	20	87	USI UK	14 46	12 30	14	8	3

Last FG - USI 4th-01:54, UK 4th-01:00. Largest lead - USI by 5 1st-07:53, UK by 31 4th-01:00.

Notables: Kentucky opened the game on an 11-1 run and went on a 12-0 run midway through the second  $\dots$  The Wildcats held USI to just seven points in the second quarter  $\dots$  Junior guard Maci Morris led Kentucky in scoring with 19 points to go along with four assists ... Kentucky's bench outscored USI's 37-11 ... The Wildcats allowed just four USI points to come off of layups and just 14 points in the paint.

# KENTUCKY 72, GARDNER-WEBB 34 - FINAL

Nov. 12, 2017 • Lexington, Ky. (Memorial Coliseum)



Official Basketball Box Score -- Game Totals -- Final Statistics **Gardner-Webb vs Kentucky** 



V	<b>.</b>	11/1	2/17 2:02p	m at Mem					Ky.					J	5
G-	rdner-Webb 34 • 1-1														
Ga	runer-webb 54 v 1-1		Total	3-Ptr		Reb	ounc	is							
	Player		FG-FGA	FG-FGA	FT-FTA	off t	Def 1	Tot	PF	TP	Α	то	Blk	StI	Min
14	Tibbs, Celia	С	1-4	0-0	1-2	2	3	5	2	3	1	0	3	2	23
03	Huntsman, Tierra	q	9-19	3-6	0-0	0	3	3	2	21	1	2	0	ol	36
10	Plentovich, Savannah	q	1-6	0-1	2-2	0	5	5	2	4	1	3	0	0	27
20	Stanford, Ky'Asia	q	1-7	0-1	0-2	0	1	1	1	2	2	5	0	0	36
25	Hill, Alexus	9	2-8	0-1	0-2	1	1	2	3	4	1	3	1	0	24
01	Stainer, Kate		0-0	0-0	0-0	0	0	0	0	0	0	0	0	0	2
02	Kelley, Taylor		0-2	0-1	0-0	0	0	0	0	0	0	0	0	0	2
05	Plentovich, Carley		0-2	0-1	0-0	0	1	1	0	0	1	0	0	0	11
22	Lee, Nia		0-1	0-0	0-0	0	0	0	1	0	0	1	0	0	12
32	Pointer, Morgan		0-2	0-2	0-0	0	3	3	1	0	0	1	1	0	17
34	Hueston, Alexis		0-3	0-2	0-0	0	1	1	1	0	0	1	0	0	8
44	Wiegand, Corinna		0-1	0-0	0-0	0	1	1	0	0	0	0	0	0	2
	Team					2	4	6							
	Totals		14-55	3-15	3-8	5	23	28	13	34	7	16	5	2	200
1st	- FG %: 5-12 41.7% 2nd: 3FG %: 2-4 50.0% FT %: 0-0 0.0%	2-14 0-4 0-2	14.3% 0.0% 0.0%	3rd: 6-15 1-2 1-2	40.0% 50.0% 50.0%	4th:	1-14 0-5 2-4	- 1	7.1% 0.0% 0.0%	Game	: 14- 3- 3-	15 2	25.5% 20.0% 37.5%		Deadball ebounds 5,1
Ke	ntucky 72 • 2-0														
			Total	3-Ptr		Reb	ounc	is .							
22	Player		FG-FGA	FG-FGA	FT-FTA	Off [	Def 1	Tot	PF	TP	Α	то	Blk	Stl	
20	Harrison, Dorie	f	2-12	0-0	1-2	4	1	5	1	5	0	0	0	0	21

ĸe	ntucky /2 ● 2-0														
			Total	3-Ptr		Reb	oun	nds							
22	Player		FG-FGA	FG-FGA	FT-FTA	Off	Def	Tot	PF	TP	Α	TO	Blk	Stl	Min
20	Harrison, Dorie		f 2-12	0-0	1-2	4	1	5	1	5	0	0	0	0	21
22	Cann, Makenzie		f 4-7	2-4	0-0	4	3	7	1	10	0	1	1	1	24
45	Rice, Alyssa		c 5-7	0-0	1-2	1	7	8	2	11	1	1	2	0	22
04	Morris, Maci		9 4-13	0-5	2-2	1	9	10	2	10	4	2	3	1	32
24	Murray, Taylor		3-12	0-3	2-2	0	4	4	1	8	3	0	0	1	25
00	Halsel, LaShae		0-0	0-0	0-0	0	0	0	0	0	1	0	0	0	2
03	McKinney, KeKe		3-9	1-3	0-0	5	2	7	1	7	0	1	0	0	18
12	Paschal, Amanda		2-4	0-1	0-0	1	4	5	1	4	2	0	0	0	15
15	Hardin, Jessica		1-2	1-2	0-0	0	1	1	1	3	1	0	0	0	7
23	Roach, Kameron		2-2	0-0	0-0	0	2	2	1	4	0	2	0	0	9
32	Roper, Jaida		5-5	0-0	0-0	0	1	1	3	10	2	0	0	0	25
	Team					1	2	3							
	Totals		31-73	4-18	6-8	17	36	53	14	72	14	7	6	3	200
1st	- FG %: 7-14 50.0% 3FG %: 1-4 25.0% FT %: 2-2 100.0%	2nd: 7-2 0-1 4-1	0.0%	3rd: 7-19 2-5 0-0	36.8% 40.0% 0.0%	4th:	10-1 1-3 0-0	3	2.6% 3.3% 0.0%	Gam	e: 31- 4- 6-	18	42.5% 22.2% 75.0%		Deadball Debounds 3

Score by periods	1st	2nd	3rd	4th	Total		In	Off	2nd	Fast	
Gardner-Webb	12	4	14	4	34	Points	Paint	T/0	Chance	Break	Ben
Kentucky	17	18	16	21	72	GWU UK	42	17	15	8	28

Notables: Kentucky went on two 19-0 runs in the game, one in the first half and one in the second ... UK allowed only four points from GWU in both the second and fourth quarters ... Ten different Wildcats scored in the game ... Kentucky outrebounded GWU, 53-28 ... UK's bench outscored the Runnin' Bulldogs' 28-0 ... UK held its opponent to less than 40 points for the first time since Dec. 18, 2016 (36 by Radford).

# KENTUCKY 101, SACRAMENTO ST. 70 - FINAL

Nov. 10, 2017 • Lexington, Ky. (Memorial Coliseum)





U	<b>9</b>	11/1	3/17 7:00p		orial Colis									
Sacr	amento State 70 •	0-1												
			Total	3-Ptr		Reb	ounc	ls						
## P	Player		FG-FGA	FG-FGA	FT-FTA	Off	Def 1	Tot PF	TP	Α	TO	Blk	StI	Min
30 E	Doughty, Kyhonta	f	6-9	0-0	0-0	2	1	3 3	12	0	0	1	1	20
32 F	riend, Hannah	f	6-13	3-6	4-5	1	4	5 5	19	0	3	0	1	25
	Dawson, Justyce	q	2-10	0-3	1-2	5	0	5 2	5	5	2	0	1	30
11 E	Degraffenreid, Dana	q	2-8	0-4	6-9	1	4	5 3	10	4	4	1	2	28
	lohnson, Maranne	q	6-19	1-6	0-0	3	6	9 4	13	3	2	0	1	35
03 S	Scott, Tiara	-	2-6	0-2	0-0	0	1	1 3	4	2	1	0	1	14
05 J	lohnson, Tiana		1-4	1-4	0-0	0	1	1 0	3	0	1	1	1	18
12 V	Weibel, Anna		0-0	0-0	0-0	0	0	0 0	0	0	0	0	0	1
14 F	Harris, Quayonna		0-2	0-0	0-0	0	3	3 1	0	1	1	0	0	9
33 N	Nicholas, Kennedy		1-1	0-0	2-2	1	3	4 4	4	0	1	1	0	20
	Геаm					4	2	6			1			
Т	Totals		26-72	5-25	13-18	17	25	42 25	70	15	16	4	8	200
3F	FG %: 8-18 44.4% 2nd: FG %: 2-7 28.6% FT %: 6-8 75.0%	7-22 1-7 3-6	31.8% 14.3% 50.0%	3rd: 5-13 1-3 2-2	38.5% 33.3% 100.0%	4th:	6-19 1-8 2-2	31.6% 12.5% 100.0%	Gam	e: 26- 5-2 13-	25 2	6.1% 0.0% 2.2%		eadball bounds 5,1
Kent	tucky 101 • 1-0													
			Total	3-Ptr			ounc							
ss P	Player		FG-FGA	FG-FGA	FT-FTA	Off	Def 1	Tot PF	TP	Α	TO	Blk	StI	Min
20 F	Harrison, Dorie	f	4-11	0-0	2-5	2	7	9 3	10	3	2	1	0	20
22 C	Cann, Makenzie	f	6-9	4-6	1-1	3	3	6 1	17	1	2	0	0	29
45 R	Rice, Alyssa	с	2-6	0-0	0-0	3	4	7 2	4	0	0	1	0	17
04 N	Morris, Maci	q	4-8	2-3	2-2	1	3	4 3	12	2	1	0	1	16
24 N	Murray, Taylor	q	8-12	1-3	5-5	0	5	5 2	22	3	0	1	1	29
00 F	Halsel, LaShae	-	0-0	0-0	0-0	0	1	1 0	0	0	0	0	0	3
03 N	McKinney, KeKe		1-5	0-3	1-2	1	1	2 1	3	0	1	0	2	12
12 P	Paschal, Amanda		1-2	0-1	3-4	0	0	0 0	5	2	0	0	0	17
14 V	Nyatt, Tatyana		5-6											
				1-2	2-3	0	2	2 2	13	0	1	0	1	15
10 F	Hardin, Jessica		0-0	0-0	2-3 0-0	0	2	2 2	13 0	0	1	0	1	15 5
	Hardin, Jessica Roach, Kameron													
23 F			0-0	0-0	0-0	ō	0	0 0	0	1	1	ō	0	5
23 F 32 F	Roach, Kameron		0-0 1-5	0-0 0-0	0-0 4-4	0	0 1 0 1	0 0	0	1 3	1 2	0	0	5 16
23 R 32 R	Roach, Kameron Roper, Jaida		0-0 1-5	0-0 0-0	0-0 4-4	0 1 2	0 1 0 1	0 0 2 0 2 2	0	1 3 3	1 2	0	0 1 0	5 16
23 F 32 F T T	Roach, Kameron Roper, Jaida Feam Fotals	8-15 3-4 6-6	0-0 1-5 3-6	0-0 0-0 1-2	0-0 4-4 2-2	0 1 2 1	0 1 0 1 28	0 0 2 0 2 2 2	0 6 9	1 3 3	1 2 1 11	0 1 1	0 1 0	5 16 21 200 eadball
23 R 32 R T T T 1st - F 3F Officia Techni Attend	Roach, Kameron Roper, Jaida Feam Fotals Fig. 1: 0.20 50.0% 2nd: Fig. 1: 0.5 60.0% Fig. 1: 8-9 88.9% Is: Tina Napier, Missy Bro ical fouls: Sacramento Stalance: 4313	3-4 6-6 oks, B te-No	0-0 1-5 3-6 35-70 53.3% 75.0% 100.0% ryyan Ente	0-0 0-0 1-2 9-20 3rd: 8-17 0-5 6-8 rline cky-None	0-0 4-4 2-2 22-28 47.1% 0.0% 75.0%	0 1 2 1	0 1 0 1 28	0 0 2 0 2 2 2 42 16 50.0%	0 6 9 101 Gam	1 3 3 3 18 e: 35- 9-; 22-	1 2 1 11 70 5 20 4 28 7	0 1 1 5 60.0% (5.0% (8.6%	0 1 0 6	5 16 21 200 eadball
23 F 32 F T T 1st - F 3F Officia Techni Attend	Roach, Kameron Roper, Jaida Team Totals FG %: 10-20 50.0% 2nd: FG %: 25-5 60.0% FG %: 25-5	3-4 6-6 oks, B te-No	0-0 1-5 3-6 35-70 53.3% 75.0% 100.0% ryan Entene. Kentu	0-0 0-0 1-2 9-20 3rd: 8-17 0-5 6-8 rline cky-None	0-0 4-4 2-2 22-28 47.1% 0.0% 75.0%	0 1 2 1	0 1 0 1 28 9-18 3-6 2-5	0 0 2 0 2 2 2 42 16 50.0%	0 6 9 101 Gam	1 3 3 18 e: 35- 9-; 22-	1 2 1 11 70 5 20 4 28 7	0 1 1 5 60.0% 15.0%	0 1 0 6	5 16 21 200 eadball ebounds 1,1
23 F 32 F T T 1st - F 3F Officia Techni Attend	Roach, Kameron Roper, Jaida Feam Totals FG %: 10-20 50.0% 2nd: FG %: 20-5 60.0% FT %: 8-9 89.9% Rois: Tina Napler, Missy Broical fouls: Sacramento Stafance: 4313 E by periods mento State	3-4 6-6 oks, B te-No	0-0 1-5 3-6 35-70 53.3% 75.0% 100.0% ryyan Ente	0-0 0-0 1-2 9-20 3rd: 8-17 0-5 6-8 rline cky-None	0-0 4-4 2-2 22-28 47.1% 0.0% 75.0%	0 1 2 1	0 1 0 1 28	0 0 2 0 2 2 2 42 16 50.0%	0 6 9 101 Gam	1 3 3 18 e: 35- 9-: 22-	1 2 1 11 70 5 20 4 28 7	0 1 1 5 60.0% 15.0%	0 1 0 6 Re	5 16 21 200 eadball

Notables: Kentucky won its ninth straight home opener with a dominating performance against Sacramento State ... The Wildcats scored a program-record 31 first-quarter points ... All five Kentucky newcomers that played in the game scored ... Taylor Murray paced the Wildcats' scoring efforts with 22 points on 8-of-12 shooting ... Makenzie Cann posted 17 points in the contest, going 4-of-6 from beyond the arc ... The Wildcats' bench outscored Sacramento State's, 36-11.

Last FG - SAC 4th-01:12, UK 4th-01:26. Largest lead - SAC by 2 1st-09:28, UK by 32 4th-01:26.

3

# #25 KENTUCKY 71, MONTANA 54 - FINAL

Nov. 16, 2017 • Missoula, Mont. (Dahlberg Arena)



ficial Basketball Box Score – Game Totals – Final Statistics **Kentucky vs Montana**11/16/17 7:00 pm at Missoula Mont (Poblice)



									9							
Ke	ntucky 71 • 3-0															
				Total	3-Ptr		Rel	oour	ıds .							
22	Player			FG-FGA	FG-FGA	FT-FTA	Off	Def	Tot	PF	TP	Α	TO	Blk	Stl	Min
20	Harrison, Dorie		f	4-8	0-0	1-2	3	5	8	0	9	1	2	0	0	26
45	Rice, Alyssa		с	4-8	0-0	0-1	3	6	9	3	8	0	0	1	0	23
04	Morris, Maci		g	5-8	3-6	3-3	0	2	2	4	16	2	2	1	0	31
22	Cann, Makenzie		g	2-5	2-5	0-0	0	0	0	4	6	2	1	0	2	23
24	Murray, Taylor		g	5-11	2-6	6-6	3	9	12	4	18	3	2	0	3	32
02	Poffenberger, Paig	e		0-2	0-1	0-0	0	0	0	1	0	1	0	0	0	4
03	McKinney, KeKe			0-2	0-1	0-0	0	2	2	4	0	1	0	0	1	15
12	Paschal, Amanda			0-2	0-1	0-0	0	1	1	1	0	1	1	0	0	8
15	Hardin, Jessica			0-2	0-1	0-0	0	0	0	0	0	0	0	0	0	8
23	Roach, Kameron			0-0	0-0	0-0	0	0	0	1	0	0	0	0	0	4
32	Roper, Jaida			5-10	1-5	3-3	1	4	5	1	14	3	3	0	1	26
	Team						2	0	2							
	Totals			25-58	8-26	13-15	12	29	41	23	71	14	11	2	7	200
1s	FG %: 8-18 44.4% 3FG %: 4-10 40.0% FT %: 0-0 0.0%	2nd:	2-13 1-6 2-2	15.4% 16.7% 100.0%	3rd: 5-13 1-5 9-10	38.5% 20.0% 90.0%	4th:	10-1 2-5 2-3	40	1.4% 0.0% 5.7%	Gam	e: 25- 8- 13-	26	43.1% 30.8% 86.7%		Deadball ebounds

Мо	ntana 54 • 0-2															
			Total	3-Ptr		Rel	ooun	ds .								
22	Player		FG-FGA	FG-FGA	FT-FTA	Off	Def '	Tot	PF	TP	Α	TO	Blk	Stl	Min	
14	NICHOLSON, Hailey	f	1-2	0-0	0-0	0	0	0	0	2	0	0	0	1	8	
22	ISAAK, Mekayla	f	0-2	0-0	1-2	4	4	8	4	1	2	2	1	0	27	
04	ANDERSON, Sierra	9	1-6	1-3	3-4	0	2	2	2	6	2	0	0	0	26	
32	JOHNSTON, McKenzie	9	4-14	0-3	4-5	2	5	7	2	12	5	4	0	0	39	
34	SCHOENING, Madi	9	2-11	1-5	6-6	1	5	6	0	11	0	2	0	0	29	
02	STILES, Sophia		0-0	0-0	2-2	0	0	0	0	2	0	0	0	1	13	
12	KLICK, Nora		1-3	1-2	0-0	1	0	1	2	3	2	1	1	0	13	
24	HENDERSON, Jace		5-8	0-0	1-2	5	3	8	1	11	0	0	0	1	32	
44	STOCKHOLM, Emma		2-10	1-6	1-4	1	3	4	2	6	1	1	1	1	13	
	Team					0	0	0								
	Totals		16-56	4-19	18-25	14	22	36	13	54	12	10	3	4	200	
1st		6-15	40.0%	3rd: 4-17	23.5%	4th:			0.0%	Gam	e: 16-		28.6%		Deadball	
	3FG %: 0-2 0.0% FT %: 7-8 87.5%	1-3 1-2	33.3% 50.0%	0-6 2-5	0.0% 40.0%		3-8 8-10		7.5% 0.0%		18-		21.1% 72.0%	R	ebounds 4	
Tech	cials: Kyle Bacon, Lolly Saenz nnical fouls: Kentucky-None. I ndance: 2808															

Last FG - UK 4th-00:37, UM 4th-00:09. Largest lead - UK by 20 4th-00:37, UM by 2 2nd-05:29. UK led for 33:17. UM led for 03:02. Game was tied for 03:41.

Notables: After being tied 27-27 at halftime, Kentucky came out of the locker room and out-scored the Griz 44-27 in the second half ... Taylor Murray led the Wildcats in scoring, rebounds, assists and steals, recording her third career double-double ... UK recorded its second-most 3s in a game this season, going 8-of-26 from long range ... Kentucky held Montana to just 28.6 percent shooting in the contest.

# #25 KENTUCKY 73, WASHINGTON STATE 68 - FINAL

## Nov. 19, 2017 • Pullman, Wash. (Beasley Coliseum)

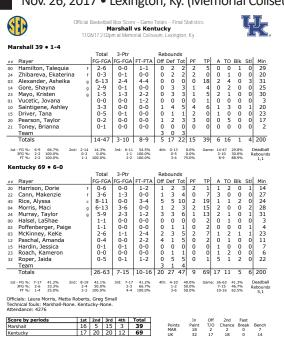
•		Basketball <b>Kentu</b> e 17/17/1:00 p	ky vs \	Nashin	gtor	Sta	ate		S			E	5	
Kentucky 73 • 4-0														
		Total	3-Ptr		Rel	boun	ds							
## Player		FG-FGA	FG-FGA	FT-FTA	Off	Def	Tot	PF	TP	Α	TO	Blk	Stl	Min
20 Harrison, Dorie	с	2-5	0-0	0-0	1	3	4	2	4	0	3	0	1	14
45 Rice, Alyssa	c	4-10	0-0	1-2	4	4	8	3	9	0	2	1	0	30
04 Morris, Maci	g	7-16	3-6	3-4	2	4	6	2	20	1	4	0	1	32
22 Cann, Makenzie	g	4-10	3-9	4-4	1	9	10	0	15	3	0	0	1	37
24 Murray, Taylor	g	5-8	1-2	2-2	3	4	7	2	13	8	4	0	4	36
03 McKinney, KeKe		0-1	0-1	0-0	0	0	0	1	0	0	0	0	0	12
12 Paschal, Amanda		4-7	0-1	0-0	2	1	3	0	8	3	1	0	0	15
15 Hardin, Jessica		0-2	0-2	0-0	0	0	0	1	0	0	0	0	1	3
32 Roper, Jaida		1-6	0-1	2-3	2	1	3	1	4	2	2	1	0	21
Team					6	1	7				1			
Totals		27-65	7-22	12-15	21	27	48	12	73	17	17	2	8	200
1st - FG %: 4-15 26.7% 2nd: 3FG %: 0-6 0.0% FT %: 3-4 75.0%	9-16 3-6 2-3	56.3% 50.0% 66.7%	3rd: 9-22 4-8 0-0	40.9% 50.0% 0.0%	4th	5-12 0-2 7-8		1.7% 0.0% 7.5%	Gam	7-2 12-	22 :	\$1.5% 31.8% 30.0%		Deadball ebounds 1
## Player    Player	f c g g	1-6 0-6 1-4 6-13 10-17 5-8	FG-FGA 0-3 0-0 0-0 1-4 3-6 0-0	1-1 0-0 0-0 0-0 2-2 1-1	Off 2 1 2 0 1 4	Def 2 2 1 1 3 4	Tot 4 3 3 1 4 8	2 1 1 1 1	3 0 2 13 25	A 0 3 1 1 2	3 1 0 1 3 0	0 0 1 0 0	1 0 1 1 1	Min 21 19 27 27 27 33 14
10 Muzet, Johanna		0-2	0-1	0-0	0	1	1	2	0	2	0	0	2	10
21 McClure,Nike		3-6	0-0	1-1	0	3	3	4	7	1	2	2	0	21
22 Pavlopoulou,Pinelopi		2-3	0-1	0-0	0	0	0	1	4	0	1	0	1	13
23 Swedlund,Alexys		1-5	1-4	0-0	2	0	2	0	3	2	1	0	1	15
Team Totals		29-70	5-19	5-5	13	19	3 32	17	68	12	12	3	8	200
	8-21 3-7 0-0	38.1% 42.9% 0.0%	3rd: 5-15		4th		5 50	6.3% 5.0% 0.0%		1.29- 5-1 5-	70 4	\$1.4% \$6.3% \$0.0%	-	Deadball Debounds
Officials: Lisa Jones, Cathi Corn Fechnical fouls: Kentucky-None Attendance: 991			ate-None											
Score by periods	1st	2nd 3rd	4th	Total				In	0		2nd	Fa		
Kentucky	11	23 22	17	73		Point	ts.	Paint	T/		hanc			Bench
Washington State	16	19 13	20	68		UK		26 36	1		17	1		12 25
ast FG - UK 4th-02:07, WSU 4th-0 argest lead - UK by 10 3rd-00:35, JK led for 13:53. WSU led for 20:5	WSU I								ore t					-

Notables: Kentucky erased an 11-point first-half deficit to mount a come-from-behind win at Washington State ... Maci Morris scored 20 points, including 17 in the second half, to lift UK .. Makenzie Cann recorded her first career double-double with 15 points and 10 rebounds ... Cann hit three 3s in four trips in the second quarter to give the Wildcats momentum heading into the break ... Kentucky is now 3-0 all-time against the Cougars in women's basketball.

6

# #22 KENTUCKY 69, MARSHALL 39 - FINAL

#### Nov. 26, 2017 • Lexington, Ky. (Memorial Coliseum)



Notables: Kentucky used a 20-0 run, its longest of the season, to pull ahead in the second quarter ... In total, UK held Marshall scoreless for 8:31 during that run ... The Wildcats also held Marshall without a single field goal in the fourth quarter, marking the first time Kentucky has accomplished the feat since the four-quarter format began ... Marshall's three points in the fourth quarter marked the lowest opponent total in a single quarter this season.

Score tied - 2 times. Lead changed - 4 tim

Last FG - MAR 3rd-01:04, UK 4th-00:01. Largest lead - MAR by 2 2nd-08:32, UK by 30 4th-00:01. MAR led for 00:29. UK led for 38:13. Game was tied for 01:18.

# #22 KENTUCKY 86, MOREHEAD ST. 53 - FINAL

# Nov. 22, 2017 • Lexington, Ky. (Memorial Coliseum)



Official Basketball Box Score -- Game Totals -- Final Statistics



Мо	rehead State 53 • 2	-3											
			Total	3-Ptr		Ret	ound	s .					
::	Player		FG-FGA	FG-FGA	FT-FTA	Off	Def T	ot PF	TP	Α.	то в	lk St	Min
02	Blaine, Erin	f	2-6	0-1	4-6	0	5	5 3	8	0	2	0 0	
32	Mckee, Eriel	f	4-13	1-3	4-6	2	4	6 2	13	1	5	1 2	
22	Mcgowan, Tierra	c	1-5	0-0	1-2	5		10 2	3	1	2	2 1	
04	Seward, Darianne	g	4-13	1-5	0-0	0	0	0 3	9	1	2	1 2	
11	Crockett, Miranda	g	3-14	0-0	1-3	4	0	4 3	7	1	2	0 0	
01	Jackson, Breuna		1-3	0-2	2-2	1	0	1 2	4	0	2	0 0	
20	Todd, Brooke		1-2	0-0	2-2	2	2	4 2	4	2	0	2 0	
21	Lopez, Ashlei		2-8	1-6	0-0	0	0	0 0	5	0	0	0 0	
25	Norman, Sisalynn		0-1	0-0	0-0	1	0	1 0	0	0	0	0 0	
33	St. Louis, Dominique Team		0-1	0-0	0-0	3	0	1 0	0	1	0	0 0	6
	Totals		18-66	3-17	14-21	19	18	37 17	53	7	15	6 5	200
1st	- FG %: 4-14 28.6% 2nd: 3FG %: 1-2 50.0% FT %: 3-4 75.0%	6-16 1-4 2-2	37.5% 25.0% 100.0%	3rd: 3-13 0-1 6-10	0.0%	4th:	5-23 1-10 3-5	21.7% 10.0% 60.0%	Game	: 18-6 3-17 14-2		6%	Deadball Rebounds 5,1
Ke	ntucky 86 • 5-0												
			Total	3-Ptr			ound	- 1					
22	Player		FG-FGA	FG-FGA	FT-FTA	Off	Def T	ot PF	TP	Α.	TO E	lk St	Min
20	Harrison, Dorie	f	2-4	0-0	1-2	0	3	3 5	5	2	2	1 0	
22	Cann, Makenzie	f	5-8	3-5	2-2	2		10 1	15	5	2	1 1	
45	Rice, Alyssa	c	3-5	0-0	1-2	2	6	8 2	7	3	1	1 1	
04	Morris, Maci	9	7-8	5-6	0-0	0	2	2 2	19	3	2	0 3	
24	Murray, Taylor	g	1-4	1-1 0-0	4-4	1	1	2 1	7	6	1	0 1	
00	Halsel, LaShae		0-0	0-0	0-0	0	0	0 1	6	0	0	0 0	
02 03	Poffenberger, Paige McKinnev, KeKe		2-5	0-0	1-2	3	3	6 3	5	0	2	3 1	
12	Paschal, Amanda		2-3 5-8	0-1	1-2	1	1	2 0	11	2	0	0 0	
15	Hardin, Jessica		1-3	1-2	0-0	0	1	1 1	3	0	0	0 0	
23	Roach, Kameron		1-3	0-0	0-0	0	Ô	0 2	2	0	1	0 0	
32	Roper, Jaida		3-6	0-1	4-7	0	2	2 4	10	3	2	0 1	
J.	Team		" "	" -		1	2	3 .	-	_	-		
	Totals		31-55	10-17	14-22	10	30 4	10 22	86	25	14	6 8	200
1st	- FG %: 10-15 66.7% 2nd: 3FG %: 4-7 57.1% FT %: 2-3 66.7%	7-18 3-6 3-5	38.9% 50.0% 60.0%	3rd: 5-11 2-3 7-12	66.7%	4th:	9-11 1-1 2-2	81.8% 100.0% 100.0%	Game	: 31-5 10-1 14-2	7 58	8%	Deadball Rebounds 3.1
Tecl	cials: Beverly Roberts, Eric E nnical fouls: Morehead State ndance: 4710	Brewto	n, Tiffany	Bird									3,1
	re by periods	1st	2nd 3rd		Total			In	Of		2nd	Fast	
		12	15   12	141	53		Points					Break	Bench
	ehead State	26	20 19		86		MOR	28	10		16	0	13

Notables: The Wildcats raced out to a quick 18-7 lead, using a 12-2 run to begin the game .. UK built up its largest first-half lead of the season, ahead 26 points in the first half ... Kentucky matched its largest overall lead of the season as it took a 38-point lead in the fourth quarter. UK had 31 made field goals on 25 assists ... It was the first time Kentucky has had 20+ assists in a

# #20 KENTUCKY 63, #9 BAYLOR 90 - FINAL

#### Nov. 30, 2017 • Waco, Texas (Ferrell Center)



Official Basketbal Box Score -- Game Totals -- Final Statistics

Kentucky vs Baylor

11/30/17 7 p.m. at Ferrell Center (Waco, Texas)



		11/3	0/1	/ / p.n	i. at re	rreii Ce	ntei	( 44	acc	, ге	:xas)					
Ke	ntucky 63 • 6-1	#20/	22													
				Total	3-Ptr		Rel	ooun	ds							
22	Player			FG-FGA	FG-FGA	FT-FTA	Off	Def	Tot	PF	TP	Α	TO	Blk	Stl	Min
03	McKinney, KeKe		f	0-2	0-1	0-0	0	1	1	2	0	1	0	0	0	15
45	Rice, Alyssa		c	1-6	0-0	0-0	3	2	5	3	2	0	0	1	0	16
04	Morris, Maci		q	7-17	5-8	3-6	0	5	5	2	22	0	3	0	0	35
22	Cann, Makenzie		q	4-8	2-3	0-0	1	0	1	1	10	0	3	1	0	33
24	Murray, Taylor		g	1-4	0-0	8-8	2	4	6	1	10	5	4	0	1	33
12	Paschal, Amanda	1		0-2	0-0	0-2	2	1	3	1	0	3	0	0	0	17
14	Wyatt, Tatyana			1-7	1-3	0-2	3	1	4	4	3	0	2	0	0	13
20	Harrison, Dorie			1-6	0-0	2-4	3	4	7	1	4	1	1	1	0	14
32	Roper, Jaida			4-7	3-4	1-4	0	0	0	0	12	1	1	0	1	24
	Team						3	1	4				1			
	Totals			19-59	11-19	14-26	17	19	36	15	63	11	15	3	2	200
1st	- FG %: 6-15 40.0%	2nd:		53.8%	3rd: 0-13		4th:			3.3%	Game			32.2%		Deadball
	3FG %: 5-8 62.5% FT %: 0-0 0.0%		1-3 2-6	33.3% 33.3%	0-1 6-12	0.0% 50.0%		5-7 6-8		1.4% 5.0%		11-		57.9% 53.8%		tebounds 6,1
Ва	ylor 90 • 6-1 #9	/9														

	Player		FG-FGA	FG-FGA	FT-FTA	Off	Def	Tot	PF	TP	Α	TO	Blk	Stl	Min
01	Cohen, Dekeiya	f	5-9	0-0	0-2	3	6	9	2	10	1	3	1	3	30
15	Cox, Lauren	f	6-14	0-1	1-2	2	7	9	3	13	3	0	1	1	34
21	Brown, Kalani	c	5-6	0-0	3-4	1	5	6	2	13	2	4	3	0	24
04	Wallace, Kristy	9	7-9	3-4	3-4	1	2	3	3	20	3	4	1	0	28
24	Chou, Natalie	9	1-7	1-5	0-0	1	4	5	0	3	3	1	1	1	23
02	Richards, Didi		0-1	0-0	0-0	1	0	1	2	0	2	0	0	0	9
03	Oliver, Trinity		1-1	0-0	0-0	0	0	0	0	2	0	0	0	0	3
11	Morris, Alexis		5-11	1-3	4-4	0	1	1	3	15	4	1	0	1	22
12	Ursin, Moon		0-0	0-0	0-0	0	0	0	2	0	0	0	0	0	4
20	Landrum, Juicy		5-7	4-4	0-0	2	4	6	3	14	3	0	1	0	23
	Team					2	0	2							
	Totals		35-65	9-17	11-16	13	29	42	20	90	21	13	8	6	200
1st	- FG %: 9-21 42.9% 3FG %: 2-6 33.3% FT %: 1-2 50.0%	2nd: 11-16 4-4 3-6	68.8% 100.0% 50.0%	3rd: 8-14 1-4 6-6	57.1% 25.0% 100.0%	4th	7-14 2-3 1-2	66	0.0% 5.7% 0.0%	Gami	9-: 11-	17 5	3.8% 52.9% 58.8%		Deadball ebounds 2

Officials: Mark Zentz, Jesse I Technical fouls: Kentucky-No Attendance: 5356 Big 12/SEC Challenge 2017

Score by periods 1/ 17 6 23 **63** 21 29 23 17 **90** 

2nd Chance 12 11

Last FG - UK 4th-00:27, BU 4th-01:03. Largest lead - UK by 4 1st-08:46, BU by 33 3rd-00:18. UK led for 03:06. BU led for 33:51. Game was tied for 03:03

Notables: Kentucky made a season-high 11 3-pointers on 19 attempts in the game, led by junior guard Maci Morris who went 5-of-8 from beyond the arc ... Four Wildcats scored in double figures in the contest for the fourth time this season ... UK outrebounded the Bears on the offensive glass, 17-13 ... Morris led Kentucky with a season-high 22 points in the game, marking the third time in her career she's scored 20+ points and the second time this season.

8

# #20 KENTUCKY 82, TENNESSEE TECH 54 - FINAL

#### Dec. 3, 2017 • Lexington, Ky. (Memorial Coliseum)

a	17		Tenne	Box Score	ech vs	Kent	uck	y		CS				5	
Ter	nnessee Tech 54 • 1-6														
			Total	3-Ptr			ound								
22	Player	_		FG-FGA					PF	TP				Stl	Min
25		f	1-3	0-0	1-1	0	0	0	3	3	1	3	0	0	14
33		f	5-8	0-1	5-5	0	3	3	5	15	0	0	3	0	28
00		9	0-3	0-1	0-0	0	0	0	1	0	5	3	0	1	24
05		9	6-14	1-1	3-3	0	3	3	2	16	1	2	0	1	27
20		9	3-9	0-0	4-5	3	6	9	2	10	2	1	0	0	36
02	Brock, Jordan		2-8	2-7	1-2	0	1	1	0	7	1	2	0	0	23
11	Alexander, Kentoria		0-1	0-0	0-0	0	0	0	0	0	0	1	0	0	8
14	Buckner, Abby		0-3	0-3	0-0	2	1	3	0	0	1	0	0	0	16
22	Iles, Makenzie		0-1	0-0	2-2	0	0	0	0	2	0	0	0	0	5
23	Okeke, Peace		0-0	0-0	0-0	0	1	1	3	0	0	2	0	0	. 2
44	Cantrell, Lacy		0-1	0-0	1-2	0	1	1	3	1	1	1	0	0	17
	Team Totals	_	17-51	3-13	17-20	6	17	23	19	54	12	16	3	2	200
	3FG %: 0-3 0.0% 2-5 FT %: 3-3 100.0% 3-3 ntucky 82 • 7-1		28.6% 00.0%	1-3 4-5	33.3% 80.0%		0-0 7-9		0.0% 7.8%		3-1 17-		13.1% 15.0%	R	eboun 2,1
Kei	FT %: 3-3 100.0% 3-3 ntucky 82 • 7-1	3 10	oo.o% Total	4-5 3-Ptr	80.0%		7-9 ound	ds .	7.8%	-nl	17-	20 8	15.0%		2,1
Kei	FT%: 3-3 100.0% 3-3 ntucky 82 ● 7-1 Player	F 10	Total G-FGA	4-5 3-Ptr FG-FGA	80.0%	Off	ound	ds Tot	7.8% PF	ТР	17- A	20 E	Blk	Stl	2,1 Mir
<b>Ke</b> i	rt %: 3-3 100.0% 3-3  ntucky 82 ● 7-1  Player  McKinney, KeKe	F F	Total G-FGA 4-5	3-Ptr FG-FGA 1-1	80.0% FT-FTA 0-0	Off 1	ound	ds Tot	7.8% PF 0	9	17- A	TO 0	Blk 2	Stl 0	2,1 Mir 21
<b>Ke</b> i	rr %: 3-3 100.0% 3-: ntucky 82 • 7-1  Player McKinney, KeKe Rice, Alyssa	F f c	Total G-FGA 4-5 2-3	3-Ptr FG-FGA 1-1 0-0	80.0% FT-FTA 0-0 3-4	Off 1 2	ound	ds Tot 5	PF 0 1	9 7	A 1 1	TO 0 2	Blk 2 0	Stl 0 0	2,1 Mir 21
## 03 45 04	rr %: 3-3 100.0% 3-: ntucky 82 • 7-1  Player  McKinney, KeKe Rice, Alyssa Morris, Maci	F f c g	Total G-FGA 4-5 2-3 6-7	3-Ptr FG-FGA 1-1 0-0 2-2	80.0% FT-FTA 0-0 3-4 2-2	Off 1 2 1	7-9 ound Def 4 4 4	ds Tot 5 6	PF 0 1 2	9 7 16	A 1 1 2	TO 0 2 1	Blk 2 0 3	Stl 0 0	2,1 Mir 21 15
## 03 45 04 22	FT %: 3-3 100.0% 3-3  Player McKinney, KeKe Rice, Alyssa Morris, Maci Cann, Makenzie	F f c 9	Total G-FGA 4-5 2-3 6-7 3-6	3-Ptr FG-FGA 1-1 0-0 2-2 1-4	80.0% FT-FTA 0-0 3-4 2-2 1-1	Off 1 2 1 0	7-9 ound Def 4 4 5	7st 5 6 6 1	PF 0 1 2 2 2	9 7 16 8	17- A 1 1 2 2	TO 0 2 1 0	Blk 2 0 3	Stl 0 0 1	2,1 Mir 21 15 17
## 03 45 04 22 24	FT %: 3-3 100.0% 3-: ntucky 82 • 7-1  Player McKinney, KeKe Rice, Alyssa Morris, Maci Cann, Makenzie Murray, Taylor	F f c g	Total G-FGA 4-5 2-3 6-7 3-6 3-7	3-Ptr FG-FGA 1-1 0-0 2-2 1-4 0-1	80.0% FT-FTA 0-0 3-4 2-2 1-1 0-0	Off 1 2 1 0 2	7-9 ound Def 4 4 5 1	5 6 6 1 4	PF 0 1 2 2 1	9 7 16 8 6	17- A 1 1 2 2	TO 0 2 1 0 0 0	Blk 2 0 3 0	Stl 0 0 1 0 3	2,1 Mir 21 15 17 19 26
## 03 45 04 22 24	FT %: 3-3 100.0% 3-:  ntucky 82 • 7-1  Player  McKinney, KeKe Rice, Alyssa Morris, Maci Cann, Makenzie Murray, Taylor Halsel, LaShae	F f c 9	Total G-FGA 4-5 2-3 6-7 3-6 3-7 1-1	3-Ptr FG-FGA 1-1 0-0 2-2 1-4 0-1 0-0	80.0% FT-FTA 0-0 3-4 2-2 1-1 0-0 0-0	Off 1 2 1 0 2	7-9 ound Def 2 4 5 1 2	75 5 6 1 4	PF 0 1 2 2 1 0	9 7 16 8 6 2	17- A 1 1 2 2 5 0	TO 0 2 1 0 0 0 0	Blk 2 0 3 0 0 0	Stl 0 0 1 0 3	2,1 Mir 21 15 17 19 26
## 03 45 04 22 24 00 02	Ff%: 3-3 100.0% 3: ntucky 82 • 7-1  Player  McKinney, KeKe Rice, Alyssa Morris, Maci Cann, Makenzie Murray, Taylor Halsel, LaShae Poffenberger, Paige	F f c 9	Total G-FGA 4-5 2-3 6-7 3-6 3-7 1-1 0-1	3-Ptr FG-FGA 1-1 0-0 2-2 1-4 0-1 0-0 0-1	80.0% FT-FTA 0-0 3-4 2-2 1-1 0-0 0-0 0-0	Off 1 2 1 0 2 0 0	7-9 Ound Def 4 4 5 1 2 0	5 6 6 1 4 0	PF 0 1 2 2 1 0 1	9 7 16 8 6 2 0	A 1 1 2 2 5 0 0	TO 0 2 1 0 0 0 0 0	Blk 2 0 3 0 0 0	Stl 0 0 1 0 3 0	2,1 Mir 21 15 17 19 26
## 03 45 04 22 24 00 02 112	Ff%: 33 100.0% 3:  https://dx.dx.dx.dx.dx.dx.dx.dx.dx.dx.dx.dx.dx.d	F f c 9	Total G-FGA 4-5 2-3 6-7 3-6 3-7 1-1 0-1 1-2	3-Ptr FG-FGA 1-1 0-0 2-2 1-4 0-1 0-0 0-1 0-0	80.0% FT-FTA 0-0 3-4 2-2 1-1 0-0 0-0 0-0 1-2	Off 1 2 1 0 2 0 0 1	7-9 Oune Def 1 2 0 1	ds Tot 5 6 6 1 4 0 0 2	PF 0 1 2 2 1 0 1 1 1	9 7 16 8 6 2 0 3	17- A 1 1 2 2 5 0 0 2	TO 0 2 1 0 0 0 0 2 2	Blk 2 0 3 0 0 0	Stl 0 0 1 0 3 0 0	2,1 Mir 21 15 17 19 26
## 03 45 04 22 24 00 02 12	Autocky 82 • 7-1  Player  McKinney, KeKe Rice, Alyssa Morris, Maci Cann, Makenzie Murray, Taylor Halsel, LaShae Poffenberger, Paige Paschal, Amanda Wyatt, Tatyana	F f c 9	Total G-FGA 4-5 2-3 6-7 3-6 3-7 1-1 0-1 1-2 6-9	3-Ptr FG-FGA 1-1 0-0 2-2 1-4 0-1 0-0 0-1 0-0 0-1	80.0% FT-FTA 0-0 3-4 2-2 1-1 0-0 0-0 0-0 1-2 0-1	Off 1 2 1 0 2 0 0 1 2	7-9 Ound Def 4 4 5 1 2 0 1 1	5 6 6 1 4 0 0 2 3	PF 0 1 2 2 1 0 1 1 3	9 7 16 8 6 2 0 3 12	17- A 1 1 2 2 5 0 0 2 2	TO 0 2 1 0 0 0 0 2 2 2	Blk 2 0 3 0 0 0 0 0 3	Stl 0 0 1 0 3 0 0 0	2,1 Mir 21 15 17 19 26
## 03 45 04 22 24 00 02 11 14	Ff%: 33 100.0% 32:  Player McKinney, KeKe Rice, Alyssa Morris, Maci Cann, Makenzie Murray, Taylor Halsel, LaShae Poffenberger, Paige Paschal, Amanda Wyatt, Tatyana Hardin, Jessica	F f c g g g g g g g	Total G-FGA 4-5 2-3 6-7 3-6 3-7 1-1 0-1 1-2 6-9 1-2	3-Ptr FG-FGA 1-1 0-0 2-2 1-4 0-1 0-0 0-1 0-0 0-1 1-2	80.0% FT-FTA 0-0 3-4 2-2 1-1 0-0 0-0 0-0 1-2 0-1 0-0	Off 1 2 1 0 2 0 0 1 2 0	7-9 Def 4 4 5 1 2 0 1 1	5 6 6 1 4 0 2 3	PF 0 1 2 2 1 0 1 1 3 1	9 7 16 8 6 2 0 3 12 3	A 1 1 2 2 5 0 0 2 2 0	TO 0 2 1 0 0 0 2 2 1 1	Blk 2 0 3 0 0 0 0 0 3 0	Sti 0 0 1 0 3 0 0 0 0 1	2,1 Mir 21 15 17 19 26 3 16 6
## 03 45 04 22 24 00 02 12 14 15 20	rf %: 33 100.0% 3:  Thucky 82 • 7-1  Player  McKinney, KeKe Rice, Alyssa  Morris, Maci  Cann, Makenzie  Murray, Taylor  Halsel, LaShae  Poffenberger, Paige  Paschal, Amanda  Wyatt, Tatyana  Hardin, Jessica  Harrison, Dorie	F f c g g g g g g g	Total G-FGA 4-5 2-3 3-6 3-7 1-1 0-1 1-2 6-9 1-2 3-12	3-Ptr FG-FGA 1-1 0-0 2-2 1-4 0-1 0-0 0-1 0-0 0-1 1-2 0-0	80.0%  FT-FTA  0-0 3-4 2-2 1-1 0-0 0-0 0-0 1-2 0-1 0-0 1-2	Off 1 2 1 0 2 0 0 1 2 0 5	7-9 round Def 4 4 5 1 2 0 0 1 1 1 2	5 6 6 1 4 0 0 2 3 1 7	PF 0 1 2 2 1 0 1 1 3 1 2	9 7 16 8 6 2 0 3 12 3 7	A 1 1 2 2 5 0 0 2 2 0 1	TO 0 2 1 0 0 0 0 2 2 1 3	Blk 2 0 3 0 0 0 0 0 3 0 0 0	Stl 0 0 1 0 3 0 0 0 1 0 0	2,1 Mir 21 15 17 19 26 3 16 6
## 03 45 04 22 24 00 02 12 14 15 20 23	Fife: 33 100.0% 3-1 100.0% 3-1 100.0% 3-1 100.0% 3-1 100.0% 3-1 100.0% 3-1 100.0% 3-1 100.0% 3-1 100.0% 3-1 100.0% 3-1 100.0% 3-1 100.0% 3-1 100.0% 3-1 100.0% 3-1 100.0% 3-1 100.0% 3-1 100.0% 3-1 100.0% 3-1 100.0% 3-1 100.0% 3-1 100.0% 3-1 100.0% 3-1 100.0% 3-1 100.0% 3-1 100.0% 3-1 100.0% 3-1 100.0% 3-1 100.0% 3-1 100.0% 3-1 100.0% 3-1 100.0% 3-1 100.0% 3-1 100.0% 3-1 100.0% 3-1 100.0% 3-1 100.0% 3-1 100.0% 3-1 100.0% 3-1 100.0% 3-1 100.0% 3-1 100.0% 3-1 100.0% 3-1 100.0% 3-1 100.0% 3-1 100.0% 3-1 100.0% 3-1 100.0% 3-1 100.0% 3-1 100.0% 3-1 100.0% 3-1 100.0% 3-1 100.0% 3-1 100.0% 3-1 100.0% 3-1 100.0% 3-1 100.0% 3-1 100.0% 3-1 100.0% 3-1 100.0% 3-1 100.0% 3-1 100.0% 3-1 100.0% 3-1 100.0% 3-1 100.0% 3-1 100.0% 3-1 100.0% 3-1 100.0% 3-1 100.0% 3-1 100.0% 3-1 100.0% 3-1 100.0% 3-1 100.0% 3-1 100.0% 3-1 100.0% 3-1 100.0% 3-1 100.0% 3-1 100.0% 3-1 100.0% 3-1 100.0% 3-1 100.0% 3-1 100.0% 3-1 100.0% 3-1 100.0% 3-1 100.0% 3-1 100.0% 3-1 100.0% 3-1 100.0% 3-1 100.0% 3-1 100.0% 3-1 100.0% 3-1 100.0% 3-1 100.0% 3-1 100.0% 3-1 100.0% 3-1 100.0% 3-1 100.0% 3-1 100.0% 3-1 100.0% 3-1 100.0% 3-1 100.0% 3-1 100.0% 3-1 100.0% 3-1 100.0% 3-1 100.0% 3-1 100.0% 3-1 100.0% 3-1 100.0% 3-1 100.0% 3-1 100.0% 3-1 100.0% 3-1 100.0% 3-1 100.0% 3-1 100.0% 3-1 100.0% 3-1 100.0% 3-1 100.0% 3-1 100.0% 3-1 100.0% 3-1 100.0% 3-1 100.0% 3-1 100.0% 3-1 100.0% 3-1 100.0% 3-1 100.0% 3-1 100.0% 3-1 100.0% 3-1 100.0% 3-1 100.0% 3-1 100.0% 3-1 100.0% 3-1 100.0% 3-1 100.0% 3-1 100.0% 3-1 100.0% 3-1 100.0% 3-1 100.0% 3-1 100.0% 3-1 100.0% 3-1 100.0% 3-1 100.0% 3-1 100.0% 3-1 100.0% 3-1 100.0% 3-1 100.0% 3-1 100.0% 3-1 100.0% 3-1 100.0% 3-1 100.0% 3-1 100.0% 3-1 100.0% 3-1 100.0% 3-1 100.0% 3-1 100.0% 3-1 100.0% 3-1 100.0% 3-1 100.0% 3-1 100.0% 3-1 100.0% 3-1 100.0% 3-1 100.0% 3-1 100.0% 3-1 100.0% 3-1 100.0% 3-1 100.0% 3-1 100.0% 3-1 100.0% 3-1 100.0% 3-1 100.0% 3-1 100.0% 3-1 100.0% 3-1 100.0% 3-1 100.0% 3-1 100.0% 3-1 100.0% 3-1 100.0% 3-1 100.0% 3-1 100.0% 3-1 100.0% 3-1 100.0% 3-1 100.0% 3-1 100.0% 3-1 100.0% 3-1 100.0% 3-1 100.0% 3-1 100.0% 3-1 10	F f c g g g g g g g	Total G-FGA 4-5 2-3 6-7 3-6 3-7 1-1 0-1 1-2 6-9 1-2 3-12 1-6	3-Ptr FG-FGA 1-1 0-0 2-2 1-4 0-1 0-0 0-1 1-2 0-0 0-2	80.0% FT-FTA 0-0 3-4 2-2 1-1 0-0 0-0 0-0 1-2 0-0 1-2 0-0	Off 1 2 1 0 2 0 0 1 2 0 5	7-9 ound Def 4 4 5 1 2 0 0 1 1 1 2 2	1s Tot 5 6 6 1 4 0 0 2 3 1 7 2	PF 0 1 2 2 1 0 1 1 3 1 2 3	9 7 16 8 6 2 0 3 12 3 7	A 1 1 2 2 5 0 0 2 2 0 1 0	TO 0 2 1 0 0 0 0 0 2 2 1 3 1	Blk 2 0 3 0 0 0 0 0 0 0 0 0 0 0 0 0 0 0 0 0	Sti 0 0 1 0 3 0 0 0 1 0 1 0 1	2,1 Mir 21 15 17 19 26 3 9 15 16 6 15 17
## 03 45 04 22 24 00 02 11 14 15 20	Fife. 33 100.0% 3:  Player McKinney, Keke Rice, Alyssa Morris, Maci Cann, Makenzie Murray, Taylor Haisel, LaSha, Page Poffenberger, Page Hardin, Jessica Hardin, Jessica Hardin, Jessica Hardin, Jessica Roper, Jaida	F f c g g g g g g g	Total G-FGA 4-5 2-3 3-6 3-7 1-1 0-1 1-2 6-9 1-2 3-12	3-Ptr FG-FGA 1-1 0-0 2-2 1-4 0-1 0-0 0-1 0-0 0-1 1-2 0-0	80.0%  FT-FTA  0-0 3-4 2-2 1-1 0-0 0-0 0-0 1-2 0-1 0-0 1-2	Off 1 2 1 0 2 0 0 1 2 0 5	7-9  oound  Def   4  4  5  1  2  0  1  1  1	5 6 6 1 4 0 0 2 3 1 7 2 4	PF 0 1 2 2 1 0 1 1 3 1 2	9 7 16 8 6 2 0 3 12 3 7	A 1 1 2 2 5 0 0 2 2 0 1	TO 0 2 1 0 0 0 0 2 2 1 3	Blk 2 0 3 0 0 0 0 0 3 0 0 0	Stl 0 0 1 0 3 0 0 0 1 0 0	2,1 Mir 21 15 17 19 26 3 16 6
## 03 45 04 22 24 00 02 12 14 15 20 23	Fife: 33 100.0% 3-1 100.0% 3-1 100.0% 3-1 100.0% 3-1 100.0% 3-1 100.0% 3-1 100.0% 3-1 100.0% 3-1 100.0% 3-1 100.0% 3-1 100.0% 3-1 100.0% 3-1 100.0% 3-1 100.0% 3-1 100.0% 3-1 100.0% 3-1 100.0% 3-1 100.0% 3-1 100.0% 3-1 100.0% 3-1 100.0% 3-1 100.0% 3-1 100.0% 3-1 100.0% 3-1 100.0% 3-1 100.0% 3-1 100.0% 3-1 100.0% 3-1 100.0% 3-1 100.0% 3-1 100.0% 3-1 100.0% 3-1 100.0% 3-1 100.0% 3-1 100.0% 3-1 100.0% 3-1 100.0% 3-1 100.0% 3-1 100.0% 3-1 100.0% 3-1 100.0% 3-1 100.0% 3-1 100.0% 3-1 100.0% 3-1 100.0% 3-1 100.0% 3-1 100.0% 3-1 100.0% 3-1 100.0% 3-1 100.0% 3-1 100.0% 3-1 100.0% 3-1 100.0% 3-1 100.0% 3-1 100.0% 3-1 100.0% 3-1 100.0% 3-1 100.0% 3-1 100.0% 3-1 100.0% 3-1 100.0% 3-1 100.0% 3-1 100.0% 3-1 100.0% 3-1 100.0% 3-1 100.0% 3-1 100.0% 3-1 100.0% 3-1 100.0% 3-1 100.0% 3-1 100.0% 3-1 100.0% 3-1 100.0% 3-1 100.0% 3-1 100.0% 3-1 100.0% 3-1 100.0% 3-1 100.0% 3-1 100.0% 3-1 100.0% 3-1 100.0% 3-1 100.0% 3-1 100.0% 3-1 100.0% 3-1 100.0% 3-1 100.0% 3-1 100.0% 3-1 100.0% 3-1 100.0% 3-1 100.0% 3-1 100.0% 3-1 100.0% 3-1 100.0% 3-1 100.0% 3-1 100.0% 3-1 100.0% 3-1 100.0% 3-1 100.0% 3-1 100.0% 3-1 100.0% 3-1 100.0% 3-1 100.0% 3-1 100.0% 3-1 100.0% 3-1 100.0% 3-1 100.0% 3-1 100.0% 3-1 100.0% 3-1 100.0% 3-1 100.0% 3-1 100.0% 3-1 100.0% 3-1 100.0% 3-1 100.0% 3-1 100.0% 3-1 100.0% 3-1 100.0% 3-1 100.0% 3-1 100.0% 3-1 100.0% 3-1 100.0% 3-1 100.0% 3-1 100.0% 3-1 100.0% 3-1 100.0% 3-1 100.0% 3-1 100.0% 3-1 100.0% 3-1 100.0% 3-1 100.0% 3-1 100.0% 3-1 100.0% 3-1 100.0% 3-1 100.0% 3-1 100.0% 3-1 100.0% 3-1 100.0% 3-1 100.0% 3-1 100.0% 3-1 100.0% 3-1 100.0% 3-1 100.0% 3-1 100.0% 3-1 100.0% 3-1 100.0% 3-1 100.0% 3-1 100.0% 3-1 100.0% 3-1 100.0% 3-1 100.0% 3-1 100.0% 3-1 100.0% 3-1 100.0% 3-1 100.0% 3-1 100.0% 3-1 100.0% 3-1 100.0% 3-1 100.0% 3-1 100.0% 3-1 100.0% 3-1 100.0% 3-1 100.0% 3-1 100.0% 3-1 100.0% 3-1 100.0% 3-1 100.0% 3-1 100.0% 3-1 100.0% 3-1 100.0% 3-1 100.0% 3-1 100.0% 3-1 100.0% 3-1 100.0% 3-1 100.0% 3-1 100.0% 3-1 100.0% 3-1 100.0% 3-1 100.0% 3-1 100.0% 3-1 100.0% 3-1 100.0% 3-1 100.0% 3-1 100.0% 3-1 100.0% 3-1 100.0% 3-1 10	F f c g g g g	Total G-FGA 4-5 2-3 6-7 3-6 3-7 1-1 0-1 1-2 6-9 1-2 3-12 1-6	3-Ptr FG-FGA 1-1 0-0 2-2 1-4 0-1 0-0 0-1 1-2 0-0 0-2	80.0% FT-FTA 0-0 3-4 2-2 1-1 0-0 0-0 0-0 1-2 0-0 1-2 0-0	Off 1 2 1 0 2 0 0 1 2 0 5 0	7-9 sound Def 4 4 5 1 2 0 0 1 1 1 2 2 3	1s Tot 5 6 6 1 4 0 0 2 3 1 7 2	PF 0 1 2 2 1 0 1 1 3 1 2 3	9 7 16 8 6 2 0 3 12 3 7	A 1 1 2 2 5 0 0 2 2 0 1 0	TO 0 2 1 0 0 0 0 0 2 2 1 3 1	Blk 2 0 3 0 0 0 0 0 0 0 0 0 0 0 0 0 0 0 0 0	Sti 0 0 1 0 3 0 0 0 1 0 1 0 1	2,1 Mir 21 15 17 19 26 3 9 15 16 6 15 17

Notables: Kentucky got out to a hot start, shooting 9-of-12 from the field in the first quarter, including 3-of-3 from long range ... Kentucky used a 13-0 run and 10-0 run in the first half to earn its largest halftime lead of the season, 49-24 (25) ... Maci Morris added a game-high 16 points in just 17 minutes of play ... For the first time this season, 12 Kentucky players scored in the game, and UK recorded a season-high nine blocks in the contest.

 1st
 2nd
 3rd
 4th
 Total

 13
 11
 15
 15
 54

 22
 27
 19
 14
 82

10

Score by periods

# #20 KENTUCKY 64, FGCU 70 - FINAL

Off 2nd Fast T/O Chance Break Bench 10 5 4 10 19 21 2 36

Paint 24

Dec. 8, 2017 • Fort Myers, Fla. (Alico Arena)

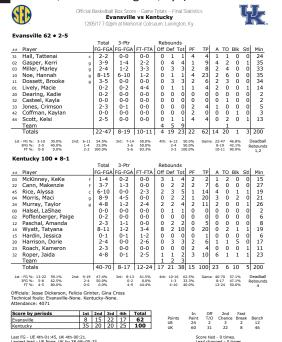
Kentucky 64 • 8-2	12/08/	L / 7 PM	at For	t Myers, Fl	a.				تک رکے
Kentucky 04 • 6-2	Total	3-Ptr		Rebounds					
## Plaver	FG-FGA	FG-FGA	FT-FTA	Off Def Tot	PF	TP	A TO	Blk	Stl Min
	f 5-12	0-2	1-1	5 3 8		11	1 4	1	1 20
	f 5-12	0-0	1-3	4 4 8		11	0 2		1 25
	2-4	1-1	1-2	0 3 3		6	2 0	ō	0 33
	1-6	0-3	0-0	2 8 10		2	2 1	n	2 38
	6-14	0-1	7-8	3 4 7		19	1 3		2 38
McKinney, KeKe	0-2	0-0	0-0	0 0 0		0	0 1	0	0 5
12 Paschal, Amanda	1-5	0-1	0-0	0 1 1		2	0 0		0 9
20 Harrison, Dorie	1-3	0-0	0-0	0 0 0		2	0 0	0	0 3
32 Roper, Jaida	5-8	1-1	0-0	1 3 4		11	2 5	0	2 29
Team	1 3 0	* *	0.0	1 0 1		11	2 3	0	4 27
Totals	26-66	2-9	10-14	16 26 42		64	8 16	2	8 200
3FG %: 0-2 0.0% 0-5 FT %: 2-2 100.0% 0-6 FGCU 70 ● 9-2	0.0%	2-3	66.7%	6-9	66.7%		10-14	71.4%	Rebound 1,1
	Total	3-Ptr		Rebounds					
## Player	FG-FGA	FG-FGA	FT-FTA	Off Def Tot	PF	TP	A TO	Blk	Stl Min
	f 1-6	0-3	2-2	0 2 2		4	1 1	0	0 16
	f 8-14	2-8	5-7	1 0 1		23	3 2		0 37
	f 2-6	1-2	0-2	4 7 11		5	1 1	1	2 31
	g 2-3	2-2	2-6	0 3 3		8	1 5	0	2 31
	g 2-5	2-5	2-2	1 6 7		8	3 3		1 37
05 ZDERADICKA, Lisa	6-8	1-1	0-0	1 1 2		13	1 1	0	1 24
22 DOW, China	2-8	1-2	4-8	0 4 4		9	2 0	0	1 24
Team Totals	23-50	9-23	15-27	1 3 4 8 26 34		70	3 12 16	2	7 200
	1			,		,		_	.   =
1st - FG %: 8-15 53.3% 2nd: 5-1 3FG %: 1-7 14.3% 2-4 FT %: 1-2 50.0% 5-1	50.0%	3rd: 5-12 3-5 4-6	41.7% 60.0% 66.7%	3-7	41.7% 42.9% 71.4%	Game:	9-23	46.0% 39.1% 55.6%	Deadbal Rebound 4,1
Officials: Ed Silasky, Mark McClenne Fechnical fouls: Kentucky-None, FG		edington							
							2nd	Fas	
Attendance:	2nd 3rd	i 4th	Total		In	Off			
Attendance:			Total 64	Points	In Paint 40	T/O 18		e Brea	

Notables: Kentucky opened the game on an 8-2 run, but the Eagles responded with a 16-6 run to end the first quarter ... UK opened the fourth quarter on a 12-5 run to tie the game at 57-57 with 5:04 left in the game ... The Wildcats outscored FGCU 40-28 in the paint and outrebounded the Eagles, 42-33 ... Taylor Murray led UK in scoring with 19 points, while Makenzie Cann matched a career-high 10 rebounds to lead Kentucky on the boards.

# 9

# #20 KENTUCKY 100, EVANSVILLE 62 - FINAL

# Dec. 5, 2017 • Lexington, Ky. (Memorial Coliseum)

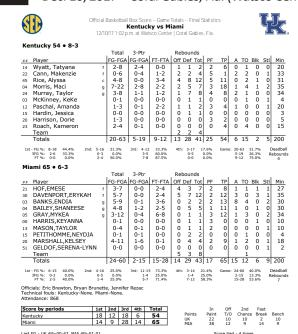


Notables: Kentucky reached the 100-point mark for the second time this season ... The Wildcats started the game on a 19-0 run - their second longest of the season - and never trailed in the game ... UK's 35 first-quarter points were the most scored in any single quarter since moving to the four-quarter format ... UK shot a season-high 57.1 percent in the game ... Kentucky had a season-high 60 points in the paint, 12 more than the prior season-best over Sacramento State.

11

# #20 KENTUCKY 54, MIAMI 65 - FINAL

Dec. 10, 2017 • Coral Gables, Fla. (Watsco Center)



Notables: Junior guard Maci Morris led all scorers with 18 points ... Senior post Alyssa Rice recorded her second career double-double with 11 points and a career-best 12 rebounds ... Kentucky led for most of the first half, but Miami outscored the Wildcats 42-24 in the second half ... It was the first game UK has lost after leading at halftime this season ... Kentucky shot a season-low 31.7 percent from the floor.

# KENTUCKY 63, #3 LOUISVILLE 87 - FINAL

Dec. 17, 2017 • Lexington, Ky. (Memorial Coliseum)



ничен размециан вих эсоге — Game Lotals — Final Statist **Louisville vs Kentucky** 12/17/17 3:02pm at Memorial Coliseum, Lexington, Ky.



-	Juisville 67 • 13-0														
			Total	3-Ptr		Reb	oun	ds							
22	Player		FG-FGA	FG-FGA	FT-FTA	Off	Def	Tot	PF	TP	Α	TO	Blk	Stl	Min
02	Hines-Allen, Myisha	f	9-15	0-0	0-4	4	5	9	3	18	1	1	0	1	25
03	Fuehring, Sam	f	4-8	0-1	2-2	5	5	10	4	10	0	1	0	0	34
11	Carter, Arica	g	4-8	3-6	0-0	1	1	2	3	11	8	1	0	1	32
23	Jones, Jazmine	g	0-3	0-0	0-0	1	0	1	4	0	2	2	0	0	16
25	Durr, Asia	g	12-22	6-11	2-2	1	2	3	1	32	1	1	0	1	36
01	Evans, Dana		2-6	0-2	7-8	0	3	3	4	11	10	2	0	1	27
10	Zambrotta, Sydney		0-1	0-1	0-0	1	0	1	0	0	0	1	0	0	10
21	Shook, Kylee		1-4	1-2	0-0	0	3	3	1	3	0	1	2	0	16
24	Laemmle, Jessica		0-0	0-0	0-0	0	0	0	0	0	0	0	0	0	1
33	Dunham, Bionca		1-1	0-0	0-0	1	1	2	4	2	0	1	1	0	3
	Team					1	1	2							
	Totals		33-68	10-23	11-16	15	21	36	24	87	22	11	3	4	200
1	st - FG %: 10-20 50.0% 2nd 3FG %: 2-4 50.0% FT %: 1-1 100.0%	8-18 3-9 5-6	44.4% 33.3% 83.3%	3rd: 9-17 2-4 2-4	52.9% 50.0% 50.0%	4th:	6-13 3-6 3-5	5	6.2% 0.0% 0.0%	Gam	e: 33- 10- 11-	23 4	18.5% 13.5% 58.8%		Deadball bebounds

Ke	ntucky 63 • 8-4														
			Total	3-Ptr		Rel	bour	nds							
22	Player		FG-FGA	FG-FGA	FT-FTA	Off	Def	Tot	PF	TP	Α	TO	Blk	Stl	Min
22	Cann, Makenzie	f	2-4	2-3	0-0	0	0	0	2	6	1	1	0	0	28
45	Rice, Alyssa	c	3-8	0-0	2-4	1	3	4	4	8	2	4	1	0	33
04	Morris, Maci	g	6-13	1-3	3-4	0	5	5	1	16	0	4	1	0	40
24	Murray, Taylor	g	3-8	0-1	2-4	1	6	7	1	8	7	1	0	5	40
32	Roper, Jaida	g	3-5	1-2	2-2	0	1	1	2	9	2	3	0	0	24
03	McKinney, KeKe		1-2	1-1	0-0	0	1	1	4	3	0	3	0	0	8
12	Paschal, Amanda		0-1	0-0	1-2	0	0	0	1	1	0	0	0	0	4
14	Wyatt, Tatyana		3-6	1-2	3-4	0	2	2	2	10	0	0	0	0	19
20	Harrison, Dorie		1-2	0-0	0-0	0	0	0	0	2	0	0	0	0	4
	Team					3	2	5							
	Totals		22-49	6-12	13-20	5	20	25	17	63	12	16	2	5	200
1st	:- FG %: 6-13 46.2% 3FG %: 2-5 40.0%	2nd: 3-13 0-2	23.1%	3rd: 6-12 3-4	50.0% 75.0%	4th	7-1		3.6%	Gam	e: 22-		44.9% 50.0%		Deadbal
	FT %: 2-5 40.0%	3-4	75.0%	5-8 5-8	75.0% 62.5%		3-4		5.0%		13-		50.0% 65.0%		tebound

icials: Mark Zentz, Michael McConnell, Luis Gonzalez chnical fouls: Louisville-None. Kentucky-None. endance: 5871

Score by periods	1st	2nd	3rd	4th	Total
Louisville	23	24	22	18	87
Kentucky	16	9	20	18	63

Notables: The second quarter was the difference maker as Louisville outscored UK 24-9 in the period ... After shooting just 9-of-26 (.346) in the first half, UK had much improved shooting in the second half, going 13-of-23 (.565) from the floor ... Junior guard Maci Morris led UK in scoring for the seventh time this season with 16 points ... It was the first time Kentucky has lost to Louisville inside Memorial Coliseum since Feb. 6, 1979.

# KENTUCKY 57, MIDDLE TENN. 62 - FINAL

Dec. 28, 2017 • Murfreesboro, Tenn. (Murphy Center)



Official Basketball Box Score -- Game Totals -- Final Statistics

Kentucky vs Middle Tennessee

12/28/17 6:30 PM at Murfreesboro, Tenn.



Ke	ntucky 57 • 8-6														
			Total	3-Ptr		Reb	ound	ds .							
22	Player		FG-FGA	FG-FGA	FT-FTA	Off [	Def '	Tot	PF	TP	Α	TO	Blk	Stl	Min
03	McKinney, KeKe	f	2-4	2-4	2-2	0	2	2	2	8	0	2	0	0	19
45	Rice, Alyssa	c	4-6	0-0	3-4	2	6	8	5	11	2	2	4	1	32
04	Morris, Maci	9	5-12	0-3	3-3	0	4	4	2	13	3	2	0	2	35
22	Cann, Makenzie	9	1-6	0-3	0-0	0	1	1	0	2	3	1	0	1	22
24	Murray, Taylor	9	2-7	0-2	1-1	1	1	2	4	5	2	2	0	2	26
02	Poffenberger, Paige		1-2	0-0	0-1	0	0	0	1	2	0	0	0	0	5
12	Paschal, Amanda		1-2	0-0	0-0	0	2	2	1	2	0	0	0	0	10
14	Wyatt, Tatyana		2-4	1-3	4-4	0	2	2	3	9	1	2	1	0	22
20	Harrison, Dorie		0-2	0-0	1-2	1	0	1	4	1	0	1	1	0	7
23	Roach, Kameron		0-0	0-0	0-0	0	0	0	1	0	0	0	0	0	1
32	Roper, Jaida		1-3	1-2	1-2	0	1	1	1	4	1	3	0	1	21
	Team					1	2	3							
	Totals		19-48	4-17	15-19	5	21	26	24	57	12	15	6	7	200
1st	- FG %: 5-12 41.7% 2nd: 3FG %: 1-5 20.0%	6-8 1-1	75.0% 100.0%	3rd: 5-17 1-6	29.4% 16.7%	4th:	3-11 1-5	20	7.3%	Gami	e: 19-	17 3	39.6%		Deadball ebounds

			Total	3-Ptr		Reb	ooun	ds							
22	Player		FG-FGA	FG-FGA	FT-FTA	Off	Def	Tot	PF	TP	Α	TO	Blk	StI	Min
23	LYON, Gabby	f	2-4	0-0	1-2	2	1	3	3	5	2	2	0	1	37
24	REUTER, Rebecca	f	4-10	0-2	8-10	1	4	5	5	16	3	4	1	3	29
05	SISSOM, Abbey	g	6-11	5-7	5-6	0	2	2	3	22	3	1	0	2	39
12	LOURO, Jess	g	2-9	2-7	0-0	0	8	8	2	6	0	2	1	3	36
14	COLLIER, Katie	g	0-1	0-1	3-4	0	4	4	4	3	1	3	0	0	37
11	DAVIS, Jadona		0-2	0-0	0-0	0	1	1	1	0	0	1	0	0	3
13	MAJORS, Jordan		0-1	0-0	0-0	0	0	0	1	0	0	0	0	0	6
15	JONES, Anna		1-1	0-0	0-0	2	2	4	0	2	0	1	0	0	7
21	EDWARDS, LaSonja		0-1	0-0	0-0	0	0	0	0	0	0	0	0	0	1
35	SAVAGE, Charity		2-5	0-0	4-4	0	2	2	0	8	0	1	0	0	5
	Team					3	2	5							
	Totals		17-45	7-17	21-26	8	26	34	19	62	9	15	2	9	200
1st		12 -4 -2	33.3% 50.0% 50.0%	3rd: 6-11 2-3 8-10	66.7%	4th:	5-1: 2-8 8-8	2	8.5% 5.0% 0.0%	Game	17- 7- 21-	17 4	37.8% \$1.2% 30.8%		Deadball ebounds 4

Officials: Bob Trammell, Bill Larance, Charlie Hust Technical fouls: Kentucky-None. Middle Tennessee-None. Attendance: 4209

Middle Tennessee 62 • 8-5

Kentucky 14 18 12 13 57 Points Paint UK 20	O Chanc	e Break	Ben
			11
Middle Tennessee 9 11 22 20 62 MT 18		2	10

Last FG - UK 4th-00:30, MT 4th-00:50. Largest lead - UK by 12 2nd-00:17, MT by 5 4th-00:01. UK led for 27:54, MT led for 08:57, Game was tied for 03:09.

Notables: Middle Tennessee scored the first point of the game, but UK followed with an 8-0 run and did not trail again in the first half ... The Wildcats ended the first half with its largest lead of the game, stretching it to 12 (32-20) by ending the half on a 5-0 run ... MTSU used a 14-0 run across the third and fourth quarters to take a 48-44 lead with 6:37 to go ... The 12-point lead marked UK's largest lead in a loss this season.

# KENTUCKY 52, #24 CALIFORNIA 62 - FINAL

Dec. 21, 2017 • Lexington, Ky. (Memorial Coliseum)



Official Basketball Box Score -- Game Totals -- Final Statisti

California vs Kentucky
12/21/17 12:02pm at Memorial Coliseum, Lexington, Ky.



California 62 • 9-2

			Total	3-Ptr		Rel	ooun	ds							
22	Player		FG-FGA	FG-FGA	FT-FTA	Off	Def	Tot	PF	TP	Α	TO	Blk	StI	Min
03	Cowling, Mikayla	f	7-15	1-2	0-0	0	0	0	0	15	1	3	2	2	40
12	Davidson, Penina	f	4-6	1-1	4-4	3	4	7	1	13	3	2	2	1	33
31	Anigwe, Kristine	c	1-3	0-0	0-2	2	5	7	3	2	0	8	0	0	19
01	Thomas, Asha	9	4-6	3-5	6-8	0	1	1	2	17	3	1	1	1	37
14	Smith, Kianna	9	5-10	3-6	1-2	0	4	4	2	14	8	1	0	1	37
04	Styles, Alaysia		0-0	0-0	1-2	0	0	0	2	1	0	0	0	0	7
30	West, CJ		0-2	0-0	0-0	3	7	10	2	0	0	1	1	1	20
33	Brown, Jaelyn		0-2	0-0	0-0	0	0	0	0	0	0	1	0	0	7
	Team					0	2	2							
	Totals		21-44	8-14	12-18	8	23	31	12	62	15	17	6	6	200
1st	t - FG %: 5-9 55.6%	2nd: 6-11	54.5%	3rd: 6-15		4th:			4.4%	Gam	e: 21-		47.7%		Deadbal
	3FG %: 4-6 66.7%	1-2	50.0%	2-3	66.7%		1-3		3.3%		8-		57.1%	R	ebound

Kentucky 52 • 8-5

		Total	3-Ptr		Rebo	unds							
Player		FG-FGA	FG-FGA	FT-FTA	Off De	ef Tot	PF	TP	Α	TO	Blk	Stl	Min
McKinney, KeKe	f	0-3	0-1	0-0	0	0 0	0	0	0	1	0	1	15
Cann, Makenzie	f	1-5	1-5	0-0	1	1 2	1	3	0	1	0	0	20
Rice, Alyssa	c	0-6	0-0	4-6		5 10	3	4	1	2	1	2	31
Morris, Maci	g	9-26	3-7	0-0	3	5 8	3	21	0	1	0	1	34
Murray, Taylor	g	1-6	0-2	2-2	1	0 1	1	4	3	2	0	2	39
Wyatt, Tatyana		3-7	2-3	2-2		2 6	4	10	1	1	0	1	23
Harrison, Dorie		2-4	0-0	0-0			0	4	0	1	0	0	5
		0-1		0-0		0 0	1		0			0	8
Roper, Jaida		2-10	1-2	1-2		1 1	2	6	2	3	0	2	25
Team					8	4 12							
Totals		18-68	7-20	9-12	25 1	8 43	15	52	7	12	1	9	200
t - FG %: 6-20 30.0% 3FG %: 3-8 37.5% FT %: 5-6 83.3%	2nd: 2-11 1-4 2-4	18.2% 25.0% 50.0%	3rd: 4-16 0-1 2-2	25.0% 0.0% 100.0%		3-7 4	2.9%	Game:	7-2	20 :	35.0%		Deadball ebounds 2
	McKinney, KeKe Cann, Makenzie Rice, Alyssa Morris, Maci Murray, Taylor Wyatt, Tatyana Harrison, Dorie Roach, Kameron Roper, Jaida Team Totals	Player McKinney, KeKe r Cann, Makenzie r Rice, Alyssa c Morris, Maci Murray, Taylor g Wyatt, Tatyana r Harrison, Dorie Roach, Kameron Roper, Jaida Team Totals	Player	Total 3 -Ptr	Total   3-Ptr     Fig.   Fig	Player	Total 3 -Ptr   Rebounds   Rebou	Total   3-Ptr   Rebounds   FGFGA   FGFGA   FTFTA   Ptf   P	Player   Total   3-Ptr   Rebounds   FG-FCA   FG-FCA   FT-FTA   Off Def T of   PF   TP	Total 3 -Ptr   Rebounds   Rebou	Player	Total   3-Ptr   Rebounds   Rebo	Player   Total   3-Ptr   Rebounds   FG-FGA   FG-FGA   FT-FTA   Off Def Tot   FF   TP   A TO Blk   Stl

Score by periods	1st	2nd	3rd	4th	Total
California	15	15	16	16	62
Kentucky	20	7	10	15	52

Notables: The Wildcats used a 10-1 run in the middle of the first quarter to take a 20-15 lead at the end of the first stanza, but went without a field goal for the final 8:05 of the second quarter, and shot just 2-of-11 from the floor in the period ... Cal used a 10-0 run to end the third quarter and never trailed again ... The Wildcats recorded a season-high 25 offensive rebounds ... UK also led the steals category, with nine steals to Cal's six.

# KENTUCKY 49, #7 TENNESSEE 63 - FINAL

Dec. 31, 2017 • Lexington, Ky. (Rupp Arena)



Official Basketball Box Score -- Game Totals -- Final Statistics
Tennessee vs Kentucky
12/31/17 12:02pm at Rupp Arena, Lexington, Ky.



			Total	3-Ptr		Rel	oun	ds							
22	Player		FG-FGA	FG-FGA	FT-FTA	Off	Def	Tot	PF	TP	Α	TO	Blk	Stl	Min
10	Jackson, Meme	f	2-8	2-5	0-0	1	5	6	2	6	7	2	0	0	31
31	Nared, Jaime	f	2-11	0-2	7-8	3	7	10	0	11	6	2	0	2	34
21	Russell, Mercedes	c	7-10	0-0	2-3	1	6	7	1	16	1	1	4	2	32
00	Davis, Rennia	g	4-7	0-1	1-1	4	7	11	2	9	0	4	0	1	26
02	Westbrook, Evina	g	7-11	3-6	0-1	0	4	4	3	17	3	7	3	0	35
01	Hayes, Anastasia		1-4	0-1	2-2	1	3	4	4	4	0	4	0	0	25
11	Kushkituah,Kasiyahna		0-0	0-0	0-0	0	0	0	1	0	0	0	0	0	2
13	Dunbar, Kortney		0-4	0-2	0-0	1	1	2	0	0	0	0	0	0	6
15	Green, Cheridene		0-2	0-0	0-0	2	2	4	2	0	1	0	0	0	9
	Team					1	1	2				1			
	Totals		23-57	5-17	12-15	14	36	50	15	63	18	21	7	5	200
1s	t - FG %: 8-17 47.1% 2nd: 4- 3FG %: 5-8 62.5% 0 FT %: 5-6 83.3% 2	-4	28.6% 0.0% 100.0%	3rd: 5-11 0-0 3-4	45.5% 0.0% 75.0%	4th:	6-1: 0-5 2-3		0.0% 0.0% 6.7%	Game	5- 12-	17 :	10.4% 29.4% 30.0%		Deadball ebounds 0,2

Kentucky 49 • 8-7

			Total	3-Ptr		Rebo	unds							
22	Player		FG-FGA	FG-FGA	FT-FTA	Off D	ef Tot	PF	TP	Α	TO	Blk	Stl	Min
03	McKinney, KeKe	f	0-5	0-2	0-0	0	0 0	0	0	1	3	1	1	16
22	Cann, Makenzie	f	1-8	1-7	0-0	0	1 1	0	3	2	2	0	0	24
45	Rice, Alyssa	c	3-6	0-0	0-2	4	4 8	3	6	1	0	0	0	27
04	Morris, Maci	g	6-14	3-8	3-3	0	2 2	4	18	0	1	0	3	29
24	Murray, Taylor	g	2-12	0-3	0-0	1	3 4	2	4	3	2	0	4	37
14	Wyatt, Tatyana		2-5	0-1	0-0	1	5 6	0	4	0	0	0	1	18
20	Harrison, Dorie		4-9	0-0	1-1	0	1 1	0	9	0	1	1	0	17
32	Roper, Jaida		2-7	1-4	0-0	0	4 4	4	5	2	2	0	1	32
	Team					3	2 5				1			
	Totals		20-66	5-25	4-6	9 2	2 31	13	49	9	12	2	10	200
1st	- FG %: 3-16 18.8% 3FG %: 1-7 14.3% FT %: 0-0 0.0%	2nd: 5-19 2-7 1-1	26.3% 28.6% 100.0%	3rd: 5-15 1-5 0-0	33.3% 20.0% 0.0%		1-6 1	3.8% 6.7% 60.0%	Game:	20- 5- 4-	25 2	30.3% 20.0% 56.7%		Deadball ebounds 1,1

Officials: Dee Kantner, Laura Morris, Douglas Knight Technical fouls: Tennessee-None. Kentucky-None. Attendance: 8921

Score by periods	1st	2nd	3rd	4th	Total		In
Tennessee	26	10	13	14	63	Points	Paint
Kentucky	7	13	11	18	49	UT UK	30 24

Notables: Tennessee opened the game on a 10-0 run and UK would never lead in the game  $\dots$ The Wildcats outscored UT 42-37 across the last three guarters ... Kentucky held the seventh-highest scoring offense in the country to a season-low 63 points ... The Wildcats forced a season-high 21 turnovers from its opponent in the contest, and gave up just 12 turnovers ... Maci Morris led all scorers in the game with 18 points.

16

# KENTUCKY 70, #19 TEXAS A&M 74 - FINAL

# Jan. 4, 2018 • College Station, Texas. (Reed Arena)



Official Basketball Box Score -- Game Totals -- Final Statistics **Louisville vs Kentucky** 12/17/17 3:02pm at Memorial Coliseum, Lexington, Ky.

Lo	uisville 87 • 13-0														
			Total	3-Ptr		Reb	oun	ds							
22	Player		FG-FGA	FG-FGA	FT-FTA	Off	Def	Tot	PF	TP	Α	TO	Blk	Stl	Min
02	Hines-Allen, Myisha	f	9-15	0-0	0-4	4	5	9	3	18	1	1	0	1	25
03	Fuehring, Sam	f	4-8	0-1	2-2	5	5	10	4	10	0	1	0	0	34
11	Carter, Arica	g	4-8	3-6	0-0	1	1	2	3	11	8	1	0	1	32
23	Jones, Jazmine	g	0-3	0-0	0-0	1	0	1	4	0	2	2	0	0	16
25	Durr, Asia	g	12-22	6-11	2-2	1	2	3	1	32	1	1	0	1	36
01	Evans, Dana		2-6	0-2	7-8	0	3	3	4	11	10	2	0	1	27
10	Zambrotta, Sydney		0-1	0-1	0-0	1	0	1	0	0	0	1	0	0	10
21	Shook, Kylee		1-4	1-2	0-0	0	3	3	1	3	0	1	2	0	16
24	Laemmle, Jessica		0-0	0-0	0-0	0	0	0	0	0	0	0	0	0	1
33	Dunham, Bionca		1-1	0-0	0-0	1	1	2	4	2	0	1	1	0	3
	Team					1	1	2							
	Totals		33-68	10-23	11-16	15	21	36	24	87	22	11	3	4	200
1st	- FG %: 10-20 50.0% 2nd:	8-18	44.4%	3rd: 9-17	52.9%	4th:	6-1	3 4	5.2%	Game	n: 33-	68 4	18.5%		Deadball
	3FG %: 2-4 50.0%	3-9	33.3%	2-4	50.0%		3-6		0.0%		10-		13.5%	R	ebounds

ĸe	ntucky 63 • 8-4															
				Total	3-Ptr		Rel	ooun	ds							
**	Player			FG-FGA	FG-FGA	FT-FTA	Off	Def	Tot	PF	TP	Α	TO	Blk	Stl	Min
22	Cann, Makenzie		f	2-4	2-3	0-0	0	0	0	2	6	1	1	0	0	28
45	Rice, Alyssa		c	3-8	0-0	2-4	1	3	4	4	8	2	4	1	0	33
04	Morris, Maci		g	6-13	1-3	3-4	0	5	5	1	16	0	4	1	0	40
24	Murray, Taylor		g	3-8	0-1	2-4	1	6	7	1	8	7	1	0	5	40
32	Roper, Jaida		g	3-5	1-2	2-2	0	1	1	2	9	2	3	0	0	24
03	McKinney, KeKe			1-2	1-1	0-0	0	1	1	4	3	0	3	0	0	8
12	Paschal, Amanda			0-1	0-0	1-2	0	0	0	1	1	0	0	0	0	4
14	Wyatt, Tatyana			3-6	1-2	3-4	0	2	2	2	10	0	0	0	0	19
20	Harrison, Dorie			1-2	0-0	0-0	0	0	0	0	2	0	0	0	0	4
	Team						3	2	5							
	Totals			22-49	6-12	13-20	5	20	25	17	63	12	16	2	5	200
1st	:- FG %: 6-13 46.2% 3FG %: 2-5 40.0%	2nd:	0-2	23.1% 0.0%	3rd: 6-12 3-4	50.0% 75.0%	4th:	1-1	100	3.6%	Gam		12	44.9% 50.0%		Deadball ebounds

Score by periods	1st	2nd	3rd	4th	Total	1	In	Off	2nd	Fast	
Louisville	23	24	22	18	87	Points	Paint	T/0	Chance	Break	Benc
Kentucky	16	9	20	18	63	UL UK	36 26	5	20 8	2	16 16

Last FG - UL 4th-00:52, UK 4th-03:06. Largest lead - UL by 28 4th-08:45, UK None. UL led for 39:24. UK led for 00:00. Game was tied for 00:19.

Notables: After Kentucky trailed by three at halftime, the third quarter saw six lead changes ... The Wildcats never led in the fourth quarter, but came within two points twice ... UK's 44.9 percent shooting marked its best shooting performance since Dec. 21 vs No. 3 Louisville when the Wildcats shot 44.9 percent (22-49) ... UK outscored the Aggies in the paint, 26-18 ... Maci Morris led all scorers with 22 points, matching her season high.



# Kentucky Women's Basketball Kentucky Combined Team Statistics (as of Jan 04, 2018) All games



RECORD:	OVERALL	HOME	AWAY	NEUTRAL
ALL GAMES	8-8	6-3	2-5	0-0
CONFERENCE	0-2	0-1	0-1	0-0
NON-CONFERENCE	8-6	6-2	2-4	0-0

					Total		3-Poir	nt	F-Thro	W		Rebou	ınds									
##	Player	gp-gs	min	avg	fg-fga	fg%	3fg-fga	3fg%	ft-fta	ft%	off	def	tot	avg	pf	dq	a	to	blk	stl	pts	avg
04	Morris, Maci	16-16	479	29.9	98-208	.471	39-83	.470	29-35	.829	11	61	72	4.5	40	1	29	31	11	17	264	16.5
24	Murray, Taylor	16-16	516	32.2	55-139	.396	9-32	.281	44-52	.846	26	57	83	5.2	32	0	61	23	1	32	163	10.2
14	Wyatt, Tatyana	11-2	197	17.9	39-77	.506	9-23	.391	17-23	.739	24	22	46	4.2	25	0	5	15	6	5	104	9.5
45	Rice, Alyssa	16-16	398	24.9	59-120	.492	0-0	.000	24-41	.585	49	75	124	7.8	46	2	16	20	18	6	142	8.9
22	Cann, Makenzie	16-16	442	27.6	44-114	.386	27-75	.360	11-12	.917	17	42	59	3.7	20	1	36	18	3	9	126	7.9
32	Roper, Jaida	15-1	347	23.1	40-94	.426	12-30	.400	23-38	.605	8	27	35	2.3	31	0	41	29	6	11	115	7.7
20	Harrison, Dorie	16-7	203	12.7	31-94	.330	0-0	.000	13-28	.464	24	33	57	3.6	31	1	10	20	10	2	75	4.7
12	Paschal, Amanda	14-0	172	12.3	18-46	.391	1-8	.125	10-17	.588	12	16	28	2.0	9	0	16	6	0	1	47	3.4
03	McKinney, KeKe	16-6	239	14.9	17-60	.283	6-24	.250	6-10	.600	16	25	41	2.6	26	0	6	20	7	10	46	2.9
23	Roach, Kameron	10-0	98	9.8	9-24	.375	0-3	.000	4-4	1.000	1	6	7	0.7	11	0	4	12	1	3	22	2.2
15	Hardin, Jessica	9-0	51	5.7	3-13	.231	3-11	.273	1-2	.500	0	4	4	0.4	4	0	3	2	0	2	10	1.1
00	Halsel, LaShae	6-0	16	2.7	3-3	1.000	0-0	.000	0-0	.000	0	3	3	0.5	0	0	2	2	0	0	6	1.0
02	Poffenberger, Paige	7-0	42	6.0	2-8	.250	0-2	.000	2-3	.667	0	1	1	0.1	6	0	1	0	0	1	6	0.9
	Team										42	24	66					3				
	Total	16	3200		418-1000	.418	106-291	.364	184-265	.694	230	396	626	39.1	281	5	230	201	63	99	1126	70.4
	Opponents	16	3200		356-904	.394	92-278	.331	203-285	.712	175	372	547	34.2	279	-	212	238	62	86	1007	62.9

TEAM STATISTICS	UK	OPP
SCORING	1126	1007
Points per game	70.4	62.9
Scoring margin	+7.4	-
FIELD GOALS-ATT	418-1000	356-904
Field goal pct	.418	.394
3 POINT FG-ATT	106-291	92-278
3-point FG pct	.364	.331
3-pt FG made per game	6.6	5.8
FREE THROWS-ATT	184-265	203-285
Free throw pct	.694	.712
F-Throws made per game	11.5	12.7
REBOUNDS	626	547
Rebounds per game	39.1	34.2
Rebounding margin	+4.9	-
ASSISTS	230	212
Assists per game	14.4	13.3
TURNOVERS	201	238
Turnovers per game	12.6	14.9
Turnover margin	+2.3	-
Assist/turnover ratio	1.1	0.9
STEALS	99	86
Steals per game	6.2	5.4
BLOCKS	63	62
Blocks per game	3.9	3.9
ATTENDANCE	45732	22227
Home games-Avg/Game	9-5081	7-3175
Neutral site-Avg/Game	-	0-0

Score by Periods	1st	2nd	3rd	4th	Totals
Kentucky	303	266	272	285	1126
Opponents	264	231	275	237	1007

Date	Opponent		Score	Att.
11/10/17	SACRAMENTO STATE	W	101-70	4313
11/12/17	GARDNER-WEBB	W	72-34	4256
11/16/17	at Montana	W	71-54	2808
11/19/17	at Washington State	W	73-68	991
11/22/17	MOREHEAD STATE	W	86-53	4710
11/26/17	MARSHALL	W	69-39	4276
11/30/17	at Baylor	L	63-90	5356
12/03/17	TENNESSEE TECH	W	82-54	4561
12/05/17	EVANSVILLE	W	100-62	4071
12/08/17	at FGCU	L	64-70	4333
12/10/17	at Miami	L	54-65	868
12/17/17	LOUISVILLE	L	63-87	5871
12/21/17	CALIFORNIA	L	52-62	4753
12/28/17	at Middle Tennessee	L	57-62	4209
12/31/17	TENNESSEE	L	49-63	8921
01/04/18	at Texas A&M	L	70-74	3662

<sup>\* -</sup> SEC game



# Kentucky Women's Basketball Kentucky Combined Team Statistics (as of Jan 04, 2018) SEC games only



RECORD:	OVERALL	HOME	AWAY	NEUTRAL
ALL GAMES	0-2	0-1	0-1	0-0
CONFERENCE	0-2	0-1	0-1	0-0
NON-CONFERENCE	0-0	0-0	0-0	0-0

					Tota		3-Poi	nt	F-Thr	WC	ı	Rebou	nds									
##	Player	gp-gs	min	avg	fg-fga	fg%	3fg-fga	3fg%	ft-fta	ft%	off	def	tot	avg	pf	dq	а	to	blk	stl	pts	avg
04	Morris, Maci	2-2	67	33.5	15-32	.469	5-14	.357	5-5	1.000	0	5	5	2.5	6	0	4	5	0	3	40	20.0
22	Cann, Makenzie	2-2	53	26.5	5-21	.238	5-15	.333	2-2	1.000	0	1	1	0.5	0	0	6	3	0	0	17	8.5
45	Rice, Alyssa	2-2	60	30.0	8-14	.571	0-0	.000	0-2	.000	8	8	16	8.0	7	0	1	1	0	0	16	8.0
20	Harrison, Dorie	2-1	26	13.0	6-12	.500	0-0	.000	1-1	1.000	1	3	4	2.0	4	0	0	2	1	0	13	6.5
24	Murray, Taylor	2-2	77	38.5	5-21	.238	0-4	.000	1-2	.500	3	5	8	4.0	3	0	9	2	0	5	11	5.5
14	Wyatt, Tatyana	2-0	30	15.0	4-7	.571	0-1	.000	2-2	1.000	1	6	7	3.5	1	0	0	0	0	1	10	5.0
32	Roper, Jaida	2-0	37	18.5	3-10	.300	2-5	.400	0-0	.000	0	4	4	2.0	6	0	3	2	0	1	8	4.0
02	Poffenberger, Paige	1-0	9	9.0	0-0	.000	0-0	.000	2-2	1.000	0	0	0	0.0	2	0	0	0	0	0	2	2.0
03	McKinney, KeKe	2-1	38	19.0	1-9	.111	0-4	.000	0-0	.000	1	4	5	2.5	3	0	1	4	1	3	2	1.0
12	Paschal, Amanda	1-0	3	3.0	0-1	.000	0-0	.000	0-0	.000	0	0	0	0.0	0	0	0	1	0	0	0	0.0
	Team										6	2	8					1				
	Total	2	400		47-127	.370	12-43	.279	13-16	.813	20	38	58	29.0	32	0	24	21	2	13	119	59.5
	Opponents	2	400		47-108	.435	13-32	.406	30-37	.811	26	58	84	42.0	31	-	33	33	9	9	137	68.5

TEAM STATISTICS	UK	OPP
SCORING	119	137
Points per game	59.5	68.5
Scoring margin	-9.0	-
FIELD GOALS-ATT	47-127	47-108
Field goal pct	.370	.435
3 POINT FG-ATT	12-43	13-32
3-point FG pct	.279	.406
3-pt FG made per game	6.0	6.5
FREE THROWS-ATT	13-16	30-37
Free throw pct	.813	.811
F-Throws made per game	6.5	15.0
REBOUNDS	58	84
Rebounds per game	29.0	42.0
Rebounding margin	-13.0	-
ASSISTS	24	33
Assists per game	12.0	16.5
TURNOVERS	21	33
Turnovers per game	10.5	16.5
Turnover margin	+6.0	-
Assist/turnover ratio	1.1	1.0
STEALS	13	9
Steals per game	6.5	4.5
BLOCKS	2	9
Blocks per game	1.0	4.5
ATTENDANCE	8921	3662
Home games-Avg/Game	1-8921	1-3662
Neutral site-Avg/Game	-	0-0

Score by Periods	1st	2nd	3rd	4th	Totals
Kentucky	25	31	30	33	119
Opponents	50	25	33	29	137

	Date	Opponent		Score	Att.
*	12/31/17	TENNESSEE	L	49-63	8921
*	01/04/18	at Texas A&M	L	70-74	3662

<sup>\* -</sup> SEC game



# Kentucky Women's Basketball Kentucky Combined Team Statistics (as of Dec 31, 2017) Home games



RECORD:	OVERALL	HOME	AWAY	NEUTRAL
ALL GAMES	6-3	6-3	0-0	0-0
CONFERENCE	0-1	0-1	0-0	0-0
NON-CONFERENCE	6-2	6-2	0-0	0-0

					Total		3-Poi	nt	F-Thro	W		Rebou	nds									
##	Player	gp-gs	min	avg	fg-fga	fg%	3fg-fga	3fg%	ft-fta	ft%	off	def	tot	avg	pf	dq	а	to	blk	stl	pts	avg
04	Morris, Maci	9-9	240	26.7	56-111	.505	23-45	.511	12-13	.923	7	35	42	4.7	20	0	16	12	9	12	147	16.3
14	Wyatt, Tatyana	6-0	110	18.3	27-44	.614	5-11	.455	10-14	.714	15	14	29	4.8	11	0	3	6	4	4	69	11.5
24	Murray, Taylor	9-9	277	30.8	30-78	.385	5-19	.263	18-23	.783	11	26	37	4.1	12	0	34	7	1	19	83	9.2
45	Rice, Alyssa	9-9	208	23.1	32-62	.516	0-0	.000	16-27	.593	25	41	66	7.3	20	0	14	11	9	4	80	8.9
22	Cann, Makenzie	9-9	227	25.2	28-60	.467	16-40	.400	4-4	1.000	11	22	33	3.7	10	0	20	9	2	2	76	8.4
32	Roper, Jaida	9-1	221	24.6	23-57	.404	5-16	.313	16-26	.615	4	18	22	2.4	23	0	31	15	5	6	67	7.4
20	Harrison, Dorie	9-4	125	13.9	20-64	.313	0-0	.000	9-20	.450	15	19	34	3.8	15	1	8	12	8	1	49	5.4
12	Paschal, Amanda	7-0	90	12.9	11-24	.458	1-4	.250	8-13	.615	7	9	16	2.3	3	0	8	3	0	0	31	4.4
03	McKinney, KeKe	9-4	147	16.3	14-44	.318	4-15	.267	4-8	.500	15	15	30	3.3	13	0	4	15	7	6	36	4.0
23	Roach, Kameron	7-0	78	11.1	7-20	.350	0-2	.000	4-4	1.000	1	6	7	1.0	9	0	4	8	1	3	18	2.6
15	Hardin, Jessica	6-0	37	6.2	3-9	.333	3-8	.375	1-2	.500	0	3	3	0.5	3	0	3	2	0	1	10	1.7
00	Halsel, LaShae	6-0	16	2.7	3-3	1.000	0-0	.000	0-0	.000	0	3	3	0.5	0	0	2	2	0	0	6	1.0
02	Poffenberger, Paige	4-0	24	6.0	1-4	.250	0-1	.000	0-0	.000	0	1	1	0.3	2	0	0	0	0	1	2	0.5
	Team										24	18	42					1				
	Total	9	1800		255-580	.440	62-161	.385	102-154	.662	135	230	365	40.6	141	1	147	103	46	59	674	74.9
	Opponents	9	1800		188-507	.371	48-153	.314	100-136	.735	93	199	292	32.4	162	-	116	148	36	39	524	58.2

TEAM STATISTICS	UK	OPP
SCORING	674	524
Points per game	74.9	58.2
Scoring margin	+16.7	-
FIELD GOALS-ATT	255-580	188-507
Field goal pct	.440	.371
3 POINT FG-ATT	62-161	48-153
3-point FG pct	.385	.314
3-pt FG made per game	6.9	5.3
FREE THROWS-ATT	102-154	100-136
Free throw pct	.662	.735
F-Throws made per game	11.3	11.1
REBOUNDS	365	292
Rebounds per game	40.6	32.4
Rebounding margin	+8.1	-
ASSISTS	147	116
Assists per game	16.3	12.9
TURNOVERS	103	148
Turnovers per game	11.4	16.4
Turnover margin	+5.0	-
Assist/turnover ratio	1.4	0.8
STEALS	59	39
Steals per game	6.6	4.3
BLOCKS	46	36
Blocks per game	5.1	4.0
ATTENDANČE	45732	0
Home games-Avg/Game	9-5081	0-0
Neutral site-Avg/Game	-	0-0

Score by Periods	1st	2nd	3rd	4th	Totals
Kentucky	191	159	157	167	674
Opponents	149	117	142	116	524

Date	Opponent		Score	Att.
11/10/17	SACRAMENTO STATE	W	101-70	4313
11/12/17	GARDNER-WEBB	W	72-34	4256
11/22/17	MOREHEAD STATE	W	86-53	4710
11/26/17	MARSHALL	W	69-39	4276
12/03/17	TENNESSEE TECH	W	82-54	4561
12/05/17	EVANSVILLE	W	100-62	4071
12/17/17	LOUISVILLE	L	63-87	5871
12/21/17	CALIFORNIA	L	52-62	4753
* 12/31/17	TENNESSEE	L	49-63	8921

<sup>\* -</sup> SEC game



# Kentucky Women's Basketball Kentucky Combined Team Statistics (as of Jan 04, 2018) Away games



RECORD:	OVERALL	HOME	AWAY	NEUTRAL
ALL GAMES	2-5	0-0	2-5	0-0
CONFERENCE	0-1	0-0	0-1	0-0
NON-CONFERENCE	2-4	0-0	2-4	0-0

					Total		3-Poir	nt	F-Throw		Rebounds											
##	Player	gp-gs	min	avg	fg-fga	fg%	3fg-fga	3fg%	ft-fta	ft%	off	def	tot	avg	pf	dq	а	to	blk	stl	pts	avg
04	Morris, Maci	7-7	239	34.1	42-97	.433	16-38	.421	17-22	.773	4	26	30	4.3	20	1	13	19	2	5	117	16.7
24	Murray, Taylor	7-7	239	34.1	25-61	.410	4-13	.308	26-29	.897	15	31	46	6.6	20	0	27	16	0	13	80	11.4
45	Rice, Alyssa	7-7	190	27.1	27-58	.466	0-0	.000	8-14	.571	24	34	58	8.3	26	2	2	9	9	2	62	8.9
32	Roper, Jaida	6-0	126	21.0	17-37	.459	7-14	.500	7-12	.583	4	9	13	2.2	8	0	10	14	1	5	48	8.0
22	Cann, Makenzie	7-7	215	30.7	16-54	.296	11-35	.314	7-8	.875	6	20	26	3.7	10	1	16	9	1	7	50	7.1
14	Wyatt, Tatyana	5-2	87	17.4	12-33	.364	4-12	.333	7-9	.778	9	8	17	3.4	14	0	2	9	2	1	35	7.0
20	Harrison, Dorie	7-3	78	11.1	11-30	.367	0-0	.000	4-8	.500	9	14	23	3.3	16	0	2	8	2	1	26	3.7
12	Paschal, Amanda	7-0	82	11.7	7-22	.318	0-4	.000	2-4	.500	5	7	12	1.7	6	0	8	3	0	1	16	2.3
03	McKinney, KeKe	7-2	92	13.1	3-16	.188	2-9	.222	2-2	1.000	1	10	11	1.6	13	0	2	5	0	4	10	1.4
23	Roach, Kameron	3-0	20	6.7	2-4	.500	0-1	.000	0-0	.000	0	0	0	0.0	2	0	0	4	0	0	4	1.3
02	Poffenberger, Paige	3-0	18	6.0	1-4	.250	0-1	.000	2-3	.667	0	0	0	0.0	4	0	1	0	0	0	4	1.3
15	Hardin, Jessica	3-0	14	4.7	0-4	.000	0-3	.000	0-0	.000	0	1	1	0.3	1	0	0	0	0	1	0	0.0
	Team										18	6	24					2				
	Total	7	1400		163-420	.388	44-130	.338	82-111	.739	95	166	261	37.3	140	4	83	98	17	40	452	64.6
	Opponents	7	1400		168-397	.423	44-125	.352	103-149	.691	82	173	255	36.4	117	-	96	90	26	47	483	69.0

TEAM STATISTICS	UK	OPP
SCORING	452	483
Points per game	64.6	69.0
Scoring margin	-4.4	-
FIELD GOALS-ATT	163-420	168-397
Field goal pct	.388	.423
3 POINT FG-ATT	44-130	44-125
3-point FG pct	.338	.352
3-pt FG made per game	6.3	6.3
FREE THROWS-ATT	82-111	103-149
Free throw pct	.739	.691
F-Throws made per game	11.7	14.7
REBOUNDS	261	255
Rebounds per game	37.3	36.4
Rebounding margin	+0.9	-
ASSISTS	83	96
Assists per game	11.9	13.7
TURNOVERS	98	90
Turnovers per game	14.0	12.9
Turnover margin	-1.1	-
Assist/turnover ratio	0.8	1.1
STEALS	40	47
Steals per game	5.7	6.7
BLOCKS	17	26
Blocks per game	2.4	3.7
ATTENDANCE	0	22227
Home games-Avg/Game	0-0	7-3175
Neutral site-Avg/Game	-	0-0

Score by Periods	1st	2nd	3rd	4th	<u>lotals</u>
Kentucky	112	107	115	118	452
Opponents	115	114	133	121	483

_	Date	Opponent		Score	Att.
	11/16/17	at Montana	W	71-54	2808
	11/19/17	at Washington State	W	73-68	991
	11/30/17	at Baylor	L	63-90	5356
	12/08/17	at FGCU	L	64-70	4333
	12/10/17	at Miami	L	54-65	868
	12/28/17	at Middle Tennessee	L	57-62	4209
*	01/04/18	at Texas A&M	L	70-74	3662

<sup>\* -</sup> SEC game



# Kentucky Women's Basketball Kentucky Combined Team Statistics (as of Jan 04, 2018) Last 5 Games



RECORD:	OVERALL	HOME	AWAY	NEUTRAL
ALL GAMES	0-5	0-3	0-2	0-0
CONFERENCE	0-2	0-1	0-1	0-0
NON-CONFERENCE	0-3	0-2	0-1	0-0

					Total		3-Poir	nt	F-Thro	W		Rebou	ınds									
##	Player	gp-gs	min	avg	fg-fga	fg%	3fg-fga	3fg%	ft-fta	ft%	off	def	tot	avg	pf	dq	а	to	blk	stl	pts	avg
04	Morris, Maci	5-5	176	35.2	35-83	.422	9-27	.333	11-12	.917	3	19	22	4.4	12	0	7	12	1	6	90	18.0
14	Wyatt, Tatyana	5-0	94	18.8	12-24	.500	4-9	.444	11-12	.917	5	12	17	3.4	10	0	2	3	1	2	39	7.8
45	Rice, Alyssa	5-5	156	31.2	15-34	.441	0-0	.000	9-16	.563	16	22	38	7.6	19	1	6	9	6	3	39	7.8
22	Cann, Makenzie	5-5	123	24.6	9-36	.250	8-26	.308	2-2	1.000	1	3	4	8.0	3	0	10	6	0	1	28	5.6
24	Murray, Taylor	5-5	182	36.4	11-42	.262	0-9	.000	6-9	.667	6	12	18	3.6	9	0	21	7	0	14	28	5.6
32	Roper, Jaida	5-1	107	21.4	9-28	.321	5-11	.455	4-6	.667	0	7	7	1.4	11	0	8	11	0	4	27	5.4
20	Harrison, Dorie	5-1	42	8.4	9-20	.450	0-0	.000	2-3	.667	5	3	8	1.6	8	0	0	4	2	0	20	4.0
03	McKinney, KeKe	5-3	80	16.0	4-18	.222	3-10	.300	2-2	1.000	1	7	8	1.6	9	0	1	10	1	4	13	2.6
02	Poffenberger, Paige	2-0	14	7.0	1-2	.500	0-0	.000	2-3	.667	0	0	0	0.0	3	0	0	0	0	0	4	2.0
12	Paschal, Amanda	3-0	17	5.7	1-4	.250	0-0	.000	1-2	.500	0	2	2	0.7	2	0	0	1	0	0	3	1.0
23	Roach, Kameron	2-0	9	4.5	0-1	.000	0-0	.000	0-0	.000	0	0	0	0.0	2	0	0	0	0	0	0	0.0
	Team										18	10	28					1				
	Total	5	1000		106-292	.363	29-92	.315	50-67	.746	55	97	152	30.4	88	1	55	64	11	34	291	58.2
	Opponents	5	1000		118-265	.445	38-86	.442	74-97	.763	57	128	185	37.0	86	-	79	76	20	28	348	69.6

TEAM STATISTICS	UK	OPP
SCORING	291	348
Points per game	58.2	69.6
Scoring margin	-11.4	-
FIELD GOALS-ATT	106-292	118-265
Field goal pct	.363	.445
3 POINT FG-ATT	29-92	38-86
3-point FG pct	.315	.442
3-pt FG made per game	5.8	7.6
FREE THROWS-ATT	50-67	74-97
Free throw pct	.746	.763
F-Throws made per game	10.0	14.8
REBOUNDS	152	185
Rebounds per game	30.4	37.0
Rebounding margin	-6.6	-
ASSISTS	55	79
Assists per game	11.0	15.8
TURNOVERS	64	76
Turnovers per game	12.8	15.2
Turnover margin	+2.4	-
Assist/turnover ratio	0.9	1.0
STEALS	34	28
Steals per game	6.8	5.6
BLOCKS	11	20
Blocks per game	2.2	4.0
ATTENDANCE	19545	7871
Home games-Avg/Game	3-6515	2-3936
Neutral site-Avg/Game	-	0-0

Score by Periods	1st	2nd	3rd	4th	Totals
Kentucky	75	65	72	79	291
Opponents	97	75	93	83	348

	Date	Opponent		Score	Att.
	12/17/17	LOUISVILLE	L	63-87	5871
	12/21/17	CALIFORNIA	L	52-62	4753
	12/28/17	at Middle Tennessee	L	57-62	4209
*	12/31/17	TENNESSEE	L	49-63	8921
*	01/04/18	at Texas A&M	L	70-74	3662

<sup>\* -</sup> SEC game



# Kentucky Women's Basketball Kentucky Season Schedule/Results & Leaders (as of Jan 04, 2018) All games



RECORD:	OVERALL	HOME	AWAY	NEUTRAL
ALL GAMES	8-8	6-3	2-5	0-0
CONFERENCE	0-2	0-1	0-1	0-0
NON-CONFERENCE	8-6	6-2	2-4	0-0

Date	Opponent		Score		Att.	High Points	High Rebounds
11/10/17	SACRAMENTO STATE	W	101-70		4313	(22)Murray, Taylor	(9)Harrison, Dorie
11/12/17	GARDNER-WEBB	W	72-34		4256	(11)Rice, Alyssa	(10)Morris, Maci
11/16/17	at Montana	W	71-54		2808	(18)Murray, Taylor	(12)Murray, Taylor
11/19/17	at Washington State	W	73-68		991	(20)Morris, Maci	(10)Cann, Makenzie
11/22/17	MOREHEAD STATE	W	86-53		4710	(19)Morris, Maci	(10)Cann, Makenzie
11/26/17	MARSHALL	W	69-39		4276	(19)Rice, Alyssa	(10)Rice, Alyssa
11/30/17	at Baylor		63-90	L	5356	(22)Morris, Maci	(7)Harrison, Dorie
12/03/17	TENNESSEE TECH	W	82-54		4561	(16)Morris, Maci	(7)Harrison, Dorie
12/05/17	EVANSVILLE	W	100-62		4071	(20)Morris, Maci	(10)Wyatt, Tatyana
						(20)Wyatt, Tatyana	
12/08/17	at FGCU		64-70	L	4333	(19)Murray, Taylor	(10)Cann, Makenzie
12/10/17	at Miami		54-65	L	868	(18)Morris, Maci	(12)Rice, Alyssa
12/17/17	LOUISVILLE		63-87	L	5871	(16)Morris, Maci	(7)Murray, Taylor
12/21/17	CALIFORNIA		52-62	L	4753	(21)Morris, Maci	(10)Rice, Alyssa
12/28/17	at Middle Tennessee		57-62	L	4209	(13)Morris, Maci	(8)Rice, Alyssa
12/31/17	*TENNESSEE		49-63	L	8921	(18)Morris, Maci	(8)Rice, Alyssa
01/04/18	*at Texas A&M		70-74	L	3662	(22)Morris, Maci	(8)Rice, Alyssa

# \* - SEC game

Attendance Summary	Games	Attend	Avg/Game
Home	9	45732	5081
Away	7	22227	3175
Neutral	0	0	0
Total	16	67959	4247



# Kentucky Women's Basketball Kentucky Game-by-Game Highs (as of Jan 04, 2018) All games



Opponent	Date	Score	Points	Rebounds	Assists	Steals	Blocked shots
SACRAMENTO STATE	11/10/17	101-70	22-Murray, Taylor	9-Harrison, Dorie	3-Murray, Taylor Roper, Jaida Harrison, Dorie Roach, Kameron	2-McKinney, KeKe	1-Murray, Taylor Rice, Alyssa Roper, Jaida Harrison, Dorie Roach, Kameron
GARDNER-WEBB	11/12/17	72-34	11-Rice, Alyssa	10-Morris, Maci	4-Morris, Maci	1-Cann, Makenzie Murray, Taylor Morris, Maci	3-Morris, Maci
at Montana	11/16/17	71-54	18-Murray, Taylor	12-Murray, Taylor	3-Murray, Taylor Roper, Jaida	3-Murray, Taylor	1-Morris, Maci Rice, Alyssa
at Washington State	11/19/17	73-68	20-Morris, Maci	10-Cann, Makenzie	8-Murray, Taylor	4-Murray, Taylor	1-Rice, Alyssa Roper, Jaida
MOREHEAD STATE	11/22/17	86-53	19-Morris, Maci	10-Cann, Makenzie	6-Murray, Taylor	3-Morris, Maci	3-McKinney, KeKe
MARSHALL	11/26/17	69-39	19-Rice, Alyssa	10-Rice, Alyssa	5-Roper, Jaida	2-Morris, Maci	2-Rice, Alyssa Roper, Jaida
at Baylor	11/30/17	63-90	22-Morris, Maci	7-Harrison, Dorie	5-Murray, Taylor	1-Roper, Jaida Murray, Taylor	1-Harrison, Dorie Rice, Alyssa Cann, Makenzie
TENNESSEE TECH	12/03/17	82-54	16-Morris, Maci	7-Harrison, Dorie	6-Roper, Jaida	3-Murray, Taylor	3-Wyatt, Tatyana Morris, Maci
EVANSVILLE	12/05/17	100-62	20-Wyatt, Tatyana Morris, Maci	10-Wyatt, Tatyana	6-Roper, Jaida Cann, Makenzie	1-Wyatt, Tatyana Murray, Taylor Roach, Kameron Rice, Alyssa Roper, Jaida	5-Harrison, Dorie
at FGCU	12/08/17	64-70	19-Murray, Taylor	10-Cann, Makenzie	2-Roper, Jaida Morris, Maci Cann, Makenzie	2-Cann, Makenzie Roper, Jaida Murray, Taylor	1-Wyatt, Tatyana Rice, Alyssa
at Miami	12/10/17	54-65	18-Morris, Maci	12-Rice, Alyssa	2-Cann, Makenzie Murray, Taylor	2-Morris, Maci	1-Morris, Maci Rice, Alyssa
LOUISVILLE	12/17/17	63-87	16-Morris, Maci	7-Murray, Taylor	7-Murray, Taylor	5-Murray, Taylor	1-Rice, Alyssa Morris, Maci
CALIFORNIA	12/21/17	52-62	21-Morris, Maci	10-Rice, Alyssa	3-Murray, Taylor	2-Rice, Alyssa Murray, Taylor Roper, Jaida	1-Rice, Alyssa
at Middle Tennessee	12/28/17	57-62	13-Morris, Maci	8-Rice, Alyssa	3-Cann, Makenzie Morris, Maci	2-Murray, Taylor Morris, Maci	4-Rice, Alyssa
TENNESSEE	12/31/17	49-63	18-Morris, Maci	8-Rice, Alyssa	3-Murray, Taylor	4-Murray, Taylor	1-McKinney, KeKe Harrison, Dorie
at Texas A&M	01/04/18	70-74	22-Morris, Maci	8-Rice, Alyssa	6-Murray, Taylor	2-McKinney, KeKe	None



# Kentucky Women's Basketball Kentucky Team Game-by-Game (as of Jan 04, 2018) All games



# TEAM STATISTICS

				Total		3-Point	ers	Free thr	ows		Rebou	nds								
Opponent	Date	Score		fg-fga	pct	3fg-fga	pct	ft-fta	pct	off	def	tot	avg	pf	а	t/o	blk	stl	pts	avg
SACRAMENTO STATE	11/10/17	101-70	W	35-70	.500	9-20	.450	22-28	.786	14	28	42	42.0	16	18	11	5	6	101	101.0
GARDNER-WEBB	11/12/17	72-34	W	31-73	.425	4-18	.222	6-8	.750	17	36	53	47.5	14	14	7	6	3	72	86.5
at Montana	11/16/17	71-54	W	25-58	.431	8-26	.308	13-15	.867	12	29	41	45.3	23	14	11	2	7	71	81.3
at Washington State	11/19/17	73-68	W	27-65	.415	7-22	.318	12-15	.800	21	27	48	46.0	12	17	17	2	8	73	79.2
MOREHEAD STATE	11/22/17	86-53	W	31-55	.564	10-17	.588	14-22	.636	10	30	40	44.8	22	25	14	6	8	86	80.6
MARSHALL	11/26/17	69-39	W	26-63	.413	7-15	.467	10-16	.625	20	27	47	45.2	9	17	11	5	6	69	78.7
at Baylor	11/30/17	63-90	L	19-59	.322	11-19	.579	14-26	.538	17	19	36	43.9	15	11	15	3	2	63	76.4
TENNESSEE TECH	12/03/17	82-54	W	32-66	.485	6-17	.353	12-18	.667	18	28	46	44.1	20	22	14	9	7	82	77.1
EVANSVILLE	12/05/17	100-62	W	40-70	.571	8-17	.471	12-24	.500	17	21	38	43.4	15	23	6	10	5	100	79.7
at FGCU	12/08/17	64-70	L	26-66	.394	2-9	.222	10-14	.714	16	26	42	43.3	22	8	16	2	8	64	78.1
at Miami	12/10/17	54-65	L	20-63	.317	5-19	.263	9-12	.750	13	28	41	43.1	25	6	15	2	5	54	75.9
LOUISVILLE	12/17/17	63-87	L	22-49	.449	6-12	.500	13-20	.650	5	20	25	41.6	17	12	16	2	5	63	74.8
CALIFORNIA	12/21/17	52-62	L	18-68	.265	7-20	.350	9-12	.750	25	18	43	41.7	15	7	12	1	9	52	73.1
at Middle Tennessee	12/28/17	57-62	L	19-48	.396	4-17	.235	15-19	.789	5	21	26	40.6	24	12	15	6	7	57	71.9
TENNESSEE	12/31/17	49-63	L	20-66	.303	5-25	.200	4-6	.667	9	22	31	39.9	13	9	12	2	10	49	70.4
at Texas A&M	01/04/18	70-74	L	27-61	.443	7-18	.389	9-10	.900	11	16	27	39.1	19	15	9	0	3	70	70.4
Kentucky		1126		418-1000	.418	106-291	.364	184-265	.694	230	396	626	39.1	281	230	201	63	99	1126	70.4
Opponents		1007		356-904	.394	92-278	.331	203-285	.712	175	372	547	34.2	279	212	238	62	86	1007	62.9

Games played: 16 Points/game: 70.4 FG Pct: 41.8 3FG Pct: 36.4 FT Pct: 69.4 Rebounds/game: 39.1 Assists/game: 14.4 Turnovers/game: 12.6 Assist/turnover ratio: 1.1 Steals/game: 6.2 Blocks/game: 3.9



# Kentucky Women's Basketball Kentucky Opponent Game-by-Game (as of Jan 04, 2018) All games



# OPPONENT STATISTICS

				Total		3-Point	ers	Free th	rows	Rebounds										
Opponent	Date	Score		fg-fga	pct	3fg-fga	pct	ft-fta	pct	off	def	tot	avg	pf	а	t/o	blk	stl	pts	avg
SACRAMENTO STATE	11/10/17	101-70	W	26-72	.361	5-25	.200	13-18	.722	17	25	42	42.0	25	15	16	4	8	70	70.0
GARDNER-WEBB	11/12/17	72-34	W	14-55	.255	3-15	.200	3-8	.375	5	23	28	35.0	13	7	16	5	2	34	52.0
at Montana	11/16/17	71-54	W	16-56	.286	4-19	.211	18-25	.720	14	22	36	35.3	13	12	10	3	4	54	52.7
at Washington State	11/19/17	73-68	W	29-70	.414	5-19	.263	5-5	1.000	13	19	32	34.5	17	12	12	3	8	68	56.5
MOREHEAD STATE	11/22/17	86-53	W	18-66	.273	3-17	.176	14-21	.667	19	18	37	35.0	17	7	15	6	5	53	55.8
MARSHALL	11/26/17	69-39	W	14-47	.298	3-10	.300	8-9	.889	5	17	22	32.8	15	6	16	1	4	39	53.0
at Baylor	11/30/17	63-90	L	35-65	.538	9-17	.529	11-16	.688	13	29	42	34.1	20	21	13	8	6	90	58.3
TENNESSEE TECH	12/03/17	82-54	W	17-51	.333	3-13	.231	17-20	.850	6	17	23	32.8	19	12	16	3	2	54	57.8
EVANSVILLE	12/05/17	100-62	W	22-47	.468	8-19	.421	10-11	.909	4	19	23	31.7	22	14	20	1	3	62	58.2
at FGCU	12/08/17	64-70	L	23-50	.460	9-23	.391	15-27	.556	8	26	34	31.9	15	12	16	2	7	70	59.4
at Miami	12/10/17	54-65	L	24-60	.400	2-15	.133	15-28	.536	14	29	43	32.9	17	15	12	6	9	65	59.9
LOUISVILLE	12/17/17	63-87	L	33-68	.485	10-23	.435	11-16	.688	15	21	36	33.2	24	22	11	3	4	87	62.2
CALIFORNIA	12/21/17	52-62	L	21-44	.477	8-14	.571	12-18	.667	8	23	31	33.0	12	15	17	6	6	62	62.2
at Middle Tennessee	12/28/17	57-62	L	17-45	.378	7-17	.412	21-26	.808	8	26	34	33.1	19	9	15	2	9	62	62.1
TENNESSEE	12/31/17	49-63	L	23-57	.404	5-17	.294	12-15	.800	14	36	50	34.2	15	18	21	7	5	63	62.2
at Texas A&M	01/04/18	70-74	L	24-51	.471	8-15	.533	18-22	.818	12	22	34	34.2	16	15	12	2	4	74	62.9
Opponents		1007		356-904	.394	92-278	.331	203-285	.712	175	372	547	34.2	279	212	238	62	86	1007	62.9
Kentucky		1126		418-1000	.418	106-291	.364	184-265	.694	230	396	626	39.1	281	230	201	63	99	1126	70.4

Games played: 16 Points/game: 62.9 FG Pct: 39.4 3FG Pct: 33.1 FT Pct: 71.2 Rebounds/game: 34.2 Assists/game: 13.3 Turnovers/game: 14.9 Assist/turnover ratio: 0.9 Steals/game: 5.4 Blocks/game: 3.9



# Kentucky Women's Basketball Kentucky Team Game-by-Game Comparison (as of Jan 04, 2018) All games



Opponent	1st	2nd	Score	Mar	Total FG	FG Pct	3-Pointers	3FG Pct	Free Throws	FT Pct	Rebou	unds	Assist	T/Over	Block	Steal	Fouls
SACRAMENTO STATE	56/42	45/28	101-70	+31	35-70/26-72	.500/.361	9-20/5-25	.450/.200	22-28/13-18	.786/.722	42/42	-	18/15	11/16	5/4	6/8	16/25
GARDNER-WEBB	35/16	37/18	72-34	+38	31-73/14-55	.425/.255	4-18/3-15	.222/.200	6-8/3-8	.750/.375	53/28	+25	14/7	7/16	6/5	3/2	14/13
Montana	27/27	44/27	71-54	+17	25-58/16-56	.431/.286	8-26/4-19	.308/.211	13-15/18-25	.867/.720	41/36	+5	14/12	11/10	2/3	7/4	23/13
Washington State	34/35	39/33	73-68	+5	27-65/29-70	.415/.414	7-22/5-19	.318/.263	12-15/5-5	.800/1000	48/32	+16	17/12	17/12	2/3	8/8	12/17
MOREHEAD STATE	46/27	40/26	86-53	+33	31-55/18-66	.564/.273	10-17/3-17	.588/.176	14-22/14-21	.636/.667	40/37	+3	25/7	14/15	6/6	8/5	22/17
MARSHALL	37/21	32/18	69-39	+30	26-63/14-47	.413/.298	7-15/3-10	.467/.300	10-16/8-9	.625/.889	47/22	+25	17/6	11/16	5/1	6/4	9/15
Baylor	34/50	29/40	63-90	(27)	19-59/35-65	.322/.538	11-19/9-17	.579/.529	14-26/11-16	.538/.688	36/42	(6)	11/21	15/13	3/8	2/6	15/20
TENNESSEE TECH	49/24	33/30	82-54	+28	32-66/17-51	.485/.333	6-17/3-13	.353/.231	12-18/17-20	.667/.850	46/23	+23	22/12	14/16	9/3	7/2	20/19
EVANSVILLE	55/23	45/39	100-62	+38	40-70/22-47	.571/.468	8-17/8-19	.471/.421	12-24/10-11	.500/.909	38/23	+15	23/14	6/20	10/1	5/3	15/22
FGCU	26/35	38/35	64-70	(6)	26-66/23-50	.394/.460	2-9/9-23	.222/.391	10-14/15-27	.714/.556	42/34	+8	8/12	16/16	2/2	8/7	22/15
Miami	30/23	24/42	54-65	(11)	20-63/24-60	.317/.400	5-19/2-15	.263/.133	9-12/15-28	.750/.536	41/43	(2)	6/15	15/12	2/6	5/9	25/17
LOUISVILLE	25/47	38/40	63-87	(24)	22-49/33-68	.449/.485	6-12/10-23	.500/.435	13-20/11-16	.650/.688	25/36	(11)	12/22	16/11	2/3	5/4	17/24
CALIFORNIA	27/30	25/32	52-62	(10)	18-68/21-44	.265/.477	7-20/8-14	.350/.571	9-12/12-18	.750/.667	43/31	+12	7/15	12/17	1/6	9/6	15/12
Middle Tennessee	32/20	25/42	57-62	(5)	19-48/17-45	.396/.378	4-17/7-17	.235/.412	15-19/21-26	.789/.808	26/34	(8)	12/9	15/15	6/2	7/9	24/19
TENNESSEE	20/36	29/27	49-63	(14)	20-66/23-57	.303/.404	5-25/5-17	.200/.294	4-6/12-15	.667/.800	31/50	(19)	9/18	12/21	2/7	10/5	13/15
Texas A&M	36/39	34/35	70-74	(4)	27-61/24-51	.443/.471	7-18/8-15	.389/.533	9-10/18-22	.900/.818	27/34	(7)	15/15	9/12	0/2	3/4	19/16

Note: Game totals are displayed in the format TEAM/OPPONENT for each category