

7-18 SCHEDULE

Nove	mber 2017		
10	SACRAMENTO STATE (N1)	SECN+	W, 101-70
12	GARDNER-WEBB (N1)	SECN+	W, 72-34
16	at Montana		W, 71-54
19	at Washington State Pa	c-12.com	W, 73-68
22	MOREHEAD STATE (N1)	SECN+	W, 86-53
26	MARSHALL	SECN+	W, 69-39
30	at #9/9 Baylor^ FoxColle	egeSports	L, 63-90

December 2017

03	TENNESSEE TECH	SECN+	W, 82-54
05	EVANSVILLE	SECN+	W, 100-62
08	at Florida Gulf Coast	ESPN3	L, 70-64
10	at Miami (Fla.)	ACCN Extra	L, 54-65
17	#3/4 LOUISVILLE S	SEC NETWORK	L, 87-63
21	#24/RV CAL	SEC NETWORK	L, 62-52
28	at Middle Tennessee	2	L, 62-57
31	#7/7 TENNESSEE*I	SEC NETWORK	1 63-49

January 2018

04	at #19/19 Texas A&M*	SEC Network	L. 74-70
			,
07	GEORGIA*	SECN+	L, 56-42
11	at Florida*	SECN+	W, 56-53
15	at Vanderbilt*	SEC Network	7 p.m.
21	SOUTH CAROLINA*!	ESPNU	NOON
25	ALABAMA*	SECN+	7 P.M.
29	at Arkansas*	SEC Network	7 p.m.

February 2018

01	AUBURN*	SECN+	7 P.M.
04	LSU*!	SEC NETWORK	NOON
08	at Missouri*	SEC Network	9 p.m.
11	at Mississippi State*	* ESPNU	2 p.m.
15	ARKANSAS*	SECN+	7 P.M.
18	at South Carolina*	SEC Network	3 p.m.
22	at Ole Miss*	SEC Network	8:30 p.m.
25	MISSISSIPPI STATE	*ESPNU/ESPN2	12/4 P.M.

March 2018

28-4	SEC Tournament (N2)	TBA
16-19	NCAA First & Second Rounds (N3)	TBA
23-26	NCAA Regionals (N4)	TBA
	16-19	28-4 SEC Tournament (N2) 16-19 NCAA First & Second Rounds (N3) 23-26 NCAA Regionals (N4)

April 2018

30-1 NCAA Final Four (N5) TBA

All Times Eastern (ET); * denotes SEC game; ^ denotes Big 12/ SEC Challenge; ! denotes game played at Rupp Arena; N1 -Matthew Mitchell Classic (multi-team event) - Morehead, Ky. (Johnson Arena); Lexington, Ky. (Memorial Coliseum); N2 - SEC Tournament - Nashville, Tenn. (Bridgestone Arena); N3 - NCAA First & Second Rounds - TBD; N4 - NCAA Regionals - Albany, N.Y. (Times Union Center), Kansas City, Mo. (Sprint Center), Lexington, Ky. (Rupp Arena), Spokane, Wash. (Veterans Memorial Arena); N5 – NCAA Final Four – Columbus, Ohio

#BelieveInBlue

TELEVISION - SEC Network

Play-by-Play Brenda VanLengen Color Analyst Carol Ross

RADIO - UK Sports Network

Play-by-Play Darren Headrick

ONLINE - ESPN3.com

LIVE GAME STATS ON YOUR LAPTOP!

kentucky.statbroadcast.com (home games only) Passcode: ukwbb

TICKETS

Tickets are available on ukathletics.com/tickets





SOCIAL MEDIA @KentuckyWBB





KENTUCKY WILDCATS AT VANDERBILT COMMODORES

Monday, Jan. 15, 2018 · 7 p.m. ET · SEC Network Nashville, Tenn. - Memorial Gymnasium (14,316)

UK Media Relations · (859) 257-3838 · www.ukathletics.com

Kentucky WBB Contacts: Evan Crane (wesley.crane@uky.edu) and Karlie Kinneer (karlie.kinneer@uky.edu)

KENTUCKY

Record: 9-9 (1-3 SEC) **H**: 6-4 | **A**: 3-5 | **N**: 0-0 Ranking: not ranked **RPI:** 88

Last Game: W, 56-53 at Florida on Jan. 11

Coach: Matthew Mitchell (Mississippi St, 1995) **Overall:** 280-138 (.672) (13th season) at UK: 250-109 (.696) (11th season)

VANDERBILT Record: 4-14 (0-4 SEC)

H: 2-7 | A: 2-5 | N: 0-2 Ranking: not ranked **RPI:** 125

Last Game: L, 81-70 vs. #12 Missouri on Jan. 11



Coach: Stephanie White (Purdue, 1999) Overall: 18-29 (.382) (Second Season) at VU: 18-29 (.382) (Second Season)

QUICK NOTES

- Kentucky is in its 44th season of varsity women's basketball with a 792-524 (.601) all-time record.
- The Wildcats have had great success in Memorial Coliseum, sitting at 436-155 (.737) overall in the historic building, including a 146-26 (.848) mark under head coach Matthew Mitchell.
- UK enters Sunday's after earning its first conference win of the season Thursday in Gainesville. It was UK's guards that got the win for the Wildcats as Taylor Murray scored 19 points with six rebounds on 8-of-12 shooting while Amanda Paschal came off the bench to play 21 minutes and score 12 points including two clutch 3s in the fourth quarter.
- UK shot 41.8% at UF, marking the second time in three games it has shot over 40% from the field.
- The win at Florida snapped a eight-game losing streak for the Cats. The streak came against stiff competition falling on the road at Florida Gulf Coast, Miami (Fla.), Middle Tennessee (who have all been receiving votes this season) and No. 19 Texas A&M, and home setbacks vs. Georgia (currently receiving votes in the AP Top 25), No. 3 Louisville, No. 7 Tennessee and No. 24 Cal.
- All nine of Kentucky's losses this season have come to teams that have been ranked or receiving votes in the national rankings. Five of the eight losses have come to top-25 teams, while three losses have come on the road at some tough environments.
- Kentucky is the only team in the SEC to play six non-conference true road games this season.
- The Georgia game ended an eight-game stretch against opponents who had been or are ranked/ receiving votes this season. The stretch included at FGCU (rv), at Miami (rv), vs. No. 3/4 Louisville, No. 24/rv Cal, at MTSU (rv), vs. No. 7/7 Tennessee, at No. 19/19 Texas A&M and vs. Gerogia (rv). UK is 0-5 vs. ranked foes this season, falling to Baylor, UofL, Cal, Tennessee and Texas A&M.











MACI MORRIS

Has started every game of her UK career, averaging 11.3 points per game in her career.

- Posted five games of 20+ this season, including 22 at top-20 ranked Baylor and Texas A&M.
- Team leader in career 3s hit with 141, ranking seventh most in program history.
- #14 TATYANA WYATT 6-2 Columbus. Ga.
- Has played in 13 games with three starts averaging 8.6 points and 4.1 rebounds per game. Missed five games early in non-conference play due to concussion protocol.
- Versatile player that can really stretch the floor by knocking down mid-range shots and 3s.
- MAKENZIE CANN G 6-1 Sr. Lawrenceburg, Ky.
- Shined in season opener with 17 points and six rebounds, hitting four 3s.
- Had back-to-back double-doubles with 15 points and 10 rebounds vs. Wash. State and MSU.
- Has hit a 3-pointer in every game but two this year, including three or more in three games.

TAYLOR MURRAY G 5-6 Jr.

- Led all scorers with 22 points, five rebounds and three assists in opener vs. Sac. State.
- Third career double-double against Montana with 18 points, 12 rebounds and 3 assists.
- Incredible line at UF with 19 points, six rebounds, two assists, three steals and one block.

Sr. Reynoldsburg, Ohio

- Recorded a double-double at Miami (Fla.) with 11 points and a career-high 12 boards.
- First career double-double vs. Marshall with career-high 19 points and 10 rebounds.
- Has five or more rebounds in every game but three this season, including 7+ in 12 games.

TELEVISION CHART



6-0 - Jr. Bowling Green, Ky. (Warren Central HS)



PAIGE POFFENBERGER GUARD

5-8 - Soph. Morgantown, W.Va. (Morgantown HS)



KEKE MCKINNEY FORWARD

Knoxville, Tenn. (Fulton HS)



MACI MORRIS GUARD

Pineville, Ky. (Bell County HS)



GUARD

Brooklyn, N.Y. (Chipley HS/Gulf Coast St. JC)



Columbus, Ga. (Columbus HS)



JESSICA HARDIN GUARD

5-8 - R-Sr. Monticello, Ky. (Wayne County HS/ Bellarmine)



CENTER

Nashville, Tenn. (Hillsboro HS)



OGECHI ANYAGALIGBO FORWARD

Miami, Fla. (Miami County Day HS/ Stony Brook)



MAKENZIE CANN GUARD

Lawrenceburg, Ky. (Anderson County HS/ Cincinnati)



KAMERON ROACH GUARD

Hopkins, S.C. (Lower Richland HS)



TAYLOR MURRAY GUARD

Odenton, Md. (Annapolis Area Christian HS)

COACHING STAFF



GUARD

5-6 - Soph. Memphis, Tenn. (Houston HS)



FORWARD

Reynoldsburg, Ohio (Reynoldsburg HS)



MATTHEW MITCHELL HEAD COACH

llth Louisville, Miss. (Mississippi State, '95)



ASSOCIATE HEAD COACH

(6th overall at UK) LaGrange, Ky. (Tennessee, '99, '01)



NIYA BUTTS ASSISTANT COACH

2nd (7th overall at UK) Americus, Ga. (Tennessee, '00/TTU, '02)



LIN DUNN ASSISTANT COACH

Dresden, Tenn. (UT Martin, '69)

PRONUNCIATION GUIDE

2017-18 KENTUCKY WBB ROSTER

NUMERICAL						
No.	Name	Pos.	CI.	Ht.	Hometown/High School/Previous College	
0	LaShae Halsel	F	Jr.	6-0	Bowling Green, Ky./Warren Central HS	
2	Paige Poffenberger	G	So.	5-8	Morgantown, W.Va./Morgantown HS	
3	KeKe McKinney	F	Fr.	6-1	Knoxville, Tenn./Fulton HS	
4	Maci Morris	G	Jr.	6-0	Pineville, Ky./Bell County HS	
12	Amanda Paschal	G	Jr.	5-7	Brooklyn, N.Y./Chipley HS/Gulf Coast State	
14	Tatyana Wyatt	F	Fr.	6-2	Columbus, Ga./Columbus HS	
15	Jessica Hardin	G	R-Sr.	5-8	Monticello, Ky./Wayne County HS/Bellarmine	
20	Dorie Harrison	C	Fr.	6-3	Nashville, Tenn./Hillsboro HS	
21	Ogechi Anyagaligbo	F	Jr.	6-1	Miami, Fla./Miami Country Day/Stony Brook	
22	Makenzie Cann	G	Sr.	6-1	Lawrenceburg, Ky./Anderson County HS/Cincinnati	
23	Kameron Roach	G	Fr.	5-6	Hopkins, S.C./Lower Richland HS	
24	Taylor Murray	G	Jr.	5-6	Odenton, Md./Annapolis Area Christian	
32	Jaida Roper	G	So.	5-6	Memphis, Tenn./Houston HS	
45	Alyssa Rice	С	Sr.	6-3	Reynoldsburg, Ohio/Reynoldsburg HS	

	ALPHABETICAL						
No.	Name	Pos.	Cl.	Ht.	Hometown/High School/Previous College		
21	Ogechi Anyagaligbo	F	Jr.	6-1	Miami, Fla./Miami Country Day/Stony Brook		
22	Makenzie Cann	G	Sr.	6-1	Lawrenceburg, Ky./Anderson County HS/Cincinnati		
0	LaShae Halsel	F	Jr.	6-0	Bowling Green, Ky./Warren Central HS		
15	Jessica Hardin	G	R-Sr.	5-8	Monticello, Ky./Wayne County HS/Bellarmine		
20	Dorie Harrison	С	Fr.	6-3	Nashville, Tenn./Hillsboro HS		
3	KeKe McKinney	F	Fr.	6-1	Knoxville, Tenn./Fulton HS		
4	Maci Morris	G	Jr.	6-0	Pineville, Ky./Bell County HS		
24	Taylor Murray	G	Jr.	5-6	Odenton, Md./Annapolis Area Christian		
12	Amanda Paschal	G	Jr.	5-7	Brooklyn, N.Y./Chipley HS/Gulf Coast State		
2	Paige Poffenberger	G	So.	5-8	Morgantown, W.Va./Morgantown HS		
45	Alyssa Rice	С	Sr.	6-3	Reynoldsburg, Ohio/Reynoldsburg HS		
23	Kameron Roach	G	Fr.	5-6	Hopkins, S.C./Lower Richland HS		
32	Jaida Roper	G	So.	5-6	Memphis, Tenn./Houston HS		
14	Tatyana Wyatt	F	Fr.	6-2	Columbus, Ga./Columbus HS		

Coaching Staff

Head Coach: Matthew Mitchell (Mississippi State, 1995) – 12th season, 10th at Kentucky Associate Head Coach: Kyra Elzy (Tennessee, 1999, 2001) - 2nd season, sixth at Kentucky

Assistant Coach: Niya Butts (Tennessee, 2000; Tenn. Tech, 2002) - 2nd season, seventh at Kentucky

Assistant Coach: Lin Dunn (UT Martin, 1969) - 2nd season

Support Staff

Assistant Athletics Director/Women's Basketball: Amy Tilley (Kentucky, 2007)

Director of Player Development: Amber Smith (Kentucky, 2011)

Exec. Associate AD/Women's Basketball Admin.: Rachel Baker (Berea, 1999; Ohio State, 2001)

Staff Support Associates: Beth Price (Kentucky, 2006), Carrie Marshall (Kentucky, 2003)

Coaching Video Coordinator: Daniel Boice (Arizona, 2014, 2016)

Creative Director: Kim Troxall (SCAD, 1994)

Senior Athletic Trainer: Courtney Jones (Purdue, 2001) Nutrition Coach: Monica Fowler (Kentucky, 2010) Team Physician: Dr. Robert Hosey (Virginia Tech, 1989)

Strength & Conditioning Coach: John Spurlock (Hanover College, 2005)

Academic Counselor: Tiffany Hayden (Kentucky, 2001) Media Relations Director: Evan Crane (Kentucky, 2010) Media Relations Assistant: Karlie Kinneer (Iowa State, 2015) Equipment Manager: Kortez Wilson (Kentucky, 2014, 2016)

NATIONAL POLLS

	The Associate	d Press Top 2	25
1	Connecticut (32)	13-0	800
2	Notre Dame	15-1	747
3	Louisville	18-0	741
4	Mississippi State	17-0	702
5	Baylor	14-1	661
6	Tennessee	15-0	641
7	Texas	13-1	617
8	Oregon	15-2	559
9	South Carolina	13-2	557
10	Ohio State	15-2	520
11	Maryland	15-2	476
12	Missouri	14-2	426
13	Florida State	14-2	373
14	UCLA	11-4	367
15	West Virginia	14-2	320
16	Duke	12-4	280
17	Texas A&M	13-4	275
18	Arizona State	13-3	227
18	lowa	15-2	227
20	Oklahoma State	12-3	224
21	Rutgers	16-2	139
22	Oregon State	11-4	136
23	Michigan	13-4	115
24	California	11-4	67
25	Green Bay	12-2	51
Oth	er UK opps receivir	ng votes: Ge	orgia 10,
LIZII	1		

LSU 4

800 748

USA loday/Co	acnes 10p 25
Connecticut (32)	13-0
Notre Dame	15-1
Mississippi State	17-0

3	Mississippi State	17-0	731
4	Louisville	18-0	721
5	Baylor	14-1	658
6	Tennessee	15-0	626
7	Texas	13-1	601
8	South Carolina	13-2	564
9	Oregon	15-2	559
10	Ohio State	15-2	522
11	Maryland	15-2	473
12	Florida State	14-2	399
13	Missouri	14-2	382
14	UCLA	11-4	368
15	West Virginia	14-2	363
16	Texas A&M	13-4	282
17	lowa	15-2	265
18	Duke	12-4	260
19	Rutgers	16-2	164
20	Michigan	13-4	154
21	Oregon State	11-4	148
22	Oklahoma State	12-3	143
23	Arizona State	13-3	123
24	Green Bay	12-2	102
25	South Florida	12-4	79

Other UK opps receiving votes: California 8, FGCU 4, Miami 4, Georgia 3

WEEK-BY-WEEK

	AA EEK-D	I-VVEEK
DATE	AP	COACHES
Preseason	RV	RV
Nov. 13/14	25	(no poll)
Nov. 20/21	22	RV
Nov. 27/28	20	22
Dec. 4/5	20	23
Dec. 11/12	RV	RV
Dec. 18/19	RV	RV
Dec. 25	NR	NR
Jan. 1/2	NR	NR
Jan. 8/9	NR	NR

BY THE BIG BLUE NUMBERS

13,225 Season-high attendance vs. Arizona State, 8th highest in school history	1
5,213 Average attendance for 2016-17, 14th nationally	5
792Number of wins in UK WBB history	7
280	2
250 Wins at UK for Matthew Mitchell	2
17Number of ranked teams UK had defeated under Matthew Mitchell	4
12	1
3 Consecutive NCAA Tournament appearances	8
2 Number of UK players selected in 2017 WNBA Draft	2

QUICK NOTES CONTINUED...

- The Wildcats have played eight games this season against teams that currently rank top 50 in the NCAA RPI with one top-50 win vs. No. 39 Washington State.
- In its last nine games, Kentucky has only allowed three teams (FGCU, UofL, TAMU) to score 70 or more
 points. Each of UK's last two opponents have been limited to 32% from the field or fewer.
- UK is in rebuilding mode this season after losing 33.6 of the it's 70.9 points scored from last season with the loss of All-America honorees Makayla Epps and Evelyn Akhator. UK lost 47.4% of its scoring, 42.0% of its rebounding, 49.7% of its made field goals, and 35.3% of its assists.
- The Wildcats are relying on five newcomers including four true freshmen to replace that production. The five newcomers are a part of a top-20 recruiting class last year by Mitchell and Co., but UK got thin in the post prior to the start of the season with the loss of Anyagaligbo.
- Kentucky entered the season with 11 of its 14 players having played only one season or less for the
 Wildcats. Rice, Murray, Morris are the only three that entered the season having played more than one
 season with the program. Cann, Hardin, Halsel, Poffenberger and Roper are in their second seasons,
 while the five newcomers and Anyagaligbo are in their first season.
- Maci Morris is listed day-to-day with a knee bone bruise sustained before the TAMU game.
- Morris is making her way up the all-time 3-point field goals made list at Kentucky. The native of Pineville, Ky., has hit 141 career 3s which ranks her seventh all-time in UK history. Morris needs 21 more to tie Jenny Pfeiffer (2003-07) for sixth all-time. Earlier this season, Morris hit nine straight 3 attempts, going 3-for-3 in the second half vs. Baylor, 2-for-2 vs. TTU and 4-for-her-first-4 vs. UE.
- Morris needs just 50 points to become the 33rd member of UK's 1,000-Point Club.
- Kentucky ranks top five in the league in fewest turnovers, three-point field goal percentage and fewest
 turnovers per game. UK ranks 23rd nationally and fourth in the league in fewest turnovers per game at
 12.8, while UK ranks 47th nationally and fourth in the SEC in 3-point field-goal percentage. The Wildcats
 have 699 total rebounds this season which ranks 34th nationally and sixth in the SEC. A complete list of
 UK's national and league rankings can be found on page 11.
- Kentucky is hitting 6.4 3s per game this season. If that hot shooting continues, the Wildcats are on pace for one of the best 3-point shooting seasons in program history. The 2012-13 team hit a program-record 240 3s. Last year, the Wildcats hit 169 3-pointers, which was sixth-most in program history.
- Kentucky started the season with a 6-0 record for the first time since the 2015-16 season when UK began the year 11-0. This was the fifth time UK started a season 6-0 under Mitchell and the ninth such start in program history.
- Matthew Mitchell became the all-time winningest head coach in Kentucky women's basketball history in March of 2013 with his 139th win at UK. The win at Florida was Mitchell's 250th at Kentucky. Including the storied history of the UK MBB program, he is the fifth Kentucky Basketball head coach to win 250 games with the Wildcats joining Adolph Rupp, Joe B Hall, Tubby Smith and John Calipari.
- Kentucky shined offensively at No. 19 Texas A&M, hitting 44.3 percent from the field and 38.9 percent from long range. It was the first time UK had scored 70 or more points since is win against Evansville.
 The TAMU game is the only loss this season where UK scored 65 or more points and shoot better than 40 percent from the field.
- UK has scored 80 or more points four time this season, including 100+ twice. The Wildcats have scored 100+ points 18 times under Matthew Mitchell with a 18-0 record in those games. This was the first time since 2013-14 that UK has scored 100+ points in at least two of its first nine games.
- All 13 eligible Wildcats this season have not only played but scored this season. That is the most players
 to score in a game for a UK team since 2012-13.
- The Wildcats showed their potential for an explosive offense in the season opener vs. Sacramento State
 by scoring a program-record 31 first-quarter points before breaking that record with 35 first-quarter
 points against Evansville. The 35 points scored is the most in any quarter for UK since the new four-quarter program was created in 2015-16.
- Conversely, against Gardner-Webb the Wildcats showed they can play some elite defense, limiting the Bulldogs to just 34 points in the game, including four points in both the second quarter and fourth quarter. GWU hit only one field goal in the fourth quarter.
- Junior forward Ogechi Anyagaligbo will miss the 2017-18 season due to sustaining a torn ACL in Kentucky's exhibition game vs. Southern Indiana. The loss leaves Kentucky with just one scholarship post player this season that is not a true freshmen.
- For the eighth straight year, UK began its season ranked or receiving votes inside in the USA Today/ Coaches' and AP Preseason Top 25, receiving votes in both listings. The Wildcats' highest ranking this season was No. 20 in the AP Top 25 and No. 23 in the USA Today/Coaches Top 25.

2017-18 SEC STANDINGS

Team	SEC	Pct.	All	Pct.
Mississippi State	4-0	1.000	18-0	1.000
Tennessee	3-1	.750	15-1	.937
Missouri	3-1	.750	15-2	.883
Georgia	3-1	.750	15-2	.883
South Carolina	3-1	.750	14-2	.875
Texas A&M	3-1	.750	14-4	.777
Alabama	3-1	.750	13-4	.764
LSU	2-2	.500	10-5	.666
Ole Miss	1-3	.250	11-6	.647
Auburn	1-3	.250	10-6	.625
Arkansas	1-3	.250	10-7	.588
KENTUCKY	1-3	.000	9-9	.500
Florida	0-4	.000	8-9	.470
Vanderbilt	0-4	.000	4-14	.222

- # Regular season co-champions
- ^ Tournament champions

QUICK FACTS

Location: Lexington, Ky. Founded: 1865 Enrollment: 30,000 Nickname: Wildcats

Colors: Blue (PMS 286) and White

Conference: Southeastern (Eastern Division) Arena: Memorial Coliseum (8,000)

Arena. Memoral Consealin (8,000)
President: Dr. Eli Capilouto
Athletics Director: Mitch Barnhart
Faculty Representative: Dr. Joseph L Fink III

COACHING STAFF

Head Coach: Matthew Mitchell

Assistant Coaches: Kyra Elzy, Niya Butts, Lin Dunn

MEDIA RELATIONS

Asst. Media Relations Dir./WBB Contact

Evan Crane 270-559-8120 · cell wesley.crane@uky.edu Twitter: @EvanCraneKy

Media Relations Assistant (No. 2 WBB Contact)

Karlie Kinneer 515-460-1285 · cell karlie.kinneer@uky.edu Twitter: @KarlieKinneer

WHO'S UP NEXT?



vs. South Carolina Sunday, Jan. 21 Noon ET Rupp Arena (23,000) SEC Network

UK WBB ON SOCIAL MEDIA

Kentucky women's basketball is one of the most popular programs on Twitter. UK's account ranks fourth nationally, while head coach Matthew Mitchell has the third-most followers among Division I women's basketball coaches.

@KentuckyWBB - 4th Nationally with 38,070 followers @UKCoachMitchell - 3rd Nationally with 33,706 followers

KENTUCKY'S RECORD WHEN...

ľ	(EN	rucky's	RECORD	WHE	:N
				ALL	SEC
		or tied at half	time	8-2 1-7	1-0 0-3
		at halftime O percent or h	igher	3-0	0-3
S	hoot 6	0 percent or h	igher	0-0	0-0
		ess than 50 per igher percenta		6-9 9-1	1-3 1-0
		wer percentag		0-8	0-3
		oot worse that		9-8	1-3
		oot 50 percent oot 60 percent		0-1 0-0	0-0 0-0
		ss than 60 poi		1-5	1-2
		or more poin		8-4	0-1
) or more poin) or more poin		7-1 4-0	0-1 0-0
S	core 90	or more poin	ts	2-0	0-0
		00 or more poi		2-0	0-0
		ore 30 or less p ore 40 or less p		0-0 2-0	0-0 0-0
C	pp. sco	ore 50 or less	ooints	2-0	0-0
		ore 60 or less p ore 70 or less p		6-1 9-7	1-1 1-2
		ore 80 or less p		9-8	1-3
		ore 60 or more		3-8	
		ore 70 or more ore 80 or more		1-4 0-2	0-1 0-0
		ore 90 or more		0-0	0-0
C	utrebo	ound or same a	s opponent	8-3	0-0
		ounded by opp fewer turnove		1-6 7-3	1-3 1-2
		same turnove		0-3	0-1
		more turnove		2-3	0-0
		single digit tu or more turn (2-1 1-1	0-1 0-1
F	orce 25	or more turn	overs	0-0	0-0
		or more 3-poi		8-4 1-4	1-1 0-2
		or fewer 3-poi ake 6 or more		2-6	1-1
C	opp. ma	ake 5 or fewer	3-pointers	7-3	
(iame d	ecided by 10 p ecided by 1-5	its or less:	2-4 1-2	1-1 1-1
		ecided by 6-10		0-1	0-0
G	ame d	ecided by 11-1	.5 pts:	0-3	0-2
		ecided by 16+ e games:	pts:	7-2 0-0	0-0 0-0
	elevise	d games:		8-9	1-3
		CN Extra C Network+		0-1 7-1	0-0 1-1
	Fo	x College Spor	ts Central	0-1	0-0
		PN PN2		0-0 0-0	0-0 0-0
	ES	PN3		0-1	0-0
		C Network c-12 Network		0-4 1-0	0-2 0-0
G		/s. AP ranked (opponents:	0-5	
0	ames y	s. AP Top 10		0-3	
0	ames i Sames f	following a lost ollowing a wir	S: 1:	2-7 6-2	1-3 0-0
Λ	∕lore po	pints in the pai	nt than opp.:	7-3	1-1
		oints in the paints in the pai		1-6 1-0	0-2 0-0
		oints off turno		8-0	0-0
		oints off turno		1-8 0-1	1-3 0-0
		oints off turno ench points the		7-5	1-2
		ench points th		2-3	0-1
		ench points as nd-chance poir		0-1 7-5	0-0 1-1
F	ewer 2	nd-chance poi	nts than opp.:	2-4	0-2
		nd-chance poir player scores		0-0 0-2	0-0 0-2
		players score		2-4	1-0
		K players score		3-1 2-2	0-1
		players score players score		2-2	0-0 0-0
S	ix UK p	layers score 1	0+:	0-0	0-0
		K players score		0-0 0-0	0-0 0-0
	n Mon	Cplayers score day:	101.	0-0	0-0
C	n Tues	day:		1-0	0-0
	on Wed On Thur	lnesday: 'sday:		1-0 2-4	0-0 1-1
C	n Frida	ay: ´		1-1	0-0
	n Satu			0-0	0-0
	on Sund Nove			4-4 6-1	0-2 0-0
	n Decei			2-5	0-1
	n Janua			1-2	1-2 0-0
	n Febru n Marc			0-0 0-0	0-0
	n April:			0-0	0-0

- Kentucky is 0-5 this season against ranked opponents. UK is scheduled to play five more games against teams either ranked or receiving votes in the national rankings.
- In 44 years of varsity women's basketball, Kentucky has 88 wins over ranked opponents, including 47 of those wins coming under Mitchell.
- UK will play three regular-season games inside Rupp Arena this year for the first time since the 2007-08 season when UK played five games inside the historic building. UK is 0-1 this season in Rupp Arena.

SERIES HISTORY VS. VANDERBILT

- Vanderbilt leads the all-time series in games played against Kentucky, 27-24.
- The Commodores own a 14-8 record in games played in Nashville. UK has won the last four meetings between the two teams in Nashville. This is the first meeting in Memorial Gymnasium between the two teams since UK earned a 71-55 victory on Feb. 14, 2016.
- Kentucky has won 11 of the last 12 meetings, including two straight. Vanderbilt's last win came in Memorial Coliseum on Jan. 28, 2016, 71-69.
- Matthew Mitchell is 12-4 against Vanderbilt as a head coach at Kentucky.

SCOUTING VANDERBILT

- Vanderbilt enters Monday's game looking for its first conference win of the season after a 0-4 start. The Commodores are 4-14 overall this season, including 2-7 at home. VU has lost four straight games with the last win coming Dec. 28 against Lipscomb, 92-82, in Memorial Gymnasium.
- The Commodores are averaging 69.5 points per game this season, while allowing opponents to score 79.7 points per game and hit 45.8 percent from the field. VU has a -5.2 rebounding margin and is averaging 18.1 turnovers per game. As a team, Vanderbilt is hitting 44.4 percent from the field, including 38.9 percent 3 and averaging 6.9 made 3s per game.
- Freshman guard Chelsie Hall is leading the Commodores with 13.8 points per game to go along with 45 assists and 19 steals. Senior guard Rachel Bell is hitting 41.3 percent (31-for-75) from long range this season and averaging 13.4 points per game, while fellow senior guard Christa Reed is averaging 8.9 points per game and is hitting 47.5 percent from the field. Sophomore guard Cierra Walker has hit a team-best 35 3s and also paces the team with 49 assists. Freshman forward Autumn Newby is the team's leading rebounder with 7.0 per game.

LAST TIME VS. VANDERBILT

- Kentucky defeated Vanderbilt, 71-63, in the team's lone meeting last season inside Memorial Coliseum
 on Feb. 5. Makayla Epps scored 23 points in the game, while UK also got great performances by Evelyn
 Akhator and Taylor Murray. Akhator had 20 points and grabbed eight rebounds, while Murray scored 18
 points, dished out seven assists and pulled down five rebounds.
- The Wildcats were able to get to the basket with great regularity in the game, scoring 42 points in the paint, compared to just 22 paint points for the Commodores. Vanderbilt did win the rebounding battle, 41-29, but the Commodores only had two more second-chance points than the Wildcats (12-10).
- Kentucky also used a half-court, trapping defense to force Vanderbilt into 21 turnovers, which turned into 14 Kentucky points. The Wildcats actually had more steals (11) than turnovers (10) in the game. Murray had five of Kentucky's steals, while Paige Poffenberger had three.
- Vanderbilt opened the fourth quarter by hitting consecutive three-pointers, cutting the Kentucky lead to 55-52. But the Wildcats answered with a 7-1 run that essentially put the game out of reach. VU's Kayla Overbeck led the Commodores with 19 points, while Christa Reed had 12.

2017-18 GAME NOTES

CATS OFFENSE LOOKING FOR CONSISTENCY

Kentucky's best offensive showings have come against Sacramento State and Evansville. The Wildcats scored a season-best 101 points against Sacramento State, including a then-program record 31 first-quarter points. That record was broken against Evansville as UK scored 35 first-quarter points. The 35 points vs. UE is the most points scored in a quarter for UK since going to the four-quarter format in 2015-16.

The Wildcats' scored 100 or more points in two of its first nine games, marking the first time UK has done that to start a season since 2013-14. This was only the second time under Matthew Mitchell that UK has scored 100+ twice in its first nine games. Kentucky has scored 100+ under Mitchell 18 times and sit 18-0 in those games.

Kentucky has hit 41.3% from the field or better in 11 games, including 50 percent from the field against Sacrament State, 56.4 percent from the field against Morehead State and a season-best 57.1 percent from the field against Evansville. For the season, UK is hitting 40.8 percent from the field.

MITCHELL'S DEFENSIVE FUNDAMENTALS WILL PLAY OFF IN LONG RUN

You don't have to spend too much time around Matthew Mitchell to understand his importance on defensive fundamentals. So far this season, the Wildcats have showed they aren't where they need to be but are improving every day. UK's best defensive performance came against Gardner-Webb, limiting the Running' Bulldogs to just 34 points on 14-of-55 shooting in a 72-34 win inside Memorial Coliseum. UK was also strong defensively against Marshall, limiting the Herd to just 29.8% from the field on 14-of-47 shooting. Marshall did not make a field goal in the fourth quarter. UK limited Tennessee Tech to just 33.3 percent from the field and posted a season-best 9 blocks.

In league play, Kentucky limited Tennessee to just 63 points, which was the lowest scoring total of the season for the Lady Vols, who entered the game averaging 88.3 points per game. Against Georgia, the Wildcats limited the Bulldogs to just 56 points on 27.8 percent shooting, forcing 18 turnovers. Only three (FGCU, UofL, TAMU) of UK's last nine opponents have scored 70 points or more while UK has limited each of its last two opponents (UGA, UF) to 32 percent shooting or lower.

WILDCATS NEED TO REGAIN MEMORIAL SHOOTING TOUCH

Kentucky's shooting woes have not been healed at home. Prior to its game against Cal, the Wildcats were shooting 48.7 percent from the field at home, including 43.1 percent from 3 and averaged 81.9 points per game. From the Cal game forward (Cal, UT and UGA), the Wildcats are shooting 26.1 percent from the field at home, including 25.4 percent from 3 and averaging just 47.7 points per game. UK was 6-1 at home prior to the Cal game with the lone loss coming to top-three ranked UofL, while the Cats are 0-3 since.

GUARDS TAKING CARE OF THE BALL

UK's guard have showed great ball control this season as Taylor Murray and Jaida Roper have combined to play 981 minutes over 18 games and only committed 61 turnovers while dishing out 109. Murray has played 578 minutes and has 28 turnovers, while Roper has played 403 minutes and has 33 turnovers. Murray has an assist-turnover ratio of 2.4, which ranks 46th nationally and fifth in the SEC. Roper has a 1.3 assist-turnover ratio. UK ranks 63rd nationally and seventh in the SEC in assist-turnover ratio at 1.06. Collectively, Murray and Roper - the two guards who run the point the most - have a combined assist-turnover ratio of 1.79. The national leader in team assist-turnover ratio is 1.78 (UCONN). Murray has five games this season without a turnover, while she has one or less in nine games.

ITS RAINING 3S

Kentucky returned 76.9% of its 3-point production from last season and a large part of that is due to junior guard Maci Morris and senior guard Makenzie Cann. Their strong shooting and the continued development of other players on the team has UK on pace for a monster season from long range.

Morris is 39-for-87 from 3 this season, which ranks fourth in the SEC in total 3s hit and 20th in the nation and second in the SEC in 3-point percentage at 44.8. Cann is 30-for-82 for 36.6 percent and has hit a 3 in every game but three this season. In all, eight Wildcats have hit a 3 this season.

The Wildcats are on pace to have one of the best 3-point shooting seasons in program history. Currently, UK has 115 made 3s through 18 games, averaging 6.4 3s per game. If that per game average continued through UK's 30 game regular-season schedule the Wildcats would hit 192 3-pointers. The school record for 3s made in a season is 240 by the 2012-13 team. UK has hit eight or more 3s in five games, including a season-best 11 against Baylor. Kentucky's 169 3-pointers made last season ranked sixth most in a season in UK history. The top six 3s hit in a season have all occurred under Matthew Mitchell.

YOUNG CATS LOOKING FOR IDENTITY AS SEC PLAY ARRIVES

Kentucky entered the season needing to replace nearly 50 percent of its scoring and rebounding and so far the young and inexperienced Cats are still looking for their identity. UK is trying to replace All-America honorees Makayla Epps and Evelyn Akhator, with five newcomers - including four true freshmen - who have shown major potential but not enough consistency yet. Epps and Akhator were responsible for 47.4% of UK's scoring, 42.0% of its rebounding, 49.7% of its made field goals, 23.1% of its made 3-pointers and 35.3% of its assists. Kentucky entered the season with 11 of its 14 players having played only one complete season or less for the Wildcats. Rice, Murray, Morris are the only three that entered the season having played more than one season with the program. Cann, Hardin, Halsel, Poffenberger and Roper are in their second seasons, while the five newcomers and Anyagaligbo are in their first season.

WILDCATS GET BACK IN THE WIN COLUMN AT FLORIDA

Kentucky used its defense and some clutch shooting to end an eight-game losing streak and get back in the win column with a 56-53 victory at Florida. The Wildcats shot 58.3 percent from the field in the fourth quarter and 51.8 percent in the second half to earn the win. Junior guard Taylor Murray scored a team-high 19 points with six rebounds going 8-fo-12 from the field, while junior guard Amanda Paschal went 5-of-8 from the field to score 12 points off the bench. The Wildcats had a 22-18 advantage in points in the paint, 13-9 advantage in second-chance points and 23-4 edge in bench points.

CATS TRYING TO GET OUT OF SHOOTING SLUMP

Prior to Kentucky's eight-game losing streak, the Wildcats were shooting 45.9 percent from the field, 40.9 percent from 3 and scoring 79.7 points per game. Those numbers dipped during the streak as the Cats shot 34.3 percent from the field, 29.1 percent from 3 and scored just 56.4 points per game.

Kentucky has hopefully started to get out of the slump against Texas A&M, shooting 44.3 percent from the field, 38.9 percent from 3 and scoring 70 points. It was the first time UK had scored 70 points since its win vs. Evansville and the best field-goal percentage since shooting 44.9 percent against Louisville. UK also shot 41.8 percent from the field against Florida, including 50 percent (6-of-12) from long range.

Starting with the game at Florida Gulf Coast and ending with its game vs. Georgia, the Wildcats played eight straight teams that had been/are ranked or receiving votes in the national rankings this season. UK's losses have come to teams that are having success this season with all eight teams currently having a winning record: Baylor (14-1), FGCU (15-3), Miami (Fla.) (11-6), Louisville (19-0), Cal (11-4), Middle Tennessee (9-7), Tennessee (15-1), Texas A&M (14-4) and Georgia (15-2). Kentucky is the only team in the league to play six non-conference road games.

COMEBACK CATS STRIKE IN PULLMAN

Kentucky erased a 11-point deficit in the second quarter to earn a hard-fought, come-from-behind victory at Washington State on Nov. 19. UK trailed by 11 with 3:26 left in the second quarter before Makenzie Cann hit three 3s in UK's next four possessions to help cut the lead to 35-34 at halftime. In the second half, junior Maci Morris answered the call scoring 17 points to power the Wildcats to the win. Cann ended the game with her first career double-double with 15 points and 10 rebounds, while Taylor Murray had 13 points, eight assists and seven rebounds. The 11-point comeback tied the 12th largest come-from-behind victory in 6 the Mitchell era at UK.

DOUBLE-DOUBLES

TAYLOR MURRAY: 3 CAREER (3 SEASON)

2017-18 (1)

18 points - 12 rebounds at Montana, 11-16-17 2016-17 (2)

11 points - 13 rebounds at LSU, 1-19-17 18 points - 13 rebounds at Missouri, 1-30-17

MACI MORRIS: 1 CAREER (1 SEASON)

2017-18 (1)

10 points, 10 rebounds vs. Gardner-Webb, 11-12-17

MAKENZIE CANN: 2 CAREER (2 SEASON)

2017-18 (3)

15 points, 10 rebounds at Wash. State, 11-19-17 15 points, 10 rebounds vs. Morehead St., 11-22-17

ALYSSA RICE: 2 CAREER (2 SEASON)

2017-18 (2)

19 points, 10 rebounds vs. Marshall, 11-26-17 11 points, 12 rebounds at Miami, 12-10-17

TATYANA WYATT: 1 CAREER (1 SEASON)

2017-18 (1)

20 points, 10 rebounds vs. Evansville, 12-5-17

CAREER 20-POINT GAMES

Maci N	lorris	6
29	vs. Arizona State	12/11/16
20	at Washington State	11/19/17
22	at Baylor	11/30/17
20	vs. Evansville	12/5/17
21	vs. Cal	12/21/17
22	at Texas A&M	1/4/18
Taylor	Murray	3
21	at Louisville	12/4/16
23	at Tennessee	1/1/17
29	at South Carolina	2/26/17
22	vs. Sacramento State	11/10/17
Maken	zie Cann	1
20	vs. New Hampshire	11/17/16
Tatyan	1	
20	vs. Evansville	12/5/17

MATTHEW MITCHELL ERA

MAI	IHEW	MII	LH	ELL	EKA
	(20	07-Pre	sent)		Tatal
Home Ga	mes				<u>Total</u> 152-33
Memori	al Coliseum				146-26
	ena				
	nes ites				
	es:				
	eason, non-				
Neutral					6-3
	ed teams in				
	nament urnament				
	r tied at hal				
Trailing a	t halftime				48-82
	percent or I s than 50 pe				
	her percent				
Shoot lov	ver percenta	age tha	n opp		64-91
Shooting	same perce	ntage a	as opp		2-2
	ots worse th				
	ots 50 perce ver than 60				
	or more poi				
Score 70	or more poi	nts			163-24
	or more poi				
	or more poi) or more po				
	es 30 or fev				
Opp. scor	es 40 or fev	ver poi	nts		18-0
	es 50 or fev				
	es 60 or fev es 70 or fev				
	es 80 or fev				
Opp. scor	es 60 or mo	re poii	nts		105-81
	es 70 or mo				
Opp. scor	res 80 or mo res 90 or mo	re poii	nts nts		5-29 2-9
Outrebou	inds or same	e as op	ponen	t	171-41
	inded by op				
	fewer turno				
Commits	same turno more turno	vers as vers th	an opi	o	45-44
	or more tur				
	or more 3-p				
	or fewer 3-p cided by 10				
	cided by 10 cided by 1-5				
	cided by 11-				
Game de	cided by 16-	+ pts: .			112-17
	games				
Games vs	s. ranked op	ponent	ts		161-77 47-58
	. top 10 ran				
	llowing a lo				
	llowing a wints in the pa				
	ints in the pa				
Same poi	nts in the pa	aint tha	an opp		9-10
More ber	nch points th	nan op	p		184-48
	nch points t				
	nch points a: d-chance po				
Fewer 2n	d-chance po	ints th	an op	p	64-45
Same 2nd	d-chance po	ints as	opp		19-8
	lay				
	lay esday				
	day				
	<i>/</i>				
	day				
	ny nber				
	ber				
In Januar	у				60-31
	ry				
, .p					

STARTING LINEUP RECORDS						
Team	F/G	С	G	G	G	Result
Sacramento St	Harrison	Rice	Cann	Murray	Morris	W, 101-70
Gardner-Webb	Harrison	Rice	Cann	Murray	Morris	W, 72-34
Montana	Harrison	Rice	Cann	Murray	Morris	W, 71-54
Wash. State	Harrison	Rice	Cann	Murray	Morris	W, 73-68
Morehead St.	Harrison	Rice	Cann	Murray	Morris	W, 86-53
Marshall	Harrison	Rice	Cann	Murray	Morris	W, 69-39
Baylor	McKinney	Rice	Cann	Murray	Morris	L, 63-90
Tenn. Tech	McKinney	Rice	Cann	Murray	Morris	W, 82-54
Evansville	McKinney	Rice	Cann	Murray	Morris	W, 100-62
FGCU	Wyatt	Rice	Cann	Murray	Morris	L, 70-64
Miami	Wyatt	Rice	Cann	Murray	Morris	L, 65-54
UofL	Roper	Rice	Cann	Murray	Morris	L, 87-63
Cal	McKinney	Rice	Cann	Murray	Morris	L, 62-52
MTSU	McKinney	Rice	Cann	Murray	Morris	L, 62-57
Tennessee	McKinney	Rice	Cann	Murray	Morris	L, 63-49
TAMU	Harrison	Rice	Cann	Murray	Morris	L, 74-70
Georgia	Harrison	Rice	Cann	Murray	Morris	L, 56-42
Florida	Wyatt	Rice	Cann	Murray	Morris	W, 56-53
Vandy						
S. Carolina						
Alabama						
Arkansas						
Auburn						
LSU						
Missouri						
Miss. State						
Arkansas						
S. Carolina						
Ole Miss						
Miss. State						
Record by Lineu	ıps:					
1.	Harrison	Rice	Cann	Murray	Morris	6-2
2.	McKinney	Rice	Cann	Murray	Morris	2-4
3.	Wyatt	Rice	Cann	Murray	Morris	1-2
4.	Roper	Rice	Cann	Murray	Morris	0-1
bold indicates last starting lineup used						

UK's defense came up big late in the game. After a jumper by Amanda Paschal with just over two minutes to go, Alyssa Rice got a big-time block and was fouled on the ensuing possession. After Rice made 1-of-2 from the free-throw line, Morris came up with a huge steal near midcourt and was fouled making both foul shots to give UK a three-point lead. Taylor Murray followed suit with a steal at midcourt again to give UK another possession. The Wildcats iced the game after two free throws from Cann with 7 seconds to go after a missed 3 by Washington State. Paschal was huge in the game, playing 15 minutes going 4-of-7 from the field for a career-best eight points. She also added three assists and three rebounds.

CATS PASS FIRST TRUE-ROAD TEST AT MONTANA

Matthew Mitchell got exactly what he wanted out of Kentucky's first true road test of the season: a victory and a test. After Montana took its only lead of the game in the second quarter and a loud crowd got into the game the Wildcats were staring down a tough road ahead. But after evening the score going into the break, UK outscored Montana 44-27 in the second half to earn the win. The road win was important for the Wildcats, who did not have success on the road early last season. Kentucky didn't earn its first true-road win last season until Jan. 12 against Alabama going 0-5 before that in true road tests.

TOP TO BOTTOM SCORING

With five newcomers on the squad Matthew Mitchell knew before the season started that depth was going to be to his advantage this season after having a short bench the past two years. With 13 eligible players on the team - including five that have played in their first career games this season - UK has shown it has a balanced scoring attack with all 13 players seeing playing time this season and scoring at least one point. Having 13 players score a point in a season is the most players to score at least one point in a season for the Wildcats since the 2012-13 season.

Kentucky has played nine or more players in every game but one, including 11 or more in eight games and 12 or more in five games. The bench has not only played key minutes, but scored key baskets. UK has had 10 or more players score a point in seven games, including 11 or more in three games. All five newcomers not only played in the season opener, but scored, helping UK win the bench point battle 36-11 against Sacramento State. UK also won the bench point battle 28-0 against GWU and 33-13 against Morehead State. UK had a season-high 46 bench points against Evansville.

UK's freshmen posts shined against Tennessee Tech as KeKe McKinney started and scored a season-best nine points with five rebounds, while Dorie Harrison and Tatyana Wyatt came off the bench. Harrison scored seven points and seven rebounds, while Wyatt had 12 points, three rebounds, three blocks and two assists. All five newcomers combined to play 70 minutes against Evansville, scoring 37 points. Wyatt paced the

TOP-10 HOME GAMES ATTENDANCES (! INCLUDES RUPP ARENA)

1.	23,705	Duke!	12/22/13
2.	22,075	Baylor!	11/17/14
3.	18,488	DePaul!	12/07/12
4.	17,150	Duke!	12/20/15
5.	14,508	Duke!	12/08/11
6.	14,425	Louisville!	12/10/15
7.	13,689	Tennessee!	01/26/06
8.	10,622	Old Dominion	02/05/83
9.	10,390	Rutgers!	01/12/80
10.	10,192	Louisville!	12/28/06

TOP-10 MEMORIAL COLISEUM ATTENDANCES

1.	10,622	Old Dominion	02/06/83
2.	8,429	Tennessee	01/29/04
3.	8,223	Auburn	02/18/83
4.	8,200	Tennessee	02/09/83
5.	8,130	Tennessee	01/23/00
6.	7,965	Tennessee	03/03/13
7.	7,963	Louisville	12/11/13
8.	7,961	Tennessee	01/12/12
9.	7,951	Louisville	12/04/11
10.	7,888	Florida	01/22/12

HOME COURT WINNING STREAKS (INCLUDES RUPP ARENA)

	Games	Began	Ended
1.	34	Feb. 13, 2011	Feb. 3, 2013
2	30	Feb. 12, 1980	Jan. 31, 1982
3.	25	March 19, 2009	Jan. 9, 2010
4.	19	Feb. 23, 1982	Feb. 9, 1983
5.	14	Jan. 31, 1990	Jan. 27, 1991
6.	13	Jan. 30, 1984	Jan. 13, 1985
	13	March 2, 2014	Jan. 29, 2015
8.	11	Feb. 7, 1987	Jan. 7, 1988
	11	Feb. 10, 1979	Feb. 2, 1980
10.	. 10	Nov. 19, 2004	Jan. 27, 2005

KENTUCKY ATTENDANCE AVERAGES LAST 13 YEARS

Year	Total	(Games) Rank	Avg. PG
2003-04	72,533	(14 games) 16th	5,182
2004-05	90,663	(19 games) 20th	4,772
2005-06	77,411	(15 games) 20th	5,161
2006-07	87,943	(15 games) 13th	5,863
2007-08	85,769	(18 games) 23rd	4,756
2008-09	75,194	(17 games) 21st	4,423
2009-10	95,615	(17 games) 14th	5,624
2010-11	95,453	(15 games) 11th	6,364
2011-12	113,068	(18 games) 13th	6,282
2012-13	104,447	(17 games) 11th	6,144
2013-14	121,089*	(18 games) 9th	6,727*
2014-15	108,436	(17 games) 8th	6,379
2015-16	116,164	(18 games) 8th	6,454
2016-17	104,252	(20 games) 14th	5,213
* - SCHOO	L RECORD		



Memorial Coliseum (8,000)

- The Cats own a 436-155 (.737) overall in the historic building, including a 146-26 (.848) mark under head coach Matthew Mitchell.
- UK is 132-20 (.868) at home over the last nine seasons (including 7 games in Rupp Arena).
- The Cats have ranked in the top 25 nationally, and in the SEC's top four, in average attendance 14 straight seasons. UK ranked 14th nationally in average attendance with 5,213 fans per game last year.
- UK's 13-game home winning streak (the sixth-longest in school history) was snapped on Jan. 29, 2015 vs. Tennessee.



Rupp Arena (23,000)

- The Cats are 25-16 all-time in Rupp Arena (.609), including a 6-8 mark under Matthew Mitchell. (NOTE: UK's game against Washington in the 2016 Sweet 16 did not count as a home game, but does count in UK's record in the all-time building.)
- The second-highest attendance mark in school history was set on Nov. 17, 2014 when 22,075 fans witnessed UK's upset of No. 8/9 Baylor, 74-64.
- For the first time since the women's basketball Final Four in 1986, Rupp Arena and the University of Kentucky have been selected to host the NCAA regional tournament in 2016, 2017 and 2018 for women's basketball.
- Kentucky will play three games in Rupp Arena this season, squaring off against SEC foes South Carolina, LSU and Tennessee.

2016-17 NATIONAL 2016-17 NATIONAL AVERAGE ATTENDANCE **TOTAL ATTENDANCE** Total Games Total Team Avg Avg Games So. Carolina 196,431 12,277 16 So. Carolina 196,431 12,277 Tennessee 146,948 9,184 16 3. Iowa State 173,018 9.106 19 2. Iowa State 173,018 9,106 19 4. **UConn** 142,213 8,888 16 3. Louisville 165,115 8,256 20 5. Louisville 165,115 8,256 20 4. 9,184 Tennessee 146,948 16 6. Notre Dame 137.764 17 8.104 6,641 Miss. St. 86,328 13 5. **UConn** 8,888 142,213 16 8. Michigan St. 84.152 6.011 14 6. Notre Dame 137,8+5 8,104 17 9. Purdue 89,099 5.940 15 10. Baylor 106,812 5,934 18 7. 5,934 **Baylor** 106,812 18 Maryland 11. 97,497 5,735 17 5,213 20 8. Kentucky 104,252 84,266 15 12. Gonzaga 5,618 93.921 Maryland 97,497 5,735 17 Ohio St. 5.218 18 13. 14. Kentucky 104,252 5,213 20 Ohio State 93.921 5.218 18 15. Kansas St. 92,454 5,136

MEDIA REQUESTS

CREDENTIAL REQUESTS

Requests for media credentials and parking passes for 2017-18 Kentucky WBB home games should be made to Evan Crane at wesley.crane@uky.edu. Requests for UK away games should go to the media relations office of the home team.

UK WEBSITE -- UKATHLETICS.COM

Visit the official University of Kentucky Athletics web site at ukathletics.com. The official Southeastern Conference web site is secsports. com. A more interactive web site can be found at kentuckywomensbasketball.com.

GET LIVE STATS ON YOUR LAPTOP!

The University of Kentucky has partnered with StatBroadcast Systems to provide stats technologies, namely its StatMonitr wireless stat monitors and online media stats, at Kentucky home women's basketball games this season.

To access live game stats on your personal laptop, go to: http://kentucky.statbroadcast.com.

UK MEDIA CONFERENCE

Each game week in the UK Media Room head coach Matthew Mitchell will hold a press conference to discuss the upcoming game. Selected players are available following the press conference. Check with UK media relations for exact times and dates. Selected quotes from the media conference are available via ukathletics.com.

WEEKDAY INTERVIEWS

Interview Policies-General — All interviews with Kentucky women's basketball players or staff members must be arranged through the Media Relations office. Media should never contact a player or coach directly. In accordance with NCAA time management legislation, player interview requests must be submitted by Sunday at noon for the following week. Team locker rooms, and other team quarters are private team areas. Media members are not permitted in these areas unless accompanied by appropriate University personnel.

POST GAME INTERVIEWS

The visiting team coach and select players will be available in the Memorial Coliseum media room following a 10-minute cooling off period. UK's Matthew Mitchell will follow the visiting coach and UK players will be last. A member of the UK Media Relations staff will solicit media requests for players at the final media timeout. After the game, those players will be escorted to the interview area along with their coaches by a member of that school's media relations office as well as a representative of UK Media Relations. Quotes will be available for all working media in the UK Media Relations Office and on the official UK web site, ukathletics.com.

PRACTICE SCHEDULE

Practice usually runs from 3:30 - 6 p.m. ET in the Joe Craft Center. Practices are open to the media. However, we ask you to please call in advance due to changing practice schedules during the season. Contact Evan Crane for further information.

squad with her first career double-double, earning 20 points with 10 rebounds.

UK had a 23-4 edge in bench points against Florida, including 12 from Amanda Paschal and seven from Dorie Harrison.

SPECIALTY STATS GIVING UK THE EDGE

Kentucky's success the past few seasons could be attributed to its success in the specialty stats. Below is a look at how the Wildcats have used these typically very important stats to their advantage:

Points in the Paint UK 518, Opps. 476
Points off Turnovers UK 273, Opps. 227
Second-Chance Points UK 324, Opps. 154
Fast Break Points UK 68, Opps. 59
Bench Points UK 389, Opps. 227

CATS VS. RANKED TEAMS

Kentucky is 0-5 this season against teams either ranked or receiving votes in the national listings, falling at No. 9 Baylor 90-63, before a 87-63 setback to No. 3/4 Louisville, 62-52 loss to No. 24 Cal, 63-49 loss to No. 7 Tennessee and 74-70 loss at No. 19 Texas A&M. UK does have a win against Washington State, who was receiving votes in the Preseason AP Top 25 and is currently top 40 in the NCAA RPI.

In order to be one of the nation's best, you have to play against the nation's best. In 2016-17, Kentucky was 3-7 against ranked opponents with wins against then-No. 14 Miami (Fla.), then-No. 12 Oklahoma and then-No. 3 Mississippi State. In 44 years of varsity women's basketball, Kentucky has 88 wins over ranked opponents, including 47 of those wins coming under Matthew Mitchell.

TOUGH SCHEDULE CONTINUES

UK will have a chance to earn wins against highly ranked teams as it has six more games against teams either ranked or receiving votes in either poll, including four coming against top-10 teams. In the AP Top 25, UK is scheduled to play vs. No. 4 Mississippi State (twice), No. 9 South Carolina (twice), No. 12 Missouri and LSU, who is receiving votes.

In the Coaches' Top 25, UK will play No. 3 Mississippi State (twice), No. 8 South Carolina (twice) and No. 13 Missouri.

RICE LOOKING TO END CAREER WITH BEST SEASON

Senior post Alyssa Rice is having her best season as a Wildcat so far in 2017-18. The native of Reynoldsburg, Ohio, has five or more rebounds in 15 games, including 12 games of seven or more rebounds. Rice has two double-doubles this season with a career-high 19 points and 10 rebounds against Marshall before a career-high 12 rebounds and 11 points at Miami (Fla.) Offensively, she is hitting 48.0 percent from the field and has scored seven or more points in 11 games. Against Marshall, Rice shot a career best 72.7 percent from the field in games of five or more field goal attempts.

In the season opener vs. Sacramento State, Rice had four points and seven rebounds with a block. She followed that with a team-best 11 points against Gardner-Webb with eight rebounds and two blocks. Rice had a near double-double against Montana and Wash. State with 8 points, 9 rebounds vs. the Griz before 9 points and 8 rebounds vs. the Cougars.

The native of Reynoldsburg, Ohio, has played in 111 career games with 61 career starts, averaging 4.0 points per game and 3.9 rebounds per game throughout her career. So far this season, Rice is averaging 7.9 points and 7.2 rebounds per game.

MITCHELL IN THE SEC

SEC Record Under Mitchell: 103-57 (.643) Home: 59-21 Away: 44-36

SEC Standings in the Mitchell Era:

2008: 4th (8-6) 4-3 (H) - 4-3 (A) 2009: 10th (5-9) 3-4 (H) - 2-5 (A) 2010: 2nd (11-5) 8-0 (H) - 3-5 (A) 2011: 2nd (11-5) 6-2 (H) - 5-3 (A) 2012: 1st (13-3) 8-0 (H) - 5-3 (A) 2013: 2nd (13-3) 7-1 (H) - 6-2 (A) 2014: 4th (10-6) 5-3 (H) - 5-3 (A) 2015: t4th (10-6) 6-2 (H) - 4-4 (A) 2016: t4th (10-6) 6-2 (H) - 4-4 (A) 2017: t3rd (11-5) 6-2 (H) - 5-3 (A) 2018: T9th (1-3) 0-2 (H) - 1-1 (A)

SEC Championships: 2012

SEC Coach of the Year: 2010, 2012

SEC Player of the Year:

Victoria Dunlap: 2010 and 2011 A'dia Mathies: 2012 and 2013

SEC Freshman of the Year:

A'dia Mathies: 2010 Bria Goss: 2012

SEC Defensive Player of the Year:

Victoria Dunlap: 2011

SEC 6th Woman of the Year:

Keyla Snowden: 2012 (Co-player) Jen O'Neill: 2015 and 2014 (Co-player)

All-SEC First Team Members:

Victoria Dunlap: 2010 and 2011 A'dia Mathies: 2012 and 2013 DeNesha Stallworth: 2013

Makayla Epps: 2015 and 2016 and 2017

Evelyn Akhator: 2017

All-SEC Second Team Members:

Sarah Elliott: 2008 Samantha Mahoney: 2008 Victoria Dunlap: 2009 Eleia Roddy: 2009 A'dia Mathies: 2010 Samarie Walker: 2013

Jennifer O'Neill: 2014 and 2015 DeNesha Stallworth: 2014 Janee Thompson: 2016 Evelyn Akhator: 2016

All-SEC Freshman Team:

Victoria Dunlap: 2008 Amber Smith: 2008 A'dia Mathies: 2010 Bernisha Pinkett: 2011 Bria Goss: 2012 Linnae Harper: 2014 Alexis Jennings: 2015 Maci Morris: 2016

SEC All-Defensive Team:

Victoria Dunlap: 2010 and 2011 A'dia Mathies: 2011 and 2012 Samarie Walker: 2013 Linnae Harper: 2015

2017-18 HONORS

Taylor Murray

• Preseason All-SEC Second Team by league coaches

Alyssa Rice

- SEC WBB Leadership Council Chair
- SEC Representative for NCAA Competition Committee
- Lisa Leslie Award Watch List

MITCHELL TOP 10 SEC WINS

Kentucky women's basketball head coach Matthew Mitchell has had a great tenure with the Wildcats and earned 102 career wins in Southeastern Conference play. That win total ranks him second amongst active coaches in the league in career SEC head coaching wins and 10th all-time. An updated career win list is below.

- 1. 306 Pat Summitt, Tennessee
- 2. 273 Andy Landers, Georgia
- 3. 141 Van Chancellor, Ole Miss/LSU (100 - Ole Miss / 41 - LSU)
- 4. 139 Joe Ciampi, Auburn
- 5. 132 Sue Gunter, LSU
- 6. 120 Sharon Fanning, Kentucky/Miss. State (29 - Kentucky / 96 - Mississippi State)
- 7. 115 Melanie Balcomb, Vanderbilt
- 8. 113 Carol Ross, Florida/Ole Miss (84 - Florida / 29 - Ole Miss)
- 9. 111 Gary Blair, A&M/Arkansas* (54 - A&M / 54 - Arkansas)

10. 103 - MATTHEW MITCHELL, KENTUCKY*

- 11. 100 Dawn Staley, South Carolina*
- 12. 96 Rick Moody, Alabama
- * denotes active coach

COMEBACK CATS

The Cats are 95-59 (.616) in "close games" (games decided by 10 points or fewer) under Matthew Mitchell. UK is 1-0 in close games this season, including a come-from-behind win at Washington State.

BIGGEST COMEBACKS

7.

9.

- Miami (Ohio), 53-34, 16:27 in second half, (won, 77-71) 11/21/00 1. -19
- 2. -18 Miami (Ohio), 14:35 in second half, (won, 108-102, OT) 12/21/02
 - MTSU, 31-13, 3:54 in first half (also down 46-29, 14:29 in 2nd half) (won, 68-66) 1/8/89 -18
- 4. -17 Oregon State, 38-21, 2:29 in first half (won 73-70) 11/25/04
 - -17 WKU, 30-47, 17:09 in second half, (won 76-63) 12/22/03
 - -17 Villanova, 19-2, 11:52 in first half (won 63-54) 12/29/96
 - -16 Louisville, 32-16, 6:44 in first half (won 77-68) 12/7/14
 - South Carolina, 30-46 in second half, (won, 78-74) 2/14/13 -16

 - Vanderbilt, 53-37, 11:19 in second half (won, 74-68) 1/6/89 -16
 - -16 Ole Miss, 24-8, 6:51 in first half (won, 69-61) 2/8/07
- 11. -15 Mississippi State, 54-39, 15:18 in second half (won, 76-67) 3/6/15
- 12. -14 Baylor, 40-26, 18:31 in the second half (won, 74-64) 11/17/14
 - Louisville, 21-7, 11:16 in first half (won 69-64) 12/1/13 -14
 - -14 Louisville, 35-21, 15:08 in second half (won, 48-47) 2/2/12
 - -14 Florida, 20-6, 12:46 in first half (won, 71-67) 3/2/12
 - Mississippi St., 40-26, 18:52 in second half, (won, 76-65) 3/6/10 -14
 - -14 Xavier, 40-26, 18:49 in second half (won, 67-62) 3/24/05
 - -14 Toledo, 32-18, 5:43 in second half (won, 85-76) 3/24/90
 - -14 Auburn, 22-8, 8:36 in first half (won 91-90 2OT) 2/2/86

BIGGEST COMEBACKS IN THE MITCHELL ERA

- Louisville, 32-16, 6:44 in first half (won 77-68) 12/7/14 1. -16
 - -16 South Carolina, 30-46 in second half, (won, 78-74) 2/14/13
- 3. Mississippi State, 54-39, 15:18 in second half (won, 76-67) 3/6/15 -15
- 4. -14 Baylor, 40-26, 18:31 in the second half (won, 74-64) 11/17/14
 - - -14 Louisville, 21-7, 11:16 in first half (won 69-64) 12/1/13
 - -14 Louisville, 35-21, 15:08 in second half, (won, 48-47) 12/2/12
 - -14 Florida, 20-6, 12:46 in first half, (won, 71-67) 3/2/12
 - Mississippi St., 40-26, 18:52 in second half, (won, 76-65) 3/6/10 -14
- -13 Auburn, 25-12, 9:52 in first half, (won, 73-71) 1/19/14 10.
 - Arizona State, 37-25, 5:01 in second half, (won, 68-64ot) 11/15/15 -12
 - -12 Cincinnati, 18-6, 13:18 in first half, (won, 58-55) 11/17/08
- 12. -11 Washington State, 30-19, 3:26 in second quarter, (won, 73-68), 11/17/19
 - -11 Middle Tenn., 52-41, 15:41 in second half, (won 81-72) 12/29/10
 - -11 Ole Miss, 36-25, 00:27 in first half, (won 74-68) 1/27/11
 - -11 Middle Tenn., 23-12, 9:54 in first half (won, 68-66 OT) 3/21/08
 - -11 Arkansas, 30-19 in first half (won, 80-74 OT) 2/7/13
 - DePaul, 21-10 in first half (won, 96-85) 12/12/13 -11

MURRAY IS UK'S ALL-EVERYTHING PLAYER

Taylor Murray showed everyone last season that she is a special player and needs to continue to improve her consistency for the Wildcats to be successful. The junior started strong and seems to have found her old self after leading UK with 19 points and six rebounds at Florida. Murray is averaging 10.1 points per game and 5.2 rebounds per game. Murray has led Kentucky in scoring four times, rebounding three times, assists 12 times, steals 13 times and blocked shots twice. Her overall stat lines show her versatility and impact on the

Murray led all scorers with 22 points, adding five rebounds and three assists vs. Sacramento State in the season opener. She went 8-of-12 from the field. 1-of-3 from 3 and 5-of-5 from the free-throw line in the game. Murray posted her third career double-double at Montana with 18 points and 12 rebounds and followed that performance by flirting with a triple-double at Washington State with 13 points, eight assists and seven rebounds. Murray had 10 points, six rebounds and five assists at Baylor and an impressive 19 points and seven rebounds against FGCU.

Murray was brilliant against Florida, scoring 19 points on 8-of-12 shooting including 2-of-2 from long range. The guard no doubt gained confidence in the game evidence by hitting a huge 3 with :54 left in the game to put Kentucky on top 54-49 and secure the win.

"MA-MO" TURNING INTO LETHAL WEAPON

Junior Maci Morris - known by her teammates as "Ma-Mo" - knew she was going to have to increase her game overall to be the player that she and the staff wanted her to be this season. She's done just that by leading Kentucky in scoring with 15.4 points per game. Morris is also averaging 4.3 rebounds per game and has hit a team-best 39 3s this season.

The guard has scored in double figures in every game but three this season (the last two due to limited minutes due to injury). Morris really got her offense 10° going in the second half vs. Washington State where she scored 17 points in

the second half only, hitting three 3s. She followed that with 19 points and five 3s against Morehead State. Against Marshall, Morris hit three 3s to score 15 points with two assists and two steals. Morris really shined against Baylor, scoring a game-high 22 points with five rebounds and hit five 3s. She led UK in scoring again vs. Tennessee Tech with 16 points, 6 rebounds and three blocked shots. Against Evansville, Morris was lights off from the floor going 8-of-9 from the field, including 4-of-5 from 3 for 20 points and three assists. She tied her season high with 22 points at Texas A&M going 9-of-18 from the field with three rebounds and four assists.

Morris recently hit nine straight 3-point attempts after going 3-for-3 in the second half vs. Baylor, 2-for-2 vs. Tennessee Tech and hit her first four tries against Evansville.

Morris has been rebounding better and defending better this season evidence by her first career double-double against Gardner-Webb with 10 points and 10 rebounds. She also ranks second on the team in steals and blocks.

Morris only played 21 minutes against Georgia and 20 minutes at Florida due to a bruised knee she sustained in practice. She is listed day-to-day.

MORRIS TOP 10 ALL-TIME IN CAREER 3S

Maci Morris is making her way up the all-time 3-point field goals made list at Kentucky. The native of Pineville, Ky., has hit 141 career 3s which ranks her seventh all-time in UK history. Morris needs 21 more to tie Jenny Pfeiffer (2003-07) for sixth all-time. So far this season, Morris is 39-of-87 (.448) from long range. She has hit three+ 3s eight times, including five or more 3s twice.

Morris is only the second player in school history to have 100 or more 3s made at the conclusion of their true sophomore season.

MORRIS NEARING 1,000 POINT CLUB

Maci Morris is just 50 points away from being the 33rd player in program history to score 1,000 career points. Currently, Morris has 950 points. She needs 73 points to tie Sandy Harding for 32nd all-time with 1,023 points.

IF ANYONE CAN - MAKENZIE CANN - CAN

Last year, due to Kentucky's lack of depth in the post, Makenzie Cann had to play in more of a four position in the post when on the floor. And although she excelled by having a great season, she is much more comfortable this season having more flexibility to play around the perimeter.

Cann, who has started every game this season, was huge for the Wildcats in the early going. She is averaging 7.7 points per game and 3.6 rebounds per game while sitting second with 30 made 3s. Cann has two double-doubles this season with 15 points and 10 rebounds each against Washington State and Morehead State.

ROPER FITTING RIGHT IN FROM THE START

Watch the Kentucky women's basketball team huddle together right before time expires on the 60-minute pregame clock and you will see guard Jaida Roper in the middle of the huddle getting her teammates pumped up for the game. That is just how the fiery guard operates, never shy and always looking to encourage her teammates. That mentality has spilled over to her on-court development.

The native of Memphis, Tenn., played in 32 games last season with two starts. She started her sophomore season strong by scoring a career-high nine points with three assists vs. Sacramento State. Roper was 3-for-6 form the field, 1-for-2 from 3 and 2-for-2 from the free-throw line. She followed by breaking that career high with 10 points and two assists against GWU in 25 minutes. Roper recorded her third straight career game at Montana with 14 points, five rebounds and three assists, making several key shots late in the shot clock.

Roper is currently averaging 7.4 points per game while sitting second on the team with 42 assists. Roper had five assists and five rebounds against Marshall before 12 points and one assist against Baylor. She had an impressive line vs. Tennessee Tech with seven points, six assists and four rebounds before 10 points and six assists against Evansville. Roper did not play at Miami (coach's decision) but started her first game of the season against Louisville.

MITCHELL CALLS JESSICA HARDIN A "GODSEND"

Matthew Mitchell has not shied away on his feelings about redshirt senior and Bellarmine transfer Jessica Hardin. The guard started her college career at Division II Bellarmine before transferring to UK academically. The native of Monticello, Ky., played intramural basketball for several years before trying out for the team in the summer of 2016 and being awarded a scholarship. Hardin played in 16 games, averaging 12.3 minutes per game with 3.1 points per game last season. She hit 12-of-33 from 3 and 15-of-52 overall. Hardin missed the first 13 SEC games as she went through concussion protocol. She returned vs. Florida, playing three minutes and hitting a 3. Mitchell calls Hardin, who came into the program at a time of upheaval, a "Godsend".

ANYAGALIGBO TO MISS 2017-18 DUE TO INJURY

Junior forward Ogechi Anyagaligbo will miss the 2017-18 season due to sustaining a torn ACL in Kentucky's exhibition game vs. Southern Indiana. Anyagaligbo, who missed the 2016-17 season due to NCAA Transfer rules, was expected to add depth in the post this season. She transfer to UK in the summer of 2016 after being named the America East Conference Rookie of the Year following her freshman season at Stony Brook. Anyagaligbo had successful surgery to repair her torn ACL on, Nov.

MURRAY NAMED PRESEASON ALL-SEC 2ND TEAM BY SEC COACHES

Junior guard Taylor Murray was tabbed to the Preseason All-Southeastern Conference Second Team by league coaches. Murray earned the honor due to her impressive sophomore season where she started all 30 games she played and averaged 12.2 points per game while leading the Wildcats with 3.9 assists per game. She has lived up the expectations, averaging 10.1 points per game this season while leading UK in assists and steals and sitting second with 5.2 rebounds per game.

RICE ON NCAA D1 WBB COMPETITION COMMITTEE

Alyssa Rice has been appointed to represent the Southeastern Conference on the NCAA Division I Women's Basketball Competition Committee. Her term begins immediately and continues through June 30, 2018. The NCAA Division I Women's Basketball Oversight Competition Committee is comprised of 12 members and is responsible for reviewing specific areas, and as appropriate, develop and recommend strategic principles in order to maintain the women's college basketball game true to its original rules, playable, watchable, popular and relevant. The committee reviews the areas of student-athlete health and safety, sportsmanship, integrity, game operations, game presentation, technology, and statistical trends.

RICE NAMED CHAIR OF SEC LEADERSHIP COUNCIL

Alyssa Rice has been named by her peers in the league as the chair of the 2017-18 Southeastern Conference Women's Basketball Leadership Council. The SEC Basketball Leadership Council met in September in Birmingham with each men's and women's basketball program sending one representative. Rice was selected by the women's council as the chair and will represent the SEC as an SEC autonomy representative during the NCAA Convention in January. She will also attend a portion of the SEC Spring Meetings in May, and potentially the SEC Athletics Directors meeting in March. In 2016, the SEC introduced new Student-Athlete Leadership Councils in the sports of football and men's and women's basketball in which, in addition to the conference's longstanding Student-Athlete Advisory Council (SAAC), provide student-athletes with additional opportunities to engage with campus leaders and conference office staff.

RICE ON LISA LESLIE AWARD WATCH LIST

The Naismith Memorial Basketball Hall of Fame and the Women's Basketball Coaches Association announced Alyssa Rice as one of 20 watch list candidates for the 2018 Lisa Leslie Award. Named after the three-time All-American and 1994 National Player of the Year, the annual award in its inaugural year recognizes the top centers in women's NCAA Division I college basketball.

WILDCATS PICKED TO FINISH SIXTH IN SEC

The Southeastern Conference announced its Preseason Coaches Poll on Nov. 1, as voted by league coaches and Kentucky was picked to finish sixth in the league, while 2017 SEC champion South Carolina was tabbed as the top team in the conference. The complete poll and number of votes for each team is as follows: 1. South Carolina; 2. Mississippi State; 3. Missouri; 4. Texas A&M; 5. Tennessee; 6. Kentucky; 7. LSU; 8. Georgia; 9. Alabama; 10. Vanderbilt; 11. Auburn; 12. Ole Miss; 13. Florida; 14. Arkansas

UK IN THE SEC/NCAA STATS

	LC/	יערא ב	בואו
Team (as	of Jan.	12, 2018)	
Category	NCAA	SEC	Stat
Ast/TO Ratio	63	7	1.06
Assists	86	9	246
Assists/game	160	10	13.7
Blocks	70	8	69
Blocks/game	111	8	3.8
Fewest Fouls	296	13	311
Fewest TOs	83	5	231
FG%	154	11	40.8
FG% defense	107	7	38.4
FT Attempts	121	8	295
FT Made	123	9	205
FT%	171	7	69.5
Personal Fouls/game	175	9	17.3
Rebound margin	99	9	3.8
Rebounds	34	6	699
Rebounds/game	146	10	38.8
Scoring Defense	108	8	62.0
Scoring Margin	104	10	6.0
Scoring Offense	136	12	68.0
Steals	207	1	113
Steals/game	257	11	6.3
3FG% defense	212	9	32.2
3FG attempts	124	7	317
3FG made	76	6	115
3FG/game	137	7	6.4
3FG%	47	4	36.3
	102	8	2.11
TO margin TOs Forced	247	9	14.94
	247	4	12.8
TOs/game			
W-L%	179	12	50.0
ı	ndividu	al	
Category	NCAA	SEC	Stat
Ast-TO ratio- Murray	46	5	2.39
Assists- Murray	123	 8	67
Assists/game - Murra		13	3.7
Blocks/game- Rice	231	13	1.11
FG Attempts-Morris		12	
	110		222
FG Made- Morris	74 150	6 9	104
FG%- Morris	94	9	46.8
Final pts- Morris			278
FT%- Murray	54	5	84.9
Minutes- Murray	72	4	578:00
Pts/game- Morris	180	16	15.4
Rebounds- Rice	114	10	130
Rebs/game- Rice	229	14	7.2
Steals- Murray	89	6	37
Steals/game- Murray		8	2.06
3FG Made- Morris	94	4	39
3FG/game- Morris	171	5	2.17
3FG%- Morris	20	2	44.8

STAT SUPERLATIVES

Here are some UK career statistical superlatives among current players:

Most Games Played:

111 Alyssa Rice

Most Games Started:

84 by Maci Morris

Consecutive Games Started:

84 by Maci Morris

Games with Double-Figure Scoring:

	2017-18	Career
Maci Morris	15	53
Taylor Murray	8	35
Jaida Roper	6	6
Tatyana Wyatt	6	6
Makenzie Čann	7	13
Alyssa Rice	7	10
Jessica Hardin	0	1
Dorie Harrison	1	1
Amanda Paschal	2	2

Current Streak of Consecutive Games with **Double-Figure Scoring:**

1 by Taylor Murray

1 by Amanda Paschal

Games with Double-Figure Rebounding:

		2017-18	Career
٨	Nakenzie Cann	3	3
Α	llyssa Rice	3	3
Т	aylor Murray	1	3
٨	/laci Morris	1	1
Т	atyana Wyatt	1	1

Consecutive Games with Double-Figure Rebounding:

Games with a Double-Double: 0017 10

	2017-18	Career
Makenzie Cann	2	2
Alyssa Rice	2	2
Taylor Murray	1	3
Maci Morris	1	1
Tatyana Wyatt	1	1

Consecutive Games with Double-Double:

40-point games: n/a	2017-18	Career
30-point games: n/a	2017-18	Career
20-point games:	2017-18	Career
Maci Morris	5	6
Taylor Murray	1	4
Makenzie Cann	0	1
Tatyana Wyatt	1	1

Consecutive 20-point games:

Consecutive Games with a 3-pointer:

- 4 by Makenzie Cann
- 1 by Taylor Murray
- 1 by Amanda Paschal
- 1 by Jaida Roper

Consecutive Games with at least one steal:

- 7 by Taylor Murray
- 2 by Maci Morris
- 1 by Amanda Paschal

NEWCOMERS TO ADD DEPTH IN 2017-18

Through its success in 2016-17 the Wildcats battled depth only regularly playing seven players. That appears to be fixed heading into 2017-18 as the Wildcats' roster is 13 deep and Coach Mitchell believes he will have all the depth he needs to be successful. Part of that fix is the emergence of five newcomers.

Kentucky's five newcomers are getting some quality time on the floor early this season. The five have combined to play 1,051 minutes so far this season with Harrison, McKinney and Wyatt all earning starts. All five newcomers played and scored in UK's season opener.

UK added junior college transfer Amanda Paschal, who won a national championship at Gulf Coast State College her freshman season before sitting out last year due to injury. Kentucky also adds four true freshmen who were stars in high school in Dorie Harrison (6-2, F/C, Nashville, Tenn.), KeKe McKinney (6-1, G/F, Knoxville, Tenn.), Kameron Roach (5-6, G, Hopkins, S.C.) and Tatyana Wyatt (6-3, F, Columbus, Ga.). Mitchell describes all five as extremely athletic with a strong work ethic and all four are expected to see minutes this season.

MITCHELL MOVES INTO ELITE SEC COMPANY

Kentucky's dominating 89-57 victory over Ole Miss on Jan. 26, 2017 was an historic one for Kentucky head coach Matthew Mitchell. The win was his 97th all-time in SEC play as a head coach, which ranked him 10th all-time on the SEC's career wins list. UK's win at Arkansas on Feb. 16 was Mitchell's 100th career SEC win.

Since arriving in Lexington in 2007, Mitchell has led Kentucky to unprecedented success. On top of leading UK to its first SEC Regular Season Championship in 30 years in 2012, Mitchell has four SEC Tournament title game appearances, nine top-four finishes in the league and has coached 18 all-conference performances, including four SEC Player of the Year honors.

Mitchell won his 250th game at Kentucky against Florida on Jan. 11, 2018. Including the storied history of the UK MBB program, he is the fifth Kentucky Basketball head coach to win 250 games with the Wildcats joining Adolph Rupp, Joe B Hall, Tubby Smith and John Calipari.

SHOOTING WORK CONTINUES TO PAY OFF

After the 2014-15 season, Coach Mitchell put a point of emphasis on Kentucky becoming a better shooting team, asking his Wildcats to increase their field goal percentage from that season - which was 38% - to 42-45%.

The 2015-16 team responded by putting in a ton of offseason work and working hard on their shooting during preseason practice. It worked as the Wildcats shot 45.5% from the field that season, which was the highest field-goal percentage for a UK team since 1989-90, while its 35.6% from 3 was the highest since 2002-03. Overall, UK ranked top-10 in single-season UK history in points, scoring margin and field goals made, while its 154 3-pointers made and 475 assists just missed the top 10 by two 3-pointers and five assists.

The Wildcats strong shooting continued last season as UK hit 42.7% from the field, which was the third highest field-goal percentage since 2005-06. UK hit 169 3s last year, which was the sixth most in a single season in program history.

AKHATOR, EPPS SELECTED IN WNBA DRAFT

Evelyn Akhator and Makayla Epps began their professional careers in the Women's National

Basketball Association as both were selected in the 2017 WNBA Draft. Akhator was selected third overall by the Dallas Wings, becoming the highest draft pick in school history. Akhator is the third player in program history to be a first-round selection and the first since A'dia Mathies in 2013. Epps became the fifth Matthew Mitchell coached player to be selected, going 33rd overall to the Chicago Sky.

Akhator and Epps are the first Kentucky players selected in the WNBA Draft since DeNesha Stallworth was taken 25th overall in the 2014 draft. In his 10-year tenure with the Wildcats, Matthew Mitchell has had five players selected in the WNBA Draft. Victoria Dunlap was the second-ever UK player selected back in 2011, while Mathies was previously the highest pick in school history going 10th in 2013.

MITCHELL INKS 2 HIGH SCHOOL STARS TO NLIS

Matthew Mitchell continues to sign some of the best high school basketball players in the country to play at Kentucky as he inked high school stars Blair Green (Harlan, Ky.) and Rhyne Howard (Cleveland, Tenn.) to National Letters of Intent on Nov. 8.

Green is a four-start prospect by ESPN.com which ranks her as the ninth best wing in the 2018 class. Green had a great junior season for Harlan County High School averaging 23.1 points per game, 7.2 rebounds per game and hit 53.8% from the field, including 43.8% from 3.

All-Star Girl's Report ranks Howard as the eighth best player overall in the 2018 class while ESPN tabbed her the 10th best guard in the class. Howard averaged 19.6 points per game, 7.2 rebounds per game, 4.6 steals per game, 3.8 assists per game and 1.2 blocks per game as a junior at Bradley Central High School. She scored 647 points last year for the Bears, hitting 55 percent from the field, 40 percent from 3 and 74 percent from the free throw line.

HOWARD, GREEN ON NAISMITH HS WATCH LIST

Kentucky WBB signees Rhyne Howard (Cleveland, Tenn.) and Blair Green (Harlan, Ky.) have been named to the 2017 Naismith Girls' High School Watch List, which annually names the top player in high school basketball. Howard and Green are two of 50 players nationally to make the list. Howard was named to the mid-season top 25 in early January while both have been tabbed nominees for the 2018 McDonald's All-American Game.

MITCHELL TURNS PROGRAM AROUND

In 2009-10, Coach Mitchell implemented the "40 minutes of dread" style of play. Although UK doesn't play that style as much anymore, it started Kentucky on an impressive run of success.

- Recorded an impressive 217-77 overall record, including a 132-20 mark at home.
- Won 20-plus games every year, averaging 26.5 wins over the last seven years.
- Advanced to a school-record eight straight NCAA Tournaments, including three Elite Eight trips during that span with 15 NCAA Tournament wins.
- · Nine top-four SEC finishes, including winning the SEC regular season title in 2012, its first in 30 years.
- Advanced to the SEC Tournament championship game four times
- Four SEC Player of the Year Award Winners
- Two SEC Freshman of the Year Winners

THE MAGIC "80"

The Wildcats hold a remarkable 341-23 (.936) record since 1974 when scoring 80 points or more. The last loss came at South Carolin on Feb. 26, 2017 when the Cats fell 95-87 in the regular-season finale. UK is 95-5 (.950) under Mitchell when scoring 80 points or more, including a 3-0 mark this season.

UK IN OVERTIME

UK is 29-26 all-time in overtime games, including a 10-3 mark under Matthew Mitchell, who is 12-5 in his 11-year career as a head coach in extra minutes.

KENTUCKY ALL-TIME

Kentucky is 792-524 (.601) in its 43rd year of varsity women's basketball, including 250-109 (.696) in 11 seasons under Matthew Mitchell. Win No. 750 came against Auburn on Jan. 17, 2016 in Memorial.

20+ WIN SEASONS UNDER MITCHELL

The Wildcats have won 20 or more games 18 times in 43 years of varsity basketball, including a school-record eight in a row. It's important to note that UK had just 10 20-win seasons in its first 33 years of varsity women's basketball, but has eight in 10 seasons of the Matthew Mitchell era.

SEC TOURNAMENT SEMIFINAL STREAK

The Wildcats advanced to the semifinals of the SEC Tournament for the eighth straight season, which is the longest active streak in the league.

THE KENTUCKY WBB COACHING STAFF HAS ...

Combined the Kentucky women's basketball coaching staff has compiled over 80 years of experience at the Division I level, including coaching or playing in a combined 38 NCAA Tournaments with eight Final Fours, four national championships and a WNBA Championship. Elzy and Butts are in their second stint in Lexington after serving on Mitchell's staffs before. Butts was an associate head coach on Mitchell's first staff at Kentucky before Elzy joined the staff for four successful seasons. Dunn, who is a Women's Basketball Hall of Famer, has over 40 years of coaching experience, including three decades in the collegiate ranks.

RECAPPING THE 2016-17 SEASON

Kentucky is coming off a 22-11 record last season that saw the Wildcats make a school-record eighth straight appearance in the NCAA Tournament. The Wildcats also hosted the first and second rounds of the event for the fourth straight season. UK finished No. 18 in The Associated Press Top 25 and No. 25 in the USA Today/Coaches Top 25. It was the eighth straight season the Wildcats have finished inside the top 25 of both national listings. Mitchell's 2016-17 squad, which finished with the No. 14 overall RPI in the final NCAA RPI report, played the second-toughest schedule in the nation in 2016-17 with 25 of its 33 games being played against teams that finished in the top 100 of the NCAA RPI report. The Wildcats played 13 games against top-25 RPI teams with four wins, while it had six wins against RPI top 50 teams.

CATS TABBED TO WBCA ACADEMIC TOP 25

UK ended the 2016-17 season with a 3.492 team grade point average, which ranked 24th nationally in the Women's Basketball Coaches Association's Academic Top 25 Team Honor Roll. Kentucky is the only Southeastern Conference team to make the WBCA Academic Top 25 and one of only three teams to claim the honor while also sitting top 20 in the final Association Press Top 25.

Matthew Mitchell has put an emphasis on academics since arriving on campus as the Wildcats have had a 3.0 team GPA or better each of the last nine semesters. Last fall, the Wildcats posted a 3,517 team GPA, which was the highest GPA for a semester in the Mitchell era. UK followed that with a 3.464 team GPA in the spring with four players earning 4.0s. UK earned a 3.3 team GPA in the fall of 2017. Under Mitchell, 34 Wildcats have been tabbed to the SEC Academic Honor Roll and 100 percent of Mitchell's players have received their degrees.

SIX CATS PLAYING OVERSEAS

Kentucky women's basketball currently has six alumnae who signed professional contracts to play overseas for the 2017-18 season.

- · Azia Bishop is playing for Feko Ilgaz in Turkey.
- Bria Goss is playing for Maccabi Raanana in
- · DeNesha Stallworth and Jennifer O'Neill are playing Artego Bydg. in Poland.
- · Janee Thompson is playing for Mark in Sweden.
- Evelyn Akhator is playing for Dynamo NR in
- · Makayla Epps will go overseas and play at some point this year.

A WINNING INSTITUTION

Both the Kentucky men's and women's basketball team have been national contenders the past few years with great success on the court. UK has tallied a 570-127 combined record between its two programs since 2009-10. That record includes a 269-23 mark in Lexington. UK was one of three schools to have both men's and women's programs as a top four seed in the 2016 NCAA Tournament.

Both the UK men's and women's basketball teams have posted an eighth straight 20-win season in 2016-17. Kentucky is one of just three institutions (Duke and BYU) in the NCAA that have seen both their men's and women's basketball programs tally $20\ \mbox{or}$ more wins in the last eight straight seasons.

MATTHEW AND JENNA MITCHELL DONATE \$1 MILLION TO UK ATHLETICS

In June of 2014, Coach Matthew Mitchell and his wife, Jenna, pledged \$1 million over the next 10 years to the University of Kentucky Athletics Department. The donation will provide UK Athletics \$100,000 per year over the next 10 years to be used for a variety of capital projects, including updates and renovations for football. The donation is the largest ever given by a UK athletics employee to the athletics department.

Matthew and Jenna have been very active in the Lexington community since arriving in Lexington. In October 2016, Matthew and Jenna were presented the Community Service Award by the Urban League of Lexington.

RUPP ARENA CHOSEN FOR 3 STRAIGHT NCAA REGIONAL TOURNAMENTS

For the first time since the women's basketball Final Four in 1986, Rupp Arena and the University of Kentucky hosted the NCAA regional tournament in 2016 and 2017 and will again 2018 for women's basketball. In 2018, Lexington will again play host at Rupp Arena, joined by Albany, N.Y. (Times Union Center), Kansas City, Mo. (Sprint Center) and Spokane, Wash. (Spokane Veterans Memorial Arena), with regional play taking place March 23-26.

CATS IN RECORD BOOK ...

Career 3PFG Made

- 1. Sara Potts, 271
- 2. Jennifer O'Neill, 197
- 3. A'dia Mathies. 177
- 4. Keyla Snowden, 176
- 5. Stacey Reed, 175
- 6. Jenny Pfeiffer, 162
- 7. MACI MORRIS, 141
- 8. Tiffany Wait, 115
- 9. Sam Mahoney, 113
- 10. Bria Goss, 112

Career Blocks

- 1. Sarah Elliott, 195
- 2. Victoria Dunlap, 178
- 3. Valerie Still, 156
- 4. Azia Bishop, 152
- 5. J. Humphrey, 107
- 6. Leslie Nichols, 102
- 7. Samarie Walker, 96
- 8. Laura Meadows, 95
- 9. Rita Adams/Shantia Owen, 81
- --- ALYSSA RICE, 77

1,000 Point Club

- 1. Valerie Still, 2,763
- 2. A'dia Mathies, 2,014
- 3. Victoria Dunlap, 1,846
- 4. Leslie Nichols, 1,797
- 5. Makayla Epps, 1,790
- 6. Samantha Mahoney, 1,601
- 7. Pam Browning, 1,598
- 8. Sara Potts, 1,563
- 9. Sarah Elliott, 1,502
- 10. Elisabeth Lukschu, 1,488
- 11. Selia "SeSe" Helm, 1,487
- 12. Stacey Reed, 1,482
- 13. Jennifer O'Neill, 1,449
- 14. Tiffany Wait, 1,445
- 15. Jodie Whitaker, 1,433
- 16. Kristi Cushenberry, 1,358
- 17. Belitta Croley, 1,339
- 18. Bria Goss, 1,318
- 19. Stacy McIntyre, 1,215
- 20. Maria Donhoff, 1,187
- 21. LaTonya McDole, 1,180
- 22. Lea Wise, 1,179
- 23. Patty Jo Hedges, 1,176
- 24. Jocelyn Mills, 1,170
- 25. Karen Mosley, 1,135
- 26. Janet Timperman, 1,080
- 27. Tedra Eberhart, 1,071
- 28. Kim Denkins, 1,057
- 29. Debbie Miller, 1,031
- 30. Laura Meadows, 1,024 Janee Thompson, 1,024
- 32. Sandy Harding, 1,023
- --- MACI MORRIS, 950

WHEN WAS THE LAST TIME ...

SCORING

A player scored 40+ points: 42, Makayla Epps vs. Miss. State, 1-12-15 A player scored 30+ points: 30, Makayla Epps vs. Belmont, 3-17-17 A player scored 25+ points: 30, Makayla Epps vs. Belmont, 3-17-17 A player scored 20+ points: 22 by Maci Morris, at TAMU, 1-04-18 Player came off the bench to score 20 or more points: 20, Tatyana Wyatt vs. Evansville, 12-5-17

Two players score 20 or more points in a game: 20 by Maci Morris/ Tatyana Wyatt, vs. Evansville, 12-5-17

Three players had 20 or more points in a game: vs. Morehead St., 11-18-15 (28, Alexis Jennings; 22, Janee Thompson; 21 Makayla Epps)

Two players score 30 points or more in a game: n/a

- A player record five or more consecutive 20-plus point games: 7 by Kim Denkins (27 vs. Indiana, 12-8-95; 22 vs. Florida, 12-16-95; 20 vs. Syracuse, 12-21-95; 24 vs. Miami (OH), 12-32-95; 21 vs. Duke, 12-29-95; 31 vs. N.C. State, 12-30-95; 20 vs. Ole Miss, 1-3-96)
- A player record four or more consecutive 20-plus point games: 4 by Makayla Epps (20 vs. Ole Miss, 1-26-17; 20 at Missouri, 1-30-17; 23 vs. South Carolina, 2-2-17; 23 vs. Vandy, 2-5-17)
- A player record three or more consecutive 20-plus point games: 3 by Makayla Epps (31 vs. South Carolina, 3/4/17; 30 vs. Belmont, 3-17-17; 21 vs. Ohio State, 3-19-17)
- A player record back-to-back 20-plus point games: 3 by Makayla Epps (31 vs. South Carolina, 3/4/17; 30 vs. Belmont, 3-17-17; 21 vs. Ohio State, 3-19-17)
- A player record back-to-back 30-plus point games: Makayla Epps 31 vs. S. Carolina, 3-4-17; 30 vs. Belmont, 3-17-17
- A player score 15 or more points in the 1st half: 18, Maci Morris vs. Evansville, 12-5-17
- A player score 15 or more points in the 2nd half and OT: 17, Maci Morris at Washington State, 11-19-17
- A player score 20+ points in the 1st half: 20, Taylor Murray vs. Sacramento State, 11-10-17
- A player score 20+ points in the 2nd half and OT: 22, Evelyn Akhator vs. Miss. State, 2-23-17
- A player hit a last-second shot to win the game: Makayla Epps vs. Mississippi State, 2-23-17 (hit the game-winning basket with 8.7 remaining in the contest to put Kentucky up 77-75 in OT)
- A freshman score 25 points or more: 27, Alexis Jennings vs. Tennessee State, 12-28-14

All five starters in double figures: vs. Oklahoma, 3-21-16 No player scored in double figures: vs. LSU, 1-16-03

DOUBLE-DOUBLES

A player record a double-double: Alyssa Rice (11pts/12rebs), at Miami (Fla.), 12-10-17

10-20 Game: Evelyn Akhator (14pts/23rebs), vs. Ohio State, 3-19-17 **20-20 Game:** Valerie Still (42 pts/20 rbs) vs. Charleston, 12-19-82

20-10 Game: Tatyana Wyatt (20pts/10rebs), vs. Evansville, 12-5-17 **30-10 Game:** Victoria Dunlap (33 pts/18 rbs) vs. Butler, 11-15-09

More than one player with a double-double in the same game: Evelyn Akhator (20 pts/11 rbs) and Taylor Murray (11 pts/13 rbs) at LSU, 1-19-17

- Three players with a double-double in the same game: Alexis
 Jennings (28pts/13rebs), Evelyn Akhator (12pts, 16rebs),
 Makayla Epps (21pts, 11rebs,12asts) vs. Morehead State, 11-18-15
- A player record back-to-back double-doubles: Makenzie Cann (2) (15pts/10rebs) at Wash. State, 11-19-17; (15pts/10rebs) vs. Morehaed State, 11-22-17
- More than one player record back-to-back double-doubles: Victoria Dunlap (11 pts/12 rbs) and Eleia Roddy (13 pts/10 rbs) vs. NCAT, 1-1-09; Victoria Dunlap (20 pts/15 rbs) and Eleia Roddy (11 pts/10 rbs) vs. Miami (Ohio), 1-3-09

Double-Double in Points and Rebs: Alyssa Rice (11pts/12rebs), at

Miami (Fla.), 12-10-17

Double-Double in Points and Assists: Janee Thompson (16 pts/10 ast) vs. LSU, 2-7-16

Double-Double in Points and Blocks: n/a

Double-Double in Points and Steals: Leslie Nichols (18 pts/11 steals) vs. Louisville, 2-14-86

- A player record four or more consecutive double-doubles: 5 by Evelyn Akhator (10pts/14rebs) vs. Washington, 3-25-16, (18pts/10rebs) vs. Miami, 11-11-16, (28pts/13rebs) vs. Albany, 11-12-16, (17pts/11rebs) vs. New Hampshire, 11-17-16, (12pts/14rebs) at Colorado, 11-19-16
- A player record five or more consecutive double-doubles: 5 by Evelyn Akhator (10pts/14rebs) vs. Washington, 3-25-16, (18pts/10rebs) vs. Miami, 11-11-16, (28pts/13rebs) vs. Albany, 11-12-16, (17pts/11rebs) vs. New Hampshire, 11-17-16, (12pts/14rebs) at Colorado, 11-19-16
- A player record a triple-double in a game: (2nd in school history)
 Makayla Epps, vs. Morehead State, (21pts, 12ast, 11 rebs) 11-18-15
- A player record a perfect game (at least five FGs made): Makayla Epps vs. Middle Tennessee, 12-12-14 (6-of-6 FGs)
- **5** or more players score in double figures: 5 at S. Carolina (2-26-17) Epps (10), Cann (15), Akhator (14), Murray (29), Morris (14)
- 6 or more players score in double figures: 6 vs. New Hampshire (11-17-16) - Makenzie Cann (20), Eveyln Akhator (17), Makayla Epps (14), Jessica Hardin (11), Alyssa Rice (10), Maci Morris (10)
- 7 or more players score in double figures: 8 vs. Lipscomb (11-21-13) Stallworth (14), Walker (10), Thompson (16), Goss (18), Evans (12), O'Neill (11), Pinkett (15), Harper (12)

FIELD GOALS

Made 12 FG in a game: 12, Makayla Epps vs. S. Carolina, 3-4-17
Made 13 FG in a game: 13, Makayla Epps vs. Washington, 3-25-16
Made 14 FG in a game: 18, Makayla Epps vs. Mississippi State, 1-12-15
Made 15 FG in a game: 18, Makayla Epps vs. Mississippi State, 1-12-15
Made 16 FG in a game: 18, Makayla Epps vs. Mississippi State, 1-12-15
Made 17 FG in a game: 18, Makayla Epps vs. Mississippi State, 1-12-15
Made 18 FG in a game: 18, Makayla Epps vs. Mississippi State, 1-12-15

FIELD GOALS ATTEMPTED

Attempted 29 FG in a game: 30, Makayla Epps vs. Miss. State, 1-12-15 Attempted 28 FG in a game: 30, Makayla Epps vs. Miss. State, 1-12-15 Attempted 26 FG in a game: 26, Maci Morris vs. Cal, 12-21-17 Attempted 25 FG in a game: 26, Maci Morris vs. Cal, 12-21-17 Attempted 24 FG in a game: 26, Maci Morris vs. Cal, 12-21-17 Attempted 23 FG in a game: 26, Maci Morris vs. Cal, 12-21-17 Attempted 22 FG in a game: 26, Maci Morris vs. Cal, 12-21-17 Attempted 21 FG in a game: 26, Maci Morris vs. Cal, 12-21-17 Attempted 20 FG in a game: 26, Maci Morris vs. Cal, 12-21-17

THREE-POINTERS

A player with 5 in a game: 5, Maci Morris at Baylor, 11-30-17

A player with 6 in a game: 6, Makenzie Cann, vs. New Hamp., 11-17-16

A player with 7 in a game: *7, Sara Potts vs. Chattanooga, 3-20-05 (7-14)

Attempted 10 or more in a game: 10, Jennifer O'Neill vs. Vandy, 3-5-15

FREE THROWS

Made 10 FT in a game: 10, Taylor Murray at Missouri, 1-30-16
Made 11 FT in a game: 12, Makayla Epps at Ole Miss, 01-21-16
Made 12 FT or more in a game: 12, Makayla Epps at Ole Miss, 01-21-16
Attempted 10 FT in a game: 10, Makayla Epps vs. Vandy, 2-5-17
Attempted 11 FT in a game: 12, Evelyn Akhator, vs. Wash. St., 12-21-16
Attempted 12 FT in a game: 12, Evelyn Akhator, vs. Wash. St., 12-21-16
Attempted 15 or more FTs in a game: 15, Makayla Epps vs. Miami, 11-11-16

WHEN WAS THE LAST TIME ...

Hit 100% (10 or more attempts): Taylor Murray, 01-30-17 (10-10)

REBOUNDS

A player with 10+ rebounds: 10, Alyssa Rice vs. Cal, 12-21-17
A player with 11+ rebounds: 12, Alyssa Rice at Miami (Fla.), 12-10-17
A player with 12+ rebounds: 12, Alyssa Rice at Miami (Fla.), 12-10-17
A player with 13+ rebounds: 23, Evelyn Akhator vs. Ohio St., 3-19-17
A player with 15+ rebounds: 23, Evelyn Akhator vs. Ohio St., 3-19-17
A player with 16+ rebounds: 23, Evelyn Akhator vs. Ohio St., 3-19-17
A player with 17+ rebounds: 23, Evelyn Akhator vs. Ohio St., 3-19-17
A player with 17+ rebounds: 23, Evelyn Akhator vs. Ohio St., 3-19-17
A player with 18+ rebounds: 23, Evelyn Akhator vs. Ohio St., 3-19-17
A player with 19+ rebounds: 23, Evelyn Akhator vs. Ohio St., 3-19-17
A player with 20+ rebounds: 23, Evelyn Akhator vs. Ohio St., 3-19-17
A player with 21+ rebounds: 23, Evelyn Akhator vs. Ohio St., 3-19-17
A player with 25+ rebounds: *27, Valerie Still vs. National College, 2-9-82
A player with back-to-back games with 15+ rebounds: Evelyn Akhator 15 rebs at Alabama (1-12-17); 16 rebs vs. Georgia (1-15-17)

10+ Rebs in three consecutive games: 3, Evelyn Akhator (3-4-17 to 3-1917)

10+ Rebs in four consecutive games: 5, Evelyn Akhator (3-25-16 - 11-19-16)

10+ Rebs in five consecutive games: 5, Evelyn Akhator (3-25-16 - 11-19-16)

10+ Rebs in six consecutive games: 7, Eleia Roddy (2008)

Two players grab 10+ rebounds in a game: 11, Akhator; 13, Murray at LSU, 1-19-17

Three players grab 10+ rebounds in a game: 16, Akhator; 13, Jennings; 11, Epps vs. Morehead State, 11-18-15

ASSISTS

A player with 8 or more assists in a game: 8, Taylor Murray at Washington State, 11-19-17

A player with 9 or more assists in a game: 11, Taylor Murray vs. Florida, 2-19-17

A player with 10 or more assists in a game: 11, Taylor Murray vs. Florida, 2-19-17

A player with 11 or more assists in a game: 11, Taylor Murray vs. Florida, 2-19-17

A player with 12 or more assists in a game: 12, Makayla Epps vs. Morehead State, 11-18-15

BLOCKS

A player with 5 or more blocks in a game: 5, Dorie Harrison vs. Evansville, 12-5-17

A player with 6 or more blocks in a game: 6, Alexis Jennings vs. Oklahoma, 3-21-16

A player with 7 or more blocks in a game: *7, DeNesha Stallworth vs. Texas A&M, 2-18-13

STEALS

A player with 5 steals in a game: 5, Taylor Murray vs. Louisville, 12-17-17
A player with 6 steals in a game: 6, Taylor Murray at Arkansas, 2-17-17
A player with 7 steals in a game: 7, Janee Thompson vs. TSU, 12-28-14
A player with 8 steals in a game: 9, A'dia Mathies vs. Neb.-Omaha, 11-23-11
A player with 9 steals in a game: 9, A'dia Mathies vs. Neb.-Omaha, 11-23-11
A player with 10 steals in a game: 10, Erica Jackson vs. EKU, 2-16-99
A player with 11 or more steals in a game: *11, Leslie Nichols vs.
Louisville, 2-14-86

MINUTES

Played every minute of a game: 40 Taylor Murray vs. TAMU, 1-4-18
Played over 40 minutes: 44, Makayla Epps/Evelyn Akhator vs. Miss.
State, 2-23-17

Played over 45 minutes: 45, Makayla Epps & Makenzie Cann at

Louisville, 12-4-16

Played over 50 minutes: 51, Kastine Evans vs. Baylor - 4OT, 12-6-13

FOULS

Four or more UK players foul out in a game: Jennifer Humphrey, Sarah Elliott, Chanté Bowman, Brittany Edelen vs. Louisville, 12-3-06

THE LAST TIME KENTUCKY...

Won a game by 20 or more pts: +38 (100-62) vs. Evansville, 12-5-17 Won an SEC game by 20 or more pts: +32 (89-57) vs. Ole Miss, 1-26-17 Won a game by 30 or more pts: +38 (100-62) vs. Evansville, 12-5-17 Won an SEC game by 30 or more pts: +32 (89-57) vs. Ole Miss, 1-26-17 Won a game by 40 or more pts: +49 (92-53) vs. UNH, 11-17-16 Won an SEC game by 40 or more points: +44 (97-53) vs. Auburn, 1-20-13 Won a game by 50 or more pts: +54 (85-31) vs. UNC Asheville, 3-19-16 Won an SEC game by 50 or more pts: *+53 (100-47) vs. Miss. State, 1-17-13

Won a game by 60 or more pts: +68 (92-24) vs. Jackson St., 11-29-15 Won a game by 70 or more pts: +75 (100-25) vs. Jacksonville St., 11-15-11

Scored 100 pts or more in a game: 100 vs. Evansville, 12-5-17
Scored 100 pts or more in an SEC game: 108 vs. Ole Miss, 2-13-14
Scored 90 points or more in a game: 100 vs. Evansville, 12-5-17
Scored 90 points or more in three straight games: 96 vs. Wagner, 11-10-13; 103 vs. Georgia Southern, 11-13-13; 96 vs. Central Michigan, 11-17-13

Scored 90 points or more in four straight games: 4 - 96 vs. Wagner, 11-10-13; 103 vs. Georgia Southern, 11-13-13; 96 vs. Central Michigan, 11-17-13, 116 vs. Lipscomb 11-12-13

Scored 80 points or more in a game: 100 vs. Evansville, 12-5-17
Scored 50 points or more in the first half: 55 vs. Evansville, 12-5-17
Scored 50 points or more in the second half: 50 vs. Florida, 3-4-16
Scored 60 points or more in first half: 60 vs. Grambling, 12-29-13
Scored 60 points or more in second half: 60 vs. Ole Miss, 2-13-14
Lost a game by 20 or more points: -24 (87-63) vs. UofL, 12-17-17
Lost a game by 30 or more points: -30 (93-63) vs. South Carolina, 3-5-16
Lost a game by 40 or more points: -44 (39-83) vs. Tennessee, 1-27-2001
Lost an SEC game by 40 or more points: -72 (38-110) vs. Tennessee, 1-21-01
Lost a game by 60 or more points: -72 (38-110) vs. Tennessee, 1-21-01
Lost a game by 70 or more points: -72 (38-110) vs. Tennessee, 1-21-01
Allowed 100 points: 130 by Baylor, 12-6-13

Allowed 100 points: 130 by Baylor, 12-6-13
Allowed 90 or more points: 90 by Baylor, 11-30-17
Scored fewer than 50 points: 42 vs. Georgia, 1-7-17
Scored fewer than 40 points: 36 vs. LSU, 12-18-2005
Scored fewer than 25 points in a half: 20 (1st) at Florida, 1-11-18
Scored fewer than 20 points in a half: 20 (1st) at Florida, 1-11-18
Held opponent to 50 points or fewer: 34 vs. Gardner-Webb, 11-12-17
Held opponent to 40 points or fewer: 34 vs. Gardner-Webb, 11-12-17
Held opponent to 30 points or fewer: 24 by Jackson St., 11-29-15
Held opponent to 20 pts or fewer in the 1st half: 18 at Florida, 1-11-18
Held opponent to 20 pts or fewer in the 2nd half: 18 vs. Gardner-Webb, 11-12-17

Held SEC opp. to 20 pts or fewer in the 1st half: 20 at Arkansas, 2-16-17

Held an opponent to 10 points or fewer in the first half: *9 by Charleston Southern, 12-10-04

Held an opponent to 10 points or fewer in the second half: *7 by Jackson St., 11-29-15

Won a game after trailing at the half: at Wash. State, 11-19-17 (35-34) Won a game after trailing 10+ at the half: at Arizona St., 11-15-15 (29-17) Won an SEC game after trailing at the half: vs. Miss. ST., 2-23-17, (31-30) Won after trailing at the half at home: vs. Miss. State, 2-23-16 (31-30) Won a game after trailing at the half on the road: at Wash. State,

WHEN WAS THE LAST TIME ...

12-5-17

```
11-19-17 (35-34)
```

Scored 100 or more points and lost: n/a

Scored 80 points or more and lost: at S. Carolina, 2-26-175 (95-87)

Scored 50 points or fewer and won: 48 vs. Louisville, 12-2-12

Game decided by one point: vs. Tennessee, 1-25-16 (W, 64-63)

Game decided by two points: vs. Mizzou, 1-5-17 (W, 64-62)

Game decided by three points: vs. Florida, 1-11-18 (56-53)

Shot 50 percent or better vs. non-conference opponent: 57.1% (40-of-70) vs. Evansville, 12-5-17

Shot 50% or better vs. SEC opponent: 58.6% (34-58) vs. Ole Miss, 1-26-17

Shot 50 percent or better in consecutive games: two - NKU (55.2%)

12-2-15; Louisville (51.8%) 12-10-15

Shot 55 percent or better: 57.1 vs. Evansville, 12-5-17

Shot 60 percent or better: 60.7 vs. Arkansas, 2-18-07

Shot 70 percent or higher in a half: 72.2 (2nd half) vs. Liberty, 3-20-10

Shot 60 percent or higher from 3: 61.1 vs. Colorado, 11-22-15

Shot 30 percent or lower: 25.6 vs. Cal, (18-of-68), 12-21-17

Shot 20 percent or lower: 20.0 vs. Georgia, (12-of-60), 3-02-07

Shot 15% or lower in a half: 13.6 (1st half) vs. USC (3-of-22), 3-2-08

Held an opponent to lower than 30 percent: 27.8% (15-of-54) by Georgia, 1-7-18

Held an opponent to lower than 20 percent: 15.6% (7-of-45)

by Jackson State, 11-29-15

Held an opponent to lower than 15 percent in a half: 4.2% (2nd half)

vs. Jackson State, 11-29-15

Opponent shot 50 percent or better: 53.8% by Baylor (35-of-65),

11-30-17

Opponent shot 60 percent or better: 61.8% by S. Carolina (34-of-55),

2-26-17

Opponent shot 50 percent or better in consecutive games: Two

straight - Florida, 58.0% (29-of-50), 1-31-16; South Carolina, 52.0% (26-of-50), 2-4-16

Did not hit a 3-pointer: vs. Middle Tenn., 12-9-16 (0-of-9)

Held opponent without a 3-pointer: Texas A&M (0-3), 2-28-16

Held consecutive opponents without a 3-pointer: Delaware State,

11-10-12 (0-of-0) and Baylor, 11-13-12 (0-3)

Opponent hit 10 or more 3-pointers: 10 by Florida, 1-11-18

Hit 10 or more 3-pointers: 11 at Baylor, 11-30-17

Hit 11 or more 3-pointers: 11 at Baylor, 11-30-17

Hit 12 or more 3-pointers: 12 vs. New Hampshire, 11-17-16

Hit 13 or more 3-pointers: *14 vs. Mississippi State, 1-8-12 (14-of-30)

Pulled down 60 or more rebounds: *67 vs. Morehead State, 11-18-15

Pulled down 65 or more rebounds: *67 vs. Morehead State, 11-18-15

Had 20 or more Reb. than Opp: 25 vs. Marshall, 11-26-17 (47-22)

Had 30 or more assists in a game: 32 vs. Morehead St., 11-18-15

Had 20 or more assists in a game: 23 vs. Evansville, 12-5-17

Had 20 or more assists in three straight games: 4 - 32 vs. Morhead St.,11-18-15; 24 vs. Colorado 11-22-15; 26 vs. Eastern Michigan

11-25-15; 22 vs. Jackson State 11-29-15

Had 20 or more assists in four straight games: 32 vs. Morhead St., 11-18-15; 24 vs. Colorado 11-22-15; 26 vs. Eastern Michigan 11-25-

15; 22 vs. Jackson State 11-29-15

Had 20 or more assists in five straight games: 26 vs. Louisville (2/23/82); 25 vs. Alabama (2/26/82); 29 vs. LSU (2/27/82), 27 vs.

Tennessee (2/28/82) and 24 vs. Illinois (3/14/82)

Had 19 or more blocks in a game: *19 vs. North Carolina A&T, 12-6-05

Had 10 or more blocks in a game: 10 vs. Evansvillee, 12-5-17

Opponent had 10 or more blocks in a game: 10 vs. Ohio State, 3-19-17

Had 20 or more steals in a game: 24 vs. Georgia Southern, 11-13-13

Had 25 or more steals in a game: *28 vs. West Virginia, 12-12-93

Opponent had 10 or more steals in a game: 10 by Alabama, 1-12-17

Forced 30 or more turnovers in a game: 37 vs. Jackson State, 11-29-15 Forced 30 or more turnovers in an SEC game: 31 vs. Tennessee, 3-3-13

Had 10 or more steals in a game: 15 at TAMU, 1-4-18

Committed 10 turnovers or fewer in an SEC game: 9 at TAMU, 1-8-18

Opponent committed fewer than 10 turnovers: 6 by Ohio St., 3-19-17

Attempted 40 FT: 42 vs. Tennessee St., 3-20-15

Forced 40 or more turnovers in a game: *49 vs. ARK-Pine Bluff, 12-11-11

Committed 30 or more turnovers and won: 34 vs. Green Bay, 3-19-12

Committed five turnovers or fewer: 5 vs. New Hampshire, 11-17-16

Committed 10 turnovers or fewer in a non-con game: 6 vs. Evansville,

Committed 30 or more turnovers in a game: 30 at Florida, 1-31-16

Made 30 FT: 31 vs. Tennessee St., 3-20-15

Made 40 FT: 49* vs. Baylor, 12-6-13

Hit 100 percent from the free-throw line (min. 10 made): *12-of-12 vs. Missouri, 1-13-13

Attempted fewer than five FT: 4 vs. South Carolina, 1-13-11

Won an overtime game: vs. Miss. State, 2-23-17, (78-75) (H) 10T Lost an overtime game: vs. Arizona State, 12-11-16 (73-71) (A) 10T Played a double-overtime game: vs. Miss. State, 2-12-15 (92-90) (H) Played a triple-overtime game: vs. Baylor, 12-6-13 (133-130) (N) 40T Played a quadruple-overtime game: vs. Baylor, 12-6-13 (133-130) (N) 40T Started three freshmen in a game: (Evans, Conwright, Drake) vs. UTC,

Started four freshmen in a game: (Mendeng, Helm, Hawthorne, Stoglin) vs. Tennessee, 1-27-2001

Defeated a Top-5 opponent: 2-23-17 - #22/rv UK 78 - #3/2 vs. Miss. State 75 (OT) (H)

Defeated a Top-10 opponent: 2-23-17 - #22/rv UK 78 - #3/2 vs. Miss. State 75 (OT) (H)

Defeated a Top-25 opponent: 2-23-17 - #22/rv UK 78 - #3/2 vs. Miss. State 75 (OT) (H)

Defeated a Top-25 non-conference opponent at home: 12-1-16 - #17 UK 82 - #12 Oklahoma 68 (H)

Defeated a Top-25 non-conference opponent on the road: 11-15-15 - #17/18 UK 68 - #15/15 Arizona State 64 (A)

Defeated a Top-25 opponent at a neutral site: 3-4-16 #13/13 UK 92 - #25/24 Florida 69 (N) - SEC Tournament Quarterfinals

Defeated a Top-10 SEC opponent at home: 2-23-17 - #22/rv UK 78 - #3/2 vs. Miss. State 75 (OT) (H)

Defeated a Top-25 SEC opponent at home: 2-23-17 - #22/rv UK 78 - #3/2 vs. Miss. State 75 (OT) (H)

Defeated a Top-25 opponent on the road: 2-18-16 - #16/16 UK 83 - #14/14 Mississippi State 60 (A)

Defeated a Top-25 SEC opponent on the road: 2-18-16 - #16/16 UK 83 - #14/14 Mississippi State 60 (A)

Defeated a Top-10 opponent on the road: 12-7-14 - UK 77 - #7/7 Louisville 68 (A)

Defeated a Top-10 SEC opponent on the road: 2-16-14 - UK 75 - #8/8 Tennessee 71 (A)

Was defeated by an unranked opp. (while ranked) at home: vs. Texas A&M (77-68), 1-8-17 (#24/rv)

Was defeated by an unranked opp. (while ranked) on the road: at Miami (Fla.) (54-65), 12-10-17 (#20/23)

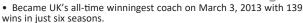
Was defeated by an unranked opp. (while ranked) at a neutral site: vs. Illinois (77-71), 11-27-14 (#9/10)

* Denotes a school record

Head Coach Matthew Mitchell

UK's All-Time Winningest Coach

11th Season at Kentucky



- Including the storied history of the UK MBB program, he is the fifth Kentucky Basketball head coach to win 250 games with the Wildcats joining Adolph Rupp, Joe B Hall, Tubby Smith and John Calipari.
- Has 103 career SEC wins, which ranks 10th most in league history
- Two-time AP SEC Coach of the Year (2010 & 2012).
- Led UK to postseason event every season. (2 WNIT, 8 NCAA)
- School-record eight consecutive NCAA Tournament appearances.
- Three NCAA Elite Eight finishes. (2010, 2012 and 2013)
- Five Sweet 16 appearances. (2010, 2012, 2013, 2014, 2016)
 Led UK to its first SEC Regular Season Championship in 30 years during the 2011-12 season.
- Nine top-four finishes in the SEC in his 10 seasons.
- Four SEC Tournament title game appearances in the last six years. (2010, 2011, 2013, 2014)
- 132 consecutive appearances in the AP Top 25 poll from 2009-10 to 2016-17 (eighth longest streak in poll history.)
- School-record eight straight 20-win seasons.
- Compiled an impressive 152-33 (.821) mark at home (includes Rupp Arena), including a 132-20 (.880) over the last nine seasons.
- Led UK to a school-record 30 wins in 2012-13
- Led UK to a school-record 13 SEC wins in 2011-12 and 2012-13.
- Sixteen NCAA Tournament wins.
- Forty-seven wins over ranked opponents, including 16 over top 10.
- Eight top-20 recruiting classes, including the nation's fifth-ranked class in 2009-10 and 2012-13 and 18th-ranked class in 2017-18.
- Has coached 18 All-Conference Performers, including two who were named SEC Player of the Year in Victoria Dunlap (twice) and A'dia Mathies (twice), two who were SEC Freshman of the Year win-

ners in A'dia Mathies and Bria Goss, and two SEC (Co) 6th Women of the Year winners in Keyla Snowden and Jennifer O'Neill (2014 and 2015).

- A UK player won the AP SEC Player of the Year 4 straight years, the 1st SEC school to accomplish that feat.
- Under his leadership, 34 different players have been named to the SEC Academic Honor Roll, seven have been All-SEC Freshmen honorees, three were named All-Americans, including just the second State Farm/WBCA All-American in school history in Victoria Dunlap and one player (Chelsea Chowning) was named an Academic All-American, the first in school history.
 Five WNBA draft picks, including three in the first round Dunlap was UK's first WNBA first round draft
- Five WNBA draft picks, including three in the first round Dunlap was UK's first WNBA first round draft
 pick when she was chosen as the 11th overall pick in the 2011 WNBA Draft and A'dia Mathies was selected
 10th overall by the Los Angeles Sparks in the 2013 draft. Last year, Evelyn Akhator became UK's highest ever
 pick when she went third overall to the Dallas Wings before Makayla Epps went 33rd overall to Chicago.
 DID YOU KNOW?
- Coach Mitchell and his three brothers (David, Mark, Stephen) are all Eagle Scouts.
- Named an honorary Rotarian in the Lexington chapter in 2011.
- Has three daughters, Lacy Lea Arant, Saylor Rose and Presley Blue ... Lacy is a 2012 graduate of Mississippi State ... Daughter, Saylor Rose, is named after former Wildcat, Victoria Essence Rose Dunlap.
- Became a grandfather in October 2017 as Lacy and her husband Stephen had their first son.
- Used to be the lead singer of a band called "Coach Mitchell and the B Team" and is now the lead singer of "Matthew Mitchell and the Go Big Blue Band" which played prior to the football team's season opener at The New CWS.
- Gave \$100,000 of his new seven-year contract (May, 2012) back to the University of Kentucky for academic purposes.
- In 2014, pledged \$1 million over the next 10 years to UK Athletics through the Mitchell Family Foundation.
- In 2016, Matthew and Jenna were presented the Community Service Award by the Urban League of Lexington.

Year 17-18 16-17 15-16 14-15 13-14 12-13 11-12 10-11 09-10 08-09 07-08 06-07 05-06 04-05 03-04 02-03 01-02 2000-01 1999-00	School Kentucky Florida Florida Florida Tennessee		Record 9-9 22-11 25-8 24-10 26-9 30-6 28-7 25-9 28-8 16-16 17-16 16-13 18-16 11-17 9-19 18-11 24-6 33-4	SEC 1-3 11-5 10-6 10-6 10-6 13-3 13-3 11-5 11-5 5-9 8-6	Postseason n/a NCAA Second Round/SEC Semifinals NCAA Sweet 16/SEC Semifinals NCAA Second Round/SEC Semifinals NCAA Sweet 16/SEC Tournament Finals NCAA Elite Eight/SEC Tournament Finals NCAA Elite Eight/SEC Regular Season Champions NCAA Second Round/SEC Tournament Finals NCAA Elite Eight/SEC Tournament Finals WNIT Second Round WNIT Quarterfinals/SEC Tournament Semifinals Third-place OVC finish OVC Tournament Semifinals WNIT final four - NCAA Tournament NCAA Tournament NCAA Runner-up
---	--	--	---	--	--

MITCHELL VS. OPPONENTS

Alabama	UK Overall 11-2 11-2
Δlahama Δ&M	2-0 2-0
Albany. Alcorn State Appalachian State	1-0 1-0 1-0
Appalachian State	1-0 1-0
l Arizona State	1-1 1-1
Arkansas	2-0 2-0
Auburn	11-3 - 4-1
Baylor	2-3 2-3
Belmont	2-0 - 2-0 1-0
Bradley	1-0
Boston	1-0 1-0 1-0
Arkansas Pine-Bluff Auburn Austin Peay. Baylor Belmont Binghamton Bradley Boston Butler Cal Centenary	0-1 0-1
Central Michigan	- 1-0 2-0 2-0
Chattanooga	1-0 1-0
College of Charleston	2-0 - 2-0 1-0
Central Michigan Chattanooga Cincinnati College of Charleston Colorado	1-1 1-1
Delaware	1-0 1-0
Delaware State	1-0 2-0 1-0 2-0
Dayton Delaware Delaware State. DePaul Duke East Tennessee State. Eastern Illipois	2-4 2-4
East Tennessee State	1-1 - 1-1 3-1
Eastern Kentucky	- 3-1
Eastern Michigan	1-0 1-0 1-1
Eastern Kentucky Eastern Michigan Evansville FGCU	0-1 0-1
Florida Florida Atlantic. Florida A&M	12-4 1-0 1-0
Florida A&M	1-0 1-0
Gardner-Webb	1-0 1-0 1-0
Georgia	9-8 9-8
George Washington.	1-0 1-1 1-0 1-1
Florida A&M Furman Gardner-Webb Georgia Georgia Southern. George Washington. Gonzaga Grambling State Green Bay. Hampton.	1-0 1-0 1-0 2-0
Grambling State	1-0 2-0 1-0 1-0
Hampton High Point	1-0 1-0 1-0
Illinois IUPUI	
IUPUI	1-0 1-0 1-0
Jacksonville State	1-0 4-1
Jackson State Jacksonville State James Madison Kentucky Christian	1-0 - 1-0
Liberty.	1-0 1-0
Lipscomb	2-0 1-0 2-0
Liberty. Lipscomb. Long Island LSU Louisville.	8-8
Marshall Marquette McNeese State Miami (Fla.) Miami Ohio	1-0 1-2
McNeese State	0-1 0-1 2-0 2-0
Miami (Fla.)	1-1 4-0 1-1 4-0
Michigan Michigan State	0-2 0-2
Michigan State	1-0 6-3 1-0 6-3
Middle Tennessee Minnesota Mississippi State Mississippi Valley State	0-1 0-1
Mississippi State	12-1 2-0 12-2 2-0
Montana Morehead State Murray State Navy	8-0 8-0
Murray State	1-0 1-0 1-0
Nebraska. Nebraska Omaha	1-0
Northeastern	1-0 1-0
North Carolina A&T	1-0 1-0
Notre Dame	1-1 0-1 1-1 0-1
North Carolina North Carolina A&T Notre Dame Ohio State Oklahoma	3-1 3-1
Ole Miss Old Dominion Pepperdine	8-3 0-1 8-3
Pepperdine Pikeville College	1-0 - 1-0
Radford	1-0 1-0
l Rice	1-0 1-0
Sacramento State Samford Sam Houston State	2-0 3-3
South Carolina	10-13 10-13
South Florida	2-0 1-0 2-0
South Florida	- 1-3
Southern Miss	1-0 1-0
Tennessee Tennessee-Chattanooga	5-14 5-14
Tennessee-Martin	2-0 5-2
Tennessee State	3-0 2-0 3-4
Texas A&M	0-1 0-1
Texas A&M	4-4 3-0 3-0
LINC Achavilla	1_0 1_0
Vanderbilt. Virginia Tech. Wagner	12-4 - 12-4 - 0-1
Wagner	1-0 1-0
Washington	2-0 2-0
Western Kentucky	0-2 0-3
William & Mary	0-1 0-1
Wright StateWofford	1-0 1-0
Xavier	0-2 0-3
Yale	1-0 250-109 1-0 280-138

MISCELLANEOUS STATS

		MISCELL	_AN
LEADING SCORER		20-PLUS REBOUNDING GAMES	;
Taylor Murray	4	TBD	
Maci Morris	11		
Alyssa Rice	2	SEASON DOUBLE-DOUBLES	
Tatyana Wyatt	1	Makenzie Cann	2
Makenzie Cann	1	Maci Morris	1
		Taylor Murray	1
LEADING REBOUNDER		Alyssa Rice	2
Makenzie Cann	3	Tatyana Wyatt	1
Dorie Harrison	4		
Maci Morris	2	TECHNICAL FOULS	
Taylor Murray	3	Kentucky	1
Alyssa Rice	6	Jaida Roper	1
Tatyana Wyatt	2	Opponent	1
Jaida Roper	1		
		UK'S FIRST SUBSTITUTION	
LEADER IN ASSISTS		Jaida Roper	12
Makenzie Cann	4	Amanda Paschal	2
Dorie Harrison	2	Dorie Harrison	3
Maci Morris	4	Tatyana Wyatt	4
Taylor Murray	12	Keke McKinney	4
Kameron Roach	1	•	
Jaida Roper	6	FIRST TO SCORE	
·		Makenzie Cann	2
CHARGES DRAWN		Dorie Harrison	2
Kentucky	30	Taylor Murray	3
Alyssa Rice	13	Alyssa Rice	5
Tatyana Wyatt	2	Maci Morris	4
Jaida Roper	5	Tatyana Wyatt	2
Jessica Hardin	1	ratyana vvyatt	2
LaShae Halsel	1	JUMP BALLS CONTROLLED	
Amanda Paschal	2	Kentucky	8
Taylor Murray	1	Opponent	10
Maci Morris	4	Орропент	10
	1	RUNS OF 10 OR BETTER	
Keke McKinney			9
Opponents	5	Kentucky	-
40.555 D.4.01/50/ IDT / //O/ ATION 5	00000	Opponent	8
10-SEC. BACKCOURT VIOLATION F		LABORET HALFTINAS LEAD	
Kentucky	1	LARGEST HALFTIME LEAD	22
Opponent	0	vs. Evansville	32
F CFC OUT OF BOUNDS CALLS FO	DOED	LABORET HALFTINAF LEAD (CEO	
5-SEC. OUT-OF-BOUNDS CALLS FO Kentucky	1	at Florida	.)
Opponent	1	at Fioriua	2
Орропент	1	LARGEST HALFTIME DEFICIT	
SHOT CLOCK VIOLATIONS FO	RCED	vs. Louisville	22
Kentucky	6	vs. Edulsville	
Opponent	8	LARGEST HALFTIME DEFICIT (S	FC)
орронени	O	vs. Tennessee	16
20-POINT SCORING GAMES		75. 7665566	
Maci Morris	5	LARGEST UK LEAD	
Taylor Murray	1	vs. Gardner-Webb	38
Tatyana Wyatt	1	vs. Morehead State	38
racyana vvyace	-	vs. Worthead state	50
30-POINT SCORING GAMES		LARGEST UK WIN	
TBD		vs. Gardner-Webb	38
155		vs. Evansville	38
40-POINT SCORING GAMES		vs. Evansvine	30
TBD		LARGEST UK WIN (SEC)	
166		at Florida	3
DOUBLE-FIGURE SCORING GA	\MFS	attionaa	5
Makenzie Cann	7	LARGEST UK DEFICIT	
Taylor Murray	8	at Baylor	33
Maci Morris	15	at baylor	JJ
Tatyana Wyatt	6	LARGEST UK DEFICIT (SEC)	
Dorie Harrison	1	vs. Tennessee	23
Alyssa Rice	7	vo. 10111105500	۷5
•	6	I ARGEST LIV LOSS	
Jaida Roper		at Paylor	27
Amanda Paschal	2	at Baylor	۷/
DOUBLE-FIGURE REBOUND G	CARACC	IARGEST HV LOSS (SEC)	
		vs. Tennessee	14
Makenzie Cann	3	vs. rennessee	14
Maci Morris	1	MOST CONSESSITIVE POINTS	
Taylor Murray	1	MOST CONSECUTIVE POINTS	20
Alyssa Rice	3	vs. Marshall	20
Tatyana Wyatt	1		

SPECIALTY STATS											
PP - Points in the paint			overs; 2nd -	Second-ch	nance points;						
FB - Fast break points;	BP - Bench	points									
KENTUCKY/OPPONENT											
Opponent	PP	POT	2nd	FB	BP						
vs. Sacramento State	48/40	18/9	17/7	0/0	36/11						
vs. Gardner-Webb	42/8	17/6	15/2	8/0	28/0						
at Montana	26/20	18/10	9/12	6/0	14/22						
at Washington State	26/36	17/10	17/13	14/4	12/25						
vs. Morehead State	28/28	20/10	11/16	2/0	33/13						
vs. Marshall	32/18	17/2	18/2	0/0	14/7						
at Baylor 12/46 17/22 12/11 0/4 19/3											
vs. Tennessee Tech 36/24 19/10 21/5 2/4 36/10											
vs. Evansville											
at FGCU 40/28 18/18 16/5 8/7 15											
at Miami	22/38	10/12	10/9	2/14	10/9						
vs. Louisville	26/36	5/22	8/20	2/8	16/16						
vs. Cal	16/20	13/17	19/8	0/8	20/1						
at MTSU	20/18	14/20	2/10	6/2	18/10						
vs. Tennessee	24/30	8/12	6/13	0/4	18/4						
at Texas A&M	26/18	8/11	11/9	2/0	13/16						
vs. Georgia	12/22	12/17	7/12	0/4	18/14						
at Florida	22/18	11/17	13/9	6/2	23/4						
Total	518/476	273/227	324/166	64/63	389/227						
			DUAL/SEAS								
(final three mini	utes of regu		overtime in		t game)						
Player		FT-FTA		Pct.							
Makenzie Cann		4-4		1.000							
Maci Morris											
Alyssa Rice	7										
Paige Poffenberger		1-2		.500							
TOTAL 14-18 .778											

MOST CONSECUTIVE POI	NTS (SEC)	LARGEST 2ND HALF DEFICIT	IN WIN				
vs. Tennessee	7	at Florida	7				
at Florida	7						
		LARGEST 1ST HALF DEFICIT IN SEC WIN					
MOST CONSECUTIVE OPP		at Florida	1				
at FGCU	14						
at MTSU	14	LARGEST 2ND HALF DEFICIT IN					
		at Florida	7				
MOST CONSECUTIVE OPP.							
vs. Tennessee	10	LONGEST WINNING STREA					
at Florida	10	Nov. 10-Nov. 26	6				
LARGEST LEAD IN 1ST HAI	LF	LONGEST SEC WINNING STREAK					
vs. Evansville	32	Jan. 11-Pres.	1				
LARGEST DEFICIT IN 1ST H	IALF	LONGEST LOSING STREAK					
vs. Louisville	22	Dec. 8-Jan. 7.	8				
LARGEST LEAD IN 2ND HA	LF	LARGEST MEMORIAL COL. CROWD					
vs. Gardner-Webb	38	vs. Louisville	5,871				
vs. Morehead State	38		•				
vs. Evansville	38	LARGEST HOME CROWD					
		vs. Tennessee (Rupp Arena)	8,921				
LARGEST DEFICIT IN 2ND	HALF	, ,					
at Baylor	33	LARGEST ROAD CROWD					
		at Baylor	5,356				
LARGEST LEAD IN LOSS							
at MTSU	12	LARGEST NEUTRAL CROWL)				
		TBD					

0

LaShae Halsel • 6-0 • Forward • Junior

BOWLING GREEN, KY. (WARREN CENTRAL HS)



2017-18 (Junior)

- Has six points this season, and is 3-of-3 from the floor.
- Scored her first career points against Morehead State on Nov. 22, scoring two points with one rebound and one assist in three minutes of action.
- Recorded her first career assist vs. Gardner-Webb on Nov. 12.
- Saw three minutes of action in the season opener vs. Sacramento State, grabbing one defensive hoard.
- Physical post/wing that has worked hard to improve her game since walking on to the program in the fall of 2016.
- Saw action in seven games last season, recording four rebounds and one block in 12 minutes.

Haiser's 2017-10 dame-by-dame Statistics											
Opponent	Min	FG-A	3PT-A	FT-A	O-D-T	PF	Α	то	BS	ST	PTS
vs. Sacramento St.	3	0-0	0-0	0-0	0-1-1	0	0	0	0	0	0
vs. Gardner-Webb	2	0-0	0-0	0-0	0-0-0	0	1	0	0	0	0
at Montana	tana DNP - Coach's Decision										
at Washington St.	DNP - Coach's Decision										
vs. Morehead St.	3	1-1	0-0	0-0	0-1-1	0	1	1	0	0	2
vs. Marshall	s. Marshall 3 1-1 0-0 0-0 0-0-0 0 0 1 0 0 2										
at Baylor				DN	P - Coach	's Decisi	on				
vs. Tennessee Tech	3	1-1	0-0	0-0	0-0-0	0	0	0	0	0	2
vs. Evansville	2	0-0	0-0	0-0	0-1-1	0	0	0	0	0	0
at FGCU				DN	P - Coach	's Decisi	on				
at Miami (Fla.)				DN	P - Coach	's Decisi	on				
vs. Louisville				DN	P - Coach	's Decisi	on				
vs. California				DN	P - Coach	's Decisi	on				
at Middle Tennessee				DN	P - Coach	's Decisi	on				
vs. Tennessee					P - Coach						
at TAMU				DN	P - Coach	's Decisi	on				
vs Georgia					P - Coach						
at Florida				DN	P - Coach	's Decisi	on				
at Vanderbilt											
vs. South Carolina											
vs. Alabama											
at Arkansas											
vs. Auburn											
vs. LSU											
at Missouri											
at Mississippi St.											
vs. Arkansas											
at South Carolina											
at Ole Miss											
vs. Mississippi St.											
* Started game											

Halsel's 2017-18 Game-by-Game Statistics

2017-18 Season Highs

POINTS:	2, 3x, last vs. Tennessee Tech, 12/03/17
FGM:	1, 3x, last vs. Tennessee Tech, 12/03/17
FGA:	1, 3x, last vs. Tennessee Tech, 12/03/17
FTM:	-
FTA:	-
3FGM:	-
3FGA:	-
O-REBOUNDS:	-
D-REBOUNDS:	1, 3x, last vs. Evansville, 12/05/17
TOTAL REBOUN	DS: 1, 3x, last vs. Evansville, 12/05/17
Assists:	1, twice, last vs. Morehead State, 11/22/17
BLOCKS:	-
STEALS:	-
MINUTES:	3, 4x, last vs. Tennessee Tech, 12/03/17

Career Highs

POINTS:	2, 3x, last vs. Tennessee Tech, 12/03/17
FGM:	1, 3x, last vs. Tennessee Tech, 12/03/17
FGA:	2 vs. Radford, 12/18/16
FTM:	
FTA:	_
3FGM:	
3FGA:	_
O-REBOUNDS:	2 vs. Radford, 12/18/16
D-REBOUNDS:	1, 5x, last vs. Evansville, 12/05/17
TOTAL REBOUN	DS: 3 vs. Radford, 12/18/16
Assists:	1, twice, last vs. Morehead State, 11/22/17
BLOCKS:	1 vs. Radford, 12/18/16
STEALS:	
MINUTES:	3, 5x, last vs. Tennessee Tech, 12/03/17

Extras

	17-18	Career
Scored 10+ Points	-	-
Scored 15+ Points	-	-
Scored 20+ Points	-	-
Made 3+ 3FG	-	-
Double-figure Rebounds	-	-
Double-doubles	-	-
3+ Assists	-	-
2+ Steals	-	-
Led UK in Scoring	-	-
Led UK in Rebounds	-	-
Led UK in Assists	-	-
Led UK in Steals	-	-
Led UK in Blocks	-	-

LaShae Halsel's Career Stats

Year	GP-GS	MIN	FG-FGA	PCT	3FG-FGA	PCT	FT-FTA	PCT	OFF-DEF	TOT-AVG	PF-FO	Α	TO	BLK	ST	PTS-AVG
2016-17	7-0	12-1.7	0-3	.000	0-0	.000	0-0	.000	2-2	4-0.6	1-0	0	0	1	0	0-0.0
2017-18	6-0	16-2.7	3-3	1.000	0-0	.000	0-0	.000	0-3	3-0.5	0-0	2	2	0	0	6-1.0
TOTAL	13-0	28-2.2	3-6	.500	0-0	.000	0-0	.000	2-5	7-0.5	1-0	2	2	1	0	6-0.5

Paige Poffenberger • 5-8 • Guard • Sophomore

Morgantown, W.Va. (Morgantown HS)



Min

- Joined the team as a walk-on in the fall of 2016, and has been given more and more playing time due to her strong effort and hustle on the defensive end.
- Scored her first basket of the season against Marshall, adding one rebound and one steal.
- Hard-nosed player who prides herself in her defensive intensity.
- Played in 21 games during her freshman campaign, averaging 5.9 minutes per game.
- Scored 19 total points on the 2016-17 season with 15 rebounds and six steals.

2017-18 Season Highs

POINTS:	4 vs. Georgia, 01/07/18
FGM:	1, twice, last at MTSU, 12/28/17
FGA:	2, 4x, last vs. Georgia, 01/07/18
FTM:	4 vs. Georgia, 01/07/18
FTA:	4 vs. Georgia, 01/07/18
3FGM:	-
3FGA:	1, twice, last vs. Tennessee Tech, 12/03/17
O-REBOUNDS:	
D-REBOUNDS:	2 vs. Georgia, 01/07/18
TOTAL REBOUN	DS: 2 vs. Georgia, 01/07/18
Assists:	1 at Montana, 11/16/17
BLOCKS:	-
STEALS:	1, twice, last vs. Georgia, 01/07/18
MINUTES:	14 vs. Georgia, 01/07/18

Career Highs

POINTS:	5 vs. TAMU, 01/08/17
FGM:	2 vs. TAMU, 01/08/17
FGA:	5 vs. New Hampshire, 11/17/16
FTM:	4 vs. Georgia, 01/07/18
FTA:	4 vs. Georgia, 01/07/18
3FGM:	1, twice, last vs. TAMU, 01/08/17
3FGA:	2 vs. Missouri, 01/05/17
O-REBOUNDS:	1, twice, last vs. New Hampshire, 11/17/16
D-REBOUNDS:	4 at Alabama, 01/12/17
TOTAL REBOUN	DS: 4 at Alabama, 01/12/17
Assists:	1, twice, last at Montana, 11/16/17
BLOCKS:	-
STEALS:	3 vs. Vanderbilt, 02/05/17
MINUTES:	18 vs. Ole Miss, 01/26/17

Extras

_	Aci di		
	17-18	Career	
Scored 10+ Points	-	-	
Scored 15+ Points	-	-	
Scored 20+ Points	-	-	
Made 3+ 3FG	-	-	
Double-figure Rebounds	-	-	
Double-doubles	-	-	
3+ Assists	-	-	
2+ Steals	-	1	
Led UK in Scoring	-	-	
Led UK in Rebounds	-	-	
Led UK in Assists	-	-	
Led UK in Steals	-	-	
Led UK in Blocks	-	-	

vs. Gardner-Webb				DN	P - Concu	ssion					
at Montana	4	0-2	0-1	0-0	0-0-0	1	1	0	0	0	0
at Washington St.				DN	P - Coach	s Decis	ion				
vs. Morehead St.	5	0-0	0-0	0-0	0-0-0	1	0	0	0	0	0
vs. Marshall	4	1-1	0-0	0-0	0-1-1	0	0	0	0	1	2
at Baylor				DN	P - Coach	s Decis	ion				
vs. Tennessee Tech	9	0-1	0-1	0-0	0-0-0	1	0	0	0	0	0
vs. Evansville	6	0-2	0-0	0-0	0-0-0	0	0	0	0	0	0
at FGCU				DN	P - Coach	s Decis	ion				
at Miami (Fla.)		DNP - Coach's Decision									
vs. Louisville				DN	P - Coach	s Decis	ion				
vs. California				DN	P - Coach	s Decis	ion				
at Middle Tennessee	5	1-2	0-0	0-1	0-0-0	1	0	0	0	0	2
vs. Tennessee				DN	P - Coach	s Decis	ion				
at TAMU	9	0-0	0-0	2-2	0-0-0	2	0	0	0	0	2
vs Georgia	14	0-2	0-2	4-4	0-2-2	3	0	1	0	1	4
at Florida	3	0-0	0-0	1-2	0-1-1	0	0	1	0	0	1
at Vanderbilt											

Poffenberger's 2017-18 Game-by-Game Statistics

DNP - Concussion

PF

то

BS

ST

PTS

3PT-A FT-A O-D-T

vs. South Carolina

vs. Alabama

at Arkansas

Opponent

vs. Sacramento St.

vs. Auburn

vs. LSU

at Missouri at Mississippi St.

vs. Arkansas

at South Carolina

at Ole Miss

vs. Mississippi St. * Started game

Paige Poffenberger's Career Stats

Year	GP-GS	MIN	FG-FGA	PCT	3FG-FGA	PCT	FT-FTA	PCT	OFF-DEF	TOT-AVG	PF-FO	Α	то	BLK	ST	PTS-AVG
2016-17	21-0	123-5.9	7-19	.368	2-6	.333	3-4	.750	2-13	15-0.7	11-0	1	9	0	6	19-0.9
2017-18	9-0	59-6.6	2-10	.200	0-3	.000	7-9	.778	0-4	4-0.4	9-0	1	2	0	2	11-1.2
TOTAL	30-0	182-6.1	9-29	.310	2-9	.222	10-13	.769	2-17	19-0.6	20-0	2	11	0	8	30-1.0

KeKe McKinney • 6-1 • Forward • Freshman

KNOXVILLE, TENN. (FULTON HS)



2017-18 (Freshman)

- Made a season-high two 3s against Middle Tennessee on Dec. 28.
- Scored a season-high nine points on 4-of-5 shooting against Tennessee Tech on Dec. 3.
- Made her first career start at No. 9/9 Baylor.
- Played a season-high 23 minutes against Marshall, providing seven points and five rebounds.
- Against Morehead State on Nov. 22, added a team/career high three blocks.
- Led the Wildcats with five offensive boards vs. Gardner-Webb.
- A four-star prospect by ESPN.com, which tabbed her the 88th overall player in the 2017 class, including the 17th best wing
- An impressive wing that led Fulton High School to a state tournament berth and 27 wins her senior season, averaging a double-double with over 16 points and 11 rebounds per game.
- All-around athlete that can play multiple positions and really defend the post or the perimeter.

Opponent Min FG-A 3PT-A FT-A O-D-T PF A TO BS ST vs. Sacramento St. 12 1-5 0-3 1-2 1-1-2 1 0 1 0 2 vs. Gardner-Webb 18 3-9 1-3 0-0 5-2-7 1 0 1 0 0 at Montana 15 0-2 0-1 0-0 0-2-2 4 1 0 0 0 st Washington St. 12 0-1 0-1 0-0 0-0-0 1 0 0 0 0 vs. Morehead St. 20 2-5 0-1 1-2 3-3-6 3 0 2 3 1 vs. Marshall 23 2-6 1-1 2-4 2-3-5 2 1 2 1 1 1 vs. Marshall 23 2-6 1-1 0-0 0-1-1 2 1 0 0 0 0			VICINIIII	Cy 3 20	/1/-10	Gairic-k	y-Gain	c Juan	136163			
vs. Gardner-Webb 18 3-9 1-3 0-0 5-2-7 1 0 1 0 0 at Montana 15 0-2 0-1 0-0 0-2-2 4 1 0 0 0 1 at Washington St. 12 0-1 0-1 0-0 0-0-0 1 0 0 0 0 0 vs. Morehead St. 20 2-5 0-1 1-2 3-3-6 3 0 2 3 1 vs. Marshall 23 2-6 1-1 2-4 2-3-5 2 1 2 1 1 at Baylor 15* 0-2 0-1 0-0 0-1-1 2 1 0 0 0 0 vs. Tennessee Tech 21* 4-5 1-1 0-0 1-4-5 0 1 0 2 0 vs. Evansville 15* 1-4 0-2 0-0 3-1-4 2 1 2 0 0 0 at FGCU 5 0-2 0-0 0-0 0-0 1 0 1 0 1 0 1 0 0 at Miami (Fla.) 4 0-1 0-0 0-0 0-1 1 0 0 1 0 1 0 1 0 1 vs. Louisville 8 1-2 1-1 0-0 0-1-1 4 0 3 0 0 0 vs. California 15* 0-3 0-1 0-0 0-0-1 4 0 0 1 0 1 0 1 0 1 0 1 0 1 0 1 0 1 0	Opponent	Min	FG-A	3PT-A	FT-A	O-D-T	PF	Α	то	BS	ST	PTS
at Montana 15 0-2 0-1 0-0 0-2-2 4 1 0 0 0 1 at Washington St. 12 0-1 0-1 0-0 0-0-0 1 0 0 0 0 0 vs. Morehead St. 20 2-5 0-1 1-2 3-3-6 3 0 2 3 1 vs. Marshall 23 2-6 1-1 2-4 2-3-5 2 1 2 1 1 at Baylor 15* 0-2 0-1 0-0 0-1-1 2 1 0 0 0 0 0 vs. Tennessee Tech 21* 4-5 1-1 0-0 1-4-5 0 1 0 2 0 vs. Evansville 15* 1-4 0-2 0-0 3-1-4 2 1 2 0 0 at FGCU 5 0-2 0-0 0-0 0 0 0 1 0 1 0 1 0 0 at Miami (Fla.) 4 0-1 0-0 0-1-1 0 0 0-1-1 4 0 3 0 0 at Miami (Fla.) 4 0-1 0-0 0-1-1 4 0 3 0 0 0 vs. California 15* 0-3 0-1 0-0 0-1-1 4 0 3 0 0 0 vs. California 15* 0-3 0-1 0-0 0-0-0 0 0 1 0 1 0 1 at Middle Tennessee 19* 2-4 2-4 2-2 0-2-2 2 0 2 0 0 0 vs. Tennessee 16* 0-5 0-2 0-0 0-0-0 0 1 3 1 1 at TAMU 22 1-4 0-2 0-0 1-4-5 3 0 1 0 2 vs. Georgia 20 1-6 1-3 0-0 0-2-2 2 0 2 1 1 at Florida 7 0-2 0-1 0-0 1-0-1 0 0 1 0 0 at Vanderbilt vs. South Carolina vs. Alabama at Arkansas vs. Alabama at Arkansas vs. Auburn vs. LSU att Mississippi St. vs. Mississippi St.	vs. Sacramento St.	12	1-5	0-3	1-2	1-1-2	1	0	1	0	2	3
at Washington St. 12 0-1 0-1 0-0 0-0-0 1 0 0 0 0 0 vs. Morehead St. 20 2-5 0-1 1-2 3-3-6 3 0 2 3 1 vs. Marshall 23 2-6 1-1 2-4 2-3-5 2 1 2 1 1 at Baylor 15* 0-2 0-1 0-0 0-1-1 2 1 0 0 0 0 0 vs. Tennessee Tech 21* 4-5 1-1 0-0 1-4-5 0 1 0 2 0 vs. Evansville 15* 1-4 0-2 0-0 3-1-4 2 1 2 0 0 at FGCU 5 0-2 0-0 0-0 0-0 0 1 0 1 0 1 0 0 at Mississippi St. vs. Arkansas at South Carolina at Ole Miss vs. Mississippi St.	vs. Gardner-Webb	18	3-9	1-3	0-0	5-2-7	1	0	1	0	0	7
vs. Morehead St. 20 2-5 0-1 1-2 3-3-6 3 0 2 3 1 vs. Marshall 23 2-6 1-1 2-4 2-3-5 2 1 2 1 1 at Baylor 15* 0-2 0-1 0-0 0-1-1 2 1 0 0 0 vs. Tennessee Tech 21* 4-5 1-1 0-0 1-4-5 0 1 0 2 0 vs. Evansville 15* 1-4 0-2 0-0 3-1-4 2 1 2 0 0 at FGCU 5 0-2 0-0 0-0 0-0 0-1 1 0 1 0 0 at Miami (Fla.) 4 0-1 0-0 0-0 0-1-1 0 0 1 0 1 vs. Louisville 8 1-2 1-1 0-0 0-1-1 4 0 3 0 0 vs. California 15* 0-3 0-1 0-0 0-0-0 0 1 0 1 0 1 at Middle Tennessee 19* 2-4 2-4 2-2 0-2-2 2 0 2 0 0 vs. Tennessee 16* 0-5 0-2 0-0 0-0 0-0 0 1 3 1 1 at TAMU 22 1-4 0-2 0-0 1-4-5 3 0 1 0 2 vs Georgia 20 1-6 1-3 0-0 0-2-2 2 0 2 1 1 at Florida 7 0-2 0-1 0-0 1-0-1 0 0 1 0 0 at Vanderbilt vs. South Carolina vs. Alabama at Arkansas vs. Auburn vs. LSU at Mississippi St. vs. Arkansas at South Carolina at Ole Miss vs. Mississippi St.	at Montana	15	0-2	0-1	0-0	0-2-2	4	1	0	0	1	0
vs. Marshall 23 2-6 1-1 2-4 2-3-5 2 1 2 1 1 at Baylor 15* 0-2 0-1 0-0 0-1-1 2 1 0 0 0 vs. Tennessee Tech 21* 4-5 1-1 0-0 1-4-5 0 1 0 2 0 vs. Evansville 15* 1-4 0-2 0-0 3-1-4 2 1 2 0 0 at FGCU 5 0-2 0-0 0-0 0-0-0 1 0 1 0 1 0 1 vs. Louisville 8 1-2 1-1 0-0 0-1-1 4 0 3 0 0 vs. California 15* 0-3 0-1 0-0 0-1-1 4 0 3 0 0 vs. California 15* 0-3 0-1 0-0 0-0-0 0 1 0 1 0 1 at Middle Tennessee 19* 2-4 2-4 2-2 0-2-2 2 0 2 0 0 vs. Tennessee 16* 0-5 0-2 0-0 0-0-0 0 1 3 1 1 at TAMU 22 1-4 0-2 0-0 1-4-5 3 0 1 0 2 vs Georgia 20 1-6 1-3 0-0 0-2-2 2 0 2 1 1 at Florida 7 0-2 0-1 0-0 1-0-1 0 0 1 0 0 at Vanderbilt vs. South Carolina vs. Alabama at Arkansas vs. Auburn vs. LSU at Missouri at Missouri at Mississippi St. vs. Arkansas at South Carolina at Ole Miss vs. Mississippi St.	at Washington St.	12	0-1	0-1	0-0	0-0-0	1	0	0	0	0	0
at Baylor 15* 0-2 0-1 0-0 0-1-1 2 1 0 0 0 0 vs. Tennessee Tech 21* 4-5 1-1 0-0 1-4-5 0 1 0 2 0 vs. Evansville 15* 1-4 0-2 0-0 3-1-4 2 1 2 0 0 at FGCU 5 0-2 0-0 0-0 0-0 1 0 1 0 1 0 1 0 at Miami (Fla.) 4 0-1 0-0 0-0 0-1-1 0 0 1 0 1 0 1 vs. Louisville 8 1-2 1-1 0-0 0-1-1 4 0 3 0 0 vs. California 15* 0-3 0-1 0-0 0-0-0 0 0 1 0 1 0 1 at Middle Tennessee 19* 2-4 2-4 2-2 0-2-2 2 0 2 0 0 vs. Tennessee 16* 0-5 0-2 0-0 0-0-0 0 0 1 3 1 1 at TAMU 22 1-4 0-2 0-0 1-4-5 3 0 1 0 2 vs Georgia 20 1-6 1-3 0-0 0-2-2 2 0 2 1 1 at Florida 7 0-2 0-1 0-0 1-0-1 0 0 1 0 0 at Vs. South Carolina vs. South Carolina vs. Alabama at Arkansas vs. Auburn vs. LSU at Mississippi St. vs. Arkansas at South Carolina at Ole Miss vs. Mississippi St.	vs. Morehead St.	20	2-5	0-1	1-2	3-3-6	3	0	2	3	1	5
vs. Tennessee Tech 21* 4-5 1-1 0-0 1-4-5 0 1 0 2 0 vs. Evansville 15* 1-4 0-2 0-0 3-1-4 2 1 2 0 0 at FGCU 5 0-2 0-0 0-0 0-0 0-0 1 0 1 0 1 vs. Louisville 8 1-2 1-1 0-0 0-1-1 0 0 1 0 1 vs. Louisville 8 1-2 1-1 0-0 0-1-1 4 0 3 0 0 vs. California 15* 0-3 0-1 0-0 0-0-0 0 0 1 0 1 at Middle Tennessee 19* 2-4 2-4 2-2 0-2-2 2 0 2 0 0 vs. Tennessee 16* 0-5 0-2 0-0 0-0-0 0 1 3 1 1 at TAMU 22 1-4 0-2 0-0 1-4-5 3 0 1 0 2 vs Georgia 20 1-6 1-3 0-0 0-2-2 2 0 2 1 1 at Florida 7 0-2 0-1 0-0 1-0-1 0 0 1 0 0 at Vanderbilt vs. South Carolina vs. Alabama at Arkansas vs. Auburn vs. LSU at Mississippi St. vs. Arkansas at South Carolina at Ole Miss vs. Mississippi St.	vs. Marshall	23	2-6	1-1	2-4	2-3-5	2	1	2	1	1	7
vs. Evansville 15* 1-4 0-2 0-0 3-1-4 2 1 2 0 0 at FGCU 5 0-2 0-0 0-0 0-0 0-0 1 0 1 0 1 out FGCU 5 0-2 0-0 0-0 0-0 0-1 1 0 1 0 0 at Miami (Fla.) 4 0-1 0-0 0-0 0-1-1 0 0 1 0 1 vs. Louisville 8 1-2 1-1 0-0 0-1-1 4 0 3 0 0 vs. California 15* 0-3 0-1 0-0 0-0-0 0 0 1 0 1 at Middle Tennessee 19* 2-4 2-4 2-2 0-2-2 2 0 2 0 0 vs. Tennessee 16* 0-5 0-2 0-0 0-0-0 0 1 3 1 1 at TAMU 22 1-4 0-2 0-0 1-4-5 3 0 1 0 2 vs Georgia 20 1-6 1-3 0-0 0-2-2 2 0 2 1 1 at Florida 7 0-2 0-1 0-0 1-0-1 0 0 1 0 0 at Vanderbilt vs. South Carolina vs. Alabama at Arkansas vs. Auburn vs. LSU at Missouri at Missouri at Mississippi St. vs. Arkansas at South Carolina at Ole Miss vs. Mississippi St.	at Baylor	15*	0-2	0-1	0-0	0-1-1	2	1	0	0	0	0
at FGCU 5 0-2 0-0 0-0 0-0-0 1 0 1 0 1 0 0 at Miami (Fla.) 4 0-1 0-0 0-0 0-1-1 0 0 1 0 1 0 1 vs. Louisville 8 1-2 1-1 0-0 0-1-1 4 0 3 0 0 vs. California 15* 0-3 0-1 0-0 0-0-0 0 0 1 0 1 0 1 at Middle Tennessee 19* 2-4 2-4 2-2 0-2-2 2 0 2 0 0 vs. Tennessee 16* 0-5 0-2 0-0 0-0-0 0 1 3 1 1 1 at TAMU 22 1-4 0-2 0-0 1-4-5 3 0 1 0 2 vs Georgia 20 1-6 1-3 0-0 0-2-2 2 0 2 1 1 at Florida 7 0-2 0-1 0-0 1-0-1 0 0 1 0 0 0 0 0 0 0 0 0 0	vs. Tennessee Tech	21*	4-5	1-1	0-0	1-4-5	0	1	0	2	0	9
at Miami (Fla.)	vs. Evansville	15*	1-4	0-2	0-0	3-1-4	2	1	2	0	0	2
vs. Louisville 8 1-2 1-1 0-0 0-1-1 4 0 3 0 0 vs. California 15* 0-3 0-1 0-0 0-0-0 0 0 1 0 1 at Middle Tennessee 19* 2-4 2-4 2-2 0-2-2 2 0 2 0 0 vs. Tennessee 16* 0-5 0-2 0-0 0-0-0 0 1 3 1 1 at TAMU 22 1-4 0-2 0-0 1-4-5 3 0 1 0 2 vs Georgia 20 1-6 1-3 0-0 0-2-2 2 0 2 1 1 at Florida 7 0-2 0-1 0-0 1-0-1 0 0 1 0 0 at Vanderbilt vs. South Carolina vs. Alabama at Arkansas vs. Auburn vs. LSU at Missouri at Mississippi St. vs. Arkansas at South Carolina at Ole Miss vs. Mississippi St.	at FGCU	5	0-2	0-0	0-0	0-0-0	1	0	1	0	0	0
vs. California 15* 0-3 0-1 0-0 0-0-0 0 0 1 0 1 at Middle Tennessee 19* 2-4 2-4 2-2 0-2-2 2 0 2 0 0 vs. Tennessee 16* 0-5 0-2 0-0 0-0-0 0 1 3 1 1 at TAMU 22 1-4 0-2 0-0 1-4-5 3 0 1 0 2 vs Georgia 20 1-6 1-3 0-0 0-2-2 2 0 2 1 1 at Florida 7 0-2 0-1 0-0 1-0-1 0 0 1 0 0 at Vanderbilt vs. South Carolina vs. Alabama at Arkansas vs. Auburn vs. LSU at Missouri at Mississippi St. vs. Arkansas at South Carolina at Ole Miss vs. Mississippi St.	at Miami (Fla.)	4	0-1	0-0	0-0	0-1-1	0	0	1	0	1	0
at Middle Tennessee 19* 2-4 2-4 2-2 0-2-2 2 0 2 0 0 0 vs. Tennessee 16* 0-5 0-2 0-0 0-0-0 0 1 3 1 1 at TAMU 22 1-4 0-2 0-0 1-4-5 3 0 1 0 2 vs Georgia 20 1-6 1-3 0-0 0-2-2 2 0 2 1 1 at Florida 7 0-2 0-1 0-0 1-0-1 0 0 1 0 0 at Vanderbilt vs. South Carolina vs. Alabama at Arkansas vs. Auburn vs. LSU at Missouri at Mississippi St. vs. Arkansas at South Carolina at Ole Miss vs. Mississippi St.			1-2	1-1	0-0	0-1-1	4	0	3	0	0	3
vs. Tennessee 16* 0-5 0-2 0-0 0-0-0 0 1 3 1 1 at TAMU 22 1-4 0-2 0-0 1-4-5 3 0 1 0 2 vs Georgia 20 1-6 1-3 0-0 0-2-2 2 0 2 1 1 at Florida 7 0-2 0-1 0-0 1-0-1 0 0 1 0 0 at Vanderbilt vs. South Carolina vs. Alabama at Arkansas vs. Auburn vs. LSU at Missouri at Mississippi St. vs. Arkansas at South Carolina at Ole Miss vs. Mississippi St.	vs. California	15*	0-3	0-1	0-0	0-0-0	0	0	1	0	1	0
at TAMU 22 1-4 0-2 0-0 1-4-5 3 0 1 0 2 vs Georgia 20 1-6 1-3 0-0 0-2-2 2 0 2 1 1 at Florida 7 0-2 0-1 0-0 1-0-1 0 0 1 0 0 at Vanderbilt vs. South Carolina vs. Alabama at Arkansas vs. Auburn vs. LSU at Missouri at Mississippi St. vs. Arkansas at South Carolina at Ole Miss vs. Mississippi St.	at Middle Tennessee	19*	2-4	2-4	2-2	0-2-2	2	0	2	0	0	8
vs Georgia 20 1-6 1-3 0-0 0-2-2 2 0 2 1 1 at Florida 7 0-2 0-1 0-0 1-0-1 0 0 1 0 0 at Vanderbilt vs. South Carolina vs. Alabama at Arkansas vs. Auburn vs. LSU at Missouri at Mississippi St. vs. Arkansas at South Carolina at Ole Miss vs. Mississippi St.	vs. Tennessee	16*	0-5	0-2	0-0	0-0-0	0	1	3	1	1	0
at Florida 7 0-2 0-1 0-0 1-0-1 0 0 1 0 0 at Vanderbilt vs. South Carolina vs. Alabama at Arkansas vs. Auburn vs. LSU at Missouri at Mississippi St. vs. Arkansas at South Carolina at Ole Miss vs. Mississippi St.	at TAMU	22	1-4	0-2	0-0	1-4-5	3	0	1	0	2	2
at Vanderbilt vs. South Carolina vs. Alabama at Arkansas vs. Auburn vs. LSU at Missouri at Mississippi St. vs. Arkansas at South Carolina at Ole Miss vs. Mississippi St.	vs Georgia	20	1-6	1-3	0-0	0-2-2	2	0	2	1	1	3
vs. South Carolina vs. Alabama at Arkansas vs. Auburn vs. LSU at Missouri at Mississippi St. vs. Arkansas at South Carolina at Ole Miss vs. Mississippi St.	at Florida	7	0-2	0-1	0-0	1-0-1	0	0	1	0	0	0
vs. Alabama at Arkansas vs. Auburn vs. LSU at Missouri at Mississippi St. vs. Arkansas at South Carolina at Ole Miss vs. Mississippi St.	at Vanderbilt											
at Arkansas vs. Auburn vs. LSU at Missouri at Mississippi St. vs. Arkansas at South Carolina at Ole Miss vs. Mississippi St.												
vs. Auburn vs. LSU at Missouri at Mississippi St. vs. Arkansas at South Carolina at Ole Miss vs. Mississippi St.	vs. Alabama											
vs. LSU at Missouri at Mississippi St. vs. Arkansas at South Carolina at Ole Miss vs. Mississippi St.	at Arkansas											
at Missouri at Mississippi St. vs. Arkansas at South Carolina at Ole Miss vs. Mississippi St.												
at Mississippi St. vs. Arkansas at South Carolina at Ole Miss vs. Mississippi St.	vs. LSU											
vs. Arkansas at South Carolina at Ole Miss vs. Mississippi St.	at Missouri											
at South Carolina at Ole Miss vs. Mississippi St.												
at Ole Miss vs. Mississippi St.												
vs. Mississippi St.	at South Carolina											
· · · · · · · · · · · · · · · · · · ·												
	vs. Mississippi St.											
* Started game	* Started game											

McKinney's 2017-18 Game-by-Game Statistics

2017-18 Season Highs

POINTS:	9 vs. Tennessee Tech, 12/03/17
FGM:	4 vs. Tennessee Tech, 12/03/17
FGA:	9 vs. Gardner-Webb, 11/12/17
FTM:	2 vs. Marshall, 11/26/17
FTA:	4 vs. Marshall, 11/26/17
3FGM:	2 at MTSU, 12/28/17
3FGA:	4 at MTSU, 12/28/17
O-REBOUNDS:	5 vs. Gardner-Webb, 11/12/17
D-REBOUNDS:	4 at TAMU, 01/04/18
TOTAL REBOUNDS:	7 vs. Gardner-Webb, 11/12/17
Assists:	1, 6x, last vs. Tennessee, 12/31/17
BLOCKS:	3 vs. Morehead State, 11/22/17
STEALS:	2, twice, last at TAMU, 01/04/18
MINUTES:	23 vs. Marshall, 11/26/17

	arcer migns
POINTS:	9 vs. Tennessee Tech, 12/03/17
FGM:	4 vs. Tennessee Tech, 12/03/17
FGA:	9 vs. Gardner-Webb, 11/12/17
FTM:	2 vs. Marshall, 11/26/17
FTA:	4 vs. Marshall, 11/26/17
3FGM:	2 at MTSU, 12/28/17
3FGA:	4 at MTSU, 12/28/17
O-REBOUNDS:	5 vs. Gardner-Webb, 11/12/17
D-REBOUNDS:	4 at TAMU, 01/04/18
TOTAL REBOUNDS:	7 vs. Gardner-Webb, 11/12/17
Assists:	1, 6x, last vs. Tennessee, 12/31/17

BLOCKS:

STEALS:

MINUTES:

3 vs. Morehead State, 11/22/17

2, twice, last at TAMU, 01/04/18

23 vs. Marshall, 11/26/17

Career Highs

Extras									
	17-18	Career							
Scored 10+ Points	-	-							
Scored 15+ Points	-	-							
Scored 20+ Points	-	-							
Made 3+ 3FG	-	-							
Double-figure Rebounds	-	-							
Double-doubles	-	-							
3+ Assists	-	-							
2+ Steals	1	1							
Led UK in Scoring	-	-							
Led UK in Rebounds	-	-							
Led UK in Assists	-	-							
Led UK in Steals	2	2							
Led UK in Blocks	2	2							

KeKe McKinney's Career Stats

Year	GP-GS MIN	FG-FGA	PCT	3FG-FGA	PCT	FT-FTA	PCT	OFF-DEF	TOT-AVG	PF-FO	Α	TO	BLK	ST	PTS-AVG
2017-18	18-6 266-14.8	18-68	.265	7-28	.250	6-10	.600	17-27	44-2.4	28-0	6	23	8	11	49-2.7
TOTAL	18-6 266-14.8	18-68	.265	7-28	.250	6-10	.600	17-27	44-2.4	28-0	6	23	8	11	49-2.7

4

Maci Morris • 6-0 • Guard • Junior

PINEVILLE, KY. (BELL COUNTY HS)

2017-18 (Junior)



- Has played limited minutes in the past two games due to a bruised knee bone.
- Morris leads UK with 15.4 points per game.
- Leads the team in 3s made this season with 39.
- Ranks 20th nationally (Div. I) and second in SEC in 3-point shooting percentage at 44.8
 percent.
- Has scored 20 or more points in five games this season, a feat which she's only accomplished once in her career prior to this season.
- Before the Georgia game, led Kentucky in scoring in six consecutive contests.
- Is just 50 points away from entering UK's 1,000 point club.
- Matched a season-high 22 points to lead all scorers vs. No. 19 Texas A&M.
- Recorded 20 points on 8-of-9 shooting, including 4-of-5 from 3, in the win over Evansville.
- Added a game-high 16 points in just 17 minutes of action against Tennessee Tech.
- Posted her second 20+ point game of the season against No. 9/9 Baylor, scoring a season-high 22 points to go along with five rebounds.
- Went 5-of-8 from the 3-point line against Baylor, tying a career-high with five 3s made.
- Ranks No. 7 on Kentucky's list of all-time three pointers made with 139.
- Posted 20 points in the win at Washington State for her second career 20+ performance.
- Recorded her first career double-double vs. Gardner-Webb on Nov. 12, adding 10 points and a career-high 10 boards.

Morris' 2017-18 Game-by-Game Statistics											
Opponent	Min	FG-A	3PT-A	FT-A	O-D-T	PF	Α	то	BS	ST	PTS
vs. Sacramento St.	16*	4-8	2-3	2-2	1-3-4	3	2	1	0	1	12
vs. Gardner-Webb	32*	4-13	0-5	2-2	1-9-10	2	4	2	3	1	10
at Montana	31*	5-8	3-6	3-3	0-2-2	4	2	2	1	0	16
at Washington St.	32*	7-16	3-6	3-4	2-4-6	2	1	4	0	1	20
vs. Morehead St.	23*	7-8	5-6	0-0	0-2-2	2	3	2	0	3	19
vs. Marshall	28*	6-13	3-6	0-0	1-2-3	2	2	0	0	2	15
at Baylor	35*	7-17	5-8	3-6	0-5-5	2	0	3	0	0	22
vs. Tennessee Tech	17*	6-7	2-2	2-2	1-5-6	2	2	1	3	1	16
vs. Evansville	21*	8-9	4-5	0-0	0-2-2	1	3	0	2	0	20
at FGCU	33*	2-4	1-1	1-2	0-3-3	5	2	0	0	0	6
at Miami (Fla.)	35*	7-22	2-8	2-2	2-5-7	3	1	4	1	2	18
vs. Louisville	40*	6-13	1-3	3-4	0-5-5	1	0	4	1	0	16
vs. California	34*	9-26	3-7	0-0	3-5-8	3	0	1	0	1	21
at Middle Tennessee	35*	5-12	0-3	3-3	0-4-4	2	3	2	0	2	13
vs. Tennessee	29*	6-14	3-8	3-3	0-2-2	4	0	1	0	3	18
at TAMU	38*	9-18	2-6	2-2	0-3-3	2	4	4	0	0	22
vs Georgia	21*	4-10	0-3	1-3	0-0-0	1	0	1	1	2	9
at Florida	20*	2-4	0-1	1-2	1-5-6	0	2	1	0	1	5
at Vanderbilt											
vs. South Carolina											
vs. Alabama											
at Arkansas											
vs. Auburn											
vs. LSU											
at Missouri											
at Mississippi St.											
vs. Arkansas											
at South Carolina											
at Ole Miss											
vs. Mississippi St.											
* Started game											

2017-18 Season Highs

POINTS:	22, twice, last at TAMU, 01/04/18
FGM:	9, twice, last at TAMU, 01/04/18
FGA:	26 vs. Cal, 12/21/17
FTM:	3, 5x, last vs. Tennessee, 12/31/17
FTA:	6 at Baylor, 11/30/17 7
3FGM:	5, twice, last at Baylor, 11/30/17
3FGA:	8, 3x, last vs. Tennessee, 12/31/17
O-REBOUNDS:	3 vs. Cal, 12/21/17
D-REBOUNDS:	9 vs. Gardner-Webb, 11/12/17
TOTAL REBOUN	DS: 10 vs. Gardner-Webb, 11/12/17
Assists:	4, twice, last at TAMU, 01/04/18
Вьоскя:	3, twice, last vs. Tennessee Tech, 12/03/17
STEALS:	3, twice, last vs. Tennessee, 12/31/17
MINUTES:	40 vs. Louisville, 12/17/17

Career Highs

_	00 11 0 10/11/10
POINTS:	29 vs. Arizona St., 12/11/16
FGM:	9, 3x, last at TAMU, 01/04/18
FGA:	26 vs. Cal, 12/21/17
FTM:	9 vs. Arizona St., 12/11/16
FTA:	9 vs. Arizona St., 12/11/16
3FGM:	5, 4x, last at Baylor, 11/30/17
3FGA:	10 at Auburn, 01/22/17
O-REBOUNDS:	3, twice, last vs. Cal, 12/21/17
D-REBOUNDS:	9, twice, last vs. Gardner-Webb, 11/12/17
TOTAL REBOUN	DS: 10 vs. Gardner-Webb, 11/12/17
Assists:	4, 4x, last at TAMU, 01/04/18
BLOCKS:	3, twice, last vs. Tennessee Tech, 12/03/17
STEALS:	3, twice, last vs. Tennessee, 12/31/17
MINUTES:	42 at Louisville, 12/04/16

Extras

	17-18	Career
Scored 10+ Points	15	53
Scored 15+ Points	12	23
Scored 20+ Points	5	6
Made 3+ 3FG	8	20
Double-figure Rebounds	1	1
Double-doubles	1	1
3+ Assists	5	16
2+ Steals	6	13
Led UK in Scoring	11	16
Led UK in Rebounds	2	4
Led UK in Assists	4	8
Led UK in Blocks	5	16

Maci Morris' Career Stats

Year	GP-GS MIN	FG-FGA	PCT	3FG-FGA	PCT	FT-FTA	PCT	OFF-DEF	TOT-AVG	PF-FO	Α	TO	BLK	ST	PTS-AVG
2015-16	33-33 820-24.8	3 101-254	.398	49-125	.392	30-35	.857	8-77	85-2.6	78-4	31	54	7	19	281-8.5
2016-17	33-33 1078-32.	7 132-383	.345	53-164	.323	74-84	.881	13-78	91-2.8	90-2	52	83	20	20	391-11.8
2017-18	18-18 520-28.9	104-222	.468	39-87	.448	31-40	.775	12-66	78-4.3	41-1	31	33	12	20	278-15.4
TOTAL	84-84 2418-28.	8 337-859	.392	141-376	.375	135-159	.849	33-221	254-3.0	209-7	114	170	39	59	950-11.3



Amanda Paschal • 5-7 • Guard • Junior

Brooklyn, N.Y. (Gulf Coast State College/Chipley HS)

2017-18 (Junior)

- Came in clutch off the bench in the win over Florida, adding 12 points, 10 of which were in the second half.
- Made a career-high two 3s against the Gators.
- Matched a season-high three assists against No. 9/9 Baylor.
- Played a season-high 20 minutes against Morehead State, going 5-of-8 from the floor to score in double-digits for the first time with 11 points.
- Provided important minutes on both ends of the court against Washington State, posting a career-high eight points with a career-best three assists and three rebounds.
- Had four points, five rebounds and two dimes vs. GWU on Nov. 12.
- Added five points in 17 minutes of action in her Kentucky debut vs. Sacramento State.
- Experienced player that won a junior college national championship.
- Missed her second year of junior college with an injury, but came into summer workouts motivated and was able to participate in summer workouts.

Paschal's 2017-18 Game-by-Game Statistics											
Opponent	Min	FG-A	3PT-A	FT-A	O-D-T	PF	Α	то	BS	ST	PTS
vs. Sacramento St.	17	1-2	0-1	3-4	0-0-0	0	2	0	0	0	5
vs. Gardner-Webb	15	2-4	0-1	0-0	1-4-5	1	2	0	0	0	4
at Montana	8	0-2	0-1	0-0	0-1-1	1	1	1	0	0	0
at Washington St.	15	4-7	0-1	0-0	2-1-3	0	3	1	0	0	8
vs. Morehead St.	20	5-8	0-1	1-3	1-1-2	0	2	0	0	0	11
vs. Marshall	11	0-4	0-0	2-2	4-1-5	0	0	1	0	0	2
at Baylor	17	0-2	0-0	0-2	2-1-3	1	3	0	0	0	0
vs. Tennessee Tech	15	1-2	0-0	1-2	1-1-2	1	2	2	0	0	3
vs. Evansville	8	2-3	1-1	0-0	0-2-2	0	0	0	0	0	5
at FGCU	9	1-5	0-1	0-0	0-1-1	0	0	0	0	0	2
at Miami (Fla.)	20	1-3	0-1	2-2	1-1-2	3	1	0	0	1	4
vs. Louisville	4	0-1	0-0	1-2	0-0-0	1	0	0	0	0	1
vs. California				DN	P - Coach	's Decisi	on				
at Middle Tennessee	10	1-2	0-0	0-0	0-2-2	1	0	0	0	0	2
vs. Tennessee				DN	P - Coach	's Decisi	on				
at TAMU	3	0-1	0-0	0-0	0-0-0	0	0	1	0	0	0
vs Georgia	4	0-0	0-0	1-2	0-0-0	0	0	0	0	0	1
at Florida	21	5-8	2-3	0-0	0-0-0	1	1	1	0	2	12
at Vanderbilt											
vs. South Carolina											
vs. Alabama											
at Arkansas											
vs. Auburn											
vs. LSU											
at Missouri											
at Mississippi St.											
vs. Arkansas											
at South Carolina											
at Ole Miss											
vs. Mississippi St.											
* Started game											

2017-18 Season Highs

POINTS:	12 at Florida, 01/11/18
FGM:	5, twice, last at Florida, 01/11/18
FGA:	8, twice, last at Florida, 01/11/18
FTM:	3 vs. Sacramento St., 11/10/17
FTA:	4 vs. Sacramento St., 11/10/17
3FGM:	2 at Florida, 01/11/18
3FGA:	3 at Florida, 01/11/18
O-REBOUNDS:	4 vs. Marshall, 11/26/17
D-REBOUNDS:	4 vs. Gardner-Webb, 11/12/17
TOTAL REBOUNDS:	5, twice, last vs. Marshall, 11/26/17
Assists:	3, twice, last at Baylor, 11/30/17
BLOCKS:	-
STEALS:	2 at Florida, 01/11/18
MINUTES:	21 at Florida, 01/11/18

Career Highs

POINTS:	12 at Florida, 01/11/18
FGM:	5, twice, last at Florida, 01/11/18
FGA:	8, twice, last at Florida, 01/11/18
FTM:	3 vs. Sacramento St., 11/10/17
FTA:	4 vs. Sacramento St., 11/10/17
3FGM:	2 at Florida, 01/11/18
3FGA:	3 at Florida, 01/11/18
O-REBOUNDS:	4 vs. Marshall, 11/26/17
D-REBOUNDS:	4 vs. Gardner-Webb, 11/12/17
TOTAL REBOUNDS:	5, twice, last vs. Marshall, 11/26/17
Assists:	3, twice, last at Baylor, 11/30/17
BLOCKS:	-
STEALS:	2 at Florida, 01/11/18
MINUTES:	21 at Florida, 01/11/18

Extras

	17-18	Career
Scored 10+ Points	2	2
Scored 15+ Points	-	-
Scored 20+ Points	-	-
Double-figure Rebounds	-	-
Double-doubles	-	-
3+ Assists	2	2
2+ Steals	1	1
Led UK in Scoring	-	-
Led UK in Rebounds	-	-
Led UK in Assists	-	-
Led UK in Steals	-	-
Led UK in Blocks	-	-

Amanda Paschal's Career Stats

Year	GP-GS MIN	FG-FGA	PCT	3FG-FGA	PCT	FT-FTA	PCT	OFF-DEF	TOT-AVG	PF-FO	Α	TO	BLK	ST	PTS-AVG
2017-18	16-0 197-12.3	23-54	.426	3-11	.273	11-19	.579	12-16	28-1.8	10-0	17	7	0	3	60-3.8
TOTAL	16-0 197-12.3	23-54	.426	3-11	.273	11-19	.579	12-16	28-1.8	10-0	17	7	0	3	60-3.8

14

Tatyana Wyatt • 6-2 • Forward • Freshman

COLUMBUS, GA. (COLUMBUS HS)



2017-18 (Freshman)

- Is third on the team in scoring, averaging 8.6 points per game.
- Made her third career start at Florida, adding six points and a career-high six defensive rebounds.
- Had a career-high five defensive boards vs. No. 7 Tennessee.
- Added 10 points vs. No. 24 Cal on Dec. 21.
- Scored in double figures for the fifth time this season against No. 3 Louisville, adding 10 points.
- Made her first career start against FGCU, playing a season-high 20 minutes, scoring 11 points with eight rebounds.
- Recorded her first career double-double against Evansville with 20 points and 10 rebounds.
- The first player on the team to record a 20-10 game this season.

Wyatt's 2017-18 Game-hy-Game Statistics

- Played a then-season-high 16 minutes against Tennessee Tech, adding 12 points on 6-of-9 shooting.
- Recorded a career-high and team-high three blocks in the win over Tennessee Tech.
- Sat out five games due to concussion protocol, and made her return to the court vs. No. 9
 Baylor.
- Made one 3-pointer and grabbed a season-high four rebounds at Baylor.
- Added 13 points in just 15 minutes of play in her collegiate debut vs. Sacramento State, going 5-of-6 from the floor, and 2-of-3 from the charity stripe in the contest.
- Was the highest-scoring newcomer in Kentucky's season opener.

Wyatt's 2017-18 Game-by-Game Statistics											
Opponent	Min	FG-A	3PT-A	FT-A	O-D-T	PF	Α	то	BS	ST	PTS
vs. Sacramento St.	15	5-6	1-2	2-3	0-2-2	2	0	1	0	1	13
vs. Gardner-Webb				DN	P - Concu	ssion					
at Montana				DN	P - Concu	ssion					
at Washington St.				DN	P - Concu	ssion					
vs. Morehead St.				DN	P - Concu	ssion					
vs. Marshall				DN	P - Concu	ssion					
at Baylor	13	1-7	1-3	0-2	3-1-4	4	0	2	0	0	3
vs. Tennessee Tech	16	6-9	0-1	0-1	2-1-3	3	2	2	3	0	12
vs. Evansville	19	8-11	1-2	3-4	8-2-10	0	0	2	1	1	20
at FGCU	20*	5-12	0-2	1-1	5-3-8	4	1	4	1	1	11
at Miami (Fla.)	20*	2-8	2-4	0-0	1-1-2	2	0	1	0	0	6
vs. Louisville	19	3-6	1-2	3-4	0-2-2	2	0	0	0	0	10
vs. California	23	3-7	2-3	2-2	4-2-6	4	1	1	0	1	10
at Middle Tennessee	22	2-4	1-3	4-4	0-2-2	3	1	2	1	0	9
vs. Tennessee	18	2-5	0-1	0-0	1-5-6	0	0	0	0	1	4
at TAMU	12	2-2	0-0	2-2	0-1-1	1	0	0	0	0	6
vs Georgia	10	0-4	0-0	2-4	0-1-1	1	0	1	1	0	2
at Florida	33*	3-11	0-2	0-0	0-6-6	2	0	2	0	0	6
at Vanderbilt											
vs. South Carolina											
vs. Alabama											
at Arkansas											
vs. Auburn											
vs. LSU											
at Missouri											
at Mississippi St.											
vs. Arkansas											
at South Carolina											
at Ole Miss											
vs. Mississippi St.											
* Started game											

2017-18 Season Highs

POINTS:	20 vs. Evansville, 12/05/17
FGM:	8 vs. Evansville, 12/05/17
FGA:	12 at FGCU, 12/08/17
FTM:	4 at MTSU, 12/28/17
FTA:	4, 4x, last vs. Georgia, 01/07/18
3FGM:	2, twice, last vs. Cal, 12/21/17
3FGA:	4 at Miami, 12/10/17
O-REBOUNDS:	8 vs. Evansville, 12/05/17
D-REBOUNDS:	6 at Florida, 01/11/18
TOTAL REBOUNDS:	10 vs. Evansville, 12/05/17
Assists:	2 vs. Tennessee Tech, 12/03/17
Вьоскя:	3 vs. Tennessee Tech, 12/03/17
STEALS:	1, 5x, last vs. Tennessee, 12/31/17
MINUTES:	33 at Florida, 01/11/18

Career Highs

POINTS:	20 vs. Evansville, 12/05/17
FGM:	8 vs. Evansville, 12/05/17
FGA:	12 at FGCU, 12/08/17
FTM:	4 at MTSU, 12/28/17
FTA:	4, 4x, last vs. Georgia, 01/07/18
3FGM:	2, twice, last vs. Cal, 12/21/17
3FGA:	4 at Miami, 12/10/17
O-REBOUNDS:	8 vs. Evansville, 12/05/17
D-REBOUNDS:	5 vs. Tennessee, 12/31/17
TOTAL REBOUNDS:	10 vs. Evansville, 12/05/17
ASSISTS:	2 vs. Tennessee Tech, 12/03/17
Вьоскя:	3 vs. Tennessee Tech, 12/03/17
STEALS:	1, 5x, last vs. Tennessee, 12/31/17
MINUTES:	33 at Florida, 01/11/18

Extras

Scored 10+ Points Scored 15+ Points Scored 20+ Points Made 3+ 3FG Double-figure Rebounds Double-doubles 3+ Assists 2+ Steals Led UK in Scoring Led UK in Rebounds Led UK in Assists Led UK in Steals	17-18 6 1 1 1 1 1 2 - 1	Career 6 1 1 - 1 1 1 1 2 2 - 1 2 2
Led UK in Steals Led UK in Blocks	2	2

Tatyana Wyatt's Career Stats

Year	GP-GS MIN	FG-FGA	PCT	3FG-FGA	PCT	FT-FTA	PCT	OFF-DEF	TOT-AVG	PF-FO	Α	то	BLK	ST	PTS-AVG
2017-18	13-3 240-18.5	42-92	.457	9-25	.360	19-27	.704	24-29	53-4.1	28-0	5	18	7	5	112-8.6
TOTAL	13-3 240-18.5	42-92	.457	9-25	.360	19-27	.704	24-29	53-4.1	28-0	5	18	7	5	112-8.6



Jessica Hardin • 5-8 • Guard • R-Senior

MONTICELLO, KY. (BELLARMINE/WAYNE COUNTY HS)



2017-18 (Redshirt-Senior)

- Scored three points vs. Morehead State on 1-of-2 3-point shooting.
- Added one 3-pointer and one assist in the win over GWU.
- Played five minutes with one assist in UK's 2017-18 season opener.
- Former Kentucky high school standout that played at Bellarmine her freshman season before transferring to UK to focus on academics.
- Walked on the team during the summer of 2016 and impressed the coaches with her work ethic and skill and was awarded a scholarship at the end of summer workouts.
- Played in 16 games with 12.3 minutes per game in 2016-17, missing significant time after non-conference play due to a concussion.
- Led the Wildcats in 3-point percentage last season, going 12-of-33 from long range.

vs. Gardner-Webb 7 1-2 1-2 0-0 0-1-1 1 1 0 0 0 0 3 at Montana 8 0-2 0-1 0-0 0-0-0 0 0 0 0 0 0 0 at Washington St. 3 0-2 0-2 0-0 0-0-0 1 0 0 0 0 1 vs. Morehead St. 6 1-3 1-2 0-0 0-1-1 1 0 0 0 0 0 3 vs. Marshall 7 0-1 0-1 0-0 0-0-0 0 1 0 0 0 0 3 vs. Marshall 7 0-1 0-1 1 0-1 0-0 0-0-0 0 1 0 0 0 0 vs. Tennessee Tech 6 1-2 1-2 0-0 0-1-1 1 0 1 0 1 3 vs. Evansville 6 0-1 0-1 1-2 0-0-0 0 0 0 0 0 0 1 at FGCU DNP - Coach's Decision at Miami (Fla.) 3 0-0 0-0 0-1-1 0 0 0 0 0 0 0 0 vs. Louisville DNP - Coach's Decision at Middle Tennessee DNP - Coach's Decision The Coach's Decision at Middle Tennessee DNP - Coach's Decision The Coach's Decision at TAMU DNP - Coach's Decision at TAMU DNP - Coach's Decision at Vanderbilt vs. South Carolina vs. Alabama at Arkansas vs. Alabama at Arkansas vs. Auburn vs. LSU at Missouri at Missouri at Misssuri at Misssuri at South Carolina at Ole Miss			Harun	1 3 201	7-10 C	Jaille-Dy	-Gaille	Jialis	tics			
vs. Gardner-Webb 7 1-2 1-2 0-0 0-1-1 1 1 0 0 0 0 3 at Montana 8 0-2 0-1 0-0 0-0-0 0 0 0 0 0 0 0 0 at Washington St. 3 0-2 0-2 0-0 0-0-0 1 0 0 0 0 1 0 vs. Morehead St. 6 1-3 1-2 0-0 0-1-1 1 0 0 0 0 0 3 vs. Morehead St. 6 1-3 1-2 0-0 0-1-1 1 0 0 0 0 0 3 at Baylor	Opponent	Min	FG-A	3PT-A	FT-A	O-D-T	PF	Α	то	BS	ST	PTS
at Montana 8 0-2 0-1 0-0 0-0-0 0 0 0 0 0 0 0 0 at Washington St. 3 0-2 0-2 0-0 0-0-0 1 0 0 0 0 1 0 0 0 3 vs. Morehead St. 6 1-3 1-2 0-0 0-1-1 1 0 0 0 0 0 3 vs. Marshall 7 0-1 0-1 0-0 0-0-0 0 1 0 0 0 0 0 3 vs. Marshall 7 0-1 0-1 1 0-1 0-0 0-0-0 0 1 0 0 0 0 0 0	vs. Sacramento St.	5	0-0	0-0	0-0	0-0-0	0	1	1	0	0	0
at Washington St. 3 0-2 0-2 0-0 0-0-0 1 0 0 0 1 0 vs. Morehead St. 6 1-3 1-2 0-0 0-1-1 1 0 0 0 0 3 vs. Marshall 7 0-1 0-1 0-1 0-0 0-0-0 0 1 0 0 0 0 at Baylor DNP - Coach's Decision vs. Tennessee Tech 6 1-2 1-2 0-0 0-1-1 1 0 1 0 1 3 vs. Evansville 6 0-1 0-1 1-2 0-0-0 0 0 0 0 0 0 1 at FGCU DNP - Coach's Decision at Miami (Fla.) 3 0-0 0-0 0-0 0-1-1 0 0 0 0 0 0 0 vs. Louisville DNP - Coach's Decision vs. California DNP - Coach's Decision at Middle Tennessee DNP - Coach's Decision at Middle Tennessee DNP - Coach's Decision vs. Tennessee DNP - Coach's Decision at TAMU DNP - Coach's Decision vs. Georgia DNP - Coach's Decision at Tamu DNP - Coach's Decision vs. Georgia DNP - Coach's Decision at Tamu DNP - Coach's Decision vs. Alabama at Arkansas vs. Auburn vs. LSU at Missouri at Missouri at Missouri at Missouri at Missosippi St. vs. Arkansas vs. Arkansas at Couth Carolina at Ole Miss vs. Mississisppi St.	vs. Gardner-Webb	7	1-2	1-2	0-0	0-1-1	1	1	0	0	0	3
vs. Morehead St. 6 1-3 1-2 0-0 0-1-1 1 0 0 0 0 0 3 vs. Marshall 7 0-1 0-1 0-0 0-0-0 0 1 0 0 0 0 0 at Baylor vs. Tennessee Tech 6 1-2 1-2 1-2 0-0 0-1-1 1 0 1 0 1 3 vs. Evansville 6 0-1 0-1 1-2 0-0-0 0 0 0 0 0 0 1 at FGCU DNP - Coach's Decision vs. Evansville 6 0-1 0-1 1-2 0-0-0 0 0 0 0 0 0 1 at FGCU DNP - Coach's Decision at Miami (Fla.) 3 0-0 0-0 0-1-1 0 0 0 0 0 0 0 0 vs. Louisville DNP - Coach's Decision vs. California DNP - Coach's Decision at Middle Tennessee DNP - Coach's Decision vs. Tennessee DNP - Coach's Decision vs. Georgia DNP - Coach's Decision at Florida DNP - Coach's Decision vs. Georgia DNP - Coach's Decision at Florida DNP - Coach's Decision at Florida The Coach's Decision vs. South Carolina vs. Alabama at Arkansas vs. Auburn vs. LSU at Missouri at Mississippi St. vs. Arkansas at South Carolina at Ole Miss vs. Mississispip St.	at Montana										0	
vs. Marshall 7 0-1 0-1 0-0 0-0-0 0 1 0 0 0 0 0 at Baylor	at Washington St.	3	0-2	0-2	0-0	0-0-0	1	0	0	0	1	0
at Baylor	vs. Morehead St.	······································								3		
vs. Tennessee Tech 6 1-2 1-2 0-0 0-1-1 1 0 1 0 1 3 vs. Evansville 6 0-1 0-1 1-2 0-0-0 0 0 0 0 0 0 1 at FGCU	vs. Marshall	7 0-1 0-1 0-0 0-0-0 0 1 0 0 0										
vs. Evansville 6 0-1 0-1 1-2 0-0-0 0 0 0 0 0 0 1 at FGCU	at Baylor				DN	P - Coach	's Decisi	on				
at FGCU at Miami (Fla.) 3 0-0 0-0 0-0 0-1-1 0 0 0 0 0 0 0 0 0 0 0	vs. Tennessee Tech	6	1-2	1-2	0-0	0-1-1	1	0	1	0	1	3
at Miami (Fla.) 3 0-0 0-0 0-1-1 0 0 0 0 0 0 0 0 0 0 0 0 0	vs. Evansville	6	0-1	0-1	1-2	0-0-0	0	0	0	0	0	1
vs. Louisville DNP - Coach's Decision vs. California DNP - Coach's Decision at Middle Tennessee DNP - Coach's Decision vs. Tennessee DNP - Coach's Decision at TAMU DNP - Coach's Decision vs Georgia DNP - Coach's Decision at Florida DNP - Coach's Decision at Vanderbilt vs. South Carolina vs. Alabama at Arkansas vs. Auburn vs. LSU at Mississippi St. vs. Arkansas at South Carolina at Ole Miss vs. Mississispipi St.	at FGCU				DN	P - Coach	's Decisi	on				
vs. California at Middle Tennessee DNP - Coach's Decision vs. Tennessee DNP - Coach's Decision vs. Tennessee DNP - Coach's Decision at TAMU DNP - Coach's Decision vs Georgia DNP - Coach's Decision at Florida DNP - Coach's Decision at Vanderbilt vs. South Carolina vs. Alabama at Arkansas vs. Auburn vs. LSU at Missiouri at Mississippi St. vs. Arkansas at South Carolina at Ole Miss vs. Mississippi St.	at Miami (Fla.)	3	0-0	0-0	0-0	0-1-1	0	0	0	0	0	0
at Middle Tennessee DNP - Coach's Decision vs. Tennessee DNP - Coach's Decision at TAMU DNP - Coach's Decision vs Georgia DNP - Coach's Decision at Florida DNP - Coach's Decision at Vanderbilt vs. South Carolina vs. Alabama at Arkansas vs. Auburn vs. LSU at Missouri at Mississippi St. vs. Arkansas at South Carolina at Ole Miss vs. Mississippi St.	vs. Louisville				DN	P - Coach	's Decisi	on				
vs. Tennessee DNP - Coach's Decision at TAMU DNP - Coach's Decision vs Georgia DNP - Coach's Decision at Florida DNP - Coach's Decision at Vanderbilt vs. South Carolina vs. Alabama at Arkansas vs. Auburn vs. LSU at Missouri at Mississippi St. vs. Arkansas at South Carolina at Ole Miss vs. Mississippi St.	vs. California				DN	P - Coach	's Decisi	on				
at TAMU DNP - Coach's Decision vs Georgia DNP - Coach's Decision at Florida DNP - Coach's Decision at Vanderbilt vs. South Carolina vs. Alabama at Arkansas vs. Auburn vs. LSU at Missouri at Mississippi St. vs. Arkansas at South Carolina at Ole Miss vs. Mississippi St.	at Middle Tennessee				DN	P - Coach	's Decisi	on				
vs Georgia DNP - Coach's Decision at Florida DNP - Coach's Decision at Vanderbilt vs. South Carolina vs. Alabama at Arkansas vs. Auburn vs. LSU at Missouri at Mississippi St. vs. Arkansas at South Carolina at Ole Miss vs. Mississippi St.	vs. Tennessee				DN	P - Coach	's Decisi	on				
at Florida DNP - Coach's Decision at Vanderbilt vs. South Carolina vs. Alabama at Arkansas vs. Auburn vs. LSU at Missouri at Mississippi St. vs. Arkansas at South Carolina at Ole Miss vs. Mississippi St.	at TAMU											
at Vanderbilt vs. South Carolina vs. Alabama at Arkansas vs. Auburn vs. LSU at Missouri at Mississippi St. vs. Arkansas at South Carolina at Ole Miss vs. Mississippi St.	vs Georgia				DN	P - Coach	's Decisi	on				
vs. South Carolina vs. Alabama at Arkansas vs. Auburn vs. LSU at Missouri at Mississippi St. vs. Arkansas at South Carolina at Ole Miss vs. Mississippi St.	at Florida				DN	P - Coach	's Decisi	on				
vs. Alabama at Arkansas vs. Auburn vs. LSU at Missouri at Mississippi St. vs. Arkansas at South Carolina at Ole Miss vs. Mississippi St.	at Vanderbilt											
at Arkansas vs. Auburn vs. LSU at Missouri at Mississippi St. vs. Arkansas at South Carolina at Ole Miss vs. Mississippi St.	vs. South Carolina											
vs. Auburn vs. LSU at Missouri at Mississippi St. vs. Arkansas at South Carolina at Ole Miss vs. Mississippi St.	vs. Alabama											
vs. LSU at Missouri at Mississippi St. vs. Arkansas at South Carolina at Ole Miss vs. Mississippi St.	at Arkansas											
at Missouri at Mississippi St. vs. Arkansas at South Carolina at Ole Miss vs. Mississippi St.	vs. Auburn											
at Mississippi St. vs. Arkansas at South Carolina at Ole Miss vs. Mississippi St.	vs. LSU											
vs. Arkansas at South Carolina at Ole Miss vs. Mississippi St.	at Missouri											
at South Carolina at Ole Miss vs. Mississippi St.												
at Ole Miss vs. Mississippi St.	vs. Arkansas											
vs. Mississippi St.	at South Carolina											
• • •	at Ole Miss											
* Started game	vs. Mississippi St.											
	* Started game											

Hardin's 2017-18 Game-by-Game Statistics

2017-18 Season Highs

POINTS:	3 , 3x, last vs. Tennessee Tech, 12/03/17
FGM:	1, 3x, last vs. Tennessee Tech, 12/03/17
FGA:	3 vs. Morehead State, 11/22/17
FTM:	1 vs. Evansville, 12/05/17
FTA:	2 vs. Evansville, 12/05/17
3FGM:	1, 3x, last vs. Tennessee Tech, 12/03/17
3FGA:	2, 4x, last vs. Tennessee Tech, 12/03/17
O-REBOUNDS:	-
D-REBOUNDS:	1, 4x, last at Miami, 12/10/17
TOTAL REBOUNDS:	1, 4x, last at Miami, 12/10/17
Assists:	1, 3x, last vs. Marshall, 11/26/17
BLOCKS:	-
STEALS:	1 vs. Tennessee Tech, 12/03/17
MINUTES:	8 at Montana, 11/16/17

Career Highs

19 vs. Quincy , 02/06/14
7 vs. Quincy , 02/06/14
14, 3x, last vs. Maryville, 03/02/14
6, vs North Alabama, 11/17/13
7 vs. Truman State, 02/08/14
5, 3x, last vs. Quincy, 02/06/14
11, at Maryville, 03/02/14
5, vs. William Jewell, 01/03/14
5, vs. Missouri-St. Louis, 02/13/14
s: 7, 2x, last vs. Missouri-St. Louis, 02/13/14
3, vs. Indianapolis, 02/22/14
1, 4x, last vs. Missouri-St. Louis, 02/13/14
3, vs. Kentucky State, 11/24/13
29, vs. Southern Indiana, 01/2014

Extras

Scored 10+ Points Scored 15+ Points Scored 20+ Points Made 3+ 3FG Double-figure Rebounds Double-doubles 3+ Assists 2+ Steals Led UK in Scoring Led UK in Rebounds Led UK in Assists Led UK in Steals	17-18	Career 12 4 - 10 - 1 4 1 1 1
Led UK in Assists Led UK in Steals Led UK in Blocks	-	- 1 1

Jessica Hardin's Career Stats

Year	GP-GS MIN	FG-FGA	PCT	3FG-FGA	PCT	FT-FTA	PCT	OFF-DEF	TOT-AVG	PF-FO	Α	TO	BLK	ST	PTS-AVG
2013-14*	26-16 535-20.5	80-217	.369	52-140	.371	37-54	.685	28-45	73-2.8	74-2	23	33	4	20	249-9.6
2016-17	16-0 196-12.3	15-52	.288	12-33	.364	7-9	.778	7-14	21-1.3	19-0	5	2	1	2	49-3.1
2017-18	9-0 51-5.7	3-13	.231	3-11	.273	1-2	.500	0-4	4-0.4	4-0	3	2	0	2	10-1.1
TOTAL	51-16 782-15.3	98-282	.348	67-184	.364	45-65	.692	35-63	98-1.9	97-2	31	37	5	24	308-6.0



Dorie Harrison • 6-3 • Center • Freshman

Nashville, Tenn. (Hillsboro HS)



2017-18 (Freshman)

- Matched her career high with nine rebounds vs. Georgia.
- Had a career-high five blocks against Evansville.
- Led UK in rebounds for the third time this season against Tennessee Tech, grabbing a season-high five offensive boards and seven total.
- Was Kentucky's leading rebounder at No. 9 Baylor, grabbing seven boards.
- Had five points and three boards in just 12 minutes of play vs. Morehead State.
- Had five points with five rebounds vs. GWU on Nov. 12.
- Earned the starting spot in her regular season debut for Kentucky.
- Was just one rebound shy of a double-double vs. Sacramento State, posting 10 points and nine boards in her freshman debut.
- Scored all 10 of her points vs. Sacramento State in the second half.

Harrison's 2017-18 Game-by-Game Statistics

Opponent	Min	FG-A	3PT-A		O-D-T	PF	Α	то	BS	ST	PTS
vs. Sacramento St.	20*	4-11	0-0	2-5	2-7-9	3	3	2	1	0	10
vs. Gardner-Webb	21*	2-12	0-0	1-2	4-1-5	1	0	0	0	0	5
at Montana	26*	4-8	0-0	1-2	3-5-8	0	1	2	0	0	9
at Washington St.	14*	2-5	0-0	0-0	1-3-4	2	0	3	0	1	4
vs. Morehead St.	12*	2-4	0-0	1-2	0-3-3	5	2	2	1	0	5
vs. Marshall	14*	0-6	0-0	1-2	1-2-3	2	1	2	0	1	1
at Baylor	14	1-6	0-0	2-4	3-4-7	1	1	1	1	0	4
vs. Tennessee Tech	15	3-12	0-0	1-2	5-2-7	2	1	3	0	0	7
vs. Evansville	17	2-4	0-0	2-6	0-3-3	2	1	1	5	0	6
at FGCU	3	1-3	0-0	0-0	0-0-0	2	0	0	0	0	2
at Miami (Fla.)	5	1-3	0-0	0-0	0-0-0	3	0	0	0	0	2
vs. Louisville	4	1-2	0-0	0-0	0-0-0	0	0	0	0	0	2
vs. California	5	2-4	0-0	0-0	3-0-3	0	0	1	0	0	4
at Middle Tennessee	7	0-2	0-0	1-2	1-0-1	4	0	1	1	0	1
vs. Tennessee	17	4-9	0-0	1-1	0-1-1	0	0	1	1	0	9
at TAMU	9*	2-3	0-0	0-0	1-2-3	4	0	1	0	0	4
vs Georgia	25*	2-11	0-0	1-2	4-5-9	2	2	4	0	1	5
at Florida	22	3-7	0-0	1-2	1-4-5	1	2	2	0	0	7
at Vanderbilt											
vs. South Carolina											
vs. Alabama											
at Arkansas											
vs. Auburn											
vs. LSU											
at Missouri											
at Mississippi St.											
vs. Arkansas											
at South Carolina											
at Ole Miss											
vs. Mississippi St.											
* Started game											

2017-18 Season Highs

POINTS:	10 vs. Sacramento St., 11/10/17
FGM:	4, 3x, last vs. Tennessee, 12/31/17
FGA:	12, twice, last vs. Tennessee Tech, 12/03/17
FTM:	2, 3x, last vs. Evansville, 12/05/17
FTA:	6 vs. Evansville, 12/05/17
3FGM:	-
3FGA:	-
O-REBOUNDS:	5 vs. Tennessee Tech, 12/03/17
D-REBOUNDS:	7 vs. Sacramento St., 11/10/17
TOTAL REBOU	NDS: 9 vs. Sacramento St., 11/10/17
Assists:	3 vs. Sacramento St., 11/10/17
Вьоскя:	5 vs. Evansville, 12/05/17
STEALS:	1, 3x, last vs. Georgia, 01/07/18
MINUTES:	26 at Montana, 11/16/17

Career Highs

POINTS:	10 vs. Sacramento St., 11/10/17
FGM:	4, 3x, last vs. Tennessee, 12/31/17
FGA:	12, twice, last vs. Tennessee Tech, 12/03/17
FTM:	2, 3x, last vs. Evansville, 12/05/17
FTA:	6 vs. Evansville, 12/05/17
3FGM:	-
3FGA:	-
O-REBOUNDS:	5 vs. Tennessee Tech, 12/03/17
D-REBOUNDS:	7 vs. Sacramento St., 11/10/17
TOTAL REBOUN	NDS: 9 vs. Sacramento St., 11/10/17
Assists:	3 vs. Sacramento St., 11/10/17
BLOCKS:	5 vs. Evansville, 12/05/17
STEALS:	1, 3x, last vs. Georgia, 01/07/18
MINUTES:	26 at Montana, 11/16/17

Extras

	17-18	Career
Scored 10+ Points	1	1
Scored 15+ Points	-	-
Scored 20+ Points	-	-
Made 3+ 3FG	-	-
Double-figure Rebounds	-	-
Double-doubles	-	-
3+ Assists	1	1
2+ Steals	-	-
Led UK in Scoring	-	-
Led UK in Rebounds	4	4
Led UK in Assists	2	2
Led UK in Steals	-	-
Led UK in Blocks	4	4

Dorie Harrison's Career Stats

Year	GP-GS I	MIN	FG-FGA	PCT	3FG-FGA	PCT	FT-FTA	PCT	OFF-DEF	TOT-AVG	PF-FO	Α	то	BLK	ST	PTS-AVG
2017-18	18-8 25	0-13.9	36-112	.321	0-0	.000	15-32	.469	29-42	71-3.9	34-1	14	26	10	3	87-4.8
TOTAL	18-8 25	0-13.9	36-112	.321	0-0	.000	15-32	.469	29-42	71-3.9	34-1	14	26	10	3	87-4.8

21

Ogechi Anyagaligbo • 6-1 • Forward • Junior

MIAMI, FLA. (STONY BROOK/MIAMI COUNTRY DAY)



2017-18 (Junior)

- Sustained a torn ACL in her left knee during the exhibition vs. Southern Indiana and will
 miss the entire 2017-18 season.
- Transfer from Stony Brook that had to sit out last season due to NCAA transfer rules, but practiced with the team.
- Was named the America East Conference Rookie of the Year last season at Stony Brook after averaging 10.1 points and 9.0 rebounds per game.

POINTS: -FGM: -FGA: -FTM: -FTA: -SFGM: -COREBOUNDS: -COREBOUNDS: -COTAL REBOUNDS: -COTAL RE

Ca	reer Highs
POINTS:	23 vs. LIU, 12/21/15
FGM:	10 vs. LIU, 12/21/15
FGA:	16 vs. LIU, 12/21/15
FTM:	4 vs. Hartford, 03/05/16
FTA:	6 vs. Syracuse, 12/06/15
3FGM:	-
3FGA:	-
O-REBOUNDS:	5, 2x, last vs. Hartford, 12/30/15
D-REBOUNDS:	16 vs. Wagner, 12/18/15
TOTAL REBOUNDS:	19 vs. Wagner, 12/18/15
Assists:	3 vs. UMBC, 01/13/16
Вьоскя:	4 vs. New Hampshire, 1/16/16
STEALS:	3 vs. New Hampshire, 1/16/16
MINUTES:	39 vs. St, Bonaventure, 12/01/15

Extras										
Scored 10+ Points Scored 15+ Points Scored 20+ Points Made 3+ 3FG Double-figure Rebounds Double-doubles 3+ Assists 2+ Steals Led UK in Scoring Led UK in Rebounds	17-18	Career 16 4 1 - 12 9 - 7								
Led UK in Assists Led UK in Steals	-	-								
Led UK in Blocks	-	-								

	Aı	nyagali	gbo's 2	017-1	8 Game-	by-Gan	ne Sta	tistics			
Opponent	Min	FG-A	3PT-A	FT-A	O-D-T	PF	Α	то	BS	ST	PTS
vs. Sacramento St.											
vs. Gardner-Webb											
at Montana											
at Washington St.											
vs. Morehead St.											
vs. Marshall											
at Baylor											
vs. Tennessee Tech											
vs. Evansville											
at FGCU											
at Miami (Fla.)											
vs. Louisville											
vs. California											
at Middle Tennessee											
vs. Tennessee											
at TAMU											
vs Georgia											
at Florida											
at Vanderbilt											
vs. South Carolina											
vs. Alabama											
at Arkansas											
vs. Auburn											
vs. LSU											
at Missouri											
at Mississippi St.											
vs. Arkansas											
at South Carolina											
at Ole Miss											
vs. Mississippi St.											
* Started game											

Ogechi Anyagaligbo's Career Stats

Year	GP-GS MIN	FG-FGA	PCT	3FG-FGA	PCT	FT-FTA	PCT	OFF-DEF	TOT-AVG	PF-FO	Α	TO	BLK	ST	PTS-AVG
2015-16*	32-31 916-28.6	135-243	.556	0-0	.000	54-89	.607	75-214	289-9.0	81-2	23	81	41	26	324-10.1
2016-17	2016-17 DNP - Transfer														
2017-18						DN	P - Torn A	CL							
TOTAL	32-31 916-28.6	135-243	.556	0-0	.000	54-89	.607	75-214	289-9.0	81-2	23	81	41	26	324-10.1

Makenzie Cann • 6-1 • Guard • Senior

LAWRENCEBURG, Ky. (CINCINNATI/ANDERSON COUNTY HS)



2017-18 (Senior)

- Led Kentucky in scoring with 10 points against Georgia.
- Went 4-of-8 from beyond the arc vs. No. 19 Texas A&M, adding 14 points for UK.
- Matched her career high with 10 rebounds against FGCU.
- Is second on the team in 3-pointers made this season with 30.
- Leads UK in free throw percentage, having gone 15-of-16 (.938) from the line.
- Recorded her first career double-double in the win over Washington State, adding 15 points and a career-high 10 rebounds.
- Followed that with her second consecutive double-double, matching her 15 and 10 line.
- Also had a career-high five assist in the win over Morehead State.
- Went 3-of-9 from beyond the arc against WSU and went 4-of-4 from the charity stripe in the final three minutes of the game to ice it.
- Was 3-of-5 from long range in the win over Morehead State.
- Kentucky's second-highest scoring performer in the season opening win, adding 17 points on 4-of-6 3-point shooting.
- Tied a career high vs. Sacramento State with three offensive boards.
- Her 17 points vs. Sacramento State marked her highest point production since Nov. 17 of last season, where she scored a career-high 20 points vs. New Hampshire.

		Cann	's 2017	-18 G	ame-by-	Game S	Statist	ics			
Opponent	Min	FG-A	3PT-A	FT-A	O-D-T	PF	Α	то	BS	ST	PTS
vs. Sacramento St.	29*	6-9	4-6	1-1	3-3-6	1	1	2	0	0	17
vs. Gardner-Webb	24*	4-7	2-4	0-0	4-3-7	1	0	1	1	1	10
at Montana	23*	2-5	2-5	0-0	0-0-0	4	2	1	0	2	6
at Washington St.	37*	4-10	3-9	4-4	1-9-10	0	3	0	0	1	15
vs. Morehead St.	29*	5-8	3-5	2-2	2-8-10	1	5	2	1	1	15
vs. Marshall	27*	3-6	1-3	0-0	1-3-4	0	3	0	0	0	7
at Baylor	33*	4-8	2-3	0-0	1-0-1	1	0	3	1	0	10
vs. Tennessee Tech	19*	3-6	1-4	1-1	0-1-1	2	2	0	0	0	8
vs. Evansville	27*	3-7	1-3	0-0	0-2-2	2	6	0	0	0	7
at FGCU	38*	1-6	0-3	0-0	2-8-10	0	2	1	0	2	2
at Miami (Fla.)	33*	0-6	0-4	1-2	2-2-4	5	2	2	0	1	1
vs. Louisville	28*	2-4	2-3	0-0	0-0-0	2	1	1	0	0	6
vs. California	20*	1-5	1-5	0-0	1-1-2	1	0	1	0	0	3
at Middle Tennessee	22*	1-6	0-3	0-0	0-1-1	0	3	1	0	1	2
vs. Tennessee	24*	1-8	1-7	0-0	0-1-1	0	2	2	0	0	3
at TAMU	29*	4-13	4-8	2-2	0-0-0	0	4	1	0	0	14
vs Georgia	34*	2-8	2-6	4-4	0-5-5	2	0	2	0	0	10
at Florida	15*	1-2	1-1	0-0	0-0-0	0	1	0	0	0	3
at Vanderbilt											
vs. South Carolina											
vs. Alabama											
at Arkansas											
vs. Auburn											
vs. LSU											
at Missouri											
at Mississippi St.											
vs. Arkansas											
at South Carolina											
at Ole Miss											
vs. Mississippi St.											
* Started game											

2017-18 Season Highs

POINTS:	17 vs. Sacramento St., 11/10/17
FGM:	6 vs. Sacramento St., 11/10/17
FGA:	13 at TAMU, 01/04/18
FTM:	4, twice, last vs. Georgia, 01/07/18
FTA:	4, twice, last vs. Georgia, 01/07/18
3FGM:	4, twice, last at TAMU, 01/04/18
3FGA:	9 at Washington State, 11/19/17
O-REBOUNDS:	4 vs. Gardner-Webb, 11/12/17
D-REBOUNDS:	9 at Washington State, 11/19/17
TOTAL REBOUNDS:	10, 3x, last at FGCU, 12/08/17
Assists:	6 vs. Evansville, 12/05/17
BLOCKS:	1, twice, last at Baylor, 11/30/17
STEALS:	2, twice, last at FGCU, 12/08/17
MINUTES:	38 at FGCU, 12/08/17

Career Highs

POINTS:	23 vs. UCF, 03/06/15
FGM:	6, 4x, last vs. Sacramento St., 11/10/17
FGA:	13 at TAMU, 01/04/18
FTM:	5, twice, last vs. UCF, 03/06/15
FTA:	6 vs. UCF, 03/06/15
3FGM:	6, twice, last vs. New Hampshire, 11/17/16
3FGA:	12 vs. USF, 02/07/15
O-REBOUNDS:	4 vs. Gardner-Webb, 11/12/17
D-REBOUNDS:	9 at Washington State, 11/19/17
TOTAL REBOUND	os: 10, 3x, last at FGCU, 12/08/17
Assists:	6 vs. Evansville, 12/05/17
Вьоскя:	1, 9x, last at Baylor, 11/30/17
STEALS:	5 at Duke, 12/29/16
MINUTES:	45 at Louisville, 12/04/16

Extras

	17-18	Career
Scored 10+ Points	7	22
Scored 15+ Points	3	7
Scored 20+ Points	-	2
Made 3+ 3FG	4	14
Double-figure Rebounds	3	3
Double-doubles	2	2
3+ Assists	6	16
2+ Steals	-	4
Led UK in Scoring	1	2
Led UK in Rebounds	3	3
Led UK in Assists	4	6
Led UK in Steals	2	7
Led UK in Blocks	1	3

Makenzie Cann's Career Stats

Year	GP-GS MIN	FG-FGA	PCT	3FG-FGA	PCT	FT-FTA	PCT	OFF-DEF	TOT-AVG	PF-FO	Α	то	BLK	ST	PTS-AVG
2014-15*	31-1 710-22.9	66-191	.346	51-139	.367	33-39	.846	8-50	58-1.9	36-0	37	21	5	11	216-7.0
2015-16						D	NP-Transfe	er							
2016-17	32-4 897-28.0	63-198	.318	42-152	.276	16-25	.640	40-72	112-3.5	44-0	37	30	3	18	184-5.8
2017-18	18-18 491-27.3	47-124	.379	30-82	.366	15-16	.938	17-47	64-3.6	22-1	37	20	3	9	139-7.7
TOTAL	81-23 2098-25.9	176-513	.343	123-373	.330	64-80	.800	65-169	234-2.9	102-1	111	71	11	38	539-6.7



Kameron Roach • 5-6 • Guard • Freshman

HOPKINS, S.C. (LOWER RICHLAND HS)



2017-18 (Freshman)

- Had four points on 2-of-2 shooting and added two defensive boards in nine minutes vs. Gardner-Webb.
- Added six points, two boards, three assists, one block and one steal in her collegiate debut.
- Played 16 minutes in the season opener vs. Sacramento State.
- Went 4-of-4 from the charity stripe in the season opener.
- Missed her senior year of high school with an injury, but performed well during summer conditioning and workouts.
- Was a four-star prospect according to ProspectsNation.com and three-star guard by ESPN.com.

		Roach	r's 2017	7-18 G	ame-by	-Game	Statis	tics				
Opponent	Min	FG-A	3PT-A	FT-A	O-D-T	PF	Α	то	BS	ST	PTS	
vs. Sacramento St.	16	1-5	0-0	4-4	1-1-2	0	3	2	1	1	6	
vs. Gardner-Webb	9	2-2	0-0	0-0	0-2-2	1	0	2	0	0	4	
at Montana	4	0-0	0-0	0-0	0-0-0	1	0	0	0	0	0	
at Washington St.				DN	P - Coach	's Decisi	on					
vs. Morehead St.	14	1-3	0-0	0-0	0-0-0	2	0	1	0	0	2	
vs. Marshall	6	0-0	0-0	0-0	0-1-1	0	1	0	0	0	0	
at Baylor				DN	P - Coach	's Decisi	on					
vs. Tennessee Tech	14	1-6	0-2	0-0	0-2-2	3	0	1	0	1	2	
vs. Evansville	11	2-3	0-0	0-0	0-0-0	2	0	0	0	1	4	
at FGCU	DNP - Coach's Decision											
at Miami (Fla.)	15	2-4	0-1	0-0	0-0-0	0	0	4	0	0	4	
vs. Louisville	DNP - Coach's Decision											
vs. California	8	0-1	0-0	0-0	0-0-0	1	0	0	0	0	0	
at Middle Tennessee	1	0-0	0-0	0-0	0-0-0	1	0	0	0	0	0	
vs. Tennessee				DN	P - Coach	's Decisi	on					
at TAMU				DN	P - Coach	's Decisi	on					
vs Georgia				DN	P - Coach	's Decisi	on					
at Florida				DN	P - Coach	's Decisi	on					
at Vanderbilt												
vs. South Carolina												
vs. Alabama												
at Arkansas												
vs. Auburn												
vs. LSU												
at Missouri												
at Mississippi St.												
vs. Arkansas												
at South Carolina												
at Ole Miss												
vs. Mississippi St.												
* Started game												

2017-18 Season Highs

POINTS:	6 vs. Sacramento St., 11/10/17
FGM:	2, 3x, last at Miami, 12/10/17
FGA:	6 vs. Tennessee Tech, 12/03/17
FTM:	4 vs. Sacramento St., 11/10/17
FTA:	4 vs. Sacramento St., 11/10/17
3FGM:	-
3FGA:	2 vs. Tennessee Tech, 12/03/17
O-REBOUNDS:	1 vs. Sacramento St., 11/10/17
D-REBOUNDS:	2, twice, last vs. Tennessee Tech, 12/03/17
TOTAL REBOUN	DS: 2, 3x. last vs. Tennessee Tech, 12/03/17
Assists:	3 vs. Sacramento St., 11/10/17
BLOCKS:	1 vs. Sacramento St., 11/10/17
STEALS:	1, 3x, last vs. Evansville, 12/05/17
MINUTES:	16 vs. Sacramento St., 11/10/17

	Career Highs
POINTS:	6 vs. Sacramento St., 11/10/17
FGM:	2, 3x, last at Miami, 12/10/17
FGA:	6 vs. Tennessee Tech, 12/03/17
FTM:	4 vs. Sacramento St., 11/10/17
FTA:	4 vs. Sacramento St., 11/10/17
3FGM:	
3FGA:	2 vs. Tennessee Tech, 12/03/17
O-REBOUNDS:	1 vs. Sacramento St., 11/10/17
D-REBOUNDS:	2, twice, last vs. Tennessee Tech, 12/03/17
TOTAL REBOUN	DS: 2, 3x. last vs. Tennessee Tech, 12/03/17
Assists:	3 vs. Sacramento St., 11/10/17
BLOCKS:	1 vs. Sacramento St., 11/10/17
STEALS:	1, 3x, last vs. Evansville, 12/05/17
MINUTES:	16 vs. Sacramento St., 11/10/17

Extras								
	17-18	Career						
Scored 10+ Points	-	-						
Scored 15+ Points	-	-						
Scored 20+ Points	-	-						
Made 3+ 3FG	-	-						
Double-figure Rebounds	-	-						
Double-doubles	-	-						
3+ Assists	1	1						
2+ Steals	-	-						
Led UK in Scoring	-	-						
Led UK in Rebounds	-	-						
Led UK in Assists	1	1						
Led UK in Steals	1	1						
Led UK in Blocks	1	1						

Kameron Roach's Career Stats

Year	GP-GS	MIN	FG-FGA	PCT	3FG-FGA	PCT	FT-FTA	PCT	OFF-DEF	TOT-AVG	PF-FO	Α	TO	BLK	ST	PTS-AVG
2017-18	10-0	98-9.8	9-24	.375	0-3	.000	4-4	1.000	1-6	7-0.7	11-0	4	12	1	3	22-2.2
TOTAL	10-0	98-9.8	9-24	.375	0-3	.000	4-4	1.000	1-6	7-0.7	11-0	4	12	1	3	22-2.2

24

Taylor Murray • 5-6 • Guard • Junior

ODENTON, MD. (ANNAPOLIS AREA CHRISTIAN)



2017-18 (Junior)

- Led UK in every category against Florida with 19 points, six rebounds, two assists, three steals and one block.
- Had a team-high six assists with no turnovers against No. 19 Texas A&M.
- Recorded an impressive stat line against No. 3 Louisville with eight points, seven rebounds seven assists and a season-best five steals.
- Had a team-high 19 points against FGCU.
- Leads the team in total steals with 34 and assists with 65.
- Dished out a team-high six assists in the win over Morehead State.
- Provided a balanced force for Kentucky against Washington State, posting a near triple-double with 13 points, seven rebounds and eight assists.
- Her eight dimes against WSU were a season high.
- Was the stat leader in points, rebounds, assists and steals at Montana on Nov. 16.
- Recorded her third career double-double at Montana, adding 18 points and 12 boards.
- Led the Wildcats with 22 points in the season opener against Sacramento State, going 8-of-12 from the floor and 5-of-5 from the free throw line.
- Murray's 22 points vs. Sacramento State marked the third-highest of her Kentucky career
 and the fourth 20-point game of her career, with all three previous 20-point games coming
 in her sophomore campaign.

Murray's 2017-18 Game-by-Game Statistics											
Opponent	Min	FG-A	3PT-A	FT-A	O-D-T	PF	Α	то	BS	ST	PTS
vs. Sacramento St.	29*	8-12	1-3	5-5	0-5-5	2	3	0	1	1	22
vs. Gardner-Webb	25*	3-12	0-3	2-2	0-4-4	1	3	0	0	1	8
at Montana	32*	5-11	2-6	6-6	3-9-12	4	3	2	0	3	18
at Washington St.	36*	5-8	1-2	2-2	3-4-7	2	8	4	0	4	13
vs. Morehead St.	24*	1-4	1-1	4-4	1-1-2	1	6	1	0	1	7
vs. Marshall	31*	5-9	2-3	1-2	3-3-6	1	2	1	0	1	13
at Baylor	33*	1-4	0-0	8-8	2-4-6	1	5	4	0	1	10
vs. Tennessee Tech	26*	3-7	0-1	0-0	2-2-4	1	5	0	0	3	6
vs. Evansville	26*	4-8	1-2	2-4	2-2-4	2	2	0	0	1	11
at FGCU	38*	6-14	0-1	7-8	3-4-7	4	1	3	0	2	19
at Miami (Fla.)	34*	3-8	1-1	1-2	1-7-8	4	2	1	0	0	8
vs. Louisville	40*	3-8	0-1	2-4	1-6-7	1	7	1	0	5	8
vs. California	39*	1-6	0-2	2-2	1-0-1	1	3	2	0	2	4
at Middle Tennessee	26*	2-7	0-2	1-1	1-1-2	4	2	2	0	2	5
vs. Tennessee	37*	2-12	0-3	0-0	1-3-4	2	3	2	0	4	4
at TAMU	40*	3-9	0-1	1-2	2-2-4	1	6	0	0	1	7
vs Georgia	25*	0-6	0-0	0-0	2-2-4	3	4	3	0	2	0
at Florida	37*	8-12	2-2	1-1	3-3-6	2	2	2	1	3	19
at Vanderbilt											
vs. South Carolina											
vs. Alabama											
at Arkansas											
vs. Auburn											
vs. LSU											
at Missouri											
at Mississippi St.											
vs. Arkansas											
at South Carolina											
at Ole Miss											
vs. Mississippi St.											
* Started game											

2017-18 Season Highs

POINTS:	22 vs. Sacramento St., 11/10/17
FGM:	8, twice, last at Florida, 01/11/18
FGA:	14 at FGCU, 12/08/17
FTM:	8 at Baylor, 11/30/17
FTA:	8, twice, last at FGCU, 12/08/17
3FGM:	2, 3x, last at Florida, 01/11/18
3FGA:	6 at Montana, 11/16/17
O-REBOUNDS:	3, 5x, last at Florida, 01/11/18
D-REBOUNDS:	9 at Montana, 11/16/17
TOTAL REBOUNDS:	12 at Montana, 11/16/17
Assists:	8 at Washington State, 11/19/17
BLOCKS:	1, twice, last at Florida, 01/11/18
STEALS:	5 vs. Louisville, 12/17/17
MINUTES:	40 vs. Louisville, 12/17/17

Career Highs

Downer.	20 -+ C+h Clin 02/26 17
POINTS:	29 at South Carolina, 02/26,17
FGM:	9 at South Carolina, 02/26,17
FGA:	15, twice, last vs. Vanderbilt, 02/05/17
FTM:	10 at Missouri, 01/30/17
FTA:	10, twice, last at Missouri, 01/30/17
3FGM:	2, 9x, last at Florida, 01/11/18
3FGA:	6, 3x, last at Montana, 11/16/17
O-REBOUNDS:	8 at Missouri, 01/30/17
D-REBOUNDS:	11 at LSU, 01/19/17
TOTAL REBOUNDS:	13, twice, last at Missouri, 01/30/17
Assists:	11 vs. Florida, 02/19/17
BLOCKS:	1, 4x, last at Florida, 01/11/18
STEALS:	6, twice, last at Arkansas, 02/16/17
MINUTES:	44 at Louisville, 12/04/16

Extras

	17-18	Career
Scored 10+ Points	8	36
Scored 15+ Points	4	15
Scored 20+ Points	1	4
Double-Doubles	1	3
Made 3+ 3FG	-	-
Double-figure Rebounds	1	3
5+ Assists	6	19
3+ Steals	5	26
Led UK in Scoring	4	12
Led UK in Rebounds	3	6
Led UK in Assists	12	31
Led UK in Steals	12	45

Taylor Murray's Career Stats

Year	GP-GS MIN	FG-FGA	PCT	3FG-FGA	PCT	FT-FTA	PCT	OFF-DEF	TOT-AVG	PF-FO	Α	TO	BLK	ST	PTS-AVG
2015-16	33-0 757-22.9	81-185	.538	14-52	.269	50-60	.833	20-68	88-2.7	72-0	73	52	1	56	226-6.8
2016-17	30-30 1027-34.2	2 127-275	.462	11-51	.216	101-120	.842	43-104	147-4.9	57-0	118	48	1	61	366-12.2
2017-18	18-18 578-32.1	63-157	.401	11-34	.324	45-53	.849	31-62	93-5.2	37-0	67	28	2	37	182-10.1
TOTAL	81-48 2362-29.3	2 271-617	.439	36-137	.263	196-233	.841	94-234	328-4.0	166-0	258	128	4	154	774-9.6



Jaida Roper • 5-6 • Guard • Sophomore

MEMPHIS, TENN. (HOUSTON HS)



2017-18 (Sophomore)

- Grabbed a career-high six rebounds in the win over Florida.
- Played a career-high 32 minutes vs. Georgia, adding eight points.
- Made her third career start and first of the season against No. 3 Louisville, adding nine points and two dimes.
- Played a then-career-high 29 minutes at FGCU, adding 11 points and a career-high two steals.
- Recorded a career-high three made 3s against No. 9 Baylor.

Roper's 2017-18 Game-by-Game Statistics

- Dished out a season-high five assists, plus had career highs with 5 rebounds and 2 blocks vs. Marshall on Nov. 26.
- Has scored in double-digits in six games this season after not scoring in double-figures a single time last season.
- Recorded a career-high scoring in each of her first three games this season.
- Added a career-high 14 points on 5-of-10 shooting against Montana on Nov. 16.
- Also recorded a career-high five rebounds at Montana.
- Played a career-high 26 minutes in the win over Montana.
- Went 5-of-5 from the floor in the win over GWU.

		кореі	rs 2017	-18 G	ame-by	-Game	Statis	TICS			
Opponent	Min	FG-A	3PT-A	FT-A	O-D-T	PF	Α	то	BS	ST	PTS
vs. Sacramento St.	21	3-6	1-2	2-2	2-0-2	2	3	1	1	0	9
vs. Gardner-Webb	25	5-5	0-0	0-0	0-1-1	3	2	0	0	0	10
at Montana	26	5-10	1-5	3-3	1-4-5	1	3	3	0	1	14
at Washington St.	21	1-6	0-1	2-3	2-1-3	1	2	2	1	0	4
vs. Morehead St.	25	3-6	0-1	4-7	0-2-2	4	3	2	0	1	10
vs. Marshall	22	0-5	0-1	1-2	0-5-5	0	5	1	2	0	1
at Baylor	24	4-7	3-4	1-4	0-0-0	0	1	1	0	1	12
vs. Tennessee Tech	24	1-5	1-3	4-6	1-3-4	3	6	2	1	1	7
vs. Evansville	23	4-8	0-1	2-5	1-1-2	3	6	1	1	1	10
at FGCU	29	5-8	1-1	0-0	1-3-4	3	2	5	0	2	11
at Miami (Fla.)				DN	P - Coach	's Decisi	on				
vs. Louisville	24*	3-5	1-2	2-2	0-1-1	2	2	3	0	0	9
vs. California	25	2-10	1-2	1-2	0-1-1	2	2	3	0	2	6
at Middle Tennessee	21	1-3	1-2	1-2	0-1-1	1	1	3	0	1	4
vs. Tennessee	32	2-7	1-4	0-0	0-4-4	4	2	2	0	1	5
at TAMU	5	1-3	1-1	0-0	0-0-0	2	1	0	0	0	3
vs Georgia	32	2-6	0-1	4-4	0-4-4	5	0	2	0	1	8
at Florida	24	1-7	1-2	0-0	1-5-6	1	1	2	0	0	3
at Vanderbilt											
vs. South Carolina											
vs. Alabama											
at Arkansas											
vs. Auburn											
vs. LSU											
at Missouri											
at Mississippi St.											
vs. Arkansas											
at South Carolina											
at Ole Miss											
vs. Mississippi St.											
* Started game											

2017-18 Season Highs

POINTS:	14 at Montana, 11/16/17
FGM:	5, 3x, last at FGCU, 12/08/17
FGA:	10, twice, last vs. Cal, 12/21/17
FTM:	4, 3x, last vs. Georgia, 01/07/18
FTA:	7 vs. Morehead State, 11/22/17
3FGM:	3 at Baylor, 11/30/17
3FGA:	5 at Montana, 11/16/17
O-REBOUNDS: 2, tw	ice, last at Washington State, 11/19/17
D-REBOUNDS:	5, twice, last at Florida, 01/11/18
TOTAL REBOUNDS:	6 at Florida, 01/11/18
Assists:	6, twice, last vs. Evansville, 12/05/17
BLOCKS:	2 vs. Marshall, 11/26/17
STEALS:	2, twice, last vs. Cal, 12/21/17
MINUTES:	32 vs. Georgia, 01/07/18

Career Highs

POINTS:	14 at Montana, 11/16/17
FGM:	5, 3x, last at FGCU, 12/08/17
FGA:	10, twice, last vs. Cal, 12/21/17
FTM:	4, 3x, last vs. Georgia, 01/07/18
FTA:	7 vs. Morehead State, 11/22/17
3FGM:	3 at Baylor, 11/30/17
3FGA:	5 at Montana, 11/16/17
O-REBOUNDS: 2, twi	ce, last at Washington State, 11/19/17
D-REBOUNDS:	5, twice, last at Florida, 01/11/18
TOTAL REBOUNDS:	6 at Florida, 01/11/18
Assists:	6, twice, last vs. Evansville, 12/05/17
BLOCKS:	2 vs. Marshall, 11/26/17
STEALS:	2, twice, last vs. Cal, 12/21/17
MINUTES:	32 vs. Georgia, 01/07/18

Extras

Scored 10+ Points Scored 15+ Points Scored 20+ Points Made 3+ 3FG Double-figure Rebounds Double-doubles 3+ Assists 2+ Steals Led UK in Scoring Led UK in Rebounds Led UK in Assists Led UK in Steals Led UK in Steals Led UK in Steals Led UK in Blocks	17-18 6 - 1 - 4 1 - 1 6 6 4 3	Career 6 1 - 9 3 - 1 9 5 4
Led UK in Blocks	3	4

Jaida Roper's Career Stats

Year	GP-GS	MIN	FG-FGA	PCT	3FG-FGA	PCT	FT-FTA	PCT	OFF-DEF	TOT-AVG	PF-FO	Α	то	BLK	ST	PTS-AVG
2016-17	32-2	385-12.0	28-88	.318	10-32	.313	17-21	.810	11-18	29-0.9	35-0	39	29	1	12	83-2.6
2017-18	17-1	403-23.7	43-107	.402	13-33	.394	27-42	.643	9-36	45-2.6	37-1	42	33	6	12	126-7.4
TOTAL	49-3	788-16.1	71-195	.364	23-65	.354	44-63	.698	20-54	74-1.5	72-1	81	62	7	24	209-4.3



ALYSSA RICE • 6-3 • CENTER • SENIOR

REYNOLDSBURG, OHIO (REYNOLDSBURG HS)



2017-18 (Senior)

- Kentucky's leading rebounder this season, grabbing 7.5 per game.
- Added double-digit rebounds against No. 24 Cal with 10, including a season-high five
 offensive boards.
- Played a career-high 33 minutes against No. 3 Louisville, adding eight points, four rebounds, two assists and a team-best one block.
- Recorded her second career double-double against Miami with 11 points and a career-best 12 rebounds.
- Dished out a career-high four assists in the win over Evansville.
- Had a career game vs. Marshall on Nov. 26, posting her first career double-double behind a career-best 19 points and career-high 10 rebounds.
- Matched a then-career high with 11 points vs. Gardner-Webb to lead UK in scoring.
- Led UK in scoring for the first time in her career against Gardner-Webb.
- Named one of 20 centers nationally to the Lisa Leslie Award Watch List.

Rice's 2017-18 Game-by-Game Statistics											
Opponent	Min	FG-A	3PT-A	FT-A	O-D-T	PF	Α	то	BS	ST	PTS
vs. Sacramento St.	17*	2-6	0-0	0-0	3-4-7	2	0	0	1	0	4
vs. Gardner-Webb	22*	5-7	0-0	1-2	1-7-8	2	1	1	2	0	11
at Montana	23*	4-8	0-0	0-1	3-6-9	3	0	0	1	0	8
at Washington St.	30*	4-10	0-0	1-2	4-4-8	3	0	2	1	0	9
vs. Morehead St.	20*	3-5	0-0	1-2	2-6-8	2	3	1	1	1	7
vs. Marshall	24*	8-11	0-0	3-4	5-5-10	2	1	1	2	0	19
at Baylor	16*	1-6	0-0	0-0	3-2-5	2	0	0	1	0	2
vs. Tennessee Tech	15*	2-3	0-0	3-4	2-4-6	1	1	2	0	0	7
vs. Evansville	19*	6-10	0-0	2-3	2-3-5	1	4	0	1	1	14
at FGCU	25*	5-12	0-0	1-3	4-4-8	3	0	2	1	1	11
at Miami (Fla.)	31*	4-8	0-0	3-4	4-8-12	5	0	2	1	0	11
vs. Louisville	33*	3-8	0-0	2-4	1-3-4	4	2	4	1	0	8
vs. California	31*	0-6	0-0	4-6	5-5-10	3	1	2	1	2	4
at Middle Tennessee	32*	4-6	0-0	3-4	2-6-8	5	2	2	4	1	11
vs. Tennessee	27*	3-6	0-0	0-2	4-4-8	3	1	0	0	0	6
at TAMU	33*	5-8	0-0	0-0	4-4-8	4	0	1	0	0	10
vs Georgia	15*	0-1	0-0	0-0	0-3-3	3	0	1	2	0	0
at Florida	18*	0-2	0-0	0-0	1-2-3	1	1	0	0	0	0
at Vanderbilt											
vs. South Carolina											
vs. Alabama											
at Arkansas											
vs. Auburn											
vs. LSU											
at Missouri											
at Mississippi St.											
vs. Arkansas											
at South Carolina											
at Ole Miss											
vs. Mississippi St.											
* Started game											

Disa's 2017 19 Camp by Camp Statistics

2017-18 Season Highs

POINTS:	19 vs. Marshall, 11/26/17
FGM:	8 vs. Marshall, 11/26/17
FGA:	11 vs. Marshall, 11/26/17
FTM:	4 vs. Cal, 12/21/17
FTA:	6 vs. Cal, 12/21/17
3FGM:	-
3FGA:	-
O-REBOUNDS:	5, twice, last vs. Cal, 12/21/17
D-REBOUNDS:	8 at Miami, 12/10/17
TOTAL REBOUNDS:	12 at Miami, 12/10/17
Assists:	4 vs. Evansville, 12/05/17
Вьоскя:	4 at MTSU, 12/28/17
STEALS:	2 vs. Cal, 12/21/17
MINUTES:	33 vs. Louisville, 12/17/17

Cui	reer myns
POINTS:	19 vs. Marshall, 11/26/17
FGM:	8 vs. Marshall, 11/26/17
FGA:	11 vs. Marshall, 11/26/17
FTM:	4, 3x, last vs. Cal, 12/21/17
FTA:	8 vs. Albany, 11/12/16
3FGM:	
3FGA:	
O-REBOUNDS:	5, 3x, last vs. Cal, 12/21/17

Carpor Hiahs

 3FGA:

 O-REBOUNDS:
 5, 3x, last vs. Cal, 12/21/17

 D-REBOUNDS:
 8 at Miami, 12/10/17

 TOTAL REBOUNDS:
 12 at Miami, 12/10/17

 ASSISTS:
 4 vs. Evansville, 12/05/17

 BLOCKS:
 4 at MTSU, 12/28/17

 STEALS:
 2, 4x, last vs. Cal, 12/21/17

 MINUTES:
 33 vs. Louisville, 12/17/17

Alyssa Rice's Career Stats

Year	GP-GS	MIN	FG-FGA	PCT	3FG-FGA	PCT	FT-FTA	PCT	OFF-DEF	TOT-AVG	PF-FO	Α	TO	BLK	ST	PTS-AVG
2014-15	34-11	484-14.2	32-89	.360	0-0	.000	36-57	.632	37-54	91-2.7	98-3	7	37	24	9	100-2.9
2015-16	26-2	246-9.5	22-50	.440	0-0	.000	18-32	.563	27-34	61-2.3	54-1	6	23	11	3	62-2.4
2016-17	33-30	718-21.8	55-134	.410	0-0	.000	28-52	.538	58-90	148-4.5	95-5	24	39	22	11	138-4.2
2017-18	18-18	431-23.9	59-123	.480	0-0	.000	24-41	.585	50-80	130-7.2	50-2	17	21	20	6	142-7.9
TOTAL	111-61	1879-16.9	168-396	.424	0-0	.000	106-182	.582	172-258	430-3.9	297-11	54	120	77	29	442-4.0

KENTUCKY 87, SOUTHERN INDIANA 56 - FINAL [EXH]

Nov. 5, 2017 • Lexington, Ky. (Memorial Coliseum)



Southern Indiana 56



			Total	3-Ptr		Reb	oun	ds							
22	Player		FG-FGA	FG-FGA	FT-FTA	Off [Def	Tot	PF	TP	Α	TO	Blk	Stl	Min
22	Dahlstrom, Morgan	f	2-7	0-0	2-2	2	0	2	3	6	0	3	0	1	23
33	Grooms, Kaydie	f	5-8	2-2	8-9	3	0	3	3	20	3	3	0	1	30
43	Eschweiler, Kacy	c	6-10	2-4	1-4	2	4	6	4	15	0	1	3	3	24
03	Harshbarger, Randa	g	1-4	0-2	2-2	0	2	2	4	4	2	4	0	1	24
21	Davidson, Alex	9	0-3	0-3	0-0	0	0	0	3	0	2	1	0	2	13
05	Matias, Milana		0-3	0-1	0-0	0	0	0	0	0	0	2	0	0	4
10	Guy, Imani		2-4	0-0	0-0	1	0	1	2	4	0	5	0	2	18
11	Sherwood, Morgan		1-5	1-2	1-2	2	2	4	2	4	2	2	0	2	18
12	Johnson, Ashley		0-4	0-2	1-2	0	0	0	3	1	2	3	0	1	18
30	DeHart, Emma		0-2	0-2	0-0	0	0	0	0	0	0	2	0	0	13
40	Rowan, Mikayla		1-2	0-0	0-0	0	2	2	1	2	0	1	0	1	15
	Team					3	2	5							
	Totals		18-52	5-18	15-21	13	12	25	25	56	11	27	3	14	200
1st	- FG %: 3-8 37.5%	2nd: 3-11	27.3%	3rd: 8-20	40.0%	4th:	4-1	3 31	0.8%	Game	: 18	52	34.6%		Deadball
	3FG %: 1-5 20.0%	0-3	0.0%	3-6	50.0%		1-4		5.0%		5-		27.8%	R	ebounds
	FT %: 11-13 84.6%	1-4	25.0%	0-0	0.0%		3-4	7	5.0%		15	21	71.4%		4,1

Ke	ntucky 87														
			Total	3-Ptr		Reb	oun	ds .							
22	Player		FG-FGA	FG-FGA	FT-FTA	Off I	Def	Tot	PF	TP	Α	TO	Blk	Stl	Min
20	Harrison, Dorie	f	3-4	0-0	2-2	0	3	3	2	8	0	4	0	0	21
45	Rice, Alyssa	f	3-6	0-0	3-3	1	2	3	3	9	1	3	3	0	18
04	Morris, Maci	q	6-8	3-4	4-5	0	1	1	1	19	4	2	0	1	20
22	Cann, Makenzie	q	1-3	1-3	0-0	0	4	4	1	3	2	3	0	0	23
24	Murray, Taylor	q	4-8	1-1	2-2	4	2	6	0	11	6	2	0	4	23
00	Halsel, LaShae		0-0	0-0	0-0	1	1	2	0	0	0	0	0	0	2
02	Poffenberger, Paige		0-1	0-0	0-0	0	0	0	1	0	0	0	0	0	4
03	McKinney, KeKe		4-6	0-1	1-2	2	1	3	2	9	1	4	1	1	20
12	Paschal, Amanda		0-2	0-1	0-0	1	1	2 5	2	0	1	0	0	0	9
14	Wyatt, Tatyana		4-8	0-2	2-4	4	1	5	4	10	1	0	1	3	19
15	Hardin, Jessica		2-4	1-3	0-0	0	2	2	1	5	0	0	0	1	6
21	Anyagaligbo, Ogechi		2-2	0-0	0-1	1	0	1	2	4	0	0	0	0	6
23	Roach, Kameron		0-3	0-1	0-0	0	1	1	1	0	1	2	0	1	11
32	Roper, Jaida		1-4	0-0	7-8	1	2	3	0	9	4	0	0	0	18
	Team					1	2	3				2			
	Totals		30-59	6-16	21-27	16	23	39	20	87	21	22	5	11	200
1st	- FG %: 10-16 62.5% 2nd:		50.0%	3rd: 5-13	38.5%	4th:	7-14		0.0%	Game	e: 30-		50.8%		Deadball
	3FG %: 2-3 66.7% FT %: 4-8 50.0%	3-7	42.9%	0-2 10-1	0.0%		1-4		5.0%		6- 21-		37.5% 77.8%	R	ebounds
	F1 %: 4-8 50.0%	2-2	100.0%	10-12	83.3%		5-5	100	J.U%		21.	-27	//.8%		6

Officials: Lisa Mattingly, Maj Forsberg, Troy Winders Technical fouls: Southern Indiana-None. Kentucky-None. Attendance: 1089

Score by periods	1st	2nd	3rd	4th	Total]	In	Off	2nd	Fast	
Southern Indiana	18	7	19	12	56	Points	Paint	T/0	Chance	Break	Benc
Kentucky	26	21	20	20	87	USI	14 46	30	14 17	8	37
						-					

Last FG - USI 4th-01:54, UK 4th-01:00. Largest lead - USI by 5 1st-07:53, UK by 31 4th-01:00.

Notables: Kentucky opened the game on an 11-1 run and went on a 12-0 run midway through the second \dots The Wildcats held USI to just seven points in the second quarter \dots Junior guard Maci Morris led Kentucky in scoring with 19 points to go along with four assists ... Kentucky's bench outscored USI's 37-11 ... The Wildcats allowed just four USI points to come off of layups and just 14 points in the paint.

KENTUCKY 72, GARDNER-WEBB 34 - FINAL

Nov. 12, 2017 • Lexington, Ky. (Memorial Coliseum)



Official Basketball Box Score -- Game Totals -- Final Statistics **Gardner-Webb vs Kentucky**



	11/1	2/17 2:02p	m at Memo					, Ky.					ا	5
Gardner-Webb 34 ● 1-1														
		Total	3-Ptr		Reb	oun	ds							
## Plaver		FG-FGA	FG-FGA	FT-FTA	Off	Def	Tot	PF	TP	Α	то	Blk	Stil	Min
14 Tibbs, Celia	с	1-4	0-0	1-2	2	3	5	2	3	1	0	3	2	23
03 Huntsman, Tierra	q	9-19	3-6	0-0	0	3	3	2	21	1	2	0	0	36
10 Plentovich, Savannah	9	1-6	0-1	2-2	0	5	5	2	4	1	3	0	0	27
20 Stanford, Ky'Asia	g	1-7	0-1	0-2	0	1	1	1	2	2	5	0	0	36
25 Hill, Alexus	g	2-8	0-1	0-2	1	1	2	3	4	1	3	1	0	24
01 Stainer, Kate		0-0	0-0	0-0	0	0	0	0	0	0	0	0	0	2
02 Kelley, Taylor		0-2	0-1	0-0	0	0	0	0	0	0	0	0	0	2
os Plentovich, Carley		0-2	0-1	0-0	0	1	1	0	0	1	0	0	0	11
22 Lee, Nia		0-1	0-0	0-0	0	0	0	1	0	0	1	0	0	12
32 Pointer, Morgan		0-2	0-2	0-0	0	3	3	1	0	0	1	1	0	17
34 Hueston, Alexis		0-3	0-2	0-0	0	1	1	1	0	0	1	0	0	8
44 Wiegand, Corinna		0-1	0-0	0-0	0	1	1	0	0	0	0	0	0	2
Team					2	4	6							
Totals		14-55	3-15	3-8	5	23	28	13	34	7	16	5	2	200
1st - FG %: 5-12 41.7% 2nd: 3FG %: 2-4 50.0% FT %: 0-0 0.0%	2-14 0-4 0-2	14.3% 0.0% 0.0%	3rd: 6-15 1-2 1-2	40.0% 50.0% 50.0%	4th:	1-14 0-5 2-4		7.1% 0.0% 0.0%	Game	: 14- 3- 3-	15 2	15.5% 10.0% 17.5%		Deadball ebounds 5,1
Kentucky 72 • 2-0														
		Total	3-Ptr			oun								
## Player			FG-FGA			Def		PF	TP			Blk		
20 Harrison, Dorie	f	2-12	0-0	1-2	4	1	5	1	5	0	0	0	0	21
22 Cann, Makenzie	f	4-7	2-4	0-0	4	3	7	1	10	0	1	1	1	24
45 Rice Alvesa		5-7	0-0	1-2	1 1	7	8	2	111	- 1	- 1	2	Λl	22

			Total	3-Ptr		Reb	oun	ıds							
22	Player		FG-FGA	FG-FGA	FT-FTA	Off I	Def	Tot	PF	TP	Α	TO	Blk	Stl	Min
20	Harrison, Dorie	f	2-12	0-0	1-2	4	1	5	1	5	0	0	0	0	21
22	Cann, Makenzie	f	4-7	2-4	0-0	4	3	7	1	10	0	1	1	1	24
45	Rice, Alyssa	c	5-7	0-0	1-2	1	7	8	2	11	1	1	2	0	22
04	Morris, Maci	g	4-13	0-5	2-2	1	9	10	2	10	4	2	3	1	32
24	Murray, Taylor	g	3-12	0-3	2-2	0	4	4	1	8	3	0	0	1	25
00	Halsel, LaShae		0-0	0-0	0-0	0	0	0	0	0	1	0	0	0	2
03	McKinney, KeKe		3-9	1-3	0-0	5	2	7	1	7	0	1	0	0	18
12	Paschal, Amanda		2-4	0-1	0-0	1	4	5	1	4	2	0	0	0	15
15	Hardin, Jessica		1-2	1-2	0-0	0	1	1	1	3	1	0	0	0	7
23	Roach, Kameron		2-2	0-0	0-0	0	2	2	1	4	0	2	0	0	9
32	Roper, Jaida		5-5	0-0	0-0	0	1	1	3	10	2	0	0	0	25
	Team					1	2	3							
	Totals		31-73	4-18	6-8	17	36	53	14	72	14	7	6	3	200
1st	- FG %: 7-14 50.0% 3FG %: 1-4 25.0% FT %: 2-2 100.0%	2nd: 7-21 0-6 4-6	33.3% 0.0% 66.7%	3rd: 7-19 2-5 0-0	36.8% 40.0% 0.0%	4th:	10-1 1-3 0-0	3	2.6% 3.3% 0.0%	Gam	e: 31- 4- 6-	8 3	12.5% 22.2% 75.0%		Deadball ebounds 3

Score by periods	1st	2nd	3rd	4th	Total		In	Off	2nd	Fast	
Gardner-Webb	12	4	14	4	34	Points	Paint	T/0	Chance	Break	Ben
Kentucky	17	18	16	21	72	GWU UK	42	17	15	8	28

Notables: Kentucky went on two 19-0 runs in the game, one in the first half and one in the $\,$ second ... UK allowed only four points from GWU in both the second and fourth quarters ... Ten different Wildcats scored in the game ... Kentucky outrebounded GWU, 53-28 ... UK's bench outscored the Runnin' Bulldogs' 28-0 ... UK held its opponent to less than 40 points for the first time since Dec. 18, 2016 (36 by Radford).

KENTUCKY 101, SACRAMENTO ST. 70 - FINAL

Nov. 10, 2017 • Lexington, Ky. (Memorial Coliseum)





Sacramento State 70 • 0-1 Total 3-Ptr Rebounds Total 3-Ptr Total 3-Ptr Total 3-Ptr Rebounds Total 3-Ptr Total 3-Ptr Total 3-Ptr Total 3-Ptr Total 3-Ptr Total 3-Ptr Rebounds Total 3-Ptr To	a	9 2	11/1		mento s om at Mem									5 <u>\</u>
Total September Total September	٠.	oramonto Stato 70 A							, ,					
30	эа	ci amento State 70 •	0-1	Total	3-Ptr		Reb	ounc	is					
30 Doughty, Kyhonta	22	Player		FG-FGA	FG-FGA	FT-FTA	Off I	Def 1	Tot PF	TP.	A ·	TO BIL	Stl	Min
00 Dayson, Justyce 9 2-10 0-3 1-2 5 0 5 5 2 0 1 3 1 1 1 3 1 1 3 1 1 3 1 1 1 3 2 0 1 3 2 0 1 3 2 0 1 3 2 0 1 3 2 0 1 1 4 4 2 1 1 1 4 2 1 1 1 2 1 1 1 1 2 1 1 1 1 1 1 1 1 1 1 1 1 1 1 1 1 1 1 1 0 <td>30</td> <td></td> <td>f</td> <td>6-9</td> <td>0-0</td> <td>0-0</td> <td>2</td> <td>1</td> <td>3 3</td> <td>12</td> <td>0</td> <td>0 1</td> <td>1</td> <td>20</td>	30		f	6-9	0-0	0-0	2	1	3 3	12	0	0 1	1	20
00 Dayson, Justyce 9 2-10 0-3 1-2 5 0 5 5 2 0 1 3 1 1 1 3 1 1 3 1 1 3 1 1 1 3 2 0 1 3 2 0 1 3 2 0 1 3 2 0 1 3 2 0 1 1 4 4 2 1 1 1 4 2 1 1 1 2 1 1 1 1 2 1 1 1 1 1 1 1 1 1 1 1 1 1 1 1 1 1 1 1 0 <td>32</td> <td>Friend, Hannah</td> <td>f</td> <td>6-13</td> <td>3-6</td> <td>4-5</td> <td>1</td> <td>4</td> <td>5 5</td> <td>19</td> <td>0</td> <td>3 0</td> <td>) 1</td> <td>25</td>	32	Friend, Hannah	f	6-13	3-6	4-5	1	4	5 5	19	0	3 0) 1	25
22 Johnson, Maranne 9 6-19 1-6 0-0 3 6 9 4 13 3 2 0 1 31 31 32 0 1 31 33 32 0 1 31 33 32 0 1 31 33 32 0 1 31 33 32 0 1 31 33 32 0 1 31 33 33 34 34 34 34	04	Dawson, Justyce	q	2-10	0-3	1-2	5	0			5	2 (1	30
03 SCOCT, Tiarra 04 C	11	Degraffenreid, Dana	g	2-8	0-4	6-9	1						. 2	28
1	22	Johnson, Maranne	g	6-19	1-6	0-0	3	6				2 (1	35
12 Weibel, Anna 0-0 0-0 0-0 0 0 0 0 0	03	Scott, Tiara			0-2									14
14 Harris, Quayonna	05													18
333 Nicholas, Kennedy	12													1
Team	14			0-2	0-0	0-0	0							9
Totals 26-72 5-25 13-18 17 25 42 25 70 15 16 4 8 201	33			1-1	0-0	2-2				4	0		. 0	20
## Player FG-FGA FG				26-72	5-25	13-18	17	25	42 25	70	15	16 4	- 8	200
Total 3-Ptr Rebounds Repair Rebounds Repair Rebounds Repair	1st	3FG %: 2-7 28.6%	1-7	14.3%	1-3	33.3%	4th:	1-8	12.5%		5-2	5 20.0	% F	Deadball tebounds 5,1
## Palayer	Ke	ntucky 101 • 1-0												
20 Harrison, Dorie														
22 Cann, Makenzie r 6-9 4-6 1-1 3 3 6 1 17 1 2 0 0 2	22	Player		FG-FGA	FG-FGA	FT-FTA	Off I	Def 1	Tot PF	TP.	A.	TO BIL	Stl	Min
45 Rice, Alyssa c 2-6 0-0 0-0 3 4 7 2 4 0 0 1 0 1 0 1 10 Morris, Maci 9 4-8 2-3 2-2 1 3 4 3 12 2 1 0 1 1 10 1 10 Morris, Maci 9 4-8 2-3 2-2 1 3 4 3 12 2 1 0 1 1 10 1 10 Morris, Maci 9 8-12 1-3 5-5 0 5 5 2 22 3 0 1 1 2 2 10 0 1 10 0 1 10 Morris, Maci 9 14-8 2-3 5-5 0 5 5 2 22 3 0 1 1 2 2 10 0 1 10 10	20	Harrison, Dorie	f	4-11	0-0	2-5	2	7	9 3	10	3	2 1	. 0	20
04 Morris, Maci	22		f	6-9	4-6	1-1							0	29
224 Murray, Taylor 9 8-12 1-3 5-5 0 5 5 2 22 3 0 1 2 03 McKinney, KeKe 1-5 0-0 0-0 0	45	Rice, Alyssa	c	2-6	0-0	0-0	3					0 1	. 0	17
00 Halsel, LaShae	04		g											16
03 McKinney, KeKe 1-5 0-3 1-2 1 1 2 1 3 0 1 0 2 0 1 1 2 1 Paschal, Amanda 1-2 0-1 3-4 0 0 0 0 0 5 2 0 0 0 1 1 1 0 1 1 1 1 1 1 1 1 1 1 1 1	24	Murray, Taylor	g											29
12 Paschal, Amanda 1-2 0-1 3-4 0 0 0 0 5 2 0 0 0 1 1	00													3
14 Mysat, Tatyana	03													12
15 Hardlin, Jessica 0-0 0-0 0-0 0-0 0 0 0 0														17
23 Rosch, Kameron 1-5 0-0 4-4 1 1 2 0 6 3 2 1 1 1 1 2 2 2 2 3 3 1 1 1 1 2 2 2 2 3 3 1 1 1 2 2 2 2 3 3 1 1 1 2 2 2 2 3 3 1 1 0 2 2 2 2 3 3 1 1 0 2 2 2 2 3 3 3 1 1 0 2 2 2 3 3 3 3 3 3 3	14													15
32 Roper, Jaida 3-6 1-2 2-2 2 0 2 2 9 3 1 0 2:	15													5
Team														16
Totals 35-70 9-20 22-28 14 28 42 16 101 18 11 5 6 201	32			3-6	1-2	2-2				9	3	1 1	. 0	21
1st -FG %: 1b-20 50.0% 2nd: 8-15 53.3% 3nd: 8-17 47.1% 4th: 9-18 50.0% 6ame: 35-70 50.0% Deadth Rebout 91'6 %: 3-6 60.0% 3-4 75.5% 0-5 0.0% 3-6 72.0% 3-2 40.0% 3-20 40.0% 3-20 40.0% 3-20 40.0% 3-20 40.0% 3-20 40.0% 3-20 40.0% 11.1 3-20 40.0% 3-20 40.0% 3-22 28 78.0% 8-20 80.0% 11.1 3-20 40.0% <td></td> <td></td> <td></td> <td>35-70</td> <td>9-20</td> <td>22-28</td> <td></td> <td></td> <td></td> <td>101</td> <td>18</td> <td>11 5</td> <td></td> <td>200</td>				35-70	9-20	22-28				101	18	11 5		200
## 15 80.0% 3-4 75.0% 05 0.0% 3-6 50.0% 2-3 45.0% 8-20 45.0% ## 17 %: B9 81.9% 6-6 10.00% 6-8 75.0% 2-3 40.0% 2-3 45.0% ## 17 %: B9 81.9% 6-6 10.00% 6-8 75.0% 2-3 40.0% ## 17 %: B9 81.9% 6-6 10.00% 6-8 75.0% 2-3 40.0% ## 17 %: B1 %:														
Officials: Tina Napier, Missy Brooks, Bryan Enterline	1st	3FG %: 3-5 60.0%	3-4	75.0%	0-5	0.0%	4th:	3-6	50.0%		9-2	0 45.0	% F	Deadball tebounds
Sacramento State 24 18 13 15 70 Points Paint T/O Chance Break Bend SAC 40 9 7 0 11	Tech	nnical fouls: Sacramento Sta												•
SAC 40 9 7 0 11	Sco	re by periods	1st	2nd 3r	d 4th	Total								
	Sac	ramento State				70						nance E		Bench
	Ken	tucky	31	25 2	2 23	101		UK				17		36

Notables: Kentucky won its ninth straight home opener with a dominating performance against Sacramento State ... The Wildcats scored a program-record 31 first-quarter points ... All five Kentucky newcomers that played in the game scored ... Taylor Murray paced the Wildcats' scoring efforts with 22 points on 8-of-12 shooting ... Makenzie Cann posted 17 points in the contest, going 4-of-6 from beyond the arc ... The Wildcats' bench outscored Sacramento State's, 36-11.

Last FG - SAC 4th-01:12, UK 4th-01:26. Largest lead - SAC by 2 1st-09:28, UK by 32 4th-01:26.

#25 KENTUCKY 71, MONTANA 54 - FINAL

Nov. 16, 2017 • Missoula, Mont. (Dahlberg Arena)



ficial Basketball Box Score -- Game Totals -- Final Statistics **Kentucky vs Montana** 11/16/17 7:00 pm at Missoula, Mont. (Dahiberg Arena)



				Total	3-Ptr		Reb	oun	ds							
::	Player			FG-FGA	FG-FGA	FT-FTA	Off	Def	Tot	PF	TP	Α	то	Blk	Stl	Min
20	Harrison, Dorie		f	4-8	0-0	1-2	3	5	8	0	9	1	2	0	0	26
15	Rice, Alyssa		с	4-8	0-0	0-1	3	6	9	3	8	0	0	1	0	23
14	Morris, Maci		g	5-8	3-6	3-3	0	2	2	4	16	2	2	1	0	31
22	Cann, Makenzie		g	2-5	2-5	0-0	0	0	0	4	6	2	1	0	2	23
24	Murray, Taylor		g	5-11	2-6	6-6	3	9	12	4	18	3	2	0	3	32
02	Poffenberger, Paig	e		0-2	0-1	0-0	0	0	0	1	0	1	0	0	0	4
03	McKinney, KeKe			0-2	0-1	0-0	0	2	2	4	0	1	0	0	1	15
12	Paschal, Amanda			0-2	0-1	0-0	0	1	1	1	0	1	1	0	0	8
15	Hardin, Jessica			0-2	0-1	0-0	0	0	0	0	0	0	0	0	0	8
23	Roach, Kameron			0-0	0-0	0-0	0	0	0	1	0	0	0	0	0	4
32	Roper, Jaida			5-10	1-5	3-3	1	4	5	1	14	3	3	0	1	26
	Team						2	0	2							
	Totals			25-58	8-26	13-15	12	29	41	23	71	14	11	2	7	200
1st		2nd:	2-13	15.4%	3rd: 5-13	38.5%	4th:			1.4%	Game			3.1%		Deadball
	3FG %: 4-10 40.0% FT %: 0-0 0.0%		1-6	16.7%	1-5 9-10	20.0%		2-5		0.0% 5.7%		8-2		30.8%	R	ebounds

															-
Мо	ntana 54 • 0-2														
			Total	3-Ptr		Rel	ooun	ds .							
22	Player		FG-FGA	FG-FGA	FT-FTA	Off	Def	Tot	PF	TP	Α	TO	Blk	Stl	Min
14	NICHOLSON, Hailey	f	1-2	0-0	0-0	0	0	0	0	2	0	0	0	1	8
22	ISAAK, Mekayla	f	0-2	0-0	1-2	4	4	8	4	1 6	2	2	1	0	27
04	ANDERSON, Sierra	g	1-6	1-3	3-4	0	2	2	2	6	2	0	0	0	26
32	JOHNSTON, McKenzie	g	4-14	0-3	4-5	2	5	7	2	12	5	4	0	0	39
34	SCHOENING, Madi	g	2-11	1-5	6-6	1	5	6	0	11	0	2	0	0	29
02	STILES, Sophia		0-0	0-0	2-2	0	0	0	0	2	0	0	0	1	13
12	KLICK, Nora		1-3	1-2	0-0	1	0	1	2	3	2	1	1	0	13
24	HENDERSON, Jace		5-8	0-0	1-2	5	3	8	1	11	0	0	0	1	32
44	STOCKHOLM, Emma		2-10	1-6	1-4	1	3	4	2	6	1	1	1	1	13
	Team					0	0	0							
	Totals		16-56	4-19	18-25	14	22	36	13	54	12	10	3	4	200
1st		6-15	40.0%	3rd: 4-17	23.5%	4th:			0.0%	Gam	e: 16-		28.6%		Deadball
	3FG %: 0-2 0.0% FT %: 7-8 87.5%	1-3 1-2	33.3% 50.0%	0-6 2-5	0.0% 40.0%		3-8 8-10		7.5% 0.0%		18-		21.1% 72.0%	R	ebounds 4
Tech	tials: Kyle Bacon, Lolly Saenz nical fouls: Kentucky-None. I ndance: 2808														

Last FG - UK 4th-00:37, UM 4th-00:09. Largest lead - UK by 20 4th-00:37, UM by 2 2nd-05:29. UK led for 33:17. UM led for 03:02. Game was tied for 03:41.

Notables: After being tied 27-27 at halftime, Kentucky came out of the locker room and out-scored the Griz 44-27 in the second half ... Taylor Murray led the Wildcats in scoring, rebounds, assists and steals, recording her third career double-double ... UK recorded its second-most 3s in a game this season, going 8-of-26 from long range ... Kentucky held Montana to just 28.6 percent shooting in the contest.

#25 KENTUCKY 73, WASHINGTON STATE 68 - FINAL

Nov. 19, 2017 • Pullman, Wash. (Beasley Coliseum)

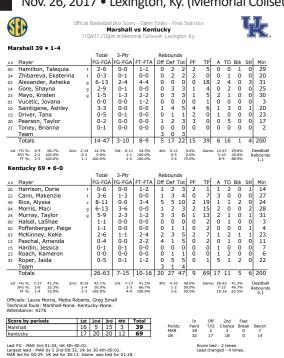
•		Basketball Kentu e 17/17/1:00 p	ky vs \	Nashin	gtor	Sta	ate		S			[5	
Kentucky 73 • 4-0														
		Total	3-Ptr		Rel	boun	ds							
## Player		FG-FGA	FG-FGA	FT-FTA	Off	Def	Tot	PF	TP	Α	TO	Blk	Stl	Min
20 Harrison, Dorie	с	2-5	0-0	0-0	1	3	4	2	4	0	3	0	1	14
45 Rice, Alyssa	c	4-10	0-0	1-2	4	4	8	3	9	0	2	1	0	30
04 Morris, Maci	g	7-16	3-6	3-4	2	4	6	2	20	1	4	0	1	32
22 Cann, Makenzie	g	4-10	3-9	4-4	1	9	10	0	15	3	0	0	1	37
24 Murray, Taylor	g	5-8	1-2	2-2	3	4	7	2	13	8	4	0	4	36
03 McKinney, KeKe		0-1	0-1	0-0	0	0	0	1	0	0	0	0	0	12
12 Paschal, Amanda		4-7	0-1	0-0	2	1	3	0	8	3	1	0	0	15
15 Hardin, Jessica		0-2	0-2	0-0	0	0	0	1	0	0	0	0	1	3
32 Roper, Jaida		1-6	0-1	2-3	2	1	3	1	4	2	2	1	0	21
Team					6	1	7				1			
Totals		27-65	7-22	12-15	21	27	48	12	73	17	17	2	8	200
1st - FG %: 4-15 26.7% 2nd: 3FG %: 0-6 0.0% FT %: 3-4 75.0%	9-16 3-6 2-3	56.3% 50.0% 66.7%	3rd: 9-22 4-8 0-0	40.9% 50.0% 0.0%	4th	5-12 0-2 7-8		1.7% 0.0% 7.5%	Gam	7-2 12-	22 :	\$1.5% 31.8% 30.0%		Deadball ebounds 1
## Player Player	f c g g	1-6 0-6 1-4 6-13 10-17 5-8	FG-FGA 0-3 0-0 0-0 1-4 3-6 0-0	1-1 0-0 0-0 0-0 2-2 1-1	Off 2 1 2 0 1 4	Def 2 2 1 1 3 4	Tot 4 3 3 1 4 8	2 1 1 1 1	3 0 2 13 25	A 0 3 1 1 2	3 1 0 1 3 0	0 0 1 0 0	1 0 1 1 1	Min 21 19 27 27 27 33 14
10 Muzet, Johanna		0-2	0-1	0-0	0	1	1	2	0	2	0	0	2	10
21 McClure,Nike		3-6	0-0	1-1	0	3	3	4	7	1	2	2	0	21
22 Pavlopoulou,Pinelopi		2-3	0-1	0-0	0	0	0	1	4	0	1	0	1	13
23 Swedlund,Alexys		1-5	1-4	0-0	2	0	2	0	3	2	1	0	1	15
Team Totals		29-70	5-19	5-5	13	19	3 32	17	68	12	12	3	8	200
	8-21 3-7 0-0	38.1% 42.9% 0.0%	3rd: 5-15		4th		5 50	6.3% 5.0% 0.0%		1.29- 5-1 5-	70 4	\$1.4% \$6.3% \$0.0%	-	Deadball Debounds
Officials: Lisa Jones, Cathi Corn Fechnical fouls: Kentucky-None Attendance: 991			ate-None											
Score by periods	1st	2nd 3rd	4th	Total				In	0		2nd	Fa		
Kentucky	11	23 22	17	73		Point	ts.	Paint	T/		hanc			Bench
Washington State	16	19 13	20	68		UK		26 36	1		17	1		12 25
ast FG - UK 4th-02:07, WSU 4th-0 argest lead - UK by 10 3rd-00:35, JK led for 13:53. WSU led for 20:5	WSU I								ore t					-

Notables: Kentucky erased an 11-point first-half deficit to mount a come-from-behind win at Washington State ... Maci Morris scored 20 points, including 17 in the second half, to lift UK .. Makenzie Cann recorded her first career double-double with 15 points and 10 rebounds ... Cann hit three 3s in four trips in the second quarter to give the Wildcats momentum heading into the break ... Kentucky is now 3-0 all-time against the Cougars in women's basketball.

6

#22 KENTUCKY 69, MARSHALL 39 - FINAL

Nov. 26, 2017 • Lexington, Ky. (Memorial Coliseum)



Notables: Kentucky used a 20-0 run, its longest of the season, to pull ahead in the second quarter ... In total, UK held Marshall scoreless for 8:31 during that run ... The Wildcats also held Marshall without a single field goal in the fourth quarter, marking the first time Kentucky has accomplished the feat since the four-quarter format began ... Marshall's three points in the fourth quarter marked the lowest opponent total in a single quarter this season.

Score tied - 2 times. Lead changed - 4 tim

#22 KENTUCKY 86, MOREHEAD ST. 53 - FINAL

Nov. 22, 2017 • Lexington, Ky. (Memorial Coliseum)



Official Basketball Box Score -- Game Totals -- Final Statistics



U	<u> </u>	11/2		head St m at Mem									٦	
			2717 2.020	III GI INGIII	Ji 10 0011J		-coninge	on, rey.						
Мо	rehead State 53 • 2	-3	Total	3-Ptr		Pok	ound:							
	Plaver			FG-FGA	LET ETA		Def T		TP	Α	то	DIL	StI	Min
02	Blaine, Erin	f	2-6	0-1	4-6	011	5	5 3	8	0	2	OIK O	0	20
32	Mckee, Eriel	f	4-13	1-3	4-6	2	4	6 2	13	1	5	1	2	32
22	Mcgowan, Tierra	r c	1-5	0-0	1-2	5		.0 2	3	1	2	2	1	30
04	Seward, Darianne	q	4-13	1-5	0-0	0	0 1	0 3	9	1	2	1	2	28
11	Crockett, Miranda	9	3-14	0-0	1-3	4	0	4 3	7	1	2	Ô	0	33
01	Jackson, Breuna	9	1-3	0-2	2-2	i	ñ	1 2	4	ō	2	ŏ	n	11
20	Todd, Brooke		1-2	0-0	2-2	2	2	4 2	4	2	ō	2	n	20
21	Lopez, Ashlei		2-8	1-6	0-0	0	0	ol o	5	0	ō	0	ō	16
25	Norman, Sisalynn		0-1	0-0	0-0	1	ō	1 0	ō	ō	ō	ō	ō	4
33	St. Louis, Dominique		0-1	0-0	0-0	1	0	1 0	0	1	0	0	0	6
	Team					3	2	5						
	Totals		18-66	3-17	14-21	19	18 3	17	53	7	15	6	5	200
1st	- FG %: 4-14 28.6% 2nd: 3FG %: 1-2 50.0% FT %: 3-4 75.0%	6-16 1-4 2-2	37.5% 25.0% 100.0%	3rd: 3-13 0-1 6-10	0.0%	4th:	5-23 1-10 3-5	21.7% 10.0% 60.0%	Game	3-1 14-		7.3% 7.6% 6.7%		Deadball ebounds 5,1
Ke	ntucky 86 • 5-0													
			Total	3-Ptr			ound	s .						
==	Player		FG-FGA	FG-FGA	FT-FTA	Off	Def T	ot PF	TP	Α	TO	Blk	Stl	Min
20	Harrison, Dorie	f	2-4	0-0	1-2	0	3	3 5	5	2	2	1	0	12
22	Cann, Makenzie	f	5-8	3-5	2-2	2	8 1	.0 1	15	5	2	1	1	29
45	Rice, Alyssa	c	3-5	0-0	1-2	2	6	8 2	7	3	1	1	1	20
04	Morris, Maci	9	7-8	5-6	0-0	0	2	2 2	19	3	2	0	3	23
24	Murray, Taylor	9	1-4	1-1	4-4	1	1	2 1	7	6	1	0	1	24
00	Halsel, LaShae		1-1	0-0	0-0	0	1	1 0	2	1	1	0	0	3 5
02	Poffenberger, Paige		0-0 2-5	0-0	0-0 1-2	3	3	0 1	5	0	0	0	1	19
12	McKinney, KeKe Paschal, Amanda		5-8	0-1	1-2	1	1	2 0	11	2	0	0	0	20
15	Hardin, Jessica		1-3	1-2	0-0	0	1	1 1	3	0	0	0	0	6
23	Roach, Kameron		1-3	0-0	0-0	0	Ô	0 2	2	0	1	0	0	14
32	Roper, Jaida		3-6	0-1	4-7	0	2	2 4	10	3	2	ñ	1	25
	Team					1	2	3		-	-	-	-	
	Totals		31-55	10-17	14-22	10	30 4	0 22	86	25	14	6	8	200
1st	- FG %: 10-15 66.7% 2nd: 3FG %: 4-7 57.1% FT %: 2-3 66.7%	7-18 3-6 3-5	38.9% 50.0% 60.0%	3rd: 5-11 2-3 7-12	66.7%	4th:	9-11 1-1 2-2	81.8% 100.0% 100.0%	Game	2: 31- 10- 14-	17 5	6.4% 8.8% 3.6%		Deadball ebounds 3.1
Tech	cials: Beverly Roberts, Eric E Inical fouls: Morehead State Indance: 4710													3,1
Sco	re by periods	1st	2nd 3rd		Total			In	0		2nd	Fa		
Mor	ehead State	12	15 12		53		Points MOR	Paint 28	T/		hance 16	Bre		Bench 13
Ken	tucky	26	20 19	21	86		UK	28	2		11	- 2		33
	FG - MOR 4th-00:06, UK 4th-0 est lead - MOR None, UK by 38							9	core ti	ied - 0) time			

Notables: The Wildcats raced out to a quick 18-7 lead, using a 12-2 run to begin the game .. UK built up its largest first-half lead of the season, ahead 26 points in the first half ... Kentucky matched its largest overall lead of the season as it took a 38-point lead in the fourth quarter. UK had 31 made field goals on 25 assists ... It was the first time Kentucky has had 20+ assists in a

#20 KENTUCKY 63, #9 BAYLOR 90 - FINAL

Nov. 30, 2017 • Waco, Texas (Ferrell Center)



Official Basketball Box Score -- Game Totals -- Final Statistics **Kentucky vs Baylor**



					Total	3-Ptr		Ret	oun	ds							
==	Player				FG-FGA	FG-FGA	FT-FTA	Off	Def '	Tot	PF	TP	Α	то	Blk	Stl	Min
03	McKinney,	KeKe		f	0-2	0-1	0-0	0	1	1	2	0	1	0	0	0	15
45	Rice, Alyss	sa		с	1-6	0-0	0-0	3	2	5	3	2	0	0	1	0	16
04	Morris, Ma	ici		9	7-17	5-8	3-6	0	5	5	2	22	0	3	0	0	35
22	Cann, Mak	cenzie		9	4-8	2-3	0-0	1	0	1	1	10	0	3	1	0	33
24	Murray, Ta	aylor		9	1-4	0-0	8-8	2	4	6	1	10	5	4	0	1	33
12	Paschal, A	manda	1		0-2	0-0	0-2	2	1	3	1	0	3	0	0	0	17
14	Wyatt, Tat	tyana			1-7	1-3	0-2	3	1	4	4	3	0	2	0	0	13
20	Harrison,	Dorie			1-6	0-0	2-4	3	4	7	1	4	1	1	1	0	14
32	Roper, Jai	da			4-7	3-4	1-4	0	0	0	0	12	1	1	0	1	24
	Team							3	1	4				1			
	Totals				19-59	11-19	14-26	17	19	36	15	63	11	15	3	2	200
1st	- FG %: 6-15 3FG %: 5-8	40.0% 62.5%	2nd:	7-13 1-3	53.8% 33.3%	3rd: 0-13	0.0%	4th:	6-18		3.3%	Gam	e: 19		32.2% 57.9%		Deadba
	FT %: 0-0	0.0%		2-6	33.3%	6-12			6-8		5.0%		14		53.8%		6,1

			Total	3-Ptr		Rei	ooun	as							
	Player		FG-FGA	FG-FGA	FT-FTA	Off	Def	Tot	PF	TP	Α	TO	Blk	Stl	Min
01	Cohen, Dekeiya	f	5-9	0-0	0-2	3	6	9	2	10	1	3	1	3	30
15	Cox, Lauren	f	6-14	0-1	1-2	2	7	9	3	13	3	0	1	1	34
21	Brown, Kalani	c	5-6	0-0	3-4	1	5	6	2	13	2	4	3	0	24
04	Wallace, Kristy	g	7-9	3-4	3-4	1	2	3	3	20	3	4	1	0	28
24	Chou, Natalie	g	1-7	1-5	0-0	1	4	5	0	3	3	1	1	1	23
02	Richards, Didi		0-1	0-0	0-0	1	0	1	2	0	2	0	0	0	9
03	Oliver, Trinity		1-1	0-0	0-0	0	0	0	0	2	0	0	0	0	3
11	Morris, Alexis		5-11	1-3	4-4	0	1	1	3	15	4	1	0	1	22
12	Ursin, Moon		0-0	0-0	0-0	0	0	0	2	0	0	0	0	0	4
20	Landrum, Juicy		5-7	4-4	0-0	2	4	6	3	14	3	0	1	0	23
	Team					2	0	2							
	Totals		35-65	9-17	11-16	13	29	42	20	90	21	13	8	6	200
	- FG %: 9-21 42.9% 3FG %: 2-6 33.3% FT %: 1-2 50.0%	2nd: 11-16 4-4 3-6	68.8% 100.0% 50.0%	3rd: 8-14 1-4 6-6	57.1% 25.0% 100.0%	4th:	7-1- 2-3 1-2	6	0.0% 6.7% 0.0%	Gami	2: 35- 9- 11-	17 !	53.8% 52.9% 58.8%		Deadball ebounds 2

Officials: Mark Zentz, Jesse Dickerson, Car Technical fouls: Kentucky-None. Baylor-No Attendance: 5356 Big 12/SEC Challenge 2017

Score by periods 17 17 6 23 **63** 21 29 23 17 **90**

Last FG - UK 4th-00:27, BU 4th-01:03. Largest lead - UK by 4 1st-08:46, BU by 33 3rd-00:18. UK led for 03:06. BU led for 33:51. Game was tied for 03:03

Notables: Kentucky made a season-high 11 3-pointers on 19 attempts in the game, led by junior guard Maci Morris who went 5-of-8 from beyond the arc ... Four Wildcats scored in double figures in the contest for the fourth time this season ... UK outrebounded the Bears on the offensive glass, 17-13 ... Morris led Kentucky with a season-high 22 points in the game, marking the third time in her career she's scored 20+ points and the second time this season.

8

#20 KENTUCKY 82, TENNESSEE TECH 54 - FINAL

Dec. 3, 2017 • Lexington, Ky. (Memorial Coliseum)

a	17		Tenne	Box Score	ech vs	Kent	uck	y		CS				5	
Ter	nnessee Tech 54 • 1-6														
			Total	3-Ptr			ound								
22	Player	_		FG-FGA					PF	TP				Stl	Min
25		f	1-3	0-0	1-1	0	0	0	3	3	1	3	0	0	14
33		f	5-8	0-1	5-5	0	3	3	5	15	0	0	3	0	28
00		9	0-3	0-1	0-0	0	0	0	1	0	5	3	0	1	24
05		9	6-14	1-1	3-3	0	3	3	2	16	1	2	0	1	27
20		9	3-9	0-0	4-5	3	6	9	2	10	2	1	0	0	36
02	Brock, Jordan		2-8	2-7	1-2	0	1	1	0	7	1	2	0	0	23
11	Alexander, Kentoria		0-1	0-0	0-0	0	0	0	0	0	0	1	0	0	8
14	Buckner, Abby		0-3	0-3	0-0	2	1	3	0	0	1	0	0	0	16
22	Iles, Makenzie		0-1	0-0	2-2	0	0	0	0	2	0	0	0	0	5
23	Okeke, Peace		0-0	0-0	0-0	0	1	1	3	0	0	2	0	0	. 2
44	Cantrell, Lacy		0-1	0-0	1-2	0	1	1	3	1	1	1	0	0	17
	Team Totals	_	17-51	3-13	17-20	6	17	23	19	54	12	16	3	2	200
	3FG %: 0-3 0.0% 2-5 FT %: 3-3 100.0% 3-3 ntucky 82 • 7-1		28.6% 00.0%	1-3 4-5	33.3% 80.0%		0-0 7-9		0.0% 7.8%		3-1 17-		13.1% 15.0%	R	eboun 2,1
Kei	FT %: 3-3 100.0% 3-3 ntucky 82 • 7-1	3 10	oo.o% Total	4-5 3-Ptr	80.0%		7-9 ound	ds .	7.8%	-nl	17-	20 8	15.0%		2,1
Kei	FT%: 3-3 100.0% 3-3 ntucky 82 ● 7-1 Player	F 10	Total G-FGA	4-5 3-Ptr FG-FGA	80.0%	Off	ound	ds Tot	7.8% PF	ТР	17- A	20 E	Blk	Stl	2,1 Mir
Ke i	rt %: 3-3 100.0% 3-3 ntucky 82 ● 7-1 Player McKinney, KeKe	F F	Total G-FGA 4-5	3-Ptr FG-FGA 1-1	80.0% FT-FTA 0-0	Off 1	ound	ds Tot	7.8% PF 0	9	17- A	TO 0	Blk 2	Stl 0	2,1 Mir 21
Ke i	rr %: 3-3 100.0% 3-: ntucky 82 • 7-1 Player McKinney, KeKe Rice, Alyssa	F f c	Total G-FGA 4-5 2-3	3-Ptr FG-FGA 1-1 0-0	80.0% FT-FTA 0-0 3-4	Off 1 2	ound	ds Tot 5	PF 0 1	9 7	A 1 1	TO 0 2	Blk 2 0	Stl 0 0	2,1 Mir 21
## 03 45 04	rr %: 3-3 100.0% 3-: ntucky 82 • 7-1 Player McKinney, KeKe Rice, Alyssa Morris, Maci	F f c g	Total G-FGA 4-5 2-3 6-7	3-Ptr FG-FGA 1-1 0-0 2-2	80.0% FT-FTA 0-0 3-4 2-2	Off 1 2 1	7-9 ound Def 4 4 4	ds Tot 5 6	PF 0 1 2	9 7 16	A 1 1 2	TO 0 2 1	Blk 2 0 3	Stl 0 0	2,1 Mir 21 15
## 03 45 04 22	FT %: 3-3 100.0% 3-: ntucky 82 • 7-1 Player McKinney, KeKe Rice, Alyssa Morris, Maci Cann, Makenzie	F f c 9	Total G-FGA 4-5 2-3 6-7 3-6	3-Ptr FG-FGA 1-1 0-0 2-2 1-4	80.0% FT-FTA 0-0 3-4 2-2 1-1	Off 1 2 1 0	7-9 ound Def 4 4 5	7st 5 6 6 1	PF 0 1 2 2 2	9 7 16 8	17- A 1 1 2 2	TO 0 2 1 0	Blk 2 0 3	Stl 0 0 1	2,1 Mir 21 15 17
## 03 45 04 22 24	FT %: 3-3 100.0% 3-: ntucky 82 • 7-1 Player McKinney, KeKe Rice, Alyssa Morris, Maci Cann, Makenzie Murray, Taylor	F f c g	Total G-FGA 4-5 2-3 6-7 3-6 3-7	3-Ptr FG-FGA 1-1 0-0 2-2 1-4 0-1	80.0% FT-FTA 0-0 3-4 2-2 1-1 0-0	Off 1 2 1 0 2	7-9 ound Def 4 4 5 1	5 6 6 1 4	PF 0 1 2 2 1	9 7 16 8 6	17- A 1 1 2 2	TO 0 2 1 0 0 0	Blk 2 0 3 0	Stl 0 0 1 0 3	2,1 Mir 21 15 17 19 26
## 03 45 04 22 24	FT %: 3-3 100.0% 3-: ntucky 82 • 7-1 Player McKinney, KeKe Rice, Alyssa Morris, Maci Cann, Makenzie Murray, Taylor Halsel, LaShae	F f c 9	Total G-FGA 4-5 2-3 6-7 3-6 3-7 1-1	3-Ptr FG-FGA 1-1 0-0 2-2 1-4 0-1 0-0	80.0% FT-FTA 0-0 3-4 2-2 1-1 0-0 0-0	Off 1 2 1 0 2	7-9 ound Def 2 4 5 1 2	7 Tot 5 6 1 4	PF 0 1 2 2 1 0	9 7 16 8 6 2	17- A 1 1 2 2 5 0	TO 0 2 1 0 0 0 0	Blk 2 0 3 0 0 0	Stl 0 0 1 0 3	2,1 Mir 21 15 17 19 26
## 03 45 04 22 24 00 02	Ff%: 3-3 100.0% 3: ntucky 82 • 7-1 Player McKinney, KeKe Rice, Alyssa Morris, Maci Cann, Makenzie Murray, Taylor Halsel, LaShae Poffenberger, Paige	F f c 9	Total G-FGA 4-5 2-3 6-7 3-6 3-7 1-1 0-1	3-Ptr FG-FGA 1-1 0-0 2-2 1-4 0-1 0-0 0-1	80.0% FT-FTA 0-0 3-4 2-2 1-1 0-0 0-0 0-0	Off 1 2 1 0 2 0 0	7-9 Ound Def 4 4 5 1 2 0	5 6 6 1 4 0	PF 0 1 2 2 1 0 1	9 7 16 8 6 2 0	A 1 1 2 2 5 0 0	TO 0 2 1 0 0 0 0 0	Blk 2 0 3 0 0 0	Stl 0 0 1 0 3 0	2,1 Mir 21 15 17 19 26
## 03 45 04 22 24 00 02 112	Ff%: 33 100.0% 3: https://dx.dx.dx.dx.dx.dx.dx.dx.dx.dx.dx.dx.dx.d	F f c 9	Total G-FGA 4-5 2-3 6-7 3-6 3-7 1-1 0-1 1-2	3-Ptr FG-FGA 1-1 0-0 2-2 1-4 0-1 0-0 0-1 0-0	80.0% FT-FTA 0-0 3-4 2-2 1-1 0-0 0-0 0-0 1-2	Off 1 2 1 0 2 0 0 1	7-9 Oune Def 1 1 2 0 1	ds Tot 5 6 6 1 4 0 0 2	PF 0 1 2 2 1 0 1 1 1	9 7 16 8 6 2 0 3	17- A 1 1 2 2 5 0 0 2	TO 0 2 1 0 0 0 0 2 2	Blk 2 0 3 0 0 0	Stl 0 0 1 0 3 0 0	2,1 Mir 21 15 17 19 26
## 03 45 04 22 24 00 02 12	Autocky 82 • 7-1 Player McKinney, KeKe Rice, Alyssa Morris, Maci Cann, Makenzie Murray, Taylor Halsel, LaShae Poffenberger, Paige Paschal, Amanda Wyatt, Tatyana	F f c 9	Total G-FGA 4-5 2-3 6-7 3-6 3-7 1-1 0-1 1-2 6-9	3-Ptr FG-FGA 1-1 0-0 2-2 1-4 0-1 0-0 0-1 0-0 0-1	80.0% FT-FTA 0-0 3-4 2-2 1-1 0-0 0-0 0-0 1-2 0-1	Off 1 2 1 0 2 0 0 1 2	7-9 Ound Def 4 4 5 1 2 0 1 1	5 6 6 1 4 0 0 2 3	PF 0 1 2 2 1 0 1 1 3	9 7 16 8 6 2 0 3 12	17- A 1 1 2 2 5 0 0 2 2	TO 0 2 1 0 0 0 0 2 2 2	Blk 2 0 3 0 0 0 0 0 3	Stl 0 0 1 0 3 0 0 0	2,1 Mir 21 15 17 19 26
## 03 45 04 22 24 00 02 11 14	Ff%: 33 100.0% 32: Player McKinney, KeKe Rice, Alyssa Morris, Maci Cann, Makenzie Murray, Taylor Halsel, LaShae Poffenberger, Paige Paschal, Amanda Wyatt, Tatyana Hardin, Jessica	F f c g g g g g g g	Total G-FGA 4-5 2-3 6-7 3-6 3-7 1-1 0-1 1-2 6-9 1-2	3-Ptr FG-FGA 1-1 0-0 2-2 1-4 0-1 0-0 0-1 0-0 0-1 1-2	80.0% FT-FTA 0-0 3-4 2-2 1-1 0-0 0-0 0-0 1-2 0-1 0-0	Off 1 2 1 0 2 0 0 1 2 0	7-9 Def 4 4 5 1 2 0 1 1	5 6 6 1 4 0 2 3	PF 0 1 2 2 1 0 1 1 3 1	9 7 16 8 6 2 0 3 12 3	A 1 1 2 2 5 0 0 2 2 0	TO 0 2 1 0 0 0 2 2 1 1	Blk 2 0 3 0 0 0 0 0 3 0	Sti 0 0 1 0 3 0 0 0 0 1	2,1 Mir 21 15 17 19 26 3 16 6
## 03 45 04 22 24 00 02 12 14 15 20	rf %: 33 100.0% 3: Thucky 82 • 7-1 Player McKinney, KeKe Rice, Alyssa Morris, Maci Cann, Makenzie Murray, Taylor Halsel, LaShae Poffenberger, Paige Paschal, Amanda Wyatt, Tatyana Hardin, Jessica Harrison, Dorie	F f c g g g g g g g	Total G-FGA 4-5 2-3 6-7 3-6 3-7 1-1 0-1 1-2 6-9 1-2 3-12	3-Ptr FG-FGA 1-1 0-0 2-2 1-4 0-1 0-0 0-1 0-0 0-1 1-2 0-0	80.0% FT-FTA 0-0 3-4 2-2 1-1 0-0 0-0 0-0 1-2 0-1 0-0 1-2	Off 1 2 1 0 2 0 0 1 2 0 5	7-9 round Def 4 4 5 1 2 0 0 1 1 1 2	5 6 6 1 4 0 0 2 3 1 7	PF 0 1 2 2 1 0 1 1 3 1 2	9 7 16 8 6 2 0 3 12 3 7	A 1 1 2 2 5 0 0 2 2 0 1	TO 0 2 1 0 0 0 0 2 2 1 3	Blk 2 0 3 0 0 0 0 0 3 0 0 0	Stl 0 0 1 0 3 0 0 0 1 0 0	2,1 Mir 21 15 17 19 26 3 16 6
## 03 45 04 22 24 00 02 12 14 15 20 23	Fife: 33 100.0% 3-1 10	F f c g g g g g g g	Total G-FGA 4-5 2-3 6-7 3-6 3-7 1-1 0-1 1-2 6-9 1-2 3-12 1-6	3-Ptr FG-FGA 1-1 0-0 2-2 1-4 0-1 0-0 0-1 1-2 0-0 0-2	80.0% FT-FTA 0-0 3-4 2-2 1-1 0-0 0-0 0-0 1-2 0-0 1-2 0-0	Off 1 2 1 0 2 0 0 1 2 0 5	7-9 ound Def 4 4 5 1 2 0 0 1 1 1 2 2	1s Tot 5 6 6 1 4 0 0 2 3 1 7 2	PF 0 1 2 2 1 0 1 1 3 1 2 3	9 7 16 8 6 2 0 3 12 3 7	A 1 1 2 2 5 0 0 2 2 0 1 0	TO 0 2 1 0 0 0 0 0 2 2 1 3 1	Blk 2 0 3 0 0 0 0 0 0 0 0 0 0 0 0 0 0 0 0 0	Sti 0 0 1 0 3 0 0 0 1 0 1 0 1	2,1 Mir 21 15 17 19 26 3 9 15 16 6 15 17
## 03 45 04 22 24 00 02 11 14 15 20	Fife. 33 100.0% 3: Player McKinney, Keke Rice, Alyssa Morris, Maci Cann, Makenzie Murray, Taylor Haisel, LaSha, Page Poffenberger, Page Hardin, Jessica Hardin, Jessica Hardin, Jessica Hardin, Jessica Roper, Jaida	F f c g g g g g g g	Total G-FGA 4-5 2-3 6-7 3-6 3-7 1-1 0-1 1-2 6-9 1-2 3-12	3-Ptr FG-FGA 1-1 0-0 2-2 1-4 0-1 0-0 0-1 0-0 0-1 1-2 0-0	80.0% FT-FTA 0-0 3-4 2-2 1-1 0-0 0-0 0-0 1-2 0-1 0-0 1-2	Off 1 2 1 0 2 0 0 1 2 0 5	7-9 round Def 4 4 5 1 2 0 0 1 1 1 2	5 6 6 1 4 0 0 2 3 1 7 2 4	PF 0 1 2 2 1 0 1 1 3 1 2	9 7 16 8 6 2 0 3 12 3 7	A 1 1 2 2 5 0 0 2 2 0 1	TO 0 2 1 0 0 0 0 2 2 1 3	Blk 2 0 3 0 0 0 0 0 3 0 0 0	Stl 0 0 1 0 3 0 0 0 1 0 0	2,1 Mir 21 15 17 19 26 3 16 6
## 03 45 04 22 24 00 02 12 14 15 20 23	Fife: 33 100.0% 3-1 10	F f c g g g g	Total G-FGA 4-5 2-3 6-7 3-6 3-7 1-1 0-1 1-2 6-9 1-2 3-12 1-6	3-Ptr FG-FGA 1-1 0-0 2-2 1-4 0-1 0-0 0-1 1-2 0-0 0-2	80.0% FT-FTA 0-0 3-4 2-2 1-1 0-0 0-0 0-0 1-2 0-0 1-2 0-0	Off 1 2 1 0 2 0 0 1 2 0 5 0	7-9 sound Def 4 4 5 1 2 0 0 1 1 1 2 2 3	1s Tot 5 6 6 1 4 0 0 2 3 1 7 2	PF 0 1 2 2 1 0 1 1 3 1 2 3	9 7 16 8 6 2 0 3 12 3 7	A 1 1 2 2 5 0 0 2 2 0 1 0	TO 0 2 1 0 0 0 0 0 2 2 1 3 1	Blk 2 0 3 0 0 0 0 0 0 0 0 0 0 0 0 0 0 0 0 0	Sti 0 0 1 0 3 0 0 0 1 0 1 0 1	2,1 Mir 21 15 17 19 26 3 9 15 16 6 15 17

Notables: Kentucky got out to a hot start, shooting 9-of-12 from the field in the first quarter, including 3-of-3 from long range ... Kentucky used a 13-0 run and 10-0 run in the first half to earn its largest halftime lead of the season, 49-24 (25) ... Maci Morris added a game-high 16 points in just 17 minutes of play ... For the first time this season, 12 Kentucky players scored in the game, and UK recorded a season-high nine blocks in the contest.

 1st
 2nd
 3rd
 4th
 Total

 13
 11
 15
 15
 54

 22
 27
 19
 14
 82

10

Score by periods

#20 KENTUCKY 64, FGCU 70 - FINAL

Off 2nd Fast T/O Chance Break Bench 10 5 4 10 19 21 2 36

Paint 24

Dec. 8, 2017 • Fort Myers, Fla. (Alico Arena)

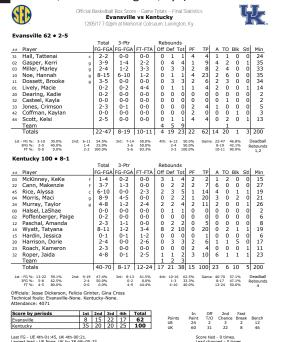
Kentucky 64 • 8-2	12/08/	L / 7 PM	at For	t Myers, Fl	a.				تک رکے
Kentucky 04 • 6-2	Total	3-Ptr		Rebounds					
## Plaver	FG-FGA	FG-FGA	FT-FTA	Off Def Tot	PF	TP	A TO	Blk	Stl Min
	f 5-12	0-2	1-1	5 3 8		11	1 4	1	1 20
	f 5-12	0-0	1-3	4 4 8		11	0 2		1 25
	2-4	1-1	1-2	0 3 3		6	2 0	ō	0 33
	1-6	0-3	0-0	2 8 10		2	2 1	n	2 38
	6-14	0-1	7-8	3 4 7		19	1 3		2 38
McKinney, KeKe	0-2	0-0	0-0	0 0 0		0	0 1	0	0 5
12 Paschal, Amanda	1-5	0-1	0-0	0 1 1		2	0 0		0 9
20 Harrison, Dorie	1-3	0-0	0-0	0 0 0		2	0 0	0	0 3
32 Roper, Jaida	5-8	1-1	0-0	1 3 4		11	2 5	0	2 29
Team	1 3 0	* *	0.0	1 0 1		11	2 3	0	4 27
Totals	26-66	2-9	10-14	16 26 42		64	8 16	2	8 200
3FG %: 0-2 0.0% 0-5 FT %: 2-2 100.0% 0-6 FGCU 70 ● 9-2	0.0%	2-3	66.7%	6-9	66.7%		10-14	71.4%	Rebound 1,1
	Total	3-Ptr		Rebounds					
## Player	FG-FGA	FG-FGA	FT-FTA	Off Def Tot	PF	TP	A TO	Blk	Stl Min
	f 1-6	0-3	2-2	0 2 2		4	1 1	0	0 16
	f 8-14	2-8	5-7	1 0 1		23	3 2		0 37
	f 2-6	1-2	0-2	4 7 11		5	1 1	1	2 31
	g 2-3	2-2	2-6	0 3 3		8	1 5	0	2 31
	g 2-5	2-5	2-2	1 6 7		8	3 3		1 37
05 ZDERADICKA, Lisa	6-8	1-1	0-0	1 1 2		13	1 1	0	1 24
22 DOW, China	2-8	1-2	4-8	0 4 4		9	2 0	0	1 24
Team Totals	23-50	9-23	15-27	1 3 4 8 26 34		70	3 12 16	2	7 200
	1			,		,		_	. =
1st - FG %: 8-15 53.3% 2nd: 5-1 3FG %: 1-7 14.3% 2-4 FT %: 1-2 50.0% 5-1	50.0%	3rd: 5-12 3-5 4-6	41.7% 60.0% 66.7%	3-7	41.7% 42.9% 71.4%	Game:	9-23	46.0% 39.1% 55.6%	Deadbal Rebound 4,1
Officials: Ed Silasky, Mark McClenne Fechnical fouls: Kentucky-None, FG		edington							
							2nd	Fas	
Attendance:	2nd 3rd	i 4th	Total		In	Off			
Attendance:			Total 64	Points	In Paint 40	T/O 18		e Brea	

Notables: Kentucky opened the game on an 8-2 run, but the Eagles responded with a 16-6 run to end the first quarter ... UK opened the fourth quarter on a 12-5 run to tie the game at 57-57 with 5:04 left in the game ... The Wildcats outscored FGCU 40-28 in the paint and outrebounded the Eagles, 42-33 ... Taylor Murray led UK in scoring with 19 points, while Makenzie Cann matched a career-high 10 rebounds to lead Kentucky on the boards.

9

#20 KENTUCKY 100, EVANSVILLE 62 - FINAL

Dec. 5, 2017 • Lexington, Ky. (Memorial Coliseum)

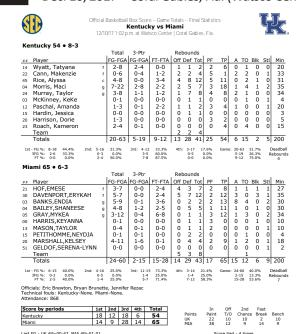


Notables: Kentucky reached the 100-point mark for the second time this season ... The Wildcats started the game on a 19-0 run - their second longest of the season - and never trailed in the game ... UK's 35 first-quarter points were the most scored in any single quarter since moving to the four-quarter format ... UK shot a season-high 57.1 percent in the game ... Kentucky had a season-high 60 points in the paint, 12 more than the prior season-best over Sacramento State.

11

#20 KENTUCKY 54, MIAMI 65 - FINAL

Dec. 10, 2017 • Coral Gables, Fla. (Watsco Center)



Notables: Junior guard Maci Morris led all scorers with 18 points ... Senior post Alyssa Rice recorded her second career double-double with 11 points and a career-best 12 rebounds ... Kentucky led for most of the first half, but Miami outscored the Wildcats 42-24 in the second half ... It was the first game UK has lost after leading at halftime this season ... Kentucky shot a season-low 31.7 percent from the floor.

KENTUCKY 63, #3 LOUISVILLE 87 - FINAL

Dec. 17, 2017 • Lexington, Ky. (Memorial Coliseum)



ничен размециан вих эсоге — Game Lotals — Final Statist **Louisville vs Kentucky** 12/17/17 3:02pm at Memorial Coliseum, Lexington, Ky.



-	Juisville 67 • 13-0														
			Total	3-Ptr		Reb	oun	ds							
22	Player		FG-FGA	FG-FGA	FT-FTA	Off	Def	Tot	PF	TP	Α	TO	Blk	Stl	Min
02	Hines-Allen, Myisha	f	9-15	0-0	0-4	4	5	9	3	18	1	1	0	1	25
03	Fuehring, Sam	f	4-8	0-1	2-2	5	5	10	4	10	0	1	0	0	34
11	Carter, Arica	g	4-8	3-6	0-0	1	1	2	3	11	8	1	0	1	32
23	Jones, Jazmine	g	0-3	0-0	0-0	1	0	1	4	0	2	2	0	0	16
25	Durr, Asia	g	12-22	6-11	2-2	1	2	3	1	32	1	1	0	1	36
01	Evans, Dana		2-6	0-2	7-8	0	3	3	4	11	10	2	0	1	27
10	Zambrotta, Sydney		0-1	0-1	0-0	1	0	1	0	0	0	1	0	0	10
21	Shook, Kylee		1-4	1-2	0-0	0	3	3	1	3	0	1	2	0	16
24	Laemmle, Jessica		0-0	0-0	0-0	0	0	0	0	0	0	0	0	0	1
33	Dunham, Bionca		1-1	0-0	0-0	1	1	2	4	2	0	1	1	0	3
	Team					1	1	2							
	Totals		33-68	10-23	11-16	15	21	36	24	87	22	11	3	4	200
1	st - FG %: 10-20 50.0% 2nd 3FG %: 2-4 50.0% FT %: 1-1 100.0%	8-18 3-9 5-6	44.4% 33.3% 83.3%	3rd: 9-17 2-4 2-4	52.9% 50.0% 50.0%	4th:	6-13 3-6 3-5	5	6.2% 0.0% 0.0%	Gam	e: 33- 10- 11-	23 4	18.5% 13.5% 58.8%		Deadball bebounds

Ke	ntucky 63 • 8-4														
			Total	3-Ptr		Rel	bour	nds							
22	Player		FG-FGA	FG-FGA	FT-FTA	Off	Def	Tot	PF	TP	Α	TO	Blk	Stl	Min
22	Cann, Makenzie	f	2-4	2-3	0-0	0	0	0	2	6	1	1	0	0	28
45	Rice, Alyssa	c	3-8	0-0	2-4	1	3	4	4	8	2	4	1	0	33
04	Morris, Maci	g	6-13	1-3	3-4	0	5	5	1	16	0	4	1	0	40
24	Murray, Taylor	g	3-8	0-1	2-4	1	6	7	1	8	7	1	0	5	40
32	Roper, Jaida	g	3-5	1-2	2-2	0	1	1	2	9	2	3	0	0	24
03	McKinney, KeKe		1-2	1-1	0-0	0	1	1	4	3	0	3	0	0	8
12	Paschal, Amanda		0-1	0-0	1-2	0	0	0	1	1	0	0	0	0	4
14	Wyatt, Tatyana		3-6	1-2	3-4	0	2	2	2	10	0	0	0	0	19
20	Harrison, Dorie		1-2	0-0	0-0	0	0	0	0	2	0	0	0	0	4
	Team					3	2	5							
	Totals		22-49	6-12	13-20	5	20	25	17	63	12	16	2	5	200
1st	:- FG %: 6-13 46.2% 3FG %: 2-5 40.0%	2nd: 3-13 0-2	23.1%	3rd: 6-12 3-4	50.0% 75.0%	4th	7-1		3.6%	Gam	e: 22-		44.9% 50.0%		Deadbal
	FT %: 2-5 40.0%	3-4	75.0%	5-8 5-8	75.0% 62.5%		3-4		5 0%		13-		50.0% 65.0%		tebound

icials: Mark Zentz, Michael McConnell, Luis Gonzalez chnical fouls: Louisville-None. Kentucky-None. endance: 5871

Score by periods	1st	2nd	3rd	4th	Total
Louisville	23	24	22	18	87
Kentucky	16	9	20	18	63

Notables: The second quarter was the difference maker as Louisville outscored UK 24-9 in the period ... After shooting just 9-of-26 (.346) in the first half, UK had much improved shooting in the second half, going 13-of-23 (.565) from the floor ... Junior guard Maci Morris led UK in scoring for the seventh time this season with 16 points ... It was the first time Kentucky has lost to Louisville inside Memorial Coliseum since Feb. 6, 1979.

KENTUCKY 57, MIDDLE TENN. 62 - FINAL

Dec. 28, 2017 • Murfreesboro, Tenn. (Murphy Center)



Official Basketball Box Score -- Game Totals -- Final Statistics

Kentucky vs Middle Tennessee

12/28/17 6:30 PM at Murfreesboro, Tenn.



Ke	ntucky 57 • 8-6														
			Total	3-Ptr		Reb	ound	ds .							
22	Player		FG-FGA	FG-FGA	FT-FTA	Off [Def '	Tot	PF	TP	Α	TO	Blk	Stl	Min
03	McKinney, KeKe	f	2-4	2-4	2-2	0	2	2	2	8	0	2	0	0	19
45	Rice, Alyssa	c	4-6	0-0	3-4	2	6	8	5	11	2	2	4	1	32
04	Morris, Maci	9	5-12	0-3	3-3	0	4	4	2	13	3	2	0	2	35
22	Cann, Makenzie	9	1-6	0-3	0-0	0	1	1	0	2	3	1	0	1	22
24	Murray, Taylor	9	2-7	0-2	1-1	1	1	2	4	5	2	2	0	2	26
02	Poffenberger, Paige		1-2	0-0	0-1	0	0	0	1	2	0	0	0	0	5
12	Paschal, Amanda		1-2	0-0	0-0	0	2	2	1	2	0	0	0	0	10
14	Wyatt, Tatyana		2-4	1-3	4-4	0	2	2	3	9	1	2	1	0	22
20	Harrison, Dorie		0-2	0-0	1-2	1	0	1	4	1	0	1	1	0	7
23	Roach, Kameron		0-0	0-0	0-0	0	0	0	1	0	0	0	0	0	1
32	Roper, Jaida		1-3	1-2	1-2	0	1	1	1	4	1	3	0	1	21
	Team					1	2	3							
	Totals		19-48	4-17	15-19	5	21	26	24	57	12	15	6	7	200
1st	- FG %: 5-12 41.7% 2nd: 3FG %: 1-5 20.0%	6-8 1-1	75.0% 100.0%	3rd: 5-17 1-6	29.4% 16.7%	4th:	3-11 1-5	20	7.3%	Gami	e: 19-	17 3	39.6%		Deadball ebounds

			Total	3-Ptr		Reb	ooun	ds							
22	Player		FG-FGA	FG-FGA	FT-FTA	Off	Def	Tot	PF	TP	Α	TO	Blk	StI	Min
23	LYON, Gabby	f	2-4	0-0	1-2	2	1	3	3	5	2	2	0	1	37
24	REUTER, Rebecca	f	4-10	0-2	8-10	1	4	5	5	16	3	4	1	3	29
05	SISSOM, Abbey	g	6-11	5-7	5-6	0	2	2	3	22	3	1	0	2	39
12	LOURO, Jess	g	2-9	2-7	0-0	0	8	8	2	6	0	2	1	3	36
14	COLLIER, Katie	g	0-1	0-1	3-4	0	4	4	4	3	1	3	0	0	37
11	DAVIS, Jadona		0-2	0-0	0-0	0	1	1	1	0	0	1	0	0	3
13	MAJORS, Jordan		0-1	0-0	0-0	0	0	0	1	0	0	0	0	0	6
15	JONES, Anna		1-1	0-0	0-0	2	2	4	0	2	0	1	0	0	7
21	EDWARDS, LaSonja		0-1	0-0	0-0	0	0	0	0	0	0	0	0	0	1
35	SAVAGE, Charity		2-5	0-0	4-4	0	2	2	0	8	0	1	0	0	5
	Team					3	2	5							
	Totals		17-45	7-17	21-26	8	26	34	19	62	9	15	2	9	200
1st		12 -4 -2	33.3% 50.0% 50.0%	3rd: 6-11 2-3 8-10	66.7%	4th:	5-1: 2-8 8-8	2	8.5% 5.0% 0.0%	Game	17- 7- 21-	17 4	37.8% \$1.2% 30.8%		Deadball ebounds 4

Officials: Bob Trammell, Bill Larance, Charlie Hust Technical fouls: Kentucky-None. Middle Tennessee-None. Attendance: 4209

Middle Tennessee 62 • 8-5

Kentucky 14 18 12 13 57 Points Paint UK 20	O Chanc	e Break	Ben
			11
Middle Tennessee 9 11 22 20 62 MT 18		2	10

Last FG - UK 4th-00:30, MT 4th-00:50. Largest lead - UK by 12 2nd-00:17, MT by 5 4th-00:01. UK led for 27:54, MT led for 08:57, Game was tied for 03:09.

Notables: Middle Tennessee scored the first point of the game, but UK followed with an 8-0 run and did not trail again in the first half ... The Wildcats ended the first half with its largest lead of the game, stretching it to 12 (32-20) by ending the half on a 5-0 run ... MTSU used a 14-0 run across the third and fourth quarters to take a 48-44 lead with 6:37 to go ... The 12-point lead marked UK's largest lead in a loss this season.

KENTUCKY 52, #24 CALIFORNIA 62 - FINAL

Dec. 21, 2017 • Lexington, Ky. (Memorial Coliseum)



Official Basketball Box Score -- Game Totals -- Final Statisti

California vs Kentucky
12/21/17 12:02pm at Memorial Coliseum, Lexington, Ky.



California 62 • 9-2

			Total	3-Ptr		Rel	ooun	ds							
22	Player		FG-FGA	FG-FGA	FT-FTA	Off	Def	Tot	PF	TP	Α	TO	Blk	StI	Min
03	Cowling, Mikayla	f	7-15	1-2	0-0	0	0	0	0	15	1	3	2	2	40
12	Davidson, Penina	f	4-6	1-1	4-4	3	4	7	1	13	3	2	2	1	33
31	Anigwe, Kristine	c	1-3	0-0	0-2	2	5	7	3	2	0	8	0	0	19
01	Thomas, Asha	g	4-6	3-5	6-8	0	1	1	2	17	3	1	1	1	37
14	Smith, Kianna	g	5-10	3-6	1-2	0	4	4	2	14	8	1	0	1	37
04	Styles, Alaysia		0-0	0-0	1-2	0	0	0	2	1	0	0	0	0	7
30	West, CJ		0-2	0-0	0-0	3	7	10	2	0	0	1	1	1	20
33	Brown, Jaelyn		0-2	0-0	0-0	0	0	0	0	0	0	1	0	0	7
	Team					0	2	2							
	Totals		21-44	8-14	12-18	8	23	31	12	62	15	17	6	6	200
1st	t - FG %: 5-9 55.6%	2nd: 6-11	54.5%	3rd: 6-15		4th:			4.4%	Gam	e: 21-		47.7%		Deadbal
	3FG %: 4-6 66.7%	1-2	50.0%	2-3	66.7%		1-3		3.3%		8-		57.1%	R	ebound

Kentucky 52 • 8-5

		Total	3-Ptr		Rebo	unds							
Player		FG-FGA	FG-FGA	FT-FTA	Off De	ef Tot	PF	TP	Α	TO	Blk	Stl	Min
McKinney, KeKe	f	0-3	0-1	0-0	0	0 0	0	0	0	1	0	1	15
Cann, Makenzie	f	1-5	1-5	0-0	1	1 2	1	3	0	1	0	0	20
Rice, Alyssa	c	0-6	0-0	4-6		5 10	3	4	1	2	1	2	31
Morris, Maci	g	9-26	3-7	0-0	3	5 8	3	21	0	1	0	1	34
Murray, Taylor	g	1-6	0-2	2-2	1	0 1	1	4	3	2	0	2	39
Wyatt, Tatyana		3-7	2-3	2-2		2 6	4	10	1	1	0	1	23
Harrison, Dorie		2-4	0-0	0-0			0	4	0	1	0	0	5
		0-1		0-0		0 0	1		0			0	8
Roper, Jaida		2-10	1-2	1-2		1 1	2	6	2	3	0	2	25
Team					8	4 12							
Totals		18-68	7-20	9-12	25 1	8 43	15	52	7	12	1	9	200
t - FG %: 6-20 30.0% 3FG %: 3-8 37.5% FT %: 5-6 83.3%	2nd: 2-11 1-4 2-4	18.2% 25.0% 50.0%	3rd: 4-16 0-1 2-2	25.0% 0.0% 100.0%		3-7 4	2.9%	Game:	7-2	20 :	35.0%		Deadball ebounds 2
	McKinney, KeKe Cann, Makenzie Rice, Alyssa Morris, Maci Murray, Taylor Wyatt, Tatyana Harrison, Dorie Roach, Kameron Roper, Jaida Team Totals	Player McKinney, KeKe r Cann, Makenzie r Rice, Alyssa c Morris, Maci Murray, Taylor g Wyatt, Tatyana r Harrison, Dorie Roach, Kameron Roper, Jaida Team Totals	Player	Total 3 -Ptr	Total 3-Ptr Fig. Fig	Player	Total 3 -Ptr Rebounds Rebou	Total 3-Ptr Rebounds FeFGA FF-FGA FF-FTA Off Def Tot Pt	Player	Total 3 -Ptr Rebounds Rebou	Player	Total 3-Ptr Rebounds Rebo	Player Total 3-Ptr Rebounds FG-FGA FG-FGA FT-FTA Off Def Tot FF TP A TO Blk Stl

Score by periods	1st	2nd	3rd	4th	Total
California	15	15	16	16	62
Kentucky	20	7	10	15	52

Notables: The Wildcats used a 10-1 run in the middle of the first quarter to take a 20-15 lead at the end of the first stanza, but went without a field goal for the final 8:05 of the second quarter, and shot just 2-of-11 from the floor in the period ... Cal used a 10-0 run to end the third quarter and never trailed again ... The Wildcats recorded a season-high 25 offensive rebounds ... UK also led the steals category, with nine steals to Cal's six.

KENTUCKY 49, #7 TENNESSEE 63 - FINAL

Dec. 31, 2017 • Lexington, Ky. (Rupp Arena)



Official Basketball Box Score -- Game Totals -- Final Statistics
Tennessee vs Kentucky
12/31/17 12:02pm at Rupp Arena, Lexington, Ky.



			Total	3-Ptr		Rel	oun	ds							
22	Player		FG-FGA	FG-FGA	FT-FTA	Off	Def	Tot	PF	TP	Α	TO	Blk	Stl	Min
10	Jackson, Meme	f	2-8	2-5	0-0	1	5	6	2	6	7	2	0	0	31
31	Nared, Jaime	f	2-11	0-2	7-8	3	7	10	0	11	6	2	0	2	34
21	Russell, Mercedes	c	7-10	0-0	2-3	1	6	7	1	16	1	1	4	2	32
00	Davis, Rennia	g	4-7	0-1	1-1	4	7	11	2	9	0	4	0	1	26
02	Westbrook, Evina	g	7-11	3-6	0-1	0	4	4	3	17	3	7	3	0	35
01	Hayes, Anastasia		1-4	0-1	2-2	1	3	4	4	4	0	4	0	0	25
11	Kushkituah,Kasiyahna		0-0	0-0	0-0	0	0	0	1	0	0	0	0	0	2
13	Dunbar, Kortney		0-4	0-2	0-0	1	1	2	0	0	0	0	0	0	6
15	Green, Cheridene		0-2	0-0	0-0	2	2	4	2	0	1	0	0	0	9
	Team					1	1	2				1			
	Totals		23-57	5-17	12-15	14	36	50	15	63	18	21	7	5	200
1s	t - FG %: 8-17 47.1% 2nd: 4- 3FG %: 5-8 62.5% 0 FT %: 5-6 83.3% 2	-4	28.6% 0.0% 100.0%	3rd: 5-11 0-0 3-4	45.5% 0.0% 75.0%	4th:	6-1: 0-5 2-3		0.0% 0.0% 6.7%	Game	5- 12-	17 :	10.4% 29.4% 30.0%		Deadball ebounds 0,2

Kentucky 49 • 8-7

			Total	3-Ptr		Rebo	unds							
22	Player		FG-FGA	FG-FGA	FT-FTA	Off D	ef Tot	PF	TP	Α	TO	Blk	Stl	Min
03	McKinney, KeKe	f	0-5	0-2	0-0	0	0 0	0	0	1	3	1	1	16
22	Cann, Makenzie	f	1-8	1-7	0-0	0	1 1	0	3	2	2	0	0	24
45	Rice, Alyssa	c	3-6	0-0	0-2	4	4 8	3	6	1	0	0	0	27
04	Morris, Maci	g	6-14	3-8	3-3	0	2 2	4	18	0	1	0	3	29
24	Murray, Taylor	g	2-12	0-3	0-0	1	3 4	2	4	3	2	0	4	37
14	Wyatt, Tatyana		2-5	0-1	0-0	1	5 6	0	4	0	0	0	1	18
20	Harrison, Dorie		4-9	0-0	1-1	0	1 1	0	9	0	1	1	0	17
32	Roper, Jaida		2-7	1-4	0-0	0	4 4	4	5	2	2	0	1	32
	Team					3	2 5				1			
	Totals		20-66	5-25	4-6	9 2	2 31	13	49	9	12	2	10	200
1st	- FG %: 3-16 18.8% 3FG %: 1-7 14.3% FT %: 0-0 0.0%	2nd: 5-19 2-7 1-1	26.3% 28.6% 100.0%	3rd: 5-15 1-5 0-0	33.3% 20.0% 0.0%		1-6 1	3.8% 6.7% 60.0%	Game:	20- 5- 4-	25 2	30.3% 20.0% 56.7%		Deadball ebounds 1,1

Officials: Dee Kantner, Laura Morris, Douglas Knight Technical fouls: Tennessee-None. Kentucky-None. Attendance: 8921

Score by periods	1st	2nd	3rd	4th	Total		In
Tennessee	26	10	13	14	63	Points	Paint
Kentucky	7	13	11	18	49	UT UK	30 24

Notables: Tennessee opened the game on a 10-0 run and UK would never lead in the game \dots The Wildcats outscored UT 42-37 across the last three guarters ... Kentucky held the seventh-highest scoring offense in the country to a season-low 63 points ... The Wildcats forced a season-high 21 turnovers from its opponent in the contest, and gave up just 12 turnovers ... Maci Morris led all scorers in the game with 18 points.

16

KENTUCKY 70, #19 TEXAS A&M 74 - FINAL

Jan. 4, 2018 • College Station, Texas. (Reed Arena)



				Total	3-Ptr		Rel	oour	nds							
22	Player			FG-FGA	FG-FGA	FT-FTA	Off	Def	Tot	PF	TP	Α	TO	Blk	Stl	Min
22	Cann, Makenzie		f	2-4	2-3	0-0	0	0	0	2	6	1	1	0	0	28
45	Rice, Alyssa		c	3-8	0-0	2-4	1	3	4	4	8	2	4	1	0	33
04	Morris, Maci		g	6-13	1-3	3-4	0	5	5	1	16	0	4	1	0	40
24	Murray, Taylor		g	3-8	0-1	2-4	1	6	7	1	8	7	1	0	5	40
32	Roper, Jaida		g	3-5	1-2	2-2	0	1	1	2	9	2	3	0	0	24
03	McKinney, KeKe			1-2	1-1	0-0	0	1	1	4	3	0	3	0	0	8
12	Paschal, Amanda			0-1	0-0	1-2	0	0	0	1	1	0	0	0	0	4
14	Wyatt, Tatyana			3-6	1-2	3-4	0	2	2	2	10	0	0	0	0	19
20	Harrison, Dorie			1-2	0-0	0-0	0	0	0	0	2	0	0	0	0	4
_	Team						3	2	- 5							
	Totals			22-49	6-12	13-20	5	20	25	17	63	12	16	2	5	200
1st	- FG %: 6-13 46.2%	2nd: 3		23.1%	3rd: 6-12		4th:			3.6%	Gam	e: 22-		44.9%		Deadball
	3FG %: 2-5 40.0%		-2	0.0%	3-4	75.0%		1-1		0.0%		6-		50.0%	F	ebounds

ficials: Mark Zentz, Michael McConnell, Luis Gonzalez chnical fouls: Louisville-None. Kentucky-None. endance: 5871

Score by periods	1st	2nd	3rd	4th	Total
Louisville	23	24	22	18	87
Kentucky	16	9	20	18	63

Notables: After Kentucky trailed by three at halftime, the third quarter saw six lead changes ... The Wildcats never led in the fourth quarter, but came within two points twice ... UK's 44.9 percent shooting marked its best shooting performance since Dec. 21 vs No. 3 Louisville when the Wildcats shot 44.9 percent (22-49) ... UK outscored the Aggies in the paint, 26-18 ... Maci Morris led all scorers with 22 points, matching her season high.

18

KENTUCKY 56, FLORIDA 53 - FINAL

Jan. 11, 2018 • Gainesville, Fla. (Exactech Arena)



Mail Box Score -- Game Totals -- Final Statistics **Kentucky vs Florida**pm ET at Gaines with Free Free



1	01/	11/18 7 pm	ET at Gai	nesville, F	L * Ex	actech	Arer	na					ď	
Centucky 56 • 9-9, 1-3	SEC													
		Total	3-Ptr			ound	ls .							
# Player		FG-FGA	FG-FGA	FT-FTA	Off	Def T	ot	PF	TP	Α	TO	Blk	Stl	Min
Wyatt, Tatyana	f	3-11	0-2	0-0	0	6	6	2	6	0	2	0	0	33
s Rice, Alyssa	c	0-2	0-0	0-0	1	2	3	1	0	1	0	0	0	18
Morris, Maci	g	2-4	0-1	1-2	1	5	6	0	5	2	1	0	1	20
Cann, Makenzie	g	1-2	1-1	0-0	0	0	0	0	3	1	0	0	0	15
Murray, Taylor	g	8-12	2-2	1-1	3	3	6	2	19	2	2	1	3	37
Poffenberger, Paige		0-0	0-0	1-2	0	1	1	0	1	0	1	0	0	3
McKinney, KeKe		0-2	0-1	0-0	1	0	1	0	0	0	1	0	0	7
Paschal, Amanda		5-8	2-3	0-0	0	0	0	1	12	1	1	0	2	21
Harrison, Dorie		3-7	0-0	1-2	1	4	5	1	7	2	2	0	0	22
Roper, Jaida		1-7	1-2	0-0	1	5	6	1	3	1	2	0	0	24
Team					2	0	2							
Totals		23-55	6-12	4-7	10	26	36	8	56	10	12	1	6	200
3FG %: 1-3 33.3% FT %: 0-0 0.0% lorida 53 ● 8-9, 0-4 SE	1-3 0-0	33.3% 0.0%	1-2 1-2	50.0% 50.0%		3-4 3-5	75.0 60.0			6-1 4-		0.0% 7.1%	R	ebound 3
		Total	3-Ptr	r.		ound								
≠ Player			FG-FGA			Def T		PF	TP			Blk		
Hersler,Paulina	f	7-13	3-8	2-2	3	5	8	0	19	1	0	0	1	34
Lorenzen,Haley	f	4-9	1-1	0-0	2		10	3	9	1	1	0	2	32
Washington, Delicia	g	1-8	1-4	0-0	5	4	9	2	3	4	5	0	1	32
Nakkasoglu,Funda	g	3-15	2-10	0-0	1	0	1	1	8	2	1	1	1	33
Anderson, Dyandria	9	4-10	2-8	0-0	0	3	3	1	10	5	1	0	0	33
Johnson,Tameria		0-0	0-0	0-0	1	0	1	1	0	0	0	0	0	0+
Portakal,Elif		0-1	0-1	0-0	0	0	0	0	0	0	0	0	0	2
Searcy,Sydney		1-3	1-3	0-0	1	0	1	0	3	1	3	0	0	20
Thomas, Jalaysha		0-0	0-0	0-0	1	0	1	0	0	0	0	0	0	2
Hayes,Mikayla Team		0-2	0-1	1-2	1	2	1	2	1	1	0	2	0	12
Totals		20-61	10-36	3-4	16			10	53	15	13	3	5	200
									_ '					Deadba
1st - FG %: 4-17 23.5% 2nd:	3-13 0-7	23.1%	3rd: 7-14 7-12		4th:	6-17 1-9	35.:		Gami	20-		12.8% 17.8%		Deadba Debound
3FG %: 2-8 25.0% FT %: 0-0 0.0%	2-2	100.0%	0-0	0.0%		1-2	50.	396		3-	4 7	5.0%		0

Notables: Matthew Mitchell earned his 250th win at Kentucky as the Wildcats won their first conference game of the season ... It was UK's first win in Gainesville since Jan. 1, 2012 ... Kentucky led 20-18 at halftime, moving to 8-2 when leading at halftime this season ... Kentucky's seven-point third quarter deficit was the largest second half deficit it's overcome this season ... Taylor Murray led Kentucky in every category with 19 points, 6 rebounds, 2 assists, 3 steals and 1 block.

Last FG - UK 4th-00:54, UF 4th-00:06. Largest lead - UK by 9 1st-04:08, UF by 7 3rd-06:37. UK led for 22:57. UF led for 14:53. Game was tied for 02:10.

KENTUCKY 42, GEORGIA 56 - FINAL

Jan. 7, 2018 • Lexington, Ky. (Memorial Coliseum)



454	

Georgia 5	6 • 14-2, 2-1 SEC													
		Total	3-Ptr	l		ound Def			TP					١.
## Player		4-12	FG-FGA 1-3	3-3	3	Der 8	11	PF 3	12	A 2	TO 3	6 6	StI	M
	on, Caliya r						1							
	n, Mackenzie r	5-15	1-3	1-2	2	9	11	2	12	0	1	5	1	1
oo Cole, T		0-3	0-1	2-2	1	1	2	3	2	0	4	0	1	:
12 Clark, I		0-4	0-0	2-2	1	1	2	2	. 2	3	1	0	1	
23 Morriso		3-7	1-2	7-9	2	5	7	1	14	1	2	0	2	1
	ly, Gabby	2-4	1-2	5-6	1	2	3	2	10	0	2	0	0	:
	tephanie	0-2	0-0	0-0	1	3	4	4	0	1	2	1	1	:
	II, Maya	1-3	0-2	0-0	0	1	1	2	2	0	0	0	1	
24 Costa,	Simone	0-4	0-2	2-2	0	3	3	3	2	2	3	1	2	:
51 Blanarı	ı, Bianca	0-0	0-0	0-0	0	0	0	0	0	0	0	0	0	
Team					2	0	2							
Totals		15-54	4-15	22-26	13	33	46	22	56	9	18	13	9	21
1st - FG %: 5- 3FG %: 3 FT %: 2	-5 60.0% 0-4	23.1% 0.0% 100.0%	3rd: 2-18 1-4 4-6	11.1% 25.0% 66.7%	4th:	5-11 0-2 11-12	0	i.5% I.0%	Game	15- 4-1	5 2	7.8% 6.7% 4.6%		Dead
										22-	26 8	14.070		
Kentucky	42 • 8-9, 0-3 SEC									22-	26 č	14.070		
	42 • 8-9, 0-3 SEC	Total	3-Ptr			ooune	ds .							
## Player		Total FG-FGA	FG-FGA		Off	Def '	ds Tot	PF	ТР	Α	то	Blk	Stl	M
## Player 20 Harriso	n, Dorie r	Total FG-FGA 2-11	FG-FGA 0-0	1-2	Off 4	Def 5	ds Tot	PF 2	5	A 2	TO 4	Blk 0	1	M
## Player 20 Harriso 22 Cann, I	n, Dorie r Makenzie r	Total FG-FGA 2-11 2-8	FG-FGA 0-0 2-6	1-2 4-4	Off 4 0	Def 5 5	ds Tot 9 5	PF 2 2 2	5 10	A 2 0	TO 4 2	Blk 0 0	1	M
## Player 20 Harriso 22 Cann, I	n, Dorie r Makenzie r lyssa c	Total FG-FGA 2-11 2-8 0-1	FG-FGA 0-0 2-6 0-0	1-2 4-4 0-0	0 4 0 0	Def 5 5 3	ds Tot 9 5	PF 2 2 3	5 10 0	A 2 0 0	TO 4 2 1	Blk 0 0 2	1 0 0	M 3
## Player 20 Harriso 22 Cann, I 45 Rice, A 04 Morris,	n, Dorie r Makenzie r Iyssa c Maci g	Total FG-FGA 2-11 2-8 0-1 4-10	0-0 2-6 0-0 0-3	1-2 4-4 0-0 1-3	0 0 0 0	Def 5 5 3 0	ds Tot 9 5 3	PF 2 2 3 1	5 10 0 9	A 2 0 0	TO 4 2 1 1 1	Blk 0 0 2	1 0 0 2	M
## Player 20 Harriso 22 Cann, I 45 Rice, A 04 Morris, 24 Murray	n, Dorie r Makenzie r Iyssa c Maci g , Taylor g	Total FG-FGA 2-11 2-8 0-1 4-10 0-6	0-0 2-6 0-0 0-3 0-0	1-2 4-4 0-0 1-3 0-0	Off 4 0 0 0 2	5 5 3 0 2	ds Tot 9 5 3 0 4	PF 2 2 3 1 3	5 10 0 9	A 2 0 0 0 4	TO 4 2 1 1 3	Blk 0 0 2 1	1 0 0 2 2	M
## Player 20 Harriso 22 Cann, I 45 Rice, A 04 Morris, 24 Murray 02 Poffent	n, Dorie f Makenzie f Iyssa c Maci g , Taylor g Derger, Paige	Total FG-FGA 2-11 2-8 0-1 4-10 0-6 0-2	FG-FGA 0-0 2-6 0-0 0-3 0-0 0-1	1-2 4-4 0-0 1-3 0-0 4-4	Off 4 0 0 0 2	Def 5 5 3 0 2 2	ds Tot 9 5 3 0 4 2	PF 2 2 3 1 3 3 3	5 10 0 9 0 4	A 2 0 0 0 4 0	TO 4 2 1 1 3 1	0 0 2 1 0	1 0 0 2 2	M
## Player 20 Harriso 22 Cann, I 45 Rice, A 04 Morris, 24 Murray 02 Poffent 03 McKinn	n, Dorie f Makenzie f Iyssa c Maci g , Taylor g perger, Paige ey, KeKe	Total FG-FGA 2-11 2-8 0-1 4-10 0-6 0-2 1-6	FG-FGA 0-0 2-6 0-0 0-3 0-0 0-1 1-3	1-2 4-4 0-0 1-3 0-0 4-4 0-0	Off 4 0 0 0 2 0	Def 5 5 3 0 2 2 2 2	ds Tot 9 5 3 0 4 2	PF 2 2 3 1 3 3 2	5 10 0 9 0 4 3	A 2 0 0 0 4 0	TO 4 2 1 1 3 1 2	0 0 2 1 0 0	1 0 0 2 2 1 1	M
## Player 20 Harriso 22 Cann, I 45 Rice, A 04 Morris, 24 Murray 02 Poffenb 03 McKinn 12 Pascha	n, Dorie r Makenzie r Iyssa c Maci g , Taylor g erger, Paige ey, KeKe I, Amanda	Total FG-FGA 2-11 2-8 0-1 4-10 0-6 0-2 1-6 0-0	FG-FGA 0-0 2-6 0-0 0-3 0-0 0-1 1-3 0-0	1-2 4-4 0-0 1-3 0-0 4-4 0-0 1-2	0 0 0 0 2 0 0	Def 5 5 3 0 2 2 2 0	ds Tot 9 5 3 0 4 2 2	PF 2 2 3 1 3 3 2 0	5 10 0 9 0 4 3	A 2 0 0 4 0 0	TO 4 2 1 1 3 1 2 0	Blk 0 0 2 1 0 0 1	1 0 0 2 2 1 1	M
## Player 20 Harriso 22 Cann, I 45 Rice, A 04 Morris, Murray 29 Poffent 03 McKinn 12 Pascha 14 Wyatt,	n, Dorie r Makenzie r lyssa c Maci g , Taylor g erger, Paige ey, KeKe I, Amanda Tatyana	Total FG-FGA 2-11 2-8 0-1 4-10 0-6 0-2 1-6 0-0 0-4	FG-FGA 0-0 2-6 0-0 0-3 0-0 0-1 1-3 0-0 0-0	1-2 4-4 0-0 1-3 0-0 4-4 0-0 1-2 2-4	Off 4 0 0 0 2 0 0 0	5 5 3 0 2 2 2 0	ds Tot 9 5 3 0 4 2 2 0	PF 2 2 3 1 3 3 2 0 1	5 10 0 9 0 4 3 1 2	A 2 0 0 4 0 0 0	TO 4 2 1 1 3 1 2 0 1	Blk 0 0 2 1 0 0 1	1 0 0 2 2 1 1 0 0	M 2 2 2 2 2 2 2 2 2 2 2 2 2 2 2 2 2 2 2
## Player 20 Harriso 22 Cann, I 45 Rice, A 04 Morris, 24 Murray 02 Poffenb 03 McKinn 12 Pascha	n, Dorie r Makenzie r lyssa c Maci g , Taylor g erger, Paige ey, KeKe I, Amanda Tatyana	Total FG-FGA 2-11 2-8 0-1 4-10 0-6 0-2 1-6 0-0	FG-FGA 0-0 2-6 0-0 0-3 0-0 0-1 1-3 0-0	1-2 4-4 0-0 1-3 0-0 4-4 0-0 1-2	Off 4 0 0 0 2 0 0 0 0 0	Def 5 5 3 0 2 2 2 0 1 4	ds Tot 9 5 3 0 4 2 2 0 1	PF 2 2 3 1 3 3 2 0	5 10 0 9 0 4 3	A 2 0 0 4 0 0	TO 4 2 1 1 3 1 2 0 1 2	Blk 0 0 2 1 0 0 1	1 0 0 2 2 1 1	M
## Player 20 Harriso 22 Cann, I 45 Rice, A 04 Morris, Murray 29 Poffent 03 McKinn 12 Pascha 14 Wyatt,	n, Dorie r Makenzie r lyssa c Maci g , Taylor g erger, Paige ey, KeKe I, Amanda Tatyana	Total FG-FGA 2-11 2-8 0-1 4-10 0-6 0-2 1-6 0-0 0-4 2-6	FG-FGA 0-0 2-6 0-0 0-3 0-0 0-1 1-3 0-0 0-0	1-2 4-4 0-0 1-3 0-0 4-4 0-0 1-2 2-4 4-4	Off 4 0 0 0 2 0 0 0 0 0 0 5	Def 5 5 3 0 2 2 2 0 1 4 2	ds Tot 9 5 3 0 4 2 2 0	PF 2 2 3 1 3 3 2 0 1 5	5 10 0 9 0 4 3 1 2	A 2 0 0 4 0 0 0	TO 4 2 1 1 3 1 2 0 1 2 1	Blk 0 0 2 1 0 0 1 0	1 0 2 2 1 1 0 0	M 33
## Player 20 Harriso 22 Cann, I 44 Morris, 45 Murray 62 Poffent 63 McKinn 63 McKinn 74 Pascha 75 Wyatt, 76 Roper,	n, Dorie r Makenzie r lyssa c Maci g , Taylor g erger, Paige ey, KeKe I, Amanda Tatyana	Total FG-FGA 2-11 2-8 0-1 4-10 0-6 0-2 1-6 0-0 0-4	FG-FGA 0-0 2-6 0-0 0-3 0-0 0-1 1-3 0-0 0-0	1-2 4-4 0-0 1-3 0-0 4-4 0-0 1-2 2-4	Off 4 0 0 0 2 0 0 0 0 0	Def 5 5 3 0 2 2 2 0 1 4	ds Tot 9 5 3 0 4 2 2 0 1	PF 2 2 3 1 3 3 2 0 1	5 10 0 9 0 4 3 1 2	A 2 0 0 4 0 0 0	TO 4 2 1 1 3 1 2 0 1 2	Blk 0 0 2 1 0 0 1	1 0 0 2 2 1 1 0 0	M 33
## Player 20 Harriso 21 Cann, I 45 Rice, A 40 Morris, 40 Murray 60 Poffent 70 Pascha 14 Wyatt, 71 Roper, Team Totals	n, Dorie r dakenzie r lyssa c Maci g , Taylor g erger, Paige ey, KeKe I, Armanda Tatyana Jaida	Total FG-FGA 2-11 2-8 0-1 4-10 0-6 0-2 1-6 0-0 0-4 2-6	FG-FGA 0-0 2-6 0-0 0-3 0-0 0-1 1-3 0-0 0-1 3-14 3rd: 1-11	1-2 4-4 0-0 1-3 0-0 4-4 0-0 1-2 2-4 4-4	Off 4 0 0 0 2 0 0 0 0 0 5	Def 5 5 3 0 2 2 2 2 0 1 4 2 26	ds Tot 9 5 3 0 4 2 2 0 1 4 7 37	PF 2 2 3 1 3 3 2 0 1 5 5 22	5 10 0 9 0 4 3 1 2 8	A 2 0 0 0 4 0 0 0 0 0 0 0	TO 4 2 1 1 3 3 1 2 0 1 2 1 18 54 2	Blk 0 0 2 1 0 0 1 0 1 0 5	1 0 0 2 2 1 1 0 0 1	M 20 Dead
## Player 20 Harriso 21 Cann, I 45 Rice, A 46 Morris, 46 Morris, 47 Murray 48 McKinn 49 Wyatt, 49 Roper, 40 Totals 1st - FG %: 4- 3FG %: 1 1FT %: 1	n, Dorie r fakenzie r tyssa c Maci z Maci z Taylor g perger, Paige ey, KeKe I, Armanda Tatyana Jaida	Total FG-FGA 2-11 2-8 0-1 4-10 0-6 0-2 1-6 0-0 0-4 2-6 11-54 27.3% 0.0% 72.7%	FG-FGA 0-0 2-6 0-0 0-3 0-0 0-1 1-3 0-0 0-0 0-1 3-14 3rd: 1-11 1-2 2-2	1-2 4-4 0-0 1-3 0-0 4-4 0-0 1-2 2-4 4-4	Off 4 0 0 0 2 0 0 0 0 0 5	Def 5 5 3 0 2 2 2 2 0 1 4 2 26	ds Tot 9 5 3 0 4 2 2 0 1 4 7 37	PF 2 2 3 1 3 3 2 0 1 5 5	5 10 0 9 0 4 3 1 2 8	A 2 0 0 0 4 0 0 0 0 0	TO 4 2 1 1 3 1 2 0 1 2 1 18 54 2 4	Blk 0 0 2 1 0 0 1 0 1 0 0 5	1 0 0 2 2 1 1 0 0 1	M 20 Deantebo
## Player 20 Harriso 22 Cann, I 45 Rice, A 40 Morris, 24 Murray 02 Poffent 13 McKinn 12 Pascha 14 Wyatt, 12 Roper, Team Totals 1st - FG %: 4 - 3FG %: 1 FT %: 1 1 FT %: 1	n, Dorie f riakenzie f yyssa c Maci g Taylor g perger, Paige ey, KeKe I, Amanda Tatyana Jaida 14 28.6% 2nd: 3-11 20.2% 0-3 4 25.0% 0-3 4 25.0% 6-3 6 3 4 25.0% 6-3 6 3 4 25.0% 6-3 6 3 4 25.0% 6-3 6 3 6 7 8 1 1 1 1 1 1 1 1 1 1 1 1 1 1 1 1 1 1	Total FG-FGA 2-11 2-8 0-1 4-10 0-6 0-2 1-6 0-0 0-4 2-6 11-54 27.3% ain, Jody	FG-FGA 0-0 2-6 0-0 0-3 0-0 0-1 1-3 0-0 0-1 3-14 3rd: 1-11 1-2 2-2 Cantrell	1-2 4-4 0-0 1-3 0-0 4-4 0-0 1-2 2-4 4-4 17-23	Off 4 0 0 0 2 0 0 0 0 0 5	Def 5 5 3 0 2 2 2 2 0 1 4 2 2 6 3-18 1-4	ds Tot 9 5 3 0 4 2 2 0 1 4 7 37	PF 2 2 3 1 3 3 2 0 1 5 5 22	5 10 0 9 0 4 3 1 2 8	A 2 0 0 0 4 0 0 0 0 0 0 0	TO 4 2 1 1 3 1 2 0 1 2 1 18 54 2 4	Blk 0 0 2 1 0 0 1 0 1 0 5 1:1.4%	1 0 0 2 2 1 1 0 0 1	M 20 Deantebo
## Player 20 Harriso 22 Cann, I 45 Rice, A 40 Morris, 24 Murray 02 Poffent 13 McKinn 12 Pascha 14 Wyatt, 12 Roper, Team Totals 1st - FG %: 4 - 3FG %: 1 FT %: 1 1 FT %: 1	n, Dorie f dakenzie f dakenzie f yssa c Maci 9 Taylor g erger, Paige ey, KeKe 1, Amanda Tatyana Jaida	Total FG-FGA 2-11 2-8 0-1 4-10 0-6 0-2 1-6 0-0 0-4 2-6 11-54 27.3% ain, Jody	FG-FGA 0-0 2-6 0-0 0-3 0-0 0-1 1-3 0-0 0-1 3-14 3rd: 1-11 1-2 2-2 Cantrell	1-2 4-4 0-0 1-3 0-0 4-4 0-0 1-2 2-4 4-4 17-23	Off 4 0 0 0 2 0 0 0 0 0 5	Def 5 5 3 0 2 2 2 2 0 1 4 2 2 6 3-18 1-4	ds Tot 9 5 3 0 4 2 2 0 1 4 7 37	PF 2 2 3 1 3 3 2 0 1 5 5 22	5 10 0 9 0 4 3 1 2 8	A 2 0 0 0 4 0 0 0 0 0 0 0	TO 4 2 1 1 3 1 2 0 1 2 1 18 54 2 4	Blk 0 0 2 1 0 0 1 0 1 0 5 1:1.4%	1 0 0 2 2 1 1 0 0 1	M 20 Deantebo
## Player 20 Harriso 21 Cann, I 45 Rice, A 46 Murray 20 Poffent 21 Pascha 14 Wyatt, 32 Roper, Team Totals 1st F6 %: 4 1 1 1 1 1 1 1 1 1 1 1 1 1 1 1 1 1 1	n, Dorie f dakenzie f dakenzie f yssa c Maci g Taylor g erger, Paige y, KeKe Jatyana Jaida 14 28.6% 200 3-11 5 20.0% 0-3 1 4 22.0% 0-3 1 1 1 1 1 1 1 1 1 1 1 1 1 1 1 1 1 1 1	Total FG-FGA 2-11 2-8 0-1 4-10 0-6 0-2 1-6 0-0 0-4 2-6 0.0% 72.7% ain, Jody ne. Kentuc	FG-FGA 0-0 2-6 0-0 0-3 0-0 0-1 1-3 0-0 0-1 3-14 3rd: 1-11 1-2 2-2 Cantrell ky-Roper	1-2 4-4 0-0 1-3 0-0 4-4 0-0 1-2 2-4 4-4 17-23 9.1% 50.0% 100.0%	Off 4 0 0 0 2 0 0 0 0 0 5	Def 5 5 5 3 0 2 2 2 2 0 1 4 2 2 2 6 3-18 1-4 6-6	ds Tot 9 5 3 0 4 2 2 0 1 4 7 37	PF 2 2 3 1 1 3 3 2 0 1 5 5 22 22 1.7% i.0% i.0%	5 10 0 9 0 4 3 1 1 2 8	A 2 0 0 0 4 0 0 0 0 0 6 e: 11-3-17-	TO 4 2 1 1 3 1 2 0 1 2 1 1 18 54 2 2 3 7 2 2nd	Blk 0 0 2 1 0 0 1 0 1 0 0 5 5 10.4% Fa	1 0 0 2 2 1 1 0 0 1	2(Contraction of the books of t
## Player 20 Harriso 21 Cann, I 45 Rice, A 40 Morris, 24 Murray 20 Poffent 30 McKinn 12 Pascha 13 Wyatt, 32 Roper, Team Totals 1st FG %: 4 3F %: 1 Totals 1st FG %: 6 3F %: 1 3F %: 1	n, Dorie r Makenzie r Makenzie r Nyssa c Maci g Taylor g Taylor g Taylor g Every (KeKe J, Amanda Tatyana Jaida	Total FG-FGA 2-11 2-8 0-1 4-10 0-6 0-2 1-6 0-0 0-4 2-6 11-54 27.3% ain, Jody ne. Kentuc	FG-FGA 0-0 2-6 0-0 0-3 0-0 0-1 1-3 0-0 0-0 0-1 3-14 3rd: 1-11 1-2 2-2 Cantrell	1-2 4-4 0-0 1-3 0-0 4-4 0-0 1-2 2-4 4-4 17-23 9.1% 50.0% 100.0%	Off 4 0 0 0 2 0 0 0 0 0 5	Def 5 5 3 0 2 2 2 2 0 1 4 2 2 6 3-18 1-4	ds Tot 9 5 3 0 4 2 2 0 1 4 7 37	PF 2 2 3 1 3 3 2 0 1 5 5 22 22 5.7% 6.0%	5 10 0 9 0 4 3 1 1 2 8	A 2 0 0 0 0 4 0 0 0 0 0 0 0 6 6 11-3-1 17-1	TO 4 2 1 1 3 1 2 0 1 1 2 1 18 54 2 2 3 7	Blk 0 0 2 1 0 0 1 0 1 0 0 5 5 10.4% Fa	1 0 0 2 2 1 1 0 0 1	M 33

Notables: The Wildcats had a 10-8 lead with 4:01 left in the first quarter, but Georgia ended the quarter on a 7-0 run ... UK outscored the Bulldogs 14-11 in the second stanza to cut the deficit to two (26-24) heading into halftime ... The first half alone saw 10 lead changes and seven ties ... Both teams struggled offensively, shooting below 30 percent in the contest ... UK shot a season-low 20.4 percent (11-of-54) in the game.



Kentucky Women's Basketball Kentucky Combined Team Statistics (as of Jan 11, 2018) All games



RECORD:	OVERALL	HOME	AWAY	NEUTRAL
ALL GAMES	9-9	6-4	3-5	0-0
CONFERENCE	1-3	0-2	1-1	0-0
NON-CONFERENCE	8-6	6-2	2-4	0-0

					Total		3-Poir	nt	F-Thro	W		Rebou	ınds									
##	Player	gp-gs	min	avg	fg-fga	fg%	3fg-fga	3fg%	ft-fta	ft%	off	def	tot	avg	pf	dq	a	to	blk	stl	pts	avg
04	Morris, Maci	18-18	520	28.9	104-222	.468	39-87	.448	31-40	.775	12	66	78	4.3	41	1	31	33	12	20	278	15.4
24	Murray, Taylor	18-18	578	32.1	63-157	.401	11-34	.324	45-53	.849	31	62	93	5.2	37	0	67	28	2	37	182	10.1
14	Wyatt, Tatyana	13-3	240	18.5	42-92	.457	9-25	.360	19-27	.704	24	29	53	4.1	28	0	5	18	7	5	112	8.6
45	Rice, Alyssa	18-18	431	23.9	59-123	.480	0-0	.000	24-41	.585	50	80	130	7.2	50	2	17	21	20	6	142	7.9
22	Cann, Makenzie	18-18	491	27.3	47-124	.379	30-82	.366	15-16	.938	17	47	64	3.6	22	1	37	20	3	9	139	7.7
32	Roper, Jaida	17-1	403	23.7	43-107	.402	13-33	.394	27-42	.643	9	36	45	2.6	37	1	42	33	6	12	126	7.4
20	Harrison, Dorie	18-8	250	13.9	36-112	.321	0-0	.000	15-32	.469	29	42	71	3.9	34	1	14	26	10	3	87	4.8
12	Paschal, Amanda	16-0	197	12.3	23-54	.426	3-11	.273	11-19	.579	12	16	28	1.8	10	0	17	7	0	3	60	3.8
03	McKinney, KeKe	18-6	266	14.8	18-68	.265	7-28	.250	6-10	.600	17	27	44	2.4	28	0	6	23	8	11	49	2.7
23	Roach, Kameron	10-0	98	9.8	9-24	.375	0-3	.000	4-4	1.000	1	6	7	0.7	11	0	4	12	1	3	22	2.2
02	Poffenberger, Paige	9-0	59	6.6	2-10	.200	0-3	.000	7-9	.778	0	4	4	0.4	9	0	1	2	0	2	11	1.2
15	Hardin, Jessica	9-0	51	5.7	3-13	.231	3-11	.273	1-2	.500	0	4	4	0.4	4	0	3	2	0	2	10	1.1
00	Halsel, LaShae	6-0	16	2.7	3-3	1.000	0-0	.000	0-0	.000	0	3	3	0.5	0	0	2	2	0	0	6	1.0
	Team										49	26	75					4				
	Total	18	3600		452-1109	.408	115-317	.363	205-295	.695	251	448	699	38.8	311	6	246	231	69	113	1224	68.0
	Opponents	18	3600		391-1019	.384	106-329	.322	228-315	.724	204	427	631	35.1	311	-	236	269	78	100	1116	62.0

TEAM STATISTICS	UK	OPP
SCORING	1224	1116
Points per game	68.0	62.0
Scoring margin	+6.0	-
FIELD GOALS-ATT	452-1109	391-1019
Field goal pct	.408	.384
3 POINT FG-ATT	115-317	106-329
3-point FG pct	.363	.322
3-pt FG made per game	6.4	5.9
FREE THROWS-ATT	205-295	228-315
Free throw pct	.695	.724
F-Throws made per game	11.4	12.7
REBOUNDS	699	631
Rebounds per game	38.8	35.1
Rebounding margin	+3.8	-
ASSISTS	246	236
Assists per game	13.7	13.1
TURNOVERS	231	269
Turnovers per game	12.8	14.9
Turnover margin	+2.1	-
Assist/turnover ratio	1.1	0.9
STEALS	113	100
Steals per game	6.3	5.6
BLOCKS	69	78
Blocks per game	3.8	4.3
ATTENDANCE	51514	23736
Home games-Avg/Game	10-5151	8-2967
Neutral site-Avg/Game	-	0-0

Score by Periods	1st	2nd	3rd	4th	Totals
Kentucky	324	289	293	318	1224
Opponents	289	250	305	272	1116

Date	Opponent		Score	Att.
11/10/17	SACRAMENTO STATE	W	101-70	4313
11/12/17	GARDNER-WEBB	W	72-34	4256
11/16/17	at Montana	W	71-54	2808
11/19/17	at Washington State	W	73-68	991
11/22/17	MOREHEAD STATE	W	86-53	4710
11/26/17	MARSHALL	W	69-39	4276
11/30/17	at Baylor	L	63-90	5356
12/03/17	TENNESSEE TECH	W	82-54	4561
12/05/17	EVANSVILLE	W	100-62	4071
12/08/17	at FGCU	L	64-70	4333
12/10/17	at Miami	L	54-65	868
12/17/17	LOUISVILLE	L	63-87	5871
12/21/17	CALIFORNIA	L	52-62	4753
12/28/17	at Middle Tennessee	L	57-62	4209
12/31/17	TENNESSEE	L	49-63	8921
01/04/18	at Texas A&M	L	70-74	3662
01/07/18	GEORGIA	L	42-56	5782
01/11/18	at Florida	W	56-53	1509

^{* -} SEC game



Kentucky Women's Basketball Kentucky Combined Team Statistics (as of Jan 11, 2018) SEC games only



RECORD:	OVERALL	HOME	AWAY	NEUTRAL
ALL GAMES	1-3	0-2	1-1	0-0
CONFERENCE	1-3	0-2	1-1	0-0
NON-CONFERENCE	0-0	0-0	0-0	0-0

					Tota	I	3-Poi	nt	F-Thr	ow		Rebou	ınds									
##	Player	gp-gs	min	avg	fg-fga	fg%	3fg-fga	3fg%	ft-fta	ft%	off	def	tot	avg	pf	dq	а	to	blk	stl	pts	avg
04	Morris, Maci	4-4	108	27.0	21-46	.457	5-18	.278	7-10	.700	1	10	11	2.8	7	0	6	7	1	6	54	13.5
24	Murray, Taylor	4-4	139	34.8	13-39	.333	2-6	.333	2-3	.667	8	10	18	4.5	8	0	15	7	1	10	30	7.5
22	Cann, Makenzie	4-4	102	25.5	8-31	.258	8-22	.364	6-6	1.000	0	6	6	1.5	2	0	7	5	0	0	30	7.5
20	Harrison, Dorie	4-2	73	18.3	11-30	.367	0-0	.000	3-5	.600	6	12	18	4.5	7	0	4	8	1	1	25	6.3
32	Roper, Jaida	4-0	93	23.3	6-23	.261	3-8	.375	4-4	1.000	1	13	14	3.5	12	1	4	6	0	2	19	4.8
14	Wyatt, Tatyana	4-1	73	18.3	7-22	.318	0-3	.000	4-6	.667	1	13	14	3.5	4	0	0	3	1	1	18	4.5
12	Paschal, Amanda	3-0	28	9.3	5-9	.556	2-3	.667	1-2	.500	0	0	0	0.0	1	0	1	2	0	2	13	4.3
45	Rice, Alyssa	4-4	93	23.3	8-17	.471	0-0	.000	0-2	.000	9	13	22	5.5	11	0	2	2	2	0	16	4.0
02	Poffenberger, Paige	3-0	26	8.7	0-2	.000	0-1	.000	7-8	.875	0	3	3	1.0	5	0	0	2	0	1	7	2.3
03	McKinney, KeKe	4-1	65	16.3	2-17	.118	1-8	.125	0-0	.000	2	6	8	2.0	5	0	1	7	2	4	5	1.3
	Team										13	4	17					2				
	Total	4	800		81-236	.343	21-69	.304	34-46	.739	41	90	131	32.8	62	1	40	51	8	27	217	54.2
	Opponents	4	800		82-223	.368	27-83	.325	55-67	.821	55	113	168	42.0	63	-	57	64	25	23	246	61.5

TEAM STATISTICS	UK	OPP
SCORING	217	246
Points per game	54.2	61.5
Scoring margin	-7.2	-
FIELD GOALS-ATT	81-236	82-223
Field goal pct	.343	.368
3 POINT FG-ATT	21-69	27-83
3-point FG pct	.304	.325
3-pt FG made per game	5.3	6.8
FREE THROWS-ATT	34-46	55-67
Free throw pct	.739	.821
F-Throws made per game	8.5	13.8
REBOUNDS	131	168
Rebounds per game	32.8	42.0
Rebounding margin	-9.2	-
ASSISTS	40	57
Assists per game	10.0	14.3
TURNOVERS	51	64
Turnovers per game	12.8	16.0
Turnover margin	+3.3	-
Assist/turnover ratio	0.8	0.9
STEALS	27	23
Steals per game	6.8	5.8
BLOCKS	8	25
Blocks per game	2.0	6.3
ATTENDANCE	14703	5171
Home games-Avg/Game	2-7352	2-2586
Neutral site-Avg/Game	-	0-0

Score by Periods	1st	2nd	3rd	4th	Totals
Kentucky	46	54	51	66	217
Opponents	75	44	63	64	246

	Date	Opponent		Score	Att.
*	12/31/17	TENNESSEE	L	49-63	8921
*	01/04/18	at Texas A&M	L	70-74	3662
*	01/07/18	GEORGIA	L	42-56	5782
*	01/11/18	at Florida	W	56-53	1509

^{* -} SEC game



Kentucky Women's Basketball Kentucky Combined Team Statistics (as of Jan 07, 2018) Home games



RECORD:	OVERALL	HOME	AWAY	NEUTRAL
ALL GAMES	6-4	6-4	0-0	0-0
CONFERENCE	0-2	0-2	0-0	0-0
NON-CONFERENCE	6-2	6-2	0-0	0-0

					Total		3-Poir	nt	F-Thro	W		Rebou	nds									
##	Player	gp-gs	min	avg	fg-fga	fg%	3fg-fga	3fg%	ft-fta	ft%	off	def	tot	avg	pf	dq	а	to	blk	stl	pts	avg
04	Morris, Maci	10-10	261	26.1	60-121	.496	23-48	.479	13-16	.813	7	35	42	4.2	21	0	16	13	10	14	156	15.6
14	Wyatt, Tatyana	7-0	120	17.1	27-48	.563	5-11	.455	12-18	.667	15	15	30	4.3	12	0	3	7	5	4	71	10.1
22	Cann, Makenzie	10-10	261	26.1	30-68	.441	18-46	.391	8-8	1.000	11	27	38	3.8	12	0	20	11	2	2	86	8.6
24	Murray, Taylor	10-10	302	30.2	30-84	.357	5-19	.263	18-23	.783	13	28	41	4.1	15	0	38	10	1	21	83	8.3
45	Rice, Alyssa	10-10	223	22.3	32-63	.508	0-0	.000	16-27	.593	25	44	69	6.9	23	0	14	12	11	4	80	8.0
32	Roper, Jaida	10-1	253	25.3	25-63	.397	5-17	.294	20-30	.667	4	22	26	2.6	28	1	31	17	5	7	75	7.5
20	Harrison, Dorie	10-5	150	15.0	22-75	.293	0-0	.000	10-22	.455	19	24	43	4.3	17	1	10	16	8	2	54	5.4
12	Paschal, Amanda	8-0	94	11.8	11-24	.458	1-4	.250	9-15	.600	7	9	16	2.0	3	0	8	3	0	0	32	4.0
03	McKinney, KeKe	10-4	167	16.7	15-50	.300	5-18	.278	4-8	.500	15	17	32	3.2	15	0	4	17	8	7	39	3.9
23	Roach, Kameron	7-0	78	11.1	7-20	.350	0-2	.000	4-4	1.000	1	6	7	1.0	9	0	4	8	1	3	18	2.6
15	Hardin, Jessica	6-0	37	6.2	3-9	.333	3-8	.375	1-2	.500	0	3	3	0.5	3	0	3	2	0	1	10	1.7
02	Poffenberger, Paige	5-0	38	7.6	1-6	.167	0-2	.000	4-4	1.000	0	3	3	0.6	5	0	0	1	0	2	6	1.2
00	Halsel, LaShae	6-0	16	2.7	3-3	1.000	0-0	.000	0-0	.000	0	3	3	0.5	0	0	2	2	0	0	6	1.0
	Team										29	20	49					2				
	Total	10	2000		266-634	.420	65-175	.371	119-177	.672	146	256	402	40.2	163	2	153	121	51	67	716	71.6
	Opponents	10	2000		203-561	.362	52-168	.310	122-162	.753	106	232	338	33.8	184	-	125	166	49	48	580	58.0

TEAM STATISTICS	UK	OPP
SCORING	716	580
Points per game	71.6	58.0
Scoring margin	+13.6	-
FIELD GOALS-ATT	266-634	203-561
Field goal pct	.420	.362
3 POINT FG-ATT	65-175	52-168
3-point FG pct	.371	.310
3-pt FG made per game	6.5	5.2
FREE THROWS-ATT	119-177	122-162
Free throw pct	.672	.753
F-Throws made per game	11.9	12.2
REBOUNDS	402	338
Rebounds per game	40.2	33.8
Rebounding margin	+6.4	-
ASSISTS	153	125
Assists per game	15.3	12.5
TURNOVERS	121	166
Turnovers per game	12.1	16.6
Turnover margin	+4.5	-
Assist/turnover ratio	1.3	0.8
STEALS	67	48
Steals per game	6.7	4.8
BLOCKS	51	49
Blocks per game	5.1	4.9
ATTENDANCE	51514	0
Home games-Avg/Game	10-5151	0-0
Neutral site-Avg/Game	-	0-0

Score by Periods	1st	2nd	3rd	4th	Totals
Kentucky	201	173	162	180	716
Opponents	164	128	151	137	580

Date	Opponent		Score	Att.
11/10/17	SACRAMENTO STATE	W	101-70	4313
11/12/17	GARDNER-WEBB	W	72-34	4256
11/22/17	MOREHEAD STATE	W	86-53	4710
11/26/17	MARSHALL	W	69-39	4276
12/03/17	TENNESSEE TECH	W	82-54	4561
12/05/17	EVANSVILLE	W	100-62	4071
12/17/17	LOUISVILLE	L	63-87	5871
12/21/17	CALIFORNIA	L	52-62	4753
* 12/31/17	TENNESSEE	L	49-63	8921
* 01/07/18	GEORGIA	L	42-56	5782

^{* -} SEC game



Kentucky Women's Basketball Kentucky Combined Team Statistics (as of Jan 11, 2018) Away games



RECORD:	OVERALL	HOME	AWAY	NEUTRAL
ALL GAMES	3-5	0-0	3-5	0-0
CONFERENCE	1-1	0-0	1-1	0-0
NON-CONFERENCE	2-4	0-0	2-4	0-0

					Total		3-Poir	nt	F-Thro	W		Rebou	nds									
##	Player	gp-gs	min	avg	fg-fga	fg%	3fg-fga	3fg%	ft-fta	ft%	off	def	tot	avg	pf	dq	а	to	blk	stl	pts	avg
04	Morris, Maci	8-8	259	32.4	44-101	.436	16-39	.410	18-24	.750	5	31	36	4.5	20	1	15	20	2	6	122	15.3
24	Murray, Taylor	8-8	276	34.5	33-73	.452	6-15	.400	27-30	.900	18	34	52	6.5	22	0	29	18	1	16	99	12.4
45	Rice, Alyssa	8-8	208	26.0	27-60	.450	0-0	.000	8-14	.571	25	36	61	7.6	27	2	3	9	9	2	62	7.8
32	Roper, Jaida	7-0	150	21.4	18-44	.409	8-16	.500	7-12	.583	5	14	19	2.7	9	0	11	16	1	5	51	7.3
14	Wyatt, Tatyana	6-3	120	20.0	15-44	.341	4-14	.286	7-9	.778	9	14	23	3.8	16	0	2	11	2	1	41	6.8
22	Cann, Makenzie	8-8	230	28.8	17-56	.304	12-36	.333	7-8	.875	6	20	26	3.3	10	1	17	9	1	7	53	6.6
20	Harrison, Dorie	8-3	100	12.5	14-37	.378	0-0	.000	5-10	.500	10	18	28	3.5	17	0	4	10	2	1	33	4.1
12	Paschal, Amanda	8-0	103	12.9	12-30	.400	2-7	.286	2-4	.500	5	7	12	1.5	7	0	9	4	0	3	28	3.5
23	Roach, Kameron	3-0	20	6.7	2-4	.500	0-1	.000	0-0	.000	0	0	0	0.0	2	0	0	4	0	0	4	1.3
03	McKinney, KeKe	8-2	99	12.4	3-18	.167	2-10	.200	2-2	1.000	2	10	12	1.5	13	0	2	6	0	4	10	1.3
02	Poffenberger, Paige	4-0	21	5.3	1-4	.250	0-1	.000	3-5	.600	0	1	1	0.3	4	0	1	1	0	0	5	1.3
15	Hardin, Jessica	3-0	14	4.7	0-4	.000	0-3	.000	0-0	.000	0	1	1	0.3	1	0	0	0	0	1	0	0.0
	Team										20	6	26					2				
	Total	8	1600		186-475	.392	50-142	.352	86-118	.729	105	192	297	37.1	148	4	93	110	18	46	508	63.5
	Opponents	8	1600		188-458	.410	54-161	.335	106-153	.693	98	195	293	36.6	127	-	111	103	29	52	536	67.0

TEAM STATISTICS	UK	OPP
SCORING	508	536
Points per game	63.5	67.0
Scoring margin	-3.5	-
FIELD GOALS-ATT	186-475	188-458
Field goal pct	.392	.410
3 POINT FG-ATT	50-142	54-161
3-point FG pct	.352	.335
3-pt FG made per game	6.3	6.8
FREE THROWS-ATT	86-118	106-153
Free throw pct	.729	.693
F-Throws made per game	10.8	13.3
REBOUNDS	297	293
Rebounds per game	37.1	36.6
Rebounding margin	+0.5	-
ASSISTS	93	111
Assists per game	11.6	13.9
TURNOVERS	110	103
Turnovers per game	13.8	12.9
Turnover margin	-0.9	-
Assist/turnover ratio	0.8	1.1
STEALS	46	52
Steals per game	5.8	6.5
BLOCKS	18	29
Blocks per game	2.3	3.6
ATTENDANCE	0	23736
Home games-Avg/Game	0-0	8-2967
Neutral site-Avg/Game	-	0-0

Score by Periods	1st	2nd	3rd	4th	Totals
Kentucky	123	116	131	138	508
Opponents	125	122	154	135	536

_	Date	Opponent		Score	Att.
	11/16/17	at Montana	W	71-54	2808
	11/19/17	at Washington State	W	73-68	991
	11/30/17	at Baylor	L	63-90	5356
	12/08/17	at FGCU	L	64-70	4333
	12/10/17	at Miami	L	54-65	868
	12/28/17	at Middle Tennessee	L	57-62	4209
*	01/04/18	at Texas A&M	L	70-74	3662
*	01/11/18	at Florida	W	56-53	1509

^{* -} SEC game



Kentucky Women's Basketball Kentucky Combined Team Statistics (as of Jan 11, 2018) Last 5 Games



RECORD:	OVERALL	HOME	AWAY	NEUTRAL
ALL GAMES	1-4	0-2	1-2	0-0
CONFERENCE	1-3	0-2	1-1	0-0
NON-CONFERENCE	0-1	0-0	0-1	0-0

					Total		3-Poir	nt	F-Thr	OW		Rebou	ınds									
##	Player	gp-gs	min	avg	fg-fga	fg%	3fg-fga	3fg%	ft-fta	ft%	off	def	tot	avg	pf	dq	а	to	blk	stl	pts	avg
04	Morris, Maci	5-5	143	28.6	26-58	.448	5-21	.238	10-13	.769	1	14	15	3.0	9	0	9	9	1	8	67	13.4
24	Murray, Taylor	5-5	165	33.0	15-46	.326	2-8	.250	3-4	.750	9	11	20	4.0	12	0	17	9	1	12	35	7.0
22	Cann, Makenzie	5-5	124	24.8	9-37	.243	8-25	.320	6-6	1.000	0	7	7	1.4	2	0	10	6	0	1	32	6.4
45	Rice, Alyssa	5-5	125	25.0	12-23	.522	0-0	.000	3-6	.500	11	19	30	6.0	16	1	4	4	6	1	27	5.4
14	Wyatt, Tatyana	5-1	95	19.0	9-26	.346	1-6	.167	8-10	.800	1	15	16	3.2	7	0	1	5	2	1	27	5.4
20	Harrison, Dorie	5-2	80	16.0	11-32	.344	0-0	.000	4-7	.571	7	12	19	3.8	11	0	4	9	2	1	26	5.2
32	Roper, Jaida	5-0	114	22.8	7-26	.269	4-10	.400	5-6	.833	1	14	15	3.0	13	1	5	9	0	3	23	4.6
12	Paschal, Amanda	4-0	38	9.5	6-11	.545	2-3	.667	1-2	.500	0	2	2	0.5	2	0	1	2	0	2	15	3.8
03	McKinney, KeKe	5-2	84	16.8	4-21	.190	3-12	.250	2-2	1.000	2	8	10	2.0	7	0	1	9	2	4	13	2.6
02	Poffenberger, Paige	4-0	31	7.8	1-4	.250	0-1	.000	7-9	.778	0	3	3	8.0	6	0	0	2	0	1	9	2.3
23	Roach, Kameron	1-0	1	1.0	0-0	.000	0-0	.000	0-0	.000	0	0	0	0.0	1	0	0	0	0	0	0	0.0
	Team										14	6	20					2				
	Total	5	1000		100-284	.352	25-86	.291	49-65	.754	46	111	157	31.4	86	2	52	66	14	34	274	54.8
	Opponents	5	1000		99-268	.369	34-100	.340	76-93	.817	63	139	202	40.4	82	-	66	79	27	32	308	61.6

TEAM STATISTICS	UK	OPP
SCORING	274	308
Points per game	54.8	61.6
Scoring margin	-6.8	-
FIELD GOALS-ATT	100-284	99-268
Field goal pct	.352	.369
3 POINT FG-ATT	25-86	34-100
3-point FG pct	.291	.340
3-pt FG made per game	5.0	6.8
FREE THROWS-ATT	49-65	76-93
Free throw pct	.754	.817
F-Throws made per game	9.8	15.2
REBOUNDS	157	202
Rebounds per game	31.4	40.4
Rebounding margin	-9.0	-
ASSISTS	52	66
Assists per game	10.4	13.2
TURNOVERS	66	79
Turnovers per game	13.2	15.8
Turnover margin	+2.6	-
Assist/turnover ratio	0.8	8.0
STEALS	34	32
Steals per game	6.8	6.4
BLOCKS	14	27
Blocks per game	2.8	5.4
ATTENDANCE	14703	9380
Home games-Avg/Game	2-7352	3-3127
Neutral site-Avg/Game	-	0-0

Score by Periods	1st	2nd	3rd	4th	Totals
Kentucky	60	72	63	79	274
Opponents	84	55	85	84	308

	Date	Opponent		Score	Att.
	12/28/17	at Middle Tennessee	L	57-62	4209
*	12/31/17	TENNESSEE	L	49-63	8921
*	01/04/18	at Texas A&M	L	70-74	3662
*	01/07/18	GEORGIA	L	42-56	5782
*	01/11/18	at Florida	W	56-53	1509

^{* -} SEC game



Kentucky Women's Basketball Kentucky Team Game-by-Game (as of Jan 11, 2018) All games



TEAM STATISTICS

				Total	Total 3-Pointers Free throws				ows	Rebounds										
Opponent	Date	Score		fg-fga	pct	3fg-fga	pct	ft-fta	pct	off	def	tot	avg	pf	а	t/o	blk	stl	pts	avg
SACRAMENTO STATE	11/10/17	101-70	W	35-70	.500	9-20	.450	22-28	.786	14	28	42	42.0	16	18	11	5	6	101	101.0
GARDNER-WEBB	11/12/17	72-34	W	31-73	.425	4-18	.222	6-8	.750	17	36	53	47.5	14	14	7	6	3	72	86.5
at Montana	11/16/17	71-54	W	25-58	.431	8-26	.308	13-15	.867	12	29	41	45.3	23	14	11	2	7	71	81.3
at Washington State	11/19/17	73-68	W	27-65	.415	7-22	.318	12-15	.800	21	27	48	46.0	12	17	17	2	8	73	79.2
MOREHEAD STATE	11/22/17	86-53	W	31-55	.564	10-17	.588	14-22	.636	10	30	40	44.8	22	25	14	6	8	86	80.6
MARSHALL	11/26/17	69-39	W	26-63	.413	7-15	.467	10-16	.625	20	27	47	45.2	9	17	11	5	6	69	78.7
at Baylor	11/30/17	63-90	L	19-59	.322	11-19	.579	14-26	.538	17	19	36	43.9	15	11	15	3	2	63	76.4
TENNESSEE TECH	12/03/17	82-54	W	32-66	.485	6-17	.353	12-18	.667	18	28	46	44.1	20	22	14	9	7	82	77.1
EVANSVILLE	12/05/17	100-62	W	40-70	.571	8-17	.471	12-24	.500	17	21	38	43.4	15	23	6	10	5	100	79.7
at FGCU	12/08/17	64-70	L	26-66	.394	2-9	.222	10-14	.714	16	26	42	43.3	22	8	16	2	8	64	78.1
at Miami	12/10/17	54-65	L	20-63	.317	5-19	.263	9-12	.750	13	28	41	43.1	25	6	15	2	5	54	75.9
LOUISVILLE	12/17/17	63-87	L	22-49	.449	6-12	.500	13-20	.650	5	20	25	41.6	17	12	16	2	5	63	74.8
CALIFORNIA	12/21/17	52-62	L	18-68	.265	7-20	.350	9-12	.750	25	18	43	41.7	15	7	12	1	9	52	73.1
at Middle Tennessee	12/28/17	57-62	L	19-48	.396	4-17	.235	15-19	.789	5	21	26	40.6	24	12	15	6	7	57	71.9
TENNESSEE	12/31/17	49-63	L	20-66	.303	5-25	.200	4-6	.667	9	22	31	39.9	13	9	12	2	10	49	70.4
at Texas A&M	01/04/18	70-74	L	27-61	.443	7-18	.389	9-10	.900	11	16	27	39.1	19	15	9	0	3	70	70.4
GEORGIA	01/07/18	42-56	L	11-54	.204	3-14	.214	17-23	.739	11	26	37	39.0	22	6	18	5	8	42	68.7
at Florida	01/11/18	56-53	W	23-55	.418	6-12	.500	4-7	.571	10	26	36	38.8	8	10	12	1	6	56	68.0
Kentucky		1224		452-1109	.408	115-317	.363	205-295	.695	251	448	699	38.8	311	246	231	69	113	1224	68.0
Opponents		1116		391-1019	.384	106-329	.322	228-315	.724	204	427	631	35.1	311	236	269	78	100	1116	62.0

Games played: 18 Points/game: 68.0 FG Pct: 40.8 3FG Pct: 36.3 FT Pct: 69.5 Rebounds/game: 38.8 Assists/game: 13.7 Turnovers/game: 12.8 Assist/turnover ratio: 1.1 Steals/game: 6.3

Steals/game: 6.3 Blocks/game: 3.8



Kentucky Women's Basketball Kentucky Opponent Game-by-Game (as of Jan 11, 2018) All games



OPPONENT STATISTICS

				Total		3-Pointers Free throws		Rebounds												
Opponent	Date	Score		fg-fga	pct	3fg-fga	pct	ft-fta	pct	off	def	tot	avg	pf	а	t/o	blk	stl	pts	avg
SACRAMENTO STATE	11/10/17	101-70	W	26-72	.361	5-25	.200	13-18	.722	17	25	42	42.0	25	15	16	4	8	70	70.0
GARDNER-WEBB	11/12/17	72-34	W	14-55	.255	3-15	.200	3-8	.375	5	23	28	35.0	13	7	16	5	2	34	52.0
at Montana	11/16/17	71-54	W	16-56	.286	4-19	.211	18-25	.720	14	22	36	35.3	13	12	10	3	4	54	52.7
at Washington State	11/19/17	73-68	W	29-70	.414	5-19	.263	5-5	1.000	13	19	32	34.5	17	12	12	3	8	68	56.5
MOREHEAD STATE	11/22/17	86-53	W	18-66	.273	3-17	.176	14-21	.667	19	18	37	35.0	17	7	15	6	5	53	55.8
MARSHALL	11/26/17	69-39	W	14-47	.298	3-10	.300	8-9	.889	5	17	22	32.8	15	6	16	1	4	39	53.0
at Baylor	11/30/17	63-90	L	35-65	.538	9-17	.529	11-16	.688	13	29	42	34.1	20	21	13	8	6	90	58.3
TENNESSEE TECH	12/03/17	82-54	W	17-51	.333	3-13	.231	17-20	.850	6	17	23	32.8	19	12	16	3	2	54	57.8
EVANSVILLE	12/05/17	100-62	W	22-47	.468	8-19	.421	10-11	.909	4	19	23	31.7	22	14	20	1	3	62	58.2
at FGCU	12/08/17	64-70	L	23-50	.460	9-23	.391	15-27	.556	8	26	34	31.9	15	12	16	2	7	70	59.4
at Miami	12/10/17	54-65	L	24-60	.400	2-15	.133	15-28	.536	14	29	43	32.9	17	15	12	6	9	65	59.9
LOUISVILLE	12/17/17	63-87	L	33-68	.485	10-23	.435	11-16	.688	15	21	36	33.2	24	22	11	3	4	87	62.2
CALIFORNIA	12/21/17	52-62	L	21-44	.477	8-14	.571	12-18	.667	8	23	31	33.0	12	15	17	6	6	62	62.2
at Middle Tennessee	12/28/17	57-62	L	17-45	.378	7-17	.412	21-26	.808	8	26	34	33.1	19	9	15	2	9	62	62.1
TENNESSEE	12/31/17	49-63	L	23-57	.404	5-17	.294	12-15	.800	14	36	50	34.2	15	18	21	7	5	63	62.2
at Texas A&M	01/04/18	70-74	L	24-51	.471	8-15	.533	18-22	.818	12	22	34	34.2	16	15	12	2	4	74	62.9
GEORGIA	01/07/18	42-56	L	15-54	.278	4-15	.267	22-26	.846	13	33	46	34.9	22	9	18	13	9	56	62.5
at Florida	01/11/18	56-53	W	20-61	.328	10-36	.278	3-4	.750	16	22	38	35.1	10	15	13	3	5	53	62.0
Opponents		1116		391-1019	.384	106-329	.322	228-315	.724	204	427	631	35.1	311	236	269	78	100	1116	62.0
Kentucky		1224		452-1109	.408	115-317	.363	205-295	.695	251	448	699	38.8	311	246	231	69	113	1224	68.0

Games played: 18 Points/game: 62.0 FG Pct: 38.4 3FG Pct: 32.2 FT Pct: 72.4 Rebounds/game: 35.1 Assists/game: 13.1 Turnovers/game: 14.9 Assist/turnover ratio: 0.9 Steals/game: 5.6

Blocks/game: 4.3



Kentucky Women's Basketball Kentucky Team Game-by-Game Comparison (as of Jan 11, 2018) All games



Opponent	1st	2nd	Score	Mar	Total FG	FG Pct	3-Pointers	3FG Pct	Free Throws	FT Pct	Reboi	unds	Assist	T/Over	Block	Steal	Fouls
SACRAMENTO STATE	56/42	45/28	101-70	+31	35-70/26-72	.500/.361	9-20/5-25	.450/.200	22-28/13-18	.786/.722	42/42	-	18/15	11/16	5/4	6/8	16/25
GARDNER-WEBB	35/16	37/18	72-34	+38	31-73/14-55	.425/.255	4-18/3-15	.222/.200	6-8/3-8	.750/.375	53/28	+25	14/7	7/16	6/5	3/2	14/13
Montana	27/27	44/27	71-54	+17	25-58/16-56	.431/.286	8-26/4-19	.308/.211	13-15/18-25	.867/.720	41/36	+5	14/12	11/10	2/3	7/4	23/13
Washington State	34/35	39/33	73-68	+5	27-65/29-70	.415/.414	7-22/5-19	.318/.263	12-15/5-5	.800/1000	48/32	+16	17/12	17/12	2/3	8/8	12/17
MOREHEAD STATE	46/27	40/26	86-53	+33	31-55/18-66	.564/.273	10-17/3-17	.588/.176	14-22/14-21	.636/.667	40/37	+3	25/7	14/15	6/6	8/5	22/17
MARSHALL	37/21	32/18	69-39	+30	26-63/14-47	.413/.298	7-15/3-10	.467/.300	10-16/8-9	.625/.889	47/22	+25	17/6	11/16	5/1	6/4	9/15
Baylor	34/50	29/40	63-90	(27)	19-59/35-65	.322/.538	11-19/9-17	.579/.529	14-26/11-16	.538/.688	36/42	(6)	11/21	15/13	3/8	2/6	15/20
TENNESSEE TECH	49/24	33/30	82-54	+28	32-66/17-51	.485/.333	6-17/3-13	.353/.231	12-18/17-20	.667/.850	46/23	+23	22/12	14/16	9/3	7/2	20/19
EVANSVILLE	55/23	45/39	100-62	+38	40-70/22-47	.571/.468	8-17/8-19	.471/.421	12-24/10-11	.500/.909	38/23	+15	23/14	6/20	10/1	5/3	15/22
FGCU	26/35	38/35	64-70	(6)	26-66/23-50	.394/.460	2-9/9-23	.222/.391	10-14/15-27	.714/.556	42/34	+8	8/12	16/16	2/2	8/7	22/15
Miami	30/23	24/42	54-65	(11)	20-63/24-60	.317/.400	5-19/2-15	.263/.133	9-12/15-28	.750/.536	41/43	(2)	6/15	15/12	2/6	5/9	25/17
LOUISVILLE	25/47	38/40	63-87	(24)	22-49/33-68	.449/.485	6-12/10-23	.500/.435	13-20/11-16	.650/.688	25/36	(11)	12/22	16/11	2/3	5/4	17/24
CALIFORNIA	27/30	25/32	52-62	(10)	18-68/21-44	.265/.477	7-20/8-14	.350/.571	9-12/12-18	.750/.667	43/31	+12	7/15	12/17	1/6	9/6	15/12
Middle Tennessee	32/20	25/42	57-62	(5)	19-48/17-45	.396/.378	4-17/7-17	.235/.412	15-19/21-26	.789/.808	26/34	(8)	12/9	15/15	6/2	7/9	24/19
TENNESSEE	20/36	29/27	49-63	(14)	20-66/23-57	.303/.404	5-25/5-17	.200/.294	4-6/12-15	.667/.800	31/50	(19)	9/18	12/21	2/7	10/5	13/15
Texas A&M	36/39	34/35	70-74	(4)	27-61/24-51	.443/.471	7-18/8-15	.389/.533	9-10/18-22	.900/.818	27/34	(7)	15/15	9/12	0/2	3/4	19/16
GEORGIA	24/26	18/30	42-56	(14)	11-54/15-54	.204/.278	3-14/4-15	.214/.267	17-23/22-26	.739/.846	37/46	(9)	6/9	18/18	5/13	8/9	22/22
Florida	20/18	36/35	56-53	+3	23-55/20-61	.418/.328	6-12/10-36	.500/.278	4-7/3-4	.571/.750	36/38	(2)	10/15	12/13	1/3	6/5	8/10

Note: Game totals are displayed in the format TEAM/OPPONENT for each category