embrace TRADITION

**KENTUCKY** 

at #21/20 KENTUCKY (13-3, 3-1) at Vanderbilt (6-10, 1-3) Saturday, Jan. 13 • 4 p.m. ET • Memorial Gymnasium (14,316) • Nashville, Tenn. #UKvsVU • @KentuckvMBB 🛛 🕤 **[O**]

### Starters Last Game



#### Hamidou Diallo 6-5 • 198 • Guard

Queens, N.Y. | Putnam Science Academy Logging 14.0 points and 4.6 rebounds a game | Scored in double figures in 11 games

| Preseason watch list for Wooden, Naismith and Oscar Robertson Trophy awards



**Nick Richards** 6-11 • 240 • Forward Kingston, Jamaica | The Patrick School

Breakout game with 25 points and 15 rebounds vs. Fort Wayne | Averaging 6.9 points and 5.7 rebounds | Tied for team lead with 1.3 blocks per game



**Kevin Knox** 6-9 • 215 • Forward Tampa, Fla. | Tampa Catholic

Leading UK with 14.1 points and 5.7 rebounds a game | Scored 20 or more points in four games | Preseason watch list for Wooden, Naismith and Oscar Robertson Trophy

22

Shai Gilgeous-Alexander 6-6 • 180 • Guard Hamilton, Ontario | Hamilton Heights

**PJ Washington** 

6-7 • 236 • Forward

Dallas | Findlay Prep

Averaging 11.8 points, 4.3 assists and 2.2 steals per game | Scored in double figures in 10 games, including four of last five | Second in SEC with 35 steals

Averaging 15.7 points over last three games | Lost 15 pounds over a two-week

period prior to Monmouth game | Averaging 11.1 points and 5.1 boards a game



### **Need to Know**

25

Δ

5

• With a win over UIC, John Calipari earned his 700th on-court win as a collegiate head coach. He is the fourth-fastest coach to 700 wins

 This Kentucky team is considered the least experienced team in the history of Ken Pomeroy's experience rankings • Since the SEC's inception in 1932-33, the Wildcats have been the most dominant team in the league, recording a 975-271 mark (.783) in regular-season conference play

· Before the season began, UK was picked to win its 49th SEC regular-season crown. UK has won five SEC regular-season titles under Calipari, including three straight

· Kentucky is in the middle of playing four of five games on the road

• UK is 41-8 under Coach Calipari following a loss, including 3-0 this season after the win over Texas A&M · Kentucky is the only team in the

country with its six freshmen leading the team in scoring • UK has won five of its last six games

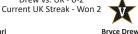
### vs. Vanderbilt

### Last Time Out

- Playing without Quade Green and Tai Wynyard, both who were sidelined due to back injuries, Kentucky toughed out a 74-73 victory over Texas A&M on Tuesday night
- PJ Washington made a steal that led to Kevin Knox's go-ahead layup with 2:28 left, then added four points down the stretch
- Trailing 59-53 with 8:43 remaining, the Wildcats clawed back to tie the game three times before Washington stole a pass and fed Knox for the lead. Washington added a layup between two free throws for a 73-69 edge
- UK sealed the win when TAMU sailed a pass out of bounds as time expired
- Hamdiou Diallo scored 18 points, Washington and Shai Gilgeous-Alex-
- ander had 16 each, and Knox added 15 • UK shot 65.0 percent in the second
- half and 55.8 percent for the game Gilgeous-Alexander added seven
- rebounds and five assists in 39 minutes filling in for Green full-time at the point

#### The Basics





Record at VU: 25-26

At VU: Second

Overall Record: 149-75 Overall Record: 665-194 Record at UK: 262-56 Overall Seasons: 26th Overall Seasons:Seventh At UK: Ninth

John Calipari

#### **By the Numbers** 2.250 UK all-time wins, NCAA

2,230	leader
41-8	UK's record following a loss under Coach Cal
19.43	Average age of UK's roster to start season
5	Regular-season SEC titles under Calipari

### Tale of the Tape

UK STAT VU Points PG 78.6 71.8 Opp. Points PG 69.8 71.1 38.5 **Rebounds PG** 36.0 15.0 Assists PG 12.6 5.4 Blocks PG 3.7 6.6 Steals PG 5.1 416 FG Pct. .486 .365 3-Pt FG Pct. 333 .682 FT Pct. 734 .411 Opp. FG Pct. .434 .298 Opp. 3-Pt FG Pct. .324

#### LEADERS

Points Per Game UK - Kevin Knox (14.1)

VU - Jeff Roberson (14.8)

- **Rebounds Per Game**
- UK Kevin Knox/Nick Richards (5.7) VU - Jeff Roberson (7.8)
- Assists Per Game
- UK Shai Gilgeous-Alexander (4.3)
- VU Saben Lee (3.3)
- Steals Per Game
- UK Shai Gilgeous-Alexander (2.2) VU - Matthew Fisher-Davis (1.2)
- **Blocks Per Game**
- UK Nick Richards/PJ Washington (1.3)
- VU Djery Baptiste (1.1) 3-Pointers
- UK Kevin Knox (23)
- VU Matthew Fisher-Davis (35)
- **Field-Goal Percentage**
- UK Nick Richards (.632) VU - Djery Baptiste (.489)
- Free-Throw Percentage
- UK Shai Gilgeous-Alexander (.845)
- VU Riley LaChance (.889) 3-Point Field-Goal Percentage UK - Shai Gilgeous-Alexander (.450)
- VU Jeff Roberson (.433)

#### SCHEDULE OVERALL: 13-3 | SEC: 3-1 ome: 11-0 | Away: 1-1 | Neutral: 1-2

#### October

Fri.	27	<b>^THOMAS MORE</b>	SEC	W, 103-61
Mon.	30	^MOREHEAD STAT	E1 -	W, 92-67

#### November

Fri.	3	^CENTRE COLLEGE	SEC	W, 106-63
Fri.	10	UTAH VALLEY	SEC	W, 73-63
Sun.	12	VERMONT	ESPN	W, 73-69
Tues.	14	#4/3 Kansas <sup>2</sup>	ESPN	L, 65-61
Fri.	17	ETSU <sup>3</sup>	SEC	W, 78-61
Mon.	20	TROY <sup>3</sup>	SEC	W, 70-62
Wed.	22	FORT WAYNE <sup>3</sup>	SEC	W, 86-67
Sun.	26	UIC <sup>3</sup>	SEC	W, 107-73

#### December

Sat.	2	HARVARD	ESPN	W, 79-70				
Sat.	9	Monmouth⁴	ESPNU	W, 93-76				
Sat.	16	RV/RV VIRGINIA TECH	ESPN2	W, 93-86				
Sat.	23	UCLA <sup>5</sup>	CBS	L, 83-75				
Fri.	29	RV/RV LOUISVILLE	CBS	W, 90-61				
Sun.	31	GEORGIA*	ESPN	W, 66-61				
Janu	January							
Mod	2	at   C   *	SEC	VA/ 7/ 71				

Wed.	3	at LSU*	SEC	W, 74-71
Sat.	6	at #23/22 Tennessee*	SEC	L, 76-65
Tue.	9	vs. RV/RV TEXAS A&M*	*ESPN	W, 74-73
Sat.	13	at Vanderbilt*	ESPN	4 p.m.
Tue.	16	at South Carolina*	ESPN	9 p.m.
Sat.	20	FLORIDA*	ESPN	8:15 p.m.
Tue.	23	MISSISSIPPI STATE*	ESPN	9 p.m.
Sat.	27	at West Virginia <sup>6</sup>	ESPN	4:30/7 p.m.
Tue.	30	VANDERBILT*	ESPN	9 p.m.

#### **Februarv**

Sat.	3	at Missouri*	CBS	2 p.m.
Tue.	6	TENNESSEE*	ESPN	7 p.m.
Sat.	10	at Texas A&M*	ESPN/2	4/6/8 p.m.
Wed.	14	at Auburn*	ESPN2	9 p.m.
Sat.	17	ALABAMA*	CBS	2 p.m.
Tue.	20	at Arkansas*	ESPN	9 p.m.
Sat.	24	MISSOURI*	ESPN/2	6/8 p.m.
Wed.	28	OLE MISS*	ESPN2	7 p.m.

#### March Sat

3	at Florida*	CBS	No	on
7-1	1 <sup>7</sup> SEC Tournament	SEC/E	SPN	TBA

All times Eastern | \*SEC confernece aame | HOME GAMES IN CAPS ^Exhibition | <sup>1</sup>Kentucky Cares Classic (Rupp Arena | Lexington, Ky.) | <sup>2</sup>Champions Classic (United Center | Chicago) | <sup>3</sup>Adolph Rupp Classic (Rupp Arena | Lexington, Ky.) | <sup>4</sup>Citi Hoops Classic (Madison Square Garden | New York) | <sup>5</sup>CBS Sports Classic (Smoothie King Arena | New Orleans) | <sup>6</sup>SEC/Bia 12 Challenae (WVU Coliseum | Morgantown, W.Va.) | <sup>7</sup>SEC Tournament (Scottrade Center | St. Louis)



Sirius channel 138 | XM channel 191 | Internet channel N/A



## **TV CHART**



Quade Green 6-0 | 180 | Freshman Philadelphia | Neumann-Goretti 🄰 @Q Green1 Ø @q\_boogi



Sacha Killeya-Jones 6-10 | 221 | Sophomore Chapel Hill, N.C. | Virginia Episcopal @SKI @the\_skj



Jarred Vanderbilt 6-9 | 214 | Freshman Houston | Victory Prep @IVando (O) @jvando



Hamidou Diallo 6-5 | 198 | RS-Freshman Queens, N.Y. |Putnam Science Acad. @hamidoudiallo Ø @hami.diallo



**Nick Richards** 6-11 | 240 | Freshman Kingston, Jamaica | The Patrick School @iamnickrichards Ø @nickrichards

**GUARD** 

Shai Gilgeous-Alexander

6-6 | 180 | Freshman



**Kevin Knox** 6-9 | 215 | Freshmar Tampa, Fla. | Tampa Catholic @KevKnox 0 @kknox\_23



Jonny David 6-2 | 183 | Junior Pittsburgh | Mt. Lebanon 🎔 @JonnyDavid (i) @jdavid010



**Brad Calipari** 6-0 | 176 | Sophomore Franklin Lakes, N.J. | MacDuffie School 🍯 @bradcalipari (O) @brad.calipari

FORWARD

Wenyen Gabriel

6-9 | 205 | Sophomore

🎐 @WenyenGabriel

(i) @wenvengabriel



Jemarl Baker 6-4 | 182 | Freshman 🤕 jemarlbakerjr O @\_jeyb3



Tai Wynyard 6-10 | 250 | RS-Sophomore Menifee, Calif. | Eleanor Roosevelt Auckland, New Zealand | Rangitoto College Hamilton, Canada | Hamilton Heights 1 @taiwynyard

O @taiwynyard



22

TONY BARBEE

**Assistant Coach** Fourth season at UK

Assistant Coach Fourth season at UK Second season as assistant

JOEL JUSTUS



FORWARD

**PJ Washington** 

6-7 | 236 | Freshman

Dallas | Findlay Prep

@PJWashington

@pj\_washington

0

**Special Asstistant** 

Ninth season at UK Second season as special asst.



**30** GUARD **Dillon Pulliam** 6-3 | 195 | RS-Junior Cynthiana, Ky. | Transylvania Univ. Manchester, N.H. | Wilbraham & Monson Acad.

🎐 @dillonpulliam30 @ @dillon\_pulliam

#### Pronunciation Guide

32

JEMARL Baker	(Jamal)
HAMIDOU DIALLO (HA	-muh-dew) (dee-AH-low)
Brad/John CALIPARI	(cal-uh-PEAR-ee)
WENYEN Gabriel	(WHEN-yen)
SHAI GILGEOUS-Alexan	der (shay) (GILL-juss)
QUADE Green	(KWAH-day)
SACHA KILLEYA-Jones	(SAH-shuh) (kuh-LEE-uh)
TAI WYNYARD	(tie) (WIN-yard)



@ @UKCoachCalipari

ALPHABETICAL

NAME

Jemarl Baker

Brad Calipari

Jonny David

Hamidou Diallo

Quade Green

**Dillon Pulliam** 

Nick Richards

Tai Wynyard

Jarred Vanderbilt

PJ Washington

Kevin Knox

Wenyen Gabriel

Sacha Killeya-Jones

Shai Gilgeous-Alexander

Head Coach: John Calipari (Clarion, 1982)

Joel Justus (UNC Wilmington, 2004)

Associate Head Coach: Kenny Payne (Louisville, 2003)

Special Asst. to the Head Coach: John Robic (Denison, 1986)

Assistant Coaches: Tony Barbee (UMass, 1993)

No.

13

12

10

3

32

22

0

1

5

4

25

14

30

**KENNY PAYNE** Assoc. Head Coach Eighth season at UK Fourth season as associate HC

Ηт

6-4

6-0

6-2

6-5

6-9

6-6

6-0

6-10

6-9

6-3

6-11

6-9

6-7

6-10

180

180

221

215

195

240

214

236

250

Pos

G

G

G

G

F

G

G

F

F

G

F

F

**HOMETOWN (PREVIOUS SCHOOL)** CL Menifee, Calif. (Eleanor Roosevelt) Franklin Lakes, N.J. (MacDuffie School) Pittsburgh (Mt. Lebanon) Queens, N.Y. (Putnam Science Academy) Manchester, N.H. (Wilbraham & Monson Academy) So. Fr. Hamilton, Canada (Hamilton Heights) Fr. Philadelphia (Neumann-Goretti) So. Chapel Hill, N.C. (Virginia Episcopal) Fr. Tampa, Fla. (Tampa Catholic) RS Jr. Cynthiana, Ky. (Transylvania University) Fr. Kingston, Jamaica (The Patrick School) Houston (Victory Prep Academy) Fr. Fr. Dallas (Findlay Prep) Auckland, New Zealand (Rangitoto College) RS So. Assoc. AD/Basketball Operations: Chris Woolard (UCLA, 1997) Director of Basketball Admin.: Will Barton (Kentucky, 2013) Strength Coach: Robert Harris (Kentucky State, 2009)

Athletic Trainer: Chris Simmons (Memphis, 2002) Equipment Manager: Mark Evans (Kentucky, 2013)





# POLLS, STATS, MEDIA INFO

	Weekly Media Schedule									
<b>13</b> <sub>Sat</sub>	<b>14</b> <sub>Sun</sub>	<b>15</b> Mon	<b>16</b> T	ues	<b>17</b> Wed	<b>18</b> Thurs	<b>19</b> <sub>Fri</sub>			
at Vanderbilt 4 p.m.   ESPN	Practice 5 p.m.	Practice: 2 p.m. Media avaialability TBD	at South Ca 9 p.m.   ES		Player off day	Practice 2 p.m.	Practice: 2 p.m. Media avaialability TBD			
UK Media Ro	elations Staff	Travel day	The F	Polls		UK in the	Rankings			
Eric Lin		Associated Pres			lay Coaches Poll		(Through Jan. 9)			
Associate N Cell - 859.6 Email - eric Deb Mit Associate N Cell - 859.5 Email - eric Associate N Cell - 859.5 Email - deb Deb Mit Associate N Cell - 859.5 Email - deb Deb Mit Associate N Cell - 516.9 Email - jake Medica In CREDENTIAL REQUEST Requests for single-game cred Vance as possible and no lake The University of Kentucky's media outlet for the purposes or away event is determined b the following: Amount of coverage the season Intention/Ability too Sale on newsstands Redio CT V station	Media Relations Director 19.0944 Indsey@uky.edu Dore Media Relations Director 159.5781 Indore@uky.edu Ost Media Relations Director 196.3229 Indofa Relations Director 196.3250 Indofa Re	Jan. 8 1. Villanova (52) 2. West Virginia (12) 3. Virginia (1) 4. Michigan State 5. Wichita State 6. Purdue 7. Duke 8. Texas Tech 9. Oklahoma 10. Xavier 11. Arizona State 12. Kansas 13. Seton Hall 14. Cincinnati 15. Gonzaga 16. TCU 17. Arizona	5 10 25	<ol> <li>Villanov.</li> <li>West Vir</li> <li>Virginia</li> <li>Michigai</li> <li>Wichita</li> <li>Duke</li> <li>Purdue</li> <li>Texas Te</li> <li>Oklahon</li> <li>Xavier</li> <li>Arizona</li> <li>Cincinr</li> <li>Arizona</li> <li>Seton H</li> <li>TCU</li> <li>Clemsci</li> <li>North G</li> <li>Miami</li> <li>Kentuc</li> <li>Arizona</li> <li>Creight</li> <li>Tennes</li> <li>Auburr</li> </ol>	Jan. 8 a (27) ginia (4) n State State ch na o State ati ca tall n Carolina (FL) ky n carolina see	CategorySiScoring78Scoring Defense69Scoring Margin48Free Throw %66Field Goal % Def.443-Point FG %.21Rebounding Off.38Rebounding Def.33Rebounding Def.33Rebounding Def.33Rebounding Def.33Rebounding Def.33Rebounding Def.33Rebounding Margin+5Blocks Per Game5.4Assists Per Game6.4Turnover Margin-0Assist/TO Ratio1.1Def. Rebs. Per Game11Def. Rebs. Per Game12Off. Rebs. Per Game133-Point FG Per Game5.3Assist/TO Ratio.333-Point FG Per Game5.3McBuound %.333-Point FG Per Game5.3Individual	SEC (NCAA)           .6         8th (89th)           .8         6th (114th)           .8         9th (82nd)           .32         11th (259th)           .36         3rd (34th)           .11         7th (69th)           .55         7th (108th)           .55         7th (108th)           .55         6th (74th)           .6         7th (162nd)           .8         10th (242nd)           .4         9th (173rd)           .9         7th (78th)           .6         7th (122nd)           .90         11th (N/A)           .6         7th (1331st)           I         Rankings           tat         SEC (NCAA)           .3         13th (224th)           .55         16th (249th)			
of original copy gen employees of the p experience of the r experience at Kent Olympic sport oppo Space availability Professionalism, w conduct at games, I social media, etc.	of the publication, amount erated, number of full-time ublication and the journalistic porter(s) ucky media sessions, including rrtunities nich includes but is not limited to press conferences, practices, on	25. Creighton Receiving Votes: Notre Dame A&M, Ohio State, Rhode Islan Baylor, Nevada, New Mexico Arkansas	nd, Michigan,	25. Notre Dame Receiving Votes: Florida State, Texas A&M, Florida, Baylor, Saint Mary's, Arkansas, Michigan, Ohio State, Nevada, Rhode Island, New Mexico State, Mississippi State, UCLA, Boise State		Blocks/Richards 1.: Blocks/Washington 1.: Blocks/Gabriel 1.: Def. Rebounds/Knox 4.: Double-Doubles/Knox 2 FG Pct./Diallo .4: FT Pct./Gilgeous-Alexander .8:	3         T14th (170th)           2         T20th (191st)           3         9th (226th)           T10th (236th)         T11th (233rd)			
	as the right to revoke credentials					Minutes/Knox 32 Minutes/Gilgeous-Alexander30				
office. Media should never con The Wildcat Coal Lodge, dori other team quarters are privat not permitted in these areas u university personnel. PRACTICE/PRESS CONFEREN	of Kentucky basketball players or ged through the Media Relations tract a player or coach directly. mitories, team locker rooms and e team areas. Media members are nless accompanied by appropriate	Nov. 13 Nov. 20 Nov. 27 Dec. 4 Dec. 11 Dec. 18 Dec. 25	5/4 7/4 8/8 7/7 8/7 8/5 7/6 16/15	Jan. 8 Jan. 15 Jan. 22 Jan. 29 Feb. 5 Feb. 12 Feb. 19 Feb. 26 March 5 March 12	21/20	Points/Knox 14 Points/Diallo 14 Steals/Gilgeous-Alexander 2	.1 18th .0 T19th			
In cases in which practices are are allowed in the practice fac	open to the media, no cell phones ility.	50111 2	17/14	Postseason		Saturday, Jan. 13				
Player interviews are conducte a game and will be available to seum media room. UK will acc but they must be submitted availability.	d prior to practices the day before all UK media in the Memorial Coli- ept requests for player interviews, 24 hours prior to the scheduled istant coach will meet with mem- following player interviews in the m.	<b>Team</b> Elorida	nding₅ (1 SEC Record 4-0 (1.000) 3-0 (1.000)		ecord Games Back	Florida, Jan. 15 Florida, Jan. 15 South Carolina at Georgia Auburn at Mississippi State Kentucky at Vanderbilt Texas A&M at Tennessee Missouri at Arkansas Alabama at LSU	1 p.m. CBS 1 p.m. SEC Network 3:30 p.m. SEC Network <b>4 p.m. ESPN</b> 6 p.m. SEC Network 6 p.m. ESPN2 8:30 p.m. SEC Network			
Gameday shoot-arounds are c TELEPHONE PLAYER INTERV Telephone interviews are ava basis. Individual player and coa given to members of the medi	losed to the media. IEWS Ilable to the media on a call-back ach telephone numbers will not be a.	Kentucky LSU Missouri Alabama	<b>3-1 (.750)</b> 2-1 (.667) 2-1 (.667) 2-2 (.500)	<b>13-3 (.81</b> 11-4 (.73 12-4 (.75 10-6 (.62	3) 1.5 0) 1.5	Tuesday, Jan. 16 Georgia at LSU Vanderbilt at Mississippi State Ole Miss at Texas A&M Kentucky at South Carolina	7 p.m. ESPNU 7 p.m. SEC Network 9 p.m. SEC Network <b>9 p.m. ESPN</b>			
Players are instructed not to co directly by telephone. The UK I for telephone interviews at a dent-athlete. Other special requests are har	onduct interviews when contacted Media Relations office will arrange time most convenient for the stu- ndled on a case-by-case basis.	Georgia Ole Miss Tennessee	2-2 (.500) 2-2 (.500) 2-2 (.500) 2-2 (.500)	11-4 (.73 9-7 (.563 11-4 (.73	3) 2.0 ) 2.0	Wednesday, Jan. 17 Arkansas at Florida Auburn at Alabama Tennessee at Missouri Saturday, Jan. 20	7 p.m. ESPN2 7 p.m. SEC Network 9 p.m. SEC Network			
POSTGAME INTERVIEWS Following each game, there is during which time the players 10 minutes after the game e postgame press conference of Sports Network.	s a 20-minute cooling-off period, shower and dress. Approximately nds, Coach Calipari conducts his while a player is taken to the UK ss conference and the cooling-off e brought to the media interview	Mississippi State Arkansas South Carolina	1-2 (.333) 1-3 (.250) 1-3 (.250) 1-3 (.250) 0-4 (.000)	13-3 (.81 11-5 (.68 10-6 (.62 6-10 (.37 11-5 (.68	3) 2.5 8) 3.0 5) 3.0 5) 3.0	LSU at Vanderbilt Ole Miss at Arkansas Missouri at Texas A&M Tennessee at South Carolina Georgia at Auburn Florida at Kentucky Mississippi State at Alabama All times Eastern	1 p.m. SEC Network 3:30 p.m. SEC Network 4 p.m. 6 p.m. 6 p.m. SEC Network <b>8:15 p.m. SEC Network</b> 8:30 p.m. SEC Network			



## NOTES

#### Honoring the Cats

#### Hamidou Diallo

- SEC Freshman of the Week (Dec. 18)
- John R. Wooden Award Preseason Top 50
   Naismith Trophy Preseason Watch List
- Naismith Trophy Preseason Watch List
   Oscar Robertson Trophy Preseason Watch
- List • Preseason All-SEC First Team (Media)
- Preseason All-SEC Second Team (Coaches)
- Jerry West Award Preseason Watch List
- Blue Ribbon College Basketball Yearbook
  Preseason All-American Fourth Team

#### Shai Gilgeous-Alexander

- Bluegrass Sports Commission MVP of Ken-
- tucky-Louisville game • NetScouts International Player of the Week

#### on Jan. 2 Kevin Knox

- Lute Olson Award Midseason Watch List
- John R. Wooden Award Preseason Top 50
  Naismith Trophy Preseason Watch List
- Oscar Robertson Trophy Preseason Watch list
- Preseason All-SEC First Team (Coaches)
- Preseason All-SEC Second Team (Media)
- Julius Erving Award Preseason Watch List

#### **Nick Richards**

• Kareem Abdul-Jabbar Award Preseason Watch List

#### PJ Washington

Karl Malone Award Preseason Watch List

#### **Tracking the Cats**

#### **Charges Drawn**

Shai Gilgeous-Alexander - 1 Wenyen Gabriel - 1 Quade Green - 1 Nick Richards - 1

#### First Sub

Sacha Killeya-Jones - 9 Wenyen Gabriel - 7 Shai Gilgeous-Alexander - 7 Quade Green - 1 Tai Wynyard - 1

#### Shot-Clock Violations

Forced by Kentucky - 11 Forced by Opponent - 6

#### **Traditional 3-Point Plays**

Hamidou Diallo - 8 Shai Gilgeous-Alexander - 5 PJ Washington - 5 Kevin Knox - 4 Nick Richards - 1

#### **Clutch Free Throws**

Free-throw totals during a single-digit game with 5:00 to play or OT:

Player	FTs (Pct.)
Sacha Killeya-Jones	2-2 (1.000)
Quade Green	5-6 (.833)
Shai Gilgeous-Alexander	3-4 (.750)
Kevin Knox	6-9 (.667)
Wenyen Gabriel	1-2 (.500)
PJ Washington	8-18 (.444)
Hamidou Diallo	3-9 (.333)
Kentucky	28-50 (.560)

#### No. 21/20 Kentucky Holds Off Texas A&M

- Challenged by coach John Calipari to show toughness and urgency, No. 21/20 Kentucky displayed both against a Texas A&M squad determined to win its first Southeastern Conference game.
- The short-handed, young Wildcats earned a hard-fought victory with some timely plays on both ends.

PJ Washington made a steal that led to Kevin Knox's go-ahead layup with 2:28 left, then added four points down the stretch to help Kentucky rally past Texas A&M 74-73 on Tuesday night.

Trailing 59-53 with 8:43 remaining, the Wildcats clawed back to tie the game three times before Washington stole a high Tyler Davis pass and fed Knox for a 69-67 lead. Washington, a freshman forward, added a layup between two free throws for a 73-69 edge.

The Aggies weren't done despite missed open 3-pointers by D.J. Hogg and Admon Gilder. They took advantage of missed Kentucky free throws to get within a point with four seconds left on a Robert Williams' tip-in.

Two Washington misses at the line set up a final chance for Texas A&M, but a court-length inbounds pass sailed out of bounds as time expired. Hamidou Diallo had 18 points, Washington and Shai Gilgeous-Alexander had 16 each and Knox got 15 as Kentucky (13-3, 3-1 Southeastern Conference) shot 65.0 percent after halftime and 55.8 percent overall to bounce back from last weekend's loss at No. 23/22 Tennessee.

Gilgeous-Alexander also had seven rebounds and five assists in 39 minutes while starting in place of Quade Green, who was ruled out just before tipoff because of a back strain. Tai Wynyard also missed with a back injury for the second-consecutive game.

#### NOTABLES:

- The game featured 14 ties and 12 lead changes and neither team led by more than six points
- UK improved to 6-0 when making at least 50 percent of its shots
- The Wildcats had only 12 turnovers, improving to 6-0 this season when committing 12 or fewer miscues
- UK is now 4-1 in games decided by five points or less this season
- Gilgeous-Alexander now has four or more assists in six straight games
- Diallo scored 10 points in a row early in the second half
- Knox made all five of his shots from the field

#### **Bounce Back**

The Wildcats don't lose very often during the John Calipari era, but when they do, they almost always bounce back.

UK improved to 41-8 under Calipari following a loss after a victory over Texas A&M that followed a setback vs. Tennessee. Kentucky's backto-back losses to Kansas and Tennessee in 2016-17 were its first since also losing back-to-back games at Kansas and at Tennessee in 2015-16. The Wildcats have only lost back-to-back games eight times during the Calipari era and they've never lost three in a row with Calipari on the sidelines -- including avoiding a three-game skid despite trailing by 14 to Georgia in the first half on Jan. 31, 2017. The last time UK lost three

sidelines -- including avoiding a three-game skid despite trailing by 14 to Georgia in the first half on Jan. 31, 2017. The last time UK lost three games in a row was in February 2009 when the Wildcats dropped four straight games to end the regular season.

#### **Freshman Production Better Than Ever**

Coach John Calipari's youngest team during his tenure and the youngest among all of college basketball this season is quickly growing up and contributing at an unprecedented rate.

With no other choice than to produce after mass losses from the 2016-17 team, this group of freshmen is being relied upon more than any other freshman class under Calipari. The freshmen are producing 78.8 percent of the minutes, 86.4 percent of the scoring load and 69.3 percent of the rebounding numbers.

The Wildcats' top six scorers are all freshmen and six of the top eight rebounders are first-year players. UK is the only school in the country with six freshmen leading the team in scoring.

Outside of blocks per game, this version of the young Cats leads in every other category in average production from the freshmen. The three teams that are better in blocks per game featured two of the best shot blockers in school history in Anthony Davis and Nerlens Noel. The other squad? The 2010 team featuring John Wall, DeMarcus Cousins and Eric Bledsoe.

Here's a look at UK's freshman production vs. other freshman classes under Calipari:

	PPG	RPG	APG	SPG	BPG		PPG	RPG	APG	SPG	BPG
2017-18	68.6	27.0	13.8	5.1	3.5	2012-13	40.3	22.9	5.3	3.6	5.9
2016-17	54.5	20.0	8.2	3.3	3.4	2011-12	41.3	22.2	8.3	3.4	6.3
2015-16	38.6	16.5	5.9	2.7	2.7	2010-11	45.6	15.1	7.4	2.4	2.3
2014-15	33.4	15.2	6.6	2.3	2.8	2009-10	46.3	20.7	10.7	4.7	3.9
2013-14	61.5	26.4	9.6	3.2	2.5						
2010-11	45.6	15.1	7.4	2.4	2.3						

#### S-E-C! S-E-C! S-E-C!

Kentucky has the unquestionable reputation as the league's gold standard. Since the SEC's inception in 1932-33, the Wildcats have been the most dominant team in the league, recording a 975-271 mark (.783) in regular-season conference play. Only two other teams have won more than 700 regular-season SEC games (Alabama and Tennessee), and no other team has a better winning percentage.

- UK has averaged 11.6 wins and only 3.2 losses per season in 84 seasons in the SEC
- Kentucky has won 48 SEC titles and 30 SEC Tournament championships
- The Wildcats have won 15 of the last 25 SEC Tournament titles
- UK has won at least a share of five of the last eight SEC regular-season championships under head coach John Calipari
- Kentucky has played in the championship game of the SEC Tournament in seven of Calipari's eight seasons following its 2017 title
  - The SEC was 11-5 in NCAA Tournament games in 2017 with three teams in the Elite Eight
  - Nine SEC schools have recruiting classes that ranked in the top 40 of ESPN's 2017 national rankings. A quarter of all ESPN's top 100 players signed with SEC schools
  - Three SEC teams are ranked in the Associated Press Top 25, and four are receiving votes, a testament to the league's strength this season
  - Nine SEC teams are in the top 50 of the NCAA's RPI, through games on Jan. 10, and 12 rank in the top 75

#### Kentucky Picked to Win 49th SEC Title

Heading into conference play, Kentucky finds itself in familiar territory under the direction of ninth-year head coach John Calipari. A select panel of media voted the Wildcats to once again win the Southeastern Conference championship. Should Kentucky achieve that standard, it would mark the sixth regular-season title under Calipari and the program's 49th overall.

It's the 13th time since the 1998-99 season the Wildcats are the overall preseason favorite. UK was picked to win the title a season ago and did not disappoint. Calipari has directed his teams to regular-season SEC crowns in 2010, 2012, 2015, 2016 and 2017.

Each school selected media members that cover their team and additional media from across the nation were selected by the conference office to comprise the voting panel. Points were compiled on a 14-13-12-11-10-9-8-7-6-5-4-3-2-1 basis. Each media member also voted for two All-SEC teams.





#### 2017-18 Lead-Deficit Comparison

Opponent	Biggest Lead	Biggest Deficit	Biggest Run	Changes	Ties	Led	Trailed	Result
UTAH VALLEY	14 (2nd)	12 (2nd)	18-0	4	5	20:04	17:08	W, 73-63
VERMONT	14 (2nd)	2 (1st)	10-0	5	2	37:03	1:06	W, 73-69
vs. Kansas	2 (2nd)	11 (1st)	6-0	12	10	4:10	31:00	L, 65-61
ETSU	22 (2nd)	10 (1st)	16-0	3	0	25:10	14:26	W, 78-61
TROY	21 (2nd)	None	8-0	0	2	39:14	0:00	W, 70-62
FORT WAYNE	30 (2nd)	4 (1st)	15-0	8	2	33:16	4:14	W, 86-67
UIC	38 (2nd)	1 (1st)	10-0	2	0	39:30	0:20	W, 107-73
HARVARD	20 (2nd)	None	13-0	0	2	38:59	0:00	W, 79-70
vs. Monmouth	29 (2nd)	1 (1st)	13-0	2	0	39:28	0:18	W, 93-76
VIRGNIA TECH	8 (2nd)	8 (1st)	10-0	11	8	19:43	15:32	W, 93-86
vs. UCLA	8 (1st)	12 (2nd)	13-0	8	3	8:41	28:23	L, 83-75
LOUISVILLE	32 (2nd)	6 (1st)	12-0	4	4	30:44	6:18	W, 90-61
GEORGIA	7 (2nd)	8 (2nd)	8-0	5	4	6:48	28:08	W, 66-61
at LSU	7 (1st)	7 (2nd)	9-0	12	5	25:18	12:04	W, 74-71
at Tennessee	9 (1st)	11 (2nd)	8-0	5	7	19:17	13:58	L, 76-65
TEXAS A&M	6 (1st)	6 (2nd)	7-0	12	14	12:57	21:16	W, 74-73
at Vanderbilt								
at South Carolin	a							
FLORIDA								
MISSISSIPPI STA	TE							
at West Virginia								
VANDERBILT								
at Missouri								
TENNESSEE								
at Texas A&M								
at Auburn								
ALABAMA								
at Arkansas								
MISSOURI								
OLE MISS								
at Florida								
BIGGEST/MOST	38	12	18-0	12	14	39:3	0 31:0	00
TOTALS						400	:22 139:	

#### Wildcats Near End of Solid Nonconference Schedule

Kentucky's young team was put to the test early and often with another formidable nonconference schedule.

Twelve of UK's 13 nonconference opponents made a postseason tournament in 2017, including eight who made the NCAA Tournament. Three of those advanced to the Sweet 16 or better.

Five nonconference teams finished the 2016-17 season with an RPI in the top 50 and four ended the season in both the Associated Press Top 25 and USA Today Coaches Poll. All told, Kentucky's 2017-18 nonconference opponents combined for a record of 314-134 in 2016-17, a .701 winning percentage.

As of games through Jan. 10, UK's nonconference schedule ranked 21st in the country in the NCAA's RPI report.

Kentucky's nonconference schedule saw the Wildcats play in premier venues such as the United Center in Chicago (vs. Kansas) and Madison Square Garden in New York (vs. Monmouth), took them to a Big Blue Nation favorite in New Orleans (vs. UCLA), and still features a difficult trip to Morgantown, West Virginia, to play the West Virginia Mountaineers in January.

And that doesn't even include an arduous league schedule in what is expected to be a much-improved Southeastern Conference.

A quarter of ESPN's top-100 recruits in the 2017 class signed to play in the SEC. The league is coming off a season in which its teams combined to go 11-5 in the NCAA Tournament and had three teams advance to the Elite Eight.

Seven UK opponents entered the 2017-18 season ranked in one or both of the major polls, including three top-10 opponents.

#### **Historically Young**

It seems like with every John Calipari team youth is the story, but this year's team is on a whole new level.

Zero seniors. Eight freshmen. Nearly 93 percent of last season's scoring and almost 77 percent of the rebounding gone. And the leading returner, Wenyen Gabriel, averaged just 4.6 points and 4.8 rebounds a year ago.

The Wildcats began the season with 0.18 years of experience in the Ken-Pom.com experience rankings. Not only is that the least experience of any team this season, it's the most inexperienced team since KenPom.com began tracking its experience rankings in 2006-07. As the season has progressed, UK now has 0.19 years of experience as of Jan. 9.

For another perspective, only Mississippi Valley State (386) and Pittsburgh (648) return fewer minutes from last season than the Wildcats (890), according to a survey sent to all Division I men's basketball schools.

Even for a Calipari-coached team, this team is extremely young. Entering the 2017-18 season, the average age of the Wildcats' roster is just 19.43 years old. In an updated survey, no other team is younger than the Cats after Chattanooga added a player to its roster at the semester.

Although all of Calipari's teams have been young, they've all had some sort of veteran presence. The 2010 team with John Wall and DeMarcus Cousins had Patrick Patterson. The 2012 national title squad featured Darius Miller. The unforgettable 2015 team that flirted with an undefeated season had Willie Cauley-Stein and Alex Poythress.

In another survey, Kentucky's lineup features more underclassmen without a senior on the roster than any other school in the country. The Wildcats are one of just a handful of schools without any seniors on the roster and are tied for the fewest amount of upperclassmen (juniors and seniors) with just two. It's worth noting that those upperclassmen are walk-ons.

#### Shai Super Sixth Man

Technically Shai Gilgeous-Alexander is Kentucky's sixth man, but that's by design and not because he hasn't earned the right to start.

With Gilgeous-Alexander's ability to affect the game in a number of ways, John Calipari prefers to bring him off the bench so he can plug any holes with his do-it-all sixth man.

For example, there's the defense. Gilgeous-Alexander is averaging 2.2 steals per game through UK's first 16 games. Although early, those numbers are within reach of Kentucky's best-ever individual season since steals became a statistic regularly kept in 1979.

Rajon Rondo's freshman campaign in 2004-05 ranks as Kentucky's top defensive display. Rondo averaged 2.6 steals a game and had 87 in 34 games. Under John Calipari, John Wall's 1.8 steals and 66 for the season are the most of any player. Gilgeous-Alexander currently leads all Southeastern Conference players with 35 steals.

He has registered multiple steals in all but three games thus far and is eight swipes off of Rondo's pace. Through 16 games of Rondo's historic season he had 43 steals and 11 outings with multiple swipes. Rondo finished the season with at least one steal in every game he played.

But what has really taken Gilgeous-Alexander's game to another level in recent games is his poise and consistency on the offensive end.

The Canadian was Kentucky's best player during four critical wins vs. Louisville, Georgia, at LSU and Texas A&M. He averaged a team-best 19.8 points per game during those victories, including back-to-back games of 20 points or more vs. Louisville and Georgia.

The back-to-back games of 20 points or more marked the first time a player



# NOTES

#### **CATS IN THE NBA**

At the beginning of the 2017-18 season, 27 former Wildcats were on an opening-day roster, more than any other school in the country. The following listing is as of Jan. 10.

Team
Miami Heat
Milwaukee Bucks
Phoenix Suns
Sacramento Kings
New Orleans Pelicans
New Orleans Pelicans
Sacramento Kings
Memphis Grizzlies
Oklahoma City Thunder
New York Knicks
Charlotte Hornets
Phoenix Suns
Sacramento Kings
New Orleans Pelicans
Denver Nuggets
Washington Wizards
New Orleans Pelicans
Charlotte Hornets
Denver Nuggets
Dallas Mavericks
Oklahoma City Thunder
Indiana Pacers
Los Angeles Lakers
Sacramento Kings
Minnesota Timberwolves
Phoenix Suns
Washington Wizards

Several former Wildcats are among the NBA league leaders in the major statistical categories. Stats are through Jan. 9. Former UK players are in **BOLD.** 

#### Points Per Game

Points Per Game
1. James Harden (Rockets) - 32.3
T5. DeMarcus Cousins (Pelicans) - 25.8
T5. Anthony Davis (Pelicans) - 25.8
T8. Devin Booker (Suns) - 24.9
10. Devin Dooker (Suns) - 24.5
Rebounds Per Game
1. DeAndre Jordan (Clippers) - 15.1
3. DeMarcus Cousins (Pelicans) - 12.5
5. Karl-Anthony Towns (Timberwolves) - 11.9
8. Anthony Davis (Pelicans) - 10.3
T9. Enes Kanter (Knicks) - 10.1
Assists Per Game
1. Russell Westbrook (Thunder) - 10.1
T3. John Wall (Wizards) - 9.0
Steals Per Game
1. Paul George (Thunder) - 2.29
2. Eric Bledsoe (Bucks) - 2.03
19. DeMarcus Cousins (Pelicans) - 1.49
Blocks Per Game
1. Kevin Durant (Warriors) - 2.27
1. Revin Durant (Warnors) - 2.27
4. Anthony Davis (Pelicans) - 2.06
9. Karl-Anthony Towns (Timberwolves) - 1.55
10. DeMarcus Cousins (Pelicans) - 1.54
Field-Goal Percentage
1. Clint Capela (Rockets)672
4. Enes Kanter (Knicks)597
7. Anthony Davis (Pelicans)561
9. Julius Randle (Lakers)554
16. Karl-Anthony Towns (Timeberwolves)537
10. Kull-Anthony Towns (Timeber Wolves)557
Free Threw Deveentege
Free-Throw Percentage
1. Courney Lee (Knicks)961
7. Jamal Murray (Nuggets)918
20. Enes Kanter (Knicks)875
3-Point Field-Goal Percentage
1. George HIll (Kings)469
2. Trey Lyles (Nuggets)467
13. Darius Miller (Pelicans)436
zor barras Willer (i circuits) 1450
Double-Doubles
1. Karl-Anthony Towns (Timberwolves) - 34
2. DeMarcus Cousins (Pelicans) - 30
TO Anthenny Davis (Delignan) 31
T8. Anthony Davis (Pelicans) - 21

T15. Enes Kanter (Knicks) - 16

has scored 20 or more points off the bench since Deron Feldhaus turned the trick Jan. 21 and 25, 1992. Gilgeous-Alexander nearly made it three in a row with 18 points in Baton Rouge, Louisiana, in the Wildcats' first road victory of the season.

He's been particularly good with the game on the line, averaging 12.0 points in the second half of those games on 57.1-percent shooting and 15 of 18 from the free-throw line in those four wins.

And although he's not Kentucky's starting point guard, he leads the team in assists with a 4.3 average and has led the team in assists in nine games.

Said Calipari after the effort against Georgia: "He's our best player. The greatest thing about him, he's coming off the bench and not saying anything. Doesn't worry about his shots or anything. He's just playing."

Feldhaus has long been considered one of UK's best off the bench during the "Unforgettables" run, while Darius Miller, Kyle Wiltjer and Devin Booker were selected as UK's only winners of the SEC's Sixth Man of the Year during their respective seasons. How does Gilgeous-Alexander measure up statistically with some of those sixth-man greats over the last 30 years?

non dece engeede menander i	incasare a	p beaciberoan	,	0 01 01000 0	Break Break		
	MPG	PPG	RPG	SPG	BPG	APG	FG%
Gilgeous-Alexander (2017-18)	30.1	11.8	3.7	2.2	0.4	4.3	49.2
Deron Feldhaus (1991-92)	25.9	11.4	3.8	1.0	0.1	2.3	47.6
Darius Miller (2011-12)	26.1	9.9	2.8	0.8	0.3	2.1	47.4
Kyle Wiltjer (2012-13)	23.8	10.2	4.2	0.4	0.4	1.5	42.1
Devin Booker (2014-15)	21.5	10.0	2.0	0.4	0.1	1.1	47.0

#### The Weight Went Down and the Numbers Went Up for Washington

It started with losing 15 pounds in the two weeks leading up to the Monmouth game (thanks to grueling treadmill sessions before practice each day). Then the numbers started to go up. And now the leadership has followed.

PJ Washington has emerged as the leader of this Kentucky team, according to head coach John Calipari. As he's played well recently, so have the Wildcats.

"PJ is not even the same player he was a month and a half ago, would you say?" John Calipari said after the home win over Texas A&M. "He's not even the same player."

Numbers wise, he certainly isn't. Since shedding the weight and growing more comfortable in his role in the offense, Washington has averaged 13.8 points and 1.6 blocks over the last eight games. He averaged 8.4 points and 0.9 blocks in the previous eight.

Washington's value was probably best represented in the loss at Tennessee. In the first half, Washington was dominant with 11 points and three steals. As a result, UK ran out to a 37-29 lead at halftime. In the second half, however, Washington's legs cramped up and he missed most of the second half. The Wildcats had no answer without him and were outscored by 19 after halftime, the biggest second-half margin of defeat in the Calipari era.

"Can you see how bad we were missing him at Tennessee in the second half?" Calipari said after Washington made key buckets down the stretch in a one-point win over Texas A&M. "Had no chance of winning the game without him on the floor at least 15 minutes. No chance."

Calipari called Washington the toughest player on the team following the victory vs. the Aggies and is counting on him to take the leadership reins of the team.

"I just asked him, he has to take the leadership of this team," Calipari said. "He has to do it now. He's the toughest guy. If a guys iS not doing what he has to, you have the ability and the right now to tell him."

#### The Cal-Zone?

John Calipari isn't shy in voicing his aversion to zone defenses. The way he explains it, it doesn't hold players personally accountable like man-to-man defense does and it isn't the defense his players will have to play if they are fortunate enough to make it to the NBA.

But, as Calipari has conceded at times this season, he also has a responsibility to win, and the best way to do that with this team given its length may just be to use a zone from time to time.

According to Synergy Sports, UK has played zone defense on 18.8 percent of its defensive possessions this season, by far the most of the Calipari era at Kentucky. The 2013-14 team played zone 5.3 percent of the time, but no other Calipari team featured it more than 3.4 percent of the time.

Calipari is still primarily a man-to-man defensive coach, but the success of the zone has given the Wildcats a change-of-pace defense it can go to at times.

"The issue becomes I have a responsibility to teach these kids how to play pick-and-roll defense, how to stay in front of people, man-to-man," Calipari said after the Utah Valley game. "I mean, from here on there is no more zone. I mean, they're going to have to learn. But I also have a responsibility to win, so I'll play as much as I have to, to win a game. ... Whatever this team needs, I'm going to have to do."

#### Schedule Presents Early Lessons, Development

Kentucky certainly didn't ease into its 2017-18 schedule.

**Top Wing Span** 

1. Nick Richards - 7'5'

2. PJ Washington - 7'3"

3. Sacha Killeya-Jones - 7'2"

4. Jarred Vanderbilt - 7'1"

T5. Hamido Diallo - 7'0.25"

Top Reach

T5. Kevin Knox - 7'0.25'

1. Nick Richards - 9'2.50"

T3. Wenyen Gabriel - 9'0"

T3. Jarred Vanderbilt - 9'0"

T3. Kevin Knox - 9'0"

T3. Tai Wynyard - 9'0"

2. Sacha Killeya-Jones - 9'2"

The Wildcats opened the season with three games in five days, including a matchup vs. Kansas in Chicago for the State Farm Champions Classic. UK played three more over a six-day stretch and six total games in 13 days. All told, the Wildcats played seven

M	e	a	5	u	r	C	b	2	5

Maximum Vertical
1. Hamidou Diallo - 44.5"
2. PJ Washington - 43.0"
3. Jarred Vanderbilt - 39.5"
T4. Wenyen Gabriel - 37.5"
T4. Kevin Knox - 37.5"

#### No-Step Vertical

- 1. Hamidou Diallo 36.0" 2. PJ Washington - 35.5"
- 3. Jarred Vanderbilt 34.0"
- 4. Wenyen Gabriel 32.5"
- 5. Nick Richards 32.0"
- . Mick Michards 52.0

- Sacha Killeya-Jones 11.0"
   Nick Richards 10.5"
   PJ Washington 10.25"
   T4. Jarred Vanderbilt 10.0"
   T4. Tai Wynyard -10.0"
  - 3/4 Court Sprint
- 1. Hamidou Diallo 3.10
- 2. Kevin Knox 3.22
- 3. Jarred Vanderbilt 3.28
- 4. Shai Gilgeous-Alexander 3.29
- 5. Wenyen Gabriel 3.32





#### games in 17 days to start the season.

After that busy stretch, Kentucky played just five games in 33 days, concluding with Louisville. That gave the Wildcats considerably more time between games, an important development for a team that wasn't able to get on the practice court all that much early in the season to fix any problems and improve. Part of that period took place while classes were out of session, allowing for John Calipari to institute what he calls "Camp Cal."

During that time period when there are no restrictions on practice hours and the Wildcats are free of any academic responsibilities, the Wildcats often practice two times a day and sometimes even three if one includes a workout session with strength and conditioning coach Rob Harris. The team basically eats, sleeps and drinks basketball during that time of the season, and it's often when Calipari's teams improve the most.

But now that the conference season is here, the Wildcats are busy again. They had a quick turnaround with just one day in between its game with Louisville before playing Georgia. Last Saturday's game vs. Tennessee was Kentucky's fourth in eight days. UK will follow the format of two games a week for the rest of the season.

Camp Cal concluded with classes back in session on Jan. 10.

#### Always Efficient

According to Ken Pomeroy's calculations on kenpom.com, UK's teams under John Calipari have consistently ranked among the most efficient teams in the country per possession.

Year	Offense (Rank)	Defense (Rank)	Overall
2018	113.4 (35)	94.2 (24)	21st
2017	119.1 (12)	91.4 (7)	4th
2016	120.4 (5)	98.0 (53)	6th
2015	119.3 (5)	86.5 (2)	1st
2014	117.6 (10)	96.9 (41)	11th
2013	108.8 (42)	99.1 (129)	42nd
2012	122.9 (2)	88.2 (9)	1st
2011	118.1 (7)	90.4 (15)	6th
2010	116.1 (15)	86.2 (6)	3rd
			numbers through Jan. 10

#### Efficiency is the Name of the Game

National analysts pointed to the Wildcats' shooting as a perceived weakness heading into the 2017-18 season. As it turns out, it may be a strength. Through 16 games, UK is shooting 48.6 percent from the floor, ranked 35th in the country (as of games played through Jan. 10). That number was only recently dented a bit after a 31.5 percent shooting night in a win over Georgia in the SEC lidlifter. Prior to the UGA game, UK ranked in the top 30 in the category.

Kentucky's shooting numbers were boosted by back-to-back 60-percent shooting performances vs. Fort Wayne and UIC. It was the first time a team in the John Calipari era shot 60 percent or better in back-to-back games. It was also the first time UK shot 60 percent or better in consecutive games since turning the trick against High Point and North Carolina in 2002. Kentucky utilized a 60.0-percent clip against Fort Wayne and then shot 66.7 percent against UIC. Both of those numbers rank among the top 10 all-time under Calipari. The output against UIC was the second highest in the Calipari era, trailing only a 67.7-percent mark against UIU-Brooklyn during the 2012-13 season.

UK is also making 36.5 percent of its shots from behind the 3-point line, the fourth-best mark during the Calipari era.

#### **Tall Order Facing These Cats**

John Calipari has said before that you can teach shooting, defense and effort, among other things, but you can't teach height and you can't teach length. This group of Wildcats has both.

The average wingspan of this Kentucky team is just over 6-foot-9. Take out walk-ons Jonny David and Dillon Pulliam and the average wingspan of the scholarship players increases to more than 6-10.

Seven players on the roster have a wingspan of 7 feet or more, making this is a potentially devastating shot-blocking team.

Just in terms of pure height, the Wildcats average better than 6-6 in height. According to kenpom.com, UK's average playing height of 78.8 inches is the fourth tallest in the country. Syracuse, San Jose State, and Duke are the only teams taller than the Cats. The Orange lead the country at 79.8.

#### **Three is Better Than Two**

Kentucky and UNLV went back and forth all season long last year for the claim of having the longest active streak of consecutive games with a made 3-pointer. Fittingly, both schools reached a historic milestone -- 1,000 straight games -- within a few hours of each other.

UK just beat out the Runnin' Rebels by mere hours, becoming the first school ever to hit a 3-pointer in 1,000 straight games with a trey at Alabama on Feb. 11, 2017. Malik Monk, UK's leader in 3-point field goals last season, got the Wildcats to 1,000 straight games with a 3-pointer from the right wing with 15:26 to go in the first half. UNLV would match it later in the day.

Kentucky passed UNLV for the nation's longest active streak of consecutive games with a made 3-pointer in its final game of 2015-16. UK has now knocked down at least one 3-pointer in 1,029 consecutive games. UNLV has hit one in 1,022 straight, through games on Jan. 9.

The Cats' last game without a made 3-pointer came against Seton Hall on Nov. 26, 1988 a "three-point" loss in the Great Alaska Shootout. The streak began on Nov. 28, 1998, in an 89-71 win vs. California.

The Wildcats' record during the 1,029-game streak is 796-233.

#### Knowing When to Shoot the 3 is Important, Too

Kentucky is currently taking the fewest number of 3-point shots in the John Calipari era but is shooting it at one of the most efficent rates in Calipari's nine seaons.

As of games played on Jan. 10, Kentucky is attempting a 3-point shot on just 24.9 percent of its total field-goal attempts, far and away the lowest of the Calipari era. As a matter of fact, that's ranked 347th out of 351 teams in the country, according to KenPom.com.

On the flipside, when the Wildcats do hoist one from behind the arc, they're doing a good

#### UK's Record vs. AP Ranked Opponents and as an AP Ranked Opponent Under Coach Cal

														Op	opone	nt Ra	nk											
Kentucky (RK)	1	2	3	4	5	6	7	8	9	10	11	12	13	14	15	16	17	18	19	20	21	22	23	24	25	RV	NR	TOTAL
1	-	0-1	0-1	1-0	2-0	2-0	-	2-0	1-0	-	0-1	-	-	-	-	2-0	1-0	1-0	-	1-0	3-0	1-0	-	-	-	6-2	46-2	69-7
2	-	-	-	-	1-0	0-1	-	-	-	-	-	1-0	1-0	-	1-0	-	1-0	-	0-1	-	-	-	-	-	-	4-0	22-0	31-2
3	-	-	-	-	-	-	-	-	0-1	-	-	1-0	-	-	-	-	-	-	-	0-1	-	-	-	-	-	1-0	17-0	19-2
4	-	0-1	-	1-0	-	-	-	-	-	-	-	-	-	1-0	-	-	-	-	-	-	-	-	-	-	1-0	1-0	6-2	10-3
5	-	-	-	-	-	-	-	-	-	1-0	-	-	-	-	-	-	-	-	-	-	-	-	-	1-0	-	-	8-0	10-0
6	-	-	-	-	0-1	-	1-0	1-0	-	0-1	-	-	-	-	-	-	-	-	1-0	-	-	-	-	-	-	1-0	6-0	10-2
7	-	-	-	0-1	-	-	-	-	-	-	-	-	-	-	-	-	-	-	-	-	-	-	-	-	-	-	2-1	2-2
8	-	-	-	-	-	-	-	-	-	-	-	-	1-0	-	-	-	-	-	-	-	-	-	-	0-1	-	2-3	11-0	14-4
9	-	-	-	-	-	-	-	-	-	-	-	-	-	-	-	-	-	-	-	-	-	-	-	-	-	-	3-1	3-1
10	-	-	-	-	-	-	-	-	-	-	-	-	-	0-1	-	-	-	-	-	-	-	-	-	-	-	0-3	4-1	4-5
11	1-0	-	-	-	-	-	1-0	-	0-1	-	-	-	1-0	-	-	-	-	0-1	-	-	-	2-0	-	-	-	-	6-1	11-3
12	-	-	-	-	-	-	-	-	-	-	-	-	-	-	-	1-0	-	-	-	-	-	-	-	-	-	1-0	1-1	3-1
13	-	-	-	-	-	-	-	-	-	-	-	-	-	-	-	-	-	-	-	-	-	-	-	-	-	-	6-1	6-1
14	-	-	0-1	-	-	-	-	-	-	-	-	-	-	-	-	-	-	-	-	-	-	-	-	-	-	1-1	7-1	8-3
15	-	-	-	-	-	-	-	-	-	-	-	1-0	-	-	-	-	-	-	-	-	-	-	-	-	-	1-0	3-0	5-0
16	-	-	-	-	-	-	-	-	-	-	-	-	-	-	-	-	1-0	-	-	-	-	-	-	-	-	1-0	4-1	6-1
17	-	-	-	-	-	-	-	-	-	-	-	-	-	-	-	-	-	-	-	-	-	-	1-1	-	-	-	3-2	4-3
18	-	-	-	-	-	-	-	-	-	-	-	-	-	-	-	-	-	-	-	-	-	-	0-1	-	-	1-0	4-0	5-1
19	-	-	-	1-0	-	-	-	-	-	-	-	-	-	-	-	-	-	-	-	-	-	-	-	-	-	-	1-0	2-0
20	-	-	-	0-1	-	-	-	-	-	-	-	-	-	-	-	-	-	-	-	-	1-0	-	-	-	-	-	3-1	4-2
21	-	-	-	-	-	-	-	-	-	-	-	-	-	-	-	-	-	-	-	-	-	-	-	-	-	1-0	-	1-0
22	-	-	-	-	-	-	-	-	-	-	-	-	1-0	-	-	-	-	-	-	-	-	-	-	-	-	1-0	5-1	7-1
23	-	-	-	-	-	-	-	-	-	-	-	-	-	-	-	-	-	-	-	-	-	-	-	-	-	-	2-0	2-0
24	-	-	-	-	-	-	-	-	-	-	-	-	-	-	-	-	-	-	-	-	-	-	-	-	-	-	-	-
25	0-1	-	-	-	-	-	0-1	-	-	-	-	-	-	-	-	-	-	-	-	-	-	-	-	-	-	-	1-1	1-3
RV	0-1	1-0	-	-	1-0	-	1-0	-	-	-	-	1-0	-	-	-	-	-	0-1	-	-	-	-	-	-	-	-	3-0	7-2
NR	-	-	-	0-1	-	-	-	-	-	-	1-0	-	-	-	-	1-0	-	-	-	-	-	-	-	-	-	-	-	2-1
TOTAL	1-2	1-2	0-2	3-3	4-1	2-1	3-1	3-0	1-2	1-1	1-1	4-0	4-0	1-1	1-0	4-0	3-0	1-2	1-1	1-1	4-0	3-0	1-2	1-1	1-0	-	Total Total	246-50 50-24

@KentuckvMBB

## NOTES

job making them at a 36.5-percent rate. Kentucky's 2-point scoring production of 58.7 percent is the sixth-highest mark in the country, according to KenPom.com.

UK's program record low for percentage of 3-point attempts is 13.7 percent in 1987-88, just the second year of existence for the 3-point shot. Only one other team (1988-89) had a rate less than 20 percent at 16.9 percent.

Kentucky's current rate is the lowest since Kentucky attempted a 3-pointer on 27.2 percent of its attempts during the 1995-96 season. That same team holds the program record for the best 3-point field-goal percent with a 39.7 rate.

Here's a look at UK's percentages of 3-point attempts and 3-point field-goal percentages in the Calipari era:

Year	Pct. of FG Attempts that were 3-pointers	3-Point FG Pct.
2009-10:	.313	.331 (lowest)
2010-11:	.324 (highest)	.397 (highest)
2011-12:	.265	.378
2012-13:	.293	.346
2013-14:	.276	.332
2014-15:	.271	.349
2015-16:	.310	.366
2016-17:	.316	.353
2017-18:	.249 (lowest)	.365

#### **Cats Deliver the Knockout Punch**

UK is 223-4 (.982) in the John Calipari era when leading by at least 10 points at any time in the contest.

Two of those four losses (a 21-point lead at Tennessee and a 12-point lead at Auburn) came during the 2015-16 campaign. Two other losses came during the 2012-13 season when UK gave up an 11-point first-half lead and lost 59-55 at Alabama and vs. Kansas in 2016-17 when the Wildcats failed to capitalize on a 12-point first-half lead. The loss to Kansas was the first and only to a nonconference opponent when leading by 10 or more in the Calipari era.

Perhaps most impressive of all is that 71.4 percent of games Calipari has coached in at Kentucky have produced 10-point leads at some point during the game for UK. The Wildcats have led by 10 points or more in a whopping 85.1 percent of Calipari's 262 career wins at Kentucky.

#### **Big-Game Cal, Cats**

John Calipari's teams aren't just good against the best teams in the country, they're great. Not only does Kentucky have a 50-24 record (.676) vs. Associated Press Top 25 teams, UK is 5-3 when both teams are ranked in the AP top five under Calipari.

All-time, Calipari is 11-7 when both teams are ranked in the AP top five. When both teams are ranked in the AP Top 25, Calipari's all-time record is 75-48, including a 44-20 mark at Kentucky. When both are ranked in the top 10 he has a 24-15 record, including 13-8 at UK.

#### Taking Care of Business

Kentucky's 50-24 record vs. opponents ranked in the Associated Press Top 25 in John Calipari's tenure is impressive, but the Wildcats' ability to beat all-comers can't be overlooked. Under Calipari, UK is 212-32 vs. unranked competition, an .869 winning percentage.

The Wildcats' loss to UCLA was their first since dropping a road game at Tennessee during the 2016-17 season.

#### Hold Them to 55

Defense has always been a recipe for success for the Wildcats under John Calipari. The special ingredient: 55 points. UK is a perfect 63-0 under Calipari when holding the opponent to 55 points or fewer. The Wildcats are 150-5 under Calipari when limiting the opponent to 63 points or less.

#### **Best in the Bluegrass**

Kentucky has been dominant against teams in the state under John Calipari. UK is 16-2 against in-state foes with Calipari at the helm.

The mark also includes an 9-2 mark vs. Louisville. Two of the victories over the Cardinals came in postseason play. UK had its four-game winning streak snapped in 2016-17 but has won all five meetings played in Rupp Arena, including a 29-point blowout this season, the third-biggest margin of victory in the history of the series. Louisville's two wins have come by a combined six points.

Here's a list of the meetings between the state's two premier programs since Cal took over at UK:

- Jan. 2, 2010 UK won 71-62 at Rupp Arena
- Dec. 31, 2010 UK won 78-63 at KFC YUM! Center
- Dec. 31, 2011 UK won 69-62 at Rupp Arena
- March 31, 2012 UK won 69-61 at the Superdome (NCAA Final Four in New Orleans)
- Dec. 29, 2012 Louisville won 80-77 at KFC YUM! Center
- Dec. 28, 2013 UK won 73-66 at Rupp Arena
- March 28, 2014 UK won 74-69 at Lucas Oil Stadium (NCAA Sweet 16 in Indianapolis)
- Dec. 27, 2014 UK won 58-50 at KFC YUM! Center
- Dec. 26, 2015 UK won 75-73 at Rupp Arena
- Dec. 21, 2016 Louisville won 73-70 at KFC YUM! Center
- Dec. 29, 2017 UK won 90-61 at Rupp Arena

#### Recruit and Reload

With everything the Wildcats lost last season to the professional ranks and graduation, UK reloaded with a historic recruiting class.

The Recruiting Services Consensus Index, which tallies major recruiting rankings and plugs them into a formula to calculate a consensus ranking, not only rated UK's 2017 class the best of the season – it measures this group as the best ever.

With 582 points in its recruiting calculations, this 2017 Kentucky group beat out another Wildcat class – the 2013 haul – to claim the title as the best recruiting class ever. That 2013 group had 557 points and consisted of Julius Randle, Andrew Harrison, Aaron Harrison, Dakari Johnson, James Young, Marcus Lee and Derek Willis. The RSCI rankings began in 1998.

The 2017 class consists of Kevin Knox (No. 10), Jarred Vanderbilt (No. 13), PJ Washington (No. 14), Nick Richards (No. 18), Quade Green (No. 23), Shai Gilgeous-Alexander (No. 30), Hamidou Diallo (No. 46) and Jemarl Baker (No. 72).

The RSCI includes individual player rankings from all of the major recruiting services, which this season featured Rivals, Scout, 247Sports and longtime recruiting analyst Van Coleman. The RSCI formula uses each of those services' rankings (only the top 100) players to assign a point value to each recruit. Using the point totals for all the five major services, it then adds the totals for all players in a class for the team's final score.

If all five RSCI sources had counted Diallo with the 2017 class, the Wildcats' score would have been closer to 630, according to the site.

UK has ranked No. 1 in the RSCI in seven of Calipari's nine classes at Kentucky.

#### Keep a Watchful Eye on the Cats

Stocked full of some of the nation's top talent, a handful of Wildcats are on a number of national preseason watch lists:

Hamidou Diallo - Naismith Trophy, Oscar Robertson Trophy, John R. Wooden Award, Jerry West Award

 Kevin Knox - Naismith Trophy, Oscar Robertson Trophy, John R. Wooden Award, Julius Erving Award, Lute Olson Award Midseason

- Nick Richards Kareem Abdul-Jabbar Award
- PJ Washington Karl Malone Award

#### **UK Starts Season in Top Five**

Despite losing nearly 93 percent of its scoring and almost 77 percent of its rebounding from a season ago, Kentucky began the season in the top five of both major polls. The Wildcats were No. 4 in the USA Today Coaches Poll and No. 5 in the Associated Press Top 25 to start the year.

It's the ninth consecutive season under head coach John Calipari that Kentucky began the season ranked among the top 25 teams in the country in both polls. As a matter of fact, the Wildcats have been ranked in the preseason top five in both polls in eight of Calipari's nine seasons, including seven straight.

#### Two Wildcats Selected to Preseason All-SEC Teams

Two players were selected to the preseason All-SEC squads. Freshman Hamidou Diallo was picked to the first team by the league's media and the second team by the coaches, while classmate Kevin Knox was tabbed to the second team by the media and the first team by the head coaches.

Conference play opens Dec. 30 and the 2018 SEC Tournament is set to begin March 7 at the Scottrade Center in St. Louis.

#### Wildcats Banged Up

It felt like the Wildcats dealt with a season's worth of injuries before the regular season even began. Three Wildcats -- Jarred Vanderbilt, Jemarl Baker and Tai Wynyard -- all dealt with various ailments before the first regular-season game.

It was announced at the end of September that Vanderbilt would be out until at least January after suffering an injury to his left foot. After consulting with his family and medical personnel, Vanderbilt decided to delay surgery and re-evaluate his injury. He's currently undergoing individual workouts but no timetable has been set for his return.

Baker underwent left knee surgery on Oct. 27 and is expected to miss three months. He has started to work out recently.

And now the injuries have started to mount in season.

After missing UK's first exhibition game vs. Thomas More College with a facial injury, Wynyard has missed three of the last six games with a back injury. Sacha Killeya-Jones sat out the Monmouth game with a sprained ankle and now Quade Green is dealing with a back strain that kept him out of the Texas A&M game.

#### **A Winning Institution**

Both the UK men's and women's basketball teams posted an eighth straight 20-win season in 2016-17. Kentucky is one of just three institutions (Duke and BYU) in the NCAA that have seen both their men's and women's basketball programs tally 20 or more wins in each of the last eight seasons.

#### International Cats

The Wildcats were well represented in international basketball this summer.

Hamidou Diallo, PJ Washington, Tai Wynyard and John Calipari all were part of the 2017 FIBA World Cup in Cairo. Sacha Killeya-Jones and Brad Calipari also traveled abroad this summer to play basketball.

Diallo and Washington, coached by John Calipari, captured a bronze medal for Team USA, while Wynyard was the star for the New Zealand Junior Tall Blacks.

Washington led Team USA in scoring at 12.9 points per game and added 5.1 rebounds



Points	Per Poss	ession
Game	Off. PPP	Def. PPP
UTAH VALLEY	1.03	0.89
VERMONT	1.09	1.03
vs. Kansas	0.87	0.93
ETSU	1.07	0.84
TROY	0.99	0.87
FORT WAYNE	1.23	0.96
UIC	1.32	0.90
HARVARD	1.08	0.96
vs. Monmouth	1.19	0.97
VIRGINIA TECH	1.22	1.13
vs. UCLA	1.04	1.15
LOUISVILLE	1.22	0.82
GEORGIA	0.97	0.90
at LSU	1.04	1.00
at Tennessee	0.97	1.13
TEXAS A&M	1.14	1.12
at Vanderbilt		
at South Carolina		
FLORIDA		
MISSISSIPPI STATE		
at West Virginia		
VANDERBILT		
at Missouri		
TENNESSEE		
at Texas A&M		
at Auburn		
ALABAMA		
at Arkansas		
MISSOURI		
OLE MISS		
at Florida		

#### **Overall**

Kentucky offensive high - 1.32 vs. UIC Kentucky offensive low - 0.87 vs. Kansas Kentucky SEC offensive high - 1.14 vs. Texas A&M Kentucky SEC offensive low - 0.97 vs. Georgia, at Tennessee Kentucky postseason high -Kentucky postseason low -

Opponent offensive high - 1.15 vs. UCLA Opponent offensive low - 0.82 vs. Louisville Opponent SEC offensive high - 1.1s vs. Texas A&M Opponent SEC offensive low - 0.90 vs. Georgia Opponent postseason high -Opponent postseason low - and 2.2 assists. Diallo contributed 10.9 points, 3.9 rebounds, 2.3 assists and 1.1 steals per game. Wynyard led the Junior Tall Blacks in scoring at 14.3 points per game and rebounding with 9.3 boards per outing.

Kevin Knox made the final 16 cuts for Team USA before the roster was trimmed to 12, but he pulled his name from contention after suffering a minor hamstring injury. Shai Gilgeous-Alexander declined an invite to join the Canadian national team for its training camp.

Meanwhile, Killeya-Jones attended Great Britain's national training camp in August to compete for a spot on Great Britain's FIBA EuroBasket 2017 team, while Brad Calipari went on an international basketball trip with Global Sports Academy to Croatia. He averaged 14.3 points, 6.5 assists and 3.3 rebounds in four games.

#### Calipari Inks Three for 2018 During Fall Signing Period

In what's become somewhat of a fall tradition in college basketball and a celebration of riches in the Big Blue Nation, the Kentucky men's basketball team has begun building one of the strongest recruiting classes in the country, signing three of the nation's top players during the early fall signing period. Highly rated prospects Tyler Herro, Keldon Johnson and Immanuel Quickley have all inked national letters of intent with UK.

All three players are consensus four- or five-star prospects and all are ranked in the top 50 by the major national recruiting services. Although it's still early in the recruiting process with a number of dominoes still to fall, national analysts once again believe UK's class will be one of the top hauls for 2018.

In every season in the John Calipari era, the Wildcats have signed a top-three recruiting class according to the Recruiting Services Consensus Index, which tallies major recruiting rankings and plugs them into a formula to calculate a consensus ranking.

• Tyler Herro - At 6-foot-5, Herro has length, and now listed at 195 pounds by 247Sports, he's quickly adding muscle to his frame. The shooting guard out of Whitnall High School in Greenfield, Wisconsin, averaged 23.9 points and shot 39 percent from 3-point range in his junior season in high school. The top-ranked player out of Wisconsin, Herro is considered one of the top shooting guards in the 2018 class. A consensus four-star recruit, Herro is ranked as high as No. 27 in ESPN's rankings, No. 38 by Rivals and No. 40 by 247Sports. Herro was one of 54 players selected for the USA Basketball Junior National Team minicamp in October. He also averaged 14.8 points, 5.9 rebounds and 3.1 assists per game on the Nike circuit this past summer, shooting 36 percent from 3-point range

Keldon Johnson - A 6-6 shooting guard out of Oak Hill Academy in Mouth of Wilson, Virginia, Johnson is a consensus five-star player and one of the best in the class of 2018. A native of South Hill, Virginia, he previously played for Huntington Prep in Huntington, West Virginia, before transferring to Oak Hill for the 2017-18 season. Johnson is ranked as high as the No. 7 overall prospect by ESPN, including third at his position. 247Sports ranks him as the nation's No. 11 overall player, while Rivals has him at No. 18. He led his Boo Williams (Va.) AAU team to the semifinals of the Peach Jam after averaging 20.7 points, 8.5 rebounds and 3.1 assists during the Nike regular season. Johnson took home MVP honors at the NBPA Top 100 Camp in June. Like Herro, Johnson was one of 54 players selected for the USA Basketball Junior National Team minicamp in October
Immanuel Quickley - A 6-4 guard out of the John Carroll School in Bel Air, Maryland, Quickley is a consensus five-star prospect. Considered a consensus top-three player at his position, he's ranked as high as No. 10 by Rivals, No. 12 by ESPN and No. 13 by 247Sports. In his junior season at John Carroll, Quickley averaged 23.7 points and 7.2 assists. He scored 30 or more in five games, 20 or more in 14 games and finished with eight double-doubles. He also averaged 25.7 points, 4.7 rebounds and shot 42.1 percent from 3-point range in the Adidas Summer Championships in July. Quickley was a member of the 2017 USA Men's U19 World Cup Team that competed in Cairo. Playing under Calipari, Quickley averaged 6.7 points and 2.4 assists in 18.3 minutes per game. He was named the Baltimore Sun Metro Player of the Year in 2016

#### UK Tops Nation with 27 Players on NBA Opening-Day Rosters

Kentucky's unprecedented success with helping players reach the NBA has surpassed a new level of extreme. At the start of the 2017-18 NBA season, a whopping 27 players on NBA opening-day rosters played and finished their college basketball careers at the University of Kentucky, the nation's most prolific NBA player-producing program in the country. UK's 27 players are once again far and away the most of any college basketball program. Duke was second with 20 former players and North Carolina and Kansas each have 16 on opening-day rosters.

Of the 489 players in the NBA to start the 2017-18 season, more than 5.5 percent played and finished their college basketball careers at UK. Seven NBA teams feature multiple Wildcats.

All told, UK's 27 players are represented on 15 of the league's 30 teams. Of the 27 Wildcats on an opening-day NBA roster, head coach John Calipari has coached 25 of them. With Tyreke Evans (Memphis Grizzlies) and Derrick Rose (Cleveland Cavaliers), who played for Calipari at Memphis, Calipari has coached 27 players on 2017-18 opening-day rosters, the most of any coach.

The Wildcats also have a handful of players on the doorstep of the league in the NBA G-League, including Aaron Harrison, Mychal Mulder, Marquis Teague, Derek Willis and James Young, and several others playing professionally internationally.

Kentucky has experienced unprecedented success at putting players in the NBA under Calipari. In the eight seasons of the Calipari era, 31 players have been selected in the NBA Draft, more than any other school. Included in the recent run are 24 first-round picks, three No. 1 overall selections (Anthony Davis, Karl-Anthony Towns and John Wall), seven top-five picks and 17 lottery selections.

Using figures compiled by basketball-reference.com and spotrac.com, Calipari-coached players only (which includes Rose and Evans but not Jodie Meeks or Rajon Rondo) have amassed nearly \$1.5 billion in career NBA contracts (\$1.455 billion). In the eight seasons Calipari has been the head coach at Kentucky, his players have totaled more than \$1.09 billion in NBA contracts. In just the 2017-18 season alone, UK players are slated to make more than \$178 million. Calipari-coached players only (which

includes Rose and Evans but not Meeks or Rondo) will make more than \$177 million.

UK's growing NBA contingent is already off to a fast start to the 2017-18 season:

• According to Basketball Reference, Davis is the only player since 1983-84 to post 95-plus points and 50-plus rebounds in the first three games of a season

• DeMarcus Cousins returned to Sacramento, his former team, for the first time by recording 41 points, 23 rebounds and six assists. It was the first time a player scored at least 40 points, grabbed at least 20 rebounds and dished out at least five assists since Chris Webber did it on Jan. 5, 2001. According to NBA.com/stats, he iwasthe first player with at least 40 points, at least 20 rebounds and at least six assists on 50-percent shooting since Bob McAdoo did it on Jan. 15, 1976

• Malik Monk became the first Charlotte rookie to score 25 or more points in a game since Michael Kidd-Gilchrist in December of 2012 when he netted 25 on Nov. 1

• In November, Devin Booker became the fourth-youngest player in league history to reach 3,000 points behind LeBron James, Kevin Durant and Carmelo Anthony

• Towns recorded his 122th double-double of his career in his 175th career game. According to Timberwolves public relations, in the past 35 years, only Shaquille O'Neal, Tim Duncan and David Robinson have recorded more double-doubles in their first 175 games

• On Nov. 21, Davis recorded his 16th 35-point, 15-rebound game. According to Basketball Reference, the only other player since 1983 who recorded more than 10 before turning 25 was Shaquille O'Neal, who had 27. As of Dec. 6, Davis and Cousins had more combined 35-point, 15-rebound games than the rest of the league combined since 2012-13



## NOTES

Young, playing in the NBA G-League, recorded back-to-back 40-point games in November
With 29 points on Nov. 22, Davis passed Chris Paul to become the Pelicans' second all-time leading scorer. He's behind only David West

• Cousins (Oct. 30), Towns (Nov. 20) and Davis (Nov. 27) have all won NBA Player of the Week

Cousins became the first player this season to record 500 points and 250 rebounds
On Nov. 28, Towns recorded his 27th career game with at least 20 points and 15 re-

bounds. According to ESPN Stats & Info, only Davis has more since 2015-16

• Booker scored 46 points in a win over The Philadelphia 76ers on Dec. 4 for his 10th 30-point game of the season. Only LeBron James reached 10 30-point games faster than Booker in 2017-18

• Cousins recorded 40 points and 22 rebounds on Dec. 6 vs. Denver. According to NBA. com/stats, he's the first player with multiple 40-point, 20-rebound games in a season since Patrick Ewing had two such games in 1989-90. Add in his four blocks that game and he became the first player to record 40 points, 20 rebounds and four blocks in a game since Hakeem Olajuwon in March 1989

• With Rondo's triple-double on Dec. 11, Rondo and Cousins marked the first time in Pelicans franchise history teammates posted triple-doubles in the same season

• Enes Kanter became the fifth player and first since Bob Lanier in 1971 to have at least 30 points and 20 rebounds in a game on Christmas Day when he had 31 points and 22 boards vs. the 76ers

• Rondo set a Pelicans franchise record with 25 assists on Dec. 27 in a win over the Nets. He became the first player with 25 assists in an NBA game since Jason Kidd (1996), according to NBA.com/stats. He's one of only seven players to ever dish out 25 or more assists and the only player to do it in 30 minutes or less of action, according to ESPN Stats & Info.

#### Success Rate

The Wildcats received an NCAA award in the spring of 2017 for placing in the top 10 percent of all men's basketball teams in the country in the NCAA's annual Academic Progress Rate. UK scored a perfect 1,000.

It's the third straight year the men's basketball team received the award and the fourth time since 2009.

The APR provides a real-time look at a team's academic success by the progress of each student-athlete on scholarship. The APR measures academic eligibility, retention and graduation. The scores are a four-year composite, covering the 2012-13 through 2015-16 school years.

Every Division I sports team across the nation calculates its APR each academic year, similar to a report card. Scholarship student-athletes each semester earn one point for remaining eligible and one point for staying in school or graduating.

UK has received a perfect 1,000 mark in each of the last four single-year APR rates.

The NCAA cut score to compete in the 2016-17 postseason is a 930 four-year APR. Teams scoring below 930 can face consequences intended to direct additional focus on academics. Those penalties can include practice restrictions and playing-season reductions.

#### Wall Inducted into UK Athletics Hall of Fame

John Wall was inducted into the UK Athletics Hall of Fame as a member of the 2017 class in September.

Wall was the first national player of the year in program history as winner of the Adolph Rupp Trophy. He was named 2010 USBWA National Freshman of the Year, a Consensus First Team All-American, 2010 SEC Player of the Year by Associated Press and SEC Coaches, SEC Freshman of the Year by the AP, First Team All-SEC and SEC Tournament MVP.

Wall led UK to a No. 1 national ranking, SEC regular-season championship and the SEC Tournament championship. He set the single-season assists record with 241 assists (broken in 2016 by Tyler Ulis) and averaged 16.6 points and 6.5 assists. He was the first No. 1 overall NBA Draft pick in UK history. A four-time NBA All-Star through his first seven seasons, he has averaged double-figure scoring every season. Wall was tabbed to the All-NBA Third Team in 2017. He is the Washington franchise career leader in assists and steals.

#### 2017-18 Lineup Comparison

A breakdown of Kentucky's most used lineups, including a breakdown of each lineup's +/- statistics:

Most Frequent Lineups	Total Minutes	Points For	<b>Points Against</b>	+/-	+/- per 40 min.
Diallo, Richards, Knox, Washington, Green	80:04	167	155	+12	+6.00
Diallo, Richards, Knox, Gilgeous-Alexander, Washington	42:39	90	73	+17	+15.94
Diallo, Knox, Gilgeous-Alexander, Gabriel, Killeya-Jones	37:44	83	55	+28	+29.68
Diallo, Knox, Gilgeous-Alexander, Washington, Gabriel	36:58	76	60	+16	+17.31
Knox, Gilgeous-Alexander, Gabriel, Green, Killeya-Jones	32:49	48	63	-15	-18.28
Knox, Gilgeous-Alexander, Washington, Gabriel, Green	31:09	68	55	+13	+16.69
Diallo, Richards, Knox, Gilgeous-Alexander, Gabriel	30:35	64	46	+18	+23.54
Diallo, Knox, Gilgeous-Alexander, Washington, Killeya-Jones	28:52	49	44	+5	+6.93
Richards, Knox, Gilgeous-Alexander, Washington, Green	27:01	45	52	-7	-10.36
Knox, Gilgeous-Alexander, Washington, Green, Killeya-Jones	22:10	58	36	+22	+39:70



## **KENTUCKY BY THE NUMBERS**

Date	Opponent	Result	Points	Rebounds	Blocks	Steals	Assists
N.10	[-/-] UTAH VALLEY	W, 73-63	Diallo - 18^	Gabriel - 13^	Two with 3	Two with 4^	Two with 4
N.12	[-/-] VERMONT	W, 73-69	Washington - 17^	Washington - 10 <sup>^</sup>	Four with 1^	GAlexander - 2^	Green - 4
N.14	[4/3] Kansas <sup>2</sup>	L, 65-61	Knox - 20^	Two with 9^	Washington - 4 <sup>^</sup>	GAlexander - 3^	Diallo - 4
N.17	[-/-] ETSU <sup>3</sup>	W, 78-61	Green - 21^	Knox - 10^	Killeya-Jones - 3^	Two with 2	GAlexander - 6^
N.20	[-/-] TROY <sup>3</sup>	W, 70-62	Knox - 17^	Diallo - 10^	Gabriel - 2	Three with 1^	Washington - 4 <sup>^</sup>
N.22	[-/-] FORT WAYNE <sup>3</sup>	W, 86-67	Richards - 25^	Richards - 15^	Richards - 2^	GAlexander - 4^	Green - 5
N.26	[-/-] UIC⁴	W, 107-73	Knox - 25^	Green - 6	Richards - 3^	GAlexander - 2^	GAlexander - 6^
D.2	[-/-] HARVARD	W, 79-70	Knox - 20	Two with 7^	Richards - 3 <sup>^</sup>	Gabriel - 3^	Green - 5^
D.9	[-/-] Monmouth⁴	W, 93-76	Diallo - 23^	Richards - 8^	Washington - 4 <sup>^</sup>	Two with 2	GAlexander - 9^
D.16	[RV/RV] VIRGINIA TECH	W, 93-86	Knox - 21^	Gabriel - 9	Richards - 3^	Diallo - 3^	Two with 5
D.23	[-/-] UCLA⁵	L, 83-75	Diallo - 18	Two with 6	Three with 1	Three with 2	GAlexander - 5
D.29	[RV/RV] LOUISVILLE	W, 90-61	GAlexander - 24^	Three with 7	Two with 2^	GAlexander - 3^	Green - 5^
D.31	[-/-] GEORGIA*	W, 66-61	G Alexander - 21^	Two with 10^	Two with 2^	GAlexander - 3^	GAlexander - 4^
J.3	[-/-] at LSU*	W, 74-71	Two with 18	Knox - 11^	Washington - 2 <sup>^</sup>	Gabriel - 3^	GAlexander - 4^
J.6	[23/22] at Tennessee*	L, 76-65	Green - 14	Richards - 8	Washington - 2 <sup>^</sup>	Washington - 3	GAlexander - 6^
J.9	[RV/RV] TEXAS A&M*	W, 74-73	Diallo - 18	GAlexander - 7	GAlexander - 2^	Washington - 2 <sup>^</sup>	GAlexander - 5
J.13	[-/-] at Vanderbilt*						
J.16	[-/-] at South Carolina*						
J.20	[-/-] FLORIDA*						
J.23	[-/-] MISSISSIPPI STATE*						
J.27	[-/-] at West Virginia <sup>6</sup>						
J.30	[-/-] VANDERBILT*						
F.3	[-/-] at Missouri*						
F.6	[-/-] TENNESSEE*						
F.10	[-/-] at Texas A&M*						
F.14	[-/-] at Auburn*						
F.17	[-/-] ALABAMA*						
F.20	[-/-] at Arkansas*						
F.24	[-/-] MISSOURI*						
F.28	[-/-] OLE MISS*						
M.3	[-/-] at Florida*						
All gam	es in <b>BOLD CAPS</b> ; Exhibition games in	italics: *SEC	Times Led	Times Led	Times Led	Times Led	Times Led
•	game leader	itunes, see	Times Lea			Times Lea	
	ucky Cares Classic (Rupp Arena)		Knox - 5	Richards - 6 Gabriel - 5	Richards - 7	GAlexander - 9	GAlexander - 9
	mpions Classic (United Center   Chicag lph Rupp Classic (Rupp Arena)	go)	Diallo - 4 GAlexander - 3	Knox - 4	Washington - 7 Gabriel - 5	Diallo - 3 Gabriel - 3	Green - 5 Washington - 2
	Sports Classic (Madison Square Garde	n   New York)	Green - 2	Diallo - 2	GAlexander - 3	Knox - 3	Diallo - 1
	Sports Classic (Smoothie King Center		Washington - 2	Washington - 2 GAlexander - 1	Diallo - 1	Killeya-Jones - 2	Knox - 1
6 - Big 1	12/SEC Challenge (WVU Coliseum   M		Richards - 1	Green - 1	Killeya-Jones - 1	Washington - 2	
W.Va.)			1	Killeya-Jones - 1		Wynyard - 1	1

#### Wins vs. Losses

Decult	FC9/		2 Dt FC%		FT9/	DDC	ADC	TODC	BBC	SDC.	DDC	
Result	FG%	Opp. FG%	3-Pt. FG%	Opp 3-Pt. FG%	FT%	RPG	APG	TOPG	BPG	SPG	PPG	Opp PPG
Wins	.498	.408	.383	.285	.685	39.3	15.2	13.8	5.3	6.4	81.2	68.7
Losses	.434	.424	.302	.350	.660	35.0	14.0	16.0	5.7	7.3	67.0	74.7

#### **Comparing the Calipari Era**

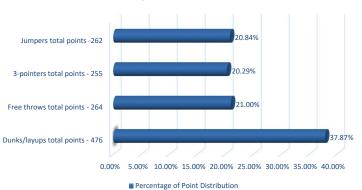
A look at statistics through 16 games throughout the John Calipari era ... Year FG% Opp. FG% 3-Pt. FG% FT% RPG Assists TOs. Blocks Steals Points PPG Record 2017-18 .486 .411 .365 .682 38.5 240 227 86 105 1257 78.6 13-3 2016-17 .491 .403 .342 .697 41.8 290 170 99 109 1500 93.8 14-2 2015-16 .476 .411 .319 .655 39.1 218 210 86 103 1244 77.8 13-3 .345 2014-15 .456 .310 .681 42.4 261 183 132 125 1224 76.5 16-0 2013-14 .476 .389 .305 .659 44.2 200 206 110 67 1292 80.8 12-4 2012-13 .485 .386 .358 .646 38.7 250 205 121 119 1236 77.2 11-5 2011-12 .491 .350 .368 .710 41.8 228 219 149 107 1294 80.9 15-1 2010-11 .469 .386 .407 40.2 179 109 1278 .692 221 91 79.9 13-3 2009-10 .498 .383 .391 .686 41.7 265 246 117 120 1318 82.4 16-0

# **MISCELLANEOUS STATS**

							Team	Leade	rs					
		GAN	1E LEAD	ERS			GAMES V	VITH						
No.	NAME	PTS.	REBS.	BLKS.	Assts.	STLS.	10+ PTS	20+ PTS	10+Rebs	3+Assts	3+Blks	3+Stls	3+3s	DOUBLE-DOUBLE
0	Quade Green	2 (2)	1 (1)	-	5 (5)	-	9 (9)	1 (1)	-	10 (10)	-	-	3 (3)	-
1	Sacha Killeya-Jones	-	1 (1)	1 (4)	-	2 (2)	- (1)	-	-	1(1)	2 (2)	-	-	-
2	Jarred Vanderbilt	-	-	-	-	-	-	-	-	-	-	-	-	-
3	Hamidou Diallo	4 (4)	2 (2)	1(1)	1 (1)	3 (3)	11 (11)	2 (2)	2 (2)	5 (5)	-	1(1)	1 (1)	1 (1)
4	Nick Richards	1 (1)	6 (6)	7 (7)	-	- ` `	4 (4)	1 (1)	1 (1)		4 (4)	- (-)	-	1(1) -
5	Kevin Knox	5 (5)	4 (4)	-	1 (1)	3 (3)	12 (12)	4 (4)	2 (2)	6 (6)	-	1(1)	2 (2)	2 (2)
10	Jonny David	-	-	-	-	-		-	-	-	-	-	-	-
12	Brad Calipari	-	-	- (1)	-	-	-	-	-	-	-	-	-	-
13	Jemarl Baker	-	-	-	-	-	-	-	-	-	-	-	-	-
14	Tai Wynyard	-	-	-	-	1 (1)	-	-	-	-	-	-	-	-
22	Shai Gilgeous-Alexander	3 (3)	1 (1)	3 (3)	9 (9)	9 (9)	10 (10)	2 (2)	-	14 (14)	-	5 (5)	-	-
25	PJ Washington	2 (2)	2 (2)	7 (7)	2 (2)	2 (2)	9 (9)	1(1)	1 (1)	6 (6)	2 (2)	1(1)	-	1 (1)
30	Dillon Pulliam	-	-	-	-	-		-	-	-	-	-	-	-
32	Wenyen Gabriel	- (1)	5 (13)	5 (16)	-	3 (5)	3 (10)	- (1)	3 (5)	- (2)	2 (5)	2 (3)	2 (5)	- (1)
									Career	Total in (Pa	rentheses	)		

		Start	ing Line	eups				Ken	tucky's R	lecord When		
Guard	Guard	G/F	Forward	Forward	Games	W-L	KENTUCKY RECORD	ALL	SEC	KENTUCKY RECORD	ALL	SEC
Green	Diallo	Knox	Washington	Richards	13	10-3	Leading at halftime:	9-1	1-1	On CBS:	1-1	0-0
G.Alexander		Knox	Washington		3	3-0	Tied at the half:	0-1	0-0	On ESPN/ESPN2/ESPNU:	6-1	2-0
							Trailing at halftime:	4-1	2-0	On Fox Sports1:	0-0	0-0
							Shoot > 50%:	6-0	2-0	On SEC Network/(+):	6-1	1-1
							Shoot < 50%:	7-3	1-1	On FSN:	0-0	0-0
							Shoot higher % than opp.:	10-1	2-1	vs. SEC at Home:	2-0	2-0
							Shoot lower % than opp.:	3-2	1-0	vs. SEC on Road:	1-1	1-1
Starter		Games S	tarted	Wins	Losses		Opp. shoot worse than 50%:	11-3	2-1	Games vs. AP ranked opp.:	0-2	0-1
Diallo		Games a	16	13	3		Opp. shoot 50% or higher:	2-0	1-0	Games following a loss:	3-0	1-0
					-		Score less than 60 points:	0-0	0-0	Games following a win:	9-3	2-1
Knox			16	13	3		Score 60-69 points:	1-2	1-1	More points in the paint:	9-1	2-0
Richards			16	13	3		Score 70-79 points:	7-1	2-0	Fewer/Same points in the paint:	4-1	1-0
Washingt	on		16	13	3		Score 80-89 points:	1-0	0-0	More bench points than opp.:	7-3	2-1
Green			13	10	3		Score 90-99 points:	3-0	0-0	Fewer or same bench pts.:	6-0	1-0
	Al				-		Score 100+ points:	1-0	0-0	More 2nd-chance points:	7-0	0-0
Gligeous-	Alexander		3	3	0		Opp. score less than 60 pts.:	0-0	0-0	Fewer or same 2nd chance pts.:	6-3	3-1
	Stre	ake		Win-Lo		ainc	Opp. score 60-69 pts.:	7-1	1-0	More or same points off TOs:	11-1	3-1
	Stre	uks	A	win-LO	55 Mui	gins	Opp. score 70-79 pts.:	5-1	2-1	Fewer points off TOs:	2-1	0-0
				Margin Game	s Won Gam	es Lost	Opp. score 80-89 points:	1-1	0-0	On Monday:	1-0	0-0
Overall			Won 1	1 1			Opp. score 90-99 points:	0-0	0-0	On Tuesday:	1-0	1-0
Unranked A	P teams anyw teams anywhe	here	WOIL4				Opp. score 100+ points:	0-0	0-0	On Wednesday	2-0	1-0
Home	teams anywne	re	Lost 3 Won 16	2				12-0	3-0	On Thursday:	0-0	0-0
	nked teams		Won 1	3 1			Outrebounded opponent: Outrebounded by opponent:	12-0	0-1	On Friday:	3-0	0-0
	nranked teams		Won 57				Equal number of rebounds:	0-1	0-1		3-0	0-0
Home SEC	,			4 1	1			5-0	1-0	On Saturday:	3-2	1-0
Home nonce Home AP ra			Won 7 Won 3	5 1			Fewer turnovers than opp.:	2-1	1-0	On Sunday: In November	3-0 6-1	0-0
Home AP ur			Won 26				Same turnovers as opp.:	6-2				
	nked nonconfe		Lost 1	6			More turnovers than opp.:		1-1	In December	5-1	1-0
	nranked nonco	onference	Won 43	7 1			Make 8 or more 3-pointers:	2-0	0-0	In January	2-1	2-1
Road Road AP ran	kod tooms		LOSUI				Make 7 or fewer 3-pointers:	11-3	3-1	In February	0-0	0-0
	ranked teams		Won 5	B 1	1		Games decided by 5 or fewer:	4-1	3-0	In March	0-0	0-0
Road SEC			Lost 1	91			Overtime games:	0-0	0-0	In April	0-0	0-0
Road nonco			Lost 2									
Road AP ran Road AP uni			Lost 2 1 Won 5	10 1				How	<i>ı</i> the Cats	s are Scoring		
	iked nonconfe	rence		11	1							
	ranked noncor		Lost 4		-			Dawaa		test Distelle estimat		
Neutral			LUJUI	12				Percei	ntage of Po	int Distribution		
	ranked teams unranked team		Lost 2	13								
Neutral AP L	unranked team	15	LOSUI									
Active Cor	nsecutive M	ade Starts	1	14								
Hamidou Di	allo		16	15			Jumpers total points	262		20.84%		
Kevin Knox			16				Jumpers total points	-202				
Nick Richard PJ Washingt			16 16	16								
	us-Alexander			17 2						20.20%		
							3-pointers total points	255		20.29%		
	nsecutive M	ade Free Th		18								
Hamidou Di Nick Richard			3 1	19 1								
Jonny David			2				Free throws total points	264		21.00%		
Sacha Killey			2	20								
Tai M/upuare	4											

Nick Richards	3	19
Jonny David	2	20
Sacha Killeya-Jones	2	20
Tai Wynyard	2	21
Kevin Knox	1	
		22
Active Consecutive Gan	nes with a 3-Pointer	22
Active Consecutive Gar Wenyen Gabriel	nes with a 3-Pointer 8	22 23
	nes with a 3-Pointer 8 1	23
Wenyen Gabriel Quade Green Kevin Knox	nes with a 3-Pointer 8 1 1	
Wenyen Gabriel Quade Green	nes with a 3-Pointer 8 1 1 1 1	23



D	unk Tracker		Fast Fac	How UK Scored Its First Points					
Player	Dunks in 2017-18	Dunks in Career	Points Per Possession	1.092	Player	Dunk/Layup	Jumper	3PT	FT
PJ Washington	15	15	Def. Points Per Possession	0.976	Hamidou Diallo	6	1		
Nick Richards	14	14	Points Off Turnovers	18.8	Quade Green	1			
Hamidou Diallo	12	12	Second-Chance Points	12.0	S.Gilgeous-Alexander	1			
Sacha Killeya-Jones	5	9	Points in the Paint	36.6	Kevin Knox		2		
Kevin Knox	8	8	Fast Break Points	11.3	Nick Richards	4			
Wenven Gabriel	2	7	Bench Points	21.4	PJ Washingon				1
Shai Gilgeous-Alexander	5	5	Avg. Time of Possession	16.2					
Tai Wynyard	1	1	Turnover Percent	19.8					



#### INDIVIDUALS

#### SCORING

- Scored 25 points: Kevin Knox (25) vs. UIC, 11/26/17 Scored 30 points: De'Aaron Fox (39) vs. UCLA, 3/24/17 Scored 35 Points: De'Aaron Fox (39) vs. UCLA, 3/24/17 Scored 40 points: Malik Monk (47) vs. North Carolina, 12/17/16
- Scored 45 points: Malik Monk (47) vs. North Carolina, 12/17/16
- Scored 50 points: Jodie Meeks (54) at Tennessee, 1/13/09 Two players had 20 points: Kevin Knox (21), Hamidou Diallo (20), vs. Virginia Tech, 12/16/17
- Three players had 20 points: DeMarcus Cousins (27)/John Wall (21)/Patrick Patterson (20) vs. Sam Houston State, 11/19/09
- Two players had 30 points: Patrick Patterson (33) and Jodie Meeks (32) vs. Tennessee State, 12/22/08
- Scored 20 points in two straight games: Shai Gilgeous-Alexander (2) 12/29/17 - 12/31/17
- Scored 20 points in three straight games: Malik Monk (4) 11/23/16 12/3/16
- Scored 20 points in four straight games: Malik Monk (4) 11/23/16 12/3/16
- Scored 20 points in five straight games: Jamal Murray (12) 2/2/16 3/12/16
- Scored 20 points in six straight games: Jamal Jamal Murray (12) 2/2/16 - 3/12/16
- Scored 20 points in seven straight games: Jamal Murray (12) 2/2/16 - 3/12/16
- Scored 20 points in eight straight games: Jamal Murray (12) 2/2/16 - 3/12/16
- Scored 20 points in nine straight games: Jamal Murray (12) 2/2/16 3/12/16
- Scored 20 points in 10 straight games: Jamal Jamal Murray (12) 2/2/16 - 3/12/16
- Scored 20 points in 11 straight games: Jamal Jamal Murray (12) 2/2/16 - 3/12/16
- Scored 20 points in 12 straight games: Jamal Murray (12) 2/2/16 3/12/16
- Scored 20 points in 15 straight games: Dan Issel (18) 12/1/69 - 2/7/70
- Scored 25 points in three straight games: Tayshaun Prince (3) 3/11/01-3/17/01
- Scored 30 points in two straight games: Jodie Meeks vs. Appalachian State (46) 12/20/08; vs. Tennessee State (32) 12/22/08
- Scored 30 points in three straight games: Dan Issel (6) 2/14/70 3/2/70
- Scored in double figures in 10 straight games: De'Aaron Fox (12) 2/14/17-3/26/17
- Scored in double figures in 15 straight games: Malik Monk (30) 11/11/16-2/28/17
- Scored in double figures in 20 straight games: Malik Monk (30) 11/11/16-2/28/17
- Scored in double figures in 25 straight games: Malik Monk (30) 11/11/16-2/28/17
- (30) 11/11/16-2/28/17
- (34) 11/17/15 3/19/16
- Scored in double figures in 34 straight games: Jamal Murray (34) 11/17/15 - 3/19/16
- Scored in double figures in 35 straight games: Kenny Walker (36) 11/14/85 - 3/22/86
- Five players scored in double figures: Kevin Knox (25), Hamidou DIallo (19), PJ Washington (17), Shai Gilgeous-Alexander (14), Nick Richards (11) vs. UIC, 11/26/17
- Six players scored in double figures: Kevin Knox (25), Hamidou DIallo (19), PJ Washington (17), Shai Gilgeous-Alexander (14), Nick Richards (11) vs. UIC, 11/26/17
- Seven players scored in double figures: Randolph Morris (17), Kelenna Azubuike (15), Patrick Sparks (14), Chuck Hayes (12), Rajon Rondo (11), Ravi Moss (10) and Ramel Bradley (10) vs. Mississippi State 2/19/05,
- Four players with 15 or more points: Hamidou Diallo (18), Shai Gilgeous-Alexander (16), PJ Washington (16), Kevin Knox (15) vs. Texas A&M, 1/9/18

#### **DOUBLE-DOUBLES**

- Double-double: Kevin Knox (16 points, 11 rebounds) at LSU, 1/3/18
- Triple-double: Isaiah Briscoe (19 points, 11 rebounds, 10 assists) at Ole Miss, 12/29/16

2017-18 Kentucky Men's Basketball

- 20-10 (rebs) game: Nick Richards (25 points, 15 rebounds) vs. Fort Wayne, 11/22/17
- 20-10 (assts) game: De'Aaron Fox (24 points, 10 assists) vs. North Carolina, 12/17/16
- 20-15 game: Nick Richards (25 points, 15 rebounds) vs. Fort Wayne, 11/22/17
- **30-10 game:** Tayshaun Prince (33 points, 11 rebounds) vs. Tennessee State, 12/22/98
- Back-to-back 20-10 games: Julius Randle (3) 11/8/13 11/10/13
- Three straight 20-10 games: Julius Randle (3) 11/8/13 11/12/13
- Double-double in points and rebs.: Kevin Knox (16 points, 11 rebounds) at LSU, 1/3/18
- Double-double in points and assists: Isaiah Briscoe (19 points, 10 assists) at Ole Miss, 12/29/16
- Double-double in points and blocks: Never
- Double-double in points and steals: Never
- Double-double in two consecutive games: Bam Adebayo (15 pts, 18 rebs) vs. NKU, (3/17/17), (13 pts, 10 rebs) vs. Wichita State, 3/19/17)
- Double-double in three consecutive games: Julius Randle (19p, 15r) vs. Kansas State, 3/21/14; (13 p, 10 r), vs. Wichita State, 3/23/14; (15 p, 12 r), vs. Louisville, 3/28/14; (16 p, 11 r), vs. Michigan, 3/30/14

Double-double in four consecutive games: Julius Randle (19p, 15r) vs. Kansas State, 3/21/14; (13 p, 10 r), vs. Wichita State, 3/23/14; (15 p, 12 r), vs. Louisville, 3/28/14; (16 p, 11 r), vs. Michigan, 3/30/14

- Double-double in five consecutive games: Julius Randle (14p, 10r) at Arkansas, (2/27/14); (10p, 15r) at South Carolina (3/1/14); (12 p, 11 r) vs. Alabama, (3/4/14); (16 p, 10 r) at Florida, (3/8/14); (17 p, 16 r) vs. LSU, (3/14/14); (12 p, 11 r) vs. Georgia, (3/15/14)
- Double-double in six consecutive games: Julius Randle (14p, 10r) at Arkansas, (2/27/14); (10p, 15r) at South Carolina (3/1/14); (12 p, 11 r) vs. Alabama, (3/4/14); (16 p, 10 r) at Florida, (3/8/14); (17 p, 16 r) vs. LSU, (3/14/14); (12 p, 11 r) vs. Georgia, (3/15/14)
- Double-double in seven consecutive games: Julius Randle (7) 11/18/13-11/27/13
- Double-double in 10 consecutive games: Jim Andrews, 1972-73 season
- Two players record double-doubles: De'Aaron Fox (16 points, 11 assists), Wenyen Gabriel (10 points, 10 rebounds) vs. Cleveland State, 11/23/16
- Three players record double-doubles: DeMarcus Cousins (19 pts, 14 rebs)/Patrick Patterson (19 pts, 10 rebs)/John Wall (18 pts, 10 rebs) at Mississippi State, 2/16/10
- Four players record double-doubles: Jack Givens (30 pts, 13 rebs)/Kyle Macy (16 pts, 10 assts)/Mike Phillips (22 pts, 18 rebs)/Rick Robey (23 pts, 13 rebs) vs. Southern Methodist, 11/26/77
- Five players record double-doubles: Never

#### FIELD GOALS

- Made 12 FG in a game: De'Aaron Fox (13) vs. UCLA, 3/24/17 Made 15 FG in a game: Malik Monk (18) vs. North Carolina, 12/17/16
- Made 16 FG in a game: Malik Monk (18) vs. North Carolina, 12/17/16
- Made 17 FG in a game: Malik Monk (18) vs. North Carolina, 12/17/16
- Made 18 FG in a game: Malik Monk (18) vs. North Carolina, 12/17/16
- Made 19 FG in a game: Dan Issel (19) vs. Alabama, 2/23/70
- Made 20 FG in a game: Dan Issel (23) vs. Ole Miss, 2/7/70
- Made 21 FG in a game: Dan Issel (23) vs. Ole Miss, 2/7/70
- Made 22 FG in a game: Dan Issel (23) vs. Ole Miss, 2/7/70 Made 23 FG in a game: Dan Issel (23) vs. Ole Miss, 2/7/70
- Attempted 17 FG in a game: Hamidou Diallo (18) vs. UCLA, 12/23/17
- Attempted 18 FG in a game: Hamidou Diallo (18) vs. UCLA, 12/23/17
- Attempted 19 FG in a game: De'Aaron Fox (20) vs. UCLA, 3/24/17
- Attempted 20 FG in a game: De'Aaron Fox (20) vs. UCLA, 3/24/17
- Attempted 25 FG in a game: Malik Monk (28) vs. North Carolina, 12/17/16

#### **3-POINTERS**

- Made 5 3-pointers in a game: Malik Monk (5) vs. Florida, 2/25/17
- Made 6 3-pointers in a game: Malik Monk (7) vs. Georgia, 1/31/17

## THE LAST TIME ...

- Made 7 3-pointers in a game: Malik Monk (7) vs. Georgia, 1/31/17
- Made 8 3-pointers in a game: Malik Monk (8) vs. North Carolina, 12/17/16
- Made 9 3-pointers in a game: Jodie Meeks (10) at Tennessee, 1/13/09
- Made 10 3-pointers in a game: Jodie Meeks (10) at Tennessee, 1/13/09
- Made 11 3-pointers in a game: Never
- Attempted 10 3-pointers in a game: Malik Monk (11) vs. Georgia, 1/31/17
- Attempted 15 3-pointers in a game: Jodie Meeks (15) at Tennessee. 1/13/09
- Attempted 16 3-pointers in a game: Derrick Miller (16) vs. LSU 2/15/90
- Attempted 17 3-pointers in a game: Derrick Miller (19) vs. Kansas 12/6/89
- Attempted 18 3-pointers in a game: Derrick Miller (19) vs. Kansas 12/6/89
- Attempted 19 3-pointers in a game: Derrick Miller (19) vs. Kansas 12/6/89
- Made a 3-pointer in 10 straight games: Malik Monk (12), 1/21/17-2/28/17
- Made a 3-pointer in 15 straight games: Jamal Murray (36), 11/13/15 - 3/19/16, Derek Willis (17), 1/12/16 - 3/17/16
- Made a 3-pointer in 20 straight games: Jamal Murray (36), 11/13/15 - 3/19/16
- Made a 3-pointer in 30 straight games: Jamal Murray (36), 11/13/15 3/19/16
- Made two 3-pointers in 10 straight games: Jamal Murray (17), 1/23/16 - 3/17/16
- Made three 3-pointers in 10 straight games: Gerald Fitch (20) 1/14/03 - 3/23/03
- Made three 3-pointers in 15 straight games: Gerald Fitch (20) 1/14/03 - 3/23/03
- Made three 3-pointers in 20 straight games: Gerald Fitch (20) 1/14/03 3/23/03
- Made three 3-pointers in 25 straight games: Keith Bogans (29) 3/14/02 2/26/03

#### FREE THROWS

- Made 8 FT in a game: Shai Gilgeous-Alexander (12) vs. Georgia, 12/31/17
- Made 9 FT in a game: Shai Gilgeous-Alexander (12) vs. Georgia, 12/31/17
   Made 10 FT in a game: Shai Gilgeous-Alexander (12) vs. Geor-

Made 11 FT in a game: Shai Gilgeous-Alexander (12) vs. Geor-

Made 12 FT in a game: Shai Gilgeous-Alexander (12) vs. Geor-

Made 13 FT in a game: De'Aaron Fox (13) vs. UCLA, 3/24/17

Made 14 FT in a game: Tyler Ulis (14) at Arkansas, 1/21/16

Made 17 FT in a game: Dwight Anderson (18) vs. Mississippi

Made 18 FT in a game: Dwight Anderson (18) vs. Mississippi

Attempted 10 FT in a game: PJ Washington (10) vs. Texas

Attempted 15 FT in a game: De'Aaron Fox (15), vs. UCLA,

Attempted 20 FT in a game: Heshimu Evans (20) vs. Ole Miss

REBOUNDS

16 Rebs: Bam Adebayo (18) vs. Northern Kentucky, 3/17/17

17 Rebs: Bam Adebayo (18) vs. Northern Kentucky, 3/17/17

18 Rebs: Bam Adebayo (18) vs. Northern Kentucky, 3/17/17

19 Rebs: Michael Kidd-Gilchrist (19) vs. Louisville, 12/31/11

15 Rebs: Nick Richards (15) vs. Fort Wayne, 11/22/17

20 Rebs: Jared Prickett (20) vs. Arkansas 2/9/94

30 Rebs: Cotton Nash (30) vs. Ole Miss 2/8/64

34 Rebs: Bob Burrow (34) vs. Temple 12/10/55

25 Rebs: Mike Phillips (28) vs. Tennessee 1/10/76

10+ Rebs in three consecutive games: Julius Randle (4)

10+ Rebs in five consecutive games: Julius Randle (10)

10+ Rebs in four consecutive games: Julius Randle (4) 3/21/14

10+ Rebs in six consecutive games: Julius Randle (10) 2/12/14

Made 15 FT in a game: Rodrick Rhodes (16)

Made 16 FT in a game: Rodrick Rhodes (16)

gia. 12/31/17

gia, 12/31/17

gia, 12/31/17

vs. Ole Miss 1/18/95

vs. Ole Miss 1/18/95

State 2/12/79

State 2/12/79

A&M, 1/9/18

3/21/14 - 3/30/14

2/12/14 - 3/15/14

@KentuckyMBB

- 3/30/14

- 3/15/14

3/24/17

3/5/99

# THE LAST TIME ...

- 10+ Rebs in seven consecutive games: Julius Randle (10) 2/12/14 - 3/15/14
- 10+ rebs in eight consecutive games: Julius Randle (10) 2/12/14 - 3/15/14
- 10+ rebs in nine consecutive games: Julius Randle (10) 2/12/14 - 3/15/14
- 10+ rebs in 10 consecutive games: Julius Randle (10) 2/12/14 - 3/15/14
- Two players had 10 rebounds: Hamidou Diallo (10) and Wenyen Gabriel (10) vs. Georgia, 12/31/17

Three players had 10 rebounds: Michael Kidd-Gilchrist (19), Terrence Jones (11), Anthony Davis (10) vs. Louisville, 12/31/11

#### ASSISTS

- 6 assists: Shai Gilgeous-Alexander (6) at Tennessee, 1/6/18 **7** assists: Shai Gilgeous-Alexander (9) vs. Monmouth, 12/9/17 8 assists: Shai Gilgeous-Alexander (9) vs. Monmouth, 12/9/17 9 assists: Shai Gilgeous-Alexander (9) vs. Monmouth, 12/9/17 10 assists: Isaiah Briscoe (11) at Ole Miss, 12/29/16
- 11 assists: Isaiah Briscoe (11) at Ole Miss, 12/29/16
- 12 assists: De'Aaron Fox (12) vs. Stephen F. Austin, 11/11/16
- 13 assists: Tyler Ulis (14) vs. LSU, 3/5/16
- 14 assists: Tyler Ulis (14) vs. LSU, 3/5/16
- 15 assists: John Wall (16) vs. Hartford, 12/29/09
- 16 assists: John Wall (16) vs. Hartford, 12/29/09 5+ assists in four consecutive games: De'Aaron Fox (6) 11/15/16 - 12/3/16
- 8+ assists in two consecutive games: De'Aaron Fox (2)
- 11/25/16 12/3/16

#### BLOCKS

4 blocks: PJ Washington (4) vs. Monmouth, 12/9/17 5 blocks: Skal Labissiere (6) vs. Stony Brook, 3/17/16 6 blocks: Skal Labissiere (6) vs. Stony Brook, 3/17/16 7 blocks: Karl-Anthony Towns (7) vs. Vanderbilt, 1/20/15 8 blocks: Willie Cauley-Stein (9) vs. Boise State, 12/10/13 9 blocks: Willie Cauley-Stein (9) vs. Boise State, 12/10/13 10 blocks: Nerlens Noel (12) at Ole Miss, 1/29/13 11 blocks: Nerlens Noel (12) at Ole Miss, 1/29/13 12 blocks: Nerlens Noel (12) at Ole Miss, 1/29/13

#### STEALS

- 4 steals: Shai Gilgeous-Alexander vs. Fort Wayne, 11/22/17
- 5 steals: Malik Monk (5) vs. UCLA, 12/3/16
- 6 steals: Tyler Ulis (6) vs. Ole Miss, 1/2/16
- 7 steals: Rajon Rondo (8) vs. Mississippi State, 2/19/05 8 steals: Rajon Rondo (8) vs. Mississippi State, 2/19/05

#### MINUTES

- Played every minute: Isaiah Briscoe (45) vs. Georgia, 1/31/17 Played 40+ minutes: Malik Monk (44), Isaiah Briscoe (45) vs. Georgia, 1/31/17
- Played more than 50 minutes: Patrick Patterson (50) vs. Vanderbilt, 1/12/08

#### FOULS

- Fouled out: Wenyen Gabriel, Hamidou Diallo at Tennessee, 1/6/18
- Two players fouled out: Wenyen Gabriel, Hamidou Diallo at Tennessee, 1/6/18
- Three players fouled out: Skal Labissiere, Marcus Lee, Alex Poythress, Derek Willis at Kansas, 1/30/16
- Four players fouled out: Skal Labissiere, Marcus Lee, Alex Poythress, Derek Willis at Kansas, 1/30/16
- Technical foul: Sacha Killeya-Jones & John Calipari at Tennessee, 1/6/18

#### TEAM

#### **STARTS**

- Started four freshmen: Hamidou Diallo, Shai Gilgeous-Alexander, Kevin Knox, Nick Richards, PJ Washington vs. Texas A&M 1/9/18
- Started five freshmen: Hamidou Diallo, Shai Gilgeous-Alexander, Kevin Knox, Nick Richards, PJ Washington vs. Texas A&M 1/9/18

#### SCORING

- Scored 90 or more points: 90 vs. Louisville, 12/29/17 (W, 90-61)
- Scored 90 or more points (SEC game): 92 vs. LSU, 2/7/17 (W, 92-85)
- Scored 100 or more points: 107 vs. UIC. 11/26/17 (W. 107-73) Scored 100 or more points (SEC game): 100 vs. Texas A&M,

- 1/3/17 (W, 100-58)
- Scored 110 or more points: 115 vs. Arizona State, 11/28/16 (W, 115-69)
- Scored 110 or more points (SEC game): 110 vs. Auburn, 2/21/15 (W, 110-75)
- Scored 120 or more points: 120 vs. Vanderbilt, 2/7/96 (W, 120-81)
- Scored 120 or more points (SEC game): 120 vs. Vanderbilt, 2/7/96 (W, 120-81)
- Scored 130 or more points: 143 vs. Georgia, 2/27/56 (W, 143-66)
- Scored 140 or more points: 143 vs. Georgia, 2/27/56 (W, 143-66)
- Scored 150 or more points: Never
- Scored less than 50 points: 48 vs. Vanderbilt, 3/15/13 (L, 64-48)
- Scored 100 points in two consecutive games: vs. Cleveland State (11/23/16), vs. UT Martin (11/25/16), vs. Arizona State (11/28/16)
- Scored 100 Points in three consecutive games: vs. Cleveland State (11/23/16), vs. UT Martin (11/25/16), vs. Arizona State (11/28/16)
- Scored 100 points in consecutive SEC games: 2/27/56-3/3/56

#### **OPPONENT SCORING**

- Allowed 90 or more points: 100 vs. North Carolina, 12/17/16 (W, 103-100)
- Allowed 90 or more points (SEC game): 90 by Georgia, 3/4/09 (L, 90-85)
- Allowed 100 or more points: 100 vs. North Carolina, 12/17/16 (W, 103-100)
- Allowed 100 or more points (SEC game): 101 by Arkansas, 2/10/93 (L, 101-94)
- Allowed less than 50 points: 48 vs. Michigan State, 11/15/16 (W. 69-48)
- Allowed less than 50 points (SEC game): 48 vs. Georgia, 2/9/16 (W, 82-48)

#### SHOOTING PERCENTAGES

Shot 70% from the field: .722 vs. Mississippi St., 2/15/86 Shot 65% from the field: .667 vs. UIC, 11/26/17 Shot 30% or less from the field: 281 at Texas A&M (1/10/15) Allowed 50% shooting: .500 vs. Texas A&M, 1/9/18 Allowed 60% shooting: .640 by Florida, 3/4/07

Allowed 20% or less shooting: .197 by Montana State,

- 11/23/14 (12-61) Allowed 30% or less shooting: .263 by Stony Brook, 3/17/16
- (20-76)Held opponent to zero 3-pointers: at Auburn, 1/19/13 (0-15)

#### **FREE THROWS**

Shot 90% or better from FT line: 90.0 (9-10) vs. Wisconsin (4/4/15)

Shot 100% from FT Line: 11-11 vs. Florida, 2/7/12 Shot 50% or less from FT line: .200 (3-15) vs. ETSU, 11/11/17 Attempted 40 FT: vs. Arkansas (40), 1/7/17 Attempted five or less FT: vs. South Carolina (4) 1/21/06 Made 30 FT: 30 vs. Auburn, 3/14/15 (30-35)

#### **3-POINTERS**

Hit 10 3-pointers: 11 vs. Virginia Tech, 12/16/17 (11-22) Hit 11 3-pointers: 11 vs. Virginia Tech, 12/16/17 (11-22) Hit 12 3-pointers: 13 vs. Texas A&M, 1/3/17 (13-25) Hit 13 3-pointers: 13 vs. Texas A&M, 1/3/17 (13-25) Hit 14 3-pointers: 15 vs. Georgia, 3/1/12 (15-27) Hit 15 3-pointers: 15 vs. Georgia, 3/1/12 (15-27) Hit 16 3-pointers: 16 vs. UNC-Asheville, 12/23/96 (16-33) Hit 17 3-pointers: 20 vs. LSU, 3/4/95 (20-35) Hit 18 3-pointers: 20 vs. LSU, 3/4/95 (20-35) Hit 19 3-pointers: 20 vs. LSU, 3/4/95 (20-35) Hit 20 3-pointers: 20 vs. LSU, 3/4/95 (20-35) Hit 21 3-pointers: 21 vs. North Carolina, 12/27/89 (21-48) Hit 22 3-pointers: Never

#### SCORING MARGINS

- Won game by 50 points or more: 58 vs. Montana State (W, 86-28) 11/23/14 Won game by 60 points or more: 62 vs. Vanderbilt (W, 106-
- 44) 3/5/03 Won game by 70 points or more: 74 vs. Tennessee-Martin
- (W, 124-50) 11/26/94 Lost game by 30 points or more: 30 at Tennessee (L, 88-58) 2/16/13
- Lost game by 40 points or more: 41 at Vanderbilt (L, 93-52)
  - 2/12/08 Lost game by 50 points or more: 55 at Kansas (L, 150-95)

OT)

12/9/89

1/28/1910

1/28/1910

73)

75-73)

Lost game by 60 points or more: 70 vs. Central (L, 87-17)

Lost game by 70 points or more: 70 vs. Central (L, 87-17)

Game decided by one point: vs. Texas A&M, 1/9/18 (W, 74-

Game decided by two points: vs. North Carolina, 3/26/17 (L,

Two consecutive games decided by one point: vs. North Caro-

lina (W, 73-72) 12/3/11 and at Indiana (L, 73-72) 12/10/11

Game decided by three points: at LSU, 1/3/18 (W, 74-71)

Three consecutive games decided by one point: Never

(L, 71-69) 2/1/11 and Florida (L, 70-68) 2/5/11

(11/17/17); Trailed by 10 at 18-8 (12:18 in 1st)

Two consecutive games decided by two points: at Ole Miss

Came back from 10-point deficit for win: W, 78-61 vs. ETSU

Came back from 11-point deficit for win: W, 73-62 vs. Utah

Valley (11/10/17); Trailed by 12 at 37-25 (19:26 in 2nd)

Came back from 12-point deficit for win: W, 73-62 vs. Utah Valley (11/10/17); Trailed by 12 at 37-25 (19:26 in 2nd)

Came back from 13-point deficit for win: W, 71-63 at Texas

Came back from 14-point deficit for win: W, 71-63 at Texas

Came back from 15-point deficit for win: W, 71-63 at Texas

Came back from 16-point deficit for win: W, 73-67 vs. Van-

Came back from 17-point deficit for win: W, 73-67 vs. Van-

Came back from 18-point deficit for win: W, 73-67 vs. Van-

Came back from 19-point deficit for win: W, 73-67 vs. Van-

Came back from 20-point deficit for win: W, 82-79 at Vander-

derbilt (2/28/17); Trailed by 19 at 25-6 (8:03 in 1st)

derbilt (2/28/17); Trailed by 19 at 25-6 (8:03 in 1st)

derbilt (2/28/17); Trailed by 19 at 25-6 (8:03 in 1st)

derbilt (2/28/17); Trailed by 19 at 25-6 (8:03 in 1st)

Came back from 30-point deficit for win: W, 99-95 at LSU

Came back from 31-point deficit for win: W, 99-95 at LSU

Pulled down 50 rebounds: 53 (15-38) vs. Troy, 11/20/17

Pulled down 55 rebounds: 59 (20-39) vs. Arizona State,

REBOUNDS

bilt (2/22/97); Trailed by 22 at 40-18 (3:51 in 1st)

(2/15/94); Trailed by 31 at 68-37 (15:34 in 2nd)

(2/15/94); Trailed by 31 at 68-37 (15:34 in 2nd)

A&M (3/4/17); Trailed by 15 at 19-4 (12:09 in 1st)

A&M (3/4/17); Trailed by 15 at 19-4 (12:09 in 1st)

A&M (3/4/17); Trailed by 15 at 19-4 (12:09 in 1st)

- Played an overtime game in SEC Tournament: vs. Texas A&M,

Played two overtimes: at Texas A&M, 1/10/15 (W, 70-64 2ot) Played three overtimes: vs. Temple 12/7/57 (W, 85-83)

Played consecutive games that went to overtime: 1/6/15 vs.

11/28/16 Pulled down 60 rebounds: 62 (19-43) vs. Morehead State, 12/16/96

#### **OVERTIME GAMES**

Played an overtime game: vs. Georgia, 1/31/17 (W, 90-81 OT) Won an overtime game: vs. Georgia, 1/31/17 (W, 90-81 OT) Played an SEC overtime game: vs. Georgia, 1/31/17 (W, 90-81

Won an SEC overtime game: vs. Georgia, 1/31/17 (W, 90-81 OT)

Lost an overtime game: at Texas A&M, 2/20/16 (L, 79-77 OT) Lost an SEC overtime game: at Texas A&M, 2/20/16 (L, 79-77 OT)

- 3/13/16 (W, 82-77 OT)
- 3/13/16 (W, 82-77 OT)

Won an overtime game in SEC Tournament: vs. Texas A&M,

Played four overtimes: Never played four overtime game

Ole Miss (W, 89-86) and 1/10/15 at Texas A&M (70-64)

2017-18 Kentucky Men's Basketball

<b>RUPP ARENA</b>
-------------------

Year	·by-Year	Records
Season	W-L	Percetange
2017-18	11-0	1.000
2016-17	15-2	.882
2015-16	17-0	1.000
2014-15	19-0	1.000
2013-14	16-2	.889
2012-13	16-2	.889
2011-12	18-0	1.000
2010-11	15-0	1.000
2009-10	18-0	1.000
2008-09	12-6	.667
2007-08	14-4	.778
2006-07	14-2	.875
2005-06	10-5	.667
2004-05	14-1	.933
2003-04	11-2	.846
2002-03	12-1	.923
2001-02	12-3	.800
2000-01	11-1	.917
1999-2000	14-0	1.000
1998-99	12-1	.923
1997-98	9-3	.750
1996-97	12-1	.923
1995-96	13-0	1.000
1994-95	12-1	.923
1993-94	13-1	.929
1992-93	16-0	1.000
1991-92	15-2	.882
1990-91	13-0	1.000
1989-90	13-2	.867
1988-89	8-6	.571
1987-88	14-2	.875
1986-87	13-2	.867
1985-86	18-0	1.000
1984-85	11-3	.786
1983-84	16-0	1.000
1982-83	14-1	.933
1981-82	15-1	.938
1980-81	15-0	1.000
1979-80	12-3	.800
1978-79	11-4	.733
1977-78	16-0	1.000
1976-77	12-2	.857
Total	572-66	.897

То	p 10 A	II-Time	Attend	lances
No.	Att.	Opp.	Date	Result
1.	24,479	Louisville	1/20/10	W, 71-62
2.	24,468	N. Carolina	12/5/09	W, 68-66
3.	24,465	Florida	2/10/07	L, 64-61
4.	24,459	Florida	2/4/03	W, 70-55
5.	24,432	Louisville	12/17/05	W, 73-61
6.	24,431	Florida	2/25/17	W, 76-66
7.	24,428	Florida	3/7/15	W, 67-50
8.	24,425	Florida	2/15/14	L, 69-59
9.	24,418	Kansas	1/28/17	L, 79-73
10.	24,416	Arkansas	2/28/15	W, 84-67

#### Top 10 Attendances of 17-18

No.	Att.	Орр.	Date	Result
1.	24,228	Louisville	12/29/17	W, 90-61
2.	22,922	Harvard	12/2/17	W, 79-70
3.	22,862	Georgia	12/31/17	W, 66-61
4.	22,690	Virginia Tech	12/16/17	W, 93-86
5.	22,643	Texas A&M	1/6/18	W, 74-73
6.	20,645	Fort Wayne	11/22/17	W, 86-67
7.	20,378	Centre*	11/3/17	W, 106-63
8.	20,212	UIC	11/26/17	W, 107-73
9.	20,174	Vermont	11/12/17	W, 73-69
10.	20,168	ETSU	11/17/17	W, 78-61

#### Cats Rock at Rupp

UK has won 228 of its last 257 home games, including a 54-game winning streak in the venerable arena to begin the John Calipari era. All-time, the Wildcats are 572-66 (.897) in Rupp Arena.

Among the most notable marks of dominance in the nation's toughest venue to play include:

• The Wildcats are 304-40 (.884) in regular-season SEC games in the building

• Kentucky set a new program home record of 19 wins in 2014-15 • The Wildcats have gone undefeated at home in five of John Calipari's

eight seasons • Overall, UK has posted a perfect mark in 13 of Rupp Arena's 40 seasons

#### Cal Owns Longest Win Streaks in Rupp

With UK's 2011-12 season-opening victory over Marist, UK head coach John Calipari recorded his 34th consecutive win in Rupp Arena as UK's head coach. It broke former UK head coach Rick Pitino's longest streak of 33 games in the venue.

The winning streak reached as long as 54 games. Calipari didn't suffer his first loss in Rupp Arena until losing to Baylor in his fourth season. The 54-game run, however, was his longest career winning streak. He also had the second-longest streak in the arena as the Cats won 42 straight from March 4, 2014 to Nov. 25, 2016.

#### **Pack the House**

Kentucky has led the nation in average home attendance in 19 of the last 22 seasons entering this year, including a Rupp Arena record of 24,110 in John Calipari's first season (2009-10) as head coach.

- Kentucky averaged 23,461 fans during the 2016-17 season
- UK has averaged 23,000 or more fans in seven of Calipari's eight seasons
- The Wildcats currently lead the nation in average attendance in 2017-18

#### The Top-Ranked Team at Home

Kentucky has lost just three times at home as the Associated Press topranked team in the history of the program and just twice in Rupp Arena. Prior to the loss to UCLA by three on Dec. 3, 2016, the other two losses came by just one point.

The Wildcats are 53-2 all-time as the AP No. 1 team in Rupp Arena since its opening in 1976. The first loss was to Auburn, 53-52, on Jan. 9, 1988.

#### Coach Cal in Rupp Arena

It's been downright difficult to beat the Wildcats at Rupp Arena during the John Calipari era. UK is 145-6 (.960) at Rupp Arena under Calipari. • UK is 18-3 (.857) vs. ranked opponents in Rupp in the

Calipari era

• The Wildcats are 127-3 (.977) vs. unranked teams in Rupp under Cal

• UK is 77-3 (.963) at home vs. nonconference foes under Calipari

• Calipari notched his 100th career win at Rupp Arena as UK's coach with the Wildcats' 110-75 rout of Auburn on Feb. 21, 2014. It took Calipari just 104 games to reach the century mark at home, the fastest of any UK coach

#### **Cal Passes Hall for Rupp Record**

With a 101-70 victory over Cleveland State on Nov. 23, 2016, John Calipari passed former UK head coach Joe B. Hall for wins in Rupp Arena history.

Calipari currently has 145 victories inside the historic venue. Hall won 122.

#### **Rupp Arena Quick Facts**

Year Opened: First Game: All-Time Record: **Record Under Calipari:** Capacity: **Record Crowd:** Longest Winning Streak: **Current Winning Streak:** 

1976 Nov. 27, 1976 572-66 (89.7) 145-6 (96.0) 23.000 24,479 (1/20/10) 54 (11/9/10-12/1/12) 16 (1/31/17 - Pres.)

#### 2017-18 Opponent Breakdown

Utah Valley (Nov. 10) All-time games in Rupp Arena: One UK record in Rupp vs. Utah Valley: 1-0 Last time in Rupp Arena: UK, 73-63 (11/10/17)

#### Vermont (Nov. 12)

All-time games in Rupp Arena: One UK record in Rupp vs. Vermont: 1-0 Last time in Rupp Arena: UK, 73-69 (11/12/17)

#### FTSU (Nov. 17)

All-time games in Rupp Arena: Four UK record in Rupp vs. ETSU: 4-0 Last time in Rupp Arena: UK, 78-61 (11/17/17)

#### Troy (Nov. 20)

All-time games in Rupp Arena: One UK record in Rupp vs. Troy: 1-0 Last time in Rupp Arena: UK, 70-62 (11/20/17)

#### Fort Wayne (Nov. 22)

All-time games in Rupp Arena: One UK record in Rupp vs. Fort Wayne: 1-0 Last time in Rupp Arena: UK, 86-67 (11/22/17)

#### UIC (Nov. 26)

All-time games in Rupp Arena: One UK record in Rupp vs. UIC: 1-0 Last time in Rupp Arena: UK, 107-73 (11/26/17)

#### Harvard (Dec. 2)

All-time games in Rupp Arena: One UK record in Rupp vs. Harvard 1-0 Last time in Rupp Arena: UK, 79-70 (12/26/17)

Virginia Tech (Dec. 16) All-time games in Rupp Arena: One UK record in Rupp vs. Virginia Tech: 1-0 Last time in Rupp Arena: UK, 93-86 (12/16/17)

#### Louisville (Dec. 29)

All-time games in Rupp Arena: 19 UK record in Rupp vs. UofL: 15-4 Last time in Rupp Arena: UK, 90-61 (12/27/17)

#### Georgia (Dec. 31)

UK record in Rupp Arena: 40 UK record in Rupp vs. UGA: 36-4 Last time in Rupp Arena: UK, 66-61(12/31/17)

#### Texas A&M (Jan. 9)

All-time games in Rupp Arena: Five UK record in Rupp vs. TAMU: 3-2 Last time in Rupp Arena: UK, 74-73 (1/9/18)

#### Florida (Jan. 20)

All-time games in Rupp Arena: 41 UK record in Rupp vs. UF: 34-7 Last time in Rupp Arena: UK, 76-66 (2/25/17)

Mississippi State (Jan. 23) All-time games in Rupp Arena: 28 UK record in Rupp vs. MSU: 26-2 Last time in Rupp Arena: UK, 80-74 (1/12/16)

#### Vanderbilt (Jan. 30)

All-time games in Rupp Arena: 39 UK record in Rupp vs. VU: 37-2 Last time in Rupp Arena: UK, 73-67 (2/28/17)

Tennessee (Feb. 6)

All-time games in Rupp Arena: 41 UK record in Rupp vs. UT: 37-4 Last time in Rupp Arena: UK, 83-58 (2/14/17)

#### Alabama (Feb. 17)

All-time games in Rupp Arena: 30 UK record in Rupp vs. UA: 24-6 Last time in Rupp Arena: UK, 78-53 (2/23/16)

Missouri (Feb. 24)

All-time games in Rupp Arena: Three UK record in Rupp vs. Mizzou: 3-0 Last time in Rupp Arena: UK, 88-54 (1/27/16)

Ole Miss (Feb. 28) All-time games in Rupp Arena: 30 UK record in Rupp vs. OM: 29-2 Last time in Rupp Arena: UK, 83-61 (1/2/16)



#### UK vs. AP Ranked Foes Under Cal **Another Milestone Reached: 700 Victories**

#### In John Calipari Era (2009-Present)

50	-24	
at No. 23 Tennessee	Jan. 6, 2018	L, 76-65
vs. No. 4 Kansas (Chicago)	Nov. 14, 2017	L, 65-61
vs. No. 5 North Carolina (NCAA)		L, 75-73
vs. No. 8 UCLA (NCAA) vs. No. 19 Wichita St. (NCAA)	March 24, 2017 March 19, 2017	W, 86-75
vs. No. 13 Florida	Feb. 25, 2017	W, 65-62 W, 76-66
at No. 24 Florida	Feb. 4, 2017	L, 88-66
vs. No. 2 Kansas	Jan. 28, 2017	Ĺ, 79-73
vs. No. 24 South Carolina	Jan. 21, 2017	W, 85-69
at No. 10 Louisville	Dec. 21, 2016	L, 73-70
vs. No. 7 North Carolina (Las Vegas) vs. No. 11 UCLA	Dec. 17, 2016 Dec. 3, 2016	W, 103-100 L, 97-92
vs. No. 13 Michigan St. (New York)	Nov. 15. 2016	W, 69-48
vs. No. 14 Indiana	March 19, 2016	L, 73-67
vs. No. 17 Texas A&M (SECT)	March 13, 2016	W, 82-77
at No. 4 Kansas	Jan. 30, 2016	L, 90-84
vs. No. 16 Louisville vs. No. 5 Duke (Chicago)	Dec. 27, 2015 Nov. 17, 2015	W, 75-73 W, 74-63
vs. No. 3 Wisconsin (NCAA)	April 4, 2015	L, 71-64
vs. No. 8 Notre Dame (NCAA)	March 28, 2015	Ŵ, 68-66
vs. No. 20 W. Virginia (NCAA)	March 26, 2015	W, 78-39
vs. No. 21 Arkansas (SECT)	March 15, 2015	W, 78-63
vs. No. 18 Arkansas at No. 4 Louisville	Feb. 28, 2015 Dec. 27, 2014	W, 84-67 W, 58-50
vs. No. 21 North Carolina	Dec. 13, 2014	W, 84-70
vs. No. 6 Texas vs. No. 5 Kansas (Indianapolis)	Dec. 5, 2014	W, 63-51
		W, 72-40
vs. No. 18 UConn (NCAA)	April 7, 2014	L, 60-54
vs. No. 12 Wisconsin (NCAA) vs. No. 7 Michigan (NCAA)	April 5, 2014 March 30, 3014	W, 74-73 W, 75-72
vs. No. 5 Louisville (NCAA)	March 28, 2014	W, 74-69
vs. No. 2 Wichita St. (NCAA)	March 23, 2014	W, 78-76
vs. No. 1 Florida (SECT)	March 16, 2014	L, 61-60
at No. 1 Florida	March 8, 2014	L, 84-65
vs. No. 3 Florida vs. No. 4 Louisville	Feb. 15, 2014 Dec. 28, 2013	L, 69-59 W, 73-66
at No. 18 North Carolina	Dec. 14, 2013	L, 82-77
vs. No. 20 Baylor (Dallas) vs. No. 2 Michigan St. (Chicago)	Dec. 6, 2013	L, 67-62
vs. No. 2 Michigan St. (Chicago)	Nov. 12, 2013	L, 78-74
vs. No. 11 Florida at No. 7 Florida	March 9, 2013	W, 61-57 L, 69-52
at No. 16 Ole Miss	Feb. 12, 2013 Jan. 29, 2013	W, 87-74
at No. 4 Louisville	Dec. 29, 2012	L, 80-77
vs. No. 9 Duke (Atlanta)	Nov. 13, 2012	L, 75-68
vs. No. 6 Kansas (NCAA)	April 2, 2012	W, 67-59
vs. No. 17 Louisville (NCAA) vs. No. 9 Baylor (NCAA)	March 31, 2012 March 25, 2012	W, 69-61 W, 82-70
vs. No. 16 Indiana (NCAA)	March 23, 2012	W, 87-71
vs. No. 22 Florida	March 10, 2012	W, 74-71
at No. 16 Florida	March 4, 2012	W, 74-59 W, 78-58
vs. No. 8 Florida vs. No. 4 Louisville	Feb. 7, 2012 Dec. 31, 2011	W, 78-58 W, 69-62
vs. No. 5 North Carolina	Dec. 3, 2011	W 73-72
vs. No. 12 Kansas (New York)	Nov. 15, 2011	W, 73-72 W, 75-65
vs. No. 9 UConn (NCAA)	April 2, 2011	L. 56-55
vs. No. 7 N. Carolina (NCAA)	March 27, 2011	W, 76-69
vs. No. 1 Ohio State (NCAA) vs. No. 22 W. Virginia (NCAA)	March 25, 2011 March 19, 2011	VV, 62-60
vs. No. 12 Florida (SECT)	March 13, 2011	W, 71-63 W, 70-54
vs. No. 21 Vanderbilt	March 13, 2011 March 1, 2011	W,68-66
vs. No. 13 Florida	Feb. 26. 2011	W, 76-68
at No. 21 Vanderbilt	Feb. 12, 2011	L, 81-77
at No. 22 Louisville	Dec. 31, 2010	W, 78-03
vs. No. 23 N. Dame (Louisville) vs. No. 13 Washington (Maui)	Nov. 23, 2010	Ŵ, 78-63 W, 72-58 W, 74-67 L, 73-66
vs. No. 6 W. Virginia (NCAA)	Warch 27, 2010	L, 73-66
vs. No. 15 Tennessee (SECT)	March 13, 2010	W, 74-45
at No. 19 Tennessee	Feb. 27, 2010	L, 74-65
at No. 17 Vanderbilt vs. No. 12 Tennessee	Feb. 20, 2010 Feb. 13, 2010	W, 58-56 W, 73-62
vs. No. 25 Ole Miss	Feb. 13, 2010 Feb. 2, 2010	W, 85-75
vs. No. 21 Vanderbilt	Jan. 30, 2010	W, 85-72
vs. No. 14 UConn (New York)	Dec. 9, 2009	W, 64-61
vs. No. 10 North Carolina	Dec. 5, 2009	W, 68-66

#### Calipari's Record at UK vs:

vs. No. 1	1-2
vs. Top 3	2-6
vs. Top 5	9-10
vs. Top 10	19-15
vs. Top 15	30-17
vs. Top 20	40-21
vs. Top 25	50-24
Home	18-3
Away	5-10
Neutral	27-11
SEC Tourney	4-1
NCAA Tourney	15-6

With Kentucky's win over UIC on Nov. 26, 2017, John Calipari became just the 39th coach to reach 700 on-court wins, regardless of classification. Only 27 coaches have done it with at least 10 seasons at the Division I level. Calipari became the fourth-fastest coach to 700 on-court wins ever. Only Adolph Rupp (836 games), Jerry Tarkanian (876 games) and

Roy Williams (879 games) did it faster.

#### First-Ballot Hall of Famer

Kentucky men's basketball coach John Calipari joined basketball's fraternity of legends in September 2015 after being elected to the Naismith Memorial Basketball Hall of Fame on the first ballot.

Calipari joined an elite group of basketball players and coaches in the Naismith Hall of Fame, considered to be one of the ultimate honors in the sport.

The Class of 2015 included Calipari, Dick Bevetta, Wildcat Louie Dampier, Lindsay Gaze, Tom Heinsohn, John Isaacs, Spencer Haywood, Lisa Leslie, Dikembe Mutombo, George Raveling and JoJo White.

#### Cal in Elite Company with Conference Championships

Kentucky men's basketball coach John Calipari added another first to his Hall of Fame career in 2017.

When Kentucky clinched at least a share of the 2017 Southeastern Conference championship by beating Vanderbilt on Feb. 28, 2017, he made history as a head coach. Calipari is the first NCAA Division I coach to lead three different programs (UMass, Memphis, Kentucky) to five on-court regular-season league titles five different times. He won the Atlantic 10 at the helm of UMass in 1992, 93, 94, 95 and 96. Memphis claimed the Conference USA crown in 2004, 06, 07, 08 and 09. Kentucky has captured the SEC five times in 2010. 12. 15. 16 and 17.

Perhaps more impressive is that Calipari has 29 combined regular-season and tournament championships. That trails only Mark Few of Gonzaga (30 titles) among all active coaches. All-time, Calipari trails only the great Adolph Rupp (41), Dean Smith (30) and Few.

#### Calipari Wins 200th Career Game at UK in Record Time

With a thrilling 75-73 victory over rival Louisville on Dec. 26, 2015, John Calipari captured his 200th career win at Kentucky faster than any coach in UK history -- and nearly faster than anyone has ever done it at any school.

Calipari reached the 200-win plateau in his 240th career game at Kentucky. Rick Pitino, previously the fastest to 200 wins at UK prior to Calipari, didn't capture his 200th Wildcat win until his 249th game. The legendary Adolph Rupp reached 200 during his 250th game.

Not only did Calipari reach the 200-win mark in record pace at Kentucky, he also nearly set the all-time Division I mark. With the win over U of L, he became the second-fastest Division I men's basketball coach to reach 200 victories at a single school, behind only LIU-Brooklyn's Clair Bee, who achieved the feat in 231 games.

Calipari is one of just 11 head coaches in Division I men's basketball history with at least 200 victories at two different schools and 78-76 51-60 just the fifth coach at Kentucky to reach the 200-win plateau. 34-65

He's currently the only coach in NCAA history with at least 189 victories at three different schools.

#### And Cal Wins 250th in Record Fashion As Well

John Calipari reached his 250th career win at Kentucky with a 73-63 come-from-behind victory vs. Utah Valley for the 2017-18 season opener. Calipari reached 250 wins at UK faster than any other Wildcat coach. It took legendary UK coach Adolph Rupp 312 games to reach 250 wins, whereas it took Calipari just 303.

#### There's No Place Like Home

Since the 2000-01 season, John Calipari-coached teams have posted a 298-25 (.923) record at home. At UK, Coach Cal is 145-6 (.960) in Rupp Arena

In five of Calipari's eight full seasons at Kentucky, the Wildcats have posted an undefeated record at home, including a school-record 19-0 mark during the 2014-15 season.

Calipari owns both of UK's longest winning streaks in the arena. He began his career at UK with a 54-game winning streak at Rupp Arena. It was the longest winning streak since the arena opened in 1976. With a win over Georgia on Feb. 9, 2016, he secured the second-longest streak in the storied building at 34 games (which ended at 42).

	Coach	Streak (Yrs)
1.	John Calipari	54 (2010-13)
2.	John Calipari	42 (2014-17)
3.	Rick Pitino	33 (1992-94)
4.	Joe B. Hall	30 (1981-82)
5.	Rick Pitino	27 (1995-97)

#### Life Away From Home Isn't So Bad Either

As good as John Calipari's team's have been at home, they're nearly as good in hostile environments on the road. Dating back to the 2005-06 season, Calipari has recorded an 89-38 (.701) record on the road.

At neutral-site venues, Kentucky is 67-16 all-time under Calipari.

#### Calipari at No. 1

John Calipari is one of just two coaches (Frank McGuire) to lead three programs to a No. 1 ranking. With UK's No. 1 ranking in 2016-17, Calipari has guided six of his last eight and seven of his last 10 teams to the No. 1 ranking (and the ninth time he's done it overall).

- When Coach Cal's teams have been at the top, they've been difficult to knock off:
- Calipari is 110-12 (.902) as the top-ranked Associated Press Top 25 coach in the country • He's 69-7 (.908) when his team is at the top of the AP Top 25 as UK's head coach
- Calipari tallied a 32-4 mark at UMass when the Minutemen were No. 1 and he was 9-1 at Memphis when he had the Tigers at the pinnacle of the rankings

• Through games on Dec. 29, Calipari (110) trails only Duke's Mike Krzyzewski (205) in active coaches with victories at No. 1

#### **AHEAD OF THE BARON OF THE BLUEGRASS**

• Legendary coach Adolph Rupp won 876 career games while he was the coach of UK. He also led Kentucky to five NCAA titles during his 41-year tenure.

 John Calipari is ahead of the pace set by the legend as far as victories to begin his career at UK. Also, Calipari (.824) is ahead of Rupp (.822) in total UK career winning percentage.

Coach	Games	Record	Next Game (319th Game)
John Calipari	318	262-56	at Vanderbilt (Jan. 13)
Adolph Rupp	318	255-63	def. Tufts 66-56 (March 24, 1945)
Tubby Smith	318	245-73	lost to North Carolina 75-63 (Dec. 2, 2006)
Joe B. Hall	318	240-78	lost to Tennessee 65-63 (Jan. 31, 1983)
Rick Pitino	270	220-50	End of UK coaching career at 270th game

#### UK vs. AP Ranked Foes Under Cal

#### Record as AP Top-Ranked Coach Since 2009-10

Coach	Schools	Records
1. John Calipari	Kentucky	69-7
2. Mike Krzyzewski	Duke	39-6
3. Bill Self	Kansas	39-7
4. Jay Wright	Villanova	19-5
5. Jim Boeheim	Syracuse	15-4
6. Tom Crean	Indiana	14-3
7. Thad Matta	Ohio State	13-2
8. Sean Miller	Arizona	12-1
9. Billy Donovan	Florida	11-1
10. Mark Few	Gonzaga	10-2

#### Record as AP Top-Ranked Coach Active

Schools	Records
Duke	205-30
UK, Memphis, UMass	110-12
UNC, Kansas	95-18
Kansas	41-8
Illinois	30-2
Syracuse	24-5
	22-3
Cincinnati	20-4
Villanova	19-5
Indiana	14-3
	Duke UK, Memphis, UMass UNC, Kansas Kansas Illinois Syracuse Ohio State Cincinnati Villanova

through games on Jan. 9, 2018

#### All-Time Calipari Draft Picks

		LFILKS
Player (School)	Round	Year (Overall)
Bam Adebayo (UK)	First	2017 (14)
Eric Bledsoe (UK)	First	2010 (18)
Devin Booker (UK)	First	2015 (13)
Antonio Burks (MEM)	Second	2004 (36)
Marcus Camby (UMASS)	First	1996 (2)
Rodney Carney (MEM)	First	2006 (16)
DeMarcus Cousins (UK)	First	2010 (5)
Willie Cauley-Stein (UK)	First	2015 (6)
Anthony Davis (UK)	First	2012 (1)
Joey Dorsey (MEM)	Second	2008 (33)
C. Douglas-Roberts (MEM)	Second	2008 (40)
Robert Dozier (MEM)	Second	2009 (60)
Tyreke Evans (MEM)	First	2009 (4)
De'Aaron Fox (UK)	First	2017 (5)
Archie Goodwin (UK)	First	2013 (29)
Josh Harrellson (UK)	Second	2011 (45)
Andrew Harrison (UK)	Second	2015 (44)
Dakari Johnson (UK)	Second	2015 (48)
Terrence Jones (UK)	First	2012 (18)
Enes Kanter (UK)	First	2011 (3)
Michael Kidd-Gilchrist	First	2012 (2)
Brandon Knight (UK)	First	2011 (8)
Skal Labissiere (UK)	First	2016 (28)
Doron Lamb (UK)	Second	2012 (42)
DeAndre Liggins (UK)	Second	2011 (53)
Trey Lyles (UK)	First	2015 (12)
Darius Miller (UK)	Second	2012 (46)
Malik Monk (UK)	First	2017 (11)
Jamal Murray (UK)	First	2016 (7)
Nerlens Noel (UK)	First	2013 (6)
Daniel Orton (UK)	First	2010 (29)
Patrick Patterson (UK)	First	2010 (14)
Julius Randle (UK)	First	2014 (7)
Lou Roe (UMass)	Second	1995 (30)
Derrick Rose (MEM)	First	2008 (1)
Marquis Teague (UK)	First	2012 (29)
Karl-Anthony Towns (UK)	First	2015 (1)
Tyler Ulis (UK)	Second	2016 (34)
Dajuan Wagner (MEM)	First	2002 (6)
John Wall (UK)	First	2010 (1)
Shawne Williams (MEM)	First	2006 (17)
James Young (UK)	First	2014 (17)
		· ·

• Calipari has coached 122 career games as a No. 1 team, the fourth most in NCAA history, trailing Krzyzewski (235), John Wooder (228) and Adolph Rupp (131)

• Among coaches who have owned a No. 1 ranking in at least 119 games, Calipari's winning percentage of .902 trails only Wooden (.952) and is ahead of active coach Krzyzewski (.872)

#### **Calipari Unrivaled in Conference**

John Calipari has won 15 league regular-season championships (including the 2010, 2012, 2015, 2016 and 2017 SEC championships) eight more than the next-closest coach in the SEC (Ben Howland has seven conference titles). With a 2017 SEC Tournament championship -- Calipari's third straight and fifth at UK -- he owns 14 conference tournament titles, nine more than his closest competitor (Howland).

He's tallied a 322-94 (.774) all-time record within conference play as a head coach and owns a 114-28 (.803) record since joining the SEC.

#### 30 is the new 20

With a road win at Alabama on Feb. 11, John Calipari notched his 23rd consecutive season of 20 or more on-court wins as a collegiate head coach. He leads all active coaches with that streak, ahead of Mike Krzyzewski (21), Bill Self (19) and Jim Boeheim (17).

With a first-round win over Northern Kentucky in the 2017 NCAA Tournament, Calipari and the Cats clinched a 30-win season for the fourth time in his eight seasons as head coach. Calipari has 10 seasons with 30 or more on-court wins. Only Krzyzewski (13) and Roy Williams (11) have more 30-win seasons as an active head coach. Calipari is the first coach in NCAA Division I history to record five straight on-court 30-win seasons, notching 30 wins in consecutive seasons from 2005-06 to 2009-10.

#### The Success Rate

John Calipari has graduated 100 percent of the players (17 of 17) who have been eligible to receive their diploma by the end of their senior years and exhausted their athletic eligibility. Of that group, Patrick Patterson, Jarrod Polson and Alex Poythress completed their degrees in three years.

In the NCAA's Academic Progress Rate, which measures eligibility, retention and graduation, UK has posted a single-year Academic Progress Rate of 977 or higher in every season under Calipari, including a perfect 1,000 in the last four single-year reports. Kentucky's four-year composite score in the most recent report, which was released in May, was a 1,000, earning the team an NCAA academic award for the third year in a row for finishing in the top 10 percent of Division I men's basketball programs.

Under Calipari, the Wildcats routinely post a 3.0 grade-point average or better.

#### Dream Maker

As someone who prides himself on helping young men reach their dreams, Coach Cal has helped 42 players get selected in the NBA Draft during his college coaching career, including 31 over his first eight seasons at Kentucky, which is more than any other coach. • Four No. 1 overall selections (Derrick Rose, John Wall, Anthony Davis and Karl-Anthony Towns) during the nine drafts from 2008

to 2016. No other coach has more than two No. 1 picks

- In 2010, five of his UK players were selected in the first round for the first time in NBA history
- His six players in the 2012 and 2015 NBA drafts are the most in the two-round era

#### UK Collegiate Awards Under Calipari

All-America Honors	All-SEC	NCAA Regional Tournament
DeMarcus Cousins (2010) AP (1), NABC (2), USBWA (2), SN (2)	D. Cousins (2010) 1st (Coaches/AP) P. Patterson (2010) 1st (Coaches)/2nd (AP)	DeMarcus Cousins 2010 John Wall 2010
John Wall (2010)	John Wall (2010) 1st (Coaches/AP) T. Jones (2011) 1st (Coaches/AP)	Josh Harrellson 2011 B. Knight (MVP) 2011
AP (1), NABC (2), USBWA (2), SN (2)	B. Knight (2011) 1st (Coaches)/2nd (AP) Anthony Davis (2012)1st (Coaches/AP)	DeAndre Liggins 2011 M. Kidd-Gilchrist (MVP) 2012
Anthony Davis (2012) AP (1), NABC (2), USBWA (2), SN (2)	M. Kidd-Gilchrist (2012)1st (Coaches/AP) T. Jones (2012) 2nd (Coaches/AP)	Anthony Davis 2012 Doron Lamb 2012
Michael Kidd-Gilchrist (2012)	Doron Lamb (2012) 2nd (Coaches) Nerlens Noel (2013) 1st (Coaches/AP)	Aaron Harrison 2014 Marcus Lee 2014
AP (3), USBWA (2), NABC (3), SN (2)	Julius Randle (2014) 1st (Coaches/AP) James Young (2014) 2nd (Coaches)	Julius Randle (MVP) 2014 Willie Cauley-Stein 2015
Julius Randle (2014) NABC (3)	Devin Booker (2015) 2nd (Coaches) W. Cauley-Stein (2015)1st (Coaches/AP)	Andrew Harrison 2015 K. Towns (MVP) 2015
Willie Cauley-Stein (2015)	Aa. Harrison (2015) 2nd (Coaches/AP) K. Towns (2015) 1st (Coaches/AP)	De'Aaron Fox 2017 Isaac Humphries 2017
NABC (1), USBWA (1), SN (1)	Tyler Ulis (2016) 1st (Coaches/AP) Jamal Murray (2016) 1st (Coaches/AP)	SEC All-Tournament Team
Karl-Anthony Towns (2015) SN (3)	Malik Monk (2017) 1st (Coaches/AP) De'Aaron Fox (2017) 1st (Coaches/AP)	John Wall 2010 Eric Bledsoe 2010
Tyler Ulis (2016) AP (1), SN (1), USBWA (2), NABC (2)	Bam Adebayo (2017) 2nd (Coaches/AP)	DeMarcus Cousins 2010 Darius Miller 2011
Malik Monk (2017)	All-SEC Defensive Team Patrick Patterson 2010	Brandon Knight 2011 Josh Harrellson 2011
SN (2), USBWA (2), NABC (2), AP (2)	DeAndre Liggins 2011 Anthony Davis 2012	Anthony Davis 2012 Terrence Jones 2012
SEC Player of the Year John Wall 2010 (Coaches/AP)	Michael Kidd-Gilchrist 2012 Nerlens Noel 2013	Aaron Harrison 2014 Julius Randle 2014
Anthony Davis 2012 (Coaches/AP)	Willie Cauley-Stein 2013	Willie Cauley-Stein 2015 Aaron Harrison 2015
Tyler Ulis 2016 (Coaches/AP) Malik Monk 2017 (AP)	Willie Cauley-Stein 2015 Tyler Ulis 2016	Andrew Harrison 2015
SEC Defensive	Coaches' All-SEC Freshman Team	Jamal Murray 2016 Tyler Ulis 2016
Player of the Year Anthony Davis 2012 (Coaches)	Eric Bledsoe 2010 DeMarcus Cousins 2010	Bam Adebayo 2017 De'Aaron Fox 2017
Nerlens Noel 2013 (Coaches) Willie Cauley-Stein 2015 (Coaches)	John Wall 2010 Brandon Knight 2011	Dominique Hawkins 2017
Tyler Ulis 2016 (Coaches)	Terrence Jones 2011 Doron Lamb 2011	SEC Tournament MVP John Wall 2010
SEC Freshman(Coaches)/Newcomer(AP) of the Year	Anthony Davis 2012 Michael Kidd-Gilchrist 2012	Darius Miller 2011 Willie Cauley-Stein 2015
DeMarcus Cousins 2010 (Coaches) John Wall 2010 (AP)	Willie Cauley-Stein 2013 Archie Goodwin 2013	Tyler Ulis 2016 De'Aaron Fox 2017
Terrence Jones 2011 (Coaches/AP)	Nerlens Noel 2013	De Adron Fox 2017
Anthony Davis 2012 (Coaches/AP) Nerlens Noel 2013 (Coaches/AP)	Alex Poythress 2013 Julius Randle 2014	
Julius Randle 2014 (Coaches/AP) Karl-Anthony Towns 2015 (Coaches/AP)	James Young 2014 Devin Booker 2015	
Malik Monk 2017 (Coaches/AP)	Trey Lyles 2015 Karl-Anthony Towns 2015	
SEC Sixth Man of the Year Darius Miller 2012 (Coaches)	Tyler Ulis 2015 Jamal Murray 2016	
Kyle Wiltjer 2013 (Coaches)	Malik Monk 2017	
Devin Booker 2015 (Coaches)	De'Aaron Fox 2017 Bam Adebayo 2017	
CoSIDA Academic All-America Alex Poythress (2nd) 2016	NCAA Final Four Team Anthony Davis (MVP) 2012	
Alex + 67(11/635 (2110) 2010	Michael Kidd-Gilchrist 2012	
	Doron Lamb 2012 Julius Randle 2014	
	James Young 2014	

Churned out 31 NBA Draft picks, 24 first-rounders, three No. 1 overall selections, seven top-five picks and 17 lottery picks at
Kentucky

• Of the 49 players who have finished their college careers at Kentucky under Calipari, 31 have been selected in the NBA Draft (63.3 percent)

• Of the 21 players at UK who have declared for the NBA Draft after their freshman seasons, all 21 have been first-round picks. He is 25 for 25 in that regard when including his players from Memphis

- Dating back to the 2008 draft, 36 players under Coach Cal have been taken in the NBA Draft, including 26 first-rounders
- Only coach to produce the top two picks in the same draft (2012 Anthony Davis and Michael Kidd-Gilchrist)

Produced a top-10 pick in 10 straight drafts since 2008. No other school has had a first-rounder in each of the last nine drafts

#### **Developing Talent**

John Calipari hasn't just signed the best talent in the country while he's been at Kentucky; he's been the best at developing that talent and getting it ready for the next level.

Of the 27 top-25 Rivals.com players Kentucky has signed and have completed their college eligibility, 24 were drafted and 21 were selected in the first round. Those draft numbers don't include Wenyen Gabriel, Sacha Killeya-Jones, transfers or the 2017 class, all of whom are still in school.

But that's only half the story. Calipari's players don't just make it to the pros; they're better prepared than anyone else. The proof is in the numbers.

Over the course of his career, Calipari's more than 45 NBA pros have nearly \$1.5 billion in NBA contracts alone, which doesn't include endorsement deals and overseas contracts. Of his UK players in the NBA, they've earned more than \$1 billion in guaranteed contracts.

#### **Double-Digit Win Streaks**

Kentucky's 38-game winning streak in 2014-15 was historic, but it wasn't completely out of the norm for John Calipari. With UK's 14-game winning streak at the end of the 2016-17 season, Calipari has 18 streaks in his career where his teams have won 10 or more consecutive games during the season.

They've won 15 or more straight games nine times, 20 or more six times, 25 or more five times, and 30 or more one time. Kentucky 14-game winning streak before its season-ending loss last season was its longest since the 38-game winning streak in 2014-15.

1. 38 Kentucky, 2014-15	10. 14 Kentucky, 2016-17
2. 27 Memphis, 2008-09	14 UMass, 1991-92
3. 26 Memphis, 2007-08	12. 12 Memphis, 2007-08
26 UMass, 1995-96	12 Memphis, 2002-03
5. 25 Memphis, 2006-07	12 UMass, 1992-93
6. 24 Kentucky, 2011-12	15. 11 Memphis, 2003-04
7. 19 Kentucky, 2009-10	16. 10 Memphis, 2001-02
8. 16 UMass, 1994-95	10 UMass, 1993-94
9. 15 Memphis, 2005-06	10 Kentucky, 2010-11

#### **Calipari Knows Defense**

John Calipari's 2014-15 Kentucky Wildcat team was heralded as one of the best defensive teams ever. However, defense has always been a staple of Calipari-coached teams. Dating back to complete NCAA records beginning in 2001-02, Calipari's teams have been among national leaders in several critical defensive categories.

Year	FG % Def.	Rebound Margin	Scoring Margin	Blocks	
2001-02 (UM)	13th (39.5)	11th (+6.6)	15th (+11.2)	54th (4.4)	
2002-03 (UM)	28th (40.6)	44th (+4.1)	32nd (+8.0)	26th (5.1)	
2003-04 (UM)	34th (40.5)	58th (+3.4)	48th (+7.1)	20th (5.0)	
2004-05 (UM)	4th (38.4)	75th (+2.9)	62nd (+5.9)	13th (5.4)	
2005-06 (UM)	2nd (38.0)	9th (+6.7)	5th (+14.6)	8th (6.4)	
2006-07 (UM)	12th (39.0)	28th (+5.3)	5th (+5.8)	12th (5.9)	
2007-08 (UM)	12th (39.1)	16th (+6.2)	2nd (+18.0)	8th (6.1)	
2008-09 (UM)	1st (37.1)	19th (+6.1)	2nd (+16.3)	7th (6.0)	
2009-10 (UK)	3rd (37.8)	4th (+8.1)	6th (+14.3)	4th (7.2)	
2010-11 (UK)	15th (39.4)	60th (+3.6)	13th (+11.4)	3rd (6.3)	
2011-12 (UK)	1st (37.4)	12th (+6.8)	1st (+16.8)	1st (8.6)	
2012-13 (UK)	30th (39.2)	48th (+4.3)	48th (+8.2)	3rd (6.6)	
2013-14 (UK)	59th (41.1)	2nd (+9.4)	43rd (+8.2)	13th (5.9)	
2014-15 (UK)	1st (35.4)	15th (+6.8)	1st (+20.1)	2nd (6.9)	
2015-16 (UK)	24th (39.7)	39th (+5.2)	17th (+11.4)	6th (5.8)	
2016-17 (UK)	98th (42.4)	39th (+4.7)	9th (+13.4)	15th (5.3)	
2017-18 (UK)	69th (41.1)	58th (+5.0)	80th (+8.8)	26th (5.4)	
				rank	ings through Jan. 10

Former Players' NBA Awards NBA Player of the Year John Wall (3rd) 2017 Tyreke Evans (1st) 2010 John Wall 2016 Derrick Rose 2011 D. Cousins (2nd) 2016 Derrick Rose (1st) 2010 **DeMarcus** Cousins 2015 Anthony Davis (1st) 2015 Marcus Camby (1st) 1997 Anthony Davis 2015 NBA Rookie of the Year D.Cousins (2nd) 2015 John Wall 2015 Karl-Anthony Towns 2016 Derrick Rose (1st) 2012 All-NBA Defensive Team Anthony Davis 2014 Tyreke Evans 2010 Derrick Rose (1st) 2011 Anthony Davis (2nd) John Wall 2014 2017 Derrick Rose Anthony Davis (2nd) 2015 Derrick Rose 2012 2009 All-NBA Rookie Team John Wall (2nd) Derrick Rose 2011 2015 NBA Defensive Player of Jamal Murray (2nd) 2017 Marcus Camby (1st) Derrick Rose 2008 2010 K.Towns (1st) 2016 Marcus Camby (1st) 2007 the Year Marcus Camby 2007 Devin Booker (1st) 2016 Marcus Camby (2nd) 2006 NBA All-Star Game MVP W.Cauley-Stein (2nd) 2016 Marcus Camby (2nd) 2005 Anthony Davis 2017 NBA Cares Community Assist Nerlens Noel (1st) 2015 NBA Rising Stars Challenge Award Anthony Davis (1st) 2013 NBA All-Star Team DeMarcus Cousins 2017 M. Kidd-Gilchrist (2nd) 2013 D. Cousins 2017 MVP John Wall 2016 Brandon Knight (1st) 2012 Anthony Davis 2017 Jamal Murray 2017 D. Cousins (1st) 2011 John Wall 2017 John Wall 2011 All-NBA Team John Wall (1st) 2011 **DeMarcus** Cousins 2016 Tyreke Evans 2010 Anthony Davis (1st) 2017 Eric Bledsoe (2nd) 2011 Anthony Davis 2016

**Recruiting Trail** 

The Wildcats have signed more top-25 players under John Calipari's leadership than any other school. Nearly a quarter of all Rivals' top-10 prospects nationally over the past nine classes have signed with Coach Cal and the Cats.

PLAYER (YEAR)	ESPN	RIVALS		MCD	IB
Tyler Herro ('18)	27	38	40	NICD	10
Keldon Johnson ('18)	7	18	11		
Immanuel Quickley ('18)	12	10	13		
Jemarl Baker ('17)	66	82	90		
Hamidou Diallo ('17)	25	10~	11		
Shai Gilgeous-Alexander ('17)	35 24	34 22	20 33	Y	Y
Quade Green ('17) Kevin Knox ('17)	10	10	55 18	Y	Ý
Nick Richards ('17)	17	17	15	Ŷ	Ŷ
Jarred Vanderbilt ('17)	19	14	12	Ŷ	Ŷ
PJ Washington ('17)	12	15	9	Y	Y
Bam Adebayo ('16)	5	7	12	Y	Y
Brad Calipari ('16)	NR	NR	NR	v	Y
De'Aaron Fox ('16) Wenyen Gabriel ('16)	6 14	6 13	6 14	Y	Ý
Sacha Killeya-Jones ('16)	24	24	25	Y	•
Malik Monk ('16)	9	9	10	Ý	Υ
Tai Wynyard ('16)	NR	NR	NR		
Isaiah Briscoe ('15)	13	10	16	Y	Y
Jonny David ('15)	NR@	NR@			
Isaac Humphries ('15)	49	NR^	62 2		v
Skal Labissiere ('15) Charles Matthews ('15)	2 42	1 48	2 74		Y Y
Jamal Murray ('15)	NA^	9	10		•
Dillon Pulliam ('15)	NA <sup>#</sup>	NA#	NA#		
Devin Booker ('14)	18	29	22	Y	Υ
Trey Lyles ('14)	6	13	17	Y	Y
Karl-Anthony Towns ('14)	9	5	2	Y	Y
Tyler Ulis ('14) EJ Floreal ('13)	25	21 NP@	20 NB@	Y	Y
Aaron Harrison ('13)	NR@ 9	NR@ 7	NR@ 5	Y	Y
Andrew Harrison ('13)	5	5	3	Ý	Ý
Dominique Hawkins ('13)	NR	NR	151	·	
Dakari Johnson ('13)	7	9	8	Y	Υ
Marcus Lee ('13)	25	19	14	Y	Y
Julius Randle ('13)	3	2	2	Y	Y
Derek Willis ('13) James Young ('13)	NR 8	115 11	58 10	Y	Y
James Young ('13) Archie Goodwin ('12)	8 15	14	10	Ϋ́	Ϋ́
Willie Cauley-Stein ('12)	40	40	47		•
Tod Lanter ('12)	NA#@		9 NA#@		
Julius Mays ('12)	NA#	NA#	NA#		
Nerlens Noel ('12)	1	2	1		Y
Alex Poythress ('12)	13 NA#	8 NA#	7 NA#	Y	Y
Twany Beckham ('11) Anthony Davis ('11)	NA# 1	NA# 2	1 1	Y	Y
Ryan Harrow ('11)	NA#	Z NA#	NA#	'	
M. Kidd-Gilchrist ('11)	4	3	2	Y	Y
Sam Malone ('11)	NR@	NR@			
Brian Long ('11)	NR@	NR@			
Marquis Teague ('11)	8	5	6	Y	Y
Kyle Wiltjer ('11) Terrence Jones ('10)	19 0	22	21 8*	Y	Y
Terrence Jones ('10) Enes Kanter ('10)	9 25	13 3	8* 3*	Y	Y
Brandon Knight ('10)	4	6	5 6*	Y	Y
Doron Lamb ('10)	29	21	28*	Ý	Ý
Jarrod Polson ('10)	NR@	NR@	NR*@		
Stacey Poole, Jr. ('10)	51	33	67*		
Eloy Vargas ('10)	NA#	NA#	NA*#		
Eric Bledsoe ('09)	NR	23	37* 2*		V
DeMarcus Cousins ('09) Darnell Dodson ('09)	4 NA#	2 NA#	3* NA*#	Y	Y
Darnell Dodson ('09) Jon Hood ('09)	NA# 92	NA# 40	46*		
Daniel Orton ('09)	13	22	40 17*		Y
John Wall ('09)	5	1	2*		Ý
. ,					
Top-10 Players	21		21		
Top-25 Players Top-50 Players	38 44		39 45		
10p-30 Flayers	44	-+/			
McDonald's All-Americans				30	
Jordan Brand Classic All-America	ans			35	

\* Scout.com ranking | ~ final ranking in the 2017 class before early enrollment | ^ reclassified after final rankings were released | # transfer | @ joined team as walk-on A "players-first" coach with a penchant for helping people reach their dreams, John Calipari, a Naismith Memorial Basketball Hall of Famer, has guided six teams to the Final Four, led one to a national championship and helped 42 players get selected in the NBA Draft during his 25-year college coaching career.

Calipari guided Kentucky to its eighth national championship and his first national title in 2012. In becoming only the second coach in NCAA history to lead three different schools to the Final Four, he has racked up more than 600 victories, 18 NCAA Tournament appearances, six Final Fours and numerous national coach of the year honors.

In 2015, Coach Cal led college basketball's first ever 38-0 team, and became one of just three coaches to make four Final Fours in a five-year span. At the end of the season, Calipari became the 96th coach to join the Naismith Memorial Basketball Hall of Fame.

While building a program out of obscurity at Massachusetts, laying the foundation at Memphis and restoring luster at the sport's greatest program at Kentucky, he has totaled the second-most wins in NCAA history in the first 20 years of a college coaching career.

Quite honestly, though, Calipari's on-court success overshadows a much more significant picture. In his goal to lead a players-first program, he has helped 42 players realize their dreams and guide them to NBA Draft selections, including a record five first-round draft picks in 2010. Two years later, six Wildcats heard their names called at the 2012 draft, the most in the two-round draft era. UK, with Calipari's help, would tie those six picks again in 2015, including a record-tying four lottery selections. His four No. 1 overall picks are twice as many as any other coach, and he's had 31 players drafted during his first eight years at Kentucky, including 24 first-round picks.

Calipari's players have entered the league NBA-ready. He's coached an MVP, four All-NBA players, three Rookie of the Year winners, and 10 players from Calipari's first six teams at Kentucky have made the NBA All-Rookie teams.

Much like he did at UMass, where his players graduated at nearly 80 percent, Calipari has stressed academics. Fifteen of his last 18 seniors at Memphis earned their bachelor's degrees, and all 17 players at UK who were eligible to graduate by the end of their senior years walked away with a diploma in hand, including three players who earned their degree in just three years. Calipari's teams routinely have posted a combined team grade-point averages of 3.0 or better.

His foundation, The Calipari Foundation, has raised millions of dollars to help the lives of those in need in the Commonwealth and across the country. In 2010, he used a telethon to raise more than \$1 million for victims of the devastating earthquake in Haiti. He organized another one in 2012 for victims of Superstorm Sandy and another one in 2017 for victims of Hurricane Harvey.

In 2013, Calipari came up with the idea of hosting an annual alumni weekend around his basketball fantasy experience with the intent to raise money for charity. After generating \$350,000 for selected organizations and charities during the inaugural game, the weekend (the game and the fantasy experience) has generated more than \$1 million for charity every year since, including in 2014 without the funds from an alumni game and 2016 with a celebrity softball game in place of the traditional basketball game.

In 2017, Coach Cal was named the head coach of the 2017 USA Basketball Men's U19 World Cup Team, which finished third at the 2017 FIBA U19 World Cup in Cairo.

Author of five books, including the New York Times Best Seller "Players First: Coaching from the Inside Out," Calipari is a master of communication and maximizing talent. He lives by the motto that "it's never a matter of how far you have fallen, but instead it's about how high you bounce back."



# **COACH CALIPARI**

### **BIOGRAPHICAL INFORMATION**

Date of Birth: Feb. 10, 1959 | Wife: Ellen Children: Erin, Megan, Brad

Education Clarion State (1982)

#### Head Coaching Experience

University of Massachusetts (1989-96) New Jersey Nets (NBA) (1997-99) University of Memphis (2001-09) University of Kentucky (2010-present)

### **COACHING AWARDS**

 2015 Naismith Memorial Basketball Hall of Fame Inductee

- 2015 AP National Coach of the Year
- 2015 Naismith National Coach of the Year
- 2015 NABC National Coach of the Year
- 2015 The Sporting News National Coach of the Year
- 2015 Adolph Rupp National Coach of the Year
- 2015 SEC Coach of the Year (AP/Coaches)
- 2015 USBWA District IV Coach of the Year

• 2012 Nell & John Wooden Coach of the Year Leadership Award

- 2012 Naismith National Coach of the Year Finalist
- 2012 SEC Coach of the Year (AP/Coaches)
- 2010 Adolph Rupp National Coach of the Year
- 2010 Naismith National Coach of the Year Finalist
- 2010 SEC Coach of the Year (AP)
- 2010 Sporting News SEC Coach of the Year
- 2010 Yahoo! Sports SEC Coach of the Year
- 2010 USBWA District IV Coach of the Year
- 2009 NABC National Co-Coach of the Year
- 2009 Sports Illustrated National Coach of the Year
- 2009 Phelan National Coach of the Year
- 2009 Iba National Coach of the Year Finalist
- 2009 C-USA Coach of the Year
- 2008 Naismith National Coach of the Year
- 2008 C-USA Coach of the Year
- 2008 Iba National Coach of the Year Finalist
- 2008 Phelan National Coach of the Year Finalist
- 2007 Phelan National Coach of the Year Finalist
- 2007 USBWA District IV Coach of the Year
- 2007 Basketball Times South Region Coach of the Year
- 2006 C-USA Coach of the Year
- 2004 NABC District 7 Coach of the Year
- 1996 Naismith National Coach of the Year
- 1996 NABC National Coach of the Year
- 1996 The Sporting News National Coach of the Year
- 1996 Atlantic 10 Coach of the Year
- 1995 Naismith National Coach of the Year Finalist
- 1994 Naismith National Coach of the Year Finalist
- 1994 Atlantic 10 Coach of the Year
- 1993 USBWA District I Coach of the Year
- 1993 Atlantic 10 Coach of the Year
- 1992 Eastern Basketball Coach of the Year

### NCAA DIVISION I ACTIVE WINNINGEST COACHES

(On-Court By Percentage - Min. 10 yrs. at Division I level)

PCT.
.817
.791
.782
.764
.763
•

\*numbers going into the 2017-18 season

### SINCE 2005-06 ...

Since the 2005-06 season, John Calipari's on-court record ranks him as the winningest coach. Totals through Jan. 9, 2018.

	Соасн	RECORD	
1.	John Calipari	399-70	
2.	Bill Self	382-74	
3.	Mike Krzyzewski	363-86	
4.	Roy Williams	359-104	
5.	Mark Few	358-79	

### MISCELLANEOUS **ON-COURT RECORDS**

Overall On-Court Record:	707-196 (.783)
March/April Record:	152-42 (.784)
NCAA Record:	51-17 (.750)
Record in Conference Games:	
Record in Conference Tournament	t:53-12 (.815)

- Calipari owns the most single-season wins with 38, tying his own record (Memphis in '08 and UK in '12) in 2016 with 38 wins
- Calipari is one of two coaches (Roy Williams) in NCAA Division I history to have 400 or more wins in the first 16 years as a head coach. Calipari had 416 wins in his first 16 years
- Calipari is the winningest coach in NCAA Division I history for a five-year span with 173 victories (2008-12)
- Calipari is the first coach in NCAA Division I history to record five straight on-court 30-win seasons. Memphis hit the 30-win plateau from 2006-09
- Calipari is one of only two coaches (Rick Pitino) to lead three different schools to a Final Four
- Calipari is one of only three coaches (John Wooden, Mike Kzryzewski) to go to four Final Fours in five seasons
- Calipari started with a 54-0 record in Rupp Arena as head coach of the Wildcats
- Calipari has 31 players that have been chosen in the NBA Draft (24 first-round picks) over the last eight seasons
- Calipari has more wins (327) in a 10-year period (2006-15) than any other coach in college basketball history
- Calipari is the second-fastest Division I men's basketball coach to reach 200 victories at a single school, behind only LIU-Brooklyn's Claire Bee
- Calipari's 29 combined regular season and tournament league titles trail only Mark Few of Gonzaga for the most among active coaches
- Calipari became the fourth-fastest coach to 700 on-court wins, behind only Adolph Rupp, Jerry Tarkanian and Roy Williams

### **CAL IN CONFERENCE**

	CONFERENCE	Tournament	Conference
SEC COACHES	CHAMPIONSHIPS	Championships	Coach of the Year
Avery Johnson, Alabama	0	0	0
Mike Anderson, Arkansas	1	1	1
Bruce Pearl, Auburn	7	2	7
Michael White, Florida	3	0	3
Mark Fox, Georgia	4	0	3
John Calipari, Kentucky	15	14	9
Will Wade, LSU	0	0	1
Cuonzo Martin, Missouri	1	0	1
Andy Kennedy, Ole Miss	0	1	2
Ben Howland, Mississippi State	7	5	3
Frank Martin, South Carolina	0	0	1
Rick Barnes, Tennessee	3	1	5
Billy Kennedy, Texas A&M	5	2	4
Bryce Drew, Vanderbilt	4	2	3
TOTALS	50	28	43

### **CALIPARI VS. ALL OPPONENTS**

Alabama 13-3
Albany 1-0
Arizona 1-1
Arizona State 2-1
Arkansas 10-6
Arkansas-Little Rock 3-0
Arkansas-Pine Bluff 1-0
Arkansas State 4-0
Auburn
Austin Peay 6-1
Baylor 1-2
Belmont 2-0
Boise State 1-0
Boston 7-1
Boston College 2-0
Bradley 1-0
Bucknell 1-0
Buffalo 2-0
BYU 1-0
Cal State Northridge 1-0
Canisius 1-0
Central Conn. St 2-0
Charlotte 2-3
Chattanooga 2-0
Christian Brothers 2-0
Cincinnati
Cleveland State 4-0
Coastal Carolina 1-0
Colorado 1-1
Colorado State 0-1
Columbia 1-0
Connecticut 2-5
Coppin State 1-0
Cornell 1-0
Dartmouth 1-0
Dayton 1-0
DePaul 4-2
Detroit 1-0
Drexel 2-0
Duke 1-2
Duquesne 12-4
East Carolina 7-0
East Tennessee State 4-0
Eastern Kentucky 3-0
Eastern Michigan 2-0
Fairfield 1-0
Florida 15-6
Florida State 1-1
Florida Tech 0-1
Fordham 5-0
Fort Wayne 1-0
Furman 1-0
-

George Mason 1-0	
George Washington 8-9	e
Georgetown 2-2	L
Georgia 15-2	2
Georgia Tech 1-2	L
Gonzaga 4-(	)
Grand Canyon 1-0	)
Hampton 1-0	)
Hartford2-0	)
Harvard 2-0	)
Hofstra 1-0	)
Holy Cross 4-2	L
Houston 16-3	3
Howard 1-0	)
Illinois 1-2	L
Illinois State 1-0	)
Indiana 3-2	2
lowa0-2	
Iowa State 2-0	)
Jackson State 2-0	
Kansas 3-6	ŝ
Kansas State 2-0	
Keene State 1-0	
Kentucky	
La Salle	
Lafayette (Pa.) 1-0	
Lamar	
LIU-Brooklyn1-0	
Lipscomb 1-0	
Long Beach State 1-0	
Louisiana Tech 1-2	
Louisville	
Loyola 1-0	
Lowell 2-2	
LSU 11-2	
Manhattan	
Marist 2-0	
Marquette 3-2	
Marshall	
Maryland 5-3	
Massachusetts	
Memphis 1-0	
Miami (Fla.) 0-2	
Miami (Ohio) 2-0	
Michigan 1-0	
Michigan State 2-2	
Middle Tennessee 3-0	
Milwaukee 1-0	
Mississippi State 11-0	
Mississippi Valley St 1-0	
Missouri	-

Montana State	. 1-(	0
Morehead State	. 2-(	0
Murray State	. 1-(	0
Nevada	. 1-(	0
New Hampshire	. 5-(	0
New Mexico		0
New Orleans	. 1-(	0
NJIT	. 1-(	0
North Carolina	. 6-	3
North Carolina State		
North Texas		
Northeastern	. 3-:	1
Northern Kentucky		0
Northwestern State		0
Notre Dame		
Oakland		
Ohio State		
Oklahoma		_
Oklahoma State		-
Old Dominion		
	13-4	
Oral Roberts		
Oregon State		
Pennsylvania		-
Penn State		
Pepperdine		
Pittsburgh		
Portland		
Princeton		-
Providence		
Purdue		
Radford		
	. 1- 16-2	
Rice		
Richmond		
Rider		
Robert Morris		
	. 1 11-4	
Saint Louis		
Sam Houston State		
Samford		-
Santa Clara		
Savannah State		
Seton Hall		
Siena		
		-
SMU South Carolina	. 7-0 13-1	-
South Connecticut		
S. Louisiana		
Southern Cal	. 2-0 15-4	
Southwest Texas St	. 1-(	υ

St. Bonaventure 17-1
St. John's 1-0
St. Joseph's 15-5
St. Mary's 1-0
St. Peter's 1-0
Stanford 3-2
Stephen F. Austin 1-0
Stony Brook 1-0
Syracuse
TCU 7-1
Tennessee 14-8
Tennessee Tech 1-0
Texas 2-2
Texas A&M 8-2
Towson State 1-0
Troy 1-0
Tulane16-0
Tulsa 11-1
UAB 14-3
UCF 5-0
UCLA 4-4
UNC Asheville 2-0
UNC Greensboro 1-0
UNC Wilmington 1-0
UIC 1-0
USF 10-1
Utah 1-1
Utah Valley 1-0
UTEP 5-0
UT Arlington 3-0
UT Martin 5-0
Valparaiso 1-0
Vanderbilt
Vermont
Villanova
Virginia Tech 3-0
Wake Forest 2-1
Washington 1-0
West Virginia 12-7
Western Kentucky 2-0
Wichita State 2-0
Winthrop 2-0
Wisconsin 1-1
Wofford 1-0
Wright State 1-0
Xavier 2-2
Yale 1-0



### NDIVIDUAL GAME RECORDS CAL ERA 12

MOST POINTS			
Pts.	Player vs. Opponent	Date	
47	Malik Monk vs. North Carolina	12-17-16	
39	De'Aaron Fox vs. UCLA	3-24-17	
37	Malik Monk vs. GEORGIA	1-31-17	
35	Jamal Murray vs. FLORIDA	2-6-16	
35	Terrence Jones vs. AUBURN	1-11-11	
34	Malik Monk at Ole Miss	12-29-16	
33	Malik Monk vs. FLORIDA	2-25-17	
33	Jamal Murray at Vanderbilt	2-27-16	
33	Jamal Murray vs. Ohio State	12-19-15	
32	Doron Lamb vs. WINTHROP	12-22-10	
30	Tyler Ulis vs. Texas A&M	3-13-16	
30	Brandon Knight vs. West Virginia	3-19-11	
29	Julius Randle vs. BELMONT	12-21-13	
29	Terrence Jones vs. Oklahoma	11-22-10	
29	Eric Bledsoe vs. East Tennessee St.	3-18-10	
28	De'Aaron Fox vs. Alabama	3-11-17	
28	Aaron Harrison vs. ROBERT MORRIS	11-17-13	
28	Archie Goodwin vs. MOREHEAD ST.	11-21-12	
28	Anthony Davis vs. VANDERBILT	2-25-12	

SEC: 37, Malik Monk vs. GEORGIA, 1-31-17 Postseason: 39, De'Aaron Fox vs. UCLA, 3-24-17 SEC Tourney: 30, Tyler Ulis vs. Texas A&M, 3-13-16 NCAA Tourney: 39, De Aaron Fox S. Acada, S. J. 24-17 Rupp Arena: 37, Malik Monk vs. GEORGIA, 1-31-17 On the Road: 34, Malik Monk at Ole Miss, 12-29-16 Neutral: 47, Malik Monk vs. North Carolina, 12-17-16 SEC Road: 34, Malik Monk at Ole Miss, 12-29-16 Ranked Opp.: 47, Malik Monk vs. North Carolina, 12-17-16 Freshmar: 47, Malik Monk vs. North Carolina, 12-17-16 Sophomore: 30, Tyler Ulis vs. Texas A&M, 3-13-16 Junior: 25, Derek Willis vs. TENNESSEE, 2-18-16 Senior: 25, Alex Poythress at Alabama, 1-19-16 Opener: 25, Terrence Jones vs. ETSU, 11-12-10 SEC Opener: 34, Malik Monk at Ole Mis, 12-29-16 \*\*In some cases, the most recent occurrence is listed

#### MOST POINTS IN AN SEC GAME

	POINTS IN AN SEC GAME	Data
Pts. 37	Player vs. Opponent Malik Monk vs. GEORGIA	Date 1-31-17
35		2-6-16
35	Jamal Murray vs. FLORIDA	
35 34	Terrence Jones vs. AUBURN	1-11-11 12-29-16
33	Malik Monk at Ole Miss	2-25-17
33	Malik Monk vs. FLORIDA	
	Jamal Murray at Vanderbilt	2-27-16
28	Jamal Murray vs. TENNESSEE	2-18-16
28 27	Anthony Davis vs. VANDERBILT Malik Monk vs. VANDERBILT	2-25-12
		2-28-17 1-21-17
27 27	Malik Monk vs. SOUTH CAROLINA	1-21-17
27	De'Aaron Fox vs. ARKANSAS	2-13-16
27	Tyler Ulis at South Carolina	1-28-12
27	Terrence Jones at LSU	
27	Anthony Davis vs. ARKANSAS	1-17-12
26	DeMarcus Cousins at South Carolina	1-26-10
26	Malik Monk vs. TEXAS A&M	1-3-17 2-13-16
	Jamal Murray at South Carolina	
26 26	Aaron Harrison vs. OLE MISS	1-6-15 1-18-14
26	Andrew Harrison vs. TENNESSEE	
26	James Young vs. MISSISSIPPI ST.	1-8-14
	Kyle Wiltjer at Ole Miss	1-29-13 2-23-11
26	Brandon Knight at Arkansas	2-23-11
	POINTS IN A HALF	
Pts.	Player vs. Opponent	Date
30	Malik Monk <sup>2</sup> vs. FLORIDA	2-25-17
27	Malik Monk <sup>1</sup> vs. North Carolina	12-17-16
27	Jamal Murray <sup>2</sup> vs. Ohio State	12-19-15
24	De'Aaron Fox <sup>2</sup> vs. UCLA	3-24-17
24	Malik Monk <sup>1</sup> at Ole Miss	12-29-16
23	Malik Monk <sup>2</sup> vs. GEORGIA	1-31-17
23	Julius Randle <sup>2</sup> vs. Michigan St.	11-12-13
22	Terrence Jones <sup>2</sup> vs. AUBURN	1-11-11
22	Eric Bledsoe <sup>2</sup> vs. MOREHEAD ST.	11-13-09
	1 - First Half; 2 - Second Half	
мозт	POINTS OFF THE BENCH	
Pts.	Player vs. Opponent	Date
35	Terrence Jones vs. AUBURN	1-11-11
32	Doron Lamb vs. WINTHROP	12-22-10
27	Malik Monk vs. VANDERBILT	2-28-17
26	Kyle Wiltjer at Ole Miss	1-29-13
24	Shai Gilgeous-Alexander vs. LOUISVILLE	12-29-17
24	Kyle Wiltjer vs. LOYOLA	12-22-11
24	Doron Lamb at North Carolina	12-4-10
23	Kyle Wiltjer vs. LIPSCOMB	12-15-12
21	Shai Gilgeous-Alexander vs. GEORGIA	12-31-17
20	Doron Lamb at Ole Miss	2-1-11
20	Doron Lamb vs. ETSU	11-12-10
моят	3-POINTERS MADE	
3's	Player vs. Opponent	Date
8	Malik Monk vs. North Carolina	12-17-16
8	Jamal Murray vs. FLORIDA	2-6-16
8	Eric Bledsoe vs. ETSU	3-18-10
моят	FREE THROWS	
FTs	Player vs. Opponent	Date
14	Tyler Ulis at Arkansas	1-21-16
13	De'Aaron Fox vs. UCLA	3-24-17
13	Julius Randle at Ole Miss	2-18-14
13	Julius Randle vs. BELMONT	12-21-13

Shai Gilgeous-Alexander vs. GEORGIA Tyler Ulis at Tennessee Dakari Johnson vs. UT ARLINGTON 12 12 12 11 12 Archie Goodwin at Ole Miss Archie Goodwin vs. MOREHEAD ST. 12 1: 12 Anthony Davis vs. LOUISVILLE 12 MOST REBOUNDS Player vs. Opponent Michael Kidd-Gilchrist vs. LOUISVILLE Rebs 12 19 Michael Kidd-Gilchrist vs. LOUISVILLE Bam Adebayo vs. Northern Kentucky Anthony Davis vs. CHATTANOOGA DeMarcus Cousins vs. LOUISVILLE Patrick Patterson vs. RIDER DeMarcus Cousins vs. SAM HOUSTON ST. Terrence Jones vs. Notre Dame Terrence Jones at Washington Wenyen Gabriel vs. URUPN 18 12 18 18 18 18 1 1 17 1: 17 16 16 Wenyen Gabriel vs. AUBURN Julius Randle vs. LSU Julius Randle vs. UNC ASHEVILLE Nerlens Noel vs. BAYLOR 16 16 16 16 Anthony Davis vs. Kansas Anthony Davis vs. LITTLE ROCK Nick Richards vs. FORT WAYNE 11 15 15 Bam Adebayo vs. FLORIDA Bam Adebayo at Missouri Julius Randle vs. Kansas State Julius Randle at South Carolina 15 15 Julius Randle vs. LSU Julius Randle vs. LSU Julius Randle vs. CLEVELAND STATE Julius Randle vs. R. MORRIS Anthony Davis vs. ST. JOHN'S Terrence Jones vs. UConn 15 15 1 15 11 15 15 15 15 2 DeMarcus Cousins vs. Tennessee

SEC: 16, Wenyen Gabriel, vs. AUBURN, 1-14-17 Postseason: 18, Bam Adebayo, vs. NKU, 3-17-17 SEC Tourney: 16, Julius Randle vs. LSU, 3-14-14 NCAA Tourney: 18, Bam Adebayo, vs. NKU, 3-17-17 Rupp Arena: 19, M. Kidd-Gilchrist vs. LOUISVILLE, 12-31-11 On the Road: 17, Terrence Jones at Wash., 11-23-10 SEC Road: 15, Bam Adebayo at Missouri, 2-21-17 Ranked Opp.: 19, M. Kidd-Gilchrist vs. LOUISVILLE, 12-31-11 Sophomore: 14, Isaiah Briscoe at Tennessee, 1-24-17 Junior: 18, Patrick Patterson vs. RIDER, 11-21-09 Senior: 14, Josh Harrellson at Arkansas, 2-23-11 Opener: 16, Julius Randle vs. UNC ASHEVILLE, 11-8-13 SEC Opener: 12, W. Cauley-Stein vs. OLE MISS, 1-6-15 \*\*In some cases, the most recent occurrence is listed SEC: 16, Wenyen Gabriel, vs. AUBURN, 1-14-17

#### MOST OFFENSIVE REBOUNDS

	OFFENSIVE REBOUNDS		
Rebs	Player vs. Opponent	Date	
9	Willie Cauley-Stein vs. ARKANSAS	2-27-14	
9	DeMarcus Cousins vs. OLE MISS	2-2-10	
9	Patrick Patterson vs. RIDER	11-21-09	
8	Bam Adebayo vs. UT MARTIN	11-25-16	
9 8 8 8	Dakari Johnson vs. GRAND CANYON	11-14-14	
8	DeMarcus Cousins vs. VANDERBILT	1-30-10	
8	Patrick Patterson at Indiana	12-12-09	
8	DeMarcus Cousins vs. S. HOUSTON ST.	11-19-09	
моѕт	DEFENSIVE REBOUNDS		
Rebs	Player vs. Opponent	Date	
15	Terrence Jones vs. Notre Dame	12-8-10	
14	DeMarcus Cousins vs. LOUISVILLE	1-2-10	
13	Anthony Davis vs. LSU	3-9-12	
13	Michael Kidd-Gilchrist vs. LOUISVILLE	12-31-11	
13	Anthony Davis vs. CHATTANOOGA	12-17-11	
13	Terrence Jones vs. Washington	11-23-10	
12	Bam Adebayo vs. Northern Kentucky	3-17-17	
12	Karl-Anthony Towns vs. GEORGIA	2-3-15	
12	Julius Randle vs. Kansas State	3-21-14	
12	Anthony Davis vs. Kansas	4-2-12	
12	Anthony Davis vs. Louisville	3-31-12	
12	Anthony Davis vs. LITTLE ROCK	1-3-12	
12	Anthony Davis VS. LITTLE ROCK	1-3-12	
	ASSISTS	Data	
Assts.	Player vs. Opponent	Date	
16	John Wall vs. HARTFORD	12-29-09	
14	Tyler Ulis vs. LSU	3-5-16	
14	John Wall vs. UNC Asheville	11-30-09	
12	De'Aaron Fox vs. STEPHEN F. AUSTIN	11-11-16	
12	Tyler Ulis at South Carolina	2-13-16	
11	Isaiah Briscoe at Ole Miss	12-29-16	
11	De'Aaron Fox vs. CLEVELAND ST.	11-23-16	
11	Tyler Ulis at Florida	3-1-16	
11	Tyler Ulis at Texas A&M	2-20-16	
11	Tyler Ulis vs. FLORIDA	2-6-16	
11	John Wall vs. East Tennessee State	3-18-10	
11	John Wall vs. RIDER	11-21-09	
SEC: 14	, Tyler Ulis vs. LSU, 3-5-16		
	ison: 11, J. Wall vs. E. Tennessee State,	3-18-10	
	Irney: 9, Andrew Harrison vs. Georgia, 3		
	ourney: 11, J. Wall vs. E. Tennessee St.,		
	rena: 16, John Wall vs. HARTFORD, 12-2		
On the	Road: 12, Tyler Ulis, at South Carolina,	2-13-16	
SEC Road: 12, Tyler Ulis, at South Carolina, 2-13-16			
Ranked Opp.: 12, Tyler Ulis, at South Carolina, 2-13-16			
	an: 16, John Wall vs. HARTFORD, 12-29		
	nore: 14, Tyler Ulis vs. LSU, 3-5-16		
	0 DoAndro Ligging vs. WINTHPOD 12.2	2 10	

2-31-17	MOST P	OINTS-REBOUNDS-ASSISTS	
2-2-16	P-R-A	Player vs. Opponent	Date
1-25-14	49 (47-0	-2) Malik Monk vs. UNC	12-17-16
1-29-13	47 (27-1	7-3) Terrence Jones vs. Notre Dame	12-8-10
1-21-12	46 (39-3	-4) De'Aaron Fox vs. UCLA	3-24-17
2-31-11	45 (29-1	3-3) Terrence Jones vs. Oklahoma	11-22-10
	45 (27-1		11-19-09
	44 (24-1		LE 12-31-11
Date	43 (33-9	-2) Jamal Murray at Vanderbilt	2-27-16
2-31-11	43 (35-8	-0) Terrence Jones vs. AUBURN	1-11-11
3-17-17	42 (33-4		2-25-17
2-17-11	42 (23-1		1-31-17
1-2-10	42 (35-6	-1) Jamal Murray vs. FLORIDA	2-6-16
1-21-09	41 (25-1		11-22-17
11-19-09	41 (37-3		1-31-17
12-8-10 1-23-10	41 (34-6		12-29-16
1-23-10 1-14-17	41 (26-1		1-8-14
3-14-17	41 (27-1		11-12-13
11-8-13	41 (27-1		1-17-12
12-1-12	`	-, -,	
4-2-12	MOSTIN	AINUTES WITHOUT A TURNOVER	
1-3-12	Mins.	Player vs. Opponent	Date
1-22-17	44	Darius Miller at Arkansas	2-23-11
2-25-17	41	Aaron Harrison vs. LSU	2-22-14
2-21-17	40	Tyler Ulis vs. Duke	11-17-15
3-21-14	40	Áaron Harrison vs. OLE MISS	1-6-15
3-1-14	40	Alex Poythress vs. MISSOURI	2-23-13
2-22-14	39	Nerlens Noel vs. TEXAS A&M	1-12-13
1-25-13	39	Ryan Harrow at Louisville	12-29-12
1-17-13	39	Anthony Davis vs. ALABAMA	1-21-12
12-1-11	39	M. Kidd-Gilchrist vs. LOUISVILLE	12-31-11
4-2-11	38	Aaron Harrison at LSU	1-28-14
3-13-10	38	Patrick Patterson vs. Mississippi State	3-14-10
	MOST В	LOCKED SHOTS	
	Blks.	Player vs. Opponent	Date
	12	Nerlens Noel at Ole Miss	1-29-13

MOST BLOCKED SHOTS			
Blks.	Player vs. Opponent	Date	
12	Nerlens Noel at Ole Miss	1-29-13	
9	Willie Cauley-Stein vs. BOISE STATE	12-10-13	
9	Willie Cauley-Stein vs. Providence	12-1-13	
8	Nerlens Noel at Alabama	1-22-13	
8	Anthony Davis at South Carolina	2-4-12	
8	Anthony Davis vs. ST. JOHN'S	12-1-11	
7	Karl-Anthony Towns vs. VANDERBILT	1-20-15	
7	Willie Cauley-Stein vs. E. MICHIGAN	11-27-13	
7	Willie Cauley-Stein vs. MISSOURI	2-23-13	
7	Nerlens Noel at Auburn	1-19-13	
7	Nerlens Noel vs. TEXAS A&M	1-12-13	
7	Nerlens Noel vs. LIPSCOMB	12-15-12	
7	Nerlens Noel vs. PORTLAND	12-8-12	
7	Anthony Davis vs. Western Kentucky	3-15-12	
7	Anthony Davis at Vanderbilt	2-11-12	
7	Anthony Davis vs. TENNESSEE	1-31-12	
7	Anthony Davis vs. ARKANSAS	1-17-12	
7	Anthony Davis vs. SOUTH CAROLINA	1-7-12	
7	Anthony Davis vs. Kansas	11-15-11	

SEC: 12, Nerlens Noel at Ole Miss, 1-29-13 Postseason: 7, A. Davis vs. Western Kentucky, 3-15-12 SEC Tourney: 6, Anthony Davis vs. Western Reinducky, 5-15-12 SEC Tourney: 6, Anthony Davis vs. USJ, 3-11-12 NCAA Tourney: 7, A. Davis vs. Western Kent., 3-15-12 Rupp Arena: 9, W. Cauley-Stein vs. BOISE ST., 12-10-13 On the Road: 12, Nerlens Noel at Ole Miss, 1-29-13 SEC Road: 12, Nerlens Noel at Ole Miss, 1-29-13 Ranked Opp.: 12, Nerlens Noel at Ole Miss, 1-29-13 Freshman: 12, Nerlens Noel at Ole Miss, 1-29-13 Freshman: 12, Nerlens Noel at Ole Miss, 1-29-13 Sophomore: 9, W. Cauley-Stein vs. BOISE ST., 12-10-13 Junior: 4, Willie Cauley-Stein vs. ARKANSAS, 2-28-15 Senior: 6, Josh Harrellson vs. PENN, 1-3-11 Opener: 5, Anthony Davis vs. MARIST, 11-11-11 SEC Opener: 7, A. Davis vs. SOUTH CAROLINA, 1-7-12 \*\*In some cases, the most recent occurrence is listed

#### MOST STEALS

> 5 5

tls.	Player vs. Opponent	Date
1	Tyler Ulis vs. OLE MISS	1-2-16
	Willie Cauley-Stein vs. GEORGIA	1-25-14
	Nerlens Noel vs. BAYLOR	12-1-12
	John Wall vs. UConn	12-9-09
	John Wall vs. UNC Asheville	11-30-09
	Malik Monk vs. UCLA	12-3-16
	Aaron Harrison vs. ARKANSAS	2-28-15
	Willie Cauley-Stein vs. Texas	12-5-14
	DeAndre Liggins vs. TENNESSEE	2-8-11
	Darius Miller at Portland	11-19-10

SEC: 6, Tyler Ulis vs. OLE MISS, 1-2-16 Postseason: 5, John Wall vs. Mississippi State, 3-14-10 SEC Tourney: 5, John Wall vs. Mississippi State, 3-14-10 SEC Tourney: 5, John Wall vs. Mississippi State, 3-14-10 NCAA Tourney: 4, An. Harrison vs. W. Virginia, 3-26-15 Rupp Arena: 6, Tyler Ulis vs. OLE MISS, 1-2-16 On the Road: 5, Darius Miller at Portland, 11-19-10 SEC Road: 3, Fox/Monk at Ole Miss, 12-29-16 Ranked Opp.: 5, Malik Monk vs. UCLA, 12-316 Freshman: 6, Nerlens Noel vs. BAYLOR, 12-12 Sophomore: 6, Tyler Ulis vs. OLE MISS, 1-2-16 Junior: 5, Willie Cauley-Stein vs. TEXAS, 12-5-14 Senior: 4, Dominique Hawkins vs. Arkansas, 3-12-17 Opener: 4, Knox/Gilgeous-Alexander vs.UTAH VALLEY, 11-10-17 SEC Opener: 6, Tyler Ulis vs. OLE MISS, 1-2-16 \*\*In some cases, the most recent occurrence is listed

Suprover 14, 1986 Disv. Eds., NUNTHROP, 12-22-10 Senior: 10, Julius Mays vs. LAFAYETTE, 11-16-12 Opener: 12, De'Aaron Fox vs. SFA, 11-11-16 SEC Opener: 11, Isaiah Briscoe at Ole Miss, 12-29-16



## **TEAM GAME RECORDS CAL ERA**

		Data
Pts.(Score)	Opp.	Date
115 (115-69)	vs. Arizona State	11-28-16
111 (111-76)	UT MARTIN	11-25-16
110 (110-75)	AUBURN	2-21-15
108 (108-58)	MARIST	11-11-11
107 (107-73)	UIC	11-26-17
105 (105-76)	UT ARLINGTON	11-19-13
104 (104-75)	LIU BROOKLYN	11-23-12
104 (104-61)	HARTFORD	12-29-09
103 (103-100)	vs. North Carolina	
102 (102-90)	vs. Indiana	3-23-12
102 (102-92)	SAM HOUSTON ST.	11-19-09
Pts.(Score)	NTS IN A LOSS Opp.	Date
92 (97-92)	UCLA	12-3-16
85 (85-87)	at Arkansas	1-14-14
84 (90-84)	at Kansas	1-30-16
82 (87-82)	at LSU	1-28-14
80 (82-80)	at Tennessee	1-24-17
77 (79-77)	at Texas A&M	2-20-16
77 (87-77)	at UCLA	12-3-15
77 (77-82)	at North Carolina	12-14-13
77 (77-80)	at Louisville	12-19-12
76 (76-77)	at Arkansas	2-23-11
MOST POIR	NTS IN A WIN	OVER AP
Pts.(Score)	Opp.	Date
103 (103-100)	vs. North Carolina	12-17-16
102 (102-90)	vs. Indiana	3-23-12
87 (87-74)	at Ole Miss	1-29-13
86 (86-75)	vs. UCLA	3-24-17
85 (85-69)	SOUTH CAROLINA	1-21-17
85 (85-75)	OLE MISS	2-2-10
85 (85-72)	VANDERBILT	1-30-10
84 (84-67)	ARKANSAS	2-28-15
84 (84-70)	NORTH CAROLINA	12-13-14
82 (82-77)	vs. Texas A&M	3-13-16
82 (82-70)	vs. Baylor	3-25-12
	AT NEUTRAL	
Pts.(Score)	Орр.	Date
115 (115-69)	vs. Arizona State	11-28-16
103 (103-100)	vs. North Carolina	12-17-16
102 (102-90)	vs. Indiana	3-23-12
100 (100-71)	vs. ETSU	3-18-10
96 (96-73)	vs. Hofstra	12-11-16
94 (94-57)	vs. UNC Asheville	11-30-09
93 (93-76)	vs. Monmouth	12-9-17
93 (93-80)	vs. Georgia	3-12-16
91 (91-67) 90 (90-60)	vs. Auburn vs. Wake Forest	3-14-15 3-20-10
	ΙΝ ΝCAA ΤΟυ	IRNEY
Pts.(Score)	Opp.	Date
102 (102-90)	vs. Indiana	3-23-12
100 (100-71)	vs. ETSU	3-18-10
90 (90-60)	vs. Wake Forest	3-20-10
87 (87-71)	vs. Iowa State	3-17-12
86 (86-75)	vs. UCLA	3-24-17
85 (85-57)	vs. Stony Brook	3-17-16
82 (82-70)	vs. Baylor	3-25-12
81 (81-66)	vs. Western Kentuc	ky3-15-12
79 (79-70)	vs. NKU	3-17-17
79 (79-56)	vs. Hampton	3-19-15
	IN SEC TOURI	
Pts.(Score)	Opp. vs. Georgia	Date 3-12-16
93 (93-80) 91 (91-67)	vs. Georgia vs. Auburn	
91 (91-67) 85 (85-59)		3-14-15 3-11-16
85 (85-59) 85 (85-67)	vs. Alabama vs. LSU	3-11-16 3-14-14
	vs. LSO vs. Arkansas	3-14-14 3-12-17
82 (82-65) 82 (82-77)	vs. Texas A&M	3-13-16
82 (82-77) 79 (79-74)	vs. Alabama	3-13-16 3-11-17
78 (78-63)	vs. Arkansas	3-15-15
75 (75-66)	vs. Ole Miss	3-11-11
75 (75-00) 75 (75-74)	vs. Miss. State	3-11-11
	IN RUPP AREN	IA WIN
Pts.(Score)	Opp.	Date
111 (111-76)	UT MARTIN	11-25-16
110 (110-75)	AUBURN	2-21-15
108 (108-58)	MARIST	11-11-11
107 (107-73)	UIC	11-26-17
105 (105-76) 104 (104-75)	UT ARLINGTON LIU BROOKLYN	11-19-13 11-23-12
1041104-701	LIO DIVOUKLIN	71-52-15

104 (104-75) LIU BROOKLYN 11-23-12

			_
104 (104 (1)		12 20 00	
104 (104-61) 102 (102-92)	HARTFORD SAM HOUSTON ST.	12-29-09	
101 (101-70	CLEVELAND STATE		
101 (101-49)	LAFAYETTE	11-16-12	
101 (101-70)	ARKANSAS	1-23-10	
	. IN ROAD GAN		
Pts.(Score) 99 (99-76)	Opp. at Ole Miss	Date 12-29-16	
90 (90-73)	at Indiana	12-29-10	
89 (89-62)	at South Carolina	2-13-16	
89 (89-77)	at Florida	1-12-10	
88 (88-81)	at Mississippi St.	1-17-17	
88 (88-79)	at Florida	3-1-16	
87 (87-81)	at Vanderbilt	1-10-17	
87 (87-74)	at Ole Miss at South Carolina	1-29-13 2-4-12	
86 (86-52)	at south Carolina	2-4-12	
MOST PO	INTS IN A HALF		
Pts.	Opp.	Date	
63 <sup>2</sup>	UT ARLINGTON	11-19-13	
63 <sup>2</sup>	MARIST	11-11-11	
60 <sup>1</sup> 58 <sup>1</sup>	at Ole Miss vs. Arizona State	12-29-16	
58 <sup>2</sup>	UT MARTIN	11-28-16 11-25-16	
58 <sup>2</sup>	AUBURN	2-21-15	
57 <sup>2</sup>	vs. Arizona State	11-28-16	
57 <sup>1</sup>	ARKANSAS	1-23-10	
57 <sup>1</sup>	HARTFORD	12-29-09	
56 <sup>2</sup>	ARKANSAS	1-7-17	
56 <sup>1</sup>	vs. North Carolina		
56 <sup>1</sup> 56 <sup>1</sup>	CLEVELAND STATE DREXEL	11-23-16 12-21-09	
<sup>1</sup> - First Half; <sup>2</sup>		12-21-09	
,			
FEWEST P			
Pts.(Score)	Opp.	Date	
48 (48-64)	vs. Vanderbilt	3-15-13	
50 (50-64) 52 (52-69)	at Notre Dame at Florida	11-29-12 2-12-13	
54 (54-60)	vs. UConn	4-7-14	
55 (55-48)	ALABAMA	3-4-14	
55 (55-59)	at Alabama	1-22-13	
55 (55-64)	BAYLOR	12-1-12	
55 (55-56)	vs. UConn	4-2-11	
56 (56-49)	vs. Kansas State COLUMBIA	3-21-14	
56 (56-46)	COLUIVIBIA	12-10-14	
FEWEST P	OINTS IN A WI	N	
Pts.(Score)	Орр.	Date	
Pts.(Score) 55 (55-48)	Opp. ALABAMA	<b>Date</b> 3-4-14	
Pts.(Score) 55 (55-48) 56 (56-49)	Opp. ALABAMA vs. Kansas State	Date 3-4-14 3-21-14	
Pts.(Score) 55 (55-48) 56 (56-49) 56 (56-46)	<b>Opp.</b> ALABAMA vs. Kansas State COLUMBIA	Date 3-4-14 3-21-14 12-10-14	
Pts.(Score) 55 (55-48) 56 (56-49) 56 (56-46) 57 (57-44)	Opp. ALABAMA vs. Kansas State COLUMBIA at Georgia	Date 3-4-14 3-21-14 12-10-14 1-24-12	
Pts.(Score) 55 (55-48) 56 (56-49) 56 (56-46)	<b>Opp.</b> ALABAMA vs. Kansas State COLUMBIA	Date 3-4-14 3-21-14 12-10-14	
Pts.(Score) 55 (55-48) 56 (56-49) 56 (56-46) 57 (57-44) 58 (58-50) 58 (58-38) 58 (58-43)	Opp. ALABAMA vs. Kansas State COLUMBIA at Georgia at Louisville	Date 3-4-14 3-21-14 12-10-14 1-24-12 12-27-14	
Pts.(Score) 55 (55-48) 56 (56-49) 56 (56-46) 57 (57-44) 58 (58-50) 58 (58-38) 58 (58-43) 58 (58-56)	Opp. ALABAMA vs. Kansas State COLUMBIA at Georgia at Louisville PROVIDENCE at South Carolina at Vanderbilt	Date 3-4-14 3-21-14 12-10-14 1-24-12 12-27-14 11-30-14 1-24-14 2-20-10	
Pts.(Score)           55 (55-48)           56 (56-49)           56 (56-46)           57 (57-44)           58 (58-50)           58 (58-38)           58 (58-43)           58 (58-50)           58 (58-50)           58 (58-50)           58 (58-50)           58 (58-50)           58 (58-50)           58 (58-50)           58 (58-50)           58 (58-50)           59 (59-57)	Opp. ALABAMA vs. Kansas State COLUMBIA at Georgia at Louisville PROVIDENCE at South Carolina at Vanderbilt vs. Princeton	Date           3-4-14           3-21-14           12-10-14           1-24-12           12-27-14           11-30-14           -24-12           2-20-10           3-1-11	
Pts.(Score)           55 (55-48)           56 (56-49)           56 (56-46)           57 (57-44)           58 (58-50)           58 (58-38)           58 (58-43)           58 (58-50)           58 (58-50)           58 (58-50)           58 (58-50)           58 (58-50)           58 (58-50)           58 (58-50)           58 (58-50)           59 (59-57)           60 (60-58)	Opp. ALABAMA vs. Kansas State COLUMBIA at Georgia at Louisville PROVIDENCE at South Carolina at Vanderbilt vs. Princeton at Vanderbilt	Date           3-4-14           3-21-14           12-10-14           1-24-12           12-30-14           11-30-14           1-24-12           2-20-10           3-1-11           1-10-13	
Pts.(Score) 55 (55-48) 56 (56-49) 56 (56-46) 57 (57-44) 58 (58-50) 58 (58-38) 58 (58-43) 58 (58-43) 58 (58-43) 59 (59-57) 60 (60-58) 60 (60-51)	Opp. ALABAMA vs. Kansas State COLUMBIA at Georgia at Louisville PROVIDENCE at South Carolina at Vanderbilt vs. Princeton at Vanderbilt vs. LSU	Date 3-4-14 3-21-14 12-10-14 1-24-12 12-27-14 11-30-14 1-24-14 2-20-10 3-1-11 1-10-13 3-9-12	
Pts.(Score) 55 (55-48) 56 (56-49) 56 (56-46) 57 (57-44) 58 (58-50) 58 (58-38) 58 (58-43) 58 (58-43) 58 (58-43) 59 (59-57) 60 (60-58) 60 (60-51)	Opp. ALABAMA vs. Kansas State COLUMBIA at Georgia at Louisville PROVIDENCE at South Carolina at Vanderbilt vs. Princeton at Vanderbilt	Date 3-4-14 3-21-14 12-10-14 1-24-12 12-27-14 11-30-14 1-24-14 2-20-10 3-1-11 1-10-13 3-9-12	_
Pts.(Score) 55 (55-48) 56 (56-49) 56 (56-46) 57 (57-44) 58 (58-50) 58 (58-38) 58 (58-43) 58 (58-43) 58 (58-56) 59 (59-57) 60 (60-58) 60 (60-51) FEWEST P Pts.(Score)	Opp. ALABAMA vs. Kansas State COLUMBIA at Georgia at Louisville PROVIDENCE at South Carolina at Vanderbilt vs. Princeton at Vanderbilt vs. LSU TS. AT NEUTRA Opp.	Date 3-4-14 3-21-14 12-10-14 1-24-12 12-27-14 11-30-14 2-20-10 3-1-11 1-10-13 3-9-12 AL SITE Date	_
Pts.(Score)           55 (55-48)           56 (56-49)           56 (56-46)           57 (57-44)           58 (58-50)           58 (58-38)           58 (58-43)           58 (58-56)           59 (59-57)           60 (60-51)           FEWEST P           Pts.(Score)           48 (48-64)	Opp. ALABAMA vs. Kansas State COLUMBIA at Georgia at Louisville PROVIDENCE at South Carolina at Vanderbilt vs. Princeton at Vanderbilt vs. LSU TS. AT NEUTRA Opp. vs. Vanderbilt	Date           3-4-14           3-21-14           12-10-14           12-27-14           11-30-14           1-24-12           2-20-10           3-1-11           1-10-13           3-9-12           L SIFE           Date           3-15-13	_
Pts.(Score)           55 (55-48)           56 (56-49)           56 (56-46)           57 (57-44)           58 (58-50)           58 (58-38)           58 (58-38)           58 (58-56)           59 (59-57)           60 (60-58)           60 (60-51)           FEWEST P           Pts.(Score)           48 (48-64)           54 (54-60)	Opp. ALABAMA vs. Kansas State COLUMBIA at Georgia at Louisville PROVIDENCE at South Carolina at Vanderbilt vs. Princeton at Vanderbilt vs. LSU TS. AT NEUTRA Opp. vs. Vanderbilt vs. UConn	Date           3-4-14           3-21-14           12-10-14           12-10-14           12-27-14           11-30-14           1-24-14           2-20-10           3-1-11           1-10-13           3-9-12           LSETE           Date           3-15-13           3-15-714	_
Pts.(Score)           55 (55-48)           56 (56-49)           56 (56-46)           57 (57-44)           58 (58-50)           58 (58-33)           58 (58-43)           58 (58-43)           58 (58-43)           58 (58-56)           59 (59-57)           60 (60-51) <b>FEWEST P Pts.(Score)</b> 48 (48-64)           54 (54-60)           55 (55-56)	Opp. ALABAMA vs. Kansas State COLUMBIA at Georgia at Louisville PROVIDENCE at South Carolina at Vanderbilt vs. Princeton at Vanderbilt vs. LSU TS. AT NEUTRA Opp. vs. Vanderbilt vs. UConn vs. UConn	Date           3-4-14           3-21-14           1-21-12           1-24-12           1-24-14           1-20-10           3-1-11           1-10-13           3-9-12           L SITE           Date           3-15-13           3-7-14           4-2-11	_
Pts.(Score)           55 (55-48)           56 (56-49)           56 (56-46)           57 (57-44)           58 (58-50)           58 (58-38)           58 (58-38)           58 (58-56)           59 (59-57)           60 (60-58)           60 (60-51)           FEWEST P           Pts.(Score)           48 (48-64)           54 (54-60)	Opp. ALABAMA vs. Kansas State COLUMBIA at Georgia at Louisville PROVIDENCE at South Carolina at Vanderbilt vs. Princeton at Vanderbilt vs. LSU TS. AT NEUTRA Opp. vs. Vanderbilt vs. UConn	Date           3-4-14           3-21-14           12-10-14           12-24-12           12-27-14           1-24-12           1-24-14           2-20-10           3-1-11           1-10-13           3-9-12           L SITE           Date           3-15-13           4-7-14           4-2-11           3-21-14	_
Pts.(Score)           55 (55-48)           56 (56-49)           56 (56-46)           57 (57-44)           58 (58-50)           58 (58-38)           58 (58-43)           58 (58-56)           59 (59-57)           60 (60-58)           60 (60-51) <b>FEWEST P Pts.(Score)</b> 48 (48-64)           54 (54-60)           55 (55-66)           56 (56-49)	Opp. ALABAMA vs. Kansas State COLUMBIA at Georgia at Louisville PROVIDENCE at South Carolina at Vanderbilt vs. Princeton at Vanderbilt vs. LSU <b>TS. AT NEUTRA</b> Opp. vs. Vanderbilt vs. UConn vs. UConn vs. UConn vs. Kansas State vs. Princeton vs. Florida	Date           3-4-14           3-21-14           1-21-12           1-24-12           1-24-14           1-20-10           3-1-11           1-10-13           3-9-12           L SITE           Date           3-15-13           3-7-14           4-2-11	_
Pts.(Score)           55 (55-48)           56 (56-49)           56 (56-46)           57 (57-44)           58 (58-50)           58 (58-33)           58 (58-43)           58 (58-43)           58 (58-43)           58 (58-56)           59 (59-57)           60 (60-51) <b>FEWEST P Pts.(Score)</b> 48 (48-64)           54 (54-60)           55 (55-56)           56 (56-49)           59 (59-57)           60 (60-51)	Opp. ALABAMA vs. Kansas State COLUMBIA at Georgia at Louisville PROVIDENCE at South Carolina at Vanderbilt vs. Princeton at Vanderbilt vs. LSU <b>TS. AT NEUTRA</b> Opp. vs. Vanderbilt vs. UConn vs. UConn vs. UConn vs. Kansas State vs. Princeton vs. Florida vs. LSU	Date           3-4-14           3-21-14           12-10-14           1-24-12           12-27-14           11-30-14           1-24-14           2-20-10           3-1-11           1-10-13           3-9-12           L SITE           Date           3-15-13           4-7-14           3-21-14           3-17-11	_
Pts.(Score)           55 (55-48)           56 (56-49)           56 (56-46)           57 (57-44)           58 (58-50)           58 (58-38)           58 (58-43)           58 (58-56)           59 (59-57)           60 (60-58)           60 (60-51)           Pts.(Score)           48 (48-64)           54 (54-50)           55 (55-56)           56 (56-49)           59 (59-57)           60 (60-51)	Opp. ALABAMA vs. Kansas State COLUMBIA at Georgia at Louisville PROVIDENCE at South Carolina at Vanderbilt vs. Princeton at Vanderbilt vs. LSU <b>TS. AT NEUTRA</b> Opp. vs. Vanderbilt vs. UConn vs. UConn vs. UConn vs. Kansas State vs. Princeton vs. Florida vs. LSU vs. Kansas	Date           3-4-14           3-21-14           12-10-14           12-4-12           12-27-14           1-24-14           2-20-10           3-1-11           1-10-13           3-9-12           AL SITE           Date           3-15-13           4-7-14           3-21-14           3-15-13           4-7-14           3-16-14           3-912           11-16-14           3-912	_
Pts.(Score)           55 (55-48)           56 (56-49)           56 (56-46)           57 (57-44)           58 (58-50)           58 (58-33)           58 (58-43)           58 (58-56)           59 (59-57)           60 (60-51) <b>FEWEST P Pts.(Score)</b> 48 (48-64)           54 (55-56)           56 (56-49)           59 (59-57)           60 (60-51)           60 (60-51)           60 (60-51)           61 (61-65)           62 (62-67)	Opp. ALABAMA vs. Kansas State COLUMBIA at Georgia at Louisville PROVIDENCE at South Carolina at Vanderbilt vs. Princeton at Vanderbilt vs. LSU <b>TS. AT NEUTRA</b> Opp. vs. Vanderbilt vs. UConn vs. UConn vs. UConn vs. Kansas State vs. Princeton vs. Florida vs. LSU vs. Kansas vs. Baylor	Date           3-21-14           3-21-14           12-10-14           1-24-14           1-24-14           1-30-14           1-30-14           1-30-14           1-24-14           2-20-10           3-1-11           1-10-13           3-9-12 <b>L SITE</b> Date           3-912           3-15-13           4-7-14           3-21-14           3-17-11           3-16-14           3-97-12           11-14-17           12-6-13	_
Pts.(Score)           55 (55-48)           56 (56-49)           56 (56-46)           57 (57-44)           58 (58-50)           58 (58-38)           58 (58-38)           58 (58-56)           59 (59-57)           60 (60-58)           60 (60-51) <b>FEWEST P Pts.(Score)</b> 48 (48-64)           54 (54-60)           55 (55-56)           56 (56-49)           59 (59-57)           60 (60-51)           60 (60-51)           60 (60-51)           60 (60-51)           60 (60-52)           60 (60-61)           60 (60-61)           60 (60-61)           60 (60-61)           60 (60-62)           62 (62-67)           62 (62-67)           62 (62-60)	Opp. ALABAMA vs. Kansas State COLUMBIA at Georgia at Louisville PROVIDENCE at South Carolina at Vanderbilt vs. Princeton at Vanderbilt vs. LSU <b>TS. AT NEUTRA</b> Opp. vs. Vanderbilt vs. UConn vs. UConn vs. UConn vs. UConn vs. Vanderbilt vs. Princeton vs. Florida vs. Florida vs. LSU vs. Kansas vs. Baylor vs. Ohio State	Date           3-414           3-21-14           12-10-14           12-10-14           12-27-14           11-30-14           1-24-14           2-20-10           3-1-11           1-10-13           3-9-12           L SITE           Date           3-15-13           3-15-11           3-15-11           3-15-11           3-15-11           3-15-11           3-16-14           3-91-21           11-14-17           12-6-13           3-25-11	
Pts.(Score)           55 (55-48)           56 (56-49)           56 (56-46)           57 (57-44)           58 (58-50)           58 (58-38)           58 (58-38)           58 (58-56)           59 (59-57)           60 (60-51) <b>Pts.(Score)</b> 48 (48-64)           54 (54-60)           55 (55-56)           56 (56-49)           59 (59-57)           60 (60-51)           60 (60-51)           60 (60-51)           60 (60-51)           60 (60-51)           60 (60-51)           60 (60-51)           60 (60-51)           60 (60-51)           60 (60-51)           60 (60-51)           60 (60-51)           60 (60-51)           60 (60-51)           60 (62-67)           62 (62-60)           62 (62-60)           62 (62-60)           62 (62-45)	Opp. ALABAMA vs. Kansas State COLUMBIA at Georgia at Louisville PROVIDENCE at South Carolina at Vanderbilt vs. Princeton at Vanderbilt vs. LSU <b>TS. AT NEUTRA</b> Opp. vs. Vanderbilt vs. UConn vs. Kansas State vs. Princeton vs. Florida vs. Elorida vs. LSU vs. Kansas vs. Baylor vs. Ohio State vs. Crnell	Date           3-4-14           3-21-14           1-24-12           1-24-14           1-20-14           1-24-14           2-20-10           3-1-11           1-10-13           3-9-12           L SITE           Date           3-15-13           4-7-14           3-15-13           4-7-14           3-15-14           3-12-14           3-16-14           3-16-14           3-9-12           11-14-17           12-6-13           3-25-10	
Pts.(Score) 55 (55-48) 56 (56-49) 56 (56-46) 57 (57-44) 58 (58-50) 58 (58-38) 58 (58-43) 58 (58-43) 58 (58-56) 59 (59-57) 60 (60-51) FEWEST P Pts.(Score) 48 (48-64) 54 (54-60) 55 (55-56) 56 (56-49) 59 (59-57) 60 (60-51) 61 (61-65) 62 (62-67) 62 (62-67) 62 (62-62) 62 (62-52)	Opp. ALABAMA vs. Kansas State COLUMBIA at Georgia at Louisville PROVIDENCE at South Carolina at Vanderbilt vs. Princeton at Vanderbilt vs. LSU <b>TS. AT NEUTRA</b> Opp. vs. Vanderbilt vs. UConn vs. UConn vs. UConn vs. UConn vs. Kansas State vs. Princeton vs. Florida vs. ISU vs. Kansas vs. Baylor vs. Ohio State vs. Old Dominion	Date           3-414           3-21-14           12-10-14           12-10-14           12-10-14           12-10-14           12-21-14           13-0-12           1-30-14           1-24-14           2-20-10           3-11           1-10-13           3-9-12           L SITE           Date           3-15-13           3-17-11           3-16-14           3-17-11           3-16-14           3-17-11           3-16-14           3-9-12           11-14-17           3-25-11           3-25-11           3-25-10           11-20-11	
Pts.(Score) 55 (55-48) 56 (56-49) 56 (56-46) 57 (57-44) 58 (58-50) 58 (58-38) 58 (58-38) 58 (58-43) 58 (58-56) 59 (59-57) 60 (60-51) <b>FEWEST P</b> Pts.(Score) 48 (48-64) 54 (54-60) 55 (55-56) 56 (56-49) 59 (59-57) 60 (60-61) 60 (60-51) 61 (61-65) 62 (62-60) 62 (62-60) 62 (62-45) 62 (62-52) <b>FEWEST P</b>	Opp. ALABAMA vs. Kansas State COLUMBIA at Georgia at Louisville PROVIDENCE at South Carolina at Vanderbilt vs. Princeton at Vanderbilt vs. LSU <b>TS. AT NEUTRA</b> Opp. vs. Vanderbilt vs. UConn vs. Kansas State vs. Princeton vs. Florida vs. Elorida vs. LSU vs. Kansas vs. Baylor vs. Ohio State vs. Crnell	Date           3-414           3-21-14           12-10-14           12-10-14           12-10-14           12-10-14           12-21-14           13-0-12           1-30-14           1-24-14           2-20-10           3-11           1-10-13           3-9-12           L SITE           Date           3-15-13           3-17-11           3-16-14           3-17-11           3-16-14           3-17-11           3-16-14           3-9-12           11-14-17           3-25-11           3-25-11           3-25-10           11-20-11	
Pts.(Score)           55 (S5-48)           56 (S6-46)           57 (S7-44)           58 (S8-50)           58 (S8-33)           58 (S8-43)           58 (S8-43)           58 (S8-56)           59 (S9-57)           60 (60-51)           Pts.(Score)           48 (48-64)           54 (S4-56)           55 (S5-56)           56 (56-49)           59 (S9-57)           60 (60-51)           60 (60-51)           60 (60-51)           60 (60-51)           60 (60-51)           60 (60-51)           61 (61-65)           62 (62-67)           62 (62-45)           62 (62-45)           62 (62-45)           62 (62-52)           FEWEST P           FOURNEY	Opp. ALABAMA vs. Kansas State COLUMBIA at Georgia at Louisville PROVIDENCE at South Carolina at Vanderbilt vs. Princeton at Vanderbilt vs. LSU <b>TS. AT NEUTRA</b> Opp. vs. Vanderbilt vs. UConn vs. Kansas State vs. Princeton vs. Florida vs. Elorida vs. Saylor vs. Connell vs. Olio State vs. Olio State vs. Old Dominion	Date           3-4-14           3-21-14           12-10-14           12-4-12           12-27-14           1-24-14           2-20-10           3-11           1-10-13           3-9-12           L SITE           Date           3-15-13           4-2-11           3-15-13           4-2-11           3-15-13           4-2-11           3-15-13           4-2-11           3-16-14           3-21-14           3-17-11           3-21-14           3-17-11           3-21-14           3-17-11           3-21-14           3-17-11           3-21-14           3-17-11           3-21-14           3-25-10           11-20-11           3-25-10           11-20-11	
Pts.(Score)           55 (55-48)           56 (56-49)           56 (56-46)           57 (57-44)           58 (58-50)           58 (58-33)           58 (58-43)           58 (58-56)           59 (59-57)           60 (60-51) <b>FEWEST P</b> 48 (48-64)           54 (54-60)           55 (55-56)           56 (56-49)           59 (59-57)           60 (60-51)           60 (60-51)           61 (61-65)           62 (62-67)           62 (62-60)           62 (62-52) <b>FEWEST P FEWEST P TOURNEY Pts.(Score)</b>	Opp. ALABAMA vs. Kansas State COLUMBIA at Georgia at Louisville PROVIDENCE at South Carolina at Vanderbilt vs. Princeton at Vanderbilt vs. LSU TS. AT NEUTRA Opp. vs. Vanderbilt vs. UConn vs. UConn vs. UConn vs. UConn vs. UConn vs. Vansas State vs. Princeton vs. Florida vs. LSU vs. Kansas vs. Baylor vs. Ohio State vs. Ohio State vs. Old Dominion OINTS IN NCAA Opp.	Date           3-21-14           3-21-14           12-10-14           12-21-14           1-24-12           12-20-10           3-11           1-10-13           3-9-12           L SITE           Date           3-15-13           4-7-14           3-21-14           3-15-13           4-7-14           3-21-14           3-16-14           3-21-14           3-16-14           3-21-11           3-16-14           3-21-11           3-16-14           3-21-11           3-16-14           3-21-10           3-25-10           11-20-11           3-25-10           11-20-11           3-25-10           11-20-11           3-25-10           3-25-10	
Pts.(Score)           55 (55-48)           56 (56-49)           56 (56-46)           57 (57-44)           58 (58-50)           58 (58-33)           58 (58-43)           58 (58-56)           59 (59-57)           60 (60-51) <b>FEWEST P Pts.(Score)</b> 48 (48-64)           54 (54-60)           55 (55-56)           56 (56-49)           59 (59-57)           60 (60-51)           61 (61-65)           62 (62-67)           62 (62-67)           62 (62-52) <b>FEWEST P Pts.(Score)</b> 74 (54-60)	Opp. ALABAMA vs. Kansas State COLUMBIA at Georgia at Louisville PROVIDENCE at South Carolina at Vanderbilt vs. Princeton at Vanderbilt vs. LSU <b>TS. AT NEUTRA</b> Opp. vs. Vanderbilt vs. UConn vs. Kansas State vs. Princeton vs. Florida vs. Elorida vs. Saylor vs. Connell vs. Olio State vs. Olio State vs. Old Dominion	Date           3-21-14           3-21-14           12-10-14           12-10-14           12-10-14           12-21-14           12-20-10           3-11           1-30-14           2-20-10           3-11           1-10-13           3-9-12           L SITE           Date           3-15-13           4-7-14           3-25-13           3-25-10           11-20-11           A           Date	
Pts.(Score)           55 (S5-48)           56 (S6-46)           57 (S7-44)           58 (S8-50)           58 (S8-33)           58 (S8-43)           58 (S8-43)           58 (S8-56)           59 (S9-57)           60 (60-51) <b>FEWEST P Pts.(Score)</b> 48 (48-64)           54 (S4-56)           55 (S5-56)           56 (56-49)           59 (59-57)           60 (60-51) <b>FEWEST P Pts.(Score)</b> 48 (48-64)           54 (54-60)           55 (55-56)           62 (62-67)           62 (62-67)           62 (62-45)           62 (62-45)           62 (62-45)           62 (62-52) <b>FEWEST P FUOURNEY Pts.(Score)</b> 54 (54-60)           55 (55-56)           56 (56-49)	Opp. ALABAMA vs. Kansas State COLUMBIA at Georgia at Louisville PROVIDENCE at South Carolina at Vanderbilt vs. Princeton at Vanderbilt vs. LSU TS. AT NEUTRA Opp. vs. Vanderbilt vs. UConn vs. UConn vs. UConn vs. UConn vs. Kansas State vs. Princeton vs. Florida vs. Florida vs. Sasylor vs. Ohio State vs. Old Dominion OINTS IN NCCA/ Opp. vs. UConn	Date           3-21-14           3-21-14           12-10-14           12-21-14           1-24-12           12-20-10           3-11           1-10-13           3-9-12           L SITE           Date           3-15-13           4-7-14           3-21-14           3-15-13           4-7-14           3-21-14           3-16-14           3-21-14           3-16-14           3-21-11           3-16-14           3-21-11           3-16-14           3-21-11           3-16-14           3-21-10           3-25-10           11-20-11           3-25-10           11-20-11           3-25-10           11-20-11           3-25-10           3-25-10	
Pts.(Score)           55 (55-48)           56 (56-49)           56 (56-46)           57 (57-44)           58 (58-50)           58 (58-33)           58 (58-43)           58 (58-50)           59 (59-57)           60 (60-51)           Pts.(Score)           48 (48-64)           54 (58-56)           55 (55-56)           56 (56-49)           59 (59-57)           60 (60-51)           61 (61-65)           62 (62-67)           62 (62-67)           62 (62-67)           62 (62-67)           62 (62-62)           FEWEST P           FUOLINEY           PtoL(Score)           54 (54-60)           52 (55-56)           52 (52-52)           FEWEST P           FUOLINEY           Pts.(Score)           54 (54-60)           55 (55-56)           56 (56-49)           59 (59-57)           59 (59-57)	Opp. ALABAMA vs. Kansas State COLUMBIA at Georgia at Louisville PROVIDENCE at South Carolina at Vanderbilt vs. Princeton at Vanderbilt vs. LSU <b>TS. AT NEUTRA</b> Opp. vs. Vanderbilt vs. UConn vs. UConn vs. Vansas State vs. Princeton vs. Florida vs. LSU vs. Kansas vs. Baylor vs. Ohio State vs. Ornell vs. Old Dominion OINTS IN NCAA Opp. vs. UConn vs. UConn vs. Cornell vs. Old Dominion	Date           3-21-14           3-21-14           12-10-14           1-24-12           12-27-14           1-30-14           1-24-12           1-30-14           1-20-10           3-1-11           1-10-13           3-9-12 <b>L SITE</b> Date           3-15-13           4-7-14           3-21-14           3-17-11           3-16-14           3-21-14           3-17-11           3-25-10           11-20-11           4           4-7-14           4-7-14           4-7-14           4-7-14           4-7-14           4-7-14           4-7-14           4-7-14           4-7-14           3-21-14	
Pts.(Score)           55 (55-48)           56 (56-49)           56 (56-46)           57 (57-44)           58 (58-50)           58 (58-33)           58 (58-43)           58 (58-43)           58 (58-56)           59 (59-57)           60 (60-51)           FEWEST P           Pts.(Score)           48 (48-64)           54 (54-60)           55 (55-56)           56 (56-49)           59 (59-57)           60 (60-51)           61 (61-65)           62 (62-67)           62 (62-67)           62 (62-62)           FEWEST P           PTOURNEY           PTOURNEY           Pts.(Score)           54 (54-60)           55 (55-56)           56 (56-49)           59 (59-57)           60 (60-51)           61 (61-65)           62 (62-62)           FEWEST P           PTOURNEY           Pts.(Score)           54 (54-60)           55 (55-56)           56 (56-49)           59 (59-57)           62 (62-60)	Opp. ALABAMA vs. Kansas State COLUMBIA at Georgia at Louisville PROVIDENCE at South Carolina at Vanderbilt vs. Princeton at Vanderbilt vs. LSU TS. AT NEUTRA Opp. vs. Vanderbilt vs. UConn vs. UConn vs. UConn vs. UConn vs. Kansas State vs. Princeton vs. Florida vs. Salvas vs. Baylor vs. Ohio State vs. UConn vs. UConn vs. Old Dominion OINTS IN NCCA Opp. vs. UConn vs. UConn vs. Old Dominion Vs. Kansas State vs. UConn vs. UConn vs. UConn vs. Old Dominion OINTS IN NCCA	Date           3-24-14           3-21-14           12-10-14           12-10-14           12-21-14           12-21-14           12-20-10           3-11           1-10-13           3-9-12           L SITE           Date           3-15-13           4-7-14           3-21-14           3-17-11           3-16-14           3-21-14           3-17-11           3-25-10           11-14-17           12-0-11           3-25-10           11-20-11           A           Date           Pate           4-7-14           4-211           3-25-10           11-20-11           3-25-11           3-25-11           3-21-14           3-17-11           3-21-14	
Pts.(Score)           55 (55-48)           56 (56-49)           56 (56-46)           57 (57-44)           58 (58-50)           58 (58-38)           58 (58-38)           58 (58-38)           58 (58-38)           58 (58-56)           59 (59-57)           60 (60-51) <b>FEWEST P Pts.(Score)</b> 48 (48-64)           54 (55-56)           56 (56-49)           59 (59-57)           60 (60-51)           60 (60-51)           60 (60-51)           61 (61-65)           62 (62-67)           62 (62-60)           62 (62-45)           62 (62-52) <b>FEWEST P TOURNEY Pts.(Score)</b> 54 (54-60)           55 (55-56)           56 (56-49)           59 (59-57)           62 (62-52) <b>FEWEST P TOURNEY Pts.(Score)</b> 54 (55-66)           56 (56-49)           59 (59-57)           62 (62-60)           56 (56-49)	Opp. ALABAMA vs. Kansas State COLUMBIA at Georgia at Louisville PROVIDENCE at South Carolina at Vanderbilt vs. Princeton at Vanderbilt vs. LSU <b>TS. AT NEUTRA</b> Opp. vs. Vanderbilt vs. UConn vs. Kansas State vs. Princeton vs. Florida vs. LSU vs. Kansas vs. Baylor vs. Ohio State vs. Ornell vs. UConn vs. Old Dominion OINTS IN NCAA Opp. vs. UConn vs. Kansas State vs. Old Dominion	Date           3-4-14           3-21-14           12-10-14           12-24-12           12-27-14           1-24-12           1-24-14           2-20-10           3-11           1-10-13           3-9-12           L SITE           Date           3-15-13           4-7-14           3-21-14           3-17-11           3-21-14           3-17-11           3-21-14           3-17-11           3-25-10           11-20-11           A           M           Date           Date           A           2-21-11           3-25-10           11-20-11           A           Date           A-7-14           3-21-14           3-21-14           3-21-11           3-22-11           3-22-11	
Pts.(Score)           55 (S5-48)           56 (S6-46)           57 (S7-44)           58 (S8-50)           58 (S8-33)           58 (S8-43)           58 (S8-43)           58 (S8-56)           59 (S9-57)           60 (60-51)           Pts.(Score)           48 (48-64)           54 (S4-60)           55 (S5-56)           56 (56-49)           59 (S9-57)           60 (60-51)           Pts.(Score)           48 (48-64)           54 (S4-60)           55 (S5-56)           56 (56-49)           59 (S9-57)           60 (60-51)           61 (61-65)           62 (62-67)           62 (62-62)           FEWEST P           TOURNEY           Pts.(Score)           54 (54-60)           55 (S5-56)           56 (56-49)           59 (S9-57)           62 (62-45)           56 (56-49)           59 (S9-57)           62 (62-45)           56 (56-49)           59 (S9-57)           62 (62-45)           64 (64-71)	Opp. ALABAMA vs. Kansas State COLUMBIA at Georgia at Louisville PROVIDENCE at South Carolina at Vanderbilt vs. Princeton at Vanderbilt vs. LSU <b>TS. AT NEUTRA</b> Opp. vs. Vanderbilt vs. UConn vs. UConn vs. UConn vs. UConn vs. Florida vs. LSU vs. Kansas State vs. Princeton vs. Florida vs. LSU vs. Kansas vs. Baylor vs. Ohio State vs. Old Dominion OINTS IN NCAA Opp. vs. UConn vs. UConn vs. UConn vs. UConn vs. Old Dominion OINTS IN NCAA	Date           3-4-14           3-21-14           1-21-014           1-24-12           12-10-14           1-24-12           1-24-14           2-20-10           3-11           1-10-13           3-9-12           L SITE           Date           3-15-13           4-7-14           3-15-13           4-7-14           3-15-13           4-7-14           3-15-13           4-7-14           3-912           11-14-17           12-6-13           3-25-10           3-25-10           3-25-11           3-25-11           3-21-14           4-7-14           4-7-14           4-2-11           3-25-10           3-25-11           3-25-11           3-25-11           3-25-11           3-25-11           3-25-11           3-25-11           3-25-11           3-25-11           3-25-11	
Pts.(Score)           55 (55-48)           56 (56-49)           56 (56-46)           57 (57-44)           58 (58-50)           58 (58-38)           58 (58-38)           58 (58-38)           58 (58-38)           58 (58-56)           59 (59-57)           60 (60-51) <b>FEWEST P Pts.(Score)</b> 48 (48-64)           54 (55-56)           56 (56-49)           59 (59-57)           60 (60-51)           60 (60-51)           60 (60-51)           61 (61-65)           62 (62-67)           62 (62-60)           62 (62-45)           62 (62-52) <b>FEWEST P TOURNEY Pts.(Score)</b> 54 (54-60)           55 (55-56)           56 (56-49)           59 (59-57)           62 (62-52) <b>FEWEST P TOURNEY Pts.(Score)</b> 54 (55-66)           56 (56-49)           59 (59-57)           62 (62-60)           56 (56-49)	Opp. ALABAMA vs. Kansas State COLUMBIA at Georgia at Louisville PROVIDENCE at South Carolina at Vanderbilt vs. Princeton at Vanderbilt vs. LSU <b>TS. AT NEUTRA</b> Opp. vs. Vanderbilt vs. UConn vs. Kansas State vs. Princeton vs. Florida vs. LSU vs. Kansas vs. Baylor vs. Ohio State vs. Ornell vs. UConn vs. Old Dominion OINTS IN NCAA Opp. vs. UConn vs. Kansas State vs. Old Dominion	Date           3-4-14           3-21-14           12-10-14           12-24-12           12-27-14           1-24-12           1-24-14           2-20-10           3-11           1-10-13           3-9-12           L SITE           Date           3-15-13           4-7-14           3-21-14           3-17-11           3-21-14           3-17-11           3-21-14           3-17-11           3-25-10           11-20-11           A           M           Date           Date           A           2-21-11           3-25-10           11-20-11           A           Date           A-7-14           3-21-14           3-21-14           3-21-11           3-22-11           3-22-11	

67 (67-73 67 (67-59		3-19-16 4-2-12
FEWES Pts.(Score	T PTS. IN SEC TOU	JRNEY Date
48 (48-64		3-15-13
60 (60-61		3-16-14
60 (60-51		3-9-12
64 (64-49		3-13-15
64 (64-71		3-11-12
70 (70-58		3-15-14
70 (70-50		3-13-11
71 (71-60		3-10-17
72 (72-58		3-12-11
	T PTS. IN RUPP A	
Pts.(Score		Date
55 (55-64		12-1-12
56 (56-46		12-10-14
58 (58-38 61 (61-57		11-30-14 3-9-13
	T PTS. IN ROAD G	AME Date
50 (50-64		11-29-12
52 (52-69		2-12-13
55 (55-48		3-4-14
55 (55-59		1-22-13
57 (57-59		3-19-13
57 (57-44		1-24-12
58 (58-50		12-27-14
58 (58-43		1-24-14
58 (58-88	,	2-16-13 2-20-10
58 (58-56		
Pts.	T POINTS IN A HA Opp.	Date
19 <sup>2</sup>	at Georgia	1-24-12
21 <sup>1</sup>	vs. UConn	4-2-11
22 <sup>1</sup>	at Louisville	12-27-14
22 <sup>2</sup>	at Alabama	1-22-13
22 <sup>1</sup>	at Tennessee	3-6-11
23 <sup>1</sup>	COLUMBIA	12-10-14
23 <sup>2</sup>	vs. UConn	4-7-14
23 <sup>1</sup>	vs. Vanderbilt	
		3-15-13
23 <sup>2</sup> 23 <sup>1</sup>	vs. Maryland vs. UConn	11-9-12
	alf; <sup>2</sup> - Second Half	12-9-09
моѕт	FIELD GOALS	
FGs.	Opp.	Date
46	MARIST	11-11-11
44	vs. Arizona State	11-28-16
44	AUBURN	2-21-15
42	UIC	11-26-17
42	LIU-BROOKLYN	11-23-12
41	UT MARTIN	11-25-16
41	HARTFORD	12-29-09
40	vs. North Carolina	12-17-16
40	LAFAYETTE	11-16-12
38	CLEVELAND STATE	11-23-16
38	LSU	3-5-16
38	vs. Wake Forest	3-20-10
FEWES	T FIELD GOALS	
FGs.	Opp.	Date
14	at South Carolina	3-1-14
16	ALABAMA	3-4-14
17	GEORGIA	12-31-17
17	LOUISVILLE	12-31-11
17	at Auburn	2-12-14
17	vs. LSU	3-9-12
		3-9-12 3-15-13
18	vs. Vanderbilt vs. Florida	3-15-13 3-16-14
18		
18	vs. UConn	4-7-14
18 18	at Texas A&M at South Carolina	1-10-15 1-24-15
MOST FGs.	FIELD-GOAL ATTE Opp.	MPTS Date
84	vs. Arizona State	11-28-16
80	UCLA	12-3-16
77	ARKANSAS	1-23-10
76	ARKANSAS	2-27-14
75	MARIST at Ola Miss	11-11-11
74	at Ole Miss	12-29-16
74	vs. North Carolina	12-17-16
74	UT MARTIN	11-25-16

FEWES <sup>-</sup> FGs.	T FIELD-GOAL AT	TEMPTS Date
39	at South Carolina	1-24-15
40	at Robert Morris	3-19-13
41	ALABAMA	1-31-15
41	TENNESSEE	1-31-12
42	FLORIDA	2-15-14
42	vs. Providence	12-1-13
42	vs. LSU	3-9-12
42	vs. Cleveland State	11-24-09
MOST I FTs.	FREE THROWS Opp.	Date
35	vs. Indiana	3-23-12
33	at South Carolina	3-1-14
32	LOUISVILLE	12-31-11
31	MOREHEAD STATE	11-21-12
31	INDIANA	12-11-10
30	vs. Auburn	3-14-15
30	UNC ASHEVILLE	11-8-13
30	vs. Baylor	3-25-12
29	ILLINOIS STATE	11-30-15
29	at North Carolina	12-14-13
FEWES FTs.	T FREE THROWS	Date
3	ETSU	11-17-17
4	vs. UConn	4-2-11
4	VANDERBILT	1-23-16
6	vs. Michigan	3-30-14
6	at Florida	2-12-13
6	at Alabama	1-22-13
6	vs. Princeton	3-17-11
7	at LSU	1-3-18
7	at LSU	2-10-15
7	vs. UCLA	12-20-14
7	at Florida	3-4-12
7	at Georgia	1-24-12
7	vs. Wake Forest	3-20-10
MOST I FTs.	REE-THROW AT	TEMPTS Date
48	UNC ASHEVILLE	11-8-13
46	ILLINOIS STATE	11-30-15
44	vs. Baylor	3-25-12
44	INDIANA	12-11-10
43	at North Carolina	12-14-13
43	LOUISVILLE	12-31-11
42	at South Carolina	3-1-14
41	vs. LSU	3-14-14
41	MOREHEAD STATE	11-21-12
FEWES	T FREE-THROW PTS	
FTs.	Opp.	Date
6	VANDERBILT	1-23-16
10	vs. Wisconsin	4-4-15
11	at LSU	2-10-15
11	vs. Michigan	3-30-14
11	MISSISSIPPI STATE	2-27-13
11	at Florida	2-12-13
11	at Alabama	1-22-13
11	at Florida	3-4-12
11	GEORGIA	3-1-12
11	FLORIDA	2-7-12
11	vs. Princeton	3-17-11
	B-POINTERS	
3s.	Орр.	Date
15	GEORGIA	3-1-12
15	vs. East Tennessee Sta	
14	HARTFORD	12-29-09
13	TEXAS A&M	1-3-17
13	vs. Alabama	3-11-16
13	EAST TENNESSEE STAT	
12	FLORIDA	2-6-16
12	vs. UCLA	12-20-14
12	CHATTANOOGA	12-17-11
12	vs. North Carolina	3-27-11
12	WINTHROP	12-22-10
12	VANDERBILT	1-30-10
FEWES 3s.	T 3-POINTERS	Date
<b>J</b> J.	Орр.	Date

FEVVI	EST 3-POINTERS	
3s.	Opp.	Date
1	at Vanderbilt	1-10-17
1	Texas	12-5-14
1	LSU	2-22-14
1	vs. LSU	3-9-12
1	Tennessee	1-31-12
1	vs. Alabama	3-12-10

66 (66-73)

vs. West Virginia

## **TEAM GAME RECORDS CAL ERA**

				-
MOST 3s.	3-POINT ATTEMP Opp.	TS Date	FEWE Rebs.	ST
33	CHATTANOOGA	12-17-11	9	а
33	vs. East Tennessee Stat	e 3-18-10	13	P
33	ARKANSAS	1-23-10	15	v
32	vs. West Virginia	3-27-10	15	а
28	vs. Arizona State	11-28-16	16	v
28	at Texas A&M	1-10-15	16	A
28	ALABAMA	3-4-14	16	Т
28	vs. Vanderbilt	3-11-12	16	a
28	HARTFORD	12-29-09	16	v
27	GEORGIA	3-1-12 4-2-11	MOST	
27	vs. UConn	4-2-11	Assts.	
FFW/F	ST 3-POINT ATTEN	IPTS	33	v
3s.	Opp.	Date	30	ŀ
5	vs. Wisconsin	4-4-15	28	Ĺ
5	vs. Wisconsin	4-5-14	28	v
5	at Tennessee	1-14-12	25	C
6	FLORIDA	3-7-15	25	A
6	Vanderbilt	1-20-15	25	v
7	at Missouri	1-29-15	24	a
7	PROVIDENCE	11-30-14	24	ι
7	vs. Louisville	3-31-12	24	E
7	at Indiana	12-10-11	24	N
MOCT			24	v
	REBOUNDS	Dete	FEWE	ст
Rebs.	Opp.	Date		
59 59	vs. Arizona State ARKANSAS	11-28-16 1-23-10	<u>Assts.</u> 5	
59 57	LOUISVILLE	12-31-11	6	
56	ROBERT MORRIS	11-17-13	7	a
50 54	NJIT	11-14-15	7	v
53	TROY	11-20-17	7	v
53	at Texas A&M	1-10-15	7	Ă
53	MONTANA STATE	11-23-14	7	a
53	at Mississippi State	2-16-10	7	E
53	at LSU	2-6-10	7	v
			7	N
FEWE	ST REBOUNDS		7	а
Rebs.	Орр.	Date	7	v
21	ALABAMA	1-31-15		
21	at Tennessee	2-16-13	MOST	
22	vs. Wisconsin	4-4-15	TOs.	
24	GEORGIA	2-3-15	24	N
24	NORTH CAROLINA	12-13-14	23	S
24 25	TENNESSEE	1-18-14 12-6-13	22 21	E
25 25	vs. Baylor at Robert Morris	3-19-13	21	V
23		5-15-15	21	Ň
мозт	<b>OFFENSIVE REBO</b>	UNDS	20	Ē
Rebs.	Opp.	Date	20	Ā
26	ARKANSAS	2-27-14	20	v
24	GRAND CANYON	11-14-14		
24	vs. West Virginia	3-27-10	FEWE	ST
22	NJIT	11-14-15	TOs.	0
22	at Auburn	2-2-14	3	а
22	ARKANSAS	1-23-10	3	а
21	VALPARAISO	12-7-16	4	A
21	COLUMBIA	12-10-14	4	C
21	at South Carolina	3-1-14	4	V
21	BAYLOR	12-1-12	4	F
21	at Indiana	12-12-09	5 5	V
EEW/E	ST OFFENSIVE REB		5	a A
Rebs.	Opp.	Date	5	
3	at South Carolina	1-24-14	MOST	T BL
5	GEORGIA	2-3-15	Blks.	6
5	ALABAMA	1-31-15	18	S
5	MISSISSIPPI STATE	2-15-11	15	v
5	GEORGIA	1-29-11	14	а
			13	v
MOST	DEFENSIVE REBO	UNDS	13	а
Rebs.	Орр.	Date	13	A
39	vs. Arizona State	11-28-16	13	V
39	ROBERT MORRIS	11-17-13	13	Ν
39	EASTERN MICHIGAN	1-2-13	F = 14/-	<b>c</b>
38	TROY	11-20-17	FEWE	
38	vs. Hampton	3-19-15	Blks.	
38	EASTERN KENTUCKY	12-7-14	1	a
38 27	vs. Cleveland State	11-24-09	1 1	V
37 37	at Texas A&M LOUISVILLE	1-10-15 12-31-11	1 1	a V
37 37	ARKANSAS	1-23-10	1	A
36	vs. FLORIDA	2-25-10	1	a
30	at Elorida	2-23-17	-	a

36

36

36

at Florida

RADFORD

MARIST

FEWES Rebs.	T DEFENSIVE REB	OUNDS Date	MOST Stls.	STEAL Opp.
9	at Tennessee	2-16-13	15	LAFAY
13	NORTH CAROLINA	12-13-14	13	OLE N
15	vs. Baylor	12-6-13	13	vs. UC
15	at Alabama	1-18-11	12	STEPH
16	vs. Wisconsin	4-4-15	12	BOST
16	ALABAMA	1-31-15	12	NORT
16	TEXAS A&M	1-12-13	12	PROV
16	at Auburn	1-11-12	12	LIPSC
16	vs. UConn	11-24-10	12	PORTI
10	v3. 000111	11-24-10	12	
MOCT	ACCICTC			vs. Co
	ASSISTS		12	GEOR
Assts.	Орр.	Date	12	vs. UN
33	vs. Arizona State	11-28-16		
30	HARTFORD	12-29-09	FEWE	ST STE
28	LIU-BROOKLYN	11-23-12	Stls.	Opp.
28	vs. UNC Asheville	11-30-09	0	vs. Bay
25	CLEVELAND STATE	11-23-16	1	vs. Mi
			1	
25	AUBURN	2-21-15		at Rob
25	vs. UCLA	12-20-14	1	vs. We
24	at Ole Miss	12-29-16	1	FLORI
24	UT MARTIN	11-25-16		
24	BOSTON	11-21-14	MOST	PERSO
24	MARIST	11-11-11	Fls.	Opp.
24	vs. East Tennessee Sta		33	at Kan
24	vs. East lennessee sta	16 2-10-10		
	TACCICTC		31	at Ark
	ST ASSISTS		31	at Nor
Assts.	Opp.	Date	29	at Sou
5	LSU	2-22-14	28	VAND
6	VANDERBILT	3-1-11	27	vs. Ho
7	at Florida	2-4-17	27	at Flor
7	vs. Wisconsin	4-4-15	27	at UCL
7	vs. Florida	3-13-15	27	vs. We
7	ARKANSAS	2-27-14		
7	at Auburn	2-12-14	FEWE	ST PER
7	BOISE STATE	12-10-13	Fls.	Opp.
7	vs. Vanderilt	3-15-13	7	HART
7	VANDERBILT	2-20-13	8	MON
7	at Tennessee	1-14-12	8	LAFAY
7	vs. Washington	11-23-10	8	vs. Flo
			8	vs. Pri
MOST	TURNOVERS		8	WINT
TOs.	Opp.	Date	8	DREXI
24	MOREHEAD STATE	11-13-09	8	vs. UN
23	SAM HOUSTON STAT	E 11-19-09		
22	ETSU	11-17-17	HIGH	EST FIE
21			-	
	LOUISVILLE	12-31-11	Pct.	Opp.
21	vs. Old Dominion	11-20-11	.677	LIU-BI
21	NORTH CAROLINA	12-5-09	.667	UIC
20	EASTERN MICHIGAN	11-27-13	.647	AUBU
20	ALBANY	11-13-15	.645	LAFAY
20	vs. Cleveland State	11-24-09	.643	vs. Pro
20	vs. eleveland state	11 24 05	.614	SOUT
	T TURNOVERS			
			.613	MARI
TOs.	Орр.	Date	.603	vs. Wa
3	at Georgia	3-3-15	.603	HART
3	at Couth Carolina		.600	
	at South Carolina	2-4-12		FORT
4				
4 4	ALABAMA	2-23-16	.600	SAM F
4	ALABAMA COLUMBIA	2-23-16 12-10-14	.600	SAM H
4 4	ALABAMA COLUMBIA vs. Wisconsin	2-23-16 12-10-14 4-5-14	.600 LOWE	SAM H
4 4 4	ALABAMA COLUMBIA vs. Wisconsin PORTLAND	2-23-16 12-10-14 4-5-14 11-26-11	.600 LOWE <u>Pct.</u>	SAM F ST FIEI Opp.
4 4 5	ALABAMA COLUMBIA vs. Wisconsin PORTLAND vs. Georgia	2-23-16 12-10-14 4-5-14 11-26-11 3-12-16	.600 LOWE Pct. .269	SAM F ST FIEI Opp. at Sou
4 4 5 5	ALABAMA COLUMBIA vs. Wisconsin PORTLAND vs. Georgia at Vanderbilt	2-23-16 12-10-14 4-5-14 11-26-11 3-12-16 2-27-16	.600 <b>LOWE</b> <u>Pct.</u> .269 .281	SAM F ST FIEI Opp. at Sou at Texa
4 4 5	ALABAMA COLUMBIA vs. Wisconsin PORTLAND vs. Georgia	2-23-16 12-10-14 4-5-14 11-26-11 3-12-16	.600 <b>LOWE</b> <u>Pct.</u> .269 .281 .296	SAM H ST FIEI Opp. at Sou at Texa BAYLC
4 4 5 5 5	ALABAMA COLUMBIA vs. Wisconsin PORTLAND vs. Georgia at Vanderbilt ALABAMA	2-23-16 12-10-14 4-5-14 11-26-11 3-12-16 2-27-16	.600 <b>LOWE</b> <u>Pct.</u> .269 .281	SAM F ST FIEI Opp. at Sou at Texa
4 4 5 5 5	ALABAMA COLUMBIA vs. Wisconsin PORTLAND vs. Georgia at Vanderbilt	2-23-16 12-10-14 4-5-14 11-26-11 3-12-16 2-27-16	.600 <b>LOWE</b> <u>Pct.</u> .269 .281 .296	SAM H ST FIEI Opp. at Sou at Texa BAYLC
4 4 5 5 5	ALABAMA COLUMBIA vs. Wisconsin PORTLAND vs. Georgia at Vanderbilt ALABAMA BLOCKS	2-23-16 12-10-14 4-5-14 11-26-11 3-12-16 2-27-16 1-31-15	.600 <b>LOWE</b> <u>Pct.</u> .269 .281 .296 .298 .309	SAM H ST FIEI Opp. at Sou at Texa BAYLC LOUIS at Aub
4 4 5 5 5 <b>MOST</b> Biks.	ALABAMA COLUMBIA vs. Wisconsin PORTLAND vs. Georgia at Vanderbilt ALABAMA BLOCKS Opp.	2-23-16 12-10-14 4-5-14 11-26-11 3-12-16 2-27-16 1-31-15 Date	.600 <b>Pct.</b> .269 .281 .296 .298 .309 .315	SAM H ST FIEI Opp. at Sou at Texa BAYLC LOUIS at Aub GEORO
4 4 5 5 5 <b>MOST</b> <u>Blks.</u> 18	ALABAMA COLUMBIA vs. Wisconsin PORTLAND vs. Georgia at Vanderbilt ALABAMA BLOCKS Opp. ST. JOHN'S	2-23-16 12-10-14 4-5-14 11-26-11 3-12-16 2-27-16 1-31-15 <b>Date</b> 12-1-11	.600 Pct. .269 .281 .296 .298 .309 .315 .327	SAM H ST FIEI Opp. at Sou at Texa BAYLC LOUIS at Aub GEORG ALABA
4 4 5 5 5 <b>MOST</b> <u>Blks.</u> 18 15	ALABAMA COLUMBIA vs. Wisconsin PORTLAND vs. Georgia at Vanderbilt ALABAMA BLOCKS Opp. ST. JOHN'S vs. Stony Brook	2-23-16 12-10-14 4-5-14 11-26-11 3-12-16 2-27-16 1-31-15 <b>Date</b> 12-1-11 3-17-16	.600 Pct. .281 .296 .298 .309 .315 .327 .339	SAM H ST FIEI Opp. at Sou at Texa BAYLC LOUIS at Aub GEORG ALABA vs. UC
4 4 5 5 5 <b>MOST</b> Blks. 18 15 14	ALABAMA COLUMBIA vs. Wisconsin PORTLAND vs. Georgia at Vanderbilt ALABAMA BLOCKS Opp. ST. JOHN'S vs. Stony Brook at Georgia	2-23-16 12-10-14 4-5-14 11-26-11 3-12-16 2-27-16 1-31-15 <b>Date</b> 12-1-11 3-17-16 3-3-10	.600 Pct. .281 .296 .298 .309 .315 .327 .339 .342	SAM H ST FIEL Opp. at Sou at Texa BAYLC LOUIS at Aub GEORG ALABA vs. UC ARKA
4 4 5 5 5 5 <b>MOST</b> Blks. 18 15 14 13	ALABAMA COLUMBIA vs. Wisconsin PORTLAND vs. Georgia at Vanderbilt ALABAMA BLOCKS Opp. ST. JOHN'S vs. Stony Brook at Georgia vs. UCLA	2-23-16 12-10-14 4-5-14 11-26-11 3-12-16 2-27-16 1-31-15 <b>Date</b> 12-1-11 3-17-16 3-3-10 12-20-14	.600 Pct. .281 .296 .298 .309 .315 .327 .339	SAM H ST FIEI Opp. at Sou at Texa BAYLC LOUIS at Aub GEORG ALABA vs. UC
4 4 5 5 5 <b>MOST</b> Blks. 18 15 14	ALABAMA COLUMBIA vs. Wisconsin PORTLAND vs. Georgia at Vanderbilt ALABAMA BLOCKS Opp. ST. JOHN'S vs. Stony Brook at Georgia	2-23-16 12-10-14 4-5-14 11-26-11 3-12-16 2-27-16 1-31-15 <b>Date</b> 12-1-11 3-17-16 3-3-10	.600 Pct. .269 .281 .296 .298 .309 .315 .327 .339 .342 .343	SAM H ST FIEL Opp. at Sou at Texa BAYLC LOUIS at Aub GEOR ALAB/ vs. UC ARKAI vs. We
4 4 5 5 5 5 <b>MOST</b> Blks. 18 15 14 13	ALABAMA COLUMBIA vs. Wisconsin PORTLAND vs. Georgia at Vanderbilt ALABAMA BLOCKS Opp. ST. JOHN'S vs. Stony Brook at Georgia vs. UCLA	2-23-16 12-10-14 4-5-14 11-26-11 3-12-16 2-27-16 1-31-15 <b>Date</b> 12-1-11 3-17-16 3-3-10 12-20-14	.600 Pct. .269 .281 .296 .298 .309 .315 .327 .339 .342 .343	SAM H ST FIEL Opp. at Sou at Texa BAYLC LOUIS at Aub GEORG ALABA vs. UC ARKA
4 4 5 5 5 5 <b>MOST</b> Blks. 18 15 14 13 13 13	ALABAMA COLUMBIA vs. Wisconsin PORTLAND vs. Georgia at Vanderbilt ALABAMA BLOCKS Opp. ST. JOHN'S vs. Stony Brook at Georgia vs. UCLA at Ole Miss ARKANSAS	2-23-16 12-10-14 4-5-14 11-26-11 3-12-16 2-27-16 1-31-15 <b>Date</b> 12-1-11 3-17-16 3-3-10 12-20-14 1-29-13 1-17-12	.600 Pct. .269 .281 .296 .298 .309 .315 .327 .339 .342 .343 HIGHI	SAM H ST FIEL Opp. at Sou at Texa BAYLC LOUIS at Aub GEOR ALAB/ vs. UC ARKAI vs. We EST FRI
4 4 5 5 5 5 <b>MOST</b> <b>Biks.</b> 15 14 13 13 13 13	ALABAMA COLUMBIA vs. Wisconsin PORTLAND vs. Georgia at Vanderbilt ALABAMA BLOCKS Opp. ST. JOHN'S vs. Stony Brook at Georgia vs. UCLA at Ole Miss ARKANSAS vs. Kansas	2-23-16 12-10-14 4-5-14 11-26-11 3-12-16 2-27-16 1-31-15 <b>Date</b> 12-1-11 3-17-16 3-3-10 12-20-14 1-29-13 1-17-12 11-15-11	.600 Pct. .269 .281 .296 .298 .309 .315 .327 .339 .342 .343 HIGHI Pct.	SAM H ST FIEI Opp. at Sou at Tex: BAYLC LOUIS at Aub GEORK ALAB/ vs. UC ARKAI vs. We ST FRI Opp.
4 4 5 5 5 5 <b>MOST</b> Blks. 18 15 14 13 13 13	ALABAMA COLUMBIA vs. Wisconsin PORTLAND vs. Georgia at Vanderbilt ALABAMA BLOCKS Opp. ST. JOHN'S vs. Stony Brook at Georgia vs. UCLA at Ole Miss ARKANSAS	2-23-16 12-10-14 4-5-14 11-26-11 3-12-16 2-27-16 1-31-15 <b>Date</b> 12-1-11 3-17-16 3-3-10 12-20-14 1-29-13 1-17-12	.600 Pct. .269 .281 .296 .298 .309 .315 .327 .339 .342 .343 HIGHI Pct. 1.000	SAM H ST FIEI Opp. at Sou at Texa BAYLC LOUIS at Aub GEORG ALABA vs. UC ARKAL vs. We EST FRI Opp. FLORI
4 4 5 5 5 <b>MOST</b> 18 15 14 13 13 13 13 13 13	ALABAMA COLUMBIA vs. Wisconsin PORTLAND vs. Georgia at Vanderbilt ALABAMA BLOCKS Opp. ST. JOHN'S vs. Stony Brook at Georgia vs. UCLA at Ole Miss ARKANSAS vs. Kansas MARIST	2-23-16 12-10-14 4-5-14 11-26-11 3-12-16 2-27-16 1-31-15 <b>Date</b> 12-1-11 3-17-16 3-3-10 12-20-14 1-29-13 1-17-12 11-15-11	.600 Pct. .269 .281 .296 .298 .309 .315 .327 .339 .342 .343 HIGHI Pct. 1.000 1.000	SAM H ST FIEI Opp. at Sou at Texa BAYLC LOUIS at Aub GEORC ALABA vs. UC ARKAI vs. WC ST FRI Opp. FLORI AUSTI
4 4 5 5 5 5 7 8 <b>MOST</b> 15 14 13 13 13 13 13 13	ALABAMA COLUMBIA vs. Wisconsin PORTLAND vs. Georgia at Vanderbilt ALABAMA BLOCKS Opp. ST. JOHN'S vs. Stony Brook at Georgia vs. UCLA at Ole Miss ARKANSAS vs. Kansas MARIST ST BLOCKS	2-23-16 12-10-14 4-5-14 11-26-11 3-12-16 2-27-16 1-31-15 <b>Date</b> 12-1-11 3-17-16 3-3-10 12-20-14 1-29-13 1-17-12 11-15-11 11-11-11	.600 Pct. .269 .281 .296 .298 .309 .315 .327 .339 .342 .343 HIGHI Pct. 1.000 1.000 .958	SAM H ST FIEL Opp. at Sou at Tex: BAYLC LOUIS at Aub GEOR ALAB/ vs. UC ARKAI vs. We EST FRI Opp. FLORI AUSTI TENN
4 4 5 5 5 5 7 8 8 8 15 14 13 13 13 13 13 7 8 8 18 8 5 8 18 8 18 9 18 18 18 18 18 18 18 18 18 18 18 18 18	ALABAMA COLUMBIA vs. Wisconsin PORTLAND vs. Georgia at Vanderbilt ALABAMA BLOCKS Opp. ST. JOHN'S vs. Stony Brook at Georgia vs. UCLA at Ole Miss ARKANSAS vs. Kansas MARIST ST BLOCKS Opp.	2-23-16 12-10-14 4-5-14 11-26-11 3-12-16 2-27-16 1-31-15 <b>Date</b> 12-1-11 3-17-16 3-3-10 12-20-14 1-29-13 1-17-12 11-15-11 11-11-11	.600 Pct. .269 .281 .296 .298 .309 .315 .327 .339 .342 .343 HIGHI Pct. 1.000 1.000 1.000 .958 .955	SAM H ST FIEL Opp. at Sou at Texx BAYLC LOUIS at Aub GEOR ALAB/ vs. UC ARKAI vs. We EST FRI Opp. FLORI AUSTI TENN at Flor
4 4 5 5 5 5 <b>MOST</b> 18 15 14 13 13 13 13 13 13 13 13 13 13 13	ALABAMA COLUMBIA vs. Wisconsin PORTLAND vs. Georgia at Vanderbilt ALABAMA BLOCKS Opp. ST. JOHN'S vs. Stony Brook at Georgia vs. UCLA at Ole Miss ARKANSAS vs. Kansas MARIST ST BLOCKS Opp. at Vanderbilt	2-23-16 12-10-14 4-5-14 11-26-11 3-12-16 2-27-16 1-31-15 <b>Date</b> 12-1-11 3-17-16 3-3-10 12-20-14 1-29-13 1-17-12 11-15-11 11-11-11 <b>Date</b> 1-10-17	.600 Pct. .269 .281 .296 .298 .309 .315 .327 .339 .342 .343 HIGHI Pct. 1.000 1.000 .958	SAM H ST FIEI Opp. at Sou at Tex: BAYLC LOUIS at Aub GEOR ALAB/ vs. UC ARKAA vs. We EST FRI Opp. FLORI AUSTI TENN at Flor vs. Ind
4 4 5 5 5 5 7 8 8 8 15 14 13 13 13 13 13 7 8 8 18 8 5 8 18 8 18 9 18 18 18 18 18 18 18 18 18 18 18 18 18	ALABAMA COLUMBIA vs. Wisconsin PORTLAND vs. Georgia at Vanderbilt ALABAMA BLOCKS Opp. ST. JOHN'S vs. Stony Brook at Georgia vs. UCLA at Ole Miss ARKANSAS vs. Kansas MARIST ST BLOCKS Opp.	2-23-16 12-10-14 4-5-14 11-26-11 3-12-16 2-27-16 1-31-15 <b>Date</b> 12-1-11 3-17-16 3-3-10 12-20-14 1-29-13 1-17-12 11-15-11 11-11-11	.600 Pct. .269 .281 .296 .298 .309 .315 .327 .339 .342 .343 HIGHI Pct. 1.000 1.000 1.000 .958 .955	SAM H ST FIEL Opp. at Sou at Texx BAYLC LOUIS at Aub GEOR ALAB/ vs. UC ARKAI vs. We EST FRI Opp. FLORI AUSTI TENN at Flor
4 4 5 5 5 5 <b>MOST</b> 18 15 14 13 13 13 13 13 13 13 13 13 13 13 13 13	ALABAMA COLUMBIA vs. Wisconsin PORTLAND vs. Georgia at Vanderbilt ALABAMA BLOCKS Opp. ST. JOHN'S vs. Stony Brook at Georgia vs. UCLA at Ole Miss ARKANSAS vs. Kansas MARIST ST BLOCKS Opp. at Vanderbilt vs. Alabama	2-23-16 12-10-14 4-5-14 11-26-11 3-12-16 2-27-16 1-31-15 <b>Date</b> 12-1-11 3-17-16 3-3-10 12-20-14 1-29-13 1-17-12 11-15-11 11-11-11 <b>Date</b> 1-10-17 3-11-16	.600 Pct. .269 .281 .296 .298 .309 .315 .327 .339 .342 .343 HIGHI Pct. 1.000 1.000 .958 .955 .946 .923	SAM H ST FIEL Opp. at Sou at Tex: BAYLC LOUIS at Aub GEOR ALAB vs. UC ARKAI vs. We EST FRI Opp. FLORI AUSTI TENN at Flor vs. Ind at Mis
4 4 5 5 5 5 5 5 5 5 5 5 5 5 5 5 5 5 5 5	ALABAMA COLUMBIA vs. Wisconsin PORTLAND vs. Georgia at Vanderbilt ALABAMA BLOCKS Opp. ST. JOHN'S vs. Stony Brook at Georgia vs. UCLA at Ole Miss ARKANSAS vs. Kansas MARIST ST BLOCKS Opp. at Vanderbilt vs. Alabama at LSU	2-23-16 12-10-14 4-5-14 11-26-11 3-12-16 2-27-16 1-31-15 <b>Date</b> 12-1-11 3-17-16 3-3-10 12-20-14 1-29-13 1-17-12 11-15-11 11-11-11 <b>Date</b> 1-10-17 3-11-16 1-5-16	.600 Pct. .269 .281 .296 .298 .309 .315 .327 .339 .342 .343 HIGHI Pct. 1.000 1.000 .958 .955 .946 .923 .900	SAM H ST FIEL Opp. at Sou at Tex: BAYLC LOUIS at Aub GEOR ALAB/ vs. UC ARKAI vs. We EST FRI Opp. FLORI AUSTI TENN at Flor vs. Ind at Mis vs. Wi
4 4 5 5 5 5 5 5 5 5 5 5 5 5 5 5 5 5 5 5	ALABAMA COLUMBIA vs. Wisconsin PORTLAND vs. Georgia at Vanderbilt ALABAMA BLOCKS Opp. ST. JOHN'S vs. Stony Brook at Georgia vs. UCLA at Ole Miss ARKANSAS vs. Kansas MARIST ST BLOCKS Opp. at Vanderbilt vs. Alabama at LSU WRIGHT STATE	2-23-16 12-10-14 4-5-14 11-26-11 3-12-16 2-27-16 1-31-15 <b>Date</b> 12-1-11 3-17-16 3-3-10 12-20-14 1-29-13 1-17-12 11-15-11 11-11-11 <b>Date</b> 1-10-17 3-11-16 1-5-16 11-20-15	.600 Pct. .269 .281 .296 .298 .309 .315 .327 .339 .342 .343 HIGHI Pct. 1.000 1.000 1.000 .955 .946 .923 .900 .900	SAM H ST FIEL Opp. at Sou at Tex: BAYLC LOUIS at Aub GEOR ALAB/ vs. UC ARKAI vs. We EST FRI Opp. FLORI AUSTI TENN at Flor vs. Ind at Mis vs. We Completed
4 4 5 5 5 5 5 <b>MOST</b> 18 15 14 13 13 13 13 13 13 <b>FEWES</b> <b>Bilks.</b> 1 1 1 1	ALABAMA COLUMBIA vs. Wisconsin PORTLAND vs. Georgia at Vanderbilt ALABAMA BLOCKS Opp. ST. JOHN'S vs. Stony Brook at Georgia vs. UCLA at Ole Miss ARKANSAS vs. Kansas MARIST ST BLOCKS Opp. at Vanderbilt vs. Alabama at LSU WRIGHT STATE ALABAMA	2-23-16 12-10-14 4-5-14 11-26-11 3-12-16 2-27-16 1-31-15 12-111 3-17-16 3-3-10 12-20-14 1-29-13 1-17-12 11-15-11 11-11-11 <b>Date</b> 1-10-17 3-11-16 1-5-16 11-20-15 1-31-15	.600 Pct. .269 .281 .296 .298 .309 .315 .327 .339 .342 .343 HIGHI Pct. 1.000 1.000 1.000 .958 .955 .946 .923 .900 .900 .895	SAM H ST FIEL Opp. at Sou at Tex: BAYLC LOUIS at Aub GEOR ALAB vs. UC ARKAI vs. We EST FRI Opp. FLORI AUSTI TENN at Flor vs. Wi at Ole DREXI
4 4 5 5 5 5 5 5 5 5 5 5 5 5 5 5 5 5 5 5	ALABAMA COLUMBIA vs. Wisconsin PORTLAND vs. Georgia at Vanderbilt ALABAMA BLOCKS Opp. ST. JOHN'S vs. Stony Brook at Georgia vs. UCLA at Ole Miss ARKANSAS vs. Kansas MARIST ST BLOCKS Opp. at Vanderbilt vs. Alabama at LSU WRIGHT STATE ALABAMA at Missouri	2-23-16 12-10-14 4-5-14 11-26-11 3-12-16 2-27-16 1-31-15 <b>Date</b> 12-1-11 3-17-16 3-3-10 12-20-14 1-29-13 1-17-12 11-15-11 11-11-11 <b>Date</b> 1-10-17 3-11-16 1-5-16 11-20-15 1-31-15 1-31-15	.600 Pct. .269 .298 .309 .315 .327 .339 .342 .343 HIGHI Pct. 1.000 1.000 .958 .955 .946 .923 .900 .900 .895 .889	SAM H ST FIEL Opp. at Sou at Tex: BAYLC LOUIS at Aub GEOR ALAB vs. UC ARKA vs. We EST FRI Opp. FLORI AUSTI TENN at Flor vs. Ind at Mis vs. Wi at Ole DREXI, at Alal
4 4 5 5 5 5 5 5 5 5 5 5 5 5 5 5 5 5 5 5	ALABAMA COLUMBIA vs. Wisconsin PORTLAND vs. Georgia at Vanderbilt ALABAMA BLOCKS Opp. ST. JOHN'S vs. Stony Brook at Georgia vs. UCLA at Ole Miss ARKANSAS vs. Kansas MARIST ST BLOCKS Opp. at Vanderbilt vs. Alabama at LSU WRIGHT STATE ALABAMA at Missouri vs. Wisconsin	2-23-16 12-10-14 4-5-14 11-26-11 3-12-16 2-27-16 1-31-15 <b>Date</b> 12-1-11 3-17-16 3-3-10 12-20-14 1-29-13 1-17-12 11-15-11 11-11-11 <b>Date</b> 1-10-17 3-11-16 1-5-16 11-20-15 1-31-15 1-31-15 1-39-15 4-5-14	.600 Pct. .269 .281 .296 .298 .309 .315 .327 .339 .342 .343 HIGHI Pct. 1.000 1.000 .958 .955 .946 .923 .900 .900 .895 .889 .889	SAM H ST FIEL Opp. at Sou at Tex: BAYLC LOUIS at Aub GEOR ALAB/ vs. UC ARKAI vs. We EST FRI Opp. FLORI AUSTI TENN at Flor vs. Ind at Mis vs. Wi at Ole DREXI at Ala HOREXI at Ala HOREXI at Ala HOREXI ALAB/ VS. UC
4 4 5 5 5 5 5 5 5 5 5 5 5 5 5 5 5 5 5 5	ALABAMA COLUMBIA vs. Wisconsin PORTLAND vs. Georgia at Vanderbilt ALABAMA BLOCKS Opp. ST. JOHN'S vs. Stony Brook at Georgia vs. UCLA at Ole Miss ARKANSAS vs. Kansas MARIST ST BLOCKS Opp. at Vanderbilt vs. Alabama at LSU WRIGHT STATE ALABAMA at Missouri	2-23-16 12-10-14 4-5-14 11-26-11 3-12-16 2-27-16 1-31-15 <b>Date</b> 12-1-11 3-17-16 3-3-10 12-20-14 1-29-13 1-17-12 11-15-11 11-11-11 <b>Date</b> 1-10-17 3-11-16 1-5-16 11-20-15 1-31-15 1-31-15	.600 Pct. .269 .281 .296 .298 .309 .315 .327 .339 .342 .343 HIGHI Pct. 1.000 1.000 .958 .955 .946 .923 .900 .900 .895 .889 .889	SAM H ST FIEL Opp. at Sou at Tex: BAYLC LOUIS at Aub GEOR ALAB vs. UC ARKA vs. We EST FRI Opp. FLORI AUSTI TENN at Flor vs. Ind at Mis vs. Wi at Ole DREXI, at Alal

	STEALS	Data	LOWE	ST FREE-THROW P	ст.
t <b>ls.</b> 5	Opp. LAFAYETTE	Date 11-16-12	.200	Opp. ETSU	11-1
3	OLE MISS	1-2-16	.333	vs. UConn	4
3					11-1
2	vs. UConn	12-9-09	.391	ETSU	
	STEPHEN F. AUSTIN	11-11-16	.412	vs. Wake Forest	3-2
2	BOSTON	11-24-15	.435	at Vanderbilt	2-2
2	NORTH CAROLINA	12-13-14	.471	PROVIDENCE	11-3
2	PROVIDENCE	11-30-14	.478	at Louisville	12-2
2	LIPSCOMB	12-15-12	.500	OLE MISS	1
2	PORTLAND	11-26-11	.500	BOSTON	11-2
2	vs. Cornell	3-25-10	.500	vs. Georgia	3-1
2	GEORGIA	1-9-10	.500	vs. Vanderbilt	3-1
2	vs. UNC Asheville	11-30-09	.500	vs. Oklahoma	11-2
	T STEALS	Data	min 10 a	ettempts	
tls.	Opp.	Date	-		
	vs. Baylor	12-6-13 11-12-13	Pct. .700	Opp. at Florida	3.
	vs. Michigan State		.692	DREXEL	12-2
	at Robert Morris	3-19-13			12-2
	vs. West Virginia FLORIDA	3-19-11	.667	AUSTIN PEAY	
	FLORIDA	2-26-11	.636 .625	vs. Michigan	3-3 11-3
λΟςτι	PERSONAL FOU	IC		BOSTON	
			.600	FLORIDA	2.
s.	Opp.	Date	.600	FLORIDA	2
3	at Kansas	1-30-16	.591	vs. Alabama	3-1
1	at Arkansas	1-14-14	.583	vs. Arkansas	3-1
1	at North Carolina	12-14-13	.583	at Florida	2
9	at South Carolina	3-1-14	min 10 a	ittempts	
8	VANDERBILT	1-30-10			
7	vs. Hofstra	12-11-16	-	ST 3-POINT PERCE	IN I A
7	at Florida	3-1-16	Pct.	Орр.	
7	at UCLA	12-3-15	.077	vs. Alabama	3-1
7	vs. West Virginia	3-27-10	.083	TEXAS	12
			.091	at Tennessee	2-2
EWES	T PERSONAL FO	ULS	.100	TENNESSEE	1-3
s.	Орр.	Date	.111	at Vanderbilt	1-1
	HARTFORD	12-29-09	.118	COLUMBIA	12-1
	MONTANA STATE	11-23-14	.125	vs. LSU	3-
	LAFAYETTE	11-16-12	.125	vs. West Virginia	3-2
	vs. Florida	3-10-12	.125	vs. Cornell	3-2
	vs. Princeton	3-17-11	.143	HARVARD	12
	WINTHROP	12-22-10	.143	GEORGIA	1.
	DREXEL	12-21-09	.143	LOUISVILLE	1
	vs. UNC Asheville	11-30-09	min 10 a	ittempts	
IIGHES	ST FIELD-GOAL	PCT. Date	HIGHE Mg.	EST REBOUND MA Opp.	RGI
577	LIU-BROOKLYN	11-23-12	+31	NJIT	11-1
67	UIC	11-26-17	+30	GRAND CANYON	11-1
647	AUBURN	2-21-15	+28	NORTHERN KY.	11-1
545	LAFAYETTE	11-16-12	+27	vs. Little Rock	1
643	vs. Providence	12-1-13	+26	vs. Arizona State	11-2
514	SOUTH CAROLINA	2-5-13	+26	LOUISVILLE	12-3
513	MARIST	11-11-11	+25	EASTERN KENTUCKY	12
503	vs. Wake Forest	3-20-10	+25	EASTERN MICHIGAN	1
603	HARTFORD	12-29-09	+25	at Indiana	12-1
600	FORT WAYNE	11-22-17	+24	SOUTH CAROLINA	2-1
600	SAM HOUSTON STA			ST REBOUND MAI	
0W/FS	T FIELD-GOAL P	CT.	Mg.	Opp.	
ct.	Opp.	Date	-25	at Florida	2
269	at South Carolina	3-1-14	-18	at Tennessee	2-1
.09 181	at Texas A&M	1-10-15	-18	vs. Baylor	12-1
.81 196	BAYLOR	12-1-12	-16	vs. Maryland	11
.96 198	LOUISVILLE	12-1-12	-16 -15	TENNESSEE	1-1
198	at Auburn	2-12-14	-14	at LSU	1-1
15	GEORGIA	12-31-17	-14	vs. Wisconsin	4
27	ALABAMA	3-4-14	-12	GEORGIA	2
39	vs. UConn	4-2-11	-12	at South Carolina	1-2
42	ARKANSAS		-12	vs. Alabama	3-1
42 43	vs. West Virginia	2-27-14 3-27-10	-12 -11	at Kansas	1-3
	vo. vvest virgillid	5-27-10	-11 -11	TEXAS	1-3
	ST FREE-THROW		-11	TEXAS	12
ct.	Opp.	Date			
.000	FLORIDA	2-7-12			
.000	AUSTIN PEAY	12-19-09			
958	TENNESSEE	1-18-14			
955	at Florida	2-7-15			
946	vs. Indiana	3-23-12			
23	at Mississippi State	2-25-15			
00	vs. Wisconsin	4-4-15			
000	at Ole Miss	2-18-14			
895	DREXEL	12-21-09			
20	at Alahama	1 1 / 15			

Pct. Opp. Date 200 11-17-17 ETSU .333 vs. UConn 4-2-11 .391 ETSU 11-12-10 vs. Wake Forest .412 3-20-10 435 at Vanderbilt 2-27-16 PROVIDENCE 11-30-14 .471 .478 at Louisville 12-29-12 OLE MISS .500 1-2-16 .500 BOSTON 11-24-15 .500 vs. Georgia 3-15-14 500 vs. Vanderbilt 3-15-13 500 vs. Oklahoma 11-22-10 min 10 attempts HIGHEST 3-POINT PERCENTAGE Date Pct. Opp. .700 at Florida 3-1-16 .692 DREXEL 12-21-09 .667 AUSTIN PEAY 12-19-09 .636 vs. Michigan 3-30-14 BOSTON 11-30-10 625 .600 FLORIDA 2-6-16 .600 FLORIDA 2-7-12 .591 vs. Alabama 3-11-16 583 vs. Arkansas 3-15-15 .583 at Florida 2-5-11 min 10 attempts LOWEST 3-POINT PERCENTAGE Opp. vs. Alabama Date Pct. .077 3-12-10 TEXAS .083 12-5-14 .091 at Tennessee 2-27-10 .100 TENNESSEE 1-31-12 .111 at Vanderbilt 1-10-17 118 COLUMBIA 12-10-14 125 vs. LSU 3-9-12 vs. West Virginia 3-27-10 .125 vs. Cornell 3-25-10 .125 .143 HARVARD 12-2-17 GEORGIA 1-9-10 .143 .143 LOUISVILLE 1-2-10 min 10 attempts **HIGHEST REBOUND MARGIN** Mg. Opp. Date 11-14-15 +31NJIT GRAND CANYON +30 11-14-14 +28 NORTHERN KY. 11-10-13 +27 vs. Little Rock 1-3-12 +26 vs. Arizona State 11-28-16 +26 LOUISVILLE 12-31-11 EASTERN KENTUCKY +25 12-9-15 EASTERN MICHIGAN +25 1-2-13 +25 12-12-09 at Indiana SOUTH CAROLINA +24 2-14-15 LOWEST REPOUND MARCIN Data -25

LOWE	SI KEDUUND	WARGIN
Mσ	Onn.	D

g.	Opp.	Date
<b>g.</b> 5	at Florida	2-4-17
8	at Tennessee	2-16-13
5	vs. Baylor	12-6-13
5	vs. Maryland	11-9-12
5	TENNESSEE	1-18-14
4	at LSU	1-5-16
2	vs. Wisconsin	4-4-15
2	GEORGIA	2-3-15
2	at South Carolina	1-24-14
2	vs. Alabama	3-12-10
1	at Kansas	1-30-16
1	TEXAS	12-5-14

3-1-16

11-23-11

11-11-11

at Alabama

TENNESSEE

1-17-15

1-31-12



#### **Season Averages**

Games played	15
Minutes/game	
Points/game	10.7
FG Pct	
3FG Pct	40.0
FT Pct	
Rebounds/game	2.1
Assists/game	
Turnovers/game	2.1
Assist/turnover ratio	1.6
Steals/game	0.3

Season High	S
Points	21, vs. ETSU (11/17/17)
FG Made	9, vs. ETSU (11/17/17)
FG Attempts	14, at Tennessee (01/06/18)
3FG Made	3, 3x, last at Tennessee (01/06/18)
3FG Attempts	
FT Made	6, vs. GEORGIA (12/31/17)
FT Attempts	
Rebounds	6, vs. UIC (11/26/17)
Assists	5, 5x, last vs. LOUISVILLE (12/29/17)
Steals	1, 4x, last at Tennessee (01/06/18)
Blocks	
Minutes	

#### **Career Highs**

Points	
FG Made	
FG Attempts	
3FG Made	3, 3x, last at Tennessee (01/06/18)
3FG Attempts	
FT Made	
FT Attempts	
Rebounds	6, vs. UIC (11/26/17)
Assists	5, 5x, last vs. LOUISVILLE (12/29/17)
Steals	1, 4x, last at Tennessee (01/06/18)
Blocks	
Minutes	

## Quade Green

Freshman • G • 6-0 • 180 lbs • Philadelphia Neumann-Goretti • Undeclared/Exploratory Studies in Agriculture



#### **Bio Blast**

- Pronunciation: KWAH-DAY
- Missed the Texas A&M game on Jan. 9 with a back strain
- Scored in double figures in eight of the last 12 games he's appeared in
- Has at least three assists in all but five games he's appeared in
- Hit three 3-pointers in a team-leading three games this season
- Five-star point guard prospect by Rivals, ESPN and Scout
- Enjoyed a prolific high school career that saw him capture four state championships, including a 22-point, eight-assist and two-steal performance in the title game during his senior season
- 2016 and 2017 Pennsylvania Class 3A Player of the Year
- On the USA Basketball 2016 FIBA Americas U18 Championship team that won a gold medal in Chile
- McDonald's High School All-American, Jordan Brand Classic & HoopHall Classic (MVP) participant
   Chose Kentucky because of the elite talent every day in practice
- Born 80 percent deaf and didn't speak for years but overcame those challenges with the help of auditory implants and speech therapists

														Ga	m	e-	B	<b>y-</b>	Ga	ime
				Tota		3-Poin	ters	Free th	rows		Rebou	nds								
Opponent	Date	gs	min	fg-fga	pct	3fg-fga	pct	ft-fta	pct	off	def	tot	avg	pf	а	t/o	blk	stl	pts	avg
UTAH VALLEY	11/10/17		21	0-4	.000	0-1	.000	4-4	1.000	0	0	0	0.0	1	1	0	0	0	4	4.0
VERMONT	11/12/17	*	26	6-11	.545	1-2	.500	2-2	1.000	1	3	4	2.0	1	4	1	0	0	15	9.5
vs #4/3 Kansas	11/14/17	*	21	2-7	.286	0-2	.000	2-2	1.000	0	1	1	1.7	1	2	0	0	0	6	8.3
ETSU	11/17/17	*	26	9-13	.692	3-5	.600	0-1	.000	0	0	0	1.3	1	3	3	0	1	21	11.5
TROY	11/20/17	*	26	5-10	.500	1-2	.500	2-2	1.000	0	3	3	1.6	2	3	3	0	0	13	11.8
FORT WAYNE	11/22/17	*	22	5-6	.833	1-1	1.000	0-0	.000	2	2	4	2.0	1	5	3	0	0	11	11.7
UIC	11/26/17	*	21	5-7	.714	2-3	.667	0-0	.000	0	6	6	2.6	2	4	4	0	1	12	11.7
HARVARD	12/2/17	*	30	1-5	.200	0-2	.000	0-0	.000	0	2	2	2.5	2	5	2	0	1	2	10.5
vs Monmouth	12/9/17	*	16	4-6	.667	1-2	.500	0-0	.000	1	2	3	2.6	2	5	1	0	0	9	10.3
RV/RV VIRGINIA TECH	12/16/17		27	6-12	.500	2-5	.400	3-4	.750	1	0	1	2.4	1	5	1	0	0	17	11.0
vs UCLA	12/23/17	*	20	1-7	.143	0-4	.000	0-0	.000	0	0	0	2.2	0	2	3	0	0	2	10.2
RV/RV LOUISVILLE	12/29/17	*	27	4-6	.667	3-4	.750	2-2	1.000	0	0	0	2.0	3	5	3	0	0	13	10.4
GEORGIA	12/31/17	*	25	4-10	.400	1-4	.250	6-8	.750	1	3	4	2.2	2	1	2	0	0	15	10.8
at LSU	01/03/18	*	31	3-6	.500	0-1	.000	1-2	.500	0	3	3	2.2	0	2	3	0	0	7	10.5
at #23/22 Tennessee	01/06/18	*	33	5-14	.357	3-7	.429	1-2	.500	0	0	0	2.1	3	4	2	0	1	14	10.7
TEXAS A&M	01/09/18		dnp	-	-	-	-	-	-	-	-	-	-	-	-	-	-	-	-	-
Totals		13	372	60-124	.484	18-45	.400	23-29	.793	6	25	31	2.1	22	51	31	0	4	161	10.7

Games played: 15 Minutes/game: 24.8 Points/game: 10.7 FG Pct: 48.4 3FG Pct: 40.0 FT Pct: 79.3

Rebounds/game: 2.1 Assists/game: 3.4 Turnovers/game: 2.1 Assist/turnover ratio: 1.6 Steals/game: 0.3

			Superlatives
Seasor	Stats	Career Stats	
10+ points	9	10+ points	9
20+ points	1	20+ points	1
3+ assists	10	3+ assists	10
3+ steals	-	3+ steals	-
10+ rebounds	-	10+ rebounds	-
Double-doubles	-	Double-doubles	-
Dunks	-	Dunks	-

### Career Statistics

Year	GP-GS	Min-Avg	FG-FGA	Pct	3FG-FGA	Pct	FT-FTA	Pct	Off-Def-Tot-Avg	PF-FO	Ast	то	Blk	Stl	Pts	Avg
2017-18	15-13	372-24.8	60-124	.484	18-45	.400	23-29	.793	6-25-31-2.1	22-0	51	31	0	4	161	10.7
TOTAL	15-13	372-24.8	60-124	.484	18-45	.400	23-29	.793	6-25-31-2.1	22-0	51	31	0	4	161	10.7



#### **Season Averages**

Games played	15
Minutes/game	15.9
Points/game	
FG Pct	52.3
3FG Pct	0.0
FT Pct	
Rebounds/game	
Assists/game	0.5
Turnovers/game	0.6
Assist/turnover ratio	0.9
Steals/game	0.3
Blocks/game	0.7

Points
FG Made4, twice, last vs. HARVARD (12/02/17)
FG Attempts6, twice, last vs. ETSU (11/17/17)
3FG Made
3FG Attempts1, vs. TEXAS A&M (01/09/18)
FT Made 4, vs. VERMONT (11/12/17)
FT Attempts 4, vs. VERMONT (11/12/17)
Rebounds9, vs. Kansas (11/14/17)
Assists
Steals 2, twice, last vs. UCLA (12/23/17)
Blocks
Minutes25, vs. ETSU (11/17/17)

#### **Career Highs**

Season Highs

Points	12, vs. UT-MARTIN (11/25/16)
FG Made	
FG Attempts	
3FG Made	
3FG Attempts	1, vs. TEXAS A&M (01/09/18)
FT Made	4, vs. VERMONT (11/12/17)
FT Attempts	. 5, vs. CLEVELAND STATE (11/23/16)
Rebounds	
Assists	
Steals	2, twice, last vs. UCLA (12/23/17)
Blocks	3, twice, last vs. ETSU (11/17/17)
Minutes	25, vs. ETSU (11/17/17)

## Sacha Killeya-Jones

Sophomore • F • 6-10 • 221 lbs • Chapel Hill, N.C. Virginia Episcopal • Communication



### Bio Blast

- Pronunciation: SAH-shuh kuh-LEE-uh
- Returned to the UK rotation vs. Virginia Tech after missing the Monmouth game with a sprained left ankle
- Was 4 of 4 from the field and scored a season-high nine points against Harvard. He also had two rebounds and two blocks in 18 minutes of action
- Played well against Kansas, notching career highs in rebounds (nine) and blocks (three)
- After the Vermont game, Calipari said of Killeya-Jones: "Sacha played his butt off today. You just saw him, the work that he's put in"
- Attended Great Britain's national training camp in August for FIBA EuroBasket 2017
- Made 15 appearances last season, but none after the Jan. 21 game vs South Carolina
- Scored 40 points, grabbed 31 rebounds and blocked 10 shots in his freshman season
- Posted 13 games with at least 20 points and 10 rebounds as a senior in high school
- Named the Virginia Player of the Year as a senior
- Won a state title and two AAU national championships during his prep career

													Ga	m	e.	·B	<b>y-</b> (	Ga	me
			Tota	al I	3-Poin	ters	Free th	rows		Rebou	nds	1							
Opponent	Date gs	min	fg-fga	pct	3fg-fga	pct	ft-fta	pct	off	def	tot	avg	pf	а	t/o	blk	stl	pts	avg
UTAH VALLEY	11/10/17	15	2-3	.667	0-0	.000	0-2	.000	2	0	2	2.0	4	0	1	1	1	4	4.0
VERMONT	11/12/17	18	1-2	.500	0-0	.000	4-4	1.000	2	2	4	3.0	0	0	0	0	0	6	5.0
vs #4/3 Kansas	11/14/17	23	4-6	.667	0-0	.000	0-3	.000	4	5	9	5.0	3	2	0	3	0	8	6.0
ETSU	11/17/17	25	2-6	.333	0-0	.000	0-0	.000	6	2	8	5.8	3	1	3	3	2	4	5.5
TROY	11/20/17	17	1-4	.250	0-0	.000	0-0	.000	1	3	4	5.4	1	1	0	0	0	2	4.8
FORT WAYNE	11/22/17	10	2-4	.500	0-0	.000	0-0	.000	1	2	3	5.0	2	0	1	1	0	4	4.7
UIC	11/26/17	12	1-2	.500	0-0	.000	0-0	.000	1	2	3	4.7	1	0	1	0	0	2	4.3
HARVARD	12/2/17	18	4-4	1.000	0-0	.000	1-2	.500	0	2	2	4.4	0	0	0	2	0	9	4.9
vs Monmouth	12/9/17	dnp	-	-	-	-	-	-	-	-	-	-	-	-	-	-	-	-	-
RV/RV VIRGINIA TECH	12/16/17	7	0-0	.000	0-0	.000	0-0	.000	0	1	1	4.0	2	0	0	0	0	0	4.3
vs UCLA	12/23/17	6	0-1	.000	0-0	.000	2-2	1.000	2	1	3	3.9	3	0	0	0	2	2	4.1
RV/RV LOUISVILLE	12/29/17	19	3-5	.600	0-0	.000	2-3	.667	2	2	4	3.9	4	0	0	0	0	8	4.5
GEORGIA	12/31/17	21	0-1	.000	0-0	.000	0-0	.000	1	1	2	3.8	3	1	1	1	0	0	4.1
at LSU	01/03/18	12	1-3	.333	0-0	.000	0-2	.000	2	3	5	3.8	0	3	1	0	0	2	3.9
at #23/22 Tennessee	01/06/18	16	1-1	1.000	0-0	.000	2-2	1.000	1	2	3	3.8	4	0	1	0	0	4	3.9
TEXAS A&M	01/09/18	19	1-2	.500	0-1	.000	2-3	.667	3	2	5	3.9	2	0	0	0	0	4	3.9
Totals	0	238	23-44	.523	0-1	.000	13-23	.565	28	30	58	3.9	32	8	9	11	5	59	3.9

Games played: 15 Minutes/game: 15.9 Points/game: 3.9 FG Pct: 52.3 3FG Pct: 0.0 FT Pct: 56.5 Rebounds/game: 3.9 Assists/game: 0.5 Turnovers/game: 0.6 Assist/turnover ratio: 0.9 Steals/game: 0.3 Blocks/game: 0.7

			Superlatives
Seaso	n Stats	Car	reer Stats
10+ points	-	10+ points	1
20+ points	-	20+ points	-
3+ blocks	2	3+ blocks	2
3+ steals	-	3+ steals	-
10+ rebounds	-	10+ rebounds	-
Double-doubles	-	Double-doubles	-
Dunks	5	Dunks	9

#### **Career Statistics**

Year	GP-GS	Min-Avg	FG-FGA	Pct	3FG-FGA	Pct	FT-FTA	Pct	Off-Def-Tot-Avg	PF-FO	Ast	то	Blk	Stl	Pts	Avg
2016-17	15-0	96-6.4	17-29	.586	0-0	.000	6-15	.400	12-19-31-2.1	19-0	2	7	10	1	40	2.7
2017-18	15-0	238-15.9	23-44	.523	0-1	.000	13-23	.565	28-30-58-3.9	32-0	8	9	11	5	59	3.9
TOTAL	30-0	334-11.1	40-73	.548	0-1	.000	19-38	.500	40-49-89-3.0	51-0	10	16	21	6	99	3.3

#### #1 • Sacha Killeya-Jones 🔹 🖌 @SKJ • 💿 @the\_skj



#### **Season Averages**

Games played
Minutes/game
Points/game
FG Pct
FT Pct
Rebounds/game
Assists/game
Turnovers/game
Assist/turnover ratio
Steals/game
Blocks/game

#### **Season Highs**

Points
FG Made
FG Attempts
3FG Made
3FG Attempts
FT Made
FT Attempts
Rebounds
Assists
Steals
Blocks
Minutes

#### **Career Highs**

Points
FG Made
FG Attempts
3FG Made
3FG Attempts
FT Made
FT Attempts
Rebounds
Assists
Steals
Blocks
Minutes

			Superlatives
Seaso	on Stats	Career Stats	
10+ points	-	10+ points	-
20+ points	-	20+ points	-
3+ blocks	-	3+ blocks	-
3+ steals	-	3+ steals	-
10+ rebounds	-	10+ rebounds	-
Double-doubles	-	Double-doubles	-
Dunks	-	Dunks	-

	Career Statistics														
<b>Year</b> 2017-18	GP-GS	Min-Avg	FG-FGA	Pct	3FG-FGA Pct	FT-FTA	Pct	Off-Def-Tot-Avg	PF-FO	Ast	то	Blk	Stl	Pts	Avg

TOTAL

## Jarred Vanderbilt

Freshman • F • 6-9 • 214 lbs • Houston Victory Prep Academy • Undeclared/Exploratory Studies in Agriculture



#### **Bio Blast**

- Currently out with a left foot injury. Initially diagnosed to return in January but decided to delay surgery and re-evaluate. Recently started undergoing individual workouts. His timetable for return has not been decided yet
- Rated as one of the nation's top 20 prospects
- Averaged 28.5 points, 13.4 rebounds and 8.8 assists a game for Victory Prep Academy as a senior
- AAU teammate of former UK All-America guard De'Aaron Fox
- A McDonald's All-American and Jordan Brand Classic participant
- McDonald's High School All-American, Jordan Brand Classic and HoopHall Classic participant
- Honor-roll high-school student
- High school salutatorian for the Honor Society
- Returned to his hometown of Houston with Coach Calipari after the team raised \$1 million for a telethon for Hurricane Harvey victims

#### **Game-By-Game**



#### **Season Averages**

Games played	
Minutes/game	
Points/game	
FG Pct	
3FG Pct	
FT Pct	
Rebounds/game	
Assists/game	
Turnovers/game	
Assist/turnover ratio	
Steals/game	
Blocks/game	0.1

Season High	15
Points	
FG Made	8, 3x, last vs. Monmouth (12/09/17)
FG Attempts	
3FG Made	
3FG Attempts	
FT Made	6, 3x, last vs. TEXAS A&M (01/09/18)
FT Attempts	
Rebounds	10, twice, last vs. GEORGIA (12/31/17)
Assists	
Steals	
Blocks	1, twice, last vs. ETSU (11/17/17)
Minutes	34, 3x, last vs. TEXAS A&M (01/09/18)

#### **Career Highs**

Points	23, vs. Monmouth (12/09/17)
FG Made	8, 3x, last vs. Monmouth (12/09/17)
FG Attempts	
3FG Made	
3FG Attempts	
FT Made	6, 3x, last vs. TEXAS A&M (01/09/18)
FT Attempts	
Rebounds	. 10, twice, last vs. GEORGIA (12/31/17)
Assists	
Steals	
Blocks	1, twice, last vs. ETSU (11/17/17)
Minutes	34, 3x, last vs. TEXAS A&M (01/09/18)

## Hamidou **Diallo**

RS-Freshman • G • 6-5 • 198 lbs • Queens, N.Y. Putnam Science Academy • Undeclared/Exploratory Studies in Agriculture



#### **Bio Blast**

- Pronunciation: HA-muh-dew dee-AH-low
- Posted his first-career double-double in the SEC opener vs. Georgia
- Scored 10 or more points in eight of the last 11 games
- UK's second-leading scorer with a 14.0 average, .1 points shy of Kevin Knox
- Hauled in at least three rebounds in 13 of 16 games
- SEC Freshman of the Week for Dec. 18 following 20-point, three-steal effort vs. Virginia Tech
- Preseason All-SEC pick by the media (first team) and the league's coaches (second team)
- Preseason watch list for three national player of the year awards: the Naismith Trophy, the Oscar Robertson Trophy and the Wooden Award
- On the preseason watch list for the Jerry West Award, presented annually by the Naismith Memorial Basketball Hall of Fame to the nation's top shooting guard
- Participated in the 2017 FIBA U19 World Cup with USA Basketball. Averaged 10.9 points and 3.9 rebounds in 18.4 minutes a game in seven games
- 2016-17 midyear enrollee. Joined UK in January from Putnam Science Academy in Connecticut
- Did not play in 2017-18 but became a key component in practice once he learned the system
- Tested the NBA Draft waters but decided to come back to school in May

						U	d	m	e-	ВÌ	<b>/-</b> U	a	me							
				Total		3-Point	ers	Free th	rows		Rebou	nds								
Opponent	Date	gs	min	fg-fga	pct	3fg-fga	pct	ft-fta	pct	off	def	tot	avg	pf	а	t/o	blk	stl	pts	avg
UTAH VALLEY	11/10/17	*	25	8-16	.500	2-4	.500	0-0	.000	2	3	5	5.0	2	3	1	0	0	18	18.0
VERMONT	11/12/17	*	30	6-13	.462	1-2	.500	3-4	.750	0	1	1	3.0	4	3	0	1	1	16	17.0
vs #4/3 Kansas	11/14/17	*	30	4-11	.364	0-3	.000	6-7	.857	2	3	5	3.7	3	4	3	0	1	14	16.0
ETSU	11/17/17	*	27	3-7	.429	0-1	.000	1-2	.500	0	4	4	3.8	2	0	2	1	1	7	13.8
TROY	11/20/17	*	29	3-12	.250	0-1	.000	2-6	.333	3	7	10	5.0	3	1	2	0	1	8	12.6
FORT WAYNE	11/22/17	*	28	3-7	.429	2-3	.667	0-0	.000	0	4	4	4.8	4	3	2	0	1	8	11.8
UIC	11/26/17	*	26	8-11	.727	0-0	.000	3-3	1.000	1	2	3	4.6	3	4	3	0	1	19	12.9
HARVARD	12/2/17	*	26	7-16	.438	0-3	.000	5-6	.833	1	5	6	4.8	2	2	1	0	2	19	13.6
vs Monmouth	12/9/17	*	30	8-13	.615	1-2	.500	6-10	.600	1	3	4	4.7	2	1	1	0	2	23	14.7
RV/RV VIRGINIA TECH	12/16/17	*	34	7-16	.438	4-7	.571	2-4	.500	2	3	5	4.7	2	2	3	0	3	20	15.2
vs UCLA	12/23/17	*	29	7-18	.389	1-5	.200	3-5	.600	0	4	4	4.6	3	1	2	0	0	18	15.5
RV/RV LOUISVILLE	12/29/17	*	29	5-11	.455	1-2	.500	3-6	.500	1	5	6	4.8	2	0	1	0	2	14	15.3
GEORGIA	12/31/17	*	34	3-8	.375	0-1	.000	4-8	.500	3	7	10	5.2	3	0	0	0	1	10	14.9
at LSU	01/03/18	*	22	3-8	.375	1-2	.500	0-0	.000	1	1	2	4.9	1	0	4	0	1	7	14.4
at #23/22 Tennessee	01/06/18	*	16	2-5	.400	1-2	.500	0-0	.000	0	4	4	4.9	5	2	1	0	0	5	13.7
TEXAS A&M	01/09/18	*	34	6-9	.667	0-2	.000	6-9	.667	0	1	1	4.6	3	2	0	0	0	18	14.0
Totals		16	449	83-181	.459	14-40	.350	44-70	.629	17	57	74	4.6	44	28	26	2	17	224	14.0

Games played: 16 Minutes/game: 28.1 Points/game: 14.0 FG Pct: 45.9 3FG Pct: 35.0 FT Pct: 62.9

Rebounds/game: 4.6 Assists/game: 1.8 Turnovers/game: 1.6 Assist/turnover ratio: 1.1 Steals/game: 1.1 Blocks/game: 0.1

			Superlatives
Seasor	n Stats	Caree	r Stats
10+ points	11	10+ points	11
20+ points	2	20+ points	2
3+ assists	5	3+ assists	5
3+ steals	1	3+ steals	1
10+ rebounds	2	10+ rebounds	2
Double-doubles	1	Double-doubles	1
Dunks	12	Dunks	12

## Career Statistics

Year	GP-GS	Min-Avg	FG-FGA	Pct	3FG-FGA	Pct	FT-FTA	Pct	Off-Def-Tot-Avg	PF-FO	Ast	то	Blk	Stl	Pts Avg
2017-18	16-16	449-28.1	83-181	.459	14-40	.350	44-70	.629	17-57-74-4.6	44-1	28	26	2	17	224 14.0
TOTAL	16-16	449-28.1	83-181	.459	14-40	.350	44-70	.629	17-57-74-4.6	44-1	28	26	2	17	224 14.0



#### **Season Averages**

Games played	
Minutes/game	
Points/game	6.9
FG Pct	
FT Pct	73.5
Rebounds/game	5.7
Assists/game	0.4
Turnovers/game	0.8
Assist/turnover ratio	0.5
Steals/game	0.1
Blocks/game	1.3

Season Highs
Points 25, vs. FORT WAYNE (11/22/17)
FG Made 9, vs. FORT WAYNE (11/22/17)
FG Attempts 10, vs. FORT WAYNE (11/22/17)
3FG Made
3FG Attempts
FT Made 7, vs. FORT WAYNE (11/22/17)
FT Attempts 7, vs. FORT WAYNE (11/22/17)
Rebounds 15, vs. FORT WAYNE (11/22/17)
Assists2, vs. UCLA (12/23/17)
Steals1, twice, last vs. TEXAS A&M (01/09/18)
Blocks
Minutes 26, twice, last vs. UCLA (12/23/17)

#### **Career Highs**

Points 25, vs. FORT WAYNE (11/22/17)
FG Made 9, vs. FORT WAYNE (11/22/17)
FG Attempts 10, vs. FORT WAYNE (11/22/17)
3FG Made
3FG Attempts
FT Made 7, vs. FORT WAYNE (11/22/17)
FT Attempts 7, vs. FORT WAYNE (11/22/17)
Rebounds 15, vs. FORT WAYNE (11/22/17)
Assists2, vs. UCLA (12/23/17)
Steals1, twice, last vs. TEXAS A&M (01/09/18)
Blocks
Minutes

## Nick **Richards**

Freshman • F • 6-11 • 240 lbs • Kingston, Jamaica The Patrick School • Undeclared/Exploratory Studies in Agriculture



#### **Bio Blast**

- Tied with PJ Washington for the team lead with 20 blocks on the year and with Kevin Knox for team lead in rebounding (91 for a 5.7 avearge)
- Had a breakout performance with his first career double-double (25 points, 15 rebounds) vs. Fort Wayne
- Became the third UK player in the Calipari era with 25 points and 15 rebounds in a game (Terrence Jones vs. Notre Dame, (12/8/10); DeMarcus Cousins vs. Sam Houston State, 11/19/09)
  Going 9 of 10 from the field vs. Fort Wayne, he became the first UK player to shoot at least 90 percent from in a game (min. 10 FG att.) since Alex Poythress vs. Lafayette on Nov. 16, 2012
- On the preseason watch list for the Kareem Abdul-Jabbar Award, presented annually by the Naismith Memorial Basketball Hall of Fame to the nation's top center
- Ranked in the top 20 by the major recruiting services, including 247Sports (No. 15), ESPN (No. 17), and Rivals (No. 17)
- Joined UK players Karl-Anthony Towns and Isaiah Briscoe as other future Wildcat high school stars to lead their teams to the New Jersey Tournament of Champions when he led The Patrick School to a 64-45 win as a senior
- Played at the same high school as former Wildcat Michael Kidd-Gilchrist

													G	ar	ne		Ву	-G	an	ne
	Total			3-Point	3-Pointers Free throws					Rebounds										
Opponent	Date	gs	min	fg-fga	pct	3fg-fga	pct	ft-fta	pct	off	def	tot	avg	pf	а	t/o	blk	stl	pts	avg
UTAH VALLEY	11/10/17	*	24	4-7	.571	0-0	.000	2-3	.667	2	1	3	3.0	3	0	2	3	1	10	10.0
VERMONT	11/12/17	*	13	1-2	.500	0-0	.000	0-0	.000	2	2	4	3.5	2	1	0	0	0	2	6.0
vs #4/3 Kansas	11/14/17	*	13	1-4	.250	0-0	.000	0-0	.000	2	7	9	5.3	3	0	3	1	0	2	4.7
ETSU	11/17/17	*	11	1-1	1.000	0-0	.000	0-1	.000	0	3	3	4.8	3	0	0	0	0	2	4.0
TROY	11/20/17	*	12	3-5	.600	0-0	.000	2-2	1.000	4	4	8	5.4	2	0	0	0	0	8	4.8
FORT WAYNE	11/22/17	*	26	9-10	.900	0-0	.000	7-7	1.000	5	10	15	7.0	4	1	1	2	0	25	8.2
UIC	11/26/17	*	22	4-6	.667	0-0	.000	3-5	.600	1	2	3	6.4	1	1	0	3	0	11	8.6
HARVARD	12/2/17	*	20	3-5	.600	0-0	.000	3-4	.750	2	5	7	6.5	3	1	0	3	0	9	8.6
vs Monmouth	12/9/17	*	18	5-7	.714	0-0	.000	0-0	.000	4	4	8	6.7	3	0	2	1	0	10	8.8
RV/RV VIRGINIA TECH	12/16/17	*	22	3-5	.600	0-0	.000	2-4	.500	3	3	6	6.6	2	1	1	3	0	8	8.7
vs UCLA	12/23/17	*	26	3-5	.600	0-0	.000	1-2	.500	1	5	6	6.5	1	2	2	1	0	7	8.5
RV/RV LOUISVILLE	12/29/17	*	17	1-4	.250	0-0	.000	2-2	1.000	2	4	6	6.5	2	0	0	2	0	4	8.2
GEORGIA	12/31/17	*	3	0-1	.000	0-0	.000	0-0	.000	0	0	0	6.0	2	0	1	0	0	0	7.5
at LSU	01/03/18	*	10	1-2	.500	0-0	.000	0-0	.000	0	1	1	5.6	1	0	0	0	0	2	7.1
at #23/22 Tennessee	01/06/18	*	24	4-4	1.000	0-0	.000	1-2	.500	2	6	8	5.8	1	0	0	1	0	9	7.3
TEXAS A&M	01/09/18	*	16	0-0	.000	0-0	.000	2-2	1.000	0	4	4	5.7	2	0	1	0	1	2	6.9
Totals		16	277	43-68	.632	0-0	.000	25-34	.735	30	61	91	5.7	35	7	13	20	2	111	6.9

Games played: 16 Minutes/game: 17.3 Points/game: 6.9 FG Pct: 63.2 FT Pct: 73.5 Rebounds/game: 5.7 Assists/game: 0.4 Turnovers/game: 0.8 Assist/turnover ratio: 0.5 Steals/game: 0.1 Blocks/game: 1.3

			Superlatives
Seaso	on Stats	Career Stats	
10+ points	4	10+ points	4
20+ points	1	20+ points	1
3+ blocks	4	3+ blocks	4
3+ steals	-	3+ steals	-
10+ rebounds	1	10+ rebounds	1
Double-doubles	1	Double-doubles	1
Dunks	14	Dunks	14

	Career Statistics															
Year	GP-GS	Min-Avg	FG-FGA	Pct	3FG-FGA	Pct	FT-FTA	Pct	Off-Def-Tot-Avg	PF-FO	Ast	то	Blk	Stl	Pts	Avg
2017-18	16-16	277-17.3	43-68	.632	0-0	.000	25-34	.735	30-61-91-5.7	35-0	7	13	20	2	111	6.9
TOTAL	16-16	277-17.3	43-68	.632	0-0	.000	25-34	.735	30-61-91-5.7	35-0	7	13	20	2	111	6.9



#### **Season Averages**

non Hiak

Games played	
Minutes/game	
Points/game	
FG Pct	
3FG Pct	
FT Pct	
Rebounds/game	
Assists/game	
Turnovers/game	
Assist/turnover ratio	0.7
Steals/game	0.9
Blocks/game	0.4

#### **Career Highs**

Points	
FG Made	
FG Attempts	15, vs. VIRGINIA TECH (12/16/17)
3FG Made	
3FG Attempts	7, twice, last vs. HARVARD (12/02/17)
FT Made	
FT Attempts	10, vs. UIC (11/26/17)
Rebounds	
Assists4,	3x, last vs. VIRGINIA TECH (12/16/17)
Steals	
Blocks	1, 6x, last at Tennessee (01/06/18)
Minutes	37, twice, last vs. Kansas (11/14/17)

## Kevin **Knox**

Freshman • F • 6-9 • 215 lbs • Tampa, Fla. Tampa Catholic • Undeclared/Exploratory Studies in Agriculture



#### **Bio Blast**

- Leads the team in scoring (14.1 per game), rebounding (5.7) and 3-pointers made (23)
  Has scored in double figures in all but four games
- Has a team-best two double-doubles and four 20-point games
- Preseason All-SEC pick by the league's coaches (first team) and media (second team)
- Preseason watch list for three national player of the year awards: the Naismith Trophy, the Oscar Robertson Trophy and the Wooden Award
- On the preseason watch list for the Julius Erving Award, presented annually by the Naismith Memorial Basketball Hall of Fame to the nation's top small forward
- 2017 Mr. Florida Basketball scored 2,760 total points in his high-school career
- 2017 Naismith High School All-America Second Team selection
- Won two gold medals with USA Basketball at the 2015 FIBA Americas U16 Championship and the 2016 FIBA U17 World Cup
- Father played wide receiver at Florida State and was on the 1993 national championship team. Kevin played quarterback in high school and had offers to play football in college
- Considered a top-10 prospect by Scout, Rivals and ESPN, all of which list him as the second-best player at his position

														U	me	-	3y	-u	an	ne
				Tota	al I	3-Poin	ters	Free th	rows		Rebou	nds								
Opponent	Date	gs	min	fg-fga	pct	3fg-fga	pct	ft-fta	pct	off	def	tot	avg	pf	а	t/o	blk	stl	pts	avg
UTAH VALLEY	11/10/17	*	37	3-13	.231	1-4	.250	5-6	.833	2	4	6	6.0	3	4	2	1	4	12	12.0
VERMONT	11/12/17	*	35	3-10	.300	1-4	.250	4-4	1.000	0	8	8	7.0	2	1	2	0	0	11	11.5
vs #4/3 Kansas	11/14/17	*	37	8-13	.615	3-6	.500	1-2	.500	2	5	7	7.0	0	0	1	1	2	20	14.3
ETSU	11/17/17	*	34	6-13	.462	4-7	.571	1-4	.250	0	10	10	7.8	3	2	6	1	0	17	15.0
TROY	11/20/17	*	35	7-12	.583	1-3	.333	2-5	.400	1	4	5	7.2	2	1	2	0	1	17	15.4
FORT WAYNE	11/22/17	*	35	4-10	.400	1-3	.333	2-2	1.000	0	2	2	6.3	1	3	1	0	0	11	14.7
UIC	11/26/17	*	33	9-13	.692	0-4	.000	7-10	.700	0	2	2	5.7	1	1	2	1	1	25	16.1
HARVARD	12/2/17	*	36	7-13	.538	2-7	.286	4-4	1.000	2	5	7	5.9	2	1	3	1	1	20	16.6
vs Monmouth	12/9/17	*	31	1-9	.111	1-5	.200	1-2	.500	1	4	5	5.8	2	4	7	0	1	4	15.2
RV/RV VIRGINIA TECH	12/16/17	*	35	7-15	.467	2-5	.400	5-6	.833	2	3	5	5.7	2	4	2	0	1	21	15.8
vs UCLA	12/23/17	*	35	6-12	.500	2-5	.400	1-2	.500	0	5	5	5.6	4	3	4	0	2	15	15.7
RV/RV LOUISVILLE	12/29/17	*	17	2-8	.250	0-3	.000	4-5	.800	0	7	7	5.8	5	0	2	0	0	8	15.1
GEORGIA	12/31/17	*	28	2-10	.200	1-4	.250	2-3	.667	1	3	4	5.6	3	3	1	0	1	7	14.5
at LSU	01/03/18	*	35	7-12	.583	2-3	.667	0-0	.000	2	9	11	6.0	1	1	2	0	0	16	14.6
at #23/22 Tennessee	01/06/18	*	31	1-9	.111	0-5	.000	4-4	1.000	0	5	5	5.9	4	0	2	1	0	6	14.0
TEXAS A&M	01/09/18	*	25	5-5	1.000	2-2	1.000	3-4	.750	0	2	2	5.7	2	0	4	0	0	15	14.1
Totals		16	519	78-177	.441	23-70	.329	46-63	.730	13	78	91	5.7	37	28	43	6	14	225	14.1

Games played: 16 Minutes/game: 32.4 Points/game: 14.1 FG Pct: 44.1 3FG Pct: 32.9 FT Pct: 73.0 Rebounds/game: 5.7 Assists/game: 1.8 Turnovers/game: 2.7 Assist/turnover ratio: 0.7 Steals/game: 0.9 Blocks/game: 0.4

Superlatives
12
4
6
1
2
2
8

#### **Career Statistics** GP-GS Min-Avg FG-FGA Pct 3FG-FGA Pct FT-FTA Pct Off-Def-Tot-Avg PF-FO то Blk Stl Pts Avg Ast Year .730 2017-18 16-16 519-32.4 78-177 .441 23-70 .329 46-63 13-78-91-5.7 37-1 28 43 6 14 225 14.1 TOTAL 16-16 519-32.4 78-177 .441 23-70 .329 46-63 .730 13-78-91-5.7 37-1 28 43 14 225 14.1 6





Junior • G • 6-2 • 183 lbs • Pittsburgh

Mt. Lebanon • Kinesiology

### **Bio Blast**

- Logged his first action of the season against Fort Wayne and UIC
- Played in all three exhibition games, scoring against Thomas More
- Appeared in seven games as a sophomore, totaling five points
- Appeared in 11 games during his freshman campaign
- SEC Academic Honor Roll member the past two years
- Dean's List in fall 2016
- 1,000-point scorer in high school
- His father was a letterwinner at the University of Pittsburgh while head coach John Calipari was an assistant coach

												(	Ga	m	e-	By	<b>/-</b> (	a	me
			Tot	al	3-Poin	ters	Free th	rows		Rebou									
Opponent	Date	gs mi	n fg-fga	pct	3fg-fga	pct	ft-fta	pct	off	def	tot	avg	pf	а	t/o	blk	stl	pts	avg
UTAH VALLEY	11/10/17	dn	р -	-	-	-	-	-	-	-	-	-	-	-	-	-	-	-	-
VERMONT	11/12/17	dn	р -	-	-	-	-	-	-	-	-	-	-	-	-	-	-	-	-
vs #4/3 Kansas	11/14/17	dn	р -	-	-	-	-	-	-	-	-	-	-	-	-	-	-	-	-
ETSU	11/17/17	dn	р -	-	-	-	-	-	-	-	-	-	-	-	-	-	-	-	-
TROY	11/20/17	dn	р -	-	-	-	-	-	-	-	-	-	-	-	-	-	-	-	-
FORT WAYNE	11/22/17	1	0-0	.000	0-0	.000	0-0	.000	0	0	0	0.0	0	0	0	0	0	0	0.0
UIC	11/26/17	2	0-0	.000	0-0	.000	0-0	.000	0	0	0	0.0	1	0	2	0	0	0	0.0
HARVARD	12/2/17	dn	р -	-	-	-	-	-	-	-	-	-	-	-	-	-	-	-	-
vs Monmouth	12/9/17	0	0-0	.000	0-0	.000	0-0	.000	0	0	0	0.0	0	0	0	0	0	0	0.0
RV/RV VIRGINIA TECH	12/16/17	dn	p -	-	-	-	-	-	-	-	-	-	-	-	-	-	-	-	-
vs UCLA	12/23/17	dn	p -	-	-	-	-	-	-		-	-	-	-	-	-	-	-	-
RV/RV LOUISVILLE	12/29/17	1	0-0	.000	0-0	.000	0-0	.000	0	0	0	0.0	0	0	0	0	0	0	0.0
GEORGIA	12/31/17	dn	p -	-	-	-	-	-	-		-	-	-	-	-	-	-	-	-
at LSU	01/03/18	dn	р -	-	-	-	-	-	-	-	-	-	-	-	-	-	-	-	-
at #23/22 Tennessee	01/06/18	dn	р -	-	-	-			-	-	-	-	-	-	-	-	-	-	-
TEXAS A&M	01/09/18	dn	р -	-	-	-	-	-	-	-	-	-	-	-	-	-	-	-	-
Totals		0 4	0-0	.000	0-0	.000	0-0	.000	0	0	0	0.0	1	0	2	0	0	0	0.0

Games played: 4 Minutes/game: 1.0 Turnovers/game: 0.5



#### **Season Averages**

Games played	4
Minutes/game1.	
Points/game	
FG Pct.	
3FG Pct	
FT Pct	
Rebounds/game	
Assists/game	
Turnovers/game0.	
Assist/turnover ratio	
Steals/game	
Blocks/game	
-	

Season Highs
Points FG Made
FG Attempts 3FG Made
3FG Attempts FT Made FT Attempts
Rebounds Assists
Steals
Minutes 2, vs. UIC (11/26/17)

#### **Career Highs**

Points5, vs. TEXAS A&M (1/3/17)
FG Made1, vs. TEXAS A&M (1/3/17)
FG Attempts 1, four times, last vs. TEXAS A&M (1/3/17)
3FG Made1, vs. TEXAS A&M (1/3/17)
3FG Attempts 1, three times, last vs. TEXAS A&M (1/3/17)
FT Made2, twice, last vs. TEXAS A&M (1/3/17)
FT Attempts 2, three times, last vs. TEXAS A&M (1/3/17)
Rebounds
Assists
Steals
Blocks
Minutes

			Superlatives
Seas	on Stats	Car	eer Stats
10+ points	-	10+ points	-
20+ points	-	20+ points	-
3+ assists	-	3+ assists	-
3+ steals	-	3+ steals	-
10+ rebounds	-	10+ rebounds	-
Double-doubles	-	Double-doubles	-
Dunks	-	Dunks	-

	Career Statistics															
Year	GP-GS	Min-Avg	FG-FGA	Pct	3FG-FGA	Pct	FT-FTA	Pct	Off-Def-Tot-Avg	PF-FO	Ast	то	Blk	Stl	Pts	Avg
2015-16	11-0	11-1.0	0-2	.00	0-2	.000	2-2	1.000	0-0-0-0.0	1-0	0	1	0	0	2	0.2
2016-17	7-0	11-1.6	1-2	.500	1-1	1.000	2-4	.500	0-0-0-0.0	0-0	0	3	0	0	5	0.7
2017-18	4-0	4-1.0	0-0	.000	0-0	.000	0-0	.000	0-0-0-0.0	1-0	0	2	0	0	0	0.0
TOTAL	22-0	26-1.2	1-4	.250	1-3	.333	4-6	.667	0-0-0-0.0	2-0	0	6	0	0	7	0.3



#### **Season Averages**

,	Games played	6
	Minutes/game	
	Points/game	
	FG Pct	
	3FG Pct	0.0
	FT Pct	
	Rebounds/game	0.2
	Assists/game	0.2
•	Turnovers/game	0.2
	Assist/turnover ratio	1.0
	Blocks/game:	

Season Highs
Points
FG Made
FG Attempts1, 4x, last vs. TEXAS A&M (01/09/18)
3FG Made1, vs. Monmouth (12/09/17)
3FG Attempts1, 4x, last vs. TEXAS A&M (01/09/18)
FT Made
FT Attempts
Rebounds1, vs. Monmouth (12/09/17)
Assists1, vs. LOUISVILLE (12/29/17)
Steals
Blocks
Minutes 6, last vs. Monmouth (12/09/17)

#### **Career Highs**

Points	/07/16)
FG Made 1, twice, last vs. VALPO (12,	/07/16)
FG Attempts3, twice, last vs. Arizona St. (11,	/28/16)
FG Made 1, twice, last vs. VALPO (12,	/07/16)
3FG Attempts3, vs. CLEVELAND ST. (11,	/23/16)
FT Made2, vs. CANISIUS (11,	/13/16)
FT Attempts	/13/16)
Rebounds1, 4x, last vs. Monmouth (12	/09/17)
Assists1, twice, last vs. LOUISVILLE (12,	/29/17)
Steals	
Blocks1, vs. CLEVELAND ST. (11,	/23/16)
Minutes8, vs. CLEVELAND ST. (11,	/23/16)

## Brad Calipari

Sophomore • G • 6-0 • 176 lbs • Franklin Lakes, N.J.

MacDuffie School • Pre-Marketing

#### Bio Blast

- Pronunciation: cal-uh-PEAR-ee
- Has played limited minutes in six games this season, but did see action in the first half against Texas A&M
- Notched an assist at the end of the game vs. Louisville
- Played in all three exhibtion games, scoring a 3-pointer against Centre College
- Part of an international basketball trip with Global Sports Academy in Croatia
- Averaged 14.3 points, 6.5 assists and 3.3 rebounds a game in four games on the trip
- Played in 15 games scoring eight points as a freshman
- Spent two seasons at MacDuffie after starting his high-school career at Lexington Christian Academy
- Developed into a sharpshooter during his final season at MacDuffie, where he shot a team-high 47
  percent from behind the 3-point line
- Averaged 15.3 points, 3.6 assists and 2.6 rebounds per game as a senior
- Finished his career as a 1,000-point scorer

												G	a	m	2-	By	-G	an	ne
			Total		3-Poin	ters	Free th	OWS		Rebou	nds								
Opponent	Date gs	min	fg-fga	pct	3fg-fga	pct	ft-fta	pct	off	def	tot	avg	pf	а	t/o	blk	stl	pts	avg
UTAH VALLEY	11/10/17	dnp	-		-	-	-	-	-	-	-	-	-	-	-	-	-	-	-
VERMONT	11/12/17	dnp	-	-	-	-	-	-	-	-	-	-	-	-	-	-	-	-	-
vs #4/3 Kansas	11/14/17	dnp	-	-	-	-	-	-	-	-	-	-	-	-	-	-	-	-	-
ETSU	11/17/17	dnp	-	-	-	-	-	-	-	-	-	-	-	-	-	-	-	-	-
TROY	11/20/17	2	0-0	.000	0-0	.000	0-0	.000	0	0	0	0.0	0	0	0	0	0	0	0.0
FORT WAYNE	11/22/17	3	0-1	.000	0-1	.000	0-0	.000	0	0	0	0.0	0	0	1	0	0	0	0.0
UIC	11/26/17	3	0-1	.000	0-1	.000	0-0	.000	0	0	0	0.0	0	0	0	0	0	0	0.0
HARVARD	12/2/17	dnp	-	-	-	-	-	-	-	-	-	-	-	-	-	-	-	-	-
vs Monmouth	12/9/17	6	0-1	.000	0-1	.000	0-0	.000	0	1	1	0.3	0	0	0	0	0	0	0.0
RV/RV VIRGINIA TECH	12/16/17	dnp	-	-	-	-	-	-	-	-	-	-	-	-	-	-	-	-	-
vs UCLA	12/23/17	dnp	-	-	-	-	-	-	-	-	-	-	-	-	-	-	-	-	-
RV/RV LOUISVILLE	12/29/17	2	0-0	.000	0-0	.000	0-0	.000	0	0	0	0.2	0	1	0	0	0	0	0.0
GEORGIA	12/31/17	dnp	-	-	-	-	-	-	-	-	-	-	-	-	-	-	-	-	-
at LSU	01/03/18	dnp	-	-	-	-	-	-	-	-	-	-	-	-	-	-	-	-	-
at #23/22 Tennessee	01/06/18	dnp	-	-		-			-	-	-	-	-	-	-	-	-	-	-
TEXAS A&M	01/09/18	3	0-1	.000	0-1	.000	0-0	.000	0	0	0	0.2	0	0	0	0	0	0	0.0
Totals	0	19	0-4	.000	0-4	.000	0-0	.000	0	1	1	0.2	0	1	1	0	0	0	0.0

Games played: 6 Minutes/game: 3.2 FG Pct: 0.0 3FG Pct: 0.0 Rebounds/game: 0.2 Assists/game: 0.2 Turnovers/game: 0.2 Assist/turnover ratio: 1.0

			Superlatives
	Season Stats		Career Stats
10+ points	-	10+ points	-
20+ points	-	20+ points	-
3+ assists	-	3+ assists	-
8+ steals	-	3+ steals	-
LO+ rebounds	-	10+ rebounds	-
Double-doubles	-	Double-doubles	-
Dunks	-	Dunks	-

#### **Career Statistics**

Year	GP-GS	Min-Avg	FG-FGA	Pct	3FG-FGA	Pct	FT-FTA	Pct	Off-Def-Tot-Avg	PF-FO	Ast	то	Blk	Stl	Pts	Avg
2016-17	15-0	45-3.0	2-13	.154	2-12	.167	2-5	.400	1-2-3-0.2	3-0	1	2	1	0	8	0.5
2017-18	6-0	19-3.2	0-4	.000	0-4	.000	0-0	.000	0-1-1-0.2	0-0	1	1	0	0	0	0.0
TOTAL	21-0	64-3.0	2-17	.118	2-16	.125	2-5	.400	1-3-4-0.2	3-0	2	3	1	0	8	0.4



#### **Season Averages**

Games played
Minutes/game
Points/game
FG Pct
3FG Pct
FT Pct
Rebounds/game
Assists/game
Turnovers/game
Assist/turnover ratio
Blocks/game:

#### **Season Highs**

Points
FG Made
FG Attempts
3FG Made
3FG Attempts
FT Made
FT Attempts
Rebounds
Assists
Steals
Blocks
Minutes

#### **Career Highs**

			Superlatives
	Season Stats		Career Stats
10+ points	-	10+ points	-
20+ points	-	20+ points	-
3+ assists	-	3+ assists	-
3+ steals	-	3+ steals	-
10+ rebounds	-	10+ rebounds	-
Double-doubles	-	Double-doubles	-
Dunks	-	Dunks	-

						Career	Stati	stics							
<b>Year</b> 2017-18	GP-GS	Min-Avg	FG-FGA	Pct	3FG-FGA Pct	FT-FTA	Pct	Off-Def-Tot-Avg	PF-FO	Ast	то	Blk	Stl	Pts	Avg
TOTAL															

## Jemarl **Baker**

Freshman • G • 6-4 • 182 lbs • Menifee, Calif. Eleanor Roosevelt • Undeclared/Exploratory Studies in Arts and Sciences



#### Bio Blast

- Pronunciation: like Jamal
- Underwent left knee surgery at the end of October and is expected to miss three months from the time of the surgery
- Considered one of the premier shooters in the country whose range extends well beyond the college 3-point arc
- A consensus four-star prospect ranked among the top 100
- Averaged 17.1 points, 4.1 assists and 3.5 rebounds per game as a senior
- Led Roosevelt to its first-ever state title
- Honor-roll student in high school

#### Game-By-Game



#### **Season Averages**

Games played	8
Minutes/game	5.4
Points/game	
FG Pct	
3FG Pct	
FT Pct	100.0
Rebounds/game	
Assists/game	
Turnovers/game	0.4
Steals/game	0.4
Blocks/game:	0.1

Season Highs	
	st vs. Monmouth (12/09/17)
3FG Made 3FG Attempts	
FT Made	2, vs. Monmouth (12/09/17)
	2, vs. Monmouth (12/09/17) 6, vs. Monmouth (12/09/17)
Assists	
	2, vs. Monmouth (12/09/17)
	1, vs. ETSU (11/17/17) 2, vs. Monmouth (12/09/17)

#### **Career Highs**

Points	4, 3x, last vs. Monmouth (12/09/17)
FG Made	2. twice, last. vs. UIC (11/26/17)
FG Attempts	
3FG Made	
3FG Attempts	
FT Made	2, vs. Monmouth (12/09/17)
FT Attempts2	, twice, last vs. Monmouth (12/09/17)
Rebounds	6, vs. Monmouth (12/09/17)
Assists	1, vs. UT MARTIN (11/25/16)
Steals	2, vs. Monmouth (12/09/17)
Blocks	1, four times, last vs. ETSU (11/17/17)
Minutes12	, twice, last vs. Monmouth (12/09/17)

## Tai Wynyard

RS-Sophomore • F • 6-10 • 250 lbs • Auckland, New Zealand Rangitoto College • Undergraduate Studies



#### Bio Blast

#### • Pronunciation: tie WIN-yard

- Appeared in seven games in a row between Nov. 14 and Dec. 9. Missed time recently with a nagging back injury
- Played well in a season-high 12 minutes vs. Monmouth, trying his career high with four points while grabbing a career-high six boards. After the game, Calipari said of Wynyard: "One guy's misery is another guy's opportunity, and Tai was ready for his chance"
- Suited up for New Zealand at the 2017 FIBA U19 World Cup
- Averaged team highs in points (13.8) and rebounds (9.2) in six games for the Junior Tall Blacks
- Made 15 appearances in his redshirt freshman campaign
- Scored 11 points, had 13 rebounds and three blocks, while averaging 3.6 minutes a game
- Redshirted after enrolling midyear during the 2015-16 season
- Played for the New Zealand National Team in the FIBA 3-on-3 World Championships for a secondstraight year this summer
- Was the most valuable player in the 3-on-3 tournament in 2015 when he lead New Zealand to a

												_	_			_	_		
													CI	m	2-	Bv	7-13	ar	ne
			Tota		3-Point	ore	Free th			Rebou	odc	1				_			
Opponent	Date as	min			3fa-faa		ft-fta	not	off	def	tot	0.10	pf	~	+/0	blk	stl	nto	0.10
UTAH VALLEY	11/10/17	dnp	fg-fga	pct	siy-iya	pct	II-IId	pu	UII	uer	lUl	avg	рі	а	t/o	UIK	SU	pts	avg
VERMONT										-	-		-		-	-	-		
	11/12/17	dnp	-	-	-	-	-	-	-	-	-	-	-	-	-	-	-	-	-
vs #4/3 Kansas	11/14/17	1	0-1	.000	0-0	.000	0-0	.000	0	0	0	0.0	1	0	0	0	0	0	0.0
ETSU	11/17/17	3	0-0	.000	0-0	.000	0-0	.000	0	1	1	0.5	1	0	0	1	0	0	0.0
TROY	11/20/17	3	0-2	.000	0-0	.000	0-0	.000	2	1	3	1.3	0	0	0	0	0	0	0.0
FORT WAYNE	11/22/17	4	0-0	.000	0-0	.000	0-0	.000	0	0	0	1.0	1	0	1	0	0	0	0.0
UIC	11/26/17	5	2-2	1.000	0-0	.000	0-0	.000	1	2	3	1.4	1	0	0	0	0	4	0.8
HARVARD	12/2/17	2	0-0	.000	0-0	.000	0-0	.000	0	0	0	1.2	0	0	0	0	0	0	0.7
vs Monmouth	12/9/17	12	1-1	1.000	0-0	.000	2-2	1.000	2	4	6	1.9	3	0	2	0	2	4	1.1
RV/RV VIRGINIA TECH	12/16/17	dnp		-		-		-		-		-						-	-
vsUCLA	12/23/17	dnp								-									
RV/RV LOUISVILLE	12/29/17	dnp																	
GEORGIA	12/31/17	7	0-1	.000	0-0	.000	0-0	.000	1	0	1	1.8	1	0	0	0	1	0	1.0
at LSU	01/03/18	dnp	-	.000	-	.000	-	.000		-		1.0		-					1.0
at #23/22 Tennessee	01/06/18	dnp		-	-	-	-			-									-
TEXAS A&M							-				-	-		-					
	01/09/18	dnp	-	-	-	-	-	-	-	-	-	-	-	-	-	-	-	-	-
Totals	0	43	3-7	.429	0-0	.000	2-2	1.000	6	8	14	1.8	8	0	3	1	3	8	1.0

Games played: 8 Minutes/game: 5.4 Points/game: 1.0 FG Pct: 42.9 FT Pct: 100.0 Rebounds/game: 1.8 Turnovers/game: 0.4 Steals/game: 0.4 Blocks/game: 0.1

			Superlative
Sea	son Stats	Ca	reer Stats
LO+ points	-	10+ points	-
20+ points	-	20+ points	-
8+ blocks	-	3+ blocks	-
8+ steals	-	3+ steals	-
LO+ rebounds	-	10+ rebounds	-
Double-doubles	-	Double-doubles	-
Dunks	1	Dunks	1

#### **Career Statistics**

Year	GP-GS	Min-Avg	FG-FGA	Pct	3FG-FGA	Pct	FT-FTA	Pct	Off-Def-Tot-Avg	PF-FO	Ast	то	Blk	Stl	Pts	Avg
2016-17	15-0	54-3.6	5-6	.833	0-0	.000	1-3	.333	5-8-13-0.9	11-0	1	2	3	1	11	0.7
2017-18	8-0	43-5.4	3-7	.429	0-0	.000	2-2	1.000	6-8-14-1.8	8-0	0	3	1	3	8	1.0
TOTAL	23-0	97-4.2	8-13	.615	0-0	.000	3-5	.600	11-16-27-1.2	19-0	1	5	4	4	19	0.8



#### **Season Averages**

Games played	
Minutes/game	
Points/game	11.8
FG Pct	
3FG Pct	45.0
FT Pct	84.5
Rebounds/game	
Assists/game	4.3
Turnovers/game	2.5
Assist/turnover ratio	1.7
Steals/game	2.2
Blocks/game	0.4

Season Highs
Points
FG Made9, vs. LOUISVILLE (12/29/17) FG Attempts
3FG Made
3FG Attempts
FT Made 12, vs. GEORGIA (12/31/17)
FT Attempts
Assists
Steals 4, twice, last vs. FORT WAYNE (11/22/17)
Blocks2, twice, last vs. TEXAS A&M (01/09/18)
Minutes

#### **Career Highs**

Points	
FG Made	
FG Attempts .	
3FG Made	2, vs. Monmouth (12/09/17)
3FG Attempts	4, vs. Monmouth (12/09/17)
FT Made	
FT Attempts	
Rebounds	
Assists	9, vs. Monmouth (12/09/17)
Steals	4, twice, last vs. FORT WAYNE (11/22/17)
Blocks	2, twice, last vs. TEXAS A&M (01/09/18)
Minutes	

### Shai Gilgeous-Alexander

Freshman • G • 6-6 • 180 lbs • Hamilton, Canada Hamilton Heights • Undeclared/Exploratory Studies in Agriculture



**Bio Blast** 

#### • Pronunciation: shay GILL-juss

- Leads the team in assists (69), steals (35), 3-point FG percentage (.450) and FT percentage (.845)
- Just behind Rajon Rondo's single-season school-record pace (2.6 in 2004-05) for steals per game
- with 2.2. Through 16 games in Rondo's freshman season he had 43 steals • Scored in double figures in nine of the last 13 games and in four of the last five
- Bas tallied at least three assists in all but two games this season
- Named MVP of the Louisville game by the Bluegrass Sports Comission
- Followed up his career-high 24 points vs. Louisville with a second straight 20-point performance from off the bench vs. Georgia and then 18 at LSU.
- First Wildcat to score 20 or more points off the bench since Deron Feldhause in January 1992 • Originally from Canada, Gilgeous-Alexander was a member of the 2016 Canadian Men's U18 Na-
- tional Team that captured the silver medal at the 2016 FIBA Americas U18 Championship
- Considered a consensus top-50 prospect in the 2017 class and is ranked as high as No. 20 overall by 247Sports
- Mom competed in track at Alabama and at the 1992 Summer Olympics for Canada

													(	a	m	e-	By	<b>/-C</b>	ar	ne
				Tota		3-Poin	ters	Free th	rows		Rebou	nds								
Opponent	Date	gs	min	fg-fga	pct	3fg-fga	pct	ft-fta	pct	off	def	tot	avg	pf	а	t/o	blk	stl	pts	avg
UTAH VALLEY	11/10/17	*	36	5-9	.556	1-2	.500	2-2	1.000	0	3	3	3.0	0	4	3	0	4	13	13.0
VERMONT	11/12/17		23	1-2	.500	0-0	.000	2-2	1.000	1	1	2	2.5	3	3	3	1	2	4	8.5
vs #4/3 Kansas	11/14/17		27	3-7	.429	0-1	.000	0-0	.000	0	4	4	3.0	3	3	6	0	3	6	7.7
ETSU	11/17/17		27	4-6	.667	1-1	1.000	1-1	1.000	1	1	2	2.8	1	6	2	0	2	10	8.3
TROY	11/20/17		27	2-5	.400	0-1	.000	2-2	1.000	0	5	5	3.2	1	2	3	0	1	6	7.8
FORT WAYNE	11/22/17		26	5-8	.625	0-0	.000	1-2	.500	1	2	3	3.2	3	4	2	0	4	11	8.3
UIC	11/26/17		28	6-10	.600	1-1	1.000	1-3	.333	1	4	5	3.4	3	6	2	0	2	14	9.1
HARVARD	12/2/17		28	2-8	.250	0-2	.000	8-8	1.000	1	3	4	3.5	0	3	2	1	2	12	9.5
vs Monmouth	12/9/17		32	4-8	.500	2-4	.500	5-6	.833	1	5	6	3.8	1	9	3	0	1	15	10.1
RV/RV VIRGINIA TECH	12/16/17	*	21	3-5	.600	1-1	1.000	2-2	1.000	0	0	0	3.4	3	1	0	0	2	9	10.0
vs UCLA	12/23/17		31	3-7	.429	0-2	.000	0-0	.000	1	2	3	3.4	2	5	1	0	1	6	9.6
RV/RV LOUISVILLE	12/29/17		33	9-16	.563	1-2	.500	5-6	.833	2	3	5	3.5	0	4	1	0	3	24	10.8
GEORGIA	12/31/17		33	4-9	.444	1-1	1.000	12-13	.923	3	2	5	3.6	0	4	1	2	3	21	11.6
at LSU	01/03/18		32	7-16	.438	1-2	.500	3-3	1.000	0	2	2	3.5	1	4	3	1	2	18	12.1
at #23/22 Tennessee	01/06/18		38	1-6	.167	0-0	.000	1-2	.500	2	1	3	3.5	0	6	5	0	2	3	11.5
TEXAS A&M	01/09/18	*	39	6-10	.600	0-0	.000	4-6	.667	1	6	7	3.7	1	5	3	2	1	16	11.8
Totals		3	481	65-132	.492	9-20	.450	49-58	.845	15	44	59	3.7	22	69	40	7	35	188	11.8

Games played: 16 Minutes/game: 30.1 Points/game: 11.8 FG Pct: 49.2 3FG Pct: 45.0 FT Pct: 84.5 Rebounds/game: 3.7 Assists/game: 4.3 Turnovers/game: 2.5 Assist/turnover ratio: 1.7 Steals/game: 2.2 Blocks/game: 0.4

			Superlatives
Seasor	n Stats	Care	er Stats
10+ points	10	10+ points	10
20+ points	2	20+ points	2
3+ assists	14	3+ assists	14
3+ steals	5	3+ steals	5
10+ rebounds	-	10+ rebounds	-
Double-doubles	-	Double-doubles	-
Dunks	5	Dunks	5

#### **Career Statistics** GP-GS Min-Avg FG-FGA Pct 3FG-FGA Pct FT-FTA Pct Off-Def-Tot-Avg PF-FO Ast то Blk Stl Pts Avg Year 481-30.1 65-132 .492 9-20 .450 49-58 .845 15-44-59-3.7 22-0 35 188 11.8 2017-18 16-3 69 40 7 TOTAL 16-3 481-30.1 65-132 .492 9-20 .450 49-58 .845 15-44-59-3.7 22-0 69 40 7 35 188 11.8



#### **Season Averages**

Games played	
Minutes/game	
Points/game	11.1
FG Pct	
3FG Pct	25.0
FT Pct	
Rebounds/game	5.1
Assists/game	2.3
Turnovers/game	2.0
Assist/turnover ratio	1.1
Steals/game	0.5
Blocks/game	1.3

#### Season Highs

Points	20, vs. Monmouth (12/09/17)
FG Made	
FG Attempts	14, vs. VERMONT (11/12/17)
3FG Made	1, 3x, last vs. TEXAS A&M (01/09/18)
3FG Attempts	2, 3x, last vs. TEXAS A&M (01/09/18)
FT Made	9, vs. Monmouth (12/09/17)
FT Attempts	10, vs. TEXAS A&M (01/09/18)
Rebounds	10, vs. VERMONT (11/12/17)
Assists	5, vs. VIRGINIA TECH (12/16/17)
Steals	
Blocks4	, twice, last vs. Monmouth (12/09/17)
Minutes	

#### **Career Highs**

Points	
FG Made	
FG Attempts	
3FG Made	1, 3x, last vs. TEXAS A&M (01/09/18)
3FG Attempts	2, 3x, last vs. TEXAS A&M (01/09/18)
FT Made	
FT Attempts	
Rebounds	
Assists	
Steals	
Blocks4	, twice, last vs. Monmouth (12/09/17)
Minutes	

## PJ Washington

Freshman • F • 6-7 • 236 lbs • Dallas Findlay Prep• Undeclared/Exploratory Studies in Communication



#### **Bio Blast**

- Scored in double figures in three straight. Has scored 10 or more in seven of the last 10
- Tied with Nick Richards for the team lead in blocks with 20
- Said to have lost 15 pounds in the two and a half weeks leading up to the Monmouth game, in which he had his first career 20-point game in addition to four blocks. Averaging 13.8 points since
   Bottad a double against Vormant, the Wildcate first of the career
- Posted a double-double against Vermont, the Wildcats' first of the season
- Scored 14 of his team-high-tying 18 points in the Wildcats' first road victory of the year, at LSU
  On the preseason watch list for the Karl Malone Award, presented annually by the Naismith Memorial Basketball Hall of Fame to the nation's top power forward
- Rated as high as the No. 12 overall prospect in the class of 2017 rankings by ESPN
- All-USA Boys Basketball Second Team
- Played in the 2017 McDonald's All American Game and the Jordan Brand Classic
- Won most valuable player honors at the inaugural Allen Iverson Roundball Classic
- Started all five games and averaged 10.0 points and 4.0 rebounds for the gold-medal winning 2016 USA Men's U18 National Team in Chile
- Second-best wingspan on the team at 7-3

													G	a	m	<b>e-</b>	By	-G	ar	ne
				Tota	al	3-Point	ters	Free th	rows		Rebou	nds								
Opponent	Date	gs	min	fg-fga	pct	3fg-fga	pct	ft-fta	pct	off	def	tot	avg	pf	а	t/o	blk	stl	pts	avg
UTAH VALLEY	11/10/17	*	19	1-1	1.000	0-0	.000	3-6	.500	1	2	3	3.0	2	2	4	0	0	5	5.0
VERMONT	11/12/17	*	35	7-14	.500	0-0	.000	3-7	.429	2	8	10	6.5	2	2	2	1	0	17	11.0
vs #4/3 Kansas	11/14/17	*	24	0-3	.000	0-0	.000	2-2	1.000	0	2	2	5.0	3	3	4	4	0	2	8.0
ETSU	11/17/17	*	29	6-8	.750	0-0	.000	0-5	.000	5	3	8	5.8	5	4	6	1	0	12	9.0
TROY	11/20/17	*	22	2-4	.500	0-0	.000	0-0	.000	3	5	8	6.2	3	4	4	0	0	4	8.0
FORT WAYNE	11/22/17	*	25	2-5	.400	0-1	.000	3-8	.375	1	2	3	5.7	1	0	0	0	0	7	7.8
UIC	11/26/17	*	24	6-7	.857	0-0	.000	5-7	.714	1	4	5	5.6	3	4	1	1	0	17	9.1
HARVARD	12/2/17	*	18	1-2	.500	0-0	.000	1-2	.500	1	4	5	5.5	5	1	1	0	0	3	8.4
vs Monmouth	12/9/17	*	32	5-8	.625	1-2	.500	9-9	1.000	2	4	6	5.6	2	1	3	4	0	20	9.7
RV/RV VIRGINIA TECH	12/16/17	*	33	4-10	.400	1-2	.500	2-4	.500	2	3	5	5.5	1	5	2	1	1	11	9.8
vs UCLA	12/23/17	*	27	3-8	.375	0-1	.000	3-3	1.000	3	1	4	5.4	0	1	0	1	1	9	9.7
RV/RV LOUISVILLE	12/29/17	*	31	5-10	.500	0-1	.000	6-6	1.000	2	5	7	5.5	1	2	2	1	0	16	10.3
GEORGIA	12/31/17	*	15	2-5	.400	0-1	.000	3-6	.500	1	1	2	5.2	5	1	0	2	1	7	10.0
at LSU	01/03/18	*	36	8-11	.727	0-1	.000	2-4	.500	3	3	6	5.3	3	2	1	2	0	18	10.6
at #23/22 Tennessee	01/06/18	*	23	6-8	.750	0-1	.000	1-3	.333	0	3	3	5.1	1	1	2	2	3	13	10.7
TEXAS A&M	01/09/18	*	32	5-11	.455	1-2	.500	5-10	.500	1	3	4	5.1	4	3	0	0	2	16	11.1
Totals		16	425	63-115	.548	3-12	.250	48-82	.585	28	53	81	5.1	41	36	32	20	8	177	11.1

Games played: 16 Minutes/game: 26.6 Points/game: 11.1 FG Pct: 54.8 3FG Pct: 25.0 FT Pct: 58.5 Rebounds/game: 5.1 Assists/game: 2.3 Turnovers/game: 2.0 Assist/turnover ratio: 1.1 Steals/game: 0.5 Blocks/game: 1.3

			Superlatives
Seaso	n Stats	Career Stats	
10+ points	9	10+ points	9
20+ points	1	20+ points	1
3+ blocks	2	3+ blocks	2
3+ assists	6	3+ assists	6
10+ rebounds	1	10+ rebounds	1
Double-doubles	1	Double-doubles	1
Dunks	15	Dunks	15

	Career Statistics															
Year	GP-GS	Min-Avg	FG-FGA	Pct	3FG-FGA	Pct	FT-FTA	Pct	Off-Def-Tot-Avg	PF-FO	Ast	то	Blk	Stl	Pts	Avg
2017-18	16-16	425-26.6	63-115	.548	3-12	.250	48-82	.585	28-53-81-5.1	41-3	36	32	20	8	177	11.1
TOTAL	16-16	425-26.6	63-115	.548	3-12	.250	48-82	.585	28-53-81-5.1	41-3	36	32	20	8	177	11.1



#### **Season Averages**

Games played 4
Minutes/game 0.8
Points/game
FG Pct.
3FG Pct.
FT Pct.
Rebounds/game
Assists/game
Turnovers/game
Assist/turnover ratio
Steals/game
Blocks/game

#### Season Highs

Points
FG Made
FG Attempts
3FG Made
3FG Attempts
FT Made
FT Attempts
Rebounds
Assists
Steals
Blocks
Minutes1,3x, last vs. LOUISVILLE (12/29/17)

#### **Career Highs**

Points
FG Made
FG Attempts1, vs. Arizona St. (11/28/16)
3FG Made
3FG Attempts
FT Made
FT Attempts
Rebounds1, vs. DUQUESNE (11/20/16)
Assists1, vs. DUQUESNE (11/20/16)
Steals
Blocks
Minutes2, three times, last vs. TEXAS A&M (1/3/7)

## Dillon Pulliam

RS-Junior • G • 6-3 • 195 lbs • Cynthiana, Ky.



Transylvania University • Computer Engineering

#### **Bio Blast**

- Made his first two appearances of the season in consecutive games at the end of November, against Fort Wayne and UIC
- Made six appearances during the 2016-17 season
- Sat out the 2015-16 season due to NCAA transfer rules
- Played his freshman season at Transylvania University where he averaged 4.8 points and 3.4 rebounds per game
- SEC Academic Honor Roll member
- Dean's List for the fall 2016 and spring 2017 semesters
- Took a mission trip to Belize during summer 2016 with Sports Reach

													G	aı	me	2-1	By	-G	ian	ne
				Total		3-Point	ers	Free th	rows		Rebour	nds								
Opponent	Date	gs	min	fg-fga	pct	3fg-fga	pct	ft-fta	pct	off	def	tot	avg	pf	а	t/o	blk	stl	pts	avg
UTAH VALLEY	11/10/17		dnp	-	-	-	-	-	-	-	-	-	-	-	-	-	-	-	-	-
VERMONT	11/12/17		dnp	-	-	-	-	-	-	-	-	-	-	-	-	-	-	-	-	-
vs #4/3 Kansas	11/14/17		dnp		-		-		-	-	-	-	-	-	-		-	-	-	-
ETSU	11/17/17		dnp	-	-	-	-	-	-	-	-	-	-	-	-	-	-	-	-	-
TROY	11/20/17		dnp	-	-	-	-	-	-	-	-	-	-	-	-	-	-	-	-	-
FORT WAYNE	11/22/17		1	0-0	.000	0-0	.000	0-0	.000	0	0	0	0.0	0	0	0	0	0	0	0.0
UIC	11/26/17		1	0-0	.000	0-0	.000	0-0	.000	0	0	0	0.0	0	0	0	0	0	0	0.0
HARVARD	12/2/17		dnp	-	-	-	-	-	-	-	-	-	-	-	-	-	-	-	-	-
vs Monmouth	12/9/17		0	0-0	.000	0-0	.000	0-0	.000	0	0	0	0.0	0	0	0	0	0	0	0.0
RV/RV VIRGINIA TECH	12/16/17		dnp	-	-	-	-	-	-	-	-	-	-	-	-	-	-	-	-	-
vs UCLA	12/23/17		dnp	-	-	-	-	-	-	-	-	-	-	-	-	-	-	-	-	-
RV/RV LOUISVILLE	12/29/17		1	0-0	.000	0-0	.000	0-0	.000	0	0	0	0.0	0	0	0	0	0	0	0.0
GEORGIA	12/31/17		dnp	-	-	-	-	-	-	-	-	-	-	-	-	-	-	-	-	-
at LSU	01/03/18		dnp	-	-	-	-	-	-	-	-	-	-	-	-	-	-	-	-	-
at #23/22 Tennessee	01/06/18		dnp	-	-		-		-	-	-	-	-	-	-	-	-	-	-	-
TEXAS A&M	01/09/18		dnp	-	-	-	-	-	-	-	-	-	-	-	-		-	-	-	-
Totals		0	3	0-0	.000	0-0	.000	0-0	.000	0	0	0	0.0	0	0	0	0	0	0	0.0

Games played: 4 Minutes/game: 0.8

			Superlatives							
Sea	ison Stats	Ca	Career Stats							
10+ points	-	10+ points	-							
20+ points	-	20+ points	-							
3+ assists	-	3+ assists	-							
3+ steals	-	3+ steals	-							
10+ rebounds	-	10+ rebounds	-							
Double-doubles	-	Double-doubles	-							
Dunks	-	Dunks	-							

	Career Statistics															
Year	GP-GS	Min-Avg	FG-FGA	Pct	3FG-FGA	Pct	FT-FTA	Pct	Off-Def-Tot-Avg	PF-FO	Ast	то	Blk	Stl	Pts	Avg
2016-17	6-0	8-1.3	0-1	.000	0-0	.000	0-0	.000	0-1-1-0.2	0-0	1	1	0	0	0	0.0
2017-18	4-0	3-0.8	0-0	.000	0-0	.000	0-0	.000	0-0-0-0.0	0-0	0	0	0	0	0	0.0
TOTAL	10-0	11-1.1	0-1	.000	0-0	.000	0-0	.000	0-1-1-0.1	0-0	1	1	0	0	0	0.0

### #30 • Dillon Pulliam • 🕑 @dillonpulliam30 • 💿 @dillon\_pulliam

## **PLAYER BIOS**



#### **Season Averages**

Games played	
Minutes/game	
Points/game	6.5
FG Pct	
3FG Pct	
FT Pct	
Rebounds/game	5.4
Assists/game	0.8
Turnovers/game	
Assist/turnover ratio	
Steals/game	
Blocks/game	

#### Season Highs

Points	
FG Made	
FG Attempts	13, vs. UTAH VALLEY (11/10/17)
3FG Made	. 3, twice, last at Tennessee (01/06/18)
3FG Attempts	5, vs. GEORGIA (12/31/17)
FT Made	
FT Attempts	
Rebounds	13, vs. UTAH VALLEY (11/10/17)
Assists	
Steals	
Blocks	3, twice, last vs. Monmouth (12/09/17)
Minutes	

#### **Career Highs**

Points	
FG Made	7, vs. LSU (2/7/17)
FG Attempts	
3FG Made	3, 5x, last at Tennessee (01/06/18)
3FG Attempts	
FT Made	
FT Attempts	7, vs. LSU (2/7/17)
Rebounds	
Assists	6, vs. CLEVELAND STATE (11/23/16)
Steals	3, twice, last vs. HARVARD (12/02/17)
Blocks	3, 5x, last vs. Monmouth (12/09/17)
Minutes	

## Wenyen Gabriel

Sophomore • F • 6-9 • 205 lbs • Manchester, N.H. Wilbraham & Monson Academy • Pre-Communication



Bio Blast

#### Pronunciation: WHEN-yen

- Grabbed 10 rebounds and hit two key 3-pointers in the SEC-opening win over Georgia
- Scored a season-high 16 points vs. UCLA, including a career-high-tying three 3s
- It was his most points since his career-high 23 vs. LSU on Feb. 7, 2017
- Averaging 5.4 rebounds per game, third on the team
- One back of Nick Richards and PJ Washington for the team lead with 19 blocks this season
- Made a 3 in eight straight games
- Grabbed a team-high 13 rebounds and tied for the team high with three blocks vs. Utah Valley
  Leading returner for the Wildcats. Top returner in terms of minutes, scoring, rebounds, assists,
- blocks and stealsAppeared in 38 games, making 23 starts as a freshman
- Recorded a double-double with 11 points and 10 rebounds in the exhibition win vs. Thomas More
- Transformed his body in the offseason with added muscle
- Had a career-high 23 points, tying his personal bests for 3-pointers made (three) and free throws made (six) to go along with eight rebounds vs. LSU last season

												G	ar	ne	e-E	3y	-G	an	he
			Tota		3-Poin	ters	Free thr	rows		Rebou	nds								
Opponent	Date gs	min	fg-fga	pct	3fg-fga	pct	ft-fta	pct	off	def	tot	avg	pf	а	t/o	blk	stl	pts	avg
UTAH VALLEY	11/10/17	23	3-13	.231	1-4	.250	0-0	.000	6	7	13	13.0	3	3	0	3	1	7	7.0
VERMONT	11/12/17	20	1-2	.500	0-1	.000	0-0	.000	0	2	2	7.5	3	1	1	1	0	2	4.5
vs #4/3 Kansas	11/14/17	18	1-3	.333	0-1	.000	1-2	.500	0	2	2	5.7	3	0	1	1	1	3	4.0
ETSU	11/17/17	18	2-4	.500	1-2	.500	0-1	.000	1	3	4	5.3	1	1	0	1	0	5	4.3
TROY	11/20/17	27	3-5	.600	1-2	.500	5-6	.833	1	5	6	5.4	2	1	1	2	0	12	5.8
FORT WAYNE	11/22/17	19	3-4	.750	1-2	.500	2-5	.400	2	8	10	6.2	1	1	4	0	1	9	6.3
UIC	11/26/17	23	1-4	.250	1-3	.333	0-0	.000	1	3	4	5.9	3	2	0	2	1	3	5.9
HARVARD	12/2/17	22	1-3	.333	0-0	.000	3-4	.750	0	2	2	5.4	1	0	1	2	3	5	5.8
vs Monmouth	12/9/17	23	3-5	.600	1-3	.333	1-3	.333	1	3	4	5.2	3	0	0	3	1	8	6.0
RV/RV VIRGINIA TECH	12/16/17	21	3-5	.600	1-2	.500	0-0	.000	3	6	9	5.6	3	0	2	0	1	7	6.1
vs UCLA	12/23/17	26	6-10	.600	3-4	.750	1-2	.500	6	0	6	5.6	3	0	1	1	2	16	7.0
RV/RV LOUISVILLE	12/29/17	23	1-2	.500	1-1	1.000	0-0	.000	2	5	7	5.8	2	1	2	2	0	3	6.7
GEORGIA	12/31/17	34	2-9	.222	2-5	.400	0-0	.000	3	7	10	6.1	4	0	3	1	1	6	6.6
at LSU	01/03/18	22	1-3	.333	1-3	.333	1-2	.500	1	3	4	5.9	3	1	0	0	3	4	6.4
at #23/22 Tennessee	01/06/18	19	4-5	.800	3-4	.750	0-1	.000	0	1	1	5.6	5	1	1	0	1	11	6.7
TEXAS A&M	01/09/18	32	1-5	.200	1-4	.250	0-0	.000	0	3	3	5.4	4	0	3	0	1	3	6.5
Totals	0	370	36-82	.439	18-41	.439	14-26	.538	27	60	87	5.4	44	12	20	19	17	104	6.5

Games played: 16 Minutes/game: 23.1 Points/game: 6.5 FG Pct: 43.9 3FG Pct: 43.9 FT Pct: 53.8 Rebounds/game: 5.4 Assists/game: 0.8 Turnovers/game: 1.3 Assist/turnover ratio: 0.6 Steals/game: 1.1 Blocks/game: 1.2

			Superlatives
Seaso	n Stats	Career Stats	
10+ points	3	10+ points	10
20+ points	-	20+ points	1
3+ blocks	2	3+ blocks	5
3+ steals	2	3+ steals	3
10+ rebounds	3	10+ rebounds	5
Double-doubles	-	Double-doubles	1
Dunks	2	Dunks	7

#### **Career Statistics** GP-GS Min-Avg FG-FGA Pct 3FG-FGA Pct FT-FTA Pct Off-Def-Tot-Avg PF-FO Ast то Blk Stl Pts Avg Year 2016-17 38-23 676-17.8 60-148 .405 20-63 .317 34-55 .618 61-123-184-4.8 91-2 26 29 34 11 174 4.6 16-0 370-23.1 36-82 18-41 .439 14-26 .538 27-60-87-5.4 44-1 12 20 19 17 104 2017-18 .439 6.5 TOTAL 54-23 1046-19.4 96-230 .417 38-104 .365 48-81 .593 88-183-271-5.0 135-3 38 49 53 28 278 5.1

#### **GAME ONE #5/4 KENTUCKY 73, UTAH VALLEY 63**

Ut	ah Valley 63 • 0-1														
			Total	3-Ptr			ound	ds .							
••	Player		FG-FGA	FG-FGA	FT-FTA	Off	Def 1	Tot	PF	TP	Α	то	Blk	StI	Mir
00	Manyang, Akolda	с	3-4	0-0	0-3	3	4	7	3	6	1	2	5	0	23
02	Toolson, Jake	9	3-9	1-1	4-4	1	2	3	3	11	2	2	0	2	22
03	Randolph, Brandon	9	4-7	1-2	1-2	1	1	2	2	10	7	- 4	0	2	35
11	Toolson, Conner	9	3-11	2-9	2-2	0	2	2	4	10	1	2	0	1	34
25	Oqbe, Kenneth	q	4-10	1-4	3-5	2	5	7	2	12	0	3	1	0	3
01	Calvert, Cory		0-0	0-0	0-0	0	0	0	0	0	0	1	0	0	
10	Nakwaasah, Ben		1-5	0-1	2-2	1	1	2	4	- 4	1	2	0	1	20
12	Tahvanainen, Joonas		0-0	0-0	0-0	0	0	0	0	0	0	0	0	0	
22	Neilson, Isaac		5-10	0-1	0-0	3	5	8	2	10	0	1	2	2	2
	Team					5	3	8				3			
	Totals		23-56	5-18	12-18	16	23	39	20	63	12	20	8	8	20
	r % 1st Half: 8-8 100.0 ntucky 73 • 1-0	2nd	i half: 4-		9% Gan		2-18		.7%						2,2
			Total	3-Ptr			ound								
	Player				FT-FTA		Def '			TP	A	TO		StI	Mit
04	Richards, Nick	f	4-7	0-0	2-3	2	1	3	3	10	0	2	3	1	24
05	Knox, Kevin	f	3-13	1-4	5-6	2	4	6	3	12	- 4	2	1	- 4	3
25	Washington, PJ	f	1-1	0-0	3-6	1	2	3	2	5	2	4	0	0	19
03	Diallo, Hamidou	9	8-16	2-4	0-0	2	3	5	2	18	3	1	0	0	2!
22	Gilgeous-Alexander	q	5-9	1-2	2-2	0	3	3	0	13	4	3	0	4	31
00	Green, Quade		0-4	0-1	4-4	2	0	2	1	4	1	1	0	1	2:
01	Killeya-Jones, Sacha		3-13	1-4	0-2	6		13	4	4	3	0	3	1	2
32	Gabriel, Wenyen		3-13	1-4	0-0	3	0	13	3	- 1	- 3	1	- 3	1	2.
_	Team Totals	_	26-66	5-15	16-23	18		38	18	73	17	14	8	11	20
	10LdIS	2	20-00   balf- 19				20		10	12	1/	14	0		201 Seadt
	5 % 1st Half: 2-8 25.0%			-7 42.9		ne: 2			.3%						ebou
F	7 % 1st Half: 9-11 81.8%	2nc	i half: 7-	12 58.3	5% Gan	ne: 1	6-23	69	.6%						4,1
lec Atte	cials: Joe Lindsay, Todd Aust hnical fouls: Utah Valley-Non indance: 19807		ntucky-No	ine.					In	0	_	2nd	B		
	h Valley	1st 34		53			Point		Paint	τ/	0 0	hanc	e Bri	ak	Benc
	itucky	25		73			UTVA	LLE	34 34	ź		8 10	1	5	14 15
arg	FG - UTVALLEY 2nd-00:18, UK est lead - UTVALLEY by 12 2nd- ALLEY led for 17:08. UK led for	19:26	. UK by 14	2nd-06:29	i. )2:48.					core ti aad ch	ed -	5 tim	16.		

#### GAME FOUR **#7/4 KENTUCKY 78, ETSU 61**

ET	SU 61 • 1-2														
			Total	3-Ptr			oun								
	Player				FT-FTA					TP		TO		Stl	Mir
02			5-15	1-6	0-0	-4	1	5	2	11	1	2	1	0	29
33		£	1-2	0-0	2-4	7	2	9	2	- 4	1	1	1	1	23
01			2-11	0-4	2-2	2	2	- 4	1	6	6	5	0	2	38
11		9	2-12	2-9	0-0	1	0	1	3	6	1	3	0	0	20
12		9	1-6	1-4	1-2	1	1	2	2	- 4	2	2	0	1	18
00	Obi-Rapu, Kanayo		2-7	1-3	2-2	1	0	1	2	7	0	0	0	0	15
03	Hodges, Bo		0-0	0-0	0-0	0	1	1	1	0	0	1	0	1	
04	Williams, Jason		0-0	0-0	0-0	0	0	0	0	0	0	1	0	0	3
05	Jurkin, Peter		7-8	1-1	2-2	0	7	7	4	17	0	0	0	0	25
20	Harrison, James		0-3	0-0	0-2	0	0	0	0	0	0	0	0	0	- 4
24	Long, Jermaine Team		2-4	2-4	0-0	0	3	3	2	6	3	1	0	3	20
	Totals	12	22-68	8-31	9-14	19	18	37	19	61	14	16	2	8	200
F	T % 1st Half: 0-0 0.0% 2			13 15.4 14 64.3		1e: 1	8-31 ∋-14		.8%						2,2
F		nd h	Total	14 64.3 3-Ptr	1% Gan	Ret	€-14	64 ds	.3%						2,2
Ke	T% 1st Half: 0-0 0.0% 2 entucky 78 • 3-1 Player	nd h	Total G-FGA	14 64.3 3-Ptr FG-FGA	% Gan	Ret	9-14 oun Def	64 ds Tot	.3%	TP	А	то	Blk	Sti	2,2
F Ke	T % 1st Half: 0-0 0.0% 2 entucky 78 • 3-1 Player Richards, Nick	nd h	Total G-FGA	14 64.3 3-Ptr FG-FGA 0-0	FT-FTA 0-1	Ret Off	9-14 toun Def 3	64 ds Tot 3	.3%	2	0	0	0	Stl	2,2 Mir 11
F Ke	T % 1st Half: 0-0 0.0% 2 entucky 78 + 3-1 Player Richards, Nick Knox, Kevin	nd h	Total G-FGA 1-1 6-13	14 64.3 3-Ptr FG-FGA 0-0 4-7	% Gan FT-FTA 0-1 1-4	Ret Off 0	-14 boun Def 3 10	64 ds Tot 3 10	.3% PF 3 3	2 17	0	0	0	Sti 0	2,2 Min 11 34
F Ke 04 05	T % 1st Half: 0-0 0.0% 2 entucky 78 • 3-1 Player Richards, Nick Knox, Kevin Washington, PJ	f f	Total G-FGA 1-1 6-13 6-8	14 64.3 3-Ptr FG-FGA 0-0 4-7 0-0	FT-FTA 0-1 1-4 0-5	Ret Off 0 5	00000 00000 0000 00000 00000 00000 00000	64 ds Tot 3 10 8	.3% PF 3 3 5	2 17 12	0 2 4	0 6 6	0 1 1	Sti 0 0	2,2 Min 11 34 29
F Ke 04 05 25	T % Ist Half: 0-0 0.0% 2 mtucky 78 • 3-1 Player Richards, Nick Knox, Kevin Washington, PJ Green, Quade	f f	Total G-FGA 1-1 6-13 6-8 9-13	14 64.3 3-Ptr FG-FGA 0-0 4-7 0-0 3-5	FT-FTA 0-1 1-4 0-5 0-1	Ret Off 0 5 0	00000 00000 00000 00000 000000 00000000	64 ds Tot 3 10 8 0	PF 3 3 5 1	2 17 12 21	0 2 4 3	0 6 3	0 1 1 0	Stl 0 0 1	2,2 Min 11 34 29 26
F Ke 04 05 25 00	T % Ist Half: 0-0 0.0% 2i mtucky 78 + 3-1 Player Richards, Nick Knox, Kevin Washington, PJ Green, Quade Diallo, Hamidou	f f	Total G-FGA 1-1 6-13 6-8 9-13 3-7	14 64.3 3-Ptr FG-FGA 0-0 4-7 0-0 3-5 0-1	FT-FTA 0-1 1-4 0-5 0-1 1-2	Ret Off 0 5 0	00000 00000 00000 00000 000000 00000000	64 Tot 3 10 8 0 4	PF 3 3 5 1 2	2 17 12 21 7	0 2 4 3 0	0 6 3 2	0 1 1 0 1	Stl 0 0 1 1	2,2 Min 11 34 29 26 21
F 04 05 25 00 03	T % lat Half: 0-0 0.0% 2i <b>intucky 78 • 3-1</b> Player Richards, Nick Knox, Kevin Washington, PJ Green, Quade Diallo, Hamidou Killeya-Jones, Sacha	f f	Total G-FGA 1-1 6-13 6-8 9-13 3-7 2-6	14 64.3 3-Ptr FG-FGA 0-0 4-7 0-0 3-5 0-1 0-0	FT-FTA 0-1 1-4 0-5 0-1 1-2 0-0	Ret Off 0 5 0 6	0000 0000 0000 0000 0000 00000 00000 0000	64 Tot 3 10 8 0 4 8	.3% PF 3 3 5 1 2 3	2 17 12 21 7 4	0 2 4 3 0	0 6 3 2 3	0 1 1 0 1 3	Stl 0 0 1 1 2	2,2 Min 11 34 29 26 21 25
F Ke 04 05 25 00 03 01 14	T % 1st Hair: 0-0 0.0% 2i ntucky 78 • 3-1 Player Richards, Nick Knox, Kevin Washington, PJ Green, Quade Diallo, Hamidou Killeya-Jones, Sacha Wynyard, Tai	f f	Total <u>G-FGA</u> 1-1 6-13 6-8 9-13 3-7 2-6 0-0	14 64.3 3-Ptr <u>FG-FGA</u> 0-0 4-7 0-0 3-5 0-1 0-0 0-0 0-0	FT-FTA 0-1 1-4 0-5 0-1 1-2 0-0 0-0	Ret Off 0 5 0 0 6 0	0000 0000 0000 0000 0000 00000 00000 0000	64 ds Tot 3 10 8 0 4 8 1	PF 3 3 5 1 2 3 1	2 17 12 21 7 4 0	0 2 4 3 0 1	0 6 3 2 3 0	0 1 1 0 1 3 1	Stl 0 0 1 1 2 0	2,2 Min 11 34 29 26 21 25
F Ke 04 05 25 00 03 01 14 22	T % 18 Hair: 0-0 0.0% 2 ntucky 78 + 3-1 Player Richards, Nick Knox, Kevin Washington, PJ Green, Quade Diallo, Hamidou Killeya-Jones, Sacha Wynyard, Tai Gilgeous-Nexander	f f	Total G-FGA 1-1 6-13 6-8 9-13 3-7 2-6 0-0 4-6	14 64.3 3-Ptr FG-FGA 0-0 4-7 0-0 3-5 0-1 0-0 0-0 1-1	5 Gan 5	Ret Off 0 5 0 0 6 0	0000 0000 000 000 000 0000 0000 00000 0000	64 Tot 3 10 8 0 4 8 1 2	PF 3 3 5 1 2 3 1 1	2 17 12 21 7 4 0 10	0 2 4 3 0 1 0 6	0 6 3 2 3 0 2	0 1 0 1 3 1 0	Stl 0 0 1 1 2 0 2	2,2 Min 11 34 25 25 25 25
F Ke 04 05 25 00 03 01 14 22	T % 1st Hair: 0-0 0.0% 2i ntucky 78 • 3-1 Player Richards, Nick Knox, Kevin Washington, PJ Green, Quade Diallo, Hamidou Killeya-Jones, Sacha Wynyard, Tai	f f	Total <u>G-FGA</u> 1-1 6-13 6-8 9-13 3-7 2-6 0-0	14 64.3 3-Ptr <u>FG-FGA</u> 0-0 4-7 0-0 3-5 0-1 0-0 0-0 0-0	FT-FTA 0-1 1-4 0-5 0-1 1-2 0-0 0-0	Ret Off 0 5 0 0 6 0 1 1	0000 0000 000 000 000 0000 0000 00000 0000	64 ds Tot 3 10 8 0 4 8 1 2 4	PF 3 3 5 1 2 3 1	2 17 12 21 7 4 0	0 2 4 3 0 1	0 6 3 2 3 0	0 1 1 0 1 3 1	Stl 0 0 1 1 2 0	2,2 Min 11 34 25 25 25 25
F 04 05 25 00 03 01 14 22	T % 124 Hair: 0-0 0.0% 2: <b>ntucky 78 • 3-1</b> Player Richards, Nick Rinox, Revin Washington, Pl Giallon, Hamidou Killeya-Jones, Sacha Wynyard, Tai Gialgeous-Alexander Gabriel, Wenyen Team	nd h f f 9	Total G-FGA 1-1 6-13 6-8 9-13 3-7 2-6 0-0 4-6 2-4	14 64.3 3-Ptr FG-FGA 0-0 4-7 0-0 3-5 0-1 0-0 0-0 1-1 1-2	FT-FTA 0-1 1-4 0-5 0-1 1-2 0-0 0-0 0-0 1-1 0-1	Ret Off 0 5 0 0 6 0 1 1	9-14 boun Def 3 10 3 0 4 2 1 1 3 0 4 2 1 1 3 0 4 2 1 0 0 4 2 1 0 0 4 2 1 0 0 0 0 0 0 0 0 0 0 0 0 0	64 ds Tot 3 10 8 0 4 8 1 2 4 0	PF 3 3 5 1 2 3 1 1 1	2 17 21 7 4 0 10 5	0 2 4 3 0 1 0 6 1	0 6 3 2 3 0 2 0	0 1 1 3 1 0 1	Sti 0 0 1 1 2 0 2 0	2,2 Mii 3 2 2 2 2 2 2 1
F Ke 04 05 25 00 03 01 14 22 32 FC 3FC FC 07 Ted	The LEP Hart, GHO 0.0% 2 mtucky 78 + 3-1 Payer Richards, Nick Knox, Kevin Washington, PJ Dallo, Hamido Creen, Quade Dallo, Hamido Gilgeous-Alexander Gabriel, Wenyen Team Team Totals Statistic Construction Statistic Construction St	nd h	Total G-FGA 1-1 6-13 6-8 9-13 3-7 2-6 0-0 4-6 2-4 33-58 nalf: 17 nalf: 3- d Williar	14 64.3 3-Ptr FG-FGA 0-0 4-7 0-0 3-5 0-1 0-0 1-1 1-2 9-16 -29 58.6 -7 71.4 12 25.0	FT-FTA           0-1           1-4           0-5           0-1           1-2           0-0           1-1           0-1           3-15           % Gan           % Gan           % Gan	Ret Off 0 0 5 0 0 6 0 1 1 1 3 13 16: 3	9-14 00000 Def 3 10 3 0 4 2 1 1 3 0 27 3-58	64 ds Tot 3 10 8 0 4 8 1 2 4 0 40 565	PF 3 3 5 1 2 3 1 1 1 1 2 0	2 17 12 21 7 4 0 10	0 2 4 3 0 1 0 6 1	0 6 3 2 3 0 2	0 1 1 1 3 1 0	Stl 0 0 1 1 2 0 2 0 6	2,2 Min 11 34 25 26 27 25 27 25 27 18 200
F 04 05 25 00 03 01 14 22 32 70 70 70 70 70 70 70 70 70 70 70 70 70	T# Lite Just, 0+0         0.0%         2           ntucky 78 + 3-1         Player         Richards, Nick         Richards, Nick           Knox, Kevin         7         Schwards, Nick         Schwards, Nick           Killeya-Jones, Sacha         Vinward, Tai         Schwards, Nick           Winward, Tai         Schwards, Nick         Schwards, Nick           Yonyard, Tai         Schwards, Nick         Schwards, Nick           Yonyard, Tai         Schwards, Nick         Schwards, Nick           Yong, Schward, Nick         Schwards, Nick         Schwards, Nick           Schward, Nick         Schwards, Nick         Schwards, Nick           Schward, Nick         Schwards, Nick         Schwards, Nick           Schward, Ni	nd h	Total G-FGA 1-1 6-13 6-8 9-13 3-7 2-6 0-0 4-6 2-4 33-58 alf: 17 alf: 5 alf: 17 alf: 5 alf: 17 alf: 5 alf: 13 d williar kone.	14 64.3 3-Ptr FG-FGA 0-0 4-7 0-0 3-5 0-1 0-0 0-0 1-1 1-2 9-16 -29 58.6 -7 71.4 12 25.0 ns	FT-FTA           0-1           1-4           0-5           0-1           1-2           0-0           1-1           0-1           3-15           % Gan           % Gan           % Gan	Ret Off 0 0 5 0 0 6 0 1 1 1 3 13 16: 3	9-14 00000 0000 0000 0000 0000 0000 0000 0000 0000 000000	64 ds Tot 3 10 8 0 4 8 1 2 4 0 40 565	PF 3 3 5 1 2 3 1 1 1 1 2 0 9% .3%	2 17 12 21 7 4 0 10 5 78	0 2 4 3 0 1 0 6 1 1 7	0 6 3 2 3 0 2 0 2 2 2 2	0 1 1 3 1 0 1 1 8	Sti 0 0 1 1 2 0 2 0 0	2,2 Min 11 34 26 27 25 27 18 200 0 eaddu
F 04 05 25 00 03 01 14 22 32 70 70 70 70 70 70 70 70 70 70 70 70 70	T# 12 Hair         6-0         0.0%         2           ntucky 78         3-1         3         4         4         3         3         3         3         4         4         3         3         5         3         3         4         4         3         3         4         4         3         3         4         4         3         3         5         3         5         3         5         3         3         5         3         5         3         3         4         4         3         3         4         4         4         3         3         4         4         4         3         3         4         4         4         3         3         4         4 <td>nd h</td> <td>Total G-FGA 1-1 6-13 3-7 2-6 0-0 4-6 2-4 33-58 half: 17 half: 5 half: 3- d Williar Vone. nd To</td> <td>14 64.3 3-Ptr FG-FGA 0-0 4-7 0-0 3-5 0-1 0-0 1-1 1-2 9-16 -29 58.6 -7 71.4 12 25.0</td> <td>FT-FTA           0-1           1-4           0-5           0-1           1-2           0-0           1-1           0-1           3-15           % Gan           % Gan           % Gan</td> <td>Ret Off 0 0 5 0 0 6 0 1 1 1 3 13 16: 3</td> <td>9-14 00000 0000 0000 0000 0000 0000 0000 0000 0000 000000</td> <td>64 ds Tot 3 10 8 0 4 8 1 2 4 0 40 56 20</td> <td>PF 3 3 5 1 2 3 1 1 1 1 2 0 </td> <td>2 17 21 7 4 0 10 5</td> <td>0 2 4 3 0 1 0 6 1 1 7</td> <td>0 6 3 2 3 0 2 0</td> <td>0 1 1 0 1 3 1 1 0 1 1 8</td> <td>Stl 0 0 1 1 2 0 2 0 6</td> <td>Min 11 34 26 27 25 27 18 200 200</td>	nd h	Total G-FGA 1-1 6-13 3-7 2-6 0-0 4-6 2-4 33-58 half: 17 half: 5 half: 3- d Williar Vone. nd To	14 64.3 3-Ptr FG-FGA 0-0 4-7 0-0 3-5 0-1 0-0 1-1 1-2 9-16 -29 58.6 -7 71.4 12 25.0	FT-FTA           0-1           1-4           0-5           0-1           1-2           0-0           1-1           0-1           3-15           % Gan           % Gan           % Gan	Ret Off 0 0 5 0 0 6 0 1 1 1 3 13 16: 3	9-14 00000 0000 0000 0000 0000 0000 0000 0000 0000 000000	64 ds Tot 3 10 8 0 4 8 1 2 4 0 40 56 20	PF 3 3 5 1 2 3 1 1 1 1 2 0 	2 17 21 7 4 0 10 5	0 2 4 3 0 1 0 6 1 1 7	0 6 3 2 3 0 2 0	0 1 1 0 1 3 1 1 0 1 1 8	Stl 0 0 1 1 2 0 2 0 6	Min 11 34 26 27 25 27 18 200 200

#### GAME SEVEN **#8/8 KENTUCKY 107, UIC 73**

## Official Basketball Box Score -- Game Totals -- Final Statistics UIC vs Kentucky 11/26/17 6:00 pm at Rupp Arena - Lexington, KY

10 I 13 I 21 (	Player		DC DCA	EG-EGA	CT CTA	Off	net :	r	PF	TP					Min
13 8	Dixson. Dikembe		4-12	0-3	6-10	0	2	2	3	14	1	3	Blk	50	31
21 (	Blount, Jordan	f	4-12	0-3	0-10	0	0	6	5	14	0	5	1	0	13
			6-11	0-0	3-5	5	3		1	15	1	2			34
	Odiase, Tai	f	5-12	2-5	3-5	2	3	8	1	12	1	1	3	1	20
	Matthews, Dominique	g													
	Ferguson, Tarkus	g	0-4	0-2	0-0	1	1	2	0	0	2	0	0	2	12
	Ottey, Marcus		2-10	1-3	0-0	1	2		5	5	0	3	1	0	21
	Diggins, Michael		0-2	0-1	0-0	0		1	1		1	1	0	1	14
	Wiley, Jacob		0-0	0-0	0-0	0	1		0	0	0	0	0		3
	Boahen, Godwin		6-9	2-4	3-5	1	3	4	0	17	1	3	0	2	27
	Robinson, Clint		3-4	0-0	4-4	3	3	6	-4	10	0	0	1	0	25
	Team					2	2	-4		_		2		_	
	Totals		26-64	5-18	16-24	15	18	33	22	73	7	21	6	7	200
(en	tucky 107 • 6-1, 0-0		Total	3-Ptr		Ret	iouni	14							
	Player			FG-FGA	ET-ETA	Off			PF	TP	۵	то	Bik	сн	Min
	Richards, Nick	6	4-6	0-0	3-5	1	2	3	1	11	1	0	3	0	22
	Knox, Kevin	1	9-13	0-4	7-10	0	2	2	1	25	1	2	1	1	33
	Washington, PJ	÷	6-7	0-0	5-7	1	4	ŝ	3	17	- A	1	1	ô	24
	Green, Ouade	g	5-7	2-3	0-0	0	6	6	2	12	4	4	0	1	21
	Diallo, Hamidou	9	8-11	0-0	3-3	1	2	3	3	19	4	3	ő	1	26
	Killeva-Jones, Sacha		1-2	0-0	0-0	1	2	3	1	2	0	1	0	0	12
	David, Jonny		0-0	0-0	0-0	ô	õ	ő	1	ô	ő	2	ő	ŏ	2
	Calipari, Brad		0-1	0-1	0-0	0	0	0	0	0	õ	0	0	õ	3
	Wynyard, Tai		2-2	0-0	0-0	1	2	3	1	4	ő	ŏ	ő	ŏ	5
	Gilgeous-Alexander		6-10	1-1	1-3	1	4	5	3	14	6	2	0	2	28
22 (	Pulliam, Dillon		0-0	0-0	0-0	0	0	0	0	0	õ	0	0	0	1
								4	3	3	2	ő	2	1	
30 B	Gabriel, Wenven		1-4	1-3	0-0	1	3								23
10 8			1-4	1-3	0-0	1	3	3	3	_		U	2	-	23

#### **GAME TWO #5/4 KENTUCKY 73, VERMONT 69**

#### Official Basketball Box Score -- Game Totals -- Final Statistics Vermont vs Kentucky 11/12/17 3:30 pm at Rupp Arena - Lexington, KY Vermont 69 • 0-1 Player Lamb, Arthony r Henson, Payton r Bell-Haynes, Trae e Duncan, Everett e Smith, Skyler Ward, Cam Urquart, Drew Team Totals Totalis Z65-30 IU-Z9 7-13 0 Z1 Z7 10 FG % 1st Half: 10-31 32.3% Zdn half: 16-27 59.3% Game: 26-58 44.8% 3FG % 1st Half: 3-13 23.1% Zdn half: 7-16 43.8% Game: 10-29 34.5% FT% 1st Half: 1-2 50.0% Zdn half: 6-11 54.5% Game: 7-13 53.8% Deadball Rebounds 3,3 Kentucky 73 • 2-0 ee Player 04 Richards, Nick Richards, Nick Knox, Kevin Washington, PJ Green, Quade Diallo, Hamidou Killeya-Jones, Sacha Gilgeous-Alexander Gabriel, Wenyen Team Team Totals FG % 1st Half: 14-31 45.2% 2nd half: 12-25 48.0% Game: 26-56 46.4% 3FG % 1st Half: 15 20.0% 2nd half: 2-4 50.0% Game: 3-9 33.3% FT % 1st Half: 7-9 77.3% 2nd half: 11-14 78.6% Game: 18-23 78.3% Deadball Rebounds 3,1 Officials: Tony Henderson, Patrick Evans, Will Howard Technical fouls: Vermont-None. Kentucky-Washington, PJ. Attendance: 20174 Score by periods 1st 2nd Total Vermont 24 45 69 Kentucky 36 37 73 In Off 2nd Fast Points Paint T/O Chance Break Bench VERMON 26 7 4 2 16 UK 32 9 10 10 12 Last FG - VERMONT 2nd-01:42, UK 2nd-03:13. Largest lead - VERMONT by 2 1st-19:13, UK by 14 2nd-19:51. VERMONT led for 01:06. UK led for 37:03. Game was tied for 01:51. Score tied - 2 times. Lead changed - 5 times.

#### GAME FIVE **#8/8 KENTUCKY 70, TROY 62**

Tre	oy 62 • 2-3, 0-0													
		Total	3-Ptr			oun								
**	Player		FG-FGA					PF	TP		TO		Stl	Min
23	Varnado, Jordon r	7-15	0-4	1-2	1	5	6	3	15	2	0	1	1	32
24	Hopkins, Shawn r	0-2	0-1	0-0	1	1	2	2	0	0	0	0	0	15
30	Hicks, Alex f	2-7	0-2	1-1	1	-4	5	- 4	5	1	1	3	0	27
00	Baker, Kevin g	4-14	2-9	5-7	0	2	2	3	15	2	0	0	1	30
03	Person, Wesley g	6-16	2-8	3-3	2	-4	6	3	17	2	2	0	1	37
01	Johnson, Javan	0-1	0-0	0-1	0	2	2	1	0	0	0	0	0	5
02	Adams, Darian	0-2	0-1	0-0	0	1	1	1	0	1	1	0	1	15
04	Davis, Jr., Juan	0-2	0-2	0-0	0	2	2	1	0	0	0	0	0	16
05	Burnett, Malik	0-0	0-0	0-0	0	0	0	0	0	0	0	0	0	0+
11	Miller, B.J.	4-5	0-0	2-2	0	2	2	2	10	1	2	1	1	23
	Team				1	1	2							
	Totals	23-64	4-27	12-16	6	24	30	20	62	9	6	5	5	200
- 1	% 1st Half: 6-9 66.7% 2n	d half:	6-7 85.	7% Gan	ne: 1	-27 2-16		.0%					R	1
	ntucky 70 • 4-1, 0-0	d hair: Total	6-7 85. 3-Ptr	7% Gan	ne: 1		75	.0%					ĸ	1
Ke		Total			Reb	2-16	75 ds	.0%	TP	А	то	Bik	Sti	-
Ke	ntucky 70 • 4-1, 0-0	Total	3-Ptr		Reb	2-16	75 ds		TP	A	<u>то</u> 0	Bik		Min
	ntucky 70 • 4-1, 0-0	Total FG-FG/ 3-5 7-12	3-Ptr FG-FGA 0-0 1-3	FT-FTA	Reb Off 4	2-16 iouni Def 4 4	75 ds Tot 8 5	PF 2 2		0	0	0	Stl 0 1	Min 12 35
Kei	Player Richards, Nick f	Total FG-FG	3-Ptr FG-FGA	FT-FTA 2-2 2-5 0-0	Reb Off 4 1 3	2-16 ioun Def 4 5	75 ds Tot 8 5 8	PF 2 2 3	8 17 4	0 1 4	0 2 4	0	Stl 0 1	Min 12 35 22
Kei 04 05 25	htucky 70 • 4-1, 0-0 Player Richards, Nick r Knox, Kevin r Washington, PJ r Green, Quade g	Total FG-FG 3-5 7-12 2-4 5-10	3-Ptr FG-FGA 0-0 1-3 0-0 1-2	FT-FTA 2-2 2-5 0-0 2-2	Reb 0ff 4 1 3 0	2-16 iouni Def 4 4 5 3	75 ds Tot 8 5 8 3	PF 2 2 3 2	8 17 4 13	0 1 4 3	0 2 4 3	000000000000000000000000000000000000000	Stl 0 1 0	Min 12 35 22 26
Kei 04 05 25 00 03	ntucky 70 • 4-1, 0-0 Player Richards, Nick fr Knox, Kevin f Washington, PJ f Green, Quade g Diallo, Hamidou g	Total FG-FG/ 3-5 7-12 2-4 5-10 3-12	3-Ptr FG-FGA 0-0 1-3 0-0 1-2 0-1	FT-FTA 2-2 2-5 0-0 2-2 2-6	Reb Off 4 1 3 0 3	2-16 iouni Def 4 5 3 7	75 ds Tot 8 5 8 3 10	PF 2 2 3 2 3	8 17 4 13 8	0 1 4 3	0 2 4 3 2	000000000000000000000000000000000000000	Stl 0 1 0 1	Mir 12 35 22 26 29
Kei 04 05 25 00 03 01	htucky 70 • 4-1, 0-0 Player Richards, Nick f Knox, Kevin f Washington, PJ f Green, Quade g Diallo, Hamidou g Killeya-Jones, Sacha	Total FG-FG/ 3-5 7-12 2-4 5-10 3-12 1-4	3-Ptr FG-FGA 0-0 1-3 0-0 1-2 0-1 0-0	FT-FTA 2-2 2-5 0-0 2-2 2-6 0-0	Reb Off 4 1 3 0 3 1	2-16 oun Def 4 5 3 7 3	75 ds Tot 8 5 8 3 10 4	PF 2 2 3 2 3 1	8 17 4 13 8 2	0 1 4 3 1 1	0 2 4 3 2 0	000000000000000000000000000000000000000	Stl 0 1 0 1 0	Min 12 35 22 26 29 17
Kei 04 05 25 00 03 01	htucky 70 + 4-1, 0-0 Player Richards, Nick r Knox, Kevin r Washington, PJ r Green, Quade 9 Diallo, Hamidou 9 Killeya-Jones, Sacha Calipari, Brad	Total FG-FG 3-5 7-12 2-4 5-10 3-12 1-4 0-0	3-Ptr FG-FGA 0-0 1-3 0-0 1-2 0-1 0-0 0-0 0-0	FT-FTA 2-2 2-5 0-0 2-2 2-6 0-0 0-0	Reb Off 4 1 3 0 3 1 0	2-16 oun 4 4 5 3 7 3 0	75 ds Tot 8 5 8 3 10 4 0	PF 2 3 2 3 1 0	8 17 4 13 8 2 0	0 1 4 3 1 1 0	0 2 4 3 2 0 0	000000000000000000000000000000000000000	Stl 0 1 0 1 0 0	Mir 12 35 22 26 29 17
Ker 99 04 05 25 00 03 01 12 14	htucky 70 + 4-1, 0-0 Player Richards, Nick r Knox, Kevin r Washington, PJ r Green, Quade g Diallo, Hamidou g Killeya-Jones, Sacha Calipari, Brad Wynyard, Tai	Total FG-FG 3-5 7-12 2-4 5-10 3-12 1-4 0-0 0-2	3-Ptr FG-FGA 0-0 1-3 0-0 1-2 0-1 0-0 0-0 0-0 0-0	FT-FTA 2-2 2-5 0-0 2-2 2-6 0-0 0-0 0-0 0-0	Reb Off 4 1 3 0 3 1 0 2	2-16 oun <u>Def</u> 4 5 3 7 3 0 1	75 ds Tot 8 5 8 3 10 4 0 3	PF 2 3 2 3 1 0 0	8 17 4 13 8 2 0 0	0 1 4 3 1 1 0 0	0 2 4 3 2 0 0 0		Sti 0 1 0 1 0 0	Min 12 35 22 26 29 17 2 3
Ker 04 05 03 01 12 14 22	htucky 70 + 4-1, 0-0 Player Richards, Nick r Knox, Kevin r Washington, PJ r Green, Quade 9 Dialo, Hamidou 9 Killeya-Jones, Sacha Calipari, Brad Wynyard, Tai Gilgeous-Alexander	Total FG-FG 3-5 7-12 2-4 5-10 3-12 1-4 0-0 0-2 2-5	3-Ptr FG-FGA 0-0 1-3 0-0 1-2 0-1 0-1 0-0 0-0 0-0 0-0 0-1	FT-FTA 2-2 2-5 0-0 2-2 2-6 0-0 0-0 0-0 0-0 2-2	Reb Off 4 1 3 0 3 1 0 2 0	2-16 oun 2ef 4 4 5 3 7 3 0 1 5	ds Tot 8 5 8 3 10 4 0 3 5	PF 2 3 2 3 1 0 0	8 17 4 13 8 2 0 0 6	0 1 4 3 1 1 0 0 2	0 2 4 3 2 0 0 0 0 3		Sti 0 1 0 0 1 0 0 1 0 0	Min 12 35 22 26 29 17 2 3 27
Ker 04 05 03 01 12 14 22	htucky 70 + 4-1, 0-0 Player Richards, Nick r Knox, Kevin r Washington, PJ r Green, Quade 9 Diallo, Hamidou 9 Diallo, Hamidou 9 Calipari, Brad Wynyard, Tai Gilgeous-Alexander Gabriel, Wenyen	Total FG-FG 3-5 7-12 2-4 5-10 3-12 1-4 0-0 0-2	3-Ptr FG-FGA 0-0 1-3 0-0 1-2 0-1 0-0 0-0 0-0 0-0	FT-FTA 2-2 2-5 0-0 2-2 2-6 0-0 0-0 0-0 0-0	Reb Off 4 1 3 0 3 1 0 2 0 1	2-16 count Def 4 4 5 3 7 3 0 1 5 5	75 ds Tot 8 5 8 3 10 4 0 3 5 6	PF 2 3 2 3 1 0 0	8 17 4 13 8 2 0 0	0 1 4 3 1 1 0 0	0 2 4 3 2 0 0 0 3 1		Sti 0 1 0 1 0 0	Min 12 35 22 26 29 17 2 3
Kei 14 15 15 10 13 12 14 12	htucky 70 • 4-1, 0-0 Player Richards, Nick r Knox, Kevin r Washington, PJ r Green, Quade o Diallo, Hamidoo e Calipari, Brad Wynyard, Tai Gilgeous, Alexander Gabriel, Wenyen Team	Total FG-FG 2-4 5-10 3-12 1-4 0-0 0-2 2-5 3-5	3-Ptr FG-FGA 0-0 1-3 0-0 1-2 0-1 0-0 0-0 0-0 0-1 1-2 1-2	FT-FTA 2-2 2-5 0-0 2-2 2-6 0-0 0-0 0-0 0-0 0-0 2-2 5-6	Reb Off 4 1 3 0 3 1 0 2 0 1 0	2-16 Def 4 4 5 3 7 3 0 1 5 5 1	ds Tot 8 5 8 3 10 4 0 3 5 6 1	PF 2 3 2 3 1 0 0 1 2	8 17 4 13 8 2 0 0 6 12	0 1 4 3 1 1 0 0 2 1	0 2 4 3 2 0 0 0 3 1 1	0 0 0 0 0 0 0 0 0 2	Sti 0 1 0 0 1 0 0 0 0 0	Mi 1. 3. 2. 2. 2. 1 1. 2. 2. 1. 2. 2. 2. 2. 2. 2. 2. 2. 2. 2. 2. 2. 2.
Kei // // // // // // // // // /	Hucky 70 • 4-1, 0-0 Player Richards, Nick r Richards, Nick r Richards, Nick r Washington, P1 r Green, Quade D Diallo, Hamidou e Killeya-Jones, Sacha Caliparti, Brad Wynyard, Tal Gilgeous-Alexander Team Team Must Hast 1-6-37 42.5% 20-5% Sacha Caliparti, Brad Wist Hast 1-6-37 42.5% 20-5% Sacha Califordia Must Hast 1-6-37 42.5% 20-5% Sacha Califordia Must Hast 1-6-37 42.5% 20-5% Sacha Califordia Must Hast 1-6-37 42.5% 20-5% Sacha Califordia Must Hast 1-6-37 42.5% 20-5% Califordia Must Hast 1-6-37 42.5% 20-5% Califordia Must Hast 1-6-37 42.5% 20-5% Must Hast 1-6-37 42.5% 20-5% Must Hast 1-6-37 42.5% 20-5% Califordia Must Hast 1-6-37 42.5% 20-5% Must Hast 1-6-37 42.5% 20-5% Must Hast 1-6-37 42.5% 20-5% Califordia Must Hast 1-6-37 42.5% 20-5% Must Hast 1-6-37 42.5% 20-5% 42.5% 20-	Total FG-FG 3-5 7-12 2-4 5-10 3-12 1-4 0-0 0-2 2-5 3-5 3-5 26-59 d hair: d hair: d hair:	3-Ptr FG-FGA 0-0 1-3 0-0 1-2 0-1 0-0 0-0 0-0 0-1 1-2 3-9 0-22 45.1 2-5 40.1 7-10 70.1	FT-FTA 2-2 2-5 0-0 2-2 2-6 0-0 0-0 0-0 2-2 5-6 15-23 5% Gan 3% Gan	Reb Off 4 1 3 0 3 1 0 2 0 1 0 1 5 me: 2	2-16 Def 4 4 5 3 7 3 0 1 5 5 1 38 6-59 3-9	75 ds Tot 8 5 8 3 10 4 0 3 5 6 1 5 3 44 33	PF 2 2 3 3 1 0 0 1 2 1 6 1 % 3%	8 17 4 13 8 2 0 0 6	0 1 4 3 1 1 0 0 2 1	0 2 4 3 2 0 0 0 3 1		Sti 0 1 0 0 1 0 0 1 0 0 1 0 0 3	Mir 12 35 22 26 29 17 27 27
Ker 04 05 25 00 03 01 12 14 22 32 FG 3FG FT Office Vitte	Richards, Nick         f           Right         f           Richards, Nick         f           Kinbards, Nick         f           Konson, Kevinin         g           Joalon, Tolono, D         f           Killeya-Jones, Sacha         g           Gabriel, Wenyen         G           Gabriel, Wenyen         G           Gabriel, Wenyen         G           Tolakis         %           Mistar, 16-37, 42.2%         p           Mistar, 16-13, Garrid, Sharkar, 6-13, 61.5%         S           Mistar, 16-13, 61.5%         S	Total FG-FGJ 3-5 7-12 2-4 5-10 3-12 1-4 0-0 0-2 2-5 3-5 26-59 d half: 1 d half: d half: d half: non, Nat- None.	3-Ptr FG-FGA 0-0 1-3 0-0 1-2 0-1 0-0 0-0 0-0 0-1 1-2 3-9 0-22 45.1 2-5 40.1 7-10 70.1	FT-FTA 2-2 2-5 0-0 2-2 2-6 0-0 0-0 0-0 2-2 5-6 15-23 5% Gan 3% Gan	Ret: Off 4 1 3 0 3 1 0 2 0 1 15 ne: 1	2-16 Def 4 4 5 3 7 3 0 1 5 5 1 38 6-59 3-9	75 ds Tot 8 5 8 3 10 4 0 3 5 6 1 5 3 6 1 5 3 6 5 3 6 5 3 6 5 3 6 5 3 6 5 8 5 8 5 8 5 8 5 8 5 8 5 8 5 8 5 8 5	PF 2 2 3 3 1 0 0 1 2 1 6 1 % 3%	8 17 4 13 8 2 0 0 6 12	0 1 4 3 1 1 1 0 0 2 1 1 3	0 2 4 3 2 0 0 0 3 1 1	0 0 0 0 0 0 0 0 2 2	Sti 0 1 0 0 1 0 0 1 0 8 8	Mir 12 35 22 26 29 17 27 27 27 27 27 27 200

#### **GAME EIGHT #7/7 KENTUCKY 79, HARVARD 70**

	Total FG-FGA	3-Ptr	FT-FTA		ounds		TP		то		-	
** Player	3-12	FG-FGA	3-4	4	Def To		1P 9	A 2	3			Min 26
00 Lewis, Chris r	3-12	0-0	3-4	4		6 3 2 0		2	3	0	1	26
35 Baker, Robert r	2-12	1-7	4-6				0	1	4		0	14
11 Aiken, Bryce g	2-12	0-1	4-6		2	2 1 2 0	9	1	4	0	1	31
20 Bassey, Justin g												
25 Johnson, Corey 9	1-3	1-3	0-0	0		2 4	3	1	0	0	0	16
os Haskett, Rio	1-4	0-2	0-0	1		6 0	2		1	0		21
a) Djuricic, Danilo	3-5	2-3	2-2	4		7 3	10	1	2	2	0	22
Towns, Seth	8-14	6-7	3-4	2		6 4	25	3	1	1	0	28
33 Farley, Reed	2-4	2-4	0-0	0		0 4	6	0	0	0	1	11
4 Welsh, Henry	2-4	0-0	0-0	0		0 2	- 4	1	1	0	0	9
Team Totals	23-62	12-28		112		3 6 21	-	13	15	3	4	200
(entucky 79 e 7-1 0-0	half: 10-	-15 66.7			2-28						R	aboun 3
Player Richards, Nick r Knox, Kevin r Knox, Kevin r Green, Quade g No Green, Quade g Killeya-Jones, Sacha Wynyard, Tai	Total FG-FGA 3-5 7-13 1-2 1-5 7-16 4-4 0-0	3-Ptr FG-FGA 0-0 2-7 0-0 0-2 0-3 0-0 0-0 0-0	% Gan FT-FTA 3-4 4-4 1-2 0-0 5-6 1-2 0-0	Ret Off 2 1 0 1 0 0	22-17 200unds Def To 5 5 4 2 5 2 0	70.6% t PF 7 3 7 2 5 5 2 2 6 2 2 0 0 0	TP 9 20 3 2 19 9 0	1 1 5 2 0 0	TO 0 3 1 2 1 0 0	3 1 0 0 0 2 0	Stl 0 1 0 1 2 0 0	3 Min 20 36 18 30 26 18 2
Player     Player     Richards, Nick r     Knox, Kevin r     Stox, Kevin r     Green, Quade g     Joai Diallo, Hamidou g     Killeya-Jones, Sacha     Wynyard, Tai     Z Gilgeous-Alexander	Total FG-FGA 3-5 7-13 1-2 1-5 7-16 4-4 0-0 2-8	3-Ptr FG-FGA 0-0 2-7 0-0 0-2 0-3 0-0 0-0 0-0 0-2	% Gan FT-FTA 3-4 4-4 1-2 0-0 5-6 1-2 0-0 8-8	Ret Off 2 2 1 0 1 0 1	2-17 5 5 4 2 5 2 0 3	70.6% PF 7 3 7 2 5 5 2 2 6 2 2 0 0 0 4 0	9 20 3 2 19 9 0 12	1 1 5 2 0 0 3	031220000000000000000000000000000000000	3 1 0 0 2 0 1	Stl 0 1 0 1 2 0 0 2	3 Min 20 36 18 30 26 18 28 28
Player     Richards, Nick r     Knox, Kevin r     Washington, PJ r     Washington, PJ r     Garen, Quade 9     Xilleya-Jones, Sacha     Wynyard, Tai     Glapous-Alexander     Gabriel, Wenyen	Total FG-FGA 3-5 7-13 1-2 1-5 7-16 4-4 0-0	3-Ptr FG-FGA 0-0 2-7 0-0 0-2 0-3 0-0 0-0 0-0	% Gan FT-FTA 3-4 4-4 1-2 0-0 5-6 1-2 0-0	Ret Off 2 2 1 0 1 0 1 0 0	2-17 bounds Def To 5 5 4 2 5 2 0 3 2 0 3	70.6% PF 7 3 7 2 5 5 2 2 2 0 0 0 4 0 2 1	9 20 3 2 19 9 0	1 1 5 2 0 0	0312210000	3 1 0 0 0 2 0	Stl 0 1 0 1 2 0 0	3 Min 20 36 18 30 26 18 2
Player     Richards, Nick (     Kick, Kevin (     Kov, Kevin (     Washington, PJ (     Green, Quade (     g) Diallo, Hamidou (     Green, Quade (     g) Diallo, Hamidou (     Green, Quade (     Gre	Total FG-FGA 3-5 7-13 1-2 1-5 7-16 4-4 0-0 2-8 1-3 26-56	3-Ptr FG-FGA 0-0 2-7 0-0 0-2 0-3 0-0 0-0 0-0 0-2 0-0 2-14	FT-FTA 3-4 4-4 1-2 0-0 5-6 1-2 0-0 8-8 3-4 25-30	Ret Off 2 2 1 0 1 0 1 0 1 0 1 0 1 8	22-17 bounds Def To 5 5 4 2 5 2 0 3 2 2 2 1 29 3	70.6% rt PF 7 3 7 2 5 5 2 2 2 0 0 0 4 0 2 1 2 7 15	9 20 3 2 19 9 0 12 5	1 1 5 2 0 0 3	031220000000000000000000000000000000000	3 1 0 0 2 0 1	Sti 0 1 2 0 0 2 3 9	3 Min 20 36 18 20 20 200
Player	Total FG-FGA 3-5 7-13 1-2 1-5 7-16 4-4 0-0 2-8 1-3 26-56 half: 12- half: 13- rt Felder ky-Richar	3-Ptr FG-FGA 0-0 2-7 0-0 0-2 0-0 0-2 0-0 0-2 0-0 2-14 -28 42.9 -5 0.0 -17 76.5 ds, Nick;	FT-FTA           3-4           4-4           1-2           0-0           5-6           1-2           0-0           8-8           3-4           25-30           1%           Gan           %	Ret Off 2 2 2 1 0 1 0 0 0 1 0 0 1 0 0 1 0 0 1 0 0 1 0 0 1 0 0 0 1 0 0 1 0 0 0 1 0	22-17 bounds Def To 5 5 4 2 5 2 0 3 2 1 29 3 86-56	tt PF 7 3 7 2 5 5 2 2 2 0 0 0 4 0 2 1 7 15 7 46.4% 833.3%	9 20 3 2 19 9 0 12 5 79	1 1 1 5 2 0 0 3 0 13	0 3 1 2 1 0 0 2 1 1 10	3 1 0 0 2 0 1 2 9	Sti 0 1 0 2 3 9	3 Min 20 36 18 30 26 18 20 20 200 200
Player	Total FG-FGA 3-5 7-13 1-2 1-5 7-16 4-4 0-0 2-8 1-3 26-56 half: 12 half: 13 rt Felder ky-Richar 2nd To	3-Ptr FG-FGA 0-0 2-7 0-2 0-2 0-2 0-0 0-2 0-0 2-14 -28 42.9 -5 0.0 -17 76.5	FT-FTA           3-4           4-4           1-2           0-0           5-6           1-2           0-0           8-8           3-4           25-30           1%           Gan           %	Ret Off 2 2 2 1 0 1 0 0 0 1 0 0 1 0 0 1 0 0 1 0 0 1 0 0 1 0 0 0 1 0 0 1 0 0 0 1 0	22-17 bounds Def To 5 5 4 2 5 2 0 3 2 2 0 3 2 2 1 29 3 2 5 2 1 29 3 2 5 2 1 2 9 3 2 2 1 2 9 3	70.6% t PF 7 3 7 2 5 5 2 2 2 0 0 0 4 0 2 1 2 7 15 46.4% 14.3%	9 20 3 2 19 9 0 12 5 79	1 1 1 1 5 2 0 0 3 0 1 3	0 3 1 2 1 0 0 2 1	3 1 0 0 0 2 0 1 2 9	Stl 0 1 0 1 2 0 0 2 3 9 1 R	3 Min 20 36 18 30 26 28 20 200 Neadb
or         Richards, Nick         r           os         Knox, Kevin         r           os         Knox, Nevin         r           os         Green, Quade         g           os         Dalalo, Hamidou         g           os         Dalalo, Hamidou         g           os         Naleya-Jones, Sacha         g           12         Gilgeous-Alexander         32           23         Gabrel, Wenyen         Team           Totals         To         2           76%         1st Hair         14-28         50.0%         nd	Total FG-FGA 3-5 7-13 1-2 1-5 7-16 4-4 0-0 2-8 1-3 26-56 half: 12- half: 12- half: 12-	3-Ptr FG-FGA 0-0 2-7 0-0 0-2 0-0 0-0 0-0 0-2 0-0 2-14 -28 42.9 -5 0.0	% Gan FT-FTA 3-4 4-4 1-2 0-0 5-6 1-2 0-0 8-8 3-4 25-30 % Gan	Ret Off 2 2 2 1 0 1 0 0 0 1 0 0 1 0 0 1 0 0 1 0 0 1 0 0 1 0 0 0 1 0 0 1 0 0 0 1 0	22-17 bounds Def To 5 5 4 2 5 2 0 3 2 2 0 3 2 2 1 29 3 2 5 2 1 29 3 2 5 2 1 2 9 3 2 2 1 2 9 3	70.6% t PF 7 3 7 2 5 5 2 2 2 0 0 0 4 0 2 1 2 7 15 46.4% 14.3%	9 20 3 2 19 9 0 12 5	1 1 5 2 0 0 3 0	0 3 1 2 1 0 0 2 1	3 1 0 0 2 0 1 2		tl 0 1 0 2 3 9

## **BOX SCORES**

## **GAME THREE**

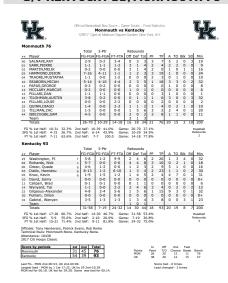
### #4/3 KANSAS 65, #7/4 KENTUCKY 61

Ker	icial Basketball Box Sc ntucky vs Kansas						Stat	isti	cs						
	/14/17 8:30 pm at Unit	ter	d Cente	er Chi	cago, 1	L									
Ke	ntucky 61 • 2-1		Total	3-Ptr			houn								
	Plaver			IFG-FGA	ET-ETA				PF	тр	۸ ا	то	BIL	SH	Min
25	Washington, PJ	r	0-3	0-0	2-2	0	2	2	3	2	3	4	4	0	24
4	Richards, Nick	r	1-4	0-0	0-0	2	7	9	3	2	ő	3	1	ŏ	13
5	Knox, Kevin	r	8-13	3-6	1-2	2	5	7	0	20	0	1	1	2	37
0	Green, Quade	9	2-7	0-2	2-2	0	1	1	1	6	2	0	0	0	21
3	Diallo, Hamidou	q	4-11	0-3	6-7	2	3 5	5	3	14	4	3	0	1	30
1	Killeya-Jones, Sacha		4-6	0-0	0-3	4	5	9	3	8	2	0	3	0	23
14	Wynyard, Tai Gilgeous-Alexander		3-7	0-0	0-0	0	4	4	3	6	3	6	0	3	27
32	Gabriel, Wenven		1-3	0-1	1-2	0	2	2	3	3	0	1	1	1	18
34	Team		1.5	0.1		ŏ	õ	õ				-	-	1	10
_	Totals		23-55	3-13	12-18	10	29	39	20	61	14	18	10	7	200
3FG FT	% 1st Half: 3-7 42.9%	2nc	i half: 4	0-6 0.0 1-8 50.0	% Gar	ne: ne: 1	2-18	23 66	8% 1.1% 1.7%						Deadball ebounds 4,2
	-		Total	3-Ptr FG-FGA			boun		PF	тр			Blk		Min
35	Player Azubuike, Udoka	c	5-5	0-0	3-8	5	3	8	3	13	A 1	10	2	0	34
10	Mykhailiuk, Syi	9	7-18	3-10	0-1	1	2	3	2	17	3	1	õ	1	32
14	Newman, Malik	9	4-14	2-6	2-2	1	8	9	3	12	2	1	0	3	33
2	Vick, Lagerald	9	4-13	1-4	0-0	4	2	6	2	9	5	1	0	3	37
4	Graham, Devonte'	9	3-14	1-6	4-5	2	1	3	2	11	5	5	0	2	39
0	Garrett, Marcus Lightfoot, Mitch		1-3	1-2	0-0	1	2	3	2	3	1	2	0	2	19
44	Lightroot, Mitch Team		0-1	0-0	0-0	4	3	7	1	0	0	0	0	1	6
_	Totals	-	24-68	8-28	9-16	18	21	39	15	65	17	11	2	12	200
EG		200	balf: 11				4-68		396	0.5	17		~		Deadball
3FG	% 1st Half: 4-15 26.7%	2nc	half: 4	-13 30.8 5-9 55.6	% Gar	ne:		28	1.6%						ebounds 2,3
Tech	ials: Joe DeRosa, Roger Ayers, inical fouls: Kentucky-None. Ka ndance: 21684			r											
	re by periods 11s tucky 33 sas 34	3	28 0	otal 61 65			Point UK KU	s	In Paint 24 30	0 T/ 1	0 0 2	2nd thanc 12 20	Fa Bru 1	aak 3	Bench 17 3
Large	FG - UK 2nd-00:08, KU 2nd-02:10 ast lead - UK by 2 2nd-17:52, KU I id for 04:10. KU led for 31:00. Ga	y :								core t ead ch				s.	

#### GAME SIX **#8/8 KENTUCKY 86, FORT WAYNE 67**

22 01	t Wayne 67 • 3-2, 0- Player Taylor, Xzavier		Total												
22 01				3-Ptr		Rat	hound								
22 01			EG-EGA	FG-FGA	ET-ETA		Def 1		PF	TP	۵	то	BIL	Sti	Min
11		6	1-5	0-1	3-4	2	0	2	3	5	1	2	0	1	25
	Scott, Bryson	a	7-16	1-6	3-6	ô	2	2	1	18	2	2	õ	1	33
16	Levitch. Jax	9	1-4	1-4	0-0	ő	â	4	1	3	ô	1	0	ô	28
	Harrell, Kason	a	4-12	4-11	0-0	1	0	1	4	12	1	Ô	ő	2	26
	Konchar, John	9	7-13	5-9	0-2	1	5	6	3	19	6	3	ŏ	3	36
	Carl. Dylan		2-3	0-0	1-2	2	0	2	4	5	0	1	0	0	9
	King, Jordon		1-3	0-2	0-0	ô	1	1	2	2	1	ô	ŏ	1	10
	Weir, Matt		1-4	1-4	0-0	0	1	1	1	3	2	1	0	Ô	25
	Benford, Cameron		0-0	0-0	0-0	ő	1	1	î	ő	ô	ô	ŏ	ő	7
	Stevens, Jairus		0-0	0-0	0-0	ő	Ô	ô	Ô	ŏ	ő	0	ő	ő	1
	Team		- 0	- 0	- 0	1	0	1		- °	0	0	-		
	Totals		24-60	12-37	7-14	7		21	20	67	13	10	0	8	200
	Player		Total EG-EGA	3-Ptr FG-FGA	ET-ETA		ound Def 1		PF	тр	A	то	BIK	Sti	Min
	Richards, Nick	1	9-10	0-0	7-7	5		15	4	25	A 1	10	2	0	26
	Knox, Kevin	f	4-10	1-3	2-2	0	2	2	1	11	3	1	0	0	35
	Washington, PJ		2-5	0-1	3-8	1	2	3	1	7	0	0	0	õ	25
	Green, Ouade	a	5-6	1-1	0-0	2	2	4	1	11	5	3	ō	ō	22
33	Diallo, Hamidou	g	3-7	2-3	0-0	0	-4	4	4	8	3	2	0	1	28
1	Killeya-Jones, Sacha		2-4	0-0	0-0	1	2	3	2	4	0	1	1	0	10
10	David, Jonny		0-0	0-0	0-0	0	0	0	0	0	0	0	0	0	1
12	Calipari, Brad		0-1	0-1	0-0	0	0	0	0	0	0	1	0	0	3
	Wynyard, Tai		0-0	0-0	0-0	0	0	0	1	0	0	1	0	0	- 4
	Gilgeous-Alexander		5-8	0-0	1-2	1	2	3	3	11	- 4	2	0	4	26
	Pulliam, Dillon		0-0	0-0	0-0	0	0	0	0	0	0	0	0	0	1
	Gabriel, Wenyen		3-4	1-2	2-5	2	8	10	1	9	1	-4	0	1	19
	Team					0		0					3	_	
	Totals		33-55	5-11	15-24	12	32	44	18	86	1/	16	3	6	200
	% 1st Half: 19-27 70.4% % 1st Half: 3-7 47.9%		half: 14				3-55								ebourn
				-4 50.0			5-11							R	4.3
3FG	% 1st Half: 4-4 100.0														
3FG FT															
3FG FT Offici	als: Mike Nance, Rob Rorke			0.00											
3FG FT Offici				one.											
3FG FT Offici Techi Atten	als: Mike Nance, Rob Rorke nical fouls: Fort Wayne-Non	e. Ke	2nd Te	one. otal 57			Dainta		In Paint	0		2nd	Fa		Bench

#### GAME NINE **#8/7 KENTUCKY 93, MONMOUTH 76**



#### @KentuckvMBB

## GAME 10

#### **#8/5 KENTUCKY 93, RV/RV VIRGINIA TECH 86**

Vir	ginia Tech 86 • 9-2,0-0	D	Total	3-Ptr		Pe	bound	10							
	Player				FT-FTA		Def 1		PF	TP	A	то	Blk	Sti	Min
24	Blackshear, Kerry	f	7-11	1-2	3-4	1	4	5	5	18	2	4	0	0	22
04	Alexander-Walker, N	9	3-6	0-1	0-0	1	3	4	2	6	2	4	0	0	26
05		q	6-13	2-5	5-6	2	3	5	4	19	9	3	0	1	38
10		9	5-10	2-6	0-0	0	1	1	2	12	1	2	1	1	38
13		q	7-10	5-7	1-1	0	1	1	2	20	0	2	0	0	34
01	Jackson, Tyrie		0-0	0-0	0-0	0	0	0	1	0	0	0	0	0	1
11 15	Wilson, Devin Clarke, Chris		1-1 3-4	0-0	0-0	0		11	4	9	0	2	0	1	10
15	Team		3-4	0-1	2-0	1	10	11	-4	9	**	2	U	- 1	21
	Totals		32-55	10-22	12-17	6		30	22	86	18	19	1	3	200
									2%	001	10		-		head
			i half: 14 i half: 3-				32-55 10-22								2eadb ehour
			half: 8				12-17								2,1
ке	ntucky 93 • 9-1, 0-0														
			Total	3-Ptr	FT-FTA		bound				i .	то		sul	
**	Player	_					Def 1		PF	TP	A				Mit
04	Richards, Nick	f	3-5	0-0	2-4	3	3	6	2	8 21	1	1	3	0	21
25	Knox, Kevin Washington, PJ	f	4-10	1-2	2-4	2	3	5	1	11	- 4	2	1	1	33
25 03	Diallo, Hamidou	9	7-16	4-7	2-4	2	3	5	2	20	2	3	0	3	34
22	Gilgeous-Alexander	9	3-5	1-1	2-2	ō	ő	ő	3	9	1	ő	õ	2	21
00	Green, Ouade	Ť.	6-12	2-5	3-4	1	0	1	1	17	5	1	0	0	27
01	Killeya-Jones, Sacha		0-0	0-0	0-0	0	1	1	2	0	Õ	0	õ	ō	- 2
32	Gabriel, Wenyen		3-5	1-2	0-0	3	6	9	3	7	0	2	0	1	21
	Team					1	0	1							
	Totals		33-68	11-22	16-24	14	19	33	16	93	18	11	4	8	200
				-33 51.5					.5%						Deadb
			half: 4	-9 44.4 -20 70.0			11-22							R	ebour 4,1
	76 ISCHall. 2-4 30.0% 2	2110	111011. 14	-20 70.0	ing Gali	ne	10-24	00	.7.70						.,-
	cials: Tony Greene, Don Daily, J														
	nical fouls: Virginia Tech-None. ndance: 22690	. к	entucky-P	ione.											
	re by periods 1s			otal 86			Points		In Paint	0 T/		2nd banc	Fa Bro		Benr
				33			VT	-	44	1	3	12	5		11
кеп	tucky 41	1	52 3	13			UK		34	3	6	18	e	·	24
ast	FG - VT 2nd-00:11, UK 2nd-00:50.									core t					
	est lead - VT by 8 1st-01:08, UK by id for 15:32, UK led for 19:43, Gan								ь	ad ch	ange	d - 11	time.	s.	
	a for 15.52. Or we for 15.45. Can		1143 0100 1	01 04.43.											

~~	orgia 61 • 9-3, 0-1 SEC	~	Total	3-Ptr		Pat	bnuoc								
	Player				FT-FTA				PF	TP	۵	то	Blk	SH	Mir
01	Maten, Yante	1	5-15	1-4	6-8	5		12	3	17	2	10	1	0	36
13	Wilridge, E'Torrion	f	0-1	0-1	0-0	0	0	0	0	0	1	1	0	ō	1
20	Hammonds, Ravshaun	f	5-7	0-1	2-5	3	2	5	3	12	1	1	0	0	3
34	Ogbeide, Derek	f	6-7	0-0	1-3	3	3	6	4	13	0	4	0	ŏ	21
34	Jackson II. William		2-6	1-5	0-0	1	1	2	5	5	1	0	1	0	2
	Harris, Jordan	9	1-4	0-2	0-0	Ô	3	3	3	2	2	2	0	ō	2
02			2-4	0-2	1-1	0	2			2	2	2	1	1	1
03	Parker, Juwan	_	2-4			0	2	2	2	4	3	2	1	1	1
04	Crump, Tyree			0-6	2-2										
10	Hightower, Teshaun		0-2	0-2	0-0	0	0	0	2	0	0	1	0	1	
32	Edwards, Mike		0-1	0-0	1-2	0	3	3	0	1	0	0	0	0	10
33	Claxton, Nicolas	_	1-2	0-0	0-0	1	0	1	1	2	0	0	0	0	
_	Team Totals	_	23-58	2-21	13-21	1	24 3	2 38	26	61	10	2	3	2	20
FI		2nd		-16 62.5			2-21 3-21	61	.5%						abou
FT Ke	% 1st Half: 3-5 60.0% ntucky 66 • 11-2, 1-0	2nd	l half: 10 C Total	-16 62.5 3-Ptr	% Gan	ne: 1 ne: 1 Ret	2-21 13-21	9 61	.5% .9%	тр		то	Bik		2,2
FI	% 1st Half: 3-5 60.0% ntucky 66 • 11-2, 1-0 ! Player	2nd	l half: 10 C Total	-16 62.5 3-Ptr		ne: 1 ne: 1 Ret	2-21 13-21	9. 61. Is	.5% .9%	TP	A	<u>TO</u>	Blk	Stl	2,2 Mi
FT Ke ##	% 1st Half: 3-5 60.0% ntucky 66 • 11-2, 1-0 ! Player Richards, Nick	2nd SE	Total	-16 62.5 3-Ptr FG-FGA	% Gan	ne: 1 ne: 1 Ret Off	2-21 13-21 bound <u>Def T</u> 0	9 61 5 61	.5% .9% PF 2	0	0		0	sti 0	abou 2,2 Mi
FT Ke	% 1st Half: 3-5 60.0% ntucky 66 • 11-2, 1-0 9 Player Richards, Nick Knox, Kevin	2nd SE	Total FG-FGA	-16 62.5 3-Ptr FG-FGA 0-0	% Gan FT-FTA 0-0	ne: 1 ne: 1 Ret Off	2-21 13-21 bound Def T	9 61 5 0 4	.5% .9% PF 2 3			1		Sti 0	Albou 2,2 Mii 21
FT Ke 04 05 25	% Ist Half: 3-5 60.0% ntucky 66 • 11-2, 1-0 Player Richards, Nick Knox, Kevin Washington, PJ	2nd SE	Total FG-FGA 0-1 2-10 2-5	-16 62.5 3-Ptr FG-FGA 0-0 1-4	% Gan FT-FTA 0-0 2-3	Ret Off 1	2-21 3-21 Def T 0 3 1	9 61 5 61	.5% .9% PF 2 3 5	0 7 7	0	1 1 0	0	sti 0 1	Min 2,2 Min 21
FT Ke 04 05	% 1st Half: 3-5 60.0% ntucky 66 • 11-2, 1-0 9 Player Richards, Nick Knox, Kevin	2nd 5E	Total FG-FGA 0-1 2-10	-16 62.5 3-Ptr FG-FGA 0-0 1-4 0-1	FT-FTA 0-0 2-3 3-6	Ret Off 0 1	2-21 3-21 50und Def T 0 3 1 3	9 61 5 1 0 4 2	.5% .9% PF 2 3	0	031	1	0 0 2	Sti 0	Mi 2,2 Mi 21 1! 2!
64 05 25 00	% 1st Half: 3-5 60.0% ntucky 66 • 11-2, 1-0 ! Player Richards, Nick Knox, Kevin Washington, PJ Green, Quade Diallo, Hamidou	2nd SE	Total FG-FGA 0-1 2-10 2-5 4-10	-16 62.5 3-Ptr FG-FGA 0-0 1-4 0-1 1-4	FT-FTA 0-0 2-3 3-6 6-8	Ret Off 0 1 1	2-21 3-21 50und Def T 0 3 1 3	9. 61. 5. 0 4 2 4 10	.5% .9% PF 2 3 5 2	0 7 7 15	031	1 1 0 2	0 0 2 0	9 Sti 0 1 1 0	Mii 2,2 Mii 21 1! 2! 3:
FT Ke 04 05 25 00 03	% 1st Half: 3-5 60.0% ntucky 66 • 11-2, 1-0 ! Player Richards, Nick Knox, Kevin Washington, PJ Green, Quade	2nd 5E	C Total FG-FGA 0-1 2-10 2-5 4-10 3-8	-16 62.5 3-Ptr FG-FGA 0-0 1-4 0-1 1-4 0-1	FT-FTA 0-0 2-3 3-6 6-8 4-8	Ret Off 0 1 1 3	2-21 13-21 cound Def T 0 3 1 3 7	9. 61. 5. 0 4 2 4	.5% .9% PF 2 3 5 2 3	0 7 7 15 10	0 3 1 1 0	1 1 0 2 0	0 2 0 0	sti 0 1 1 0	Mii 2,2 Mii 21 1 21 21 21 21 21 21 21 21 21 21 21 2
FT 64 04 05 25 00 03 01	% 1st Half: 3-5 60.0% ntucky 66 • 11-2, 1-0 Player Richards, Nick Knox, Kevin Washington, PJ Green, Quade Diallo, Hamidou Killeya-Jones, Sacha	2nd 5E	C Total FG-FGA 0-1 2-10 2-5 4-10 3-8 0-1	-16 62.5 3-Ptr FG-FGA 0-0 1-4 0-1 1-4 0-1 0-0	FT-FTA 0-0 2-3 3-6 6-8 4-8 0-0	Ret Off 0 1 1 3 1	2-21 13-21 bound Def T 0 3 1 3 1 3 7 1	9. 61. 5. 0 4 2 4 10 2	PF 2 3 5 2 3 3 3	0 7 15 10 0	0 3 1 1 0 1	1 0 2 0 1	0 2 0 0 1	sti 0 1 1 0 1 0	Mii 2,2 Mii 21 1 21 21 3 2
FI Ke 04 05 25 00 03 01 14	% lat Hair: 3-5 60.0% ntucky 66 • 11-2, 1-0 : Player Richards, Nick Knox, Kevin Washington, PJ Green, Quade Diallo, Hamidou Killeya-Jones, Sacha Wynyard, Tai	2nd 5E	C Total FG-FGA 0-1 2-5 4-10 3-8 0-1 0-1	-16 62.5 3-Ptr <u>FG-FGA</u> 0-0 1-4 0-1 1-4 0-1 0-0 0-0 0-0	FT-FTA 0-0 2-3 3-6 6-8 4-8 0-0 0-0	Ret Off 1 1 1 3 1 1	2-21 3-21 bound Def T 0 3 1 3 7 1 0 2	9. 61. 5. 61. 61. 61. 61. 61. 61. 61. 61. 61. 61	PF 2 3 5 2 3 1 1	0 7 15 10 0	0 3 1 1 0 1 0	1 0 2 0 1	0 2 0 0 1	sti 0 1 1 0 1 0	2,2 Mii 21 1 21 3 3 2
FI Ke 04 05 25 00 03 01 14 22	% Lst Hair: 3-5 60.0% httucky 66 • 11-2, 1-0 1 Player Richards, Nick Knox, Kevin Washington, PJ Griello, Audio Galeno, Quade Gabriel, Wenyen	2nd 5E	Total FG-FGA 0-1 2-10 2-5 4-10 3-8 0-1 0-1 4-9	-16 62.5 3-Ptr FG-FGA 0-0 1-4 0-1 1-4 0-1 1-4 0-1 0-0 0-0 1-1	FT-FTA 0-0 2-3 3-6 6-8 4-8 0-0 0-0 12-13	Ret Off 0 1 1 3 1 3 3	2-21 3-21 bound Def T 0 3 1 3 7 1 0 2	9. 61. 5. 61. 0. 4. 2. 4. 10. 2. 1. 5.	.5% .9% PF 2 3 5 2 3 1 0	0 7 15 10 0 21	0 3 1 1 0 1 0 4	1 0 2 0 1 0	0 2 0 0 1 0 2	sti 0 1 0 1 0 1 3	Mii 2,2 Mii 2! 3 2 3 2 3
FT Ke 04 05 25 00 03 01 14 22 32	% Lit Halt: 3-5 60.0% htucky 66 + 11-2, 1-0 1 Player Richards, Nick Knox, Kevin Washinqton, PJ Green, Quade Diallo, Hamidou Killeya-Jones, Sacha Wynyard, Tai Gilgeous-Alexander Gabriel, Wenyen Team Team	2nd 5E	Total FG-FGA 0-1 2-10 2-5 4-10 3-8 0-1 0-1 4-9	-16 62.5 3-Ptr FG-FGA 0-0 1-4 0-1 1-4 0-1 1-4 0-1 0-0 0-0 1-1	FT-FTA 0-0 2-3 3-6 6-8 4-8 0-0 0-0 12-13	Ret Off 0 1 1 3 1 3 3 3	2-21 3-21 sound Def T 0 3 1 3 7 1 0 2 7 1 3 7 1 0 2 7 1 3	9. 61. 5 10 4 2 4 10 2 1 5 10	.5% .9% PF 2 3 5 2 3 1 0	0 7 15 10 0 21	0 3 1 1 0 1 0 4 0	1 0 2 0 1 0	0 2 0 0 1 0 2	sti 0 1 0 1 0 1 3	M 2,: 1 2 3 2 3 3 3
FI 64 04 05 25 00 03 01 14 22 32 FG 3FG FI Dffic Tech	** Lit Hait: 3-5 60.0% http://doi.org/10.1000/ http://doi.org/10.1000/ Richards, Nick Knox, Kevin Washington, PJ Geneen, Quade Olifeoy, Hames, Sacha Gilgeous-Alexander Gabriel, Wenyen Team Team Team (% Lit Hait: 6-20 20.7%) % Lit Hait: 6-20 20.7% %	2nd 5E <sup>0</sup> f f f g g g 2nd 2nd 2nd 2nd 2nd	half: 10 C Total <u>FG-FGA</u> 0-1 2-10 2-5 4-10 3-8 0-1 0-1 4-10 3-8 0-1 0-1 4-10 3-8 0-1 1-54 half: 11 half: 4 half: 14 half: 4 half: 14 half: 14 half: 15 17 17 17 17 17 17 17 17 17 17	-16 62.5 3-Ptr FG-FGA 0-0 1-4 0-1 1-4 0-1 1-4 0-1 1-4 0-1 1-4 0-1 1-4 0-1 1-4 0-1 1-4 0-1 1-4 0-1 2-5 5-16 -25 44.0 -8 50.0	FT-FTA           0-0           2-3           3-6           6-8           0-0           12-13           0-0           12-13           0-0           27-38           % Gan           % Gan           % Gan	Ret Off 0 1 1 3 1 1 3 3 1 1 5 ne: 1	2-21 3-21 bound Def T 0 3 1 3 7 1 0 2 7 1 0 2 7 1 0 2 7 1 0 2 7 1 0 2 7 1 0 2 7 1 0 2 1 0 1 1 0 1 1 1 1 1 1 1 1 1 1 1 1 1	9 61 5 0 4 2 4 10 2 1 5 10 4 2 31 31	5% .9% PF 2 3 5 2 3 3 1 0 4 23 .5% .3%	0 7 15 10 0 21 6	0 3 1 1 0 1 0 4 0	1 0 2 0 1 0 1 3	0 2 0 1 0 2 1	5ti 0 1 1 0 1 3 1 8	Mi 2,1 2 1 2 3 2 3 3 3 3
FI 64 04 05 25 00 03 01 14 22 32 FG 3FG FI Dffic Atte	1% Let Hart 3-5 60.0% https://doi.org/10.0000/ Payer Richards, Nick Krobs, Kevin Krobs, Kevin Green, Quade Diallo, Hamidou Diallo, Hamidou Diallo, Hamidou Diallo, Hamidou Diallo, Hamidou Cabriel, Wenyen Team Totals (% Let Haft 6-29 20.7%) % List Haft 6-29 20.7% % List Haft 13-15 86.7% % List Haft 13-15 86.7% % List Haft 13-15 86.7%	2nd SE f f f g g g 2nd 2nd 2nd 2nd 2nd 2nd	half: 10 C Total FG-FGA 0-1 2-10 2-5 4-10 2-5 4-10 0-1 0-1 4-9 2-9 17-54 half: 11 half: 4 half: 14 on, Ron G cky-None	-16 62.5 3-Ptr FG-FGA 0-0 1-4 0-1 1-4 0-1 1-4 0-1 1-4 0-1 1-4 0-1 1-4 0-1 1-4 0-1 1-4 0-1 1-4 0-1 2-5 5-16 -25 44.0 -8 50.0	FT-FTA           0-0           2-3           3-6           6-8           0-0           12-13           0-0           12-13           0-0           27-38           % Gan           % Gan           % Gan	Ret Off 0 1 1 3 1 1 3 3 1 1 5 ne: 1	2-21 3-21 bound Def T 0 3 1 1 0 2 7 1 0 2 7 1 0 2 7 1 1 0 2 7 1 1 0 2 7 1 1 0 2 7 4 5-76 1 1 0 2 7 4 1 1 1 1 1 1 1 1 1 1 1 1 1	9.61 61 61 61 61 61 61 61 61 61	PF 2 3 5 2 3 3 1 0 4 223 5% 5% 5% 1%	0 7 7 15 10 0 21 6 66	0 3 1 1 0 1 0 4 0 10	1 0 2 0 1 0 1 3 9 9	0 2 0 0 1 0 2 1 6	8 Sti 0 1 1 0 1 1 1 3 1 8 8 8 8 8 8 8 8 8 8 8 8 8	Mi 2,3 2 1 2 3 2 2 3 3 2 0 0 20 0 20 0 20 0 2
FI 64 05 25 00 03 01 14 22 32 FG 3FG FI Offic Atte Sco	1% Let Hart 3-5 60.0% https://doi.org/10.0000/ Payer Richards, Nick Krobs, Kevin Krobs, Kevin Green, Quade Diallo, Hamidou Diallo, Hamidou Diallo, Hamidou Diallo, Hamidou Diallo, Hamidou Cabriel, Wenyen Team Totals (% Let Haft 6-29 20.7%) % List Haft 6-29 20.7% % List Haft 13-15 86.7% % List Haft 13-15 86.7% % List Haft 13-15 86.7%	2nd SE f f f g g 2nd 2nd 2nd 2nd 2nd 2nd st	half: 10 C Total FG-FGA 0-1 2-5 4-10 3-8 0-1 0-1 4-9 2-9 17-54 half: 11 half: 14 half: 14 half: 14 half: 14 half: 14 half: 14	-16 62.5 3-Ptr FG-FGA 0-0 1-4 0-1 1-4 0-1 1-4 0-0 0-0 1-1 2-5 5-16 -25 44.0 -8 50.0 -23 60.5 Toover	FT-FTA           0-0           2-3           3-6           6-8           0-0           12-13           0-0           12-13           0-0           27-38           % Gan           % Gan           % Gan	Ret Off 0 1 1 3 1 1 3 3 1 1 5 ne: 1	2-21 3-21 bound Def T 0 3 1 3 7 1 0 2 7 1 0 2 7 1 0 2 7 1 0 2 7 1 0 2 7 1 0 2 7 1 0 1 1 1 0 1 1 1 1 1 1 1 1 1 1 1 1 1	9.61 61 61 61 61 61 61 61 61 61	PF 2 3 5 2 3 3 1 0 4 23 5% 3% 1%	0 7 7 15 10 0 21 6 66	0 3 1 0 1 0 4 0 10	1 0 2 0 1 0 1 3 9 9	0 2 0 1 0 2 1 6	8 Sti 0 1 1 0 1 1 0 1 1 0 1 1 8 8 8 8 8 8 8 8 8 8 8 8 8	Mi 2,3 2 2 3 2 2 3 3 20 20

#### **GAME 16** #21/20 KENTUCKY 74, RV/RV TEXAS A&M 73

Official Basketball Box	Score Game Totals Final Statistics
Texas A&M vs Kentuck	y Rupp Arena - Lexington, KY
01/05/18/.00 pm at P	tupp Arena - Lexington, Kr
Texas A&M 73 • 11-5,	0-4

	Kas Adim 75 • 11-5, 0-4	Total	3-Ptr		Ret	oun	ds							
	Player		A FG-FGA	ET-ETA				PF	TP	A	то	BIK	Stil	Min
01	Hogg, DJ			0-1	1	3	4	2	9	3	2	1	1	35
10	Trocha-Morelos, Tonny		0-0	1-2	Ô	1	1	4	1	2	1	2	Ô	17
34	Davis, Tyler			4-4	2	3	5	4	21	2	3	õ	ŏ	30
03	Gilder, Admon			3-4	Ô	1	1	3	14	1	2	Ő	ŏ	35
04	Caldwell, JJ		1-2	1-2	ŏ	î	î	3	4	6	ĩ	1	2	26
00	Chandler, Jay Jay	0-0	0-0	0-0	0	0	0	2	0	0	0	0	ō	2
02	Starks, TJ	3-7	1-3	3-5	1	1	2	2	10	0	0	1	0	15
02	Flagg, Savion	1-1	0-0	0-0	0	2	2	1	2	0	1	0	0	15
15	Jasev, Isiah	0-0	0-0	0-0	l ö	2	2	0	2	0	0	0	0	15
15 44		5-7	0-0	2-6	4	4	8	4	12	0	2	0	1	22
44	Team	5-/	0-1	2-0	2	4	3	-4	12	U	2	U	- 1	22
-	Totals	26-52	2 7-21	14-24	10	17	27	25	70	14	12	5	- 1	200
	TOLAIS	20-54	2 7-21	14-24	110	1/	27	25	10	1.4	12	2	- 41	200
		d half:			ne: 2									Deadba
		d half:	3-10 30.0		ne: 1			.3%					R	eboun 4.1
E	% 1st Half: 7-10 70.0% 2r	id nair:	7-14 50.0	m Gar	ne: 1	.4-24	58	1.3%						-,.
K.a	ntucky 74 • 13-3, 3-1													
ne	nucky / 4 + 15 5, 5 1	Total	3-Ptr		Dak	oun								
	PI		A FG-FGA					PE	тр	A	то	0	Stil	Min
**	Player		0-0		0	4	4	2	2	0		0		16
04	Richards, Nick			2-2							1		1	
05	Knox, Kevin		2-2	3-4	0	2	2	2	15	0	4	0	0	25
25	Washington, PJ			5-10	1	3	4	4	16	3	0	0	2	34
03	Diallo, Hamidou		0-2	6-9					18	2				
22	Gilgeous-Alexander			4-6	1	6	7	1	16	5	3	2	1	39
01	Killeya-Jones, Sacha	1-2	0-1	2-3	3		5		4		0	0		19
12	Calipari, Brad	0-1	0-1	0-0	0	0	0	0	0	0	0	0	0	3
32		1-5	1-4	0-0	0	3	3	4	3	0	3	0	1	32
_	Team				2	0	2				1			
	Totals	24-43	3 4-12	22-34	7	21	28	18	74	10	12	2	5	200
FC	i % 1st Half: 11-23 47.8% 2r	d half:	13-20 65 0	1% Gar	ne: 7	4-43	5	8%						hardha
		d half:	0-2 0.0		ne:			1.3%						eboun
FT	% 1st Half: 11-14 78.6% 2r	id half: 3	11-20 55.0	9% Gar	ne: 2	2-34	64	.7%						6,1
unitio Teach	tals: Doug Shows, Chuck Jones, Inical fouls: Texas A&M-None, Ke	ntucky-P	lone											
	ndance: 22643													
			Total			Poin		In	0	ff .	2nd		ist	
	as A&M 35	38	73			Poin		Paint 30	T/		Chance 11		aak 1	Bench 24
			74											
	tucky 37	37	74			UK		32	1	6	11		в	7
Кеп		1	74			UK							В	7
Ken ast	tucky 37 FG - TAMU 2nd-00:04, UK 2nd-00:5 est lead - TAMU by 6 2nd-08:43, UK	8.				UK		s	core t	ied -	11 14 tim id + 12	ws.	-	7

#### GAME 11 UCLA 83, #7/6 KENTUCKY 75

υυ	LA 83 • 9-3														
			Total	3-Ptr		Ret	oun	ds .							
••	Player		FG-FGA	FG-FGA	FT-FTA	Off	Def	Tot	PF	TP	A	то	Blk	Stl	Min
14	Goloman, Gyorgy	ſ	1-2	0-0	0-0	2	5	7	4	2	2	0	2	2	25
40	Welsh, Thomas	с	5-11	3-6	0-0	2	9	11	4	13	1	2	0	3	35
03	Holiday, Aaron	9	7-14	2-6	4-4	1	2	3	2	20	8	7	0	2	36
13	Wilkes, Kris	9	7-15	3-9	3-4	2	3	5	1	20	1	1	0	1	35
23	Ali, Prince	9	4-7	2-2	2-3	1	2	3	1	12	0	2	0	1	20
00	Olesinski, Alex		0-2	0-1	2-2	3	1	4	2	2	0	0	0	2	18
04	Hands, Jaylen		5-10	2-6	2-2	0	2	2	0	14	2	1	0	1	24
05	Smith, Chris		0-0	0-0	0-0	0	0	0	0	0	0	1	0	0	5
34	Okwarabizie, Ikenna		0-0	0-0	0-0	0	1	1	0	0	0	0	0	0	2
	Team					0	1	1							
	Totals		29-61	12-30	13-15	11	26	37	14	83	14	14	2	12	200
F	5 % 1st Half: 6-16 37.5% 7 % 1st Half: 1-2 50.0% ntucky 75 • 9-2		half: 6 half: 12	-13 92.3		ne: 1 ne: 1	3-15	86						R	eboun 2
			Total	3-Ptr			oun								
	Player				FT-FTA				PF	TP		TO		Stl	Min
04	Richards, Nick	f	3-5	0-0	1-2	1	5	6	1	7	2	2	1	0	26
05	Knox, Kevin	f	6-12	2-5	1-2	0	5	5	- 4	15	3	- 4	0	2	35
25	Washington, PJ	f	3-8	0-1	3-3	3	1	-4	0	9	1	0	1	1	27
00	Green, Quade	9	1-7	0-4	0-0	0	0	0	0	2	2	3	0	0	20
03	Diallo, Hamidou	9	7-18	1-5	3-5	0	4	4	3	18	1	2	0	0	29
01	Killeya-Jones, Sacha		0-1	0-0	2-2	2	1	3	3	2	0	0	0	2	6
22	Gilgeous-Alexander		3-7	0-2	0-0	1	2	3	2	6	5	1	0	1	31
32	Gabriel, Wenyen		6-10	3-4	1-2	6	0	6	3	16	0	1	1	2	26
	Team	_	00.50	6.04		3	2	5		-		1			000
	Totals		29-68	6-21	11-16	16	20	36	16	75	14	14	3	8	200
3FC FT	5 % 1st Half: 16-41 39.0% 5 % 1st Half: 2-10 20.0% 7 % 1st Half: 5-6 83.3% clabs: Verne Harris, Doug Shov	2ni 2ni 15, 1		11 36.4	% Gan	ne: 2 ne: 1 ne: 1	5-21	28	.6%						beadba eboun 2,1
BS	nnical fouls: UCLA-None. Kenti ndance: 8119 Sports Classic, Game 2 re by periods			otal					In	a		2nd	Fa		
UCI Ker		89 89		33 75			Poin UCLJ UK		Paint 22 36	T) 1 2	7	20 10	8 Bre 1 1	4	Bench 16 24
arg	FG - UCLA 2nd-00:33, UK 2nd-00 est lead - UCLA by 12 2nd-07:33, A led for 28:23. UK led for 08:41.	UK			i.						ied - : hange				

## 17/14 KENTUCKY 74, LSU 7

Kentucky 74 • 12-2 (2-0) Total 3-Ptr Rebounds															
		÷.	Total	3-Ptr											
	Player	F			FT-FTA					TP			Blk		
4		r	1-2	0-0	0-0	0	1	1	1	2	0	0	0	0	1
s		r	7-12	2-3	0-0	2	9	11	1	16	1	2	0	0	3
5	Washington, PJ	r	8-11	0-1	2-4	3	3	6	3	18	2	1	2	0	3
0	Green, Quade	1	3-6	0-1	1-2	0	3	3	0	7	2	3	0	0	3
3	Diallo, Hamidou	1	3-8	1-2	0-0	1	1	2	1	7	0	- 4	0	1	2
1	Killeya-Jones, Sacha		1-3	0-0	0-2	2	3	5	0	2	3	1	0	0	1
2	Gilgeous-Alexander		7-16	1-2	3-3	0	2	2	1	18	4	3	1	2	3
2	Gabriel, Wenyen		1-3	1-3	1-2	1	3	4	3	- 4	1	0	0	3	2
	Team					1	0	1							
	Totals	Т	31-61	5-12	7-13	10	25	35	10	74	13	14	3	6	20
Iofalis         [31-51]         5-12         [7-13]         [10         25         53         [10         74         15         14         3         6         [J00]           F6% is tHalf:         14-28         50.0%         27d         Inhif:         15:78.5%         Game: 15:12         41.7%         Databall         277         Stack%         Game: 5:12         41.7%         Stack%         Game: 5:1															ebou
LSU 71 • 9-4 (0-1)															
s	0 /1 • 9-4 (0-1)		Total	3-Ptr		Rel	hour								
	Player	F			FT-FTA			ds Tot	PF	TP	А	то	Blk	Sti	м
,	,				FT-FTA 0-0				3	TP 24	A 2	<u>то</u> 2	Blk 2	Sti 1	Mi 3
,	Player	r	G-FGA	FG-FGA		Off	Def	Tot			2	2			3
, 1	Player Duop Reath	r	G-FGA 11-17	FG-FGA 2-3	0-0	Off 4	Def 7	Tot 11	3	24 13 18	2	2 2 2	2 2 1	1 0 2	
¢	Player Duop Reath Aaron Epps	r r	G-FGA 11-17 6-11	FG-FGA 2-3 1-5	0-0	Off 4 2	Def 7 1 10 1	Tot 11 3 11 1	3 2 0 1	24 13 18 5	2 1 3 3	2 2 2 1	2 2 1 0	1 0 2 2	3
# 1 3 4	Player Duop Reath Aaron Epps Tremont Waters	r r a	G-FGA 11-17 6-11 6-13	FG-FGA 2-3 1-5 2-9	0-0 0-0 4-4	0ff 4 2 1	Def 7 1	Tot 11 3 11 1 1	3 2 0 1	24 13 18 5	2 1 3 3 0	2 2 2 1 0	2 2 1	1 2 2 0	3 2 3 3
s 1 3 4 5 0	Player Duop Reath Aaron Epps Tremont Waters Skylar Mays	r r a	G-FGA 11-17 6-11 6-13 2-11	FG-FGA 2-3 1-5 2-9 1-1	0-0 0-0 4-4 0-0	0ff 4 2 1 0	Def 7 1 10 1	Tot 11 3 11 1	3 2 0 1	24 13 18 5	2 1 3 3	2 2 2 1	2 2 1 0	1 0 2 2	3
	Player Duop Reath Aaron Epps Tremont Waters Skylar Mays Daryl Edwards	r r a	FG-FGA 11-17 6-11 6-13 2-11 0-1	FG-FGA 2-3 1-5 2-9 1-1 0-0	0-0 0-0 4-4 0-0 0-0	Off 4 2 1 0 0	Def 7 10 10 1	Tot 11 3 11 1 1	3 2 0 1	24 13 18 5	2 1 3 3 0	2 2 2 1 0	2 2 1 0 0	1 2 2 0	2 3 3 1

44 Wayde Sims Team Totals 
 FG %
 1st Half:
 15-32
 46.9%
 2nd half:
 14-33
 42.4%
 Game:
 29-65
 44.6%

 3FG %
 1st Half:
 5-11
 45.5%
 2nd half:
 1-13
 7.7%
 Game:
 6-24
 25.0%

 FT %
 1st Half:
 1-2
 3.0%
 2nd half:
 6-7
 8.7%
 Game:
 7-9
 7.8%
 Officials: Terry Oglesby, Byron Jarrett, Kipp Kissinger Technical fouls: Kentucky-None. LSU-None. Attendance: 11952 
 Attendance:
 13732

 Score by periods
 1st
 2nd
 Total

 Kentucky
 31
 43
 74

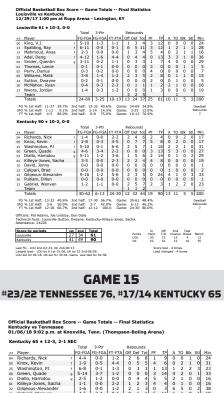
 LSU
 36
 35
 71
 In Off 2nd Fast Points Paint T/O Chance Break Bench UK 46 12 8 2 24 LSU 44 9 12 2 11 Last FG - UK 2nd-01:16, LSU 2nd-00:23. Largest lead - UK by 7 1st-17:47, LSU by 7 2nd-19:39. I K led for 25:18. LSU led for 12:04. Game was tied for 02:32. Score tied - 5 times. Lead changed - 12 times.

#### GAME 17 **KENTUCKY AT VANDERBILT**

## **BOX SCORES**

#### GAME 12

#### #16/15 KENTUCKY 90, RV/RV LOUISVILLE 61



			otai	3-PU			ooun								
	Player	FC	G-FGA	FG-FGA	FT-FTA	Off	Def		PF	TP	A	то	Blk	Stl	Min
04	Richards, Nick		4-4	0-0	1-2	2	6	8	1	9	0	0	1	0	24
05	Knox, Kevin	f	1-9	0-5	4-4	0	5	5	4	6	0	2	1	0	31
25			6-8	0-1	1-3	0	3	3	1	13	1	2	2	3	23
00			-14	3-7	1-2	0	0	0	3	14	4	2	0	1	33
03			2-5	1-2	0-0	0	- 4	4	5	5	2	1	0	0	16
01	Killeya-Jones, Sacha		1-1	0-0	2-2	1	2	3	4	-4	0	1	0	0	16
22	Gilgeous-Alexander		1-6	0-0	1-2	2	1	3	0	3	6	5	0	2	38
32	Gabriel, Wenyen		4-5	3-4	0-1	0	1	1	5	11	1	1	0	1	19
_	Team		_			3	0	3				2			_
	Totals	2	4-52	7-19	10-16	8	22	30	23	65	14	16	4	7	200
EG	% 1st Half: 15-27 55.6% 2	nd ha	1f- 9-	25 36.0	1% Gar		24-52	46	2%						Deadball
		nd ha		11 27.3			7-19		.8%					R	ebounds
FT	% 1st Half: 3-4 75.0% 2	nd ha	alf: 7·	12 58.3	3% Gar	ne: 0	10-16	62	.5%						1
<b>.</b>	nnessee 76 • 10-4, 1-2	~~~													
re	nnessee 76 • 10-4, 1-2		Total	3-Ptr			houn								
	Pl			5-Ptr FG-FGA					PF	тр		-	Blk	Sti	Min
**	Player Williams, Grant		-13	0-0	4-5	4	4	8	4	18	A 4	3			35
02			-13	3-7	4-5	4	4	8	4	18	4	2	1	1	33
			3-3	0-0	3-5	2	3	5	4	20	4	2	1	2	24
11			2-3	1-1	0-0	0	0	0	4	5	1	1	0	2	24
			1-7	1-1	4-4	0	3	3	0	2	1	1	0	1	21
23	Bowden, Jordan Turner, Lamonte		1-7	2-8	4-4	0	4	3	1	11	5	1	0	1	30
01	Daniel, James		1-3	1-3	0-0	1	2	3	2	3	6	1	0	0	27
10	Fulkerson, John		1-3	0-0	1-2	1	2	3	2	3	3	0	1	0	19
10	Walker, Derrick		0-0	0-0	0-0	0	2	0	2	0	0	3	0	0	2
15	Team		0-0	0-0	0-0	1	1	2	0	0	0	2	0	0	2
_	Totals	2	5-55	8-22	18-24	12	25	37	16	76	23	12	4	8	200
		· ·									2.5	**			
			alf: 17				25-55								Deadball
		nd ha		12 33.3			8-22		.4%					R	ebounds 2
	% ISCHAIL 9-9 100.0 2	nu na		15 00.0	1% Gai		10-24	/3	.076						<u>^</u>
	ials: Mike Nance, Anthony Jord														
	inical fouls: Kentucky-Killeya-Jo onte: TEAM.	nes,	Sacha;	TEAM. TO	ennessee	Turn	er,								
	onte; IEAM. ndance: 21678														
	re by periods 1s			otal					In	0		2nd	- Fi		
Ken	tucky 37	21		55			Point	\$	Paint 32	T/		hanc 10		aak	Bench 18
Ten	nessee 29	4	7 7	76			UT		30	1		16		í	17
	FG - UK 2nd-00:51, UT 2nd-00:23. ast lead - UK by 9 1st-07:51, UT by	11.2	04-06-1	8							ied -		as. times		
	id for 19:17. UT led for 13:58. Gan														

#### GAME 18 **KENTUCKY AT SOUTH CAROLINA**





## 2017-18 Kentucky Men's Basketball Kentucky Combined Team Statistics (as of Jan 09, 2018) All games



RECORD:	OVERALL	HOME	AWAY	NEUTRAL
ALL GAMES	13-3	11-0	1-1	1-2
CONFERENCE	3-1	2-0	1-1	0-0
NON-CONFERENCE	10-2	9-0	0-0	1-2

					Total		3-Poir	nt	F-Thro	W		Rebou	Inds									
##	Player	gp-gs	min	avg	fg-fga	fg%	3fg-fga	3fg%	ft-fta	ft%	off	def	tot	avg	pf	dq	а	to	blk	stl	pts	avg
05	Knox, Kevin	16-16	519	32.4	78-177	.441	23-70	.329	46-63	.730	13	78	91	5.7	37	1	28	43	6	14	225	14.1
03	Diallo, Hamidou	16-16	449	28.1	83-181	.459	14-40	.350	44-70	.629	17	57	74	4.6	44	1	28	26	2	17	224	14.0
22	Gilgeous-Alexander	16-3	481	30.1	65-132	.492	9-20	.450	49-58	.845	15	44	59	3.7	22	0	69	40	7	35	188	11.8
25	Washington, PJ	16-16	425	26.6	63-115	.548	3-12	.250	48-82	.585	28	53	81	5.1	41	3	36	32	20	8	177	11.1
00	Green, Quade	15-13	372	24.8	60-124	.484	18-45	.400	23-29	.793	6	25	31	2.1	22	0	51	31	0	4	161	10.7
04	Richards, Nick	16-16	277	17.3	43-68	.632	0-0	.000	25-34	.735	30	61	91	5.7	35	0	7	13	20	2	111	6.9
32	Gabriel, Wenyen	16-0	370	23.1	36-82	.439	18-41	.439	14-26	.538	27	60	87	5.4	44	1	12	20	19	17	104	6.5
01	Killeya-Jones, Sacha	15-0	238	15.9	23-44	.523	0-1	.000	13-23	.565	28	30	58	3.9	32	0	8	9	11	5	59	3.9
14	Wynyard, Tai	8-0	43	5.4	3-7	.429	0-0	.000	2-2	1.000	6	8	14	1.8	8	0	0	3	1	3	8	1.0
30	Pulliam, Dillon	4-0	3	0.8	0-0	.000	0-0	.000	0-0	.000	0	0	0	0.0	0	0	0	0	0	0	0	0.0
12	Calipari, Brad	6-0	19	3.2	0-4	.000	0-4	.000	0-0	.000	0	1	1	0.2	0	0	1	1	0	0	0	0.0
10	David, Jonny	4-0	4	1.0	0-0	.000	0-0	.000	0-0	.000	0	0	0	0.0	1	0	0	2	0	0	0	0.0
	Team										20	9	29					7				
	Total	16	3200		454-934	.486	85-233	.365	264-387	.682	190	426	616	38.5	286	6	240	227	86	105	1257	78.6
	Opponents	16	3200		405-985	.411	122-410	.298	185-273	.678	191	345	536	33.5	318	-	222	215	54	101	1117	69.8

TEAM STATISTICS	UK	OPP		Date	Opponent		Score	Att.
SCORING	1257	1117		11/10/17	UTAH VALLEY	W	73-63	19807
Points per game	78.6	69.8		11/12/17	VERMONT	W	73-69	20174
Scoring margin	+8.8	-	1	11/14/17	vs #4/3 Kansas	L	61-65	21684
FIELD GOALS-ATT	454-934	405-985	2	11/17/17	ETSU	W	78-61	20168
Field goal pct	.486	.411	2	11/20/17	TROY	W	70-62	19548
3 POINT FG-ATT	85-233	122-410	2	11/22/17	FORT WAYNE	W	86-67	20645
3-point FG pct	.365	.298	2	11/26/17	UIC	W	107-73	20212
3-pt FG made per game	5.3	7.6		12/2/17	HARVARD	W	79-70	22922
FREE THROWS-ATT	264-387	185-273	3	12/9/17	vs Monmouth	W	93-76	10438
Free throw pct	.682	.678		12/16/17	RV/RV VIRGINIA TECH	W	93-86	22690
F-Throws made per game	16.5	11.6	4	12/23/17	vs UCLA	L	75-83	8119
REBOUNDS	616	536		12/29/17	RV/RV LOUISVILLE	W	90-61	24228
Rebounds per game	38.5	33.5	*	12/31/17	GEORGIA	W	66-61	22862
Rebounding margin	+5.0	-	*	1/3/18	at LSU	W	74-71	11952
ASSISTS	240	222	*	01/06/18	at #23/22 Tennessee	L	65-76	21678
Assists per game	15.0	13.9	*	01/09/18	RV/RV TEXAS A&M	W	74-73	22643
TURNOVERS	227	215						
Turnovers per game	14.2	13.4	* :	= Conference	e game			
Turnover margin	-0.7	-	1	= Champions	s Classic   United Center (Chicago)			
Assist/turnover ratio	1.1	1.0	2	= Adolph Ru	pp Classic   Rupp Arena (Lexington	і, Ку.)		

3 = Citi Hoops Classic | Madison Square Garden (New York) 4 = CBS Sports Classic | Smoothie King Center (New Orleans)

			2000//
Home games-Avg/Gar	11	-21445	
Neutral site-Avg/Game		-	
Score by Periods	1st	2nd	Totals
Kentucky	641	1257	
Opponents	590	1117	

STEALS Steals per game

BLOCKS

Blocks per game ATTENDANCE

105

6.6

86

5.4

235899

101

6.3 54

3.4

73871

2-16815 3-13414



# 2017-18 Kentucky Men's Basketball Kentucky Combined Team Statistics (as of Jan 09, 2018) Conference games



RECORD:	OVERALL	HOME	AWAY	NEUTRAL
ALL GAMES	3-1	2-0	1-1	0-0
CONFERENCE	3-1	2-0	1-1	0-0
NON-CONFERENCE	0-0	0-0	0-0	0-0

					Total		3-Poi	nt	F-Thro	W	I	Rebou	nds									
##	Player	gp-gs	min	avg	fg-fga	fg%	3fg-fga	3fg%	ft-fta	ft%	off	def	tot	avg	pf	dq	а	to	blk	stl	pts	avg
22	Gilgeous-Alexander	4-1	142	35.5	18-41	.439	2-3	.667	20-24	.833	6	11	17	4.3	2	0	19	12	5	8	58	14.5
25	Washington, PJ	4-4	106	26.5	21-35	.600	1-5	.200	11-23	.478	5	10	15	3.8	13	1	7	3	6	6	54	13.5
00	Green, Quade	3-3	89	29.7	12-30	.400	4-12	.333	8-12	.667	1	6	7	2.3	5	0	7	7	0	1	36	12.0
05	Knox, Kevin	4-4	119	29.8	15-36	.417	5-14	.357	9-11	.818	3	19	22	5.5	10	0	4	9	1	1	44	11.0
03	Diallo, Hamidou	4-4	106	26.5	14-30	.467	2-7	.286	10-17	.588	4	13	17	4.3	12	1	4	5	0	2	40	10.0
32	Gabriel, Wenyen	4-0	107	26.8	8-22	.364	7-16	.438	1-3	.333	4	14	18	4.5	16	1	2	7	1	6	24	6.0
04	Richards, Nick	4-4	53	13.3	5-7	.714	0-0	.000	3-4	.750	2	11	13	3.3	6	0	0	2	1	1	13	3.3
01	Killeya-Jones, Sacha	4-0	68	17.0	3-7	.429	0-1	.000	4-7	.571	7	8	15	3.8	9	0	4	3	1	0	10	2.5
12	Calipari, Brad	1-0	3	3.0	0-1	.000	0-1	.000	0-0	.000	0	0	0	0.0	0	0	0	0	0	0	0	0.0
14	Wynyard, Tai	1-0	7	7.0	0-1	.000	0-0	.000	0-0	.000	1	0	1	1.0	1	0	0	0	0	1	0	0.0
	Team										7	3	10					3				
	Total	4	800		96-210	.457	21-59	.356	66-101	.653	40	95	135	33.8	74	3	47	51	15	26	279	69.8
	Opponents	4	800		103-230	.448	23-88	.261	52-78	.667	46	90	136	34.0	81	-	61	50	17	20	281	70.2

TEAM STATISTICS	UK	OPP
SCORING	279	281
Points per game	69.8	70.2
Scoring margin	-0.5	-
FIELD GOALS-ATT	96-210	103-230
Field goal pct	.457	.448
3 POINT FG-ATT	21-59	23-88
3-point FG pct	.356	.261
3-pt FG made per game	5.3	5.8
FREE THROWS-ATT	66-101	52-78
Free throw pct	.653	.667
F-Throws made per game	16.5	13.0
REBOUNDS	135	136
Rebounds per game	33.8	34.0
Rebounding margin	-0.2	-
ASSISTS	47	61
Assists per game	11.8	15.3
TURNOVERS	51	50
Turnovers per game	12.8	12.5
Turnover margin	-0.2	-
Assist/turnover ratio	0.9	1.2
STEALS	26	20
Steals per game	6.5	5.0
BLOCKS	15	17
Blocks per game	3.8	4.3
ATTENDANCE	45505	33630
Home games-Avg/Game	2-22752	2-16815
Neutral site-Avg/Game	-	0-0
Score by Periods 1st	2nd Totals	
Kentucky 131	148 279	
Opponents 127	154 281	

	Date	Opponent		Score	Att.
*	12/31/17	GEORGIA	W	66-61	22862
*	1/3/18	at LSU	W	74-71	11952
*	01/06/18	at #23/22 Tennessee	L	65-76	21678
*	01/09/18	RV/RV TEXAS A&M	W	74-73	22643

\* = Conference game

1 = Champions Classic | United Center (Chicago)
2 = Adolph Rupp Classic | Rupp Arena (Lexington, Ky.)
3 = Citi Hoops Classic | Madison Square Garden (New York)
4 = CBS Sports Classic | Smoothie King Center (New Orleans)



# 2017-18 Kentucky Men's Basketball Kentucky Combined Team Statistics (as of Jan 09, 2018) Last five games



RECORD:	OVERALL	HOME	AWAY	NEUTRAL
ALL GAMES	4-1	3-0	1-1	0-0
CONFERENCE	3-1	2-0	1-1	0-0
NON-CONFERENCE	1-0	1-0	0-0	0-0

					Total		3-Poi	3-Point		W	Rebounds											
##	Player	gp-gs	min	avg	fg-fga	fg%	3fg-fga	3fg%	ft-fta	ft%	off	def	tot	avg	pf	dq	а	to	blk	stl	pts	avg
22	Gilgeous-Alexander	5-1	175	35.0	27-57	.474	3-5	.600	25-30	.833	8	14	22	4.4	2	0	23	13	5	11	82	16.4
25	Washington, PJ	5-5	137	27.4	26-45	.578	1-6	.167	17-29	.586	7	15	22	4.4	14	1	9	5	7	6	70	14.0
00	Green, Quade	4-4	116	29.0	16-36	.444	7-16	.438	10-14	.714	1	6	7	1.8	8	0	12	10	0	1	49	12.3
03	Diallo, Hamidou	5-5	135	27.0	19-41	.463	3-9	.333	13-23	.565	5	18	23	4.6	14	1	4	6	0	4	54	10.8
05	Knox, Kevin	5-5	136	27.2	17-44	.386	5-17	.294	13-16	.813	3	26	29	5.8	15	1	4	11	1	1	52	10.4
32	Gabriel, Wenyen	5-0	130	26.0	9-24	.375	8-17	.471	1-3	.333	6	19	25	5.0	18	1	3	9	3	6	27	5.4
01	Killeya-Jones, Sacha	5-0	87	17.4	6-12	.500	0-1	.000	6-10	.600	9	10	19	3.8	13	0	4	3	1	0	18	3.6
04	Richards, Nick	5-5	70	14.0	6-11	.545	0-0	.000	5-6	.833	4	15	19	3.8	8	0	0	2	3	1	17	3.4
14	Wynyard, Tai	1-0	7	7.0	0-1	.000	0-0	.000	0-0	.000	1	0	1	1.0	1	0	0	0	0	1	0	0.0
30	Pulliam, Dillon	1-0	1	1.0	0-0	.000	0-0	.000	0-0	.000	0	0	0	0.0	0	0	0	0	0	0	0	0.0
10	David, Jonny	1-0	1	1.0	0-0	.000	0-0	.000	0-0	.000	0	0	0	0.0	0	0	0	0	0	0	0	0.0
12	Calipari, Brad	2-0	5	2.5	0-1	.000	0-1	.000	0-0	.000	0	0	0	0.0	0	0	1	0	0	0	0	0.0
	Team										8	4	12					3				
	Total	5	1000		126-272	.463	27-72	.375	90-131	.687	52	127	179	35.8	93	4	60	62	20	31	369	73.8
	Opponents	5	1000		127-299	.425	26-113	.230	62-91	.681	59	114	173	34.6	106	-	71	61	22	23	342	68.4

TEAM STATISTICS	UK	OPP
SCORING	369	342
Points per game	73.8	68.4
Scoring margin	+5.4	-
FIELD ĞOALŠ-ATT	126-272	127-299
Field goal pct	.463	.425
3 POINT FĠ-ATT	27-72	26-113
3-point FG pct	.375	.230
3-pt FG made per game	5.4	5.2
FREE THROWS-ATT	90-131	62-91
Free throw pct	.687	.681
F-Throws made per game	18.0	12.4
REBOUNDS	179	173
Rebounds per game	35.8	34.6
Rebounding margin	+1.2	-
ASSISTS	60	71
Assists per game	12.0	14.2
TURNOVERŠ	62	61
Turnovers per game	12.4	12.2
Turnover margin	-0.2	-
Assist/turnover ratio	1.0	1.2
STEALS	31	23
Steals per game	6.2	4.6
BLOCKS	20	22
Blocks per game	4.0	4.4
ATTENDANČE	69733	33630
Home games-Avg/Game	3-23244	2-16815
Neutral site-Avg/Game	-	0-0
Score by Periods 1st		
Kentucky 172	197 369	
Opponents 154	188 342	

Date	Opponent		Score	Att.
12/29/17	RV/RV LOUISVILLE	W	90-61	24228
12/31/17	GEORGIA	W	66-61	22862
1/3/18	at LSU	W	74-71	11952
01/06/18	at #23/22 Tennessee	L	65-76	21678
01/09/18	RV/RV TEXAS A&M	W	74-73	22643

\* = Conference game
1 = Champions Classic | United Center (Chicago)
2 = Adolph Rupp Classic | Rupp Arena (Lexington, Ky.)
3 = Citi Hoops Classic | Madison Square Garden (New York)
4 = CBS Sports Classic | Smoothie King Center (New Orleans)



# 2017-18 Kentucky Men's Basketball Kentucky Category Leaders (as of Jan 09, 2018) All games



Points	G	Pts	Pts/G
Knox, Kevin	16	225	14.1
Diallo, Hamidou	16	224	14.0
Gilgeous-Alexander	16	188	11.8
Washington, PJ	16	177	11.1
Green, Quade	15	161	10.7
Richards, Nick	16	111	6.9
Gabriel, Wenyen	16	104	6.5
Killeya-Jones, Sacha	15	59	3.9
Wynyard, Tai	8	8	1.0
FG Percentage	FG	Att	Pct
Richards, Nick	43	68	.632
Washington, PJ	63	115	.548
Killeya-Jones, Sacha	23	44	.523
Gilgeous-Alexander	65	132	.492
Green, Quade	60	124	.484
Diallo, Hamidou	83	181	.459
Knox, Kevin	78	177	.441
Gabriel, Wenyen	36	82	.439
Wynyard, Tai	3	7	.429
Calipari, Brad	0	4	.000
3-Point Percentage Gilgeous-Alexander Gabriel, Wenyen Green, Quade	3FG 9 18 18	Att 20 41 45	Pct .450 .439 .400
Diallo, Hamidou	14	40	.350
Knox, Kevin	23	70	.329
Washington, PJ	3	12	.250
Killeya-Jones, Sacha	0	1	.000
Calipari, Brad	0	4	.000
Free Throw Percent	FG	Att	Pct
Wynyard, Tai	2	2	1.000
Gilgeous-Alexander	49	58	.845
Green, Quade	23	29	.793
Richards, Nick	25	34	.735
Knox, Kevin	46	63	.730
Diallo, Hamidou	44	70	.629
Washington, PJ	48	82	.585
Killeya-Jones, Sacha	13	23	.565
Gabriel Wenven	14	26	538

26

14

Gabriel, Wenyen

.538

<u>Scoring Average</u> Knox, Kevin Diallo, Hamidou	G	Pts	Avg/G
	16	225	<u>Avg/0</u>
	16	223	14.0
Gilgeous-Alexander	16	188	11.8
Washington, PJ	16	177	11.1
Green, Quade	15	161	10.7
Richards, Nick	16	101	6.9
Gabriel, Wenyen	16	104	6.5
Killeya-Jones, Sacha	15	59	3.9
Wynyard, Tai	8	8	1.0
Pulliam, Dillon	4	0	0.0
Calipari, Brad	6	0	0.0
David, Jonny	4	0	0.0
David, Sonny	-	0	0.0
Field Goal Attempts	G	Att	Att/G
Diallo, Hamidou	16	181	11.3
Knox, Kevin	16	177	11.1
Gilgeous-Alexander	16	132	8.3
Green, Quade	15	124	8.3
Washington, PJ	16	115	7.2
	-		
Field Goals Made	<u> </u>	Made	Made/G
Diallo, Hamidou	16	83	5.2
Knox, Kevin	16	78	4.9
Gilgeous-Alexander	16	65	4.1
Washington, PJ	16 15	63	3.9
Green, Quade	15	60	4.0
3-Point FG Attempts	G	Att	Att/G
Knox, Kevin	16	70	4.4
Green, Quade	15	45	3.0
Gabriel, Wenyen	16	41	2.6
Diallo, Hamidou	16	40	
Dialio, Hamuou			2.5
Gilgeous-Alexander	16	20	2.5 1.3
Gilgeous-Alexander		20	1.3
Gilgeous-Alexander <u>3-Point FG Made</u>	G	20 Made	1.3 Made/G
Gilgeous-Alexander <u>3-Point FG Made Knox, Kevin</u>	G 16	20 <u>Made</u> 23	1.3 <u>Made/G</u> 1.4
Gilgeous-Alexander <u>3-Point FG Made</u> Knox, Kevin Gabriel, Wenyen	G 16 16	20 <u>Made</u> 23 18	1.3 <u>Made/G</u> 1.4 1.1
Gilgeous-Alexander <u>3-Point FG Made</u> Knox, Kevin Gabriel, Wenyen Green, Quade	G 16 16 15	20 <u>Made</u> 23 18 18	1.3 <u>Made/G</u> 1.4 1.1 1.2
Gilgeous-Alexander <u>3-Point FG Made</u> Knox, Kevin Gabriel, Wenyen Green, Quade Diallo, Hamidou	G 16 16 15 16	20 <u>Made</u> 23 18 18 18 14	1.3 <u>Made/G</u> 1.4 1.1 1.2 0.9
Gilgeous-Alexander <u>3-Point FG Made</u> Knox, Kevin Gabriel, Wenyen Green, Quade	G 16 16 15	20 <u>Made</u> 23 18 18	1.3 <u>Made/G</u> 1.4 1.1 1.2
Gilgeous-Alexander <u>3-Point FG Made</u> Knox, Kevin Gabriel, Wenyen Green, Quade Diallo, Hamidou Gilgeous-Alexander	G 16 16 15 16	20 <u>Made</u> 23 18 18 18 14	1.3 <u>Made/G</u> 1.4 1.1 1.2 0.9 0.6
Gilgeous-Alexander <u>3-Point FG Made</u> Knox, Kevin Gabriel, Wenyen Green, Quade Diallo, Hamidou Gilgeous-Alexander <u>Free Throw Attempts</u>	G 16 15 16 16 16	20 <u>Made</u> 23 18 18 14 9	1.3 <u>Made/G</u> 1.4 1.1 1.2 0.9
Gilgeous-Alexander <u>3-Point FG Made</u> Knox, Kevin Gabriel, Wenyen Green, Quade Diallo, Hamidou Gilgeous-Alexander	G 16 15 16 16 16 G	20 <u>Made</u> 23 18 18 14 9 Att	1.3 <u>Made/G</u> 1.4 1.1 1.2 0.9 0.6 <u>Att/G</u>
Gilgeous-Alexander <u>3-Point FG Made</u> Knox, Kevin Gabriel, Wenyen Green, Quade Diallo, Hamidou Gilgeous-Alexander <u>Free Throw Attempts Washington, PJ</u>	G 16 16 15 16 16 G 16	20 <u>Made</u> 23 18 18 14 9 <u>Att</u> 82	1.3 <u>Made/G</u> 1.4 1.1 1.2 0.9 0.6 <u>Att/G</u> 5.1
Gilgeous-Alexander <u>3-Point FG Made Knox, Kevin Gabriel, Wenyen Green, Quade Diallo, Hamidou Gilgeous-Alexander  <u>Free Throw Attempts Washington, PJ Diallo, Hamidou </u></u>	G 16 15 16 16 16 16 16	20 <u>Made</u> 23 18 18 14 9 <u>Att</u> 82 70	1.3 <u>Made/G</u> 1.4 1.1 1.2 0.9 0.6 <u>Att/G</u> 5.1 4.4 3.9
Gilgeous-Alexander <u>3-Point FG Made Knox, Kevin Gabriel, Wenyen Green, Quade Diallo, Hamidou Gilgeous-Alexander  <u>Free Throw Attempts Washington, PJ Diallo, Hamidou Knox, Kevin </u></u>	G 16 15 16 16 16 16 16 16	20 <u>Made</u> 23 18 18 14 9 <u>Att</u> 82 70 63	1.3 <u>Made/G</u> 1.4 1.1 1.2 0.9 0.6 <u>Att/G</u> 5.1 4.4
Gilgeous-Alexander <u>3-Point FG Made</u> Knox, Kevin Gabriel, Wenyen Green, Quade Diallo, Hamidou Gilgeous-Alexander <u>Free Throw Attempts</u> Washington, PJ Diallo, Hamidou Knox, Kevin Gilgeous-Alexander Richards, Nick	G 16 15 16 16 16 16 16 16 16 16	20 <u>Made</u> 23 18 18 14 9 <u>Att</u> 82 70 63 58 34	1.3 <u>Made/G</u> 1.4 1.1 1.2 0.9 0.6 <u>Att/G</u> 5.1 4.4 3.9 3.6 2.1
Gilgeous-Alexander <u>3-Point FG Made</u> Knox, Kevin Gabriel, Wenyen Green, Quade Diallo, Hamidou Gilgeous-Alexander <u>Free Throw Attempts</u> Washington, PJ Diallo, Hamidou Knox, Kevin Gilgeous-Alexander Richards, Nick <u>Free Throws Made</u>	G 16 15 16 16 16 16 16 16 16 16 16 5 6 6	20 <u>Made</u> 23 18 18 14 9 <u>Att</u> 82 70 63 58 34 <u>Made</u>	1.3 <u>Made/G</u> 1.4 1.1 1.2 0.9 0.6 <u>Att/G</u> 5.1 4.4 3.9 3.6 2.1 <u>Made/G</u>
Gilgeous-Alexander <u>3-Point FG Made</u> Knox, Kevin Gabriel, Wenyen Green, Quade Diallo, Hamidou Gilgeous-Alexander <u>Free Throw Attempts</u> Washington, PJ Diallo, Hamidou Knox, Kevin Gilgeous-Alexander Richards, Nick <u>Free Throws Made</u> Gilgeous-Alexander	G 16 15 16 16 16 16 16 16 16 16 16 16	20 <u>Made</u> 23 18 18 14 9 <u>Att</u> 82 70 63 58 34 <u>Made</u> 49	1.3 <u>Made/G</u> 1.4 1.1 1.2 0.9 0.6 <u>Att/G</u> 5.1 4.4 3.9 3.6 2.1 <u>Made/G</u> 3.1
Gilgeous-Alexander <u>3-Point FG Made</u> Knox, Kevin Gabriel, Wenyen Green, Quade Diallo, Hamidou Gilgeous-Alexander <u>Free Throw Attempts</u> Washington, PJ Diallo, Hamidou Knox, Kevin Gilgeous-Alexander Richards, Nick <u>Free Throws Made</u> Gilgeous-Alexander Washington, PJ	G 16 15 16 16 16 16 16 16 16 16 16 16 16	20 <u>Made</u> 23 18 18 14 9 <u>Att</u> 82 70 63 58 34 <u>Made</u> 49 48	1.3 <u>Made/G</u> 1.4 1.1 1.2 0.9 0.6 <u>Att/G</u> 5.1 4.4 3.9 3.6 2.1 <u>Made/G</u> 3.1 3.0
Gilgeous-Alexander <u>3-Point FG Made</u> Knox, Kevin Gabriel, Wenyen Green, Quade Diallo, Hamidou Gilgeous-Alexander <u>Free Throw Attempts</u> Washington, PJ Diallo, Hamidou Knox, Kevin Gilgeous-Alexander Richards, Nick <u>Free Throws Made Gilgeous-Alexander Washington, PJ Knox, Kevin </u>	G 16 15 16 16 16 16 16 16 16 16 16 16 16 16	20 <u>Made</u> 23 18 18 14 9 Att 82 70 63 58 34 <u>Made</u> 49 48 46	1.3 <u>Made/G</u> 1.4 1.1 1.2 0.9 0.6 <u>Att/G</u> 5.1 4.4 3.9 3.6 2.1 <u>Made/G</u> 3.1 3.0 2.9
Gilgeous-Alexander <u>3-Point FG Made</u> Knox, Kevin Gabriel, Wenyen Green, Quade Diallo, Hamidou Gilgeous-Alexander <u>Free Throw Attempts</u> Washington, PJ Diallo, Hamidou Knox, Kevin Gilgeous-Alexander Richards, Nick <u>Free Throws Made</u> Gilgeous-Alexander Washington, PJ	G 16 15 16 16 16 16 16 16 16 16 16 16 16	20 <u>Made</u> 23 18 18 14 9 <u>Att</u> 82 70 63 58 34 <u>Made</u> 49 48	1.3 <u>Made/G</u> 1.4 1.1 1.2 0.9 0.6 <u>Att/G</u> 5.1 4.4 3.9 3.6 2.1 <u>Made/G</u> 3.1 3.0



## 2017-18 Kentucky Men's Basketball Kentucky Category Leaders (as of Jan 09, 2018) All games



Rebounds	G	Reb	Reb/G
Richards, Nick	16	91	5.7
Knox, Kevin	16	91	5.7
Gabriel, Wenyen	16	87	5.4
Washington, PJ	16	81	5.1
Diallo, Hamidou	16	74	4.6
Rebound Average	G	Reb	Avg/G
Richards, Nick	16	91	5.7
Knox, Kevin	16	91	5.7
Gabriel, Wenyen	16	87	5.4
Washington, PJ	16	81	5.1
Diallo, Hamidou	16	74	4.6
Offensive Rebounds	G	No.	Avg/G
Richards, Nick	16	30	1.9
Killeya-Jones, Sacha	15	28	1.9
Washington, PJ	16	28	1.8
Gabriel, Wenyen	16	27	1.7
Diallo, Hamidou	16	17	1.1
Defensive Rebounds	G	No.	Avg/G
Knox, Kevin	16	78	4.9
Richards, Nick	16	61	3.8
Gabriel, Wenyen	16	60	3.8
Diallo, Hamidou	16	57	3.6
Washington, PJ	16	53	3.3
Fouls	G	No.	Per/G
Gabriel, Wenyen	16	44	2.8
Diallo, Hamidou	16	44	2.8
Washington, PJ	16	41	2.6
Knox, Kevin	16	37	2.3
Richards, Nick	16	35	2.2
Foulouts	G	No.	
Washington, PJ	16	3	
Knox, Kevin	16	1	
Gabriel, Wenyen	16	1	
Diallo, Hamidou	16	1	

Assists	G	No.	Ast/G
Gilgeous-Alexander	16	69	4.3
Green, Quade	15	51	3.4
Washington, PJ	16	36	2.3
Knox, Kevin	16	28	1.8
Diallo, Hamidou	16	28	1.8
Steals	G	No.	StI/G
Gilgeous-Alexander	16	35	2.2
Diallo, Hamidou	16	17	1.1
Gabriel, Wenyen	16	17	1.1
Knox, Kevin	16	14	0.9
Washington, PJ	16	8	0.5
Blocked Shots	G	No.	Blk/G
Washington, PJ	16	20	1.3
Richards, Nick	16	20	1.3
Gabriel, Wenyen	16	19	1.2
Killeya-Jones, Sacha	15	11	0.7
Gilgeous-Alexander	16	7	0.4
Minutes	G	No.	Min/G
Knox, Kevin	16	519	32.4
Gilgeous-Alexander	16	481	30.1
Diallo, Hamidou	16	449	28.1
Washington, PJ	16	425	26.6
Green, Quade	15	372	24.8
Turnovers	G	No.	TO/G
Knox, Kevin	16	43	2.7
Gilgeous-Alexander	16	40	2.5
Washington, PJ	16	32	2.0
Green, Quade	15	31	2.1
Diallo, Hamidou	16	26	1.6



Г

## 2017-18 Kentucky Men's Basketball Kentucky Overall/Conference Statistics (as of Jan 09, 2018) All games

п г



	Overall Statistics								Conference Statistics										
SUMMARY	gp-gs r	nin/g	fg%	3fg%	ft%	r/g	a/g	stl bl	c pts/g	gp-gs	min/g	fg%	3fg%	ft%	r/g	a/g	stl	blk	pts/g
Knox, Kevin	16-16	32.4	.441	.329	.730	5.7	1.8	14	5 14.1	4-4	29.8	.417	.357	.818	5.5	1.0	1	1	11.0
Diallo, Hamidou	16-16	28.1	.459	.350	.629	4.6	1.8	17	2 14.0	4-4	26.5	.467	.286	.588	4.3	1.0	2	0	10.0
Gilgeous-Alexander	16-3	30.1	.492	.450	.845	3.7	4.3	35	7 11.8	4-1	35.5	.439	.667	.833	4.3	4.8	8	5	14.5
Washington, PJ	16-16	26.6	.548	.250	.585	5.1	2.3	8 2	) 11.1	4-4	26.5	.600	.200	.478	3.8	1.8	6	6	13.5
Green, Quade	15-13	24.8	.484	.400	.793	2.1	3.4	4	) 10.7	3-3	29.7	.400	.333	.667	2.3	2.3	1	0	12.0
Richards, Nick	16-16	17.3	.632	.000	.735	5.7	0.4	2 2	) 6.9	4-4	13.3	.714	.000	.750	3.3	0.0	1	1	3.3
Gabriel, Wenyen	16-0	23.1	.439	.439	.538	5.4	0.8	17 1	9 6.5	4-0	26.8	.364	.438	.333	4.5	0.5	6	1	6.0
Killeya-Jones, Sacha	15-0	15.9	.523	.000	.565	3.9	0.5	5 1	I 3.9	4-0	17.0	.429	.000	.571	3.8	1.0	0	1	2.5
Wynyard, Tai	8-0	5.4	.429	.000	1.000	1.8	0.0	3	I 1.0	1-0	7.0	.000	.000	.000	1.0	0.0	1	0	0.0
Pulliam, Dillon	4-0	0.8	.000	.000	.000	0.0	0.0	0	0.0										
Calipari, Brad	6-0	3.2	.000	.000	.000	0.2	0.2	0	0.0	1-0	3.0	.000	.000	.000	0.0	0.0	0	0	0.0
David, Jonny	4-0	1.0	.000	.000	.000	0.0	0.0	0	0.0										
Totals	16		.486	.365	.682	38.5	15.0 ′	105 8	5 78.6	4		.457	.356	.653	33.8	11.8	26	15	69.8
Opponent	16		.411	.298	.678	33.5	13.9	101 5-	69.8	4		.448	.261	.667	34.0	15.3	20	17	70.2
				Ove	erall Sta	tistics							Confe	erence S	tatistics				
SCORING	fg-fga	fgʻ		8fg-fga	3fg%	ft-fta	ft%		pts/g	fg-fga			3fg-fga	3fg%	ft-fta			pts	pts/g
Knox, Kevin	78-177	.44		23-70	.329	46-63	.730		14.1	15-36		.417	5-14	.357	9-11			44	11.0
Diallo, Hamidou	83-181	.45		14-40	.350	44-70	.629		14.0	14-30		.467	2-7	.286	10-17			40	10.0
Gilgeous-Alexander	65-132	.49		9-20	.450	49-58	.845		11.8	18-41		.439	2-3	.667	20-24			58	14.5
Washington, PJ	63-115	.54		3-12	.250	48-82	.585		11.1	21-35		.600	1-5	.200	11-23			54	13.5
Green, Quade	60-124	.48	84	18-45	.400	23-29	.793	161	10.7	12-30		.400	4-12	.333	8-12	.66	7	36	12.0
Richards, Nick	43-68	.63		0-0	.000	25-34	.735		6.9	5-7		.714	0-0	.000	3-4			13	3.3
Gabriel, Wenyen	36-82	.43		18-41	.439	14-26	.538		6.5	8-22		.364	7-16	.438	1-3			24	6.0
Killeya-Jones, Sacha	23-44	.52		0-1	.000	13-23	.565		3.9	3-7		.429	0-1	.000	4-7			10	2.5
Wynyard, Tai	3-7	.42		0-0	.000	2-2	1.000		1.0	0-1		.000	0-0	.000	0-0	.00	0	0	0.0
Pulliam, Dillon	0-0	.00		0-0	.000	0-0	.000		0.0										
Calipari, Brad	0-4	.00		0-4	.000	0-0	.000		0.0	0-1		.000	0-1	.000	0-0	.00	0	0	0.0
David, Jonny	0-0	.00		0-0	.000	0-0	.000		0.0										
Totals	454-934			85-233	.365	264-387	.682		78.6	96-21		.457	21-59	.356	66-101			279	69.8
Opponent	405-985	.41	1 1	22-410	.298	185-273	.678	1117	69.8	103-23	0	.448	23-88	.261	52-78	.66	7	281	70.2
707410	Ι.				erall Sta					Ι.					tatistics				
TOTALS	o-reb	d-reb	total			a	to	a/to	hi pts	o-reb				fo	a	to		a/to	hi pts
Knox, Kevin	13	78	91			28	43	0.7	25	3						9		0.4	16
Diallo, Hamidou	17	57	74			28	26	1.1	23	4					4	5		0.8	18
Gilgeous-Alexander	15	44	59			69	40	1.7	24	6						12		1.6	21
Washington, PJ	28	53	81				32	1.1	20	5						3		2.3	18
Green, Quade	6	25	31			51	31	1.6	21	1		6 7				7		1.0	15
Richards, Nick	30	61	91			7	13	0.5	25	2						2		0.0	9
Gabriel, Wenyen	27	60	87			12	20	0.6	16	4						7		0.3	11
Killeya-Jones, Sacha	28	30	58			8	9	0.9	9	7		8 15				3		1.3	4
Wynyard, Tai	6	8	14			0	3	0.0	4	1		0 1	1 1	0	0	0		0.0	0
Pulliam, Dillon	0	0	0			0	0	0.0	0			_							_
Calipari, Brad	0	1	1			1	1	1.0	0	0		0 (	) 0	0	0	0		0.0	0
David, Jonny	0	0	0			0	2	0.0	0										
Totals	190	426	616			240	227	1.1	107	40				3		51		0.9	74
Opponent	191	345	536	318	-	222	215	1.0	86	46	9	0 136	5 81	-	61	50		1.2	76



## 2017-18 Kentucky Men's Basketball Kentucky Team Game-by-Game (as of Jan 09, 2018) All games



## TEAM STATISTICS

					1 1		1			1										
				Total		3-Pointe	ers	Free thre	OWS		Rebou	nds								
Opponent	Date	Score		fg-fga	pct	3fg-fga	pct	ft-fta	pct	off	def	tot	avg	pf	а	t/o	blk	stl	pts	avg
UTAH VALLEY	11/10/17	73-63	W	26-66	.394	5-15	.333	16-23	.696	18	20	38	38.0	18	17	14	8	11	73	73.0
VERMONT	11/12/17	73-69	W	26-56	.464	3-9	.333	18-23	.783	8	28	36	37.0	17	15	10	4	3	73	73.0
vs #4/3 Kansas	11/14/17	61-65	L	23-55	.418	3-13	.231	12-18	.667	10	29	39	37.7	20	14	18	10	7	61	69.0
ETSU	11/17/17	78-61	W	33-58	.569	9-16	.563	3-15	.200	13	27	40	38.2	20	17	22	8	6	78	71.2
TROY	11/20/17	70-62	W	26-59	.441	3-9	.333	15-23	.652	15	38	53	41.2	16	13	16	2	3	70	71.0
FORT WAYNE	11/22/17	86-67	W	33-55	.600	5-11	.455	15-24	.625	12	32	44	41.7	18	17	16	3	6	86	73.5
UIC	11/26/17	107-73	W	42-63	.667	4-12	.333	19-28	.679	10	27	37	41.0	19	22	15	7	6	107	78.3
HARVARD	12/2/17	79-70	W	26-56	.464	2-14	.143	25-30	.833	8	29	37	40.5	15	13	10	9	9	79	78.4
vs Monmouth	12/9/17	93-76	W	31-58	.534	7-19	.368	24-32	.750	14	30	44	40.9	18	20	19	8	7	93	80.0
RV/RV VIRGINIA TECH	12/16/17	93-86	W	33-68	.485	11-22	.500	16-24	.667	14	19	33	40.1	16	18	11	4	8	93	81.3
vs UCLA	12/23/17	75-83	L	29-68	.426	6-21	.286	11-16	.688	16	20	36	39.7	16	14	14	3	8	75	80.7
RV/RV LOUISVILLE	12/29/17	90-61	W	30-62	.484	6-13	.462	24-30	.800	12	32	44	40.1	19	13	11	5	5	90	81.5
GEORGIA	12/31/17	66-61	W	17-54	.315	5-16	.313	27-38	.711	15	27	42	40.2	23	10	9	6	8	66	80.3
at LSU	1/3/18	74-71	W	31-61	.508	5-12	.417	7-13	.538	10	25	35	39.9	10	13	14	3	6	74	79.9
at #23/22 Tennessee	01/06/18	65-76	L	24-52	.462	7-19	.368	10-16	.625	8	22	30	39.2	23	14	16	4	7	65	78.9
RV/RV TEXAS A&M	01/09/18	74-73	W	24-43	.558	4-12	.333	22-34	.647	7	21	28	38.5	18	10	12	2	5	74	78.6
Kentucky		1257		454-934	.486	85-233	.365	264-387	.682	190	426	616	38.5	286	240	227	86	105	1257	78.6
Opponents		1117		405-985	.411	122-410	.298	185-273	.678	191	345	536	33.5	318	222	215	54	101	1117	69.8

Games played: 16 Points/game: 78.6 FG Pct: 48.6 3FG Pct: 36.5 FT Pct: 68.2 Rebounds/game: 38.5 Assists/game: 15.0 Turnovers/game: 14.2 Assist/turnover ratio: 1.1 Steals/game: 6.6 Blocks/game: 5.4



## 2017-18 Kentucky Men's Basketball Kentucky Opponent Game-by-Game (as of Jan 09, 2018) All games



## **OPPONENT STATISTICS**

			I		I	1 1					I									
				Total		3-Pointe	ers	Free thre	ows		Rebou	nds								
Opponent	Date	Score		fg-fga	pct	3fg-fga	pct	ft-fta	pct	off	def	tot	avg	pf	а	t/o	blk	stl	pts	avg
UTAH VALLEY	11/10/17	73-63	W	23-56	.411	5-18	.278	12-18	.667	16	23	39	39.0	20	12	20	8	8	63	63.0
VERMONT	11/12/17	73-69	W	26-58	.448	10-29	.345	7-13	.538	6	21	27	33.0	18	14	7	1	1	69	66.0
vs #4/3 Kansas	11/14/17	61-65	L	24-68	.353	8-28	.286	9-16	.563	18	21	39	35.0	15	17	11	2	12	65	65.7
ETSU	11/17/17	78-61	W	22-68	.324	8-31	.258	9-14	.643	19	18	37	35.5	19	14	16	2	8	61	64.5
TROY	11/20/17	70-62	W	23-64	.359	4-27	.148	12-16	.750	6	24	30	34.4	20	9	6	5	5	62	64.0
FORT WAYNE	11/22/17	86-67	W	24-60	.400	12-37	.324	7-14	.500	7	14	21	32.2	20	13	10	0	8	67	64.5
UIC	11/26/17	107-73	W	26-64	.406	5-18	.278	16-24	.667	15	18	33	32.3	22	7	21	6	7	73	65.7
HARVARD	12/2/17	79-70	W	23-62	.371	12-28	.429	12-17	.706	12	24	36	32.8	21	13	15	3	4	70	66.2
vs Monmouth	12/9/17	93-76	W	26-70	.371	10-29	.345	14-18	.778	16	18	34	32.9	21	20	15	2	10	76	67.3
RV/RV VIRGINIA TECH	12/16/17	93-86	W	32-55	.582	10-22	.455	12-17	.706	6	24	30	32.6	22	18	19	1	3	86	69.2
vs UCLA	12/23/17	75-83	L	29-61	.475	12-30	.400	13-15	.867	11	26	37	33.0	14	14	14	2	12	83	70.5
RV/RV LOUISVILLE	12/29/17	90-61	W	24-69	.348	3-25	.120	10-13	.769	13	24	37	33.3	25	10	11	5	3	61	69.7
GEORGIA	12/31/17	66-61	W	23-58	.397	2-21	.095	13-21	.619	14	24	38	33.7	26	10	15	3	2	61	69.0
at LSU	1/3/18	74-71	W	29-65	.446	6-24	.250	7-9	.778	10	24	34	33.7	14	14	11	5	6	71	69.1
at #23/22 Tennessee	01/06/18	65-76	L	25-55	.455	8-22	.364	18-24	.750	12	25	37	33.9	16	23	12	4	8	76	69.6
RV/RV TEXAS A&M	01/09/18	74-73	W	26-52	.500	7-21	.333	14-24	.583	10	17	27	33.5	25	14	12	5	4	73	69.8
Opponents		1117		405-985	.411	122-410	.298	185-273	.678	191	345	536	33.5	318	222	215	54	101	1117	69.8
Kentucky		1257		454-934	.486	85-233	.365	264-387	.682	190	426	616	38.5	286	240	227	86	105	1257	78.6

Games played: 16 Points/game: 69.8 FG Pct: 41.1 3FG Pct: 29.8 FT Pct: 67.8 Rebounds/game: 33.5 Assists/game: 13.9 Turnovers/game: 13.4 Assist/turnover ratio: 1.0 Steals/game: 6.3 Blocks/game: 3.4



## 2017-18 Kentucky Men's Basketball Kentucky Team High/Low Analysis (as of Jan 09, 2018) All games



## Kentucky - TEAM GAME HIGHS

POINTS	107		UIC (11/26/17)
	93		RV/RV VIRGINIA TECH (12/16/17)
	93		vs Monmouth (12/9/17)
	90		RV/RV LOUISVILLE (12/29/17)
	86		FORT WAYNE (11/22/17)
FIELD GOALS MADE	42		UIC (11/26/17)
	33		RV/RV VIRGINIA TECH (12/16/17)
	33		FORT WAYNE (11/22/17)
	33		ETSU (11/17/17)
FIELD GOAL ATTEMPTS	68		vs UCLA (12/23/17)
	68		RV/RV VIRGINIA TECH (12/16/17)
FIELD GOAL PERCENTAGE	.667	(42-63)	UIC (11/26/17)
	.600	(33-55)	FORT WAYNE (11/22/17)
3 PT FIELD GOALS MADE	11	. ,	RV/RV VIRGINIA TECH (12/16/17)
	9		ETSU (11/17/17)
3 PT FG ATTEMPTS	22		RV/RV VIRGINIA TECH (12/16/17)
	21		vs UCLA (12/23/17)
3 PT FG PERCENTAGE	.563	(9-16)	ETSU (11/17/17)
	.500	(11-22)	RV/RV VIRGINIA TECH (12/16/17)
FREE THROWS MADE	27		GEORGIA (12/31/17)
	25		HARVARD (12/2/17)
FREE THROW ATTEMPTS	38		GEORGIA (12/31/17)
	34		RV/RV TEXAS A&M (01/09/18)
FREE THROW PERCENTAGE	.833	(25-30)	HARVARD (12/2/17)
	.800	(24-30)	RV/RV LOUISVILLE (12/29/17)
REBOUNDS	53		TROY (11/20/17)
	44		RV/RV LOUISVILLE (12/29/17)
	44		vs Monmouth (12/9/17)
	44		FORT WAYNE (11/22/17)
ASSISTS	22		UIC (11/26/17)
	20		vs Monmouth (12/9/17)
STEALS	11		UTAH VALLEY (11/10/17)
	9		HARVARD (12/2/17)
BLOCKED SHOTS	10		vs #4/3 Kansas (11/14/17)
	9		HARVARD (12/2/17)
TURNOVERS	22		ETSU (11/17/17)
	19		vs Monmouth (12/9/17)
FOULS	23		at #23/22 Tennessee (01/06/18)
	23		GEORGIA (12/31/17)



## 2017-18 Kentucky Men's Basketball Kentucky High/Low Analysis (as of Jan 09, 2018) All games



## Opponent - GAME HIGHS

POINTS	86		RV/RV VIRGINIA TECH (12/16/17)
	83		vs UCLA (12/23/17)
	76		at #23/22 Tennessee (01/06/18)
	76		vs Monmouth (12/9/17)
	73		RV/RV TEXAS A&M (01/09/18)
	73		UIC (11/26/17)
FIELD GOALS MADE	32		RV/RV VIRGÍNIA TECH (12/16/17)
	29		at LSU (1/3/18)
	29		vs UCLA (12/23/17)
FIELD GOAL ATTEMPTS	70		vs Monmouth (12/9/17)
	69		RV/RV LOUISVILLE (12/29/17)
FIELD GOAL PERCENTAGE	.582	(32-55)	RV/RV VIRGINIA TECH (12/16/17)
	.500	(26-52)	RV/RV_TEXAS A&M (01/09/18)
3 PT FIELD GOALS MADE	12	. ,	vs UCLA (12/23/17)
	12		HARVARD (12/2/17)
	12		FORT WAYNE (11/22/17)
3 PT FG ATTEMPTS	37		FORT WAYNE (11/22/17)
	31		ETSU (11/17/17)
3 PT FG PERCENTAGE	.455	(10-22)	RV/RV VIRGINIA TECH (12/16/17)
	.429	(12-28)	HARVARD (12/2/17)
FREE THROWS MADE	18		at #23/22 Tennessee (01/06/18)
	16		UIC (11/26/17)
FREE THROW ATTEMPTS	24		RV/RV TEXAS A&M (01/09/18)
	24		at #23/22 Tennessee (01/06/18)
	24		UIC (11/26/17)
FREE THROW PERCENTAGE	.867	(13-15)	vs UCLA (12/23/17)
	.778	(14-18)	vs Monmouth (12/9/17)
	.778	(7-9)	at LSU (1/3/18)
REBOUNDS	39		vs #4/3 Kansas (11/14/17)
	39		UTAH VALLEY (11/10/17)
ASSISTS	23		at #23/22 Tennessee (01/06/18)
	20		vs Monmouth (12/9/17)
STEALS	12		vs UCLA (12/23/17)
	12		vs #4/3 Kansas (11/14/17)
BLOCKED SHOTS	8		UTAH VALLEY (11/10/17)
	6		UIC (11/26/17)
TURNOVERS	21		UIC (11/26/17)
	20		UTAH VALLEY (11/10/17)
FOULS	26		GEORGIA (12/31/17)
	25		RV/RV TEXAS A&M (01/09/18)
	25		RV/RV LOUISVILLE (12/29/17)



## 2017-18 Kentucky Men's Basketball Kentucky High/Low Analysis (as of Jan 09, 2018) All games



## Kentucky - GAME LOWS

POINTS	61		vs #4/3 Kansas (11/14/17)
	65		at #23/22 Tennessee (01/06/18)
	66		GEORGIA (12/31/17)
	70		TROY (11/20/17)
	73		UTAH VALLEY (11/10/17)
	73		VERMONT (11/12/17)
FIELD GOALS MADE	17		GEORGIA (12/31/17)
	23		vs #4/3 Kansas (11/14/17)
FIELD GOAL ATTEMPTS	43		RV/RV TEXAS A&M (01/09/18)
	52		at #23/22 Tennessee (01/06/18)
FIELD GOAL PERCENTAGE	.315	(17-54)	GEORGIA (12/31/17)
	.394	(26-66)	UTAH VALLEY (11/10/17)
3 PT FIELD GOALS MADE	2	, ,	HARVARD (12/2/17)
	3		VERMONT (11/12/17)
	3		vs #4/3 Kansas (11/14/17)
	3		TROY (11/20/17)
3 PT FG ATTEMPTS	9		VERMONT (11/12/17)
	9		TROY (11/20/17)
3 PT FG PERCENTAGE	.143	(2-14)	HARVARD (12/2/17)
	.231	(3-13)	vs #4/3 Kansas (11/14/17)
FREE THROWS MADE	3		ETSU (11/17/17)
	7		at LSU (1/3/18)
FREE THROW ATTEMPTS	13		at LSU (1/3/18)
	15		ETSU (11/17/17)
FREE THROW PERCENTAGE	.200	(3-15)	ETSU (11/17/17)
	.538	(7-13)	at LSU (1/3/18)
REBOUNDS	28		RV/RV TEXAS A&M (01/09/18)
	30		at #23/22 Tennessee (01/06/18)
ASSISTS	10		GEORGIA (12/31/17)
	10		RV/RV TEXAS A&M (01/09/18)
STEALS	3		VERMONT (11/12/17)
	3		TROY (11/20/17)
BLOCKED SHOTS	2		TROY (11/20/17)
	2		RV/RV TEXAS A&M (01/09/18)
TURNOVERS	9		GEORGIA (12/31/17)
	10		VERMONT (11/12/17)
	10		HARVARD (12/2/17)
FOULS	10		at LSU (1/3/18)
	15		HARVARD (12/2/17)



## 2017-18 Kentucky Men's Basketball Kentucky High/Low Analysis (as of Jan 09, 2018) All games



## Opponent - GAME LOWS

POINTS	61		ETSU (11/17/17)
	61		RV/RV LOUISVILLE (12/29/17)
	61		GEORGIA (12/31/17)
	62		TROY (11/20/17)
	63		UTAH VALLEY (11/10/17)
FIELD GOALS MADE	22		ETSU (11/17/17)
	23		UTAH VALLEY (11/10/17)
	23		TROY (11/20/17)
	23		HARVARD (12/2/17)
	23		GEORGIA (12/31/17)
FIELD GOAL ATTEMPTS	52		RV/RV TEXAS A&M (01/09/18)
	55		RV/RV VIRGINIA TECH (12/16/17)
	55		at #23/22 Tennessee (01/06/18)
FIELD GOAL PERCENTAGE	.324	(22-68)	ETSU (11/17/17)
	.348	(24-69)	RV/RV LOUISVILLE (12/29/17)
3 PT FIELD GOALS MADE	2	. ,	GEORGIA (12/31/17)
	3		RV/RV LOUISVILLE (12/29/17)
3 PT FG ATTEMPTS	18		UTAH VALLEY (11/10/17)
	18		UIC (11/26/17)
3 PT FG PERCENTAGE	.095	(2-21)	GEORGIA (12/31/17)
	.120	(3-25)	RV/RV LOUISVILLE (12/29/17)
FREE THROWS MADE	7		VERMONT (11/12/17)
	7		FORT WAYNE (11/22/17)
	7		at LSU (1/3/18)
FREE THROW ATTEMPTS	9		at LSU (1/3/18)
	13		VERMONT (11/12/17)
	13		RV/RV LOUISVILLE (12/29/17)
FREE THROW PERCENTAGE	.500	(7-14)	FORT WAYNE (11/22/17)
	.538	(7-13)	VERMONT (11/12/17)
REBOUNDS	21		FORT WAYNE (11/22/17)
	27		VERMONT (11/12/17)
	27		RV/RV TEXAS A&M (01/09/18)
ASSISTS	7		UIC (11/26/17)
	9		TROY (11/20/17)
STEALS	1		VERMONT (11/12/17)
	2		GEORGIA (12/31/17)
BLOCKED SHOTS	0		FORT WAYNE (11/22/17)
	1		VERMONT (11/12/17)
	1		RV/RV VIRGINIA TECH (12/16/17)
TURNOVERS	6		TROY (11/20/17)
	7		VERMONT (11/12/17)
FOULS	14		vs UCLA (12/23/17)
	14		at LSU (1/3/18)



## 2017-18 Kentucky Men's Basketball Kentucky Player High/Low Analysis (as of Jan 09, 2018) All games



## Kentucky - INDIVIDUAL GAME HIGHS

25         Richards, Nick vs Ford Wayne (1122/17)           24         Gilgeous Alexander vs RVRV IV LOUISVLLE (1229/17)           21         Gilgeous Alexander vs Gerupia (123/17)           21         Gilgeous Alexander vs Gerupia (123/17)           21         Gilgeous Alexander vs Gerupia (123/17)           21         Green, Cuade vs ETSU (11/17/17)           22         Gilgeous-Alexander vs RVRV LOUISVILLE (1229/17)           23         Dialo, Handou vs ILVA valge VSUILLE (1229/17)           24         Gilgeous-Alexander vs RVRV LOUISVILLE (1229/17)           24         Collageus-Alexander vs RVRV LOUISVILLE (1229/17)           24         Dialo, Handou vs RVRV Vignia Tech (12/16/17)           25         Dialo, Handou vs RVRV Vignia Tech (12/16/17)           3-Point FG Att         7         Green, Cuade vs FTSU (11/17)           3-Point FG Att         7         Green, Cuade vs RVRV TEXAS AAM (0109/18)           3-Point FG Att         7         Green, Cuade vs RVRV TEXAS AAM (0109/18)           3-Point FG Att	Points	25		Knox, Kevin vs UIC (11/26/17)
24         Gligous-Akeander vs Kvikv I CUISVILLE (1229/17)           23         Diala Hamidau vs Morrauk I C28/17)           21         Knox, Kevin vs KVikv Virginia Tech (126/17)           21         Knox, Kevin vs KVikv Virginia Tech (126/17)           Field Coals Made         9         Gligous-Akeander vs Grongis (12/31/17)           Field Coals Made         9         Gligous-Akeander vs UIC (11/20/17)           Field Goal Att.         18         Dialo, Hamidou vs UIC (11/20/17)           Field Goal Att.         18         Dialo, Hamidou vs UIC (11/20/17)           Field Goal Att.         18         Dialo, Hamidou vs UIC (11/20/17)           Field Goal Att.         18         Dialo, Hamidou vs UIC (11/20/17)           Field Goal Att.         18         Dialo, Hamidou vs UIC (11/20/17)           Field Goal Att.         18         Dialo, Hamidou vs UIC (11/20/17)           Field Goal Att.         10         Dialo, Hamidou vs UIC (11/20/17)           Field Goal Att.         1000         Gligous-Akeander vs Vikv Virginia Tech (12/16/17)           Field Goal Att.         1000         Gligous-Akeander vs UIC (11/20/17)           Field Field Made         1000         Gligous-Akeander vs UIC (11/20/17)           Field Field Made         1000         Cield Kouk Vs Kikv Kik V Kield Kield Kield Kield Kield Kield Kield Kield				
23         Dials         Hamidou vs. Monmouth (129/17)           21         Gilgouz-Macander vs. Gerugi (128/17)           21         Graen, Quade vs. ETSU (117/17)           Field Goals Made         9         Gilgouz-Macander vs. RVIRV. UOLISVILLE (12/29/17)           9         Richards, Nick vs. Fort Wayne (11/22/17)         9           9         Green, Quade vs. ETSU (11/17/17)           9         Richards, Nick vs. Fort Wayne (11/22/17)           9         Green, Quade vs. ETSU (11/17/17)           9         Green, Quade vs. ETSU (11/17/17)           10         Gilgouz-Alexander at LSU (1/27/17)           11         16         Gilgouz-Alexander at LSU (1/27/17)           12         Diallo, Hamidou vs. Bravity (1/22/17)           14         Diallo, Hamidou vs. Bravity (1/12/17)           15         Diallo, Hamidou vs. Bravity (1/12/17)           16         Diallo, Hamidou vs. Bravity (1/12/17)           17         Diallo, Hamidou vs. Bravity (1/12/17)           18         Diallo, Hamidou vs. Bravity (1/12/17)           19         Richards, Nack vs. Fort Wayne (1/12/17)           20         Ron K. Kein vs. FSWUK Vrignia Tech (1/21/6/17)           3.Point FG Att.         7         Diallo, Hamidou vs. Bravity (1/21/17)           3.Point FG Att.				
21         Gliqous, Alexander vs Ceorgia (12/31/17)           21         Knox, Kevin vs RVRV Virgini Tech (12/16/17)           Field Goals Made         9         Gliqous, Alexander vs RVRV VLUUIS/ULLE (12/29/17)           Field Goals Made         9         Richards, Nick vs Fort Wayne (11/22/17)           9         Richards, Nick vs Fort Wayne (11/22/17)           9         Green, Oudor vs FTSU (11/17/17)           10         Gliqous, Alexander vs RVRV VIOUIS/ULLE (12/29/17)           11         Gliqous, Alexander vs RVRV VIOUIS/ULLE (12/29/17)           12         Gliqous, Alexander vs RVRV VIOUIS/ULLE (12/29/17)           13         Gliqous, Alexander vs RVRV VIOUIS/ULLE (12/29/17)           14         Diallo, Hamidou vs RVRV VIOUIS/ULLE (12/29/17)           15         Diallo, Hamidou vs RVRV VIOUIS/ULLE (12/29/17)           14         Diallo, Hamidou vs RVRV VIOUIS/ULLE (12/29/17)           15         Knox, Kevin vs RVRV VERA AdM (0100/18)           16         Diallo, Hamidou vs RVRV VV RVRV Vipinia Tech (12/16/17)           17         Knox, Kevin vs FLVU TUTN/17           17         Knox, Kevin vs RVRV VERA AdM (0100/18)           17         Diallo, Hamidou vs RVRV V VERA AdM (0100/18)           17         Knox, Kevin vs RVRV TEXASAM (0100/18)           17         Knox, Kevin vs RVRV TEXASAM (0100/18)				
21         Knöx, Kevin vs RVRV V Viginal Tech (121617)           Field Goals Made         9         Green, Ouade vs ETSU (111717)           Field Goals Made         9         Knox, Kevin vs UU (112617)           9         Richards, Nick vs Fort Wayne (112277)         9           10         Green, Ouade vs ETSU (111717)         10           11         16         Gilgorus-Alexander vs RVRV LOUISVILLE (122877)           11         16         Gilgorus-Alexander vs RVRV LOUISVILLE (122977)           11         16         Gilgorus-Alexander vs RVRV LOUISVILLE (122977)           11         16         Gilgorus-Alexander vs RVRVV LOUISVILLE (122977)           12         Gilgorus-Alexander vs RVRVV LOUISVILLE (122977)           13         Diali, Hamidou vs RVRV Vriginia Tech (127617)           14         Diali Hamidou vs RVRV Vriginia Tech (127617)           15         Diali Hamidou vs RVRV Vriginia Tech (127617)           14         Diali Hamidou vs RVRV Vriginia Tech (127617)           15         Green, Cuade at #2322 Tennessee (0106/18)           16         Green, Cuade at #2322 Tennessee (0106/18)           17         Konx, Kevin vs ETSU (111717)           3-Point FG Att         7         Green, Cuade at #2322 Tennessee (0106/18)           17         Konx, Kevin vs ETSU (111717)				
9         Giegeus-Alexander vs. RV/RV. IOUISVILLE (1229/17)           9         Knox, Kevin vs. RV/RV. IOUISVILLE (1229/17)           9         Richards, Nick vs. Fort Wayne (1122/17)           9         Richards, Nick vs. Fort Wayne (1122/17)           16         Giadav vs. FT.SU (117/17)           16         Giadav vs. FT.SU (117/17)           16         Giageus-Alexander vs. RV/RV. IOUISVILLE (1229/17)           16         Giageus-Alexander vs. RV/RV. Virgina Tech. (127.64/17)           16         Dailo, Hamidou vs. RV/RV. Virgina Tech. (127.64/17)           16         Dailo, Hamidou vs. RV/RV. Virgina Tech. (127.64/17)           16         Dailo, Hamidou vs. RV/RV. Virgina Tech. (127.64/17)           17         Konk vs. RV/RV. Virgina Tech. (127.64/17)           18         Dailo, Hamidou vs. RV/RV. Virgina Tech. (127.64/17)           19         Richards, Nick vs. Fort. Wayne (1122.17)           20         Giageus-Alexander vs. RV/RV. Virgina Tech. (127.64/17)           3.Point FG Made         4         Knox, Kevin vs. ETSU (117.717)           3.Point FG Att.         7         Giageus-Alexander vs. Score (116.61/18)           3.Point FG Att.         7         Knox, Kevin vs. RV/RV. Virgina Tech. (127.61/17)           3.Point FG Att.         7         Giageus-Alexander vs. Giaging (110.71/17)				
Field Goals Made         9         Gingeous-Alexander vs KVRV LOUSVILLE (1229/17)           9         Richads, Nick vs Fort Wayne (1122/17)         9           16         Gingeous-Alexander vs KVRV LOUSVILLE (1229/17)           16         Gingeous-Alexander vs KVRV Vigina Tech (122/17)           16         Gingeous-Alexander vs KVRV Vigina Tech (122/17)           16         Dialo, Hamidou vs KVRV Vigina Tech (122/17)           16         Dialo, Hamidou vs KVRV Vigina Tech (121/17)           16         Dialo, Hamidou vs KVRV Vigina Tech (121/17)           16         Dialo, Hamidou vs KVRV Vigina Tech (121/17)           17         Dialo, Hamidou vs KVRV Vigina Tech (121/17)           18         Dialo, Hamidou vs KVRV Vigina Tech (121/17)           27         Richards, Nick vs Fort Wayne (11/22/17)           38         Yes Kerin vs KVRV Vigina Tech (121/17)           39         Yes Kerin vs KVRV Vigina Tech (121/17)           30         Yes Kerin vs KVRV Vigina Tech (121/17)           30         Yes Kerin vs KVRV Vigina Tech (121/17)           31         Gingeous-Alexander vs Georgia (123/17)           32				
9         Knix, Kevin vs. UIC (1126/17)           9         Richards, Nick vs. Fart Wayne (1122/17)           9         Green, Ouade vs. F13U (1171/17)           Field Goal Att.         18           16         Gligeous. Alexander vs. KUKV. LOUSVILLE (1229/17)           16         Dialo, Hamidou vs. RVKV. Vropinal Tech (1276/17)           17         Roken vs. RVKV. Vropinal Tech (1276/17)           18         Dialo, Hamidou vs. RVKV. Vropinal Tech (1276/17)           1900         (9.10)         Richards, Nick vs. Fort Wayne (1122/17)           3-Point IFG Made         4         Knox, Kevin vs. ESU (1117/17)           3-Point IFG All.         7         Dialo, Hamidou vs. RVKV. Vropinal Tech (1276/17)           3-Point IFG All.         7         Dialo, Hamidou vs. RVKV. Vropinal Tech (1276/17)           3-Point IFG All.         7         Nick vs. Krvin vs. ESU (1117/17)           3-Point IFG All.         7         Knox, Kevin vs. ESU (1117/17)           3-Point IFG All.         7         Knox, Kevin vs. ESU (1117/17) </td <td>Field Goals Made</td> <td></td> <td></td> <td></td>	Field Goals Made			
9         Richards, Nick vs Fort Wayne (11/22/17)           9         Green, Quade vs FTSU (11/17/17)           16         Collagous, Alexander vs RVRV LCU/(222/17)           16         Collagous, Alexander vs RVRV LCU/(222/17)           16         Collagous, Alexander vs RVRV LCU/(22/17)           16         Dialo, Hamidou vs RVRV VV Vrginal Tech (12/16/17)           16         Dialo, Hamidou vs Harvard (12/21/17)           16         Dialo, Hamidou vs Harvard (12/21/17)           3. Point FG Made         4           4         Knox, Kevin vs RVRV V TEXAS A&M (01/09/18)           3. Point FG Made         4           4         Knox, Kevin vs RVRV V TEXAS A&M (01/09/18)           3. Point FG Att.         7           7         Knox, Kevin vs RVRV V TEXAS A&M (01/09/18)           7         Vancx, Kevin vs RVRV V TEXAS A&M (01/09/18)           7         Knox, Kevin vs RVRV V TEXAS A&M (01/09/18)           7         Knox, Kevin vs RVRV V TEXAS A&M (01/09/18)           7         Knox, Kevin vs RVRV V TEXAS A&M (01/09/18)           7         Knox, Kevin vs RVRV V TEXAS A&M (01/09/18)           3.Pli FG Pct (min 2 made)         1.000         (2-2)           7         Knox, Kevin vs RVRV V LOUSVLLE (12/29/17)           7         Knox, Kevin vs RVRV V LOU (12/2				
9         Green, Quade vs ETSU (1/17/17)           Field Goal Alt:         18         Diallo, Hamidou vs UCLA (1223/17)           16         Gilgeoux-Alexander va RV/RV (1010/SVILE (1229/17)           16         Dialo, Hamidou vs RV/RV (1010/SVILE (1229/17)           16         Dialo, Hamidou vs RV/RV (Vrgini Tach (12/17)           16         Dialo, Hamidou vs Utah Valley (11/10/17)           17         TEAS SAM (01/09/18)           3/Point FG Made         4           18         Dialo, Hamidou vs RV/RV Vrgini Tach (12/17)           3-Point FG Made         4           7         Dialo, Hamidou vs RV/RV Vrgini Tach (12/16/17)           3-Point FG Att.         7           7         Dialo, Hamidou vs RV/RV Vrgini Tach (12/16/17)           3-Point FG Att.         7           7         Dialo, Hamidou vs RV/RV Vrgini Tach (12/16/17)           3-Point FG Att.         7           7         Dialo, Kevin vs RV/RV Vrgini Tach (12/16/17)           3-Point FG Att.         7           7         Dialo, Kevin vs RV/RV Vrgini Tach (12/16/17)           8         7           3-Point FG Att.         7           7         Knox, Kevin vs ETSU (11/17/17)           3-Point FG Att.         7           750				
Field Coal Att.         18         Diallo, Hamidou vs UCLA (12/23/17)           16         Gilgeous-Alexander vs RV/RV 10/UISVILLE (12/29/17)           16         Dialo, Hamidou vs RV/RV 10/UISVILLE (12/29/17)           16         Dialo, Hamidou vs RV/RV 10/UISVILLE (12/29/17)           16         Dialo, Hamidou vs RV/RV Virginia Tech (12/16/17)           16         Dialo, Hamidou vs RV/RV Virginia Tech (12/16/17)           17         Dialo, Hamidou vs RV/RV Virginia Tech (12/16/17)           3-Point FG Made         4           18         Dialo, Hamidou vs RV/RV Virginia Tech (12/16/17)           3-Point FG Att.         7           7         Green, Quade at #3222 Tennessee (0/106/18)           7         Knox, Kevin vs FSU (11/17/17)           3-Point FG Att.         7           7         Knox, Kevin vs FSW (VV Virginia Tech (12/16/17)           7         Knox, Kevin vs FSW (VV Virginia Tech (12/16/17)           7         Knox, Kevin vs FSW (VV Virginia Tech (12/16/17)           7         Knox, Kevin vs FSW (VV Virginia Tech (12/16/17)           7         Knox, Kevin vs FSW (VV Virginia Tech (12/16/17)           7         Knox, Kevin vs FW/RV VIRV VIRV (DUISVILLE (12/20/17)           7         Knox, Kevin vs FW/RV LOUISVILLE (12/20/17)           7         Gilgeoux-Alexander vs Georgia				
16         Gligeous-Alexander at LSU (1/378)           16         Gligeous-Alexander vs RV/RV LOUISVILEE (1229/17)           16         Diallo, Hanidou vs RV/RV Vrginia Tech (12/16/17)           16         Diallo, Hanidou vs RV/RV Vrginia Tech (12/16/17)           17         Diallo, Hanidou vs RV/RV Vrginia Tech (12/16/17)           18         Diallo, Hanidou vs RV/RV Vrginia Tech (12/16/17)           19         Richards, Nick vs Fort Wayne (11/12/17)           3-Point FG Made         4           19         Diallo, Hanidou vs RV/RV Vrginia Tech (12/16/17)           3-Point FG Att.         7           2-Point FG Att.         7           7         Knox, Kevin vs FSU (11/17/17)           3-Point FG Att.         7           7         Knox, Kevin vs FSU (11/17/17)           3-Point FG Att.         7           7         Knox, Kevin vs FSU (11/17/17)           3-Point FG Att.         7           7         Knox, Kevin vs FSU (11/17/17)           3-Point FG Made         1000           7         Knox, Kevin vs FSU (11/17/17)           7         Knox, Kevin vs RV/RV TEXAS A&M (01/09/18)           750         Glagous-Alexander vs Georgia (12/31/17)           750         Glagous-Alexander vs Georgia (12/31/17)	Field Goal Att			
16         Gligeous-Alexander vs RV/RV LOUISVILE (12/29/17)           16         Dialio, Hamidou vs RV/RV Virginia Tech (12/16/17)           16         Dialio, Hamidou vs Narvard (12/21/17)           16         Dialio, Kavindou vs Utah Valley (11/10/17)           FG Pct (min 5 made)         .000         (5-5)           .900         (9-10)         Richards, Nick vs Fort Wayne (11/22/17)           3-Point FG Mate         4         Knox, Kevin vs FTSU (11/17/17)           3-Point FG Att.         7         Green, Quade at #23/22 Tennessee (01/06/18)           7         Knox, Kevin vs ETSU (11/17/17)           3-Point FG Att.         7         Green, Quade at #23/22 Tennessee (01/06/18)           7         Knox, Kevin vs ETSU (11/17/17)         7           7         Knox, Kevin vs ETSU (11/17/17)         7           3-Pl FG Pct (min 2 made)         1.000         (2-2)         Knox, Kevin vs ETSU (11/17/17)           3-Pl FG Pct (min 2 made)         1.000         (2-2)         Knox, Kevin vs RV/RV VIEXAS A&M (0109/18)           7         Knox, Kevin vs RV/RV VEXAS A&M (0109/18)         1         1           7         Knox, Kevin vs RV/RV VEXAS A&M (0109/18)         1           7         Knox, Kevin vs RV/RV VEXAS A&M (0109/18)         1           7         Gligeous-Alex				
16         Dialio, Hamidou vs RVIRV VIrginia Tech (12/16/17)           16         Dialio, Hamidou vs Harvard (12/21/17)           FG Pct (min 5 made)         1.000         (5-5)           3.Point FG Made         4         Dialio, Hamidou vs RVIRV VT TEXAS A&M (01/09/18)           3.Point FG Made         4         Dialio, Hamidou vs RVIRV Virginia Tech (12/16/17)           3.Point FG Made         4         Dialio, Hamidou vs RVIRV Virginia Tech (12/16/17)           3.Point FG Att.         7         Green, Quade at #23/227 Tennessee (01/06/18)           7         Nox, Kevin vs ETSU (11/17/17)           3.Point FG Att.         7         Green, Quade at #23/227 Tennessee (01/06/18)           7         Knox, Kevin vs RVIRV VTEXAS AMM (01/09/18)         (11/21/17)           3.Pt FG Pct (min 2 made)         0.000         (2.2)         Knox, Kevin vs Grugia (12/31/17)           3.Pt FG Pct (min 2 made)         1.000         (2.2)         Knox, Kevin vs Grugia (12/31/17)           3.Pt FG Pct (min 2 made)         0.000         (2.4)         Gabriel, Weryen or VS.CXA (12/29/17)           5.00         (3.4)         Green, Quade vs Gregia (12/31/17)         (11/21/17)           5.01         (3.4)         Gabriel, Weryen or VS.CXA (12/29/17)         (11/21/17)           6.01         Vashington, PJ vs RVIRV TEXAS A&M (01/09/18)<				
16         Dialo, Hamidou vs Havard (12/217)           FG Pct (min 5 made)         1000         (5-5)         Knox, Kevin vs RVRV TEXAS A&M (01/09/18)           3-Point FG Made         4         Dialo, Hamidou vs RV/RV Virginia Tech (12/17)           3-Point FG Made         4         Knox, Kevin vs FTSU (11/17/17)           3-Point FG Att.         7         Green, Quade at #23/22 Tennessee (01/06/18)           3-Point FG Att.         7         Dialo, Hamidou vs RV/RV Virginia Tech (12/16/17)           3-Point FG Att.         7         Dialo, Hamidou vs RV/RV Virginia Tech (12/16/17)           3-Point FG Att.         7         Dialo, Hamidou vs RV/RV Virginia Tech (12/16/17)           3-Point FG Att.         7         Dialo, Hamidou vs RV/RV Virginia Tech (12/16/17)           3-Pt FG Pct (min 2 made)         1000         (2-2)         Knox, Kevin vs ETSU (11/17/17)           3-Pt FG Pct (min 2 made)         1000         (2-2)         Knox, Kevin vs ETSU (12/17)           750         (3-4)         Gatriel, Wenyen at #23/22 Tennessee (01/06/18)         100           750         (3-4)         Gatriel, Wenyen at #23/22 Tennessee (01/06/18)         100           750         (3-4)         Gatriel, Wenyen at #23/22 Tennessee (01/06/18)         100           750         (3-4)         Gatriel, Wenyen at #23/22 Tennessee (01/06/18) </td <td></td> <td></td> <td></td> <td></td>				
16         Dialo, Hamidou vs Utah Valley (11/01/7)           FG Pct (min 5 made)         1,000         (5-5)         Knox, Kevin vs RV/RV TEXAS A&M (01/07/18)           3-Point FG Made         4         Dialo, Hamidou vs RV/RV Vfrginia Tech (12/16/17)           3-Point FG Made         7         Green, Quade at 22/22 Tennessee (01/06/18)           3-Point FG Att.         7         Dialo, Hamidou vs RV/RV Vfrginia Tech (12/16/17)           3-Point FG Att.         7         Knox, Kevin vs ETSU (11/17/17)           3-Point FG Att.         7         Knox, Kevin vs ETSU (11/17/17)           3-Point FG Made         1000         (2-2)         Knox, Kevin vs ETSU (11/17/17)           3-PI FG Pct (min 2 made)         1.000         (2-2)         Knox, Kevin vs ETSU (11/17/17)           3-PI FG Pct (min 2 made)         1.000         (2-2)         Knox, Kevin vs ETSU (11/17/17)           3-PI FG Pct (min 2 made)         1.000         (2-2)         Knox, Kevin vs ETSU (11/17/17)           5-0         (3-4)         Gabriel, Wenyen vs UCLA (12/23/17)         Free Throws Made         12           10         Gilgoous-Alexander vs Georgia (12/31/17)         Gilgoous-Alexander vs Georgia (12/31/17)           5-1         Compatibility Structure vs Rev vs RV/RV UCLA (12/23/17)         Gilgoous-Alexander vs Rev RV/RV LOUSVILLE (12/29/17)           5-10 </td <td></td> <td></td> <td></td> <td>-</td>				-
FG Pct (min 5 made)       1.000       (5-5)       Knox, Kevin vs RV/RV TEXAS A&M (01/09/18)         3.Point FG Made       4       Dellalo, Hamidou vs RVRV Vignan (11/22/17)         3.Point FG Att.       7       Green, Quade at #23/22 Tennessee (01/06/18)         3.Point FG Att.       7       Dellalo, Hamidou vs RVRV Vignan Tech (12/16/17)         3.Point FG Att.       7       Dellalo, Hamidou vs RVRV Vignan Tech (12/16/17)         3.Point FG Att.       7       Dellalo, Hamidou vs RVRV Vignan Tech (12/16/17)         3.Point FG Pct (min 2 made)       1.000       (2-2)       Knox, Kevin vs ETSU (11/17/17)         3.PI FG Pct (min 2 made)       1.000       (2-2)       Knox, Kevin vs ETSU (11/17/17)         3.PI FG Pct (min 2 made)       1.000       (2-2)       Knox, Kevin vs ETSU (11/17/17)         3.PI FG Pct (min 2 made)       1.000       (2-2)       Knox, Kevin vs ETSU (11/12/17)         Free Throws Made       12       Gilgeous-Alexander vs Georgia (12/31/17)         Free Throw Att.       13       Gilgeous-Alexander vs Georgia (12/31/17)         Free Throw Att.       13       Gilgeous-Alexander vs Georgia (12/31/17)         FT Pct (min 3 made)       1.000       (P-9)       Washington, PJ vs Mornmouth (12/9/17)         FT Pct (min 3 made)       1.000       (P-9)       Washington, PJ vs NV/RV TEXAS A				
900         (9-10)         Richards, Nick vs Fort Wayne (11/22/17)           3-Point FG Made         4         Diallo, Hamidou vs RV/RV Virginia Tech (12/16/17)           3-Point FG Att.         7         Green, Ouade at #23/22 Tennessee (01/06/18)           7         Diallo, Hamidou vs RV/RV Virginia Tech (12/16/17)           3-Point FG Att.         7         Knox, Kevin vs Havard (12/27)           7         Knox, Kevin vs Havard (12/27)           3-Po FC (min 2 made)         1.000         (2-2)           7.50         (3-4)         Gabriel, Wenyen vs ETSU (11/17/17)           3-PI FC Pct (min 2 made)         1.000         (2-2)           7.50         (3-4)         Gabriel, Wenyen vs UCLA (12/23/17)           7.50         (3-4)         Gilgeous-Alexander vs Georgia (12/31/17)           7.50         (3-4)         Gilgeous-Alexander vs Georgia (12/31/17)           7.50         (3-4)         Gilgeous-Alexander vs Hore (12/9/17)           7.50         Vashingion, PJ vs RV/RV USAS AsM (	EC Det (min 5 made)		(5.5)	
3-Point FG Made         4         Diallo, Hamidou vs RV/RV, Virginia Tech (12/16/17)           4         Knox, Kevin vs ETSU (11/17/17)           3-Point FG Att.         7         Green, Quade at 23/22 Tennessee (01/06/18)           7         Knox, Kevin vs Harvard (12/2/17)           7         Knox, Kevin vs ETSU (11/17/17)           3-Pt FG Pct (min 2 made)         1.000         (2-2)           7         Knox, Kevin vs RV/RV TEXAS A&M (01/09/18)           7.50         (3-4)         Gabriel, Wenyen at #23/22 Tennessee (01/06/18)           7.50         (3-4)         Gabriel, Wenyen at #23/22 Tennessee (01/06/18)           7.50         (3-4)         Gabriel, Wenyen vs UCLA (12/23/17)           7         Knox, Kevin vs RV/RV LOUISVILLE (12/29/17)           7         Free Throws Made         12           10         Washington, PJ vs Monnouth (12/9/17)           7         Free Throw Att.         13           10         Washington, PJ vs Nonnouth (12/9/17)           7         Richards, Nick vs Toit vs UC (11/2/17)           7         Richards, Nick vs Fort Wayne (11/2/17)	r G Fct (IIIII 5 IIIade)		• •	
4         Knox, Kevin vs ETSU (11/17/17)           3-Point FG Att.         7         Green, Quade at #23/22 Tennesse (01/06/18)           7         Diallo, Hamidou vs RV/RV Virginia Tech (12/16/17)           7         Knox, Kevin vs Harvard (12/2/17)           7         Knox, Kevin vs ETSU (11/17/17)           3-PI FG Pct (min 2 made)         1.000         (2-2)           7         Knox, Kevin vs ETSU (11/17/17)           3-PI FG Pct (min 2 made)         1.000         (2-2)           7         Knox, Kevin vs ETSU (11/17/17)           3-PI FG Pct (min 2 made)         1.000         (2-2)           7         Knox, Kevin vs ETSU (11/17/17)           3-PI FG Pct (min 2 made)         1.000         (2-2)           7         Knox, Kevin vs ETSU (11/17/17)           7         Gabriel, Wenyen at #23/22 Tennessee (01/06/18)           7         Gabriel, Wenyen at #23/22 Tennessee (01/06/18)           7         Gilgeous-Alexander vs Georgia (12/31/17)           7         Washington, PJ vs RV/RV TEXAS A&M (01/09/18)           10         Washington, PJ vs RV/RV TEXAS A&M (01/09/18)           10         Diallo, Hamidou vs Monmouth (12/9/17)           Free Throw Att.         13         Gilgeous-Alexander vs Georgia (12/31/17)           1000         (4-9) <td>2 Doint EC Mada</td> <td></td> <td>(9-10)</td> <td></td>	2 Doint EC Mada		(9-10)	
3-Point FG Att.         7         Green, Ouade at #23/22 Tennessee (01/06/18)           7         Diallo, Hamidou vs RV/RV Virginia Tech (12/16/17)           7         Knox, Kevin vs Harvard (12/2/17)           7         Knox, Kevin vs ETSU (11/17/17)           3-PI FG Pct (min 2 made)         1.000         (2-2)           7         Knox, Kevin vs RV/RV TEXAS A&M (01/09/18)           750         (3-4)         Gabriel, Wenyen at #23/22 Tennessee (01/06/18)           750         (3-4)         Gabriel, Wenyen vs UCLA (12/22/17)           Free Throws Made         12         Gilgeous-Alexander vs Georgia (12/31/17)           Free Throw Att.         13         Gilgeous-Alexander vs Georgia (12/31/17)           Free Throw Att.         13         Gilgeous-Alexander vs Georgia (12/31/17)           10         Washington, PJ vs Mormouth (12/9/17)           FT Pct (min 3 made)         1.000         (9-9)           1.000         (6-6)         Washington, PJ vs RV/RV TEXAS A&M (01/09/18)           1.000         (6-6)         Washington, PJ vs Mormouth (12/9/17)           FT Pct (min 3 made)         1.000         (6-6)           1.000         (6-6)         Washington, PJ vs RV/RV LOUISVILLE (12/29/17)           1.000         (4-4)         Knox, Kevin vs Harvard (12/2/17)	5-POINT PG Made			
7         Diallo, Hamidou vs RV/RV Virginia Tech (12/16/17)           7         Knox, Kevin vs Bravard (12/2/17)           3-PI FG Pct (min 2 made)         1.000         (2-2)           7.50         (3-4)         Gabriel, Wenyen at #23/22 Tennessee (01/06/18)           7.50         (3-4)         Gabriel, Wenyen at #23/22 Tennessee (01/06/18)           7.50         (3-4)         Gabriel, Wenyen at #23/22 Tennessee (01/06/18)           7.50         (3-4)         Gabriel, Wenyen vs UCLA (12/23/17)           Free Throws Made         12         Gilgeous-Alexander vs Georgia (12/31/17)           Free Throw Att.         13         Gilgeous-Alexander vs Georgia (12/31/17)           Free Throw Att.         13         Gilgeous-Alexander vs Georgia (12/31/17)           Free Throw Att.         13         Gilgeous-Alexander vs Georgia (12/91/17)           Free Throw Att.         13         Gilgeous-Alexander vs Georgia (12/91/17)           Free Throw Att.         10         Washington, PJ vs Monmouth (12/9/17)           FT Pct (min 3 made)         1.000         (8-9)         Washington, PJ vs Monmouth (12/9/17)           FT Pct (min 3 made)         1.000         (4-4)         Knox, Kevin at #32/322 Tennessee (01/06/18)           1.000         (6-6)         Washington, PJ vs RV/RV LOUISVILLE (12/29/17) <td< td=""><td>2 Doint EC Att</td><td></td><td></td><td></td></td<>	2 Doint EC Att			
7         Knox, Kevin vs Harvard (12/2/17)           3-PI FG Pct (min 2 made)         1.000         (2-2)         Knox, Kevin vs RV/RV         TEXAS A&M (01/09/18)           .750         (3-4)         Gabriel, Wenyen at #23/22 Tennessee (01/06/18)         .750         (3-4)         Gabriel, Wenyen at #23/22 Tennessee (01/06/18)           .750         (3-4)         Gabriel, Wenyen vs UCLA (12/23/17)         .750         (3-4)         Gabriel, Wenyen vs UCLA (12/23/17)           Free Throws Made         12         Gilgeous-Alexander vs Georgia (12/31/17)         .750         .750         (3-4)         Gabriel, Wenyen vs UCLA (12/23/17)           Free Throw Att.         13         Gilgeous-Alexander vs Georgia (12/31/17)         .750	3-Point FG All.	-		
7         Knox, Kevin vs ETSU (11/17/17)           3-Pt FG Pct (min 2 made)         1.000         (2-2)         Knox, Kevin vs RV/RV TEXAS A&M (01/09/18)           .750         (3-4)         Gabriel, Wenyen at #23/22 Tennessee (01/06/18)           .750         (3-4)         Gabriel, Wenyen at #23/22 Tennessee (01/06/18)           .750         (3-4)         Gabriel, Wenyen at #23/22 Tennessee (01/06/18)           .750         (3-4)         Gabriel, Wenyen vs UCLA (12/23/17)           Free Throws Made         12         Gilgeous-Alexander vs Georgia (12/31/17)           Free Throw Att.         13         Gilgeous-Alexander vs Georgia (12/21/17)           10         Knox, Kevin vs UC (11/26/17)         FT           FT Pct (min 3 made)         1.000         (9-9)         Washington, PJ vs RV/RV LOUISVILLE (12/29/17)           1.000         (6-6)         Washington, PJ vs RV/RV LOUISVILLE (12/29/17)         1.000           1.000         (4-4)         Knox, Kevin vs Fort Way				
3-PI FG Pct (min 2 made)         1.000         (2-2)         Knox, Kevin vs RV/RV TEXAS A&M (01/09/18)           750         (3-4)         Gabriel, Wenyen at #23/22 Tennessee (01/06/18)           750         (3-4)         Gabriel, Wenyen st UCLA (12/23/17)           Free Throws Made         12         Gilgeous-Alexander vs Georgia (12/31/17)           Free Throw Att.         13         Gilgeous-Alexander vs Georgia (12/21/17)           Free Throw Att.         13         Gilgeous-Alexander vs Harvard (12/2/17)           Free Throw Att.         1.000         (6-6)         Washington, PJ vs RV/RV LOUISVILLE (12/29/17)           Free throw Att.		-		
.750         (3.4)         Gabriel, Wenyen at #23/22 Tennessee (01/06/18)           .750         (3.4)         Green, Quade vs RV/RV LOUSVILLE (12/29/17)           Free Throws Made         12         Gilgeous-Alexander vs Georgia (12/31/17)           Free Throw Att.         13         Gilgeous-Alexander vs Georgia (12/31/17)           Free Throw Att.         10         Vashington, PJ vs RV/RV TEXAS A&M (01/09/18)           Free Throw Att.         100         Vashington, PJ vs Wonmouth (12/9/17)           100         K8.90         Gilgeous-Alexander vs Harvard (12/2/17)           1000         (6-8)         Washington, PJ vs RV/RV LOUSVILLE (12/29/17)           1000         (6-4)         Knox, Kevin vs Warvard (12/2/17)           1000         (4-4)         Knox, Kevin vs Wermont (11/12/17)			(0, 0)	
.750         (3-4)         Green, Quade vs RV/RV LOUISVILLE (12/29/17)           .750         (3-4)         Gabriel, Wenyen vs UCLA (12/23/17)           Free Throws Made         12         Gilgeous-Alexander vs Georgia (12/31/17)           Free Throw Att.         13         Gilgeous-Alexander vs Georgia (12/31/17)           Free Throw Att.         13         Gilgeous-Alexander vs Georgia (12/31/17)           Free Throw Att.         13         Gilgeous-Alexander vs Georgia (12/31/17)           Free Throw Att.         10         Washington, PJ vs RV/RV TEXAS A&M (01/09/18)           To         Washington, PJ vs RV/RV TEXAS A&M (01/09/18)         Noncouth (12/9/17)           FT Pct (min 3 made)         1.000         (9-9)         Washington, PJ vs Nonmouth (12/9/17)           FT Pct (min 3 made)         1.000         (9-9)         Washington, PJ vs RV/RV LOUISVILLE (12/29/17)           1.000         (8-8)         Gilgeous-Alexander vs Harvard (12/2/17)         Noncouth (12/9/17)           1.000         (6-6)         Washington, PJ vs RV/RV LOUISVILLE (12/29/17)         Noncouth (12/9/17)           1.000         (4-4)         Knox, Kevin vs Harvard (12/2/17)         Noncouth (11/2/17)           1.000         (4-4)         Knox, Kevin vs Harvard (12/2/17)         Gilgeous-Alexander vs Urant (11/12/17)           1.000         (4	3-Pt FG Pct (min 2 made)			
.750         (3.4)         Gabriel, Wenyen vs UCLA (12/23/17)           Free Throws Made         12         Gilgeous-Alexander vs Georgia (12/31/17)           9         Washington, PJ vs Monmouth (12/9/17)           Free Throw Att.         13         Gilgeous-Alexander vs Georgia (12/31/17)           Free Throw Att.         13         Gilgeous-Alexander vs Georgia (12/31/17)           Free Throw Att.         13         Gilgeous-Alexander vs Georgia (12/31/17)           Free Throws Made         10         Washington, PJ vs RV/RV TEXAS & MM (01/09/18)           10         Washington, PJ vs RV/RV TEXAS & MM (01/09/18)         Montouth (12/9/17)           10         Knox, Kevin vs UIC (11/26/17)         Knox, Kevin vs UIC (11/26/17)           FT Pct (min 3 made)         1.000         (9-9)         Washington, PJ vs RV/RV LOUISVILLE (12/27/17)           1.000         (8-8)         Gilgeous-Alexander vs Harvard (12/2/17)         Montouth (11/00/01/01)           1.000         (4-4)         Knox, Kevin vs Vermont (11/12/17)         Montouth (12/9/17)           1.000         (4-4)         Knox, Kevin vs Vermont (11/12/17)         Montouth (12/9/17)           1.000         (4-4)         Knox, Kevin vs Vermont (11/12/17)         Montouth (12/9/17)           1.000         (4-4)         Knox, Kevin vs Uath Valey (11/10/17)         Mont				
Free Throws Made         12         Gilgeous-Alexander vs Georgia (12/31/17)           9         Washington, PJ vs Monmouth (12/9/17)           Free Throw Att.         13         Gilgeous-Alexander vs Georgia (12/31/17)           10         Washington, PJ vs RV/RV TEXAS A&M (01/09/18)         10           10         Dialiol, Hamidou vs Monmouth (12/9/17)         10           10         Knox, Kevin vs UIC (11/26/17)         10           FT Pct (min 3 made)         1.000         (9-9)         Washington, PJ vs Monmouth (12/9/17)           FT Pct (min 3 made)         1.000         (9-9)         Washington, PJ vs Monmouth (12/9/17)           FT Pct (min 3 made)         1.000         (9-9)         Washington, PJ vs RV/RV LOUISVILLE (12/29/17)           FT Pct (min 3 made)         1.000         (9-9)         Washington, PJ vs RV/RV LOUISVILLE (12/29/17)           FT Pct (min 3 made)         1.000         (4-4)         Knox, Kevin avgne (11/22/17)           1.000         (4-4)         Knox, Kevin avgne (11/22/17)         1.000           1.000         (4-4)         Knox, Kevin avgna avgne (11/22/17)         1.000           1.000         (4-4)         Knox, Kevin avgna avgna (12/21/17)         1.000           1.000         (4-4)         Knox, Kevin avgna (12/21/17)         1.000				
9         Washington, PJ vs Monmouth (12/9/17)           Free Throw Att.         13         Gilgeous-Alexander vs Georgia (12/31/17)           10         Washington, PJ vs RV/RV TEXAS A&M (01/09/18)           10         Diallo, Hamidou vs Monmouth (12/9/17)           10         Knox, Kevin vs UIC (11/26/17)           FT Pct (min 3 made)         1.000         (9-9)           10         Knox, Kevin vs UIC (11/26/17)           FT Pct (min 3 made)         1.000         (8-8)           10         (Gilgeous-Alexander vs Harvard (12/2/17)           10         (6-6)         Washington, PJ vs RV/RV LOUISVILLE (12/29/17)           1000         (4-4)         Knox, Kevin va Harvard (12/2/17)           1000         (4-4)         Knox, Kevin va Harvard (11/12/17)           1000         (4-4)         Knox, Kevin va Vermont (11/12/17)           1000         (4-4)         Knox, Kevin va Vermont (11/12/17)           1000         (3-3)         Gilgeous-Alexander at LSU (1/3/18)           1000         (3-3)         Gilgeous-Alexander at LSU (1/3/18) </td <td></td> <td></td> <td>(3-4)</td> <td></td>			(3-4)	
Free Throw Att.         13         Gilgeous-Alexander vs Georgia (12/31/17)           10         Washington, PJ vs RV/RV TEXAS A&M (01/09/18)           10         Diallo, Hamidou vs Monmouth (12/9/17)           10         Knox, Kevin vs UIC (11/26/17)           FT Pct (min 3 made)         1.000         (9-9)           1000         (8-8)         Gilgeous-Alexander vs Harvard (12/2/17)           1000         (7-7)         Richards, Nick vs Fort Wayne (11/22/17)           1.000         (6-6)         Washington, PJ vs RV/RV LOUISVILLE (12/29/17)           1.000         (6-6)         Washington, PJ vs RV/RV LOUISVILLE (12/29/17)           1.000         (4-4)         Knox, Kevin at #23/22 Tennessee (01/06/18)           1.000         (4-4)         Knox, Kevin vs Harvard (12/2/17)           1.000         (4-4)         Knox, Kevin vs Vermont (11/12/17)           1.000         (4-4)         Knox, Kevin vs Vermont (11/12/17)           1.000         (4-4)         Green, Quade vs Utah Valley (11/10/17)           1.000         (3-3)         Gilgeous-Alexander at LSU (1/3/18)           1.000         (3-3)         Diallo, Hamidou vs UC (11/26/17)           Rebounds         15         Richards, Nick vs Fort Wayne (11/22/17)           1.000         (3-3)         Diallo, Hamidou vs	Free Throws Made			
10         Washington, PJ vs RV/RV TEXAS A&M (01/09/18)           10         Diallo, Hamidou vs Monmouth (12/9/17)           10         Knox, Kevin vs UIC (11/26/17)           FT Pct (min 3 made)         1.000         (9-9)           1.000         (8-8)         Gilgeous-Alexander vs Harvard (12/2/17)           1.000         (8-8)         Gilgeous-Alexander vs Harvard (12/2/17)           1.000         (7-7)         Richards, Nick vs Fort Wayne (11/22/17)           1.000         (6-6)         Washington, PJ vs RV/RV LOUISVILLE (12/29/17)           1.000         (6-6)         Washington, PJ vs RV/RV LOUISVILLE (12/29/17)           1.000         (4-4)         Knox, Kevin vs Harvard (12/2/17)           1.000         (4-4)         Knox, Kevin vs Harvard (12/2/17)           1.000         (4-4)         Knox, Kevin vs Vermont (11/12/17)           1.000         (4-4)         Knox, Kevin vs Vermont (11/12/17)           1.000         (4-4)         Green, Quade vs Utah Valley (11/10/17)           1.000         (3-3)         Gilgeous-Alexander at LSU (1/3/18)           1.000         (3-3)         Diallo, Hamidou vs UIC (11/26/17)           Rebounds         15         Richards, Nick vs Fort Wayne (11/22/17)           13         Gabriel, Wenyen vs Utah Valley (11/10/17)				-
10         Diallo, Hamidou vs Monmouth (12/9/17)           10         Knox, Kevin vs UIC (11/26/17)           FT Pct (min 3 made)         1.000         (9-9)         Washington, PJ vs Monmouth (12/9/17)           1.000         (8-8)         Gilgeous-Alexander vs Harvard (12/2/17)           1.000         (7-7)         Richards, Nick vs Fort Wayne (11/22/17)           1.000         (6-6)         Washington, PJ vs RV/RV LOUISVILLE (12/29/17)           1.000         (4-4)         Knox, Kevin at #23/22 Tennessee (01/06/18)           1.000         (4-4)         Knox, Kevin vs Harvard (12/217)           1.000         (4-4)         Knox, Kevin vs Harvard (12/217)           1.000         (4-4)         Knox, Kevin vs Harvard (12/217)           1.000         (4-4)         Knox, Kevin vs Vermont (11/12/17)           1.000         (4-4)         Knox, Kevin vs Vermont (11/12/17)           1.000         (4-4)         Knox, Kevin vs Vermont (11/12/17)           1.000         (4-4)         Green, Quade vs Utah Valley (11/10/17)           1.000         (3-3)         Gilgeous-Alexander at LSU (1/3/18)           1.000         (3-3)         Diallo, Hamidou vs UIC (11/26/17)           Rebounds         15         Richards, Nick vs Fort Wayne (11/22/17)           1.3         Gab	Free Throw Att.			
10         Knox, Kevin vs UIC (11/26/17)           FT Pct (min 3 made)         1.000         (9-9)         Washington, PJ vs Monmouth (12/9/17)           1.000         (8-8)         Gilgeous-Alexander vs Harvard (12/2/17)           1.000         (7-7)         Richards, Nick vs Fort Wayne (11/22/17)           1.000         (6-6)         Washington, PJ vs RV/RV LOUISVILLE (12/29/17)           1.000         (4-4)         Knox, Kevin at #23/22 Tennessee (01/06/18)           1.000         (4-4)         Knox, Kevin vs Harvard (12/2/17)           1.000         (4-4)         Knox, Kevin vs Vermont (11/12/17)           1.000         (4-4)         Green, Quade vs Utah Valley (11/10/17)           1.000         (3-3)         Gilgeous-Alexander at LSU (1/2/3/17)           1.000         (3-3)         Diallo, Hamidou vs UIC (11/26/17)           Rebounds         15         Richards, Nick vs Fort Wayne (11/22/17)           13         Gabriel, Wenyen vs Utah Valley (11/10/17)           Assists				-
FT Pct (min 3 made)       1.000       (9-9)       Washington, PJ vs Monmouth (12/9/17)         1.000       (8-8)       Gilgeous-Alexander vs Harvard (12/2/17)         1.000       (7-7)       Richards, Nick vs Fort Wayne (11/22/17)         1.000       (6-6)       Washington, PJ vs RV/RV LOUISVILLE (12/29/17)         1.000       (4-4)       Knox, Kevin at #23/22 Tennessee (01/06/18)         1.000       (4-4)       Knox, Kevin vs Harvard (12/2/17)         1.000       (4-4)       Knox, Kevin vs Harvard (12/2/17)         1.000       (4-4)       Knox, Kevin vs Harvard (12/2/17)         1.000       (4-4)       Knox, Kevin vs Vermont (11/12/17)         1.000       (4-4)       Knox, Kevin vs Vermont (11/12/17)         1.000       (4-4)       Green, Quade vs Utah Valley (11/10/17)         1.000       (3-3)       Gilgeous-Alexander at LSU (1/3/18)         1.000       (3-3)       Diallo, Hamidou vs UIC (11/26/17)         Rebounds       15       Richards, Nick vs Fort Wayne (11/22/17)         1.3       Gabriel, Wenyen vs Utah Valley (11/10/17)         Assists       9       Gilgeous-Alexander vs Monmouth (12/9/17)         6       Gilgeous-Alexander vs UIC (11/26/17)         6       Gilgeous-Alexander vs UIC (11/26/17)				
1.000       (8-8)       Gilgeous-Alexander vs Harvard (12/2/17)         1.000       (7-7)       Richards, Nick vs Fort Wayne (11/22/17)         1.000       (6-6)       Washington, PJ vs RV/RV LOUISVILLE (12/29/17)         1.000       (4-4)       Knox, Kevin at #23/22 Tennessee (01/06/18)         1.000       (4-4)       Knox, Kevin vs Harvard (12/2/17)         1.000       (4-4)       Knox, Kevin vs Harvard (12/2/17)         1.000       (4-4)       Killeya-Jones, Sacha vs Vermont (11/12/17)         1.000       (4-4)       Killeya-Jones, Sacha vs Vermont (11/12/17)         1.000       (4-4)       Knox, Kevin vs Vermont (11/12/17)         1.000       (4-4)       Green, Quade vs Utah Valley (11/10/17)         1.000       (3-3)       Gilgeous-Alexander at LSU (1/3/18)         1.000       (3-3)       Diallo, Hamidou vs UIC (11/26/17)         Rebounds       15       Richards, Nick vs Fort Wayne (11/22/17)         1.3       Gabriel, Wenyen vs Utah Valley (11/10/17)         Assists       9       Gilgeous-Alexander vs Monmouth (12/9/17)         6       Gilgeous-Alexander vs Monmouth (12/9/17)         6       Gilgeous-Alexander vs UIC (11/26/17)				· · ·
1.000       (7-7)       Richards, Nick vs Fort Wayne (11/22/17)         1.000       (6-6)       Washington, PJ vs RV/RV LOUISVILLE (12/29/17)         1.000       (4-4)       Knox, Kevin at #23/22 Tennessee (01/06/18)         1.000       (4-4)       Knox, Kevin vs Harvard (12/2/17)         1.000       (4-4)       Killeya-Jones, Sacha vs Vermont (11/12/17)         1.000       (4-4)       Killeya-Jones, Sacha vs Vermont (11/12/17)         1.000       (4-4)       Knox, Kevin vs Vermont (11/12/17)         1.000       (4-4)       Knox, Kevin vs Vermont (11/12/17)         1.000       (4-4)       Knox, Kevin vs Vermont (11/12/17)         1.000       (4-4)       Green, Quade vs Utah Valley (11/10/17)         1.000       (3-3)       Gilgeous-Alexander at LSU (1/3/18)         1.000       (3-3)       Usahington, PJ vs UCLA (12/23/17)         1.000       (3-3)       Diallo, Hamidou vs UIC (11/26/17)         Rebounds       15       Richards, Nick vs Fort Wayne (11/22/17)         13       Gabriel, Wenyen vs Utah Valley (11/10/17)         Assists       9       Gilgeous-Alexander vs Monmouth (12/9/17)         6       Gilgeous-Alexander at #23/22 Tennessee (01/06/18)         6       Gilgeous-Alexander vs UIC (11/26/17)	FT Pct (min 3 made)			<b>o</b>
1.000       (6-6)       Washington, PJ vs RV/RV LOUISVILLE (12/29/17)         1.000       (4-4)       Knox, Kevin at #23/22 Tennessee (01/06/18)         1.000       (4-4)       Knox, Kevin vs Harvard (12/2/17)         1.000       (4-4)       Killeya-Jones, Sacha vs Vermont (11/12/17)         1.000       (4-4)       Knox, Kevin vs Vermont (11/12/17)         1.000       (4-4)       Knox, Kevin vs Vermont (11/12/17)         1.000       (4-4)       Green, Quade vs Utah Valley (11/10/17)         1.000       (4-4)       Green, Quade vs Utah Valley (11/10/17)         1.000       (3-3)       Gilgeous-Alexander at LSU (1/3/18)         1.000       (3-3)       Uashington, PJ vs UCLA (12/23/17)         1.000       (3-3)       Diallo, Hamidou vs UIC (11/26/17)         Rebounds       15       Richards, Nick vs Fort Wayne (11/22/17)         13       Gabriel, Wenyen vs Utah Valley (11/10/17)         Assists       9       Gilgeous-Alexander vs Monmouth (12/9/17)         6       Gilgeous-Alexander at #23/22 Tennessee (01/06/18)         6       Gilgeous-Alexander vs UIC (11/26/17)				
1.000       (4-4)       Knox, Kevin at #23/22 Tennessee (01/06/18)         1.000       (4-4)       Knox, Kevin vs Harvard (12/2/17)         1.000       (4-4)       Killeya-Jones, Sacha vs Vermont (11/12/17)         1.000       (4-4)       Kinox, Kevin vs Vermont (11/12/17)         1.000       (4-4)       Knox, Kevin vs Vermont (11/12/17)         1.000       (4-4)       Knox, Kevin vs Vermont (11/12/17)         1.000       (4-4)       Green, Quade vs Utah Valley (11/10/17)         1.000       (3-3)       Gilgeous-Alexander at LSU (1/3/18)         1.000       (3-3)       Gilgeous-Alexander at LSU (1/2/17)         1.000       (3-3)       Diallo, Hamidou vs UIC (11/26/17)         Rebounds       15       Richards, Nick vs Fort Wayne (11/22/17)         13       Gabriel, Wenyen vs Utah Valley (11/10/17)         Assists       9       Gilgeous-Alexander vs Monmouth (12/9/17)         6       Gilgeous-Alexander vs UIC (11/26/17)         6       Gilgeous-Alexander vs UIC (11/26/17)				
1.000       (4-4)       Knox, Kevin vs Harvard (12/2/17)         1.000       (4-4)       Killeya-Jones, Sacha vs Vermont (11/12/17)         1.000       (4-4)       Knox, Kevin vs Vermont (11/12/17)         1.000       (4-4)       Green, Quade vs Utah Valley (11/10/17)         1.000       (4-4)       Green, Quade vs Utah Valley (11/10/17)         1.000       (3-3)       Gilgeous-Alexander at LSU (1/3/18)         1.000       (3-3)       Washington, PJ vs UCLA (12/23/17)         1.000       (3-3)       Diallo, Hamidou vs UIC (11/26/17)         Rebounds       15       Richards, Nick vs Fort Wayne (11/22/17)         13       Gabriel, Wenyen vs Utah Valley (11/10/17)         Assists       9       Gilgeous-Alexander at #23/22 Tennessee (01/06/18)         6       Gilgeous-Alexander vs UIC (11/26/17)				
1.000       (4-4)       Killeya-Jones, Sacha vs Vermont (11/12/17)         1.000       (4-4)       Knox, Kevin vs Vermont (11/12/17)         1.000       (4-4)       Green, Quade vs Utah Valley (11/10/17)         1.000       (4-4)       Green, Quade vs Utah Valley (11/10/17)         1.000       (3-3)       Gilgeous-Alexander at LSU (1/3/18)         1.000       (3-3)       Washington, PJ vs UCLA (12/23/17)         1.000       (3-3)       Diallo, Hamidou vs UIC (11/26/17)         Rebounds       15       Richards, Nick vs Fort Wayne (11/22/17)         13       Gabriel, Wenyen vs Utah Valley (11/10/17)         Assists       9       Gilgeous-Alexander at #23/22 Tennessee (01/06/18)         6       Gilgeous-Alexander vs UIC (11/26/17)				
1.000       (4-4)       Knox, Kevin vs Vermont (11/12/17)         1.000       (4-4)       Green, Quade vs Utah Valley (11/10/17)         1.000       (3-3)       Gilgeous-Alexander at LSU (1/3/18)         1.000       (3-3)       Washington, PJ vs UCLA (12/23/17)         1.000       (3-3)       Diallo, Hamidou vs UIC (11/26/17)         Rebounds       15       Richards, Nick vs Fort Wayne (11/22/17)         13       Gabriel, Wenyen vs Utah Valley (11/10/17)         Assists       9       Gilgeous-Alexander at #23/22 Tennessee (01/06/18)         6       Gilgeous-Alexander vs UIC (11/26/17)				· · ·
1.000       (4-4)       Green, Quade vs Utah Valley (11/10/17)         1.000       (3-3)       Gilgeous-Alexander at LSU (1/3/18)         1.000       (3-3)       Washington, PJ vs UCLA (12/23/17)         1.000       (3-3)       Diallo, Hamidou vs UIC (11/26/17)         Rebounds       15       Richards, Nick vs Fort Wayne (11/22/17)         13       Gabriel, Wenyen vs Utah Valley (11/10/17)         Assists       9       Gilgeous-Alexander at #23/22 Tennessee (01/06/18)         6       Gilgeous-Alexander vs UIC (11/26/17)				
1.000       (3-3)       Gilgeous-Alexander at LSU (1/3/18)         1.000       (3-3)       Washington, PJ vs UCLA (12/23/17)         1.000       (3-3)       Diallo, Hamidou vs UIC (11/26/17)         Rebounds       15       Richards, Nick vs Fort Wayne (11/22/17)         13       Gabriel, Wenyen vs Utah Valley (11/10/17)         Assists       9       Gilgeous-Alexander vs Monmouth (12/9/17)         6       Gilgeous-Alexander at #23/22 Tennessee (01/06/18)         6       Gilgeous-Alexander vs UIC (11/26/17)				
1.000       (3-3)       Washington, PJ vs UCLA (12/23/17)         1.000       (3-3)       Diallo, Hamidou vs UIC (11/26/17)         Rebounds       15       Richards, Nick vs Fort Wayne (11/22/17)         13       Gabriel, Wenyen vs Utah Valley (11/10/17)         Assists       9       Gilgeous-Alexander vs Monmouth (12/9/17)         6       Gilgeous-Alexander at #23/22 Tennessee (01/06/18)         6       Gilgeous-Alexander vs UIC (11/26/17)				
1.000(3-3)Diallo, Hamidou vs UIC (11/26/17)Rebounds15Richards, Nick vs Fort Wayne (11/22/17)13Gabriel, Wenyen vs Utah Valley (11/10/17)Assists9Gilgeous-Alexander vs Monmouth (12/9/17)6Gilgeous-Alexander at #23/22 Tennessee (01/06/18)6Gilgeous-Alexander vs UIC (11/26/17)				-
Rebounds       15       Richards, Nick vs Fort Wayne (11/22/17)         13       Gabriel, Wenyen vs Utah Valley (11/10/17)         Assists       9       Gilgeous-Alexander vs Monmouth (12/9/17)         6       Gilgeous-Alexander at #23/22 Tennessee (01/06/18)         6       Gilgeous-Alexander vs UIC (11/26/17)				
13       Gabriel, Wenyen vs Utah Valley (11/10/17)         Assists       9       Gilgeous-Alexander vs Monmouth (12/9/17)         6       Gilgeous-Alexander at #23/22 Tennessee (01/06/18)         6       Gilgeous-Alexander vs UIC (11/26/17)			(3-3)	
Assists       9       Gilgeous-Alexander vs Monmouth (12/9/17)         6       Gilgeous-Alexander at #23/22 Tennessee (01/06/18)         6       Gilgeous-Alexander vs UIC (11/26/17)	Rebounds			
6Gilgeous-Alexander at #23/22 Tennessee (01/06/18)6Gilgeous-Alexander vs UIC (11/26/17)		13		
6 Gilgeous-Alexander vs UIC (11/26/17)	Assists			
		6		Gilgeous-Alexander at #23/22 Tennessee (01/06/18)
6 Gilgeous-Alexander vs ETSU (11/17/17)		6		
		6		Gilgeous-Alexander vs ETSU (11/17/17)

Steals	4	Gilgeous-Alexander vs Fort Wayne (11/22/17)
Sicuis	4	Gilgeous-Alexander vs Fort Wayne (11/2/17)
	4	Knox, Kevin vs Utah Valley (11/10/17)
Disakad Shata	4	
Blocked Shots	4	Washington, PJ vs Monmouth (12/9/17)
	4	Washington, PJ vs #4/3 Kansas (11/14/17)
Turnovers	1	Knox, Kevin vs Monmouth (12/9/17)
	6	Knox, Kevin vs ETSU (11/17/17)
	6	Washington, PJ vs ETSU (11/17/17)
	6	Gilgeous-Alexander vs #4/3 Kansas (11/14/17)
Fouls	5	Gabriel, Wenyen at #23/22 Tennessee (01/06/18)
	5	Diallo, Hamidou at #23/22 Tennessee (01/06/18)
	5	Washington, PJ vs Georgia (12/31/17)
	5	Knox, Kevin vs RV/RV LOUISVILLE (12/29/17)
	5	Washington, PJ vs Harvard (12/2/17)
	5	Washington, PJ vs ETSU (11/17/17)
Minutes	39	Gilgeous-Alexander vs RV/RV TEXAS A&M (01/09/18)
	38	Gilgeous-Alexander at #23/22 Tennessee (01/06/18)
	37	Knox, Kevin vs #4/3 Kansas (11/14/17)
	37	Knox, Kevin vs Utah Valley (11/10/17)
	36	Washington, PJ at LSU (1/3/18)
	36	Knox, Kevin vs Harvard (12/2/17)
	36	Gilgeous-Alexander vs Utah Valley (11/10/17)



## 2017-18 Kentucky Men's Basketball Kentucky Opponent High/Low Analysis (as of Jan 09, 2018) All games



## OPPONENT INDIVIDUAL GAME HIGHS

Points	25		Towns, Seth vs Harvard (12/2/17)
	24		Duop Reath at LSU (1/3/18)
	21		Davis, Tyler vs RV/RV TEXAS A&M (01/09/18)
	20		Schofield, Admiral at #23/22 Tennessee (01/06/18)
	20		Wilkes, Kris vs UCLA (12/23/17)
	20		Holiday, Aaron vs UCLA (12/23/17)
	20		Hill, Ahmed vs RV/RV Virginia Tech (12/16/17)
Field Goals Made	11		Duop Reath at LSU (1/3/18)
	8		Davis, Tyler vs RV/RV TEXAS A&M (01/09/18)
	8		Schofield, Admiral at #23/22 Tennessee (01/06/18)
	8		Towns, Seth vs Harvard (12/2/17)
	8		Bell-Haynes, Trae vs Vermont (11/12/17)
Field Goal Att.	18		Mykhailiuk, Svi vs #4/3 Kansas (11/14/17)
	10		Duop Reath at LSU $(1/3/18)$
FG Pct (min 5 made)	1.000	(5-5)	Azubuike, Udoka vs #4/3 Kansas (11/14/17)
r G r ct (min 5 made)	.875	(7-8)	Jurkin, Peter vs ETSU (11/17/17)
3-Point FG Made	.075	(7-0)	Towns, Seth vs Harvard (12/2/17)
3-Follit FG Made	5		Hill, Ahmed vs RV/RV Virginia Tech (12/16/17)
	5		Konchar, John vs Fort Wayne (11/22/17)
3-Point FG Att.	11		
3-Point FG All.			HAMMOND, DEION vs Monmouth (12/9/17)
2 Dt FC Dat (min 2 made)	11	(2, 2)	Harrell, Kason vs Fort Wayne (11/22/17)
3-Pt FG Pct (min 2 made)	1.000	(2-2)	Ali, Prince vs UCLA (12/23/17)
Face Theory Made	.857	(6-7)	Towns, Seth vs Harvard (12/2/17)
Free Throws Made	6		Maten, Yante vs Georgia (12/31/17)
	6		Dixson, Dikembe vs UIC (11/26/17)
Free Throw Att.	10		Dixson, Dikembe vs UIC (11/26/17)
	8		Maten, Yante vs Georgia (12/31/17)
	8	(1.1)	Azubuike, Udoka vs #4/3 Kansas (11/14/17)
FT Pct (min 3 made)	1.000	(4-4)	Davis, Tyler vs RV/RV TEXAS A&M (01/09/18)
	1.000	(4-4)	Bowden, Jordan at #23/22 Tennessee (01/06/18)
	1.000	(4-4)	Tremont Waters at LSU (1/3/18)
	1.000	(4-4)	Adel, Deng vs RV/RV LOUISVILLE (12/29/17)
	1.000	(4-4)	Holiday, Aaron vs UCLA (12/23/17)
	1.000	(4-4)	SEABORN,MICAH vs Monmouth (12/9/17)
	1.000	(4-4)	Robinson, Clint vs UIC (11/26/17)
	1.000	(4-4)	Toolson, Jake vs Utah Valley (11/10/17)
	1.000	(3-3)	Person, Wesley vs Troy (11/20/17)
Rebounds	12		Maten, Yante vs Georgia (12/31/17)
	11		Tremont Waters at LSU (1/3/18)
	11		Duop Reath at LSU (1/3/18)
	11		Spalding, Ray vs RV/RV LOUISVILLE (12/29/17)
	11		Welsh, Thomas vs UCLA (12/23/17)
	11		Clarke, Chris vs RV/RV Virginia Tech (12/16/17)
Assists	9		Robinson, Justin vs RV/RV Virginia Tech (12/16/17)
	8		Holiday, Aaron vs UCLA (12/23/17)
Steals	4		Schofield, Admiral at #23/22 Tennessee (01/06/18)
	3		Welsh, Thomas vs UCLA (12/23/17)
	3		TILGHMAN,AUSTIN vs Monmouth (12/9/17)
	3		SALNAVE, RAY vs Monmouth (12/9/17)
	3		Konchar, John vs Fort Wayne (11/22/17)
	3		Long, Jermaine vs ETSU (11/17/17)
	3		Vick, Lagerald vs #4/3 Kansas (11/14/17)
	3		Newman, Malik vs #4/3 Kansas (11/14/17)

Blocked Shots	5	Manyang, Akolda vs Utah Valley (11/10/17)
	3	Odiase, Tai vs UIC (11/26/17)
	3	Hicks, Alex vs Troy (11/20/17)
Turnovers	7	Holiday, Aaron vs UCLA (12/23/17)
	5	Blount, Jordan vs UIC (11/26/17)
	5	Bradford, Desonta vs ETSU (11/17/17)
	5	Graham, Devonte' vs #4/3 Kansas (11/14/17)
Fouls	5	Jackson II, William vs Georgia (12/31/17)
	5	Mahmoud, Anas vs RV/RV LOUISVILLE (12/29/17)
	5	Blackshear, Kerry vs RV/RV Virginia Tech (12/16/17)
	5	Blount, Jordan vs UIC (11/26/17)
	5	Ottey, Marcus vs UIC (11/26/17)



## 2017-18 Kentucky Men's Basketball Kentucky Team Game-by-Game Comparison (as of Jan 09, 2018) All games



Opponent	1st	2nd	Score	Mar	Total FG	FG Pct	3-Pointers	3FG Pct	Free Throws	FT Pct	Rebou	unds	Assist	T/Over	Block	Steal	Fouls
UTAH VALLEY	25/34	48/29	73-63	+10	26-66/23-56	.394/.411	5-15/5-18	.333/.278	16-23/12-18	.696/.667	38/39	(1)	17/12	14/20	8/8	11/8	18/20
VERMONT	36/24	37/45	73-69	+4	26-56/26-58	.464/.448	3-9/10-29	.333/.345	18-23/7-13	.783/.538	36/27	+9	15/14	10/7	4/1	3/1	17/18
#4/3 Kansas	33/34	28/31	61-65	(4)	23-55/24-68	.418/.353	3-13/8-28	.231/.286	12-18/9-16	.667/.563	39/39	-	14/17	18/11	10/2	7/12	20/15
ETSU	36/30	42/31	78-61	+17	33-58/22-68	.569/.324	9-16/8-31	.563/.258	3-15/9-14	.200/.643	40/37	+3	17/14	22/16	8/2	6/8	20/19
TROY	41/25	29/37	70-62	+8	26-59/23-64	.441/.359	3-9/4-27	.333/.148	15-23/12-16	.652/.750	53/30	+23	13/9	16/6	2/5	3/5	16/20
FORT WAYNE	45/37	41/30	86-67	+19	33-55/24-60	.600/.400	5-11/12-37	.455/.324	15-24/7-14	.625/.500	44/21	+23	17/13	16/10	3/0	6/8	18/20
UIC	52/35	55/38	107-73	+34	42-63/26-64	.667/.406	4-12/5-18	.333/.278	19-28/16-24	.679/.667	37/33	+4	22/7	15/21	7/6	6/7	19/22
HARVARD	42/37	37/33	79-70	+9	26-56/23-62	.464/.371	2-14/12-28	.143/.429	25-30/12-17	.833/.706	37/36	+1	13/13	10/15	9/3	9/4	15/21
Monmouth	54/31	39/45	93-76	+17	31-58/26-70	.534/.371	7-19/10-29	.368/.345	24-32/14-18	.750/.778	44/34	+10	20/20	19/15	8/2	7/10	18/21
RV/RV VIRGINIA TECH	41/47	52/39	93-86	+7	33-68/32-55	.485/.582	11-22/10-22	.500/.455	16-24/12-17	.667/.706	33/30	+3	18/18	11/19	4/1	8/3	16/22
UCLA	39/39	36/44	75-83	(8)	29-68/29-61	.426/.475	6-21/12-30	.286/.400	11-16/13-15	.688/.867	36/37	(1)	14/14	14/14	3/2	8/12	16/14
RV/RV LOUISVILLE	41/27	49/34	90-61	+29	30-62/24-69	.484/.348	6-13/3-25	.462/.120	24-30/10-13	.800/.769	44/37	+7	13/10	11/11	5/5	5/3	19/25
GEORGIA	26/27	40/34	66-61	+5	17-54/23-58	.315/.397	5-16/2-21	.313/.095	27-38/13-21	.711/.619	42/38	+4	10/10	9/15	6/3	8/2	23/26
LSU	31/36	43/35	74-71	+3	31-61/29-65	.508/.446	5-12/6-24	.417/.250	7-13/7-9	.538/.778	35/34	+1	13/14	14/11	3/5	6/6	10/14
#23/22 Tennessee	37/29	28/47	65-76	(11)	24-52/25-55	.462/.455	7-19/8-22	.368/.364	10-16/18-24	.625/.750	30/37	(7)	14/23	16/12	4/4	7/8	23/16
RV/RV TEXAS A&M	37/35	37/38	74-73	+1	24-43/26-52	.558/.500	4-12/7-21	.333/.333	22-34/14-24	.647/.583	28/27	+1	10/14	12/12	2/5	5/4	18/25

Note: Game totals are displayed in the format TEAM/OPPONENT for each category