
KENTUCKY



RV/RV Florida (13-5, 5-1) vs. #18/16 KENTUCKY (14-4, 4-2)

Saturday, Jan. 20 • 8:15 p.m. ET • Rupp Arena (23,000) • Lexington, Ky. #UFvsUK • @KentuckvMBB

Starters Last Game



Hamidou Diallo

6-5 • 198 • Guard

Queens, N.Y. | Putnam Science Academy

Logging 13.3 points and 4.4 rebounds a game | Scored in double figures in 12 games | Preseason watch list for Wooden, Naismith and Oscar Robertson Trophy awards



Nick Richards

6-11 • 240 • Forward

Kingston, Jamaica | The Patrick School

Breakout game with 25 points and 15 rebounds vs. Fort Wayne | Averaging 7.1 points and 5.4 rebounds | Leads the team with 1.3 blocks per game



Kevin Knox

6-9 • 215 • Forward Tampa, Fla. | Tampa Catholic

Leading UK with 14.6 points and 5.7 rebounds a game | Scored 20 or more points in five games | Preseason watch list for Wooden, Naismith and Oscar Robertson Trophy



Shai Gilgeous-Alexander

6-6 • 180 • Guard

Hamilton, Ontario | Hamilton Heights

Averaging 15.7 points, 4.1 assists and 4.1 rebounds over the last seven games | Scored in double figures in 11 games, including five of last seven | SEC FOW on Jan. 15



PJ Washington

6-7 • 236 • Forward

Dallas | Findlay Prep

Averaging 13.4 points over last five games | Lost 15 pounds over a two-week period prior to Monmouth game | Averaging 10.9 points and 5.1 boards a game

Need to Know

- With a win over UIC. John Calipari earned his 700th on-court win as a collegiate head coach. He is the fourth-fastest coach to 700 wins
- · Calipari is currently tied with Tubby Smith for the third-most wins in UK history with 263. He's behind only Adolph Rupp (876) and Joe B. Hall (297) for wins in school history
- This Kentucky team is considered the least experienced team in the history of Ken Pomeroy's experience rankings
- Since the SEC's inception in 1932-33, the Wildcats have been the most dominant team in the league, recording a 976-272 mark (.782) in regular-season conference play
- · Kentucky is returning home after playing four of its last five games on the road
- · UK is the only team in the country with six freshmen leading the team in scoring
- · ESPN's popular pregame show, ESPN College GameDay, is in town. The show will air live on Saturday from Rupp Arena at 11 a.m.


Last Time Out

- Kentucky led by 14 in the second half but couldn't hold on in a 76-68 loss at South Carolina
- It marked just the fifth time in 228 games under John Calipari that Kentucky failed to win a game in which it led by double figures
- Kevin Knox led UK with 21 points and eight rebounds for his 14th game in double figures and his fifth with 20 or more points
- UK got 12 points from Nick Richards and 10 from PJ Washington, his fifth straight game in double figures
- Jarred Vanderbilt made his much-anticipated debut after missing the first 17 games with a left foot injury, and the freshman responded with six points, five rebounds and three assists in 14 minutes of action
- The game was riddled with fouls. A total of 59 fouls were called in total, the most in an SEC game this season
- Kentucky's 32 personal fouls are the second most of the Calipari era and the most in a non-overtime game since Jan. 14, 1997

The Basics

Series Breakdown

Overall - UK leads 100-38 In Lexington, Ky. - UK leads 51-9 Calipari vs. UF - 15-6 White vs. UK - 1-3



John Calipari

Overall Record: 666-195 Record at UK: 263-57 Overall Seasons: 26th At UK: Ninth

Mike White Overall Record: 162-69 Record at UF: 61-29 Overall Seasons: Seventh At UF: Third

By the Numbers

2,251	UK all-time wins, NCAA leader
.864	Perentage of scoring by the Wildcats' freshmen
19.43	Average age of UK's

titles under Calipari Tale of the Tape

Regular-season SEC

UK	STAT	UF
77.7	Points PG	82.0
70.0	Opp. Points PG	72.6
38.1	Rebounds PG	36.5
14.3	Assists PG	13.9
5.4	Blocks PG	4.8
6.3	Steals PG	7.4
.486	FG Pct.	.443
.350	3-Pt FG Pct.	.397
.678	FT Pct.	.770
.408	Opp. FG Pct.	.437
.290	Opp. 3-Pt FG Pct.	.377

LEADERS

Points Per Game UK - Kevin Knox (14.6)

UF - Jalen Hudson (16.5)

Rebounds Per Game

UK - Kevin Knox/Wenyen Gabriel (5.7) UF - Egor Koulechov (7.1)

Assists Per Game

UK - Shai Gilgeous-Alexander (4.2)

UF - Chris Chiozza (5.9)

Steals Per Game

UK - Shai Gilgeous-Alexander (1.9) UF - Chris Chiozza (2.1)

Blocks Per Game

UK - Nick Richards (1.3) UF - Kevarrius Hayes (2.3)

3-Pointers

UK - Kevin Knox (24)

UF - Jalen Hudson (46) Field-Goal Percentage

UK - Nick Richards (.649)

UF - Gorjok Gak (.645)

Free-Throw Percentage UK - Shai Gilgeous-Alexander (.824)

UF - Egor Koulechov (.941) 3-Point Field-Goal Percentage

UK - Shai Gilgeous-Alexander (.455)

UF - Keith Stone (.488)

SCHEDULE

OVERALL: 14-4 | SEC: 4-2

October

Fri.	27	^THOMAS MORE	SEC	W, 103-61
Mon.	30	^MOREHEAD STATI	E1 -	W. 92-67

November

Fri.	3	^CENTRE COLLEGE	SEC	W, 106-6
Fri.	10	UTAH VALLEY	SEC	W, 73-63
Sun.	12	VERMONT	ESPN	W, 73-69
Tues.	14	#4/3 Kansas ²	ESPN	L, 65-61
Fri.	17	ETSU ³	SEC	W, 78-61
Mon.	20	TROY ³	SEC	W, 70-62
Wed.	22	FORT WAYNE ³	SEC	W, 86-67
Sun.	26	UIC ³	SEC	W, 107-73

December

Sat.	2	HARVARD	ESPN	W, 79-70
Sat.	9	Monmouth⁴	ESPNU	W, 93-76
Sat.	16	RV/RV VIRGINIA TECH	ESPN2	W, 93-86
Sat.	23	UCLA ⁵	CBS	L, 83-75
Fri.	29	RV/RV LOUISVILLE	CBS	W, 90-61
Sun.	31	GEORGIA*	ESPN	W, 66-61

January

Wed.	3	at LSU*	SEC	W, 74-71
Sat.	6	at #23/22 Tennessee*	SEC	L, 76-65
Tue.	9	vs. RV/RV TEXAS A&M*	ESPN	W, 74-73
Sat.	13	at Vanderbilt*	ESPN	W, 74-67
Tue.	16	at South Carolina*	ESPN	L, 76-68
Sat.	20	RV/RV FLORIDA*	ESPN	8:15 p.m.
Tue.	23	MISSISSIPPI STATE*	ESPN	9 p.m.
Sat.	27	at West Virginia ⁶	ESPN	4:30/7 p.m

ESPN 9 p.m.

Fabruary.

Tue. 30 VANDERBILT*

repr	uar	У		
Sat.	3	at Missouri*	CBS	2 p.m.
Tue.	6	TENNESSEE*	ESPN	7 p.m.
Sat.	10	at Texas A&M*	ESPN/2	4/6/8 p.m.
Wed.	14	at Auburn*	ESPN2	9 p.m.
Sat.	17	ALABAMA*	CBS	2 p.m.
Tue.	20	at Arkansas*	ESPN	9 p.m.
Sat.	24	MISSOURI*	ESPN/2	6/8 p.m.
Wed.	28	OLE MISS*	ESPN2	7 p.m.

March

Sat.	3	at Florida*	CBS	No	on
	7-:	117SEC Tournament	SEC/E	SPN	TBA

All times Eastern | *SEC confernece game | HOME GAMES IN CAPS ^Exhibition | ¹Kentucky Cares Classic (Rupp Arena | Lexington, Ky.) | ²Champions Classic (United Center | Chicago) | ³Adolph Rupp Classic (Rupp Arena | Lexington, Ky.) | 4Citi Hoops Classic (Madison Square Garden | New York) | 5CBS Sports Classic (Smoothie King Arena | New Orleans) | 6SEC/Bia 12 Challenge (WVU Coliseum | Morgantown. W.Va.) | ⁷SEC Tournament (Scottrade Center | St. Louis)

Broadcast Information

TV

Jay Bilas, analyst

Maria Taylor, sideline



UK SPORTS NETWORK

Mike Pratt, analyst



SATELLITE RADIO

((SiriusXM))

Sirius channel 137 | XM channel 190 | Internet channel N/A



TV CHART



Quade Green 6-0 | 180 | Freshman Philadelphia | Neumann-Goretti @Q Green1 @q_boogi



Sacha Killeya-Jones 6-10 | 221 | Sophomore Chapel Hill, N.C. | Virginia Episcopal @SKI @the_skj



Jarred Vanderbilt 6-9 | 214 | Freshman Houston | Victory Prep @JVando @jvando_



Hamidou Diallo 6-5 | 198 | RS-Freshman Queens, N.Y. | Putnam Science Acad. @hamidoudiallo 0 @hami.diallo



Nick Richards 6-11 | 240 | Freshman Kingston, Jamaica | The Patrick School @iamnickrichards (iii) @nickrichards



Kevin Knox 6-9 | 215 | Freshman Tampa, Fla. | Tampa Catholic @KevKnox @kknox_23



Jonny David 6-2 | 183 | Junior Pittsburgh | Mt. Lebanon @JonnyDavid @idavid010



Brad Calipari 6-0 | 176 | Sophomore Franklin Lakes, N.J. | MacDuffie School @bradcalipari @brad.calipari



Jemarl Baker 6-4 | 182 | Freshman @_jeyb3



6-10 | 250 | RS-Sophomore Menifee, Calif. | Eleanor Roosevelt Auckland, New Zealand | Rangitoto College Hamilton, Canada | Hamilton Heights @taiwynyard @taiwynyard



Shai Gilgeous-Alexander 6-6 | 180 | Freshman @shaigalex @sav_shai2



PJ Washington 6-7 | 236 | Freshman Dallas | Findlay Prep @PJWashington 0 @pj_washington



Dillon Pulliam 6-3 | 195 | RS-Junior @dillonpulliam30

@ @dillon_pulliam



Wenyen Gabriel 6-9 | 205 | Sophomore Cynthiana, Ky. | Transylvania Univ. Manchester, N.H. | Wilbraham & Monson Acad. @WenyenGabriel @wenyengabriel



Head Coach Ninth season at UK y @UKCoachCalipari @UKCoachCalipari



Assoc. Head Coach Eighth season at UK Fourth season as associate HC



Assistant Coach Fourth season at UK Third season as assistant



Assistant Coach Fourth season at UK Second season as assistant

Athletic Trainer: Chris Simmons (Memphis, 2002)

Equipment Manager: Mark Evans (Kentucky, 2013)



Special Asstistant Ninth season at UK Second season as special asst.

Pronunciation Guide

JEMARL Baker	(Jamal)
HAMIDOU DIALLO (HA-	-muh-dew) (dee-AH-low)
Brad/John CALIPARI	(cal-uh-PEAR-ee)
WENYEN Gabriel	(WHEN-yen)
SHAI GILGEOUS-Alexand	der (shay) (GILL-juss)
QUADE Green	(KWAH-day)
SACHA KILLEYA-Jones	(SAH-shuh) (kuh-LEE-uh)
TAI WYNYARD	(tie) (WIN-yard)



					KU:
ALPI	HABETICAL				
No.	NAME	Pos.	HT.	WT.	CL.
13	Jemarl Baker	G	6-4	182	Fr.
12	Brad Calipari	G	6-0	176	So.
10	Jonny David	G	6-2	183	Jr.
3	Hamidou Diallo	G	6-5	198	RS F
32	Wenyen Gabriel	F	6-9	205	So.
22	Shai Gilgeous-Alexander	G	6-6	180	Fr.
0	Quade Green	G	6-0	180	Fr.
1 5	Sacha Killeya-Jones	F	6-10	221	So.
5	Kevin Knox	F	6-9	215	Fr.
30	Dillon Pulliam	G	6-3	195	RS J
4	Nick Richards	F	6-11	240	Fr.
2	Jarred Vanderbilt	F	6-9	214	Fr.
25	PJ Washington	F	6-7	236	Fr.
14	Tai Wynyard	F	6-10	250	RS S
Head Coach: John Calipari (Clarion, 1982)					

Poster

					KOSTE	er en
ALP	ILPHABETICAL					
No.	NAME	Pos.	HT.	WT.	CL.	HOMETOWN (PREVIOUS SCHOOL)
13	Jemarl Baker	G	6-4	182	Fr.	Menifee, Calif. (Eleanor Roosevelt)
12	Brad Calipari	G	6-0	176	So.	Franklin Lakes, N.J. (MacDuffie School)
10	Jonny David	G	6-2	183	Jr.	Pittsburgh (Mt. Lebanon)
3	Hamidou Diallo	G	6-5	198	RS Fr.	Queens, N.Y. (Putnam Science Academy)
32	Wenyen Gabriel	F	6-9	205	So.	Manchester, N.H. (Wilbraham & Monson Academy)
22	Shai Gilgeous-Alexander	G	6-6	180	Fr.	Hamilton, Canada (Hamilton Heights)
0	Quade Green	G	6-0	180	Fr.	Philadelphia (Neumann-Goretti)
1	Sacha Killeya-Jones	F	6-10	221	So.	Chapel Hill, N.C. (Virginia Episcopal)
5	Kevin Knox	F	6-9	215	Fr.	Tampa, Fla. (Tampa Catholic)
30	Dillon Pulliam	G	6-3	195	RS Jr.	Cynthiana, Ky. (Transylvania University)
4	Nick Richards	F	6-11	240	Fr.	Kingston, Jamaica (The Patrick School)
2	Jarred Vanderbilt	F	6-9	214	Fr.	Houston (Victory Prep Academy)
25	PJ Washington	F	6-7	236	Fr.	Dallas (Findlay Prep)
14	Tai Wynyard	F	6-10	250	RS So.	Auckland, New Zealand (Rangitoto College)
Head	Coach: John Calipari (Clarion	, 1982)			Α	ssoc. AD/Basketball Operations: Chris Woolard (UCLA, 1997)
Asso	ciate Head Coach: Kenny Payr	ne (Louis	ville, 200	03)	D	Pirector of Basketball Admin.: Will Barton (Kentucky, 2013)
Assistant Coaches: Tony Barbee (UMass, 1993) Strength Coach: Robert Harris (Kentucky State, 2009)						

Special Asst. to the Head Coach: John Robic (Denison, 1986)

Joel Justus (UNC Wilmington, 2004)

POLLS, STATS, MEDIA INFO

Weekly Media Schedule

20_{Sat}

ESPN College GameDay 11 a.m. | ESPN

vs. Florida 8:15 p.m. | ESPN **21**_{Sun}

Practice 5 p.m.

22 Mon

Practice: 2:30 p.m.

Media avaialability

vs. Mississippi State 9 p.m. | ESPN

23THES

Player off day

25 Thurs

SEC teleconference | 11 a.m.

Practice: 2:30 p.m.

Practice: 2:30 p.m. Media avaialability

Travel day

UK Media Relations Staff



Eric Lindsey

Associate Media Relations Director Cell - 859.619.0944 Email - eric.lindsey@uky.edu



Deb Moore

Associate Media Relations Director Cell - 859.559.5781

Email - deb.moore@uky.edu



Jake Most

Assistant Media Relations Director Cell - 516.996.3229 Email - jake.most@uky.edu

Media Information

CREDENTIAL REQUESTS

Requests for single-game credentials should be made as far in ad vance as possible and no later than five days prior to game day online at sportssystems.com/Kentucky.

The University of Kentucky's decision to issue credentials to a media outlet for the purposes of covering a UK basketball home or away event is determined by a variety of factors. They include the following:

- Amount of coverage given to Kentucky throughout the season Intention/ability to cover all 22 sports at Kentucky Distribution/size of publication: free, subscription, sale on newstands, website traffic, etc.
 Radio or TV station program format and size of audience.

- Radio or TV station program format and size of audience Length of existence of the publication, amount of original copy generated, number of full-time employees of the publication and the journalistic experience of the reporter(s) Attendance at Kentucky media sessions, including Olympic sport opportunities Space availability Professionalism, which includes but is not limited to conduct at games, press conferences, practices, on social media, etc.

The University of Kentucky has the right to revoke credentials under its own discretion.

GENERAL INTERVIEW POLICIES
All interviews with University of Kentucky basketball players or staff members must be arranged through the Media Relations office. Media should never contact a player or coach directly.

The Wildcat Coal Lodge, dormitories, team locker rooms and other team quarters are private team areas. Media members are not permittled in these areas unless accompanied by appropriate university personnel.

PRACTICE/PRESS CONFERENCES

Other than announced exceptions, UK basketball practices are closed to the media. UK will accept requests to attend practice. All requests must be made by 10 a.m. on the day of the practice. In cases in which practices are open to the media, no cell phones are allowed in the practice facility.

Player interviews are conducted prior to practices the day before a game and will be available to all UK media in the Memorial Coliseum media room. UK will accept requests for player interviews, but they must be submitted 24 hours prior to the scheduled availability.

Coach John Calipari or an assistant coach will meet with members of the media immediately following player interviews in the Memorial Coliseum media room.

Gameday shoot-arounds are closed to the media.

TELEPHONE PLAYER INTERVIEWS
Telephone interviews are available to the media on a call-back basis. Individual player and coach telephone numbers will not be given to members of the media.

Players are instructed not to conduct interviews when contacted directly by telephone. The UK Media Relations office will arrange for telephone interviews at a time most convenient for the student-athlete.

Other special requests are handled on a case-by-case basis.

POSTGAME INTERVIEWS

Following each game, there is a 20-minute cooling-off period, during which time the players shower and dress. Approximately 10 minutes after the game ends, Coach Calipari conducts his postgame press conference while a player is taken to the UK Sports Network.

Following Coach Calipari's press conference and the cooling-off period, selected UK players are brought to the media interview

The Polls

Associated Press Top 25 Jan. 15

- 1. Villanova (63)
- 2. West Virginia (1)
- 3. Purdue (1)
- 4. Oklahoma
- 5. Duke
- 6. West Virginia
- 7. Wichita State
- 8. Texas Tech
- 9. Michigan State
- 10. Kansas
- 11. Xavier
- 12. Cincinnati
- 13. Gonzaga
- 14. Arizona
- 15. North Carolina
- 16. Arizona State
- 17. Auburn
- 18. Kentucky
- 19. Seton Hall
- 20. Clemson
- 21 Tennessee
- 22. Ohio State
- 23. Michigan
- 24. TCU

25. Miami (Fla.)

Receiving Votes: Creighton, Rhode Island, Florida State, Nevada, Saint Mary's, New Mexico State, Louisville, Florida

USA Today Coaches Poll Jan. 15

- 1. Villanova
- 2. Virginia
- 3. Purdue
- 4. Wichita State
- 5. Duke
- 6. Oklahoma
- 7. West Virginia
- 8. Texas Tech
- 9. Michigan State
- 10. Kansas
- 11. Cincinnati
- 12. Xavier
- 13. Gonzaga
- 14. Arizona State
- 14. North Carolina
- 16. Kentucky 17. Arizona
- 18. Clemson
- 19. Seton Hall
- 20. Auburn
- 21 Tennessee
- 22. Ohio State
- 23. Miami (Fla.) 24. Michigan
- 25. TCU

Receiving Votes: Creighton; St. Mary's; Florida State; Nevada; Notre Dame; Rhode Island; Boise State; Florida; UCLA; Baylor; Middle Tennessee; New Mexico State; Oklahoma State; Louisiana

Kentucky Week by Week

Preseason	5/4
Nov. 13	7/4
Nov. 20	8/8
Nov. 27	7/7
Dec. 4	8/7
Dec. 11	8/5
Dec. 18	7/6
Dec. 25	16/15
Jan. 1	17/14

21/20 Jan. 8 Jan. 15 lan 29 Feb. 5 Feb. 12 Feb. 19 Feb. 26 March 5 March 12 Postseason

SEC Standings (Through Jan. 18)

Team	SEC Record	Overall Record	Games Back
Florida	5-1 (.833)	13-5 (.722)	0.0
Auburn	4-1 (.800)	16-2 (.889)	0.5
Alabama	4-2 (.667)	12-6 (.667)	1.0
Kentucky	4-2 (.667)	14-4 (.778)	1.0
Missouri	3-2 (.600)	13-5 (.722)	1.5
Georgia	3-3 (.500)	12-5 (.706)	2.0
Ole Miss	3-3 (.500)	10-8 (.556)	2.0
South Carolina	3-3 (.500)	12-6 (.667)	2.0
Tennessee	3-3 (.500)	12-5 (.706)	2.0
LSU	2-3 (.400)	11-6 (.647)	2.5
Mississippi State	2-3 (.400)	14-4 (.778)	2.5
Arkansas	2-4 (.333)	12-6 (.667)	3.0
Texas A&M	1-5 (.167)	12-6 (.667)	4.0
Vanderbilt	1-5 (.167)	6-12 (.333)	4.0

UK in the Rankings

Team Rankings (Through Jan. 18)

Category	Stat	SEC (NCA
Scoring	77.7	7th (96th)
Scoring Defense	70.0	8th (122nd)
Scoring Margin	+7.7	9th (93rd)
Free Throw %	.678	11th (269th)
Field Goal %	.486	3rd (32nd)
Field Goal % Def.	.408	7th (55th)
3-Point FG %	.350	7th (174th)
3-Point FG % Def.	.290	1st (6th)
Rebounding Off.	38.1	6th (75th)
Rebounding Def.	33.7	4th (N/A)
Rebounding Margin	+4.4	7th (67th)
Blocks Per Game	5.4	5th (23rd)
Assists Per Game	14.3	8th (147th)
Steals Per Game	6.3	9th (190th)
Turnover Margin	-1.3	10th (270th)
Assist/TO Ratio	1.0	11th (203rd)
Off. Rebs. Per Game	11.4	9th (105th)
Def. Rebs. Per Game	26.7	6th (100th)
Def. Rebound %	.689	12th (N/A)
Off. Rebound %	.345	6th (N/A)
3-Point FG Per Game	4.9	14th (341st)

Individual Rankings

Category/Player	Stat	SEC (NCAA
Asst-TO-ratio/GAlexander	1.7	10th
Assists/Gilgeous-Alexander	4.2	T6th (145th)
Def. Rebounds/Knox	4.9	T8th (221st)
FT Pct./Gilgeous-Alexander	.824	10th (154th)
Minutes/Knox	32.6	5th
Minutes/Gilgeous-Alexande	r30.4	14th
Points/Knox	14.6	T15th
Points/Diallo	13.3	20th
Steals/Gilgeous-Alexander	1.9	3rd (58th)

Upcoming in the SEC

Jan. 20-24

Contest	Time	TV Network
Saturday, Jan. 20		
LSU at Vanderbilt	1 p.m.	SEC Network
Ole Miss at Arkansas	3:30 p.m.	SEC Network
Missouri at Texas A&M	4 p.m.	
Tennessee at South Carolina	6 p.m.	
Georgia at Auburn	6 p.m.	SEC Network
Florida at Kentucky	8:15 p.m.	ESPN
Mississippi State at Alabama	8:30 p.m.	SEC Network
Tuesday, Jan. 23		
Arkansas at Georgia	6:30 p.m.	SEC Network
Vanderbilt at Tennessee	7 p.m.	ESPNU
Alabama at Ole Miss	8:30 p.m.	SEC Network
Texas A&M at LSU	9 p.m.	ESPNU
Mississippi State at Kentucky	9 p.m.	ESPN
Wednesday, Jan. 24		
South Carolina at Florida	7 p.m.	SEC Network
Auburn at Missouri	9 p.m.	SEC Network

All times Fastern



Honoring the Cats

Hamidou Diallo

- SEC Freshman of the Week (Dec. 18)
- John R. Wooden Award Preseason Top 50
 Naismith Trophy Preseason Watch List
- Oscar Robertson Trophy Preseason Watch
- Preseason All-SEC First Team (Media)
- Preseason All-SEC Second Team (Coaches)
- Jerry West Award Preseason Watch List
- Blue Ribbon College Basketball Yearbook Preseason All-American Fourth Team

Shai Gilgeous-Alexander

- SEC Freshman of the Week (Jan. 15)
- Bluegrass Sports Commission MVP of Kentucky-Louisville game
- NetScouts International Player of the Week on Jan. 2

Kevin Knox

- Lute Olson Award Midseason Watch List
- John R. Wooden Award Preseason Top 50
- Naismith Trophy Preseason Watch List
- Oscar Robertson Trophy Preseason Watch List
- Preseason All-SEC First Team (Coaches)
- Preseason All-SEC Second Team (Media)
- Julius Erving Award Preseason Watch List

Nick Richards

Kareem Abdul-Jabbar Award Preseason Watch List

PJ Washington

Karl Malone Award Preseason Watch List

Tracking the Cats

Charges Drawn

Shai Gilgeous-Alexander - 1 Wenyen Gabriel - 1 Quade Green - 1 Nick Richards - 1

First Sub

Wenyen Gabriel - 9 Sacha Killeya-Jones - 9 Shai Gilgeous-Alexander - 7 Quade Green - 1 Tai Wynyard - 1

Shot-Clock Violations

Forced by Kentucky - 12 Forced by Opponent - 6

Traditional 3-Point Plays

Hamidou Diallo - 8 Shai Gilgeous-Alexander - 5 Kevin Knox - 5 PJ Washington - 5 Wenyen Gabriel - 1 Nick Richards - 1

Clutch Free Throws

Free-throw totals during a single-digit game with 5:00 to play or OT:

ETc /Dct \

Player	FIS (PCL.)
Sacha Killeya-Jones	2-2 (1.000)
Quade Green	5-6 (.833)
Kevin Knox	12-16 (.750)
Shai Gilgeous-Alexander	4-6 (.667)
PJ Washington	10-22 (.455)
Hamidou Diallo	3-11 (.273)
Wenyen Gabriel	1-4 (.250)
Kentucky	37-67 (.552)

Cats Come Up Short at South Carolina

Kevin Knox scored 21 points and grabbed eight rebounds, but No. 18/16 Kentucky fell to South Carolina 76-68 on Tuesday night at Colonial Life Arena. Knox scored at least 20 points for the fifth time this season and also notched his 14th double-figure scoring effort.

Kentucky (14-4, 4-2 SEC) got 12 points from Nick Richards and 10 from PJ Washington, his fifth straight game in double figures.

Jarred Vanderbilt saw his first playing time of the season after missing the first 17 games with a left foot injury, and the freshman responded with six points, five rebounds and three assists in 14 minutes of action. Compounded by foul trouble -- UK was whistled for 32 fouls, the second most of the Calipari era -- his return was much needed as the Wildcats were once again shorthanded. Both Quade Green and Tai Wynyard missed action again because of back injuries.

The Wildcats hit 22 of their 49 field goal attempts (44.9 percent), but made only one of their 11 shots from behind the arc. UK was also hampered by 16 turnovers.

South Carolina jumped out to a 7-0 lead to begin the game, forcing Kentucky into an early timeout. The Gamecocks would lead by as many as nine, 21-12, before the Wildcats rallied. In fact, Kentucky would assemble a 14-3 run to take a 26-24 lead with 6:40 left in the half.

The teams traded leads for the rest of the half until Kentucky hit three free throws inside the stanza's final minute to take a 37-34 lead into

UK seemed to take control early in the second half, as a 15-4 run gave the Cats a 52-38 advantage with 13:25 remaining. The Wildcats had a -43 lead with 11:34 left in the game when South Carolina mounted its rally.

The Gamecocks would go on a 22-8 run to tie the game at 65 apiece with 4:02 left in the game. And South Carolina would continue its hot stretch, finishing the game on a 33-11 run to win by eight. Kentucky missed its last eight shots from the field and did not have a field goal in the final 6:12 of the game.

South Carolina's Chris Silva led all scorers with 27 points, while Frank Booker added 18 for the Gamecocks.

- It was just the fifth time in 228 games under John Calipari that Kentucky lost a game in which it led by double figures
- UK fell to 10-2 when leading at halftime
- The game was riddled with fouls. The Wildcats' 32 fouls were their most in a non-overtime game since Jan. 14, 1997. The game featured 59 fouls overall. It's the most combined fouls in an SEC game to this point in the season and the most combined fouls in a non-overtime Kentucky game since the UK-Ole Miss game on March 5, 1999
- Three players fouled out. It's the first time three players have fouled out since Jan. 30, 2016, at Kansas. Three other Wildcats were also in foul trouble with four fouls
- UK went 23 for 36 from the free-throw line, while South Carolina shot 25 of 38 from the charity stripe. South Carolina's 25 makes are the most a Kentucky opponent has made since Tennessee sunk 30 on Feb. 2, 2016, and the 38 attempts are the most by a UK opponent since Kansas attempted 47 the game before, on Jan. 30, 2016
- The Wildcats' one 3-pointer tied for the lowest mark of the Calipari era
- UK limited South Carolina to just 37.7 (23 of 61) percent shooting from the floor. It was the lowest field-goal percentage for an SEC opponent this season against the Cats. It was the lowest percentage by a UK opponent since Louisville shot 34.8 percent
- Knox reached 20 or more points for the first time since the Dec. 16 game vs. Virginia Tech
- Calipari is now 263-57 at Kentucky and remains tied with Tubby Smith for the third-most wins at UK, behind only Adolph Rupp (876) and

ESPN College GameDay in Town

With the Florida-Kentucky game as its backdrop, ESPN College GameDay will be in Rupp Arena for Saturday's game

It's the second straight season College GameDay will feature the Wildcats on their home floor. Saturday's show will be the first College GameDay show of the season.

The ESPN College GameDay crew of Rece Davis, Jay Bilas, Jay Williams and Seth Greenberg will air its popular game-day show on ESPN starting at 11 a.m. inside Rupp Arena. The GameDay crew will preview the Florida-UK game, which will tip at 8:15 p.m. on ESPN. Bilas, Dan Shulman and Maria Taylor will be on the call for the game.

This will be UK's 15th ESPN College GameDay appearance overall, behind only North Carolina (17), and the seventh trip to Lexington, Kentucky, tied with Duke and Kansas for the most trips to one venue. It's the eighth straight season Kentucky is making an appearance on the show.

The most memorable trip was on Feb. 13, 2010, when a record 22,144 fans attended the show in John Calipari's first season at Kentucky. Another 15,087 attended the morning GameDay show on Feb. 23, 2013.

With a 5-9 record in College GameDay appearances, the Wildcats will look to snap a four-game losing streak with the show in town.

The Florida-UK matchup seems like an appropriate game to tip off the College GameDay season. The two schools are among the favorites to win a much-improved Southeastern Conference. Some national analysts project as many as eight teams from the league to make the NCAA Tournament. Kentucky will enter the matchup just a game behind first-place Florida.

The Wildcats and the Gators have produced some memorable moments over the years, but the Wildcats own the overall edge in the series 100-38 and have won six of the last seven matchups.

This will mark the eighth College GameDay visit for the UK-Florida matchup. Only the Duke-North Carolina rivalry (nine games) has featured more College GameDay appearances. The Gators have won six of the seven matchups vs. the Wildcats on College Gameday, but five of the games have appeared on Florida's home floor.

Wildcats Welcome Midseason Addition of Jarred Vanderbilt

Jarred Vanderbilt has been on the roster all season, but his presence in the lineup is expected to feel like a midseason addition with the freshman forward returning from a left foot injury. The injury kept him out of the first 17 games of the season.

Vanderbilt made his debut at South Carolina after suffering the injury in late September. In 14 minutes of action, Vanderbilt looked the part of a player who can make an immediate impact on this team. He posted six points, five rebounds and a team-high three assists -- numbers that don't tell the whole story of just how active he was at both ends of the floor.

In recent weeks, head coach John Calipari raved about his presence in practice and mentioned that he didn't remember how physical Vanderbilt being. Equipped with elite ball-handling skills, especially for someone listed as a 6-foot-9 forward, Vanderbilt has the ability to play "point forward" -- and was needed to against South Carolina.

Although the initial plan was -- and still is -- to ease him into games to get him caught up in the offense and because of a lack of conditioning, Vanderbilt was forced to run the point vs. the Gamecocks when the Wildcats' backcourt (already absent Quade Green because of a back injury) got into foul trouble.

It was announced at the end of September that Vanderbilt would be out until at least January after suffering the injury to his left foot. After consulting with his family and medical personnel, Vanderbilt decided to delay surgery and let the injury heal on its own.

Vanderbilt, a 6-foot-9 forward from Houston, was one of the top signees out of the 2017 class. A consensus top-20 prospect, Vanderbilt was ranked as high as the No. 9 overall prospect by 247Sports and the No. 12 overall player by Scout.

As a senior last season at Victory Prep Academy, Vanderbilt averaged 28.5 points, 13.4 rebounds and 8.8 assists. The lefty appeared in the McDonald's All American Game, the Jordan Brand Classic and the Nike Hoop Summit alongside the nation's top talent. He shined in the Nike Hoop Summit, posting 19 points and 10 rebounds while shooting 8 of 12 from the field.

Vanderbilt was also a member of the USA U16 National Team that captured the gold medal at the 2015 FIBA Americans U16 Championship.



	2	017-18 Le	ad-Defic	it Com	par	ıson		
0	Diament I and	Diament Definit	Diament Door	Chamana	T :	11	Trailed	Result
Opponent UTAH VALLEY	Biggest Lead 14 (2nd)	Biggest Deficit	Biggest Run	Changes 4	Ties	Led 20:04		
		12 (2nd)	18-0	5		37:03	17:08	W, 73-63
VERMONT	14 (2nd)	2 (1st)	10-0		2		1:06	W, 73-69
vs. Kansas	2 (2nd)	11 (1st)	6-0	12	10	4:10	31:00	L, 65-61
ETSU	22 (2nd)	10 (1st)	16-0	3	0	25:10	14:26	W, 78-61
TROY	21 (2nd)	None	8-0	0	2	39:14	0:00	W, 70-62
FORT WAYNE	30 (2nd)	4 (1st)	15-0	8	2	33:16	4:14	W, 86-67
UIC	38 (2nd)	1 (1st)	10-0	2	0	39:30	0:20	W, 107-73
HARVARD	20 (2nd)	None	13-0	0	2	38:59	0:00	W, 79-70
vs. Monmouth	29 (2nd)	1 (1st)	13-0	2	0	39:28	0:18	W, 93-76
VIRGNIA TECH	8 (2nd)	8 (1st)	10-0	11	8	19:43	15:32	W, 93-86
vs. UCLA	8 (1st)	12 (2nd)	13-0	8	3	8:41	28:23	L, 83-75
LOUISVILLE	32 (2nd)	6 (1st)	12-0	4	4	30:44	6:18	W, 90-61
GEORGIA	7 (2nd)	8 (2nd)	8-0	5	4	6:48	28:08	W, 66-61
at LSU	7 (1st)	7 (2nd)	9-0	12	5	25:18	12:04	W, 74-71
at Tennessee	9 (1st)	11 (2nd)	8-0	5	7	19:17	13:58	L, 76-65
TEXAS A&M	6 (1st)	6 (2nd)	7-0	12	14	12:57	21:16	W, 74-73
at Vanderbilt	9 (1st)	4 (1st)	11-0	3	3	32:43	2:17	W, 74-67
at South Carolin	na 14 (2nd)	9 (1st)	12-0	4	7	19:34	16:14	L, 76-68
FLORIDA								
MISSISSIPPI STA	ATE							
at West Virginia								
VANDERBILT								
at Missouri								
TENNESSEE								
at Texas A&M								
at Auburn								
ALABAMA								
at Arkansas								
MISSOURI								
OLE MISS								
at Florida								
BIGGEST/MOST	Г 38	12	18-0	12	14	39:3	31:0	00
TOTALS						452	:39 157:	42

2017-18 Lead-Deficit Comparison

Next Man Up

Even with the return of Jarred Vanderbilt, the Wildcats have already dealt with a season's worth of injuries and are still banged up.

Quade Green has missed the last three games with a back strain and is day-to-day. Tai Wynyard has had buzzard's luck when it comes to injuries this season. After missing UK's first exhibition game vs. Thomas More College with a facial injury, Wynyard has missed most of the last month with a back injury.

Jemarl Baker underwent left knee surgery on Oct. 27 and was expected to miss three months from the time of his surgery. He has started to work out recently.

Bounce Back

The Wildcats don't lose very often during the John Calipari era, but when they do, they almost always bounce back.

UK improved to 41-8 under Calipari following a loss after a victory over Texas A&M that followed a setback vs. Tennessee. Kentucky's back-to-back losses to Kansas and Tennessee in 2016-17 were its first since also losing back-to-back games at Kansas and at Tennessee in 2015-16.

The Wildcats have only lost back-to-back games eight times during the Calipari era and they've never lost three in a row with Calipari on the sidelines -- including avoiding a three-game skid despite trailing by 14 to Georgia in the first half on Jan. 31, 2017. The last time UK lost three games in a row was in February 2009 when the Wildcats dropped four straight games to end the regular season.

Gilgeous-Alexander Named SEC Freshman of the Week

Kentucky freshman Shai Gilgeous-Alexander was named the Southeastern Conference Freshman of the Week after leading Kentucky with 19.0 points per game in wins over Texas A&M and Vanderbilt last week.

With starting point guard Quade Green injured and missing both games this week, Gilgeous-Alexander stepped into the starting point guard role and played 39 minutes in both victories. Gilgeous-Alexander performed at a high level for the Cats leading them to a one-point win over one of the preseason favorites to win the league in Texas A&M and then followed that up with a gritty road win at Vanderbilt.

Gilgeous-Alexander led the Cats in scoring at 19.0 points per game in the two wins, while also dishing out a team-best 5.5 assists per game. He also contributed 5.5 rebounds, 1.0 blocks and 0.5 steals per game running the show. He shot 61.9 percent in the victories.

Against Texas A&M, he had 16 points, seven rebounds, five assists, a career-high two blocks and a steal. On the road at Vanderbilt, he boasted a game-high 22 points. He also chipped in with six assists and four boards. He's dished out four more assists in seven straight games. Gilgeous-Alexander either scored or assisted on 13 of UK's 23 made field goals in the game.

Gilgeous-Alexander has been particularly fantastic of late, benefiting from the annual Camp Cal, where a number of individuals surge with school no in session. He's averaging 17.3 points, 4.8 assists and 4.3 rebounds over his last six games beginning with his MVP performance in a rout of rival Louisville.

The honor is the first of the Canadian's career and the second weekly honor of the season for the Wildcats. Hamidou Diallo previously earned SEC Freshman of the Week honors following a win over Virginia Tech in mid-December.

S-E-C! S-E-C! S-E-C!

Kentucky has the unquestionable reputation as the league's gold standard. Since the SEC's inception in 1932-33, the Wildcats have been the most dominant team in the league, recording a 976-272 mark (.782) in regular-season conference play. Only two other teams have won more than 700 regular-season SEC games (Alabama and Tennessee), and no other team has a better winning percentage.

- UK has averaged 11.6 wins and only 3.2 losses per season in 84 seasons in the SEC
- Kentucky has won 48 SEC titles and 30 SEC Tournament championships
- The Wildcats have won 15 of the last 25 SEC Tournament titles
- UK has won at least a share of five of the last eight SEC regular-season championships under head coach John Calipari
- Kentucky has played in the championship game of the SEC Tournament in seven of Calipari's eight seasons following its 2017 title
- The SEC was 11-5 in NCAA Tournament games in 2017 with three teams in the Elite Eight
- Nine SEC schools have recruiting classes that ranked in the top 40 of ES-PN's 2017 national rankings. A quarter of all ESPN's top 100 players signed with SEC schools
- Three SEC teams are ranked in the Associated Press Top 25, and four are receiving votes, a testament to the league's strength this season
- \bullet An NCAA-leading 10 SEC teams are in the top 50 of the NCAA's RPI, through games on Jan. 17, and 13 rank in the top 100

Tough Road in League Play

For the first time since the 1976-77 season, the Wildcats have won each of their first four Southeastern Conference games by seven points or less. UK



CATS IN THE NBA

At the beginning of the 2017-18 season, 27 former Wildcats were on an opening-day roster, more than any other school in the country. The following listing is as of Jan. 16.

Bam Adebayo Eric Bledsoe Devin Booker Willie Cauley-Stein DeMarcus Cousins Mew Orleans Pelicans De'Aaron Fox Andrew Harrison Dakari Johnson Enes Kanter Michael Kidd-Gilchrist Brandon Knight Skal Labissiere DeAndre Liggins Denver Nuggets Dodie Meeks Darius Miller Mew Orleans Pelicans Malik Monk Charlotte Hornets Damal Murray Denver Nuggets Denver Nugeter Denver	Name	Team
Devin Booker Willie Cauley-Stein Sacramento Kings DeMarcus Cousins Anthony Davis New Orleans Pelicans Anthony Davis New Orleans Pelicans Pelicans Andrew Harrison Memphis Grizzlies Dakari Johnson City Thunder Enes Kanter New York Knicks Michael Kidd-Gilchrist Brandon Knight Phoenix Suns Skal Labissiere Sacramento Kings New Orleans Pelicans Skal Labissiere Sacramento Kings DeAndre Liggins New Orleans Pelicans Trey Lyles Denver Nuggets Jodie Meeks Washington Wizards Darius Miller Mew Orleans Pelicans Malik Monk Darius Miller Mew Orleans Pelicans Malik Monk Charlotte Hornets Damal Murray Denver Nuggets Nerlens Noel Dallas Mavericks Patrick Patterson Alex Poythress Julius Randle Los Angeles Lakers Rajon Rondo Sacramento Kings Minnesota Timberwolves Tyler Ulis Phoenix Suns	Bam Adebayo	
Willie Cauley-Stein DeMarcus Cousins Anthony Davis Anthony Davis De'Aaron Fox Andrew Harrison Dakari Johnson Ernes Kanter Michael Kidd-Gilchrist Brandon Knight Brandon Knight Skal Labissiere DeAndre Liggins DeAndre Liggins Trey Lyles Jodie Meeks Darius Miller Malik Monk Darius Miller Malik Monk Charlotte Hornets Denver Nuggets Denver Nuggets Dodie Meeks Darius Miller Mew Orleans Pelicans Denver Nuggets Darius Miller New Orleans Pelicans Charlotte Hornets Darius Miller New Orleans Pelicans Ocharlotte Hornets Darius Miller New Orleans Pelicans Charlotte Hornets Dallas Mavericks Jamal Murray Denver Nuggets Nerlens Noel Dallas Mavericks Dallas Mave	Eric Bledsoe	Milwaukee Bucks
DeMarcus Cousins Anthony Davis De'Aaron Fox Sacramento Kings Andrew Harrison Dakari Johnson Enes Kanter Michael Kidd-Gilchrist Brandon Knight Skal Labissiere DeAndre Liggins DeAndre Liggins Trey Lyles Darius Miller Dains Miller Malik Monk Darius Miller Denver Nuggets Dallas Mavericks Darius Miller Denver Nuggets Dallas Mavericks Darius Miller Denver Nuggets Dallas Mavericks Dallas Mavericks Dallas Mavericks Patrick Patterson Dallas Mavericks Dallas Mavericks Patrick Patterson Dillius Randle Los Angeles Lakers Rajon Rondo Sacramento Kings Minnesota Timberwolves Tyler Ulis Phoenix Suns		Phoenix Suns
Anthony Davis De'Aaron Fox Sacramento Kings Andrew Harrison Dakari Johnson Enes Kanter Michael Kidd-Gilchrist Brandon Knight Skal Labissiere DeAndre Liggins DeAndre Liggins New Orleans Pelicans Trey Lyles Jodie Meeks Washington Wizards Darius Miller Mew Orleans Pelicans Charlotte Hornets Brandon Knight Phoenix Suns Skal Labissiere Sacramento Kings DeAndre Liggins New Orleans Pelicans Trey Lyles Denver Nuggets Jodie Meeks Washington Wizards Darius Miller New Orleans Pelicans Charlotte Hornets Jamal Murray Denver Nuggets Nerlens Noel Dallas Mavericks Patrick Patterson Alex Poythress Julius Randle Los Angeles Lakers Rajon Rondo Sacramento Kings Minnesota Timberwolves Tyler Ulis Phoenix Suns	Willie Cauley-Stein	
De'Aaron Fox Andrew Harrison Dakari Johnson Deservation Dakari Johnson Deservation Dakari Johnson Deservation Dese	DeMarcus Cousins	
Andrew Harrison Dakari Johnson City Thunder Enes Kanter Michael Kidd-Gilchrist Brandon Knight Skal Labissiere DeAndre Liggins Trey Lyles Jodie Meeks Darius Miller Malik Monk Darius Miller Jamal Murray Nerion Dallas Mavericks Patrick Patterson Alex Poythress Julius Randle Rajon Rondo Sacramento Kings Denver Nuggets Denver Nuggets Washington Wizards Darius Miller New Orleans Pelicans Charlotte Hornets Danal Murray Denver Nuggets Nerlens Noel Dallas Mavericks Patrick Patterson Alex Poythress Julius Randle Los Angeles Lakers Rajon Rondo Sacramento Kings Tyler Ulis Phoenix Suns		
Dakari Johnson Enes Kanter New York Knicks Michael Kidd-Gilchrist Brandon Knight Skal Labissiere DeAndre Liggins Trey Lyles Jodie Meeks Malik Monk Jamal Murray New Orleans Pelicans Charlotte Hornets Sacramento Kings Denver Nuggets Washington Wizards Darius Miller New Orleans Pelicans Charlotte Hornets John Monk Charlotte Hornets Jenver Nuggets Nerick Patterson Alex Poythress Julius Randle Los Angeles Lakers Rajon Rondo Sacramento Kings Minnesota Timberwolves Tyler Ulis Phoenix Suns		
Enes Kanter New York Kničks Michael Kidd-Gilchrist Charlotte Hornets Brandon Knight Phoenix Suns Skal Labissiere Sacramento Kings DeAndre Liggins New Orleans Pelicans Trey Lyles Denver Nuggets Jodie Meeks Washington Wizards Darius Miller New Orleans Pelicans Malik Monk Charlotte Hornets Jamal Murray Denver Nuggets Nerlens Noel Dallas Mavericks Patrick Patterson Oklahoma City Thunder Alex Poythress Indiana Pacers Julius Randle Los Angeles Lakers Rajon Rondo Sacramento Kings Karl-Anthony Towns Minnesota Timberwolves Tyler Ulis Phoenix Suns		
Michael Kidd-Gilchrist Brandon Knight Phoenix Suns Skal Labissiere Sacramento Kings DeAndre Liggins New Orleans Pelicans Trey Lyles Denver Nuggets Jodie Meeks Washington Wizards Darius Miller New Orleans Pelicans Malik Monk Charlotte Hornets Jamal Murray Denver Nuggets Nerlens Noel Dallas Mavericks Patrick Patterson Alex Poythress Indiana Pacers Julius Randle Los Angeles Lakers Rajon Rondo Sacramento Kings Tyler Ulis Phoenix Suns		
Brandon Knight Skal Labissiere Sacramento Kings DeAndre Liggins New Orleans Pelicans Trey Lyles Jodie Meeks Darius Miller Malik Monk Jamal Murray Nerlens Noel Patrick Patterson Alex Poythress Julius Randle Rajon Rondo Sacramento Kings Tyler Ulis Phoenix Suns Sacramento Kings New Orleans Pelicans New Or		New York Knicks
Skal Labissiere Sacramento Kings DeAndre Liggins New Orleans Pelicans Trey Lyles Denver Nuggets Jodie Meeks Washington Wizards Darius Miller New Orleans Pelicans Malik Monk Charlotte Hornets Jamal Murray Denver Nuggets Nerlens Noel Dallas Mavericks Patrick Patterson Oklahoma City Thunder Alex Poythress Indiana Pacers Julius Randle Los Angeles Lakers Rajon Rondo Sacramento Kings Karl-Anthony Towns Minnesota Timberwolves Tyler Ulis Peners New Orleans Pelicans New Orleans Pelicans Nahington Washington New Orleans Nahington New Orleans New Orleans Pelicans New Orleans Pelic		
DeAndre Liggins Trey Lyles Denver Nuggets Jodie Meeks Washington Wizards Darius Miller New Orleans Pelicans Malik Monk Charlotte Hornets Jamal Murray Denver Nuggets Nerlens Noel Dallas Mavericks Patrick Patterson Alex Poythress Julius Randle Rajon Rondo Karl-Anthony Towns Tyler Ulis New Orleans Pelicans New Orleans Pelicans New Orleans Pelicans New Orleans Pelicans New Orleans Pelicans		Phoenix Suns
Trey Lyles Denver Nuggets Jodie Meeks Washington Wizards Darius Miller New Orleans Pelicans Malik Monk Charlotte Hornets Jamal Murray Denver Nuggets Nerlens Noel Dallas Mavericks Patrick Patterson Oklahoma City Thunder Alex Poythress Indiana Pacers Julius Randle Los Angeles Lakers Rajon Rondo Sacramento Kings Karl-Anthony Towns Minnesota Timberwolves Tyler Ulis Phoenix Suns		
Jodie Meeks Washington Wizards Darius Miller New Orleans Pelicans Malik Monk Charlotte Hornets Jamal Murray Denver Nuggets Nerlens Noel Dallas Mavericks Patrick Patterson Oklahoma City Thunder Alex Poythress Indiana Pacers Julius Randle Los Angeles Lakers Rajon Rondo Sacramento Kings Karl-Anthony Towns Minnesota Timberwolves Tyler Ulis Phoenix Suns		
Darius Miller New Orleans Pelicans Malik Monk Charlotte Hornets Jamal Murray Denver Nuggets Nerlens Noel Dallas Mavericks Patrick Patterson Oklahoma City Thunder Alex Poythress Indiana Pacers Julius Randle Los Angeles Lakers Rajon Rondo Sacramento Kings Karl-Anthony Towns Minnesota Timberwolves Tyler Ulis Phoenix Suns		Denver Nuggets
Malik Monk Jamal Murray Denver Nuggets Nerlens Noel Dallas Mavericks Patrick Patterson Alex Poythress Julius Randle Rajon Rondo Karl-Anthony Towns Tyler Ulis Charlette Hornets Dallas Mavericks Dallas Mavericks Indiana Pacers Indiana Pacers Julius Randle Los Angeles Lakers Sacramento Kings Minnesota Timberwolves Tyler Ulis Phoenix Suns		
Jamal Murray Nerlens Noel Patrick Patterson Alex Poythress Julius Randle Rajon Rondo Sacramento Kings Karl-Anthony Towns Tyler Ulis Dallas Mavericks Dallas Mavericks Indiana Pacers India		
Nerlens Noel Dallas Mavericks Patrick Patterson Oklahoma City Thunder Alex Poythress Indiana Pacers Julius Randle Los Angeles Lakers Rajon Rondo Sacramento Kings Karl-Anthony Towns Minnesota Timberwolves Tyler Ulis Phoenix Suns		
Patrick Patterson Oklahoma City Thunder Alex Poythress Indiana Pacers Julius Randle Los Angeles Lakers Rajon Rondo Sacramento Kings Karl-Anthony Towns Minnesota Timberwolves Tyler Ulis Phoenix Suns		
Alex Poythress Indiana Pacers Julius Randle Los Angeles Lakers Rajon Rondo Sacramento Kings Karl-Anthony Towns Minnesota Timberwolves Tyler Ulis Phoenix Suns		
Julius Rándle Los Angeles Lakers Rajon Rondo Sacramento Kings Karl-Anthony Towns Minnesota Timberwolves Tyler Ulis Phoenix Suns		
Rajon Rondo Sacramento Kings Karl-Anthony Towns Minnesota Timberwolves Tyler Ulis Phoenix Suns		
Karl-Anthony Towns Minnesota Timberwolves Tyler Ulis Phoenix Suns		
Tyler Ulis Phoenix Suns	Rajon Rondo	Sacramento Kings
John Wall Washington Wizards		
	John Wall	Washington Wizards

Several former Wildcats are among the NBA league leaders in the major statistical categories. Stats are through Jan. 16. Former UK players are in **BOLD**.

Points Per Game

- 1. James Harden (Rockets) 32.3 4. Anthony Davis (Pelicans) 26.7 6. DeMarcus Cousins (Pelicans) 25.5
- 10. Devin Booker (Suns) 24.6

Rebounds Per Game

- 1. Two tied with 14.9
- 3. DeMarcus Cousins (Pelicans) 12.6
- 5. Karl-Anthony Towns (Timberwolves) 12.0 8. Anthony Davis (Pelicans) 10.5 11. Enes Kanter (Knicks) 10.0

- Assists Per Game
 1. Russell Westbrook (Thunder) 9.9
 72. John Wall (Wizards) 9.3

Steals Per Game

- 1. Paul George (Thunder) 2.27 2. Eric Bledsoe (Bucks) 2.08 18. DeMarcus Cousins (Pelicans) 1.55

Blocks Per Game

- 1. Kristaps Porzingis (Knicks) 2.26

 4. Anthony Davis (Pelicans) 2.08
- 7. DeMarcus Cousins (Pelicans) 1.60
- 11. Karl-Anthony Towns (Timberwolves) 1.47

Field-Goal Percentage

- 1. Clint Capela (Rockets) .666
 4. Enes Kanter (Knicks) .603

- 7. Anthony Davis (Pelicans) .566 13. Julius Randle (Lakers) .543 14. Karl-Anthony Towns (Timeberwolves) .540

- Free-Throw Percentage
 1. Courney Lee (Knicks) .961
 5. Jamal Murray (Nuggets) .917
- 18. Devin Booker (Suns) .875

3-Point Field-Goal Percentage 1. Jayson Tatum (Celtics) - .

- T8. Trey Lyles (Nuggets) .432 15. Darius Miller (Pelicans) .426
- T20. Karl-Anthony Towns (Timberwolves) .416

Double-Doubles

- 1. Karl-Anthony Towns (Timberwolves) 37
 T2. DeMarcus Cousins (Pelicans) 32
 9. Anthony Davis (Pelicans) 22
 T12. Enes Kanter (Knicks) 18
 T19. John Wall (Wizards) 14

edged out Georgia by five, LSU by three, Texas A&M by one and Vanderbilt by seven.

The 1976-77 team's wins came by margins of five, two, seven and two. The fifth victory for that squad was a 15-point margin over LSU.

Should Kentucky's next win come by seven points or less, it would mark the first time in program history the first five SEC wins came by margins of seven points or fewer.

On the whole, UK is 4-1 in games decided by five and 3-0 in league play.

Kentucky Picked to Win 49th SEC Title

Heading into conference play, Kentucky finds itself in familiar territory under the direction of ninth-year head coach John Calipari. A select panel of media voted the Wildcats to once again win the Southeastern Conference championship. Should Kentucky achieve that standard, it would mark the sixth regular-season title under Calipari and the program's 49th overall.

It's the 13th time since the 1998-99 season the Wildcats are the overall preseason favorite. UK was picked to win the title a season ago and did not disappoint. Calipari has directed his teams to regular-season SEC crowns in 2010, 2012, 2015, 2016 and

Each school selected media members that cover their team and additional media from across the nation were selected by the conference office to comprise the voting panel. Points were compiled on a 14-13-12-11-10-9-8-7-6-5-4-3-2-1 basis. Each media member also voted for two All-SEC teams.

Historically Young

It seems like with every John Calipari team youth is the story, but this year's team is on a whole new level.

Zero seniors. Eight freshmen. Nearly 93 percent of last season's scoring and almost 77 percent of the rebounding gone. And the leading returner, Wenyen Gabriel, averaged just 4.6 points and 4.8 rebounds a year ago.

The Wildcats began the season with 0.18 years of experience in the KenPom.com experience rankings. Not only is that the least experience of any team this season, it's the most inexperienced team since KenPom.com began tracking its experience rankings in 2006-07. As the season has progressed, UK now has 0.20 years of experience, through games on Jan. 17.

For another perspective, only Mississippi Valley State (386) and Pittsburgh (648) return fewer minutes from last season than the Wildcats (890), according to a survey sent to all Division I men's basketball schools.

Even for a Calipari-coached team, this team is extremely young. Entering the 2017-18 season, the average age of the Wildcats' roster is just 19.43 years old. In an updated survey, no other team is younger than the Cats after Chattanooga added a player to its roster at the semester.

Although all of Calipari's teams have been young, they've all had some sort of veteran presence. The 2010 team with John Wall and DeMarcus Cousins had Patrick Patterson. The 2012 national title squad featured Darius Miller. The unforgettable 2015 team that flirted with an undefeated season had Willie Cauley-Stein and Alex Poythress.

In another survey. Kentucky's lineup features more underclassmen without a senior on the roster than any other school in the country. The Wildcats are one of just a handful of schools without any seniors on the roster and are tied for the fewest amount of upperclassmen (juniors and seniors) with just two. It's worth noting that those upperclassmen are walk-ons.

Freshman Production Better Than Ever

Coach John Calipari's youngest team during his tenure and the youngest among all of college basketball this season is quickly growing up and contributing at an unprecedented rate.

With no other choice than to produce after mass losses from the 2016-17 team, this group of freshmen is being relied upon more than any other freshman class under Calipari. The freshmen are producing 78.9 percent of the minutes, 86.4 percent of the scoring load and 69.1 percent of the rebounding numbers.

The Wildcats' top six scorers are all freshmen and six of the top eight rebounders are first-year players. UK is the only school in the country with six freshmen leading the team in scoring.

Outside of blocks per game, this version of the young Cats leads in every other category in average production from the freshmen. The three teams that are better in blocks per game featured two of the best shot blockers in school history in Anthony Davis and Nerlens Noel. The other squad? The 2010 team featuring John Wall, DeMarcus Cousins and Eric Bledsoe

Here's a look at UK's freshman production vs. other freshman classes under Calipari:

Year	PPG	RPG	APG	SPG	BPG	Year	PPG	RPG	APG	SPG	BPG
2017-18	67.2	26.3	13.1	4.8	3.4	2012-13	40.3	22.9	5.3	3.6	5.9
2016-17	54.5	20.0	8.2	3.3	3.4	2011-12	41.3	22.2	8.3	3.4	6.3
2015-16	38.6	16.5	5.9	2.7	2.7	2010-11	45.6	15.1	7.4	2.4	2.3
2014-15	33.4	15.2	6.6	2.3	2.8	2009-10	46.3	20.7	10.7	4.7	3.9
2013-14	61 5	26.4	9.6	3 2	2.5						

Measurables

Top Wing Span

- 1. Nick Richards 7'5'
- 2. PJ Washington 7'3"
- 3. Sacha Killeya-Jones 7'2"
- 4. Jarred Vanderbilt 7'1"
- T5. Hamido Diallo 7'0.25"
- T5. Kevin Knox 7'0.25'

Top Reach

- 1. Nick Richards 9'2.50"
- 2. Sacha Killeya-Jones 9'2"
- T3. Wenyen Gabriel 9'0"
- T3. Kevin Knox 9'0"
- T3. Jarred Vanderbilt 9'0"
- T3. Tai Wynyard 9'0"

Maximum Vertical

- 1. Hamidou Diallo 44.5"
- 2. PJ Washington 43.0"
- 3. Jarred Vanderbilt 39.5"
- T4. Wenyen Gabriel 37.5"
- T4. Kevin Knox 37.5"

No-Step Vertical

- 1. Hamidou Diallo 36.0"
- 2. PJ Washington 35.5"
- 3. Jarred Vanderbilt 34.0"
- 4. Wenyen Gabriel 32.5"
- 5. Nick Richards 32.0"

Top Hand Width

- 1. Sacha Killeya-Jones 11.0"
- 2. Nick Richards 10.5"
- 3. PJ Washington 10.25"
- T4. Jarred Vanderbilt 10.0"
- T4. Tai Wynyard -10.0"

3/4 Court Sprint

- 1. Hamidou Diallo 3.10
- 2. Kevin Knox 3.22
- 3. Jarred Vanderbilt 3.28
- 4. Shai Gilgeous-Alexander 3.29
- 5. Wenyen Gabriel 3.32



The Cal-Zone?

John Calipari isn't shy in voicing his aversion to zone defenses. The way he explains it, it doesn't hold players personally accountable like man-to-man defense does and it isn't the defense his players will have to play if they are fortunate enough to make it to the NBA.

But, as Calipari has conceded at times this season, he also has a responsibility to win, and the best way to do that with this team given its length may just be to use a zone from time to time.

According to Synergy Sports, UK has played zone defense on 21.5 percent of its defensive possessions this season, by far the most of the Calipari era at Kentucky. The 2013-14 team played zone 5.3 percent of the time, but no other Calipari team featured it more than 3.4 percent of the time.

Calipari is still primarily a man-to-man defensive coach, but the success of the zone has given the Wildcats a change-of-pace defense it can go to at times.

"The issue becomes I have a responsibility to teach these kids how to play pick-and-roll defense, how to stay in front of people, man-to-man," Calipari said after the Utah Valley game. "I mean, from here on there is no more zone. I mean, they're going to have to learn. But I also have a responsibility to win, so I'll play as much as I have to, to win a game. ... Whatever this team needs, I'm going to have to do."

Shai Super Sixth Man (and Super Starter)

Technically Shai Gilgeous-Alexander is Kentucky's sixth man, but that's by design and not because he hasn't earned the right to start.

With Gilgeous-Alexander's ability to affect the game in a number of ways, John Calipari prefers to bring him off the bench so he can plug any holes with his do-it-all sixth man. However, he's stepped into the role as starter in place of the injured Quade Green the last three Southeastern Conference games.

In those three games as a starter, Gilgeous-Alexander is averaging 14.7 points, 4.7 rebounds and 3.7 assists in 35.3 minutes of action. In the road win at Vanderbilt, he scored a game-high 22 points, while also dishing out six assists. He scored or assisted on 13 of UK's 23 made field goals.

Whether he's serving as the man running the show or the energy guy off the bench, he's changing the game in a multiude of ways. First, there's the defense. Gilgeous-Alexander is averaging 1.9 steals per game through UK's first 18 games. Under Calipari, John Wall's 1.8 steals and 66 for the season are the most of any player. Gilgeous-Alexander currently is third among all Southeastern Conference players with 35 steals (through games on Jan. 17).

But what has really taken Gilgeous-Alexander's game to another level in recent games is his poise and consistency on the offensive end.

The Canadian was Kentucky's best player during five critical wins vs. Louisville, Georgia, at LSU, Texas A&M and at Vanderbilt. He averaged a team-best 20.2 points per game during those victories, including back-to-back games of 20 points or more vs. Louisville and Georgia and another at Vanderbilt.

The back-to-back games of 20 points or more vs. Louisville and Georgia marked the first

time a player has scored 20 or more points off the bench since Deron Feldhaus turned the trick Jan. 21 and 25, 1992. Gilgeous-Alexander nearly made it three in a row with 18 points in Baton Rouge, Louisiana, in the Wildcats' first road victory of the season.

He's been particularly good with the game on the line, averaging 12.0 points in the second half of those games on 59.4-percent shooting and 21 of 26 from the free-throw line in those five wins.

And although he's not Kentucky's starting point guard, he leads the team in assists with a 4.2 average and has led the team in assists in 10 games.

Said Calipari after the effort against Georgia: "He's our best player. The greatest thing about him, he's coming off the bench and not saying anything. Doesn't worry about his shots or anything. He's just playing."

Feldhaus has long been considered one of UK's best off the bench during the "Unforget-tables" run, while Darius Miller, Kyle Wiltjer and Devin Booker were selected as UK's only winners of the SEC's Sixth Man of the Year during their respective seasons.

How does Gilgeous-Alexander measure up statistically with some of those sixth-man greats over the last 30 years?

	MPG	PPG	RPG	SPG	BPG	APG	FG%
Gilgeous-Alexander (2017-18)	30.4	12.0	3.7	1.9	0.4	4.2	49.3
Deron Feldhaus (1991-92)	25.9	11.4	3.8	1.0	0.1	2.3	47.6
Darius Miller (2011-12)	26.1	9.9	2.8	8.0	0.3	2.1	47.4
Kyle Wiltjer (2012-13)	23.8	10.2	4.2	0.4	0.4	1.5	42.1
Devin Booker (2014-15)	21.5	10.0	2.0	0.4	0.1	1.1	47.0

Weight Went Down and the Numbers Went Up for Washington

It started with losing 15 pounds in the two weeks leading up to the Monmouth game (thanks to grueling treadmill sessions before practice each day). Then the numbers started to go up. And now the leadership has followed.

PJ Washington has emerged as the leader of this Kentucky team, according to head coach John Calipari. As he's played well recently, so have the Wildcats.

"PJ is not even the same player he was a month and a half ago, would you say?" John Calipari said after the home win over Texas A&M. "He's not even the same player."

Numbers wise, he certainly isn't. Since shedding the weight and growing more comfortable in his role in the offense, Washington has averaged 13.0 points and 1.3 blocks over the last 10 games. He averaged 8.4 points and 0.9 blocks in the previous eight.

Washington's value was probably best represented in the loss at Tennessee. In the first half, Washington was dominant with 11 points and three steals. As a result, UK ran out to a 37-29 lead at halftime. In the second half, however, Washington's legs cramped up and he missed most of the second half. The Wildcats had no answer without him and were outscored by 19 after halftime, the biggest second-half margin of defeat in the Calipari era.

"Can you see how bad we were missing him at Tennessee in the second half?" Calipari said after Washington made key buckets down the stretch in a one-point win over Texas A&M. "Had no chance of winning the game without him on the floor at least 15 minutes. No chance."

Calipari called Washington the toughest player on the team following the victory vs. the

	U	K's	Re	cor	d vs	. Al	² Ro	ınke	ed C	pp	one	nts	an	d as	s an	AP	Ra	nke	d 0	ppa	ner	nt U	nde	r Co	oac	h C	al	
	Т															nt Rai												
Centucky (RK)	1	2	3	4	5	6	7	8	9	10	11	12	13	14	15	16	17	18	19	20	21	22	23	24	25	RV	NR	TOTAL
	-	0-1	0-1	1-0	2-0	2-0	-	2-0	1-0	-	0-1	-	-	-	-	2-0	1-0	1-0	-	1-0	3-0	1-0	-	-	-	6-2	46-2	69-7
2	-	-	-	-	1-0	0-1	-	-	-	-	-	1-0	1-0	-	1-0	-	1-0	-	0-1	-	-	-	-	-	-	4-0	22-0	31-2
3	-	-	-	-	-	-	-	-	0-1	-	-	1-0	-	-	-	-	-	-	-	0-1	-	-	-	-	-	1-0	17-0	19-2
ļ.	-	0-1	-	1-0	-	-	-	-	-	-	-	-	-	1-0	-	-	-	-	-	-	-	-	-	-	1-0	1-0	6-2	10-3
5	-	-	-	-	-	-	-	-	-	1-0	-	-	-	-	-	-	-	-	-	-	-	-	-	1-0	-	-	8-0	10-0
5	-	-	-	-	0-1	-	1-0	1-0	-	0-1	-	-	-	-	-	-	-	-	1-0	-	-	-	-	-	-	1-0	6-0	10-2
7	-	-	-	0-1	-	-	-	-	-	-	-	-	-	-	-	-	-	-	-	-	-	-	-	-	-	-	2-1	2-2
3	-	-	-	-	-	-	-	-	-	-	-	-	1-0	-	-	-	-	-	-	-	-	-	-	0-1	-	2-3	11-0	14-4
9	-	-	-	-	-	-	-	-	-	-	-	-	-	-	-	-	-	-	-	-	-	-	-	-	-	-	3-1	3-1
10	-	-	-	-	-	-	-	-	-	-	-	-	-	0-1	-	-	-	-	-	-	-	-	-	-	-	0-3	4-1	4-5
l 1	1-0	-	-	-	-	-	1-0	-	0-1	-	-	-	1-0	-	-	-	-	0-1	-	-	-	2-0	-	-	-	-	6-1	11-3
L 2	-	-	-	-	-	-	-	-	-	-	-	-	-	-	-	1-0	-	-	-	-	-	-	-	-	-	1-0	1-1	3-1
13	-	-	-	-	-	-	-	-	-	-	-	-	-	-	-	-	-	-	-	-	-	-	-	-	-	-	6-1	6-1
14	-	-	0-1	-	-	-	-	-	-	-	-	-	-	-	-	-	-	-	-	-	-	-	-	-	-	1-1	7-1	8-3
15	-	-	-	-	-	-	-	-	-	-	-	1-0	-	-	-	-	-	-	-	-	-	-	-	-	-	1-0	3-0	5-0
16	-	-	-	-	-	-	-	-	-	-	-	-	-	-	-	-	1-0	-	-	-	-	-	-	-	-	1-0	4-1	6-1
17	-	-	-	-	-	-	-	-	-	-	-	-	-	-	-	-	-	-	-	-	-	-	1-1	-	-	-	3-2	4-3
18	-	-	-	-	-	-	-	-	-	-	-	-	-	-	-	-	-	-	-	-	-	-	0-1	-	-	1-0	4-1	5-2
19	-	-	-	1-0	-	-	-	-	-	-	-	-	-	-	-	-	-	-	-	-	-	-	-	-	-	-	1-0	2-0
20	-	-	-	0-1	-	-	-	-	-	-	-	-	-	-	-	-	-	-	-	-	1-0	-	-	-	-	-	3-1	4-2
21	-	-	-	-	-	-	-	-	-	-	-	-	-	-	-	-	-	-	-	-	-	-	-	-	-	1-0	1-0	2-0
22	-	-	-	-	-	-	-	-	-	-	-	-	1-0	-	-	-	-	-	-	-	-	-	-	-	-	1-0	5-1	7-1
23	-	-	-	-	-	-	-	-	-	-	-	-	-	-	-	-	-	-	-	-	-	-	-	-	-	-	2-0	2-0
24	-	-	-	-	-	-	-	-	-	-	-	-	-	-	-	-	-	-	-	-	-	-	-	-	-	-	-	-
25	0-1	-	-	-	-	-	0-1	-	-	-	-	-	-	-	-	-	-	-	-	-	-	-	-	-	-	-	1-1	1-3
RV	0-1	1-0	-	-	1-0	-	1-0	-	-	-	-	1-0	-	-	-	-	-	0-1	-	-	-	-	-	-	-	-	3-0	7-2
NR	-	-	-	0-1	-	-	-	-	-	-	1-0	-	-	-	-	1-0	-	-	-	-	-	-	-	-	-	-	-	2-1
TOTAL	1-2	1-2	0-2	3-3	4-1	2-1	3-1	3-0	1-2	1-1	1-1	4-0	4-0	1-1	1-0	4-0	3-0	1-2	1-1	1-1	4-0	3-0	1-2	1-1	1-0	_	Total Total	247-51 50-24

Aggies and is counting on him to take the leadership reins of the team.

"I just asked him, he has to take the leadership of this team," Calipari said. "He has to do it now. He's the toughest guy. If a guys iS not doing what he has to, you have the ability and the right now to tell him."

Schedule Presents Early Lessons, Development

Kentucky certainly didn't ease into its 2017-18 schedule.

The Wildcats opened the season with three games in five days, including a matchup vs. Kansas in Chicago for the State Farm Champions Classic. UK played three more over a six-day stretch and six total games in 13 days. All told, the Wildcats played seven games in 17 days to start the season.

After that busy stretch, Kentucky played just five games in 33 days, concluding with Louisville. That gave the Wildcats considerably more time between games, an important development for a team that wasn't able to get on the practice court all that much early in the season to fix any problems and improve. Part of that period took place while classes were out of session, allowing for John Calipari to institute what he calls "Camp Cal."

During that time period when there are no restrictions on practice hours and the Wildcats are free of any academic responsibilities, the Wildcats often practice two times a day and sometimes even three if one includes a workout session with strength and conditioning coach Rob Harris. The team basically eats, sleeps and drinks basketball during that time of the season, and it's often when Calipari's teams improve the most.

But now that the conference season is here, the Wildcats are busy again. They had a quick turnaround with just one day in between its game with Louisville before playing Georgia. UK's game at Tennessee was Kentucky's fourth in eight days. UK will follow the format of two games a week for the rest of the season.

Camp Cal concluded with classes back in session on Jan. 10.

Wildcats Near End of Solid Nonconference Schedule

Kentucky's young team was put to the test early and often with another formidable nonconference schedule.

Twelve of UK's 13 nonconference opponents made a postseason tournament in 2017, including eight who made the NCAA Tournament. Three of those advanced to the Sweet 16 or better

Five nonconference teams finished the 2016-17 season with an RPI in the top 50 and four ended the season in both the Associated Press Top 25 and USA Today Coaches Poll. All told, Kentucky's 2017-18 nonconference opponents combined for a record of 314-134 in 2016-17, a .701 winning percentage.

As of games through Jan. 17, UK's nonconference schedule ranked 18th in the country in the NCAA's RPI report.

Kentucky's nonconference schedule saw the Wildcats play in premier venues such as the United Center in Chicago (vs. Kansas) and Madison Square Garden in New York (vs. Monmouth), took them to a Big Blue Nation favorite in New Orleans (vs. UCLA), and still features a difficult trip to Morgantown, West Virginia, to play the West Virginia Mountaineers in January.

And that doesn't even include an arduous league schedule in what is expected to be a much-improved Southeastern Conference.

A quarter of ESPN's top-100 recruits in the 2017 class signed to play in the SEC. The league is coming off a season in which its teams combined to go 11-5 in the NCAA Tournament and had three teams advance to the Elite Eight.

Seven UK opponents entered the 2017-18 season ranked in one or both of the major polls, including three top-10 opponents.

Tall Order Facing These Cats

John Calipari has said before that you can teach shooting, defense and effort, among other things, but you can't teach height and you can't teach length. This group of Wildcats has both.

The average wingspan of this Kentucky team is just over 6-foot-9. Take out walk-ons Jonny David and Dillon Pulliam and the average wingspan of the scholarship players increases to more than 6-10.

Seven players on the roster have a wingspan of 7 feet or more, making this is a potentially devastating shot-blocking team.

Just in terms of pure height, the Wildcats average better than 6-6 in height. According to kenpom.com, UK's average playing height of 79.0 inches is the fourth tallest in the country. Syracuse, San Jose State, and Duke are the only teams taller than the Cats. The Orange lead the country at 79.8.

Always Efficient

According to Ken Pomeroy's calculations on kenpom.com, UK's teams under John Calipari have consistently ranked among the most efficient teams in the country per possession.

Year 2018 2017 2016 2015 2014 2013 2012 2011	Offense (Rank) 113.2 (45) 119.1 (12) 120.4 (5) 119.3 (5) 117.6 (10) 108.8 (42) 122.9 (2) 118.1 (7)	Defense (Rank) 95.3 (32) 91.4 (7) 98.0 (53) 86.5 (2) 96.9 (41) 99.1 (129) 88.2 (9) 90.4 (15)	Overall 29th 4th 6th 1st 11th 42nd 1st 6th
2011	118.1 (7)	90.4 (15)	6th
2010	116.1 (15)	86.2 (6)	3rd

numbers through Jan. 16

Efficiency is the Name of the Game

National analysts pointed to the Wildcats' shooting as a perceived weakness heading into the 2017-18 season. As it turns out, it may be a strength. Through 18 games, UK is shooting 48.6 percent from the floor, ranked 33rd in the country (as of games played through Jan. 16)

Kentucky's shooting numbers were boosted by back-to-back 60-percent shooting performances vs. Fort Wayne and UIC. It was the first time a team in the John Calipari era shot 60 percent or better in back-to-back games. It was also the first time UK shot 60 percent or better in consecutive games since turning the trick against High Point and North Carolina in 2002.

Kentucky utilized a 60.0-percent clip against Fort Wayne and then shot 66.7 percent against UIC. Both of those numbers rank among the top 10 all-time under Calipari. The output against UIC was the second highest in the Calipari era, trailing only a 67.7-percent mark against LIU-Brooklyn during the 2012-13 season.

UK is also making 35.0 percent of its shots from behind the 3-point line, the fifth-best mark during the Calipari era.

Three is Better Than Two

Kentucky and UNLV went back and forth all season long last year for the claim of having the longest active streak of consecutive games with a made 3-pointer. Fittingly, both schools reached a historic milestone -- 1,000 straight games -- within a few hours of each other.

UK just beat out the Runnin' Rebels by mere hours, becoming the first school ever to hit a 3-pointer in 1,000 straight games with a trey at Alabama on Feb. 11, 2017. Malik Monk, UK's leader in 3-point field goals last season, got the Wildcats to 1,000 straight games with a 3-pointer from the right wing with 15:26 to go in the first half. UNLV would match it later in the day.

Kentucky passed UNLV for the nation's longest active streak of consecutive games with a made 3-pointer in its final game of 2015-16. UK has now knocked down at least one 3-pointer in 1,031 consecutive games. UNLV has hit one in 1,023 straight, through games on Jan. 16.

The Cats' last game without a made 3-pointer came against Seton Hall on Nov. 26, 1988 a "three-point" loss in the Great Alaska Shootout. The streak began on Nov. 28, 1998, in an 89-71 win vs. California.

The Wildcats' record during the 1,031-game streak is 797-234.

Knowing When to Shoot the 3 is Important, Too

Kentucky is currently taking the fewest number of 3-point shots in the John Calipari era but is shooting it at one of the most efficent rates in Calipari's nine seaons.

As of games played on Jan. 16, Kentucky is attempting a 3-point shot on just 24.8 percent of its total field-goal attempts, far and away the lowest of the Calipari era. As a matter of fact, that's ranked 348th out of 351 teams in the country, according to KenPom.com.

On the flipside, when the Wildcats do hoist one from behind the arc, they're doing a decent job making them at a 35.0-percent rate. Kentucky's 2-point scoring production of 58.6 percent is the fifth-highest mark in the country, according to KenPom.com.

UK's program record low for percentage of 3-point attempts is 13.7 percent in 1987-88, just the second year of existence for the 3-point shot. Only one other team (1988-89) had a rate less than 20 percent at 16.9 percent.

Kentucky's current rate is the lowest since Kentucky attempted a 3-pointer on 27.2 percent of its attempts during the 1995-96 season. That same team holds the program record for the best 3-point field-goal percent with a 39.7 rate.

Here's a look at UK's percentages of 3-point attempts and 3-point field-goal percentages in the Calipari era:

Year	Pct. of FG Attempts that were 3-pointers	3-Point FG Pct.
2009-10:	.313	.331 (lowest)
2010-11:	.324 (highest)	.397 (highest)
2011-12:	.265	.378
2012-13:	.293	.346
2013-14:	.276	.332
2014-15:	.271	.349
2015-16:	.310	.366
2016-17:	.316	.353
2017-18:	.248 (lowest)	.350

Cats Deliver the Knockout Punch

UK is 223-5 (.978) in the John Calipari era when leading by at least 10 points at any time in the contest.

When Kentucky failed to put away South Carolina on Jan. 16 after leading by as many as 14 points in the second half, it was the first time the Wildcats let a double-digit lead wind up in a loss since losing two such games in the 2015-16 campaign.

Kentucky also blew two double-digit leads during the 2012-13 season. Four of the five losses have been to conference opponents.

Perhaps most impressive of all is that 71.3 percent of games Calipari has coached in at Kentucky have produced 10-point leads at some point during the game for UK. The Wildcats have led by 10 points or more in a whopping 84.8 percent of Calipari's 263 career wins at Kentucky.

Big-Game Cal, Cats

John Calipari's teams aren't just good against the best teams in the country, they're great. Not only does Kentucky have a 50-24 record (.676) vs. Associated Press Top 25 teams, UK is 5-3 when both teams are ranked in the AP top five under Calipari.



All-time, Calipari is 11-7 when both teams are ranked in the AP top five. When both teams are ranked in the AP Top 25, Calipari's **Points Per Possession** all-time record is 75-48, including a 44-20 mark at Kentucky. When both are ranked in the top 10 he has a 24-15 record, including 13-8 at UK. UTAH VALLEY 1.03 0.89 VERMONT 1.09 1.03 **Taking Care of Business** Kentucky's 50-24 record vs. opponents ranked in the Associated Press Top 25 in John Calipari's tenure is impressive, but the vs. Kansas 0.87 0.93 Wildcats' ability to beat all-comers can't be overlooked. Under Calipari, UK is 213-33 vs. unranked competition, an .866 winning ETSU 1.07 0.84 percentage. TROY 0.99 0.87 UK has two losses to unranked opponents this season. That's the first time that's happened since the 2015-16 season. FORT WAYNE 1.23 0.96 UIC 1.32 0.90 Hold Them to 55 HARVARD 1.08 0.96 Defense has always been a recipe for success for the Wildcats under John Calipari. The special ingredient: 55 points. UK is vs. Monmouth 1.19 0.97 a perfect 63-0 under Calipari when holding the opponent to 55 points or fewer. The Wildcats are 150-5 under Calipari when limiting the opponent to 63 points or less. VIRGINIA TECH 1.22 1.13 vs. UCLA 1.04 1.15

Best in the Bluegrass

LOUISVILLE

at Tennessee

TEXAS A&M

at Vanderbilt

FLORIDA

at South Carolina

MISSISSIPPI STATE

at West Virginia

VANDERBILT

at Missouri

TENNESSEE

at Auburn

ALABAMA at Arkansas

MISSOURI

OLE MISS

at Florida

Overall

Kentucky offensive high - 1.32 vs. UIC

Kentucky postseason high -

Kentucky postseason low -

Opponent postseason high -

Opponent postseason low -

Kentucky offensive low - 0.87 vs. Kansas

Opponent offensive high - 1.15 vs. UCLA

Opponent offensive low - 0.82 vs. Louisville

Opponent SEC offensive high - 1.12 vs. Texas A&M Opponent SEC offensive low - 0.90 vs. Georgia

Kentucky SEC offensive high - 1.17 at Vanderbilt

Kentucky SEC offensive low - 0.91 at South Carolina

at Texas A&M

GEORGIA

at LSU

1.22

0.97

1.04

0.97

1.14

1.17

0.91

0.82

0.90

1.00

1.13

1.12

1.06

1.01

Kentucky has been dominant against teams in the state under John Calipari. UK is 16-2 against in-state foes with Calipari at the helm.

The mark also includes an 9-2 mark vs. Louisville. Two of the victories over the Cardinals came in postseason play. UK had its four-game winning streak snapped in 2016-17 but has won all five meetings played in Rupp Arena, including a 29-point blowout this season, the third-biggest margin of victory in the history of the series. Louisville's two wins have come by a combined six points.

Here's a list of the meetings between the state's two premier programs since Cal took over at UK:

- Jan. 2, 2010 UK won 71-62 at Rupp Arena
- Dec. 31, 2010 UK won 78-63 at KFC YUM! Center
- Dec. 31, 2011 UK won 69-62 at Rupp Arena
- March 31, 2012 UK won 69-61 at the Superdome (NCAA Final Four in New Orleans)
- Dec. 29, 2012 Louisville won 80-77 at KFC YUM! Center
- Dec. 28, 2013 UK won 73-66 at Rupp Arena
- March 28, 2014 UK won 74-69 at Lucas Oil Stadium (NCAA Sweet 16 in Indianapolis)
- Dec. 27, 2014 UK won 58-50 at KFC YUM! Center
- Dec. 26, 2015 UK won 75-73 at Rupp Arena
- Dec. 21, 2016 Louisville won 73-70 at KFC YUM! Center
- Dec. 29, 2017 UK won 90-61 at Rupp Arena

Recruit and Reload

With everything the Wildcats lost last season to the professional ranks and graduation, UK reloaded with a historic recruiting class.

The Recruiting Services Consensus Index, which tallies major recruiting rankings and plugs them into a formula to calculate a consensus ranking, not only rated UK's 2017 class the best of the season – it measures this group as the best ever.

With 582 points in its recruiting calculations, this 2017 Kentucky group beat out another Wildcat class – the 2013 haul – to claim the title as the best recruiting class ever. That 2013 group had 557 points and consisted of Julius Randle, Andrew Harrison, Aaron Harrison, Dakari Johnson, James Young, Marcus Lee and Derek Willis. The RSCI rankings began in 1998.

The 2017 class consists of Kevin Knox (No. 10), Jarred Vanderbilt (No. 13), PJ Washington (No. 14), Nick Richards (No. 18), Quade Green (No. 23), Shai Gilgeous-Alexander (No. 30), Hamidou Diallo (No. 46) and Jemarl Baker (No. 72).

The RSCI includes individual player rankings from all of the major recruiting services, which this season featured Rivals, Scout, 247Sports and longtime recruiting analyst Van Coleman. The RSCI formula uses each of those services' rankings (only the top 100) players to assign a point value to each recruit. Using the point totals for all the five major services, it then adds the totals for all players in a class for the team's final score.

If all five RSCI sources had counted Diallo with the 2017 class, the Wildcats' score would have been closer to 630, according to the site.

UK has ranked No. 1 in the RSCI in seven of Calipari's nine classes at Kentucky.

Keep a Watchful Eye on the Cats

Stocked full of some of the nation's top talent, a handful of Wildcats are on a number of national preseason watch lists:

- Hamidou Diallo Naismith Trophy, Oscar Robertson Trophy, John R. Wooden Award, Jerry West Award
- Kevin Knox Naismith Trophy, Oscar Robertson Trophy, John R. Wooden Award, Julius Erving Award, Lute Olson Award Midseason
- Nick Richards Kareem Abdul-Jabbar Award
- PJ Washington Karl Malone Award

UK Starts Season in Top Five

Despite losing nearly 93 percent of its scoring and almost 77 percent of its rebounding from a season ago, Kentucky began the season in the top five of both major polls. The Wildcats were No. 4 in the USA Today Coaches Poll and No. 5 in the Associated Press Top 25 to start the year.

It's the ninth consecutive season under head coach John Calipari that Kentucky began the season ranked among the top 25 teams in the country in both polls. As a matter of fact, the Wildcats have been ranked in the preseason top five in both polls in eight of Calipari's nine seasons, including seven straight.

Two Wildcats Selected to Preseason All-SEC Teams

Two players were selected to the preseason All-SEC squads. Freshman Hamidou Diallo was picked to the first team by the league's media and the second team by the coaches, while classmate Kevin Knox was tabbed to the second team by the media and the first team by the head coaches.

Conference play opens Dec. 30 and the 2018 SEC Tournament is set to begin March 7 at the Scottrade Center in St. Louis.

A Winning Institution

Both the UK men's and women's basketball teams posted an eighth straight 20-win season in 2016-17. Kentucky is one of just three institutions (Duke and BYU) in the NCAA that have seen both their men's and women's basketball programs tally 20 or more wins in each of the last eight seasons.

With UK women's basketball coach Matthew Mitchell earning his 250th win on Jan. 11, Kentucky is one of 11 schools with



both their men's and women's head coaches having registered at least 250 wins at that school. They join Baylor, BYU, Duke, Florida State, Middle Tennessee State, North Carolina, Notre Dame, Saint Joseph's, Syracuse and Villanova.

International Cats

The Wildcats were well represented in international basketball this summer.

Hamidou Diallo, PJ Washington, Tai Wynyard and John Calipari all were part of the 2017 FIBA World Cup in Cairo. Sacha Killeya-Jones and Brad Calipari also traveled abroad this summer to play basketball.

Diallo and Washington, coached by John Calipari, captured a bronze medal for Team USA, while Wynyard was the star for the New Zealand Junior Tall Blacks.

Washington led Team USA in scoring at 12.9 points per game and added 5.1 rebounds and 2.2 assists. Diallo contributed 10.9 points, 3.9 rebounds, 2.3 assists and 1.1 steals per game. Wynyard led the Junior Tall Blacks in scoring at 14.3 points per game and rebounding with 9.3 boards per outing.

Kevin Knox made the final 16 cuts for Team USA before the roster was trimmed to 12, but he pulled his name from contention after suffering a minor hamstring injury. Shai Gilgeous-Alexander declined an invite to join the Canadian national team for its training camp.

Meanwhile, Killeya-Jones attended Great Britain's national training camp in August to compete for a spot on Great Britain's FIBA EuroBasket 2017 team, while Brad Calipari went on an international basketball trip with Global Sports Academy to Croatia. He averaged 14.3 points. 6.5 assists and 3.3 rebounds in four games.

Calipari Inks Three for 2018 During Fall Signing Period

In what's become somewhat of a fall tradition in college basketball and a celebration of riches in the Big Blue Nation, the Kentucky men's basketball team has begun building one of the strongest recruiting classes in the country, signing three of the nation's top players during the early fall signing period. Highly rated prospects Tyler Herro, Keldon Johnson and Immanuel Quickley have all inked national letters of intent with UK.

All three players are consensus four- or five-star prospects and all are ranked in the top 50 by the major national recruiting services. Although it's still early in the recruiting process with a number of dominoes still to fall, national analysts once again believe UK's class will be one of the top hauls for 2018.

In every season in the John Calipari era, the Wildcats have signed a top-three recruiting class according to the Recruiting Services Consensus Index, which tallies major recruiting rankings and plugs them into a formula to calculate a consensus ranking.

- Tyler Herro At 6-foot-5, Herro has length, and now listed at 195 pounds by 247Sports, he's quickly adding muscle to his frame. The shooting guard out of Whitnall High School in Greenfield, Wisconsin, averaged 23.9 points and shot 39 percent from 3-point range in his junior season in high school. The top-ranked player out of Wisconsin, Herro is considered one of the top shooting guards in the 2018 class. A consensus four-star recruit, Herro is ranked as high as No. 27 in ESPN's rankings, No. 38 by Rivals and No. 40 by 247Sports. Herro was one of 54 players selected for the USA Basketball Junior National Team minicamp in October. He also averaged 14.8 points, 5.9 rebounds and 3.1 assists per game on the Nike circuit this past summer, shooting 36 percent from 3-point range
- Keldon Johnson A 6-6 shooting guard out of Oak Hill Academy in Mouth of Wilson, Virginia, Johnson is a consensus five-star player and one of the best in the class of 2018. A native of South Hill, Virginia, he previously played for Huntington Prep in Huntington, West Virginia, before transferring to Oak Hill for the 2017-18 season. Johnson is ranked as high as the No. 7 overall prospect by ESPN, including third at his position. 247Sports ranks him as the nation's No. 11 overall player, while Rivals has him at No. 18. He led his Boo Williams (Va.) AAU team to the semifinals of the Peach Jam after averaging 20.7 points, 8.5 rebounds and 3.1 assists during the Nike regular season. Johnson took home MVP honors at the NBPA Top 100 Camp in June. Like Herro, Johnson was one of 54 players selected for the USA Basketball Junior National Team minicamp in October
- Immanuel Quickley A 6-4 guard out of the John Carroll School in Bel Air, Maryland, Quickley is a consensus five-star prospect. Considered a consensus top-three player at his position, he's ranked as high as No. 10 by Rivals, No. 12 by ESPN and No. 13 by 247Sports. In his junior season at John Carroll, Quickley averaged 23.7 points and 7.2 assists. He scored 30 or more in five games, 20 or more in 14 games and finished with eight double-doubles. He also averaged 25.7 points, 4.7 rebounds and shot 42.1 percent

from 3-point range in the Adidas Summer Championships in July. Quickley was a member of the 2017 USA Men's U19 World Cup Team that competed in Cairo. Playing under Calipari, Quickley averaged 6.7 points and 2.4 assists in 18.3 minutes per game. He was named the Baltimore Sun Metro Player of the Year in 2016

Johnson, Quickley Selected for McDonald's All American Game

The Kentucky men's basketball team's 2018 recruiting class will be well represented during the 2018 McDonald's All American Game in March with the selections of Keldon Johnson and Immanuel Quickley.

Joining an elite list that features some of the greatest players to play for Kentucky, incoming Wildcats Johnson and Quickley were selected to participate in the 41st annual McDonald's All American Game on March 28 in Philips Arena in Atlanta. The game will tip off at 7 p.m. ET and air on ESPN.

With the selections of Johnson and Quickley, UK has signed 32 players during the John Calipari era who have been named to the prestigious high school event, more than any other school in the country during that time period. Multiple players from each signing class have been tabbed McDonald's All Americans during the Calipari era, including five in the 2013 and 2017 classes.

Kentucky has signed 64 McDonald's All Americans since the team began in 1977, including current Wildcats Sacha Killeya-Jones (2016), Quade Green, (2017), Kevin Knox (2017), Nick Richards (2017), Jarred Vanderbilt (2017) and PJ Washington (2017).

UK Tops Nation with 27 Players on NBA Opening-Day Rosters

Kentucky's unprecedented success with helping players reach the NBA has surpassed a new level of extreme. At the start of the 2017-18 NBA season, a whopping 27 players on NBA opening-day rosters played and finished their college basketball careers at the University of Kentucky, the nation's most prolific NBA player-producing program in the country. UK's 27 players are once again far and away the most of any college basketball program. Duke was second with 20 former players and North Carolina and Kansas each have 16 on opening-day rosters.

Of the 489 players in the NBA to start the 2017-18 season, more than 5.5 percent played and finished their college basketball careers at UK. Seven NBA teams feature multiple Wildcats.

All told, UK's 27 players are represented on 15 of the league's 30 teams. Of the 27 Wildcats on an opening-day NBA roster, head coach John Calipari has coached 25 of them. With Tyreke Evans (Memphis Grizzlies) and Derrick Rose (Cleveland Cavaliers), who played for Calipari at Memphis, Calipari has coached 27 players on 2017-18 opening-day rosters, the most of any coach.

The Wildcats also have a handful of players on the doorstep of the league in the NBA G-League, including Aaron Harrison, Mychal Mulder, Marquis Teague, Derek Willis and James Young, and several others playing professionally internationally.

Kentucky has experienced unprecedented success at putting players in the NBA under Calipari. In the eight seasons of the Calipari era, 31 players have been selected in the NBA Draft, more than any other school. Included in the recent run are 24 first-round picks, three No. 1 overall selections (Anthony Davis, Karl-Anthony Towns and John Wall), seven top-five picks and 17 lottery selections.

Using figures compiled by basketball-reference.com and spotrac.com, Calipari-coached players only (which includes Rose and Evans but not Jodie Meeks or Rajon Rondo) have amassed nearly \$1.5 billion in career NBA contracts (\$1.455 billion). In the eight seasons Calipari has been the head coach at Kentucky, his players have totaled more than \$1.09 billion in NBA contracts.

In just the 2017-18 season alone, UK players are slated to make more than \$178 million. Calipari-coached players only (which includes Rose and Evans but not Meeks or Rondo) will make more than \$177 million.

UK's growing NBA contingent is already off to a fast start to the 2017-18 season:

- According to Basketball Reference, Davis is the only player since 1983-84 to post 95plus points and 50-plus rebounds in the first three games of a season
- DeMarcus Cousins returned to Sacramento, his former team, for the first time by recording 41 points, 23 rebounds and six assists. It was the first time a player scored at least 40 points, grabbed at least 20 rebounds and dished out at least five assists since Chris Webber did it on Jan. 5, 2001. According to NBA.com/stats, he iwasthe first player with

2017-18 Lineup Comparison

A breakdown of Kentucky's most used lineups, including a breakdown of each lineup's +/- statistics:

Most Frequent Lineups	Total Minutes	Points For	Points Against	+/-	+/- per 40 min.
Diallo, Richards, Knox, Washington, Green	80:04	167	155	+12	+6.00
Diallo, Richards, Knox, Gilgeous-Alexander, Washington	56:43	111	109	+2	+1.41
Diallo, Knox, Gilgeous-Alexander, Washington, Gabriel	49:04	103	90	+13	+10.60
Diallo, Knox, Gilgeous-Alexander, Gabriel, Killeya-Jones	38:19	83	55	+28	+29.23
Diallo, Knox, Gilgeous-Alexander, Washington, Killeya-Jones	38:18	67	62	+5	+5.22
Diallo, Richards, Knox, Gilgeous-Alexander, Gabriel	35:00	71	52	+19	+21.71
Knox, Gilgeous-Alexander, Gabriel, Green, Killeya-Jones	32:49	48	63	-15	-18.28
Knox, Gilgeous-Alexander, Washington, Gabriel, Green	31:09	68	55	+13	+16.69
Richards, Knox, Gilgeous-Alexander, Washington, Green	27:01	45	52	-7	-10.36
Diallo, Gilgeous-Alexander, Washington, Gabriel, Killeya-Jone	s 26:51	53	31	+22	+32.77



at least 40 points, at least 20 rebounds and at least six assists on 50-percent shooting since Bob McAdoo did it on Jan. 15, 1976

- Malik Monk became the first Charlotte rookie to score 25 or more points in a game since Michael Kidd-Gilchrist in December of 2012 when he netted 25 on Nov. 1
- In November, Devin Booker became the fourth-youngest player in league history to reach 3,000 points behind LeBron James, Kevin Durant and Carmelo Anthony
- Towns recorded his 122th double-double of his career in his 175th career game. According to Timberwolves public relations, in the past 35 years, only Shaquille O'Neal, Tim Duncan and David Robinson have recorded more double-doubles in their first 175 games
- On Nov. 21, Davis recorded his 16th 35-point, 15-rebound game. According to Basketball Reference, the only other player since 1983 who recorded more than 10 before turning 25 was Shaquille O'Neal, who had 27. As of Dec. 6, Davis and Cousins had more combined 35-point, 15-rebound games than the rest of the league combined since 2012-13
- Young, playing in the NBA G-League, recorded back-to-back 40-point games in November
- With 29 points on Nov. 22, Davis passed Chris Paul to become the Pelicans' second all-time leading scorer. He's behind only David West
- Cousins (Oct. 30), Towns (Nov. 20) and Davis (Nov. 27) have all won NBA Player of the Week
- Cousins became the first player this season to record 500 points and 250 rebounds
- On Nov. 28, Towns recorded his 27th career game with at least 20 points and 15 rebounds. According to ESPN Stats & Info, only Davis has more since 2015-16
- Booker scored 46 points in a win over The Philadelphia 76ers on Dec. 4 for his 10th 30-point game of the season. Only LeBron James reached 10 30-point games faster than Booker in 2017-18
- Cousins recorded 40 points and 22 rebounds on Dec. 6 vs. Denver. According to NBA. com/stats, he's the first player with multiple 40-point, 20-rebound games in a season since Patrick Ewing had two such games in 1989-90. Add in his four blocks that game and he became the first player to record 40 points, 20 rebounds and four blocks in a game since Hakeem Olajuwon in March 1989
- With Rondo's triple-double on Dec. 11, Rondo and Cousins marked the first time in Pelicans franchise history teammates posted triple-doubles in the same season
- Enes Kanter became the fifth player and first since Bob Lanier in 1971 to have at least 30 points and 20 rebounds in a game on Christmas Day when he had 31 points and 22 boards vs. the 76ers
- Rondo set a Pelicans franchise record with 25 assists on Dec. 27 in a win over the Nets. He became the first player with 25 assists in an NBA game since Jason Kidd (1996), according to NBA.com/stats. He's one of only seven players to ever dish out 25 or more assists and the only player to do it in 30 minutes or less of action, according to ESPN Stats & Info
- Davis recorded a 48-point, 17-rebound game on Jan. 14 followed by a 45-point, 16-rebound effort on Jan. 16. According to SportsCenter, he's just the third player in NBA history with back-to-back games of at least 45 points and at least 15 rebounds. Davis has done it twice (he did it in 2016-17 as well)

Cousins, Davis Voted to NBA All-Star Game as Starters

The dynamic duo from the Big Easy are headed for the bright lights of Hollywood. Former Kentucky greats Anthony Davis and DeMarcus Cousins were named NBA All-Star Game starters. Davis will make his fifth consecutive appearance while Cousins is heading for his fourth All-Star Game

The Pelicans' stars will join the league's best players on Feb. 18 in Los Angeles for the league's annual NBA All-Star Game. Davis was drafted No. 1 overall by the New Orleans Pelicans (formerly the New Orleans Hornets) in 2012, while Cousins was the No. 5 overall selection in the 2010 draft to the Sacramento Kings. Since joining forces midway through last season, they've arguably been one of the league's best 1-2 punches inside and have propelled the Pelicans into position for a playoff appearance.

Davis and Cousins were voted in by the fans, their peers and media members. Fans could vote via Twitter, Facebook, NBA.com, the NBA app and Google search.

Kentucky is the only school in the country with two former players in the 2018 All-Star Game starting lineup. When they suit up for the game, it will mark the first time a school has had two players in the starting lineup of the NBA All-Star Game since Wake Forest had Chris Paul and Tim Duncan in the 2011 game. UK had two players — Davis and John Wall — voted into the starting lineup in 2015, but Davis could not play due to injury.

The All-Star reserves are selected by NBA head coaches and will be revealed on Jan. 23. The complete team rosters will be unveiled on Jan. 25.

The game will mark Davis' fifth appearance in the NBA All-Star Game and his third overall as a starter. He was also voted in as a starter for the 2015 and 2017 games. A season ago, he won MVP honors as the game was played in New Orleans. Davis scored an All-Star Game record 52 points in addition to contributing 10 rebounds. He broke Wilt Chamberlain's previous scoring record of 42 points set in 1962.

It will be Cousins' fourth appearance but his first as a starter.

Success Rate

The Wildcats received an NCAA award in the spring of 2017 for placing in the top 10 percent of all men's basketball teams in the country in the NCAA's annual Academic Progress Rate. UK scored a perfect 1,000.

It's the third straight year the men's basketball team received the award and the fourth time since 2009.

The APR provides a real-time look at a team's academic success by the progress of each student-athlete on scholarship. The APR measures academic eligibility, retention and graduation. The scores are a four-year composite, covering the 2012-13 through 2015-16 school years.

Every Division I sports team across the nation calculates its APR each academic year,

,

similar to a report card. Scholarship student-athletes each semester earn one point for remaining eligible and one point for staying in school or graduating.

UK has received a perfect 1,000 mark in each of the last four single-year APR rates. The NCAA cut score to compete in the 2016-17 postseason is a 930 four-year APR. Teams scoring below 930 can face consequences intended to direct additional focus on academics. Those penalties can include practice restrictions and playing-season reductions.

UK to Tip Off 2018-19 Season as a Part of Champions Classic

Already one of the premier events of the college basketball season, the annual State Farm Champions Classic's spotlight is about to get even brighter with the announcement Wednesday that the event will tip off the 2018-19 season.

The event, which features Kentucky, Duke, Kansas and Michigan State, will move up a week next season to Nov. 6, coinciding with the new start of the college basketball season.

The 2018 Champions Classic, which will continue to be a neutral-site doubleheader, will feature UK vs. Duke and Michigan State vs. Kansas. Indianapolis' Bankers Life Fieldhouse will serve as the backdrop for the 2018 games, with the 2019 Champions Classic returning to Madison Square Garden in New York.

The Champions Classic will be in its eighth season in 2018 with Kentucky and Duke leading the way with 4-3 records. Kansas and Michigan State are 3-4 in the series.

Since the Champions Classic began in 2011, all four teams have reached the NCAA Final Four at least once, with Kentucky and Duke winning national titles, in 2012 and 2015, respectively. Over the last 14 games of the Classic, there have been 13 top-25 matchups, including two games featuring No. 1 vs. No. 2 (according to the AP Top 25).

UK has played Duke in the Champions Classic two times. The Blue Devils defeated the Wildcats 75-68 in 2012 in Atlanta but Kentucky beat Duke 74-63 in 2015 in Chicago.

Wall Inducted into UK Athletics Hall of Fame

John Wall was inducted into the UK Athletics Hall of Fame as a member of the 2017 class in September

Wall was the first national player of the year in program history as winner of the Adolph Rupp Trophy. He was named 2010 USBWA National Freshman of the Year, a Consensus First Team All-American, 2010 SEC Player of the Year by Associated Press and SEC Coaches, SEC Freshman of the Year by the AP, First Team All-SEC and SEC Tournament MVP.

Wall led UK to a No. 1 national ranking, SEC regular-season championship and the SEC Tournament championship. He set the single-season assists record with 241 assists (broken in 2016 by Tyler Ulis) and averaged 16.6 points and 6.5 assists. He was the first No. 1 overall NBA Draft pick in UK history. A four-time NBA All-Star through his first seven seasons, he has averaged double-figure scoring every season. Wall was tabbed to the All-NBA Third Team in 2017. He is the Washington franchise career leader in assists and steals.



KENTUCKY BY THE NUMBERS

						<u> </u>	
Date	Opponent	Result	Points	Rebounds	Blocks	Steals	Assists
N.10	[-/-] UTAH VALLEY	W, 73-63	Diallo - 18^	Gabriel - 13^	Two with 3	Two with 4^	Two with 4
N.12	[-/-] VERMONT	W, 73-69	Washington - 17^	Washington - 10^	Four with 1 [^]	GAlexander - 2^	Green - 4
N.14	[4/3] Kansas ²	L, 65-61	Knox - 20^	Two with 9^	Washington - 4^	GAlexander - 3^	Diallo - 4
N.17	[-/-] ETSU ³	W, 78-61	Green - 21^	Knox - 10^	Killeya-Jones - 3^	Two with 2	GAlexander - 6^
N.20	[-/-] TROY ³	W, 70-62	Knox - 17^	Diallo - 10^	Gabriel - 2	Three with 1 [^]	Washington - 4^
N.22	[-/-] FORT WAYNE ³	W, 86-67	Richards - 25^	Richards - 15^	Richards - 2^	GAlexander - 4^	Green - 5
N.26	[-/-] UIC⁴	W, 107-73	Knox - 25^	Green - 6	Richards - 3^	GAlexander - 2^	GAlexander - 6^
D.2	[-/-] HARVARD	W, 79-70	Knox - 20	Two with 7^	Richards - 3^	Gabriel - 3^	Green - 5^
D.9	[-/-] Monmouth ⁴	W, 93-76	Diallo - 23^	Richards - 8^	Washington - 4 [^]	Two with 2	GAlexander - 9^
D.16	[RV/RV] VIRGINIA TECH	W, 93-86	Knox - 21^	Gabriel - 9	Richards - 3^	Diallo - 3^	Two with 5
D.23	[-/-] UCLA ⁵	L, 83-75	Diallo - 18	Two with 6	Three with 1	Three with 2	GAlexander - 5
D.29	[RV/RV] LOUISVILLE	W, 90-61	GAlexander - 24^	Three with 7	Two with 2 [^]	GAlexander - 3^	Green - 5^
D.31	[-/-] GEORGIA*	W, 66-61	G Alexander - 21 [^]	Two with 10^	Two with 2^	GAlexander - 3^	GAlexander - 4^
J.3	[-/-] at LSU*	W, 74-71	Two with 18	Knox - 11^	Washington - 2 [^]	Gabriel - 3^	GAlexander - 4^
J.6	[23/22] at Tennessee*	L, 76-65	Green - 14	Richards - 8	Washington - 2 [^]	Washington - 3	GAlexander - 6^
J.9	[RV/RV] TEXAS A&M*	W, 74-73	Diallo - 18	GAlexander - 7	GAlexander - 2^	Washington - 2 [^]	GAlexander - 5
J.13	[-/-] at Vanderbilt*	W, 74-67	GAlexander - 22^	Gabriel - 9^	Three with 2^	Three with 1	GAlexander - 6^
J.16	[-/-] at South Carolina*	L, 76-68	Knox - 21	Knox - 8^	Five with 1^	Two with 2	Vanderbilt - 3
J.20	[RV/RV] FLORIDA*						
J.23	[-/-] MISSISSIPPI STATE*						
J.27	[-/-] at West Virginia ⁶						
J.30	[-/-] VANDERBILT*						
F.3	[-/-] at Missouri*						
F.6	[-/-] TENNESSEE*						
F.10	[-/-] at Texas A&M*						
F.14	[-/-] at Auburn*						
F.17	[-/-] ALABAMA*						
F.20	[-/-] at Arkansas*						
F.24	[-/-] MISSOURI*						
F.28	[-/-] OLE MISS*						
M.3	[-/-] at Florida*						
	es in BOLD CAPS ; Exhibition games in <i>i</i>	talics; *SEC	Times Led	Times Led	Times Led	Times Led	Times Led
,	Agame leader Eucky Cares Classic (Rupp Arena)		Knox - 6	Gabriel - 6	Richards - 9	GAlexander - 9	GAlexander - 10
	npions Classic (United Center Chicago	o)	Diallo - 4	Richards - 6	Gabriel - 7	Knox - 5	Green - 5
3 - Ado	lph Rupp Classic (Rupp Arena)	•	GAlexander - 4	Knox - 5 Diallo - 2	Washington - 7	Gabriel - 4	Washington - 2
	Sports Classic (Madison Square Garder		Green - 2	Washington - 2	GAlexander - 4	Diallo - 3	Diallo - 1
	Sports Classic (Smoothie King Center L2/SEC Challenge (WVU Coliseum Mo		Washington - 2 Richards - 1	GAlexander - 1	Diallo - 2 Killeya-Jones - 2	Killeya-Jones - 3 Washington - 3	Knox - 1 Vanderbilt - 1
W.Va.)	12/32C Chancinge (WWO Conseum Wo	igantown,	Michalus - 1	Green - 1 Killeya-Jones - 1	Vanderbilt - 1	Wynyard - 1	Variation - 1
,			T. Control of the Con	1	1	1 1 1 1 1	I

	Wins vs. Losses											
Result	FG%	Opp. FG%	3-Pt. FG%	Opp 3-Pt. FG%	FT%	RPG	APG	TOPG	BPG	SPG	PPG	Opp PPG
Wins	.500	.407	.379	.282	.684	39.0	14.9	13.6	5.4	6.1	80.7	68.7
Losses	.438	.412	.266	.320	.651	35.0	12.3	16.0	5.5	6.8	67.2	75.0

	Comparing the Campari Era											
A look at s	look at statistics through 18 games throughout the John Calipari era											
Year	FG%	Opp. FG%	3-Pt. FG%	FT%	RPG	Assists	TOs.	Blocks	Steals	Points	PPG	Record
2017-18	.486	.408	.350	.678	38.1	258	254	98	113	1399	77.7	14-4
2016-17	.496	.414	.357	.683	41.4	325	199	111	117	1680	93.3	16-2
2015-16	.464	.409	.320	.667	39.8	242	227	102	115	1394	77.4	14-4
2014-15	.457	.322	.358	.688	41.2	288	206	146	138	1359	75.5	18-0
2013-14	.472	.389	.311	.672	43.0	223	229	121	79	1434	79.7	14-4
2012-13	.484	.382	.363	.642	39.2	276	233	139	128	1366	75.9	12-6
2011-12	.483	.356	.367	.716	40.7	245	240	164	125	1427	79.3	17-1
2010-11	.460	.382	.408	.690	40.4	245	198	123	110	1426	79.2	14-4
2009-10	.500	.385	.390	.686	41.3	291	272	130	132	1479	82.2	18-0



MISCELLANEOUS STATS

	Team Leaders													
			IE LEAD				GAMES V							
No.	NAME	PTS.	REBS.	BLKS.	Assts.	STLS.	10+ PTS	20+ PTS	10+REBS	3+Assts	3+BLKS	3+STLS	3+3s	DOUBLE-DOUBLE
0	Quade Green	2 (2)	1 (1)	-	5 (5)	-	9 (9)	1 (1)	-	10 (10)	-	-	3 (3)	-
1	Sacha Killeya-Jones	-	1(1)	2 (5)	-	3 (3)	- (1)	-	-	1 (1)	2 (2)	-	- '	-
2	Jarred Vanderbilt	-	-	1(1)	1(1)	-	- "	-	-	1 (1)	-	-	-	-
3	Hamidou Diallo	4 (4)	2 (2)	2 (2)	1(1)	3 (3)	12 (12)	2 (2)	2 (2)	5 (5)	-	1(1)	1 (1)	1 (1)
4	Nick Richards	1 (1)	6 (6)	9 (9)	- ` ′	- ` ´	5 (5)	1 (1)	1 (1)	. ,	4 (4)	- (-) ´	- ' '	1 (1) -
5	Kevin Knox	6 (6)	5 (5)	- ` ′	1(1)	5 (5)	14 (14)	5 (5)	2 (2)	6 (6)	- ` ′	1(1)	2 (2)	2 (2)
10	Jonny David	- ` ´	- '	-	- ' '	- ` ´	- ` ′	- ' '	- ` ′	- ` ´	-	- ` ′	- ' '	- ` ´
12	Brad Calipari	-	-	- (1)	-	-	-	-	-	-	-	-	-	-
13	Jemarl Baker	-	-	- ` ′	-	-	-	-	-	-	-	-	-	-
14	Tai Wynyard	-	-	-	-	1(1)	-	-	-	-	-	-	-	-
22	Shai Gilgeous-Alexander	4 (4)	1(1)	4 (4)	10 (10)	9 (9)	11 (11)	3 (3)	-	15 (15)	-	5 (5)	-	-
25	PJ Washington	2 (2)	2 (2)	7 (7)	2 (2)	3 (3)	11 (11)	1 (1)	1 (1)	6 (6) ´	2 (2)	1 (1)	-	1 (1)
30	Dillon Pulliam	- ` ′	- '	- ` ′	- ' '	- ` ′	- ` ′	- ` ′	- ` ′	- ` ′	- ` ′	- ` ′	-	- ` '
32	Wenyen Gabriel	- (1)	6 (14)	7 (18)	-	4 (6)	3 (10)	- (1)	3 (5)	- (2)	2 (5)	2 (3)	2 (5)	- (1)
	Career Total in (Parentheses)							. ,						

	Starting Lineups							
Guard	Guard	G/F	Forward	Forward	Games	W-L		
Green	Diallo	Knox	Washington	Richards	13	10-3		
G.Alexander	Diallo	Knox	Washington	Richards	5	4-1		

Starter	Games Started	Wins	Losses	
Diallo	18	14	4	
Knox	18	14	4	
Richards	18	14	4	
Washington	18	14	4	
Green	13	10	3	
Gilgeous-Alexander	5	4	1	

Gligeous-Alexander	5	4	1	
Streaks		Win	-Loss N	Margins
		Margin	Games Won	Games Lost
Overall	Lost 1			
Unranked AP teams anywhere	Lost 1	1	1	
Ranked AP teams anywhere	Lost 3	2		
Home	Won 16	2		
Home AP ranked teams	Won 1	3	1	
Home AP unranked teams	Won 57	٦	-	
Home SEC	Won 30	4	1	1
Home nonconference	Won 7			
Home AP ranked SEC	Won 3	5	1	
Home AP unranked SEC	Won 26			
Home AP ranked nonconference	Lost 1	6		
Home AP unranked nonconference	Won 43			
Road	Lost 1	7	2	
Road AP ranked teams	Lost 4	_		_
Road AP unranked teams	Lost 1	8	1	2
Road SEC	Lost 1	9	1	
Road nonconference	Lost 2	9	1	
Road AP ranked SEC	Lost 2	10	1	
Road AP unranked SEC	Lost 1	10	•	
Road AP ranked nonconference	Lost 2	11		1
Road AP unranked nonconference	Lost 4			-
Neutral	Lost 1	12		
Neutral AP ranked teams	Lost 2			
Neutral AP unranked teams	Lost 1	13		
Treation in amounted teams	LOSCI			
Active Consecutive Made Starts		14		
Hamidou Diallo	18	15		
Kevin Knox	18	15		
Nick Richards	18	16		
PJ Washington	18	10		
Shai Gilgeous-Alexander	3	17	2	
			_	
Active Consecutive Made Free Ti	nrows	18		
Nick Richards	5			
Jonny David	2	19	1	
Jarred Vanderbilt	2			
Tai Wynyard	2	20		
Wenyen Gabriel	1	21		
Sacha Killeya-Jones	1	21		
Kevin Knox	1	22		
Nevii kilox	-	22		
Active Consecutive Games with a	a 3-Pointer	23		
Kevin Knox	2			
Quade Green	1	24		
		25+	2	

Dunk Tracker					
Player	Dunks in 2017-18	Dunks in Career			
PJ Washington	16	16			
Nick Richards	15	15			
Hamidou Diallo	12	12			
Sacha Killeya-Jones	6	10			
Kevin Knox	10	10			
Wenyen Gabriel	2	7			
Shai Gilgeous-Alexander	5	5			
Tai Wynyard	1	1			

		Kent	ucky's
1	KENTUCKY RECORD	ALL	SEC
١	Leading at halftime:	10-2	2-2
١	Tied at the half:	0-1	0-0
١	Trailing at halftime:	4-1	2-0
١	Shoot > 50%:	7-1	3-1
١	Shoot < 50%:	7-3	1-1
١	Shoot higher % than opp.:	11-2	3-2
١	Shoot lower % than opp.:	3-2	1-0
١	Opp. shoot worse than 50%:	12-4	3-2
۱	Opp. shoot 50% or higher:	2-0	1-0
١	Score less than 60 points:	0-0	0-0
١	Score 60-69 points:	1-3	1-2
ı	Score 70-79 points:	8-1	3-0
١	Score 80-89 points:	1-0	0-0
١	Score 90-99 points:	3-0	0-0
١	Score 100+ points:	1-0	0-0
۱	Opp. score less than 60 pts.:	0-0	0-0
ı	Opp. score 60-69 pts.:	8-1	2-0
۱	Opp. score 70-79 pts.:	5-2	2-2
ı	Opp. score 80-89 points:	1-1	0-0
ı	Opp. score 90-99 points:	0-0	0-0
ı	Opp. score 100+ points:	0-0	0-0
ı	Outrebounded opponent:	13-0	4-0
١	Outrebounded by opponent:	1-3	0-2
ı	Equal number of rebounds:	0-1	0-0
ı	Fewer turnovers than opp.:	5-0	1-0
ı	Same turnovers as opp.:	2-1	1-0
ı	More turnovers than opp.:	7-3	2-2
١	Make 8 or more 3-pointers:	2-0	0-0
١	Make 7 or fewer 3-pointers:	12-4	4-2
ı	Games decided by 5 or fewer:	4-1	3-0
ı	Overtime games:	0-0	0-0
ı			

Record When		
KENTUCKY RECORD	ALL	SEC
On CBS:	1-1	0-0
On ESPN/ESPN2/ESPNU:	7-2	3-1
On Fox Sports1:	0-0	0-0
On SEC Network/(+):	6-1	1-1
On FSN:	0-0	0-0
vs. SEC at Home:	2-0	2-0
vs. SEC on Road:	2-2	2-2
Games vs. AP ranked opp.:	0-2	0-1
Games following a loss:	3-0	1-0
Games following a win:	10-4	3-2
More points in the paint:	10-2	3-1
Fewer/Same points in the paint:	4-1	1-0
More bench points than opp.:	7-3	2-1
Fewer or same bench pts.:	7-1	2-1
More 2nd-chance points:	8-0	1-0
Fewer or same 2nd chance pts.:	6-4	3-2
More or same points off TOs:	11-2	3-2
Fewer points off TOs:	3-1	1-0
On Monday:	1-0	0-0
On Tuesday:	1-2	1-1
On Wednesday	2-0	1-0
On Thursday:	0-0	0-0
On Friday:	3-0	0-0
On Saturday:	4-2	1-1
On Sunday:	3-0	1-0
In November	6-1	0-0
In December	5-1	1-0
In January	3-2	3-2
In February	0-0	0-0
In March	0-0	0-0
In April	0-0	0-0

How the Cats are Scoring



Fast Facts						
Points Per Possession	1.087					
Def. Points Per Possession	0.983					
Points Off Turnovers	17.9					
Second-Chance Points	12.0					
Points in the Paint	36.4					
Fast Break Points	10.4					
Bench Points	20.4					
Avg. Time of Possession	16.3					
Turnover Percent	19.8					

How UK So	cored Its	First P	oint	5
Player	Dunk/Layup	Jumper	3PT	FT
Hamidou Diallo	6	1		
Quade Green	1			
S.Gilgeous-Alexander	1			
Kevin Knox		2		
Nick Richards	5	1		
PJ Washingon				1



THE LAST TIME ...

INDIVIDUALS

SCORING

Scored 25 points: Kevin Knox (25) vs. UIC, 11/26/17 Scored 30 points: De'Aaron Fox (39) vs. UCLA, 3/24/17 Scored 35 Points: De'Aaron Fox (39) vs. UCLA, 3/24/17 Scored 40 points: Malik Monk (47) vs. North Carolina,

Scored 45 points: Malik Monk (47) vs. North Carolina, 12/17/16

Scored 50 points: Jodie Meeks (54) at Tennessee, 1/13/09 Two players had 20 points: Kevin Knox (21), Hamidou Diallo (20), vs. Virginia Tech, 12/16/17

Three players had 20 points: DeMarcus Cousins (27)/John Wall (21)/Patrick Patterson (20) vs. Sam Houston State, 11/19/09

Two players had 30 points: Patrick Patterson (33) and Jodie Meeks (32) vs. Tennessee State, 12/22/08

Scored 20 points in two straight games: Shai Gilgeous-Alexander (2) 12/29/17 - 12/31/17

Scored 20 points in three straight games: Malik Monk (4) 11/23/16 - 12/3/16

Scored 20 points in four straight games: Malik Monk (4) 11/23/16 - 12/3/16

Scored 20 points in five straight games: Jamal Murray (12) 2/2/16 - 3/12/16 Scored 20 points in six straight games: Jamal Jamal Murray

(12) 2/2/16 - 3/12/16 Scored 20 points in seven straight games: Jamal Murray (12)

2/2/16 - 3/12/16

Scored 20 points in eight straight games: Jamal Murray (12) 2/2/16 - 3/12/16

Scored 20 points in nine straight games: Jamal Murray (12) 2/2/16 - 3/12/16

Scored 20 points in 10 straight games: Jamal Jamal Murray (12) 2/2/16 - 3/12/16

Scored 20 points in 11 straight games: Jamal Jamal Murray (12) 2/2/16 - 3/12/16

Scored 20 points in 12 straight games: Jamal Murray (12) 2/2/16 - 3/12/16

Scored 20 points in 15 straight games: Dan Issel (18) 12/1/69

Scored 25 points in three straight games: Tayshaun Prince (3) 3/11/01-3/17/01

Scored 30 points in two straight games: Jodie Meeks vs. Appalachian State (46) 12/20/08; vs. Tennessee State (32)

Scored 30 points in three straight games: Dan Issel (6) 2/14/70 - 3/2/70

Scored in double figures in 10 straight games: De'Aaron Fox (12) 2/14/17-3/26/17

Scored in double figures in 15 straight games: Malik Monk (30) 11/11/16-2/28/17

Scored in double figures in 20 straight games: Malik Monk (30) 11/11/16-2/28/17

Scored in double figures in 25 straight games: Malik Monk (30) 11/11/16-2/28/17

Scored in double figures in 30 straight games: Malik Monk (30) 11/11/16-2/28/17

Scored in double figures in 33 straight games: Jamal Murray (34) 11/17/15 - 3/19/16

Scored in double figures in 34 straight games: Jamal Murray (34) 11/17/15 - 3/19/16

Scored in double figures in 35 straight games: Kenny Walker (36) 11/14/85 - 3/22/86

Five players scored in double figures: Kevin Knox (25), Hamidou DIallo (19), PJ Washington (17), Shai Gilgeous-Alexander (14), Nick Richards (11) vs. UIC, 11/26/17

Six players scored in double figures: Kevin Knox (25), Hamidou Diallo (19), PJ Washington (17), Shai Gilgeous-Alexander (14), Nick Richards (11) vs. UIC, 11/26/17

Seven players scored in double figures: Randolph Morris (17), Kelenna Azubuike (15), Patrick Sparks (14), Chuck Hayes (12), Rajon Rondo (11), Ravi Moss (10) and Ramel Bradley (10) vs. Mississippi State 2/19/05,

Four players with 15 or more points: Hamidou Diallo (18), Shai Gilgeous-Alexander (16), PJ Washington (16), Kevin Knox (15) vs. Texas A&M, 1/9/18

DOUBLE-DOUBLES

Double-double: Kevin Knox (16 points, 11 rebounds) at LSU,

Triple-double: Isaiah Briscoe (19 points, 11 rebounds, 10 assists) at Ole Miss, 12/29/16

20-10 (rebs) game: Nick Richards (25 points, 15 rebounds) vs. Fort Wayne, 11/22/17

20-10 (assts) game: De'Aaron Fox (24 points, 10 assists) vs. North Carolina, 12/17/16

20-15 game: Nick Richards (25 points, 15 rebounds) vs. Fort Wayne, 11/22/17

30-10 game: Tayshaun Prince (33 points, 11 rebounds) vs. Tennessee State, 12/22/98

Back-to-back 20-10 games: Julius Randle (3) 11/8/13 -11/10/13

Three straight 20-10 games: Julius Randle (3) 11/8/13 -11/12/13

Double-double in points and rebs.: Kevin Knox (16 points, 11 rebounds) at LSU, 1/3/18

Double-double in points and assists: Isaiah Briscoe (19 points, 10 assists) at Ole Miss, 12/29/16

Double-double in points and blocks: Never Double-double in points and steals: Never

Double-double in two consecutive games: Bam Adebayo (15 pts, 18 rebs) vs. NKU, (3/17/17), (13 pts, 10 rebs) vs. Wichita State, 3/19/17)

Double-double in three consecutive games: - Julius Randle (19p, 15r) vs. Kansas State, 3/21/14; (13 p, 10 r), vs. Wichita State, 3/23/14; (15 p, 12 r), vs. Louisville, 3/28/14; (16 p, 11 r), vs. Michigan, 3/30/14

Double-double in four consecutive games: Julius Randle (19p, 15r) vs. Kansas State, 3/21/14; (13 p, 10 r), vs. Wichita State, 3/23/14; (15 p, 12 r), vs. Louisville, 3/28/14; (16 p, 11 r), vs. Michigan, 3/30/14

Double-double in five consecutive games: Julius Randle (14p, 10r) at Arkansas, (2/27/14); (10p, 15r) at South Carolina (3/1/14); (12 p, 11 r) vs. Alabama, (3/4/14); (16 p, 10 r) at Florida, (3/8/14); (17 p, 16 r) vs. LSU, (3/14/14); (12 p, 11 r) vs. Georgia, (3/15/14)

Double-double in six consecutive games: Julius Randle (14p, 10r) at Arkansas, (2/27/14); (10p, 15r) at South Carolina (3/1/14); (12 p, 11 r) vs. Alabama, (3/4/14); (16 p, 10 r) at Florida, (3/8/14); (17 p, 16 r) vs. LSU, (3/14/14); (12 p, 11 r) vs. Georgia, (3/15/14)

Double-double in seven consecutive games: Julius Randle (7) 11/18/13-11/27/13

Double-double in 10 consecutive games: Jim Andrews, 1972-73 season

Two players record double-doubles: De'Aaron Fox (16 points, 11 assists), Wenyen Gabriel (10 points, 10 rebounds) vs. Cleveland State, 11/23/16

Three players record double-doubles: DeMarcus Cousins (19 pts, 14 rebs)/Patrick Patterson (19 pts, 10 rebs)/John Wall (18 pts, 10 rebs) at Mississippi State, 2/16/10

Four players record double-doubles: Jack Givens (30 pts, 13 rebs)/Kyle Macy (16 pts, 10 assts)/Mike Phillips (22 pts, 18 rebs)/Rick Robey (23 pts, 13 rebs) vs. Southern Methodist, 11/26/77

Five players record double-doubles: Never

FIELD GOALS

Made 12 FG in a game: De'Aaron Fox (13) vs. UCLA, 3/24/17 Made 15 FG in a game: Malik Monk (18) vs. North Carolina, 12/17/16

Made 16 FG in a game: Malik Monk (18) vs. North Carolina, 12/17/16

Made 17 FG in a game: Malik Monk (18) vs. North Carolina, 12/17/16

Made 18 FG in a game: Malik Monk (18) vs. North Carolina,

Made 19 FG in a game: Dan Issel (19) vs. Alabama, 2/23/70 Made 20 FG in a game: Dan Issel (23) vs. Ole Miss, 2/7/70 Made 21 FG in a game: Dan Issel (23) vs. Ole Miss, 2/7/70 Made 22 FG in a game: Dan Issel (23) vs. Ole Miss, 2/7/70

Made 23 FG in a game: Dan Issel (23) vs. Ole Miss, 2/7/70 Attempted 17 FG in a game: Hamidou Diallo (18) vs. UCLA, 12/23/17

Attempted 18 FG in a game: Hamidou Diallo (18) vs. UCLA, 12/23/17

Attempted 19 FG in a game: De'Aaron Fox (20) vs. UCLA, 3/24/17 Attempted 20 FG in a game: De'Aaron Fox (20) vs. UCLA,

3/24/17 Attempted 25 FG in a game: Malik Monk (28) vs. North Caro-

lina, 12/17/16

3-POINTERS

Made 5 3-pointers in a game: Malik Monk (5) vs. Florida,

Made 6 3-pointers in a game: Malik Monk (7) vs. Georgia, 1/31/17

Made 7 3-pointers in a game: Malik Monk (7) vs. Georgia,

Made 8 3-pointers in a game: Malik Monk (8) vs. North Carolina, 12/17/16

Made 9 3-pointers in a game: Jodie Meeks (10) at Tennessee, 1/13/09

Made 10 3-pointers in a game: Jodie Meeks (10) at Tennessee, 1/13/09

Made 11 3-pointers in a game: Never

Attempted 10 3-pointers in a game: Malik Monk (11) vs. Georgia, 1/31/17

Attempted 15 3-pointers in a game: Jodie Meeks (15) at Tennessee, 1/13/09

Attempted 16 3-pointers in a game: Derrick Miller (16) vs. LSU 2/15/90

Attempted 17 3-pointers in a game: Derrick Miller (19) vs. Kansas 12/6/89

Attempted 18 3-pointers in a game: Derrick Miller (19) vs. Kansas 12/6/89

Attempted 19 3-pointers in a game: Derrick Miller (19) vs. Kansas 12/6/89

Made a 3-pointer in 10 straight games: Malik Monk (12), 1/21/17-2/28/17

Made a 3-pointer in 15 straight games: Jamal Murray (36), 11/13/15 - 3/19/16, Derek Willis (17), 1/12/16 - 3/17/16

Made a 3-pointer in 20 straight games: Jamal Murray (36), 11/13/15 - 3/19/16

Made a 3-pointer in 30 straight games: Jamal Murray (36), 11/13/15 - 3/19/16

Made two 3-pointers in 10 straight games: Jamal Murray (17), 1/23/16 - 3/17/16

Made three 3-pointers in 10 straight games: Gerald Fitch (20) 1/14/03 - 3/23/03

Made three 3-pointers in 15 straight games: Gerald Fitch (20) 1/14/03 - 3/23/03

Made three 3-pointers in 20 straight games: Gerald Fitch (20) 1/14/03 - 3/23/03

Made three 3-pointers in 25 straight games: Keith Bogans (29) 3/14/02 - 2/26/03

FREE THROWS

Made 8 FT in a game: Kevin Knox (8) at South Carolina, 1/16/18

Made 9 FT in a game: Shai Gilgeous-Alexander (12) vs. Georgia, 12/31/17

Made 10 FT in a game: Shai Gilgeous-Alexander (12) vs. Georgia, 12/31/17 Made 11 FT in a game: Shai Gilgeous-Alexander (12) vs. Geor-

gia, 12/31/17 Made 12 FT in a game: Shai Gilgeous-Alexander (12) vs. Geor-

gia, 12/31/17 Made 13 FT in a game: De'Aaron Fox (13) vs. UCLA, 3/24/17

Made 14 FT in a game: Tyler Ulis (14) at Arkansas, 1/21/16 Made 15 FT in a game: Rodrick Rhodes (16) vs. Ole Miss 1/18/95

Made 16 FT in a game: Rodrick Rhodes (16) vs. Ole Miss 1/18/95

Made 17 FT in a game: Dwight Anderson (18) vs. Mississippi State 2/12/79

Made 18 FT in a game: Dwight Anderson (18) vs. Mississippi State 2/12/79

Attempted 10 FT in a game: Kevin Knox (10) and PJ Washington (10) at South Carolina, 1/16/18 Attempted 15 FT in a game: De'Aaron Fox (15), vs. UCLA,

Attempted 20 FT in a game: Heshimu Evans (20) vs. Ole Miss

REBOUNDS

15 Rebs: Nick Richards (15) vs. Fort Wayne, 11/22/17

16 Rebs: Bam Adebayo (18) vs. Northern Kentucky, 3/17/17

17 Rebs: Bam Adebayo (18) vs. Northern Kentucky, 3/17/17

18 Rebs: Bam Adebayo (18) vs. Northern Kentucky, 3/17/17

19 Rebs: Michael Kidd-Gilchrist (19) vs. Louisville, 12/31/11

20 Rebs: Jared Prickett (20) vs. Arkansas 2/9/94

25 Rebs: Mike Phillips (28) vs. Tennessee 1/10/76 30 Rebs: Cotton Nash (30) vs. Ole Miss 2/8/64

34 Rebs: Bob Burrow (34) vs. Temple 12/10/55 10+ Rebs in three consecutive games: Julius Randle (4) 3/21/14 - 3/30/14

10+ Rebs in four consecutive games: Julius Randle (4) 3/21/14 - 3/30/14

10+ Rebs in five consecutive games: Julius Randle (10) 2/12/14 - 3/15/14

10+ Rebs in six consecutive games: Julius Randle (10) 2/12/14 - 3/15/14



THE LAST TIME ...

10+ Rebs in seven consecutive games: Julius Randle (10) 2/12/14 - 3/15/14

10+ rebs in eight consecutive games: Julius Randle (10) 2/12/14 - 3/15/14

10+ rebs in nine consecutive games: Julius Randle (10) 2/12/14 - 3/15/14

10+ rebs in 10 consecutive games: Julius Randle (10) 2/12/14 - 3/15/14

Two players had 10 rebounds: Hamidou Diallo (10) and Wenyen Gabriel (10) vs. Georgia, 12/31/17

Three players had 10 rebounds: Michael Kidd-Gilchrist (19), Terrence Jones (11), Anthony Davis (10) vs. Louisville, 12/31/11

ASSISTS

6 assists: Shai Gilgeous-Alexander (6) at Vanderbilt, 1/13/18 7 assists: Shai Gilgeous-Alexander (9) vs. Monmouth, 12/9/17 8 assists: Shai Gilgeous-Alexander (9) vs. Monmouth, 12/9/17 9 assists: Shai Gilgeous-Alexander (9) vs. Monmouth, 12/9/17 10 assists: Isaiah Briscoe (11) at Ole Miss, 12/29/16

11 assists: Isaiah Briscoe (11) at Ole Miss, 12/29/16 **11 assists:** Isaiah Briscoe (11) at Ole Miss, 12/29/16

12 assists: De'Aaron Fox (12) vs. Stephen F. Austin, 11/11/16

13 assists: Tyler Ulis (14) vs. LSU, 3/5/16 **14 assists:** Tyler Ulis (14) vs. LSU, 3/5/16

15 assists: Tyler Olis (14) vs. LSO, 3/3/10 **15 assists:** John Wall (16) vs. Hartford, 12/29/09

16 assists: John Wall (16) vs. Hartford, 12/29/09

5+ assists in four consecutive games: De'Aaron Fox (6) 11/15/16 - 12/3/16

8+ assists in two consecutive games: De'Aaron Fox (2) 11/25/16 - 12/3/16

BLOCKS

4 blocks: PJ Washington (4) vs. Monmouth, 12/9/17
5 blocks: Skal Labissiere (6) vs. Stony Brook, 3/17/16
6 blocks: Skal Labissiere (6) vs. Stony Brook, 3/17/16
7 blocks: Karl-Anthony Towns (7) vs. Vanderbilt, 1/20/15
8 blocks: Willie Cauley-Stein (9) vs. Boise State, 12/10/13
9 blocks: Willie Cauley-Stein (9) vs. Boise State, 12/10/13
10 blocks: Nerlens Noel (12) at Ole Miss, 1/29/13
11 blocks: Nerlens Noel (12) at Ole Miss, 1/29/13

STEALS

4 steals: Shai Gilgeous-Alexander vs. Fort Wayne, 11/22/17 5 steals: Malik Monk (5) vs. UCLA, 12/3/16 6 steals: Tyler Ulis (6) vs. Ole Miss, 1/2/16 7 steals: Rajon Rondo (8) vs. Mississippi State, 2/19/05 8 steals: Rajon Rondo (8) vs. Mississippi State, 2/19/05

MINUTES

Played every minute: Isaiah Briscoe (45) vs. Georgia, 1/31/17 Played 40+ minutes: Malik Monk (44), Isaiah Briscoe (45) vs. Georgia, 1/31/17

Played more than 50 minutes: Patrick Patterson (50) vs. Vanderbilt, 1/12/08

FOULS

Fouled out: Hamidou Diallo, Wenyen Gabriel, Nick Richards at South Carolina, 1/16/18

Two players fouled out: Hamidou Diallo, Wenyen Gabriel, Nick Richards at South Carolina, 1/16/18

Three players fouled out: Hamidou Diallo, Wenyen Gabriel, Nick Richards at South Carolina, 1/16/18

Four players fouled out: Skal Labissiere, Marcus Lee, Alex Poythress, Derek Willis at Kansas, 1/30/16

Technical foul: Sacha Killeya-Jones & John Calipari at Tennes-

Technical foul: Sacha Killeya-Jones & John Calipari at Tennessee. 1/6/18

TEAM

STARTS

Started four freshmen: Hamidou Diallo, Shai Gilgeous-Alexander, Kevin Knox, Nick Richards, PJ Washington at South Carolina, 1/16/18

Started five freshmen: Hamidou Diallo, Shai Gilgeous-Alexander, Kevin Knox, Nick Richards, PJ Washington at South Carolina, 1/16/18

SCORING

Scored 90 or more points: 90 vs. Louisville, 12/29/17 (W, 90-61)

Scored 90 or more points (SEC game): 92 vs. LSU, 2/7/17 (W, 92-85)

Scored 100 or more points: 107 vs. UIC, 11/26/17 (W, 107-73) Scored 100 or more points (SEC game): 100 vs. Texas A&M,

1/3/17 (W, 100-58)

Scored 110 or more points: 115 vs. Arizona State, 11/28/16 (W. 115-69)

Scored 110 or more points (SEC game): 110 vs. Auburn, 2/21/15 (W, 110-75)

Scored 120 or more points: 120 vs. Vanderbilt, 2/7/96 (W, 120-81)

Scored 120 or more points (SEC game): 120 vs. Vanderbilt, 2/7/96 (W, 120-81)

Scored 130 or more points: 143 vs. Georgia, 2/27/56 (W, 143-66)

Scored 140 or more points: 143 vs. Georgia, 2/27/56 (W, 143-66)

Scored 150 or more points: Never

Scored less than 50 points: 48 vs. Vanderbilt, 3/15/13 (L, 64-48)

Scored 100 points in two consecutive games: vs. Cleveland State (11/23/16), vs. UT Martin (11/25/16), vs. Arizona State (11/28/16)

Scored 100 Points in three consecutive games: vs. Cleveland State (11/23/16), vs. UT Martin (11/25/16), vs. Arizona State (11/28/16)

Scored 100 points in consecutive SEC games: 2/27/56-3/3/56

OPPONENT SCORING

Allowed 90 or more points: 100 vs. North Carolina, 12/17/16 (W, 103-100)

Allowed 90 or more points (SEC game): 90 by Georgia, 3/4/09 (L, 90-85)

Allowed 100 or more points: 100 vs. North Carolina, 12/17/16 (W, 103-100)

Allowed 100 or more points (SEC game): 101 by Arkansas, 2/10/93 (L, 101-94)

Allowed less than **50 points:** 48 vs. Michigan State, 11/15/16

Allowed less than 50 points (SEC game): 48 vs. Georgia, 2/9/16 (W, 82-48)

SHOOTING PERCENTAGES

Shot 70% from the field: .722 vs. Mississippi St., 2/15/86 Shot 65% from the field: .667 vs. UIC, 11/26/17 Shot 30% or less from the field: .281 at Texas A&M (1/10/15) Allowed 50% shooting: .500 vs. Texas A&M, 1/9/18 Allowed 60% shooting: .640 by Florida, 3/4/07 Allowed 20% or less shooting: .197 by Montana State, 11/23/14 (12-61)

Allowed 30% or less shooting: .263 by Stony Brook, 3/17/16 (20-76)

Held opponent to zero 3-pointers: at Auburn, 1/19/13 (0-15)

FREE THROWS

Shot 90% or better from FT line: 90.0 (9-10) vs. Wisconsin (4/4/15)

Shot 100% from FT Line: 11-11 vs. Florida, 2/7/12 **Shot 50% or less from FT line:** .200 (3-15) vs. ETSU, 11/11/17 **Attempted 40 FT:** vs. Arkansas (40), 1/7/17

Attempted five or less FT: vs. South Carolina (4) 1/21/06 Made 30 FT: 30 vs. Auburn, 3/14/15 (30-35)

Aubum, 3/14/13 (30 33)

3-POINTERS

Hit 10 3-pointers: 11 vs. Virginia Tech, 12/16/17 (11-22) Hit 11 3-pointers: 11 vs. Virginia Tech, 12/16/17 (11-22) Hit 13 3 pointers: 13 vs. Toyas ASM 1/2/17 (13-25)

Hit 12 3-pointers: 13 vs. Texas A&M, 1/3/17 (13-25) **Hit 13 3-pointers:** 13 vs. Texas A&M, 1/3/17 (13-25)

Hit 14 3-pointers: 15 vs. Georgia, 3/1/12 (15-27) Hit 15 3-pointers: 15 vs. Georgia, 3/1/12 (15-27)

Hit 15 3-pointers: 15 vs. Georgia, 3/1/12 (15-27) Hit 16 3-pointers: 16 vs. UNC-Asheville, 12/23/96 (16-33)

Hit 17 3-pointers: 20 vs. LSU, 3/4/95 (20-35) Hit 18 3-pointers: 20 vs. LSU, 3/4/95 (20-35)

Hit 19 3-pointers: 20 vs. LSU, 3/4/95 (20-35) Hit 20 3-pointers: 20 vs. LSU, 3/4/95 (20-35)

Hit 21 3-pointers: 21 vs. North Carolina, 12/27/89 (21-48)

Hit 22 3-pointers: Never

SCORING MARGINS

Won game by 50 points or more: 58 vs. Montana State (W, 86-28) 11/23/14

Won game by 60 points or more: 62 vs. Vanderbilt (W, 106-44) 3/5/03

Won game by 70 points or more: 74 vs. Tennessee-Martin (W, 124-50) 11/26/94

Lost game by 30 points or more: 30 at Tennessee (L, 88-58) 2/16/13

Lost game by 40 points or more: 41 at Vanderbilt (L, 93-52) 2/12/08

Lost game by 50 points or more: 55 at Kansas (L, 150-95)

12/9/80

Lost game by 60 points or more: 70 vs. Central (L, 87-17) 1/28/1910

Lost game by 70 points or more: 70 vs. Central (L, 87-17) 1/28/1910

Game decided by one point: vs. Texas A&M, 1/9/18 (W, 74-73)

Game decided by two points: vs. North Carolina, 3/26/17 (L, 75-73)

Game decided by three points: at LSU, 1/3/18 (W, 74-71)

Two consecutive games decided by one point: vs. North Carolina (W, 73-72) 12/3/11 and at Indiana (L, 73-72) 12/10/11

Three consecutive games decided by one point: Never Two consecutive games decided by two points: at Ole Miss (L, 71-69) 2/1/11 and Florida (L, 70-68) 2/5/11

Came back from 10-point deficit for win: W, 78-61 vs. ETSU (11/17/17); Trailed by 10 at 18-8 (12:18 in 1st)

Came back from 11-point deficit for win: W, 73-62 vs. Utah Valley (11/10/17); Trailed by 12 at 37-25 (19:26 in 2nd)

Came back from 12-point deficit for win: W, 73-62 vs. Utah Valley (11/10/17); Trailed by 12 at 37-25 (19:26 in 2nd)

Came back from 13-point deficit for win: W, 71-63 at Texas A&M (3/4/17); Trailed by 15 at 19-4 (12:09 in 1st)

Came back from 14-point deficit for win: W, 71-63 at Texas A&M (3/4/17); Trailed by 15 at 19-4 (12:09 in 1st) Came back from 15-point deficit for win: W, 71-63 at Texas

Came back from 15-point deficit for win: W, 71-63 at Texas A&M (3/4/17); Trailed by 15 at 19-4 (12:09 in 1st)
Came back from 16-point deficit for win: W, 73-67 vs. Van-

derbilt (2/28/17); Trailed by 19 at 25-6 (8:03 in 1st)

Came back from 17-point deficit for win: W, 73-67 vs. Van-

derbilt (2/28/17); Trailed by 19 at 25-6 (8:03 in 1st)

Came back from 18-point deficit for win: W, 73-67 vs. Van-

derbilt (2/28/17); Trailed by 19 at 25-6 (8:03 in 1st)

Came back from 19-point deficit for win: W, 73-67 vs. Vanderbilt (2/28/17); Trailed by 19 at 25-6 (8:03 in 1st)

Came back from 20-point deficit for win: W, 82-79 at Vanderbilt (2/22/97); Trailed by 22 at 40-18 (3:51 in 1st)

Came back from 30-point deficit for win: W, 99-95 at LSU (2/15/94); Trailed by 31 at 68-37 (15:34 in 2nd)
Came back from 31-point deficit for win: W, 99-95 at LSU

Came back from 31-point deficit for win: W, 99-95 at LS (2/15/94); Trailed by 31 at 68-37 (15:34 in 2nd)

REBOUNDS

Pulled down 50 rebounds: 53 (15-38) vs. Troy, 11/20/17
Pulled down 55 rebounds: 59 (20-39) vs. Arizona State, 11/28/16

Pulled down 60 rebounds: 62 (19-43) vs. Morehead State, 12/16/96

OVERTIME GAMES

Played an overtime game: vs. Georgia, 1/31/17 (W, 90-81 OT) Won an overtime game: vs. Georgia, 1/31/17 (W, 90-81 OT) Played an SEC overtime game: vs. Georgia, 1/31/17 (W, 90-81 OT)

Won an SEC overtime game: vs. Georgia, 1/31/17 (W, 90-81 OT)

Lost an overtime game: at Texas A&M, 2/20/16 (L, 79-77 OT)
Lost an SEC overtime game: at Texas A&M, 2/20/16 (L, 79-77

Played an overtime game in SEC Tournament: vs. Texas A&M, 3/13/16 (W, 82-77 OT)

Won an overtime game in SEC Tournament: vs. Texas A&M, 3/13/16 (W, 82-77 OT)

Played two overtimes: at Texas A&M, 1/10/15 (W, 70-64 2ot) Played three overtimes: vs. Temple 12/7/57 (W, 85-83) Played four overtimes: Never played four overtime game

Played consecutive games that went to overtime: 1/6/15 vs. Ole Miss (W, 89-86) and 1/10/15 at Texas A&M (70-64)



RUPP ARENA

Yea	r-by-Yea	r Records
Season	W-L	Percetange
2017-18	11-0	1.000
2016-17	15-2	.882
2015-16	17-0	1.000
2014-15	19-0	1.000
2013-14	16-2	.889
2012-13	16-2	.889
2011-12	18-0	1.000
2010-11	15-0	1.000
2009-10	18-0	1.000 .667
2008-09 2007-08	12-6 14-4	.778
2007-08	14-4	.875
2005-07	10-5	.667
2004-05	14-1	.933
2003-04	11-2	.846
2002-03	12-1	.923
2001-02	12-3	.800
2000-01	11-1	.917
1999-2000	14-0	1.000
1998-99	12-1	.923
1997-98	9-3	.750
1996-97	12-1	.923
1995-96	13-0	1.000
1994-95	12-1	.923
1993-94	13-1	.929
1992-93	16-0	1.000
1991-92	15-2	.882
1990-91	13-0	1.000
1989-90 1988-89	13-2 8-6	.867 .571
1988-89	8-6 14-2	.875
1986-87	13-2	.867
1985-86	18-0	1.000
1984-85	11-3	.786
1983-84	16-0	1.000
1982-83	14-1	.933
1981-82	15-1	.938
1980-81	15-0	1.000
1979-80	12-3	.800
1978-79	11-4	.733
1977-78	16-0	1.000
1976-77	12-2	.857
Total	572-66	.897

Top 10 All-Time Attendances

No.	Att.	Opp.	Date	Result
1.	24,479	Louisville	1/20/10	W, 71-62
2.	24,468	N. Carolina	12/5/09	W, 68-66
3.	24,465	Florida	2/10/07	L, 64-61
4.	24,459	Florida	2/4/03	W, 70-55
5.	24,432	Louisville	12/17/05	W, 73-61
6.	24,431	Florida	2/25/17	W, 76-66
7.	24,428	Florida	3/7/15	W, 67-50
8.	24,425	Florida	2/15/14	L, 69-59
9.	24,418	Kansas	1/28/17	L, 79-73
10.	24,416	Arkansas	2/28/15	W, 84-67

Top 10 Attendances of 17-18

No.	Att.	Орр.	Date	Result
1.	24,228	Louisville	12/29/17	W, 90-61
2.	22,922	Harvard	12/2/17	W, 79-70
3.	22,862	Georgia	12/31/17	W, 66-61
4.	22,690	Virginia Tech	12/16/17	W, 93-86
5.	22,643	Texas A&M	1/6/18	W, 74-73
6.	20,645	Fort Wayne	11/22/17	W, 86-67
7.	20,378	Centre*	11/3/17	W, 106-63
8.	20,212	UIC	11/26/17	W, 107-73
9.	20,174	Vermont	11/12/17	W, 73-69
10.	20,168	ETSU	11/17/17	W, 78-61

Cats Rock at Rupp

UK has won 228 of its last 257 home games, including a 54-game winning streak in the venerable arena to begin the John Calipari era. All-time, the Wildcats are 572-66 (.897) in Rupp Arena.

Among the most notable marks of dominance in the nation's toughest venue to play include:

- The Wildcats are 304-40 (.884) in regular-season SEC games in the
- Kentucky set a new program home record of 19 wins in 2014-15
- The Wildcats have gone undefeated at home in five of John Calipari's eight seasons
- Overall, UK has posted a perfect mark in 13 of Rupp Arena's 40 sea-

Cal Owns Longest Win Streaks in Rupp

With UK's 2011-12 season-opening victory over Marist, UK head coach John Calipari recorded his 34th consecutive win in Rupp Arena as UK's head coach. It broke former UK head coach Rick Pitino's longest streak of 33 games in the venue.

The winning streak reached as long as 54 games. Calipari didn't suffer his first loss in Rupp Arena until losing to Baylor in his fourth season. The 54-game run, however, was his longest career winning streak. He also had the second-longest streak in the arena as the Cats won 42 straight from March 4, 2014 to Nov. 25, 2016.

Pack the House

Kentucky has led the nation in average home attendance in 19 of the last 22 seasons entering this year, including a Rupp Arena record of 24,110 in John Calipari's first season (2009-10) as head coach.

- Kentucky averaged 23,461 fans during the 2016-17 season
- UK has averaged 23,000 or more fans in seven of Calipari's eight
- The Wildcats currently lead the nation in average attendance in 2017-18

The Top-Ranked Team at Home

Kentucky has lost just three times at home as the Associated Press topranked team in the history of the program and just twice in Rupp Arena. Prior to the loss to UCLA by three on Dec. 3, 2016, the other two losses came by just one point.

The Wildcats are 53-2 all-time as the AP No. 1 team in Rupp Arena since its opening in 1976. The first loss was to Auburn, 53-52, on Jan. 9, 1988.

Coach Cal in Rupp Arena

It's been downright difficult to beat the Wildcats at Rupp Arena during the John Calipari era. UK is 145-6 (.960) at Rupp Arena under Calipari.

- UK is 18-3 (.857) vs. ranked opponents in Rupp in the
- The Wildcats are 127-3 (.977) vs. unranked teams in Rupp under Cal
- UK is 77-3 (.963) at home vs. nonconference foes under Calipari
- Calipari notched his 100th career win at Rupp Arena as UK's coach with the Wildcats' 110-75 rout of Auburn on Feb. 21, 2014. It took Calipari just 104 games to reach the century mark at home, the fastest of any UK coach

Cal Passes Hall for Rupp Record

With a 101-70 victory over Cleveland State on Nov. 23, 2016, John Calipari passed former UK head coach Joe B. Hall for wins in Rupp Arena history.

Calipari currently has 145 victories inside the historic venue. Hall won 122.

Rupp Arena Quick Facts

Year Opened:	1976
First Game:	Nov. 27, 1976
All-Time Record:	572-66 (89.7)
Record Under Calipari:	145-6 (96.0)
Capacity:	23,000
Record Crowd:	24,479 (1/20/10)
Longest Winning Streak:	54 (11/9/10-12/1/12)
Current Winning Streak:	16 (1/31/17 - Pres.)

2017-18 Opponent Breakdown

Utah Valley (Nov. 10)

All-time games in Rupp Arena: One UK record in Rupp vs. Utah Valley: 1-0 Last time in Rupp Arena: UK, 73-63 (11/10/17)

Vermont (Nov. 12)

All-time games in Rupp Arena: One UK record in Rupp vs. Vermont: 1-0 Last time in Rupp Arena: UK, 73-69 (11/12/17)

FTSU (Nov. 17)

All-time games in Rupp Arena: Four UK record in Rupp vs. ETSU: 4-0 Last time in Rupp Arena: UK, 78-61 (11/17/17)

Troy (Nov. 20)

All-time games in Rupp Arena: One UK record in Rupp vs. Troy: 1-0 Last time in Rupp Arena: UK, 70-62 (11/20/17)

Fort Wayne (Nov. 22)

All-time games in Rupp Arena: One UK record in Rupp vs. Fort Wayne: 1-0 Last time in Rupp Arena: UK, 86-67 (11/22/17)

UIC (Nov. 26)

All-time games in Rupp Arena: One UK record in Rupp vs. UIC: 1-0 Last time in Rupp Arena: UK, 107-73 (11/26/17)

Harvard (Dec. 2)

All-time games in Rupp Arena: One UK record in Rupp vs. Harvard 1-0 Last time in Rupp Arena: UK, 79-70 (12/26/17)

Virginia Tech (Dec. 16)

All-time games in Rupp Arena: One UK record in Rupp vs. Virginia Tech: 1-0 Last time in Rupp Arena: UK, 93-86 (12/16/17)

Louisville (Dec. 29)

All-time games in Rupp Arena: 19 UK record in Rupp vs. UofL: 15-4 Last time in Rupp Arena: UK, 90-61 (12/27/17)

Georgia (Dec. 31)

UK record in Rupp Arena: 40 UK record in Rupp vs. UGA: 36-4 Last time in Rupp Arena: UK, 66-61 (12/31/17)

Texas A&M (Jan. 9)

All-time games in Rupp Arena: Five UK record in Rupp vs. TAMU: 3-2 Last time in Rupp Arena: UK, 74-73 (1/9/18)

Florida (Jan. 20)

All-time games in Rupp Arena: 41 UK record in Rupp vs. UF: 34-7 Last time in Rupp Arena: UK, 76-66 (2/25/17)

Mississippi State (Jan. 23) All-time games in Rupp Arena: 28 UK record in Rupp vs. MSU: 26-2 Last time in Rupp Arena: UK, 80-74 (1/12/16)

Vanderbilt (Jan. 30)

All-time games in Rupp Arena: 39 UK record in Rupp vs. VU: 37-2 Last time in Rupp Arena: UK, 73-67 (2/28/17)

Tennessee (Feb. 6)

All-time games in Rupp Arena: 41 UK record in Rupp vs. UT: 37-4 Last time in Rupp Arena: UK, 83-58 (2/14/17)

Alabama (Feb. 17)

All-time games in Rupp Arena: 30 UK record in Rupp vs. UA: 24-6 Last time in Rupp Arena: UK, 78-53 (2/23/16)

Missouri (Feb. 24)

All-time games in Rupp Arena: Three UK record in Rupp vs. Mizzou: 3-0 Last time in Rupp Arena: UK, 88-54 (1/27/16)

Ole Miss (Feb. 28) All-time games in Rupp Arena: 30 UK record in Rupp vs. OM: 29-2 Last time in Rupp Arena: UK, 83-61 (1/2/16)



UK vs. AP Ranked Foes Under Cal

In John Calipari Era (2009-Present)

50-24

50	-24	
at No. 23 Tennessee	Jan. 6, 2018	L, 76-65
vs. No. 4 Kansas (Chicago)	Nov. 14, 2017	L, 65-61
vs. No. 5 North Carolina (NCAA)		L, 75-73
vs. No. 8 UCLA (NCAA) vs. No. 19 Wichita St. (NCAA)	March 24, 2017 March 19, 2017	W, 86-75 W, 65-62
vs. No. 13 Florida	Feb. 25, 2017	W, 76-66
at No. 24 Florida	Feb. 4, 2017	L, 88-66
vs. No. 2 Kansas	Jan. 28, 2017	L, 79-73
vs. No. 24 South Carolina	Jan. 21, 2017	W, 85-69
at No. 10 Louisville	Dec. 21, 2016	L, 73-70
vs. No. 7 North Carolina (Las Vegas) vs. No. 11 UCLA	Dec. 17, 2016 Dec. 3, 2016	W, 103-100 L, 97-92
vs. No. 13 Michigan St. (New York)	Nov. 15. 2016	
vs. No. 14 Indiana	March 19, 2016	W, 69-48 L, 73-67
vs. No. 17 Texas A&M (SECT)	March 13, 2016	W, 82-77
at No. 4 Kansas	Jan. 30, 2016	L, 90-84
vs. No. 16 Louisville	Dec. 27, 2015	W, 75-73
vs. No. 5 Duke (Chicago) vs. No. 3 Wisconsin (NCAA)	April 4, 2015	W, 74-63 L, 71-64
vs. No. 8 Notre Dame (NCAA)	Nov. 17, 2015 April 4, 2015 March 28, 2015	W, 68-66
vs. No. 20 W. Virginia (NCAA)	March 26, 2015	W. 78-39
vs. No. 21 Arkansas (SECT)	March 15, 2015 Feb. 28, 2015	W, 78-63
vs. No. 18 Arkansas		W, 84-67
at No. 4 Louisville vs. No. 21 North Carolina	Dec. 27, 2014	W, 58-50 W, 84-70
vs. No. 6 Texas	Dec. 13, 2014 Dec. 5, 2014	W, 63-51
vs. No. 5 Kansas (Indianapolis)		W, 72-40
vs. No. 18 UConn (NCAA)	April 7, 2014	L, 60-54
vs. No. 12 Wisconsin (NCAA)	April 5, 2014 March 30, 3014	W, 74-73
vs. No. 7 Michigan (NCAA)	March 30, 3014	W, 75-72
vs. No. 5 Louisville (NCAA) vs. No. 2 Wichita St. (NCAA)	March 28, 2014 March 23, 2014	W, 74-69 W, 78-76
vs. No. 1 Florida (SECT)	March 16, 2014	L, 61-60
at No. 1 Florida	March 8, 2014	L, 84-65
vs. No. 3 Florida	March 8, 2014 Feb. 15, 2014	L, 69-59
vs. No. 4 Louisville	Dec. 28, 2013	W, 73-66
at No. 18 North Carolina vs. No. 20 Baylor (Dallas)	Dec. 14, 2013	L, 82-77 L, 67-62
vs. No. 2 Michigan St. (Chicago)	Dec. 6, 2013 Nov. 12, 2013	L, 78-74
vs. No. 11 Florida		W, 61-57
at No. 7 Fiorida	March 9, 2013 Feb. 12, 2013	L, 69-52
at No. 16 Ole Miss	Jan. 29. 2013	W, 87-74
at No. 4 Louisville vs. No. 9 Duke (Atlanta)	Dec. 29, 2012	L, 80-77 L, 75-68
vs. No. 6 Kansas (NCAA)	Nov. 13, 2012 April 2, 2012	W, 67-59
vs. No. 17 Louisville (NCAA)	March 31, 2012	W, 69-61
vs. No. 9 Baylor (NCÀA)	March 25, 2012	W, 82-70
vs. No. 16 Indiana (NCAA)	March 23, 2012	W, 87-71
vs. No. 22 Florida	March 10, 2012	W, 74-71 W, 74-59
at No. 16 Florida vs. No. 8 Florida	March 4, 2012 Feb. 7, 2012	W, 74-59 W, 78-58
vs. No. 4 Louisville	Dec. 31, 2011	W 69-62
vs. No. 5 North Carolina	Dec. 3, 2011	W, 73-72
vs. No. 12 Kansas (New York)	Nov. 15, 2011	W. /5-65
vs. No. 9 UConn (NCAA)	April 2, 2011 March 27, 2011	L, 56-55
vs. No. 7 N. Carolina (NCAA) vs. No. 1 Ohio State (NCAA)	March 25, 2011	W, 76-69 W, 62-60
vs. No. 22 W. Virginia (NCAA)	March 25, 2011 March 19, 2011	W. 71-63
vs. No. 12 Florida (SECT)	March 13, 2011	W, 71-63 W, 70-54
vs. No. 21 Vanderbilt	March 1, 2011	W. 68-66
vs. No. 13 Florida	Feb. 26, 2011	W, 76-68
at No. 21 Vanderbilt	Feb. 12, 2011	L, 81-77 W, 78-63
at No. 22 Louisville vs. No. 23 N. Dame (Louisville)	Dec. 8, 2010	W, 78-63 W, 72-58 W, 74-67
vs. No. 13 Washington (Maui)	Nov. 23, 2010	W, 74-67
vs. No. 6 W. Virginia (NCAA)	March 27, 2010 March 13, 2010	L, /3-00
vs. No. 15 Tennessee (SECT)	March 13, 2010	Ŵ, 74-45 L, 74-65
at No. 19 Tennessee	Feb. 27, 2010	L, /4-65
at No. 17 Vanderbilt vs. No. 12 Tennessee	Feb. 13, 2010	W. 73-62
vs. No. 25 Ole Miss	Feb. 20, 2010 Feb. 13, 2010 Feb. 2, 2010	W, 58-56 W, 73-62 W, 85-75
vs. No. 21 Vanderbilt	Jan. 30, 2010	W, 85-72
vs. No. 14 UConn (New York)	Jan. 30, 2010 Dec. 9, 2009 Dec. 5, 2009	W, 64-61
vs. No. 10 North Carolina	Dec. 5, 2009	W, 68-66

Calipari's Record at UK vs:

-	
vs. No. 1	1-2
vs. Top 3	2-6
vs. Top 5	9-10
vs. Top 10	19-15
vs. Top 15	30-17
vs. Top 25	40-21
vs. Top 25	50-24
Home	18-3
Away	5-10
Neutral	27-11
SEC Tourney	4-1
NCAA Tourney	15-6

Another Milestone Reached: 700 Victories

With Kentucky's win over UIC on Nov. 26, 2017, John Calipari became just the 39th coach to reach 700 on-court wins, regardless of classification. Only 27 coaches have done it with at least 10 seasons at the Division I level.

Calipari became the fourth-fastest coach to 700 on-court wins ever. Only Adolph Rupp (836 games), Jerry Tarkanian (876 games) and Roy Williams (879 games) did it faster.

Moving Up the Kentucky Career Wins List

With a 74-67 victory at Vanderbilt on Jan. 13, John Calipari notched his 263rd career win at Kentucky, tying him with Tubby Smith, who finished his UK career with a 263-83 mark. Calipari trails only the legendary Adolph Rupp (876 wins) and Joe B. Hall (297) for most wins at Kentucky.

Although he's still climbing the charts, he's doing it faster than anyone else in school history. With a thrilling 75-73 victory over rival Louisville on Dec. 26, 2015, John Calipari captured his 200th career win at Kentucky faster than any coach in UK history — and nearly faster than anyone has ever done it at any school.

Calipari reached the 200-win plateau in his 240th career game at Kentucky. Rick Pitino, previously the fastest to 200 wins at UK prior to Calipari, didn't capture his 200th Wildcat win until his 249th game. Rupp reached 200 during his 250th game.

Not only did Calipari reach the 200-win mark in record pace at Kentucky, he also nearly set the all-time Division I mark. With the win over U of L, he became the second-fastest Division I men's basketball coach to reach 200 victories at a single school, behind only LIU-Brooklyn's Clair Bee, who achieved the feat in 231 games.

Calipari is one of just 11 head coaches in Division I men's basketball history with at least 200 victories at two different schools and just the fifth coach at Kentucky to reach the 200-win plateau. He's currently the only coach in NCAA history with at least 189 victories at three different schools

Calipari reached his 250th career win at Kentucky with a 73-63 come-from-behind victory vs. Utah Valley for the 2017-18 season opener. Calipari reached 250 wins at UK faster than any other Wildcat coach. It took Rupp 312 games to reach 250 wins, whereas it took Calipari just 303.

First-Ballot Hall of Famer

Kentucky men's basketball coach John Calipari joined basketball's fraternity of legends in September 2015 after being elected to the Naismith Memorial Basketball Hall of Fame on the first ballot.

Calipari joined an elite group of basketball players and coaches in the Naismith Hall of Fame, considered to be one of the ultimate honors in the sport. The Class of 2015 included Calipari, Dick Bevetta, Wildcat Louie Dampier, Lindsay Gaze, Tom Heinsohn, John Isaacs, Spencer Haywood, Lisa Leslie, Dikembe Mutombo, George Raveling and JoJo White.

Calipari in Elite Company with Conference Championships

Kentucky men's basketball coach John Calipari added another first to his Hall of Fame career in 2017.

When Kentucky clinched at least a share of the 2017 Southeastern Conference championship by beating Vanderbilt on Feb. 28, 2017, he made history as a head coach. Calipari is the first NCAA Division I coach to lead three different programs (UMass, Memphis, Kentucky) to five on-court regular-season league titles five different times. He won the Atlantic 10 at the helm of UMass in 1992, 93, 94, 95 and 96. Memphis claimed the Conference USA crown in 2004, 06, 07, 08 and 09. Kentucky has captured the SEC five times in 2010, 12, 15, 16 and 17.

Perhaps more impressive is that Calipari has 29 combined regular-season and tournament championships. That trails only Mark Few of Gonzaga (30 titles) among all active coaches. All-time, Calipari trails only the great Adolph Rupp (41), Dean Smith (30) and Few.

There's No Place Like Home

Since the 2000-01 season, John Calipari-coached teams have posted a 298-25 (.923) record at home. At UK, Coach Cal is 145-6 (.960) in Rupp Arena.

In five of Calipari's eight full seasons at Kentucky, the Wildcats have posted an undefeated record at home, including a school-record 19-0 mark during the 2014-15 season.

Calipari owns both of UK's longest winning streaks in the arena. He began his career at UK with a 54-game winning streak at Rupp Arena. It was the longest winning streak since the arena opened in 1976. With a win over Georgia on Feb. 9, 2016, he secured the second-longest streak in the storied building at 34 games (which ended at 42).

	Coach	Streak (Yrs)
1.	John Calipari	54 (2010-13)
2.	John Calipari	42 (2014-17)
3.	Rick Pitino	33 (1992-94)
4.	Joe B. Hall	30 (1981-82)
5.	Rick Pitino	27 (1995-97)

Life Away From Home Isn't So Bad Either

As good as John Calipari's team's have been at home, they're nearly as good in hostile environments on the road. Dating back to the 2005-06 season, Calipari has recorded an 90-39 (.698) record on the road.

At neutral-site venues, Kentucky is 67-16 all-time under Calipari.

Calipari at No. 1

John Calipari is one of just two coaches (Frank McGuire) to lead three programs to a No. 1 ranking. With UK's No. 1 ranking in 2016-17, Calipari has guided six of his last eight and seven of his last 10 teams to the No. 1 ranking (and the ninth time he's done it overall).

When Coach Cal's teams have been at the top, they've been difficult to knock off:

- Calipari is 110-12 (.902) as the top-ranked Associated Press Top 25 coach in the country
- He's 69-7 (.908) when his team is at the top of the AP Top 25 as UK's head coach
- Calipari tallied a 32-4 mark at UMass when the Minutemen were No. 1 and he was 9-1 at Memphis when he had the Tigers at the pinnacle of the rankings

AHEAD OF THE BARON OF THE BLUEGRASS

- Legendary coach Adolph Rupp won 876 career games while he was the coach of UK. He also led Kentucky to five NCAA titles during his 41-year tenure.
- John Calipari is ahead of the pace set by the legend as far as victories to begin his career at UK. Also, Calipari (.822) is tied with Rupp (.822) in total UK career winning percentage.

Coach	Games	Record	Next Game (321st Game)
John Calipari	320	263-57	vs. Florida (Jan. 20)
Adolph Rupp	320	257-63	def. Western Ontario 51-42 (Dec. 7, 1945)
Tubby Smith	320	246-74	def. Indiana 59-54 (Dec. 9, 2006)
Joe B. Hall	320	241-79	def. Mississippi State 88-67 (Feb. 8, 1983)
Rick Pitino	270	220-50	End of UK coaching career at 270th game



UK vs. AP Ranked Foes Under Cal

Record as AP Top-Ranked Coach Since 2009-10

Coach	Schools	Records
1. John Calipari	Kentucky	69-7
2. Mike Krzyzewski	Duke	39-6
3. Bill Self	Kansas	39-7
4. Jay Wright	Villanova	21-5
5. Jim Boeheim	Syracuse	15-4
6. Tom Crean	Indiana	14-3
7. Thad Matta	Ohio State	13-2
8. Sean Miller	Arizona	12-1
9. Billy Donovan	Florida	11-1
10. Mark Few	Gonzaga	10-2

Record as AP Top-Ranked Coach Active

Coach	Schools	Records
1. Mike Krzyzewski	Duke	205-30
2. John Calipari	UK, Memphis, UMass	110-12
3. Roy Williams	UNC, Kansas	95-18
4. Bill Self	Kansas	41-8
5. Bruce Weber	Illinois	30-2
6. Jim Boeheim	Syracuse	24-5
7. Thad Matta	Ohio State	22-3
8. Jay Wright	Villanova	21-5
9. Bob Huggins	Cincinnati	20-4
10. Tom Crean	Indiana	14-3

through games on Jan. 16, 2018

Wooden (.952) and is ahead of active coach Krzyzewski (.872)

(228) and Adolph Rupp (131)

Calipari Unrivaled in Conference John Calipari has won 15 league regular-season championships (including the 2010, 2012, 2015, 2016 and 2017 SEC championships) eight more than the next-closest coach in the SEC (Ben Howland has seven conference titles). With a 2017 SEC Tournament championship -- Calipari's third straight and fifth at UK -- he owns 14 conference tournament titles, nine more than his closest competitor (Howland).

• Through games on Dec. 29, Calipari (110) trails only Duke's Mike Krzyzewski (205) in active coaches with victories at No. 1

Among coaches who have owned a No. 1 ranking in at least 119 games, Calipari's winning percentage of .902 trails only

• Calipari has coached 122 career games as a No. 1 team, the fourth most in NCAA history, trailing Krzyzewski (235), John Wooden

He's tallied a 323-95 (.773) all-time record within conference play as a head coach and owns a 115-29 (.799) record since joining the SEC.

30 is the new 20

With a road win at Alabama on Feb. 11, John Calipari notched his 23rd consecutive season of 20 or more on-court wins as a collegiate head coach. He leads all active coaches with that streak, ahead of Mike Krzyzewski (21), Bill Self (19) and Jim Boeheim (17).

With a first-round win over Northern Kentucky in the 2017 NCAA Tournament, Calipari and the Cats clinched a 30-win season for the fourth time in his eight seasons as head coach. Calipari has 10 seasons with 30 or more on-court wins. Only Krzyzewski (13) and Roy Williams (11) have more 30-win seasons as an active head coach. Calipari is the first coach in NCAA Division I history to record five straight on-court 30-win seasons, notching 30 wins in consecutive seasons from 2005-06 to 2009-10.

The Success Rate

John Calipari has graduated 100 percent of the players (17 of 17) who have been eligible to receive their diploma by the end of their senior years and exhausted their athletic eligibility. Of that group, Patrick Patterson, Jarrod Polson and AlexPoythress completed their degrees in three years.

In the NCAA's Academic Progress Rate, which measures eligibility, retention and graduation, UK has posted a single-year Academic Progress Rate of 977 or higher in every season under Calipari, including a perfect 1,000 in the last four single-year reports. Kentucky's four-year composite score in the most recent report, which was released in May, was a 1,000, earning the team an NCAA academic award for the third year in a row for finishing in the top 10 percent of Division I men's basketball programs.

Under Calipari, the Wildcats routinely post a 3.0 grade-point average or better.

Dream Maker

SEC Player of the Year John Wall 201

201

SEC Freshman(Coaches)/Newcomer(AP)

2012 (Coaches) 2013 (Coaches) 2015 (Coaches) 2016 (Coaches)

2010 (Coaches) 2010 (AP) 2011 (Coaches/AP) 2012 (Coaches/AP) 2013 (Coaches/AP) 2014 (Coaches/AP) 2015 (Coaches/AP) 2017 (Coaches/AP)

2012 (Coaches) 2013 (Coaches) 2015 (Coaches)

Anthony Davis Tyler Ulis Malik Monk

SEC Defensive Player of the Year Anthony Davis

Nerlens Noel Willie Cauley-Stein Tyler Ulis

of the Year DeMarcus Cousins

John Wall Terrence Jones Anthony Davis Nerlens Noel Julius Randle Karl-Anthony Towns Malik Monk SEC Sixth Man of the Year

Darius Miller Kyle Wiltjer Devin Booker

CoSIDA Academic All-America Alex Poythress (2nd) 2016

As someone who prides himself on helping young men reach their dreams, Coach Cal has helped 42 players get selected in the NBA Draft during his college coaching career, including 31 over his first eight seasons at Kentucky, which is more than any other coach.

- Four No. 1 overall selections (Derrick Rose, John Wall, Anthony Davis and Karl-Anthony Towns) during the nine drafts from 2008 to 2016. No other coach has more than two No. 1 picks
- In 2010, five of his UK players were selected in the first round for the first time in NBA history

All-Time Calipari Draft Picks

All-Time Calip	uri Drai	LPILKS
Player (School)	Round	Year (Overall)
Bam Adebayo (UK)	First	2017 (14)
Eric Bledsoe (UK)	First	2010 (18)
Devin Booker (UK)	First	2015 (13)
Antonio Burks (MEM)	Second	2004 (36)
Marcus Camby (UMASS)	First	1996 (2)
Rodney Carney (MEM)	First	2006 (16)
DeMarcus Cousins (UK)	First	2010 (5)
Willie Cauley-Stein (UK)	First	2015 (6)
Anthony Davis (UK)	First	2012 (1)
Joey Dorsey (MEM)	Second	2008 (33)
C. Douglas-Roberts (MEM)	Second	2008 (40)
Robert Dozier (MEM)	Second	2009 (60)
Tyreke Evans (MEM)	First	2009 (4)
De'Aaron Fox (UK)	First	2017 (5)
Archie Goodwin (UK)	First	2013 (29)
Josh Harrellson (UK)	Second	2011 (45)
Andrew Harrison (UK)	Second	2015 (44)
Dakari Johnson (UK)	Second	2015 (48)
Terrence Jones (UK)	First	2012 (18)
Enes Kanter (UK)	First	2011 (3)
Michael Kidd-Gilchrist	First	2012 (2)
Brandon Knight (UK)	First	2011 (8)
Skal Labissiere (UK)	First	2016 (28)
Doron Lamb (UK)	Second	2012 (42)
DeAndre Liggins (UK)	Second	2011 (53)
Trey Lyles (UK)	First	2015 (12)
Darius Miller (UK)	Second	2012 (46)
Malik Monk (UK)	First	2017 (11)
Jamal Murray (UK)	First	2016 (7)
Nerlens Noel (UK)	First	2013 (6)
Daniel Orton (UK)	First	2010 (29)
Patrick Patterson (UK)	First	2010 (14)
Julius Randle (UK)	First	2014 (7)
Lou Roe (UMass)	Second	1995 (30)
Derrick Rose (MEM)	First	2008 (1)
Marquis Teague (UK)	First	2012 (29)
Karl-Anthony Towns (UK)	First	2015 (1)
Tyler Ulis (UK)	Second	2016 (34)
Dajuan Wagner (MEM)	First	2002 (6)
John Wall (UK)	First	2010 (1)
Shawne Williams (MEM)	First	2006 (17)
James Young (UK)	First	2014 (17)

UK Collegiate Awards Under Calipari

ŀ			
	All-America Honors	All-SEC	
	DeMarcus Cousins (2010)	D. Cousins (2010)	1st (Coaches/AP)
	AP (1), NABC (2), USBWA (2), SN (2)	P. Patterson (2010)	1st (Coaches)/2nd (AP
		John Wall (2010)	1st (Coaches/AP)
	John Wall (2010)	T. Jones (2011)	1st (Coaches/AP)
	AP (1), NABC (2), USBWA (2), SN (2)	B. Knight (2011)	1st (Coaches)/2nd (AP
		Anthony Davis (2012	
	Anthony Davis (2012)	M. Kidd-Gilchrist (201	
	AP (1), NABC (2), USBWA (2), SN (2)	T. Jones (2012)	
		Doron Lamb (2012)	
	Michael Kidd-Gilchrist (2012)	Nerlens Noel (2013)	
	AP (3), USBWA (2), NABC (3), SN (2)	Julius Randle (2014)	
		James Young (2014)	
	Julius Randle (2014)	Devin Booker (2015)	
	NABC (3)	W. Cauley-Stein (2015	
		Aa. Harrison (2015)	
	Willie Cauley-Stein (2015)	K. Towns (2015)	
	NABC (1), USBWA (1), SN (1)	Tyler Ulis (2016)	
		Jamal Murray (2016)	
	Karl-Anthony Towns (2015) SN (3)	Malik Monk (2017)	
	T	De'Aaron Fox (2017)	
	Tyler Ulis (2016)	Bam Adebayo (2017)	2nd (Coaches/AP)
	AP (1), SN (1), USBWA (2), NABC (2)		
	14 III 14 I (0047)	All-SEC Defensive Te	
	Malik Monk (2017)	Patrick Patterson	2010
	SN (2), USBWA (2), NABC (2), AP (2)	DeAndre Liggins	2011

	Patrick Patterson	2010
?), AP (2)	DeAndre Liggins	2011
	Anthony Davis	2012
	Michael Kidd-Gilchri	st 201
0 (Coaches/AP)	Nerlens Noel	2013
2 (Coaches/AP)	Willie Cauley-Stein	2013
6 (Coaches/AP)	Willie Cauley-Stein	2015
7 (AP)	Tyler Ulis	2016

. ,	
Coaches' All-SEC Fres	
Eric Bledsoe	2010
DeMarcus Cousins	2010
	2010
Brandon Knight	2011
Terrence Jones	2011
Doron Lamb	2011
Anthony Davis	2012
Michael Kidd-Gilchris	t 2012
Willie Cauley-Stein	2013
Archie Goodwin	2013
Nerlens Noel	2013
Alex Poythress	2013
	2014
James Young	2014
Devin Booker	2015
Trey Lyles	2015
Karl-Anthony Towns	2015
Tyler Ulis	2015
Jamal Murray	2016
Malik Monk	2017
	2017
Bam Adebayo	2017

NCAA Final Four Anthony Davis (N	
Michael Kidd-Gil	
Doron Lamb	2012
Julius Randle	2014
James Young	2014

NCAA Kegionai Touri	าamer
DeMarcus Cousins	2010
John Wall	2010
Josh Harrellson	2011
B. Knight (MVP)	2011
DeAndre Liggins	2011
M. Kidd-Gilchrist (MVP)	2012
Anthony Davis `	2012
Doron Lamb	2012
Aaron Harrison	2014
Marcus Lee	2014
Julius Randle (MVP)	2014
Willie Cauley-Stein	2015
Andrew Harrison	2015
K. Towns (MVP)	2015
De'Aaron Fox	2017
Isaac Humnhries	2017

SEC All-Tournament	Team
John Wall	2010
Eric Bledsoe	2010
DeMarcus Cousins	2010
Darius Miller	2011
Brandon Knight	2011
Josh Harrellson	2011
Anthony Davis	2012
Terrence Jones	2012
Aaron Harrison	2014
Julius Randle	2014
Willie Cauley-Stein	2015
Aaron Harrison	2015
Andrew Harrison	2015
Jamal Murray	2016
Tyler Ulis	2016
Bam Adebayo	2017
De'Aaron Fox	2017
Dominique Hawkins	2017

SEC Tournament M	VP
John Wall	201
Darius Miller	201
Willie Cauley-Stein	201
Tyler Ulis	201
De'Aaron Fox	201



- His six players in the 2012 and 2015 NBA drafts are the most in the two-round era
- Churned out 31 NBA Draft picks, 24 first-rounders, three No. 1 overall selections, seven top-five picks and 17 lottery picks at Kentucky
- Of the 49 players who have finished their college careers at Kentucky under Calipari, 31 have been selected in the NBA Draft (63.3 percent)
- Of the 21 players at UK who have declared for the NBA Draft after their freshman seasons, all 21 have been first-round picks. He is 25 for 25 in that regard when including his players from Memphis
- Dating back to the 2008 draft, 36 players under Coach Cal have been taken in the NBA Draft, including 26 first-rounders
- Only coach to produce the top two picks in the same draft (2012 Anthony Davis and Michael Kidd-Gilchrist)
- Produced a top-10 pick in 10 straight drafts since 2008. No other school has had a first-rounder in each of the last nine drafts

Developing Talent

John Calipari hasn't just signed the best talent in the country while he's been at Kentucky; he's been the best at developing that talent and getting it ready for the next level.

Of the 27 top-25 Rivals.com players Kentucky has signed and have completed their college eligibility, 24 were drafted and 21 were selected in the first round. Those draft numbers don't include Wenyen Gabriel, Sacha Killeya-Jones, transfers or the 2017 class, all of whom are still in school.

But that's only half the story. Calipari's players don't just make it to the pros; they're better prepared than anyone else. The proof is in the numbers.

Over the course of his career, Calipari's more than 45 NBA pros have nearly \$1.5 billion in NBA contracts alone, which doesn't include endorsement deals and overseas contracts. Of his UK players in the NBA, they've earned more than \$1 billion in guaranteed contracts.

Double-Digit Win Streaks

Kentucky's 38-game winning streak in 2014-15 was historic, but it wasn't completely out of the norm for John Calipari. With UK's 14-game winning streak at the end of the 2016-17 season, Calipari has 18 streaks in his career where his teams have won 10 or more consecutive games during the season.

They've won 15 or more straight games nine times, 20 or more six times, 25 or more five times, and 30 or more one time. Kentucky 14-game winning streak before its season-ending loss last season was its longest since the 38-game winning streak in 2014-15.

1. 38 Kentucky, 2014-15	10. 14 Kentucky, 2016-17
2. 27 Memphis, 2008-09	14 UMass, 1991-92
3. 26 Memphis, 2007-08	12. 12 Memphis, 2007-08
26 UMass, 1995-96	12 Memphis, 2002-03
5. 25 Memphis, 2006-07	12 UMass, 1992-93
6. 24 Kentucky, 2011-12	15. 11 Memphis, 2003-04
7. 19 Kentucky, 2009-10	16. 10 Memphis, 2001-02
8. 16 UMass, 1994-95	10 UMass, 1993-94
9. 15 Memphis, 2005-06	10 Kentucky, 2010-11

Calipari Knows Defense

John Calipari's 2014-15 Kentucky Wildcat team was heralded as one of the best defensive teams ever. However, defense has always been a staple of Calipari-coached teams. Dating back to complete NCAA records beginning in 2001-02, Calipari's teams have been among national leaders in several critical defensive categories.

Year	FG % Def.	Rebound Margin	Scoring Margin	Blocks
2001-02 (UM)	13th (39.5)	11th (+6.6)	15th (+11.2)	54th (4.4)
2002-03 (UM)	28th (40.6)	44th (+4.1)	32nd (+8.0)	26th (5.1)
2003-04 (UM)	34th (40.5)	58th (+3.4)	48th (+7.1)	20th (5.0)
2004-05 (UM)	4th (38.4)	75th (+2.9)	62nd (+5.9)	13th (5.4)
2005-06 (UM)	2nd (38.0)	9th (+6.7)	5th (+14.6)	8th (6.4)
2006-07 (UM)	12th (39.0)	28th (+5.3)	5th (+5.8)	12th (5.9)
2007-08 (UM)	12th (39.1)	16th (+6.2)	2nd (+18.0)	8th (6.1)
2008-09 (UM)	1st (37.1)	19th (+6.1)	2nd (+16.3)	7th (6.0)
2009-10 (UK)	3rd (37.8)	4th (+8.1)	6th (+14.3)	4th (7.2)
2010-11 (UK)	15th (39.4)	60th (+3.6)	13th (+11.4)	3rd (6.3)
2011-12 (UK)	1st (37.4)	12th (+6.8)	1st (+16.8)	1st (8.6)
2012-13 (UK)	30th (39.2)	48th (+4.3)	48th (+8.2)	3rd (6.6)
2013-14 (UK)	59th (41.1)	2nd (+9.4)	43rd (+8.2)	13th (5.9)
2014-15 (UK)	1st (35.4)	15th (+6.8)	1st (+20.1)	2nd (6.9)
2015-16 (UK)	24th (39.7)	39th (+5.2)	17th (+11.4)	6th (5.8)
2016-17 (UK)	98th (42.4)	39th (+4.7)	9th (+13.4)	15th (5.3)
2017-18 (UK)	59th (40.8)	68th (+4.4)	94th (+7.7)	23rd (5.4)

rankings through Jan. 16

Former Players' NBA Awards							
NBA Player of the Yea	ar	John Wall (3rd)	2017	Tyreke Evans (1st)	2010	John Wall	2016
Derrick Rose	2011	D. Cousins (2nd)	2016	Derrick Rose (1st)	2010	DeMarcus Cousins	2015
		Anthony Davis (1st)	2015	Marcus Camby (1st)	1997	Anthony Davis	2015
NBA Rookie of the Ye	ar	D.Cousins (2nd)	2015			John Wall	2015
Karl-Anthony Towns	2016	Derrick Rose (1st)	2012	All-NBA Defensive Tea	am	Anthony Davis	2014
Tyreke Evans	2010	Derrick Rose (1st)	2011	Anthony Davis (2nd)	2017	John Wall	2014
Derrick Rose	2009			Anthony Davis (2nd)	2015	Derrick Rose	2012
		All-NBA Rookie Team		John Wall (2nd)	2015	Derrick Rose	2011
NBA Defensive Player	of	Jamal Murray (2nd)	2017	Marcus Camby (1st)	2008	Derrick Rose	2010
the Year		K.Towns (1st)	2016	Marcus Camby (1st)	2007		
Marcus Camby	2007	Devin Booker (1st)	2016	Marcus Camby (2nd)	2006	NBA All-Star Game N	ΛVP
		W.Cauley-Stein (2nd)	2016	Marcus Camby (2nd)	2005	Anthony Davis	2017
NBA Cares Communit	y Assist	Nerlens Noel (1st)	2015				
Award		Anthony Davis (1st)	2013	NBA All-Star Team		NBA Rising Stars Cha	llenge
DeMarcus Cousins	2017	M. Kidd-Gilchrist (2nd)	2013	D. Cousins	2017	MVP	
John Wall	2016	Brandon Knight (1st)	2012	Anthony Davis	2017	Jamal Murray	2017
		D. Cousins (1st)	2011	John Wall	2017	John Wall	2011
All-NBA Team		John Wall (1st)	2011	DeMarcus Cousins	2016	Tyreke Evans	2010
Anthony Davis (1st)	2017	Eric Bledsoe (2nd)	2011	Anthony Davis	2016		

Recruiting Trail

The Wildcats have signed more top-25 players under John Calipari's leadership than any other school. Nearly a quarter of all Rivals' top-10 prospects nationally over the past nine classes have signed with Coach Cal and the Cats.

nine classes have signed with Coach Cal and the Cats.					
PLAYER (YEAR)	ESPN	RIVALS	247	MCD	JB
Tyler Herro ('18)	27	38	40		
Keldon Johnson ('18)	7	18	11	Y	
Immanuel Quickley ('18)	12 66	10 82	13 90	Υ	
Jemarl Baker ('17) Hamidou Diallo ('17)	11~	10~	11		
Shai Gilgeous-Alexander ('17)	35	34	20		
Quade Green ('17)	24	22	33	Υ	Υ
Kevin Knox ('17)	10	10	18	Υ	Υ
Nick Richards ('17)	17	17	15	Υ	Υ
Jarred Vanderbilt ('17)	19	14	12	Υ	Υ
PJ Washington ('17)	12 5	15 7	9 12	Y Y	Y Y
Bam Adebayo ('16) Brad Calipari ('16)	NR	/ NR	NR	ī	ĭ
De'Aaron Fox ('16)	6	6	6	Υ	Υ
Wenyen Gabriel ('16)	14	13	14	-	Y
Sacha Killeya-Jones ('16)	24	24	25	Υ	
Malik Monk ('16)	9	9	10	Υ	Υ
Tai Wynyard ('16)	NR	NR	NR	.,	.,
Isaiah Briscoe ('15)	13	10	16	Υ	Y
Jonny David ('15) Isaac Humphries ('15)	NR@ 49	NR@ NR^	NR@ 62		
Skal Labissiere ('15)	2	1	2		Υ
Charles Matthews ('15)	42	48	74		Ý
Jamal Murray ('15)	NA^	9	10		
Dillon Pulliam ('15)	NA#	NA#	NA#		
Devin Booker ('14)	18	29	22	Υ	Υ
Trey Lyles ('14)	6	13	17	Υ	Y
Karl-Anthony Towns ('14) Tyler Ulis ('14)	9 25	5 21	2 20	Y Y	Y Y
EJ Floreal (13)	NR@	NR@		ĭ	ĭ
Aaron Harrison ('13)	9	7	5	Υ	Υ
Andrew Harrison ('13)	5	5	3	Υ	Υ
Dominique Hawkins ('13)	NR	NR	151		
Dakari Johnson ('13)	7	9	8	Υ	Υ
Marcus Lee ('13)	25	19	14	Y	Y
Julius Randle ('13) Derek Willis ('13)	3 NR	2 115	2 58	Υ	Υ
James Young ('13)	8	113	10	Υ	Υ
Archie Goodwin ('12)	15	14	18	Υ	Υ
Willie Cauley-Stein (12)	40	40	47		
Tod Lanter ('12)	NA#@		NA#@		
Julius Mays ('12)	NA#	NA#	NA#		.,
Nerlens Noel ('12)	1 13	2 8	1 7	Υ	Y Y
Alex Poythress ('12) Twany Beckham ('11)	NA#	o NA#	/ NA#	ī	ĭ
Anthony Davis ('11)	1	2	1	Υ	Υ
Ryan Harrow ('11)	NA#	NA#	NA#	-	
M. Kidd-Gilchrist ('11)	4	3	2	Υ	Υ
Sam Malone ('11)	NR@	_	NR@		
Brian Long ('11)	NR@	NR@	NR@	.,	
Marquis Teague ('11)	8 19	5 22	6 21	Y Y	Y Y
Kyle Wiltjer ('11) Terrence Jones ('10)	9	13	8*	Ϋ́	Ϋ́
Enes Kanter ('10)	25	3	3*	•	
Brandon Knight ('10)	4	6	6*	Υ	Υ
Doron Lamb ('10)	29	21	28*	Υ	Υ
Jarrod Polson ('10)	NR@	NR@	NR*@)	
Stacey Poole, Jr. ('10)	51	33	67*		
Eloy Vargas ('10)	NA# NR	NA# 23	NA*# 37*		
Eric Bledsoe ('09) DeMarcus Cousins ('09)	4	2	3*	Υ	Υ
Darnell Dodson ('09)	NA#	NA#	NA*#		'
Jon Hood ('09)	92	40	46*		
Daniel Orton ('09)	13	22	17*		Υ
John Wall ('09)	5	1	2*		Υ
Top-10 Players	21	23 2	21		
Top-25 Players	38		39		
Top-50 Players	44	47	15		
McDonald's All-Americans	ans			32	

^{*} Scout.com ranking | ~ final ranking in the 2017 class before early enrollment | ^ reclassified after final rankings were released | # transfer | @ joined team as walk-on



Jordan Brand Classic All-Americans

A "players-first" coach with a penchant for helping people reach their dreams, John Calipari, a Naismith Memorial Basketball Hall of Famer, has guided six teams to the Final Four, led one to a national championship and helped 42 players get selected in the NBA Draft during his 25-year college coaching career.

Calipari guided Kentucky to its eighth national championship and his first national title in 2012. In becoming only the second coach in NCAA history to lead three different schools to the Final Four, he has racked up more than 600 victories, 18 NCAA Tournament appearances, six Final Fours and numerous national coach of the year honors.

In 2015, Coach Cal led college basketball's first ever 38-0 team, and became one of just three coaches to make four Final Fours in a five-year span. At the end of the season, Calipari became the 96th coach to join the Naismith Memorial Basketball Hall of Fame.

While building a program out of obscurity at Massachusetts, laying the foundation at Memphis and restoring luster at the sport's greatest program at Kentucky, he has totaled the second-most wins in NCAA history in the first 20 years of a college coaching career.

Quite honestly, though, Calipari's on-court success overshadows a much more significant picture. In his goal to lead a players-first program, he has helped 42 players realize their dreams and guide them to NBA Draft selections, including a record five first-round draft picks in 2010. Two years later, six Wildcats heard their names called at the 2012 draft, the most in the two-round draft era. UK, with Calipari's help, would tie those six picks again in 2015, including a record-tying four lottery selections. His four No. 1 overall picks are twice as many as any other coach, and he's had 31 players drafted during his first eight years at Kentucky, including 24 first-round picks.

Calipari's players have entered the league NBA-ready. He's coached an MVP, four All-NBA players, three Rookie of the Year winners, and 10 players from Calipari's first six teams at Kentucky have made the NBA All-Rookie teams.

Much like he did at UMass, where his players graduated at nearly 80 percent, Calipari has stressed academics. Fifteen of his last 18 seniors at Memphis earned their bachelor's degrees, and all 17 players at UK who were eligible to graduate by the end of their senior years walked away with a diploma in hand, including three players who earned their degree in just three years. Calipari's teams routinely have posted a combined team grade-point averages of 3.0 or better.

His foundation, The Calipari Foundation, has raised millions of dollars to help the lives of those in need in the Commonwealth and across the country. In 2010, he used a telethon to raise more than \$1 million for victims of the devastating earthquake in Haiti. He organized another one in 2012 for victims of Superstorm Sandy and another one in 2017 for victims of Hurricane Harvey.

In 2013, Calipari came up with the idea of hosting an annual alumni weekend around his basketball fantasy experience with the intent to raise money for charity. After generating \$350,000 for selected organizations and charities during the inaugural game, the weekend (the game and the fantasy experience) has generated more than \$1 million for charity every year since, including in 2014 without the funds from an alumni game and 2016 with a celebrity softball game in place of the traditional basketball game.

In 2017, Coach Cal was named the head coach of the 2017 USA Basketball Men's U19 World Cup Team, which finished third at the 2017 FIBA U19 World Cup in Cairo.

Author of five books, including the New York Times Best Seller "Players First: Coaching from the Inside Out," Calipari is a master of communication and maximizing talent. He lives by the motto that "it's never a matter of how far you have fallen, but instead it's about how high you bounce back."



BIOGRAPHICAL INFORMATION

Date of Birth: Feb. 10, 1959 | Wife: Ellen

Children: Erin, Megan, Brad

Education

Clarion State (1982)

Head Coaching Experience

University of Massachusetts (1989-96) New Jersey Nets (NBA) (1997-99) University of Memphis (2001-09) University of Kentucky (2010-present)

COACHING AWARDS

- 2015 Naismith Memorial Basketball Hall of Fame Inductee
- 2015 AP National Coach of the Year
- 2015 Naismith National Coach of the Year
- 2015 NABC National Coach of the Year
- 2015 The Sporting News National Coach of the Year
- 2015 Adolph Rupp National Coach of the Year
- 2015 SEC Coach of the Year (AP/Coaches)
- 2015 USBWA District IV Coach of the Year
- 2012 Nell & John Wooden Coach of the Year Leadership Award
- 2012 Naismith National Coach of the Year Finalist
- 2012 SEC Coach of the Year (AP/Coaches)
- 2010 Adolph Rupp National Coach of the Year
- 2010 Naismith National Coach of the Year Finalist
- 2010 SEC Coach of the Year (AP)
- 2010 Sporting News SEC Coach of the Year
- 2010 Yahoo! Sports SEC Coach of the Year
- 2010 USBWA District IV Coach of the Year
- 2009 NABC National Co-Coach of the Year
- 2009 Sports Illustrated National Coach of the Year
- 2009 Phelan National Coach of the Year
- 2009 Phelan National Coach of the fea
- 2009 Iba National Coach of the Year Finalist
 2009 C-USA Coach of the Year
- 2008 Naismith National Coach of the Year
- 2008 C-USA Coach of the Year
- 2008 Iba National Coach of the Year Finalist
- 2008 Phelan National Coach of the Year Finalist
- 2007 Phelan National Coach of the Year Finalist
- 2007 USBWA District IV Coach of the Year
- 2007 Basketball Times South Region Coach of the Year
- 2006 C-USA Coach of the Year
- 2004 NABC District 7 Coach of the Year
- 1996 Naismith National Coach of the Year
- 1996 NABC National Coach of the Year
- 1996 The Sporting News National Coach of the Year
- 1996 Atlantic 10 Coach of the Year
- 1995 Naismith National Coach of the Year Finalist
- 1994 Naismith National Coach of the Year Finalist
- 1994 Atlantic 10 Coach of the Year
- 1993 USBWA District I Coach of the Year
- 1993 Atlantic 10 Coach of the Year
- 1992 Eastern Basketball Coach of the Year



NCAA DIVISION I ACTIVE WINNINGEST COACHES

(On-Court By Percentage - Min. 10 yrs. at Division I level)

NO.	COACH/TEAM	YRS.	PCT.
1.	Mark Few/Gonzaga	18	.817
2.	Roy Williams/UNC	29	.791
3.	John Calipari/Kentucky	25	.782
4.	Mike Krzyzewski/Duke	42	.764
5.	Bill Self/Kansas	24	.763

*numbers going into the 2017-18 season

SINCE 2005-06 ...

Since the 2005-06 season, John Calipari's on-court record ranks him as the winningest coach. Totals through Jan. 16, 2018.

	СОАСН	RECORD
1.	John Calipari	400-71
2.	Bill Self	384-74
3.	Mike Krzyzewski	366-86
4.	Roy Williams	361-104
5.	Mark Few	360-79

MISCELLANEOUS ON-COURT RECORDS

Overall On-Court Record:	708-197 (.782)
March/April Record:	152-42 (.784)
NCAA Record:	51-17 (.750)
Record in Conference Games:	323-95 (.773)
Record in Conference Tournament	:53-12 (.815)

- · Calipari owns the most single-season wins with 38, tying his own record (Memphis in '08 and UK in '12) in 2016 with
- Calipari is one of two coaches (Roy Williams) in NCAA Division I history to have 400 or more wins in the first 16 years as a head coach. Calipari had 416 wins in his first 16 years
- Calipari is the winningest coach in NCAA Division I history for a five-year span with 173 victories (2008-12)
- Calipari is the first coach in NCAA Division I history to record five straight on-court 30-win seasons. Memphis hit the 30-win plateau from 2006-09
- Calipari is one of only two coaches (Rick Pitino) to lead three different schools to a Final Four
- Calipari is one of only three coaches (John Wooden, Mike Kzryzewski) to go to four Final Fours in five seasons
- Calipari started with a 54-0 record in Rupp Arena as head coach of the Wildcats
- Calipari has 31 players that have been chosen in the NBA
- Draft (24 first-round picks) over the last eight seasons Calipari has more wins (327) in a 10-year period (2006-15)
- than any other coach in college basketball history Calinari is the second-fastest Division I men's baskethall
- coach to reach 200 victories at a single school, behind only LIU-Brooklyn's Claire Bee
- Calipari's 29 combined regular season and tournament league titles trail only Mark Few of Gonzaga for the most among active coaches
- Calipari became the fourth-fastest coach to 700 on-court wins, behind only Adolph Rupp, Jerry Tarkanian and Roy Williams

CAL IN CONFERENCE

	CONFERENCE	Tournament	Conference
SEC COACHES	CHAMPIONSHIPS	Championships	Coach of the Year
Avery Johnson, Alabama	0	0	0
Mike Anderson, Arkansas	1	1	1
Bruce Pearl, Auburn	7	2	7
Michael White, Florida	3	0	3
Mark Fox, Georgia	4	0	3
John Calipari, Kentucky	15	14	9
Will Wade, LSU	0	0	1
Cuonzo Martin, Missouri	1	0	1
Andy Kennedy, Ole Miss	0	1	2
Ben Howland, Mississippi State	7	5	3
Frank Martin, South Carolina	0	0	1
Rick Barnes, Tennessee	3	1	5
Billy Kennedy, Texas A&M	5	2	4
Bryce Drew, Vanderbilt	4	2	3
TOTALS	50	28	43

CALIPARI VS. ALL OPPONENTS

Alabama 13-3
Albany 1-0
Arizona 1-1
Arizona State 2-1
Arkansas 10-6
Arkansas-Little Rock 3-0
Arkansas-Pine Bluff 1-0
Arkansas State 4-0
Auburn 9-1
Austin Peay 6-1
Baylor 1-2
Belmont 2-0
Boise State1-0
Boston 7-1
Boston College 2-0
Bradley 1-0
Bucknell 1-0
Buffalo 2-0
BYU 1-0
Cal State Northridge 1-0
Canisius 1-0
Central Conn. St 2-0
Charlotte 2-3
Chattanooga 2-0
Christian Brothers 2-0
Cleveland State 4-0
Coastal Carolina 1-0
Colorado 1-1
Colorado State 0-1
Columbia 1-0
Connecticut 2-5
Coppin State 1-0
Cornell 1-0
Dartmouth 1-0
Dayton1-0
DePaul 4-2
Detroit 1-0
Drexel 2-0
Duke 1-2
Duquesne 12-4
East Carolina 7-0
East Tennessee State 4-0
Eastern Kentucky 3-0
Eastern Michigan 2-0
Fairfield 1-0
Florida 15-6
Florida State 1-1
Florida Tech 0-1
Fordham 5-0
Fort Wayne 1-0
Furman 1-0
ruiiiiaii 1-0

George Mason 1-0	Montana State 1-0
George Washington 8-9	Morehead State 2-0
Georgetown 2-1	Murray State 1-0
Georgia 15-2	Nevada 1-0
Georgia Tech 1-1	New Hampshire5-0
Gonzaga 4-0	New Mexico 1-0
Grand Canyon 1-0	New Orleans 1-0
Hampton 1-0	NJIT 1-0
Hartford2-0	North Carolina 6-3
Harvard 2-0	North Carolina State 1-0
Hofstra 1-0	North Texas 1-0
Holy Cross 4-1	Northeastern 3-1
Houston16-3	Northern Kentucky 2-0
Howard 1-0	Northwestern State 1-0
Illinois 1-1	Notre Dame 2-1
Illinois State 1-0	Oakland 1-0
Indiana 3-2	Ohio State 1-2
lowa 0-1	Oklahoma 5-1
Iowa State2-0	Oklahoma State 0-2
Jackson State 2-0	Old Dominion 2-0
Kansas 3-6	Ole Miss 13-4
Kansas State 2-0	Oral Roberts 1-0
Keene State 1-0	Oregon State 1-0
	Pennsylvania 3-0
Kentucky2-4	Penn State 4-4
La Salle	
Lafayette (Pa.) 1-0	Pepperdine 1-0
Lamar 4-0	Pittsburgh 2-1
LIU-Brooklyn1-0	Portland 3-0
Lipscomb 1-0	Princeton 2-0
Long Beach State 1-0	Providence 3-1
Louisiana Tech 1-1	Purdue 2-1
Louisville 15-7	Radford1-0
Loyola 1-0	Rhode Island 16-2
Lowell 2-1	Rice 4-0
LSU 11-2	Richmond 1-0
Manhattan 2-0	Rider 1-0
Marist 2-0	Robert Morris 1-1
Marquette 3-1	Rutgers 11-4
Marshall 6-0	Saint Louis 4-3
Maryland 5-3	Sam Houston State 1-0
Massachusetts1-0	Samford 3-0
Memphis 1-0	Santa Clara 1-0
Miami (Fla.) 0-1	Savannah State 1-0
Miami (Ohio) 2-0	Seton Hall 1-0
Michigan1-0	Siena4-0
Michigan State 2-1	SMU7-0
Middle Tennessee 3-0	South Carolina 13-3
Milwaukee 1-0	South Connecticut 1-0
Mississippi State 11-0	S. Louisiana 3-0
Mississippi Valley St 1-0	Southern Cal 2-0
Missouri 7-2	
	Southern Miss 15-4
Monmouth 1-0	Southwest Texas St 1-0

3	
Montana State 1-0	
Morehead State 2-0	
Murray State 1-0	
Nevada 1-0	
New Hampshire 5-0	
New Mexico 1-0	
New Orleans 1-0	
NJIT 1-0	
North Carolina 6-3	
North Carolina State 1-0	
North Texas 1-0	
Northeastern 3-1	
Northern Kentucky 2-0	
Northwestern State 1-0	
Notre Dame 2-1	
Oakland 1-0	
Ohio State 1-2	
Oklahoma 5-1	
Oklahoma State 0-2	
Old Dominion 2-0	
Ole Miss 13-4	
Oral Roberts 1-0	
Oregon State 1-0	
Pennsylvania 3-0	
Penn State 4-4	
Pepperdine 1-0	
Pittsburgh 2-1	
Portland 3-0	
Princeton 2-0	
Providence 3-1	
Purdue 2-1	
Radford1-0	
Rhode Island 16-2	
Rice 4-0	
Richmond 1-0	
Rider 1-0	
Robert Morris 1-1	
Rutgers 11-4	
Saint Louis 4-3 Sam Houston State 1-0	
Samford 3-0	
Santa Clara 1-0 Savannah State 1-0	
Savannah State 1-0 Seton Hall 1-0	
Siena 4-0	
SMU 7-0	
South Carolina 13-3	
South Connecticut 1-0	
S. Louisiana 3-0	
Southern Cal 2-0	
Southern Miss 15-4	
Southwest Texas St 1-0	

t. Bonaventure 1	7-1
t. John's	1-0
t. Joseph's 1	5-5
t. Mary's	1-0
t. Peter's	1-0
tanford	3-2
tephen F. Austin	1-0
tony Brook	1-0
yracuse	3-2
CU	7-1
emple 13	-11
ennessee1	
ennessee Tech	1-0
exas	2-2
exas A&M	8-2
owson State	1-0
roy	1-0
	6-0
ulsa 1	
JAB 1	
JCF	5-0
JCLA	4-4
JNC Asheville	2-0
INC Greensboro	1-0
INC Wilmington	1-0
IIC	
	1-0
	1-0 0-1
JSF 1	0-1
JSF 1 Jtah	0-1 1-1
JSF 1 Jtah Jtah Valley	.0-1 1-1 1-0
ISF	0-1 1-1 1-0 5-0
ISF	.0-1 1-1 1-0 5-0 3-0
ISF	0-1 1-1 1-0 5-0 3-0 5-0
ISF	0-1 1-1 1-0 5-0 3-0 5-0 1-0
SF	0-1 1-1 1-0 5-0 3-0 5-0 1-0
SF	0-1 1-1 1-0 5-0 3-0 5-0 1-0 4-4 3-0
SF	0-1 1-1 1-0 5-0 3-0 5-0 1-0 4-4 3-0 2-0
SF	0-1 1-1 1-0 5-0 3-0 5-0 1-0 4-4 3-0 2-0
SF	0-1 1-1 1-0 5-0 3-0 5-0 1-0 4-4 3-0 2-0 0-1 3-0
SF	0-1 1-1 1-0 5-0 3-0 5-0 1-0 4-4 3-0 2-0 0-1 3-0 2-1
SF	0-1 1-1 1-0 5-0 3-0 5-0 1-0 4-4 3-0 2-0 0-1 3-0 2-1 1-0
SF	0-1 1-1 1-0 5-0 3-0 5-0 1-0 4-4 3-0 2-0 0-1 3-0 2-1 1-0 2-7
SF	0-1 1-1 1-0 5-0 3-0 5-0 1-0 4-4 3-0 2-0 0-1 3-0 2-1 1-0 2-7 2-0
SF	0-1 1-1 1-0 5-0 3-0 5-0 1-0 4-4 3-0 2-0 0-1 3-0 2-1 1-0 2-7 2-0 2-0
SF	0-1 1-1 5-0 3-0 5-0 1-0 4-4 3-0 2-0 0-1 3-0 2-1 1-0 2-7 2-0 2-0 2-0
ISF	0-1 1-1 5-0 3-0 5-0 1-0 4-4 3-0 2-0 0-1 3-0 2-1 1-0 2-7 2-0 2-0 2-0 1-1
ISF 1 Itah	0-1 1-1 1-0 5-0 3-0 5-0 1-0 4-4 3-0 2-0 0-1 3-0 2-1 1-0 2-0 2-0 2-0 1-1
ISF	0-1 1-1 1-0 5-0 3-0 5-0 1-0 4-4 3-0 2-0 0-1 3-0 2-1 1-0 2-0 2-0 1-1 1-0
ISF	0-1 1-1 1-0 5-0 3-0 5-0 1-0 4-4 3-0 2-0 0-1 3-0 2-1 1-0 2-0 2-1 1-0 2-0 1-1 1-0 1-0 2-2
SF	0-1 1-1 1-0 5-0 3-0 5-0 1-0 4-4 3-0 2-0 0-1 3-0 2-1 1-0 2-0 2-0 1-1 1-0



INDIVIDUAL GAME RECORDS CAL ERA

	NDIVIDU	JAL (
MOST Pts.	POINTS Player vs. Opponent	Date
47	Player vs. Opponent Malik Monk vs. North Carolina	Date 12-17-16
39 37	De'Aaron Fox vs. UCLA Malik Monk vs. GEORGIA	3-24-17 1-31-17
35	Jamal Murray vs. FLORIDA	2-6-16
35 34	Terrence Jones vs. AUBURN Malik Monk at Ole Miss	1-11-11 12-29-16
33	Malik Monk vs. FLORIDA	2-25-17
33 33	Jamal Murray at Vanderbilt Jamal Murray vs. Ohio State	2-27-16 12-19-15
32 30	Doron Lamb vs. WINTHROP Tyler Ulis vs. Texas A&M	12-22-10 3-13-16
30	Brandon Knight vs. West Virginia	3-19-11
29 29	Julius Randle vs. BELMONT Terrence Jones vs. Oklahoma	12-21-13 11-22-10
29	Eric Bledsoe vs. East Tennessee St.	3-18-10
28 28	De'Aaron Fox vs. Alabama Aaron Harrison vs. ROBERT MORRIS	3-11-17 11-17-13
28	Archie Goodwin vs. MOREHEAD ST.	11-21-12
28	Anthony Davis vs. VANDERBILT	2-25-12
	7, Malik Monk vs. GEORGIA, 1-31-17	
	eason: 39, De'Aaron Fox vs. UCLA, 3-24-17 ourney: 30, Tyler Ulis vs. Texas A&M, 3-13-	16
NCAA	Tourney: 39, De'Aaron Fox vs. UCLA, 3-24	-17
	Arena: 37, Malik Monk vs. GEORGIA, 1-31 • Road: 34, Malik Monk at Ole Miss, 12-29	
Neutra	al: 47, Malik Monk vs. North Carolina, 12- bad: 34, Malik Monk at Ole Miss, 12-29-16	17-16
Ranke	d Opp.: 47, Malik Monk vs. North Carolina	a, 12-17-16
Freshr	man: 47, Malik Monk vs. North Carolina, 1 more: 30, Tyler Ulis vs. Texas A&M, 3-13-:	2-17-16
Junior	: 25, Derek Willis vs. TENNESSEE, 2-18-16	10
Senior	: 25, Alex Poythress at Alabama, 1-19-16 er: 25, Terrence Jones vs. ETSU, 11-12-10	
SÉC O	pener: 34, Malik Monk at Ole Mis, 12-29-1	
**In so	ome cases, the most recent occurrence is I	isted
	POINTS IN AN SEC GAME	
Pts. 37	Player vs. Opponent Malik Monk vs. GEORGIA	<u>Date</u> 1-31-17
35	Jamal Murray vs. FLORIDA	2-6-16
35 34	Terrence Jones vs. AUBURN Malik Monk at Ole Miss	1-11-11 12-29-16
33	Malik Monk vs. FLORIDA	2-25-17
33 28	Jamal Murray at Vanderbilt Jamal Murray vs. TENNESSEE	2-27-16 2-18-16
28	Anthony Davis vs. VANDERBILT	2-25-12
27 27	Malik Monk vs. VANDERBILT Malik Monk vs. SOUTH CAROLINA	2-28-17 1-21-17
27 27	De'Aaron Fox vs. ARKANSAS Tyler Ulis at South Carolina	1-7-17 2-13-16
27	Terrence Jones at LSU	1-28-12
27 27	Anthony Davis vs. ARKANSAS DeMarcus Cousins at South Carolina	1-17-12 1-26-10
26	Malik Monk vs. TEXAS A&M	1-3-17
26 26	Jamal Murray at South Carolina Aaron Harrison vs. OLE MISS	2-13-16 1-6-15
26	Andrew Harrison vs. TENNESSEE	1-18-14
26 26	James Young vs. MISSISSIPPI ST. Kyle Wiltjer at Ole Miss	1-8-14 1-29-13
26	Brandon Knight at Arkansas	2-23-11
	POINTS IN A HALF	
Pts. 30	Player vs. Opponent Malik Monk ² vs. FLORIDA	<u>Date</u> 2-25-17
27	Malik Monk ¹ vs. North Carolina	12-17-16
27 24	Jamal Murray ² vs. Ohio State De'Aaron Fox ² vs. UCLA	12-19-15 3-24-17
24	Malik Monk ¹ at Ole Miss	12-29-16
23 23	Malik Monk ² vs. GEORGIA Julius Randle ² vs. Michigan St.	1-31-17 11-12-13
22 22	Terrence Jones ² vs. AUBURN Eric Bledsoe ² vs. MOREHEAD ST.	1-11-11 11-13-09
22	1 - First Half; 2 - Second Half	11-13-09
MOST	POINTS OFF THE BENCH	
Pts.	Player vs. Opponent	Date
35 32	Terrence Jones vs. AUBURN Doron Lamb vs. WINTHROP	1-11-11 12-22-10
27	Malik Monk vs. VANDERBILT	2-28-17
26 24	Kyle Wiltjer at Ole Miss Shai Gilgeous-Alexander vs. LOUISVILLE	1-29-13 12-29-17
24	Kyle Wiltjer vs. LOYOLA	12-22-11
24 23	Doron Lamb at North Carolina Kyle Wiltjer vs. LIPSCOMB	12-4-10 12-15-12
21	Shai Gilgeous-Alexander vs. GEORGIA	12-31-17
20 20	Doron Lamb at Ole Miss Doron Lamb vs. ETSU	2-1-11 11-12-10
MOST	3-POINTERS MADE	
3's	Player vs. Opponent	Date
8	Malik Monk vs. North Carolina Jamal Murray vs. FLORIDA	12-17-16 2-6-16
8	Eric Bledsoe vs. ETSU	3-18-10
MOST	FREE THROWS	
FTs 14	Player vs. Opponent	Date 1-21-16
14	Tyler Ulis at Arkansas	1-21-16

De'Aaron Fox vs. UCLA Julius Randle at Ole Miss

Julius Randle vs. BELMONT

12	Shai Gilgeous-Alexander vs. GEORGIA	12-31-17
12	Tyler Ulis at Tennessee	2-2-16
12	Dakari Johnson vs. UT ARLINGTON	11-25-14
12	Archie Goodwin at Ole Miss	1-29-13
12	Archie Goodwin vs. MOREHEAD ST.	11-21-12
12	Anthony Davis vs. LOUISVILLE	12-31-11
MOST	REBOUNDS	
Rebs	Player vs. Opponent	Date
19	Michael Kidd-Gilchrist vs. LOUISVILLE	12-31-11
18	Bam Adebayo vs. Northern Kentucky	3-17-17
18	Anthony Davis vs. CHATTANOOGA	12-17-11
18	DeMarcus Cousins vs. LOUISVILLE	1-2-10
18	Patrick Patterson vs. RIDER	11-21-09
18	DeMarcus Cousins vs. SAM HOUSTON ST.	11-19-09
17	Terrence Jones vs. Notre Dame	12-8-10
17	Terrence Jones at Washington	11-23-10
16	Wenyen Gabriel vs. AUBURN	1-14-17
16	Julius Randle vs. LSU	3-14-14
16	Julius Randle vs. UNC ASHEVILLE	11-8-13
16	Nerlens Noel vs. BAYLOR	12-1-12
16	Anthony Davis vs. Kansas	4-2-12
16	Anthony Davis vs. LITTLE ROCK	1-3-12
15	Nick Richards vs. FORT WAYNE	11-22-17
15	Bam Adebayo vs. FLORIDA	2-25-17
15	Bam Adebayo at Missouri	2-21-17
15	Julius Randle vs. Kansas State	3-21-14
15	Julius Randle at South Carolina	3-1-14
15	Julius Randle vs. LSU	2-22-14
15	Julius Randle vs. CLEVELAND STATE	11-25-13
15	Julius Randle vs. R. MORRIS	11-17-13
15	Anthony Davis vs. ST. JOHN'S	12-1-11
15	Terrence Jones vs. UConn	4-2-11
15	DeMarcus Cousins vs. Tennessee	3-13-10
SEC: 16,	Wenyen Gabriel, vs. AUBURN, 1-14-17	

SEC: 16, Wenyen Gabriel, vs. AUBURN, 1-14-17
Postseason: 18, Bam Adebayo, vs. NKU, 3-17-17
SEC Tourney: 16, Julius Randle vs. LSU, 3-14-14
NCAA Tourney: 18, Bam Adebayo, vs. NKU, 3-17-17
Rupp Arena: 19, M. Kidd-Gilchrist vs. LOUISVILLE, 12-31-11
On the Road: 17, Terrence Jones at Wash., 11-23-10
SEC Road: 15, Bam Adebayo at Missouri, 2-21-17
Ranked Opp.: 19, M. Kidd-Gilchrist vs. LOUISVILLE, 12-31-11
Freshman: 19, M. Kidd-Gilchrist vs. LOUISVILLE, 12-31-11
Sophomore: 14, Isaiah Briscoe at Tennessee, 1-24-17
Junior: 18, Patrick Patterson vs. RIDER, 11-21-09
Senior: 14, Josh Harrellson at Arkansas, 2-23-11
Opener: 16, Julius Randle vs. UNC ASHEVILLE, 11-8-13
SEC Opener: 12, W. Cauley-Stein vs. OLE MISS, 1-6-15
**In some cases, the most recent occurrence is listed

MOST OFFENSIVE REBOUNDS Rebs Player vs. Opponent Date			
	Date		
	2-27-14		
DeMarcus Cousins vs. OLE MISS	2-2-10		
Patrick Patterson vs. RIDER	11-21-09		
Bam Adebayo vs. UT MARTIN	11-25-16		
Dakari Johnson vs. GRAND CANYON	11-14-14		
DeMarcus Cousins vs. VANDERBILT	1-30-10		
Patrick Patterson at Indiana	12-12-09		
DeMarcus Cousins vs. S. HOUSTON ST.	11-19-09		
	Player vs. Opponent Willie Cauley-Stein vs. ARKANSAS DeMarcus Cousins vs. OLE MISS Patrick Patterson vs. RIDER Bam Adebayo vs. UT MARTIN Dakari Johnson vs. GRAND CANYON DeMarcus Cousins vs. VANDERBILT Patrick Patterson at Indiana		

MOST DEFENSIVE REBOUNDS			
Rebs	Player vs. Opponent	Date	
15	Terrence Jones vs. Notre Dame	12-8-10	
14	DeMarcus Cousins vs. LOUISVILLE	1-2-10	
13	Anthony Davis vs. LSU	3-9-12	
13	Michael Kidd-Gilchrist vs. LOUISVILLE	12-31-11	
13	Anthony Davis vs. CHATTANOOGA	12-17-11	
13	Terrence Jones vs. Washington	11-23-10	
12	Bam Adebayo vs. Northern Kentucky	3-17-17	
12	Karl-Anthony Towns vs. GEORGIA	2-3-15	
12	Julius Randle vs. Kansas State	3-21-14	
12	Anthony Davis vs. Kansas	4-2-12	
12	Anthony Davis vs. Louisville	3-31-12	
12	Anthoný Davis vs. LITTLE ROCK	1-3-12	

MOST ASSISTS		
Assts.	Player vs. Opponent	Date
16	John Wall vs. HARTFORD	12-29-09
14	Tyler Ulis vs. LSU	3-5-16
14	John Wall vs. UNC Asheville	11-30-09
12	De'Aaron Fox vs. STEPHEN F. AUSTIN	11-11-16
12	Tyler Ulis at South Carolina	2-13-16
11	Isaiah Briscoe at Ole Miss	12-29-16
11	De'Aaron Fox vs. CLEVELAND ST.	11-23-16
11	Tyler Ulis at Florida	3-1-16
11	Tyler Ulis at Texas A&M	2-20-16
11	Tyler Ulis vs. FLORIDA	2-6-16
11	John Wall vs. East Tennessee State	3-18-10
11	John Wall vs. RIDER	11-21-09
CEC. 14	Tylor Illiana ISII 2 F 16	

SEC: 14, Tyler Ulis vs. LSU, 3-5-16
Postseason: 11, J. Wall vs. E. Tennessee State, 3-18-10
SEC Tourney: 9, Andrew Harrison vs. Georgia, 3-15-14
NCAA Tourney: 11, J. Wall vs. E. Tennessee St., 3-18-10
Rupp Arena: 16, John Wall vs. HARTFORD, 12-29-09
On the Road: 12, Tyler Ulis, at South Carolina, 2-13-16
SEC Road: 12, Tyler Ulis, at South Carolina, 2-13-16
Ranked Opp.: 12, Tyler Ulis, at South Carolina, 2-13-16
Freshman: 16, John Wall vs. HARTFORD, 12-29-09
Sophomore: 14, Tyler Ulis vs. LSU, 3-5-16
Junior: 9, DeAndre Liggins vs. WINTHROP, 12-22-10
Senior: 10, Julius Mays vs. LAFAYETTE, 11-16-12
Opener: 12, De'Aaron Fox vs. SFA, 11-11-16
SEC Opener: 11, Isaiah Briscoe at Ole Miss, 12-29-16

MOST POINTS-REBOUNDS-ASSISTS			
P-R-A	Player vs. Opponent	Date	
49 (47-0-2)	Malik Monk vs. UNC	12-17-16	
47 (27-17-3)	Terrence Jones vs. Notre Dame	12-8-10	
46 (39-3-4)	De'Aaron Fox vs. UCLA	3-24-17	
45 (29-13-3)	Terrence Jones vs. Oklahoma	11-22-10	
45 (27-18-0)	DeMarcus Cousins vs. S. HOUSTON	11-19-09	
44 (24-19-1)	Michael Kidd-Gilchrist vs. LOUISVIL	LE 12-31-11	
43 (33-9-2)	Jamal Murray at Vanderbilt	2-27-16	
43 (35-8-0)	Terrence Jones vs. AUBURN	1-11-11	
42 (33-4-5)	Malik Monk vs. FLORIDA	2-25-17	
42 (23-11-8)	Isaiah Briscoe vs. GEORGIA	1-31-17	
42 (35-6-1)	Jamal Murray vs. FLORIDA	2-6-16	
41 (25-15-1)	Nick Richards vs. FORT WAYNE	11-22-17	
41 (37-3-1)	Malik Monk vs. GEORGIA	1-31-17	
41 (34-6-1)	Malik Monk at Ole Miss	12-29-16	
41 (26-10-5)	James Young vs. MISSISSIPPI STATE	1-8-14	
41 (27-13-1)	Julius Randle vs. Michigan State	11-12-13	
41 (27-14-0)	Anthony Davis vs. ARKANSAS	1-17-12	

MOST MINUTES WITHOUT A TURNOVER			
Mins.	Player vs. Opponent	Date	
44	Darius Miller at Arkansas	2-23-11	
41	Aaron Harrison vs. LSU	2-22-14	
40	Tyler Ulis vs. Duke	11-17-15	
40	Aaron Harrison vs. OLE MISS	1-6-15	
40	Alex Poythress vs. MISSOURI	2-23-13	
39	Nerlens Noel vs. TEXAS A&M	1-12-13	
39	Ryan Harrow at Louisville	12-29-12	
39	Anthony Davis vs. ALABAMA	1-21-12	
39	M. Kidd-Gilchrist vs. LOUISVILLE	12-31-11	
38	Aaron Harrison at LSU	1-28-14	
38	Patrick Patterson vs. Mississippi State	3-14-10	

MOST BLOCKED SHOTS		
Blks.	Player vs. Opponent	Date
12	Nerlens Noel at Ole Miss	1-29-13
9	Willie Cauley-Stein vs. BOISE STATE	12-10-13
9	Willie Cauley-Stein vs. Providence	12-1-13
8	Nerlens Noel at Alabama	1-22-13
8	Anthony Davis at South Carolina	2-4-12
8	Anthony Davis vs. ST. JOHN'S	12-1-11
7	Karl-Anthony Towns vs. VANDERBILT	1-20-15
7	Willie Cauley-Stein vs. E. MICHIGAN	11-27-13
7	Willie Cauley-Stein vs. MISSOURI	2-23-13
7	Nerlens Noel at Auburn	1-19-13
7	Nerlens Noel vs. TEXAS A&M	1-12-13
7	Nerlens Noel vs. LIPSCOMB	12-15-12
7	Nerlens Noel vs. PORTLAND	12-8-12
7	Anthony Davis vs. Western Kentucky	3-15-12
7	Anthony Davis at Vanderbilt	2-11-12
7	Anthony Davis vs. TENNESSEE	1-31-12
7	Anthony Davis vs. ARKANSAS	1-17-12
7	Anthony Davis vs. SOUTH CAROLINA	1-7-12
7	Anthony Davis vs. Kansas	11-15-11

SEC: 12, Nerlens Noel at Ole Miss, 1-29-13
Postseason: 7, A. Davis vs. Western Kentucky, 3-15-12
SEC Tourney: 6, Anthony Davis vs. LSU, 3-11-12
NCAA Tourney: 7, A. Davis vs. Western Kent., 3-15-12
Rupp Arena: 9, W. Cauley-Stein vs. BOISE ST., 12-10-13
On the Road: 12, Nerlens Noel at Ole Miss, 1-29-13
SEC Road: 12, Nerlens Noel at Ole Miss, 1-29-13
Ranked Opp.: 12, Nerlens Noel at Ole Miss, 1-29-13
Freshman: 12, Nerlens Noel at Ole Miss, 1-29-13
Sophomore: 9, W. Cauley-Stein vs. BOISE ST., 12-10-13
Junior: 4, Willie Cauley-Stein vs. ARKANSAS, 2-28-15
Senior: 6, Josh Harrellson vs. PENN, 1-3-11
Opener: 5, Anthony Davis vs. MARIST, 11-11-11
SEC Opener: 7, A. Davis vs. SOUTH CAROLINA, 1-7-12
**In some cases, the most recent occurrence is listed

MOST STEALS

Player vs. Opponent	Date	
Tyler Ulis vs. OLE MISS	1-2-16	
Willie Cauley-Stein vs. GEORGIA	1-25-14	
Nerlens Noel vs. BAYLOR	12-1-12	
John Wall vs. UConn	12-9-09	
John Wall vs. UNC Asheville	11-30-09	
Malik Monk vs. UCLA	12-3-16	
Aaron Harrison vs. ARKANSAS	2-28-15	
Willie Cauley-Stein vs. Texas	12-5-14	
DeAndre Liggins vs. TENNESSEE	2-8-11	
Darius Miller at Portland	11-19-10	
	Tyler Ulis vs. ÖLE MISS Willie Cauley-Stein vs. GEORGIA Nerlens Noel vs. BAYLOR John Wall vs. UConn John Wall vs. UNC Asheville Malik Monk vs. UCLA Aaron Harrison vs. ARKANSAS Willie Cauley-Stein vs. Texas DeAndre Liggins vs. TENNESSEE	

SEC: 6, Tyler Ulis vs. OLE MISS, 1-2-16
Postseason: 5, John Wall vs. Mississippi State, 3-14-10
SEC Tourney: 5, John Wall vs. Mississippi State, 3-14-10
NCAA Tourney: 4, An. Harrison vs. W. Virginia, 3-26-15
Rupp Arena: 6, Tyler Ulis vs. OLE MISS, 1-2-16
On the Road: 5, Darius Miller at Portland, 11-19-10
SEC Road: 3, Fox/Monk at Ole Miss, 12-29-16
Ranked Opp.: 5, Malik Monk vs. UCLA, 12-3-16
Freshman: 6, Nerlens Noel vs. BAYLOR, 12-1-12
Sophomore: 6, Tyler Ulis vs. OLE MISS, 1-2-16
Junior: 5, Willie Cauley-Stein vs. TEXAS, 12-5-14
Senior: 4, Dominique Hawkins vs. Arkansas, 3-12-17
Opener: 4, Knox/Gilgeous-Alexander vs.UTAH VALLEY, 11-10-17
SEC Opener: 6, Tyler Ulis vs. OLE MISS, 1-2-16
**In some cases, the most recent occurrence is listed



3-24-17 2-18-14

12-21-13

TEAM GAME RECORDS CAL ERA

MOST	PO	INTS
Pts.(Scor	e)	Opp

Pts.(Score)	Орр.	Date
115 (115-69)	vs. Arizona State	11-28-16
111 (111-76)	UT MARTIN	11-25-16
110 (110-75)	AUBURN	2-21-15
108 (108-58)	MARIST	11-11-11
107 (107-73)	UIC	11-26-17
105 (105-76)	UT ARLINGTON	11-19-13
104 (104-75)	LIU BROOKLYN	11-23-12
104 (104-61)	HARTFORD	12-29-09
103 (103-100)	vs. North Carolina	12-17-16
102 (102-90)	vs. Indiana	3-23-12
102 (102-92)	SAM HOUSTON ST.	11-19-09

MOST POINTS IN A LOSS

Pts.(Score)	Орр.	Date
92 (97-92)	UCLA	12-3-16
85 (85-87)	at Arkansas	1-14-14
84 (90-84)	at Kansas	1-30-16
82 (87-82)	at LSU	1-28-14
80 (82-80)	at Tennessee	1-24-17
77 (79-77)	at Texas A&M	2-20-16
77 (87-77)	at UCLA	12-3-15
77 (77-82)	at North Carolina	12-14-13
77 (77-80)	at Louisville	12-19-12
76 (76-77)	at Arkansas	2-23-11

MOST POINTS IN A WIN OVER AP **RANKED TEAM**

Pts.(Score)	Орр.	Date	
103 (103-100)	vs. North Carolina	12-17-16	
102 (102-90)	vs. Indiana	3-23-12	
87 (87-74)	at Ole Miss	1-29-13	
86 (86-75)	vs. UCLA	3-24-17	
85 (85-69)	SOUTH CAROLINA	1-21-17	
85 (85-75)	OLE MISS	2-2-10	
85 (85-72)	VANDERBILT	1-30-10	
84 (84-67)	ARKANSAS	2-28-15	
84 (84-70)	NORTH CAROLINA	12-13-14	
82 (82-77)	vs. Texas A&M	3-13-16	
82 (82-70)	vs. Baylor	3-25-12	

MOST PTS. AT NEUTRAL SITE

Pts.(Score)	Opp.	Date
115 (115-69)	vs. Arizona State	11-28-16
103 (103-100)	vs. North Carolina	12-17-16
102 (102-90)	vs. Indiana	3-23-12
100 (100-71)	vs. ETSU	3-18-10
96 (96-73)	vs. Hofstra	12-11-16
94 (94-57)	vs. UNC Asheville	11-30-09
93 (93-76)	vs. Monmouth	12-9-17
93 (93-80)	vs. Georgia	3-12-16
91 (91-67)	vs. Auburn	3-14-15
90 (90-60)	vs. Wake Forest	3-20-10

MOST PTS. IN NCAA TOURNEY

Pts.(Score)	Opp.	Date
102 (102-90)	vs. Indiana	3-23-12
100 (100-71)	vs. ETSU	3-18-10
90 (90-60)	vs. Wake Forest	3-20-10
87 (87-71)	vs. Iowa State	3-17-12
86 (86-75)	vs. UCLA	3-24-17
85 (85-57)	vs. Stony Brook	3-17-16
82 (82-70)	vs. Baylor	3-25-12
81 (81-66)	vs. Western Kentud	cky3-15-12
79 (79-70)	vs. NKU	3-17-17
79 (79-56)	vs. Hampton	3-19-15

MOST PTS. IN SEC TOURNEY

Pts.(Score)	Орр.	Date
93 (93-80)	vs. Georgia	3-12-16
91 (91-67)	vs. Auburn	3-14-15
85 (85-59)	vs. Alabama	3-11-16
85 (85-67)	vs. LSU	3-14-14
82 (82-65)	vs. Arkansas	3-12-17
82 (82-77)	vs. Texas A&M	3-13-16
79 (79-74)	vs. Alabama	3-11-17
78 (78-63)	vs. Arkansas	3-15-15
75 (75-66)	vs. Ole Miss	3-11-11
75 (75-74)	vs. Miss. State	3-14-10

MOST PTS. IN RUPP ARENA WIN

Pts.(Score)	Орр.	Date
111 (111-76)	UT MARTIN	11-25-16
110 (110-75)	AUBURN	2-21-15
108 (108-58)	MARIST	11-11-11
107 (107-73)	UIC	11-26-17
105 (105-76)	UT ARLINGTON	11-19-13
104 (104-75)	LIU BROOKLYN	11-23-12

104 (104-61)	HARTFORD	12-29-09
102 (102-92)	SAM HOUSTON ST.	11-19-09
101 (101-70	CLEVELAND STATE	11-23-16
101 (101-49)	LAFAYETTE	11-16-12
101 (101-70)	ARKANSAS	1-23-10

MOST PTS. IN ROAD GAME WIN

П	Pts.(Score)	Opp.	Date
	99 (99-76)	at Ole Miss	12-29-16
	90 (90-73)	at Indiana	12-12-09
	89 (89-62)	at South Carolina	2-13-16
	89 (89-77)	at Florida	1-12-10
	88 (88-81)	at Mississippi St.	1-17-17
	88 (88-79)	at Florida	3-1-16
	87 (87-81)	at Vanderbilt	1-10-17
	87 (87-74)	at Ole Miss	1-29-13
	86 (86-52)	at South Carolina	2-4-12

MOST POINTS IN A HALF

WIGGI I GINTIS IN A HALI			
Pts.	Орр.	Date	
63 ²	UT ARLINGTON	11-19-13	
63 ²	MARIST	11-11-11	
60 ¹	at Ole Miss	12-29-16	
58 ¹	vs. Arizona State	11-28-16	
58 ²	UT MARTIN	11-25-16	
58 ²	AUBURN	2-21-15	
57 ²	vs. Arizona State	11-28-16	
57 ¹	ARKANSAS	1-23-10	
57 ¹	HARTFORD	12-29-09	
56 ²	ARKANSAS	1-7-17	
56 ¹	vs. North Carolina	12-17-16	
56 ¹	CLEVELAND STATE	11-23-16	
56 ¹	DREXEL	12-21-09	
1 - First Half: 2 - :	Second Half		

FEWE21	POINTS	
Pts.(Score)	Орр.	Date
48 (48-64)	vs. Vanderbilt	3-15-13
50 (50-64)	at Notre Dame	11-29-12
52 (52-69)	at Florida	2-12-13
54 (54-60)	vs. UConn	4-7-14
55 (55-48)	ALABAMA	3-4-14
55 (55-59)	at Alabama	1-22-13
55 (55-64)	BAYLOR	12-1-12
55 (55-56)	vs. UConn	4-2-11
56 (56-49)	vs. Kansas State	3-21-14
56 (56-46)	COLUMBIA	12-10-14

FEWEST POINTS IN A WIN

Pts.(Score)	Орр.	Date
55 (55-48)	ALABAMA	3-4-14
56 (56-49)	vs. Kansas State	3-21-14
56 (56-46)	COLUMBIA	12-10-14
57 (57-44)	at Georgia	1-24-12
58 (58-50)	at Louisville	12-27-14
58 (58-38)	PROVIDENCE	11-30-14
58 (58-43)	at South Carolina	1-24-14
58 (58-56)	at Vanderbilt	2-20-10
59 (59-57)	vs. Princeton	3-1-11
60 (60-58)	at Vanderbilt	1-10-13
60 (60-51)	vs. LSU	3-9-12

FEWEST PTS. AT NEUTRAL SITE

ILWEST I IS. AT NEOTICAL SITE			
Pts.(Score)	Орр.	Date	
48 (48-64)	vs. Vanderbilt	3-15-13	
54 (54-60)	vs. UConn	4-7-14	
55 (55-56)	vs. UConn	4-2-11	
56 (56-49)	vs. Kansas State	3-21-14	
59 (59-57)	vs. Princeton	3-17-11	
60 (60-61)	vs. Florida	3-16-14	
60 (60-51)	vs. LSU	3-9-12	
61 (61-65)	vs. Kansas	11-14-17	
62 (62-67)	vs. Baylor	12-6-13	
62 (62-60)	vs. Ohio State	3-25-11	
62 (62-45)	vs. Cornell	3-25-10	
62 (62-52)	vs. Old Dominion	11-20-11	

FEWEST POINTS IN NCAA

Pts.(Score)	Орр.	Date
54 (54-60)	vs. UConn	4-7-14
55 (55-56)	vs. UConn	4-2-11
56 (56-49)	vs. Kansas State	3-21-14
59 (59-57)	vs. Princeton	3-17-11
62 (62-60)	vs. Ohio State	3-25-11
62 (62-45)	vs. Cornell	3-25-10
64 (64-71)	vs. Wisconsin	4-4-15
64 (64-51)	vs. Cincinnati	3-21-15
65 (65-62)	vs. Wichita State	3-19-17
66 (66-73)	vs. West Virginia	3-27-10

FEWEST PTS. IN SEC TOURNEY

Pts.(Score)	Орр.	Date
48 (48-64)	vs. Vanderbilt	3-15-13
60 (60-61)	vs. Florida	3-16-14
60 (60-51)	vs. LSU	3-9-12
64 (64-49)	vs. Florida	3-13-15
64 (64-71)	vs. Vanderbilt	3-11-12
70 (70-58)	vs. Georgia	3-15-14
70 (70-54)	vs. Florida	3-13-11
71 (71-60)	vs. Georgia	3-10-17
72 (72-58)	vs. Alabama	3-12-11

FEWEST PTS. IN RUPP ARENA

Pts.(Score)	Орр.	Date
55 (55-64)	BAYLOR	12-1-12
56 (56-46)	COLUMBIA	12-10-14
58 (58-38)	PROVIDENCE	11-30-14
61 (61-57)	FLORIDA	3-9-13

FEWEST PTS. IN ROAD GAME

Pts.(Score)	Орр.	Date	
50 (50-64)	at Notre Dame	11-29-12	
52 (52-69)	at Florida	2-12-13	
55 (55-48)	at Alabama	3-4-14	
55 (55-59)	at Alabama	1-22-13	
57 (57-59)	at Robert Morris	3-19-13	
57 (57-44)	at Georgia	1-24-12	
58 (58-50)	at Louisville	12-27-14	
58 (58-43)	at South Carolina	1-24-14	
58 (58-88)	at Tennessee	2-16-13	
58 (58-56)	at Vanderbilt	2-20-10	

FEWEST POINTS IN A HALF			
Pts.	Орр.	Date	
19 ²	at Georgia	1-24-12	
21 ¹	vs. UConn	4-2-11	
22 ¹	at Louisville	12-27-14	
22 ²	at Alabama	1-22-13	
22 ¹	at Tennessee	3-6-11	
23 ¹	COLUMBIA	12-10-14	
23 ²	vs. UConn	4-7-14	
23 ¹	vs. Vanderbilt	3-15-13	
23 ²	vs. Maryland	11-9-12	
23 ¹	vs. UConn	12-9-09	
¹ - First Half; ² - Second Half			

MOST FIFLD GOALS

MOST FIELD GOALS		
FGs.	Opp.	Date
46	MARIST	11-11-11
44	vs. Arizona State	11-28-16
44	AUBURN	2-21-15
42	UIC	11-26-17
42	LIU-BROOKLYN	11-23-12
41	UT MARTIN	11-25-16
41	HARTFORD	12-29-09
40	vs. North Carolina	12-17-16
40	LAFAYETTE	11-16-12
38	CLEVELAND STATE	11-23-16
38	LSU	3-5-16
38	vs. Wake Forest	3-20-10

FEWEST FIELD GOALS

FGs.	Opp.	Date
14	at South Carolina	3-1-14
16	ALABAMA	3-4-14
17	GEORGIA	12-31-17
17	LOUISVILLE	12-31-11
17	at Auburn	2-12-14
18	vs. LSU	3-9-12
18	vs. Vanderbilt	3-15-13
18	vs. Florida	3-16-14
18	vs. UConn	4-7-14
18	at Texas A&M	1-10-15
18	at South Carolina	1-24-15

MOST FIELD-GOAL ATTEMPTS

FGs.	Орр.	Date
84	vs. Arizona State	11-28-16
80	UCLA	12-3-16
77	ARKANSAS	1-23-10
76	ARKANSAS	2-27-14
75	MARIST	11-11-11
74	at Ole Miss	12-29-16
74	vs. North Carolina	12-17-16
74	UT MARTIN	11-25-16

FEWEST FIELD-GOAL ATTEMPTS Opp. at South Carolina Date

40	at Robert Morris	3-19-13
41	ALABAMA	1-31-15
41	TENNESSEE	1-31-12
42	FLORIDA	2-15-14
42	vs. Providence	12-1-13
42	vs. LSU	3-9-12
42	vs. Cleveland State	11-24-09

MOST FREE THROWS

FTs.	Орр.	Date
35	vs. Indiana	3-23-12
33	at South Carolina	3-1-14
32	LOUISVILLE	12-31-11
31	MOREHEAD STATE	11-21-12
31	INDIANA	12-11-10
30	vs. Auburn	3-14-15
30	UNC ASHEVILLE	11-8-13
30	vs. Baylor	3-25-12
29	ILLINOIS STATE	11-30-15
29	at North Carolina	12-14-13

FEWEST FREE THROWS

FTs.	Opp.	Date
3	ETSU	11-17-17
4	vs. UConn	4-2-11
4	VANDERBILT	1-23-16
6	vs. Michigan	3-30-14
6	at Florida	2-12-13
6	at Alabama	1-22-13
6	vs. Princeton	3-17-11
7	at LSU	1-3-18
7	at LSU	2-10-15
7	vs. UCLA	12-20-14
7	at Florida	3-4-12
7	at Georgia	1-24-12
7	vs. Wake Forest	3-20-10

MOST FREE-THROW ATTEMPTS

FTs.	Орр.	Date
48	UNC ASHEVILLE	11-8-13
46	ILLINOIS STATE	11-30-15
14	vs. Baylor	3-25-12
14	INDIANA	12-11-10
43	at North Carolina	12-14-13
43	LOUISVILLE	12-31-11
42	at South Carolina	3-1-14
41	vs. LSU	3-14-14
41	MOREHEAD STATE	11-21-12

FEWEST FREE-THROW ATTEMPTS

FTs.	Орр.	Date
6	VANDERBILT	1-23-16
10	vs. Wisconsin	4-4-15
11	at LSU	2-10-15
11	vs. Michigan	3-30-14
11	MISSISSIPPI STATE	2-27-13
11	at Florida	2-12-13
11	at Alabama	1-22-13
11	at Florida	3-4-12
11	GEORGIA	3-1-12
11	FLORIDA	2-7-12
11	vs Princeton	3_17_11

MOST 3-POINTERS

3s.	Орр.	Date
15	GEORGIA	3-1-12
15	vs. East Tennessee State	3-18-10
14	HARTFORD	12-29-09
13	TEXAS A&M	1-3-17
13	vs. Alabama	3-11-16
13	EAST TENNESSEE STATE	11-12-10
12	FLORIDA	2-6-16
12	vs. UCLA	12-20-14
12	CHATTANOOGA	12-17-11
12	vs. North Carolina	3-27-11
12	WINTHROP	12-22-10
12	VANDERBILT	1-30-10

FEWEST 3-POINTERS

3s.	Орр.	Date
1	at South Carolina	1-16-18
1	at Vanderbilt	1-10-17
1	Texas	12-5-14
1	LSU	2-22-14
1	vs. LSU	3-9-12
1	Tennessee	1-31-12
1	vs. Alabama	3-12-10



1-24-15

TEAM GAME RECORDS CAL ERA

MOST 3-POINT ATTEMPTS		
3s.	Орр.	Date
33	CHATTANOOGA	12-17-11
33	vs. East Tennessee	State 3-18-10
33	ARKANSAS	1-23-10
32	vs. West Virginia	3-27-10
28	vs. Arizona State	11-28-16
28	at Texas A&M	1-10-15
28	ALABAMA	3-4-14
28	vs. Vanderbilt	3-11-12
28	HARTFORD	12-29-09
27	CEORCIA	2 1 12

FEWEST 3-POINT ATTEMPTS

3s.	Орр.	Date
5	vs. Wisconsin	4-4-15
5	vs. Wisconsin	4-5-14
5	at Tennessee	1-14-12
6	FLORIDA	3-7-15
6	Vanderbilt	1-20-15
7	at Missouri	1-29-15
7	PROVIDENCE	11-30-14
7	vs. Louisville	3-31-12
7	at Indiana	12-10-11

MOST REBOUNDS

Rebs.	Opp.	Date
59	vs. Arizona State	11-28-16
59	ARKANSAS	1-23-10
57	LOUISVILLE	12-31-11
56	ROBERT MORRIS	11-17-13
54	NJIT	11-14-15
53	TROY	11-20-17
53	at Texas A&M	1-10-15
53	MONTANA STATE	11-23-14
53	at Mississippi State	2-16-10
53	at LSU	2-6-10

FEWEST REBOUNDS

Rebs.	Орр.	Date
21	ALABAMA	1-31-15
21	at Tennessee	2-16-13
22	vs. Wisconsin	4-4-15
24	GEORGIA	2-3-15
24	NORTH CAROLINA	12-13-14
24	TENNESSEE	1-18-14
25	vs. Baylor	12-6-13
25	at Robert Morris	3-19-13

MOST OFFENSIVE REBOUNDS

keps.	Opp.	Date
26	ARKANSAS	2-27-14
24	GRAND CANYON	11-14-14
24	vs. West Virginia	3-27-10
22	NJIT	11-14-15
22	at Auburn	2-2-14
22	ARKANSAS	1-23-10
21	VALPARAISO	12-7-16
21	COLUMBIA	12-10-14
21	at South Carolina	3-1-14
21	BAYLOR	12-1-12
21	at Indiana	12-12-09

FEWEST OFFENSIVE REBOUNDS

Rebs.	Орр.	Date
3	at South Carolina	1-24-14
5	GEORGIA	2-3-15
5	ALABAMA	1-31-15
5	MISSISSIPPI STATE	2-15-11
5	GEORGIA	1-29-11

MOST DEFENSIVE REBOUNDS

Rebs.	Орр.	Date
39	vs. Arizona State	11-28-16
39	ROBERT MORRIS	11-17-13
39	EASTERN MICHIGAN	1-2-13
38	TROY	11-20-17
38	vs. Hampton	3-19-15
38	EASTERN KENTUCKY	12-7-14
38	vs. Cleveland State	11-24-09
37	at Texas A&M	1-10-15
37	LOUISVILLE	12-31-11
37	ARKANSAS	1-23-10
36	vs. FLORIDA	2-25-17
36	at Florida	3-1-16
36	RADFORD	11-23-11
36	MARIST	11-11-11

FEWEST DEFENSIVE REBOUNDS

Rebs.	Opp.	Date
9	at Tennessee	2-16-13
13	NORTH CAROLINA	12-13-14
15	vs. Baylor	12-6-13
15	at Alabama	1-18-11
16	vs. Wisconsin	4-4-15
16	ALABAMA	1-31-15
16	TEXAS A&M	1-12-13
16	at Auburn	1-11-12
16	vs. UConn	11-24-10

MOST ASSISTS

141031	A331313	
Assts.	Opp.	Date
33	vs. Arizona State	11-28-16
30	HARTFORD	12-29-09
28	LIU-BROOKLYN	11-23-12
28	vs. UNC Asheville	11-30-09
25	CLEVELAND STATE	11-23-16
25	AUBURN	2-21-15
25	vs. UCLA	12-20-14
24	at Ole Miss	12-29-16
24	UT MARTIN	11-25-16
24	BOSTON	11-21-14
24	MARIST	11-11-11
24	vs. East Tennessee Sta	ate 3-18-10

FFWFST ASSISTS

FEME21 9221212		
Assts.	Орр.	Date
5	LSU	2-22-14
6	VANDERBILT	3-1-11
7	at South Carolina	1-16-18
7	at Florida	2-4-17
7	vs. Wisconsin	4-4-15
7	vs. Florida	3-13-15
7	ARKANSAS	2-27-14
7	at Auburn	2-12-14
7	BOISE STATE	12-10-13
7	vs. Vanderilt	3-15-13
7	VANDERBILT	2-20-13
7	at Tennessee	1-14-12
7	vs. Washington	11-23-10

MOST TURNOVERS

TOs.	Opp.	Date
24	MOREHEAD STATE	11-13-09
23	SAM HOUSTON STATE	11-19-09
22	ETSU	11-17-17
21	LOUISVILLE	12-31-11
21	vs. Old Dominion	11-20-11
21	NORTH CAROLINA	12-5-09
20	EASTERN MICHIGAN	11-27-13
20	ALBANY	11-13-15
20	vs. Cleveland State	11-24-09

FEWEST TURNOVERS

TOs.	Орр.	Date
3	at Georgia	3-3-15
3	at South Carolina	2-4-12
4	ALABAMA	2-23-16
4	COLUMBIA	12-10-14
4	vs. Wisconsin	4-5-14
4	PORTLAND	11-26-11
5	vs. Georgia	3-12-16
5	at Vanderbilt	2-27-16
5	ALABAMA	1-31-15

MOST BLOCKS

Blks.	Opp.	Date
18	ST. JOHN'S	12-1-11
15	vs. Stony Brook	3-17-16
14	at Georgia	3-3-10
13	vs. UCLA	12-20-14
13	at Ole Miss	1-29-13
13	ARKANSAS	1-17-12
13	vs. Kansas	11-15-11
13	MARIST	11-11-11

FEWEST BLOCKS

Blks.	Орр.	Date
1	at Vanderbilt	1-10-17
1	vs. Alabama	3-11-16
1	at LSU	1-5-16
1	WRIGHT STATE	11-20-15
1	ALABAMA	1-31-15
1	at Missouri	1-29-15
1	vs. Wisconsin	4-5-14
1	at Florida	3-8-14

MOST STEALS

Stls.	Орр.	Date
15	LAFAYETTE	11-16-12
13	OLE MISS	1-2-16
13	vs. UConn	12-9-09
12	STEPHEN F. AUSTIN	11-11-16
12	BOSTON	11-24-15
12	NORTH CAROLINA	12-13-14
12	PROVIDENCE	11-30-14
12	LIPSCOMB	12-15-12
12	PORTLAND	11-26-11
12	vs. Cornell	3-25-10
12	GEORGIA	1-9-10
12	vs. UNC Asheville	11-30-09

FEWEST STEALS

Stls.	Орр.	Date
0	vs. Baylor	12-6-13
1	vs. Michigan State	11-12-13
1	at Robert Morris	3-19-13
1	vs. West Virginia	3-19-11
1	FLORIDA	2-26-11

MOST PERSONAL FOULS

Fls.	Орр.	Date
33	at Kansas	1-30-16
32	at South Carolina	1-16-18
31	at Arkansas	1-14-14
31	at North Carolina	12-14-13
29	at South Carolina	3-1-14
28	VANDERBILT	1-30-10
27	vs. Hofstra	12-11-16
27	at Florida	3-1-16
27	at UCLA	12-3-15
27	vs. West Virginia	3-27-10

FEWEST PERSONAL FOULS

Fls.	Орр.	Date
7	HARTFORD	12-29-09
8	MONTANA STATE	11-23-14
8	LAFAYETTE	11-16-12
8	vs. Florida	3-10-12
8	vs. Princeton	3-17-11
8	WINTHROP	12-22-10
8	DREXEL	12-21-09
8	vs. UNC Asheville	11-30-09

HIGHEST FIELD-GOAL PCT.

Pct.	Opp.	Date
.677	LIU-BROOKLYN	11-23-12
.667	UIC	11-26-17
.647	AUBURN	2-21-15
.645	LAFAYETTE	11-16-12
.643	vs. Providence	12-1-13
.614	SOUTH CAROLINA	2-5-13
.613	MARIST	11-11-11
.603	vs. Wake Forest	3-20-10
.603	HARTFORD	12-29-09
.600	FORT WAYNE	11-22-17
.600	SAM HOUSTON STATE	11-19-09

LOWEST FIELD-GOAL PCT.

Pct.	Орр.	Date
.269	at South Carolina	3-1-14
.281	at Texas A&M	1-10-15
.296	BAYLOR	12-1-12
.298	LOUISVILLE	12-31-11
.309	at Auburn	2-12-14
.315	GEORGIA	12-31-17
.327	ALABAMA	3-4-14
.339	vs. UConn	4-2-11
.342	ARKANSAS	2-27-14
.343	vs. West Virginia	3-27-10

HIGHEST FREE-THROW PCT

Pct.	Орр.	Date
1.000	FLORIDA	2-7-12
1.000	AUSTIN PEAY	12-19-09
.958	TENNESSEE	1-18-14
.955	at Florida	2-7-15
.946	vs. Indiana	3-23-12
.923	at Mississippi State	2-25-15
.900	vs. Wisconsin	4-4-15
.900	at Ole Miss	2-18-14
.895	DREXEL	12-21-09
.889	at Alabama	1-17-15
.889	TENNESSEE	1-31-12
min 10 a	ittempts	

LOWEST FREE-THROW PCT.

Pct.	Орр.	Date
.200	ETSU	11-17-17
.333	vs. UConn	4-2-11
.391	ETSU	11-12-10
.412	vs. Wake Forest	3-20-10
.435	at Vanderbilt	2-27-16
.471	PROVIDENCE	11-30-14
.478	at Louisville	12-29-12
.500	OLE MISS	1-2-16
.500	BOSTON	11-24-15
.500	vs. Georgia	3-15-14
.500	vs. Vanderbilt	3-15-13
.500	vs. Oklahoma	11-22-10
min 10	attempts	

HIGHEST 3-POINT PERCENTAGE

Pct.	Орр.	Date
700	at Florida	3-1-16
692	DREXEL	12-21-09
667	AUSTIN PEAY	12-19-09
636	vs. Michigan	3-30-14
625	BOSTON	11-30-10
600	FLORIDA	2-6-16
600	FLORIDA	2-7-12
591	vs. Alabama	3-11-16
583	vs. Arkansas	3-15-15
583	at Florida	2-5-11
min 10 a	ttempts	

LOWEST 3-POINT PERCENTAGE

Pct.	Орр.	Date
.077	vs. Alabama	3-12-10
.083	TEXAS	12-5-14
.091	at South Carolina	1-16-18
.091	at Tennessee	2-27-10
.100	TENNESSEE	1-31-12
.111	at Vanderbilt	1-10-17
.118	COLUMBIA	12-10-14
.125	vs. LSU	3-9-12
.125	vs. West Virginia	3-27-10
.125	vs. Cornell	3-25-10
.143	HARVARD	12-2-17
.143	GEORGIA	1-9-10
.143	LOUISVILLE	1-2-10
min 10 a	ttempts	

HIGHEST REBOUND MARGIN

Mg.	Орр.	Date
+31	NJIT	11-14-15
+30	GRAND CANYON	11-14-14
+28	NORTHERN KY.	11-10-13
+27	vs. Little Rock	1-3-12
+26	vs. Arizona State	11-28-16
+26	LOUISVILLE	12-31-11
+25	EASTERN KENTUCKY	12-9-15
+25	EASTERN MICHIGAN	1-2-13
+25	at Indiana	12-12-09
+24	SOUTH CAROLINA	2-14-15

LOWEST REBOUND MARGIN

Mg.	Орр.	Date
-25	at Florida	2-4-17
-18	at Tennessee	2-16-13
-16	vs. Baylor	12-6-13
-16	vs. Maryland	11-9-12
-15	TENNESSEE	1-18-14
-14	at LSU	1-5-16
-12	vs. Wisconsin	4-4-15
-12	GEORGIA	2-3-15
-12	at South Carolina	1-24-14
-12	vs. Alabama	3-12-10
-11	at Kansas	1-30-16
-11	TEXAS	12-5-14





Quade Green

Freshman • G • 6-0 • 180 lbs • Philadelphia Neumann-Goretti • Undeclared/Exploratory Studies in Agriculture



Bio Blast

_	Pronunciation:	K/V/V H - D V V

- Missed the past three games with a back strain
- Scored in double figures in eight of the last 12 games he's appeared in
- Has at least three assists in all but five games he's appeared in
- Hit three 3-pointers in a team-leading three games this season
- Five-star point guard prospect by Rivals, ESPN and Scout
- Enjoyed a prolific high school career that saw him capture four state championships, including a 22-point, eight-assist and two-steal performance in the title game during his senior season
- 2016 and 2017 Pennsylvania Class 3A Player of the Year
- On the USA Basketball 2016 FIBA Americas U18 Championship team that won a gold medal in Chile
- McDonald's High School All-American, Jordan Brand Classic & HoopHall Classic (MVP) participant
- Chose Kentucky because of the elite talent every day in practice
- Born 80 percent deaf and didn't speak for years but overcame those challenges with the help of auditory implants and speech therapists

													G	aı	ne	2-E	3у	-G	an	ne
				Tota		3-Poin	ters	Free th	rows		Rebou	nds								
Opponent	Date	gs	min	fg-fga	pct	3fg-fga	pct	ft-fta	pct	off	def	tot	avg	pf	а	t/o	blk	stl	pts	avg
UTAH VALLEY	11/10/17		21	0-4	.000	0-1	.000	4-4	1.000	0	0	0	0.0	1	1	0	0	0	4	4.0
VERMONT	11/12/17	*	26	6-11	.545	1-2	.500	2-2	1.000	1	3	4	2.0	1	4	1	0	0	15	9.5
vs #4/3 Kansas	11/14/17	*	21	2-7	.286	0-2	.000	2-2	1.000	0	1	- 1	1.7	- 1	2	0	0	0	6	8.3
ETSU	11/17/17	*	26	9-13	.692	3-5	.600	0-1	.000	0	0	0	1.3	1	3	3	0	1	21	11.5
TROY	11/20/17	*	26	5-10	.500	1-2	.500	2-2	1.000	0	3	3	1.6	2	3	3	0	0	13	11.8
FORT WAYNE	11/22/17	*	22	5-6	.833	1-1	1.000	0-0	.000	2	2	4	2.0	1	5	3	0	0	11	11.7
UIC	11/26/17	*	21	5-7	.714	2-3	.667	0-0	.000	0	6	6	2.6	2	4	4	0	1	12	11.7
HARVARD	12/2/17	*	30	1-5	.200	0-2	.000	0-0	.000	0	2	2	2.5	2	5	2	0	1	2	10.5
vs Monmouth	12/9/17	*	16	4-6	.667	1-2	.500	0-0	.000	1	2	3	2.6	2	5	1	0	0	9	10.3
RV/RV VIRGINIA TECH	12/16/17		27	6-12	.500	2-5	.400	3-4	.750	1	0	1	2.4	1	5	1	0	0	17	11.0
vs UCLA	12/23/17	*	20	1-7	.143	0-4	.000	0-0	.000	0	0	0	2.2	0	2	3	0	0	2	10.2
RV/RV LOUISVILLE	12/29/17	*	27	4-6	.667	3-4	.750	2-2	1.000	0	0	0	2.0	3	5	3	0	0	13	10.4
GEORGIA	12/31/17	*	25	4-10	.400	1-4	.250	6-8	.750	1	3	4	2.2	2	1	2	0	0	15	10.8
at LSU	01/03/18	*	31	3-6	.500	0-1	.000	1-2	.500	0	3	3	2.2	0	2	3	0	0	7	10.5
at #23/22 Tennessee	01/06/18	*	33	5-14	.357	3-7	.429	1-2	.500	0	0	0	2.1	3	4	2	0	1	14	10.7
TEXAS A&M	01/09/18		dnp	-	-	-	-	-	-	-	-	-	-	-	-	-	-	-	-	-
at Vanderbilt	01/13/18		dnp	-	-	-	-	-	-	-	-	-	-	-	-	-	-	-	-	-
at South Carolina	01/16/18		dnp	-	-	-	-	-	-	-	-	-	-	-	-	-	-	-	-	-
Totals		13	372	60-124	.484	18-45	.400	23-29	.793	6	25	31	2.1	22	51	31	0	4	161	10.7

Games played: 15 Minutes/game: 24.8 Points/game: 10.7 FG Pct: 48.4 3FG Pct: 40.0 FT Pct: 79.3 Rebounds/game: 2.1 Assists/game: 3.4 Turnovers/game: 2.1 Assist/turnover ratio: 1.6 Steals/game: 0.3

Season Averages

Games played	15
Minutes/game	24.8
Points/game	10.7
FG Pct	48.4
3FG Pct	40.0
FT Pct	79.3
Rebounds/game	2.1
Assists/game	3.4
Turnovers/game	2.1
Assist/turnover ratio	1.6
Steals/game	0.3

Season Highs

Points	21, vs. ETSU (11/17/17)
FG Made	9, vs. ETSU (11/17/17)
FG Attempts	14, at Tennessee (01/06/18)
3FG Made	3, 3x, last at Tennessee (01/06/18)
3FG Attempts	7, at Tennessee (01/06/18)
FT Made	6, vs. GEORGIA (12/31/17)
FT Attempts	8, vs. GEORGIA (12/31/17)
Rebounds	6, vs. UIC (11/26/17)
Assists	5, 5x, last vs. LOUISVILLE (12/29/17)
Steals	1, 4x, last at Tennessee (01/06/18)
Blocks	
Minutes	33, at Tennessee (01/06/18)

Points	21, vs. ETSU (11/17/17)
FG Made	9, vs. ETSU (11/17/17)
FG Attempts	14, at Tennessee (01/06/18)
3FG Made	3, 3x, last at Tennessee (01/06/18)
3FG Attempts	7, at Tennessee (01/06/18)
FT Made	6, vs. GEORGIA (12/31/17)
FT Attempts	
Rebounds	6, vs. UIC (11/26/17)
Assists	5, 5x, last vs. LOUISVILLE (12/29/17)
Steals	1, 4x, last at Tennessee (01/06/18)
Blocks	
Minutes	

			Superlatives
	Season Stats	Career Stats	
10+ points	9	10+ points	9
20+ points	1	20+ points	1
3+ assists	10	3+ assists	10
3+ steals	-	3+ steals	-
10+ rebounds	-	10+ rebounds	-
Double-doubles	-	Double-doubles	-
Dunks	-	Dunks	-

							Career	Statis	itics							
Year	GP-GS	Min-Avg	FG-FGA	Pct	3FG-FGA	Pct	FT-FTA	Pct	Off-Def-Tot-Avg	PF-FO	Ast	то	Blk	Stl	Pts	Avg
2017-18	15-13	372-24.8	60-124	.484	18-45	.400	23-29	.793	6-25-31-2.1	22-0	51	31	0	4	161	10.7
TOTAL	15-13	372-24.8	60-124	.484	18-45	.400	23-29	.793	6-25-31-2.1	22-0	51	31	0	4	161	10.7



Sacha Killeya-Jones

Sophomore • F • 6-10 • 221 lbs • Chapel Hill, N.C. Virginia Episcopal • Communication



Bio Blast

- Pronunciation: SAH-shuh kuh-LEE-uh
- Returned to the UK rotation vs. Virginia Tech after missing the Monmouth game with a sprained left ankle
- Was 4 of 4 from the field and scored a season-high nine points against Harvard. He also had two
 rebounds and two blocks in 18 minutes of action
- Played well against Kansas, notching career highs in rebounds (nine) and blocks (three)
- After the Vermont game, Calipari said of Killeya-Jones: "Sacha played his butt off today. You just saw him, the work that he's put in"
- Attended Great Britain's national training camp in August for FIBA EuroBasket 2017
- Made 15 appearances last season, but none after the Jan. 21 game vs South Carolina
- Scored 40 points, grabbed 31 rebounds and blocked 10 shots in his freshman season
- Posted 13 games with at least 20 points and 10 rebounds as a senior in high school
- Named the Virginia Player of the Year as a senior
- Won a state title and two AAU national championships during his prep career

														Ga	m	e.	В	y-(Ga	m
				Tota	al	3-Point	ers	Free th	rows		Rebour									
Opponent	Date	gs	min	fg-fga	pct	3fg-fga	pct	ft-fta	pct	off	def	tot	avg	pf	a	t/o	blk	stl	pts	avg
UTAH VALLEY	11/10/17		15	2-3	.667	0-0	.000	0-2	.000	2	0	2	2.0	4	0	1	1	1	4	4.0
VERMONT	11/12/17		18	1-2	.500	0-0	.000	4-4	1.000	2	2	4	3.0	0	0	0	0	0	6	5.0
vs #4/3 Kansas	11/14/17		23	4-6	.667	0-0	.000	0-3	.000	4	5	9	5.0	3	2	0	3	0	8	6.0
ETSU	11/17/17		25	2-6	.333	0-0	.000	0-0	.000	6	2	8	5.8	3	1	3	3	2	4	5.5
TROY	11/20/17		17	1-4	.250	0-0	.000	0-0	.000	1	3	4	5.4	1	1	0	0	0	2	4.8
FORT WAYNE	11/22/17		10	2-4	.500	0-0	.000	0-0	.000	1	2	3	5.0	2	0	- 1	1	0	4	4.7
UIC	11/26/17		12	1-2	.500	0-0	.000	0-0	.000	1	2	3	4.7	-1	0	- 1	0	0	2	4.3
HARVARD	12/2/17		18	4-4	1.000	0-0	.000	1-2	.500	0	2	2	4.4	0	0	0	2	0	9	4.9
vs Monmouth	12/9/17		dnp	-	-	-	-	-	-	-		-	-	-	-	-	-	-		
RV/RV VIRGINIA TECH	12/16/17		7	0-0	.000	0-0	.000	0-0	.000	0	1	- 1	4.0	2	0	0	0	0	0	4.3
vs UCLA	12/23/17		6	0-1	.000	0-0	.000	2-2	1.000	2	1	3	3.9	3	0	0	0	2	2	4.1
RV/RV LOUISVILLE	12/29/17		19	3-5	.600	0-0	.000	2-3	.667	2	2	4	3.9	4	0	0	0	0	8	4.5
GEORGIA	12/31/17		21	0-1	.000	0-0	.000	0-0	.000	1	1	2	3.8	3	1	1	1	0	0	4.1
at LSU	01/03/18		12	1-3	.333	0-0	.000	0-2	.000	2	3	5	3.8	0	3	1	0	0	2	3.9
at #23/22 Tennessee	01/06/18		16	1-1	1.000	0-0	.000	2-2	1.000	1	2	3	3.8	4	0	1	0	0	4	3.9
TEXAS A&M	01/09/18		19	1-2	.500	0-1	.000	2-3	.667	3	2	5	3.9	2	0	0	0	0	4	3.9
at Vanderbilt	01/13/18		15	2-2	1.000	0-0	.000	0-0	.000	1	1	2	3.8	3	0	0	1	1	4	3.9
at South Carolina	01/16/18		19	2-2	1.000	0-0	.000	1-3	.333	0	3	3	3.7	4	0	1	1	0	5	4.0
Totals		0	272	27-48	.563	0-1	.000	14-26	.538	29	34	63	3.7	39	8	10	13	6	68	4.0
Compo played: 17								h d . /	aama: 2 .	,										

Games played: 17 Minutes/game: 16.0 Points/game: 4.0 FG Pct: 56.3 3FG Pct: 0.0 ET Pct: 53.8 Rebounds/game: 3.7 Assists/game: 0.5 Turnovers/game: 0.6 Assist/furnover ratio: 0.8 Steals/game: 0.4 Blocks/game: 0.8

Season Averages

Games played	17
Minutes/game	16.0
Points/game	4.0
FG Pct	56.3
3FG Pct	0.0
FT Pct	53.8
Rebounds/game	3.7
Assists/game	0.5
Turnovers/game	0.6
Assist/turnover ratio	0.8
Steals/game	0.4
Blocks/game	0.8

Season Highs

Points
FG Made4, twice, last vs. HARVARD (12/02/17)
FG Attempts6, twice, last vs. ETSU (11/17/17)
3FG Made
3FG Attempts
FT Made 4, vs. VERMONT (11/12/17)
FT Attempts 4, vs. VERMONT (11/12/17)
Rebounds 9, vs. Kansas (11/14/17)
Assists
Steals 2, twice, last vs. UCLA (12/23/17)
Blocks3, twice, last vs. ETSU (11/17/17)
Minutes25, vs. ETSU (11/17/17)

Career Highs

Points	12, vs. UT-MARTIN (11/25/16)
FG Made	6, vs. UT-MARTIN (11/25/16)
FG Attempts	8, vs. UT-MARTIN (11/25/16)
3FG Made	
3FG Attempts	1, vs. TEXAS A&M (01/09/18)
FT Made	4, vs. VERMONT (11/12/17)
FT Attempts	5, vs. CLEVELAND STATE (11/23/16)
Rebounds	
Assists	3, at LSU (01/03/18)
Steals	2, twice, last vs. UCLA (12/23/17)
Blocks	3, twice, last vs. ETSU (11/17/17)
Minutes	25, vs. ETSU (11/17/17)

Superlatives Season Stats Career Stats 10+ points 10+ points 20+ points 20+ points 3+ blocks 3+ blocks 2 3+ steals 3+ steals 10+ rebounds 10+ rebounds **Double-doubles Double-doubles** 10 Dunks

	Career Statistics															
Year	GP-GS	Min-Avg	FG-FGA	Pct	3FG-FGA	Pct	FT-FTA	Pct	Off-Def-Tot-Avg	PF-FO	Ast	TO	Blk	Stl	Pts	Avg
2016-17	15-0	96-6.4	17-29	.586	0-0	.000	6-15	.400	12-19-31-2.1	19-0	2	7	10	1	40	2.7
2017-18	17-0	272-16.0	27-48	.563	0-1	.000	14-26	.538	29-34-63-3.7	39-0	8	10	13	6	68	4.0
TOTAL	32-0	368-11.5	44-77	.571	0-1	.000	20-41	.488	41-53-94-2.9	58-0	10	17	23	7	108	3.4



Season Averages Games played 1 Minutes/game 14.0 Points/game 6.0 FG Pct 40.0 FT Pct 50.0 Rebounds/game 5.0 Assists/game 3.0

 Turnovers/game
 2.0

 Assist/turnover ratio
 1.5

 Steals/game
 1.0

Season Highs Points 6, at South Carolina (01/16/18) FG Made 2, at South Carolina (01/16/18) FG Attempts 5, at South Carolina (01/16/18) 3FG Made 3FG Attempts FT Made 2, at South Carolina (01/16/18) FT Attempts 4, at South Carolina (01/16/18) Rebounds 5, at South Carolina (01/16/18) Assists 3, at South Carolina (01/16/18) Steals 1, at South Carolina (01/16/18) Minutes 14, at South Carolina (01/16/18)

Career Highs	
Points6, at South Carolina (01/16/18) FG Made2, at South Carolina (01/16/18)	
FG Attempts	
FT Made2, at South Carolina (01/16/18)	
FT Attempts4, at South Carolina (01/16/18) Rebounds5, at South Carolina (01/16/18)	
Assists3, at South Carolina (01/16/18) Steals	
Blocks1, at South Carolina (01/16/18)	
Minutes14, at South Carolina (01/16/18)	

Jarred Vanderbilt

Freshman • F • 6-9 • 214 lbs • Houston Victory Prep Academy • Undeclared/Exploratory Studies in Agriculture



Bio Blast

- Played his first game of the season at South Carolina, scoring six points, grabbing five rebounds, assisting three times and blocking a shot
- Displayed his versatility late in the first half. Took over the "point guard" duties when Gilgeous-Alexander and Diallo picked up two fouls apiece.
- Missed the first 17 games of the season with a foot injury. Initially diagnosed to return in January but decided to delay surgery and re-evaluate.
- Rated as one of the nation's top 20 prospects
- Averaged 28.5 points, 13.4 rebounds and 8.8 assists a game for Victory Prep Academy as a senior
- AAU teammate of former UK All-America guard De'Aaron Fox
- A McDonald's All-American and Jordan Brand Classic participant
- McDonald's High School All-American, Jordan Brand Classic and HoopHall Classic participant
- Honor-roll high-school student
- High school salutatorian for the Honor Society
- Returned to his hometown of Houston with Coach Calipari after the team raised \$1 million for a telethon for Hurricane Harvey victims

													G	ar	ne	e-I	Ву	-G	an	ne
				Total		3-Point	ters	Free th	rows		Rebou	nds								
Opponent	Date	gs	min	fg-fga	pct	3fg-fga	pct	ft-fta	pct	off	def	tot	avg	pf	а	t/o	blk	stl	pts	avg
at South Carolina	1/16/18		14	2-5	.400	0-0	.000	2-4	.500	1	4	5	5.0	2	3	2	1	0	6	6.0
Totals		0	14	2-5	.400	0-0	.000	2-4	.500	1	4	5	5.0	2	3	2	1	0	6	6.0

Games played: 1 Minutes/game: 14.0 Points/game: 6.0 FG Pct: 40.0 FT Pct: 50.0 Rebounds/game: 5.0 Assists/game: 3.0 Turnovers/game: 2.0 Assist/turnover ratio: 1.5 Blocks/game: 1.0

			Superlatives
	Season Stats	Career Stats	
10+ points	-	10+ points	-
20+ points	-	20+ points	-
3+ blocks	-	3+ blocks	-
3+ assists	1	3+ assists	1
10+ rebounds	-	10+ rebounds	-
Double-doubles	-	Double-doubles	-
Dunks	-	Dunks	-

	Career Statistics															
Year	GP-GS	Min-Avg	FG-FGA	Pct	3FG-FGA	Pct	FT-FTA	Pct	Off-Def-Tot-Avg	PF-FO	Ast	TO	Blk	Stl	Pts	Avg
2017-18	1-0	14-14.0	2-5	.400	0-0	.000	2-4	.500	1-4-5-5.0	2-0	3	2	1	0	6	6.0
TOTAL	1-0	14-14.0	2-5	.400	0-0	.000	2-4	.500	1-4-5-5.0	2-0	3	2	1	0	6	6.0



Hamidou Diallo

RS-Freshman • G • 6-5 • 198 lbs • Queens, N.Y. Putnam Science Academy • Undeclared/Exploratory Studies in Agriculture



Bio Blast

Game-By-Game

17.0 16.0

13.8 12.6 11.8

12.9 13.6

15.2 15.5 15.3

13.7

3.0

4.7 4.6 4.8

4.9

0

 Pronunciation 	: HA-muh-dew	dee-AH-low
-----------------------------------	--------------	------------

- Scored 10 or more points in nine of the last 12 games
- UK's second-leading scorer with a 13.3 average
- Hauled in at least three rebounds in 15 of 18 games
- · Posted his first-career double-double in the SEC opener vs. Georgia
- SEC Freshman of the Week for Dec. 18 following 20-point, three-steal effort vs. Virginia Tech
- Preseason All-SEC pick by the media (first team) and the league's coaches (second team)
- Preseason watch list for three national player of the year awards: the Naismith Trophy, the Oscar Robertson Trophy and the Wooden Award
- On the preseason watch list for the Jerry West Award, presented annually by the Naismith Memorial Basketball Hall of Fame to the nation's top shooting guard
- Participated in the 2017 FIBA U19 World Cup with USA Basketball. Averaged 10.9 points and 3.9 rebounds in 18.4 minutes a game in seven games
- 2016-17 midyear enrollee. Joined UK in January from Putnam Science Academy in Connecticut
- Did not play in 2017-18 but became a key component in practice once he learned the system

.500

3-4 6-7

1-2 2-6 0-0 3-3 5-6 6-10 2-4 3-5 3-6

0-0 .000

6-9 5-8 .667 .625

• Tested the NBA Draft waters but decided to come back to school in May

6-13 4-11

Minutes/game......28.5 Points/game 13.3 3FG Pct35.7 Rebounds/game 4.4 Turnovers/game 1.6 Assist/turnover ratio1.0

IITAH VALLEY

vs #4/3 Kansas

Games played: 18

Minutes/game: 28.5 Points/game: 13.3

FG Pct: 44.6

3FG Pct: 35.7 FT Pct: 61.9

							т		т.	
5	0	М	C	n	n	G	п	a	н	τ-
_	9	•	_	•	ш	-	ш		ш	_

Season Averages

Points	23, vs. Monmouth (12/09/17)
FG Made	8, 3x, last vs. Monmouth (12/09/17)
FG Attempts	18, vs. UCLA (12/23/17)
3FG Made	
3FG Attempts	
FT Made	6, 3x, last vs. TEXAS A&M (01/09/18)
FT Attempts	10, vs. Monmouth (12/09/17)
Rebounds	10, twice, last vs. GEORGIA (12/31/17)
Assists	
Steals	
Blocks	
Minutes	39, at Vanderbilt (01/13/18)

vo maro i tarrous	11/1-1/1/		00	7 11	.00-	0 0	.000
ETSU	11/17/17	*	27	3-7	.429	0-1	.000
TROY	11/20/17	*	29	3-12	.250	0-1	.000
FORT WAYNE	11/22/17	*	28	3-7	.429	2-3	.667
UIC	11/26/17	*	26	8-11	.727	0-0	.000
HARVARD	12/2/17	*	26	7-16	.438	0-3	.000
vs Monmouth	12/9/17	*	30	8-13	.615	1-2	.500
RV/RV VIRGINIA TECH	12/16/17	*	34	7-16	.438	4-7	.571
vs UCLA	12/23/17	*	29	7-18	.389	1-5	.200
RV/RV LOUISVILLE	12/29/17	*	29	5-11	.455	1-2	.500
GEORGIA	12/31/17	*	34	3-8	.375	0-1	.000
at LSU	01/03/18	*	22	3-8	.375	1-2	.500
at #23/22 Tennessee	01/06/18	*	16	2-5	.400	1-2	.500
TEXAS A&M	01/09/18	*	34	6-9	.667	0-2	.000
at Vanderbilt	01/13/18	*	39	2-7	.286	1-2	.500
at South Carolina	01/16/18	*	25	1-5	.200	0-0	.000
Totals		18	513	86-193	.446	15-42	.357

Rebounds/game: 4.4 Assists/game: 1.6 Turnovers/game: 1.6 Assist/turnover ratio: 1.0 Blocks/game: 0.2

.750 .857

.500 .333 .000

1.000

.600 .500 .600

.500

Points	23, vs. Monmouth (12/09/17)
FG Made	8, 3x, last vs. Monmouth (12/09/17)
FG Attempts	18, vs. UCLA (12/23/17)
3FG Made	4, vs. VIRGINIA TECH (12/16/17)
3FG Attempts	
FT Made	6, 3x, last vs. TEXAS A&M (01/09/18)
FT Attempts	10, vs. Monmouth (12/09/17)
Rebounds	. 10, twice, last vs. GEORGIA (12/31/17)
Assists	4, twice, last vs. UIC (11/26/17)
Steals	3, vs. VIRGINIA TECH (12/16/17)
Blocks	
Minutes	39, at Vanderbilt (01/13/18)

			Superlatives
	Season Stats		Career Stats
10+ points	12	10+ points	12
20+ points	2	20+ points	2
3+ assists	5	3+ assists	5
3+ steals	1	3+ steals	1
10+ rebounds	2	10+ rebounds	2
Double-doubles	1	Double-doubles	1
Dunks	12	Dunks	12

	Career Statistics															
Year	GP-GS	Min-Avg	FG-FGA	Pct	3FG-FGA	Pct	FT-FTA	Pct	Off-Def-Tot-Avg	PF-FO	Ast	TO	Blk	Stl	Pts	Avg
2017-18	18-18	513-28.5	86-193	.446	15-42	.357	52-84	.619	19-61-80-4.4	53-2	29	29	4	18	239	13.3
TOTAL	18-18	513-28.5	86-193	.446	15-42	.357	52-84	.619	19-61-80-4.4	53-2	29	29	4	18	239	13.3



ling

Season Averages

Games played	18
Minutes/game	17.3
Points/game	7.1
FG Pct	64.9
FT Pct	75.0
Rebounds/game	5.4
Assists/game	0.4
Turnovers/game	0.8
Assist/turnover ratio	0.5
Steals/game	0.1
Blocks/game	1.3

Season Highs

Points
FG Made 9, vs. FORT WAYNE (11/22/17)
FG Attempts 10, vs. FORT WAYNE (11/22/17)
3FG Made
3FG Attempts
FT Made 7, vs. FORT WAYNE (11/22/17)
FT Attempts 7, vs. FORT WAYNE (11/22/17)
Rebounds 15, vs. FORT WAYNE (11/22/17)
Assists2, vs. UCLA (12/23/17)
Steals1, twice, last vs. TEXAS A&M (01/09/18)
Blocks
Minutes 26, twice, last vs. UCLA (12/23/17)

Career Highs

FUIIILS	23, V3. I OKI VVAIIVL (11/22/17)
FG Made	
FG Attempts	10, vs. FORT WAYNE (11/22/17)
3FG Made	
3FG Attempts	
FT Made	
FT Attempts	
Rebounds	15, vs. FORT WAYNE (11/22/17)
Assists	2, vs. UCLA (12/23/17)
Steals	1, twice, last vs. TEXAS A&M (01/09/18)
Blocks	3, 4x, last vs. VIRGINIA TECH (12/16/17)
Minutes	26, twice, last vs. UCLA (12/23/17)

25 VC EODT WAVNE (11/22/17)

Nick Richards

Freshman • F • 6-11 • 240 lbs • Kingston, Jamaica The Patrick School • Undeclared/Exploratory Studies in Agriculture 4

Bio Blast

- Leads the team with 23 blocks on the year and is third on the team in rebounding (98 for a 5.4 average)
- Played well before fouling out at South Carolina, scoring 12 points, his most since a career-high 25 vs. Fort Wayne on Nov. 22.
- Had a breakout performance with his first career double-double (25 points, 15 rebounds) vs. Fort Wayne
- Became the third UK player in the Calipari era with 25 points and 15 rebounds in a game (Terrence Jones vs. Notre Dame, (12/8/10); DeMarcus Cousins vs. Sam Houston State, 11/19/09)
- Going 9 of 10 from the field vs. Fort Wayne, he became the first UK player to shoot at least 90 percent from in a game (min. 10 FG att.) since Alex Poythress vs. Lafayette on Nov. 16, 2012
- On the preseason watch list for the Kareem Abdul-Jabbar Award, presented annually by the Naismith Memorial Basketball Hall of Fame to the nation's top center
- Ranked in the top 20 by the major recruiting services, including 247Sports (No. 15), ESPN (No. 17), and Rivals (No. 17)
- Joined UK players Karl-Anthony Towns and Isaiah Briscoe as other future Wildcat high school stars to lead their teams to the New Jersey Tournament of Champions when he led The Patrick School

													G	aı	ne	e-l	Ву	/-G	ian	ne
				Tota	al	3-Point	ters	Free th	rows		Rebou	nds								
Opponent	Date	gs	min	fg-fga	pct	3fg-fga	pct	ft-fta	pct	off	def	tot	avg	pf	а	t/o	blk	stl	pts	avg
UTAH VALLEY	11/10/17	*	24	4-7	.571	0-0	.000	2-3	.667	2	1	3	3.0	3	0	2	3	- 1	10	10.0
VERMONT	11/12/17	*	13	1-2	.500	0-0	.000	0-0	.000	2	2	4	3.5	2	1	0	0	0	2	6.0
vs #4/3 Kansas	11/14/17	*	13	1-4	.250	0-0	.000	0-0	.000	2	7	9	5.3	3	0	3	1	0	2	4.7
ETSU	11/17/17	*	11	1-1	1.000	0-0	.000	0-1	.000	0	3	3	4.8	3	0	0	0	0	2	4.0
TROY	11/20/17	*	12	3-5	.600	0-0	.000	2-2	1.000	4	4	8	5.4	2	0	0	0	0	8	4.8
FORT WAYNE	11/22/17	*	26	9-10	.900	0-0	.000	7-7	1.000	5	10	15	7.0	4	1	1	2	0	25	8.2
UIC	11/26/17	*	22	4-6	.667	0-0	.000	3-5	.600	1	2	3	6.4	1	1	0	3	0	11	8.6
HARVARD	12/2/17	*	20	3-5	.600	0-0	.000	3-4	.750	2	5	7	6.5	3	1	0	3	0	9	8.6
vs Monmouth	12/9/17	*	18	5-7	.714	0-0	.000	0-0	.000	4	4	8	6.7	3	0	2	1	0	10	8.8
RV/RV VIRGINIA TECH	12/16/17	*	22	3-5	.600	0-0	.000	2-4	.500	3	3	6	6.6	2	1	1	3	0	8	8.7
vs UCLA	12/23/17	*	26	3-5	.600	0-0	.000	1-2	.500	1	5	6	6.5	1	2	2	1	0	7	8.5
RV/RV LOUISVILLE	12/29/17	*	17	1-4	.250	0-0	.000	2-2	1.000	2	4	6	6.5	2	0	0	2	0	4	8.2
GEORGIA	12/31/17	*	3	0-1	.000	0-0	.000	0-0	.000	0	0	0	6.0	2	0	1	0	0	0	7.5
at LSU	01/03/18	*	10	1-2	.500	0-0	.000	0-0	.000	0	1	1	5.6	1	0	0	0	0	2	7.1
at #23/22 Tennessee	01/06/18	*	24	4-4	1.000	0-0	.000	1-2	.500	2	6	8	5.8	1	0	0	1	0	9	7.3
TEXAS A&M	01/09/18	*	16	0-0	.000	0-0	.000	2-2	1.000	0	4	4	5.7	2	0	1	0	1	2	6.9
at Vanderbilt	01/13/18	*	12	2-2	1.000	0-0	.000	0-0	.000	0	3	3	5.5	3	0	1	2	0	4	6.8
at South Carolina	01/16/18	*	23	5-7	.714	0-0	.000	2-2	1.000	2	2	4	5.4	5	0	1	1	0	12	7.1
Totals		18	312	50-77	.649	0-0	.000	27-36	.750	32	66	98	5.4	43	7	15	23	2	127	7.1

Games played: 18 Minutes/game: 17.3 Points/game: 7.1 FG Pct: 64.9 FT Pct: 75.0 Rebounds/game: 5.4 Assists/game: 0.4 Turnovers/game: 0.8 Assist/turnover ratio: 0.5 Steals/game: 0.1 Blocks/game: 1.3

			Superlatives
	Season Stats	Career Stats	
10+ points	5	10+ points	5
20+ points	1	20+ points	1
3+ blocks	4	3+ blocks	4
3+ steals	-	3+ steals	-
10+ rebounds	1	10+ rebounds	1
Double-doubles	1	Double-doubles	1
Dunks	15	Dunks	15

	Career Statistics															
Year	GP-GS	Min-Avg	FG-FGA	Pct	3FG-FGA	Pct	FT-FTA	Pct	Off-Def-Tot-Avg	PF-FO	Ast	то	Blk	Stl	Pts	Avg
2017-18	18-18	312-17.3	50-77	.649	0-0	.000	27-36	.750	32-66-98-5.4	43-1	7	15	23	2	127	7.1
TOTAL	18-18	312-17.3	50-77	.649	0-0	.000	27-36	.750	32-66-98-5.4	43-1	7	15	23	2	127	7.1



Kevin **Knox**

5

Freshman • F • 6-9 • 215 lbs • Tampa, Fla.
Tampa Catholic • Undeclared/Exploratory Studies in
Agriculture

Bio Blast

- Leads the team in scoring (14.6 per game), rebounding (5.7) and 3-pointers made (24)
- Has scored in double figures in all but four games
- Has a team-best two double-doubles and five 20-point games
- Hit UK's only 3-pointer of the game at South Carolina, extending UK's streak of consecutive games with a 3-pointer to 1,031
- Scored nine of the team's final 15 points in the win at Vanderbilt
- Preseason All-SEC pick by the league's coaches (first team) and media (second team)
- Preseason watch list for three national player of the year awards: the Naismith Trophy, the Oscar Robertson Trophy and the Wooden Award
- On the preseason watch list for the Julius Erving Award, presented annually by the Naismith Memorial Basketball Hall of Fame to the nation's top small forward
- 2017 Mr. Florida Basketball scored 2,760 total points in his high-school career
- 2017 Naismith High School All-America Second Team selection
- Won two gold medals with USA Basketball at the 2015 FIBA Americas U16 Championship and the 2016 FIBA U17 World Cup
- Father played wide receiver at Florida State and was on the 1993 national championship team

													G	aı	m	e-l	Ву	/ - G	an	ne
				Tota	al	3-Poir	nters	Free th	rows		Rebou	ınds	ı							
Opponent	Date	gs	min	fg-fga	pct	3fg-fga	pct	ft-fta	pct	off	def	tot	avg	pf	а	t/o	blk	stl	pts	avg
UTAH VALLEY	11/10/17	*	37	3-13	.231	1-4	.250	5-6	.833	2	4	6	6.0	3	4	2	- 1	4	12	12.0
VERMONT	11/12/17	*	35	3-10	.300	1-4	.250	4-4	1.000	0	8	8	7.0	2	- 1	2	0	0	11	11.5
vs #4/3 Kansas	11/14/17	*	37	8-13	.615	3-6	.500	1-2	.500	2	5	7	7.0	0	0	- 1	- 1	2	20	14.3
ETSU	11/17/17	*	34	6-13	.462	4-7	.571	1-4	.250	0	10	10	7.8	3	2	6	- 1	0	17	15.0
TROY	11/20/17	*	35	7-12	.583	1-3	.333	2-5	.400	1	4	5	7.2	2	1	2	0	1	17	15.4
FORT WAYNE	11/22/17	*	35	4-10	.400	1-3	.333	2-2	1.000	0	2	2	6.3	1	3	- 1	0	0	11	14.7
UIC	11/26/17	*	33	9-13	.692	0-4	.000	7-10	.700	0	2	2	5.7	1	1	2	1	1	25	16.1
HARVARD	12/2/17	*	36	7-13	.538	2-7	.286	4-4	1.000	2	5	7	5.9	2	1	3	1	1	20	16.6
vs Monmouth	12/9/17	*	31	1-9	.111	1-5	.200	1-2	.500	1	4	5	5.8	2	4	7	0	1	4	15.2
RV/RV VIRGINIA TECH	12/16/17	*	35	7-15	.467	2-5	.400	5-6	.833	2	3	5	5.7	2	4	2	0	1	21	15.8
vs UCLA	12/23/17	*	35	6-12	.500	2-5	.400	1-2	.500	0	5	5	5.6	4	3	4	0	2	15	15.7
RV/RV LOUISVILLE	12/29/17	*	17	2-8	.250	0-3	.000	4-5	.800	0	7	7	5.8	5	0	2	0	0	8	15.1
GEORGIA	12/31/17	*	28	2-10	.200	1-4	.250	2-3	.667	1	3	4	5.6	3	3	1	0	1	7	14.5
at LSU	01/03/18	*	35	7-12	.583	2-3	.667	0-0	.000	2	9	11	6.0	1	1	2	0	0	16	14.6
at #23/22 Tennessee	01/06/18		31	1-9	.111	0-5	.000	4-4	1.000	0	5	5	5.9	4	0	2	1	0	6	14.0
TEXAS A&M	01/09/18		25	5-5	1.000	2-2	1.000	3-4	.750	0	2	2	5.7	2	0	4	0	0	15	14.1
at Vanderbilt	01/13/18	*	28	5-9	.556	0-2	.000	7-7	1.000	1	3	4	5.6	2	1	- 1	0	1	17	14.2
at South Carolina	01/16/18		39	6-16	.375	1-8	.125	8-10	.800	1	7	8	5.7	3	2	1	0	2	21	14.6
Totals	2 10/10	18	586	89-202	.441	24-80	.300	61-80	.763	15	88	103	5.7	42	31	45	6	17	263	14.6

Games played: 18 Minutes/game: 32.6 Points/game: 14.6 FG Pct: 44.1 3FG Pct: 30.0 FT Pct: 76.3 Rebounds/game: 5.7 Assists/game: 1.7 Turnovers/game: 2.5 Assist/turnover ratio: 0.7 Steals/game: 0.9 Blocks/game: 0.3

Season Averages

Games played	18
Minutes/game	32.6
Points/game	14.6
FG Pct	44.1
3FG Pct	30.0
FT Pct	76.3
Rebounds/game	5.7
Assists/game	1.7
Turnovers/game	2.5
Assist/turnover ratio	0.7
Steals/game	0.9
Blocks/game	0.3

Season Highs

Points	25, vs UIC (11/26/17)
FG Made	
FG Attempts	16, at South Carolina (01/16/18)
3FG Made	4, vs. ETSU (11/17/17)
3FG Attempts	8, at South Carolina (01/16/18)
FT Made	
FT Attempts. 10,	twice, last at South Carolina (01/16/18)
Rebounds	
Assists	4, 3x, last vs. VIRGINIA TECH (12/16/17)
Steals	4, vs. UTAH VALLEY (11/10/17)
Blocks	1, 6x, last atTennessee (01/06/18)
Minutes	39, at South Carolina (01/16/18)

			Superlatives
Seas	on Stats	Career Stats	
10+ points	14	10+ points	14
20+ points	5	20+ points	5
3+ assists	6	3+ assists	6
3+ steals	1	3+ steals	1
10+ rebounds	2	10+ rebounds	2
Double-doubles	2	Double-doubles	2
Dunks	10	Dunks	10

	Career Statistics															
Year	GP-GS	Min-Avg	FG-FGA	Pct	3FG-FGA	Pct	FT-FTA	Pct	Off-Def-Tot-Avg	PF-FO	Ast	TO	Blk	Stl	Pts	Avg
2017-18	18-18	586-32.6	89-202	.441	24-80	.300	61-80	.763	15-88-103-5.7	42-1	31	45	6	17	263	14.6
TOTAL	18-18	586-32.6	89-202	.441	24-80	.300	61-80	.763	15-88-103-5.7	42-1	31	45	6	17	263	14.6



Jonny **David**

10

Junior • G • 6-2 • 183 lbs • Pittsburgh Mt. Lebanon • Kinesiology

Bio Blast

- Logged his first action of the season against Fort Wayne and UIC
- Played in all three exhibition games, scoring against Thomas More
- Appeared in seven games as a sophomore, totaling five points
- Appeared in 11 games during his freshman campaign
- SEC Academic Honor Roll member the past two years
- Dean's List in fall 2016
- 1,000-point scorer in high school
- His father was a letterwinner at the University of Pittsburgh while head coach John Calipari was an assistant coach

Game-By-Game UTAH VALLEY 11/10/17 VERMONT vs #4/3 Kansas ETSU 11/12/17 11/14/17 dnp 11/17/17 TROY FORT WAYNE 11/20/17 11/22/17 .000 0-0 .000 UIC HARVARD vs Monmouth RV/RV VIRGINIA TECH vs UCLA RV/RV LOUISVILLE 11/26/17 0-0 .000 0-0 .000 0-0 .000 0 0 0.0 12/2/17 dnp 0 0-0 .000 0-0 .000 0-0 0.0 12/9/17 dnp dnp 12/16/17 12/23/17 12/29/17 dnp dnp **GEORGIA** 12/31/17 at LSU at #23/22 Tennessee 01/03/18 01/06/18 dnp TEXAS A&M at Vanderbilt 01/09/18 01/13/18 at South Carolina Totals 01/16/18 .000 0-0 0 0 0.0 1 0 2 0 0 0-0 .000

Games played: 4 Turnovers/game: 0.5 Minutes/game: 1.0

Season Averages

Games played	4
Minutes/game	1.0
Points/game	
FG Pct.	
3FG Pct	
FT Pct	
Rebounds/game	
Assists/game	
Turnovers/game	
Assist/turnover ratio	
Steals/game	
Blocks/game	

Season Highs

Points	
FG Made	
FG Attempts	
3FG Made	
3FG Attempts	
FT Made	
FT Attempts	
Rebounds	
Assists	
Steals	
Blocks	
Minutes 2, vs. UIC (11/26/17	7)

Career Highs

Points
FG Made1, vs. TEXAS A&M (1/3/17)
FG Attempts 1, four times, last vs. TEXAS A&M (1/3/17)
3FG Made1, vs. TEXAS A&M (1/3/17)
3FG Attempts1, three times, last vs. TEXAS A&M (1/3/17)
FT Made2, twice, last vs. TEXAS A&M (1/3/17)
FT Attempts 2, three times, last vs. TEXAS A&M (1/3/17)
Rebounds
Assists
Steals
Blocks
Minutes3, vs. CLEVELAND ST. (11/23/16)

Superlatives Season Stats Career Stats 10+ points 10+ points 20+ points 20+ points 3+ assists 3+ assists 3+ steals 3+ steals 10+ rebounds 10+ rebounds

Double-doubles

Dunks

							Career	Statis	tics							
Year	GP-GS	Min-Avg	FG-FGA	Pct	3FG-FGA	Pct	FT-FTA	Pct	Off-Def-Tot-Avg	PF-FO	Ast	TO	Blk	Stl	Pts	Avg
2015-16	11-0	11-1.0	0-2	.00	0-2	.000	2-2	1.000	0-0-0-0.0	1-0	0	1	0	0	2	0.2
2016-17	7-0	11-1.6	1-2	.500	1-1	1.000	2-4	.500	0-0-0-0.0	0-0	0	3	0	0	5	0.7
2017-18	4-0	4-1.0	0-0	.000	0-0	.000	0-0	.000	0-0-0-0.0	1-0	0	2	0	0	0	0.0
TOTAL	22-0	26-1.2	1-4	.250	1-3	.333	4-6	.667	0-0-0-0.0	2-0	0	6	0	0	7	0.3

Double-doubles Dunks



Brad Calipari

12

Sophomore • G • 6-0 •176 lbs • Franklin Lakes, N.J.

MacDuffie School • Pre-Marketing

Bio Blast

- Pronunciation: cal-uh-PEAR-ee
- Has played limited minutes in six games this season, but did get significant action in two of the last three games
- Notched an assist at the end of the game vs. Louisville
- Played in all three exhibtion games, scoring a 3-pointer against Centre College
- Part of an international basketball trip with Global Sports Academy in Croatia
- Averaged 14.3 points, 6.5 assists and 3.3 rebounds a game in four games on the trip
- Played in 15 games scoring eight points as a freshman
- Spent two seasons at MacDuffie after starting his high-school career at Lexington Christian Academy
- Developed into a sharpshooter during his final season at MacDuffie, where he shot a team-high 47
 percent from behind the 3-point line
- Averaged 15.3 points, 3.6 assists and 2.6 rebounds per game as a senior
- Finished his career as a 1,000-point scorer

												G	aı	me	e-	Ву	-G	ar	ne
			Tota	1	3-Point	ers	Free th	rows		Rebou	nds								
Opponent	Date gs	min	fg-fga	pct	3fg-fga	pct	ft-fta	pct	off	def	tot	avg	pf	а	t/o	blk	stl	pts	avg
UTAH VALLEY	11/10/17	dnp	-	-	-	-	-	-	-	-	-	-	-	-	-	-	-		-
VERMONT	11/12/17	dnp	-	-	-	-	-	-	-	-	-	-	-	-	-	-	-	-	-
vs #4/3 Kansas	11/14/17	dnp	-	-	-	-	-	-	-	-	-	-	-	-	-	-	-	-	-
ETSU	11/17/17	dnp	-	-	-	-	-	-	-	-	-	-	-	-	-	-	-	-	-
TROY	11/20/17	2	0-0	.000	0-0	.000	0-0	.000	0	0	0	0.0	0	0	0	0	0	0	0.0
FORT WAYNE	11/22/17	3	0-1	.000	0-1	.000	0-0	.000	0	0	0	0.0	0	0	1	0	0	0	0.0
UIC	11/26/17	3	0-1	.000	0-1	.000	0-0	.000	0	0	0	0.0	0	0	0	0	0	0	0.0
HARVARD	12/2/17	dnp	-	-	-	-	-	-	-	-	-	-	-	-	-	-	-	-	-
vs Monmouth	12/9/17	6	0-1	.000	0-1	.000	0-0	.000	0	1	1	0.3	0	0	0	0	0	0	0.0
RV/RV VIRGINIA TECH	12/16/17	dnp	-	-	-	-	-	-	-	-	-	-	-	-	-	-	-	-	-
vs UCLA	12/23/17	dnp	-	-	-	-	-	-	-	-	-	-	-	-	-	-	-	-	-
RV/RV LOUISVILLE	12/29/17	2	0-0	.000	0-0	.000	0-0	.000	0	0	0	0.2	0	1	0	0	0	0	0.0
GEORGIA	12/31/17	dnp	-	-	-	-	-	-	-	-	-	-	-	-	-	-	-	-	-
at LSU	01/03/18	dnp	-	-	-	-	-	-	-	-	-	-	-	-	-	-	-	-	-
at #23/22 Tennessee	01/06/18	dnp	-	-	-	-	-	-	-	-	-	-	-	-	-	-	-	-	-
TEXAS A&M	01/09/18	3	0-1	.000	0-1	.000	0-0	.000	0	0	0	0.2	0	0	0	0	0	0	0.0
at Vanderbilt	01/13/18	dnp	-	-	-	-	-	-	-	-	-	-	-	-	-	-	-	-	-
at South Carolina	01/16/18	4	0-1	.000	0-1	.000	0-0	.000	0	0	0	0.1	0	0	0	0	0	0	0.0
Totals	0	23	0-5	.000	0-5	.000	0-0	.000	0	1	1	0.1	0	1	1	0	0	0	0.0
Comos played: 7						Do	houndal	aama: 0 1	1										

Games played: 7 Minutes/game: 3.3 FG Pct: 0.0 3FG Pct: 0.0 Rebounds/game: 0.1 Assists/game: 0.1 Turnovers/game: 0.1 Assist/turnover ratio: 1.0

Season Averages

Games played	7
Minutes/game	3.3
Points/game	
FG Pct	
3FG Pct	0.0
FT Pct	
Rebounds/game	0.1
Assists/game	
Turnovers/game	
Assist/turnover ratio	
Blocks/game:	
/ 0	

Points
FG Made
FG Attempts 1, 5x, last at South Carolina (01/16/18)
3FG Made
3FG Attempts 1, 5x, last at South Carolina (01/16/18)
FT Made
FT Attempts
Rebounds1, vs. Monmouth (12/09/17)
Assists

Minutes 6, last vs. Monmouth (12/09/17)

Career Highs

Season Highs

Points	3, twice, last vs. VALPO (12/07/16)
FG Made	1, twice, last vs. VALPO (12/07/16)
FG Attempts	3, twice, last vs. Arizona St. (11/28/16)
3FG Made	1, twice, last vs. VALPO (12/07/16)
3FG Attempts	3, vs. CLEVELAND ST. (11/23/16)
FT Made	2, vs. CANISIUS (11/13/16)
FT Attempts	3, vs CANISIUS (11/13/16)
Rebounds	
Assists	1, twice, last vs. LOUISVILLE (12/29/17)
Steals	
Blocks	
Minutes	8, vs. CLEVELAND ST. (11/23/16)

			Superlatives
	Season Stats		Career Stats
10+ points	-	10+ points	-
20+ points	-	20+ points	-
3+ assists	-	3+ assists	-
3+ steals	-	3+ steals	-
10+ rebounds	-	10+ rebounds	-
Double-doubles	-	Double-doubles	-
Dunks	-	Dunks	-

							Caree	Stati	stics							
Year	GP-GS	Min-Avg	FG-FGA	Pct	3FG-FGA	Pct	FT-FTA	Pct	Off-Def-Tot-Avg	PF-FO	Ast	то	Blk	Stl	Pts	Avg
2016-17	15-0	45-3.0	2-13	.154	2-12	.167	2-5	.400	1-2-3-0.2	3-0	1	2	1	0	8	0.5
2017-18	7-0	23-3.3	0-5	.000	0-5	.000	0-0	.000	0-1-1-0.1	0-0	1	1	0	0	0	0.0
TOTAL	22-0	68-3.1	2-18	.111	2-17	.118	2-5	.400	1-3-4-0.2	3-0	2	3	1	0	8	0.4



Jemarl **Baker**

Freshman • G • 6-4 • 182 lbs • Menifee, Calif. Eleanor Roosevelt • Undeclared/Exploratory Studies in Arts and Sciences



Bio Blast

- Pronunciation: like Jamal
- Underwent left knee surgery at the end of October and is expected to miss three months from the time of the surgery. Has begun working out
- Considered one of the premier shooters in the country whose range extends well beyond the college 3-point arc
- A consensus four-star prospect ranked among the top 100
- Averaged 17.1 points, 4.1 assists and 3.5 rebounds per game as a senior
- Led Roosevelt to its first-ever state title
- Honor-roll student in high school

Game-By-Game

Season Averages

Games played
Minutes/game
Points/game
FG Pct
3FG Pct
FT Pct
Rebounds/game
Assists/game
Turnovers/game
Assist/turnover ratio
Blocks/game:
,,,

Season Highs

Points
FG Made
FG Attempts
3FG Made
3FG Attempts
FT Made
FT Attempts
Rebounds
Assists
Steals
Blocks
Minutes

Career Highs

Points
FG Made
FG Attempts
3FG Made
3FG Attempts
FT Made
FT Attempts
Rebounds
Assists
Steals
Blocks
Minutes

Superlatives

10. mainta	
10+ points - 10+ points -	
20+ points - 20+ points -	
3+ assists - 3+ assists -	
3+ steals - 3+ steals -	
10+ rebounds - 10+ rebounds -	
Double-doubles - Double-doubles -	
Dunks - Dunks -	

Career Statistics

Year GP-GS Min-Avg FG-FGA Pct 3FG-FGA Pct FT-FTA Pct Off-Def-Tot-Avg PF-FO Ast TO Blk Stl Pts Avg 2017-18

TOTAL



Tai Wynyard

14

RS-Sophomore • F • 6-10 • 250 lbs • Auckland, New Zealand Rangitoto College • Undergraduate Studies

Bio Blast

- Pronunciation: tie WIN-yard
- Appeared in seven games in a row between Nov. 14 and Dec. 9. Missed time recently with a nagging back injury
- Played well in a season-high 12 minutes vs. Monmouth, trying his career high with four points
 while grabbing a career-high six boards. After the game, Calipari said of Wynyard: "One guy's misery is another guy's opportunity, and Tai was ready for his chance"
- Suited up for New Zealand at the 2017 FIBA U19 World Cup
- Averaged team highs in points (13.8) and rebounds (9.2) in six games for the Junior Tall Blacks
- Made 15 appearances in his redshirt freshman campaign
- Scored 11 points, had 13 rebounds and three blocks, while averaging 3.6 minutes a game
- Redshirted after enrolling midyear during the 2015-16 season
- Played for the New Zealand National Team in the FIBA 3-on-3 World Championships for a secondstraight year this summer
- Was the most valuable player in the 3-on-3 tournament in 2015 when he lead New Zealand to a

													G	a	m	e-	Ву	- C	an	ne
				Tota	al	3-Point	ers	Free th	rows		Rebour	nds								
Opponent	Date	qs	min	fg-fga	pct	3fq-fqa	pct	ft-fta	pct	off	def	tot	avq	pf	а	t/o	blk	stl	pts	avg
UTAH VALLEY	11/10/17		dnp	-	-	-	-	-	-	-	-	-	-	-	-	-	-	-	-	
VERMONT	11/12/17		dnp	-	-	-	-	-	-	-	-	-	-	-	-	-	-	-	-	-
vs #4/3 Kansas	11/14/17		7	0-1	.000	0-0	.000	0-0	.000	0	0	0	0.0	1	0	0	0	0	0	0.0
ETSU	11/17/17		3	0-0	.000	0-0	.000	0-0	.000	0	1	1	0.5	1	0	0	1	0	0	0.0
TROY	11/20/17		3	0-2	.000	0-0	.000	0-0	.000	2	1	3	1.3	0	0	0	0	0	0	0.0
FORT WAYNE	11/22/17		4	0-0	.000	0-0	.000	0-0	.000	0	0	0	1.0	1	0	1	0	0	0	0.0
UIC	11/26/17		5	2-2	1.000	0-0	.000	0-0	.000	1	2	3	1.4	1	0	0	0	0	4	0.8
HARVARD	12/2/17		2	0-0	.000	0-0	.000	0-0	.000	0	0	0	1.2	0	0	0	0	0	0	0.7
vs Monmouth	12/9/17		12	1-1	1.000	0-0	.000	2-2	1.000	2	4	6	1.9	3	0	2	0	2	4	1.1
RV/RV VIRGINIA TECH	12/16/17		dnp	-	-	-	-	-	-	-	-	-	-	-	-	-	-	-	-	-
vs UCLA	12/23/17		dnp	-	-	-	-	-	-	-	-	-	-	-	-	-	-	-	-	-
RV/RV LOUISVILLE	12/29/17		dnp	-	-	-	-	-	-	-	-	-	-	-	-	-	-	-	-	-
GEORGIA	12/31/17		7	0-1	.000	0-0	.000	0-0	.000	1	0	1	1.8	1	0	0	0	1	0	1.0
at LSU	01/03/18		dnp	-	-	-	-	-	-	-	-	-	-	-	-	-	-	-	-	-
at #23/22 Tennessee	01/06/18		dnp	-	-	-	-	-	-	-	-	-	-	-	-	-	-	-	-	-
TEXAS A&M	01/09/18		dnp	-	-	-	-	-	-	-	-	-	-	-	-	-	-	-	-	-
at Vanderbilt	01/13/18		dnp	-	-	-	-	-	-	-	-	-	-	-	-	-	-	-	-	-
at South Carolina	01/16/18		dnp	-	-	-	-	-	-	-	-	-	-	-	-	-	-	-	-	-
Totals		0	43	3-7	.429	0-0	.000	2-2	1.000	6	8	14	1.8	8	0	3	1	3	8	1.0

Games played: 8 Minutes/game: 5. Points/game: 1.0 FG Pct: 42.9 FT Pct: 100.0 Rebounds/game: 1.8 Turnovers/game: 0.4 Steals/game: 0.4 Blocks/game: 0.1

Season Averages

Games played	8
Minutes/game	5.4
Points/game	1.0
FG Pct	42.9
3FG Pct	
FT Pct	100.0
Rebounds/game	1.8
Assists/game	
Turnovers/game	0.4
Steals/game	
Blocks/game:	0.1

Season Highs

Points4, twice, last vs. Monmouth (12/09/17)
FG Made 2, vs. UIC (11/26/17)
FG Attempts
3FG Made
3FG Attempts
FT Made2, vs. Monmouth (12/09/17)
FT Attempts2, vs. Monmouth (12/09/17)
Rebounds6, vs. Monmouth (12/09/17)
Assists
Steals2, vs. Monmouth (12/09/17)
Blocks 1, vs. ETSU (11/17/17)
Minutes12, vs. Monmouth (12/09/17)

Points	.4, 3x, last vs. Monmouth (12/09/17)
FG Made	2. twice, last. vs. UIC (11/26/17)
FG Attempts	
3FG Made	
3FG Attempts	
FT Made	2, vs. Monmouth (12/09/17)
FT Attempts2,	twice, last vs. Monmouth (12/09/17)
Rebounds	6, vs. Monmouth (12/09/17)
Assists	
Steals	2, vs. Monmouth (12/09/17)
Blocks1	., four times, last vs. ETSU (11/17/17)
Minutes12,	twice, last vs. Monmouth (12/09/17)

			Superlatives
	Season Stats		Career Stats
10+ points	-	10+ points	-
20+ points	-	20+ points	-
3+ blocks	-	3+ blocks	-
3+ steals	-	3+ steals	-
10+ rebounds	-	10+ rebounds	-
Double-doubles	-	Double-doubles	-
Dunks	1	Dunks	1

							Career	Statis	tics							
Year	GP-GS	Min-Avg	FG-FGA	Pct	3FG-FGA	Pct	FT-FTA	Pct	Off-Def-Tot-Avg	PF-FO	Ast	то	Blk	Stl	Pts	Avg
2016-17	15-0	54-3.6	5-6	.833	0-0	.000	1-3	.333	5-8-13-0.9	11-0	1	2	3	1	11	0.7
2017-18	8-0	43-5.4	3-7	.429	0-0	.000	2-2	1.000	6-8-14-1.8	8-0	0	3	1	3	8	1.0
TOTAL	23-0	97-4.2	8-13	.615	0-0	.000	3-5	.600	11-16-27-1.2	19-0	1	5	4	4	19	0.8



Shai Gilgeous-Alexander

Freshman • G • 6-6 • 180 lbs • Hamilton, Canada Hamilton Heights • Undeclared/Exploratory Studies in Agriculture



Bio Blast

- Pronunciation: shay GILL-juss
- Has started in each of the past three games
- Leads the team in assists (75), steals (35), 3-point FG percentage (.455) and FT percentage (.824)
- Within reach, although recently losing ground, of Rajon Rondo's single-season school-record pace (2.6 in 2004-05) for steals per game at 1.9. Through 18 games in Rondo's freshman season he had 45 steals
- Scored in double figures in 10 of the last 15 games and in five of the last seven
- Scored 20 or more in three of the last seven
- Has tallied at least three assists in all but three games this season
- Had at least four assists in seven straight games prior to the South Carolina game
- Named MVP of the Louisville game by the Bluegrass Sports Comission
- Followed up his career-high 24 points vs. Louisville with a second straight 20-point performance from off the bench vs. Georgia and then 18 at LSU.
 - First Wildcat to score 20 or more points off the bench since Deron Feldhause in January 1992
- Originally from Canada, Gilgeous-Alexander was a member of the 2016 Canadian Men's U18 Na-

													(ia	m	e-	В	J-C	iar	me
				Total		3-Poin	ters	Free th	rows		Rebou	nds								
Opponent	Date	gs	min	fg-fga	pct	3fg-fga	pct	ft-fta	pct	off	def	tot	avg	pf	а	t/o	blk	stl	pts	avg
UTAH VALLEY	11/10/17	*	36	5-9	.556	1-2	.500	2-2	1.000	0	3	3	3.0	0	4	3	0	4	13	13.0
VERMONT	11/12/17		23	1-2	.500	0-0	.000	2-2	1.000	1	1	2	2.5	3	3	3	- 1	2	4	8.5
vs #4/3 Kansas	11/14/17		27	3-7	.429	0-1	.000	0-0	.000	0	4	4	3.0	3	3	6	0	3	6	7.7
ETSU	11/17/17		27	4-6	.667	1-1	1.000	1-1	1.000	1	1	2	2.8	1	6	2	0	2	10	8.3
TROY	11/20/17		27	2-5	.400	0-1	.000	2-2	1.000	0	5	5	3.2	1	2	3	0	1	6	7.8
FORT WAYNE	11/22/17		26	5-8	.625	0-0	.000	1-2	.500	1	2	3	3.2	3	4	2	0	4	11	8.3
UIC	11/26/17		28	6-10	.600	1-1	1.000	1-3	.333	1	4	5	3.4	3	6	2	0	2	14	9.1
HARVARD	12/2/17		28	2-8	.250	0-2	.000	8-8	1.000	1	3	4	3.5	0	3	2	- 1	2	12	9.5
vs Monmouth	12/9/17		32	4-8	.500	2-4	.500	5-6	.833	- 1	5	6	3.8	1	9	3	0	1	15	10.1
RV/RV VIRGINIA TECH	12/16/17	*	21	3-5	.600	1-1	1.000	2-2	1.000	0	0	0	3.4	3	- 1	0	0	2	9	10.0
vs UCLA	12/23/17		31	3-7	.429	0-2	.000	0-0	.000	- 1	2	3	3.4	2	5	1	0	1	6	9.6
RV/RV LOUISVILLE	12/29/17		33	9-16	.563	1-2	.500	5-6	.833	2	3	5	3.5	0	4	1	0	3	24	10.8
GEORGIA	12/31/17		33	4-9	.444	1-1	1.000	12-13	.923	3	2	5	3.6	0	4	1	2	3	21	11.6
at LSU	01/03/18		32	7-16	.438	1-2	.500	3-3	1.000	0	2	2	3.5	1	4	3	- 1	2	18	12.1
at #23/22 Tennessee	01/06/18		38	1-6	.167	0-0	.000	1-2	.500	2	1	3	3.5	0	6	5	0	2	3	11.5
TEXAS A&M	01/09/18	*	39	6-10	.600	0-0	.000	4-6	.667	1	6	7	3.7	1	5	3	2	- 1	16	11.8
at Vanderbilt	01/13/18	*	39	7-11	.636	1-1	1.000	7-10	.700	0	4	4	3.7	3	6	3	0	0	22	12.4
at South Carolina	01/16/18	*	28	3-9	.333	0-1	.000	0-0	.000	0	3	3	3.7	4	0	6	1	0	6	12.0
Totals		5	548	75-152	.493	10-22	.455	56-68	.824	15	51	66	3.7	29	75	49	8	35	216	12.0

Games played: 18 Minutes/game: 30.4 Points/game: 12.0 FG Pct: 49.3 3FG Pct: 45.5 FT Pct: 82.4 Rebounds/game: 3.7 Assists/game: 4.2 Turnovers/game: 2.7 Assist/turnover ratio: 1.5 Steals/game: 1.9 Blocks/game: 0.4

Season Averages

Games played	18
Minutes/game	30.4
Points/game	12.0
FG Pct	49.3
3FG Pct	45.5
FT Pct	82.4
Rebounds/game	3.7
Assists/game	4.2
Turnovers/game	2.7
Assist/turnover ratio	1.5
Steals/game	1.9
Blocks/game	0.4

Season Highs

Points	24, vs. LOUISVILLE (12/29/17)
FG Made	9, vs. LOUISVILLE (12/29/17)
FG Attempts	16, twice, last at LSU (01/03/18)
3FG Made	2, vs. Monmouth (12/09/17)
3FG Attempts	4, vs. Monmouth (12/09/17)
FT Made	12, vs. GEORGIA (12/31/17)
FT Attempts	13, vs. GEORGIA (12/31/17)
Rebounds	7, vs. TEXAS A&M (01/09/18)
Assists	9, vs. Monmouth (12/09/17)
Steals 4, twi	ce, last vs. FORT WAYNE (11/22/17)
Blocks2, tv	vice, last vs. TEXAS A&M (01/09/18)
Minutes 39,	twice, last at Vanderbilt (01/13/18)

Points	24, vs. LOUISVILLE (12/29/17)
FG Made	9, vs. LOUISVILLE (12/29/17)
FG Attempts	16, twice, last at LSU (01/03/18)
3FG Made	2, vs. Monmouth (12/09/17)
3FG Attempts	4, vs. Monmouth (12/09/17)
	12, vs. GEORGIA (12/31/17)
FT Attempts	13, vs. GEORGIA (12/31/17)
Rebounds	7, vs. TEXAS A&M (01/09/18)
Assists	9, vs. Monmouth (12/09/17)
Steals	4, twice, last vs. FORT WAYNE (11/22/17)
Blocks	2, twice, last vs. TEXAS A&M (01/09/18)
Minutes	39, twice, last at Vanderbilt (01/13/18)

			Superlatives					
	Season Stats	C	Career Stats					
10+ points	11	10+ points	11					
20+ points	3	20+ points	3					
3+ assists	15	3+ assists	15					
3+ steals	5	3+ steals	5					
10+ rebounds	-	10+ rebounds	=					
Double-doubles	-	Double-doubles	-					
Dunks	5	Dunks	5					

Career Statistics																
Year	GP-GS	Min-Avg	FG-FGA	Pct	3FG-FGA	Pct	FT-FTA	Pct	Off-Def-Tot-Avg	PF-FO	Ast	то	Blk	Stl	Pts	Avg
2017-18	18-5	548-30.4	75-152	.493	10-22	.455	56-68	.824	15-51-66-3.7	29-0	75	49	8	35	216	12.0
TOTAL	18-5	548-30.4	75-152	.493	10-22	.455	56-68	.824	15-51-66-3.7	29-0	75	49	8	35	216	12.0



PJ Washington

Freshman • F • 6-7 • 236 lbs • Dallas Findlay Prep • Undeclared/Exploratory Studies in Communication



Bio Blast

- Scored in double figures in five straight. Has scored 10 or more in nine of the last 12
- Three blocks behind Nick Richards for the team lead with 20
- Said to have lost 15 pounds in the two and a half weeks leading up to the Monmouth game, in which he had his first career 20-point game in addition to four blocks. Averaging 13.8 points since
- Posted a double-double against Vermont, the Wildcats' first of the season
- On the preseason watch list for the Karl Malone Award, presented annually by the Naismith Memorial Basketball Hall of Fame to the nation's top power forward
- Rated as high as the No. 12 overall prospect in the class of 2017 rankings by ESPN
- All-USA Boys Basketball Second Team
- Played in the 2017 McDonald's All American Game and the Jordan Brand Classic
- Won most valuable player honors at the inaugural Allen Iverson Roundball Classic
- Started all five games and averaged 10.0 points and 4.0 rebounds for the gold-medal winning 2016 USA Men's U18 National Team in Chile
- Suited up for Coach Calipari and Team USA at the 2017 FIBA U19 World Cup. Averaged a team-high 12.9 points per game and also added 5.1 rebounds per outing

													C	ia	m	e-	Ву	/ - G	ar	ne
				Tota	al	3-Poir	nters	Free th	rows		Rebou	nds								
Opponent	Date	gs	min	fg-fga	pct	3fg-fga	pct	ft-fta	pct	off	def	tot	avg	pf	а	t/o	blk	stl	pts	avg
UTAH VALLEY	11/10/17	*	19	1-1	1.000	0-0	.000	3-6	.500	1	2	3	3.0	2	2	4	0	0	5	5.0
VERMONT	11/12/17	*	35	7-14	.500	0-0	.000	3-7	.429	2	8	10	6.5	2	2	2	1	0	17	11.0
vs #4/3 Kansas	11/14/17	*	24	0-3	.000	0-0	.000	2-2	1.000	0	2	2	5.0	3	3	4	4	0	2	8.0
ETSU	11/17/17	*	29	6-8	.750	0-0	.000	0-5	.000	5	3	8	5.8	5	4	6	1	0	12	9.0
TROY	11/20/17	*	22	2-4	.500	0-0	.000	0-0	.000	3	5	8	6.2	3	4	4	0	0	4	8.0
FORT WAYNE	11/22/17	*	25	2-5	.400	0-1	.000	3-8	.375	- 1	2	3	5.7	1	0	0	0	0	7	7.8
UIC	11/26/17	*	24	6-7	.857	0-0	.000	5-7	.714	- 1	4	5	5.6	3	4	1	1	0	17	9.1
HARVARD	12/2/17	*	18	1-2	.500	0-0	.000	1-2	.500	- 1	4	5	5.5	5	1	1	0	0	3	8.4
vs Monmouth	12/9/17	*	32	5-8	.625	1-2	.500	9-9	1.000	2	4	6	5.6	2	1	3	4	0	20	9.7
RV/RV VIRGINIA TECH	12/16/17	*	33	4-10	.400	1-2	.500	2-4	.500	2	3	5	5.5	1	5	2	1	1	11	9.8
vs UCLA	12/23/17	*	27	3-8	.375	0-1	.000	3-3	1.000	3	1	4	5.4	0	1	0	1	1	9	9.7
RV/RV LOUISVILLE	12/29/17	*	31	5-10	.500	0-1	.000	6-6	1.000	2	5	7	5.5	1	2	2	1	0	16	10.3
GEORGIA	12/31/17	*	15	2-5	.400	0-1	.000	3-6	.500	- 1	1	2	5.2	5	1	0	2	1	7	10.0
at LSU	01/03/18	*	36	8-11	.727	0-1	.000	2-4	.500	3	3	6	5.3	3	2	1	2	0	18	10.6
at #23/22 Tennessee	01/06/18	*	23	6-8	.750	0-1	.000	1-3	.333	0	3	3	5.1	1	1	2	2	3	13	10.7
TEXAS A&M	01/09/18	*	32	5-11	.455	1-2	.500	5-10	.500	- 1	3	4	5.1	4	3	0	0	2	16	11.1
at Vanderbilt	01/13/18	*	38	2-4	.500	1-1	1.000	5-8	.625	3	5	8	5.2	2	2	4	0	0	10	11.0
at South Carolina	01/16/18	*	33	2-3	.667	0-1	.000	6-10	.600	0	2	2	5.1	4	2	2	0	2	10	10.9
Totals		18	496	67-122	549	4-14	286	59-100	590	31	60	91	5.1	47	40	38	20	10	197	10.9

Games played: 18 Minutes/game: 27.6 Points/game: 10.9 FG Pct: 54.9 3FG Pct: 28.6 FT Pct: 59.0 Rebounds/game: 5.1 Assists/game: 2.2 Turnovers/game: 2.1 Assist/turnover ratio: 1.1 Steals/game: 0.6 Blocks/game: 1.1

Season Averages

Games played	18
Minutes/game	27.6
Points/game	10.9
FG Pct	54.9
3FG Pct	28.6
FT Pct	59.0
Rebounds/game	5.1
Assists/game	2.2
Turnovers/game	2.1
Assist/turnover ratio	1.1
Steals/game	0.6
Blocks/game	1.1

Season Highs

Points2	0, vs. Monmouth (12/09/17)
FG Made	8, at LSU (01/03/18)
FG Attempts	14, vs. VERMONT (11/12/17)
3FG Made 1, 4x,	last at Vanderbilt (01/13/18)
3FG Attempts2, 3x, la	st vs. TEXAS A&M (01/09/18)
FT Made	9, vs. Monmouth (12/09/17)
FT Attempts. 10, twice, last	at South Carolina (01/16/18)
Rebounds	10, vs. VERMONT (11/12/17)
Assists5, v	s. VIRGINIA TECH (12/16/17)
Steals	3, at Tennessee (01/06/18)
Blocks4, twice, la	st vs. Monmouth (12/09/17)
Minutes	38, at Vanderbilt (01/13/18)

Points	20, vs. Monmouth (12/09/17)
FG Made	
FG Attempts	14, vs. VERMONT (11/12/17)
3FG Made	1, 4x, last at Vanderbilt (01/13/18)
3FG Attempts	.2, 3x, last vs. TEXAS A&M (01/09/18)
FT Made	9, vs. Monmouth (12/09/17)
FT Attempts. 10, tw	vice, last at South Carolina (01/16/18)
Rebounds	10, vs. VERMONT (11/12/17)
Assists	5, vs. VIRGINIA TECH (12/16/17)
Steals	
Blocks4,	twice, last vs. Monmouth (12/09/17)
Minutes	38, at Vanderbilt (01/13/18)

			Superlatives
Sea	son Stats	Career Stats	
10+ points	10	10+ points	9
20+ points	1	20+ points	1
3+ blocks	2	3+ blocks	2
3+ assists	6	3+ assists	6
10+ rebounds	1	10+ rebounds	1
Double-doubles	1	Double-doubles	1
Dunks	16	Dunks	16

	Career Statistics															
Year	GP-GS	Min-Avg	FG-FGA	Pct	3FG-FGA	Pct	FT-FTA	Pct	Off-Def-Tot-Avg	PF-FO	Ast	TO	Blk	Stl	Pts	Avg
2017-18	18-18	496-27.6	67-122	.549	4-14	.286	59-100	.590	31-60-91-5.1	47-3	40	38	20	10	197	10.9
TOTAL	18-18	496-27.6	67-122	.549	4-14	.286	59-100	.590	31-60-91-5.1	47-3	40	38	20	10	197	10.9



Dillon **Pulliam**

30

RS-Junior • G • 6-3 • 195 lbs • Cynthiana, Ky. Transylvania University • Computer Engineering

Bio Blast

- Made his first two appearances of the season in consecutive games at the end of November, against Fort Wayne and UIC
- Made six appearances during the 2016-17 season
- Sat out the 2015-16 season due to NCAA transfer rules
- Played his freshman season at Transylvania University where he averaged 4.8 points and 3.4 rebounds per game
- SEC Academic Honor Roll member
- Dean's List for the fall 2016 and spring 2017 semesters
- Took a mission trip to Belize during summer 2016 with Sports Reach

Game-By-Game UTAH VALLEY VERMONT 11/10/17 11/12/17 vs #4/3 Kansas ETSU 11/14/17 11/17/17 dnp dnp TROY 11/20/17 FORT WAYNE UIC HARVARD 11/22/17 11/26/17 12/2/17 dnp 0 vs Monmouth RV/RV VIRGINIA TECH 12/9/17 .000 .000 0-0 12/16/17 12/23/17 dnp vs UCLA RV/RV LOUISVILLE GEORGIA 12/29/17 12/31/17 01/03/18 0 0.0 0 0 0 0 0 0 0.0 0-0 .000 0-0 .000 0-0 at LSU at #23/22 Tennessee TEXAS A&M 01/06/18 01/09/18 01/13/18 at Vanderbilt at South Caroli Totals 01/16/18 0-0

Games played: 4 Minutes/game: 0.8

Season Averages

Games played	4
Minutes/game	0.8
Points/game	
FG Pct.	
3FG Pct	
FT Pct	
Rebounds/game	
Assists/game	
Turnovers/game	
Assist/turnover ratio	
Steals/game	
Blocks/game	

Season Highs

Points
FG Made
FG Attempts
3FG Made
3FG Attempts
FT Made
FT Attempts
Rebounds
Assists
Steals
Blocks
Minutes1,3x, last vs. LOUISVILLE (12/29/17)

Career Highs

Points
FG Made
FG Attempts
3FG Made
3FG Attempts
FT Made
FT Attempts
Rebounds
Assists
Steals
Blocks
Minutes2, three times, last vs. TEXAS A&M (1/3/7)

Superlatives

Se	eason Stats	C	areer Stats	
10+ points	-	10+ points	-	
20+ points	-	20+ points	-	
3+ assists	=	3+ assists	-	
3+ steals	-	3+ steals	-	
10+ rebounds	-	10+ rebounds	-	
Double-doubles	-	Double-doubles	-	
Dunks	-	Dunks	_	

	Career Statistics															
Year	GP-GS	Min-Avg	FG-FGA	Pct	3FG-FGA	Pct	FT-FTA	Pct	Off-Def-Tot-Avg	PF-FO	Ast	TO	Blk	Stl	Pts	Avg
2016-17	6-0	8-1.3	0-1	.000	0-0	.000	0-0	.000	0-1-1-0.2	0-0	1	1	0	0	0	0.0
2017-18	4-0	3-0.8	0-0	.000	0-0	.000	0-0	.000	0-0-0-0.0	0-0	0	0	0	0	0	0.0
TOTAL	10.0	11 1 1	0.1	000	0.0	000	0.0	000	0 1 1 0 1	0.0	1	1	0	0	0	0.0



Wenyen Gabriel

Sophomore • F • 6-9 • 205 lbs • Manchester, N.H. Wilbraham & Monson Academy • Pre-Communication



Bio Blast

Pronunciation:	WHEN-yer
----------------------------------	----------

- One back of Nick Richards for the team lead with 22 blocks this season
- Had his eight-game streak of at least one made 3-point field goal snapped at Vanderbilt
- Grabbed 10 rebounds and hit two key 3-pointers in the SEC-opening win over Georgia
- Scored a season-high 16 points vs. UCLA, including a career-high-tying three 3s
- It was his most points since his career-high 23 vs. LSU on Feb. 7, 2017
- Averaging 5.6 rebounds per game, tied with Kevin Knox for the team lead
- Grabbed a team-high 13 rebounds and tied for the team high with three blocks vs. Utah Valley
- Leading returner for the Wildcats. Top returner in terms of minutes, scoring, rebounds, assists, blocks and steals
- Appeared in 38 games, making 23 starts as a freshman
- Recorded a double-double with 11 points and 10 rebounds in the exhibition win vs. Thomas More
- Transformed his body in the offseason with added muscle
- Had a career-high 23 points, tying his personal bests for 3-pointers made (three) and free throws made (six) to go along with eight rebounds vs. LSU last season

												G	ar	ne	e-E	3 y	-G	an	ne
0	D-t	_:-	Tota		3-Poin		Free th		off	Rebou			-6		4/-	EII.			
Opponent UTAH VALLEY	Date gs 11/10/17	min 23	fg-fga 3-13	.231	3fg-fga 1-4	.250	ft-fta 0-0	.000	6	def 7	13	13.0	pf 3	a 3	t/o 0	blk 3	stl 1	pts 7	7.0
VERMONT	11/12/17	20	1-2	.500	0-1	.000	0-0	.000	0	2	2	7.5	3	1	1	1	0	2	4.5
vs #4/3 Kansas	11/14/17	18	1-3	.333	0-1	.000	1-2	.500	Ö	2	2	5.7	3	Ö	1	1	1	3	4.0
ETSU	11/17/17	18	2-4	.500	1-2	.500	0-1	.000	1	3	4	5.3	1	1	0	1	0	5	4.3
TROY	11/20/17	27	3-5	.600	1-2	.500	5-6	.833	1	5	6	5.4	2	1	1	2	0	12	5.8
FORT WAYNE	11/22/17	19	3-4	.750	1-2	.500	2-5	.400	2	8	10	6.2	1	1	4	0	1	9	6.3
UIC	11/26/17	23	1-4	.250	1-3	.333	0-0	.000	1	3	4	5.9	3	2	0	2	1	3	5.9
HARVARD	12/2/17	22	1-3	.333	0-0	.000	3-4	.750	0	2	2	5.4	1	0	1	2	3	5	5.8
vs Monmouth	12/9/17	23	3-5	.600	1-3	.333	1-3	.333	1	3	4	5.2	3	0	0	3	1	8	6.0
RV/RV VIRGINIA TECH	12/16/17	21	3-5	.600	1-2	.500	0-0	.000	3	6	9	5.6	3	0	2	0	1	7	6.1
vs UCLA	12/23/17	26	6-10	.600	3-4	.750	1-2	.500	6	0	6	5.6	3	0	1	1	2	16	7.0
RV/RV LOUISVILLE	12/29/17	23	1-2	.500	1-1	1.000	0-0	.000	2	5	7	5.8	2	1	2	2	0	3	6.7
GEORGIA	12/31/17	34	2-9	.222	2-5	.400	0-0	.000	3	7	10	6.1	4	0	3	1	1	6	6.6
at LSU	01/03/18	22	1-3	.333	1-3	.333	1-2	.500	1	3	4	5.9	3	1	0	0	3	4	6.4
at #23/22 Tennessee	01/06/18	19	4-5	.800	3-4	.750	0-1	.000	0	1	1	5.6	5	1	1	0	1	11	6.7
TEXAS A&M	01/09/18	32	1-5	.200	1-4	.250	0-0	.000	0	3	3	5.4	4	0	3	0	1	3	6.5
at Vanderbilt	01/13/18	29	3-8	.375	0-4	.000	1-4	.250	2	7	9	5.6	2	1	1	2	1	7	6.5
at South Carolina	01/16/18	15	1-1	1.000	0-0	.000	1-1	1.000	1	5	6	5.7	5	0	1	_1_	0	3	6.3
Totals	0	414	40-91	440	18-45	400	16-31	516	30	72	102	5.7	51	13	22	22	18	114	6.3

Games played: 18 Minutes/game: 23.0 Points/game: 6.3 FG Pct: 44.0 3FG Pct: 40.0 FT Pct: 51.6 Rebounds/game: 5.7 Assists/game: 0.7 Turnovers/game: 1.2 Assist/turnover ratio: 0.6 Steals/game: 1.0 Blocks/game: 1.2

Season Averages

Games played	18
Minutes/game	23.0
Points/game	6.3
FG Pct	44.0
3FG Pct	40.0
FT Pct	51.6
Rebounds/game	5.7
Assists/game	0.7
Turnovers/game	1.2
Assist/turnover ratio	0.6
Steals/game	1.0
Blocks/game	1.2

Season Highs

Points	16, vs. UCLA (12/23/17)
FG Made	6, vs. UCLA (12/23/17)
FG Attempts	13, vs. UTAH VALLEY (11/10/17)
3FG Made	. 3, twice, last at Tennessee (01/06/18)
3FG Attempts	5, vs. GEORGIA (12/31/17)
FT Made	5, vs. TROY (11/20/17)
FT Attempts	6, vs. TROY (11/20/17)
Rebounds	13, vs. UTAH VALLEY (11/10/17)
Assists	3, vs. UTAH VALLEY (11/10/17)
Steals	3, twice, last at LSU (1/3/18)
Blocks	3, twice, last vs. Monmouth (12/09/17)
Minutes	34, vs. GEORGIA (12/31/17)

Career Highs

Points	23, vs. LSU (2/7/17)
FG Made	7, vs. LSU (2/7/17)
FG Attempts	13, vs. UTAH VALLEY (11/10/17)
3FG Made	3, 5x, last at Tennessee (01/06/18)
3FG Attempts	8 vs. SOUTH CAROLINA (1/21/17)
FT Made	6, twice, last vs. LSU (2/7/17)
FT Attempts	7, vs. LSU (2/7/17)
Rebounds	16, vs. AUBURN (1/14/17)
Assists	6, vs. CLEVELAND STATE (11/23/16)
Steals	3, 3x, last at LSU (1/3/18)
Blocks	. 3, 5x, last vs. Monmouth (12/09/17)
Minutes	34, vs. GEORGIA (12/31/17)

			Superlatives
	Season Stats	Career Stats	
10+ points	3	10+ points	10
20+ points	=	20+ points	1
3+ blocks	2	3+ blocks	5
3+ steals	2	3+ steals	3
10+ rebounds	3	10+ rebounds	5
Double-doubles	=	Double-doubles	1
Dunks	2	Dunks	7

	Career Statistics															
Year	GP-GS	Min-Avg	FG-FGA	Pct	3FG-FGA	Pct	FT-FTA	Pct	Off-Def-Tot-Avg	PF-FO	Ast	то	Blk	Stl	Pts	Avg
2016-17	38-23	676-17.8	60-148	.405	20-63	.317	34-55	.618	61-123-184-4.8	91-2	26	29	34	11	174	4.6
2017-18	18-0	414-23.0	40-91	.440	18-45	.400	16-31	.516	30-72-102-5.7	51-2	13	22	22	18	114	6.3
TOTAL	56-23	1090-19.5	100-239	.418	38-108	.352	50-86	.581	91-195-286-5.1	142-4	39	51	56	29	288	5.1

BOX SCORES

GAME ONE #5/4 KENTUCKY 73, UTAH VALLEY 63

Official Basketball Box Score -- Game Totals -- Final Statistics Utah Valley vs Kentucky 11/10/17 7:00 pm at Rupp Arena - Lexington, KY

Uta	ah Valley 63 • 0-1														
			Total	3-Ptr			boun								
••	Player		FG-FGA	FG-FGA	FT-FTA	Off	Def	Tot	PF	TP	Α	TO	Blk	StI	Min
00	Manyang, Akolda	С	3-4	0-0	0-3	3	4	7	3	6	1	2	5	0	23
02	Toolson, Jake	q	3-9	1-1	4-4	1	2	3	3	11	2	2	0	2	22
03	Randolph, Brandon	9	4-7	1-2	1-2	1	1	2	2	10	7	4	0	2	35
11	Toolson, Conner	q	3-11	2-9	2-2	0	2	2	4	10	1	2	0	1	34
25	Ogbe, Kenneth	q	4-10	1-4	3-5	2	5	7	2	12	0	3	1	0	35
01	Calvert, Cory		0-0	0-0	0-0	0	0	0	0	0	0	1	0	0	1
10	Nakwaasah, Ben		1-5	0-1	2-2	1	1	2	4	4	1	2	0	1	20
12	Tahvanainen, Joonas		0-0	0-0	0-0	0	0	0	0	0	0	0	0	0	5
22	Neilson, Isaac		5-10	0-1	0-0	3	5	8	2	10	0	1	2	2	25
	Team					5	3	8				3			
	Totals	Τ	23-56	5-18	12-18	16	23	39	20	63	12	20	8	8	200
3FG	% 1st Half: 2-8 25.0% 2	2nc		-26 42.3 10 30.0 10 40.0	7% Gan	ne:	23-56 5-18 12-18	27	.1% .8% .7%						Deadbal sebound 2,2

Ke	ntucky 73 • 1-0														
			Total	3-Ptr		Rel	bour	ids .							
	Player		FG-FGA	FG-FGA	FT-FTA	Off	Def	Tot	PF	TP	Α	TO	Blk	StI	Min
04	Richards, Nick	f	4-7	0-0	2-3	2	1	3	3	10	0	2	3	1	24
05	Knox, Kevin	f	3-13	1-4	5-6	2	4	6	3	12	4	2	1	4	37
25	Washington, PJ	f	1-1	0-0	3-6	1	2	3	2	5	2	4	0	0	19
03	Diallo, Hamidou	9	8-16	2-4	0-0	2	3	5	2	18	3	1	0	0	25
22	Gilgeous-Alexander	q	5-9	1-2	2-2	0	3	3	0	13	4	3	0	4	36
00	Green, Quade		0-4	0-1	4-4	0	0	0	1	4	1	0	0	0	21
01	Killeya-Jones, Sacha		2-3	0-0	0-2	2	0	2	4	4	0	1	1	1	15
32	Gabriel, Wenyen		3-13	1-4	0-0	6	7	13	3	7	3	0	3	1	23

Team 3 0 3 1 1
Totals 26-66 5-15 16-23 18 20 38 18 73 17 14 8 11 200 FG % 1st Half: 7-34 20.6% 2nd half: 19-32 59.4% Game: 26-66 39.4% 3FG % 1st Half: 2-8 25.0% 2nd half: 3-7 42.9% Game: 5-15 33.3% FT % 1st Half: 9-11 81.8% 2nd half: 7-12 58.3% Game: 16-23 69.6% Officials: Joe Lindsay, Todd Austin, Nate Green Technical fouls: Utah Valley-None. Kentucky-None.

Score by periods	1st	2nd	Total
Utah Valley	34	29	63
Kentucky	25	48	73

| In Off 2nd Fast | Points Paint T/O Chance Break Bench UTVALLE 34 16 8 6 14 UK 34 23 10 20 15 Score tied - 5 times. Lead changed - 4 times. Last FG - UTVALLEY 2nd-00:18, UK 2nd-01:24. Largest lead - UTVALLEY by 12 2nd-19:26, UK by 14 2nd-06:25. UTVALLEY led for 17:08. UK led for 20:04. Game was tied for 02:48.

Score by periods	1st	2nd	Total
Vermont	24	45	69
Kentucky	36	37	73

Last FG - VERMONT 2nd-01:42, UK 2nd-03:13. Largest lead - VERMONT by 2 1st-19:13, UK by 14 2nd-19:51. VERMONT led for 01:05. UK led for 37:03. Game was tied for 01:51.

GAME FOUR #7/4 KENTUCKY 78, ETSU 61

Official Basketball Box Score -- Game Totals -- Final Statistics ETSU vs Kentucky 11/17/17 7:00 pm at Rupp Arena - Lexington, KY

ET:	SU 61 • 1-2														
			Total	3-Ptr		Re	bour	ıds							
••	Player		FG-FGA	FG-FGA	FT-FTA	Off	Def		PF	TP	A	TO	Blk	Stl	Min
02	Burrell, David	f	5-15	1-6	0-0	4	1	5	2	11	1	2	1	0	29
33	Armus, Mladen	f	1-2	0-0	2-4	7	2	9	2	4	1	1	1	1	23
01	Bradford, Desonta	g	2-11	0-4	2-2	2	2	4	1	6	6	5	0	2	38
11	Payne, Devontavius	g	2-12	2-9	0-0	1	0	1	3	6	1	3	0	0	20
12	McCloud, Jalan	g	1-6	1-4	1-2	1	1	2	2	4	2	2	0	1	18
00	Obi-Rapu, Kanayo		2-7	1-3	2-2	1	0	1	2	7	0	0	0	0	15
03	Hodges, Bo		0-0	0-0	0-0	0	1	1	1	0	0	1	0	1	5
04	Williams, Jason		0-0	0-0	0-0	0	0	0	0	0	0	1	0	0	3
05	Jurkin, Peter		7-8	1-1	2-2	0	7	7	4	17	0	0	0	0	25
20	Harrison, James		0-3	0-0	0-2	0	0	0	0	0	0	0	0	0	- 4
24	Long, Jermaine		2-4	2-4	0-0	0	3	3	2	6	3	1	0	3	20
	Team					3	1	4							
	Totals	_	22-68	8-31	9-14	19	18	37	19	61	14	16	2	8	200
3FG FT	% 1st Half: 6-18 33.3%	no	half: 2	-36 27.8 -13 15.4 -14 64.3	1% Gar	ne:	22-61 8-31 9-14	25	.4% .8% .3%						Deadball Sebound 2,2
	,		Total	3-Ptr		Re	bour	rds							
	Player		FG-FGA	FG-FGA	FT-FTA	Off	Def	Tot	PF	TP	A	то	Blk	Stl	Min
04	Richards, Nick	f	1-1	0-0	0-1	0	3	3	3	2	0	0	0	0	11
05	Knox, Kevin	f	6-13	4-7	1-4	0	10	10	3	17	2	6	1	0	34
25	Washington, PJ	f	6-8	0-0	0-5	5	3	8	5	12	4	6	1	0	29
00	Green, Quade	a	9-13	3-5	0-1	0	0	0	1	21	3	3	0	1	26
03	Diallo, Hamidou	å	3-7	0-1	1-2	0	4	4	2	7	0	2	1	1	27
	William Janes Casha		2.0	0.0	0.0	-	-		-						25

FG % 1st Half: 16-29 55.2% 2nd half: 17-29 58.6% Game: 33-58 56.9% 3FG % 1st Half: 4-9 44.4% 2nd half: 5-7 71.4% Game: 9-16 56.3% FT % 1st Half: 0-3 0.0% 2nd half: 3-12 25.0% Game: 3-15 20.0% Officials: Doug Shows, Don Daily, Gerald Williams Technical fouls: ETSU-None. Kentucky-None.

Score by periods	1st	2nd	Total
ETSU	30	31	61
Kentucky	36	42	78
st FG - ETSU 2nd-00:32, UI	K 2nd-01:15		

Largest lead - ETSU 2nd-00:32, UK 2nd-01:15. Largest lead - ETSU by 10 1st-12:18, UK by 22 2nd-01:15. ETSU led for 14:26. UK led for 25:10. Game was tied for 00:24.

Bench 30 19

GAME SEVEN #8/8 KENTUCKY 107, UIC 73

Official Basketball Box Score -- Game Totals -- Final Statistics UIC vs Kentucky 11/26/17 6:00 pm at Rupp Arena - Lexington, KY

			Total	3-Ptr		Rel	boun	ds							
••	Player		FG-FGA	FG-FGA	FT-FTA	Off	Def	Tot	PF	TP	Α	TO	Blk	Sti	Min
10	Dixson, Dikembe	f	4-12	0-3	6-10	0	2	2	3	14	1	3	0	0	31
13	Blount, Jordan	f	0-0	0-0	0-0	0	0	0	5	0	0	5	1	0	13
21	Odiase, Tai	f	6-11	0-0	3-5	5	3	8	1	15	1	1	3	1	34
00	Matthews, Dominique	g	5-12	2-5	0-0	2	0	2	3	12	1	3	0	1	20
04	Ferguson, Tarkus	g	0-4	0-2	0-0	1	1	2	0	0	2	0	0	2	12
01	Ottey, Marcus		2-10	1-3	0-0	1	2	3	5	5	0	3	1	0	21
02	Diggins, Michael		0-2	0-1	0-0	0	1	1	1	0	1	1	0	1	14
03	Wiley, Jacob		0-0	0-0	0-0	0	1	1	0	0	0	0	0	0	3
15	Boahen, Godwin		6-9	2-4	3-5	1	3	4	0	17	1	3	0	2	27
32	Robinson, Clint		3-4	0-0	4-4	3	3	6	4	10	0	0	1	0	25
	Team					2	2	4				2			
	Totals		26-64	5-18	16-24	15	18	33	22	73	7	21	6	7	200
3FC	6 % 1st Half: 12-29 41.4% 6 % 1st Half: 3-11 27.3% 7 % 1st Half: 8-10 80.0%	2nd	half: 2	-35 40.0 -7 28.6 14 57.1	% Gan	16:	26-64 5-18 16-24	27	1.6% 1.8% 1.7%						Deadba Seboun

Ke	ntucky 107 • 6-1, 0-0														
			Total	3-Ptr		Rel	bour	ds							
	Player		FG-FGA	FG-FGA	FT-FTA	Off	Def	Tot	PF	TP	A	TO	Blk	Sti	Min
04	Richards, Nick	f	4-6	0-0	3-5	1	2	3	1	11	1	0	3	0	22
05	Knox, Kevin	f	9-13	0-4	7-10	0	2	2	1	25	1	2	1	1	33
25	Washington, PJ	f	6-7	0-0	5-7	1	4	5	3	17	4	1	1	0	24
00	Green, Quade	g	5-7	2-3	0-0	0	6	6	2	12	4	4	0	1	21
03	Diallo, Hamidou	g	8-11	0-0	3-3	1	2	3	3	19	4	3	0	1	26
01	Killeya-Jones, Sacha		1-2	0-0	0-0	1	2	3	1	2	0	1	0	0	12
10	David, Jonny		0-0	0-0	0-0	0	0	0	1	0	0	2	0	0	2
12	Calipari, Brad		0-1	0-1	0-0	0	0	0	0	0	0	0	0	0	3
14	Wynyard, Tai		2-2	0-0	0-0	1	2	3	1	4	0	0	0	0	5
22	Gilgeous-Alexander		6-10	1-1	1-3	1	4	5	3	14	6	2	0	2	28
30	Pulliam, Dillon		0-0	0-0	0-0	0	0	0	0	0	0	0	0	0	1
32	Gabriel, Wenyen		1-4	1-3	0-0	1	3	4	3	3	2	0	2	1	23
	Team					3	0	3							
_	Totale		42-63	4-17	10.78	10	27	37	10	107	22	15	7	- 6	200

FG % 1st Half: 20-30 66.7% 2nd half: 22-33 66.7% Game: 42-63 66.7% 3FG % 1st Half: 1:5 20.0% 2nd half: 3:7 42.9% Game: 4:12 33.3% FT % 1st Half: 11:4 78.6% 2nd half: 8:14 57.1% Game: 19:28 67.9%

core by periods	1st	2nd	Total		In	Off	2nd	Fast	
IC	35	38	73	Points	Paint	T/O	Chance	Break	Ben
entucky	52	55	107	UEC UK	34 60	13 36	14 15	14	32 23
st FG - UIC 2nd-00:14, UK			1.04-10				- 0 times		

GAME TWO #5/4 KENTUCKY 73, VERMONT 69

Official Basketball Box Score -- Game Totals -- Final Statistics Vermont vs Kentucky 11/12/17 3:30 pm at Rupp Arena - Lexington, KY

ve	rmont 69 • 0-1													
		Total	3-Ptr			oun								
••	Player	FG-FGA	FG-FGA	FT-FTA		Def '	Tot	PF	TP	Α		Blk	Stl	Min
03	Lamb, Anthony r	5-9	2-4	3-4	2	5	7	4	15	0	1	0	0	28
35	Henson, Payton r	3-9	2-6	1-2	1	5	6	2	9	2	2	0	0	35
02	Bell-Haynes, Trae g	8-15	0-3	0-2	1	0	1	4	16	5	3	0	1	31
20	Duncan, Ernie a	3-11	3-10	1-2	0	2	2	3	10	2	0	1	0	32
21	Duncan, Everett o	1-3	1-3	0-0	0	4	4	0	3	0	0	0	0	24
00	Smith, Stef	0-1	0-0	0-0	0	1	1	1	0	3	0	0	0	9
01	Nash, Skyler	1-1	1-1	0-0	0	0	0	0	3	0	0	0	0	6
14	Ward, Cam	0-1	0-1	0-0	0	0	0	1	0	1	0	0	0	8
25	Urguhart, Drew	5-8	1-1	2-3	1	2	3	3	13	1	1	0	0	27
	Team				1	2	3							
	Totals	26-58	10-29	7-13	6	21	27	18	69	14	7	1	1	200
	r % 1st Half: 1-2 50.0% 2n ntucky 73 • 2-0		-11 54.5	o‰ Gar	ne: :		-	.8%						3,3
		Total	3-Ptr			oun								
**	Player		FG-FGA					PF	TP	Α	TO		Stl	Min
04	Richards, Nick r	1-2	0-0	0-0	2	2	4	2	2	1	0	0	0	13
05	Knox, Kevin r	3-10	1-4	4-4	0	8	8	2	11	1	2	0	0	35
25	Washington, PJ f	7-14	0-0											
				3-7	2		10	2	17	2	2	1	0	
	Green, Quade g	6-11	1-2	2-2	1	3	4	1	15	4	2	0	0	26
03	Diallo, Hamidou q	6-13	1-2	2-2 3-4	1 0	3	4	1 4	15 16	4	1 0	0	0	26
03	Diallo, Hamidou (Killeya-Jones, Sacha	6-13 1-2	1-2 0-0	2-2 3-4 4-4	0 2	1 2	4	1 4 0	15 16 6	4 3 0	2 1 0	0 1 0	0	26 30 18
03 01 22	Diallo, Hamidou q Killeya-Jones, Sacha Gilgeous-Alexander	6-13 1-2 1-2	1-2 0-0 0-0	2-2 3-4 4-4 2-2	1 0 2	3 1 2 1	4 4 2	1 4 0 3	15 16 6 4	4 3 0 3	1 0 0 3	0 1 0	0 1 0 2	26 30 18 23
03 01 22	Diallo, Hamidou Killeya-Jones, Sacha Gilgeous-Alexander Gabriel, Wenyen	6-13 1-2	1-2 0-0	2-2 3-4 4-4	1 0 2 1 0	3 1 2 1 2	4 2 2	1 4 0	15 16 6	4 3 0	2 1 0 0 3 1	0 1 0	0	26 30 18 23
03 01 22	Diallo, Hamidou (Killeya-Jones, Sacha Gilgeous-Alexander Gabriel, Wenyen Team	6-13 1-2 1-2 1-2	1-2 0-0 0-0 0-1	2-2 3-4 4-4 2-2 0-0	1 0 2 1 0 0	3 1 2 1 2	4 2 2 1	1 4 0 3	15 16 6 4 2	4 3 0 3 1	2 1 0 0 3 1	0 1 0 1	0 1 0 2 0	26 30 18 23 20
03 01 22	Diallo, Hamidou Killeya-Jones, Sacha Gilgeous-Alexander Gabriel, Wenyen	6-13 1-2 1-2	1-2 0-0 0-0 0-1	2-2 3-4 4-4 2-2	1 0 2 1 0	3 1 2 1 2	4 2 2	1 4 0 3	15 16 6 4	4 3 0 3 1	2 1 0 0 3 1	0 1 0	0 1 0 2	26 30 18 23 20
3F0 F1 Offic Tect	Diallo, Hamidou q Killeya-Jones, Sacha Gilgeous-Alexander Gabriel, Wenyen Team Totals % 1st Half: 14-31 45.2% 20 % 1st Half: 1-5 20.0% 20 % 1st Half: 7-9 77.8% 2n 1st Half: 7-9 77.8% 2n 1st Issue 1 77.8% 2n	6-13 1-2 1-2 1-2 1-2 26-56 d half: 1: d half: 1:	1-2 0-0 0-0 0-1 3-9 2-25 48.6 2-4 50.6 1-14 78.6 floward	2-2 3-4 4-4 2-2 0-0 18-23 0% Gar 5% Gar	1 0 2 1 0 0 8	3 1 2 1 2 1 28 6-56 3-9	4 2 2 1 36	1 4 0 3 3 3 17 .4%	15 16 6 4 2	4 3 0 3 1	2 1 0 0 3 1	0 1 0 1	0 1 0 2 0	26 30 18 23 20 200
03 01 22 32 FC 3FC FT	Diallo, Hamidou qui Killeya-Jones, Sacha Gilgeous-Alexander Gabriel, Wenyen Team Totals 5% 1st Half: 1-5 20.0% 2n % 1st Half: 1-5 20.0% 2n 1st Half: 1-7 77.8% 2n Lais: Tony Henderson, Patrick Ev	6-13 1-2 1-2 1-2 1-2 26-56 d half: 1: d half: 1:	1-2 0-0 0-0 0-1 3-9 2-25 48.6 2-4 50.6 1-14 78.6 floward	2-2 3-4 4-4 2-2 0-0 18-23 0% Gar 5% Gar	1 0 2 1 0 0 8	3 1 2 1 2 1 28 6-56 3-9	4 2 2 1 36	1 4 0 3 3 3 17 .4%	15 16 6 4 2	4 3 0 3 1	2 1 0 0 3 1	0 1 0 1	0 1 0 2 0	26 30 18 23 20 200 200 200 200 200
03 01 22 32 32 FO Offici Atte	Diallo, Hamildou Killeya-Jones, Sacha Gilgeous-Alexander Gabriel, Wenyen Team Totals 5 % 1st Half: 14-31 45.2% 2n % 1st Half: 15- 20.0% 2n % 1st Half: 97 77.8% 2n ials: Tony Henderson, Patrick Ev- nical fools: Vermont-Hone. Kent- ndance: 20174	6-13 1-2 1-2 1-2 1-2 26-56 d half: 1: d half: 1: ans, Will half: 2: ans, Will half: 2:	1-2 0-0 0-0 0-1 3-9 2-25 48.0 2-4 50.0 1-14 78.6 Howard hington, P	2-2 3-4 4-4 2-2 0-0 18-23 0% Gar 5% Gar	1 0 2 1 0 0 8	3 1 2 1 2 1 28 6-56 3-9 8-23	4 1 4 2 2 1 36 46 33 78	1 4 0 3 3 3 17 .4% .3% .3%	15 16 6 4 2 73	4 3 0 3 1 15	2 1 0 0 3 1 1 10	0 1 0 1 1	0 1 0 2 0 3	Deadba ebouni 3,1
03 01 22 32 37 Offic Tech	Diallo, Hamildou Killeya-Jones, Sacha Gilgeous-Alexander Gabriel, Wenyen Team Totals % 1st Half: 14-31 45.2% 2n % 1st Half: 1-5 20.0% 2n % 1st Half: 7-9 77.8% 2n ials: Tony Henderson, Patrick Evindial footbooks Wermont-None. Kent- ndance: 20174	6-13 1-2 1-2 1-2 1-2 26-56 d half: 1: d half: 1: d half: 1: ans, Will half: 2: d half: 1:	1-2 0-0 0-0 0-1 3-9 2-25 48.0 2-4 50.0 1-14 78.6 foward hington, P	2-2 3-4 4-4 2-2 0-0 18-23 0% Gar 5% Gar	1 0 2 1 0 0 8	3 1 2 1 2 1 28 6-56 3-9	4 1 4 2 2 1 36 46 33 78	1 4 0 3 3 3 17 .4% .3%	15 16 6 4 2 73	4 3 0 3 1 15	2 1 0 0 3 1 1 10	0 1 0 1 1 4	0 1 0 2 0 3	26 30 18 23 20 200 200 200 200

GAME FIVE #8/8 KENTUCKY 70, TROY 62

Official Basketball Box Score -- Game Totals -- Final Statistics Troy vs Kentucky 11/20/17 8:00 pm at Rupp Arena - Lexington, KY

Trov 62 • 2-3, 0-0

	y 62 ◆ 2-3, U-U						oun								
			Total	3-Ptr											
	Player			FG-FGA						TP			Blk		
23	Varnado, Jordon	f	7-15	0-4	1-2	1	5	6	3	15	2	0	1	1	32
24	Hopkins, Shawn	f	0-2	0-1	0-0	1	1	2	2	0	0	0	0	0	15
30	Hicks, Alex	f	2-7	0-2	1-1	1	4	5	4	5	- 1	1	3	0	27
00	Baker, Kevin	9	4-14	2-9	5-7	0	2	2	3	15	2	0	0	1	30
03	Person, Wesley	9	6-16	2-8	3-3	2	4	6	3	17	2	2	0	1	37
01	Johnson, Javan		0-1	0-0	0-1	0	2	2	1	0	0	0	0	0	5
02	Adams, Darian		0-2	0-1	0-0	0	1	1	1	0	- 1	1	0	1	15
04	Davis, Jr., Juan		0-2	0-2	0-0	0	2	2	1	0	0	0	0	0	16
05	Burnett, Malik		0-0	0-0	0-0	0	0	0	0	0	0	0	0	0	0+
11	Miller, B.J.		4-5	0-0	2-2	0	2	2	2	10	1	2	1	1	23
	Team					1	1	2							
	Totals		23-64	4-27	12-16	6	24	30	20	62	9	6	5	5	200
FT															
	ntucky 70 • 4-1, 0-0		Total	3-Ptr		Ret	nun	ds							
	ntucky 70 • 4-1, 0-0			3-Ptr FG-FGA	FT-FTA				l pe	те	A	то	Blk	Sti	Mir
Ke		f			2-2		Def 4	Tot 8	2	8	0	0	0	Stl 0	12
Ke i	Player	f	FG-FGA	FG-FGA		Off 4	Def 4 4	Tot 8 5	2						17
Kei 04 05	Player Richards, Nick		FG-FGA 3-5	FG-FGA 0-0	2-2 2-5 0-0	0ff 4 1 3	4 4 5	Tot 8 5 8	2 2 3	8 17 4	0 1 4	2 4	0	0 1 0	12 35
Ke i 04 05 25	Player Richards, Nick Knox, Kevin	f	7-12	FG-FGA 0-0 1-3	2-2 2-5	0ff 4 1 3	4 4 5 3	Tot 8 5 8	2 2 3 2	8 17	0	0 2	0	0	1: 3: 2:
04 05 25	Player Richards, Nick Knox, Kevin Washington, PJ Green, Quade Diallo, Hamidou	f	7-12 2-4 5-10 3-12	FG-FGA 0-0 1-3 0-0 1-2 0-1	2-2 2-5 0-0 2-2 2-6	0ff 4 1 3 0 3	4 4 5 3	Tot 8 5 8 3 10	2 2 3 2 3	8 17 4 13 8	0 1 4 3	0 2 4 3 2	0 0 0	0 1 0 0	12 35 27 26 29
Kei 04 05 25 00	Player Richards, Nick Knox, Kevin Washington, PJ Green, Quade Diallo, Hamidou Killeya-Jones, Sacha	f f	7-12 2-4 5-10 3-12 1-4	FG-FGA 0-0 1-3 0-0 1-2 0-1 0-0	2-2 2-5 0-0 2-2 2-6 0-0	0 m 1 m 3 m 1 m 1 m 1 m 1 m 1 m 1 m 1 m 1	Def 4 4 5 3 7	Tot 8 5 8 3 10 4	2 2 3 2 3	8 17 4 13 8 2	0 1 4 3 1	0 2 4 3 2 0	0 0 0	0 1 0 1 0	12 35 22 26 29
Kei 04 05 25 00 03	Player Richards, Nick Knox, Kevin Washington, PJ Green, Quade Diallo, Hamidou Killeya-Jones, Sacha Calipari, Brad	f f	FG-FGA 3-5 7-12 2-4 5-10 3-12 1-4 0-0	FG-FGA 0-0 1-3 0-0 1-2 0-1 0-0 0-0	2-2 2-5 0-0 2-2 2-6 0-0 0-0	0ff 4 1 3 0 3 1	Def 4 4 5 3 7 3	Tot 8 5 8 3 10 4	2 2 3 2 3 1	8 17 4 13 8 2 0	0 1 4 3 1 1 0	0 2 4 3 2 0	0 0 0 0 0 0	0 0 0 1 0 0	12 35 22 26 29 17
Kei 04 05 25 00 03 01 12	Player Richards, Nick Knox, Kevin Washington, PJ Green, Quade Diallo, Hamidou Killeya-Jones, Sacha Calipari, Brad Wynyard, Tai	f f	FG-FGA 3-5 7-12 2-4 5-10 3-12 1-4 0-0 0-2	FG-FGA 0-0 1-3 0-0 1-2 0-1 0-0 0-0	2-2 2-5 0-0 2-2 2-6 0-0 0-0	Off 4 1 3 0 3 1 0 2	Def 4 4 5 3 7 3 0	Tot 8 5 8 3 10 4 0	2 2 3 2 3 1 0	8 17 4 13 8 2 0	0 1 4 3 1 1 0 0	0 2 4 3 2 0 0	0 0 0 0 0 0 0	0 1 0 0 0 0 0	12 35 22 26 29 17
## 04 05 25 00 03 01 12 14 22	Player Richards, Nick Knox, Kevin Washington, PJ Green, Quade Diallo, Hamidou Killeya-Jones, Sacha Calipari, Brad Wynyard, Tai Gilgeous-Alexander	f f	FG-FGA 3-5 7-12 2-4 5-10 3-12 1-4 0-0 0-2 2-5	FG-FGA 0-0 1-3 0-0 1-2 0-1 0-0 0-0 0-0 0-1	2-2 2-5 0-0 2-2 2-6 0-0 0-0 0-0	0ff 4 1 3 0 3 1 0 2	Def 4 4 5 3 7 3 0	Tot 8 5 8 3 10 4 0 3 5	2 2 3 2 3 1 0 0	8 17 4 13 8 2 0 0 6	0 1 4 3 1 1 0 0	0 2 4 3 2 0 0 0 3	0 0 0 0 0 0 0 0	0 1 0 0 1 0 0 0	12 35 22 26 29 17
Ke	Player Richards, Nick Knox, Kevin Washington, PJ Green, Quade Diallo, Hamidou Killeya-Jones, Sacha Calipari, Brad Wynyard, Tai Gilgeous-Alexander Gabriel, Wenyen	f f	FG-FGA 3-5 7-12 2-4 5-10 3-12 1-4 0-0 0-2	FG-FGA 0-0 1-3 0-0 1-2 0-1 0-0 0-0	2-2 2-5 0-0 2-2 2-6 0-0 0-0	0ff 1 3 0 3 1 0 2 0	Def 4 4 5 3 7 3 0 1 5	Tot 8 5 8 3 10 4 0 3 5	2 2 3 2 3 1 0	8 17 4 13 8 2 0	0 1 4 3 1 1 0 0	0 2 4 3 2 0 0 0 3 1	0 0 0 0 0 0 0	0 1 0 0 0 0 0	12 35 22 26 29 17
## 04 05 25 00 03 01 12 14 22	Player Richards, Nick Knox, Kevin Washington, PJ Green, Quade Diallo, Hamidou Killeya-Jones, Sacha Calipari, Brad Wynyard, Tai Gilgeous-Alexander Gabriel, Wenyen Team	f f	FG-FGA 3-5 7-12 2-4 5-10 3-12 1-4 0-0 0-2 2-5 3-5	FG-FGA 0-0 1-3 0-0 1-2 0-1 0-0 0-0 0-0 0-1 1-2	2-2 2-5 0-0 2-2 2-6 0-0 0-0 0-0 2-2 5-6	0 1 0 2 0 1 0 0	Def 4 4 5 3 7 3 0 1 5	Tot 8 5 8 3 10 4 0 3 5 6	2 2 3 2 3 1 0 0 1 2	8 17 4 13 8 2 0 0 6 12	0 1 4 3 1 1 0 0 2	0 2 4 3 2 0 0 0 3 1	0 0 0 0 0 0 0 0	0 0 0 0 0 1 0	12 35 22 26 29 17 27 27
## 04 05 25 00 03 01 12 14 22	Player Richards, Nick Knox, Kevin Washington, PJ Green, Quade Diallo, Hamidou Killeya-Jones, Sacha Calipari, Brad Wynyard, Tai Gilgeous-Alexander Gabriel, Wenyen	f f	FG-FGA 3-5 7-12 2-4 5-10 3-12 1-4 0-0 0-2 2-5	FG-FGA 0-0 1-3 0-0 1-2 0-1 0-0 0-0 0-0 0-1	2-2 2-5 0-0 2-2 2-6 0-0 0-0 0-0	0 1 0 2 0 1 0 0	Def 4 4 5 3 7 3 0 1 5	Tot 8 5 8 3 10 4 0 3 5	2 2 3 2 3 1 0 0 1 2	8 17 4 13 8 2 0 0 6	0 1 4 3 1 1 0 0 2	0 2 4 3 2 0 0 0 3 1	0 0 0 0 0 0 0 0	0 1 0 0 1 0 0 0	12 35 22 26 29 17 27 27

Score by periods

| In Off 2nd Fast | Points | Paint T/O Chance Break Bench TROY 32 17 7 2 10 UK 30 10 11 8 20

GAME EIGHT #7/7 KENTUCKY 79, HARVARD 70

Official Basketball Box Score -- Game Totals -- Final Statistics Harvard vs Kentucky 12/2/17 3:30 pm at Rupp Arena - Lexington, KY

12/2/1/ 3-3-5 p....

Harvard 70 • 3-6, 0-0

Total 3-Ptr Rebounds

Total 3-Ptr Rebounds

Last FG - HARV 2nd-00:22, UK 2nd-02:31. Largest lead - HARV None, UK by 20 2nd-08:19. HARV led for 00:00. UK led for 38:59. Game was tied for 01:01.

	Player		FG-FGA	FG-FGA		Off	Def		PF	TP	Α	то	Blk	Stl	Min
00	Lewis, Chris	ſ	3-12	0-0	3-4	4	2	9	3	9	2	3	0	1	26
35	Baker, Robert 1	f	0-1	0-1	0-0	0	2	2	0	0	1	1	0	0	14
11	Aiken, Bryce	2	2-12	1-7	4-6	0	2	2	1	9	1	4	0	0	31
20	Bassey, Justin	2	1-3	0-1	0-1	0	2	2	0	2	0	2	0	1	22
25	Johnson, Corey	2	1-3	1-3	0-0	0	2	2	4	3	1	0	0	0	16
05	Haskett, Rio	1	1-4	0-2	0-0	1	5	6	0	2	3	1	0	1	21
30	Djuricic, Danilo	1	3-5	2-3	2-2	4	3	7	3	10	1	2	2	0	22
31	Towns, Seth		8-14	6-7	3-4	2	4	6	4	25	3	1	1	0	28
33	Farley, Reed	1	2-4	2-4	0-0	0	0	0	4	6	0	0	0	1	11
44	Welsh, Henry	1	2-4	0-0	0-0	0	0	0	2	4	1	1	0	0	9
	Team	1				1	2	3							
_	Totals	ī	23-62	12-28	12-17	12	24	36	21	70	13	15	3	4	200
FT				-11 45.5 1-15 66.7		ne: 1								В	tebounds 3
Kei	iitucky / 5 4 /-1, 0-0		Total	3-Ptr		Ret	oun	de							
	Player	I	FG-FGA	FG-FGA	FT-FTA	Off	Def	Tot	PF	TP	Α	то	Blk	Stl	Min
04	Richards, Nick	1	3-5	0-0	3-4	2	5	7	3	9	1	0	3	0	20
05	Knox, Kevin	1	7-13	2-7	4-4	2	5	7	2	20	1	3	1	1	36
25	Washington, PJ	r	1-2	0-0	1-2	1	4	5	5	3	1	1	0	0	18
00	Green, Quade	2	1-5	0-2	0-0	0	2	2	2	2	5	2	0	1	30
03	Diallo, Hamidou	2	7-16	0-3	5-6	1	5	6	2	19	2	1	0	2	26
01	Killeya-Jones, Sacha		4-4	0-0	1-2	0	2	2	0	9	0	0	2	0	
14	Wynyard, Tai		0-0	0-0	0-0	0	0	0	0	0	0	0	0	0	2
22	Gilgeous-Alexander		2-8	0-2	8-8	1	3	4	0	12	3	2	1	2	28
32	Gabriel, Wenyen		1-3	0-0	3-4	0	2	2	1	5	0	1	2	3	22
	Team					1	1	2							
	Totals	ı	26-56	2-14	25-30	8	29	37	15	79	13	10	9	9	200
FG	% 1st Half: 14-28 50.0% 2r	10	half: 12	-28 42.9	1% Gan	ne: 2	6-56	46	.4%						Deadball
3FG	% 1st Half: 2-9 22.2% 2r	10	half: 0	1-5 0.0	1% Gan	ne:	2-14	14	.3%						tebounds
3FG	% 1st Half: 2-9 22.2% 2r	10	half: 0		1% Gan		2-14	14	.3%						

| In Off 2nd Fast | Points | Paint T/O Chance Break | Bench | HARV | 20 | 3 | 8 | 0 | 47 | UK | 42 | 24 | 8 | 15 | 26 | Score tied - 2 times.

GAME THREE #4/3 KANSAS 65, #7/4 KENTUCKY 61

Official Basketball Box Score -- Game Totals -- Final Statistics Kentucky vs Kansas

			Total	3-Ptr		Reh	ound	14							
	Player			FG-FGA	FT-FTA	Off I	Def 1	Tot	PF	TP	Α	то	Blk	Stl	Min
25	Washington, PJ	ſ	0-3	0-0	2-2	0	2	2	3	2	3	4	4	0	24
4	Richards, Nick	f	1-4	0-0	0-0	2	7	9	3	2	0	3	1	0	13
5	Knox, Kevin	r	8-13	3-6	1-2	2	5	7	0	20	0	1	1	2	37
)	Green, Quade	g	2-7	0-2	2-2	0	1	1	1	6	2	0	0	0	21
3	Diallo, Hamidou	9	4-11	0-3	6-7	2	3	5	3	14	4	3	0	1	30
	Killeya-Jones, Sacha		4-6	0-0	0-3	4	5	9	3	8	2	0	3	0	23
14	Wynyard, Tai		0-1	0-0	0-0	0	0	0	1	0	0	0	0	0	7
22	Gilgeous-Alexander		3-7	0-1	0-0	0	4	4	3	6	3	6	0	3	27
32	Gabriel, Wenyen		1-3	0-1	1-2	0	2	2	3	3	0	1	1	1	18
	Team					0	0	0							
	Totals		23-55	3-13	12-18	10	29	39	20	61	14	18	10	7	200
3FG	% 1st Half: 11-25 44.0% % 1st Half: 3-7 42.9% % 1st Half: 8-10 80.0%	2nc		-30 40.0 -6 0.0 -8 50.0	1% Gan	ne: 2 ne: 3 ne: 1	3-13	23.	1%						Deadba eboun 4,2

••	Player		FG-FGA	FG-FGA	FT-FTA	Off	Def	Tot	PF	TP	A	TO	Blk	Stl	Min
35	Azubuike, Udoka	С	5-5	0-0	3-8	5	3	8	3	13	1	1	2	0	34
10	Mykhailiuk, Svi	q	7-18	3-10	0-1	1	2	3	2	17	3	1	0	1	32
14	Newman, Malik	9	4-14	2-6	2-2	1	8	9	3	12	2	1	0	3	33
2	Vick, Lagerald	g	4-13	1-4	0-0	4	2	6	2	9	5	1	0	3	37
4	Graham, Devonte'	9	3-14	1-6	4-5	2	1	3	2	11	5	5	0	2	39
0	Garrett, Marcus		1-3	1-2	0-0	1	2	3	2	3	1	2	0	2	19
44	Lightfoot, Mitch		0-1	0-0	0-0	0	0	0	1	0	0	0	0	1	6
	Team					4	3	7							
	Totals		24-68	8-28	9-16	18	21	39	15	65	17	11	2	12	200
	FG % 1st Half: 13-38 34.2% 2nd half: 11-30 36.7% Game: 24-68 35.3% Deadbal														

3FG % 1st Half: 4-15 26.7% 2nd half: 4-13 30.8% Game: 8-28 28.6% FT % 1st Half: 4-7 57.1% 2nd half: 5-9 55.6% Game: 9-16 56.3% Officials: Joe DeRosa, Roger Ayers, Ron Groover Technical fouls: Kentucky-None. Kansas-None.

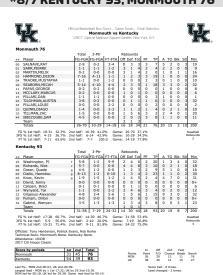
Score by periods	1st	2nd	Total		In	Off	2nd	Fast	
Kentucky	33	28	61	Points	Paint	T/0	Chance	Break	Beni 17
Kansas	34	31	65	UK KU	24 30	17	12 20	9	3
Last FG - UK 2nd-00:08, KU Largest lead - UK by 2 2nd- UK led for 04:10. KU led for	17:52, KU by						- 10 time iged - 12		

GAME SIX #8/8 KENTUCKY 86, FORT WAYNE 67

Official Basketball Box Score -- Game Totals -- Final Statistics Fort Wayne vs Kentucky 11/22/17 8:00 pm at Rupp Arena - Lexington, KY

••		Total	3-Ptr			oun								
**	Player			FT-FTA				PF	TP			Blk	Sti	Þ
22	Taylor, Xzavier f	1-5	0-1	3-4	2	0	2	3	5	1	2	0	1	
01	Scott, Bryson g	7-16	1-6	3-6	0	2	2	1	18	2	2	0	1	
05	Levitch, Jax g	1-4	1-4	0-0	0	4	4	1	3	0	1	0	0	
32	Harrell, Kason g	4-12	4-11	0-0	1	0	1	4	12	1	0	0	2	
55	Konchar, John g	7-13	5-9	0-2	1	5	6	3	19	6	3	0	3	- :
11	Carl, Dylan	2-3	0-0	1-2	2	0	2	4	5	0	1	0	0	
21	King, Jordon	1-3	0-2	0-0	0	1	1	2	2	1	0	0	1	
33	Weir, Matt	1-4	1-4	0-0	0	1	1	1	3	2	1	0	0	
34	Benford, Cameron	0-0	0-0	0-0	0	1	1	1	0	0	0	0	0	
35	Stevens, Jairus	0-0	0-0	0-0	0	0	0	0	0	0	0	0	0	
	Team				1	0	1							
	Totals	24-60	12-37	7-14	7	14	21	20	67	13	10	0	8	21
FT		d half: 4 d half: 2	-15 26.7 !-8 25.0		ne: 1			.4% .0%					,	1
		Total	3-Ptr		Rel	ooun	ds							
	Player	FG-FGA	FG-FGA	FT-FTA	Off	Def	Tot	PF	TP	lΑ	TO	Blk	Sti	l۳
04	Richards, Nick f	9-10	0-0	7-7	5	10	15	4	25	1	1	2	0	Ė
05	Knox, Kevin f	4-10	1-3	2-2	0	2	2	1	11	3	1	0	0	
25	Washington, PJ f	2-5	0-1	3-8	1	2	3	1	7	0	0	0	0	
00	Green, Quade g	5-6	1-1	0-0	2	2	4	1	11	5	3	0	0	1
03	Diallo, Hamidou g	3-7	2-3	0-0	ô	4	4	4	8	3	2	0	1	1
01	Killeya-Jones, Sacha	2-4	0-0	0-0	1	2	3	2	4	0	1	- 1	0	
10	David, Jonny	0-0	0-0	0-0	ô	ô	ő	ô	0	0	ô	ô	0	
	Calipari, Brad	0-1	0-1	0-0	0	0	0	0	0	0	1	0	0	
12														
12		0-0	0-0	0-0	0	0	0	1	0	0	- 1	0	0	
14	Wynyard, Tai	0-0 5-8	0-0	0-0	0			1		0	2	0	0	
14 22	Wynyard, Tai Gilgeous-Alexander					2	3		11					
14 22 30	Wynyard, Tai Gilgeous-Alexander Pulliam, Dillon	5-8	0-0	1-2	1 0	2	3	3	11	4	2	0	4	
14 22	Wynyard, Tai Gilgeous-Alexander	5-8 0-0	0-0	1-2 0-0	1	2	3	3	11	4	2	0	4	
14 22 30	Wynyard, Tai Gilgeous-Alexander Pulliam, Dillon Gabriel, Wenyen	5-8 0-0	0-0	1-2 0-0	0 2	0 8	0	3	11 0 9	4	2	0	4	
14 22 30 32 FG 3FG	Wynyard, Tai Gilgeous-Alexander Pulliam, Dillon Gabriel, Wenyen Team Totals 16 1st Half: 19-27 70.4% 2ni 16 1st Half: 3-7 42.9% 2ni	5-8 0-0 3-4 33-55 half: 14	0-0 0-0 1-2 5-11 -28 50.0	1-2 0-0 2-5 15-24 1% Gan	1 0 2 0	2 0 8 0 32 33-55 5-11	3 0 10 0 44 60 45	3 0 1 18 .0%	11 0 9	4 0 1	0 4	0	6	
14 22 30 32 FG 3FG FT Office Atte	Wynyard, Tai Gilgeous-Alexander Pulliam, Dillon Gabriel, Wenyen Team Totals % 1st Half: 19-27 70.4% 2n. % 1st Half: 3-7 42.9% 2n. % 1st Half: 4-4 100.0 2n. Lais: Mise Nanca, Rob Rorke, Ownical foolis: Fort Wayne-None. Ke	5-8 0-0 3-4 33-55 1 half: 14 1 half: 11 an Shortt ntucky-No	0-0 0-0 1-2 5-11 6-28 50.0 6-4 50.0 6-20 55.0	1-2 0-0 2-5 15-24 1% Gan	1 0 2 0 12 ne: 3	2 0 8 0 32 33-55 5-11	3 0 10 0 44 60 45	3 0 1 18 .0% .5%	11 0 9	17	16	3	6	20 Dear
14 22 30 32 FG 3FG FT Office Acte	Wynyard, Tai Gilgeous-Alexander Pulliam, Dillon Gabriel, Wenyen Team Totals 5%, 1st Half: 19-27 70-4%, 7m 5%, 1st Half: 4-4 100.0 2m 1st	5-8 0-0 3-4 33-55 shalf: 14 shalf: 13 an Shortt ntucky-No	0-0 0-0 1-2 5-11 3-28 50.0 3-4 50.0 3-20 55.0	1-2 0-0 2-5 15-24 1% Gan	1 0 2 0 12 ne: 3	2 0 8 0 32 3-59 5-11 5-24	3 0 10 0 44 60 45	3 0 1 18 .0% .5%	11 0 9 86	4 0 1	2 0 4	3	4 0 1	2I Deal sebs 4
14 22 30 32 FG 3FG Tech Atte	Wynyard, Tai Gilgeous-Alexander Pulliam, Dillon Gabriel, Wenyen Team Totals % 1st Half: 19-27 70.4% 2m % 1st Half: 19-27 74.2% 2m % 1st Half: 4-4 100.0 2m mical flosis: Fert Wayne-None. Ke ndance: 2065: Kirs My zerkides Ist New Yange Ist Wayne I	5-8 0-0 3-4 33-55 5 half: 14 6 half: 2 1 half: 11 an Shortt ntucky-No	0-0 0-0 1-2 5-11 1-28 50.0 2-4 50.0 2-20 55.0	1-2 0-0 2-5 15-24 1% Gan	1 0 2 0 12 ne: 3	2 0 8 0 32 33-55 5-11	3 0 10 0 44 60 45	3 0 1 18 .0% .5%	11 0 9 86	4 0 1	2 0 4	0 0 0 3	4 0 1	21 Dear tebs 4
14 22 30 32 FG 3FG Tech Atte	Wynyard, Tai Gilgeous-Alexander Pulliam, Dillon Gabriel, Wenyen Team Totals 5%, 1st Half: 19-27 70-4%, 7m 5%, 1st Half: 4-4 100.0 2m 1st	5-8 0-0 3-4 33-55 5 half: 14 6 half: 2 6 half: 13 an Shortt ntucky-Ne	0-0 0-0 1-2 5-11 3-28 50.0 3-4 50.0 3-20 55.0	1-2 0-0 2-5 15-24 1% Gan	1 0 2 0 12 ne: 3	2 0 8 0 32 13-55 5-11 .5-24	3 0 10 0 44 60 45	3 0 1 18 .0% .5%	11 0 9 86	4 0 1 17	2 0 4 16	0 0 0	4 0 1 6	20 Dear

GAME NINE #8/7 KENTUCKY 93, MONMOUTH 76





BOX SCORES

GAME 10 **#8/5 KENTUCKY 93, RV/RV VIRGINIA TECH 86**

Virginia Tech 8	6 • 9-2,0-0	

			Total	3-Ptr		Re	boun	ds							
	Player			FG-FGA	FT-FTA				PF	TP	Α	то	Blk	StI	Min
24	Blackshear, Kerry	f	7-11	1-2	3-4	1	4	5	5	18	2	4	0	0	22
04	Alexander-Walker, N	g	3-6	0-1	0-0	1	3	4	2	6	2	4	0	0	26
05	Robinson, Justin	g	6-13	2-5	5-6	2	3	5	4	19	9	3	0	1	38
10	Bibbs, Justin	g	5-10	2-6	0-0	0	1	1	2	12	1	2	1	1	38
13	Hill, Ahmed	g	7-10	5-7	1-1	0	1	1	2	20	0	2	0	0	34
01	Jackson, Tyrie		0-0	0-0	0-0	0	0	0	1	0	0	0	0	0	1
11	Wilson, Devin		1-1	0-0	0-0	0	2	2	2	2	0	2	0	0	10
15	Clarke, Chris		3-4	0-1	3-6	1	10	11	4	9	4	2	0	1	31
	Team					1	0	1							
	Totals		32-55	10-22	12-17	6	24	30	22	86	18	19	1	3	200
3FC	6 % 1st Half: 18-29 62.1% 6 % 1st Half: 7-12 58.3% 7 % 1st Half: 4-5 80.0%	2no		-26 53.8 -10 30.0 -12 66.7	1% Gar	ne:	32-55 10-22 12-17	45	.2% .5% .6%						Deadball ebounds 2,1

Ke	ntucky 93 • 9-1, 0-0													
		Total	3-Ptr		. Re	boun	ds							
	Player	FG-FGA	FG-FGA	FT-FTA	Off	Def	Tot	PF	TP	Α	TO	Blk	Stl	Mit
04	Richards, Nick r	3-5	0-0	2-4	3	3	6	2	8	1	1	3	0	2
05	Knox, Kevin r	7-15	2-5	5-6	2	3	5	2	21	4	2	0	1	3!
25	Washington, PJ r	4-10	1-2	2-4	2	3	5	1	11	5	2	1	1	3:
03	Diallo, Hamidou g	7-16	4-7	2-4	2	3	5	2	20	2	3	0	3	34
22	Gilgeous-Alexander g	3-5	1-1	2-2	0	0	0	3	9	1	0	0	2	2:
00	Green, Quade	6-12	2-5	3-4	1	0	1	1	17	5	1	0	0	2
01	Killeya-Jones, Sacha	0-0	0-0	0-0	0	1	1	2	0	0	0	0	0	
32	Gabriel, Wenyen	3-5	1-2	0-0	3	6	9	3	7	0	2	0	1	2:
	Team				1	0	1							
	Totals	33-68	11-22	16-24	14	19	33	16	93	18	11	4	8	200
		d half: 17	-33 51.5			33-68		1.5%						Deadt
		d half: 14	-20 70.0	1% Gar	ne:	16-24	66	.7%						4,1

Officials: Tony Greene, Don Daily, Jamie Luckie Technical fouls: Virginia Tech-None. Kentucky-None. Attendance: 22690

Score by periods	1st	2nd	Total
Virginia Tech	47	39	86
Kentucky	41	52	93

Last FG - VT 2nd-00:11, UK 2nd-00:50. Largest lead - VT by 8 1st-01:08, UK by 8 2nd-03:06. VT led for 15:32, UK led for 19:43, Game, was tied for 04:45.

| In Off 2nd Fast | Points Paint T/O Chance Break Bench | VT 44 13 12 8 11 | UK 34 36 18 6 24 | Score tied - 8 times. Lead changed - 11 times.

GAME 13 #16/15 KENTUCKY 66, GEORGIA 61

Official Basketball Box Score — Game Totals -- Final Statistics Georgia vs Kentucky 12/31/17 6:00 pm at Rupp Arena - Lexington, KY

Georgia 61 • 9-3, 0-1 SEC

			. I otal	3-PTF			our								
••	Player		FG-FGA	FG-FGA	FT-FTA	Off	Def	Tot	PF	TP	A	TO	Blk	Stl	Min
01	Maten, Yante	f	5-15	1-4	6-8	5	7	12	3	17	2	1	1	0	36
13	Wilridge, E'Torrion	f	0-1	0-1	0-0	0	0	0	0	0	1	1	0	0	11
20	Hammonds, Rayshaun	f	5-7	0-1	2-5	3	2	5	3	12	1	1	0	0	31
34	Ogbeide, Derek	f	6-7	0-0	1-3	3	3	6	4	13	0	4	0	0	28
00	Jackson II, William	9	2-6	1-5	0-0	1	1	2	5	5	1	0	1	0	23
02	Harris, Jordan		1-4	0-2	0-0	0	3	3	3	2	2	2	0	0	21
03	Parker, Juwan		2-4	0-0	1-1	0	2	2	2	5	0	1	1	1	17
04	Crump, Tyree		1-9	0-6	2-2	0	2	2	3	4	3	2	0	0	12
10	Hightower, Teshaun		0-2	0-2	0-0	0	0	0	2	0	0	1	0	1	5
32	Edwards, Mike		0-1	0-0	1-2	0	3	3	0	1	0	0	0	0	10
33	Claxton, Nicolas		1-2	0-0	0-0	1	0	1	1	2	0	0	0	0	6
	Team					1	1	2				2			
	Totals		23-58	2-21	13-21	14	24	38	26	61	10	15	3	2	200
				-23 47.8 -10 20.0			2-21		.7% .5%						Deadball sebounds

			Total	3-Ptr		Rel	oour	ıds .							
	Player		FG-FGA	FG-FGA	FT-FTA	Off	Def	Tot	PF	TP	A	TO	Blk	Stl	Min
4	Richards, Nick	f	0-1	0-0	0-0	0	0	0	2	0	0	1	0	0	3
5	Knox, Kevin	f	2-10	1-4	2-3	1	3	4	3	7	3	1	0	1	28
5	Washington, PJ	f	2-5	0-1	3-6	1	1	2	5	7	1	0	2	1	15
0	Green, Quade	g	4-10	1-4	6-8	1	3	4	2	15	1	2	0	0	25
3	Diallo, Hamidou	9	3-8	0-1	4-8	3	7	10	3	10	0	0	0	1	34
1	Killeya-Jones, Sacha		0-1	0-0	0-0	1	1	2	3	0	1	1	1	0	21
4	Wynyard, Tai		0-1	0-0	0-0	1	0	1	1	0	0	0	0	1	7
2	Gilgeous-Alexander		4-9	1-1	12-13	3	2	5	0	21	4	1	2	3	33
2	Gabriel, Wenyen		2-9	2-5	0-0	3	7	10	4	6	0	3	1	1	34
	Team					1	3	4							
	Totals		17-54	5-16	27-38	15	27	42	23	66	10	9	6	8	200

Attendance: 22862	Kenc	icky-ie	one.
Score by periods			Total
Georgia	27	34	61



GAME 16 #21/20 KENTUCKY 74, RV/RV TEXAS A&M 73

Official Basketball Box Score -- Game Totals -- Final Statistics Texas A&M vs Kentucky 01/09/18 7:00 pm at Rupp Arena - Lexington, KY

Texas A&M 73 • 11-5, 0-4

Te	Texas A&M 73 • 11-5, 0-4														
			Total	3-Ptr		Re	boun	ds							
	Player		FG-FGA	FG-FGA	FT-FTA	Off	Def	Tot	PF	TP	A	TO	Blk	Stl	Min
01	Hogg, DJ	f	4-12	1-7	0-1	1	3	4	2	9	3	2	1	1	35
10	Trocha-Morelos, Tonny	c	0-0	0-0	1-2	0	1	1	4	1	2	1	2	0	17
34	Davis, Tyler	c	8-10	1-1	4-4	2	3	5	4	21	2	3	0	0	30
03	Gilder, Admon	g	4-12	3-7	3-4	0	1	1	3	14	1	2	0	0	35
04	Caldwell, JJ	9	1-3	1-2	1-2	0	1	1	3	4	6	1	1	2	26
00	Chandler, Jay Jay		0-0	0-0	0-0	0	0	0	2	0	0	0	0	0	2
02	Starks, TJ		3-7	1-3	3-5	1	1	2	2	10	0	0	1	0	15
05	Flagg, Savion		1-1	0-0	0-0	0	2	2	1	2	0	1	0	0	15
15	Jasey, Islah		0-0	0-0	0-0	0	0	0	0	0	0	0	0	0	3
44	Williams, Robert		5-7	0-1	2-6	4	4	8	4	12	0	2	0	1	22
	Team					2	1	3							
	Totals		26-52	7-21	14-24	10	17	27	25	73	14	12	5	4	200
3F0	FG % 1st Half: 12-28 42-9% 2nd half: 14-24 58.3% Game: 26-52 50.0% Deadls 3FG % 1st Half: 4-11 36.4% 2nd half: 3-10 30.0% Game: 7-21 33.3% Reboun														

Ke	ntucky /4 • 13-3, 3-1														
			Total	3-Ptr			bour								
	Player		FG-FGA	FG-FGA	FT-FTA	Off	Def	Tot	PF	TP	A	TO	Blk	Stl	Min
04	Richards, Nick	f	0-0	0-0	2-2	0	4	4	2	2	0	1	0	1	16
05	Knox, Kevin	f	5-5	2-2	3-4	0	2	2	2	15	0	4	0	0	25
25	Washington, PJ	f	5-11	1-2	5-10	1	3	4	4	16	3	0	0	2	32
03	Diallo, Hamidou	g	6-9	0-2	6-9	0	1	1	3	18	2	0	0	0	34
22	Gilgeous-Alexander	g	6-10	0-0	4-6	1	6	7	1	16	5	3	2	1	39
01	Killeya-Jones, Sacha		1-2	0-1	2-3	3	2	5	2	4	0	0	0	0	19
12	Calipari, Brad		0-1	0-1	0-0	0	0	0	0	0	0	0	0	0	3
32	Gabriel, Wenyen		1-5	1-4	0-0	0	3	3	4	3	0	3	0	1	32
	Team					2	0	2				1			
	Totals		24-43	4-12	22-34	7	21	28	18	74	10	12	2	5	200
3FG	% 1st Half: 4-10 40.0%	2nc		-20 65.0 -2 0.0 -20 55.0	% Gar	ne:	4-12	33	i.8% i.3% i.7%						ebound 6,1

Officials: Doug Shows, Chuck Jones, Darron George Technical fouls: Texas A&M-None. Kentucky-None.

Last FG - TAMU 2nd-00:04, UK 2nd-00:58. Largest lead - TAMU by 6 2nd-08:43, UK by 6 1st-08:46. TAMU led for 21:16. UK led for 12:57. Game was tied for 05:47.



GAME 11 **UCLA 83, #7/6 KENTUCKY 75**

Official Basketball Box Score -- Game Totals -- Final Statistics UCLA vs Kentucky 12/23/17 3 p.m. at Smoothie King Center, New Orleans, La.

			Total	3-Ptr			oun								
••	Player		FG-FGA	FG-FGA	FT-FTA	Off I	Def	Tot	PF	TP	A	TO	Blk	Stl	Min
14	Goloman, Gyorgy	f	1-2	0-0	0-0	2	5	7	4	2	2	0	2	2	25
40	Welsh, Thomas	c	5-11	3-6	0-0	2	9	11	4	13	1	2	0	3	35
03	Holiday, Aaron	g	7-14	2-6	4-4	1	2	3	2	20	8	7	0	2	36
13	Wilkes, Kris	g	7-15	3-9	3-4	2	3	5	1	20	1	1	0	1	35
23	Ali, Prince	9	4-7	2-2	2-3	1	2	3	1	12	0	2	0	1	20
00	Olesinski, Alex		0-2	0-1	2-2	3	1	4	2	2	0	0	0	2	18
04	Hands, Jaylen		5-10	2-6	2-2	0	2	2	0	14	2	1	0	1	24
05	Smith, Chris		0-0	0-0	0-0	0	0	0	0	0	0	1	0	0	5
34	Okwarabizie, Ikenna		0-0	0-0	0-0	0	1	1	0	0	0	0	0	0	2
	Team					0	1	1							
	Totals		29-61	12-30	13-15	11	26	37	14	83	14	14	2	12	200
	r % 1st Half: 1-2 50.0%	2nd 2nd	half: 12	-13 92.3	1% Gan	ne: 1			.0% .7%					R	2
Ke	ntucky 75 • 9-2		Total	3-Ptr		ne: 1	3-15 oun	ds	.7%						2
Ke	ntucky 75 • 9-2	2nc	Total FG-FGA	3-Ptr FG-FGA	FT-FTA	Reb	oun Oef	ds Tot	.7% PF	TP			Blk	Sti	2 Min
Ке	Player Richards, Nick	2nc	Total FG-FGA 3-5	3-Ptr FG-FGA 0-0	FT-FTA	Reb Off	oun Oef	ds Tot	.7% PF	7	2	2	1	Stl 0	Min 26
## 04 05	ntucky 75 • 9-2 Player Richards, Nick Knox, Kevin	f f	Total FG-FGA 3-5 6-12	3-Ptr FG-FGA 0-0 2-5	FT-FTA 1-2 1-2	Reb Off I	oun Oef 5	ds Tot 6	.7% PF 1 4	7 15	2	2	1	Sti 0 2	Min 26 35
## 04 05 25	Player Richards, Nick Knox, Kevin Washington, PJ	f f	Total FG-FGA 3-5 6-12 3-8	3-Ptr FG-FGA 0-0 2-5 0-1	FT-FTA 1-2 1-2 3-3	Reb Off I 0 3	0un 0ef 5 5	ds Tot 6 5	.7% PF 1 4 0	7 15 9	2 3 1	4 0	0	Stl 0 2 1	Min 26 35 27
## 04 05 25 00	Player Richards, Nick Knox, Kevin Washington, PJ Green, Quade	f f f g	Total FG-FGA 3-5 6-12 3-8 1-7	3-Ptr FG-FGA 0-0 2-5 0-1 0-4	FT-FTA 1-2 1-2 3-3 0-0	Reb Off I 0 3 0	0un 0ef 5 5	ds Tot 6 5 4	.7% PF 1 4 0	7 15 9	2 3 1 2	2 4 0 3	1 0 1 0	Stl 0 2 1 0	Min 26 35 27 20
## 04 05 25 00 03	ntucky 75 • 9-2 Player Richards, Nick Knox, Kevin Washington, PJ Green, Quade Diallo, Hamidou	f f	Total FG-FGA 3-5 6-12 3-8 1-7 7-18	3-Ptr FG-FGA 0-0 2-5 0-1 0-4 1-5	FT-FTA 1-2 1-2 3-3 0-0 3-5	Reb Off I 0 3 0	0un 0ef 5 5 1 0	ds Tot 6 5 4 0 4	PF 1 4 0 0 3	7 15 9 2 18	2 3 1 2	2 4 0 3 2	1 0 1 0 0	Sti 0 2 1 0	Min 26 35 27 20 29
## 04 05 25 00 03	ntucky 75 • 9-2 Player Richards, Nick Knox, Kevin Washington, PJ Green, Quade Diallo, Hamidou Killeya-Jones, Sacha	f f f g	Total FG-FGA 3-5 6-12 3-8 1-7 7-18 0-1	3-Ptr FG-FGA 0-0 2-5 0-1 0-4 1-5 0-0	FT-FTA 1-2 1-2 3-3 0-0 3-5 2-2	Reb Off 1 0 3 0 0 2	0 oun 0 ef 5 5 1 0 4 1	ds Tot 6 5 4 0 4 3	.7% PF 1 4 0 0 3 3	7 15 9 2 18 2	2 3 1 2 1	2 4 0 3 2	1 0 1 0 0	Stl 0 2 1 0 0 0 2	Min 26 35 27 20 29 6
## 04 05 25 00 03 01 22	Player Richards, Nick Knox, Kevin Washington, PJ Green, Quade Diallo, Hamidou Killeya-Jones, Sacha Gilgeous-Rlexander	f f f g	Total FG-FGA 3-5 6-12 3-8 1-7 7-18 0-1 3-7	3-Ptr FG-FGA 0-0 2-5 0-1 0-4 1-5 0-0 0-2	FT-FTA 1-2 1-2 3-3 0-0 3-5 2-2 0-0	Reb Off 1 0 3 0 0 2	0 oun 0 oun 5 5 1 0 4 1 2	ds Tot 6 5 4 0 4 3	PF 1 4 0 0 3 3 2	7 15 9 2 18 2 6	2 3 1 2 1 0 5	2 4 0 3 2 0 1	1 0 1 0 0 0	Stl 0 2 1 0 0 2 1	Min 26 35 27 20 29 6 31
## 04 05 25 00 03	ntucky 75 • 9-2 Player Richards, Nick Knox, Kevin Washington, PJ Green, Quade Diallo, Hamidou Killeya-Jones, Sacha Gilqeous-Alexander Gabriel, Wenyen	f f f g	Total FG-FGA 3-5 6-12 3-8 1-7 7-18 0-1	3-Ptr FG-FGA 0-0 2-5 0-1 0-4 1-5 0-0	FT-FTA 1-2 1-2 3-3 0-0 3-5 2-2	Reb Off 1 0 3 0 0 2 1 6	3-15 oun Def 5 5 1 0 4 1 2	ds Tot 6 5 4 0 4 3 6	.7% PF 1 4 0 0 3 3	7 15 9 2 18 2	2 3 1 2 1 0 5	2 4 0 3 2 0 1	1 0 1 0 0	Stl 0 2 1 0 0 0 2	Min 26 35 27 20 29 6
## 04 05 25 00 03 01 22 32	ntucky 75 • 9-2 Player Richards, Nick Knox, Kevin Washington, PJ Green, Quade Diallo, Hamidou Killeya-Jones, Sacha Gilqeous-Alexander Gabriel, Wenyen Team Totals	f f g g	Total FG-FGA 3-5 6-12 3-8 1-7 7-18 0-1 3-7	3-Ptr FG-FGA 0-0 2-5 0-1 0-4 1-5 0-0 0-2 3-4	FT-FTA 1-2 1-2 3-3 0-0 3-5 2-2 0-0 1-2	Reb Off 1 0 3 0 0 2 1 6 3	3-15 oun Def 5 5 1 0 4 1 2 0 2	ds Tot 6 5 4 0 4 3 3 6 5 36	PF 1 4 0 0 3 3 2 3 16	7 15 9 2 18 2 6 16	2 3 1 2 1 0 5	2 4 0 3 2 0 1	1 0 1 0 0 0	Stl 0 2 1 0 0 2 1 2 2 8	Min 26 35 27 20 29 6 31

UCLA	39	44	83
Kentucky	1 39	1 36	75

In Off 2nd Fast
Points Paint T/O Chance Break Bench
UCLA 22 17 20 14 16
UK 36 21 10 19 24 Score tied - 3 times.

GAME 14 #17/14 KENTUCKY 74, LSU 71

Official Basketball Box Score -- Game Totals -- Final Statistics Kentucky vs LSU 1/3/18 7:35 PM at Maravich Center (Baton Rouge, La.)

1st 2nd Total

Kentucky 74 • 12-2 (2-0)

ĸe	ntucky /4 • 12-2 (2-0)													
			Total	3-Ptr		Reb	our	nds							
••	Player		FG-FGA	FG-FGA	FT-FTA	Off	Def	Tot	PF	TP	Α	TO	Blk	Stl	Mir
04	Richards, Nick	f	1-2	0-0	0-0	0	1	1	1	2	0	0	0	0	10
05	Knox, Kevin	f	7-12	2-3	0-0	2	9	11	1	16	1	2	0	0	35
25	Washington, PJ	f	8-11	0-1	2-4	3	3	6	3	18	2	1	2	0	36
00	Green, Ouade	q	3-6	0-1	1-2	0	3	3	0	7	2	3	0	0	3:
03	Diallo, Hamidou	a	3-8	1-2	0-0	1	1	2	1	7	0	4	0	1	22
01	Killeya-Jones, Sacha		1-3	0-0	0-2	2	3	5	0	2	3	1	0	0	12
22	Gilgeous-Alexander		7-16	1-2	3-3	0	2	2	1	18	4	3	1	2	32
32	Gabriel, Wenven		1-3	1-3	1-2	1	3	4	3	4	1	0	0	3	22
	Team					1	0	1							
_	Totals	_	31-61	5-12	7-13	10	25	35	10	74	13	14	3	6	200
3FG FT	% 1st Half: 14-28 50.0% % 1st Half: 3-5 60.0% % 1st Half: 0-0 0.0%	2no	half: 2	-33 51.5 -7 28.6 -13 53.8	% Gar		1-61 5-12 7-13	41	.8% .7% I.8%						Deadb sebour 2,2
LS	J 71 • 9-4 (0-1)														
			Total	3-Ptr			our								
	Player		FG-FGA	FG-FGA	FT-FTA	Off	Def	Tot	PF	TP	Α	TO	Blk	Stl	
01	Duop Reath	f	11-17	2-3	0-0	4	7	11	3	24	2	2	2	1	35
21	Aaron Epps	f	6-11	1-5	0-0	2	1	3	2	13	1	2	2	0	26

		Total	3-Ptr			boun	nds							
	Player	FG-FGA	FG-FGA	FT-FTA	Off	Def	Tot	PF	TP	Α	TO	Blk	Stl	Min
01	Duop Reath	11-17	2-3	0-0	4	7	11	3	24	2	2	2	1	35
21	Aaron Epps	6-11	1-5	0-0	2	1	3	2	13	1	2	2	0	26
03	Tremont Waters	6-13	2-9	4-4	1	10	11	0	18	3	2	1	2	37
04	Skylar Mays	2-11	1-1	0-0	0	1	1	1	5	3	1	0	2	30
05	Daryl Edwards	0-1	0-0	0-0	0	1	1	0	0	0	0	0	0	10
00	Brandon Sampson	1-7	0-5	0-0	1	1	2	3	2	4	1	0	0	29
14	Randy Onwussor	0-0	0-0	0-0	0	1	1	2	0	1	1	0	1	13
35	Mayan Kiir	0-0	0-0	1-2	0	1	1	1	1	0	0	0	0	2
44	Wayde Sims	3-5	0-1	2-3	1	0	1	2	8	0	1	0	0	18
	Team				1	1	2				1			
	Totals	29-65	6-24	7-9	10	24	34	14	71	14	11	5	6	200
3FG	% 1st Half: 5-11 45.5% 2r		-33 42.4 -13 7.7	7% Gar		29-65 6-24	25	.6%						Deadball

Officials: Terry Oglesby, Byron Jarrett, Kipp Kissinger Technical fouls: Kentucky-None. LSU-None.

Attendance: 11952			
Score by periods	1st	2nd	Total
Kentucky	31	43	74
LSU	36	35	71



Last FG = UK 2nd-01:16, LSU 2nd-00:23. Largest lead = UK by 7 1st-17:47, LSU by 7 2nd-19:39.

Score tied - 5 times. Lead changed - 12 times.

GAME 17 **#21/20 KENTUCKY 74, VANDERBILT 67**

Kentucky vs Vanderbilt 01/13/18 3 p.m. at Nashville, Tenn. (Memorial Gym)

			Total	3-Ptr		Reb	our	ds							
••	Player		FG-FGA	FG-FGA	FT-FTA	Off	Def	Tot	PF	TP	Α	TO	Blk	Stl	Min
04	Richards, Nick	f	2-2	0-0	0-0	0	3	3	3	4	0	1	2	0	12
05	Knox, Kevin	f	5-9	0-2	7-7	1	3	4	2	17	1	1	0	1	28
25	Washington, PJ	f	2-4	1-1	5-8	3	5	8	2	10	2	4	0	0	38
03	Diallo, Hamidou	q	2-7	1-2	5-8	1	2	3	4	10	1	1	2	0	39
22	Gilgeous-Alexander	g	7-11	1-1	7-10	0	4	4	3	22	6	3	0	0	39
01	Killeya-Jones, Sacha		2-2	0-0	0-0	1	1	2	3	4	0	0	1	1	15
32	Gabriel, Wenyen		3-8	0-4	1-4	2	7	9	2	7	1	1	2	1	29
	Team					1	1	2							
	Totals	Т	23-43	3-10	25-37	9	26	35	19	74	11	11	7	3	200
3FC	% 1st Half: 2-6 33.3%	2nc	i half: 12 i half: 1 i half: 1	-4 25.0	1% Gan	ne: 2 ne: :	3-10	30	.5% .0%						Deadball ebounds 5

			lotai	3-Ptr			our								
	Player		FG-FGA	FG-FGA	FT-FTA	Off	Def	Tot	PF	TP	Α	TO	Blk	Stl	Min
11	ROBERSON, Jeff	f	6-12	2-7	6-6	2	5	7	4	20	1	0	0	0	38
12	BAPTISTE, Djery	c	0-2	0-0	2-2	2	2	4	4	2	0	1	2	0	21
00	LEE, Saben	q	4-10	1-3	3-4	2	1	3	3	12	3	3	0	2	31
05	FISHER-DAVIS, Matthe	g	2-6	0-3	5-5	1	2	3	2	9	0	0	0	1	16
13	LaCHANCE, Riley	9	3-7	0-4	0-4	0	2	2	1	6	4	1	0	0	27
01	WILLIS, Payton		3-7	2-6	0-0	0	3	3	3	8	3	1	0	2	22
02	TOYE, Joe		1-6	0-1	2-3	1	0	1	3	4	0	0	0	0	21
10	EVANS, Maxwell		0-1	0-0	0-0	0	1	1	2	0	0	0	0	0	4
15	BROWN, Clevon		2-3	1-1	0-1	2	2	4	1	5	0	0	2	1	17
50	OBINNA, Ejike		0-1	0-0	1-2	1	0	1	0	1	0	0	0	0	3
	Team					1	0	1				1			
	Totals		21-55	6-25	19-27	12	18	30	23	67	11	7	4	6	200
			half: 14	-28 50.0		ne: 2	11-55		1.2%						Deadball ebounds
				14 50.0		ne: 1			496						4

Last FG - UK 2nd-01:17, VU 2nd-00:34. Largest lead - UK by 9 1st-00:02, VU by 4 1st-17:03. UK led for 32:43. VU led for 02:17. Game was tied for 04:58.

In Off 2nd Fast
Points Paint T/O Chance Break Bench
UK 36 6 13 2 11
VU 26 10 6 0 18 Score tied - 3 times. Lead changed - 3 times.

GAME 12 #16/15 KENTUCKY 90, RV/RV LOUISVILLE 61

,,			Total	3-Ptr			oun								
	Player		FG-FGA							TP			Blk		Mic
20	King, V.J.	f	5-10	1-3	1-1	1	3	4	3	12	0	0	0	0	24
13	Spalding, Ray	f	6-11	0-0	0-1	6	5	11	3	12	1	2	1	1	28
14	Mahmoud, Anas	f	2-3	0-0	0-0	1	3	4	5	4	0	2	1	1	10
22	Adel, Deng	f	4-12	1-6	4-4	0	4	4	0	13	3	3	1	0	31
34	Snider, Quentin	g	3-11	0-2	1-1	0	3	3	1	7	4	0	0	0	2!
	Thomas, Lance		0-1	0-1	0-0	0	0	0	3	0	0	0	1	1	
32	Perry, Darius		0-3	0-2	0-0	0	0	0	4	0	0	0	0	0	
35	Williams, Malik		3-8	1-4	1-2	2	3	5	2	8	0	1	1	0	15
24	Sutton, Dwayne		0-2	0-1	0-0	0	0	0	2	0	0	1	0	0	
	McMahon, Ryan		0-4	0-3	2-2	0	1	1	1	2	2	1	0	0	10
33	Nwora, Jordan		1-4	0-3	1-2	0	0	0	1	3	0	0	0	0	15
	Team Totals		24-69	3-25	10-13	13	24	37	25	61	10	11	5	3	201
	% 1ct Half: 4-5 80 0%														
	ntucky 90 • 10-2, 0-0														
Kei	ntucky 90 • 10-2, 0-0		Total	3-Ptr			oun								
Kei	ntucky 90 • 10-2, 0-0		FG-FGA	FG-FGA		Off	Def	Tot	PF	TP			Blk		
Kei	Player Richards, Nick	f	FG-FGA 1-4	FG-FGA 0-0	2-2	Off 2	Def 4	Tot 6	2	4	0	0	2	0	1
Kei	Player Richards, Nick Knox, Kevin	f f	FG-FGA 1-4 2-8	0-0 0-3	2-2 4-5	Off 2 0	Def 4 7	Tot 6 7	2	4 8	0	0	0	0	1
Ker 34 35 25	Player Richards, Nick Knox, Kevin Washington, PJ	f f f	1-4 2-8 5-10	0-0 0-3 0-1	2-2 4-5 6-6	Off 2 0 2	0ef 4 7 5	Tot 6 7	5	4 8 16	0 2	2 2	0	0	1:
Kei 24 25 25	Player Richards, Nick Knox, Kevin Washington, PJ Green, Quade	f f f	1-4 2-8 5-10 4-6	0-0 0-3 0-1 3-4	2-2 4-5 6-6 2-2	Off 2 0 2 0	7 5 0	Tot 6 7 7	2 5 1	8 16 13	0 0 2 5	2 2 3	0 1 0	0 0 0	1: 3: 2: 2:
Kei 24 25 25 20 33	Player Richards, Nick Knox, Kevin Washinqton, PJ Green, Quade Diallo, Hamidou	f f f	1-4 2-8 5-10 4-6 5-11	0-0 0-3 0-1 3-4 1-2	2-2 4-5 6-6 2-2 3-6	Off 2 0 2 0	9 4 7 5 0 5	Tot 6 7 7 0 6	2 5 1 3 2	4 8 16 13 14	0 2 5 0	2 2 3 1	0 1 0 0	0 0 0 2	1: 1: 3: 2: 2:
Ker 24 25 25 20 23	Player Richards, Nick Knox, Kevin Washington, PJ Green, Quade Diallo, Hamidou Killeya-Jones, Sacha	f f f	1-4 2-8 5-10 4-6 5-11 3-5	FG-FGA 0-0 0-3 0-1 3-4 1-2 0-0	2-2 4-5 6-6 2-2 3-6 2-3	Off 2 0 2 0 1	9 4 7 5 0 5 2	Tot 6 7 7 0 6 4	2 5 1 3 2	8 16 13 14 8	0 0 2 5 0	0 2 2 3 1	0 1 0 0	0 0 0 0 2 0	1: 1: 3: 2: 2:
Kei 04 05 05 00 03 01	Player Richards, Nick Knox, Kevin Washinqton, PJ Green, Quade Diallo, Hamidou Killeya-Jones, Sacha David, Jonny	f f f	FG-FGA 1-4 2-8 5-10 4-6 5-11 3-5 0-0	FG-FGA 0-0 0-3 0-1 3-4 1-2 0-0 0-0	2-2 4-5 6-6 2-2 3-6 2-3 0-0	Off 2 0 2 0 1 2 0 0	Def 4 7 5 0 5 2	Tot 6 7 7 0 6 4 0	2 5 1 3 2 4 0	4 8 16 13 14 8 0	0 0 2 5 0 0	0 2 2 3 1 0 0	0 1 0 0 0	0 0 0 0 2 0 0	1: 3: 2: 2: 1:
Kei 34 35 30 33 31 10	ntucky 90 • 10-2, 0-0 Player Richards, Nick Knox, Kevin Washinqton, Pl Green, Quade Diallo, Hamidou Killeya-Jones, Sacha David, Jonny Calipari, Brad	f f f	FG-FGA 1-4 2-8 5-10 4-6 5-11 3-5 0-0 0-0	FG-FGA 0-0 0-3 0-1 3-4 1-2 0-0 0-0	2-2 4-5 6-6 2-2 3-6 2-3 0-0 0-0	Off 2 0 2 0 1 2 0 0	Def 4 7 5 0 5 2 0	Tot 6 7 7 0 6 4 0	2 5 1 3 2 4 0	4 8 16 13 14 8 0	0 0 2 5 0 0 0	0 2 2 3 1 0 0	0 1 0 0 0 0	0 0 0 0 0 0 0 0	1: 3: 2: 2: 1:
Kei 34 35 30 33 31 10 12	ntucky 90 • 10-2, 0-0 Player Richards, Nick Knox, Kevin Washinqton, PJ Green, Quade Diallo, Hamidou Killeya-Jones, Sacha David, Jonny Calipari, Brad Gilgeous-Alexander	f f f	FG-FGA 1-4 2-8 5-10 4-6 5-11 3-5 0-0 0-0 9-16	FG-FGA 0-0 0-3 0-1 3-4 1-2 0-0 0-0 0-0 1-2	2-2 4-5 6-6 2-2 3-6 2-3 0-0 0-0 5-6	0 2 0 1 2 0 0 2 0 2	Def 4 7 5 0 5 2 0	Tot 6 7 7 0 6 4 0 0 5	2 5 1 3 2 4 0 0	4 8 16 13 14 8 0 0 24	0 0 2 5 0 0 0 1 4	0 2 2 3 1 0 0 0	2 0 1 0 0 0 0	0 0 0 0 2 0 0 0 3	1: 1: 3: 2: 2: 1:
Kei 98 94 95 95 93 93 91 10 12 22 23	ntucky 90 • 10-2, 0-0 Player Richards, Nick Knox, Kevin Washinqton, PJ Green, Quade Diallo, Hamidou Killeya-Jones, Sacha David, Jonny Calipari, Brad Gilqeous-Alexander Pulliam, Dillon	f f f	FG-FGA 1-4 2-8 5-10 4-6 5-11 3-5 0-0 0-0 9-16 0-0	FG-FGA 0-0 0-3 0-1 3-4 1-2 0-0 0-0 0-0 1-2 0-0	2-2 4-5 6-6 2-2 3-6 2-3 0-0 0-0 5-6 0-0	Off 2 0 2 0 1 2 0 0 0 2	9 4 7 5 0 5 2 0 0 3 0	Tot 6 7 7 0 6 4 0 0 5 0	2 5 1 3 2 4 0 0 0	4 8 16 13 14 8 0 0 24 0	0 0 2 5 0 0 0 1 4	0 2 2 3 1 0 0 0 1	2 0 1 0 0 0 0 0	0 0 0 0 2 0 0 0 0 3	1: 1: 3: 2: 2: 1:
Kei 34 35 30 33 31 10 12	htucky 90 • 10-2, 0-0 Player Richards, Nick Knox, Kevin Washinqton, PJ Green, Quade Diallo, Hamidou Killeya-Jones, Sacha David, Jonny Calipari, Brad Gilqeous-Alexander Pulliam, Dillon Gabriel, Wenyen	f f f	FG-FGA 1-4 2-8 5-10 4-6 5-11 3-5 0-0 0-0 9-16	FG-FGA 0-0 0-3 0-1 3-4 1-2 0-0 0-0 0-0 1-2	2-2 4-5 6-6 2-2 3-6 2-3 0-0 0-0 5-6	Off 2 0 2 0 1 2 0 0 2 0 2	9 4 7 5 0 5 2 0 0 3 0 5	Tot 6 7 7 0 6 4 0 0 5 0 7	2 5 1 3 2 4 0 0	4 8 16 13 14 8 0 0 24	0 0 2 5 0 0 0 1 4	0 2 2 3 1 0 0 0	2 0 1 0 0 0 0	0 0 0 0 2 0 0 0 3	1: 1: 3: 2: 2: 1:
Kei 98 94 95 95 93 93 91 10 12 22 23	Richards, Nick Knox, Kevin Washington, PJ Green, Quade Diallo, Hamidou Killeya-Jones, Sacha David, Jonny Calipari, Brad Gilqeous-Alexander Pulliam, Dillon Gabriel, Wenyen	f f f	FG-FGA 1-4 2-8 5-10 4-6 5-11 3-5 0-0 0-0 9-16 0-0 1-2	FG-FGA 0-0 0-3 0-1 3-4 1-2 0-0 0-0 0-0 1-2 0-0 1-1	2-2 4-5 6-6 2-2 3-6 2-3 0-0 0-0 5-6 0-0	Off 2 0 2 0 1 2 0 0 2 0 2 0 2	9 0 5 0 0 3 0 5 1	Tot 6 7 7 0 6 4 0 0 5 0 7 2	2 5 1 3 2 4 0 0 0 0	4 8 16 13 14 8 0 0 24 0 3	0 0 2 5 0 0 0 1 4 0	0 2 2 3 1 0 0 0 1 0 2	2 0 1 0 0 0 0 0 0 0	0 0 0 0 0 0 0 0 0 0 0 0 0 0 0	1: 1: 3: 2: 2: 1: 1:
Kei 98 94 95 95 93 93 91 10 12 22 23	htucky 90 • 10-2, 0-0 Player Richards, Nick Knox, Kevin Washinqton, PJ Green, Quade Diallo, Hamidou Killeya-Jones, Sacha David, Jonny Calipari, Brad Gilqeous-Alexander Pulliam, Dillon Gabriel, Wenyen	f f f	FG-FGA 1-4 2-8 5-10 4-6 5-11 3-5 0-0 0-0 9-16 0-0	FG-FGA 0-0 0-3 0-1 3-4 1-2 0-0 0-0 0-0 1-2 0-0	2-2 4-5 6-6 2-2 3-6 2-3 0-0 0-0 5-6 0-0	Off 2 0 2 0 1 2 0 0 2 0 2	9 4 7 5 0 5 2 0 0 3 0 5	Tot 6 7 7 0 6 4 0 0 5 0 7	2 5 1 3 2 4 0 0 0	4 8 16 13 14 8 0 0 24 0	0 0 2 5 0 0 0 1 4 0	0 2 2 3 1 0 0 0 1	2 0 1 0 0 0 0 0	0 0 0 0 2 0 0 0 0 3	1 1 3 2 2 1

Score by periods	1st	2nd	Total
Louisville	27	34	61
Kentucky	41	49	90

In Off 2nd Fast
Points Paint T/O Chance Break Bench
LOU 30 15 15 4 13
UK 42 16 12 10 35 Score tied - 4 times. Lead changed - 4 times.

GAME 15 #23/22 TENNESSEE 76, #17/14 KENTUCKY 65

Official Basketball Box Score -- Game Totals -- Final Statistics Kentucky vs Tennessee 01/06/18 9:02 p.m. at Knoxville, Tenn. (Thompson-Boling Arena)

			Total	3-Ptr		Re	boun	ds							
••	Player		FG-FGA	FG-FGA	FT-FTA	Off	Def	Tot	PF	TP	Α	TO	Blk	Stl	Mir
04	Richards, Nick	f	4-4	0-0	1-2	2	6	8	1	9	0	0	1	0	24
05	Knox, Kevin	f	1-9	0-5	4-4	0	5	5	4	6	0	2	1	0	31
25	Washington, PJ	f	6-8	0-1	1-3	0	3	3	1	13	1	2	2	3	23
00	Green, Quade	g	5-14	3-7	1-2	0	0	0	3	14	4	2	0	1	33
03	Diallo, Hamidou	9	2-5	1-2	0-0	0	4	4	5	5	2	1	0	0	16
01	Killeya-Jones, Sacha		1-1	0-0	2-2	1	2	3	4	4	0	1	0	0	16
22	Gilgeous-Alexander		1-6	0-0	1-2	2	1	3	0	3	6	5	0	2	38
32	Gabriel, Wenyen		4-5	3-4	0-1	0	1	1	5	11	1	1	0	1	19

Team 3 0 3 2 2 7 10 10-16 8 22 30 23 65 14 16 4 7 200 FG % 1st Half: 15-27 55.6% 2nd half: 9-25 36.0% Game: 24-52 46.2% 3FG % 1st Half: 4-8 50.0% 2nd half: 3-11 27.3% Game: 7-19 36.8% ET % 15-14 15-27 25.0% 2nd half: 3-12 27.3% Game: 7-19 36.8% Ga

			Total	3-Ptr		Ret	ooun	ds							
	Player		FG-FGA	FG-FGA	FT-FTA	Off	Def	Tot	PF	TP	Α	то	Blk	Stl	Min
02	Williams, Grant	f	7-13	0-0	4-5	4	4	8	4	18	4	3	1	1	35
05	Schofield, Admiral	f	8-13	3-7	1-1	3	6	9	3	20	4	2	1	4	33
11	Alexander, Kyle	f	3-3	0-0	3-5	2	3	5	4	9	0	0	1	2	24
00	Bone, Jordan	g	2-3	1-1	0-0	0	0	0	0	5	1	1	0	0	9
23	Bowden, Jordan	9	1-7	1-3	4-4	0	3	3	0	7	0	1	0	1	21
01	Turner, Lamonte		2-11	2-8	5-7	0	4	4	1	11	5	1	0	0	30
03	Daniel, James		1-3	1-3	0-0	1	2	3	2	3	6	1	0	0	27
10	Fulkerson, John		1-2	0-0	1-2	1	2	3	2	3	3	0	1	0	19
15	Walker, Derrick		0-0	0-0	0-0	0	0	0	0	0	0	3	0	0	2
	Team					1	1	2							
	Totals		25-55	8-22	18-24	12	25	37	16	76	23	12	4	8	200
3FG	% 1st Half: 8-24 33.3% % 1st Half: 4-10 40.0% % 1st Half: 9-9 100.0	2nc	half: 4	-31 54.8 12 33.3 15 60.0	% Gan	ne: 2 ne: 1	8-22	36	.5% .4% .0%						Deadba eboun

Score by periods	1st	2nd	Tota
Kentucky	37	28	65
Tennessee	29	47	76
1 3rd EC - 11K 3rd 60 E1 10T 3	od-00:22		

In Off 2nd Fast
Points Paint T/O Chance Break Bench
UK 32 16 10 9 18
UT 30 16 16 4 17

Last FG - UK 2nd-00:51, UT 2nd-00:23. Largest lead - UK by 9 1st-07:51, UT by 11 2nd-06:18. UK led for 19:17. UT led for 13:58. Game was tied for 06:45.

Score tied - 7 times. Lead changed - 5 times.

GAME 18 **SOUTH CAROLINA 76, #18/16 KENTUCKY 68**

Official Basketball Box Score -- Game Totals -- Final Statistics Kentucky vs South Carolina 1/16/18 9 p.m. ET at Columbia, S.C. (Colonial Life Arena)

Kentucky 68 • 14-4, 4-2 SEC Total 3-Ptr Rebounds

	Player		FG-FGA	FG-FGA	FT-FTA	Off	Def 1	Tot	PF	TP	Α	то	Blk	Sti	Min
04	Richards, Nick	f	5-7	0-0	2-2	2	2	4	5	12	0	1	1	0	23
05	Knox, Kevin	f	6-16	1-8	8-10	1	7	8	3	21	2	1	0	2	39
25	Washington, PJ	f	2-3	0-1	6-10	0	2	2	4	10	2	2	0	2	33
03	Diallo, Hamidou	g	1-5	0-0	3-6	1	2	3	5	5	0	2	0	1	25
22	Gilgeous-Alexander	g	3-9	0-1	0-0	0	3	3	4	6	0	6	1	0	28
01	Killeva-Jones, Sacha		2-2	0-0	1-3	0	3	3	4	5	0	1	1	0	19
02	Vanderbilt, Jarred		2-5	0-0	2-4	1	4	5	2	6	3	2	1	0	14
12	Calipari, Brad		0-1	0-1	0-0	0	0	0	0	0	0	0	0	0	4
32	Gabriel, Wenyen		1-1	0-0	1-1	1	5	6	5	3	0	1	1	0	15
	Team					0	1	1							
	Totals		22-49	1-11	23-36	6	29	35	32	68	7	16	5	5	200
FG % 1st Half: 10-23 43.5% 2nd half: 12-26 46.2% Game: 22-49 44.9% Deadb 3FG % 1st Half: 0-4 0.0% 2nd half: 1-7 14.3% Game: 1-11 9.1% Rebour FT% 1st Half: 17-22 77.3% 2nd half: 61-44.29% Game: 23-36 6.93% 6															
South Carolina 76 • 12-6, 3-3 SEC															
			Total	3-Ptr			oounc								
**	Player			FG-FGA		Off	Def 1	Tot	PF	TP	Α	TO	Blk		Min
10	MINAYA, Justin	-	1-8	1-4	1-7	0	2	2	3	4	0	0	0	0	16

f f g g	1-8 3-4 9-17 3-9 1-2 0-3	1-4 0-0 0-0 1-4 1-2	1-2 6-9 9-13 2-3 0-0	0 0 5 2	2 6 3	7 ot 2 6 8 5	9F 3 4 3	12 27 9	0 0 0	0 0 1	0 0	0 3	16 24
	3-4 9-17 3-9 1-2	0-0 0-0 1-4 1-2	6-9 9-13 2-3	0 5 2	6	8	3 4 3	27	0			0 3	24
	9-17 3-9 1-2	0-0 1-4 1-2	9-13 2-3	5		8	3	27		0	0	3	
	3-9 1-2	1-4	2-3	2	3		3		0	1	- 1		
	1-2	1-2			3	5							35
9			0-0						1	0	0	1	28
					1	1	2	3	0	1	0	0	9
		0-2	0-0	1	0	1	0	0	0	1	0	0	7
	0-2	0-1	0-0	0	3	3	2	0	5	3	0	0	26
	5-12	2-9	6-7	1	3	4	3	18	1	2	0	3	29
	0-0	0-0	0-2	0	0	0	1	0	0	0	0	0	1
	1-3	0-1	0-0	0	2	2	5	2	4	1	0	0	12
	0-0	0-0	1-2	0	0	0	1	1	0	0	0	0	4
	0-1	0-0	0-0			0	0	0	0	0	0	0	9
				5	3	8							
		5-73	25-38	14	26	40	27	76	11	9	1	7	200
		0-1		0-1 0-0 0-0	0-1 0-0 0-0 0	0-1 0-0 0-0 0 0 5 3	0-1 0-0 0-0 0 0 0 0 5 3 8	0-1 0-0 0-0 0 0 0 0	0-1 0-0 0-0 0 0 0 0 0	0-1 0-0 0-0 0 0 0 0 0 0	0-1 0-0 0-0 0 0 0 0 0 0 0	0-1 0-0 0-0 0 0 0 0 0 0 0 0	0-1 0-0 0-0 0 0 0 0 0 0 0 0 0

FG % 1st Half: 10-30 33.3% 2nd half: 13-31 41.9% Game: 23-61 37.7% 3FG % 1st Half: 3-14 21.4% 2nd half: 2-9 22.2% Game: 5-23 21.7% FT % 1st Half: 11-19 57.9% 2nd half: 14-19 73.7% Game: 25-38 65.8% Officials: Joe Lindsay, Keith Kimble, Jamie Luckie Technical fouls: Kentucky-None. South Carolina-None. 4ttendance: 16310

Score by periods Kentucky	27	2nd	68
	37	31	00
South Carolina			

In Off 2nd Fast
Points Paint T/O Chance Break Bench
UK 34 16 11 4 14
SC 32 15 12 13 21





2017-18 Kentucky Men's Basketball Kentucky Combined Team Statistics (as of Jan 17, 2018) All games



RECORD:	OVERALL	HOME	AWAY	NEUTRAL
ALL GAMES	14-4	11-0	2-2	1-2
CONFERENCE	4-2	2-0	2-2	0-0
NON-CONFERENCE	10-2	9-0	0-0	1-2

					Total		3-Poir	nt	F-Thro	W		Rebou	ınds									
##	Player	gp-gs	min	avg	fg-fga	fg%	3fg-fga	3fg%	ft-fta	ft%	off	def	tot	avg	pf	dq	а	to	blk	stl	pts	avg
05	Knox, Kevin	18-18	586	32.6	89-202	.441	24-80	.300	61-80	.763	15	88	103	5.7	42	1	31	45	6	17	263	14.6
03	Diallo, Hamidou	18-18	513	28.5	86-193	.446	15-42	.357	52-84	.619	19	61	80	4.4	53	2	29	29	4	18	239	13.3
22	Gilgeous-Alexander	18-5	548	30.4	75-152	.493	10-22	.455	56-68	.824	15	51	66	3.7	29	0	75	49	8	35	216	12.0
25	Washington, PJ	18-18	496	27.6	67-122	.549	4-14	.286	59-100	.590	31	60	91	5.1	47	3	40	38	20	10	197	10.9
00	Green, Quade	15-13	372	24.8	60-124	.484	18-45	.400	23-29	.793	6	25	31	2.1	22	0	51	31	0	4	161	10.7
04	Richards, Nick	18-18	312	17.3	50-77	.649	0-0	.000	27-36	.750	32	66	98	5.4	43	1	7	15	23	2	127	7.1
32	Gabriel, Wenyen	18-0	414	23.0	40-91	.440	18-45	.400	16-31	.516	30	72	102	5.7	51	2	13	22	22	18	114	6.3
02	Vanderbilt, Jarred	1-0	14	14.0	2-5	.400	0-0	.000	2-4	.500	1	4	5	5.0	2	0	3	2	1	0	6	6.0
01	Killeya-Jones, Sacha	17-0	272	16.0	27-48	.563	0-1	.000	14-26	.538	29	34	63	3.7	39	0	8	10	13	6	68	4.0
14	Wynyard, Tai	8-0	43	5.4	3-7	.429	0-0	.000	2-2	1.000	6	8	14	1.8	8	0	0	3	1	3	8	1.0
12	Calipari, Brad	7-0	23	3.3	0-5	.000	0-5	.000	0-0	.000	0	1	1	0.1	0	0	1	1	0	0	0	0.0
30	Pulliam, Dillon	4-0	3	8.0	0-0	.000	0-0	.000	0-0	.000	0	0	0	0.0	0	0	0	0	0	0	0	0.0
10	David, Jonny	4-0	4	1.0	0-0	.000	0-0	.000	0-0	.000	0	0	0	0.0	1	0	0	2	0	0	0	0.0
	Team										21	11	32					7				
	Total	18	3600		499-1026	.486	89-254	.350	312-460	.678	205	481	686	38.1	337	9	258	254	98	113	1399	77.7
	Opponents	18	3600		449-1101	.408	133-458	.290	229-338	.678	217	389	606	33.7	368	-	244	231	59	114	1260	70.0

UK	OPP
1399	1260
77.7	70.0
+7.7	-
499-1026	449-1101
.486	.408
89-254	133-458
.350	.290
4.9	7.4
312-460	229-338
.678	.678
17.3	12.7
686	606
38.1	33.7
+4.4	-
258	244
14.3	13.6
254	231
14.1	12.8
-1.3	-
1.0	1.1
113	114
6.3	6.3
98	59
5.4	3.3
235899	103470
11-21445	4-15807
-	3-13414
	1399 77.7 +7.7 499-1026 .486 89-254 .350 4.9 312-460 .678 17.3 686 38.1 +4.4 258 14.3 254 14.1 -1.3 1.0 113 6.3 98 5.4 235899

Score by Periods	1st	2nd	Totals
Kentucky	689	710	1399
Opponents	588	672	1260

	Date	Opponent		Score	Att.
	11/10/17	UTAH VALLEY	W	73-63	19807
	11/12/17	VERMONT	W	73-69	20174
1	11/14/17	vs #4/3 Kansas	L	61-65	21684
2	11/17/17	ETSU	W	78-61	20168
2	11/20/17	TROY	W	70-62	19548
2	11/22/17	FORT WAYNE	W	86-67	20645
2	11/26/17	UIC	W	107-73	20212
	12/2/17	HARVARD	W	79-70	22922
3	12/9/17	vs Monmouth	W	93-76	10438
	12/16/17	RV/RV VIRGINIA TECH	W	93-86	22690
4	12/23/17	vs UCLA	L	75-83	8119
	12/29/17	RV/RV LOUISVILLE	W	90-61	24228
*	12/31/17	GEORGIA	W	66-61	22862
*	1/3/18	at LSU	W	74-71	11952
*	01/06/18	at #23/22 Tennessee	L	65-76	21678
*	01/09/18	RV/RV TEXAS A&M	W	74-73	22643
*	01/13/18	at Vanderbilt	W	74-67	13389
*	1/16/18	at South Carolina	L	68-76	16210

^{* =} Conference game
1 = Champions Classic | United Center (Chicago)
2 = Adolph Rupp Classic | Rupp Arena (Lexington, Ky.)
3 = Citi Hoops Classic | Madison Square Garden (New York)
4 = CBS Sports Classic | Smoothie King Center (New Orleans)



2017-18 Kentucky Men's Basketball Kentucky Combined Team Statistics (as of Jan 17, 2018) Conference games



RECORD:	OVERALL	HOME	AWAY	NEUTRAL
ALL GAMES	4-2	2-0	2-2	0-0
CONFERENCE	4-2	2-0	2-2	0-0
NON-CONFERENCE	0-0	0-0	0-0	0-0

					Total		3-Poir	nt	F-Thro	W		Rebou	nds									
##	Player	gp-gs	min	avg	fg-fga	fg%	3fg-fga	3fg%	ft-fta	ft%	off	def	tot	avg	pf	dq	а	to	blk	stl	pts	avg
22	Gilgeous-Alexander	6-3	209	34.8	28-61	.459	3-5	.600	27-34	.794	6	18	24	4.0	9	0	25	21	6	8	86	14.3
05	Knox, Kevin	6-6	186	31.0	26-61	.426	6-24	.250	24-28	.857	5	29	34	5.7	15	0	7	11	1	4	82	13.7
25	Washington, PJ	6-6	177	29.5	25-42	.595	2-7	.286	22-41	.537	8	17	25	4.2	19	1	11	9	6	8	74	12.3
00	Green, Quade	3-3	89	29.7	12-30	.400	4-12	.333	8-12	.667	1	6	7	2.3	5	0	7	7	0	1	36	12.0
03	Diallo, Hamidou	6-6	170	28.3	17-42	.405	3-9	.333	18-31	.581	6	17	23	3.8	21	2	5	8	2	3	55	9.2
02	Vanderbilt, Jarred	1-0	14	14.0	2-5	.400	0-0	.000	2-4	.500	1	4	5	5.0	2	0	3	2	1	0	6	6.0
32	Gabriel, Wenyen	6-0	151	25.2	12-31	.387	7-20	.350	3-8	.375	7	26	33	5.5	23	2	3	9	4	7	34	5.7
04	Richards, Nick	6-6	88	14.7	12-16	.750	0-0	.000	5-6	.833	4	16	20	3.3	14	1	0	4	4	1	29	4.8
01	Killeya-Jones, Sacha	6-0	102	17.0	7-11	.636	0-1	.000	5-10	.500	8	12	20	3.3	16	0	4	4	3	1	19	3.2
12	Calipari, Brad	2-0	7	3.5	0-2	.000	0-2	.000	0-0	.000	0	0	0	0.0	0	0	0	0	0	0	0	0.0
14	Wynyard, Tai	1-0	7	7.0	0-1	.000	0-0	.000	0-0	.000	1	0	1	1.0	1	0	0	0	0	1	0	0.0
	Team										8	5	13					3				
	Total	6	1200		141-302	.467	25-80	.313	114-174	.655	55	150	205	34.2	125	6	65	78	27	34	421	70.2
	Opponents	6	1200		147-346	.425	34-136	.250	96-143	.671	72	134	206	34.3	131	-	83	66	22	33	424	70.7

TEAM STATISTICS	UK	OPP
SCORING	421	424
Points per game	70.2	70.7
Scoring margin	-0.5	-
FIELD GOALS-ATT	141-302	147-346
Field goal pct	.467	.425
3 POINT FG-ATT	25-80	34-136
3-point FG pct	.313	.250
3-pt FG made per game	4.2	5.7
FREE THROWS-ATT	114-174	96-143
Free throw pct	.655	.671
F-Throws made per game	19.0	16.0
REBOUNDS	205	206
Rebounds per game	34.2	34.3
Rebounding margin	-0.2	-
ASSISTS	65	83
Assists per game	10.8	13.8
TURNOVERS	78	66
Turnovers per game	13.0	11.0
Turnover margin	-2.0	-
Assist/turnover ratio	8.0	1.3
STEALS	34	33
Steals per game	5.7	5.5
BLOCKS	27	22
Blocks per game	4.5	3.7
ATTENDANCE	45505	63229
Home games-Avg/Game	2-22752	4-15807
Neutral site-Avg/Game	-	0-0

Score by Periods	1st	2nd	Totals
Kentucky	204	217	421
Opponents	188	236	424

	Date	Opponent		Score	Att.
*	12/31/17	GEORGIA	W	66-61	22862
*	1/3/18	at LSU	W	74-71	11952
*	01/06/18	at #23/22 Tennessee	L	65-76	21678
*	01/09/18	RV/RV TEXAS A&M	W	74-73	22643
*	01/13/18	at Vanderbilt	W	74-67	13389
*	1/16/18	at South Carolina	L	68-76	16210

^{* =} Conference game
1 = Champions Classic | United Center (Chicago)
2 = Adolph Rupp Classic | Rupp Arena (Lexington, Ky.)
3 = Citi Hoops Classic | Madison Square Garden (New York)
4 = CBS Sports Classic | Smoothie King Center (New Orleans)



2017-18 Kentucky Men's Basketball Kentucky Combined Team Statistics (as of Jan 17, 2018) Last five games



RECORD:	OVERALL	HOME	AWAY	NEUTRAL
ALL GAMES	3-2	1-0	2-2	0-0
CONFERENCE	3-2	1-0	2-2	0-0
NON-CONFERENCE	0-0	0-0	0-0	0-0

					Total		3-Poir	nt	F-Thro	OW		Rebou	ınds									
##	Player	gp-gs	min	avg	fg-fga	fg%	3fg-fga	3fg%	ft-fta	ft%	off	def	tot	avg	pf	dq	а	to	blk	stl	pts	avg
05	Knox, Kevin	5-5	158	31.6	24-51	.471	5-20	.250	22-25	.880	4	26	30	6.0	12	0	4	10	1	3	75	15.0
25	Washington, PJ	5-5	162	32.4	23-37	.622	2-6	.333	19-35	.543	7	16	23	4.6	14	0	10	9	4	7	67	13.4
22	Gilgeous-Alexander	5-3	176	35.2	24-52	.462	2-4	.500	15-21	.714	3	16	19	3.8	9	0	21	20	4	5	65	13.0
00	Green, Quade	2-2	64	32.0	8-20	.400	3-8	.375	2-4	.500	0	3	3	1.5	3	0	6	5	0	1	21	10.5
03	Diallo, Hamidou	5-5	136	27.2	14-34	.412	3-8	.375	14-23	.609	3	10	13	2.6	18	2	5	8	2	2	45	9.0
02	Vanderbilt, Jarred	1-0	14	14.0	2-5	.400	0-0	.000	2-4	.500	1	4	5	5.0	2	0	3	2	1	0	6	6.0
04	Richards, Nick	5-5	85	17.0	12-15	.800	0-0	.000	5-6	.833	4	16	20	4.0	12	1	0	3	4	1	29	5.8
32	Gabriel, Wenyen	5-0	117	23.4	10-22	.455	5-15	.333	3-8	.375	4	19	23	4.6	19	2	3	6	3	6	28	5.6
01	Killeya-Jones, Sacha	5-0	81	16.2	7-10	.700	0-1	.000	5-10	.500	7	11	18	3.6	13	0	3	3	2	1	19	3.8
12	Calipari, Brad	2-0	7	3.5	0-2	.000	0-2	.000	0-0	.000	0	0	0	0.0	0	0	0	0	0	0	0	0.0
	Team										7	2	9					3				
	Total	5	1000		124-248	.500	20-64	.313	87-136	.640	40	123	163	32.6	102	5	55	69	21	26	355	71.0
	Opponents	5	1000		124-288	.431	32-115	.278	83-122	.680	58	110	168	33.6	105	-	73	51	19	31	363	72.6

TEAM STATISTICS	UK	OPP
SCORING	355	363
Points per game	71.0	72.6
Scoring margin	-1.6	-
FIELD GOALS-ATT	124-248	124-288
Field goal pct	.500	.431
3 POINT FG-ATT	20-64	32-115
3-point FG pct	.313	.278
3-pt FG made per game	4.0	6.4
FREE THROWS-ATT	87-136	83-122
Free throw pct	.640	.680
F-Throws made per game	17.4	16.6
REBOUNDS	163	168
Rebounds per game	32.6	33.6
Rebounding margin	-1.0	-
ASSISTS	55	73
Assists per game	11.0	14.6
TURNOVERS	69	51
Turnovers per game	13.8	10.2
Turnover margin	-3.6	-
Assist/turnover ratio	0.8	1.4
STEALS	26	31
Steals per game	5.2	6.2
BLOCKS	21	19
Blocks per game	4.2	3.8
ATTENDANCE	22643	63229
Home games-Avg/Game	1-22643	4-15807
Neutral site-Avg/Game	-	0-0

Score by Periods	1st	2nd	Totals
Kentucky	178	177	355
Opponents	161	202	363

	Date	Opponent		Score	Att.
*	1/3/18	at LSU	W	74-71	11952
*	01/06/18	at #23/22 Tennessee	L	65-76	21678
*	01/09/18	RV/RV TEXAS A&M	W	74-73	22643
*	01/13/18	at Vanderbilt	W	74-67	13389
*	1/16/18	at South Carolina	L	68-76	16210

^{* =} Conference game
1 = Champions Classic | United Center (Chicago)
2 = Adolph Rupp Classic | Rupp Arena (Lexington, Ky.)
3 = Citi Hoops Classic | Madison Square Garden (New York)
4 = CBS Sports Classic | Smoothie King Center (New Orleans)



2017-18 Kentucky Men's Basketball Kentucky Category Leaders (as of Jan 17, 2018) All games



Points	G	Pts	Pts/G	Scoring Average	G	Pts	Avg/G
Knox, Kevin	18	263	14.6	Knox, Kevin	18	263	14.6
Diallo, Hamidou	18	239	13.3	Diallo, Hamidou	18	239	13.3
Gilgeous-Alexander	18	216	12.0	Gilgeous-Alexander	18	216	12.0
Washington, PJ	18	197	10.9	Washington, PJ	18	197	10.9
Green, Quade	15	161	10.7	Green, Quade	15	161	10.7
Richards, Nick	18	127	7.1	Richards, Nick	18	127	7.1
Gabriel, Wenyen	18	114	6.3	Gabriel, Wenyen	18	114	6.3
Killeya-Jones, Sacha	17	68	4.0	Vanderbilt, Jarred	1	6	6.0
Wynyard, Tai	8	8	1.0	Killeya-Jones, Sacha	17	68	4.0
Vanderbilt, Jarred	1	6	6.0	Wynyard, Tai	8	8	1.0
				Calipari, Brad	7	0	0.0
				Pulliam, Dillon	4	0	0.0
				David, Jonny	4	0	0.0
FG Percentage	FG	Att	Pct	Field Goal Attempts	G	Att	Att/G
Richards, Nick	50	77	.649	Knox, Kevin	18	202	11.2
Killeya-Jones, Sacha	27	48	.563	Diallo, Hamidou	18	193	10.7
Washington, PJ	67	122	.549	Gilgeous-Alexander	18	152	8.4
Gilgeous-Alexander	75	152	.493	Green, Quade	15	124	8.3
Green, Quade	60	124	.484	Washington, PJ	18	122	6.8
Diallo, Hamidou	86	193	.446	washington, 1 3	10	122	0.0
Knox, Kevin	89	202	.441	Field Goals Made	G	Made	Made/G
Gabriel, Wenyen	40	91	.440	Knox, Kevin	18	89	4.9
Wynyard, Tai	3	7	.429	Diallo, Hamidou	18	86	4.7
Vyrryaru, rai Vanderbilt, Jarred	2	5	.429	Gilgeous-Alexander	18	75	4.0
		5 5	.000	•		73 67	3.7
Calipari, Brad	0	5	.000	Washington, PJ	18		
				Green, Quade	15	60	4.0
3-Point Percentage	3FG	Att	<u>Pct</u>	3-Point FG Attempts	G	Att	Att/G
Gilgeous-Alexander	10	22	.455	Knox, Kevin	18	80	4.4
Gabriel, Wenyen	18	45	.400	Gabriel, Wenyen	18	45	2.5
Green, Quade	18	45	.400	Green, Quade	15	45	3.0
Diallo, Hamidou	15	42	.357	Diallo, Hamidou	18	42	2.3
Knox, Kevin	24	80	.300	Gilgeous-Alexander	18	22	1.2
Washington, PJ	4	14	.286				
Calipari, Brad	0	5	.000	3-Point FG Made	G	Made	Made/G
Killeya-Jones, Sacha	0	1	.000	Knox, Kevin	18	24	1.3
				Gabriel, Wenyen	18	18	1.0
				Green, Quade	15	18	1.2
				Diallo, Hamidou	18	15	0.8
				Gilgeous-Alexander	18	10	0.6
Free Throw Percent	FG	Att	Pct	Free Throw Attempts	G	Att	Att/G
Wynyard, Tai	2	2	1.000	Washington, PJ	18	100	5.6
Gilgeous-Alexander	56	68	.824	Diallo, Hamidou	18	84	4.7
Green, Quade	23	29	.793	Knox, Kevin	18	80	4.4
Knox, Kevin	61	80	.763	Gilgeous-Alexander	18	68	3.8
Richards, Nick	27	36	.750	Richards, Nick	18	36	2.0
Diallo, Hamidou	52	84	.619				2.0
Washington, PJ	59	100	.590	Free Throws Made	G	Made	Made/G
Killeya-Jones, Sacha	14	26	.538	Knox, Kevin	18	61	3.4
Gabriel, Wenyen	16	31	.516	Washington, PJ	18	59	3.4
Vanderbilt, Jarred	2	4	.500	Gilgeous-Alexander	18	56	3.1
variation, sulled	~	7	.000	Diallo, Hamidou	18	52	2.9
				Richards, Nick	18	27	1.5
				Menarus, Men	10	۷1	1.0



2017-18 Kentucky Men's Basketball Kentucky Category Leaders (as of Jan 17, 2018) All games



Rebounds	G	Reb	Reb/G	Assists	G	No.	Ast/G
Knox, Kevin	18	103	5.7	Gilgeous-Alexander	18	75	4.2
Gabriel, Wenyen	18	102	5.7	Green, Quade	15	51	3.4
Richards, Nick	18	98	5.4	Washington, PJ	18	40	2.2
Washington, PJ	18	91	5.1	Knox, Kevin	18	31	1.7
Diallo, Hamidou	18	80	4.4	Diallo, Hamidou	18	29	1.6
Delegand Assessed	0	Dala	A / C	Charle	0	NI-	CHIC
Rebound Average	G	Reb	Avg/G	Steals Alexander	G	No.	StI/G
Knox, Kevin	18	103	5.7	Gilgeous-Alexander	18	35	1.9
Gabriel, Wenyen	18	102	5.7	Gabriel, Wenyen	18	18	1.0
Richards, Nick	18	98	5.4	Diallo, Hamidou	18	18	1.0
Washington, PJ	18	91	5.1	Knox, Kevin	18	17	0.9
Vanderbilt, Jarred	1	5	5.0	Washington, PJ	18	10	0.6
Offensive Rebounds	G	No.	Avg/G	Blocked Shots	G	No.	Blk/G
Richards, Nick	18	32	1.8	Richards, Nick	18	23	1.3
Washington, PJ	18	31	1.7	Gabriel, Wenyen	18	22	1.2
Gabriel, Wenyen	18	30	1.7	Washington, PJ	18	20	1.1
Killeya-Jones, Sacha	17	29	1.7	Killeya-Jones, Sacha	17	13	0.8
Diallo, Hamidou	18	19	1.1	Gilgeous-Alexander	18	8	0.4
Defensive Rebounds	G	No.	Avg/G	Minutes	G	No.	Min/G
Knox, Kevin	18	88	4.9	Knox, Kevin	18	586	32.6
Gabriel, Wenyen	18	72	4.0	Gilgeous-Alexander	18	548	30.4
Richards, Nick	18	66	3.7	Diallo, Hamidou	18	513	28.5
Diallo, Hamidou	18	61	3.4	Washington, PJ	18	496	27.6
Washington, PJ	18	60	3.3	Gabriel, Wenyen	18	414	23.0
Fouls	G	No.	Per/G	Turnovers	G	No.	TO/G
Diallo, Hamidou	18	53	2.9	Gilgeous-Alexander	18	49	2.7
Gabriel, Wenyen	18	51	2.8	Knox, Kevin	18	45	2.5
Washington, PJ	18	47	2.6	Washington, PJ	18	38	2.1
Richards, Nick	18	43	2.4	Green, Quade	15	31	2.1
Knox, Kevin	18	42	2.3	Diallo, Hamidou	18	29	1.6
,				•			
Foulouts	G	No.					
Washington, PJ	18	3					
Diallo, Hamidou	18	2					
Gabriel, Wenyen	18	2					
Knox, Kevin	18	1					
Richards, Nick	18	1					



2017-18 Kentucky Men's Basketball Kentucky Overall/Conference Statistics (as of Jan 17, 2018) All games



				Ove	erall Sta	tistics								Confe	rence S	Statistics				
SUMMARY	qp-qs r	min/g	fg%	3fg%	ft%	r/q	a/q	stl	blk	pts/q	qp-qs	min/a	fg%	3fg%	ft%	r/q	a/q	stl	blk	pts/g
Knox, Kevin	18-18	32.6	.441	.300	.763	5.7	1.7	17	6	14.6	<u>gp-gs</u> 6-6	31.0	.426	.250	.857	5.7	1.2	4	1	13.7
Diallo, Hamidou	18-18	28.5	.446	.357	.619	4.4	1.6	18	4	13.3	6-6	28.3	.405	.333	.581	3.8	0.8	3	2	9.2
,	18-5	30.4	.440	.455	.824	3.7	4.2	35	8	12.0	6-3	34.8	.459	.600	.794	4.0	4.2	8	6	14.3
Gilgeous-Alexander	18-18	27.6		.286	.590	5.1	2.2	10	20	10.9		29.5	.595	.286	.537	4.0	1.8	8		12.3
Washington, PJ			.549								6-6								6	
Green, Quade	15-13	24.8	.484	.400	.793	2.1	3.4	4	0	10.7	3-3	29.7	.400	.333	.667	2.3	2.3	1	0	12.0
Richards, Nick	18-18	17.3	.649	.000	.750	5.4	0.4	2	23	7.1	6-6	14.7	.750	.000	.833	3.3	0.0	1	4	4.8
Gabriel, Wenyen	18-0	23.0	.440	.400	.516	5.7	0.7	18	22	6.3	6-0	25.2	.387	.350	.375	5.5	0.5	7	4	5.7
Vanderbilt, Jarred	1-0	14.0	.400	.000	.500	5.0	3.0	0	1	6.0	1-0	14.0	.400	.000	.500	5.0	3.0	0	1	6.0
Killeya-Jones, Sacha	17-0	16.0	.563	.000	.538	3.7	0.5	6	13	4.0	6-0	17.0	.636	.000	.500	3.3	0.7	1	3	3.2
Wynyard, Tai	8-0	5.4	.429	.000	1.000	1.8	0.0	3	1	1.0	1-0	7.0	.000	.000	.000	1.0	0.0	1	0	0.0
Calipari, Brad	7-0	3.3	.000	.000	.000	0.1	0.1	0	0	0.0	2-0	3.5	.000	.000	.000	0.0	0.0	0	0	0.0
Pulliam, Dillon	4-0	0.8	.000	.000	.000	0.0	0.0	0	0	0.0										
David, Jonny	4-0	1.0	.000	.000	.000	0.0	0.0	0	0	0.0										
Totals	18		.486	.350	.678	38.1	14.3	113	98	77.7	6		.467	.313	.655	34.2	10.8	34	27	70.2
Opponent	18		.408	.290	.678	33.7	13.6	114	59	70.0	6		.425	.250	.671	34.3	13.8	33	22	70.7
				Ove	erall Sta	tistics								Confe	rence S	Statistics				
SCORING	fg-fga	fg	% 3	fg-fga	3fg%	ft-fta	ft%	6	pts	pts/g	ı fg-fg	a	fg%	3fg-fga	3fg%	ft-fta		%	pts	pts/g
Knox, Kevin	89-202	.44	1	24-80	.300	61-80	.763		263	14.6	26-6		.426	6-24	.250	24-28	3 .85	7	82	13.7
Diallo, Hamidou	86-193	.44	6	15-42	.357	52-84	.619		239	13.3	17-42	2	.405	3-9	.333	18-31			55	9.2
Gilgeous-Alexander	75-152	.49		10-22	.455	56-68	.824		216	12.0	28-6		459	3-5	.600	27-34			86	14.3
Washington, PJ	67-122	.54		4-14	.286	59-100	.590		197	10.9	25-42		595	2-7	.286	22-41			74	12.3
Green, Quade	60-124	.48		18-45	.400	23-29	.793		161	10.7	12-30		400	4-12	.333	8-12			36	12.0
Richards, Nick	50-77	.64		0-0	.000	27-36	.750		127	7.1	12-16		.750	0-0	.000	5-6			29	4.8
Gabriel, Wenyen	40-91	.44		18-45	.400	16-31	.516		114	6.3	12-3		.387	7-20	.350	3-8			34	5.7
Vanderbilt, Jarred	2-5	.40		0-0	.000	2-4	.500		6	6.0	2-5		.400	0-0	.000	2-4			6	6.0
Killeya-Jones, Sacha	27-48	.56		0-0	.000	14-26	.538		68	4.0	7-11		.636	0-0	.000	5-10			19	3.2
Wynyard, Tai	3-7	.42		0-0	.000	2-2	1.000		8	1.0	0-1		.000	0-0	.000	0-(0	0.0
, ,																				
Calipari, Brad	0-5	.00		0-5	.000	0-0	.000		0	0.0	0-2		.000	0-2	.000	0-0	.00	U	0	0.0
Pulliam, Dillon	0-0	.00		0-0	.000	0-0	.000		0	0.0										
David, Jonny	0-0	.00		0-0	.000	0-0	.000		0	0.0	444.04		4/7	05.00	040	44447	4 /5	-	101	70.0
Totals	499-102			39-254	.350	312-460	.678		399	77.7	141-30		467	25-80	.313	114-174			421	70.2
Opponent	449-110	1 .40	18 13	33-458	.290	229-338	.678	3 1	260	70.0	147-34	16 .	.425	34-136	.250	96-143	.67	1	424	70.7
				Ove	erall Sta	tistics								Confe	rence S	Statistics				
TOTALS	o-reb	d-reb	total	pf	fo	а	to		a/to	hi pts	o-reb	d-rel	o tota	l pf	fo	а	to		a/to	hi pts
Knox, Kevin	15	88	103	42	1	31	45		0.7	25	5	20	9 34	1 15	0	7	11		0.6	21
Diallo, Hamidou	19	61	80	53	2		29		1.0	23	6	1	7 23		2		8		0.6	18
Gilgeous-Alexander	15	51	66	29			49		1.5	24	6				0		21		1.2	22
Washington, PJ	31	60	91	47	3		38		1.1	20	8				1	11	9		1.2	18
Green, Quade	6	25	31	22	0		31		1.6	21	1				0		7		1.0	15
Richards, Nick	32	66	98	43	·	٠.	15		0.5	25	4				-	-	4		0.0	12
Gabriel, Wenyen	30	72	102		2		22		0.6	16	7						9		0.0	11
Vanderbilt, Jarred	1	4	5	2			2		1.5	6	1			5 2			2		1.5	6
Killeya-Jones, Sacha	29	34	63				10		0.8	9	8						4		1.0	5
Wynyard, Tai	6	8	14				3		0.0	4	1) ^				0		0.0	0
, ,																				
Calipari, Brad	0	1	1				1		1.0	0	C	, () () 0	0	0	0		0.0	0
Pulliam, Dillon	0	0	0				0		0.0	0										
David, Jonny	0	0	0		0		2		0.0	107		45	200	- 40-		/-	7.0		0.0	٦.
Totals	205	481	686	337			254		1.0	107	55						78		0.8	74
Opponent	217	389	606	368	-	244	231		1.1	86	72	134	4 206	5 131	-	83	66		1.3	76



2017-18 Kentucky Men's Basketball Kentucky Team Game-by-Game (as of Jan 17, 2018) All games



TEAM STATISTICS

				Total		3-Pointers		Free thre	ows		Rebou	nds								
Opponent	Date	Score		fg-fga	pct	3fg-fga	pct	ft-fta	pct	off	def	tot	avg	pf	а	t/o	blk	stl	pts	avg
UTAH VALLEY	11/10/17	73-63	W	26-66	.394	5-15	.333	16-23	.696	18	20	38	38.0	18	17	14	8	11	73	73.0
VERMONT	11/12/17	73-69	W	26-56	.464	3-9	.333	18-23	.783	8	28	36	37.0	17	15	10	4	3	73	73.0
vs #4/3 Kansas	11/14/17	61-65	L	23-55	.418	3-13	.231	12-18	.667	10	29	39	37.7	20	14	18	10	7	61	69.0
ETSU	11/17/17	78-61	W	33-58	.569	9-16	.563	3-15	.200	13	27	40	38.2	20	17	22	8	6	78	71.2
TROY	11/20/17	70-62	W	26-59	.441	3-9	.333	15-23	.652	15	38	53	41.2	16	13	16	2	3	70	71.0
FORT WAYNE	11/22/17	86-67	W	33-55	.600	5-11	.455	15-24	.625	12	32	44	41.7	18	17	16	3	6	86	73.5
UIC	11/26/17	107-73	W	42-63	.667	4-12	.333	19-28	.679	10	27	37	41.0	19	22	15	7	6	107	78.3
HARVARD	12/2/17	79-70	W	26-56	.464	2-14	.143	25-30	.833	8	29	37	40.5	15	13	10	9	9	79	78.4
vs Monmouth	12/9/17	93-76	W	31-58	.534	7-19	.368	24-32	.750	14	30	44	40.9	18	20	19	8	7	93	80.0
RV/RV VIRGINIA TECH	12/16/17	93-86	W	33-68	.485	11-22	.500	16-24	.667	14	19	33	40.1	16	18	11	4	8	93	81.3
vs UCLA	12/23/17	75-83	L	29-68	.426	6-21	.286	11-16	.688	16	20	36	39.7	16	14	14	3	8	75	80.7
RV/RV LOUISVILLE	12/29/17	90-61	W	30-62	.484	6-13	.462	24-30	.800	12	32	44	40.1	19	13	11	5	5	90	81.5
GEORGIA	12/31/17	66-61	W	17-54	.315	5-16	.313	27-38	.711	15	27	42	40.2	23	10	9	6	8	66	80.3
at LSU	1/3/18	74-71	W	31-61	.508	5-12	.417	7-13	.538	10	25	35	39.9	10	13	14	3	6	74	79.9
at #23/22 Tennessee	01/06/18	65-76	L	24-52	.462	7-19	.368	10-16	.625	8	22	30	39.2	23	14	16	4	7	65	78.9
RV/RV TEXAS A&M	01/09/18	74-73	W	24-43	.558	4-12	.333	22-34	.647	7	21	28	38.5	18	10	12	2	5	74	78.6
at Vanderbilt	01/13/18	74-67	W	23-43	.535	3-10	.300	25-37	.676	9	26	35	38.3	19	11	11	7	3	74	78.3
at South Carolina	1/16/18	68-76	L	22-49	.449	1-11	.091	23-36	.639	6	29	35	38.1	32	7	16	5	5	68	77.7
Kentucky		1399		499-1026	.486	89-254	.350	312-460	.678	205	481	686	38.1	337	258	254	98	113	1399	77.7
Opponents		1260		449-1101	.408	133-458	.290	229-338	.678	217	389	606	33.7	368	244	231	59	114	1260	70.0

Games played: 18 Points/game: 77.7 FG Pct: 48.6 3FG Pct: 35.0 FT Pct: 67.8 Rebounds/game: 38.1 Assists/game: 14.3 Turnovers/game: 14.1 Assist/turnover ratio: 1.0 Steals/game: 6.3 Blocks/game: 5.4



2017-18 Kentucky Men's Basketball Kentucky Opponent Game-by-Game (as of Jan 17, 2018) All games



OPPONENT STATISTICS

				Total		3-Pointers Free		Free throws Rebounds												
Opponent	Date	Score		fg-fga	pct	3fg-fga	pct	ft-fta	pct	off	def	tot	avg	pf	а	t/o	blk	stl	pts	avg
UTAH VALLEY	11/10/17	73-63	W	23-56	.411	5-18	.278	12-18	.667	16	23	39	39.0	20	12	20	8	8	63	63.0
VERMONT	11/12/17	73-69	W	26-58	.448	10-29	.345	7-13	.538	6	21	27	33.0	18	14	7	1	1	69	66.0
vs #4/3 Kansas	11/14/17	61-65	L	24-68	.353	8-28	.286	9-16	.563	18	21	39	35.0	15	17	11	2	12	65	65.7
ETSU	11/17/17	78-61	W	22-68	.324	8-31	.258	9-14	.643	19	18	37	35.5	19	14	16	2	8	61	64.5
TROY	11/20/17	70-62	W	23-64	.359	4-27	.148	12-16	.750	6	24	30	34.4	20	9	6	5	5	62	64.0
FORT WAYNE	11/22/17	86-67	W	24-60	.400	12-37	.324	7-14	.500	7	14	21	32.2	20	13	10	0	8	67	64.5
UIC	11/26/17	107-73	W	26-64	.406	5-18	.278	16-24	.667	15	18	33	32.3	22	7	21	6	7	73	65.7
HARVARD	12/2/17	79-70	W	23-62	.371	12-28	.429	12-17	.706	12	24	36	32.8	21	13	15	3	4	70	66.2
vs Monmouth	12/9/17	93-76	W	26-70	.371	10-29	.345	14-18	.778	16	18	34	32.9	21	20	15	2	10	76	67.3
RV/RV VIRGINIA TECH	12/16/17	93-86	W	32-55	.582	10-22	.455	12-17	.706	6	24	30	32.6	22	18	19	1	3	86	69.2
vs UCLA	12/23/17	75-83	L	29-61	.475	12-30	.400	13-15	.867	11	26	37	33.0	14	14	14	2	12	83	70.5
RV/RV LOUISVILLE	12/29/17	90-61	W	24-69	.348	3-25	.120	10-13	.769	13	24	37	33.3	25	10	11	5	3	61	69.7
GEORGIA	12/31/17	66-61	W	23-58	.397	2-21	.095	13-21	.619	14	24	38	33.7	26	10	15	3	2	61	69.0
at LSU	1/3/18	74-71	W	29-65	.446	6-24	.250	7-9	.778	10	24	34	33.7	14	14	11	5	6	71	69.1
at #23/22 Tennessee	01/06/18	65-76	L	25-55	.455	8-22	.364	18-24	.750	12	25	37	33.9	16	23	12	4	8	76	69.6
RV/RV TEXAS A&M	01/09/18	74-73	W	26-52	.500	7-21	.333	14-24	.583	10	17	27	33.5	25	14	12	5	4	73	69.8
at Vanderbilt	01/13/18	74-67	W	21-55	.382	6-25	.240	19-27	.704	12	18	30	33.3	23	11	7	4	6	67	69.6
at South Carolina	1/16/18	68-76	L	23-61	.377	5-23	.217	25-38	.658	14	26	40	33.7	27	11	9	1	7	76	70.0
Opponents		1260		449-1101	.408	133-458	.290	229-338	.678	217	389	606	33.7	368	244	231	59	114	1260	70.0
Kentucky		1399		499-1026	.486	89-254	.350	312-460	.678	205	481	686	38.1	337	258	254	98	113	1399	77.7

Games played: 18 Points/game: 70.0 FG Pct: 40.8 3FG Pct: 29.0 FT Pct: 67.8 Rebounds/game: 33.7 Assists/game: 13.6 Turnovers/game: 12.8 Assist/turnover ratio: 1.1 Steals/game: 6.3 Blocks/game: 3.3



2017-18 Kentucky Men's Basketball Kentucky Team High/Low Analysis (as of Jan 17, 2018) All games



Kentucky - TEAM GAME HIGHS

POINTS	107		UIC (11/26/17)
	93		RV/RV VIRGINIA TECH (12/16/17)
	93		vs Monmouth (12/9/17)
	90		RV/RV LOUISVILLE (12/29/17)
	86		FORT WAYNE (11/22/17)
FIELD GOALS MADE	42		UIC (11/26/17)
	33		RV/RV VIRGINIA TECH (12/16/17)
	33		FORT WAYNE (11/22/17)
	33		ETSU (11/17/17)
FIELD GOAL ATTEMPTS	68		vs UCLA (12/23/17)
	68		RV/RV VIRGINIA TECH (12/16/17)
FIELD GOAL PERCENTAGE	.667	(42-63)	UIC (11/26/17)
	.600	(33-55)	FORT WAYNE (11/22/17)
3 PT FIELD GOALS MADE	11	(,	RV/RV VIRGINIA TECH (12/16/17)
	9		ETSU (11/17/17)
3 PT FG ATTEMPTS	22		RV/RV VIRGINIA TECH (12/16/17)
	21		vs UCLA (12/23/17)
3 PT FG PERCENTAGE	.563	(9-16)	ETSU (11/17/17)
	.500	(11-22)	RV/RV VIRGINIA TECH (12/16/17)
FREE THROWS MADE	27	, ,	GEORGIA (12/31/17)
	25		at Vanderbilt (01/13/18)
	25		HARVARD (12/2/17)
FREE THROW ATTEMPTS	38		GEORGIA (12/31/17)
	37		at Vanderbilt (01/13/18)
FREE THROW PERCENTAGE	.833	(25-30)	HARVARD (12/2/17)
	.800	(24-30)	RV/RV LOUISVILLE (12/29/17)
REBOUNDS	53	(TROY (11/20/17)
	44		RV/RV LOUISVILLE (12/29/17)
	44		vs Monmouth (12/9/17)
	44		FORT WAYNE (11/22/17)
ASSISTS	22		UIC (11/26/17)
	20		vs Monmouth (12/9/17)
STEALS	11		UTAH VALLEY (11/10/17)
	9		HARVARD (12/2/17)
BLOCKED SHOTS	10		vs #4/3 Kansas (11/14/17)
	9		HARVARD (12/2/17)
TURNOVERS	22		ETSU (11/17/17)
	19		vs Monmouth (12/9/17)
FOULS	32		at South Carolina (1/16/18)
	23		at #23/22 Tennessee (01/06/18)
	23		GEORGIA (12/31/17)
			· · · · /



2017-18 Kentucky Men's Basketball Kentucky High/Low Analysis (as of Jan 17, 2018) All games



Opponent - GAME HIGHS

POINTS	86		RV/RV VIRGINIA TECH (12/16/17)
	83		vs UCLA (12/23/17)
	76		at South Carolina (1/16/18)
	76		at #23/22 Tennessee (01/06/18)
	76		vs Monmouth (12/9/17)
FIELD GOALS MADE	32		RV/RV VIRGINIA TECH (12/16/17)
	29		at LSU (1/3/18)
	29		vs UCLA (12/23/17)
FIELD GOAL ATTEMPTS	70		vs Monmouth (12/9/17)
	69		RV/RV LOUISVILLE (12/29/17)
FIELD GOAL PERCENTAGE	.582	(32-55)	RV/RV VIRGINIA TECH (12/16/17)
	.500	(26-52)	RV/RV TEXAS A&M (01/09/18)
3 PT FIELD GOALS MADE	12		vs UCLA (12/23/17)
	12		HARVARD (12/2/17)
	12		FORT WAYNE (11/22/17)
3 PT FG ATTEMPTS	37		FORT WAYNE (11/22/17)
	31		ETSU (11/17/17)
3 PT FG PERCENTAGE	.455	(10-22)	RV/RV VIRGINIA TECH (12/16/17)
	.429	(12-28)	HARVARD (12/2/17)
FREE THROWS MADE	25		at South Carolina (1/16/18)
	19		at Vanderbilt (01/13/18)
FREE THROW ATTEMPTS	38		at South Carolina (1/16/18)
	27		at Vanderbilt (01/13/18)
FREE THROW PERCENTAGE	.867	(13-15)	vs UCLA (12/23/17)
	.778	(14-18)	vs Monmouth (12/9/17)
	.778	(7-9)	at LSU (1/3/18)
REBOUNDS	40		at South Carolina (1/16/18)
	39		vs #4/3 Kansas (11/14/17)
	39		UTAH VALLEY (11/10/17)
ASSISTS	23		at #23/22 Tennessee (01/06/18)
	20		vs Monmouth (12/9/17)
STEALS	12		vs UCLA (12/23/17)
	12		vs #4/3 Kansas (11/14/17)
BLOCKED SHOTS	8		UTAH VALLEY (11/10/17)
	6		UIC (11/26/17)
TURNOVERS	21		UIC (11/26/17)
	20		UTAH VALLEY (11/10/17)
FOULS	27		at South Carolina (1/16/18)
	26		GEORGIA (12/31/17)



2017-18 Kentucky Men's Basketball Kentucky High/Low Analysis (as of Jan 17, 2018) All games



Kentucky - GAME LOWS

POINTS	61		vs #4/3 Kansas (11/14/17)
	65		at #23/22 Tennessee (01/06/18)
	66		GEORGIA (12/31/17)
	68		at South Carolina (1/16/18)
	70		TROY (11/20/17)
FIELD GOALS MADE	17		GEORGIA (12/31/17)
	22		at South Carolina (1/16/18)
FIELD GOAL ATTEMPTS	43		RV/RV TEXAS A&M (01/09/18)
	43		at Vanderbilt (01/13/18)
FIELD GOAL PERCENTAGE	.315	(17-54)	GEORGIA (12/31/17)
	.394	(26-66)	UTAH VALLEY (11/10/17)
3 PT FIELD GOALS MADE	1	(20 00)	at South Carolina (1/16/18)
	2		HARVARD (12/2/17)
3 PT FG ATTEMPTS	9		VERMONT (11/12/17)
	9		TROY (11/20/17)
3 PT FG PERCENTAGE	.091	(1-11)	at South Carolina (1/16/18)
00.2	.143	(2-14)	HARVARD (12/2/17)
FREE THROWS MADE	3	(=)	ETSU (11/17/17)
	7		at LSU (1/3/18)
FREE THROW ATTEMPTS	13		at LSU (1/3/18)
	15		ETSU (11/17/17)
FREE THROW PERCENTAGE	.200	(3-15)	ETSU (11/17/17)
	.538	(7-13)	at LSU (1/3/18)
REBOUNDS	28	()	RV/RV TEXAS A&M (01/09/18)
	30		at #23/22 Tennessee (01/06/18)
ASSISTS	7		at South Carolina (1/16/18)
	10		GEORGIA (12/31/17)
	10		RV/RV TEXAS A&M (01/09/18)
STEALS	3		VERMONT (11/12/17)
	3		TROY (11/20/17)
	3		at Vanderbilt (01/13/18)
BLOCKED SHOTS	2		TROY (11/20/17)
	2		RV/RV TEXAS A&M (01/09/18)
TURNOVERS	9		GEORGIA (12/31/17)
	10		VERMONT (11/12/17)
	10		HARVARD (12/2/17)
FOULS	10		at LSU (1/3/18)
	15		HARVARD (12/2/17)
			,



2017-18 Kentucky Men's Basketball Kentucky High/Low Analysis (as of Jan 17, 2018) All games



Opponent - GAME LOWS

POINTS	61		ETSU (11/17/17)
1 01110	61		RV/RV LOUISVILLE (12/29/17)
	61		GEORGIA (12/31/17)
	62		TROY (11/20/17)
	63		UTAH VALLEY (11/10/17)
FIELD GOALS MADE	21		at Vanderbilt (01/13/18)
	22		ETSU (11/17/17)
FIELD GOAL ATTEMPTS	52		RV/RV TEXAS A&M (01/09/18)
	55		RV/RV VIRGINIA TECH (12/16/17)
	55		at #23/22 Tennessee (01/06/18)
	55		at Vanderbilt (01/13/18)
FIELD GOAL PERCENTAGE	.324	(22-68)	ETSU (11/17/17)
	.348	(24-69)	RV/RV LOUISVILLE (12/29/17)
3 PT FIELD GOALS MADE	2	, ,	GEORGIA (12/31/17)
	3		RV/RV LOÙISVILLÉ (12/29/17)
3 PT FG ATTEMPTS	18		UTAH VALLEY (11/10/17)
	18		UIC (11/26/17)
3 PT FG PERCENTAGE	.095	(2-21)	GEORGIA (12/31/17)
	.120	(3-25)	RV/RV LOÙISVILLÉ (12/29/17)
FREE THROWS MADE	7	` ,	VERMONT (11/12/17)
	7		FORT WAYNE (11/22/17)
	7		at LSU (1/3/18)
FREE THROW ATTEMPTS	9		at LSU (1/3/18)
	13		VERMONT (11/12/17)
	13		RV/RV LOUISVILLE (12/29/17)
FREE THROW PERCENTAGE	.500	(7-14)	FORT WAYNE (11/22/17)
	.538	(7-13)	VERMONT (11/12/17)
REBOUNDS	21		FORT WAYNE (11/22/17)
	27		VERMONT (11/12/17)
	27		RV/RV TEXAS A&M (01/09/18)
ASSISTS	7		UIC (11/26/17)
	9		TROY (11/20/17)
STEALS	1		VERMONT (11/12/17)
	2		GEORGIA (12/31/17)
BLOCKED SHOTS	0		FORT WAYNE (11/22/17)
	1		VERMONT (11/12/17)
	1		RV/RV VIRGINIA TECH (12/16/17)
	1		at South Carolina (1/16/18)
TURNOVERS	6		TROY (11/20/17)
	7		VERMONT (11/12/17)
	7		at Vanderbilt (01/13/18)
FOULS	14		vs UCLA (12/23/17)
	14		at LSU (1/3/18)



2017-18 Kentucky Men's Basketball Kentucky Player High/Low Analysis (as of Jan 17, 2018) All games



Kentucky - INDIVIDUAL GAME HIGHS

Points	25		Knox, Kevin vs UIC (11/26/17)
	25		Richards, Nick vs Fort Wayne (11/22/17)
	24		Gilgeous-Alexander vs RV/RV LOUISVILLE (12/29/17)
	23		Diallo, Hamidou vs Monmouth (12/9/17)
	22		Gilgeous-Alexander at Vanderbilt (01/13/18)
Field Goals Made	9		Gilgeous-Alexander vs RV/RV LOUISVILLE (12/29/17)
	9		Knox, Kevin vs UIC (11/26/17)
	9		Richards, Nick vs Fort Wayne (11/22/17)
	9		Green, Quade vs ETSU (11/17/17)
Field Goal Att.	18		Diallo, Hamidou vs UCLA (12/23/17)
	16		Knox, Kevin at South Carolina (1/16/18)
	16		Gilgeous-Alexander at LSU (1/3/18)
	16		Gilgeous-Alexander vs RV/RV LOUISVILLE (12/29/17)
	16		Diallo, Hamidou vs RV/RV Virginia Tech (12/16/17)
	16		Diallo, Hamidou vs Harvard (12/2/17)
	16		Diallo, Hamidou vs Utah Valley (11/10/17)
FG Pct (min 5 made)	1.000	(5-5)	Knox, Kevin vs RV/RV TEXAS A&M (01/09/18)
(.900	(9-10)	Richards, Nick vs Fort Wayne (11/22/17)
3-Point FG Made	4	(1.1.7)	Diallo, Hamidou vs RV/RV Virginia Tech (12/16/17)
o i siiik i o illaas	4		Knox, Kevin vs ETSU (11/17/17)
3-Point FG Att.	8		Knox, Kevin at South Carolina (1/16/18)
	7		Green, Quade at #23/22 Tennessee (01/06/18)
	7		Diallo, Hamidou vs RV/RV Virginia Tech (12/16/17)
	7		Knox, Kevin vs Harvard (12/2/17)
	7		Knox, Kevin vs ETSU (11/17/17)
3-Pt FG Pct (min 2 made)	1.000	(2-2)	Knox, Kevin vs RV/RV TEXAS A&M (01/09/18)
or troret (min 2 made)	.750	(3-4)	Gabriel, Wenyen at #23/22 Tennessee (01/06/18)
	.750	(3-4)	Green, Quade vs RV/RV LOUISVILLE (12/29/17)
	.750	(3-4)	Gabriel, Wenyen vs UCLA (12/23/17)
Free Throws Made	12	(3 1)	Gilgeous-Alexander vs Georgia (12/31/17)
Tree Thows Made	9		Washington, PJ vs Monmouth (12/9/17)
Free Throw Att.	13		Gilgeous-Alexander vs Georgia (12/31/17)
Tice Thow Att.	10		Washington, PJ at South Carolina (1/16/18)
	10		Knox, Kevin at South Carolina (1/16/18)
	10		Gilgeous-Alexander at Vanderbilt (01/13/18)
	10		Washington, PJ vs RV/RV TEXAS A&M (01/09/18)
	10		Diallo, Hamidou vs Monmouth (12/9/17)
	10		Knox, Kevin vs UIC (11/26/17)
FT Pct (min 3 made)	1.000	(9-9)	Washington, PJ vs Monmouth (12/9/17)
1 1 1 ct (min 5 made)	1.000	(8-8)	Gilgeous-Alexander vs Harvard (12/2/17)
	1.000	(7-7)	Knox, Kevin at Vanderbilt (01/13/18)
	1.000	(7-7)	Richards, Nick vs Fort Wayne (11/22/17)
	1.000	(6-6)	Washington, PJ vs RV/RV LOUISVILLE (12/29/17)
	1.000	(4-4)	Knox, Kevin at #23/22 Tennessee (01/06/18)
	1.000	(4-4)	Knox, Kevin vs Harvard (12/2/17)
	1.000	(4-4)	Killeya-Jones, Sacha vs Vermont (11/12/17)
	1.000	(4-4)	Knox, Kevin vs Vermont (11/12/17)
	1.000	(4-4)	Green, Quade vs Utah Valley (11/10/17)
	1.000	(3-3)	Gilgeous-Alexander at LSU (1/3/18)
	1.000	(3-3)	Washington, PJ vs UCLA (12/23/17)
	1.000	(3-3)	Diallo, Hamidou vs UIC (11/26/17)
Rebounds	1.000	(5 5)	Richards, Nick vs Fort Wayne (11/22/17)
NONOUTIUS	13		Gabriel, Wenyen vs Utah Valley (11/10/17)
	13		Sabilot, trongon vs otali valloj (11/10/11)

Assists	9	Gilgeous-Alexander vs Monmouth (12/9/17)
	6	Gilgeous-Alexander at Vanderbilt (01/13/18)
	6	Gilgeous-Alexander at #23/22 Tennessee (01/06/18)
	6	Gilgeous-Alexander vs UIC (11/26/17)
	6	Gilgeous-Alexander vs ETSU (11/17/17)
Steals	4	Gilgeous-Alexander vs Fort Wayne (11/22/17)
	4	Gilgeous-Alexander vs Utah Valley (11/10/17)
	4	Knox, Kevin vs Utah Valley (11/10/17)
Blocked Shots	4	Washington, PJ vs Monmouth (12/9/17)
	4	Washington, PJ vs #4/3 Kansas (11/14/17)
Turnovers	7	Knox, Kevin vs Monmouth (12/9/17)
	6	Gilgeous-Alexander at South Carolina (1/16/18)
	6	Washington, PJ vs ETSU (11/17/17)
	6	Knox, Kevin vs ETSU (11/17/17)
	6	Gilgeous-Alexander vs #4/3 Kansas (11/14/17)
Fouls	5	Gabriel, Wenyen at South Carolina (1/16/18)
	5	Diallo, Hamidou at South Carolina (1/16/18)
	5	Richards, Nick at South Carolina (1/16/18)
	5	Diallo, Hamidou at #23/22 Tennessee (01/06/18)
	5	Gabriel, Wenyen at #23/22 Tennessee (01/06/18)
	5	Washington, PJ vs Georgia (12/31/17)
	5	Knox, Kevin vs RV/RV LOUISVILLE (12/29/17)
	5	Washington, PJ vs Harvard (12/2/17)
	5	Washington, PJ vs ETSU (11/17/17)
Minutes	39	Knox, Kevin at South Carolina (1/16/18)
	39	Diallo, Hamidou at Vanderbilt (01/13/18)
	39	Gilgeous-Alexander at Vanderbilt (01/13/18)
	39	Gilgeous-Alexander vs RV/RV TEXAS A&M (01/09/18)
	38	Washington, PJ at Vanderbilt (01/13/18)
	38	Gilgeous-Alexander at #23/22 Tennessee (01/06/18)



2017-18 Kentucky Men's Basketball Kentucky Opponent High/Low Analysis (as of Jan 17, 2018) All games



OPPONENT INDIVIDUAL GAME HIGHS

Points	27		SILVA, Chris at South Carolina (1/16/18)
	25		Towns, Seth vs Harvard (12/2/17)
	24		Duop Reath at LSU (1/3/18)
	21		Davis, Tyler vs RV/RV TEXAS A&M (01/09/18)
	20		ROBERSON, Jeff at Vanderbilt (01/13/18)
	20		Schofield, Admiral at #23/22 Tennessee (01/06/18)
	20		Holiday, Aaron vs UCLA (12/23/17)
	20		Wilkes, Kris vs UCLA (12/23/17)
	20		Hill, Ahmed vs RV/RV Virginia Tech (12/16/17)
Field Goals Made	11		Duop Reath at LSU (1/3/18)
	9		SILVA, Chris at South Carolina (1/16/18)
Field Goal Att.	18		Mykhailiuk, Svi vs #4/3 Kansas (11/14/17)
	17		SILVA, Chris at South Carolina (1/16/18)
	17		Duop Reath at LSU (1/3/18)
FG Pct (min 5 made)	1.000	(5-5)	Azubuike, Udoka vs #4/3 Kansas (11/14/17)
TO TOT (HIIITO HILLIO)	.875	(7-8)	Jurkin, Peter vs ETSU (11/17/17)
3-Point FG Made	6	(, 0)	Towns, Seth vs Harvard (12/2/17)
o i ome i o mado	5		Hill, Ahmed vs RV/RV Virginia Tech (12/16/17)
	5		Konchar, John vs Fort Wayne (11/22/17)
3-Point FG Att.	11		HAMMOND, DEION vs Monmouth (12/9/17)
5 TOURT O Mil.	11		Harrell, Kason vs Fort Wayne (11/22/17)
3-Pt FG Pct (min 2 made)	1.000	(2-2)	Ali, Prince vs UCLA (12/23/17)
31 (1 d 1 et (min 2 made)	.857	(6-7)	Towns, Seth vs Harvard (12/2/17)
Free Throws Made	9	(0-7)	SILVA, Chris at South Carolina (1/16/18)
Tice miows wade	6		BOOKER, Frank at South Carolina (1/16/18)
	6		KOTSAR, Maik at South Carolina (1/16/18)
			ROBERSON, Jeff at Vanderbilt (01/13/18)
	6		Maten, Yante vs Georgia (12/31/17)
	6		Dixson, Dikembe vs UIC (11/26/17)
Free Throw Att.	13		SILVA, Chris at South Carolina (1/16/18)
Free Tillow All.	10		
FT Pct (min 3 made)	1.000	(4 4)	Dixson, Dikembe vs UIC (11/26/17)
r i Pci (illili 3 illaue)	1.000	(6-6)	ROBERSON, Jeff at Vanderbilt (01/13/18)
		(5-5)	FISHER-DAVIS, Matthew at Vanderbilt (01/13/18)
	1.000	(4-4)	Davis, Tyler vs RV/RV TEXAS A&M (01/09/18)
	1.000	(4-4)	Bowden, Jordan at #23/22 Tennessee (01/06/18)
	1.000	(4-4)	Tremont Waters at LSU (1/3/18)
	1.000	(4-4)	Adel, Deng vs RV/RV LOUISVILLE (12/29/17)
	1.000	(4-4)	Holiday, Aaron vs UCLA (12/23/17)
	1.000	(4-4)	SEABORN,MICAH vs Monmouth (12/9/17)
	1.000	(4-4)	Robinson, Clint vs UIC (11/26/17)
	1.000	(4-4)	Toolson, Jake vs Utah Valley (11/10/17)
Dehaunda	1.000	(3-3)	Person, Wesley vs Troy (11/20/17)
Rebounds	12		Maten, Yante vs Georgia (12/31/17)
	11		Duop Reath at LSU (1/3/18)
	11		Tremont Waters at LSU (1/3/18)
	11		Spalding, Ray vs RV/RV LOUISVILLE (12/29/17)
	11		Welsh, Thomas vs UCLA (12/23/17)
	11		Clarke, Chris vs RV/RV Virginia Tech (12/16/17)
Assists	9		Robinson, Justin vs RV/RV Virginia Tech (12/16/17)
	8		Holiday, Aaron vs UCLA (12/23/17)
Steals	4		Schofield, Admiral at #23/22 Tennessee (01/06/18)
	3		BOOKER, Frank at South Carolina (1/16/18)
	3		KOTSAR, Maik at South Carolina (1/16/18)

	3	Welsh, Thomas vs UCLA (12/23/17)
	3	TILGHMAN, AUSTIN vs Monmouth (12/9/17)
	3	SALNAVE,RAY vs Monmouth (12/9/17)
	3	Konchar, John vs Fort Wayne (11/22/17)
	3	Long, Jermaine vs ETSU (11/17/17)
	3	Vick, Lagerald vs #4/3 Kansas (11/14/17)
	3	Newman, Malik vs #4/3 Kansas (11/14/17)
Blocked Shots	5	Manyang, Akolda vs Utah Valley (11/10/17)
	3	Odiase, Tai vs UIC (11/26/17)
	3	Hicks, Alex vs Troy (11/20/17)
Turnovers	7	Holiday, Aaron vs UCLA (12/23/17)
	5	Blount, Jordan vs UIC (11/26/17)
	5	Bradford, Desonta vs ETSU (11/17/17)
	5	Graham, Devonte' vs #4/3 Kansas (11/14/17)
Fouls	5	HAASE, Felipe at South Carolina (1/16/18)
	5	Jackson II, William vs Georgia (12/31/17)
	5	Mahmoud, Anas vs RV/RV LOUISVILLE (12/29/17)
	5	Blackshear, Kerry vs RV/RV Virginia Tech (12/16/17)
	5	Ottey, Marcus vs UIC (11/26/17)
	5	Blount, Jordan vs UIC (11/26/17)



2017-18 Kentucky Men's Basketball Kentucky Team Game-by-Game Comparison (as of Jan 17, 2018) All games



Opponent	1st	2nd	Score	Mar	Total FG	FG Pct	3-Pointers	3FG Pct	Free Throws	FT Pct	Rebou	unds	Assist	T/Over	Block	Steal	Fouls
UTAH VALLEY	25/34	48/29	73-63	+10	26-66/23-56	.394/.411	5-15/5-18	.333/.278	16-23/12-18	.696/.667	38/39	(1)	17/12	14/20	8/8	11/8	18/20
VERMONT	36/24	37/45	73-69	+4	26-56/26-58	.464/.448	3-9/10-29	.333/.345	18-23/7-13	.783/.538	36/27	+9	15/14	10/7	4/1	3/1	17/18
#4/3 Kansas	33/34	28/31	61-65	(4)	23-55/24-68	.418/.353	3-13/8-28	.231/.286	12-18/9-16	.667/.563	39/39	-	14/17	18/11	10/2	7/12	20/15
ETSU	36/30	42/31	78-61	+17	33-58/22-68	.569/.324	9-16/8-31	.563/.258	3-15/9-14	.200/.643	40/37	+3	17/14	22/16	8/2	6/8	20/19
TROY	41/25	29/37	70-62	+8	26-59/23-64	.441/.359	3-9/4-27	.333/.148	15-23/12-16	.652/.750	53/30	+23	13/9	16/6	2/5	3/5	16/20
FORT WAYNE	45/37	41/30	86-67	+19	33-55/24-60	.600/.400	5-11/12-37	.455/.324	15-24/7-14	.625/.500	44/21	+23	17/13	16/10	3/0	6/8	18/20
UIC	52/35	55/38	107-73	+34	42-63/26-64	.667/.406	4-12/5-18	.333/.278	19-28/16-24	.679/.667	37/33	+4	22/7	15/21	7/6	6/7	19/22
HARVARD	42/37	37/33	79-70	+9	26-56/23-62	.464/.371	2-14/12-28	.143/.429	25-30/12-17	.833/.706	37/36	+1	13/13	10/15	9/3	9/4	15/21
Monmouth	54/31	39/45	93-76	+17	31-58/26-70	.534/.371	7-19/10-29	.368/.345	24-32/14-18	.750/.778	44/34	+10	20/20	19/15	8/2	7/10	18/21
RV/RV VIRGINIA TECH	41/47	52/39	93-86	+7	33-68/32-55	.485/.582	11-22/10-22	.500/.455	16-24/12-17	.667/.706	33/30	+3	18/18	11/19	4/1	8/3	16/22
UCLA	39/39	36/44	75-83	(8)	29-68/29-61	.426/.475	6-21/12-30	.286/.400	11-16/13-15	.688/.867	36/37	(1)	14/14	14/14	3/2	8/12	16/14
RV/RV LOUISVILLE	41/27	49/34	90-61	+29	30-62/24-69	.484/.348	6-13/3-25	.462/.120	24-30/10-13	.800/.769	44/37	+7	13/10	11/11	5/5	5/3	19/25
GEORGIA	26/27	40/34	66-61	+5	17-54/23-58	.315/.397	5-16/2-21	.313/.095	27-38/13-21	.711/.619	42/38	+4	10/10	9/15	6/3	8/2	23/26
LSU	31/36	43/35	74-71	+3	31-61/29-65	.508/.446	5-12/6-24	.417/.250	7-13/7-9	.538/.778	35/34	+1	13/14	14/11	3/5	6/6	10/14
#23/22 Tennessee	37/29	28/47	65-76	(11)	24-52/25-55	.462/.455	7-19/8-22	.368/.364	10-16/18-24	.625/.750	30/37	(7)	14/23	16/12	4/4	7/8	23/16
RV/RV TEXAS A&M	37/35	37/38	74-73	+1	24-43/26-52	.558/.500	4-12/7-21	.333/.333	22-34/14-24	.647/.583	28/27	+1	10/14	12/12	2/5	5/4	18/25
Vanderbilt	36/27	38/40	74-67	+7	23-43/21-55	.535/.382	3-10/6-25	.300/.240	25-37/19-27	.676/.704	35/30	+5	11/11	11/7	7/4	3/6	19/23
South Carolina	37/34	31/42	68-76	(8)	22-49/23-61	.449/.377	1-11/5-23	.091/.217	23-36/25-38	.639/.658	35/40	(5)	7/11	16/9	5/1	5/7	32/27

Note: Game totals are displayed in the format TEAM/OPPONENT for each category