

2017-18 SCHEDULE

November 2017							
10	SACRAMENTO STA	TE (N1) SECN+	W, 101-70			
12	GARDNER-WEBB (N1)	SECN+	W, 72-34			
16	at Montana			W, 71-54			
19	at Washington Stat	te	Pac-12.com	W, 73-68			
22	MOREHEAD STATE	(N1)	SECN+	W, 86-53			
26	MARSHALL		SECN+	W, 69-39			
30	at #9/9 Baylor^	FoxCo	ollegeSports	L, 63-90			

December 2017

03	LENNESSEE LECH	SECN+	W, 82-54
05	EVANSVILLE	SECN+	W, 100-62
80	at Florida Gulf Coast	ESPN3	L, 70-64
10	at Miami (Fla.)	ACCN Extra	L, 54-65
17	#3/4 LOUISVILLE	SEC NETWORK	L, 87-63
21	#24/RV CAL	SEC NETWORK	L, 62-52
28	at Middle Tennessee		L, 62-57
31	#7/7 TENNESSEE*!	SEC NETWORK	L, 63-49

January 2018

04	at #19/19 Texas A&M*	SEC Network	L, 74-70
07	GEORGIA*	SECN+	L, 56-42
11	at Florida*	SECN+	W, 56-53
15	at Vanderbilt*	SEC Network	L, 70-55
21	#10/10 S. CAROLINA*!	ESPNU	L, 81-64
25	ALABAMA*	SECN+	W, 79-54
29	at Arkansas*	SEC Network	W, 76-65

February 2018

01	AUBURN*	SECN+	W, 65-48
04	LSU*!	SEC NETWORK	L, 72-70
08	at #15/15 Missouri*	SEC Network	L, 83-78
11	at #2/2 Mississippi Sta	ate* ESPNU	L, 74-55
15	ARKANSAS*	SECN+	7 P.M
18	at #8/8 South Carolina	* SEC Network	3 p.m
22	at Ole Miss*	SEC Network	8:30 p.m
25	MISSISSIPPI STATE*	ESPNU	12 P.M

March 2018

28-4	SEC Tournament (N2)	TBA
16-19	NCAA First & Second Rounds (N3)	TBA
23-26	NCAA Regionals (N4)	TBA

April 2018

30-1 NCAA Final Four (N5) TBA

All Times Eastern (ET); * denotes SEC game; ^ denotes Big 12/ SEC Challenge; ! denotes game played at Rupp Arena; N1 – Matthew Mitchell Classic (multi-team event) – Morehead, Ky. (Johnson Arena); Lexington, Ky. (Memorial Coliseum); N2 – SEC Tournament – Nashville, Tenn. (Bridgestone Arena); N3 – NCAA First & Second Rounds – TBD; N4 – NCAA Regionals – Albany, N.Y. (Times Union Center), Kansas City, Mo. (Sprint Center), Lexington, Ky. (Rupp Arena), Spokane, Wash. (Veterans Memorial Arena); N5 – NCAA Final Four – Columbus, Ohio (Nationwide Arena)

#BelieveInBlue

TELEVISION - SEC Network+

Play-by-Play Jeff Piecoro Color Analyst Christi Thomas

RADIO - UK Sports Network

Play-by-Play Darren Headrick

ONLINE - ESPN3.com

LIVE GAME STATS ON YOUR LAPTOP!

kentucky.statbroadcast.com (home games only) Passcode: ukwbb

TICKETS

Tickets are available on ukathletics.com/tickets





SOCIAL MEDIA @KentuckyWBB



Kentucky Wildcats vs. Arkansas Razorbacks

Thursday, Feb. 15, 2018 · 7 p.m. ET · SEC Network+ Lexington, Ky. - Memorial Coliseum (8,000)

UK Media Relations · (859) 257-3838 · www.ukathletics.com

Kentucky WBB Contacts: Evan Crane (wesley.crane@uky.edu) and Karlie Kinneer (karlie.kinneer@uky.edu)

GAME CENTER

KENTUCKY

Record: 12-14 (4-8 SEC) H: 8-6 | A: 4-8 | N: 0-0 Ranking: not ranked NCAA RPI: 97

Last Game: L, 74-55 at Mississippi St. on Feb. 11

Coach: Matthew Mitchell (Mississippi St, 1995)
Overall: 283-143 (.664) (13th season)
at UK: 253-114 (.689) (11th season)

ARKANSAS

Record: 12-13 (3-9 SEC) H: 6-3 | A: 4-7 | N: 1-0 Ranking: not ranked NCAA RPI: 98

Last Game: L, 84-58 vs. No. 15 Mizzou on Feb. 12



Coach: Mike Neighbors (Arkansas, 1993) Overall: 110-54 (.670) (Fifth Season) at ARK: 12-13 (.480) (First Season)

QUICK NOTES

- Kentucky is in its 44th season of varsity women's basketball with a 795-529 (.600) all-time record.
- The Wildcats have had great success in Memorial Coliseum, sitting at 438-155 (.738) overall in the historic building, including a 148-26 (.850) mark under head coach Matthew Mitchell.
- UK is looking to keep its home winning streak together Thursday as the Wildcats have won two
 straight inside Memorial Coliseum after defeating Alabama and Auburn recently. The wins were
 part of a three-game winning streak by UK which has been halted by a three-game losing streak
 against LSU, Mizzou and Miss. State, all of which are ranked or RV in the AP Top 25.
- Against Bama, UK shot 64.7% from the field which was the second-best field-goal% in a game in
 program history. The Wildcats had 28 points off 16 Alabama miscues, earned a 36-20 advantage
 in points in the paint and had a 25-5 edge in scoring in the fourth quarter. Against Arkansas, UK
 shot 45.8 percent from the field and scored 25 points off Auburn miscues. The Wildcats had 31
 bench points in the game.
- UK's win vs Auburn was its first this season when shooting a lower percentage than its opponent.
- Taylor Murray has been fantastic the past month scoring in double figures in eight of UK's last
 nine games. She was the star for UK against Alabama becoming the only player in school history
 to record 20 points and 10 assists in a SEC game. Over her last nine games, Murray is averaging
 16.8 points per game with 41 assists and 27 steals shooting 51.4% overall and 47.4% from 3.
- Kentucky's young posts have been a huge part of the recent turnaround as Dorie Harrison has
 scored in double figures in four of her last six games while KeKe McKinney had a career-high 12
 points against South Carolina and Alabama before a career-best 12 rebounds vs. Arkansas.

PROBABLE STARTERS











#3 KeKe McKinney

Shined vs. South Carolina and Alabama with career-high 12 points.

- Recorded a career high 12 boards at Arkansas, adding six points, two assists and two steals.
- Averaging 6.1 points per game and 4.7 rebounds per game in SEC play.

#4 MACI MORRIS G 6-0 Jr. Pineville, Ky.

- Has 1,074 career points and became the 33rd UK player to join 1,000 Point Club vs. Auburn.
- Posted seven games of 20+ this year, including 22 at highly ranked Baylor, TAMU, Mizzou.
- Team leader in career 3s hit with 159, ranking seventh most in program history.

#22 MAKENZIE CANN G 6-1 Sr. Lawrenceburg, Ky.

- Shined in season opener with 17 points and six rebounds, hitting four 3s.
- Had back-to-back double-doubles with 15 points and 10 rebounds vs. Wash. State and MSU.
- Has hit a 3 in every game but four this year, including three or more in three games.

#24 TAYLOR MURRAY G 5-6 Jr. Odenton, Md.

- Scored 23 points against Missouri with six rebounds, four assists and three steals.
- Only player in program history with 20pts/10ast in SEC game, accomplishing the feat vs Bama.
- In her last nine games, she has scored a combined 151 points with 27 steals and 41 assists.

#45 ALYSSA RICE C 6-3 Sr. Reynoldsburg, Ohio

- Recorded a double-double at Miami (Fla.) with 11 points and a career-high 12 boards.
- First career double-double vs. Marshall with career-high 19 points and 10 rebounds.
- Has five or more rebounds in 18 games this season, including 7 or more in 13 games.

TELEVISION CHART



6-0 - Jr. Bowling Green, Ky. (Warren Central HS)



PAIGE POFFENBERGER GUARD

5-8 - Soph. Morgantown, W.Va. (Morgantown HS)



KEKE MCKINNEY FORWARD

Knoxville, Tenn. (Fulton HS)



MACI MORRIS GUARD

Pineville, Ky. (Bell County HS)



GUARD

Brooklyn, N.Y. (Chipley HS/Gulf Coast St. JC)



Columbus, Ga. (Columbus HS)



JESSICA HARDIN GUARD

5-8 - R-Sr. Monticello, Ky. (Wayne County HS/ Bellarmine)



CENTER

Nashville, Tenn. (Hillsboro HS)



OGECHI ANYAGALIGBO FORWARD

Miami, Fla. (Miami County Day HS/ Stony Brook)



MAKENZIE CANN GUARD

Lawrenceburg, Ky. (Anderson County HS/ Cincinnati)



KAMERON ROACH GUARD

Hopkins, S.C. (Lower Richland HS)



TAYLOR MURRAY GUARD

Odenton, Md. (Annapolis Area Christian HS)

COACHING STAFF



GUARD

5-6 - Soph. Memphis, Tenn. (Houston HS)



FORWARD

Reynoldsburg, Ohio (Reynoldsburg HS)



MATTHEW MITCHELL HEAD COACH

llth Louisville, Miss. (Mississippi State, '95)



ASSOCIATE HEAD COACH

(6th overall at UK) LaGrange, Ky. (Tennessee, '99, '01)



NIYA BUTTS ASSISTANT COACH

2nd (7th overall at UK) Americus, Ga. (Tennessee, '00/TTU, '02)



LIN DUNN ASSISTANT COACH

Dresden, Tenn. (UT Martin, '69)

PRONUNCIATION GUIDE

2017-18 KENTUCKY WBB ROSTER

	NUMERICAL					
No.	Name	Pos.	CI.	Ht.	Hometown/High School/Previous College	
0	LaShae Halsel	F	Jr.	6-0	Bowling Green, Ky./Warren Central HS	
2	Paige Poffenberger	G	So.	5-8	Morgantown, W.Va./Morgantown HS	
3	KeKe McKinney	F	Fr.	6-1	Knoxville, Tenn./Fulton HS	
4	Maci Morris	G	Jr.	6-0	Pineville, Ky./Bell County HS	
12	Amanda Paschal	G	Jr.	5-7	Brooklyn, N.Y./Chipley HS/Gulf Coast State	
14	Tatyana Wyatt	F	Fr.	6-2	Columbus, Ga./Columbus HS	
15	Jessica Hardin	G	R-Sr.	5-8	Monticello, Ky./Wayne County HS/Bellarmine	
20	Dorie Harrison	С	Fr.	6-3	Nashville, Tenn./Hillsboro HS	
21	Ogechi Anyagaligbo	F	Jr.	6-1	Miami, Fla./Miami Country Day/Stony Brook	
22	Makenzie Cann	G	Sr.	6-1	Lawrenceburg, Ky./Anderson County HS/Cincinnati	
23	Kameron Roach	G	Fr.	5-6	Hopkins, S.C./Lower Richland HS	
24	Taylor Murray	G	Jr.	5-6	Odenton, Md./Annapolis Area Christian	
32	Jaida Roper	G	So.	5-6	Memphis, Tenn./Houston HS	
45	Alyssa Rice	С	Sr.	6-3	Reynoldsburg, Ohio/Reynoldsburg HS	

	ALPHABETICAL				
No.	Name	Pos.	CI.	Ht.	Hometown/High School/Previous College
21	Ogechi Anyagaligbo	F	Jr.	6-1	Miami, Fla./Miami Country Day/Stony Brook
22	Makenzie Cann	G	Sr.	6-1	Lawrenceburg, Ky./Anderson County HS/Cincinnati
0	LaShae Halsel	F	Jr.	6-0	Bowling Green, Ky./Warren Central HS
15	Jessica Hardin	G	R-Sr.	5-8	Monticello, Ky./Wayne County HS/Bellarmine
20	Dorie Harrison	С	Fr.	6-3	Nashville, Tenn./Hillsboro HS
3	KeKe McKinney	F	Fr.	6-1	Knoxville, Tenn./Fulton HS
4	Maci Morris	G	Jr.	6-0	Pineville, Ky./Bell County HS
24	Taylor Murray	G	Jr.	5-6	Odenton, Md./Annapolis Area Christian
12	Amanda Paschal	G	Jr.	5-7	Brooklyn, N.Y./Chipley HS/Gulf Coast State
2	Paige Poffenberger	G	So.	5-8	Morgantown, W.Va./Morgantown HS
45	Alyssa Rice	С	Sr.	6-3	Reynoldsburg, Ohio/Reynoldsburg HS
23	Kameron Roach	G	Fr.	5-6	Hopkins, S.C./Lower Richland HS
32	Jaida Roper	G	So.	5-6	Memphis, Tenn./Houston HS
14	Tatyana Wyatt	F	Fr.	6-2	Columbus, Ga./Columbus HS

Coaching Staff

Head Coach: Matthew Mitchell (Mississippi State, 1995) – 12th season, 10th at Kentucky Associate Head Coach: Kyra Elzy (Tennessee, 1999, 2001) - 2nd season, sixth at Kentucky Assistant Coach: Niya Butts (Tennessee, 2000; Tenn. Tech, 2002) - 2nd season, seventh at Kentucky

Assistant Coach: Lin Dunn (UT Martin, 1969) - 2nd season

Support Staff

Assistant Athletics Director/Women's Basketball: Amy Tilley (Kentucky, 2007)

Director of Player Development: Amber Smith (Kentucky, 2011)

Exec. Associate AD/Women's Basketball Admin.: Rachel Baker (Berea, 1999; Ohio State, 2001)

Staff Support Associates: Beth Price (Kentucky, 2006), Carrie Marshall (Kentucky, 2003)

Coaching Video Coordinator: Daniel Boice (Arizona, 2014, 2016)

Creative Director: Kim Troxall (SCAD, 1994)

Senior Athletic Trainer: Courtney Jones (Purdue, 2001) Nutrition Coach: Monica Fowler (Kentucky, 2010) Team Physician: Dr. Robert Hosey (Virginia Tech, 1989)

Strength & Conditioning Coach: John Spurlock (Hanover College, 2005)

Academic Counselor: Tiffany Hayden (Kentucky, 2001) Media Relations Director: Evan Crane (Kentucky, 2010) Media Relations Assistant: Karlie Kinneer (Iowa State, 2015) Equipment Manager: Kortez Wilson (Kentucky, 2014, 2016)

NATIONAL POLLS

	The Associated	d Press Top 25		
1	Connecticut (32)	24-0	800	
2	Mississippi State	26-0	765	
3	Baylor	23-1	731	
4	Louisville	25-1	702	
5	Notre Dame	23-2	682	
6	Texas	20-4	614	
7	UCLA	21-4	562	
8	South Carolina	20-5	559	
9	Oregon	23-4	558	
10	Maryland	22-3	537	
11	Tennessee	21-4	493	
12	Florida State	21-4	453	
13	Missouri	19-5	382	
14	Stanford	18-8	352	
15	Oregon State	19-6	322	
16	Ohio State	20-6	268	
17	Duke	20-6	266	
17	Texas A&M	19-7	266	
19	Green Bay	22-2	241	
20	Georgia	21-4	238	
21	Oklahoma State	18-6	169	
22	South Florida	20-5	144	
23	. 0.	20-7	62	
24	Belmont	24-3	53	
25	NC State	20-6	44	
Other UK opps receiving votes: LSU 28.				

Miami (Fla.) 5, Cal 2

USA Today/Coaches Top 25

	USA Today/Co	aches Top	25
1	Connecticut (32)	25-0	800
2	Mississippi State	26-0	766
3	Baylor	23-1	733
4	Notre Dame	23-2	685
5	Louisville	25-2	680
6	Texas	20-4	633
7	UCLA	21-4	593
8	South Carolina	20-5	572
9	Maryland	22-3	548
10	Oregon	23-4	532
11	Tennessee	21-4	470
12	Florida State	21-4	451
13	Missouri	20-5	390
14	Oregon State	19-6	359
15	Green Bay	22-2	292
16	Duke	20-6	277
17	Ohio State	20-6	272
18	Texas A&M	19-7	267
19	Georgia	21-4	216
20	Stanford	18-8	209
21	South Florida	20-5	201
22	Oklahoma State	18-6	115
23	Michigan	20-7	110
24		20-6	48
25		20-6	41
O+h	or LIK opps receiving	a votos: E	CCLLO

Other UK opps receiving votes: FGCU 9, Miami (Fla.) 5, LSU 3, Cal 1

W	EEK-	-BY-	WEE
---	------	------	-----

MFFK-R	/-WEEK
AP	COACHES
RV	RV
25	(no poll)
22	RV
20	22
20	23
RV	RV
RV	RV
NR	NR
	AP RV 25 22 20 20 RV RV NR NR NR NR

BY THE BIG BLUE NUMBERS

13,225 Season-high attendance vs. Arizona Sta	ite, 8th highest in school history
5,213 Average attendar	nce for 2016-17, 14th nationally
795	mber of wins in UK WBB history
283	areer wins for Matthew Mitchell
253 V	Vins at UK for Matthew Mitchell
47 Number of ranked teams UK had de	feated under Matthew Mitchell
12Consecutive years UK has	participated in postseason play
8 Consecutive	NCAA Tournament appearances
2 Number of UK playe	ers selected in 2017 WNBA Draft

QUICK NOTES CONTINUED...

- The Wildcats have had four of more players score in double figures in four of the last seven games, including five against Arkansas. Taylor Murray and Maci Morris each scored 20+ against Missouri.
- Kentucky has had 14+ assists in four of its last six games and are 11-2 this season with 14+ dimes.
- UK is 9-3 this season when it scored 70 or more points and hits 40 percent or better from the field.
- The Wildcats have scored 20+ points off turnovers in four of their last seven games and are 5-1 this season when they score 20+ of turnovers. UK had 28 points off turnovers vs. Alabama and 25 at Arkansas. The Cats turned Auburn over 25 times and scored a season-high 32 points off those miscues.
- The win at Florida snapped a eight-game losing streak for the Cats. The streak came against stiff competition falling on the road at Florida Gulf Coast, Miami (Fla.), Middle Tennessee (who have all been receiving votes this season) and No. 19 Texas A&M, and home setbacks vs. Georgia (currently No. 18 in AP Top 25), No. 3 Louisville, No. 7 Tennessee and No. 24 Cal.
- Thirteen of Kentucky's 14 losses this season have come to teams that have been ranked or receiving
 votes in the national rankings. Eight of the 13 losses have come to teams that were ranked inside the
 top-25 at the time UK played in (Baylor, UofL, Cal, Tenn., TAMU, South Carolina, Mizzou, Miss. State).
- Kentucky is the only team in the SEC to play six non-conference true road games this season.
- UK is 0-8 vs. ranked foes this season, falling to Baylor, UofL, Cal, Tennessee, Texas A&M, South Carolina, Missouri and Mississippi State. UK is scheduled to play two more games against teams either ranked or receiving votes in the top 25s at No. 8 South Carolina and vs. No. 2 Mississippi State.
- The Wildcats have played 16 games this season against teams that currently rank top 100 in the NCAA RPI with four wins vs. No. 88 Washington State, No. 98 Arkansas, No. 96 Auburn and No. 94 Alabama.
- UK is in rebuilding mode this season after losing 33.6 of the it's 70.9 points scored from last season with the loss of All-America honorees Makayla Epps and Evelyn Akhator. UK lost 47.4% of its scoring, 42.0% of its rebounding, 49.7% of its made field goals, and 35.3% of its assists.
- The Wildcats are relying on five newcomers including four true freshmen to replace that production. The five newcomers are a part of a top-20 recruiting class last year by Mitchell and Co., but UK got thin in the post prior to the start of the season with the loss of Anyagaligbo.
- Kentucky entered the season with 11 of its 14 players having played only one season or less for the
 Wildcats. Rice, Murray, Morris are the only three that entered the season having played more than one
 season with the program. Cann, Hardin, Halsel, Poffenberger and Roper are in their second seasons,
 while the five newcomers and Anyagaligbo are in their first season.
- Maci Morris played limited minutes in UK's loss vs. Georgia and its win at Florida before missing the Vanderbilt game due to a bone bruise in her knee. She returned to play 30 minutes against South Carolina with a team-high 19 points while she scored 16 points and hit two 3s against Alabama. Morris played 25 minutes vs. Auburn and hit a season-high tying five 3s to lead UK with 18 points.
- Morris is making her way up the all-time 3-point field goals made list at Kentucky. The native of Pineville, Ky., has hit 159 career 3s which ranks her seventh all-time in UK history. Morris needs 3 more to tie Jenny Pfeiffer (2003-07) for sixth all-time. Earlier this season, Morris hit nine straight 3 attempts, going 3-for-3 in the second half vs. Baylor, 2-for-2 vs. TTU and 4-for-her-first-4 vs. UE.
- Morris became the 33rd member of UK's 1,000-Point Club scoring the first six points of UK's win vs. Auburn. The native of Bell County, Ky., is the 17th Kentuckian on the list. She now has 1,074 points.
- Kentucky ranks top five in the league in fewest turnovers, three-point field goal percentage, free-throw
 percentage and fewest turnovers per game. UK ranks 42nd nationally and fourth in the league in fewest
 turnovers per game at 13.3, while UK ranks 39th nationally and fourth in the SEC in 3-point field-goal
 percentage. A complete list of UK's national and SEC rankings are on page 11.
- Kentucky is hitting 6.0 3s per game this season. If that shooting continues, the Wildcats are on pace for
 one of the best 3-point shooting seasons in program history. The 2012-13 team hit a program-record 240
 3s. Last year, the Wildcats hit 169 3-pointers, which was sixth-most in program history.
- Kentucky started the season with a 6-0 record for the first time since the 2015-16 season when UK began the year 11-0. This was the fifth time UK started a season 6-0 under Mitchell and the ninth such start in program history.
- Matthew Mitchell became the all-time winningest head coach in Kentucky women's basketball history in March of 2013 with his 139th win at UK. The win at Florida was Mitchell's 250th at Kentucky. Including the storied history of the UK MBB program, he is the fifth Kentucky Basketball head coach to win 250 games with the Wildcats joining Adolph Rupp, Joe B Hall, Tubby Smith and John Calipari.
- UK has scored 80 or more points four time this season, including 100+ twice. The Wildcats have scored 100+ points 18 times under Matthew Mitchell with a 18-0 record in those games. This was the first time since 2013-14 that UK has scored 100+ points in at least two of its first nine games.

SEC STANDINGS (2/13)

Team	SEC	Pct.	All	Pct.
Mississippi State	12-0	1.000	26-0	1.000
Tennessee	9-3	.750	21-4	.840
Georgia	9-3	.750	21-4	.840
South Carolina	9-3	.750	20-5	.800
Missouri	8-4	.666	20-5	.800
Texas A&M	8-4	.666	19-7	.730
LSU	8-4	.666	16-7	.695
Alabama	5-7	.416	15-10	.600
Auburn	4-8	.333	13-11	.541
KENTUCKY	4-8	.333	12-14	.461
Arkansas	3-9	.250	12-13	.480
Florida	2-10	.166	10-15	.400
Vanderbilt	2-10	.166	6-20	.230
Ole Miss	1-11	.083	11-14	.733

- # Regular season co-champions
- ^ Tournament champions

QUICK FACTS

Location: Lexington, Ky. Founded: 1865 Enrollment: 30,000 Nickname: Wildcats

Colors: Blue (PMS 286) and White

Conference: Southeastern (Eastern Division) Arena: Memorial Coliseum (8,000)

President: Dr. Eli Capilouto
Athletics Director: Mitch Barnhart

Faculty Representative: Dr. Joseph L Fink III

COACHING STAFF

Head Coach: Matthew Mitchell

Assistant Coaches: Kyra Elzy, Niya Butts, Lin Dunn

MEDIA RELATIONS

Asst. Media Relations Dir./WBB Contact

Evan Crane 270-559-8120 · cell wesley.crane@uky.edu Twitter: @EvanCraneKy

Media Relations Assistant (No. 2 WBB Contact)

Karlie Kinneer 515-460-1285 · cell karlie.kinneer@uky.edu Twitter: @KarlieKinneer

WHO'S UP NEXT?



at No. 8 South Carolina Sunday, Feb. 18 3 p.m. ET Colonial Life Arena (18,000) SEC Network

UK WBB ON SOCIAL MEDIA

Kentucky women's basketball is one of the most popular programs on Twitter. UK's account ranks fourth nationally, while head coach Matthew Mitchell has the third-most followers among Division I women's basketball coaches.

@KentuckyWBB - 4th Nationally with 38,070 followers @UKCoachMitchell - 3rd Nationally with 33,706 followers

KENTUCKY'S RECORD WHEN..

KENTOCKT 3 RECORD	VVITL	.IV
1	ALL	
Leading or tied at halftime Trailing at halftime	11-2 1-12	4-0 0-8
Shoot 50 percent or higher	4-2	1-2
Shoot 60 percent or higher	1-0	1-0
Shoot less than 50 percent	8-12	3-6
Shoot higher percentage than opp. Shoot lower percentage than opp	11-2 1-12	3-1 1-7
Opp. shoot worse than 50 percent	12-11	4-6
Opp. shoot 50 percent or higher	0-4	0-3
Opp. shoot 60 percent or higher Score less than 60 points	0-1 1-7	0-1 1-4
Score 60 or more points	11-6	3-3
Score 70 or more points	9-3	2-3
Score 80 or more points	4-0	0-0
Score 90 or more points Score 100 or more points	2-0 2-0	0-0 0-0
Opp. score 30 or less points	0-0	0-0
Opp. score 40 or less points	2-0	0-0
Opp. score 50 or less points	3-0	
Opp. score 60 or less points Opp. score 70 or less points	8-1 12-8	3-1 4-3
Opp. score 80 or less points	12-11	
Opp. score 60 or more points	4-14	1-7
Opp. score 70 or more points	1-9	0-6 0-2
Opp. score 80 or more points Opp. score 90 or more points	0-4 0-0	0-2
Outrebound or same as opponent	10-4	2-1
Outrebounded by opponent	2-10	2-7
Commit fewer turnovers than opp. Commit same turnovers as opp.	10-6 0-3	4-5 0-1
Commit same turnovers as opp. Commit more turnovers than opp.	2-5	0-1
Commit single digit turnovers	2-2	0-2
Force 20 or more turnovers	2-1	1-1
Force 25 or more turnovers Make 6 or more 3-pointers	1-0 9-7	1-0 2-4
Make 5 or fewer 3-pointers	3-6	2-4
Opp. make 6 or more 3-pointers	3-10	2-5
Opp. make 5 or fewer 3-pointers Game decided by 10 pts or less:	9-4 2-6	2-3 1-3
Game decided by 1-5 pts:	1-4	1-3
Game decided by 6-10 pts:	0-1	0-0
Game decided by 11-15 pts:	1-4 9-4	1-3
Game decided by 16+ pts: Overtime games:	0-0	
Televised games:	11-14	4-8
ACCN Extra SEC Network+	0-1 9-1	
Fox College Sports Central	0-1	3-1 0-0
ESPNU	0-2	0-2
ESPN2 ESPN3	0-0 0-1	
SEC Network	1-7	0-0 1-5
Pac-12 Network	1-0	0-0
Games vs. AP ranked opponents: Games vs. AP Top 10	0-8 0-5	0-5 0-3
Games following a loss:	3-10	2-6
Games following a win:	8-4	2-2
More points in the paint than opp.:	9-4	3-2
Fewer points in the paint than opp.: Same points in the paint than opp.:	2-10 1-0	1-6 0-0
More points off turnovers:	11-2	3-2
Fewer points off turnovers:	1-11	1-6
Same points off turnovers: More bench points than opp.:	0-1 10-8	0-0 4-5
Fewer bench points than opp.:	2-5	0-3
Same bench points as opp.:	0-1	0-0
More 2nd-chance points than opp.: Fewer 2nd-chance points than opp.:	8-6 2-8	2-2 0-6
Same 2nd-chance points as opp.:	2-0	2-0
One UK player scores 10+:	0-4	0-4
Two UK players score 10+: Three UK players score 10+	2-4 5-2	1-0 2-2
Four UK players score 10+:	2-4	0-2
Five UK players score 10+:	3-0	1-0
Six UK players score 10+:	0-0 0-0	0-0 0-0
Seven UK players score 10+: Eight UK players score 10+:	0-0	0-0
On Monday:	1-1	1-1
On Tuesday:	1-0	0-0
On Wednesday: On Thursday:	1-0 4-6	0-0 3-3
On Friday:	1-1	0-0
On Saturday:	0-0	0-0
On Sunday: In November:	4-6 6-1	0-4 0-0
In December:	2-5	0-1
In January:	2-4	2-4
In February: In March:	1-3 0-0	1-3 0-0
In April:	0-0	0-0

- All 13 eligible Wildcats this season have not only played but scored this season. That is the most players to score in a game for a UK team since 2012-13.
- The Wildcats showed their potential for an explosive offense in the season opener vs. Sacramento State by scoring a program-record 31 first-quarter points before breaking that record with 35 first-quarter points against Evansville. The 35 points scored is the most in any quarter for UK since the new four-quarter program was created in 2015-16.
- Junior forward Ogechi Anyagaligbo will miss the 2017-18 season due to sustaining a torn ACL in Kentucky's
 exhibition game vs. Southern Indiana. The loss leaves Kentucky with just one scholarship post player this
 season that is not a true freshmen.
- For the eighth straight year, UK began its season ranked or receiving votes inside in the USA Today/ Coaches' and AP Preseason Top 25, receiving votes in both listings. The Wildcats' highest ranking this season was No. 20 in the AP Top 25 and No. 23 in the USA Today/Coaches Top 25.
- In 44 years of varsity women's basketball, Kentucky has 88 wins over ranked opponents, including 47 of those wins coming under Mitchell.
- UK played three regular-season games inside Rupp Arena this year for the first time since the 2007-08 season when UK played five games inside the historic building. UK went 0-3 inside Rupp Arena this season.

SERIES HISTORY VS. ARKANSAS

- Kentucky leads the all-time series in games played against Arkansas, 22-13, and have won eight straight games against the Razorbacks. Arkansas has defeated the Wildcats just once since 2005 when they claimed a 78-67 victory in Fayetteville on Jan. 6, 2011. UK has claimed 16 of the last 17 meetings.
- The Wildcats have won eight straight home games against the Razorbacks as Arkansas has not won in Lexington since a 70-60 victory on Feb. 13, 2003.
- Kentucky won the first meeting this season between the two teams 76-65 in Fayetteville, holding a double-digit lead most of the game. This is only the fifth time the two teams have met twice during the regular season and the first since 2011.

SCOUTING ARKANSAS

- Arkansas enters Thursday with a 12-13 overall record, including a 3-9 mark in SEC games. The Razorbacks are 3-8 in true road games this season but each of their last two wins have come on the road in the SEC at Auburn and at Alabama. Arkansas' first conference win was at home vs. Ole Miss to start league play.
- The Razorbacks are averaging 67.9 points per game this season while allowing 72.2 points per game. Arkansas is hitting 37.2 percent from the field and 29.7 percent from 3, attempting 25.4 3-pointers per game and making 7.6 per game. The Razorbacks have a +2.2 turnover margin this season.
- Junior guard Malica Monk leads the team in scoring by averaging 16.0 points per game. Monk has hit a
 team-best 138 field goals and leads the squad in both assists and steals. Graduate senior guard Devin
 Cosper is averaging 15.3 points per game and 6.0 rebounds per game while hitting a team-best 56 3s, while
 Sophomore point guard Jailyn Mason is the only other player to average double figures this season at 10.6.
 Kiara Williams is the team's leading rebounder at 7.1 boards per game.

LAST TIME VS. ARKANSAS

- Dorie Harrison scored a career-high 16 points and four other Wildcats scored in double figures as the
 Kentucky women's basketball team beat Arkansas 76-65 on Monday, Jan. 29 at Bud Walton Arena. Harrison
 set her career high in points for the third straight game, hitting five of her 14 field goal attempts and all six
 of her free throw tries. The Wildcats got 12 points apiece from Makenzie Cann and Taylor Murray, while
 Maci Morris added 11 and Amanda Paschal had 10. Freshman KeKe McKinney had six points and a careerhigh 12 rebounds for the Cats.
- The Wildcats held significant advantages in several statistical categories. Kentucky forced 18 Arkansas
 turnovers, and the Cats turned those into 25 points. Kentucky won the rebounding battle 35-33, while
 holding a 31-10 advantage in bench points. The Cats also led in points in the paint (36-20) and fast break
 points (8-2).
- UK held a 64-41 lead at the start of the fourth quarter, but the Razorbacks made a strong rally in the fourth quarter outscoring UK 24-12 to cut UK's lead significantly. Arkansas went 9-of-15 from the field in the final stanza with three 3s while the Wildcats hit just three field goals in the fourth quarter.

2017-18 GAME NOTES

OFFENSIVE TRENDS TELL THE STORY

There are some key offensive stats that have helped tell why the Wildcats have been able to turn the season around with some success in the past few weeks. In it's last five games prior to at No. 2 Mississippi State - one of the best defensive teams in the nation - UK was shooting 50.2 percent from the field, including 40.5 percent from 3 and averaging 73.6 points per game. UK had a +9.2 margin of victory during that stretch. The Wildcats have scored 20+ points in 11 of its last 26 quarters. UK has had at least four players in double figures in four of the last seven games, including five against Arkansas. UK is 3-0 this season when five players are in double figures.

Other offensive trends that help tell UK's story are:

- Kentucky has had 14+ assists in four of its last six games and is 11-2 this season with 14+ dimes.
- UK is 9-3 this season when it scored 70 or more points and hits 40 percent or better from the field.
- The Wildcats have scored 20+ points off turnovers in four of their last seven games and are 5-1 this season when they score 20+ of turnovers. UK had 28 points off turnovers vs. Alabama, 25 at Arkansas and a season-best 32 against Auburn forcing the Tigers into 25 turnovers.
- Three of UK's best six shooting games this season have come in the past six games.

SECOND HALF CATS

The Wildcats have not come out of the gates the way Coach Mitchell would want them, but UK is getting it done in the second half this season. In its last seven second halves, the Wildcats are shooting 51.9 percent from the field, 42.9 percent from 3 and averaging 39.5 points. Against Missouri, UK outscored the Tigers 46-42 in the second half with 32 4Q points and hit 54.8 percent from the field. The Cats outscored Alabama 45-25 (25-5 in the 4Q) in the second half hitting 72 percent from the field and followed that script vs. Auburn by outscoring the Tigers 36-23 in the second half and hit 54.5 percent. UK outscored LSU 44-34 in the second half. The Wildcats outscored No. 2 Mississippi State 21-16 in the third quarter and fell just short of outscoring the Bulldogs the entire second half, 33-34.

HARRISON NAMED SEC FRESHMAN OF THE WEEK

Dorie Harrison was named the SEC Freshman of the Week on Jan. 30. Harrison started her strong week by posting a then career-high 15 points with five rebounds, one block and one steal vs. Alabama. The rookie went 5-of-9 from the field against the Crimson Tide, helping Kentucky shoot 64.7 percent from the field in the game. The native of Nashville posted another career night Monday at Arkansas, scoring a career-high 16 points with four rebounds, two steals and one block. Her performance vs. the Razorbacks marked the first time this season she had led UK in scoring.

Overall on the week, Harrison scored 31 points with nine rebounds, two blocks and three steals, hitting nearly 50 percent from the field. One major area for improvement was her free-throw shooting, going 11-of-12 from the charity stripe after entering the week shooting just 46.8 percent from the line.

DEFENSE, CLUTCH FOURTH QUARTER POWERS UK OVER AUBURN

Kentucky shot just 39.2 percent from the floor against Auburn, but thanks to outscoring the Tigers 23-10 in the fourth quarter the Wildcats earned their third straight double-digit victory. The win marked the first time this season that UK had won a game when shooting a lower percentage than its opponent.

It was Kentucky's defense that helped the Cats earn the win, limiting the Tigers to just 48 points. UK forced a season-high 25 turnovers in the game and scored a season-high 32 points off those Auburn miscues. In its last five games, UK has limited its opponents to 20 points or less in 17 of 24 quarters including 13 or less points in seven quarters.

Although UK struggled in the fourth quarter against Arkansas to sustain a 25+ point lead, the Wildcats have used strong fourth quarters against Auburn and Alabama for wins. UK outscored Alabama 25-5 in the fourth quarter and Auburn 23-10. The Wildcats outscored LSU 27-21 in the fourth quarter.

UK'S OFFENSE EXPLODES VS. ALABAMA

Kentucky had been putting in way too much hard work in practice everyone knew the Wildcats were going to have a breakout performance sooner rather than later. That performance came against Alabama as UK went 33-of-51 from the field for 64.7 percent - the second best field goal percentage in a game in program history. The Wildcats went on to win the game 79-54 thanks to a 25-5 edge in the fourth quarter. The 25-point margin of victory was UK's largest in a SEC game since defeating Ole Miss 89-57 in Jan, 2017. UK outscored the Tide in the paint, 36-20, and off turnovers, 28-10, while four Kentucky players scored in double figures.

Taylor Murray recorded her fourth career double-double with 20 points and a season-high 10 assists, becoming the first player in program history to have at least 20 points and 10 assists in an SEC game. The performance marked the fourth 20-point, 10-assist performance in UK women's basketball history, and the first since Makayla Epps vs. Morehead State on Nov. 18, 2015. Her 10 assists marked the first double-digit assist performance from a UK player since she had 11 vs. Florida on Feb. 19, 2017. It was the sixth time she's led UK in scoring this season.

Dorie Harrison and KeKe McKinney were also brilliant in the game. Harrison scored a career-high 15 points and grabbed five boards for UK, going 5-of-9 from the floor. She also made five free throws on six attempts. McKinney matched her career-high with 12 points to go with five rebounds in the victory. It was her second consecutive game scoring 12 points.

KENTUCKY SHOWS OFFENSIVE POTENTIAL IN SECOND HALF VS. SOUTH CAROLINA

Kentucky scored 28 points in the third quarter against South Carolina, which was its most points in a quarter in conference play this season. It was the type of performance Mitchell and Co. know they can use to move forward. The Wildcats looked much more efficient on the offensive side against the Gamecocks, scoring 44 points in the second half on 42.5% shooting from the field, including four 3s. The Wildcats also showed some improvement in some "hustle areas" as Mitchell calls them with a 15-9 edge in offensive rebounds and 17-7 edge in second-chance points. UK forced South Carolina into 17 turnovers and scored 23 points off those miscues. Although UK ended the game with 16 turnovers, the Wildcats only had two miscues in the second half.

MITCHELL'S DEFENSIVE FUNDAMENTALS WILL PLAY OFF IN LONG RUN

You don't have to spend too much time around Matthew Mitchell to understand his importance on defensive fundamentals. The Wildcats have showed they aren't where they need to be but are improving every day. UK's best defensive performance came against Gardner-Webb, limiting the Running' Bulldogs to just 34 points on 14-of-55 shooting in a 72-34 win inside Memorial Coliseum. UK was also strong defensively against Marshall, limiting the Herd to just 29.8% from the field on 14-of-47 shooting. Marshall did not make a field goal in the fourth quarter. UK limited Tennessee Tech to just 33.3 percent from the field and posted a season-best 9 blocks.

In league play, Kentucky limited Tennessee to just 63 points, which was the lowest scoring total of the season for the Lady Vols, who entered the game averaging 88.3 points per game. Against Georgia, the Wildcats limited the Bulldogs to just 56 points on 27.8 percent shooting, forcing 18 turnovers. The Crimson Tide hit just 39.2 percent from the field against UK scoring just 54 points, while Auburn scored just 48. UK 6 has scored 20 points or more off opponent turnovers in four of its last seven games. UK had 19 vs. Missouri.

DOUBLE-DOUBLES

TAYLOR MURRAY: 4 CAREER (2 SEASON)

2017-18 (2)

18 points - 12 rebounds at Montana, 11-16-17

20 points - 10 assists vs. Alabama, 1-25-18

2016-17 (2)

11 points - 13 rebounds at LSU, 1-19-17

18 points - 13 rebounds at Missouri, 1-30-17

MACI MORRIS: 1 CAREER (1 SEASON)

2017-18 (1)

10 points, 10 rebounds vs. Gardner-Webb, 11-12-17

MAKENZIE CANN: 2 CAREER (2 SEASON)

2017-18 (3)

15 points, 10 rebounds at Wash. State, 11-19-17

15 points, 10 rebounds vs. Morehead St., 11-22-17

ALYSSA RICE: 2 CAREER (2 SEASON)

2017-18 (2)

19 points, 10 rebounds vs. Marshall, 11-26-17 11 points, 12 rebounds at Miami, 12-10-17

TATYANA WYATT: 1 CAREER (1 SEASON)

2017-18 (1)

20 points, 10 rebounds vs. Evansville, 12-5-17

CAREER 20-POINT GAMES

CAI	ALLK LO FOIN	ר מאויובט
Maci N	Morris	8
29	vs. Arizona State	12/11/16
20	at Washington State	11/19/17
22	at Baylor	11/30/17
20	vs. Evansville	12/5/17
21	vs. Cal	12/21/17
22	at Texas A&M	1/4/18
22	at Missouri	2/8/18
21	at Mississippi State	2/13/18
Taylor	Murray	6
21	at Louisville	12/4/16
23	at Tennessee	1/1/17
29	at South Carolina	2/26/17
22	vs. Sacramento State	11/10/17
23	at Vanderbilt	1/15/18
20	vs. Alabama	1/25/18
23	at Missouri	2/8/18
Maken	zie Cann	1
20	vs. New Hampshire	11/17/16
Tatyan	a Wyatt	1
20	vs. Evansville	12/5/17
i		

MATTHEW MITCHELL ERA

MAII	HEW	IVII I	LH	ELL	EKA
	(20	07-Pre	sent)		T
Home Gam	es				<u>Total</u> 154-35
Memorial	Coliseum				148-26
	na				
Road Game Neutral Site					
SEC Games					
Regular sea	ason, non-				
	teams in				
SEC Tourna NCAA Tour					
WNIT					
Leading or					
Trailing at I					
Shoot 50 p Shoot less					
Shoot high	er percent	age th	an opp)	132-17
Shoot lowe	r percenta	ige tha	ın opp		65-95
Shooting sa					
Opp. shoot Opp. shoot					
Score fewe					
Score 60 oi	r more poi	nts			227-64
Score 70 or					
Score 80 or Score 90 or					
Score 100 (
Opp. score	s 30 or few	ver poi	nts		2-0
Opp. score	s 40 or few	ver poi	nts		18-0
Opp. score					
Opp. score Opp. score					
Opp. score					
Opp. score	s 60 or mo	re poi	nts		106-86
Opp. score					
Opp. score Opp. score	s 80 or mo	re poi	nts nts		5-31 2 ₋ 10
Outreboun					
Outreboun	ded by op	ponen	t		80-72
Commits fe					
Commits or					
Force 30 or					
Makes 6 or	more 3-p	ointers	i		130-30
Makes 5 or	fewer 3-p	ointer	S		123-84
Game decide					
Game deci					
Game deci	ded by 16+	pts: .			114-19
Overtime g					
Televised g Games vs.					
Games vs.					
Games follo	owing a los	SS			69-33
Games foll					
More point Fewer point					
Same point					
More benc	h points th	an op	p		187-50
Fewer ben					
Same benc More 2nd-					
Fewer 2nd-	chance poi	ints th	an opp	n	64-48
Same 2nd-	chance poi	nts as	opp.		21-8
On Monda	y				12-9
On Tuesday					
On Wednes On Thursda					
On Friday					
On Saturda	ıy				24-12
On Sunday					
In Novemb					
In Decemb					
In February	/				46-29
In March					
In April					0-1

	5	TARTII	NG LINEL	JP RECOR	RDS	
Team	F/G	С	G	G	G	Result
Sacramento St	Harrison	Rice	Cann	Murray	Morris	W, 101-70
Gardner-Webb	Harrison	Rice	Cann	Murray	Morris	W, 72-34
Montana	Harrison	Rice	Cann	Murray	Morris	W, 71-54
Wash. State	Harrison	Rice	Cann	Murray	Morris	W, 73-68
Morehead St.	Harrison	Rice	Cann	Murray	Morris	W, 86-53
Marshall	Harrison	Rice	Cann	Murray	Morris	W, 69-39
Baylor	McKinney	Rice	Cann	Murray	Morris	L, 63-90
Tenn. Tech	McKinney	Rice	Cann	Murray	Morris	W, 82-54
Evansville	McKinney	Rice	Cann	Murray	Morris	W, 100-62
FGCU	Wyatt	Rice	Cann	Murray	Morris	L, 70-64
Miami	Wyatt	Rice	Cann	Murray	Morris	L, 65-54
UofL	Roper	Rice	Cann	Murray	Morris	L, 87-63
Cal	McKinney	Rice	Cann	Murray	Morris	L, 62-52
MTSU	McKinney	Rice	Cann	Murray	Morris	L, 62-57
Tennessee	McKinney	Rice	Cann	Murray	Morris	L, 63-49
TAMU	Harrison	Rice	Cann	Murray	Morris	L, 74-70
Georgia	Harrison	Rice	Cann	Murray	Morris	L, 56-42
Florida	Wyatt	Rice	Cann	Murray	Morris	W, 56-53
Vandy	Wyatt	Rice	Cann	Murray	Roper	L, 70-55
S. Carolina	McKinney	Rice	Cann	Murray	Morris	L, 81-64
Alabama	McKinney	Rice	Cann	Murray	Morris	W, 79-54
Arkansas	McKinney	Rice	Cann	Murray	Morris	W, 76-65
Auburn	McKinney	Rice	Cann	Murray	Morris	W, 65-48
LSU	McKinney	Rice	Cann	Murray	Morris	L, 72-70
Missouri	McKinney	Rice	Cann	Murray	Morris	L, 83-78
Miss. State	McKinney	Rice	Cann	Murray	Morris	L, 74-55
Arkansas						
S. Carolina						
Ole Miss						
Miss. State						
Record by Lineu	ıps:					
1.	Harrison	Rice	Cann	Murray	Morris	6-2
2.	McKinney	Rice	Cann	Murray	Morris	5-8
3.	Wyatt	Rice	Cann	Murray	Morris	1-2
4.	Roper	Rice	Cann	Murray	Morris	0-1
5.	Wyat	Rice	Cann	Murray	Roper	0-1
bold indicates last starting lineup used						

WILDCATS HOPE HOME SHOOTING TOUCH HAS RETURNED

Prior to its game against Cal, the Wildcats were shooting 48.7 percent from the field at home, including 43.1 percent from 3 and averaged 81.9 points per game. Against Cal, Tennessee and Georgia, the Wildcats shot 26.1 percent from the field at home, including 25.4 percent from 3 and averaged just 47.7 points per game. UK was 6-1 at home prior to the Cal game with the lone loss coming to top-three ranked UofL, while the Cats have lost to Cal, Tennessee, Georgia and South Carolina since. Kentucky has hopefully come out of its home shooting slump as the Wildcats have hit 48.1 percent from the field in their last four home games and are averaging 69.5 points per game. Included in that is the 64.7 percent against Alabama.

GUARDS TAKING CARE OF THE BALL

UK's guard have showed great ball control this season as Taylor Murray and Jaida Roper have combined to play 1353 minutes over 26 games and only committed 87 turnovers while dishing out 161 assists. Murray has played 868 minutes and has 48 turnovers with 106 assists, while Roper has played 485 minutes and has 40 turnovers with 55 assists. Murray has an assist-turnover ratio of 2.2, which ranks 51st nationally and fourth in the SEC. Roper has a 1.4 assist-turnover ratio. UK ranks 84th nationally and sixth in the SEC in assist-turnover ratio at 1.0. Collectively, Murray and Roper - the two guards who run the point the most - have a combined assist-turnover ratio of 1.85. The national leader in team assist-turnover ratio is 1.8 (Mercer). Murray has five games this season without a turnover, while she has one or less in 12 games. As a team, Kentucky ranks 42nd in the nation and fourth in the SEC in fewest turnovers per game at 13.3.

ITS RAINING 3S

Kentucky returned 76.9% of its 3-point production from last season and a large part of that is due to junior guard Maci Morris and senior guard Makenzie Cann. Their strong shooting and the continued development of other players on the team has UK on pace for a monster season from long range.

Morris is 57-for-122 from 3 this season, which ranks ninth in the nation and second in the SEC in 3-point percentage at 46.4. If the season ended today, Morris would have the best 3-point field-goal percentage in a season in program history (45.4). Cann is 39-for-112 for 34.8 percent and has hit a 3 in every game but five this season. In all, eight Wildcats have hit a 3 this season.

The Wildcats are on pace to have one of the best 3-point shooting years in UK history. The Cats have 157 3s, averaging 6.0 per game. If that average continues through UK's remaining schedule it would hit 180 3s. The school record for 3s in a season is 240 by the 2012-13 team. UK has hit eight or more 3s in five games, including a season-best 11 against Baylor. UK's 169 3s last year ranked sixth most in a season in UK history. The top six 3s hit in a season have all occurred under Matthew Mitchell.

TOP-10 HOME GAMES ATTENDANCES (! INCLUDES RUPP ARENA)

1.	23,705	Duke!	12/22/13
2.	22,075	Baylor!	11/17/14
3.	18,488	DePaul!	12/07/12
4.	17,150	Duke!	12/20/15
5.	14,508	Duke!	12/08/11
6.	14,425	Louisville!	12/10/15
7.	13,689	Tennessee!	01/26/06
8.	10,622	Old Dominion	02/05/83
9.	10,390	Rutgers!	01/12/80
10.	10,192	Louisville!	12/28/06

TOP-10 MEMORIAL COLISEUM ATTENDANCES

1.	10,622	Old Dominion	02/06/83
2.	8,429	Tennessee	01/29/04
3.	8,223	Auburn	02/18/83
4.	8,200	Tennessee	02/09/83
5.	8,130	Tennessee	01/23/00
6.	7,965	Tennessee	03/03/13
7.	7,963	Louisville	12/11/13
8.	7,961	Tennessee	01/12/12
9.	7,951	Louisville	12/04/11
10.	7,888	Florida	01/22/12

HOME COURT WINNING STREAKS (INCLUDES RUPP ARENA)

	Games	Began	Ended
1.	34	Feb. 13, 2011	Feb. 3, 2013
2	30	Feb. 12, 1980	Jan. 31, 1982
3.	25	March 19, 2009	Jan. 9, 2010
4.	19	Feb. 23, 1982	Feb. 9, 1983
5.	14	Jan. 31, 1990	Jan. 27, 1991
6.	13	Jan. 30, 1984	Jan. 13, 1985
	13	March 2, 2014	Jan. 29, 2015
8.	11	Feb. 7, 1987	Jan. 7, 1988
	11	Feb. 10, 1979	Feb. 2, 1980
10.	10	Nov. 19, 2004	Jan. 27, 2005

KENTUCKY ATTENDANCE AVERAGES LAST 13 YEARS

Year	Total	(Games) Rank	Avg. PG
2003-04	72,533	(14 games) 16th	5,182
2004-05	90,663	(19 games) 20th	4,772
2005-06	77,411	(15 games) 20th	5,161
2006-07	87,943	(15 games) 13th	5,863
2007-08	85,769	(18 games) 23rd	4,756
2008-09	75,194	(17 games) 21st	4,423
2009-10	95,615	(17 games) 14th	5,624
2010-11	95,453	(15 games) 11th	6,364
2011-12	113,068	(18 games) 13th	6,282
2012-13	104,447	(17 games) 11th	6,144
2013-14	121,089*	(18 games) 9th	6,727*
2014-15	108,436	(17 games) 8th	6,379
2015-16	116,164	(18 games) 8th	6,454
2016-17	104,252	(20 games) 14th	5,213
* - SCHOO	L RECORD		



Memorial Coliseum (8,000)

- The Cats own a 438-155 (.738) overall in the historic building, including a 148-26 (.850) mark under head coach Matthew Mitchell.
- UK is 134-22 (.858) at home over the last nine seasons (including 9 games in Rupp Arena).
- The Cats have ranked in the top 25 nationally, and in the SEC's top four, in average attendance 14 straight seasons. UK ranked 14th nationally in average attendance with 5,213 fans per game last year.
- UK's 13-game home winning streak (the sixth-longest in school history) was snapped on Jan. 29, 2015 vs. Tennessee.



Rupp Arena (23,000)

- The Cats are 25-18 all-time in Rupp Arena (.581), including a 6-10 mark under Matthew Mitchell. (NOTE: UK's game against Washington in the 2016 Sweet 16 did not count as a home game, but does count in UK's record in the all-time building.)
- The second-highest attendance mark in school history was set on Nov. 17, 2014 when 22,075 fans witnessed UK's upset of No. 8/9 Baylor, 74-64.
- For the first time since the women's basketball Final Four in 1986, Rupp Arena and the University of Kentucky have been selected to host the NCAA regional tournament in 2016, 2017 and 2018 for women's basketball.
- Kentucky will play three games in Rupp Arena this season, squaring off against SEC foes South Carolina, LSU and Tennessee.

2016-17 NATIONAL 2016-17 NATIONAL AVERAGE ATTENDANCE **TOTAL ATTENDANCE** Total Games Total Team Avg Avg Games So. Carolina 196,431 12,277 16 So. Carolina 196,431 12,277 Tennessee 146,948 9,184 16 3. Iowa State 173,018 9.106 19 2. Iowa State 173,018 9,106 19 4. **UConn** 142,213 8,888 16 3. Louisville 165,115 8,256 20 5. Louisville 165,115 8,256 20 4. 9,184 Tennessee 146,948 16 6. Notre Dame 137.764 17 8.104 6,641 Miss. St. 86,328 13 5. **UConn** 8,888 142,213 16 8. Michigan St. 84.152 6.011 14 6. Notre Dame 137,8+5 8,104 17 9. Purdue 89,099 5.940 15 10. Baylor 106,812 5,934 18 7. 5,934 **Baylor** 106,812 18 Maryland 11. 97,497 5,735 17 5,213 20 8. Kentucky 104,252 84,266 12. Gonzaga 5,618 15 93.921 Maryland 97,497 5,735 17 Ohio St. 5.218 18 13. 14. Kentucky 104,252 5,213 20 10. Ohio State 93.921 5.218 18 15. Kansas St. 92,454 5,136

MEDIA REQUESTS

CREDENTIAL REQUESTS

Requests for media credentials and parking passes for 2017-18 Kentucky WBB home games should be made to Evan Crane at wesley.crane@uky.edu. Requests for UK away games should go to the media relations office of the home team.

UK WEBSITE -- UKATHLETICS.COM

Visit the official University of Kentucky Athletics web site at ukathletics.com. The official Southeastern Conference web site is secsports. com. A more interactive web site can be found at kentuckywomensbasketball.com.

GET LIVE STATS ON YOUR LAPTOP!

The University of Kentucky has partnered with StatBroadcast Systems to provide stats technologies, namely its StatMonitr wireless stat monitors and online media stats, at Kentucky home women's basketball games this season.

To access live game stats on your personal laptop, go to: http://kentucky.statbroadcast.com.

UK MEDIA CONFERENCE

Each game week in the UK Media Room head coach Matthew Mitchell will hold a press conference to discuss the upcoming game. Selected players are available following the press conference. Check with UK media relations for exact times and dates. Selected quotes from the media conference are available via ukathletics.com.

WEEKDAY INTERVIEWS

Interview Policies-General — All interviews with Kentucky women's basketball players or staff members must be arranged through the Media Relations office. Media should never contact a player or coach directly. In accordance with NCAA time management legislation, player interview requests must be submitted by Sunday at noon for the following week. Team locker rooms, and other team quarters are private team areas. Media members are not permitted in these areas unless accompanied by appropriate University personnel.

POST GAME INTERVIEWS

The visiting team coach and select players will be available in the Memorial Coliseum media room following a 10-minute cooling off period. UK's Matthew Mitchell will follow the visiting coach and UK players will be last. A member of the UK Media Relations staff will solicit media requests for players at the final media timeout. After the game, those players will be escorted to the interview area along with their coaches by a member of that school's media relations office as well as a representative of UK Media Relations. Quotes will be available for all working media in the UK Media Relations Office and on the official UK web site, ukathletics.com.

PRACTICE SCHEDULE

Practice usually runs from 3:30 - 6 p.m. ET in the Joe Craft Center. Practices are open to the media. However, we ask you to please call in advance due to changing practice schedules during the season. Contact Evan Crane for further information.

YOUNG CATS LOOKING FOR IDENTITY IN SEC

Kentucky entered the season needing to replace nearly 50 percent of its scoring and rebounding and so far the young and inexperienced Cats are still looking for their identity. UK is trying to replace All-America honorees Makayla Epps and Evelyn Akhator, with five newcomers - including four true freshmen - who have shown major potential but not enough consistency yet. Epps and Akhator were responsible for 47.4% of UK's scoring, 42.0% of its rebounding, 49.7% of its made field goals, 23.1% of its made 3-pointers and 35.3% of its assists. Kentucky entered the season with 11 of its 14 players having played only one complete season or less for the Wildcats. Rice, Murray, Morris are the only three that entered the season having played more than one season with the program. Cann, Hardin, Halsel, Poffenberger and Roper are in their second seasons, while the five newcomers and Anyagaligbo are in their first season.

CATS GET BACK IN THE WIN COLUMN AT FLORIDA

Kentucky used its defense and some clutch shooting to end an eight-game losing streak and get back in the win column with a 56-53 victory at Florida. The Wildcats shot 58.3 percent from the field in the fourth quarter and 51.8 percent in the second half to earn the win. Murray scored a team-high 19 points with six rebounds going 8-of-12 from the field, while Paschal went 5-of-8 from the field to score 12 points off the bench. The Cats had a 22-18 advantage in paint points, 13-9 advantage in second-chance points and 23-4 edge in bench points.

SHOOTING HURT CATS DURING LOSING SKID

Prior to Kentucky's eight-game losing streak, the Wildcats were shooting 45.9 percent from the field, 40.9 percent from 3 and scoring 79.7 points per game. Those numbers dipped during the streak as the Cats shot 34.3 percent from the field, 29.1 percent from 3 and scored just 56.4 points per game.

DIFFICULT STRETCH

Starting with the game at Florida Gulf Coast and ending with its game vs. Georgia, the Wildcats played eight straight teams that had been/are ranked or receiving votes in the national rankings this season. UK's losses have come to teams that are having success this season with 13 of the 14 teams currently having a winning record: Baylor (23-1), FGCU (24-4), Miami (Fla.) (17-8), Louisville (25-2), Cal (17-8), Middle Tennessee (15-9), Tennessee (21-4), Texas A&M (19-7), Georgia (21-4), South Carolina (20-5), LSU (16-7), Missouri (20-5) and Mississippi State (26-0). Kentucky is the only team in the league to play six non-conference road games.

COMEBACK CATS STRIKE IN PULLMAN

Kentucky erased a 11-point deficit in the second quarter to earn a hard-fought, come-from-behind victory at Washington State on Nov. 19. UK trailed by 11 with 3:26 left in the second quarter before Makenzie Cann hit three 3s in UK's next four possessions to help cut the lead to 35-34 at halftime. In the second half, Maci Morris answered the call scoring 17 points to power the Wildcats to the win. Cann ended the game with her first career double-double with 15 points and 10 rebounds, while Taylor Murray had 13 points, eight assists and seven rebounds. The 11-point comeback tied the 12th largest come-from-behind victory under Mitchell.

UK's defense came up big late in the game. After a jumper by Amanda Paschal with just over two minutes to go, Alyssa Rice got a big-time block and was fouled on the ensuing possession. After Rice

MITCHELL IN THE SEC

SEC Record Under Mitchell: 106-62 (.630) Home: 61-23 Away: 45-38

SEC Standings in the Mitchell Era:

2008: 4th (8-6) 4-3 (H) - 4-3 (A) 2009: 10th (5-9) 3-4 (H) - 2-5 (A) 2010: 2nd (11-5) 8-0 (H) - 3-5 (A) 2011: 2nd (11-5) 6-2 (H) - 5-3 (A) 2012: 1st (13-3) 8-0 (H) - 5-3 (A) 2013: 2nd (13-3) 7-1 (H) - 6-2 (A) 2014: 4th (10-6) 5-3 (H) - 5-3 (A) 2015: t4th (10-6) 6-2 (H) - 4-4 (A) 2016: t4th (10-6) 6-2 (H) - 4-4 (A) 2017: t3rd (11-5) 6-2 (H) - 5-3 (A) 2018: t9th (4-8) 2-4 (H) - 2-4 (A)

SEC Championships: 2012

SEC Coach of the Year: 2010, 2012

SEC Player of the Year:

Victoria Dunlap: 2010 and 2011 A'dia Mathies: 2012 and 2013

SEC Freshman of the Year:

A'dia Mathies: 2010 Bria Goss: 2012

SEC Defensive Player of the Year:

Victoria Dunlap: 2011

SEC 6th Woman of the Year:

Keyla Snowden: 2012 (Co-player) Jen O'Neill: 2015 and 2014 (Co-player)

All-SEC First Team Members:

Victoria Dunlap: 2010 and 2011 A'dia Mathies: 2012 and 2013 DeNesha Stallworth: 2013

Makayla Epps: 2015 and 2016 and 2017

Evelyn Akhator: 2017

All-SEC Second Team Members:

Sarah Elliott: 2008 Samantha Mahoney: 2008 Victoria Dunlap: 2009 Eleia Roddy: 2009 A'dia Mathies: 2010 Samarie Walker: 2013

Jennifer O'Neill: 2014 and 2015 DeNesha Stallworth: 2014 Janee Thompson: 2016 Evelyn Akhator: 2016

All-SEC Freshman Team:

Victoria Dunlap: 2008 Amber Smith: 2008 A'dia Mathies: 2010 Bernisha Pinkett: 2011 Bria Goss: 2012 Linnae Harper: 2014 Alexis Jennings: 2015 Maci Morris: 2016

SEC All-Defensive Team:

Victoria Dunlap: 2010 and 2011 A'dia Mathies: 2011 and 2012 Samarie Walker: 2013 Linnae Harper: 2015

2017-18 HONORS

Taylor Murray

• Preseason All-SEC Second Team by league coaches

Dorie Harrison

• SEC Freshman of the Week (1/30)

Alyssa Rice

- SEC WBB Leadership Council Chair
- SEC Representative for NCAA Competition Committee
- Lisa Leslie Award Watch List

MITCHELL TOP 10 SEC WINS

Kentucky women's basketball head coach Matthew Mitchell has had a great tenure with the Wildcats and earned 103 career wins in Southeastern Conference play. That win total ranks him second amongst active coaches in the league in career SEC head coaching wins and 10th all-time. An updated career win list is below.

- 1. 306 Pat Summitt, Tennessee
- 2. 273 Andy Landers, Georgia
- 3. 141 Van Chancellor, Ole Miss/LSU (100 - Ole Miss / 41 - LSU)
- 4. 139 Joe Ciampi, Auburn
- 5. 132 Sue Gunter, LSU
- 6. 120 Sharon Fanning, Kentucky/Miss. State (29 - Kentucky / 96 - Mississippi State)
- 7. 115 Melanie Balcomb, Vanderbilt
- 8. 113 Carol Ross, Florida/Ole Miss (84 - Florida / 29 - Ole Miss)
- 9. 115 Gary Blair, A&M/Arkansas* (61 - A&M / 54 - Arkansas)
- 10. 106 MATTHEW MITCHELL, KENTUCKY*
 - 106 Dawn Staley, South Carolina*
- 12. 96 Rick Moody, Alabama
- * denotes active coach

COMEBACK CATS

The Cats are 95-59 (.616) in "close games" (games decided by 10 points or fewer) under Matthew Mitchell. UK is 1-0 in close games this season, including a come-from-behind win at Washington State.

BIGGEST COMEBACKS

7.

1.

- Miami (Ohio), 53-34, 16:27 in second half, (won, 77-71) 11/21/00 1. -19
- 2. Miami (Ohio), 14:35 in second half, (won, 108-102, OT) 12/21/02 -18
 - MTSU, 31-13, 3:54 in first half (also down 46-29, 14:29 in 2nd half) (won, 68-66) 1/8/89 -18
- 4. -17 Oregon State, 38-21, 2:29 in first half (won 73-70) 11/25/04
 - -17 WKU, 30-47, 17:09 in second half, (won 76-63) 12/22/03
 - -17 Villanova, 19-2, 11:52 in first half (won 63-54) 12/29/96
 - -16 Louisville, 32-16, 6:44 in first half (won 77-68) 12/7/14
 - South Carolina, 30-46 in second half, (won, 78-74) 2/14/13 -16
 - Vanderbilt, 53-37, 11:19 in second half (won, 74-68) 1/6/89 -16
 - -16 Ole Miss, 24-8, 6:51 in first half (won, 69-61) 2/8/07
- 11. -15 Mississippi State, 54-39, 15:18 in second half (won, 76-67) 3/6/15
- Baylor, 40-26, 18:31 in the second half (won, 74-64) 11/17/14 12. -14
 - Louisville, 21-7, 11:16 in first half (won 69-64) 12/1/13 -14
 - Louisville, 35-21, 15:08 in second half (won, 48-47) 2/2/12 -14
 - -14 Florida, 20-6, 12:46 in first half (won, 71-67) 3/2/12
 - Mississippi St., 40-26, 18:52 in second half, (won, 76-65) 3/6/10 -14
 - Xavier, 40-26, 18:49 in second half (won, 67-62) 3/24/05 -14
 - -14 Toledo, 32-18, 5:43 in second half (won, 85-76) 3/24/90

 - -14 Auburn, 22-8, 8:36 in first half (won 91-90 2OT) 2/2/86

BIGGEST COMEBACKS IN THE MITCHELL ERA

- Louisville, 32-16, 6:44 in first half (won 77-68) 12/7/14 -16
 - -16 South Carolina, 30-46 in second half, (won, 78-74) 2/14/13
- 3. Mississippi State, 54-39, 15:18 in second half (won, 76-67) 3/6/15 -15
- 4. -14 Baylor, 40-26, 18:31 in the second half (won, 74-64) 11/17/14
- -14 Louisville, 21-7, 11:16 in first half (won 69-64) 12/1/13

 - -14 Louisville, 35-21, 15:08 in second half, (won, 48-47) 12/2/12
 - -14 Florida, 20-6, 12:46 in first half, (won, 71-67) 3/2/12
 - -14 Mississippi St., 40-26, 18:52 in second half, (won, 76-65) 3/6/10
- 9. -13 Auburn, 25-12, 9:52 in first half, (won, 73-71) 1/19/14 10.
 - Arizona State, 37-25, 5:01 in second half, (won, 68-64ot) 11/15/15 -12
 - -12 Cincinnati, 18-6, 13:18 in first half, (won, 58-55) 11/17/08
- 12. -11 Washington State, 30-19, 3:26 in second quarter, (won, 73-68), 11/17/19
 - -11 Middle Tenn., 52-41, 15:41 in second half, (won 81-72) 12/29/10
 - -11 Ole Miss, 36-25, 00:27 in first half, (won 74-68) 1/27/11
 - -11 Middle Tenn., 23-12, 9:54 in first half (won, 68-66 OT) 3/21/08
 - -11 Arkansas, 30-19 in first half (won, 80-74 OT) 2/7/13
 - DePaul, 21-10 in first half (won, 96-85) 12/12/13 -11

made 1-of-2 from the free-throw line, Morris came up with a huge steal near midcourt and was fouled making both foul shots to give UK a three-point lead. Taylor Murray followed suit with a steal at midcourt again to give UK another possession. The Wildcats iced the game after two free throws from Cann with 7 seconds to go after a missed 3 by Washington State. Paschal was huge in the game, playing 15 minutes going 4-of-7 from the field for a career-best eight points. She also added three assists and three rebounds.

CATS PASS FIRST TRUE-ROAD TEST AT MONTANA

Matthew Mitchell got exactly what he wanted out of Kentucky's first true road test of the season: a victory and a test. After Montana took its only lead of the game in the second quarter and a loud crowd got into the game the Wildcats were staring down a tough road ahead. But after evening the score going into the break, UK outscored Montana 44-27 in the second half to earn the win. The road win was important for the Wildcats, who did not have success on the road early last season. Kentucky didn't earn its first true-road win last season until Jan. 12 against Alabama going 0-5 before that in true road tests.

TOP TO BOTTOM SCORING

With five newcomers on the squad Matthew Mitchell knew before the season started that depth was going to be to his advantage this season after having a short bench the past two years. With 13 eligible players on the team - including five that have played in their first career games this season - UK has shown it has a balanced scoring attack with all 13 players seeing playing time this season and scoring at least one point. Having 13 players score a point in a season is the most players to score at least one point in a season for the Wildcats since the 2012-13 season.

Kentucky has played nine or more players in every game but three, including 11 or more in nine games and 12 or more in seven games. The bench has not only played key minutes, but scored key baskets. UK has had 10 or more play- 10° ers score a point in seven games, including 11 or more in three games. All five

newcomers not only played in the season opener, but scored, helping UK win the bench point battle 36-11 against Sacramento State. UK also won the bench point battle 28-0 against GWU and 33-13 against Morehead State. UK had a season-high 46 bench points against Evansville.

UK's freshmen posts shined against Tennessee Tech as KeKe McKinney started and scored nine points with five rebounds, while Dorie Harrison and Tatyana Wyatt came off the bench. Harrison scored seven points and seven rebounds, while Wyatt had 12 points, three rebounds, three blocks and two assists. All five newcomers combined to play 70 minutes against Evansville, scoring 37 points. Wyatt paced the squad with her first career double-double, earning 20 points with 10 rebounds.

UK had a 23-4 edge in bench points against Florida, including 12 from Amanda Paschal and seven from Dorie Harrison. UK was 31-10 in bench points against Arkansas and 17-10 against LSU. UK outscored Miss. State 21-1 in bench points.

SPECIALTY STATS GIVING UK THE EDGE

Kentucky's success the past few seasons could be attributed to its success in the specialty stats. Below is a look at how the Wildcats have used these typically very important stats to their advantage:

UK 736, Opps. 696 Points in the Paint Points off Turnovers UK 433, Opps. 367 Second-Chance Points UK 418, Opps. 238 Fast Break Points UK 110, Opps. 91 **Bench Points** UK 422, Opps. 336

CATS VS. RANKED TEAMS

Kentucky is 0-8 this season against teams either ranked or receiving votes in the national listings, falling at No. 9 Baylor, No. 3 Louisville, No. 24 Cal, No. 7 Tennessee, No. 19 Texas A&M, No. 10 South Carolina, at No. 15 Missouri and at No. 2 Mississippi State. UK does have a win against Washington State, who was

receiving votes in the Preseason AP Top 25 and is currently top 100 in the NCAA RPI.

In order to be one of the nation's best, you have to play against the nation's best. In 2016-17, Kentucky was 3-7 against ranked opponents with wins against then-No. 14 Miami (Fla.), then-No. 12 Oklahoma and then-No. 3 Mississippi State. In 44 years of varsity women's basketball, Kentucky has 88 wins over ranked opponents, including 47 of those wins coming under Matthew Mitchell.

TOUGH SCHEDULE CONTINUES

UK has a chance to earn wins against highly ranked teams as it has two more games against teams top-10 teams. In the AP Top 25 and Coaches' Top 25, UK is scheduled to play vs. No. 2 Mississippi State and at No. 8 South Carolina.

RICE LOOKING TO END CAREER WITH BEST SEASON

Senior post Alyssa Rice is having her best season as a Wildcat so far in 2017-18. The native of Reynoldsburg, Ohio, has five or more rebounds in 18 games, including 13 games of seven or more rebounds. Rice has two double-doubles this season with a career-high 19 points and 10 rebounds against Marshall before a career-high 12 rebounds and 11 points at Miami (Fla.) Offensively, she is hitting 48.3 percent from the field and has scored seven or more points in 12 games. Against Marshall, Rice shot a career best 72.7 percent from the field in games of five or more field goal attempts.

In the season opener vs. Sacramento State, Rice had four points and seven rebounds with a block. She followed that with a team-best 11 points against Gardner-Webb with eight rebounds and two blocks. Rice had a near double-double against Montana and Wash. State with 8 points, 9 rebounds vs. the Griz before 9 points and 8 rebounds vs. the Cougars. She had another near double-double against Auburn with 14 points and nine rebounds.

The native of Reynoldsburg, Ohio, has played in 119 career games with 69 career starts, averaging 4.0 points per game and 3.9 rebounds per game throughout her career. So far this season, Rice is averaging 6.8 points and 6.2 rebounds per game.

MURRAY IS UK'S ALL-EVERYTHING PLAYER

Taylor Murray showed everyone last season that she is a special player and needs to continue to improve her consistency for the Wildcats to be successful. The junior started strong and seems to have found her old self. Murray is averaging 12.1 points per game and 4.3 rebounds per game. Murray has led Kentucky in scoring seven times, rebounding three times, assists 18 times, steals 17 times and blocked shots twice. Her overall stat lines show her versatility and impact on the Wildcats.

In her last nine games, Murray is averaging 16.8 points per game with 41 assists and 27 steals. She is hitting 51.4 percent from the field and is 9-of-19 from long range.

The hot streak started against Florida, scoring 19 points on 8-of-12 shooting including 2-of-2 from long range. The guard no doubt gained confidence in the game evidence by hitting a huge 3 with :54 left in the game to put Kentucky on top 54-49 and secure the win. She had a season-best 23 points at Vandy and followed with 17 points against South Carolina and an impressive 20 points and 10 assists vs. Bama becoming the first UK player to do that in a SEC game in program history. Murray had a great game at Missouri with a team-best 23 points adding six rebounds, four assists and three steals.

Murray led all scorers with 22 points, adding five rebounds and three assists vs. Sacramento State

in the season opener. She went 8-of-12 from the field, 1-of-3 from 3 and 5-of-5 from the free-throw line in the game. Murray posted her third career double-double at Montana with 18 points and 12 rebounds and followed that performance by flirting with a triple-double at Washington State with 13 points, eight assists and seven rebounds.

"MA-MO" TURNING INTO LETHAL WEAPON

Junior Maci Morris - known by her teammates as "Ma-Mo" - knew she was going to have to increase her game overall to be the player that she and the staff wanted her to be this season. She's done just that by leading Kentucky in scoring with 16.1 points per game. Morris is also averaging 3.7 rebounds per game and has hit a team-best 57 3s this season.

The guard has scored in double figures in every game but three this season (the last two due to limited minutes due to injury). Morris really got her offense going in the second half vs. Washington State where she scored 17 points in the second half only, hitting three 3s. She followed that with 19 points and five 3s against Morehead State. Against Marshall, Morris hit three 3s to score 15 points with two assists and two steals. Morris really shined against Baylor, scoring a game-high 22 points with five rebounds and hit five 3s. She led UK in scoring again vs. Tennessee Tech with 16 points, 6 rebounds and three blocked shots. Against Evansville, Morris was lights off from the floor going 8-of-9 from the field, including 4-of-5 from 3 for 20 points and three assists. She tied her season high with 22 points at Texas A&M going 9-of-18 from the field with three rebounds and four assists.

Earlier this season she hit nine straight 3-point attempts after going 3-for-3 in the second half vs. Baylor, 2-for-2 vs. Tennessee Tech and hit her first four tries against Evansville.

Morris is hitting 46.7 percent from 3 this season which ranks second in the SEC and ninth in the nation. That percentage would be the highest in a single season in program history.

Morris only played 21 minutes against Georgia and 20 minutes at Florida due to a bruised knee she sustained in practice. She missed the game against Vanderbilt but returned against South Carolina scoring a team-high 19 points with two 3s and four assists. She had 16 points and hit two 3s vs. Bama and 11 points against Arkansas. Morris scored a game-high 18 points against Auburn, going 5-of-7 from long range and added 17 points - 15 in the second half - against LSU. Morris had 22 points at Missouri, including 15 in the fourth quarter, and had 21 at Mississipoi State with 17 in the second half.

MORRIS TOP 10 ALL-TIME IN CAREER 3S

Maci Morris is making her way up the all-time 3-point field goals made list at Kentucky. The native of Pineville, Ky., has hit 159 career 3s which ranks her seventh all-time in UK history. Morris needs three more to tie Jenny Pfeiffer (2003-07) for sixth all-time. So far this season, Morris is 57-of-122 (.467) from long range. She has hit three+ 3s 11 times, including five or more 3s three times.

Morris is only the second player in school history to have 100 or more 3s made at the conclusion of their true sophomore season.

MORRIS JOINS 1,000 POINT CLUB

Maci Morris became the 33rd player in program history to score 1,000 career points after hitting back-to-back 3s to start the game vs. Auburn. Currently, Morris has 1,074 points. She currently ranks 27th all-time and needs 6 more to tie Janet

UK IN THE SEC/NCAA STATS

Team (as of Feb. 13, 2018) Category NCAA SEC Stat Ass/TO Ratio 84 6 1.0 Assists 122 9 347 Assists/game 167 9 13.3 Blocks 123 9 89 Blocks/game 155 10 3.4 Fewest Fouls 249 10 448 Fewest TOs 80 5 346 FG% 106 9 41.9 FG% defense 194 8 40.4 FT Attempts 175 10 423 FT Made 140 9 305 FTW 104 5 72.1 Personal Fouls/game 186 9 17.2 Rebounds margin 143 9 1.7 Rebounds Jgame 247 12 36.0 Scoring Defense 149 8 64.0 Scoring Margin 131 10 4.0					
Ast/TO Ratio 84 6 1.0 Assists 122 9 347 Assists/game 167 9 13.3 Blocks 123 9 89 Blocks/game 155 10 3.4 Fewest Fouls 249 10 448 Fewest TOs 80 5 346 FG% 106 9 41.9 FG% defense 194 8 40.4 FT Attempts 175 10 423 FT Made 140 9 305 FT% 104 5 72.1 Personal Fouls/game 186 9 17.2 Rebounds margin 143 9 1.7 Rebounds margin 143 9 1.7 Rebounds/game 247 12 36.0 Scoring Defense 149 8 64.0 Scoring Margin 131 10 4.0 Scoring Offense 118	Team (as	of Feb.	13, 2018)		
Assists 122 9 347 Assists/game 167 9 13.3 Blocks 123 9 89 Blocks/game 155 10 3.4 Fewest Fouls 249 10 448 Fewest TOS 80 5 346 FG% 106 9 41.9 FG% defense 194 8 40.4 FT Attempts 175 10 423 FT Made 140 9 305 FT% 104 5 72.1 Personal Fouls/game 186 9 17.2 Rebound margin 143 9 1.7 Rebounds 140 10 936 Rebounds/game 247 12 36.0 Scoring Defense 149 8 64.0 Scoring Margin 131 10 4.0 Scoring Offense 118 10 67.9 Steals 174 8 185 Steals/game 220 8 7.1 SFG/game 159 7 6.0 SFG% 39 4 36.3 TO margin 100 7 2.04 TOS Forced 207 7 15.35 TOS/game 42 4 13.3 W-L% 207 11 46.2 Individual Category NCAA SEC Stat Ast-TO ratio- Murray 142 8 4.1 FG Made- Morris 131 9 46.8 Final pts- Morris 124 9 402 FT%- Murray 73 6 83.0 Minutes- Murray 101 3 868:00 Pts/game- Morris 152 12 16.1 Steals- Murray 101 3 868:00 Pts/game- Morris 152 12 16.1 Steals- Murray 101 3 868:00 Pts/game- Morris 152 12 16.1 Steals- Murray 101 3 868:00 Pts/game- Morris 152 12 16.1 Steals- Murray 101 3 868:00 Pts/game- Morris 152 12 16.1 Steals- Murray 101 3 868:00 Pts/game- Morris 152 12 16.1 Steals- Murray 101 3 868:00 Pts/game- Morris 152 12 16.1 Steals- Murray 88 4 2.35 SPFG made- Morris 194 3 57 SFG/game- Morris 152 12 16.1	Category	NCAA	SEC	Stat	
Assists/game 167 9 13.3 Blocks 123 9 89 Blocks/game 155 10 3.4 Fewest Fouls 249 10 448 Fewest TOs 80 5 346 FGW 106 9 41.9 FGW defense 194 8 40.4 FT Attempts 175 10 423 FT Made 140 9 305 FTW 104 5 72.1 Personal Fouls/game 186 9 17.2 Rebound margin 143 9 1.7 Rebounds Jgame 247 12 36.0 Scoring Defense 149 8 64.0 Scoring Defense 149 8 64.0 Scoring Margin 131 10 4.0 Scoring Margin 131 10 4.0 Steals/game 220 8 7.1 Steals/game 120	Ast/TO Ratio	84	6	1.0	
Blocks 123 9 89 Blocks/game 155 10 3.4 Fewest Fouls 249 10 448 Fewest TOs 80 5 346 FG% 106 9 41.9 FG% defense 194 8 40.4 FT Attempts 175 10 423 FT Made 140 9 305 FT% 104 5 72.1 Personal Fouls/game 186 9 17.2 Rebound margin 143 9 1.7 Rebounds/game 247 12 36.0 Scoring Defense 149 8 64.0 Scoring Margin 131 10 4.0 Scoring Margin 131 10 67.9 Steals Steals/game 120 8 7.1 Steals/game 220 8 7.1 3FG defense 263 12 33.2 3FG/game 159	Assists	122	9	347	
Blocks/game 155 10 3.4 Fewest Fouls 249 10 448 Fewest TOS 80 5 346 FG% 106 9 41.9 FG% defense 194 8 40.4 FT Attempts 175 10 423 FT Made 140 9 305 FT% 104 5 72.1 Personal Fouls/game 186 9 17.2 Rebound margin 143 9 1.7 Rebounds 140 10 936 Rebounds/game 247 12 36.0 Scoring Defense 149 8 64.0 Scoring Margin 131 10 4.0 Scoring Offense 118 10 67.9 Steals 174 8 185 Steals/game 220 8 7.1 SFG% defense 263 12 33.2 SFG made 126 7 157 SFG/game 159 7 6.0 SFG% 39 4 36.3 TO margin 100 7 2.04 TOS Forced 207 7 15.35 TOS/game 42 4 13.3 W-L% 207 11 46.2 Individual Category NCAA SEC Stat Ast-TO ratio- Murray 51 4 2.21 Assists-Murray 107 7 106 Assists/game - Murray 142 8 4.1 FG Made- Morris 113 9 148 FG%- Morris 113 9 46.8 Final pts- Morris 124 9 402 FT%- Murray 73 6 83.0 Minutes- Murray 101 3 868:00 Pts/game- Morris 152 12 16.1 Steals- Murray 52 3 61 Steals- Murray 88 4 2.35 SPFG made- Morris 124 5 2.28	Assists/game	167	9	13.3	
Fewest Fouls 249 10 448 Fewest TOs 80 5 346 FG% 106 9 41.9 FG% defense 194 8 40.4 FT Attempts 175 10 423 FT Made 140 9 305 FT% 104 5 72.1 Personal Fouls/game 186 9 17.2 Rebound margin 143 9 1.7 Rebounds /game 247 12 36.0 Scoring Defense 149 8 64.0 Scoring Margin 131 10 4.0 Scoring Offense 118 10 67.9 Steals 174 8 185 Steals/game 220 8 7.1 3FG/game 126 7 157 3FG/game 159 7 6.0 3FG/game 159 7 6.0 3FG/game 100 7	Blocks	123	9	89	
Fewest TOs 80 5 346 FG% 106 9 41.9 FG% defense 194 8 40.4 FT Attempts 175 10 423 FT Made 140 9 305 FT% 104 5 72.1 Personal Fouls/game 186 9 17.2 Rebound margin 143 9 1.7 Rebounds/game 247 12 36.0 Scoring Defense 149 8 64.0 Scoring Margin 131 10 4.0 Scoring Offense 118 10 67.9 Steals 174 8 185 Steals/game 220 8 7.1 3FG/defense 263 12 33.2 3FG/game 159 7 6.0 3FG/game 159 7 6.0 3FG/game 159 7 15.3 TOs Forced 207 7	Blocks/game	155	10	3.4	
FG% 106 9 41.9 FG% defense 194 8 40.4 FT Attempts 175 10 423 FT Made 140 9 305 FT% 104 5 72.1 Personal Fouls/game 186 9 17.2 Rebound margin 143 9 1.7 Rebounds/game 247 12 36.0 Scoring Defense 149 8 64.0 Scoring Margin 131 10 4.0 Scoring Offense 118 10 67.9 Steals 174 8 185 Steals/game 220 8 7.1 3FG defense 263 12 33.2 3FG/game 159 7 6.0 3FG/game 159 7 6.0 3FG/game 159 7 15.3 TOs Forced 207 7 15.35 TOs/game 42 4	Fewest Fouls	249	10	448	
FG% defense 194 8 40.4 FT Attempts 175 10 423 FT Made 140 9 305 FT% 104 5 72.1 Personal Fouls/game 186 9 17.2 Rebound margin 143 9 1.7 Rebounds 140 10 936 Rebounds/game 247 12 36.0 Scoring Defense 149 8 64.0 Scoring Margin 131 10 4.0 Scoring Offense 118 10 67.9 Steals 174 8 185 Steals/game 220 8 7.1 3FG% defense 263 12 33.2 3FG made 126 7 157 3FG/game 159 7 6.0 3FG% 39 4 36.3 TO margin 100 7 2.04 TOs Forced 207 7 15.35 TOs/game 42 4 13.3 W-L% 207 11 46.2 Individual Category NCAA SEC Stat Ast-TO ratio- Murray 142 8 4.1 FG Made- Morris 113 9 148 FG%- Morris 131 9 46.8 Final pts- Morris 124 9 402 FT%- Murray 73 6 83.0 Minutes- Murray 101 3 868:00 Pts/game- Morris 152 12 16.1 Steals- Murray 188 4 2.35 3PFG made- Morris 94 3 57 3FG/game- Morris 124 5 2.28	Fewest TOs	80	5	346	
FT Attempts 175 10 423 FT Made 140 9 305 FT% 104 5 72.1 Personal Fouls/game 186 9 17.2 Rebound margin 143 9 1.7 Rebounds/game 247 12 36.0 Scoring Defense 149 8 64.0 Scoring Margin 131 10 4.0 Scoring Offense 118 10 67.9 Steals 174 8 185 Steals/game 220 8 7.1 3FG% defense 263 12 33.2 3FG/game 159 7 6.0 3FG/game 159 7 6.0 3FG/game 159 7 6.0 3FG/game 100 7 2.04 TOs Forced 207 7 15.35 TOs/game 42 4 13.3 W-L% 207 11	FG%	106	9	41.9	
FT Made 140 9 305 FT% 104 5 72.1 Personal Fouls/game 186 9 17.2 Rebound margin 143 9 1.7 Rebounds/game 247 12 36.0 Scoring Defense 149 8 64.0 Scoring Margin 131 10 4.0 Scoring Offense 118 10 67.9 Steals 174 8 185 Steals/game 220 8 7.1 3FG% defense 263 12 33.2 3FG/game 159 7 6.0 3FG/game 159 7 6.0 3FG/game 159 7 6.0 3FG/game 159 7 6.0 3FG/game 100 7 2.04 TOs Forced 207 7 15.35 TOs/game 42 4 13.3 W-L% 207 11	FG% defense	194	8	40.4	
FT Made 140 9 305 FT% 104 5 72.1 Personal Fouls/game 186 9 17.2 Rebound margin 143 9 1.7 Rebounds/game 247 12 36.0 Scoring Defense 149 8 64.0 Scoring Margin 131 10 4.0 Scoring Offense 118 10 67.9 Steals 174 8 185 Steals/game 220 8 7.1 3FG% defense 263 12 33.2 3FG/game 159 7 6.0 3FG/game 159 7 6.0 3FG/game 159 7 6.0 3FG/game 159 7 15.35 TOs Forced 207 7 15.35 TOs/game 42 4 13.3 W-L% 207 11 46.2 Individual <td c<="" td=""><td>FT Attempts</td><td>175</td><td>10</td><td>423</td></td>	<td>FT Attempts</td> <td>175</td> <td>10</td> <td>423</td>	FT Attempts	175	10	423
Personal Fouls/game 186 9 17.2 Rebound margin 143 9 1.7 Rebounds 140 10 936 Rebounds/game 247 12 36.0 Scoring Defense 149 8 64.0 Scoring Margin 131 10 4.0 Scoring Offense 118 10 67.9 Steals 174 8 185 Steals/game 220 8 7.1 3FG% defense 263 12 33.2 3FG made 126 7 157 3FG/game 159 7 6.0 3FG/game 159 7 6.0 3FG/game 100 7 2.04 TOs Forced 207 7 15.35 TOs/game 42 4 13.3 W-L% 207 11 46.2 Individual Category NCAA SEC Stat	·	140	9	305	
Personal Fouls/game 186 9 17.2 Rebound margin 143 9 1.7 Rebounds 140 10 936 Rebounds/game 247 12 36.0 Scoring Defense 149 8 64.0 Scoring Margin 131 10 4.0 Scoring Offense 118 10 67.9 Steals 174 8 185 Steals/game 220 8 7.1 3FG% defense 263 12 33.2 3FG made 126 7 157 3FG/game 159 7 6.0 3FG/game 159 7 6.0 3FG/game 100 7 2.04 TOs Forced 207 7 15.35 TOs/game 42 4 13.3 W-L% 207 11 46.2 Individual Category NCAA SEC Stat	FT%	104	5	72.1	
Rebound margin 143 9 1.7 Rebounds 140 10 936 Rebounds/game 247 12 36.0 Scoring Defense 149 8 64.0 Scoring Margin 131 10 4.0 Scoring Offense 118 10 67.9 Steals 174 8 185 Steals/game 220 8 7.1 3FG% defense 263 12 33.2 3FG made 126 7 157 3FG/game 159 7 6.0 3FG/game 159 7 6.0 3FG/game 100 7 2.04 TOs Forced 207 7 15.35 TOs/game 42 4 13.3 W-L% 207 11 46.2 Individual Category NCAA SEC Stat Ast-TO ratio- Murray 51 4 2.21					
Rebounds 140 10 936 Rebounds/game 247 12 36.0 Scoring Defense 149 8 64.0 Scoring Margin 131 10 4.0 Scoring Offense 118 10 67.9 Steals 174 8 185 Steals/game 220 8 7.1 3FG% defense 263 12 33.2 3FG made 126 7 157 3FG/game 159 7 6.0 3FG% 39 4 36.3 TO margin 100 7 2.04 TOs Forced 207 7 15.35 TOs/game 42 4 13.3 W-L% 207 11 46.2 Individual Category NCAA SEC Stat Ast-TO ratio- Murray 51 4 2.21 Assists-Jamera Murray 107 7 106 <td>_</td> <td></td> <td></td> <td></td>	_				
Rebounds/game 247 12 36.0 Scoring Defense 149 8 64.0 Scoring Margin 131 10 4.0 Scoring Offense 118 10 67.9 Steals 174 8 185 Steals/game 220 8 7.1 3FG% defense 263 12 33.2 3FG made 126 7 157 3FG/game 159 7 6.0 3FG% 39 4 36.3 TO margin 100 7 2.04 TOs Forced 207 7 15.35 TOs/game 42 4 13.3 W-L% 207 11 46.2 Individual Category NCAA SEC Stat Ast-TO ratio- Murray 51 4 2.21 Assists/game - Murray 107 7 106 Assists/game - Murray 142 8 4.1<					
Scoring Defense 149 8 64.0 Scoring Margin 131 10 4.0 Scoring Offense 118 10 67.9 Steals 174 8 185 Steals/game 220 8 7.1 3FG% defense 263 12 33.2 3FG made 126 7 157 3FG/game 159 7 6.0 3FG% 39 4 36.3 TO margin 100 7 2.04 TOs Forced 207 7 15.35 TOs/game 42 4 13.3 W-L% 207 11 46.2 Individual Category NCAA SEC Stat Ast-TO ratio- Murray 51 4 2.21 Assists-Journay 107 7 106 Assists/game - Murray 142 8 4.1 FG Made- Morris 113 9 148					
Scoring Margin 131 10 4.0 Scoring Offense 118 10 67.9 Steals 174 8 185 Steals/game 220 8 7.1 3FG% defense 263 12 33.2 3FG made 126 7 157 3FG/game 159 7 6.0 3FG% 39 4 36.3 TO margin 100 7 2.04 TOs Forced 207 7 15.35 TOs/game 42 4 13.3 W-L% 207 11 46.2 Individual Category NCAA SEC Stat Ast-TO ratio- Murray 51 4 2.21 Assists-Journay 107 7 106 Assists/game - Murray 142 8 4.1 FG Made- Morris 113 9 148 FGM- Morris 131 9 46.8 <					
Scoring Offense 118 10 67.9 Steals 174 8 185 Steals/game 220 8 7.1 3FG% defense 263 12 33.2 3FG made 126 7 157 3FG/game 159 7 6.0 3FG% 39 4 36.3 TO margin 100 7 2.04 TOs Forced 207 7 15.35 TOs/game 42 4 13.3 W-L% 207 11 46.2 Individual Category NCAA SEC Stat Assists-Murray 107 7 106 Assists-Murray 107 7 106 Assists/game - Murray 142 8 4.1 FG Made- Morris 113 9 46.8 Final pts- Morris 124 9 402 FT%- Murray 73	_				
Steals 174 8 185 Steals/game 220 8 7.1 3FG% defense 263 12 33.2 3FG made 126 7 157 3FG/game 159 7 6.0 3FG% 39 4 36.3 TO margin 100 7 2.04 TOs Forced 207 7 15.35 TOs/game 42 4 13.3 W-L% 207 11 46.2 Individual Category NCAA SEC Stat Ast-TO ratio- Murray 51 4 2.21 Assists-Murray 107 7 106 Assists/game - Murray 142 8 4.1 FG Made- Morris 113 9 46.8 Final pts- Morris 124 9 402 FT%- Murray 73 6 83.0 Minutes- Murray 73 6 83.0 </td <td></td> <td></td> <td></td> <td></td>					
Steals/game 220 8 7.1 3FG% defense 263 12 33.2 3FG made 126 7 157 3FG/game 159 7 6.0 3FG% 39 4 36.3 TO margin 100 7 2.04 TOs Forced 207 7 15.35 TOs/game 42 4 13.3 W-L% 207 11 46.2 Individual Category NCAA SEC Stat Assists-Murray 51 4 2.21 Assists-Murray 107 7 106 Assists/game - Murray 142 8 4.1 FG Made- Morris 113 9 148 FG%- Morris 131 9 46.8 Final pts- Morris 124 9 40.2 FT%- Murray 73 6 83.0 Minu	_				
3FG% defense 263 12 33.2 3FG made 126 7 157 3FG/game 159 7 6.0 3FG% 39 4 36.3 TO margin 100 7 2.04 TOs Forced 207 7 15.35 TOs/game 42 4 13.3 W-L% 207 11 46.2 Individual Category NCAA SEC Stat Ast-TO ratio- Murray 51 4 2.21 Assists-Murray 107 7 106 Assists/game - Murray 142 8 4.1 FG Made- Morris 113 9 46.8 Final pts- Morris 131 9 46.8 Final pts- Morris 124 9 402 FT%- Murray 73 6 83.0 Minutes- Murray 101 3 868:00 Pts/game- Morris 152 12					
3FG made 126 7 157 3FG/game 159 7 6.0 3FG% 39 4 36.3 TO margin 100 7 2.04 TOs Forced 207 7 15.35 TOs/game 42 4 13.3 W-L% 207 11 46.2 Individual Category NCAA SEC Stat Assists-Murray 51 4 2.21 Assists-Murray 107 7 106 Assists/game - Murray 142 8 4.1 FG Made- Morris 113 9 148 FGW- Morris 131 9 46.8 Final pts- Morris 124 9 402 FT%- Murray 73 6 83.0 Minutes- Murray 101 3 868:00 Pts/game- Morris 152 12 16.1 Steals- Murray <t< td=""><td></td><td></td><td></td><td></td></t<>					
3FG/game 159 7 6.0 3FG% 39 4 36.3 TO margin 100 7 2.04 TOs Forced 207 7 15.35 TOs/game 42 4 13.3 W-L% 207 11 46.2 Individual Category NCAA SEC Stat Assists-Murray 107 7 106 Assists/game - Murray 142 8 4.1 FG Made- Morris 113 9 148 FGM- Morris 131 9 46.8 Final pts- Morris 124 9 402 FT%- Murray 73 6 83.0 Pts/game- Morris 152 12 16.1 Steals- Murray 52 3 61 Steals- Murray 88 4 2.35 3PFG made- Morris 94 3 57 3FG/game- Morris 124 <td></td> <td></td> <td></td> <td></td>					
3FG% 39 4 36.3 TO margin 100 7 2.04 TOs Forced 207 7 15.35 TOs/game 42 4 13.3 W-L% 207 11 46.2 Individual Category NCAA SEC Stat Ast-TO ratio- Murray 51 4 2.21 Assists-Murray 107 7 106 Assists/game - Murray 142 8 4.1 FG Made- Morris 113 9 148 FG%- Morris 131 9 46.8 Final pts- Morris 124 9 402 FT%- Murray 73 6 83.0 Minutes- Murray 101 3 868:00 Pts/game- Morris 152 12 16.1 Steals- Murray 52 3 61 Steals- Murray 88 4 2.35 3PFG made- Morris					
TO margin 100 7 2.04 TOs Forced 207 7 15.35 TOs/game 42 4 13.3 Undividual Individual Category NCAA SEC Stat Ast-TO ratio- Murray 51 4 2.21 Assists-Murray 107 7 106 Assists/game - Murray 142 8 4.1 FG Made- Morris 113 9 148 FG%- Morris 131 9 46.8 Final pts- Morris 124 9 402 FT%- Murray 73 6 83.0 Minutes- Murray 101 3 868:00 Pts/game- Morris 152 12 16.1 Steals- Murray 52 3 61 Steals/game- Morris 94 3 57 3FG/game- Morris 124 5 2.28					
TOs Forced 207 7 15.35 TOs/game 42 4 13.3 Undividual Lategory NCAA SEC Stat Ast-TO ratio- Murray 51 4 2.21 Assists-Murray 107 7 106 Assists/game - Murray 142 8 4.1 FG Made- Morris 113 9 148 FG%- Morris 131 9 46.8 Final pts- Morris 124 9 402 FT%- Murray 73 6 83.0 Minutes- Murray 101 3 868:00 Pts/game- Morris 152 12 16.1 Steals- Murray 52 3 61 Steals/game- Morris 94 3 57 3FG/game- Morris 124 5 2.28			-		
TOs/game 42 4 13.3 W-L% 207 11 46.2 Individual Category NCAA SEC Stat Ast-TO ratio- Murray 51 4 2.21 Assists-Murray 107 7 106 Assists/game - Murray 142 8 4.1 FG Made- Morris 113 9 148 FG%- Morris 131 9 46.8 Final pts- Morris 124 9 402 FT%- Murray 73 6 83.0 Minutes- Murray 101 3 868:00 Pts/game- Morris 152 12 16.1 Steals- Murray 52 3 61 Steals/game- Murray 88 4 2.35 3PFG made- Morris 94 3 57 3FG/game- Morris 124 5 2.28			-		
Individual Category NCAA SEC Stat Ast-TO ratio- Murray 51 4 2.21 Assists-Murray 107 7 106 Assists/game - Murray 142 8 4.1 FG Made- Morris 113 9 148 FG%- Morris 131 9 46.8 Final pts- Morris 124 9 402 FT%- Murray 73 6 83.0 Minutes- Murray 101 3 868:00 Pts/game- Morris 152 12 16.1 Steals- Murray 52 3 61 Steals/game- Murray 88 4 2.35 3PFG made- Morris 94 3 57 3FG/game- Morris 124 5 2.28					
Individual Category NCAA SEC Stat Ast-TO ratio- Murray 51 4 2.21 Assists-Murray 107 7 106 Assists/game - Murray 142 8 4.1 FG Made- Morris 113 9 148 FG%- Morris 131 9 46.8 Final pts- Morris 124 9 402 FT%- Murray 73 6 83.0 Minutes- Murray 101 3 868:00 Pts/game- Morris 152 12 16.1 Steals- Murray 52 3 61 Steals/game- Murray 88 4 2.35 3PFG made- Morris 94 3 57 3FG/game- Morris 124 5 2.28	_				
Category NCAA SEC Stat Ast-TO ratio- Murray 51 4 2.21 Assists-Murray 107 7 106 Assists/game - Murray 142 8 4.1 FG Made- Morris 113 9 148 FG%- Morris 131 9 46.8 Final pts- Morris 124 9 402 FT%- Murray 73 6 83.0 Minutes- Murray 101 3 868:00 Pts/game- Morris 152 12 16.1 Steals- Murray 52 3 61 Steals/game- Murray 88 4 2.35 3PFG made- Morris 94 3 57 3FG/game- Morris 124 5 2.28	VV-L/0	207	11	40.2	
Category NCAA SEC Stat Ast-TO ratio- Murray 51 4 2.21 Assists-Murray 107 7 106 Assists/game - Murray 142 8 4.1 FG Made- Morris 113 9 148 FG%- Morris 131 9 46.8 Final pts- Morris 124 9 402 FT%- Murray 73 6 83.0 Minutes- Murray 101 3 868:00 Pts/game- Morris 152 12 16.1 Steals- Murray 52 3 61 Steals/game- Murray 88 4 2.35 3PFG made- Morris 94 3 57 3FG/game- Morris 124 5 2.28	ı	ndividu	al		
Ast-TO ratio- Murray 51 4 2.21 Assists-Murray 107 7 106 Assists/game - Murray 142 8 4.1 FG Made- Morris 113 9 148 FG%- Morris 131 9 46.8 Final pts- Morris 124 9 402 FT%- Murray 73 6 83.0 Minutes- Murray 101 3 868:00 Pts/game- Morris 152 12 16.1 Steals- Murray 52 3 61 Steals/game- Murray 88 4 2.35 3PFG made- Morris 94 3 57 3FG/game- Morris 124 5 2.28	_			Stat	
Assists-Murray 107 7 106 Assists/game - Murray 142 8 4.1 FG Made- Morris 113 9 148 FG%- Morris 131 9 46.8 Final pts- Morris 124 9 402 FT%- Murray 73 6 83.0 Minutes- Murray 101 3 868:00 Pts/game- Morris 152 12 16.1 Steals- Murray 52 3 61 Steals/game- Murray 88 4 2.35 3PFG made- Morris 94 3 57 3FG/game- Morris 124 5 2.28					
Assists/game - Murray 142 8 4.1 FG Made- Morris 113 9 148 FG%- Morris 131 9 46.8 Final pts- Morris 124 9 402 FT%- Murray 73 6 83.0 Minutes- Murray 101 3 868:00 Pts/game- Morris 152 12 16.1 Steals- Murray 52 3 61 Steals/game- Murray 88 4 2.35 3PFG made- Morris 94 3 57 3FG/game- Morris 124 5 2.28					
FG Made- Morris 113 9 148 FG%- Morris 131 9 46.8 Final pts- Morris 124 9 402 FT%- Murray 73 6 83.0 Minutes- Murray 101 3 868:00 Pts/game- Morris 152 12 16.1 Steals- Murray 52 3 61 Steals/game- Murray 88 4 2.35 3PFG made- Morris 94 3 57 3FG/game- Morris 124 5 2.28					
FG%- Morris 131 9 46.8 Final pts- Morris 124 9 402 FT%- Murray 73 6 83.0 Minutes- Murray 101 3 868:00 Pts/game- Morris 152 12 16.1 Steals- Murray 52 3 61 Steals/game- Murray 88 4 2.35 3PFG made- Morris 94 3 57 3FG/game- Morris 124 5 2.28		-			
Final pts- Morris 124 9 402 FT%- Murray 73 6 83.0 Minutes- Murray 101 3 868:00 Pts/game- Morris 152 12 16.1 Steals- Murray 52 3 61 Steals/game- Murray 88 4 2.35 3PFG made- Morris 94 3 57 3FG/game- Morris 124 5 2.28					
FT%- Murray 73 6 83.0 Minutes- Murray 101 3 868:00 Pts/game- Morris 152 12 16.1 Steals- Murray 52 3 61 Steals/game- Murray 88 4 2.35 3PFG made- Morris 94 3 57 3FG/game- Morris 124 5 2.28	-				
Minutes- Murray 101 3 868:00 Pts/game- Morris 152 12 16.1 Steals- Murray 52 3 61 Steals/game- Murray 88 4 2.35 3PFG made- Morris 94 3 57 3FG/game- Morris 124 5 2.28	-				
Pts/game- Morris 152 12 16.1 Steals- Murray 52 3 61 Steals/game- Murray 88 4 2.35 3PFG made- Morris 94 3 57 3FG/game- Morris 124 5 2.28					
Steals- Murray 52 3 61 Steals/game- Murray 88 4 2.35 3PFG made- Morris 94 3 57 3FG/game- Morris 124 5 2.28					
Steals/game- Murray 88 4 2.35 3PFG made- Morris 94 3 57 3FG/game- Morris 124 5 2.28					
3PFG made- Morris 94 3 57 3FG/game- Morris 124 5 2.28					
3FG/game- Morris 124 5 2.28					
31 U/0- MIUITIS 3 Z 40./					
	21 G/0- IVIUITIS	J		40.7	

STAT SUPERLATIVES

Here are some UK career statistical superlatives among current players:

Most Games Played:

119 Alyssa Rice

Most Games Started:

91 by Maci Morris

Consecutive Games Started:

49 by Alyssa Rice

Games with Double-Figure Scoring:

	<u>2017-18</u>	Career
Maci Morris	22	60
Taylor Murray	15	42
Jaida Roper	6	6
Tatyana Wyatt	6	6
Makenzie Cann	8	14
Alyssa Rice	8	11
Jessica Hardin	0	1
Dorie Harrison	5	5
Amanda Paschal	4	4
KeKe McKinney	3	3

Current Streak of Consecutive Games with Double-Figure Scoring:

7 by Maci Morris

Games with Double-Figure Rebounding:

	_	2017-18	Career
Makenzie Cann		3	3
Alyssa Rice		3	3
Taylor Murray		1	3
Maci Morris		1	1
Tatyana Wyatt		1	1
KeKe McKinney		1	1

Consecutive Games with Double-Figure Rebounding:

n/a

Games with a Double-Double: 2017 10 Caraar

	2017-18	Career
Makenzie Cann	2	2
Alyssa Rice	2	2
Taylor Murray	2	4
Maci Morris	1	1
Tatyana Wyatt	1	1

Consecutive Games with Double-Double: n/a

40-point games: n/a	2017-18	Career
30-point games: n/a	2017-18	Career
20-point games: Maci Morris	<u>2017-18</u> 7	Career 8
Taylor Murray	4	7
Makenzie Cann	0	1
Tatyana Wyatt	1	1

Consecutive 20-point games:

2 by Maci Morris

Consecutive Games with a 3-pointer:

- 7 by Maci Morris
- 3 by Makenzie Cann
- 2 by Taylor Murray
- 1 by KeKe McKinney, Jaida Roper

Consecutive Games with at least one steal:

15 by Taylor Murray

Timperman for 26th all time.

IF ANYONE CAN - MAKENZIE CANN - CAN

Last year, due to Kentucky's lack of depth in the post, Makenzie Cann had to play in more of a four position in the post when on the floor. And although she excelled by having a great season, she is much more comfortable this season having more flexibility to play around the perimeter.

Cann, who has started every game this season, was huge for the Wildcats in the early going. She is averaging 6.2 points per game and 3.4 rebounds per game while sitting second with 39 made 3s. Cann has two double-doubles this season with 15 points and 10 rebounds each against Washington State and Morehead State.

ROPER FITTING RIGHT IN FROM THE START

Watch the Kentucky women's basketball team huddle together right before time expires on the 60-minute pregame clock and you will see guard Jaida Roper in the middle of the huddle getting her teammates pumped up for the game. That is just how the fiery guard operates, never shy and always looking to encourage her teammates. That mentality has spilled over to her on-court development.

The native of Memphis, Tenn., played in 32 games last season with two starts. She started her sophomore season strong by scoring a career-high nine points with three assists vs. Sacramento State. Roper was 3-for-6 form the field, 1-for-2 from 3 and 2-for-2 from the free-throw line. She followed by breaking that career high with 10 points and two assists against GWU in 25 minutes. Roper recorded her third straight career game at Montana with 14 points, five rebounds and three assists, making several key shots late in the shot clock.

Roper is currently averaging 5.9 points per game while sitting second on the team with 55 assists. Roper had five assists and five rebounds against Marshall before 12 points and one assist against Baylor. She had an impressive line vs. Tennessee Tech with seven points, six assists and four rebounds before 10 points and six assists against Evansville. Roper did not play at Miami (coach's decision) but started her first game of the season against Louisville. She missed the LSU game in concussion protocol but returned vs. Missouri.

HARRISON. MCKINNEY SHINNING IN SEC PLAY

It has been a great few weeks for freshman posts Dorie Harrison and KeKe McKinney, who has been huge in Kentucky's success the past few weeks.

Harrison has scored in double figures in four SEC games this season and had a stretch in late January where she improved her career high point total in all three games. Against South Carolina, Harrison had 11 points with seven rebounds before 15 points and five rebounds against Alabama. The native of Nashville, Tenn., topped those with 16 points and four rebounds against Arkansas. Harrison had 12 points and four rebounds against Missouri, going 6-of-7 from the field. Harrison had eight points and nine rebounds against Miss. State.

McKinney has also performed well lately with two career-high performances recently scoring 12 points each against South Carolina and Alabama. Although she didn't score in double figures against Arkansas, she had a career-high 12 rebounds. McKinney has started the last seven games and has played 26 or more minutes in each of the last eight games. Against Auburn, McKinney tied her career high with 35 minutes played and scored nine points with seven rebounds. She scored 10 points vs. LSU.

ANYAGALIGBO TO MISS 2017-18 DUE TO INJURY

Junior Ogechi Anyagaligbo will miss the 2017-18 season due to sustaining a torn ACL in Kentucky's exhibition game vs. Southern Indiana. Anyagaligbo, who missed the 2016-17 season due to NCAA Transfer rules, was expected to add depth in the post this season. She transfer to UK in the summer of 2016 after being named the America East Conference Rookie of the Year following her freshman season at Stony Brook. Anyagaligbo had successful surgery to repair her torn ACL on, Nov. 22.

MURRAY NAMED PRESEASON ALL-SEC 2ND TEAM

Junior guard Taylor Murray was tabbed to the Preseason All-Southeastern Conference Second Team by league coaches. Murray earned the honor due to her impressive sophomore season where she started all 30 games she played and averaged 12.2 points per game while leading the Wildcats with 3.9 assists per game. She has lived up the expectations, averaging 12.1 points per game this season while leading UK in assists and steals and sitting second with 4.3 rebounds per game.

RICE ON NCAA D1 WBB COMPETITION COMMITTEE

Alyssa Rice has been appointed to represent the Southeastern Conference on the NCAA Division I Women's Basketball Competition Committee. Her term begins immediately and continues through June 30, 2018. The NCAA Division I Women's Basketball Oversight Competition Committee is comprised of 12 members and is responsible for reviewing specific areas, and as appropriate, develop and recommend strategic principles in order to maintain the women's college basketball game true to its original rules, playable, watchable, popular and relevant. The committee reviews the areas of student-athlete health and safety, sportsmanship, integrity, game operations, game presentation, technology, and statistical trends.

RICE NAMED CHAIR OF SEC LEADERSHIP COUNCIL

Alyssa Rice has been named by her peers in the league as the chair of the 2017-18 Southeastern Conference Women's Basketball Leadership Council. The SEC Basketball Leadership Council met in September in Birmingham with each men's and women's basketball program sending one representative. Rice was selected by the women's council as the chair and represented the SEC as an SEC autonomy representative during the NCAA Convention in January. She will also attend a portion of the SEC Spring Meetings in May, and potentially the SEC Athletics Directors meeting in March. In 2016, the SEC introduced new Student-Athlete Leadership Councils in the sports of football and men's and women's basketball in which, in addition to the conference's longstanding Student-Athlete Advisory Council (SAAC), provide student-athletes with additional opportunities to engage with campus leaders and conference office staff.

RICE ON LISA LESLIE AWARD WATCH LIST

The Naismith Memorial Basketball Hall of Fame and the Women's Basketball Coaches Association announced Alyssa Rice as one of 20 watch list candidates for the 2018 Lisa Leslie Award. Named after the three-time All-American and 1994 National Player of the Year, the annual award in its inaugural year recognizes the top centers in women's NCAA Division I college basketball.

NEWCOMERS TO ADD DEPTH IN 2017-18

Through its success in 2016-17 the Wildcats battled depth only regularly playing seven players. That appears to be fixed heading into 2017-18 as the Wildcats' roster is 13 deep and Coach Mitchell believes he will have all the depth he needs to be successful. Part of that fix is the emergence of five newcomers

Kentucky's five newcomers are getting some quality time on the floor early this season. The five have combined to play 1,701 minutes so far this season with Harrison, McKinney and Wyatt all earning starts. All five newcomers played and scored in UK's season opener.

UK added junior college transfer Amanda Paschal, who won a national championship at Gulf Coast State College her freshman season before sitting out last year due to injury. Kentucky also adds four true freshmen who were stars in high school in Dorie Harrison (6-2, F/C, Nashville, Tenn.), KeKe McKinney (6-1, G/F, Knoxville, Tenn.), Kameron Roach (5-6, G, Hopkins, S.C.) and Tatyana Wyatt (6-3, F, Columbus, Ga.). Mitchell describes all five as extremely athletic with a strong work ethic and all four are expected to see minutes this season.

CATS HIT CENTURY MARK TWICE IN 2017-18

Kentucky's best offensive showings have come against Sacramento State and Evansville. The Wildcats scored a season-best 101 points against Sacramento State, including a then-program record 31 first-quarter points. That record was broken against Evansville as UK scored 35 first-quarter points. The 35 points vs. UE is the most points scored in a quarter for UK since going to the four-quarter format in 2015-16.

The Wildcats' scored 100 or more points in two of its first nine games, marking the first time UK has done that to start a season since 2013-14. This was only the second time under Matthew Mitchell that UK has scored 100+ twice in its first nine games. Kentucky has scored 100+ under Mitchell 18 times and sit 18-0 in those games.

MITCHELL MOVES INTO ELITE SEC COMPANY

Kentucky's dominating 89-57 victory over Ole Miss on Jan. 26, 2017 was an historic one for Kentucky head coach Matthew Mitchell. The win was his 97th all-time in SEC play as a head coach, which ranked him 10th all-time on the SEC's career wins list. UK's win at Arkansas on Feb. 16 was Mitchell's 100th career SEC win.

Since arriving in Lexington in 2007, Mitchell has led Kentucky to unprecedented success. On top of leading UK to its first SEC Regular Season Championship in 30 years in 2012, Mitchell has four SEC Tournament title game appearances, nine top-four finishes in the league and has coached 18 all-conference performances, including four SEC Player of the Year honors.

Mitchell won his 250th game at Kentucky against Florida on Jan. 11, 2018. Including the storied history of the UK MBB program, he is the fifth Kentucky Basketball head coach to win 250 games with the Wildcats joining Adolph Rupp, Joe B Hall, Tubby Smith and John Calipari.

SHOOTING WORK CONTINUES TO PAY OFF

After the 2014-15 season, Coach Mitchell put a point of emphasis on Kentucky becoming a better shooting team, asking his Wildcats to increase their field goal percentage from that season - which was 38% - to 42-45%.

The 2015-16 team responded by putting in a ton of offseason work and working hard on their shooting during preseason practice. It worked as the Wildcats shot 45.5% from the field that season, which was the highest field-goal percentage for

a UK team since 1989-90, while its 35.6% from 3 was the highest since 2002-03. Overall, UK ranked top-10 in single-season UK history in points, scoring margin and field goals made, while its 154 3-pointers made and 475 assists just missed the top 10 by two 3-pointers and five assists.

The Wildcats strong shooting continued last season as UK hit 42.7% from the field, which was the third highest field-goal percentage since 2005-06. UK hit 169 3s last year, which was the sixth most in a single season in program history.

AKHATOR, EPPS SELECTED IN WNBA DRAFT

Evelyn Akhator and Makayla Epps began their professional careers in the Women's National Basketball Association as both were selected in the 2017 WNBA Draft. Akhator was selected third overall by the Dallas Wings, becoming the highest draft pick in school history. Akhator is the third player in program history to be a first-round selection and the first since A'dia Mathies in 2013. Epps became the fifth Matthew Mitchell coached player to be selected, going 33rd overall to the Chicago Sky.

Akhator and Epps are the first Kentucky players selected in the WNBA Draft since DeNesha Stallworth was taken 25th overall in the 2014 draft. In his 10-year tenure with the Wildcats, Matthew Mitchell has had five players selected in the WNBA Draft. Victoria Dunlap was the second-ever UK player selected back in 2011, while Mathies was previously the highest pick in school history going 10th in 2013.

MITCHELL INKS 2 HIGH SCHOOL STARS TO NLIS

Matthew Mitchell continues to sign some of the best high school basketball players in the country to play at Kentucky as he inked high school stars Blair Green (Harlan, Ky.) and Rhyne Howard (Cleveland, Tenn.) to National Letters of Intent on Nov. 8.

Green is a four-start prospect by ESPN.com which ranks her as the ninth best wing in the 2018 class. Green had a great junior season for Harlan County High School averaging 23.1 points per game, 7.2 rebounds per game and hit 53.8% from the field, including 43.8% from 3.

All-Star Girl's Report ranks Howard as the eighth best player overall in the 2018 class while ESPN tabbed her the 10th best guard in the class. Howard averaged 19.6 points per game, 7.2 rebounds per game, 4.6 steals per game, 3.8 assists per game and 1.2 blocks per game as a junior at Bradley Central High School. She scored 647 points last year for the Bears, hitting 55 percent from the field, 40 percent from 3 and 74 percent from the free throw line.

HOWARD, GREEN ON NAISMITH HS WATCH LIST

Kentucky WBB signees Rhyne Howard (Cleveland, Tenn.) and Blair Green (Harlan, Ky.) have been named to the 2017 Naismith Girls' High School Watch List, which annually names the top player in high school basketball. Howard and Green are two of 50 players nationally to make the list. Howard was named to the mid-season top 25 in early January while both have been tabbed nominees for the 2018 McDonald's All-American Game.

THE MAGIC "80"

The Wildcats hold a remarkable 341-23 (.936) record since 1974 when scoring 80 points or more. The last loss came at South Carolin on Feb. 26, 2017 when the Cats fell 95-87 in the regular-season finale. UK is 95-5 (.950) under Mitchell when scoring 80 points or more, including a 3-0 mark this season.

CATS IN RECORD BOOK ...

Career 3PFG Made

- 1. Sara Potts, 271
- 2. Jennifer O'Neill, 197
- 3. A'dia Mathies, 177
- 4. Keyla Snowden, 176
- 5. Stacey Reed, 175
- 6. Jenny Pfeiffer, 162
 7. MACI MORRIS, 159
- 7. WIACI WORKIS, 1
- 8. Tiffany Wait, 115
- 9. Sam Mahoney, 113
- 10. Bria Goss, 112

Career Blocks

- 1. Sarah Elliott, 195
- 2. Victoria Dunlap, 178
- 3. Valerie Still, 156
- 4. Azia Bishop, 152
- 5. J. Humphrey, 107
- 6. Leslie Nichols, 102
- 7. Samarie Walker, 96
- 8. Laura Meadows, 95
- 9. ALYSSA RICE/Rita Adams/Shantia Owen, 81

1,000 Point Club

- 1. Valerie Still, 2,763
- 2. A'dia Mathies, 2,014
- 3. Victoria Dunlap, 1,846
- 4. Leslie Nichols, 1,797
- 5. Makayla Epps, 1,790
- 6. Samantha Mahoney, 1,601
- 7. Pam Browning, 1,598
- 8. Sara Potts, 1,563
- 9. Sarah Elliott, 1,502
- 10. Elisabeth Lukschu, 1,488
- 11. Selia "SeSe" Helm, 1,487
- 12. Stacey Reed, 1,482
- 13. Jennifer O'Neill, 1,449
- 14. Tiffany Wait, 1,445
- 15. Jodie Whitaker, 1,433
- 16. Kristi Cushenberry, 1,358
- 17. Belitta Croley, 1,339
- 18. Bria Goss, 1,318
- 19. Stacy McIntyre, 1,215
- 20. Maria Donhoff, 1,187
- 21. LaTonya McDole, 1,180
- 22. La Wiss 1 170
- 22. Lea Wise, 1,179
- 23. Patty Jo Hedges, 1,176
- 24. Jocelyn Mills, 1,170
- 25. Karen Mosley, 1,135
- 26. Janet Timperman, 1,080
- 27. MACI MORRIS, 1,074
- 28. Tedra Eberhart, 1,071
- 29. Kim Denkins, 1,057
- 30. Debbie Miller, 1,031
- 31. Laura Meadows, 1,024 Janee Thompson, 1,024
- 33. Sandy Harding, 1,023
- --- TAYLOR MURRAY, 906

UK IN OVERTIME

UK is 29-26 all-time in overtime games, including a 10-3 mark under Matthew Mitchell, who is 12-5 in his 11-year career as a head coach in extra minutes.

KENTUCKY ALL-TIME

Kentucky is 795-529 (.600) in its 43rd year of varsity women's basketball, including 253-114 (.689) in 11 seasons under Matthew Mitchell. Win No. 750 came against Auburn on Jan. 17, 2016 in Memorial.

MITCHELL TURNS PROGRAM AROUND

In 2009-10, Coach Mitchell implemented the "40 minutes of dread" style of play. Although UK doesn't play that style as much anymore, it started Kentucky on an impressive run of success.

- Recorded an impressive 220-81 overall record, including a 135-22 mark at home.
- Won 20-plus games every year, averaging 26.5 wins over the last seven years.
- Advanced to a school-record eight straight NCAA Tournaments, including three Elite Eight trips during that span with 15 NCAA Tournament wins.
- Nine top-four SEC finishes, including winning the SEC regular season title in 2012, its first in 30 years.
- Advanced to the SEC Tournament championship game four times
- Four SEC Player of the Year Award Winners
- Two SEC Freshman of the Year Winners

20+ WIN SEASONS UNDER MITCHELL

The Wildcats have won 20 or more games 18 times in 43 years of varsity basketball, including a school-record eight in a row. It's important to note that UK had just 10 20-win seasons in its first 33 years of varsity women's basketball, but has eight in 10 seasons of the Matthew Mitchell era.

THE KENTUCKY WBB COACHING STAFF HAS ...

Combined the Kentucky women's basketball coaching staff has compiled over 80 years of experience at the Division I level, including coaching or playing in a combined 38 NCAA Tournaments with eight Final Fours, four national championships and a WNBA Championship. Elzy and Butts are in their second stint in Lexington after serving on Mitchell's staffs before. Butts was an associate head coach on Mitchell's first staff at Kentucky before Elzy joined the staff for four successful seasons. Dunn, who is a Women's Basketball Hall of Famer, has over 40 years of coaching experience, including three decades in the collegiate ranks.

RECAPPING THE 2016-17 SEASON

Kentucky is coming off a 22-11 record last season that saw the Wildcats make a school-record eighth straight appearance in the NCAA Tournament. The Wildcats also hosted the first and second rounds of the event for the fourth straight season. UK finished No. 18 in The Associated Press Top 25 and No. 25 in the USA Today/Coaches Top 25. It was the eighth straight season the Wildcats have finished inside the top 25 of both national listings. Mitchell's 2016-17 squad, which finished with the No. 14 overall RPI in the final NCAA RPI report, played the second-toughest schedule in the nation in 2016-17 with 25 of its 33 games being played against teams that finished in the top 100 of the NCAA RPI report. The Wildcats played 13 games against top-25 RPI teams with four wins, while it had six wins against RPI top 50 teams.

CATS TABBED TO WBCA ACADEMIC TOP 25

UK ended the 2016-17 season with a 3.492 team grade point average, which ranked 24th nationally in the Women's Basketball Coaches Association's Academic Top 25 Team Honor Roll. Kentucky is the only Southeastern Conference team to make the WBCA Academic Top 25 and one of only three teams to claim the honor while also sitting top 20 in the final Association Press Top 25.

Matthew Mitchell has put an emphasis on academics since arriving on campus as the Wildcats have had a 3.0 team GPA or better each of the last nine semesters. Last fall, the Wildcats posted a 3.517 team GPA, which was the highest GPA for a semester in the Mitchell era. UK followed that with a 3.464 team GPA in the spring with four players earning 4.0s. UK earned a 3.3 team GPA in the fall of 2017. Under Mitchell, 34 Wildcats have been tabbed to the SEC Academic Honor Roll and 100 percent of Mitchell's players have received their degrees.

SIX CATS PLAYING OVERSEAS

Kentucky women's basketball currently has six alumnae who signed professional contracts to play overseas for the 2017-18 season.

- Azia Bishop is playing for Feko Ilgaz in Turkey.
- Bria Goss is playing for Maccabi Raanana in Israel
- DeNesha Stallworth and Jennifer O'Neill are playing Artego Bydg. in Poland.
- Janee Thompson is playing for Mark in Sweden.
- Evelyn Akhator is playing for Dynamo NR in Russia.
- Makayla Epps is playing for Hoops Club in Lebanon.

A WINNING INSTITUTION

Both the Kentucky men's and women's basketball team have been national contenders the past few years with great success on the court. UK has tallied a 576-137 combined record between its two programs since 2009-10. That record includes a 273-27 mark in Lexington. UK was one of three schools to have both men's and women's programs as a top four seed in the 2016 NCAA Tournament.

Both the UK men's and women's basketball teams have posted an eighth straight 20-win season in 2016-17. Kentucky is one of just three institutions (Duke and BYU) in the NCAA that have seen both their men's and women's basketball programs tally 20 or more wins in the last eight straight seasons.

MATTHEW AND JENNA MITCHELL DONATE \$1 MILLION TO UK ATHLETICS

In June of 2014, Coach Matthew Mitchell and his wife, Jenna, pledged \$1 million over the next 10 years to the University of Kentucky Athletics Department. The donation will provide UK Athletics \$100,000 per year over the next 10 years to be used for a variety of capital projects, including updates and renovations for football. The donation is the largest ever given by a UK athletics employee to the athletics department.

Matthew and Jenna have been very active in the Lexington community since arriving in Lexington. In October 2016, Matthew and Jenna were presented the Community Service Award by the Urban League of Lexington.

RUPP ARENA CHOSEN FOR 3 STRAIGHT NCAA REGIONAL TOURNAMENTS

For the first time since the women's basketball Final Four in 1986, Rupp Arena and the University

of Kentucky hosted the NCAA regional tournament in 2016 and 2017 and will again 2018 for women's basketball. In 2018, Lexington will again play host at Rupp Arena, joined by Albany, N.Y. (Times Union Center), Kansas City, Mo. (Sprint Center) and Spokane, Wash. (Spokane Veterans Memorial Arena), with regional play taking place March 23-26.

WHEN WAS THE LAST TIME ...

SCORING

A player scored 40+ points: 42, Makayla Epps vs. Miss. State, 1-12-15 A player scored 30+ points: 30, Makayla Epps vs. Belmont, 3-17-17 A player scored 25+ points: 30, Makayla Epps vs. Belmont, 3-17-17 A player scored 20+ points: 21 by Maci Morris at Miss. State, 2-11-18 Player came off the bench to score 20 or more points: 20, Tatyana Wyatt vs. Evansville, 12-5-17

Two players score 20 or more points in a game: 22 by Maci Morris/ 23 Taylor Murray, at Missouri, 2-8-18

Three players had 20 or more points in a game: vs. Morehead St., 11-18-15 (28, Alexis Jennings; 22, Janee Thompson; 21 Makayla Epps)

Two players score 30 points or more in a game: n/a

A player record five or more consecutive 20-plus point games: 7 by Kim Denkins (27 vs. Indiana, 12-8-95; 22 vs. Florida, 12-16-95; 20 vs. Syracuse, 12-21-95; 24 vs. Miami (OH), 12-32-95; 21 vs. Duke, 12-29-95; 31 vs. N.C. State, 12-30-95; 20 vs. Ole Miss, 1-3-96)

A player record four or more consecutive 20-plus point games: 4 by Makayla Epps (20 vs. Ole Miss, 1-26-17; 20 at Missouri, 1-30-17; 23 vs. South Carolina, 2-2-17; 23 vs. Vandy, 2-5-17)

A player record three or more consecutive 20-plus point games: 3 by Makayla Epps (31 vs. South Carolina, 3/4/17; 30 vs. Belmont, 3-17-17; 21 vs. Ohio State, 3-19-17)

A player record back-to-back 20-plus point games: 2 by Maci Morris (22 at Missouri, 2-8-18; 21 at Miss. State, 2-11-18)

A player record back-to-back 30-plus point games: Makayla Epps 31 vs. S. Carolina, 3-4-17; 30 vs. Belmont, 3-17-17

A player score 15 or more points in the 1st half: 18, Maci Morris vs. Evansville, 12-5-17

A player score 15 or more points in the 2nd half and OT: 17, Maci Morris at Miss. State, 2-11-18

A player score 20+ points in the 1st half: 20, Taylor Murray vs. Sacramento State, 11-10-17

A player score 20+ points in the 2nd half and OT: 22, Evelyn Akhator vs. Miss. State, 2-23-17

A player hit a last-second shot to win the game: Makayla Epps vs. Mississippi State, 2-23-17 (hit the game-winning basket with 8.7 remaining in the contest to put Kentucky up 77-75 in OT)

A freshman score 25 points or more: 27, Alexis Jennings vs. Tennessee State, 12-28-14

All five starters in double figures: vs. Oklahoma, 3-21-16 No player scored in double figures: vs. LSU, 1-16-03

DOUBLE-DOUBLES

A player record a double-double: Taylor Murray (20pts/10asts), vs. Alabama, 1-25-18

10-20 Game: Evelyn Akhator (14pts/23rebs), vs. Ohio State, 3-19-17 **20-20 Game:** Valerie Still (42 pts/20 rbs) vs. Charleston, 12-19-82

20-10 Game: Taylor Murray (20pts/10asts), vs. Alabama, 1-25-18 **30-10 Game:** Victoria Dunlap (33 pts/18 rbs) vs. Butler, 11-15-09

More than one player with a double-double in the same game: Evelyn Akhator (20 pts/11 rbs) and Taylor Murray (11 pts/13 rbs) at LSU, 1-19-17

Three players with a double-double in the same game: Alexis
Jennings (28pts/13rebs), Evelyn Akhator (12pts, 16rebs),
Makayla Epps (21pts, 11rebs,12asts) vs. Morehead State, 11-18-15

A player record back-to-back double-doubles: Makenzie Cann (2) (15pts/10rebs) at Wash. State, 11-19-17; (15pts/10rebs) vs. Morehaed State, 11-22-17

More than one player record back-to-back double-doubles: Victoria Dunlap (11 pts/12 rbs) and Eleia Roddy (13 pts/10 rbs) vs. NCAT, 1-1-09; Victoria Dunlap (20 pts/15 rbs) and Eleia Roddy (11 pts/10 rbs) vs. Miami (Ohio), 1-3-09

Double-Double in Points and Rebs: Alyssa Rice (11pts/12rebs), at Miami (Fla.), 12-10-17

Double-Double in Points and Assists: Taylor Muray (20 pts/10 ast) vs. Alabama, 1-25-18

Double-Double in Points and Blocks: n/a

Double-Double in Points and Steals: Leslie Nichols (18 pts/11 steals) vs. Louisville, 2-14-86

A player record four or more consecutive double-doubles: 5 by Evelyn Akhator (10pts/14rebs) vs. Washington, 3-25-16, (18pts/10rebs) vs. Miami, 11-11-16, (28pts/13rebs) vs. Albany, 11-12-16, (17pts/11rebs) vs. New Hampshire, 11-17-16, (12pts/14rebs) at Colorado, 11-19-16

A player record five or more consecutive double-doubles: 5 by Evelyn Akhator (10pts/14rebs) vs. Washington, 3-25-16, (18pts/10rebs) vs. Miami, 11-11-16, (28pts/13rebs) vs. Albany, 11-12-16, (17pts/11rebs) vs. New Hampshire, 11-17-16, (12pts/14rebs) at Colorado, 11-19-16

A player record a triple-double in a game: (2nd in school history)
Makayla Epps, vs. Morehead State, (21pts, 12ast, 11 rebs) 11-18-15

A player record a perfect game (at least five FGs made): Makayla Epps vs. Middle Tennessee, 12-12-14 (6-of-6 FGs)

5 or more players score in double figures: 5 at Arkansas (1-29-18) - Harrison (16), Cann (12), Murray (12), Morris (11), Paschal (10)

6 or more players score in double figures: 6 vs. New Hampshire (11-17-16) - Makenzie Cann (20), Eveyln Akhator (17), Makayla Epps (14), Jessica Hardin (11), Alyssa Rice (10), Maci Morris (10)

7 or more players score in double figures: 8 vs. Lipscomb (11-21-13) - Stallworth (14), Walker (10), Thompson (16), Goss (18), Evans (12), O'Neill (11), Pinkett (15), Harper (12)

FIELD GOALS

Made 12 FG in a game: 12, Makayla Epps vs. S. Carolina, 3-4-17
Made 13 FG in a game: 13, Makayla Epps vs. Washington, 3-25-16
Made 14 FG in a game: 18, Makayla Epps vs. Mississippi State, 1-12-15
Made 15 FG in a game: 18, Makayla Epps vs. Mississippi State, 1-12-15
Made 16 FG in a game: 18, Makayla Epps vs. Mississippi State, 1-12-15
Made 17 FG in a game: 18, Makayla Epps vs. Mississippi State, 1-12-15
Made 18 FG in a game: 18, Makayla Epps vs. Mississippi State, 1-12-15

FIELD GOALS ATTEMPTED

Attempted 29 FG in a game: 30, Makayla Epps vs. Miss. State, 1-12-15 Attempted 28 FG in a game: 30, Makayla Epps vs. Miss. State, 1-12-15 Attempted 26 FG in a game: 26, Maci Morris vs. Cal, 12-21-17 Attempted 25 FG in a game: 26, Maci Morris vs. Cal, 12-21-17 Attempted 24 FG in a game: 26, Maci Morris vs. Cal, 12-21-17 Attempted 23 FG in a game: 26, Maci Morris vs. Cal, 12-21-17 Attempted 22 FG in a game: 26, Maci Morris vs. Cal, 12-21-17 Attempted 21 FG in a game: 26, Maci Morris vs. Cal, 12-21-17 Attempted 20 FG in a game: 26, Maci Morris vs. Cal, 12-21-17

THREE-POINTERS

A player with 5 in a game: 5, Maci Morris vs. Auburn, 2-1-18 A player with 6 in a game: 6, Makenzie Cann, vs. New Hamp., 11-17-16 A player with 7 in a game: *7, Sara Potts vs. Chattanooga, 3-20-05 (7-14) Attempted 10 or more in a game: 10, Jennifer O'Neill vs. Vandy, 3-5-15

FREE THROWS

Made 10 FT in a game: 10, Taylor Murray at Missouri, 1-30-16
Made 11 FT in a game: 12, Makayla Epps at Ole Miss, 01-21-16
Made 12 FT or more in a game: 12, Makayla Epps at Ole Miss, 01-21-16
Attempted 10 FT in a game: 10, Makayla Epps vs. Vandy, 2-5-17
Attempted 11 FT in a game: 12, Evelyn Akhator, vs. Wash. St., 12-21-16
Attempted 12 FT in a game: 12, Evelyn Akhator, vs. Wash. St., 12-21-16
Attempted 15 or more FTs in a game: 15, Makayla Epps vs. Miami,
11-11-16

Hit 100% (10 or more attempts): Taylor Murray, 01-30-17 (10-10)

WHEN WAS THE LAST TIME ...

REBOUNDS

A player with 10+ rebounds: 12, KeKe McKinney at Arkansas, 1-29-18
A player with 11+ rebounds: 12, KeKe McKinney at Arkansas, 1-29-18
A player with 12+ rebounds: 12, KeKe McKinney at Arkansas, 1-29-18
A player with 13+ rebounds: 23, Evelyn Akhator vs. Ohio St., 3-19-17
A player with 15+ rebounds: 23, Evelyn Akhator vs. Ohio St., 3-19-17
A player with 16+ rebounds: 23, Evelyn Akhator vs. Ohio St., 3-19-17
A player with 17+ rebounds: 23, Evelyn Akhator vs. Ohio St., 3-19-17
A player with 18+ rebounds: 23, Evelyn Akhator vs. Ohio St., 3-19-17
A player with 18+ rebounds: 23, Evelyn Akhator vs. Ohio St., 3-19-17
A player with 19+ rebounds: 23, Evelyn Akhator vs. Ohio St., 3-19-17
A player with 20+ rebounds: 23, Evelyn Akhator vs. Ohio St., 3-19-17
A player with 21+ rebounds: 23, Evelyn Akhator vs. Ohio St., 3-19-17
A player with 25+ rebounds: *27, Valerie Still vs. National College, 2-9-82
A player with back-to-back games with 15+ rebounds: Evelyn Akhator
15 rebs at Alabama (1-12-17); 16 rebs vs. Georgia (1-15-17)

10+ Rebs in three consecutive games: 3, Evelyn Akhator (3-4-17 to 3-1917)

10+ Rebs in four consecutive games: 5, Evelyn Akhator (3-25-16 - 11-19-16)

10+ Rebs in five consecutive games: 5, Evelyn Akhator (3-25-16 - 11-19-16)

10+ Rebs in six consecutive games: 7, Eleia Roddy (2008)
Two players grab 10+ rebounds in a game: 11, Akhator; 13, Murray at LSU, 1-19-17

Three players grab 10+ rebounds in a game: 16, Akhator; 13, Jennings; 11, Epps vs. Morehead State, 11-18-15

ASSISTS

A player with 8 or more assists in a game: 10, Taylor Murray vs. Alabama, 1-25-18

A player with 9 or more assists in a game: 10, Taylor Murray vs. Alabama, 1-25-18

A player with 10 or more assists in a game: 10, Taylor Murray vs. Alabama, 1-25-18

A player with 11 or more assists in a game: 11, Taylor Murray vs. Florida, 2-19-17

A player with 12 or more assists in a game: 12, Makayla Epps vs. Morehead State, 11-18-15

BLOCKS

A player with 5 or more blocks in a game: 5, Dorie Harrison vs. Evansville, 12-5-17

A player with 6 or more blocks in a game: 6, Alexis Jennings vs. Oklahoma, 3-21-16

A player with 7 or more blocks in a game: *7, DeNesha Stallworth vs. Texas A&M, 2-18-13

STEALS

A player with 5 steals in a game: 5, Taylor Murray vs. Auburn, 2-1-18
A player with 6 steals in a game: 7, Taylor Murray at Vandy, 1-15-18
A player with 7 steals in a game: 7, Taylor Murray at Vandy, 1-15-18
A player with 8 steals in a game: 9, A'dia Mathies vs. Neb.-Omaha, 11-23-11
A player with 9 steals in a game: 9, A'dia Mathies vs. Neb.-Omaha, 11-23-11
A player with 10 steals in a game: 10, Erica Jackson vs. EKU, 2-16-99
A player with 11 or more steals in a game: *11, Leslie Nichols vs. Louisville, 2-14-86

MINUTES

Played every minute of a game: 40 Taylor Murray vs. LSU, 2-4-18
Played over 40 minutes: 44, Makayla Epps/Evelyn Akhator vs. Miss.
State, 2-23-17

Played over 45 minutes: 45, Makayla Epps & Makenzie Cann at Louisville, 12-4-16

FOULS

Four or more UK players foul out in a game: Jennifer Humphrey, Sarah Elliott, Chanté Bowman, Brittany Edelen vs. Louisville, 12-3-06

THE LAST TIME KENTUCKY...

Won a game by 20 or more pts: +25 (79-54) vs. Alabama, 1-25-18
Won an SEC game by 20 or more pts: +25 (79-54) vs. Alabama, 1-25-18
Won a game by 30 or more pts: +38 (100-62) vs. Evansville, 12-5-17
Won an SEC game by 30 or more pts: +32 (89-57) vs. Ole Miss, 1-26-17
Won a game by 40 or more pts: +49 (92-53) vs. UNH, 11-17-16
Won an SEC game by 40 or more points: +44 (97-53) vs. Auburn, 1-20-13
Won a game by 50 or more pts: +54 (85-31) vs. UNC Asheville, 3-19-16
Won an SEC game by 50 or more pts: *+53 (100-47) vs. Miss. State,
1-17-13

Won a game by 60 or more pts: +68 (92-24) vs. Jackson St., 11-29-15 Won a game by 70 or more pts: +75 (100-25) vs. Jacksonville St., 11-15-11

Scored 100 pts or more in a game: 100 vs. Evansville, 12-5-17
Scored 100 pts or more in an SEC game: 108 vs. Ole Miss, 2-13-14
Scored 90 points or more in a game: 100 vs. Evansville, 12-5-17
Scored 90 points or more in three straight games: 96 vs. Wagner, 11-10-13; 103 vs. Georgia Southern, 11-13-13; 96 vs. Central Michigan, 11-17-13

Scored 90 points or more in four straight games: 4 - 96 vs. Wagner, 11-10-13; 103 vs. Georgia Southern, 11-13-13; 96 vs. Central Michigan, 11-17-13, 116 vs. Lipscomb 11-12-13

Scored 80 points or more in a game: 100 vs. Evansville, 12-5-17
Scored 50 points or more in the first half: 55 vs. Evansville, 12-5-17
Scored 50 points or more in the second half: 50 vs. Florida, 3-4-16
Scored 60 points or more in first half: 60 vs. Grambling, 12-29-13
Scored 60 points or more in second half: 60 vs. Ole Miss, 2-13-14
Lost a game by 20 or more points: -24 (87-63) vs. UofL, 12-17-17
Lost a game by 30 or more points: -30 (93-63) vs. South Carolina, 3-5-16
Lost a game by 40 or more points: -44 (39-83) vs. Tennessee, 1-27-2001
Lost an SEC game by 40 or more points: -72 (38-110) vs. Tennessee, 1-21-01
Lost a game by 50 or more points: -72 (38-110) vs. Tennessee, 1-21-01
Lost a game by 70 or more points: -72 (38-110) vs. Tennessee, 1-21-01
Allowed 100 points: 130 by Baylor, 12-6-13

Allowed 90 or more points: 90 by Baylor, 11-30-17
Scored fewer than 50 points: 42 vs. Georgia, 1-7-17
Scored fewer than 40 points: 36 vs. LSU, 12-18-2005
Scored fewer than 25 points in a half: 20 (1st) vs. South Carolina, 1-21-18

Scored fewer than 20 points in a half: 20 (1st) vs. South Carolina, 1-21-18 Held opponent to 50 points or fewer: 48 vs. Auburn, 2-1-18 Held opponent to 40 points or fewer: 34 vs. Gardner-Webb, 11-12-17 Held opponent to 30 points or fewer: 24 by Jackson St., 11-29-15 Held opponent to 20 pts or fewer in the 1st half: 18 at Florida, 1-11-18 Held opponent to 20 pts or fewer in the 2nd half: 18 vs. Gardner-Webb,

11-12-17

Held SEC opp. to 20 pts or fewer in the 1st half: 18 at Florida, 1-11-18
Held an opponent to 10 points or fewer in the first half: *9 by
Charleston Southern, 12-10-04

Held an opponent to 10 points or fewer in the second half: *7 by Jackson St., 11-29-15

Won a game after trailing at the half: at Wash. State, 11-19-17 (35-34) Won a game after trailing 10+ at the half: at Arizona St., 11-15-15 (29-17) Won an SEC game after trailing at the half: vs. Miss. ST., 2-23-17, (31-30) Won after trailing at the half at home: vs. Miss. State, 2-23-16 (31-30) Won a game after trailing at the half on the road: at Wash. State, 11-19-17 (35-34)

Scored 100 or more points and lost: n/a

Scored 80 points or more and lost: at S. Carolina, 2-26-175 (95-87) Scored 50 points or fewer and won: 48 vs. Louisville, 12-2-12

WHEN WAS THE LAST TIME ...

```
Game decided by one point: vs. Tennessee, 1-25-16 (W, 64-63)
Game decided by two points: vs. LSU, 2-4-18 (L, 72-70)
Game decided by three points: vs. Florida, 1-11-18 (56-53)
Shot 50 percent or better vs. non-conference opponent: 64.7% (33-
    of-51) vs. Alabama, 1-25-18
Shot 50% or better vs. SEC opponent: 50.0% (30-of-60) at Missouri,
    2-8-18
Shot 50 percent or better in consecutive games: two - LSU (51.9%)
    2-4-18; Missouri (50.0%) 2-8-14
Shot 55 percent or better: 64.7 vs. Alabama, 1-25-18
Shot 60 percent or better: 64.7 vs. Alabama, 1-25-18
Shot 70 percent or higher in a half: 72.0 (2nd half) vs. Alabama, 1-25-18
Shot 60 percent or higher from 3: 61.1 vs. Colorado, 11-22-15
Shot 30 percent or lower: 25.6 vs. Cal, (18-of-68), 12-21-17
Shot 20 percent or lower: 20.0 vs. Georgia, (12-of-60), 3-02-07
Shot 15% or lower in a half: 13.6 (1st half) vs. USC (3-of-22), 3-2-08
Held an opponent to lower than 30 percent: 27.8% (15-of-54) by
    Georgia, 1-7-18
Held an opponent to lower than 20 percent: 15.6% (7-of-45)
    by Jackson State, 11-29-15
Held an opponent to lower than 15 percent in a half: 4.2% (2nd half)
    vs. Jackson State, 11-29-15
Opponent shot 50 percent or better: 55.3% by Missouri (26-of-47),
    2-8-18
Opponent shot 60 percent or better: 60.4% by South Carolina
    (32-of-53), 1-21-18
Opponent shot 50 percent or better in consecutive games: Two
    straight - Florida, 58.0% (29-of-50), 1-31-16; South Carolina, 52.0%
    (26-of-50), 2-4-16
Did not hit a 3-pointer: vs. Middle Tenn., 12-9-16 (0-of-9)
Held opponent without a 3-pointer: Texas A&M (0-3), 2-28-16
Held consecutive opponents without a 3-pointer: Delaware State,
    11-10-12 (0-of-0) and Baylor, 11-13-12 (0-3)
Opponent hit 10 or more 3-pointers: 10 by Missouri, 2-8-18
Hit 10 or more 3-pointers: 11 at Baylor, 11-30-17
Hit 11 or more 3-pointers: 11 at Baylor, 11-30-17
Hit 12 or more 3-pointers: 12 vs. New Hampshire, 11-17-16
Hit 13 or more 3-pointers: *14 vs. Mississippi State, 1-8-12 (14-of-30)
Pulled down 60 or more rebounds: *67 vs. Morehead State, 11-18-15
Pulled down 65 or more rebounds: *67 vs. Morehead State, 11-18-15
Had 20 or more Reb. than Opp: 25 vs. Marshall, 11-26-17 (47-22)
Had 30 or more assists in a game: 32 vs. Morehead St., 11-18-15
Had 20 or more assists in a game: 20 vs. LSU, 2-4-18
Had 20 or more assists in three straight games: 4 - 32 vs. Morhead
    St.,11-18-15; 24 vs. Colorado 11-22-15; 26 vs. Eastern Michigan
    11-25-15; 22 vs. Jackson State 11-29-15
Had 20 or more assists in four straight games: 32 vs. Morhead St.,
    11-18-15; 24 vs. Colorado 11-22-15; 26 vs. Eastern Michigan 11-25-
    15; 22 vs. Jackson State 11-29-15
Had 20 or more assists in five straight games: 26 vs. Louisville
    (2/23/82); 25 vs. Alabama (2/26/82); 29 vs. LSU (2/27/82), 27 vs.
    Tennessee (2/28/82) and 24 vs. Illinois (3/14/82)
Had 19 or more blocks in a game: *19 vs. North Carolina A&T, 12-6-05
Had 10 or more blocks in a game: 10 vs. Evansvillee, 12-5-17
Opponent had 10 or more blocks in a game: 10 vs. Ohio State, 3-19-17
Had 10 or more steals in a game: 16 vs. Auburn, 2-1-18
Had 20 or more steals in a game: 24 vs. Georgia Southern, 11-13-13
Had 25 or more steals in a game: *28 vs. West Virginia, 12-12-93
Opponent had 10 or more steals in a game: 10 by LSU, 2-4-18
Forced 30 or more turnovers in a game: 37 vs. Jackson State, 11-29-15
Forced 30 or more turnovers in an SEC game: 31 vs. Tennessee, 3-3-13
```

Forced 40 or more turnovers in a game: *49 vs. ARK-Pine Bluff, 12-11-11 Committed 30 or more turnovers in a game: 30 at Florida, 1-31-16 Committed 30 or more turnovers and won: 34 vs. Green Bay, 3-19-12

Committed five turnovers or fewer: 5 vs. New Hampshire, 11-17-16 Committed 10 turnovers or fewer in a non-con game: 6 vs. Evansville, 12-5-17 Committed 10 turnovers or fewer in an SEC game: 7 at Missouri, 2-8-18 Opponent committed fewer than 10 turnovers: 7 by Miss. St., 2-11-18 Attempted 40 FT: 42 vs. Tennessee St., 3-20-15 Attempted fewer than five FT: 4 vs. South Carolina, 1-13-11 Made 30 FT: 31 vs. Tennessee St., 3-20-15 Made 40 FT: 49* vs. Baylor, 12-6-13 Hit 100 percent from the free-throw line (min. 10 made): *12-of-12 vs. Missouri, 1-13-13 Won an overtime game: vs. Miss. State, 2-23-17, (78-75) (H) 10T Lost an overtime game: vs. Arizona State, 12-11-16 (73-71) (A) 10T Played a double-overtime game: vs. Miss. State, 2-12-15 (92-90) (H) Played a triple-overtime game: vs. Baylor, 12-6-13 (133-130) (N) 4OT Played a quadruple-overtime game: vs. Baylor, 12-6-13 (133-130) (N) 4OT Started three freshmen in a game: (Evans, Conwright, Drake) vs. UTC, 12-11-10 Started four freshmen in a game: (Mendeng, Helm, Hawthorne, Stoglin) vs. Tennessee, 1-27-2001 **Defeated a Top-5 opponent:** 2-23-17 - #22/rv UK 78 - #3/2 vs. Miss. State 75 (OT) (H) **Defeated a Top-10 opponent:** 2-23-17 - #22/rv UK 78 - #3/2 vs. Miss. State 75 (OT) (H) **Defeated a Top-25 opponent:** 2-23-17 - #22/rv UK 78 - #3/2 vs. Miss. State 75 (OT) (H) Defeated a Top-25 non-conference opponent at home: 12-1-16 - #17 UK 82 - #12 Oklahoma 68 (H) Defeated a Top-25 non-conference opponent on the road: 11-15-15 -#17/18 UK 68 - #15/15 Arizona State 64 (A) Defeated a Top-25 opponent at a neutral site: 3-4-16 #13/13 UK 92 -#25/24 Florida 69 (N) - SEC Tournament Quarterfinals Defeated a Top-10 SEC opponent at home: 2-23-17 - #22/rv UK 78 -#3/2 vs. Miss. State 75 (OT) (H) Defeated a Top-25 SEC opponent at home: 2-23-17 - #22/rv UK 78 -#3/2 vs. Miss. State 75 (OT) (H) Defeated a Top-25 opponent on the road: 2-18-16 - #16/16 UK 83 -#14/14 Mississippi State 60 (A) Defeated a Top-25 SEC opponent on the road: 2-18-16 - #16/16 UK 83 - #14/14 Mississippi State 60 (A) Defeated a Top-10 opponent on the road: 12-7-14 - UK 77 - #7/7 Louisville 68 (A) Defeated a Top-10 SEC opponent on the road: 2-16-14 - UK 75 - #8/8 Tennessee 71 (A) Was defeated by an unranked opp. (while ranked) at home: vs.

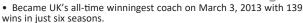
Was defeated by an unranked opp. (while ranked) at a neutral site: vs. Illinois (77-71), 11-27-14 (#9/10)

* Denotes a school record

Head Coach Matthew Mitchell

UK's All-Time Winningest Coach

11th Season at Kentucky



- Including the storied history of the UK MBB program, he is the fifth Kentucky Basketball head coach to win 250 games with the Wildcats joining Adolph Rupp, Joe B Hall, Tubby Smith and John Calipari.
 - Has 106 career SEC wins, which ranks 10th most in league history
- Two-time AP SEC Coach of the Year (2010 & 2012).
- Led UK to postseason event every season. (2 WNIT, 8 NCAA)
- School-record eight consecutive NCAA Tournament appearances.
- Three NCAA Elite Eight finishes. (2010, 2012 and 2013)
- Five Sweet 16 appearances. (2010, 2012, 2013, 2014, 2016) Led UK to its first SEC Regular Season Championship in 30 years
- during the 2011-12 season.
- Nine top-four finishes in the SEC in his 10 seasons.
- Four SEC Tournament title game appearances in the last six years. (2010, 2011, 2013, 2014)
- 132 consecutive appearances in the AP Top 25 poll from 2009-10 to 2016-17 (eighth longest streak in poll history.)
- School-record eight straight 20-win seasons.
- Compiled an impressive 154-35 (.814) mark at home (includes Rupp Arena), including a 134-22 (.858) over the last nine seasons.
- Led UK to a school-record 30 wins in 2012-13.
- Led UK to a school-record 13 SEC wins in 2011-12 and 2012-13.
- Sixteen NCAA Tournament wins.
- Forty-seven wins over ranked opponents, including 16 over top 10.
- Eight top-20 recruiting classes, including the nation's fifth-ranked class in 2009-10 and 2012-13 and 18th-ranked class in 2017-18.
- Has coached 18 All-Conference Performers, including two who were named SEC Player of the Year in Victoria Dunlap (twice) and A'dia Mathies (twice), two who were SEC Freshman of the Year win-

ners in A'dia Mathies and Bria Goss, and two SEC (Co) 6th Women of the Year winners in Keyla Snowden and Jennifer O'Neill (2014 and 2015).

- A UK player won the AP SEC Player of the Year 4 straight years, the 1st SEC school to accomplish that feat.
- Under his leadership, 34 different players have been named to the SEC Academic Honor Roll, seven have been All-SEC Freshmen honorees, three were named All-Americans, including just the second State Farm/WBCA All-American in school history in Victoria Dunlap and one player (Chelsea Chowning) was named an Academic All-American, the first in school history.

 • Five WNBA draft picks, including three in the first round - Dunlap was UK's first WNBA first round draft
- pick when she was chosen as the 11th overall pick in the 2011 WNBA Draft and A'dia Mathies was selected 10th overall by the Los Angeles Sparks in the 2013 draft. Last year, Evelyn Akhator became UK's highest ever pick when she went third overall to the Dallas Wings before Makayla Epps went 33rd overall to Chicago. DID YOU KNOW?
- Coach Mitchell and his three brothers (David, Mark, Stephen) are all Eagle Scouts.
- Named an honorary Rotarian in the Lexington chapter in 2011.
- Has three daughters, Lacy Lea Arant, Saylor Rose and Presley Blue ... Lacy is a 2012 graduate of Mississippi State ... Daughter, Saylor Rose, is named after former Wildcat, Victoria Essence Rose Dunlap.
- Became a grandfather in October 2017 as Lacy and her husband Stephen had their first son.
- Used to be the lead singer of a band called "Coach Mitchell and the B Team" and is now the lead singer of "Matthew Mitchell and the Go Big Blue Band" which played prior to the football team's season opener at The New CWS.
- Gave \$100,000 of his new seven-year contract (May, 2012) back to the University of Kentucky for academic purposes
- In 2014, pledged \$1 million over the next 10 years to UK Athletics through the Mitchell Family Foundation.
- In 2016, Matthew and Jenna were presented the Community Service Award by the Urban League of Lexington.

Year	School	Pos.	Record	SEC	Postseason
17-18	Kentucky	Head Coach	12-14	4-8	n/a
16-17	Kentucky	Head Coach	22-11	11-5	NCAA Second Round/SEC Semifinals
15-16	Kentucky	Head Coach	25-8	10-6	NCAA Sweet 16/SEC Semifinals
14-15	Kentucky	Head Coach	24-10	10-6	NCAA Second Round/SEC Semifinals
13-14	Kentucky	Head Coach	26-9	10-6	NCAA Sweet 16/SEC Tournament Finals
12-13	Kentucky	Head Coach	30-6	13-3	NCAA Elite Eight/SEC Tournament Finals
11-12	Kentucky	Head Coach	28-7	13-3	NCAA Elite Eight/SEC Regular Season Champions
10-11	Kentucky	Head Coach	25-9	11-5	NCAA Second Round/SEC Tournament Finals
09-10	Kentucky	Head Coach	28-8	11-5	NCAA Elite Eight/SEC Tournament Finals
08-09	Kentucky	Head Coach	16-16	5-9	WNIT Second Round
07-08	Kentucky	Head Coach	17-16	8-6	WNIT Quarterfinals/SEC Tournament Semifinals
06-07	Morehead St	. Head Coach	14-16		Third-place OVC finish
05-06	Morehead St	. Head Coach	16-13		OVC Tournament Semifinals
04-05	Kentucky	Asst. Coach	18-16		WNIT final four
03-04	Kentucky	Asst. Coach	11-17		-
02-03	Florida	Asst. Coach	9-19		-
01-02	Florida	Asst. Coach	18-11		NCAA Tournament
2000-01	Florida	Asst. Coach	24-6		NCAA Tournament
1999-00	Tennessee	Grad. Asst.	33-4		NCAA Runner-up

MITCHELL VS. OPPONENTS

UK	Overall
Alabama	Overall 12-2 2-0
Albany1-0	1-0
Alcorn State	1-0 1-0
Arizona State 1-1 Arkansas 12-1 Arkansas Pine-Bluff 2-0	1-1 12-1
Λuhurn 12-3	2-0 12-3
Austin Peay	4-1 2-3
Belmont 2-0	2-0
Bradley	1-0 1-0
Butler	1-0 1-0
Cal	0-1 1-0
Central Michigan 2-0 Chattanooga 1-0 Cincinnati 2-0 Ciollege of Charleston - Colorado 1-1	2-0 1-0
Cincinnati	2-0 1-0
Colorado	1-1
Dayton	0-2 1-1
Colorado 1-1 Connecticut 0-2 Dayton 1-1 Delaware 1-0 Delaware 1-0 Debaul 2-0 Duke 2-4 East Tennessee State 1-1 Eastern Illinois	1-0 1-0
DePaul	2-0 2-4
East Tennessee State	1-1 3-1
Eastern Illinois - Eastern Kentucky - Eastern Michigan 1-0	3-1 1-1
Evansville 1-0 FGCU 0-1	1-1
Florida	0-1 12-5
Florida 12-4 Florida Atlantic 1-0 Florida A&M 1-0	1-0 1-0
Furman	1-0 1-0
	9-8 1-0
Georgia 9-8 Georgia Southern 1-0 George Washington 1-1 Gonzaga 1-0 Grambling State 1-0 Green Bay 1-0 Hampton 1-0 High Point 1-0	1-1
Grambling State	1-0 2-0
Hampton1-0	1-0 1-0
High Point. 1-0 Illinois 0-1 IUPUI. 1-0	1-0 0-1
IUPUI 1-0 Jackson State 1-0	1-1 1-0
Jacksonville State1-0	4-1 1-0
Kentucky Christian	1-0 1-0
Lipscomb 2-0	2-0
L3U	1-0 8-9
Louisville	6-5 2-0
Marist 2-0 Marshall 1-0 Marquette 0-1	1-2 0-1
McNeese State2-0	2-0 1-1
Miami (Fla.)	4-0 0-2
Michigan 0-2 Michigan State 1-0 Middle Tennessee 6-3	1-0
Minnesota	6-3 0-1
Minnesota 0-1 Mississippi State 12-2 Mississippi Valley State 2-0	12-3 2-0
Missouri	5-2 1-0
Morehead State	8-0 2-3
Navy	1-0 1-0
Nehraska Omaha 1-0	1-0 1-0
Northeastern	1-0 2-0
New Hampshire 1-0 Northeastern 1-0 Northern Kentucky 2-0 North Carolina 0-1 North Carolina 1-0	0-1
Notre Dame	1-0 1-1
Ohio State	0-1 3-1
Ole Miss 8-3 Old Dominion 0-1	8-3 0-1
Pepperdine 1-0 Pikeville College -	1-0 1-0
Radford	1-0 1-0
Rice 1-0 Sacramento State 1-0 Samford 2-0	1-0 3-3
Sam Houston State 1-0	1-0
South Alabama. 1-0 South Carolina 10-14	1-0 10-14
South Florida	2-0 1-0
Southeast Missouri	1-3 2-0
Syracuse	1-0 5-14
Ténnessee. 5-14 Tennessee-Chattanooga 2-0 Tennessee-Martin 2-0	2-0 5-2
Tennessee State. 3-0 Tennessee Tech 2-0	3-2 3-0 3-4
Texas0-1	0-1
Texas A&M	4-4 3-0
UNC Asheville. 1-0 Vanderbilt. 12-5	1-0 12-5
Virginia Tech	0-1 1-0
Washington 0-1 Washington State 2-0	0-1 2-0
Western Kentucky 0-2 William & Mary 1-0	0-3 1-0
Wisconsin	0-1
Wright State 1-0 Workford 1-0	1-0 1-0
Xavier 0-2 Yale 1-0	0-3 1-0
Total253-114	283-143

MISCELLANEOUS STATS

		MISCEL	.LAN	EUUSSIAIS					
LEADING SCORER		20-PLUS REBOUNDING GAM	ES		CDF	CIALTY S	2777		
Taylor Murray	7	TBD		DD Doints in the naint				Cocond ok	
Maci Morris	15			PP - Points in the paint			iovers; 2nd -	second-ch	iarice poi
		SEASON DOUBLE-DOUBLES		FB - Fast break points;	BP - Bench p	ooints			
Alyssa Rice	2								
Tatyana Wyatt	1	Makenzie Cann	2			CKY/OPI			
Makenzie Cann	1	Maci Morris	1	Opponent	PP	POT	2nd	FB	BP
Dorie Harrison	1	Taylor Murray	2	vs. Sacramento State	48/40	18/9	17/7	0/0	36/11
		Alyssa Rice	2	vs. Gardner-Webb	42/8	17/6	15/2	8/0	28/0
LEADING REBOUNDER		Tatyana Wyatt	1	at Montana	26/20	18/10	9/12	6/0	14/22
Makenzie Cann	4	ratyana vvyatt	-	at Washington State	26/36	17/10	17/13	14/4	12/25
				vs. Morehead State	28/28	20/10	11/16	2/0	33/13
Dorie Harrison	7	TECHNICAL FOULS		vs. Marshall	32/18	17/2	18/2	0/0	14/7
Maci Morris	2	Kentucky	3						
Taylor Murray	4	Matthew Mitchell	2	at Baylor	12/46	17/22	12/11	0/4	19/3
Alyssa Rice	8	Jaida Roper	1	vs. Tennessee Tech	36/24	19/10	21/5	2/4	36/1
Tatyana Wyatt	2	Opponent	2	vs. Evansville	60/24	31/2	22/3	8/2	46/1
Jaida Roper	1	орронене	-	at FGCU	40/28	18/18	16/5	8/7	15/2
•		LIVE FIRST CURSTITUTION		at Miami	22/38	10/12	10/9	2/14	10/9
KeKe McKinney	4	UK'S FIRST SUBSTITUTION		vs. Louisville	26/36	5/22	8/20	2/8	16/1
Amanda Paschal	1	Jaida Roper	15	vs. Cal	16/20	13/17	19/8	0/8	20/1
		Amanda Paschal	7	at MTSU	20/18	14/20	2/10	6/2	18/1
LEADER IN ASSISTS		Dorie Harrison	8	vs. Tennessee	24/30	8/12	6/13	0/4	18/4
Makenzie Cann	4	Tatyana Wyatt	4	at Texas A&M					
Dorie Harrison	2	Keke McKinney	4		26/18	8/11	11/9	2/0	13/1
		neke wichilliey	4	vs. Georgia	12/22	12/17	7/12	0/4	18/1
Maci Morris	6			at Florida	22/18	11/17	13/9	6/2	23/4
Taylor Murray	17	FIRST TO SCORE		at Vanderbilt	26/30	15/17	15/9	8/2	19/2
Kameron Roach	1	Makenzie Cann	3	vs. South Carolina	28/42	23/15	17/7	8/8	13/3
Jaida Roper	7	Dorie Harrison	3	vs. Alabama	36/20	28/10	6/6	0/0	19/1
Jaida Nopei	,			at Arkansas	36/20	25/17	9/9	8/2	31/1
		Taylor Murray	5						
CHARGES DRAWN		Alyssa Rice	5	vs. Auburn	22/26	32/24	18/6	4/6	13/1
Kentucky	34	Maci Morris	6	vs. LSU	28/36	13/21	4/15	4/12	17/1
Alyssa Rice	15	Tatyana Wyatt	2	at Mizzou	26/20	19/13	12/17	6/0	20/4
Tatyana Wyatt	2	KeKe McKinney	2	at Mississippi State	16/30	5/23	13/15	4/2	21/1
•		Keke McKilliey	2	Total	736/700	433/367	418/250	106/95	542/3
Jaida Roper	5				,	,	-,		- , -
Jessica Hardin	1	JUMP BALLS CONTROLLED		CLUTCH FR	FF THROW	S - INDIV	IDIIAI/SEA	SON TOTA	15
LaShae Halsel	1	Kentucky	11						
Amanda Paschal	2	Opponent	16	(final three minu	ites of regul		overtime in		game)
Taylor Murray	1	орронене	10	Player		FT-FTA		Pct.	
				Makenzie Cann		4-4		1.000	
Maci Morris	5	RUNS OF 10 OR BETTER		Maci Morris		8-10		.800	
Keke McKinney	1	Kentucky	15	Alyssa Rice		4-6		.667	
Dorie Harrison	1	Opponent	11	Paige Poffenberger		1-2		.500	
Opponents	8			Taylor Murray		4-4		1.000	
орронена	J	LARGEST HALFTIME LEAD		Tatyana Wyatt		3-3		1.000	
40.555. D.4.51/501/1071/101/471/	0N F0D6FD		- 22	TOTAL					
10-SEC. BACKCOURT VIOLATION		vs. Evansville	32	IOIAL		24-29		.828	
Kentucky	1								
Opponent	1	LARGEST HALFTIME LEAD (SI	EC)						
		at Arkansas	17						
5-SEC, OUT-OF-BOUNDS CALL	S FORCED								
Kentucky	1	LARGEST HALFTIME DEFICIT							
•			- 22						
Opponent	1	vs. Louisville	22	MOST CONSECUTIVE	POINTS (SE		RGEST 2ND	HALF DEF	ICIT IN
				vs Auburn	14	at at	Florida		
SHOT CLOCK VIOLATIONS	S FORCED	LARGEST HALFTIME DEFICIT	(SEC)						
Kentucky	9	at Mississippi State	18	MOST CONSECUTIVE	OPP POINT	ς π	RGEST 1ST H	ALE DEFICE	T IN SEC
Opponent	11							, LL DEFICE	3LC
Орропені	11	LADOECTIVILEAG		at Vanderbilt	15	vs.	Auburn		
		LARGEST UK LEAD							
20-POINT SCORING GAM		vs. Gardner-Webb	38	MOST CONSECUTIVE C	PP. PTS (SE	C) LA	RGEST 2ND F	IALF DEFICI	T IN SEC
Maci Morris	7	vs. Morehead State	38	at Vanderbilt	15		Florida		
Taylor Murray	4								
Tatyana Wyatt	1	LARGEST UK WIN		LADGEST LEAD IN ACT	HAIF		NCECT WAY	UNING CT	DEAM
ratyana vvyatl	T		- 20	LARGEST LEAD IN 1ST			NGEST WIN		KEAK
		vs. Gardner-Webb	38	vs. Evansville	32	2 No	v. 10-Nov. 2	.6	
30-POINT SCORING GAM	ES	vs. Evansville	38						
TBD				LARGEST DEFICIT IN 1	ST HALF	IΩ	NGEST SEC	WINNING	STRF
		LARGEST UK WIN (SEC)			22 22		n. 25-Feb. 1		. J L F
DOUBLE FIGURE COORSE	CCABATC	• •	25	vs. Louisville	22	_ Jar	i. 25-reb. 1		
DOUBLE-FIGURE SCORING		vs. Alabama	25						
Makenzie Cann	8			LARGEST LEAD IN 2ND	HALF	LO	NGEST LOS	ING STRE	AK
Taylor Murray	15	LARGEST UK DEFICIT		vs. Gardner-Webb	38	B De	c. 8-Jan. 7.		
Maci Morris	22	at Baylor	33	vs. Morehead State	38				
Tatyana Wyatt	6	· · · · · ·			38		DOEST MACE	MODIAL	OL CRO
		LABORET UV DEFICIT (CEC)		vs. Evansville	38		RGEST MEN	VIORIAL CO	
Dorie Harrison	5	LARGEST UK DEFICIT (SEC)				VS.	Louisville		5,8
Alyssa Rice	8	vs. Tennessee	23	LARGEST DEFICIT IN 2	ND HALF				
Jaida Roper	6			at Baylor		B LA	RGEST HON	VIE CROWI	D
Amanda Paschal	4	LARGEST UK LOSS		~~ = ~ , ~	3.		Tennessee		
,arraa r agerrar	3	at Baylor	27	LADOFOTIES		vs.	1011162266	(wabb Arer	iaj õ,
VoVo McKinner	3	at payioi	21	LARGEST LEAD IN LOS					
KeKe McKinney				at MTSU	12	2 LA	RGEST ROA	D CROWD	
,						at	Mississippi S	toto	9,!
KeKe McKinney DOUBLE-FIGURE REBOUN	ND GAMES	LARGEST UK LOSS (SEC)				at	IMIISSISSIDDI S	olale	
,	ND GAMES		19	LARGEST 1ST HALE DE	FICIT IN W		iviississippi s	State	٥,٠
DOUBLE-FIGURE REBOUN Makenzie Cann	3	at Mississippi State	19	LARGEST 1ST HALF DE		IN			•
DOUBLE-FIGURE REBOUN Makenzie Cann Maci Morris	3 1	at Mississippi State		at Washington State	FICIT IN W	IN L LA	RGEST NEU		
DOUBLE-FIGURE REBOUN Makenzie Cann Maci Morris Taylor Murray	3 1 1	at Mississippi State MOST CONSECUTIVE POINTS	5			IN	RGEST NEU		
DOUBLE-FIGURE REBOUN Makenzie Cann Maci Morris Taylor Murray Alyssa Rice	3 1 1 3	at Mississippi State				IN L LA	RGEST NEU		-
DOUBLE-FIGURE REBOUN Makenzie Cann Maci Morris Taylor Murray Alyssa Rice Tatyana Wyatt	3 1 1	at Mississippi State MOST CONSECUTIVE POINTS	5			IN L LA	RGEST NEU		
DOUBLE-FIGURE REBOUN Makenzie Cann Maci Morris Taylor Murray Alyssa Rice	3 1 1 3	at Mississippi State MOST CONSECUTIVE POINTS	5			IN L LA	RGEST NEU		

0

LaShae Halsel • 6-0 • Forward • Junior

BOWLING GREEN, KY. (WARREN CENTRAL HS)



2017-18 (Junior)

- Has six points this season, and is 3-of-3 from the floor.
- Scored her first career points against Morehead State on Nov. 22, scoring two points with one rebound and one assist in three minutes of action.
- Recorded her first career assist vs. Gardner-Webb on Nov. 12.
- Saw three minutes of action in the season opener vs. Sacramento State, grabbing one defensive board.
- Physical post/wing that has worked hard to improve her game since walking on to the program in the fall of 2016.
- Saw action in seven games last season, recording four rebounds and one block in 12 minutes.

naiser's 2017-16 dame-by-dame Statistics											
Opponent	Min	FG-A	3PT-A	FT-A	O-D-T	PF	Α	то	BS	ST	PTS
vs. Sacramento St.	3	0-0	0-0	0-0	0-1-1	0	0	0	0	0	0
vs. Gardner-Webb	2	0-0	0-0	0-0	0-0-0	0	1	0	0	0	0
at Montana				DN	P - Coach	's Decisi	on				
at Washington St.				DN	P - Coach	's Decisi	on				
vs. Morehead St.	3	1-1	0-0	0-0	0-1-1	0	1	1	0	0	2
vs. Marshall	3	1-1	0-0	0-0	0-0-0	0	0	1	0	0	2
at Baylor				DN	P - Coach	's Decisi	on				
vs. Tennessee Tech	3	1-1	0-0	0-0	0-0-0	0	0	0	0	0	2
vs. Evansville	2	0-0	0-0	0-0	0-1-1	0	0	0	0	0	0
at FGCU				DN	P - Coach	's Decisi	on				
at Miami (Fla.)				DN	P - Coach	's Decisi	on				
vs. Louisville				DN	P - Coach	's Decisi	on				
vs. California				DN	P - Coach	's Decisi	on				
at Middle Tennessee				DN	P - Coach	's Decisi	on				
vs. Tennessee				DN	P - Coach	's Decisi	on				
at TAMU				DN	P - Coach	's Decisi	on				
vs Georgia				DN	P - Coach	's Decisi	on				
at Florida				DN	P - Coach	's Decisi	on				
at Vanderbilt				DN	P - Coach	's Decisi	on				
vs. South Carolina				DN	P - Coach	's Decisi	on				
vs. Alabama	2	0-0	0-0	0-0	0-0-0	0	0	0	0	0	0
at Arkansas	1	0-0	0-0	0-0	0-0-0	0	0	0	0	0	0
vs. Auburn	2	0-0	0-0	0-0	0-0-0	0	0	0	0	0	0
vs. LSU				DN	P - Coach	's Decisi	on				
at Missouri				DN	P - Coach	's Decisi	on				
at Mississippi St.				DN	P - Coach	's Decisi	on				
vs. Arkansas											
at South Carolina											
at Ole Miss											
vs. Mississippi St.											
* Started game											

Halsel's 2017-18 Game-by-Game Statistics

2017-18 Season Highs

POINTS:	2, 3x, last vs. Tennessee Tech, 12/03/17
FGM:	1, 3x, last vs. Tennessee Tech, 12/03/17
FGA:	1, 3x, last vs. Tennessee Tech, 12/03/17
FTM:	-
FTA:	-
3FGM:	-
3FGA:	-
O-REBOUNDS:	-
D-REBOUNDS:	1, 3x, last vs. Evansville, 12/05/17
TOTAL REBOUN	DS: 1, 3x, last vs. Evansville, 12/05/17
Assists:	1, twice, last vs. Morehead State, 11/22/17
BLOCKS:	-
STEALS:	-
MINUTES:	3, 4x, last vs. Tennessee Tech, 12/03/17

Career Highs

POINTS:	2, 3x, last vs. Tennessee Tech, 12/03/17
FGM:	1, 3x, last vs. Tennessee Tech, 12/03/17
FGA:	2 vs. Radford, 12/18/16
FTM:	-
FTA:	-
3FGM:	
3FGA:	-
O-REBOUNDS:	2 vs. Radford, 12/18/16
D-REBOUNDS:	1, 5x, last vs. Evansville, 12/05/17
TOTAL REBOUN	DS: 3 vs. Radford, 12/18/16
Assists:	1, twice, last vs. Morehead State, 11/22/17
BLOCKS:	1 vs. Radford, 12/18/16
STEALS:	-
MINUTES:	3, 5x, last vs. Tennessee Tech, 12/03/17

Extras

	17-18	Career
Scored 10+ Points	-	-
Scored 15+ Points	-	-
Scored 20+ Points	-	-
Made 3+ 3FG	-	-
Double-figure Rebounds	-	-
Double-doubles	-	-
3+ Assists	-	-
2+ Steals	-	-
Led UK in Scoring	-	-
Led UK in Rebounds	-	-
Led UK in Assists	-	-
Led UK in Steals	-	-
Led UK in Blocks	-	-

LaShae Halsel's Career Stats

Year	GP-GS	MIN	FG-FGA	PCT	3FG-FGA	PCT	FT-FTA	PCT	OFF-DEF	TOT-AVG	PF-FO	Α	TO	BLK	ST	PTS-AVG
2016-17	7-0	12-1.7	0-3	.000	0-0	.000	0-0	.000	2-2	4-0.6	1-0	0	0	1	0	0-0.0
2017-18	9-0	21-2.3	3-3	1.000	0-0	.000	0-0	.000	0-3	3-0.3	0-0	2	2	0	0	6-0.7
TOTAL	16-0	33-2.1	3-6	.500	0-0	.000	0-0	.000	2-5	7-0.4	1-0	2	2	1	0	6-0.4

2

Paige Poffenberger • 5-8 • Guard • Sophomore

Morgantown, W.Va. (Morgantown HS)



2017-18 (Sophomore)

- Joined the team as a walk-on in the fall of 2016, and has been given more and more
 playing time due to her strong effort and hustle on the defensive end.
- Scored her first basket of the season against Marshall, adding one rebound and one steal.
- Hard-nosed player who prides herself in her defensive intensity.
- Played in 21 games during her freshman campaign, averaging 5.9 minutes per game.
- Scored 19 total points on the 2016-17 season with 15 rebounds and six steals.

2017-18 Season Highs

POINTS:	4 vs. Georgia, 01/07/18
FGM:	1, 3x, last vs. Auburn, 02/01/18
FGA:	2, 4x, last vs. Georgia, 01/07/18
FTM:	4 vs. Georgia, 01/07/18
FTA:	4 vs. Georgia, 01/07/18
3FGM:	-
3FGA:	1, twice, last vs. Tennessee Tech, 12/03/17
O-REBOUNDS:	
D-REBOUNDS:	2 vs. Georgia, 01/07/18
TOTAL REBOUN	DS: 2 vs. Georgia, 01/07/18
Assists:	1 at Montana, 11/16/17
Вьоскя:	-
STEALS:	2 at Vanderbilt, 01/15/18
MINUTES:	14 vs. Georgia, 01/07/18

Career Highs

POINTS:	5 vs. TAMU, 01/08/17
FGM:	2 vs. TAMU, 01/08/17
FGA:	5 vs. New Hampshire, 11/17/16
FTM:	4 vs. Georgia, 01/07/18
FTA:	4 vs. Georgia, 01/07/18
3FGM:	1, twice, last vs. TAMU, 01/08/17
3FGA:	2 vs. Missouri, 01/05/17
O-REBOUNDS:	1, twice, last vs. New Hampshire, 11/17/16
D-REBOUNDS:	4 at Alabama, 01/12/17
TOTAL REBOUN	DS: 4 at Alabama, 01/12/17
Assists:	1, twice, last at Montana, 11/16/17
Вьоскя:	-
STEALS:	3 vs. Vanderbilt, 02/05/17
MINUTES:	18 vs. Ole Miss, 01/26/17

Extras

	17-18	Career							
Scored 10+ Points	-	-							
Scored 15+ Points	-	-							
Scored 20+ Points	-	-							
Made 3+ 3FG	-	-							
Double-figure Rebounds	-	-							
Double-doubles	-	-							
3+ Assists	-	-							
2+ Steals	1	2							
Led UK in Scoring	-	-							
Led UK in Rebounds	-	-							
Led UK in Assists	-	-							
Led UK in Steals	-	-							
Led UK in Blocks	-	-							

	F	Jiieiibe	igei s z	.017-1	Lo Gaille	-by-Ga	ille Sta	atistics	,		
Opponent	Min	FG-A	3PT-A	FT-A	O-D-T	PF	Α	то	BS	ST	PTS
vs. Sacramento St.				DN	P - Concu	ssion Pr	otocol				
vs. Gardner-Webb				DN	P - Concu	ssion Pr	otocol				
at Montana	4	0-2	0-1	0-0	0-0-0	1	1	0	0	0	0
at Washington St.				DN	P - Coach	's Decis	ion				
vs. Morehead St.	5	0-0	0-0	0-0	0-0-0	1	0	0	0	0	0
vs. Marshall	4	1-1	0-0	0-0	0-1-1	0	0	0	0	1	2
at Baylor DNP - Coach's Decision											
vs. Tennessee Tech	9	0-1	0-1	0-0	0-0-0	1	0	0	0	0	0
vs. Evansville	6	0-2	0-0	0-0	0-0-0	0	0	0	0	0	0
at FGCU	DNP - Coach's Decision										
at Miami (Fla.)	DNP - Coach's Decision										
vs. Louisville	DNP - Coach's Decision										
vs. California	DNP - Coach's Decision										
at Middle Tennessee	5	1-2	0-0	0-1	0-0-0	1	0	0	0	0	2
vs. Tennessee				DN	P - Coach	's Decis	ion				
at TAMU	9	0-0	0-0	2-2	0-0-0	2	0	0	0	0	2
vs Georgia	14	0-2	0-2	4-4	0-2-2	3	0	1	0	1	4
at Florida	3	0-0	0-0	1-2	0-1-1	0	0	1	0	0	1
at Vanderbilt	7	0-0	0-0	0-0	0-0-0	1	0	1	0	2	0
vs. South Carolina				DN	P - Coach	's Decis	ion				
vs. Alabama	1	0-0	0-0	0-0	0-0-0	0	0	0	0	0	0
at Arkansas	1	0-0	0-0	0-0	0-0-0	0	0	0	0	0	0
vs. Auburn	2	1-1	0-0	0-0	0-0-0	0	0	0	0	0	2
vs. LSU					P - Coach						
at Missouri				DN	P - Coach	's Decis	ion				
at Mississippi St.				DN	P - Coach	's Decis	ion				
vs. Arkansas											
at South Carolina											
at Ole Miss											
vs. Mississippi St.											

Poffenberger's 2017-18 Game-by-Game Statistics

Paige Poffenberger's Career Stats

Year	GP-GS	MIN	FG-FGA	PCT	3FG-FGA	PCT	FT-FTA	PCT	OFF-DEF	TOT-AVG	PF-FO	Α	TO	BLK	ST	PTS-AVG
2016-17	21-0 1	123-5.9	7-19	.368	2-6	.333	3-4	.750	2-13	15-0.7	11-0	1	9	0	6	19-0.9
2017-18	13-0	70-5.4	3-11	.273	0-3	.000	7-9	.778	0-4	4-0.3	10-0	1	3	0	4	13-1.0
TOTAL	34-0 1	193-5.7	10-30	.333	2-9	.222	10-13	.769	2-17	19-0.6	21-0	2	12	0	10	32-0.9

* Started game

3

KEKE McKinney • 6-1 • Forward • Freshman

KNOXVILLE, TENN. (FULTON HS)



2017-18 (Freshman)

- Had double-digit scoring vs. LSU on Feb. 4 for the third time in her career with 10 points.
- Recorded a career-high four assists vs. Auburn to go with nine points and seven boards.
- Led Kentucky on the boards with a career-high 12 rebounds against Arkansas.
- Matched her career high with 12 points in the win over Alabama, playing a career-high 35 minutes in the contest.
- Had a breakout game vs. No. 10 South Carolina, scoring a career-high 12 points and matching her career high with seven rebounds.
- Made a season-high two 3s against Middle Tennessee on Dec. 28.
- Made her first career start at No. 9/9 Baylor.
- Against Morehead State on Nov. 22, added a team/career high three blocks.
- A four-star prospect by ESPN.com, which tabbed her the 88th overall player in the 2017 class, including the 17th best wing
- An impressive wing that led Fulton High School to a state tournament berth and 27 wins her senior season, averaging a double-double with over 16 points and 11 rebounds per game
- All-around athlete that can play multiple positions and really defend the post or the perimeter.

FG-A 1-5 3-9 0-2 0-1 2-5 2-6 0-2 4-5 1-4 0-2 0-1	3PT-A 0-3 1-3 0-1 0-1 0-1 1-1 0-1 1-1 0-2 0-0	FT-A 1-2 0-0 0-0 1-2 2-4 0-0 0-0 0-0	O-D-T 1-1-2 5-2-7 0-2-2 0-0-0 3-3-6 2-3-5 0-1-1 1-4-5	PF 1 1 4 1 3 2 0	0 0 1 0 0 1 1	TO 1 1 0 0 2 2 0	BS 0 0 0 0 0 3 1 0 0	ST 2 0 1 0 1 1 0 0 0 1 0 0 0 0 0 0 0 0 0 0	PTS 3 7 0 0 5 7
3-9 0-2 0-1 2-5 2-6 0-2 4-5 1-4 0-2	1-3 0-1 0-1 0-1 1-1 0-1 1-1 0-2	0-0 0-0 0-0 1-2 2-4 0-0 0-0	5-2-7 0-2-2 0-0-0 3-3-6 2-3-5 0-1-1	1 4 1 3 2	0 1 0 0	1 0 0 2 2	0 0 0 0 3	0 1 0 1 1	7 0 0 5 7
0-2 0-1 2-5 2-6 0-2 4-5 1-4 0-2	0-1 0-1 0-1 1-1 0-1 1-1 0-2	0-0 0-0 1-2 2-4 0-0 0-0	0-2-2 0-0-0 3-3-6 2-3-5 0-1-1	4 1 3 2 2	1 0 0	0 0 2 2	0 0 3 1	1 0 1	0 0 5 7
0-1 2-5 2-6 0-2 4-5 1-4 0-2	0-1 0-1 1-1 0-1 1-1 0-2	0-0 1-2 2-4 0-0 0-0	0-0-0 3-3-6 2-3-5 0-1-1	1 3 2 2	0 0 1	0 2 2	0 3 1	0 1 1	0 5 7
2-5 2-6 0-2 4-5 1-4 0-2	0-1 1-1 0-1 1-1 0-2	1-2 2-4 0-0 0-0	3-3-6 2-3-5 0-1-1	3 2 2	0	2	3	1	5
2-6 0-2 4-5 1-4 0-2	1-1 0-1 1-1 0-2	2-4 0-0 0-0	2-3-5 0-1-1	2	1	2	1	1	7
0-2 4-5 1-4 0-2	0-1 1-1 0-2	0-0	0-1-1	2					
4-5 1-4 0-2	1-1 0-2	0-0			1	0	0	0	Λ
1-4 0-2	0-2		1-4-5	Λ					U
0-2		0-0		U	1	0	2	0	9
	0-0	0 0	3-1-4	2	1	2	0	0	2
0-1	0-0	0-0	0-0-0	1	0	1	0	0	0
	0-0	0-0	0-1-1	0	0	1	0	1	0
1-2	1-1	0-0	0-1-1	4	0	3	0	0	3
0-3	0-1	0-0	0-0-0	0	0	1	0	1	0
2-4	2-4	2-2	0-2-2	2	0	2	0	0	8
0-5	0-2	0-0	0-0-0	0	1	3	1	1	0
1-4	0-2	0-0	1-4-5	3	0	1	0	2	2
1-6	1-3	0-0	0-2-2	2	0	2	1	1	3
0-2	0-1	0-0	1-0-1	0	0	1	0	0	0
3-6	1-3	2-2	3-3-6	3	0	2	0	1	9
5-12	1-3	1-1	5-2-7	3	1	2	2	1	12
6-7	0-1	0-0	2-3-5	1	1	2	0	0	12
3-5	0-0	0-0	3-9-12	4	2	3	1	2	6
3-9	0-2	3-4	4-3-7	1	4	2	1	2	9
4-5	2-3	0-0	1-2-3	5	2	3	1	0	10
3-6	0-1	1-1	1-2-3	5	0	1	0	1	7
1-3	1-3	0-0	1-4-5	3	1	3	0	0	3
	1-2 0-3 2-4 0-5 1-4 1-6 0-2 3-6 5-12 6-7 3-5 3-9 4-5 3-6	1-2 1-1 0-3 0-1 2-4 2-4 0-5 0-2 1-4 0-2 1-6 1-3 0-2 0-1 3-6 1-3 5-12 1-3 6-7 0-1 3-5 0-0 3-9 0-2 4-5 2-3 3-6 0-1	1-2 1-1 0-0 0-3 0-1 0-0 2-4 2-4 2-2 0-5 0-2 0-0 1-4 0-2 0-0 1-6 1-3 0-0 0-2 0-1 0-0 3-6 1-3 2-2 5-12 1-3 1-1 6-7 0-1 0-0 3-9 0-2 3-4 4-5 2-3 0-0 3-6 0-1 1-1	1-2 1-1 0-0 0-1-1 0-3 0-1 0-0 0-0-0 2-4 2-4 2-2 0-2-2 0-5 0-2 0-0 0-0-0 1-4 0-2 0-0 1-4-5 1-6 1-3 0-0 0-2-2 0-2 0-1 0-0 1-0-1 3-6 1-3 2-2 3-3-6 5-12 1-3 1-1 5-2-7 6-7 0-1 0-0 2-3-5 3-5 0-0 0-0 3-9-12 3-9 0-2 3-4 4-3-7 4-5 2-3 0-0 1-2-3 3-6 0-1 1-1 1-2-3	1-2 1-1 0-0 0-1-1 4 0-3 0-1 0-0 0-0-0 0 2-4 2-4 2-2 0-2-2 2 0-5 0-2 0-0 0-0-0 0 1-4 0-2 0-0 1-4-5 3 1-6 1-3 0-0 0-2-2 2 0-2 0-1 0-0 1-0-1 0 3-6 1-3 2-2 3-3-6 3 5-12 1-3 1-1 5-2-7 3 6-7 0-1 0-0 2-3-5 1 3-5 0-0 0-0 3-9-12 4 3-9 0-2 3-4 4-3-7 1 4-5 2-3 0-0 1-2-3 5 3-6 0-1 1-1 1-2-3 5	1-2 1-1 0-0 0-1-1 4 0 0-3 0-1 0-0 0-0-0 0 0 2-4 2-4 2-2 0-2-2 2 0 0-5 0-2 0-0 0-0-0 0 1 1-4 0-2 0-0 1-4-5 3 0 1-6 1-3 0-0 0-2-2 2 0 0-2 0-1 0-0 1-0-1 0 0 3-6 1-3 2-2 3-3-6 3 0 5-12 1-3 1-1 5-2-7 3 1 6-7 0-1 0-0 2-3-5 1 1 3-5 0-0 0-0 3-9-12 4 2 3-9 0-2 3-4 4-3-7 1 4 4-5 2-3 0-0 1-2-3 5 2 3-6 0-1 1-1 1-2-3 5 0	1-2 1-1 0-0 0-1-1 4 0 3 0-3 0-1 0-0 0-0-0 0 0 1 2-4 2-4 2-2 0-2-2 2 0 2 0-5 0-2 0-0 0-0-0 0 1 3 1-4 0-2 0-0 1-4-5 3 0 1 1-6 1-3 0-0 0-2-2 2 0 2 0-2 0-1 0-0 1-0-1 0 0 1 3-6 1-3 2-2 3-3-6 3 0 2 5-12 1-3 1-1 5-2-7 3 1 2 6-7 0-1 0-0 2-3-5 1 1 2 3-9 0-2 3-4 4-3-7 1 4 2 4-5 2-3 0-0 1-2-3 5 2 3 3-6 0-1 1-1 1-2-3 5 0 1	1-2 1-1 0-0 0-1-1 4 0 3 0 0-3 0-1 0-0 0-0-0 0 0 1 0 2-4 2-4 2-2 0-2-2 2 0 2 0 0-5 0-2 0-0 0-0-0 0 1 3 1 1-4 0-2 0-0 1-4-5 3 0 1 0 1-6 1-3 0-0 0-2-2 2 0 2 1 0-2 0-1 0-0 1-0-1 0 0 1 0 3-6 1-3 2-2 3-3-6 3 0 2 0 5-12 1-3 1-1 5-2-7 3 1 2 2 6-7 0-1 0-0 2-3-5 1 1 2 0 3-5 0-0 0-0 3-9-12 4 2 3 1 3-9 0-2 3-4 4-3-7 1 4 2 1 4-5 2-3 0-0 1-2-3 5 2 3 1 3-6 0-1 1-1 1-2-3 5 0 1	1-2 1-1 0-0 0-1-1 4 0 3 0 0 0-3 0-1 0-0 0-0-0 0 0 1 0 1 2-4 2-4 2-2 0-2-2 2 0 2 0 0 0-5 0-2 0-0 0-0-0 0 1 3 1 1 1-4 0-2 0-0 1-4-5 3 0 1 0 2 1-6 1-3 0-0 0-2-2 2 0 2 1 1 0-2 0-1 0-0 1-0-1 0 0 1 0 0 3-6 1-3 2-2 3-3-6 3 0 2 0 1 5-12 1-3 1-1 5-2-7 3 1 2 2 1 6-7 0-1 0-0 2-3-5 1 1 2 0 0 3-5 0-0 0-0 3-9-12 4 2 3 1 2 3-9 0-2 3-4 4-3-7 1 4 2 1 2 4-5 2-3 0-0 1-2-3 5 2 3 1 0 3-6 0-1 1-1 1-2-3 5 0 1 0 1

2017-18 Season Highs

POINTS:	12, twice, last vs. Alabama, 01/25/18
FGM:	6 vs. Alabama, 01/25/18
FGA:	12 vs. South Carolina, 01/21/18
FTM:	3 vs. Auburn, 02/01/18
FTA:	4, twice, last vs. Auburn, 02/01/18
3FGM:	2, twice, last vs. LSU, 02/04/18
3FGA:	4 at MTSU, 12/28/17
O-REBOUNDS:	5, twice, last vs. South Carolina, 01/21/18
D-REBOUNDS:	9 at Arkansas, 01/29/18
TOTAL REBOUND	os: 12 at Arkansas, 01/29/18
Assists:	4 vs. Auburn, 02/01/18
Вьоскя:	3 vs. Morehead State, 11/22/17
STEALS:	2, 4x, last vs. Auburn, 02/01/18
MINUTES:	35, twice, last vs. Auburn, 02/01/18

cureer nights
12, twice, last vs. Alabama, 01/25/18
6 vs. Alabama, 01/25/18
12 vs. South Carolina, 01/21/18

POINTS:

FGM:

FGA:	12 vs. South Carolina, 01/21/18
FTM:	3 vs. Auburn, 02/01/18
FTA:	4, twice, last vs. Auburn, 02/01/18
3FGM:	2, twice, last vs. LSU, 02/04/18
3FGA:	4 at MTSU, 12/28/17
O-REBOUNDS:	5, twice, last vs. South Carolina, 01/21/18
D-REBOUNDS:	9 at Arkansas, 01/29/18
TOTAL REBOUND	s: 12 at Arkansas, 01/29/18
Assists:	4 vs. Auburn, 02/01/18
Вьоскя:	3 vs. Morehead State, 11/22/17
STEALS:	2, 4x, last vs. Auburn, 02/01/18
MINUTES:	35, twice, last vs. Auburn, 02/01/18

Extras

	17-18	Career
Scored 10+ Points	3	3
Scored 15+ Points	-	-
Scored 20+ Points	-	-
Made 3+ 3FG	-	-
Double-figure Rebounds	1	1
Double-doubles	-	-
3+ Assists	1	1
2+ Steals	4	4
Led UK in Scoring	-	-
Led UK in Rebounds	4	4
Led UK in Assists	-	-
Led UK in Steals	2	2
Led UK in Blocks	6	6

KeKe McKinney's Career Stats

Year	GP-GS MIN	FG-FGA	PCT	3FG-FGA	PCT	FT-FTA	PCT	OFF-DEF	TOT-AVG	PF-FO	Α	TO	BLK	ST	PTS-AVG
2017-18	25-12 482-19.3	45-118	.381	11-41	.268	13-18	.722	36-51	87-3.5	50-2	16	38	13	18	114-4.6
TOTAL	25-12 482-19.3	45-118	.381	11-41	.268	13-18	.722	36-51	87-3.5	50-2	16	38	13	18	114-4.6

4

Maci Morris • 6-0 • Guard • Junior

PINEVILLE, KY. (BELL COUNTY HS)

2017-18 (Junior)



- Ranks 27th among Kentucky's all-time scorers with 1,074 career points.
- Entered UK's 1,000 point club by opening the Auburn game with back-to-back 3s.
- Morris leads UK with 16.1 points per game.
- Leads the team in 3s made this season with 57.
- Ranks seventh nationally (Div. I) and leads the SEC in 3-point shooting percentage at 46.7
- Ranks No. 7 on Kentucky's list of all-time three pointers made with 159.
- Scored in double digits in all but three contests this season.
- Missed the Vanderbilt game with a bruised knee bone.
- Has scored 20 or more points in seven games this season, after only having one game with 20+ points prior to this season.
- Led UK with 21 points vs. No. 2 Mississippi State on Sunday.
- Matched her season high with 22 points at No. 15 Missouri, scoring 17 of those points in the second half.
- Led Kentucky with 19 points and a career-high four assists vs. No. 10 South Carolina.
- Matched a season-high 22 points to lead all scorers vs. No. 19 Texas A&M.
- Posted her second 20+ point game of the season against No. 9/9 Baylor, scoring a season-high 22 points on 5-of-8 3-point shooting.
- Posted 20 points in the win at Washington State for her second career 20+ performance.
- Recorded her first career double-double this season vs. Gardner-Webb with 10 points and a career-high 10 boards.

Morris' 2017-18 Game-by-Game Statistics											
Opponent	Min	FG-A	3PT-A	FT-A	O-D-T	PF	Α	то	BS	ST	PTS
vs. Sacramento St.	16*	4-8	2-3	2-2	1-3-4	3	2	1	0	1	12
vs. Gardner-Webb	32*	4-13	0-5	2-2	1-9-10	2	4	2	3	1	10
at Montana	31*	5-8	3-6	3-3	0-2-2	4	2	2	1	0	16
at Washington St.	32*	7-16	3-6	3-4	2-4-6	2	1	4	0	1	20
vs. Morehead St.	23*	7-8	5-6	0-0	0-2-2	2	3	2	0	3	19
vs. Marshall	28*	6-13	3-6	0-0	1-2-3	2	2	0	0	2	15
at Baylor	35*	7-17	5-8	3-6	0-5-5	2	0	3	0	0	22
vs. Tennessee Tech	17*	6-7	2-2	2-2	1-5-6	2	2	1	3	1	16
vs. Evansville	21*	8-9	4-5	0-0	0-2-2	1	3	0	2	0	20
at FGCU	33*	2-4	1-1	1-2	0-3-3	5	2	0	0	0	6
at Miami (Fla.)	35*	7-22	2-8	2-2	2-5-7	3	1	4	1	2	18
vs. Louisville	40*	6-13	1-3	3-4	0-5-5	1	0	4	1	0	16
vs. California	34*	9-26	3-7	0-0	3-5-8	3	0	1	0	1	21
at Middle Tennessee	35*	5-12	0-3	3-3	0-4-4	2	3	2	0	2	13
vs. Tennessee	29*	6-14	3-8	3-3	0-2-2	4	0	1	0	3	18
at TAMU	38*	9-18	2-6	2-2	0-3-3	2	4	4	0	0	22
vs Georgia	21*	4-10	0-3	1-3	0-0-0	1	0	1	1	2	9
at Florida	20*	2-4	0-1	1-2	1-5-6	0	2	1	0	1	5
at Vanderbilt				DN	D - Left K	nee					
vs. South Carolina	30*	6-15	2-5	5-5	0-1-1	3	4	2	0	2	19
vs. Alabama	28*	7-11	2-4	0-0	0-1-1	3	1	2	1	1	16
at Arkansas	28*	4-12	1-3	2-2	1-1-2	1	0	1	0	0	11
vs. Auburn	25*	5-10	5-7	3-3	0-2-2	1	1	6	0	1	18
vs. LSU	32*	6-14	3-6	2-2	0-2-2	1	4	2	0	0	17
at Missouri	32*	9-17	3-5	1-2	1-1-2	4	0	2	0	1	22
at Mississippi St.	31*	7-15	2-5	5-5	1-3-4	5	2	4	0	0	21
vs. Arkansas											
at South Carolina											
at Ole Miss											
vs. Mississippi St.											
4											

2017-18 Season Highs

POINTS:	22, 3x, last at Mizzou, 02/08/18
FGM:	9, 3x, last at Mizzou, 02/08/18
FGA:	26 vs. Cal, 12/21/17
FTM:	5, twice, last at Miss. St., 02/11/18
FTA:	6 at Baylor, 11/30/17 7
3FGM:	5, 3x, last vs. Auburn, 02/01/18
3FGA:	8, 3x, last vs. Tennessee, 12/31/17
O-REBOUNDS:	3 vs. Cal, 12/21/17
D-REBOUNDS:	9 vs. Gardner-Webb, 11/12/17
TOTAL REBOUNI	os: 10 vs. Gardner-Webb, 11/12/17
Assists:	4, 4x, last vs. LSU, 02/04/18
Вьоскя:	3, twice, last vs. Tennessee Tech, 12/03/17
STEALS:	3, twice, last vs. Tennessee, 12/31/17
MINUTES:	40 vs. Louisville, 12/17/17

Career Highs

POINTS:	29 vs. Arizona St., 12/11/16
FGM:	9, 4x, last at Mizzou, 02/08/18
FGA:	26 vs. Cal, 12/21/17
FTM:	9 vs. Arizona St., 12/11/16
FTA:	9 vs. Arizona St., 12/11/16
3FGM:	5, 5x, last vs. Auburn, 02/01/18
3FGA:	10 at Auburn, 01/22/17
O-REBOUNDS:	3, twice, last vs. Cal, 12/21/17
D-REBOUNDS:	9, twice, last vs. Gardner-Webb, 11/12/17
TOTAL REBOUN	DS: 10 vs. Gardner-Webb, 11/12/17
Assists:	4, 6x, last vs. LSU, 02/04/18
Вьоскя:	3, twice, last vs. Tennessee Tech, 12/03/17
STEALS:	3, twice, last vs. Tennessee, 12/31/17
MINUTES:	42 at Louisville, 12/04/16

Extras

	17-18	Career
Scored 10+ Points	22	60
Scored 15+ Points	18	29
Scored 20+ Points	7	8
Made 3+ 3FG	11	23
Double-figure Rebounds	1	1
Double-doubles	1	1
3+ Assists	7	18
2+ Steals	7	14
Led UK in Scoring	15	20
Led UK in Rebounds	2	4
Led UK in Assists	6	10
Led UK in Blocks	5	16

Maci Morris' Career Stats

Year	GP-GS MIN	FG-FGA	PCT	3FG-FGA	PCT	FT-FTA	PCT	OFF-DEF	TOT-AVG	PF-FO	Α	TO	BLK	ST	PTS-AVG
2015-16	33-33 820-24.8	101-254	.398	49-125	.392	30-35	.857	8-77	85-2.6	78-4	31	54	7	19	281-8.5
2016-17	33-33 1078-32.	7 132-383	.345	53-164	.323	74-84	.881	13-78	91-2.8	90-2	52	83	20	20	391-11.8
2017-18	24-24 695-29.0	141-301	.468	55-117	.470	44-54	.815	14-74	88-3.7	54-1	41	48	13	25	381-15.9
TOTAL	90-90 2593-28.	8 374-938	.399	157-406	.387	148-173	.855	35-229	264-2.9	222-7	124	185	40	64	1053-11.7

* Started game



Amanda Paschal • 5-7 • Guard • Junior

Brooklyn, N.Y. (Gulf Coast State College/Chipley HS)



2017-18 (Junior)

- Had her fourth double-digit scoring performance of the season vs. LSU, adding 10 points to go with a career-high four assists.
- Matched her career high with five made field goals in the win at Arkansas.
- Came in clutch off the bench in the win over Florida, adding 12 points, 10 of which were in the second half.
- Played a season-high 20 minutes against Morehead State, going 5-of-8 from the floor to score in double-digits for the first time with 11 points.
- Provided important minutes on both ends of the court against Washington State, posting a career-high eight points with a career-best three assists and three rebounds.
- Had four points, five rebounds and two dimes vs. GWU on Nov. 12.
- Added five points in 17 minutes of action in her Kentucky debut vs. Sacramento State.
- Experienced player that won a junior college national championship.
- Missed her second year of junior college with an injury, but came into summer workouts motivated and was able to participate in summer workouts.

		Pascha	l's 201	7-18 (ame-by	-Game	Statis	tics			
Opponent	Min	FG-A	3PT-A	FT-A	O-D-T	PF	Α	то	BS	ST	PTS
vs. Sacramento St.	17	1-2	0-1	3-4	0-0-0	0	2	0	0	0	5
vs. Gardner-Webb	15	2-4	0-1	0-0	1-4-5	1	2	0	0	0	4
at Montana	8	0-2	0-1	0-0	0-1-1	1	1	1	0	0	0
at Washington St.	15	4-7	0-1	0-0	2-1-3	0	3	1	0	0	8
vs. Morehead St.	20	5-8	0-1	1-3	1-1-2	0	2	0	0	0	11
vs. Marshall	11	0-4	0-0	2-2	4-1-5	0	0	1	0	0	2
at Baylor	17	0-2	0-0	0-2	2-1-3	1	3	0	0	0	0
vs. Tennessee Tech	15	1-2	0-0	1-2	1-1-2	1	2	2	0	0	3
vs. Evansville	8	2-3	1-1	0-0	0-2-2	0	0	0	0	0	5
at FGCU	9	1-5	0-1	0-0	0-1-1	0	0	0	0	0	2
at Miami (Fla.)	20	1-3	0-1	2-2	1-1-2	3	1	0	0	1	4
vs. Louisville	4	0-1	0-0	1-2	0-0-0	1	0	0	0	0	1
vs. California				DN	P - Coach	's Decisi	on				
at Middle Tennessee	10	1-2	0-0	0-0	0-2-2	1	0	0	0	0	2
vs. Tennessee				DN	P - Coach	's Decisi	on				
at TAMU	3	0-1	0-0	0-0	0-0-0	0	0	1	0	0	0
vs Georgia	4	0-0	0-0	1-2	0-0-0	0	0	0	0	0	1
at Florida	21	5-8	2-3	0-0	0-0-0	1	1	1	0	2	12
at Vanderbilt	31	1-8	0-2	0-2	2-0-2	1	2	2	0	0	2
vs. South Carolina	4	0-0	0-0	0-0	1-0-1	0	0	0	0	0	0
vs. Alabama	10	1-1	0-0	0-0	1-0-1	0	2	0	0	0	2
at Arkansas	22	5-10	0-1	0-0	1-2-3	2	0	1	0	2	10
vs. Auburn	28	2-4	0-2	1-1	1-2-3	0	2	2	0	1	5
vs. LSU	26	4-6	1-2	1-3	2-2-4	1	4	1	0	1	10
at Missouri	13	1-3	0-1	0-0	1-0-1	0	0	0	0	1	2
at Mississippi St.	24	2-5	0-0	3-3	1-1-2	1	1	2	0	0	7
vs. Arkansas											
at South Carolina											
at Ole Miss											
vs. Mississippi St.											
* Started game											

2017-18 Season Highs

POINTS:	12 at Florida, 01/11/18
FGM:	5, 3x, last at Arkansas, 01/29/18
FGA:	10 at Arkansas, 01/29/18
FTM:	3, twice, last at Miss. St., 02/11/18
FTA:	4 vs. Sacramento St., 11/10/17
3FGM:	2 at Florida, 01/11/18
3FGA:	3 at Florida, 01/11/18
O-REBOUNDS:	4 vs. Marshall, 11/26/17
D-REBOUNDS:	4 vs. Gardner-Webb, 11/12/17
TOTAL REBOUNDS:	5, twice, last vs. Marshall, 11/26/17
Assists:	4 vs. LSU, 02/04/18
Вьоскя:	-
STEALS:	2, twice, last at Arkansas, 01/29/18
MINUTES:	31 at Vanderbilt, 01/15/18

Career Highs

POINTS:	12 at Florida, 01/11/18
FGM:	5, 3x, last at Arkansas, 01/29/18
FGA:	10 at Arkansas, 01/29/18
FTM:	3, twice, last at Miss. St., 02/11/18
FTA:	4 vs. Sacramento St., 11/10/17
3FGM:	2 at Florida, 01/11/18
3FGA:	3 at Florida, 01/11/18
O-REBOUNDS:	4 vs. Marshall, 11/26/17
D-REBOUNDS:	4 vs. Gardner-Webb, 11/12/17
TOTAL REBOUNDS:	5, twice, last vs. Marshall, 11/26/17
Assists:	4 vs. LSU, 02/04/18
BLOCKS:	-
STEALS:	2, twice, last at Arkansas, 01/29/18
MINUTES:	31 at Vanderbilt, 01/15/18

Extras

	17-18	Career
Scored 10+ Points	4	4
Scored 15+ Points	-	-
Scored 20+ Points	-	-
Double-figure Rebounds	-	-
Double-doubles	-	-
3+ Assists	3	3
2+ Steals	2	2
Led UK in Scoring	-	-
Led UK in Rebounds	1	1
Led UK in Assists	-	-
Led UK in Steals	1	1
Led UK in Blocks	-	-

Amanda Paschal's Career Stats

									_						
Year	GP-GS MIN	FG-FGA	PCT	3FG-FGA	PCT	FT-FTA	PCT	OFF-DEF	TOT-AVG	PF-FO	Α	TO	BLK	ST	PTS-AVG
2017-18	23-0 331-14.4	37-86	.430	4-19	.211	13-25	.520	20-22	42-1.8	14-0	27	13	0	8	91-4.0
TOTAL	23-0 331-144	37-86	430	<i>A</i> -19	211	13-25	520	20-22	42-1.8	14-0	27	13	Λ	8	91-4 0

14

Tatyana Wyatt • 6-2 • Forward • Freshman

COLUMBUS, GA. (COLUMBUS HS)



2017-18 (Freshman)

- Third in scoring for Kentucky, averaging 7.2 points per game.
- Has made four starts for the Wildcats in her rookie campaign.
- Sat out eight games this season due to concussion protocol.
- Made her third career start at Florida, adding six points and a career-high six defensive rebounds.
- Had a career-high five defensive boards vs. No. 7 Tennessee.
- Added 10 points vs. No. 24 Cal on Dec. 21.
- Scored in double figures for the fifth time this season against No. 3 Louisville, adding 10 points.
- Made her first career start against FGCU, playing a season-high 20 minutes, scoring 11 points with eight rebounds.
- Recorded her first career double-double against Evansville with 20 points and 10 rebounds.
- The first player on the team to record a 20-10 game this season.
- Played a then-season-high 16 minutes against Tennessee Tech, adding 12 points on 6-of-9 shooting.
- Added 13 points in just 15 minutes of play in her collegiate debut vs. Sacramento State, going 5-of-6 from the floor, and 2-of-3 from the charity stripe in the contest.
- Was the highest-scoring newcomer in Kentucky's season opener.

Opponent Min FG-A 3PT-A FT-A O-D-T PF A TO BS ST PTS vs. Sacramento St. 15 5-6 1-2 2-3 0-2-2 2 0 1 0 1 13 vs. Gardner-Webb at Montana DND - Concussion Protocol at Washington St. DND - Concussion Protocol vs. Morehead St. DND - Concussion Protocol vs. Marshall DND - Concussion Protocol at Baylor 13 1-7 1-3 0-2 3-1-4 4 0 2 0 0 3 vs. Tennessee Tech 16 6-9 0-1 0-1 2-1-3 3 2 2 3 0 12 vs. Evansville 19 8-11 1-2 3-4 8-2-10 0 0 2 1 1 1 1 1 1 1 1 1 1 1 1 1 1 1 1
vs. Gardner-Webb at Montana at Washington St. vs. Morehead St. vs. Marshall at Baylor 13 1-7 1-3 0-2 3-1-4 4 0 2 0 0 3 vs. Tennessee Tech 16 6-9 0-1 0-1 2-1-3 3 2 2 3 0 12 vs. Evansville 19 8-11 1-2 3-4 8-2-10 0 0 0 2 1 1 1 20 at FGCU 20* 5-12 0-2 1-1 5-3-8 4 1 4 1 1 1 1 at Miami (Fla.) 20* 2-8 2-4 0-0 1-1-2 2 0 1 0 0 0 0 1 0 0 0 0 0 0 0 0 0 0 0
at Montana
at Washington St. vs. Morehead St. vs. Marshall at Baylor 13 1-7 1-3 0-2 3-1-4 4 0 2 0 0 3 vs. Tennessee Tech 16 6-9 0-1 0-1 2-1-3 3 2 2 3 0 12 vs. Evansville 19 8-11 1-2 3-4 8-2-10 0 0 0 2 1 1 20 at Mamini (Fla.) 20* 5-12 0-2 1-1 5-3-8 4 1 4 1 1 1 11 at Miami (Fla.) 20* 2-8 2-4 0-0 1-1-2 2 0 1 0 0 6 vs. California 23 3-7 2-3 2-2 4-2-6 4 1 1 0 1 10 at Middle Tennessee 22 2-4 1-3 4-4 0-2-2 3 1 2 1 0 9 vs. Tennessee 18 2-5 0-1 0-0 1-5-6 0 0 0 0 1 4 at TAMU 12 2-2 0-0 2-2 0-1-1 1 0 1 1 0 2 at Florida 33* 3-11 0-2 0-0 0-6-6 2 0 2 0 0 6 at Vanderbilt 18* 1-8 0-1 0-0 0-4-4 5 0 1 0 1 2 DND - Concussion Protocol
vs. Morehead St. vs. Marshall at Baylor 13 1-7 1-3 0-2 3-1-4 4 0 2 0 0 3 vs. Tennessee Tech 16 6-9 0-1 0-1 2-1-3 3 2 2 3 0 12 vs. Evansville 19 8-11 1-2 3-4 8-2-10 0 0 0 2 1 1 20 at FGCU 20* 5-12 0-2 1-1 5-3-8 4 1 4 1 1 1 1 1 at Miami (Fla.) 20* 2-8 2-4 0-0 1-1-2 2 0 1 0 0 0 0 1 0 0 6 vs. Louisville 19 3-6 1-2 3-4 0-2-2 2 0 0 0 0 0 1 0 1 0 1 1 0 1 1 1 0 1 1 1 0 1 1 1 0 1 1 0
vs. Marshall at Baylor 13 1-7 1-3 0-2 3-1-4 4 0 2 0 0 3 vs. Tennessee Tech 16 6-9 0-1 0-1 2-1-3 3 2 2 3 0 12 vs. Evansville 19 8-11 1-2 3-4 8-2-10 0 0 0 2 1 1 20 at FGCU 20* 5-12 0-2 1-1 5-3-8 4 1 4 1 1 1 1 1 at Miami (Fla.) 20* 2-8 2-4 0-0 1-1-2 2 0 1 0 0 0 0 1 0 0 0 0 1 1 1 1 1 1 1
at Baylor 13 1-7 1-3 0-2 3-1-4 4 0 2 0 0 3 vs. Tennessee Tech 16 6-9 0-1 0-1 2-1-3 3 2 2 3 0 12 vs. Evansville 19 8-11 1-2 3-4 8-2-10 0 0 2 1 1 20 at FGCU 20* 5-12 0-2 1-1 5-3-8 4 1 4 1 1 1 11 at Miami (Fla.) 20* 2-8 2-4 0-0 1-1-2 2 0 1 0 0 6 vs. Louisville 19 3-6 1-2 3-4 0-2-2 2 0 0 0 0 0 10 vs. California 23 3-7 2-3 2-2 4-2-6 4 1 1 0 1 1 at Middle Tennessee 22 2-4 1-3 4-4 0-2-2 3 1 2 1 0 9 vs. Tennessee 18 2-5 0-1 0-0 1-5-6 0 0 0 0 1 4 at TAMU 12 2-2 0-0 2-2 0-1-1 1 0 0 0 6 vs Georgia 10 0-4 0-0 2-4 0-1-1 1 0 1 1 0 2 at Florida 33* 3-11 0-2 0-0 0-6-6 2 0 2 0 0 6 at Vanderbilt 18* 1-8 0-1 0-0 0-4-4 5 0 1 0 1 2 vs. South Carolina DND - Concussion Protocol at Arkansas
vs. Tennessee Tech 16 6-9 0-1 0-1 2-1-3 3 2 2 3 0 12 vs. Evansville 19 8-11 1-2 3-4 8-2-10 0 0 2 1 1 20 at FGCU 20* 5-12 0-2 1-1 5-3-8 4 1 4 1 1 1 11 at Miami (Fla.) 20* 2-8 2-4 0-0 1-1-2 2 0 1 0 0 6 vs. Louisville 19 3-6 1-2 3-4 0-2-2 2 0 0 0 0 0 10 vs. California 23 3-7 2-3 2-2 4-2-6 4 1 1 0 1 1 0 1 10 at Middle Tennessee 22 2-4 1-3 4-4 0-2-2 3 1 2 1 0 9 vs. Tennessee 18 2-5 0-1 0-0 1-5-6 0 0 0 0 1 4 4 at TAMU 12 2-2 0-0 2-2 0-1-1 1 0 0 0 6 0 0 0 0 0 0 0 0 0 0 0 0 0 0
vs. Evansville 19 8-11 1-2 3-4 8-2-10 0 0 2 1 1 20 at FGCU 20* 5-12 0-2 1-1 5-3-8 4 1 4 1 1 1 1 1 at Miami (Fla.) 20* 2-8 2-8 2-4 0-0 1-1-2 2 0 1 0 0 0 6 vs. Louisville 19 3-6 1-2 3-4 0-2-2 2 0 0 0 0 0 10 vs. California 23 3-7 2-3 2-2 4-2-6 4 1 1 0 1 10 at Middle Tennessee 22 2-4 1-3 4-4 0-2-2 3 1 2 1 0 9 vs. Tennessee 18 2-5 0-1 0-0 1-5-6 0 0 0 0 1 4 at TAMU 12 2-2 0-0 2-2 0-1-1 1 0 0 0 0 6 vs Georgia 10 0-4 0-0 2-4 0-1-1 1 0 1 1 0 2 at Florida 33* 3-11 0-2 0-0 0-6-6 2 0 2 0 0 0 0 6 at Vanderbilt 18* 1-8 0-1 0-0 0-4-4 5 0 1 0 1 0 1 2 vs. South Carolina DND - Concussion Protocol at Arkansas
at FGCU 20* 5-12 0-2 1-1 5-3-8 4 1 4 1 1 1 11 at Miami (Fla.) 20* 2-8 2-4 0-0 1-1-2 2 0 1 0 0 6 vs. Louisville 19 3-6 1-2 3-4 0-2-2 2 0 0 0 0 0 10 vs. California 23 3-7 2-3 2-2 4-2-6 4 1 1 0 1 10 at Middle Tennessee 22 2-4 1-3 4-4 0-2-2 3 1 2 1 0 9 vs. Tennessee 18 2-5 0-1 0-0 1-5-6 0 0 0 0 0 1 4 4 at TAMU 12 2-2 0-0 2-2 0-1-1 1 0 0 0 0 6 vs Georgia 10 0-4 0-0 2-4 0-1-1 1 0 1 1 0 2 at Florida 33* 3-11 0-2 0-0 0-6-6 2 0 2 0 0 6 at Vanderbilt 18* 1-8 0-1 0-0 0-4-4 5 0 1 0 1 2 2 vs. South Carolina DND - Concussion Protocol at Arkansas
at Miami (Fla.) 20* 2-8 2-4 0-0 1-1-2 2 0 1 0 0 6 evs. Louisville 19 3-6 1-2 3-4 0-2-2 2 0 0 0 0 0 10 vs. California 23 3-7 2-3 2-2 4-2-6 4 1 1 0 1 0 1 10 at Middle Tennessee 22 2-4 1-3 4-4 0-2-2 3 1 2 1 0 9 vs. Tennessee 18 2-5 0-1 0-0 1-5-6 0 0 0 0 0 1 4 at TAMU 12 2-2 0-0 2-2 0-1-1 1 0 0 0 0 0 6 evs Georgia 10 0-4 0-0 2-4 0-1-1 1 0 1 1 0 2 at Florida 33* 3-11 0-2 0-0 0-6-6 2 0 2 0 0 6 at Vanderbilt 18* 1-8 0-1 0-0 0-4-4 5 0 1 0 1 2 vs. South Carolina DND - Concussion Protocol at Arkansas
vs. Louisville 19 3-6 1-2 3-4 0-2-2 2 0 0 0 0 0 10 vs. California 23 3-7 2-3 2-2 4-2-6 4 1 1 0 1 0 1 10 at Middle Tennessee 22 2-4 1-3 4-4 0-2-2 3 1 2 1 0 9 vs. Tennessee 18 2-5 0-1 0-0 1-5-6 0 0 0 0 0 1 4 4 at TAMU 12 2-2 0-0 2-2 0-1-1 1 0 0 0 0 0 6 vs Georgia 10 0-4 0-0 2-4 0-1-1 1 0 1 1 0 2 at Florida 33* 3-11 0-2 0-0 0-6-6 2 0 2 0 0 6 at Vanderbilt 18* 1-8 0-1 0-0 0-4-4 5 0 1 0 1 2 vs. South Carolina DND - Concussion Protocol vs. Alabama DND - Concussion Protocol at Arkansas
vs. California 23 3-7 2-3 2-2 4-2-6 4 1 1 0 1 0 1 10 at Middle Tennessee 22 2-4 1-3 4-4 0-2-2 3 1 2 1 0 9 vs. Tennessee 18 2-5 0-1 0-0 1-5-6 0 0 0 0 0 1 4 at TAMU 12 2-2 0-0 2-2 0-1-1 1 0 0 0 0 0 6 vs Georgia 10 0-4 0-0 2-4 0-1-1 1 0 1 1 0 2 at Florida 33* 3-11 0-2 0-0 0-6-6 2 0 2 0 0 6 at Vanderbilt 18* 1-8 0-1 0-0 0-4-4 5 0 1 0 1 2 vs. South Carolina DND - Concussion Protocol vs. Alabama DND - Concussion Protocol at Arkansas
at Middle Tennessee 22 2-4 1-3 4-4 0-2-2 3 1 2 1 0 9 vs. Tennessee 18 2-5 0-1 0-0 1-5-6 0 0 0 0 0 1 4 at TAMU 12 2-2 0-0 2-2 0-1-1 1 0 0 0 0 0 6 vs Georgia 10 0-4 0-0 2-4 0-1-1 1 0 1 1 0 2 at Florida 33* 3-11 0-2 0-0 0-6-6 2 0 2 0 0 6 at Vanderbilt 18* 1-8 0-1 0-0 0-4-4 5 0 1 0 1 2 vs. South Carolina vs. Alabama DND - Concussion Protocol at Arkansas DND - Concussion Protocol
vs. Tennessee 18 2-5 0-1 0-0 1-5-6 0 0 0 0 0 1 4 at TAMU 12 2-2 0-0 2-2 0-1-1 1 0 0 0 0 0 6 vs Georgia 10 0-4 0-0 2-4 0-1-1 1 0 1 1 0 2 at Florida 33* 3-11 0-2 0-0 0-6-6 2 0 2 0 0 6 at Vanderbilt 18* 1-8 0-1 0-0 0-4-4 5 0 1 0 1 2 vs. South Carolina vs. Alabama DND - Concussion Protocol at Arkansas DND - Concussion Protocol
at TAMU 12 2-2 0-0 2-2 0-1-1 1 0 0 0 0 0 6 evs Georgia 10 0-4 0-0 2-4 0-1-1 1 0 1 1 0 2 at Florida 33* 3-11 0-2 0-0 0-6-6 2 0 2 0 0 6 at Vanderbilt 18* 1-8 0-1 0-0 0-4-4 5 0 1 0 1 2 evs. South Carolina DND - Concussion Protocol vs. Alabama DND - Concussion Protocol at Arkansas DND - Concussion Protocol
vs Georgia 10 0-4 0-0 2-4 0-1-1 1 0 1 1 0 2 at Florida 33* 3-11 0-2 0-0 0-6-6 2 0 2 0 0 6 at Vanderbilt 18* 1-8 0-1 0-0 0-4-4 5 0 1 0 1 2 vs. South Carolina DND - Concussion Protocol vs. Alabama DND - Concussion Protocol at Arkansas DND - Concussion Protocol
at Florida 33* 3-11 0-2 0-0 0-6-6 2 0 2 0 0 6 at Vanderbilt 18* 1-8 0-1 0-0 0-4-4 5 0 1 0 1 2 vs. South Carolina DND - Concussion Protocol vs. Alabama DND - Concussion Protocol at Arkansas DND - Concussion Protocol
at Vanderbilt 18* 1-8 0-1 0-0 0-4-4 5 0 1 0 1 2 vs. South Carolina DND - Concussion Protocol vs. Alabama DND - Concussion Protocol at Arkansas DND - Concussion Protocol
vs. South Carolina DND - Concussion Protocol vs. Alabama DND - Concussion Protocol at Arkansas DND - Concussion Protocol
vs. Alabama DND - Concussion Protocol at Arkansas DND - Concussion Protocol
at Arkansas DND - Concussion Protocol
1 00 00 011 0 0 0 0 0 0 0 0 0 0 0 0 0 0
vs. Addum 1 0-0 0-0 0-1-1 0 0 0 0 0
vs. LSU 8 1-1 0-0 0-0 1-2-3 2 1 0 0 0 2
at Missouri 18 1-3 1-3 3-3 1-0-1 4 0 0 0 1 6
at Mississippi St. 16 1-5 0-2 1-2 4-3-7 3 0 0 0 0 3
vs. Arkansas
at South Carolina
at Ole Miss
vs. Mississippi St.
* Started game

2017-18 Season Highs

POINTS:	20 vs. Evansville, 12/05/17
FGM:	8 vs. Evansville, 12/05/17
FGA:	12 at FGCU, 12/08/17
FTM:	4 at MTSU, 12/28/17
FTA:	4, 4x, last vs. Georgia, 01/07/18
3FGM:	2, twice, last vs. Cal, 12/21/17
3FGA:	4 at Miami, 12/10/17
O-REBOUNDS:	8 vs. Evansville, 12/05/17
D-REBOUNDS:	6 at Florida, 01/11/18
TOTAL REBOUNDS:	10 vs. Evansville, 12/05/17
Assists:	2 vs. Tennessee Tech, 12/03/17
BLOCKS:	3 vs. Tennessee Tech, 12/03/17
STEALS:	1, 7x, last at Mizzou, 02/08/18
MINUTES:	33 at Florida, 01/11/18

Career Highs

POINTS:	20 vs. Evansville, 12/05/17
FGM:	8 vs. Evansville, 12/05/17
FGA:	12 at FGCU, 12/08/17
FTM:	4 at MTSU, 12/28/17
FTA:	4, 4x, last vs. Georgia, 01/07/18
3FGM:	2, twice, last vs. Cal, 12/21/17
3FGA:	4 at Miami, 12/10/17
O-REBOUNDS:	8 vs. Evansville, 12/05/17
D-REBOUNDS:	6 at Florida, 01/11/18
TOTAL REBOUNDS:	10 vs. Evansville, 12/05/17
ASSISTS:	2 vs. Tennessee Tech, 12/03/17
Вьоскя:	3 vs. Tennessee Tech, 12/03/17
STEALS:	1, 7x, last at Mizzou, 02/08/18
MINUTES:	33 at Florida, 01/11/18

Extras

17-18	Career
6	6
1	1
1	1
-	-
1	1
1	1
-	-
-	-
1	1
2	2
-	-
1	1
2	2
	1 1 1 1 1 1 1

Tatyana Wyatt's Career Stats

Year	GP-GS MIN	FG-FGA	PCT	3FG-FGA	PCT	FT-FTA	PCT	OFF-DEF	TOT-AVG	PF-FO	Α	то	BLK	ST	PTS-AVG
2017-18	17-4 285-16.8	45-104	.433	10-29	.345	22-30	.733	26-36	62-3.6	39-1	6	19	7	7	122-7.2
TOTAL	17-4 285-16.8	45-104	.433	10-29	.345	22-30	.733	26-36	62-3.6	39-1	6	19	7	7	122-7.2



Jessica Hardin • 5-8 • Guard • R-Senior

MONTICELLO, KY. (BELLARMINE/WAYNE COUNTY HS)



2017-18 (Redshirt-Senior)

- Scored three points vs. Morehead State on 1-of-2 3-point shooting.
- Added one 3-pointer and one assist in the win over GWU.
- Played five minutes with one assist in UK's 2017-18 season opener.
- Former Kentucky high school standout that played at Bellarmine her freshman season before transferring to UK to focus on academics.
- Walked on the team during the summer of 2016 and impressed the coaches with her work ethic and skill and was awarded a scholarship at the end of summer workouts.
- Played in 16 games with 12.3 minutes per game in 2016-17, missing significant time after non-conference play due to a concussion.
- Led the Wildcats in 3-point percentage last season, going 12-of-33 from long range.

		пагин	1 5 201)-10 G	iaille-by	-Gaine	Statis	tics			
Opponent	Min	FG-A	3PT-A	FT-A	O-D-T	PF	Α	то	BS	ST	PTS
vs. Sacramento St.	5	0-0	0-0	0-0	0-0-0	0	1	1	0	0	0
vs. Gardner-Webb	-Webb 7 1-2 1-2 0-0 0-1-1 1 1 0 0 3										
at Montana	8	0-2	0-1	0-0	0-0-0	0	0	0	0	0	0
at Washington St.	3	0-2	0-2	0-0	0-0-0	1	0	0	0	1	0
vs. Morehead St.	6	1-3	1-2	0-0	0-1-1	1	0	0	0	0	3
vs. Marshall	7	0-1	0-1	0-0	0-0-0	0	1	0	0	0	0
at Baylor				DN	P - Coach	's Decisi	on				
vs. Tennessee Tech	6	1-2	1-2	0-0	0-1-1	1	0	1	0	1	3
vs. Evansville	6	0-1	0-1	1-2	0-0-0	0	0	0	0	0	1
at FGCU				DN	P - Coach	's Decisi	on				
at Miami (Fla.)	3	0-0	0-0	0-0	0-1-1	0	0	0	0	0	0
vs. Louisville				DN	P - Coach	's Decisi	on				
vs. California	ifornia DNP - Coach's Decision										
at Middle Tennessee				DN	P - Coach	's Decisi	on				
vs. Tennessee				DN	P - Coach	's Decisi	on				
at TAMU				DN	P - Coach	's Decisi	on				
vs Georgia				DN	P - Coach	's Decisi	on				
at Florida				DN	P - Coach	's Decisi	on				
at Vanderbilt				DN	P - Coach	's Decisi	on				
vs. South Carolina				DN	P - Coach	's Decisi	on				
vs. Alabama	1	0-1	0-1	0-0	0-1-1	0	0	0	0	0	0
at Arkansas				DN	P - Coach	's Decisi	on				
vs. Auburn	1	0-0	0-0	0-0	0-0-0	0	0	1	0	0	0
vs. LSU				DN	P - Coach	's Decisi	on				
at Missouri				DN	P - Coach	's Decisi	on				
at Mississippi St.				DN	P - Coach	's Decisi	on				
vs. Arkansas											
at South Carolina	lina										
at Ole Miss	Ole Miss										
vs. Mississippi St.	vs. Mississippi St.										
* Started game	Started game										

Hardin's 2017-18 Game-by-Game Statistics

2017-18 Season Highs

POINTS:	3 , $3x$, last vs. Tennessee Tech, $12/03/17$
FGM:	1, 3x, last vs. Tennessee Tech, 12/03/17
FGA:	3 vs. Morehead State, 11/22/17
FTM:	1 vs. Evansville, 12/05/17
FTA:	2 vs. Evansville, 12/05/17
3FGM:	1, 3x, last vs. Tennessee Tech, 12/03/17
3FGA:	2, 4x, last vs. Tennessee Tech, 12/03/17
O-REBOUNDS:	-
D-REBOUNDS:	1, 4x, last at Miami, 12/10/17
TOTAL REBOUNDS:	1, 4x, last at Miami, 12/10/17
ASSISTS:	1, 3x, last vs. Marshall, 11/26/17
BLOCKS:	-
STEALS:	1 vs. Tennessee Tech, 12/03/17
MINUTES:	8 at Montana, 11/16/17

Career Highs

19 vs. Quincy , 02/06/14
7 vs. Quincy , 02/06/14
14, 3x, last vs. Maryville, 03/02/14
6, vs North Alabama, 11/17/13
7 vs. Truman State, 02/08/14
5, 3x, last vs. Quincy, 02/06/14
11, at Maryville, 03/02/14
5, vs. William Jewell, 01/03/14
5, vs. Missouri-St. Louis, 02/13/14
s: 7, 2x, last vs. Missouri-St. Louis, 02/13/14
3, vs. Indianapolis, 02/22/14
1, 4x, last vs. Missouri-St. Louis, 02/13/14
3, vs. Kentucky State, 11/24/13
29, vs. Southern Indiana, 01/2014

Extras

	17-18	Career
Scored 10+ Points	-	12
Scored 15+ Points	-	4
Scored 20+ Points	-	-
Made 3+ 3FG	-	10
Double-figure Rebounds	-	-
Double-doubles	-	-
3+ Assists	-	1
2+ Steals	-	4
Led UK in Scoring	-	-
Led UK in Rebounds	-	-
Led UK in Assists	-	-
Led UK in Steals	-	1
Led UK in Blocks	-	1

Jessica Hardin's Career Stats

Year	GP-GS	MIN	FG-FGA	PCT	3FG-FGA	PCT	FT-FTA	PCT	OFF-DEF	TOT-AVG	PF-FO	Α	TO	BLK	ST	PTS-AVG
2013-14*	26-16 5	535-20.5	80-217	.369	52-140	.371	37-54	.685	28-45	73-2.8	74-2	23	33	4	20	249-9.6
2016-17	16-0 1	196-12.3	15-52	.288	12-33	.364	7-9	.778	7-14	21-1.3	19-0	5	2	1	2	49-3.1
2017-18	11-0	53-4.8	3-13	.231	3-11	.273	1-2	.500	0-4	4-0.4	4-0	3	3	0	2	10-0.9
TOTAL	53-16 7	784-14.8	98-282	.348	67-184	.364	45-65	.692	35-63	98-1.8	97-2	31	38	5	24	308-5.8



Dorie Harrison • 6-3 • Center • Freshman

NASHVILLE, TENN. (HILLSBORO HS)



2017-18 (Freshman)

- Had a near double-double vs. No. 2 Mississippi State with eight points and nine boards.
- Made a career-high six field goals (6-of-7) to score 12 points vs. No. 15 Mizzou.
- Named SEC Freshman of the Week on Jan. 30 after having back-to-back games with career scoring efforts vs. Alabama and at Arkansas.
- After starting the season 18-of-37 (.486) from free throw line, is 14-of-15 (.933) from the line in the past six games.
- Led Kentucky in scoring for the first time in her career against Arkansas, scoring 16 points off the bench.
- Made a career-high six free throws, going 6-of-6 from the line at Arkansas.
- Matched her career high with nine rebounds vs. Georgia.
- Had a career-high five blocks against Evansville.
- Was Kentucky's leading rebounder at No. 9 Baylor, grabbing seven boards.
- Earned the starting spot in her regular season debut for Kentucky.
- Was just one rebound shy of a double-double vs. Sacramento State, posting 10 points and nine boards in her freshman debut.
- Scored all 10 of her points vs. Sacramento State in the second half.

Harrison's 2017-18 Game-by-Game Statistics											
Opponent	Min	FG-A	3PT-A	FT-A	O-D-T	PF	Α	то	BS	ST	PTS
vs. Sacramento St.	20*	4-11	0-0	2-5	2-7-9	3	3	2	1	0	10
vs. Gardner-Webb	21*	2-12	0-0	1-2	4-1-5	1	0	0	0	0	5
at Montana	26*	4-8	0-0	1-2	3-5-8	0	1	2	0	0	9
at Washington St.	14*	2-5	0-0	0-0	1-3-4	2	0	3	0	1	4
vs. Morehead St.	12*	2-4	0-0	1-2	0-3-3	5	2	2	1	0	5
vs. Marshall	14*	0-6	0-0	1-2	1-2-3	2	1	2	0	1	1
at Baylor	14	1-6	0-0	2-4	3-4-7	1	1	1	1	0	4
vs. Tennessee Tech	15	3-12	0-0	1-2	5-2-7	2	1	3	0	0	7
vs. Evansville	17	2-4	0-0	2-6	0-3-3	2	1	1	5	0	6
at FGCU	3	1-3	0-0	0-0	0-0-0	2	0	0	0	0	2
at Miami (Fla.)	5	1-3	0-0	0-0	0-0-0	3	0	0	0	0	2
vs. Louisville	4	1-2	0-0	0-0	0-0-0	0	0	0	0	0	2
vs. California	5	2-4	0-0	0-0	3-0-3	0	0	1	0	0	4
at Middle Tennessee	7	0-2	0-0	1-2	1-0-1	4	0	1	1	0	1
vs. Tennessee	17	4-9	0-0	1-1	0-1-1	0	0	1	1	0	9
at TAMU	9*	2-3	0-0	0-0	1-2-3	4	0	1	0	0	4
vs Georgia	25*	2-11	0-0	1-2	4-5-9	2	2	4	0	1	5
at Florida	22	3-7	0-0	1-2	1-4-5	1	2	2	0	0	7
at Vanderbilt	22	3-7	0-0	0-0	2-3-5	1	0	2	2	2	6
vs. South Carolina	30	4-11	0-0	3-5	3-4-7	3	0	3	1	1	11
vs. Alabama	27	5-9	0-0	5-6	0-5-5	3	0	1	1	1	15
at Arkansas	23	5-14	0-0	6-6	2-2-4	3	0	3	1	2	16
vs. Auburn	13	2-4	0-0	2-2	1-1-2	4	0	1	1	2	6
vs. LSU	12	2-4	0-0	1-1	0-1-1	2	0	1	1	0	5
at Missouri	23	6-7	0-0	0-0	2-2-4	3	0	1	0	0	12
at Mississippi St.	28	4-12	0-0	0-0	2-7-9	2	0	2	2	0	8
vs. Arkansas											
at South Carolina											
at Ole Miss											
vs. Mississippi St.											
* Started game											

2017-18 Season Highs

POINTS:	16 at Arkansas, 01/29/18
FGM:	6 at Mizzou, 02/08/18
FGA:	14 at Arkansas, 01/29/18
FTM:	6 at Arkansas, 01/29/18
FTA:	6, 3x, last at Arkansas, 01/29/18
3FGM:	-
3FGA:	-
O-REBOUNDS:	5 vs. Tennessee Tech, 12/03/17
D-REBOUNDS:	7, twice, last at Miss. St., 02/11/18
TOTAL REBOUNDS:	9, 3x, last at Miss. St., 02/11/18
ASSISTS:	3 vs. Sacramento St., 11/10/17
Вьоскя:	5 vs. Evansville, 12/05/17
STEALS:	2, 3x, last vs. Auburn, 02/01/18
MINUTES:	30 vs. South Carolina, 01/21/18

Co	ıreer Highs
POINTS:	16 at Arkansas, 01/29/18
FGM:	6 at Mizzou, 02/08/18
FGA:	14 at Arkansas, 01/29/18
FTM:	6 at Arkansas, 01/29/18
FTA:	6, 3x, last at Arkansas, 01/29/18
3FGM:	-
3FGA:	-
O-REBOUNDS:	5 vs. Tennessee Tech, 12/03/17
D-REBOUNDS:	7, twice, last at Miss. St., 02/11/18
TOTAL REBOUNDS:	9, 3x, last at Miss. St., 02/11/18
Assists:	3 vs. Sacramento St., 11/10/17
BLOCKS:	5 vs. Evansville, 12/05/17
STEALS:	2, 3x, last vs. Auburn, 02/01/18
MINUTES:	30 vs. South Carolina, 01/21/18

Extras							
Scored 10+ Points Scored 15+ Points Scored 20+ Points Made 3+ 3FG Double-figure Rebounds Double-doubles 3+ Assists 2+ Steals Led UK in Scoring Led UK in Rebounds Led UK in Assists Led UK in Steals	17-18 5 2 1 1 3 1 7 2 1	Career 5 2 1 3 1 7 2 1 1					
Led UK in Blocks	9	9					

Dorie Harrison's Career Stats

Year	GP-GS MIN	FG-FGA	PCT	3FG-FGA	PCT	FT-FTA	PCT	OFF-DEF	TOT-AVG	PF-FO	Α	то	BLK	ST	PTS-AVG
2017-18	25-8 400-16.0	63-168	.375	0-0	.000	32-52	.615	39-60	99-4.0	53-1	14	38	17	11	158-6.3
TOTAL	25-8 400-16.0	63-168	.375	0-0	.000	32-52	.615	39-60	99-4.0	53-1	14	38	17	11	158-6.3

21

Ogechi Anyagaligbo • 6-1 • Forward • Junior

MIAMI, FLA. (STONY BROOK/MIAMI COUNTRY DAY)



2017-18 (Junior)

- Sustained a torn ACL in her left knee during the exhibition vs. Southern Indiana and will
 miss the entire 2017-18 season.
- Transfer from Stony Brook that had to sit out last season due to NCAA transfer rules, but practiced with the team.
- Was named the America East Conference Rookie of the Year last season at Stony Brook after averaging 10.1 points and 9.0 rebounds per game.

Ca	reer Highs
POINTS:	23 vs. LIU, 12/21/15
FGM:	10 vs. LIU, 12/21/15
FGA:	16 vs. LIU, 12/21/15
FTM:	4 vs. Hartford, 03/05/16
FTA:	6 vs. Syracuse, 12/06/15
3FGM:	-
3FGA:	-
O-REBOUNDS:	5, 2x, last vs. Hartford, 12/30/15
D-REBOUNDS:	16 vs. Wagner, 12/18/15
TOTAL REBOUNDS:	19 vs. Wagner, 12/18/15
Assists:	3 vs. UMBC, 01/13/16
Вьоскя:	4 vs. New Hampshire, 1/16/16
STEALS:	3 vs. New Hampshire, 1/16/16
MINUTES:	39 vs. St, Bonaventure, 12/01/15

Extras										
Scored 10+ Points Scored 15+ Points Scored 20+ Points Made 3+ 3FG Double-figure Rebounds Double-doubles 3+ Assists 2+ Steals Led UK in Scoring Led UK in Rebounds Led UK in Assists Led UK in Steals	17-18	Career 16 4 1 - 12 9 - 7								
Led UK in Blocks	-	-								

	A	nyagali	gbo's 2	017-1	8 Game-	by-Gan	ne Sta	tistics			
Opponent	Min	FG-A	3PT-A	FT-A	O-D-T	PF	Α	то	BS	ST	PTS
vs. Sacramento St.											
vs. Gardner-Webb											
at Montana											
at Washington St.											
vs. Morehead St.											
vs. Marshall											
at Baylor											
vs. Tennessee Tech											
vs. Evansville											
at FGCU											
at Miami (Fla.)											
vs. Louisville											
vs. California											
at Middle Tennessee											
vs. Tennessee											
at TAMU											
vs Georgia											
at Florida											
at Vanderbilt											
vs. South Carolina											
vs. Alabama											
at Arkansas											
vs. Auburn											
vs. LSU											
at Missouri											
at Mississippi St.											
vs. Arkansas											
at South Carolina											
at Ole Miss											
vs. Mississippi St.											
* Started game											

Ogechi Anyagaligbo's Career Stats

					_		_								
Year	GP-GS MIN	FG-FGA	PCT	3FG-FGA	PCT	FT-FTA	PCT	OFF-DEF	TOT-AVG	PF-FO	Α	TO	BLK	ST	PTS-AVG
2015-16*	32-31 916-28.6	135-243	.556	0-0	.000	54-89	.607	75-214	289-9.0	81-2	23	81	41	26	324-10.1
2016-17						DN	IP - Transf	er							
2017-18						DN	P - Torn A	CL							
TOTAL	32-31 916-28.6	135-243	.556	0-0	.000	54-89	.607	75-214	289-9.0	81-2	23	81	41	26	324-10.1

Makenzie Cann • 6-1 • Guard • Senior

LAWRENCEBURG, Ky. (CINCINNATI/ANDERSON COUNTY HS)



2017-18 (Senior)

- Is second on the team in 3-pointers made this season with 38.
- Leads UK in free throw percentage, having gone 17-of-19 (.895) from the line.
- Led Kentucky in scoring with 10 points against Georgia.
- Went 4-of-8 from beyond the arc vs. No. 19 Texas A&M, adding 14 points for UK.
- Matched her career high with 10 rebounds against FGCU.
- Recorded her first career double-double in the win over Washington State, adding 15 points and a career-high 10 rebounds.
- Followed that with her second consecutive double-double, matching her 15 and 10 line.
- Also had a career-high five assist in the win over Morehead State.
- Went 3-of-9 from beyond the arc against WSU and went 4-of-4 from the charity stripe in the final three minutes of the game to ice it.
- Was 3-of-5 from long range in the win over Morehead State.
- Kentucky's second-highest scoring performer in the season opening win, adding 17 points on 4-of-6 3-point shooting.
- Tied a career high vs. Sacramento State with three offensive boards.
- Her 17 points vs. Sacramento State marked her highest point production since Nov. 17 of last season, where she scored a career-high 20 points vs. New Hampshire.

Cann's 2017-18 Game-by-Game Statistics													
Opponent	Min	FG-A	3PT-A	FT-A	O-D-T	PF	Α	то	BS	ST	PTS		
vs. Sacramento St.	29*	6-9	4-6	1-1	3-3-6	1	1	2	0	0	17		
vs. Gardner-Webb	24*	4-7	2-4	0-0	4-3-7	1	0	1	1	1	10		
at Montana	23*	2-5	2-5	0-0	0-0-0	4	2	1	0	2	6		
at Washington St.	37*	4-10	3-9	4-4	1-9-10	0	3	0	0	1	15		
vs. Morehead St.	29*	5-8	3-5	2-2	2-8-10	1	5	2	1	1	15		
vs. Marshall	27*	3-6	1-3	0-0	1-3-4	0	3	0	0	0	7		
at Baylor	33*	4-8	2-3	0-0	1-0-1	1	0	3	1	0	10		
vs. Tennessee Tech	19*	3-6	1-4	1-1	0-1-1	2	2	0	0	0	8		
vs. Evansville	27*	3-7	1-3	0-0	0-2-2	2	6	0	0	0	7		
at FGCU	38*	1-6	0-3	0-0	2-8-10	0	2	1	0	2	2		
at Miami (Fla.)	33*	0-6	0-4	1-2	2-2-4	5	2	2	0	1	1		
vs. Louisville	28*	2-4	2-3	0-0	0-0-0	2	1	1	0	0	6		
vs. California	20*	1-5	1-5	0-0	1-1-2	1	0	1	0	0	3		
at Middle Tennessee	22*	1-6	0-3	0-0	0-1-1	0	3	1	0	1	2		
vs. Tennessee	24*	1-8	1-7	0-0	0-1-1	0	2	2	0	0	3		
at TAMU	29*	4-13	4-8	2-2	0-0-0	0	4	1	0	0	14		
vs Georgia	34*	2-8	2-6	4-4	0-5-5	2	0	2	0	0	10		
at Florida	15*	1-2	1-1	0-0	0-0-0	0	1	0	0	0	3		
at Vanderbilt	15*	0-3	0-3	0-0	0-1-1	1	0	0	0	2	0		
vs. South Carolina	36*	1-7	1-5	0-0	0-2-2	1	0	1	0	1	3		
vs. Alabama	31*	2-4	2-4	0-0	1-4-5	0	1	0	0	2	6		
at Arkansas	31*	5-9	2-5	0-1	1-1-2	0	2	0	0	2	12		
vs. Auburn	31*	0-5	0-3	0-0	0-8-8	0	2	2	0	2	0		
vs. LSU	25*	1-6	1-5	2-2	0-3-3	1	3	2	0	2	5		
at Missouri	23*	2-4	2-3	0-0	0-2-2	3	2	0	0	0	6		
at Mississippi St.	22*	1-2	1-2	0-0	0-1-1	1	0	1	0	0	3		
vs. Arkansas													
at South Carolina													
at Ole Miss													
vs. Mississippi St.													
* Started game													

2017-18 Season Highs

POINTS:	17 vs. Sacramento St., 11/10/17
FGM:	6 vs. Sacramento St., 11/10/17
FGA:	13 at TAMU, 01/04/18
FTM:	4, twice, last vs. Georgia, 01/07/18
FTA:	4, twice, last vs. Georgia, 01/07/18
3FGM:	4, twice, last at TAMU, 01/04/18
3FGA:	9 at Washington State, 11/19/17
O-REBOUNDS:	4 vs. Gardner-Webb, 11/12/17
D-REBOUNDS:	9 at Washington State, 11/19/17
TOTAL REBOUNDS:	10, 3x, last at FGCU, 12/08/17
Assists:	6 vs. Evansville, 12/05/17
Вьоскя:	1, twice, last at Baylor, 11/30/17
STEALS:	2, 6x, last vs. Auburn, 02/01/18
MINUTES:	38 at FGCU, 12/08/17

Career Highs

POINTS:	23 vs. UCF, 03/06/15
FGM:	6, 4x, last vs. Sacramento St., 11/10/17
FGA:	13 at TAMU, 01/04/18
FTM:	5, twice, last vs. UCF, 03/06/15
FTA:	6 vs. UCF, 03/06/15
3FGM:	6, twice, last vs. New Hampshire, 11/17/16
3FGA:	12 vs. USF, 02/07/15
O-REBOUNDS:	4 vs. Gardner-Webb, 11/12/17
D-REBOUNDS:	9 at Washington State, 11/19/17
TOTAL REBOUN	DS: 10, 3x, last at FGCU, 12/08/17
Assists:	6 vs. Evansville, 12/05/17
BLOCKS:	1, 9x, last at Baylor, 11/30/17
STEALS:	5 at Duke, 12/29/16
MINUTES:	45 at Louisville, 12/04/16

Extras

Scored 10+ Points Scored 20+ Points Scored 20+ Points Made 3+ 3FG Double-figure Rebounds Double-doubles 3+ Assists 2+ Steals Led UK in Scoring Led UK in Rebounds	17-18 8 3 - 4 3 2 7 7 1 1 3	Career 23 7 2 14 3 2 17 11 2 3
	1	
Led UK in Rebounds	3	-
Led UK in Assists	4	6
Led UK in Steals Led UK in Blocks	4	9

Makenzie Cann's Career Stats

Year	GP-GS MIN	FG-FGA	PCT	3FG-FGA	PCT	FT-FTA	PCT	OFF-DEF	TOT-AVG	PF-FO	Α	то	BLK	ST	PTS-AVG
2014-15*	31-1 710-22.9	66-191	.346	51-139	.367	33-39	.846	8-50	58-1.9	36-0	37	21	5	11	216-7.0
2015-16						D	NP-Transfe	er							
2016-17	32-4 897-28.0	63-198	.318	42-152	.276	16-25	.640	40-72	112-3.5	44-0	37	30	3	18	184-5.8
2017-18	25-25 683-27.3	58-162	.358	38-110	.345	17-19	.895	19-68	87-3.5	28-1	47	25	3	20	171-6.8
TOTAL	88-30 2290-26.0	187-551	.339	131-401	.327	66-83	.795	67-190	257-2.9	108-1	121	76	11	49	571-6.5



Kameron Roach • 5-6 • Guard • Freshman

HOPKINS, S.C. (LOWER RICHLAND HS)



2017-18 (Freshman)

- Had four points on 2-of-2 shooting and added two defensive boards in nine minutes vs.
 Gardner-Webb.
- Added six points, two boards, three assists, one block and one steal in her collegiate debut.
- Played 16 minutes in the season opener vs. Sacramento State.
- Went 4-of-4 from the charity stripe in the season opener.
- Missed her senior year of high school with an injury, but performed well during summer conditioning and workouts.
- Was a four-star prospect according to ProspectsNation.com and three-star guard by ESPN.com.

Roach's 2017-18 dame-by-dame Statistics													
Opponent	Min	FG-A	3PT-A	FT-A	O-D-T	PF	Α	то	BS	ST	PTS		
vs. Sacramento St.	16	1-5	0-0	4-4	1-1-2	0	3	2	1	1	6		
vs. Gardner-Webb	9	2-2	0-0	0-0	0-2-2	1	0	2	0	0	4		
at Montana	4	0-0	0-0	0-0	0-0-0	1	0	0	0	0	0		
at Washington St.				DN	P - Coach	's Decisi	on						
vs. Morehead St.	14	1-3	0-0	0-0	0-0-0	2	0	1	0	0	2		
vs. Marshall	6	0-0	0-0	0-0	0-1-1	0	1	0	0	0	0		
at Baylor	DNP - Coach's Decision												
vs. Tennessee Tech 14 1-6 0-2 0-0 0-2-2 3 0 1 0 1 2													
vs. Evansville	11	2-3	0-0	0-0	0-0-0	2	0	0	0	1	4		
at FGCU DNP - Coach's Decision													
at Miami (Fla.)	15	2-4	0-1	0-0	0-0-0	0	0	4	0	0	4		
vs. Louisville	DNP - Coach's Decision												
vs. California	8	0-1	0-0	0-0	0-0-0	1	0	0	0	0	0		
at Middle Tennessee										0			
vs. Tennessee				DN	P - Coach	's Decisi	on						
at TAMU				DN	P - Coach	's Decisi	on						
vs Georgia				DN	P - Coach	's Decisi	on						
at Florida				DN	P - Coach	's Decisi	on						
at Vanderbilt	4	1-1	0-0	0-0	0-0-0	0	0	2	0	0	2		
vs. South Carolina				DN	P - Coach	's Decisi	on						
vs. Alabama	2	0-0	0-0	0-0	0-0-0	0	0	0	0	0	0		
at Arkansas				DN	P - Coach	's Decisi	on						
vs. Auburn	2	0-0	0-0	0-0	0-0-0	1	0	1	0	0	0		
vs. LSU				DN	P - Coach	's Decisi	on						
at Missouri				DN	P - Coach	's Decisi	on						
at Mississippi St.				DN	P - Coach	's Decisi	on						
vs. Arkansas													
at South Carolina													
at Ole Miss													
vs. Mississippi St.													
* Started game													

Roach's 2017-18 Game-by-Game Statistics

2017-18 Season Highs

POINTS:	6 vs. Sacramento St., 11/10/17
FGM:	2, 3x, last at Miami, 12/10/17
FGA:	6 vs. Tennessee Tech, 12/03/17
FTM:	4 vs. Sacramento St., 11/10/17
FTA:	4 vs. Sacramento St., 11/10/17
3FGM:	-
3FGA:	2 vs. Tennessee Tech, 12/03/17
O-REBOUNDS:	1 vs. Sacramento St., 11/10/17
D-REBOUNDS:	2, twice, last vs. Tennessee Tech, 12/03/17
TOTAL REBOUN	DS: 2, 3x. last vs. Tennessee Tech, 12/03/17
Assists:	3 vs. Sacramento St., 11/10/17
BLOCKS:	1 vs. Sacramento St., 11/10/17
STEALS:	1, 3x, last vs. Evansville, 12/05/17
MINUTES:	16 vs. Sacramento St., 11/10/17

	Career Highs
POINTS:	6 vs. Sacramento St., 11/10/17
FGM:	2, 3x, last at Miami, 12/10/17
FGA:	6 vs. Tennessee Tech, 12/03/17
FTM:	4 vs. Sacramento St., 11/10/17
FTA:	4 vs. Sacramento St., 11/10/17
3FGM:	-
3FGA:	2 vs. Tennessee Tech, 12/03/17
O-REBOUNDS:	1 vs. Sacramento St., 11/10/17
D-REBOUNDS:	2, twice, last vs. Tennessee Tech, 12/03/17
TOTAL REBOUN	DS: 2, 3x. last vs. Tennessee Tech, 12/03/17
Assists:	3 vs. Sacramento St., 11/10/17
BLOCKS:	1 vs. Sacramento St., 11/10/17
STEALS:	1, 3x, last vs. Evansville, 12/05/17
MINUTES:	16 vs. Sacramento St., 11/10/17

E	Extras												
	17-18	Career											
Scored 10+ Points	-	-											
Scored 15+ Points	-	-											
Scored 20+ Points	-	-											
Made 3+ 3FG	-	-											
Double-figure Rebounds	-	-											
Double-doubles	-	-											
3+ Assists	1	1											
2+ Steals	-	-											
Led UK in Scoring	-	-											
Led UK in Rebounds	-	-											
Led UK in Assists	1	1											
Led UK in Steals	1	1											
Led UK in Blocks	1	1											

Kameron Roach's Career Stats

Year	GP-GS	MIN	FG-FGA	PCT	3FG-FGA	PCT	FT-FTA	PCT	OFF-DEF	TOT-AVG	PF-FO	Α	TO	BLK	ST	PTS-AVG
2017-18	13-0	106-8.2	10-26	.385	0-4	.000	4-4	1.000	1-6	7-0.5	12-0	4	15	1	3	24-1.8
TOTAL	13-0	106-8.2	10-26	.385	0-4	.000	4-4	1.000	1-6	7-0.5	12-0	4	15	1	3	24-1.8

24

Taylor Murray • 5-6 • Guard • Junior

ODENTON, MD. (ANNAPOLIS AREA CHRISTIAN)



2017-18 (Junior)

- Ranks fourth in the SEC in assist-turnover ratio (2.21).
- Before Sunday's game vs. No. 2 Mississippi State, had scored in double digits in eight consecutive games, including three games with 20 or more points.
- The first player in program history to have at least 20 points and 10 assists in an SEC game (20-10 vs. Alabama).
- Matched her season high with 23 points vs. No. 15 Missouri, and also led UK with six rebounds, four assists and three steals.
- Dished out four or more assists in each of Kentucky's last five games.

Manual de 2017 10 Como ha Como Chatiatica

- Recorded a season-high 23 points and career-high seven steals against Vanderbilt.
- Led UK in every category against Florida with 19 points, six rebounds, two assists, three steals and one block.
- Had a team-high six assists with no turnovers against No. 19 Texas A&M.
- Recorded an impressive stat line against No. 3 Louisville with eight points, seven rebounds seven assists and a season-best five steals.
- Leads the team in total steals with 50 and assists with 89.
- Provided a balanced force for Kentucky against Washington State, posting a near triple-double with 13 points, seven rebounds and eight assists.
- Was the stat leader in points, rebounds, assists and steals at Montana on Nov. 16.
- Recorded her third career double-double at Montana, adding 18 points and 12 boards.
- Led the Wildcats with 22 points in the season opener against Sacramento State, going 8-of-12 from the floor and 5-of-5 from the free throw line.

Opponent	Min	FG-A	3PT-A	FT-A	O-D-T	PF	Α	TO	BS	ST	PTS
vs. Sacramento St.	29*	8-12	1-3	5-5	0-5-5	2	3	0	1	1	22
vs. Gardner-Webb	25*	3-12	0-3	2-2	0-4-4	1	3	0	0	1	8
at Montana	32*	5-11	2-6	6-6	3-9-12	4	3	2	0	3	18
at Washington St.	36*	5-8	1-2	2-2	3-4-7	2	8	4	0	4	13
vs. Morehead St.	24*	1-4	1-1	4-4	1-1-2	1	6	1	0	1	7
vs. Marshall	31*	5-9	2-3	1-2	3-3-6	1	2	1	0	1	13
at Baylor	33*	1-4	0-0	8-8	2-4-6	1	5	4	0	1	10
vs. Tennessee Tech	26*	3-7	0-1	0-0	2-2-4	1	5	0	0	3	6
vs. Evansville	26*	4-8	1-2	2-4	2-2-4	2	2	0	0	1	11
at FGCU	38*	6-14	0-1	7-8	3-4-7	4	1	3	0	2	19
at Miami (Fla.)	34*	3-8	1-1	1-2	1-7-8	4	2	1	0	0	8
vs. Louisville	40*	3-8	0-1	2-4	1-6-7	1	7	1	0	5	8
vs. California	39*	1-6	0-2	2-2	1-0-1	1	3	2	0	2	4
at Middle Tennessee	26*	2-7	0-2	1-1	1-1-2	4	2	2	0	2	5
vs. Tennessee	37*	2-12	0-3	0-0	1-3-4	2	3	2	0	4	4
at TAMU	40*	3-9	0-1	1-2	2-2-4	1	6	0	0	1	7
vs Georgia	25*	0-6	0-0	0-0	2-2-4	3	4	3	0	2	0
at Florida	37*	8-12	2-2	1-1	3-3-6	2	2	2	1	3	19
at Vanderbilt	40*	8-15	0-1	7-9	0-2-2	3	3	2	0	7	23
vs. South Carolina	40*	7-15	1-4	2-2	0-2-2	1	2	4	0	1	17
vs. Alabama	38*	8-11	1-1	3-4	0-3-3	0	10	1	0	3	20
at Arkansas	36*	3-5	2-2	4-5	0-1-1	1	7	2	0	2	12
vs. Auburn	28*	3-9	1-3	7-8	0-2-2	2	5	1	0	5	14
vs. LSU	40*	7-13	0-2	2-2	1-0-1	2	6	4	0	1	16
at Missouri	39*	8-16	1-2	6-9	2-4-6	3	4	1	0	3	23
at Mississippi St.	29*	2-9	1-2	2-2	1-2-3	5	2	5	1	2	7
vs. Arkansas											
at South Carolina											
at Ole Miss											
vs. Mississippi St.											

2017-18 Season Highs

POINTS:	23, twice, last at Mizzou, 02/08/18
FGM:	8, 5x, last at Mizzou, 02/08/18
FGA:	16 at Mizzou, 02/08/18
FTM:	8 at Baylor, 11/30/17
FTA:	9, twice, last at Mizzou, 02/08/18
3FGM:	2, 4x, last at Arkansas, 01/29/18
3FGA:	6 at Montana, 11/16/17
O-REBOUNDS:	3, 5x, last at Florida, 01/11/18
D-REBOUNDS:	9 at Montana, 11/16/17
TOTAL REBOUNDS:	12 at Montana, 11/16/17
Assists:	10 vs. Alabama, 01/25/18
BLOCKS:	1, twice, last at Florida, 01/11/18
STEALS:	7 at Vanderbilt, 01/15/18
MINUTES:	40, 4x, last vs. LSU, 02/04/18

Career Highs

POINTS:	29 at South Carolina, 02/26,17
FGM:	9 at South Carolina, 02/26,17
FGA:	16 at Mizzou, 02/08/18
FTM:	10 at Missouri, 01/30/17
FTA:	10, twice, last at Missouri, 01/30/17
3FGM:	2, 10x, last at Arkansas, 01/29/18
3FGA:	6, 3x, last at Montana, 11/16/17
O-REBOUNDS:	8 at Missouri, 01/30/17
D-REBOUNDS:	11 at LSU, 01/19/17
TOTAL REBOUNDS:	13, twice, last at Missouri, 01/30/17
ASSISTS:	11 vs. Florida, 02/19/17
BLOCKS:	1, 4x, last at Florida, 01/11/18
STEALS:	7 at Vanderbilt, 01/15/18
MINUTES:	44 at Louisville, 12/04/16

Extras

Scored 10+ Points Scored 15+ Points Scored 20+ Points Double-Doubles Made 3+ 3FG Double-figure Rebounds 5+ Assists 3+ Steals Led UK in Scoring	17-18 15 9 4 2 - 1 10 9 7	Career 43 20 7 4 - 3 23 30 15
3+ Steals	9	30
Led UK in Assists Led UK in Steals	19 17	38 50

Taylor Murray's Career Stats

Year	GP-GS MIN	FG-FGA	PCT	3FG-FGA	PCT	FT-FTA	PCT	OFF-DEF	TOT-AVG	PF-FO	Α	TO	BLK	ST	PTS-AVG
2015-16	33-0 757-22.9	81-185	.538	14-52	.269	50-60	.833	20-68	88-2.7	72-0	73	52	1	56	226-6.8
2016-17	30-30 1027-34.2	127-275	.462	11-51	.216	101-120	.842	43-104	147-4.9	57-0	118	48	1	61	366-12.2
2017-18	25-25 839-33.6	107-241	.444	17-49	.347	76-92	.826	34-76	110-4.4	49-0	104	43	2	59	307-12.3
TOTAL	88-55 2623-29.8	315-701	.449	42-152	.276	227-272	.835	97-248	345-3.9	178-0	295	143	4	176	899-10.2



Jaida Roper • 5-6 • Guard • Sophomore

MEMPHIS, TENN. (HOUSTON HS)



2017-18 (Sophomore)

- Started her second game of the season against Vanderbilt.
- Grabbed a career-high six rebounds in the win over Florida.
- Played a career-high 32 minutes vs. Georgia, adding eight points.
- Made her third career start and first of the season against No. 3 Louisville, adding nine points and two dimes.
- Played a then-career-high 29 minutes at FGCU, adding 11 points and a career-high two steals.
- Recorded a career-high three made 3s against No. 9 Baylor.
- Dished out a season-high five assists, plus had career highs with 5 rebounds and 2 blocks vs. Marshall on Nov. 26.
- Has scored in double-digits in six games this season after not scoring in double-figures a single time last season.
- Recorded a career-high scoring in each of her first three games this season.
- Added a career-high 14 points on 5-of-10 shooting against Montana on Nov. 16.
- Also recorded a career-high five rebounds at Montana.
- Played a career-high 26 minutes in the win over Montana.
- Went 5-of-5 from the floor in the win over GWU.

Roper's 2017-18 Game-by-Game Statistics											
Opponent	Min	FG-A	3PT-A	FT-A	O-D-T	PF	Α	то	BS	ST	PTS
vs. Sacramento St.	21	3-6	1-2	2-2	2-0-2	2	3	1	1	0	9
vs. Gardner-Webb	25	5-5	0-0	0-0	0-1-1	3	2	0	0	0	10
at Montana	26	5-10	1-5	3-3	1-4-5	1	3	3	0	1	14
at Washington St.	21	1-6	0-1	2-3	2-1-3	1	2	2	1	0	4
vs. Morehead St.	25	3-6	0-1	4-7	0-2-2	4	3	2	0	1	10
vs. Marshall	22	0-5	0-1	1-2	0-5-5	0	5	1	2	0	1
at Baylor	24	4-7	3-4	1-4	0-0-0	0	1	1	0	1	12
vs. Tennessee Tech	24	1-5	1-3	4-6	1-3-4	3	6	2	1	1	7
vs. Evansville	23	4-8	0-1	2-5	1-1-2	3	6	1	1	1	10
at FGCU	29	5-8	1-1	0-0	1-3-4	3	2	5	0	2	11
at Miami (Fla.)				DN	P - Coach	's Decisi	on				
vs. Louisville	24*	3-5	1-2	2-2	0-1-1	2	2	3	0	0	9
vs. California	25	2-10	1-2	1-2	0-1-1	2	2	3	0	2	6
at Middle Tennessee	21	1-3	1-2	1-2	0-1-1	1	1	3	0	1	4
vs. Tennessee	32	2-7	1-4	0-0	0-4-4	4	2	2	0	1	5
at TAMU	5	1-3	1-1	0-0	0-0-0	2	1	0	0	0	3
vs Georgia	32	2-6	0-1	4-4	0-4-4	5	0	2	0	1	8
at Florida	24	1-7	1-2	0-0	1-5-6	1	1	2	0	0	3
at Vanderbilt	18*	0-4	0-0	3-4	0-2-2	0	2	1	0	1	3
vs. South Carolina	12	1-1	0-0	0-0	0-0-0	1	3	1	0	0	2
vs. Alabama	12	1-3	0-1	0-0	0-0-0	0	2	3	0	1	2
at Arkansas	14	1-2	0-0	3-4	0-2-2	2	2	1	0	1	5
vs. Auburn	7	0-2	0-0	0-0	0-0-0	0	2	0	0	1	0
vs. LSU				DN	P - Concu	ssion Pr	otocol				
at Missouri	8	0-2	0-1	0-0	0-0-0	0	0	0	0	0	0
at Mississippi St.	11	1-1	1-1	0-0	1-1-2	2	2	1	0	0	3
vs. Arkansas											
at South Carolina											
at Ole Miss											
vs. Mississippi St.											
* Started game											

2017-18 Season Highs

POINTS:	14 at Montana, 11/16/17					
FGM:	5, 3x, last at FGCU, 12/08/17					
FGA:	10, twice, last vs. Cal, 12/21/17					
FTM:	4, 3x, last vs. Georgia, 01/07/18					
FTA:	7 vs. Morehead State, 11/22/17					
3FGM:	3 at Baylor, 11/30/17					
3FGA:	5 at Montana, 11/16/17					
O-REBOUNDS: 2, twice, last at Washington State, 11/19/17						
D-REBOUNDS:	5, twice, last at Florida, 01/11/18					
TOTAL REBOUNDS:	6 at Florida, 01/11/18					
Assists:	6, twice, last vs. Evansville, 12/05/17					
BLOCKS:	2 vs. Marshall, 11/26/17					
STEALS:	2, twice, last vs. Cal, 12/21/17					
MINUTES:	32 vs. Georgia, 01/07/18					

Career Highs

POINTS:	14 at Montana, 11/16/17					
FGM:	5, 3x, last at FGCU, 12/08/17					
FGA:	10, twice, last vs. Cal, 12/21/17					
FTM:	4, 3x, last vs. Georgia, 01/07/18					
FTA:	7 vs. Morehead State, 11/22/17					
3FGM:	3 at Baylor, 11/30/17					
3FGA:	5 at Montana, 11/16/17					
O-REBOUNDS: 2, twice, last at Washington State, 11/19/17						
D-REBOUNDS:	5, twice, last at Florida, 01/11/18					
TOTAL REBOUNDS:	6 at Florida, 01/11/18					
ASSISTS:	6, twice, last vs. Evansville, 12/05/17					
BLOCKS:	2 vs. Marshall, 11/26/17					
STEALS:	2, twice, last vs. Cal, 12/21/17					
MINUTES:	32 vs. Georgia, 01/07/18					
	·					

Extras

Scored 10+ Points Scored 15+ Points Scored 20+ Points Made 3+ 3FG Double-figure Rebounds Double-doubles 3+ Assists 2+ Steals Led UK in Scoring Led UK in Rebounds Led UK in Assists Led UK in Steals Led UK in Steals Led UK in Blocks	17-18 6 - - 1 - 4 1 - 1 7 4 3	Career 6 - 1 - 9 3 - 1 10 5 4
Lea OK III BIOCKS	3	4

Jaida Roper's Career Stats

Year	GP-GS MII	I FG-FGA	PCT	3FG-FGA	PCT	FT-FTA	PCT	OFF-DEF	TOT-AVG	PF-FO	Α	TO	BLK	ST	PTS-AVG
2016-17	32-2 385-1	2.0 28-88	.318	10-32	.313	17-21	.810	11-18	29-0.9	35-0	39	29	1	12	83-2.6
2017-18	23-2 474-2	0.6 46-121	.380	13-35	.371	33-50	.660	9-40	49-2.1	40-1	53	39	6	16	138-6.0
TOTAL	55-4 859-1	5.6 74-209	.354	23-67	.343	50-71	.704	20-58	78-1.4	75-1	92	68	7	28	221-4.0

45

ALYSSA RICE • 6-3 • CENTER • SENIOR

REYNOLDSBURG, OHIO (REYNOLDSBURG HS)



2017-18 (Senior)

- With two blocks vs. No. 15 Missouri, now tied for ninth in UK's all-time blocks with 81.
- Recorded a near double-double vs. Auburn with 11 points and nine rebounds.
- Kentucky's leading rebounder this season, grabbing 6.6 per game.
- Averaging a career-high 7.3 points per game in her senior season.
- Added double-digit rebounds against No. 24 Cal with 10, including a season-high five
 offensive boards.
- Played a career-high 33 minutes against No. 3 Louisville, adding eight points, four rebounds, two assists and a team-best one block.
- Recorded her second career double-double against Miami with 11 points and a career-best 12 rebounds.
- Dished out a career-high four assists in the win over Evansville.
- Had a career game vs. Marshall on Nov. 26, posting her first career double-double behind a career-best 19 points and career-high 10 rebounds.
- Matched a then-career high with 11 points vs. Gardner-Webb to lead UK in scoring.
- Led UK in scoring for the first time in her career against Gardner-Webb.
- Named one of 20 centers nationally to the Lisa Leslie Award Watch List.

Opponent	Min	FG-A	3PT-A	FT-A	O-D-T	PF	Α	то	BS	ST	PTS
vs. Sacramento St.	17*	2-6	0-0	0-0	3-4-7	2	0	0	1	0	4
vs. Gardner-Webb	22*	5-7	0-0	1-2	1-7-8	2	1	1	2	0	11
at Montana	23*	4-8	0-0	0-1	3-6-9	3	0	0	1	0	8
at Washington St.	30*	4-10	0-0	1-2	4-4-8	3	0	2	1	0	9
vs. Morehead St.	20*	3-5	0-0	1-2	2-6-8	2	3	1	1	1	7
vs. Marshall	24*	8-11	0-0	3-4	5-5-10	2	1	1	2	0	19
at Baylor	16*	1-6	0-0	0-0	3-2-5	2	0	0	1	0	2
vs. Tennessee Tech	15*	2-3	0-0	3-4	2-4-6	1	1	2	0	0	7
vs. Evansville	19*	6-10	0-0	2-3	2-3-5	1	4	0	1	1	14
at FGCU	25*	5-12	0-0	1-3	4-4-8	3	0	2	1	1	11
at Miami (Fla.)	31*	4-8	0-0	3-4	4-8-12	5	0	2	1	0	11
vs. Louisville	33*	3-8	0-0	2-4	1-3-4	4	2	4	1	0	8
vs. California	31*	0-6	0-0	4-6	5-5-10	3	1	2	1	2	4
at Middle Tennessee	32*	4-6	0-0	3-4	2-6-8	5	2	2	4	1	11
vs. Tennessee	27*	3-6	0-0	0-2	4-4-8	3	1	0	0	0	6
at TAMU	33*	5-8	0-0	0-0	4-4-8	4	0	1	0	0	10
vs Georgia	15*	0-1	0-0	0-0	0-3-3	3	0	1	2	0	0
at Florida	18*	0-2	0-0	0-0	1-2-3	1	1	0	0	0	0
at Vanderbilt	19*	3-7	0-0	2-2	3-3-6	4	0	1	0	0	8
vs. South Carolina	16*	0-1	0-0	0-2	4-1-5	2	1	2	0	0	0
vs. Alabama	13*	3-4	0-0	0-0	0-3-3	4	2	2	2	0	6
at Arkansas	17*	1-2	0-0	2-4	1-2-3	4	1	1	0	1	4
vs. Auburn	25*	4-7	0-0	3-4	5-4-9	2	0	3	0	2	11
vs. LSU	23*	2-3	0-0	1-1	0-2-2	3	0	2	0	0	5
at Missouri	17*	0-2	0-0	0-0	1-0-1	2	0	2	2	1	0
at Mississippi St.	10*	0-0	0-0	0-2	0-2-2	0	0	0	0	0	0
vs. Arkansas											
at South Carolina											
at Ole Miss											
vs. Mississippi St.											

2017-18 Season Highs

POINTS:	19 vs. Marshall, 11/26/17
FGM:	8 vs. Marshall, 11/26/17
FGA:	11 vs. Marshall, 11/26/17
FTM:	4 vs. Cal, 12/21/17
FTA:	6 vs. Cal, 12/21/17
3FGM:	-
3FGA:	-
O-REBOUNDS:	5, 3x, last vs. Auburn, 02/01/18
D-REBOUNDS:	8 at Miami, 12/10/17
TOTAL REBOUNDS:	12 at Miami, 12/10/17
ASSISTS:	4 vs. Evansville, 12/05/17
BLOCKS:	4 at MTSU, 12/28/17
STEALS:	2, twice, last vs. Auburn, 02/01/18
MINUTES:	33 vs. Louisville, 12/17/17

Career Highs

POINTS:	19 vs. Marshall, 11/26/17
FGM:	8 vs. Marshall, 11/26/17
FGA:	11 vs. Marshall, 11/26/17
FTM:	4, 3x, last vs. Cal, 12/21/17
FTA:	8 vs. Albany, 11/12/16
3FGM:	-
3FGA:	-
O-REBOUNDS:	5, 4x, last vs. Auburn, 02/01/18
D-REBOUNDS:	8 at Miami, 12/10/17
TOTAL REBOUNDS:	12 at Miami, 12/10/17
Assists:	4 vs. Evansville, 12/05/17
BLOCKS:	4 at MTSU, 12/28/17
STEALS:	2, 5x, last vs. Auburn, 02/01/18
MINUTES:	33 vs. Louisville, 12/17/17

Extras

Scored 10+ Points Scored 15+ Points Scored 20+ Points Made 3+ 3FG Double-figure Rebounds Double-doubles 3+ Assists 2+ Steals Led UK in Scoring Led UK in Rebounds Led UK in Assists Led UK in Steals Led UK in Steals	17-18 7 1 - 2 2 1 2 2 8 - 2 12	Career 10 1 2 2 2 5 5 9 - 13 25
Led UK in Blocks	12	25
	_	

Alyssa Rice's Career Stats

Year	GP-GS	MIN	FG-FGA	PCT	3FG-FGA	PCT	FT-FTA	PCT	OFF-DEF	TOT-AVG	PF-FO	Α	TO	BLK	ST	PTS-AVG
2014-15	34-11	484-14.2	32-89	.360	0-0	.000	36-57	.632	37-54	91-2.7	98-3	7	37	24	9	100-2.9
2015-16	26-2	246-9.5	22-50	.440	0-0	.000	18-32	.563	27-34	61-2.3	54-1	6	23	11	3	62-2.4
2016-17	33-30	718-21.8	55-134	.410	0-0	.000	28-52	.538	58-90	148-4.5	95-5	24	39	22	11	138-4.2
2017-18	25-25	561-22.4	72-149	.483	0-0	.000	32-54	.593	64-95	159-6.4	71-2	21	34	24	10	176-7.0
TOTAL	118-68	2009-17.0	181-422	.429	0-0	.000	114-195	.585	186-273	459-3.9	318-11	58	133	81	33	476-4.0

2017-18 GAME REVIEWS

KENTUCKY 87, SOUTHERN INDIANA 56 - FINAL [EXH]

Nov. 5, 2017 • Lexington, Ky. (Memorial Coliseum)



Southern Indiana 56



			Total	3-Ptr		Reb	oun	ds							
21	Player		FG-FGA	FG-FGA	FT-FTA	Off	Def	Tot	PF	TP	Α	TO	Blk	Stl	Min
22	Dahlstrom, Morgan	f	2-7	0-0	2-2	2	0	2	3	6	0	3	0	1	23
33	Grooms, Kaydie	f	5-8	2-2	8-9	3	0	3	3	20	3	3	0	1	30
43	Eschweiler, Kacy	c	6-10	2-4	1-4	2	4	6	4	15	0	1	3	3	24
03	Harshbarger, Randa	g	1-4	0-2	2-2	0	2	2	4	4	2	4	0	1	24
21	Davidson, Alex	g	0-3	0-3	0-0	0	0	0	3	0	2	1	0	2	13
05	Matias, Milana		0-3	0-1	0-0	0	0	0	0	0	0	2	0	0	4
10			2-4	0-0	0-0	1	0	1	2	4	0	5	0	2	18
11			1-5	1-2	1-2	2	2	4	2	4	2	2	0	2	18
12			0-4	0-2	1-2	0	0	0	3	1	2	3	0	1	18
30			0-2	0-2	0-0	0	0	0	0	0	0	2	0	0	13
40	Rowan, Mikayla		1-2	0-0	0-0	0	2	2	1	2	0	1	0	1	15
	Team					3	2	5							
	Totals		18-52	5-18	15-21	13	12	25	25	56	11	27	3	14	200
1	st - FG %: 3-8 37.5%	2nd: 3-11	27.3%	3rd: 8-20		4th:	4-13		0.8%	Gam	e: 18-		34.6%		Deadball
	3FG %: 1-5 20.0% FT %: 11-13 84.6%	0-3	0.0% 25.0%	3-6	50.0%		1-4 3-4		5.0%		5-: 15-		27.8% 71.4%	R	ebounds
	FT %: 11-13 84.6%	1-4	23.0%	0-0	0.0%		3-4	- /:	2.076		15-	21	11.4%		4.1

			Total	3-Ptr		Reb	oun	ds .							
	Player		FG-FGA	FG-FGA	FT-FTA	Off	Def '	Tot	PF	TP	Α	TO	Blk	Stl	Min
20	Harrison, Dorie	f	3-4	0-0	2-2	0	3	3	2	8	0	4		0	21
45	Rice, Alyssa	f	3-6	0-0	3-3	1	2	3	3	9	1	2	3	0	18
04	Morris, Maci	9	6-8	3-4	4-5	0	1	1	1	19	4	2	0	1	20
22	Cann, Makenzie	9	1-3	1-3	0-0	0	4	4	1	3	2	3		0	23
24	Murray, Taylor	9	4-8	1-1	2-2	4	2	6	0	11	6	2		4	23
00	Halsel, LaShae		0-0	0-0	0-0	1	1	2	0	0	0	0		0	2
02	Poffenberger, Paige		0-1	0-0	0-0	0	0	0	1	0	0	0	0	0	4
03	McKinney, KeKe		4-6	0-1	1-2	2	1	3	2	9	1	4	1	1	20
12	Paschal, Amanda		0-2	0-1	0-0	1	1	2	2	0	1	0		0	9
14	Wyatt, Tatyana		4-8	0-2	2-4	4	1	5	4	10	1	0		3	19
15	Hardin, Jessica		2-4	1-3	0-0	0	2	2	1	5	0	0		1	6
21	Anyagaligbo, Ogechi		2-2	0-0	0-1	1	0	1	2	4	0	0		0	6
23	Roach, Kameron		0-3	0-1	0-0	0	1	1	1	0	1	2		1	11
32	Roper, Jaida		1-4	0-0	7-8	1	2	3	0	9	4	0	0	0	18
	Team					1	2	3				2			
	Totals		30-59	6-16	21-27	16	23	39	20	87	21	22	5	11	200
1st	- FG %: 10-16 62.5% 2nd:		50.0%	3rd: 5-13		4th:	7-14		0.0%	Gam	e: 30-		50.8%		Deadball
	3FG %: 2-3 66.7% FT %: 4-8 50.0%	3-7 2-2	42.9% 100.0%	0-2 10-12	0.0%		1-4 5-5		5.0%		6- 21-		37.5%		ebounds 6

Score by periods	1st	2nd	3rd	4th	Total]	In	Off	2nd	Fast	
Southern Indiana	18	7	19	12	56	Points	Paint	T/0	Chance	Break	Benc
Kentucky	26	21	20	20	87	USI	14 46	30	14 17	8	37

Last FG - USI 4th-01:54, UK 4th-01:00. Largest lead - USI by 5 1st-07:53, UK by 31 4th-01:00.

Notables: Kentucky opened the game on an 11-1 run and went on a 12-0 run midway through the second \dots The Wildcats held USI to just seven points in the second quarter \dots Junior guard Maci Morris led Kentucky in scoring with 19 points to go along with four assists ... Kentucky's bench outscored USI's 37-11 ... The Wildcats allowed just four USI points to come off of layups and just 14 points in the paint.

KENTUCKY 72, GARDNER-WEBB 34 - FINAL

Nov. 12, 2017 • Lexington, Ky. (Memorial Coliseum)



Official Basketball Box Score -- Game Totals -- Final Statistics



7	112															
	-		2/17 2:02p	m at Memo	orial Colis	eum, l	exin	gton	Ky.							
G	rdner-Webb 34 • 1-1															
٠.			Total	3-Ptr		Reb	oun	ds								
	Player		FG-FGA	FG-FGA	FT-FTA	Off	Def	Tot	PF	TP	Α	то	RIL	StI	Min	
14	Tibbs, Celia	С	1-4	0-0	1-2	2	3	5	2	3	1	0	3	2	23	
03	Huntsman, Tierra	q	9-19	3-6	0-0	0	3	3	2	21	1	2	ñ	ō	36	
10	Plentovich, Savannah	9	1-6	0-1	2-2	0	5	5	2	4	1	3	ñ	ő	27	
20	Stanford, Ky'Asia	a	1-7	0-1	0-2	l ō	1	1	1	2	2	5	ō	ō	36	
25	Hill, Alexus	a	2-8	0-1	0-2	l ī	1	2	3	4	1	3	1	ō	24	
01	Stainer, Kate		0-0	0-0	0-0	0	0	0	0	o	0	0	0	ol	2	
02	Kelley, Taylor		0-2	0-1	0-0	0	0	0	0	o	0	0	0	0	2	
05	Plentovich, Carley		0-2	0-1	0-0	0	1	1	0	o	1	0	0	ol	11	
22	Lee, Nia		0-1	0-0	0-0	0	0	0	1	o	0	1	0	ol	12	
32	Pointer, Morgan		0-2	0-2	0-0	0	3	3	1	0	0	1	1	0	17	
34	Hueston, Alexis		0-3	0-2	0-0	0	1	1	1	0	0	1	0	0	8	
44	Wiegand, Corinna		0-1	0-0	0-0	0	1	1	0	0	0	0	0	0	2	
	Team					2	4	6								
	Totals		14-55	3-15	3-8	5	23	28	13	34	7	16	5	2	200	
1s	t - FG %: 5-12 41.7% 2nd:	2-14	14.3%	3rd: 6-15	40.0%	4th:	1-14		7.1%	Game	: 14-	55 2	5.5%		Deadball	
	3FG %: 2-4 50.0% FT %: 0-0 0.0%	0-4	0.0%	1-2	50.0% 50.0%		0-5 2-4		0.0%		3-		7.5%	R	ebounds	
		0-2	0.076	1-2	30.0%		2-4	31	2.076		3-	0 3	7.370		5,1	
Κe	entucky 72 • 2-0															
			Total	3-Ptr			oun									
22	Player			FG-FGA						TP	Α					
20	Harrison, Dorie	f	2-12	0-0	1-2	4	1	5	1	5	0	0	0	0	21	
22	Cann, Makenzie	f	4-7	2-4	0-0	4	3	7	1	10	0	1	1	1	24	
45	Rice, Alyssa	c	5-7	0-0	1-2	1	7	8	2	11	1	1	2	0	22	
04	Morris, Maci	g	4-13	0-5	2-2	1		10	2	10	4	2	3	1	32	
24	Murray, Taylor	g	3-12	0-3	2-2	0	4	4	1	8	3	0	0	1	25	
	Halcol LaChao		1 0 0	0.0	0.0	lΛ	0	0	0	Ωl	- 1	0	0	nΙ	2	

			I Otal	3=PU		. Ken	ouii	us .							
22	Player		FG-FGA	FG-FGA	FT-FTA	Off D	Def	Tot	PF	TP	Α	TO	Blk	Stl	Min
20	Harrison, Dorie	f	2-12	0-0	1-2	4	1	5	1	5	0	0	0	0	21
22	Cann, Makenzie	f	4-7	2-4	0-0	4	3	7	1	10	0	1	1	1	24
45	Rice, Alyssa	c	5-7	0-0	1-2	1	7	8	2	11	1	1	2	0	22
04	Morris, Maci	g	4-13	0-5	2-2	1	9	10	2	10	4	2	3	1	32
24	Murray, Taylor	g	3-12	0-3	2-2	0	4	4	1	8	3	0	0	1	25
00	Halsel, LaShae		0-0	0-0	0-0	0	0	0	0	0	1	0	0	0	2
03	McKinney, KeKe		3-9	1-3	0-0	5	2	7	1	7	0	1	0	0	18
12	Paschal, Amanda		2-4	0-1	0-0	1	4	5	1	4	2	0	0	0	15
15	Hardin, Jessica		1-2	1-2	0-0	0	1	1	1	3	1	0	0	0	7
23	Roach, Kameron		2-2	0-0	0-0	0	2	2	1	4	0	2	0	0	9
32	Roper, Jaida		5-5	0-0	0-0	0	1	1	3	10	2	0	0	0	25
	Team					1	2	3							
	Totals		31-73	4-18	6-8	17	36	53	14	72	14	7	6	3	200
1st	FG %: 7-14 50.0% 3FG %: 1-4 25.0% FT %: 2-2 100.0%	2nd: 7-21 0-6 4-6	33.3% 0.0% 66.7%	3rd: 7-19 2-5 0-0	36.8% 40.0% 0.0%	4th:	10-19 1-3 0-0	33	2.6% 3.3% 0.0%	Gam	e: 31- 4- 6-	18	42.5% 22.2% 75.0%	B	Deadball ebounds 3

Score by periods	1st	2nd	3rd	4th	Total	1	In	Off	2nd	Fast	
Gardner-Webb	12	4	14	4	34	Points	Paint	T/0	Chance	Break	Ben
Kentucky	17	18	16	21	72	GWU UK	42	17	15	8	21

Notables: Kentucky went on two 19-0 runs in the game, one in the first half and one in the $\,$ second ... UK allowed only four points from GWU in both the second and fourth quarters ... Ten different Wildcats scored in the game ... Kentucky outrebounded GWU, 53-28 ... UK's bench outscored the Runnin' Bulldogs' 28-0 ... UK held its opponent to less than 40 points for the first time since Dec. 18, 2016 (36 by Radford).

KENTUCKY 101, SACRAMENTO ST. 70 - FINAL

Nov. 10, 2017 • Lexington, Ky. (Memorial Coliseum)





a		11/1	0/17 7:00p	m at Mem					Ky.					ا	5
Sa	cramento State 70 •	0-1													
			Total	3-Ptr		Reb	ounc	ds							
22	Player		FG-FGA	FG-FGA	FT-FTA	Off	Def '	Tot	PF	TP	Α	TO	Blk	Stl	Min
30	Doughty, Kyhonta	f	6-9	0-0	0-0	2	1	3	3	12	0	0	1	1	20
32	Friend, Hannah	f	6-13	3-6	4-5	1	4	5	5	19	0	3	0	1	25
04	Dawson, Justyce	q	2-10	0-3	1-2	5	0	5	2	5	5	2	0	1	30
11	Degraffenreid, Dana	q	2-8	0-4	6-9	1	4	5	3	10	4	4	1	2	28
22	Johnson, Maranne	q	6-19	1-6	0-0	3	6	9	4	13	3	2	0	1	35
03	Scott, Tiara		2-6	0-2	0-0	0	1	1	3	4	2	1	0	1	14
05	Johnson, Tiana		1-4	1-4	0-0	0	1	1	0	3	0	1	1	1	18
12	Weibel, Anna		0-0	0-0	0-0	0	0	0	0	0	0	0	0	0	1
14	Harris, Quayonna		0-2	0-0	0-0	0	3	3	1	0	1	1	0	0	9
33	Nicholas, Kennedy		1-1	0-0	2-2	1	3	4	4	4	0	1	1	0	20
	Team					4	2	6				1			
	Totals		26-72	5-25	13-18	17	25	42	25	70	15	16	4	8	200
1st	- FG %: 8-18 44.4% 2nd: 3FG %: 2-7 28.6% FT %: 6-8 75.0%	7-22 1-7 3-6	31.8% 14.3% 50.0%	3rd: 5-13 1-3 2-2	38.5% 33.3% 100.0%	4th:	6-19 1-8 2-2	1	1.6% 2.5% 0.0%	Game	5-2 13-	25 :	36.1% 20.0% 72.2%		Deadba eboun 5,1
	ntucky 101 • 1-0		Total	3-Ptr	ı		ounc								
22	Player			FG-FGA						TP			Blk	Stl	Min
20	Harrison, Dorie	f	4-11	0-0	2-5	2	7	9	3	10	3	2	1	0	20
22	Cann, Makenzie	f	6-9	4-6	1-1	3	3	6	1	17	1	2	0	0	29
45	Rice, Alyssa	c	2-6	0-0	0-0	3	4	7	2	4	0	0	1	0	17
04	Morris, Maci	g	4-8	2-3	2-2	1	3	4	3	12	2	1	0	1	16
24	Murray, Taylor	g	8-12	1-3	5-5	0	5	5	2	22	3	0	1	1	29
00	Halsel, LaShae		0-0	0-0	0-0	0	1	1	0	0	0	0	0	0	3
03	McKinney, KeKe		1-5	0-3	1-2	1	1	2	1	3	0	1	0	2	12
12	Paschal, Amanda		1-2	0-1	3-4	0	0	0	0	.5	2	0	0	0	17
14	Wyatt, Tatyana		5-6	1-2	2-3	0	2	2	2	13	0	1	0	1	15
15	Hardin, Jessica		0-0	0-0	0-0	0	0	0	0	0	1	1	0	0	. 5
23	Roach, Kameron		1-5	0-0	4-4	1 2	1	2	0	6	3	2	1	1	16
32	Roper, Jaida		3-6	1-2	2-2	1	0	2	2	의	3	1	1	0	21
	Team Totals		35-70	9-20	22-28			42	16	101	18	11	5	6	200
1st	FG %: 10-20 S0.0% 2nd: 3FG %: 3-5 60.0% FT %: 8-9 88.9%	8-15 3-4 6-6	53.3% 75.0% 100.0%	3rd: 8-17 0-5 6-8	47.1% 0.0% 75.0%	4th:	9-18 3-6 2-5	5	0.0% 0.0% 0.0%	Game	: 35- 9-; 22-	20	50.0% 45.0% 78.6%		Deadba ebouni 1.1
Tech	cials: Tina Napier, Missy Bro hnical fouls: Sacramento St endance: 4313														,
	ore by periods	1st			Total				In	O		2nd	Fa		
	ramento State	24	18 13		70		Point:	s	Paint 40	T/1		hanc 7	e Bre		Bench 11
Ken	itucky	31	25 22	23	101		UK		48	18		17	Ċ		36
Last	FG - SAC 4th-01:12, UK 4th-0 est lead - SAC by 2 1st-09:28,	1:26.			101		UK		s	core ti ead ch	ed - 4	4 tim	es.		

Notables: Kentucky won its ninth straight home opener with a dominating performance against Sacramento State ... The Wildcats scored a program-record 31 first-quarter points ... All five Kentucky newcomers that played in the game scored ... Taylor Murray paced the Wildcats' scoring efforts with 22 points on 8-of-12 shooting ... Makenzie Cann posted 17 points in the contest, going 4-of-6 from beyond the arc ... The Wildcats' bench outscored Sacramento State's, 36-11.

#25 KENTUCKY 71, MONTANA 54 - FINAL

Nov. 16, 2017 • Missoula, Mont. (Dahlberg Arena)



ficial Basketball Box Score – Game Totals – Final Statistics **Kentucky vs Montana**11/16/17 7:00 pm at Missoula Mont (Poblice)



		1.17	0 17 7.00	pini ut ivii.	ouid, mon	11. (00	i ii b ci	9,00	an may						
Ke	ntucky 71 • 3-0														
			Total	3-Ptr		Rel	boun	ıds							
22	Player		FG-FGA	FG-FGA	FT-FTA	Off	Def	Tot	PF	TP	Α	TO	Blk	Stl	Min
20	Harrison, Dorie	f	4-8	0-0	1-2	3	5	8	0	9	1	2	0	0	26
45	Rice, Alyssa	c	4-8	0-0	0-1	3	6	9	3	8	0	0	1	0	23
04	Morris, Maci	g	5-8	3-6	3-3	0	2	2	4	16	2	2	1	0	31
22	Cann, Makenzie	g	2-5	2-5	0-0	0	0	0	4	6	2	1	0	2	23
24	Murray, Taylor	g	5-11	2-6	6-6	3	9	12	4	18	3	2	0	3	32
02	Poffenberger, Paige		0-2	0-1	0-0	0	0	0	1	0	1	0	0	0	4
03	McKinney, KeKe		0-2	0-1	0-0	0	2	2	4	0	1	0	0	1	15
12	Paschal, Amanda		0-2	0-1	0-0	0	1	1	1	0	1	1	0	0	8
15	Hardin, Jessica		0-2	0-1	0-0	0	0	0	0	0	0	0	0	0	8
23	Roach, Kameron		0-0	0-0	0-0	0	0	0	1	0	0	0	0	0	4
32	Roper, Jaida		5-10	1-5	3-3	1	4	5	1	14	3	3	0	1	26
	Team					2	0	2							
	Totals		25-58	8-26	13-15	12	29	41	23	71	14	11	2	7	200
1st	- FG %: 8-18 44.4% 2nd		15.4%	3rd: 5-13		4th	10-1		1.4%	Game	: 25-		3.1%		Deadball
	3FG %: 4-10 40.0% FT %: 0-0 0.0%	1-6 2-2	16.7% 100.0%	1-5 9-10	20.0% 90.0%		2-5 2-3		0.0% 5.7%		8-1 13-		30.8% 36.7%	F	ebounds 1
Мо	ntana 54 • 0-2														

Μc	ntana 54 • 0-2															
			Total	3-Ptr		Reb	ooun	ds .								
==	Player		FG-FGA	FG-FGA	FT-FTA	Off	Def	Tot	PF	TP	Α	TO	Blk	Stl	Min	
14	NICHOLSON, Hailey	f	1-2	0-0	0-0	0	0	0	0	2	0	0	0	1	8	
22	ISAAK, Mekayla	f	0-2	0-0	1-2	4	4	8	4	1	2	2	1	0	27	
04	ANDERSON, Sierra	q	1-6	1-3	3-4	0	2	2	2	6	2	0	0	0	26	
32	JOHNSTON, McKenzie	9	4-14	0-3	4-5	2	5	7	2	12	5	4	0	0	39	
34	SCHOENING, Madi	g	2-11	1-5	6-6	1	5	6	0	11	0	2	0	0	29	
02	STILES, Sophia		0-0	0-0	2-2	0	0	0	0	2	0	0	0	1	13	
12	KLICK, Nora		1-3	1-2	0-0	1	0	1	2	3	2	1	1	0	13	
24	HENDERSON, Jace		5-8	0-0	1-2	5	3	8	1	11	0	0	0	1	32	
44	STOCKHOLM, Emma		2-10	1-6	1-4	1	3	4	2	6	1	1	1	1	13	
	Team					0	0	0								
	Totals		16-56	4-19	18-25	14	22	36	13	54	12	10	3	4	200	
1st		5-15	40.0%	3rd: 4-17	23.5%	4th:			0.0%	Game	e: 16-		28.6%		Deadball	
		1-3 1-2	33.3% 50.0%	0-6 2-5	0.0% 40.0%		3-8 8-10		7.5%		4-1 18-		72.0%	R	ebounds 4	
Tech	cials: Kyle Bacon, Lolly Saenz, nnical fouls: Kentucky-None. M ndance: 2808															

Last FG - UK 4th-00:37, UM 4th-00:09. Largest lead - UK by 20 4th-00:37, UM by 2 2nd-05:29. UK led for 33:17. UM led for 03:02. Game was tied for 03:41.

Notables: After being tied 27-27 at halftime, Kentucky came out of the locker room and out-scored the Griz 44-27 in the second half ... Taylor Murray led the Wildcats in scoring, rebounds, assists and steals, recording her third career double-double ... UK recorded its second-most 3s in a game this season, going 8-of-26 from long range ... Kentucky held Montana to just 28.6 percent shooting in the contest.

2017-18 GAME REVIEWS

#25 KENTUCKY 73, WASHINGTON STATE 68 - FINAL

Nov. 19, 2017 • Pullman, Wash. (Beasley Coliseum)

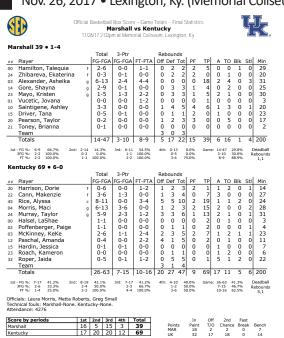
• · · · · · · · · · · · · · · · · · · ·		Basketball Kentu o 9/17 1:00 p	cky vs \	Nashin	gtor	Sta	ate		:S			E.	F	
Kentucky 73 • 4-0														
		Total	3-Ptr		Rel	boun	ds							
## Player		FG-FGA	FG-FGA	FT-FTA	Off	Def	Tot	PF	TP	Α	TO	Blk	Stl	Min
20 Harrison, Dorie	с	2-5	0-0	0-0	1	3	4	2	4	0	3	0	1	14
45 Rice, Alyssa	c	4-10	0-0	1-2	4	4	8	3	9	0	2	1	0	30
04 Morris, Maci	g	7-16	3-6	3-4	2	4	6	2	20	1	4	0	1	32
22 Cann, Makenzie	g	4-10	3-9	4-4	1	9	10	0	15	3	0	0	1	37
24 Murray, Taylor	g	5-8	1-2	2-2	3	4	7	2	13	8	4	0	4	36
03 McKinney, KeKe		0-1	0-1	0-0	0	0	0	1	0	0	0	0	0	12
12 Paschal, Amanda		4-7	0-1	0-0	2	1	3	0	8	3	1	0	0	15
15 Hardin, Jessica		0-2	0-2	0-0	0	0	0	1	0	0	0	0	1	3
32 Roper, Jaida		1-6	0-1	2-3	2	1	3	1	4	2	2	1	0	21
Team					6	1	7				_1			
Totals		27-65	7-22	12-15	21	27	48	12	73	17	17	2	8	200
1st - FG %: 4-15 26.7% 2nd: 3FG %: 0-6 0.0% FT %: 3-4 75.0%	9-16 3-6 2-3	56.3% 50.0% 66.7%	3rd: 9-22 4-8 0-0	40.9% 50.0% 0.0%	4th	5-12 0-2 7-8		1.7% 0.0% 7.5%	Gam	7-2 12-	2 :	\$1.5% 31.8% 30.0%		Deadball ebounds 1
## Player Output Out	f c g	1-6 0-6 1-4 6-13 10-17	0-3 0-0 0-0 1-4 3-6	1-1 0-0 0-0 0-0 2-2	2 1 2 0 1	Def 2 2 1 1 3	4 3 1 4	PF 2 1 1 1 1 1 1	3 0 2 13 25	0 3 1 1 2	3 1 0 1 3	0 0 1 0	1 0 1 1 1	Min 21 19 27 27 27 33
os Washington,Kayla		5-8	0-0	1-1	4	4	8	4	11	0	0	0	0	14
10 Muzet, Johanna		0-2	0-1	0-0	0	1	1	2	0	2	0	0	2	10 21
21 McClure,Nike		3-6 2-3	0-0	1-1 0-0	0	0	0	1	7	0	2	2	0	13
22 Pavlopoulou,Pinelopi 23 Swedlund,Alexys		1-5	1-4	0-0	5	0	2	0	3	2	1	0	1	15
Team		1 1	1 4	0.0	1	2	3		,	-	-	٥	-	13
Totals		29-70	5-19	5-5	13	19	32	17	68	12	12	3	8	200
1st - FG %: 7-18 38.9% 2nd: 3FG %: 0-5 0.0% FT %: 2-2 100.0%	8-21 3-7 0-0	38.1% 42.9% 0.0%	3rd: 5-15 1-3 2-2	33.3% 33.3% 100.0%	4th	9-16 1-4 1-1	2	6.3% 5.0% 0.0%	Gam	29- 5-1 5-	9 :	11.4% 26.3% 10.0%		Deadball ebounds 1
Officials: Lisa Jones, Cathi Corn Technical fouls: Kentucky-None Attendance: 991			ate-None											
Score by periods	1st	2nd 3rd	4th	Total				In	0		2nd		st	
Kentucky	11	23 22		73		Point	s	Paint 26	T/		hanc 17		ak 4	Bench 12
Washington State	16	19 13	20	68		WSU		26 36	1		17		4	12 25
ast FG - UK 4th-02:07, WSU 4th-0 argest lead - UK by 10 3rd-00:35, JK led for 13:53, WSU led for 20:5	WSU I								ore t					

Notables: Kentucky erased an 11-point first-half deficit to mount a come-from-behind win at Washington State ... Maci Morris scored 20 points, including 17 in the second half, to lift UK .. Makenzie Cann recorded her first career double-double with 15 points and 10 rebounds ... Cann hit three 3s in four trips in the second quarter to give the Wildcats momentum heading into the break ... Kentucky is now 3-0 all-time against the Cougars in women's basketball.

6

#22 KENTUCKY 69, MARSHALL 39 - FINAL

Nov. 26, 2017 • Lexington, Ky. (Memorial Coliseum)



Notables: Kentucky used a 20-0 run, its longest of the season, to pull ahead in the second quarter ... In total, UK held Marshall scoreless for 8:31 during that run ... The Wildcats also held Marshall without a single field goal in the fourth quarter, marking the first time Kentucky has accomplished the feat since the four-quarter format began ... Marshall's three points in the fourth quarter marked the lowest opponent total in a single quarter this season.

Score tied - 2 times. Lead changed - 4 tim

Last FG - MAR 3rd-01:04, UK 4th-00:01. Largest lead - MAR by 2 2nd-08:32, UK by 30 4th-00:01. MAR led for 00:29. UK led for 38:13. Game was tied for 01:18.

#22 KENTUCKY 86, MOREHEAD ST. 53 - FINAL

Nov. 22, 2017 • Lexington, Ky. (Memorial Coliseum)



Official Basketball Box Score -- Game Totals -- Final Statistics



Мо	rehead State 53 • 2	-3											
			Total	3-Ptr		Reb	ound	5 .					
::	Player		FG-FGA	FG-FGA	FT-FTA	Off	Def To	ot PF	TP	Α 1	TO BIK	Stl	Min
02	Blaine, Erin	f	2-6	0-1	4-6	0	5	5 3	8	0	2 0	0	20
32	Mckee, Eriel	f	4-13	1-3	4-6	2	4	6 2	13	1	5 1	2	32
22	Mcgowan, Tierra	c	1-5	0-0	1-2	5	5 1	0 2	3	1	2 2	1	30
04	Seward, Darianne	g	4-13	1-5	0-0	0	0	0 3	9	1	2 1	2	28
11	Crockett, Miranda	g	3-14	0-0	1-3	4	0	4 3	7	1	2 0		33
01	Jackson, Breuna		1-3	0-2	2-2	1	0	1 2	4	0	2 0		11
20	Todd, Brooke		1-2	0-0	2-2	2		4 2	4	2	0 2	0	20
21	Lopez, Ashlei		2-8	1-6	0-0	0		0 0	5	0	0 0		16
25	Norman, Sisalynn		0-1	0-0	0-0	1	0	1 0	0	0	0 0	0	4
33	St. Louis, Dominique Team		0-1	0-0	0-0	3	0	1 0	0	1	0 0	0	6
	Totals		18-66	3-17	14-21	19	18 3	7 17	53	7 :	15 6	5	200
1st	- FG %: 4-14 28.6% 2nd: 3FG %: 1-2 50.0% FT %: 3-4 75.0%	6-16 1-4 2-2	37.5% 25.0% 100.0%	3rd: 3-13 0-1 6-10	0.0%	4th:	5-23 1-10 3-5	21.7% 10.0% 60.0%	Game	: 18-66 3-17 14-2		b R	Deadball tebounds 5,1
Ke	ntucky 86 • 5-0												
			Total	3-Ptr			ound						
22	Player		FG-FGA	FG-FGA	FT-FTA	Off	Def T	ot PF	TP	Α 1	TO BIK	Stl	Min
20	Harrison, Dorie	f	2-4	0-0	1-2	0	3	3 5	5	2	2 1	0	12
22	Cann, Makenzie	f	5-8	3-5	2-2	2		0 1	15	5	2 1	1	29
45	Rice, Alyssa	с	3-5	0-0	1-2	2		8 2	. 7	3	1 1	1	20
04	Morris, Maci	g	7-8	5-6	0-0 4-4	0	2	2 2 2	19	3 6	2 0	3	23 24
24 00	Murray, Taylor Halsel, LaShae	9	1-4	1-1 0-0	0-0	0	1	1 0	7	1	1 0	U T	3
	Poffenberger, Paige		0-0	0-0	0-0	0		0 1	6	0	0 0	0	5
02 03	McKinney, KeKe		2-5	0-0	1-2	3	3	6 3	5	0	2 3		19
12	Paschal, Amanda		5-8	0-1	1-3	1		2 0	11	2	0 0		20
15	Hardin, Jessica		1-3	1-2	0-0	Ô	1	1 1	3	Ô	0 0	0	6
23	Roach, Kameron		1-3	0-0	0-0	n		ñ 2	2	ñ	1 0	0	14
32	Roper, Jaida		3-6	0-1	4-7	n	2	2 4	10	3	2 0	1	25
	Team		- "		' '	1	2	3 .	- "	-		-	
	Totals		31-55	10-17	14-22	10	30 4	0 22	86	25 :	14 6	8	200
1st	- FG %: 10-15 66.7% 2nd: 3FG %: 4-7 57.1% FT %: 2-3 66.7%	7-18 3-6 3-5	38.9% 50.0% 60.0%	3rd: 5-11 2-3 7-12	66.7%	4th:	1-1	81.8% 100.0% 100.0%	Game	31-55 10-1 14-2	7 58.89	b R	Deadball tebounds 3,1
Tech	cials: Beverly Roberts, Eric E nnical fouls: Morehead State ndance: 4710	Brewto None	n, Tiffany . Kentuck	Bird cy-None.									
Sco	re by periods	1st	2nd 3rd		Total			In	Of			ast	
	ehead State	12	15 12	14	53		Points MOR	Paint 28	T/0		ance B 16	reak 0	Bench 13
	tucky	26	20 19	21	86								

Notables: The Wildcats raced out to a quick 18-7 lead, using a 12-2 run to begin the game .. UK built up its largest first-half lead of the season, ahead 26 points in the first half ... Kentucky matched its largest overall lead of the season as it took a 38-point lead in the fourth quarter. UK had 31 made field goals on 25 assists ... It was the first time Kentucky has had 20+ assists in a

#20 KENTUCKY 63, #9 BAYLOR 90 - FINAL

Nov. 30, 2017 • Waco, Texas (Ferrell Center)



Official Basketbal | Box Score -- Game Totals -- Final Statistics

Kentucky vs Baylor

11/30/17 7 p.m. at Ferrell Center (Waco, Texas)



		11/3	0/1	/ / p.n	i. at re	rreii Ce	ntei	(44	acc	, ге	:xas)					
Ke	ntucky 63 • 6-1	#20/	22													
				Total	3-Ptr		Rel	ooun	ds							
22	Player			FG-FGA	FG-FGA	FT-FTA	Off	Def	Tot	PF	TP	Α	TO	Blk	Stl	Min
03	McKinney, KeKe		f	0-2	0-1	0-0	0	1	1	2	0	1	0	0	0	15
45	Rice, Alyssa		c	1-6	0-0	0-0	3	2	5	3	2	0	0	1	0	16
04	Morris, Maci		q	7-17	5-8	3-6	0	5	5	2	22	0	3	0	0	35
22	Cann, Makenzie		q	4-8	2-3	0-0	1	0	1	1	10	0	3	1	0	33
24	Murray, Taylor		9	1-4	0-0	8-8	2	4	6	1	10	5	4	0	1	33
12	Paschal, Amanda	1		0-2	0-0	0-2	2	1	3	1	0	3	0	0	0	17
14	Wyatt, Tatyana			1-7	1-3	0-2	3	1	4	4	3	0	2	0	0	13
20	Harrison, Dorie			1-6	0-0	2-4	3	4	7	1	4	1	1	1	0	14
32	Roper, Jaida			4-7	3-4	1-4	0	0	0	0	12	1	1	0	1	24
	Team						3	1	4				1			
	Totals			19-59	11-19	14-26	17	19	36	15	63	11	15	3	2	200
1st	- FG %: 6-15 40.0%	2nd:		53.8%	3rd: 0-13		4th:			3.3%	Game			32.2%		Deadball
	3FG %: 5-8 62.5% FT %: 0-0 0.0%		1-3 2-6	33.3% 33.3%	0-1 6-12	0.0% 50.0%		5-7 6-8		1.4% 5.0%		11-		57.9% 53.8%		ebounds 6,1
Ва	ylor 90 • 6-1 #9	/9														

	Player		FG-FGA	FG-FGA	FT-FTA	Off	Def	Tot	PF	TP	Α	TO	Blk	Stl	Min
01	Cohen, Dekeiya	f	5-9	0-0	0-2	3	6	9	2	10	1	3	1	3	30
15	Cox, Lauren	f	6-14	0-1	1-2	2	7	9	3	13	3	0	1	1	34
21	Brown, Kalani	c	5-6	0-0	3-4	1	5	6	2	13	2	4	3	0	24
04	Wallace, Kristy	9	7-9	3-4	3-4	1	2	3	3	20	3	4	1	0	28
24	Chou, Natalie	9	1-7	1-5	0-0	1	4	5	0	3	3	1	1	1	23
02	Richards, Didi		0-1	0-0	0-0	1	0	1	2	0	2	0	0	0	9
03	Oliver, Trinity		1-1	0-0	0-0	0	0	0	0	2	0	0	0	0	3
11	Morris, Alexis		5-11	1-3	4-4	0	1	1	3	15	4	1	0	1	22
12	Ursin, Moon		0-0	0-0	0-0	0	0	0	2	0	0	0	0	0	4
20	Landrum, Juicy		5-7	4-4	0-0	2	4	6	3	14	3	0	1	0	23
	Team					2	0	2							
	Totals		35-65	9-17	11-16	13	29	42	20	90	21	13	8	6	200
1st	- FG %: 9-21 42.9% 3FG %: 2-6 33.3% FT %: 1-2 50.0%	2nd: 11-16 4-4 3-6	68.8% 100.0% 50.0%	3rd: 8-14 1-4 6-6	57.1% 25.0% 100.0%	4th	7-14 2-3 1-2	66	0.0% 5.7% 0.0%	Gami	9-: 11-	17 5	3.8% 52.9% 58.8%		Deadball ebounds 2

Officials: Mark Zentz, Jesse I Technical fouls: Kentucky-No Attendance: 5356 Big 12/SEC Challenge 2017

Score by periods 1/ 17 6 23 **63** 21 29 23 17 **90**

2nd Chance 12 11

Last FG - UK 4th-00:27, BU 4th-01:03. Largest lead - UK by 4 1st-08:46, BU by 33 3rd-00:18. UK led for 03:06. BU led for 33:51. Game was tied for 03:03

Notables: Kentucky made a season-high 11 3-pointers on 19 attempts in the game, led by junior guard Maci Morris who went 5-of-8 from beyond the arc ... Four Wildcats scored in double figures in the contest for the fourth time this season ... UK outrebounded the Bears on the offensive glass, 17-13 ... Morris led Kentucky with a season-high 22 points in the game, marking the third time in her career she's scored 20+ points and the second time this season.

2017-18 GAME REVIEWS

8

#20 KENTUCKY 82, TENNESSEE TECH 54 - FINAL

Dec. 3, 2017 • Lexington, Ky. (Memorial Coliseum)

9	17	Ten	all Box Scor nessee T 2pm at Mem	ech vs	Kent	uck	cy		CS				5	
Ter	nnessee Tech 54 • 1-6													
		Tota				ound								
22	Player		A FG-FGA					PF	TP	A			Stl	Min
25		f 1-3	0-0	1-1	0	0	0	3	3	1	3	0	0	14
33		f 5-8	0-1	5-5	0	3	3	5	15	0	0	3	0	28
00		g 0-3	0-1	0-0	0	0	0	1	0	5	3	0	1	24
05		g 6-14		3-3	0	3	3	2	16	1	2	0	1	27
20		g 3-9	0-0	4-5	3	6	9	2	10	2	1	0	0	36
02	Brock, Jordan	2-8	2-7	1-2	0	1	1	0	7	1	2	0	0	23
11	Alexander, Kentoria	0-1	0-0	0-0	0	0	0	0	0	0	1	0	0	8
14	Buckner, Abby	0-3	0-3	0-0	2	1	3	0	0	1	0	0	0	16
22	Iles, Makenzie	0-1	0-0	2-2	0	0	0	0	2	0	0	0	0	5
23	Okeke, Peace	0-0	0-0	0-0	0	1	1	3	0	0	2	0	0	2
44	Cantrell, Lacy	0-1	0-0	1-2	0	1	1	3	1	1	1	0	0	17
	Team				1	1	2				1			
	Totals	17-5	1 3-13	17-20	6	17	23	19	54	12	16	3	2	200
	- FG %: 5-14 35.7% 2nd: 3-1 3FG %: 0-3 0.0% 2-: FT %: 3-3 100.0% 3-:	28.6%	3rd: 5-1: 1-3 4-5	38.5% 33.3% 80.0%	4th:	4-10 0-0 7-9		0.0% 0.0% 7.8%	Game	8: 17- 3-: 17-	13	33.3% 23.1% 35.0%		
Kei	3FG %: 0-3 0.0% 2-1 FT %: 3-3 100.0% 3-1 ntucky 82 ● 7-1	28.6% 100.0%	1-3 4-5	33.3% 80.0%	Reb	0-0 7-9	ds (0.0% 7.8%		3-: 17-	13 : 20 I	23.1% 35.0%	R	ebour 2,1
Kei	3FG %: 0-3 0.0% 2-5 FT %: 3-3 100.0% 3-3 ntucky 82 ● 7-1	28.6% 100.0% Tota	1-3 4-5 I 3-Ptr iA FG-FGA	33.3% 80.0%	Reb Off I	o-0 7-9 ound	ds Tot	0.0% 7.8% PF	ТР	3-: 17-	13 : 20 !	23.1% 35.0% Blk	Sti	ebour 2,1 Mir
Ke i	3FG %: 0-3 0.0% 2-7 FT %: 3-3 100.0% 3-3 ntucky 82 ● 7-1 Player McKinney, KeKe	70ta FG-F0 F 4-5	1-3 4-5 I 3-Ptr iA FG-FGA 1-1	33.3% 80.0% FT-FTA 0-0	Reb Off I	ound Def	ds Tot	PF 0	TP 9	3- 17-	TO 0	23.1% 35.0% Blk 2	Stl 0	ebour 2,1 Mir 21
Ke i	3FG %: 0-3 0.0% 2-1 FT %: 3-3 100.0% 3-1 ntucky 82 ◆ 7-1 Player McKinney, KeKe Rice, Alyssa	Tota FG-FC f 4-5 c 2-3	1-3 4-5 I 3-Ptr iA FG-FGA 1-1 0-0	33.3% 80.0% FT-FTA 0-0 3-4	Reb Off I	ound Def 4	ds Tot 5	PF 0	TP 9 7	3- 17- A 1	TO 0 2	23.1% 85.0% Blk 2 0	Stl 0 0	Mir 2,1
## 03 45	3FG %: 0-3 0.0% 2:: Ff %: 3-3 100.0% 3:: ntucky 82 ● 7-1 Player McKinney, KeKe Rice, Alyssa Morris, Maci	Tota FG-F0 f 4-5 c 2-3 g 6-7	1-3 4-5 I 3-Ptr iA FG-FGA 1-1 0-0 2-2	33.3% 80.0% FT-FTA 0-0 3-4 2-2	Reb Off 1 2 1	0-0 7-9 ound Def 4 4 4	ds Tot 5 6	PF 0 1 2	TP 9 7 16	3-: 17- A 1 1 2	TO 0 2 1	Blk 2 0 3	Stl 0 0 1	Mir 2,1 15 17
## 03 45 04 22	3FG %: 0-3 0.0% 2:- Ff %: 3-3 100.0% 3:- ntucky 82 ● 7-1 Player McKinney, KeKe Rice, Alyssa Morris, Maci Cann, Makenzie	Tota FG-FC f 4-5 c 2-3 g 6-7 g 3-6	1-3 4-5 I 3-Ptr iA FG-FGA 1-1 0-0 2-2 1-4	33.3% 80.0% FT-FTA 0-0 3-4 2-2 1-1	Reb Off I 1 2 1	0-0 7-9 ound Def 4 4 5	ds Tot 5 6 6	PF 0 1 2 2 2	TP 9 7 16 8	3-: 17- A 1 1 2 2 2	TO 0 2 1 0	Blk 2 0 3	Stl 0 0 1 0 0	Mir 2,1 15 17
## 03 45 04 22	3FG % 0-3 0.0% 2: Ff % 3-3 0.00% 3: ntucky 82 ● 7-1 Player McKinney, KeKe Rice, Alyssa Morris, Maci Cann, Makenzie Murray, Taylor	Tota FG-F0 f 4-5 c 2-3 g 6-7 g 3-6 g 3-7	1-3 4-5 I 3-Ptr iA FG-FGA 1-1 0-0 2-2 1-4 0-1	33.3% 80.0% FT-FTA 0-0 3-4 2-2 1-1 0-0	Reb Off 1 2 1 0 2	0-0 7-9 ound Def 4 4 4 5 1	ds Tot 5 6 1 4	PF 0 1 2 2 1	TP 9 7 16 8 6	A 1 1 2 2 5	TO 0 2 1 0 0 0	Blk 2 0 3 0	Stl 0 0 1 0 3	Mir 2,1 15 17 19 26
## 03 45 04 22 24	235 %: 0-3 0.0% 2-2; Ff%: 3-3 10.0% 3-2; ntucky 82 ● 7-1 Player McKinney, KeKe Rice, Alyssa Morris, Maci Cann, Makenzie Murray, Taylor Halsel, LaShae	Tota FG-F0 f 4-5 c 2-3 g 6-7 g 3-6 g 3-7 1-1	1-3 4-5 I 3-Ptr iA FG-FGA 1-1 0-0 2-2 1-4 0-1 0-0	33.3% 80.0% FT-FTA 0-0 3-4 2-2 1-1 0-0 0-0	Reb 0ff I 2 1 0 2	0-0 7-9 ound Def 4 4 5 1 2	ds Tot 5 6 1 4	PF 0 1 2 2 1 0	TP 9 7 16 8 6 2	A 1 1 2 2 5 0	TO 0 2 1 0 0 0 0	Blk 2 0 3 0 0	Stl 0 0 1 0 3 0	Mir 2,1 21 15 17 19 26
## 03 45 04 22 24 00 02	375%: 0-3 0.0% 2: Ffw: 3-3 1.00% 2: Thucky 82 • 7-1 Player McKinney, KeKe Rice, Alyssa Morris, Maci Cann, Makenzie Murray, Taylor Halsel, LaShae Poffenberger, Paige	Tota FG-FC f 4-5 c 2-3 g 6-7 g 3-6 g 3-7 1-1 0-1	1-3 4-5 I 3-Ptr iA FG-FGA 1-1 0-0 2-2 1-4 0-1 0-0 0-1	33.3% 80.0% FT-FTA 0-0 3-4 2-2 1-1 0-0 0-0 0-0	Reb Off I 2 1 0 2 0 0	0-0 7-9 0 uni 0 ef 1 4 4 5 1 2 0	ds Tot 5 6 1 4 0	PF 0 1 2 2 1 0 1	TP 9 7 16 8 6 2 0	A 1 1 2 2 5 0 0	TO 0 2 1 0 0 0 0 0	Blk 2 0 3 0 0 0	Stl 0 0 1 0 3 0 0	Mir 2,1 15 17 19 26
## 03 45 04 22 24 00 02 12	370 %: 0-3 0.0% 2: 71%: 23 10.00% 2: 71%: 23 10.00% 2: 71 Player McKinney, KeKe Rice, Alyssa Morris, Maci Cann, Makenzie Murray, Taylor Halsel, LaShae Poffenberger, Paige Paschal, Amanda	Tota FG-FC f 4-5 c 2-3 g 6-7 g 3-6 g 3-7 1-1 0-1 1-2	1-3 4-5 I 3-Ptr IA FG-FGA 1-1 0-0 2-2 1-4 0-1 0-0 0-1 0-0	33.3% 80.0% FT-FTA 0-0 3-4 2-2 1-1 0-0 0-0 0-0 1-2	Reb Off I 2 1 0 2 0 0	0-0 7-9 ound Def 1 4 4 5 1 2 0 0	ds Tot 5 6 1 4 0 2	PF 0 1 2 2 1 0 1 1 1	TP 9 7 16 8 6 2 0 3	A 1 1 2 2 5 0 0 2	TO 0 2 1 0 0 0 0 2 2	Blk 2 0 3 0 0 0 0	Stl 0 0 1 0 3 0 0 0 0	Mir 21 15 17 26
## 03 45 04 22 24 00 02 12 14	370 %: 0-3 0.0% 2: 77% 23 10.00% 2: 77% 23 10.00% 3: 0-3 0.0% 2: 71 Player Player Rice, Alyssa Morris, Maci Cann, Makenzie Murray, Taylor Halsel, LaShae Poffenberger, Paige Paschal, Amanda Wyatt, Tatyana	Tota FG-FC f 4-5 c 2-3 g 6-7 g 3-6 g 3-7 1-1 0-1 1-2 6-9	1-3 4-5 I 3-Ptr IA FG-FGA 1-1 0-0 2-2 1-4 0-1 0-0 0-1 0-0	33.3% 80.0% FT-FTA 0-0 3-4 2-2 1-1 0-0 0-0 0-0 1-2 0-1	Reb Off I 2 1 0 2 0 0 1 2	0-0 7-9 0 unio 2 4 4 5 1 2 0 0 1 1	ds Tot 5 6 6 1 4 0 0 2 3	PF 0 1 2 2 1 0 1 1 3	TP 9 7 16 8 6 2 0 3 12	A 1 1 2 2 5 0 0 2 2	TO 0 2 1 0 0 0 0 0 2 2 2	Blk 2 0 3 0 0 0 0 0 3	Sti 0 0 1 0 3 0 0 0 0 0	Mir 21 15 17 19 26
## 03 45 04 22 24 00 02 11 14	370 %: 0-3 0.0% 2: 71%: 23 10.00% 2: 71%: 23 10.00% 2: 71 Player McKinney, KeKe Rice, Alyssa Morris, Maci Cann, Makenzie Murray, Taylor Halsel, LaShae Poffenberger, Paige Paschal, Amanda Wyatt, Tatyana Hardin, Jessica	Tota FG-FC f 4-5 c 2-3 g 6-7 g 3-6 g 3-7 1-1 1-2 6-9 1-2	1-3 4-5 I 3-Ptr IA FG-FGA 1-1 0-0 2-2 1-4 0-1 0-0 0-1 0-0	33.3% 80.0% FT-FTA 0-0 3-4 2-2 1-1 0-0 0-0 0-0 1-2 0-1 0-0	Reb Off I 2 1 0 2 0 0 1 2	0-0 7-9 sound Def 4 4 4 5 1 2 0 0 1 1	ds Tot 5 6 6 1 4 0 0 2 3	PF 0 1 2 2 1 0 1 1 3 1	TP 9 7 16 8 6 2 0 3 12 3	A 11 1 1 2 2 5 0 0 0 2 2 0	TO 0 2 1 0 0 0 0 2 2 1 1	Blk 2 0 3 0 0 0 0 0 3 0	Stl 0 0 1 0 3 0 0 0 1 1	Mir 21 15 17 26 3 4 16
## 03 45 04 22 24 00 02 12 14 15 20	Joseph College Carlo Car	Tota FG-FC f 4-5 c 2-3 g 6-7 g 3-6 g 3-7 1-1 1-2 6-9 1-2 3-1	1-3-Ptr IA FG-FGA 1-1 0-0 2-2 1-4 0-1 0-0 0-1 0-0 0-1 1-2 2 0-0	33.3% 80.0% FT-FTA 0-0 3-4 2-2 1-1 0-0 0-0 0-0 1-2 0-1 0-0 1-2	Reb Off I 2 1 0 2 0 0 1 2 0 5	0-0 7-9 sound Def : 4 4 5 1 2 0 0 1 1 1 2	ds Tot 5 6 6 1 4 0 0 2 3 1 7	PF 0 1 2 2 1 0 1 1 3 1 2	TP 9 7 16 8 6 2 0 3 12 3 7	A 1 1 1 2 2 5 0 0 2 2 0 1	TO 0 2 1 0 0 0 0 2 2 1 3	Blk 2 0 3 0 0 0 0 0 3 0 0 0	Sti 0 0 1 0 3 0 0 0 1 0	Mir 21 15 17 19 26 15 16 6 15 15 16 15 16 15 16 15 16 15 16 15 16 16 15 16 16 16 16 16 16 16 16 16 16 16 16 16
## 03 45 04 22 24 00 02 12 14 15 20 23	Jarone o James 23 dome 24 dome	Tota FG-FC f 2-5 g 6-7 g 3-6 g 3-7 1-1 0-1 1-2 6-9 1-2 3-1: 1-6	1-3 4-5 I 3-Ptr IA FG-FGA 1-1 0-0 2-2 1-4 0-1 0-0 0-1 0-0 0-1 1-2 0-2	33.3% 80.0% FT-FTA 0-0 3-4 2-2 1-1 0-0 0-0 0-0 1-2 0-1 0-0 1-2 0-0	Reb Off I 2 1 0 2 0 0 1 2 0 5	0-0 7-9 sound Def : 4 4 5 1 2 0 0 1 1 1 2 2	ds Tot 5 6 6 1 4 0 0 2 3 1 7 2	PF 0 1 2 2 1 0 1 1 3 1 2 3	TP 9 7 16 8 6 2 0 3 12 3 7	A 11 1 2 2 5 0 0 2 2 0 1 0	TO 0 2 1 0 0 0 0 2 2 1 3 1	Blk 2 0 3 0 0 0 0 0 0 0 0 0 0 0 0 0 0 0 0 0	Stl 0 0 1 0 3 0 0 0 1 0 1	Mir 21 15 17 19 26 3 9 15 16 6 15 17
## 03 45 04 22 24 00 02 12 14 15 20	Joseph College Carlotte Carlot	Tota FG-FC f 4-5 c 2-3 g 6-7 g 3-6 g 3-7 1-1 1-2 6-9 1-2 3-1	1-3-Ptr IA FG-FGA 1-1 0-0 2-2 1-4 0-1 0-0 0-1 0-0 0-1 1-2 2 0-0	33.3% 80.0% FT-FTA 0-0 3-4 2-2 1-1 0-0 0-0 0-0 1-2 0-1 0-0 1-2	Reb 0ff 1 2 1 0 2 0 0 1 2 0 0 1 2 0 1 0 1 1 0 1 0 1 0 1 0 1 0 1 0 1 0 1 0 1 0 1 0 1 0 0 1 0 0 1 0 0 0 0 0 0 0 0 0 0 0 0 0	0-0 7-9 sound Def 4 4 5 1 2 0 0 1 1 1 2 2 3	ds Tot 5 6 6 1 4 0 0 2 3 1 7 2 4	PF 0 1 2 2 1 0 1 1 3 1 2	TP 9 7 16 8 6 2 0 3 12 3 7	A 1 1 1 2 2 5 0 0 2 2 0 1	TO 0 2 1 0 0 0 0 2 2 1 3	Blk 2 0 3 0 0 0 0 0 3 0 0 0	Sti 0 0 1 0 3 0 0 0 1 0	Mir 21 15 17 19 26 15 16 6 15 15 16 15 16 15 16 15 16 15 16 15 16 16 15 16 16 16 16 16 16 16 16 16 16 16 16 16
## 03 45 04 22 24 00 02 12 14 15 20 23	Jarone o James 23 dome 25 dome	7 28.6% 100.0% Tota FG-FC 2-3 9 6-7 9 3-6 9 3-7 1-1 0-1 1-2 6-9 1-2 3-1: 1-6	1-3 4-5 I 3-Ptr IA FG-FGA 1-1 0-0 2-2 1-4 0-1 0-0 0-1 0-0 0-1 1-2 0-0 0-2 1-3	33.3% 80.0% FT-FTA 0-0 3-4 2-2 1-1 0-0 0-0 0-0 1-2 0-1 0-0 1-2 0-0 4-6	Reb Off I 2 1 0 2 0 0 1 2 0 0 1 2 0 0 1 2 0 0 1 1 2 0 0 1 1 1 1 1 1 1 1 1 1 1 1 1	oound Def 4 4 5 1 2 0 0 1 1 1 2 2 3 2	ds Tot 5 6 6 1 4 0 0 2 3 1 7 2 4 5	PF 0 1 2 2 1 0 1 1 3 1 2 3 3 3	TP 9 7 16 8 6 2 0 3 12 3 7 2 7	A 1 1 1 2 2 5 0 0 0 2 2 0 1 0 6	TO 0 2 1 0 0 0 0 2 2 1 3 1 2	Blk 2 0 3 0 0 0 0 0 3 0 0 0 1	Stl 0 0 1 0 3 0 0 0 1 1 1 1	Mir 21 15 17 19 26 6 15 14 24
## 03 45 04 22 24 00 02 14 15 20 23	Joseph College Carlotte Carlot	Tota FG-FC f 2-5 g 6-7 g 3-6 g 3-7 1-1 0-1 1-2 6-9 1-2 3-1: 1-6	1-3 4-5 I 3-Ptr IA FG-FGA 1-1 0-0 2-2 1-4 0-1 0-0 0-1 0-0 0-1 1-2 0-0 0-2 1-3	33.3% 80.0% FT-FTA 0-0 3-4 2-2 1-1 0-0 0-0 0-0 1-2 0-1 0-0 1-2 0-0	Reb 0ff 1 2 1 0 2 0 0 1 2 0 0 1 2 0 1 0 1 1 0 1 0 1 0 1 0 1 0 1 0 1 0 1 0 1 0 1 0 1 0 0 1 0 0 1 0 0 0 0 0 0 0 0 0 0 0 0 0	0-0 7-9 sound Def 4 4 5 1 2 0 0 1 1 1 2 2 3	ds Tot 5 6 6 1 4 0 0 2 3 1 7 2 4	PF 0 1 2 2 1 0 1 1 3 1 2 3	TP 9 7 16 8 6 2 0 3 12 3 7	A 11 1 2 2 5 0 0 2 2 0 1 0	TO 0 2 1 0 0 0 0 2 2 1 3 1	Blk 2 0 3 0 0 0 0 0 0 0 0 0 0 0 0 0 0 0 0 0	Stl 0 0 1 0 3 0 0 0 1 0 1	Mir 21 15 17 19 26 6 15 14 24
## 03 45 04 22 24 00 02 12 14 15 20 23 32	Jarone o James 23 dome 25 dome	7 28.6% 100.0% Tota FG-FC 6 4-5 6 2-3 9 6-7 9 3-6 9 1-1 10-1 11-2 6-9 11-2 3-1 11-6 11-5	1-3 4-5 I 3-Ptr IA FG-FGA 1-1 0-0 2-2 1-4 0-1 0-0 0-1 0-0 0-1 1-2 0-0 0-2 1-3	33.3% 80.0% FT-FTA 0-0 3-4 2-2 1-1 0-0 0-0 0-0 1-2 0-1 0-0 1-2 0-0 1-2 0-0 1-2 1-1 0-0	Reb Off I 2 1 0 2 0 0 1 2 0 0 1 2 0 1 1 2 1 1 1 1 1 1 1 1 1 1 1 1 1	oound Def 4 4 5 1 2 0 0 1 1 1 2 2 3 2	ds Tot 5 6 6 1 4 0 0 2 3 1 7 7 2 4 5 46	PF 0 1 2 2 1 0 1 1 3 1 2 3 3 3	TP 9 7 16 8 6 2 0 3 3 12 3 7 2 7 82	A 1 1 1 2 2 5 0 0 0 2 2 0 1 0 6	TO 0 2 1 0 0 0 0 2 2 1 3 1 2 2 14 666	Blk 2 0 3 0 0 0 0 0 3 0 0 0 1	Stl 0 0 0 1 1 0 0 1 1 1 7 7	Mir 21 15 17 19 26 3 9 15 16 6 15 14

Notables: Kentucky got out to a hot start, shooting 9-of-12 from the field in the first quarter, including 3-of-3 from long range ... Kentucky used a 13-0 run and 10-0 run in the first half to earn its largest halftime lead of the season, 49-24 (25) ... Maci Morris added a game-high 16 points in just 17 minutes of play ... For the first time this season, 12 Kentucky players scored in the game, and UK recorded a season-high nine blocks in the contest.

 1st
 2nd
 3rd
 4th
 Total

 13
 11
 15
 15
 54

 22
 27
 19
 14
 82

10

Score by periods

#20 KENTUCKY 64, FGCU 70 - FINAL

Off 2nd Fast T/O Chance Break Bench 10 5 4 10 19 21 2 36

Paint 24

Dec. 8, 2017 • Fort Myers, Fla. (Alico Arena)

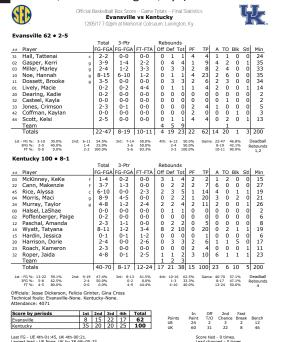
Kentucky 64 • 8-2	12/08/:	L / 7 PM	at For	т Муеі	rs, Fla	1.						
Kentucky 04 • 6-2	Total	3-Ptr		Rebo	unds							
## Plaver	FG-FGA	FG-FGA	FT-FTA	Off De	ef Tot	PF	TP	Α	то і	Blk	Stil	Min
	5-12	0-2	1-1		3 8	4	11	1	4	1	1	20
45 Rice, Alyssa	5-12	0-0	1-3		4 8	3	11	ō	2	1	-11	25
Morris, Maci	1	1-1	1-2	ó	3 3	5	6	2	0	ō	ōl	33
22 Cann, Makenzie		0-3	0-0		8 10	0	2	2	ĩ	ñ	2	38
24 Murray, Taylor		0-1	7-8		4 7	4	19	1	3	ñ	2	38
McKinney, KeKe	0-2	0-0	0-0		o o	i	ő	ō	1	ŏ	õ	5
12 Paschal, Amanda	1-5	0-1	0-0	0	1 1	0	2	ō	0	0	ol	9
20 Harrison, Dorie	1-3	0-0	0-0		0 0	2	2	ñ	ñ	ñ	ő	3
32 Roper, Jaida	5-8	1-1	0-0		3 4	3	11	2	5	ŏ	2	29
Team				1	0 1	-		_	-	-	-1	
Totals	26-66	2-9	10-14	16 2	6 42	22	64	8	16	2	8	200
3FG %: 0-2 0.0% 0-2 FT %: 2-2 100.0% 0-0 FGCU 70 ● 9-2	0.0%	0-0 2-3	0.0% 66.7%			0.0% 5.7%		2-9 10-1	4 71	2.2% 1.4%	Re	bound 1,1
	Total	3-Ptr		Rebo								
## Player	FG-FGA	FG-FGA	FT-FTA	Off De	ef Tot	PF	TP	Α	TO I	Blk	Stl	Min
	1-6	0-3	2-2		2 2	0	4	1	1	0	0	16
32 JULIEN, Rosemarie		2-8	5-7		0 1	1	23	3	2	1	0	37
42 ADDERLY, Tytionia		1-2	0-2		7 11	2	5	1	1	1	2	31
11 NELSON, Erica		2-2	2-6		3 3	3	8	1	5	0	2	31
24 GRADINJAN, Taylor		2-5	2-2		6 7	4	8	3	3	0	1	37
05 ZDERADICKA, Lisa	6-8	1-1	0-0		1 2	3	13	2	1	0	1	24
22 DOW, China	2-8	1-2	4-8			- 2	9	2		0	1	24
Team Totals	23-50	9-23	15-27		3 4 6 34	15	70	12	3 16	2	7	200
1st - FG %: 8-15 53.3% 2nd: 5-11 3FG %: 1-7 14.3% 2-4 FT %: 1-2 50.0% 5-12	45.5% 50.0%	3rd: 5-12 3-5 4-6		4th: 5	5-12 4 3-7 4	1.7% 2.9% 1.4%	1	: 23-5 9-2 15-2	i0 46	5.0% 9.1% 5.6%		eadbal bound 4.1
Officials: Ed Silasky, Mark McClenne Fechnical fouls: Kentucky-None. FGC Attendance:		edington										-
	2nd 3rd	i 4th	Total			In	Off		2nd	Fas		
							T/C			Bre		Bench
Score by periods 1st Kentucky 14 FGCU 18	12 18	20	64 70	Pe	oints	Paint 40	18		16	8		15

Notables: Kentucky opened the game on an 8-2 run, but the Eagles responded with a 16-6 run to end the first quarter ... UK opened the fourth quarter on a 12-5 run to tie the game at 57-57 with 5:04 left in the game ... The Wildcats outscored FGCU 40-28 in the paint and outrebounded the Eagles, 42-33 ... Taylor Murray led UK in scoring with 19 points, while Makenzie Cann matched a career-high 10 rebounds to lead Kentucky on the boards.

9

#20 KENTUCKY 100, EVANSVILLE 62 - FINAL

Dec. 5, 2017 • Lexington, Ky. (Memorial Coliseum)

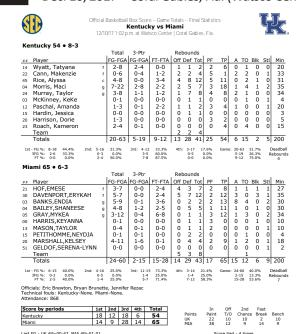


Notables: Kentucky reached the 100-point mark for the second time this season ... The Wildcats started the game on a 19-0 run - their second longest of the season - and never trailed in the game ... UK's 35 first-quarter points were the most scored in any single quarter since moving to the four-quarter format ... UK shot a season-high 57.1 percent in the game ... Kentucky had a season-high 60 points in the paint, 12 more than the prior season-best over Sacramento State.

11

#20 KENTUCKY 54, MIAMI 65 - FINAL

Dec. 10, 2017 • Coral Gables, Fla. (Watsco Center)



Notables: Junior guard Maci Morris led all scorers with 18 points ... Senior post Alyssa Rice recorded her second career double-double with 11 points and a career-best 12 rebounds ... Kentucky led for most of the first half, but Miami outscored the Wildcats 42-24 in the second half ... It was the first game UK has lost after leading at halftime this season ... Kentucky shot a season-low 31.7 percent from the floor.

KENTUCKY 63, #3 LOUISVILLE 87 - FINAL

Dec. 17, 2017 • Lexington, Ky. (Memorial Coliseum)



ничен размециан вих эсоге — Game Lotals — Final Statist **Louisville vs Kentucky** 12/17/17 3:02pm at Memorial Coliseum, Lexington, Ky.



-	Juisville 67 • 13-0														
			Total	3-Ptr		Reb	oun	ds							
22	Player		FG-FGA	FG-FGA	FT-FTA	Off	Def	Tot	PF	TP	Α	TO	Blk	Stl	Min
02	Hines-Allen, Myisha	f	9-15	0-0	0-4	4	5	9	3	18	1	1	0	1	25
03	Fuehring, Sam	f	4-8	0-1	2-2	5	5	10	4	10	0	1	0	0	34
11	Carter, Arica	g	4-8	3-6	0-0	1	1	2	3	11	8	1	0	1	32
23	Jones, Jazmine	g	0-3	0-0	0-0	1	0	1	4	0	2	2	0	0	16
25	Durr, Asia	g	12-22	6-11	2-2	1	2	3	1	32	1	1	0	1	36
01	Evans, Dana		2-6	0-2	7-8	0	3	3	4	11	10	2	0	1	27
10	Zambrotta, Sydney		0-1	0-1	0-0	1	0	1	0	0	0	1	0	0	10
21	Shook, Kylee		1-4	1-2	0-0	0	3	3	1	3	0	1	2	0	16
24	Laemmle, Jessica		0-0	0-0	0-0	0	0	0	0	0	0	0	0	0	1
33	Dunham, Bionca		1-1	0-0	0-0	1	1	2	4	2	0	1	1	0	3
	Team					1	1	2							
	Totals		33-68	10-23	11-16	15	21	36	24	87	22	11	3	4	200
1	st - FG %: 10-20 50.0% 2nd 3FG %: 2-4 50.0% FT %: 1-1 100.0%	8-18 3-9 5-6	44.4% 33.3% 83.3%	3rd: 9-17 2-4 2-4	52.9% 50.0% 50.0%	4th:	6-13 3-6 3-5	5	6.2% 0.0% 0.0%	Gam	e: 33- 10- 11-	23 4	18.5% 13.5% 58.8%		Deadball bebounds

Ke	ntucky 63 • 8-4														
			Total	3-Ptr		Rel	bour	nds							
22	Player		FG-FGA	FG-FGA	FT-FTA	Off	Def	Tot	PF	TP	Α	TO	Blk	Stl	Min
22	Cann, Makenzie	f	2-4	2-3	0-0	0	0	0	2	6	1	1	0	0	28
45	Rice, Alyssa	c	3-8	0-0	2-4	1	3	4	4	8	2	4	1	0	33
04	Morris, Maci	g	6-13	1-3	3-4	0	5	5	1	16	0	4	1	0	40
24	Murray, Taylor	g	3-8	0-1	2-4	1	6	7	1	8	7	1	0	5	40
32	Roper, Jaida	g	3-5	1-2	2-2	0	1	1	2	9	2	3	0	0	24
03	McKinney, KeKe		1-2	1-1	0-0	0	1	1	4	3	0	3	0	0	8
12	Paschal, Amanda		0-1	0-0	1-2	0	0	0	1	1	0	0	0	0	4
14	Wyatt, Tatyana		3-6	1-2	3-4	0	2	2	2	10	0	0	0	0	19
20	Harrison, Dorie		1-2	0-0	0-0	0	0	0	0	2	0	0	0	0	4
	Team					3	2	5							
	Totals		22-49	6-12	13-20	5	20	25	17	63	12	16	2	5	200
1st	:- FG %: 6-13 46.2% 3FG %: 2-5 40.0%	2nd: 3-13 0-2	23.1%	3rd: 6-12 3-4	50.0% 75.0%	4th	7-1		3.6%	Gam	e: 22-		44.9% 50.0%		Deadbal
	FT %: 2-5 40.0%	3-4	75.0%	5-8 5-8	75.0% 62.5%		3-4		5 0%		13-		50.0% 65.0%		tebound

icials: Mark Zentz, Michael McConnell, Luis Gonzalez chnical fouls: Louisville-None. Kentucky-None. endance: 5871

Score by periods	1st	2nd	3rd	4th	Total
Louisville	23	24	22	18	87
Kentucky	16	9	20	18	63

Notables: The second quarter was the difference maker as Louisville outscored UK 24-9 in the period ... After shooting just 9-of-26 (.346) in the first half, UK had much improved shooting in the second half, going 13-of-23 (.565) from the floor ... Junior guard Maci Morris led UK in scoring for the seventh time this season with 16 points ... It was the first time Kentucky has lost to Louisville inside Memorial Coliseum since Feb. 6, 1979.

KENTUCKY 57, MIDDLE TENN. 62 - FINAL

Dec. 28, 2017 • Murfreesboro, Tenn. (Murphy Center)



Official Basketball Box Score -- Game Totals -- Final Statistics

Kentucky vs Middle Tennessee

12/28/17 6:30 PM at Murfreesboro, Tenn.



Ke	ntucky 57 • 8-6														
			Total	3-Ptr		Reb	ound	ds .							
22	Player		FG-FGA	FG-FGA	FT-FTA	Off [Def '	Tot	PF	TP	Α	TO	Blk	Stl	Min
03	McKinney, KeKe	f	2-4	2-4	2-2	0	2	2	2	8	0	2	0	0	19
45	Rice, Alyssa	c	4-6	0-0	3-4	2	6	8	5	11	2	2	4	1	32
04	Morris, Maci	9	5-12	0-3	3-3	0	4	4	2	13	3	2	0	2	35
22	Cann, Makenzie	9	1-6	0-3	0-0	0	1	1	0	2	3	1	0	1	22
24	Murray, Taylor	9	2-7	0-2	1-1	1	1	2	4	5	2	2	0	2	26
02	Poffenberger, Paige		1-2	0-0	0-1	0	0	0	1	2	0	0	0	0	5
12	Paschal, Amanda		1-2	0-0	0-0	0	2	2	1	2	0	0	0	0	10
14	Wyatt, Tatyana		2-4	1-3	4-4	0	2	2	3	9	1	2	1	0	22
20	Harrison, Dorie		0-2	0-0	1-2	1	0	1	4	1	0	1	1	0	7
23	Roach, Kameron		0-0	0-0	0-0	0	0	0	1	0	0	0	0	0	1
32	Roper, Jaida		1-3	1-2	1-2	0	1	1	1	4	1	3	0	1	21
	Team					1	2	3							
	Totals		19-48	4-17	15-19	5	21	26	24	57	12	15	6	7	200
1st	- FG %: 5-12 41.7% 2nd: 3FG %: 1-5 20.0%	6-8 1-1	75.0% 100.0%	3rd: 5-17 1-6	29.4% 16.7%	4th:	3-11 1-5	20	7.3%	Gami	e: 19-	17 3	39.6%		Deadball ebounds

			Total	3-Ptr		Reb	ooun	ds							
22	Player		FG-FGA	FG-FGA	FT-FTA	Off	Def	Tot	PF	TP	Α	TO	Blk	StI	Min
23	LYON, Gabby	f	2-4	0-0	1-2	2	1	3	3	5	2	2	0	1	37
24	REUTER, Rebecca	f	4-10	0-2	8-10	1	4	5	5	16	3	4	1	3	29
05	SISSOM, Abbey	g	6-11	5-7	5-6	0	2	2	3	22	3	1	0	2	39
12	LOURO, Jess	g	2-9	2-7	0-0	0	8	8	2	6	0	2	1	3	36
14	COLLIER, Katie	g	0-1	0-1	3-4	0	4	4	4	3	1	3	0	0	37
11	DAVIS, Jadona		0-2	0-0	0-0	0	1	1	1	0	0	1	0	0	3
13	MAJORS, Jordan		0-1	0-0	0-0	0	0	0	1	0	0	0	0	0	6
15	JONES, Anna		1-1	0-0	0-0	2	2	4	0	2	0	1	0	0	7
21	EDWARDS, LaSonja		0-1	0-0	0-0	0	0	0	0	0	0	0	0	0	1
35	SAVAGE, Charity		2-5	0-0	4-4	0	2	2	0	8	0	1	0	0	5
	Team					3	2	5							
	Totals		17-45	7-17	21-26	8	26	34	19	62	9	15	2	9	200
1st		12 -4 -2	33.3% 50.0% 50.0%	3rd: 6-11 2-3 8-10	66.7%	4th:	5-1: 2-8 8-8	2	8.5% 5.0% 0.0%	Game	17- 7- 21-	17 4	37.8% \$1.2% 30.8%		Deadball ebounds 4

Officials: Bob Trammell, Bill Larance, Charlie Hust Technical fouls: Kentucky-None. Middle Tennessee-None. Attendance: 4209

Middle Tennessee 62 • 8-5

Kentucky 14 18 12 13 57 Points Paint UK 20	O Chanc	e Break	Ben
			11
Middle Tennessee 9 11 22 20 62 MT 18		2	10

Last FG - UK 4th-00:30, MT 4th-00:50. Largest lead - UK by 12 2nd-00:17, MT by 5 4th-00:01. UK led for 27:54, MT led for 08:57, Game was tied for 03:09.

Notables: Middle Tennessee scored the first point of the game, but UK followed with an 8-0 run and did not trail again in the first half ... The Wildcats ended the first half with its largest lead of the game, stretching it to 12 (32-20) by ending the half on a 5-0 run ... MTSU used a 14-0 run across the third and fourth quarters to take a 48-44 lead with 6:37 to go ... The 12-point lead marked UK's largest lead in a loss this season.

KENTUCKY 52, #24 CALIFORNIA 62 - FINAL

Dec. 21, 2017 • Lexington, Ky. (Memorial Coliseum)



Official Basketball Box Score -- Game Totals -- Final Statisti

California vs Kentucky
12/21/17 12:02pm at Memorial Coliseum, Lexington, Ky.



California 62 • 9-2

			Total	3-Ptr		Rel	ooun	ds							
22	Player		FG-FGA	FG-FGA	FT-FTA	Off	Def	Tot	PF	TP	Α	TO	Blk	StI	Min
03	Cowling, Mikayla	f	7-15	1-2	0-0	0	0	0	0	15	1	3	2	2	40
12	Davidson, Penina	f	4-6	1-1	4-4	3	4	7	1	13	3	2	2	1	33
31	Anigwe, Kristine	c	1-3	0-0	0-2	2	5	7	3	2	0	8	0	0	19
01	Thomas, Asha	g	4-6	3-5	6-8	0	1	1	2	17	3	1	1	1	37
14	Smith, Kianna	g	5-10	3-6	1-2	0	4	4	2	14	8	1	0	1	37
04	Styles, Alaysia		0-0	0-0	1-2	0	0	0	2	1	0	0	0	0	7
30	West, CJ		0-2	0-0	0-0	3	7	10	2	0	0	1	1	1	20
33	Brown, Jaelyn		0-2	0-0	0-0	0	0	0	0	0	0	1	0	0	7
	Team					0	2	2							
	Totals		21-44	8-14	12-18	8	23	31	12	62	15	17	6	6	200
1st	t - FG %: 5-9 55.6%	2nd: 6-11	54.5%	3rd: 6-15		4th:			4.4%	Gam	e: 21-		47.7%		Deadbal
	3FG %: 4-6 66.7%	1-2	50.0%	2-3	66.7%		1-3		3.3%		8-		57.1%	R	ebound

Kentucky 52 • 8-5

		Total	3-Ptr		Rebo	unds							
Player		FG-FGA	FG-FGA	FT-FTA	Off De	ef Tot	PF	TP	Α	TO	Blk	Stl	Min
McKinney, KeKe	f	0-3	0-1	0-0	0	0 0	0	0	0	1	0	1	15
Cann, Makenzie	f	1-5	1-5	0-0	1	1 2	1	3	0	1	0	0	20
Rice, Alyssa	c	0-6	0-0	4-6		5 10	3	4	1	2	1	2	31
Morris, Maci	g	9-26	3-7	0-0	3	5 8	3	21	0	1	0	1	34
Murray, Taylor	g	1-6	0-2	2-2	1	0 1	1	4	3	2	0	2	39
Wyatt, Tatyana		3-7	2-3	2-2		2 6	4	10	1	1	0	1	23
Harrison, Dorie		2-4	0-0	0-0			0	4	0	1	0	0	5
		0-1		0-0		0 0	1		0			0	8
Roper, Jaida		2-10	1-2	1-2		1 1	2	6	2	3	0	2	25
Team					8	4 12							
Totals		18-68	7-20	9-12	25 1	8 43	15	52	7	12	1	9	200
t - FG %: 6-20 30.0% 3FG %: 3-8 37.5% FT %: 5-6 83.3%	2nd: 2-11 1-4 2-4	18.2% 25.0% 50.0%	3rd: 4-16 0-1 2-2	25.0% 0.0% 100.0%		3-7 4	2.9%	Game:	7-2	20 :	35.0%		Deadball ebounds 2
	McKinney, KeKe Cann, Makenzie Rice, Alyssa Morris, Maci Murray, Taylor Wyatt, Tatyana Harrison, Dorie Roach, Kameron Roper, Jaida Team Totals	Player McKinney, KeKe r Cann, Makenzie r Rice, Alyssa c Morris, Maci Murray, Taylor g Wyatt, Tatyana r Harrison, Dorie Roach, Kameron Roper, Jaida Team Totals	Player	Total 3 -Ptr	Total 3-Ptr Fig. Fig	Player	Total 3 -Ptr Rebounds Ptr Reboun	Total 3-Ptr Rebounds FGFGA FGFGA FTFTA Ptf P	Player Total 3-Ptr Rebounds FG-FCA FG-FCA FT-FTA Off Def T of PF TP	Total 3 -Ptr Rebounds Rebou	Player	Total 3-Ptr Rebounds Rebo	Player Total 3-Ptr Rebounds FG-FGA FG-FGA FT-FTA Off Def Tot FF TP A TO Blk Stl

Score by periods	1st	2nd	3rd	4th	Total
California	15	15	16	16	62
Kentucky	20	7	10	15	52

Notables: The Wildcats used a 10-1 run in the middle of the first quarter to take a 20-15 lead at the end of the first stanza, but went without a field goal for the final 8:05 of the second quarter, and shot just 2-of-11 from the floor in the period ... Cal used a 10-0 run to end the third quarter and never trailed again ... The Wildcats recorded a season-high 25 offensive rebounds ... UK also led the steals category, with nine steals to Cal's six.

KENTUCKY 49, #7 TENNESSEE 63 - FINAL

Dec. 31, 2017 • Lexington, Ky. (Rupp Arena)



Official Basketball Box Score -- Game Totals -- Final Statistics
Tennessee vs Kentucky
12/31/17 12:02pm at Rupp Arena, Lexington, Ky.



			Total	3-Ptr		Rel	oun	ds							
22	Player		FG-FGA	FG-FGA	FT-FTA	Off	Def	Tot	PF	TP	Α	TO	Blk	Stl	Min
10	Jackson, Meme	f	2-8	2-5	0-0	1	5	6	2	6	7	2	0	0	31
31	Nared, Jaime	f	2-11	0-2	7-8	3	7	10	0	11	6	2	0	2	34
21	Russell, Mercedes	c	7-10	0-0	2-3	1	6	7	1	16	1	1	4	2	32
00	Davis, Rennia	g	4-7	0-1	1-1	4	7	11	2	9	0	4	0	1	26
02	Westbrook, Evina	g	7-11	3-6	0-1	0	4	4	3	17	3	7	3	0	35
01	Hayes, Anastasia		1-4	0-1	2-2	1	3	4	4	4	0	4	0	0	25
11	Kushkituah,Kasiyahna		0-0	0-0	0-0	0	0	0	1	0	0	0	0	0	2
13	Dunbar, Kortney		0-4	0-2	0-0	1	1	2	0	0	0	0	0	0	6
15	Green, Cheridene		0-2	0-0	0-0	2	2	4	2	0	1	0	0	0	9
	Team					1	1	2				1			
	Totals		23-57	5-17	12-15	14	36	50	15	63	18	21	7	5	200
1s	t - FG %: 8-17 47.1% 2nd: 4- 3FG %: 5-8 62.5% 0 FT %: 5-6 83.3% 2	-4	28.6% 0.0% 100.0%	3rd: 5-11 0-0 3-4	45.5% 0.0% 75.0%	4th:	6-1: 0-5 2-3		0.0% 0.0% 6.7%	Game	5- 12-	17 :	10.4% 29.4% 30.0%		Deadball ebounds 0,2

Kentucky 49 e 8-7

sr Player Total 3-Ptr Rebounds TP A TO Bits 03 McKinney, Keke F G-FGA F-FGA F-FT Def Tot F TP A TO Bits 1 03 McKinney, Keke r 0-5 0-2 0-0 0 0 0 0 0 1 3 1 3 2 2 0 22 Cann, Makenzie r 1-8 1-7 0-0 0 1 1 0 3 2 2 0 3 2 2 0 45 Rice, Alyssa c 3-6 0-0 0-2 4 4 8 3 6 1 0 0 0 Morris, Makenzie 1 0 0 0 4 Morris, Macia a 6-14 3-8 3-3 3-3 0 2 2 4 1 8 0 1 0 1 0 0 0	
03 McKinney, KeKe r 0-5 0-2 0-0 0 0 0 0 1 3 1 22 Cann, Makenzie r 1-8 1-7 0-0 0 1 1 0 3 2 2 3 6 Rice, Alyssa c 3-6 0-0 0-2 4 4 8 3 6 1 0	
22 Cann, Makenzie f 1-8 1-7 0-0 0 1 1 0 3 2 2 0 45 Rice, Alyssa c 3-6 0-0 0-2 4 4 8 3 6 1 0 0	Stl Min
45 Rice, Alyssa c 3-6 0-0 0-2 4 4 8 3 6 1 0 0	1 16
	0 24
04 Morris, Maci 0 6-14 3-8 3-3 0 2 2 4 18 0 1 0	0 27
	3 29
24 Murray, Taylor g 2-12 0-3 0-0 1 3 4 2 4 3 2 0	4 37
14 Wyatt, Tatyana 2-5 0-1 0-0 1 5 6 0 4 0 0 0	1 18
20 Harrison, Dorie 4-9 0-0 1-1 0 1 1 0 9 0 1 1	0 17
32 Roper, Jaida 2-7 1-4 0-0 0 4 4 4 5 2 2 0	1 32
Team 3 2 5 1	
Totals 20-66 5-25 4-6 9 22 31 13 49 9 12 2 :	0 200
1st - FG %: 3-16 18.8% 2nd: 5-19 26.3% 3rd: 5-15 33.3% 4th: 7-16 43.8% Game: 20-66 30.3% 3FG %: 1-7 14.3% 2-7 28.6% 1-5 20.0% 1-6 16.7% 5-725 20.0% FF %: 0-0 0.0% 1-1 100.00% 0-0 0.0% 3-5 60.0% 4-6 66.7%	Deadball Rebounds 1.1

Officials: Dee Kantner, Laura Morris, Douglas Knight Technical fouls: Tennessee-None. Kentucky-None. Attendance: 8921

Score by periods	1st	2nd	3rd	4th	Total		In	Off	
Tennessee	26	10	13	14	63	Points	Paint	T/0	С
Kentucky	7	13	11	18	49	UT UK	30 24	12 8	

Largest lead - UT by 23 3rd-05:32, UK None.
UT led for 38:45. UK led for 00:00. Game was tied for 00:50.

Notables: Tennessee opened the game on a 10-0 run and UK would never lead in the game \dots The Wildcats outscored UT 42-37 across the last three quarters ... Kentucky held the seventh-highest scoring offense in the country to a season-low 63 points ... The Wildcats forced a season-high 21 turnovers from its opponent in the contest, and gave up just 12 turnovers ... Maci Morris led all scorers in the game with 18 points.

16

KENTUCKY 70, #19 TEXAS A&M 74 - FINAL

Jan. 4, 2018 • College Station, Texas. (Reed Arena)



Kentucky vs Texas A&M 01/04/18 6 p.m. at College Station, Texas (Reed Arena)



Ke	ntucky /U • 8-8,	0-23	SEC													
				Total	3-Ptr		Rel	ooun	ds							
22	Player			FG-FGA	FG-FGA	FT-FTA	Off	Def	Tot	PF	TP	Α	TO	Blk	Stl	Min
04	Morris, Maci		*	9-18	2-6	2-2	0	3	3	2	22	4	4	0	0	38
20	Harrison, Dorie		*	2-3	0-0	0-0	1	2	3	4	4	0	1	0	0	9
22	Cann, Makenzie		*	4-13	4-8	2-2	0	0	0	0	14	4	1	0	0	29
24	Murray, Taylor		*	3-9	0-1	1-2	2	2	4	1	7	6	0	0	1	40
45	Rice, Alyssa		*	5-8	0-0	0-0	4	4	8	4	10	0	1	0	0	33
02	Poffenberger, Paig	e		0-0	0-0	2-2	0	0	0	2	2	0	0	0	0	9
03	McKinney, KeKe			1-4	0-2	0-0	1	4	5	3	2	0	1	0	2	22
12	Paschal, Amanda			0-1	0-0	0-0	0	0	0	0	0	0	1	0	0	3
14	Wyatt, Tatyana			2-2	0-0	2-2	0	1	1	1	6	0	0	0	0	12
32	Roper, Jaida			1-3	1-1	0-0	0	0	0	2	3	1	0	0	0	5
	Team						3	0	3							
	Totals			27-61	7-18	9-10	11	16	27	19	70	15	9	0	3	200
1st	t - FG %: 6-15 40.0% 3FG %: 3-6 50.0% FT %: 3-4 75.0%	2nd:	6-11 2-4 4-4	54.5% 50.0% 100.0%	3rd: 8-19 1-5 2-2	42.1% 20.0% 100.0%	4th:	7-10 1-3 0-0	3:	3.8% 3.3% 0.0%	Gam	e: 27- 7- 9-	18	14.3% 38.9% 90.0%		Deadball ebounds 1

Τe	exas A&M 74 • 12	-4, 1	l-1 S	EC												
				Total	3-Ptr		Rel	boun	nds							
22	Player			FG-FGA	FG-FGA	FT-FTA	Off	Def	Tot	PF	TP	Α	TO	Blk	Stl	Min
00	Hillsman, Khaalia		*	6-8	0-0	8-8	3	6	9	3	20	0	1	1	1	40
04	McKinney, Lulu		*	2-3	1-2	0-0	0	0	0	3	5	2	0	0	0	11
05	Howard, Anriel		*	1-11	0-1	8-12	8	4	12	2	10	0	2	0	1	40
12	Williams, Danni		*	7-12	5-8	0-0	0	4	4	3	19	0	3	0	1	36
21	Lumpkin, Jasmine		*	2-4	0-0	0-0	0	4	4	2	4	5	1	1	0	36
03	Carter, Chennedy			5-11	2-3	2-2	0	3	3	3	14	5	4	0	1	29
11	Wells, Kayla			1-2	0-1	0-0	0	0	0	0	2	3	1	0	0	8
	Team						1	1	2							
	Totals			24-51	8-15	18-22	12	22	34	16	74	15	12	2	4	200
15	t - FG %: 7-13 53.8%	2nd:	7-16	43.8%	3rd: 6-10	60.0%	4th	4-1	2 3:	3.3%	Gam	e: 24	-51	47.1%		Deadball
	3FG %: 3-3 100.0%		0-2	0.0%	3-5	60.0%		2-5		0.0%		8-		53.3%	R	ebounds

Officials: Roy Gulbeyan, Amy Bonner, Bill Larance Technical fouls: Kentucky-None. Texas A&M-None. Attendance: 3662

Score by periods	1st	2nd	3rd	4th	Total
Kentucky	18	18	19	15	70
Texas A&M	24	15	20	15	74

Last FG - UK 4th-00:10, TAMU 4th-02:50. Largest lead - UK by 1 1st-09:16, TAMU by 9 4th-07:32. UK led for 05:08. TAMU led for 34:26. Game was tied for 00:23.

Points UK TAMU	In Paint 26 18	Off T/O 8 11	2nd Chance 11 9	Fast Break 2 0	Bench 13 16
			- 1 time. ged - 10 t	imes.	

Notables: After Kentucky trailed by three at halftime, the third quarter saw six lead changes \dots The Wildcats never led in the fourth quarter, but came within two points twice ... UK's 44.9 percent shooting marked its best shooting performance since Dec. 21 vs No. 3 Louisville when the Wildcats shot 44.9 percent (22-49) ... UK outscored the Aggies in the paint, 26-18 ... Maci Morris led all scorers with 22 points, matching her season high.

KENTUCKY 56, FLORIDA 53 - FINAL

Jan. 11, 2018 • Gainesville, Fla. (Exactech Arena)



Official Basketball Box Score - Game Totals -- Final Statistics **Kentucky vs Florida**



V	v .	01/	11/18 7 pm	ET at Gair	nesville, Fl	L ^ Exa	ctech /	Arena					ď	
Ke	ntucky 56 • 9-9, 1-3	SEC												
			Total	3-Ptr			ounds							
22	Player		FG-FGA	FG-FGA	FT-FTA	Off [t PF	TP		TO	Blk	Stl	Min
14	Wyatt, Tatyana	f	3-11	0-2	0-0	0		6 2	6	0	2	0	0	33
45	Rice, Alyssa	c	0-2	0-0	0-0	1		3 1	0	1	0	0	0	18
04	Morris, Maci	g	2-4	0-1	1-2	1		6 0	5	2	1	0	1	20
22	Cann, Makenzie	g	1-2	1-1	0-0	0		0 0	3	1	0	0	0	15
24	Murray, Taylor	g	8-12	2-2	1-1	3		6 2	19	2	2	1	3	37
02	Poffenberger, Paige		0-0	0-0	1-2	0		1 0	1	0	1	0	0	3
03	McKinney, KeKe		0-2	0-1	0-0	1		1 0	0	0	1	0	0	7
12	Paschal, Amanda		5-8	2-3	0-0	0		0 1	12	1	1	0	2	21
20	Harrison, Dorie		3-7	0-0	1-2	1		5 1	7	2	2	0	0	22
32	Roper, Jaida Team		1-7	1-2	0-0	1 2		6 1	3	1	2	0	0	24
	Totals		23-55	6-12	4-7	10	26 3	6 8	56	10	12	1	6	200
1st	- FG %: 5-15 33.3% 2nd:	4-13	30.8%	3rd: 7-15	46.7%	4th:	7-12	58.3%	Game	: 23-		1.8%		Deadbal
	3FG %: 1-3 33.3% FT %: 0-0 0.0%	1-3	33.3%	1-2 1-2	50.0% 50.0%		3-4 3-5	75.0% 60.0%		6-1 4-		0.0%	R	ebound 3
														3
FIG	rida 53 • 8-9, 0-4 SI	EC												
			Total	3-Ptr			ounds		1				- 4	
::	Player		FG-FGA	FG-FGA		Off [Def To	t PF	TP		то			Min
12	Hersler,Paulina	f	FG-FGA 7-13	FG-FGA 3-8	2-2	Off I	Def To	t PF 8 0	19	1	0	0	1	34
12 44	Hersler,Paulina Lorenzen,Haley	f	7-13 4-9	7-FGA 3-8 1-1	2-2 0-0	Off 1	5 8 1	ot PF 8 0 0 3	19 9	1	0	0	1 2	34 32
12 14 00	Hersler,Paulina Lorenzen,Haley Washington,Delicia	f g	FG-FGA 7-13 4-9 1-8	7-8 3-8 1-1 1-4	2-2 0-0 0-0	Off 1 3 2 5	5 8 1 4	ot PF 8 0 0 3 9 2	19 9 3	1 1 4	0 1 5	0 0 0	1 2 1	34 32 32
12 44 00 03	Hersler,Paulina Lorenzen,Haley Washington,Delicia Nakkasoglu,Funda	f g g	7-13 4-9 1-8 3-15	3-8 1-1 1-4 2-10	2-2 0-0 0-0 0-0	Off I	5 8 1 4 0	ot PF 8 0 0 3 9 2 1 1	19 9 3 8	1 1 4 2	0 1 5	0 0 0	1 2 1 1	34 32 32 33
12 44 00 03	Hersler,Paulina Lorenzen,Haley Washington,Delicia Nakkasoglu,Funda Anderson,Dyandria	f g	7-13 4-9 1-8 3-15 4-10	3-8 1-1 1-4 2-10 2-8	2-2 0-0 0-0 0-0 0-0	Off I	5 8 1 4 0	8 0 0 3 9 2 1 1 3 1	19 9 3 8 10	1 1 4 2 5	0 1 5 1	0 0 0 1	1 2 1 1 0	34 32 32 33 33
12 44 00 03 11	Hersler,Paulina Lorenzen,Haley Washington,Delicia Nakkasoglu,Funda Anderson,Dyandria Johnson,Tameria	f g g	7-13 4-9 1-8 3-15 4-10 0-0	3-8 1-1 1-4 2-10 2-8 0-0	2-2 0-0 0-0 0-0 0-0 0-0	Off I	5 8 1 4 0 3	bt PF 8 0 0 3 9 2 1 1 3 1 1 1	19 9 3 8 10 0	1 4 2 5 0	0 1 5 1 1	0 0 0 1 0	1 2 1 1 0 0	34 32 32 33 33 0+
12 44 00 03 11 01	Hersler,Paulina Lorenzen,Haley Washington,Delicia Nakkasoglu,Funda Anderson,Dyandria Johnson,Tameria Portakal,Elif	f g g	7-13 4-9 1-8 3-15 4-10 0-0 0-1	FG-FGA 3-8 1-1 1-4 2-10 2-8 0-0 0-1	2-2 0-0 0-0 0-0 0-0 0-0 0-0	3 2 5 1 0 1	5 8 1 4 0 3 0	bt PF 8 0 0 3 9 2 1 1 3 1 1 1 0 0	19 9 3 8 10 0	1 4 2 5 0	0 1 5 1 1 0 0	0 0 0 1 0 0	1 2 1 1 0 0	34 32 32 33 33 0+ 2
12 44 00 03 11 01 05	Hersler,Paulina Lorenzen,Haley Washington,Delicia Nakkasoglu,Funda Anderson,Dyandria Johnson,Tameria Portakal,Elif Searcy,Sydney	f g g	FG-FGA 7-13 4-9 1-8 3-15 4-10 0-0 0-1 1-3	FG-FGA 3-8 1-1 1-4 2-10 2-8 0-0 0-1 1-3	2-2 0-0 0-0 0-0 0-0 0-0 0-0	3 2 5 1 0 1 0	5 8 1 4 0 3 0 0	bt PF 8 0 0 3 9 2 1 1 3 1 1 1 0 0 1 0	19 9 3 8 10 0 0	1 4 2 5 0 1	0 1 5 1 1 0 0 3	0 0 0 1 0 0	1 2 1 1 0 0 0	34 32 32 33 33 0+ 2
12 44 00 03 11 01 05 15	Hersler, Paulina Lorenzen, Haley Washington, Delicia Nakkasoglu, Funda Anderson, Dyandria Johnson, Tameria Portakal, Elif Searcy, Sydney Thomas, Jalaysha	f g g	FG-FGA 7-13 4-9 1-8 3-15 4-10 0-0 0-1 1-3 0-0	FG-FGA 3-8 1-1 1-4 2-10 2-8 0-0 0-1 1-3 0-0	2-2 0-0 0-0 0-0 0-0 0-0 0-0 0-0	0ff t 3 2 5 1 0 1 0	5 8 1 4 0 3 0 0 0	bt PF 8 0 0 3 9 2 1 1 3 1 1 1 0 0 1 0	19 9 3 8 10 0 0 3	1 4 2 5 0 0 1	0 1 5 1 1 0 0 3	0 0 0 1 0 0 0	1 2 1 1 0 0 0 0	34 32 32 33 33 0+ 2 20 2
12 44 00 03 11 01 05 15	Hersler, Paulina Lorenzen, Haley Washington, Delicia Nakkasoglu, Funda Anderson, Dyandria Johnson, Tameria Portakal, Elif Searcy, Sydney Thomas, Jalaysha Hayes, Mikayla	f g g	FG-FGA 7-13 4-9 1-8 3-15 4-10 0-0 0-1 1-3	FG-FGA 3-8 1-1 1-4 2-10 2-8 0-0 0-1 1-3	2-2 0-0 0-0 0-0 0-0 0-0 0-0	Off I 3 2 5 1 0 1 0 1 1	5 8 1 4 0 3 0 0 0 0 0 0 0 0	bt PF 8 0 0 3 9 2 1 1 3 1 1 1 0 0 1 0 1 2	19 9 3 8 10 0 0	1 4 2 5 0 1	0 1 5 1 0 0 3 0	0 0 0 1 0 0	1 2 1 1 0 0 0	34 32 32 33 33 0+ 2
12 44 00 03 11 01 05 15	Hersler, Paulina Lorenzen, Haley Washington, Delicia Nakkasoglu, Funda Anderson, Dyandria Johnson, Tameria Portakal, Elif Searcy, Sydney Thomas, Jalaysha Hayes, Mikayla Team	f g g	FG-FGA 7-13 4-9 1-8 3-15 4-10 0-0 0-1 1-3 0-0 0-2	FG-FGA 3-8 1-1 1-4 2-10 2-8 0-0 0-1 1-3 0-0 0-1	2-2 0-0 0-0 0-0 0-0 0-0 0-0 0-0 1-2	Off I 3 2 5 1 0 1 0 1 1 1 1	5 8 1 4 0 3 0 0 0 0 0 0 0 2	bt PF 8 0 0 3 9 2 1 1 3 1 1 1 0 0 1 0 1 0 1 2	19 9 3 8 10 0 0 3 0	1 4 2 5 0 0 1	0 1 5 1 0 0 3 0 0 2	0 0 0 1 0 0 0 0	1 2 1 1 0 0 0 0	34 32 32 33 33 0+ 2 20 2
12 44 00 03 11 01 05 15	Hersler, Paulina Lorenzen, Haley Washington, Delicia Nakkasoglu, Funda Anderson, Dyandria Johnson, Tameria Portakal, Elif Searcy, Sydney Thomas, Jalaysha Hayes, Mikayla	f g g	FG-FGA 7-13 4-9 1-8 3-15 4-10 0-0 0-1 1-3 0-0	FG-FGA 3-8 1-1 1-4 2-10 2-8 0-0 0-1 1-3 0-0	2-2 0-0 0-0 0-0 0-0 0-0 0-0 0-0	Off I 3 2 5 1 0 1 0 1 1 1 1	5 8 1 4 0 3 0 0 0 0 0 0 0 2	bt PF 8 0 0 3 9 2 1 1 3 1 1 1 0 0 1 0 1 2	19 9 3 8 10 0 0 3	1 4 2 5 0 0 1	0 1 5 1 0 0 3 0	0 0 0 1 0 0 0	1 2 1 1 0 0 0 0 0	34 32 32 33 33 0+ 2 20 2 12
12 44 00 03 11 01 05 15 23 24	Hersler, Paulina Lorenzen, Haley Washington, Delicia Nakkasoglu, Funda Anderson, Dyandria Johnson, Tameria Portakal, Elif Searcy, Sydney Thomas, Jalaysha Hayes, Mikayla Team	f g g g	FG-FGA 7-13 4-9 1-8 3-15 4-10 0-0 0-1 1-3 0-0 0-2 20-61	FG-FGA 3-8 1-1 1-4 2-10 2-8 0-0 0-1 10-36 3rd: 7-14	2-2 0-0 0-0 0-0 0-0 0-0 0-0 0-0 1-2 3-4	Off I	Def To 5 8 1 4 0 3 0 0 0 0 2 22 3	bt PF 8 0 0 3 9 2 1 1 3 1 1 1 0 0 1 0 1 0 1 2 3 8 10	19 9 3 8 10 0 0 3 0 1	1 4 2 5 0 0 1 0 1	0 1 5 1 0 0 3 0 0 2	0 0 0 1 0 0 0 0 0 2	1 2 1 1 0 0 0 0 0	34 32 32 33 33 0+ 2 20 2 12
12 44 00 03 11 01 05 15 23 24	Hersler, Paulina Lorenzen, Haley Washington, Delicia Nakkasoglu, Funda Anderson, Dyandria Johnson, Tameria Portakal, Elif Searcy, Sydney Thomas, Jalaysha Hayes, Mikayla Team Totals	f g g g	FG-FGA 7-13 4-9 1-8 3-15 4-10 0-0 0-1 1-3 0-0 0-2	FG-FGA 3-8 1-1 1-4 2-10 2-8 0-0 0-1 1-3 0-0 0-1 10-36	2-2 0-0 0-0 0-0 0-0 0-0 0-0 0-0 1-2	Off I	Def To 5 8 1 4 0 3 0 0 0 0 2 22 3	bt PF 8 0 0 3 9 2 1 1 3 1 1 0 1 0 1 0 1 2 3	19 9 3 8 10 0 0 3 0 1	1 4 2 5 0 0 1 0 1	0 1 5 1 1 0 0 3 0 0 2 13	0 0 0 1 0 0 0 0 2	1 2 1 1 0 0 0 0 0	34 32 32 33 33 0+ 2 20 2 12
12 44 00 03 11 01 05 15 23 24	Hersler, Paulina Lorenzen, Haley Washington, Delicia Nakkasoglu, Funda Anderson, Dyandria Johnson, Tameria Portakal, Elif Searcy, Sydney Thomas, Jalaysha Hayes, Mikayla Team Totals	f g g g g g 3-13 0-7 2-2 and, M	FG-FGA 7-13 4-9 1-8 3-15 4-10 0-0 0-1 1-3 0-0 0-2 20-61 23.1% 0.0% laj Forsbe	FG-FGA 3-8 1-1 1-4 2-10 2-8 0-0 0-1 1-3 0-0 0-1 10-36 3rd: 7-14 7-12 0-0	2-2 0-0 0-0 0-0 0-0 0-0 0-0 0-0 1-2 3-4	Off I	Def To 5 8 1 4 0 3 0 0 0 0 0 0 2 22 3	bt PF 8 0 3 3 9 2 1 1 3 1 1 1 0 0 1 0 1 2 3 1 1 1 1 0 1 0 1 2 3 1	19 9 3 8 10 0 0 3 0 1	1 4 2 5 0 0 1 0 1	0 1 5 1 1 0 0 3 0 0 2 13	0 0 0 1 0 0 0 0 0 2	1 2 1 1 0 0 0 0 0	34 32 32 33 33 0+ 2 20 2 12
12 44 00 03 11 01 05 15 23 24	Hersler, Paulina Lorenzen, Haley Washington, Delicia Nakkasoglu, Funda Anderson, Dyandria Johnson, Tameria Portakal, Ellif Searcy, Sydney Thomas, Jalaysha Hayes, Mikayla Team Totals 176 %: 617 23 5% 2nd: 176 %: 617 20 23	f g g g g g 3-13 0-7 2-2 and, M	FG-FGA 7-13 4-9 1-8 3-15 4-10 0-0 0-1 1-3 0-0 0-2 20-61 23.1% 0.0% laj Forsbe	FG-FGA 3-8 1-1 1-4 2-10 2-8 0-0 0-1 1-3 0-0 0-1 10-36 3rd: 7-14 7-12 0-0	2-2 0-0 0-0 0-0 0-0 0-0 0-0 0-0 1-2 3-4	Off I	Def To 5 8 1 4 0 3 0 0 0 0 0 0 2 22 3	bt PF 8 0 3 3 9 2 1 1 3 1 1 1 0 0 1 0 1 2 3 1 1 1 1 0 1 0 1 2 3 1	19 9 3 8 10 0 0 3 0 1	1 1 4 2 5 0 0 1 0 1 15	0 1 5 1 1 0 0 3 0 0 2 13	0 0 0 1 0 0 0 0 0 2	1 2 1 1 0 0 0 0 0 0	34 32 32 33 33 0+ 2 20 2 12
Offic Tech Atte	Hersler, Paulina Lorenzen, Haley Washington, Delicia Nakkasoglu, Funda Anderson, Dyandria Johnson, Tameria Portakal, Elif Searcy, Sydney Thomas, Jalaysha Hayes, Mikayla Team Totals 176 %: 24 230% 27 %: 26 0 0.0% 1818: Billy Smith, Brian Gari nical floits: Kentucky-None udance: 1509	3-13 0-7 2-2 and, M	FG-FGA 7-13 4-9 1-8 3-15 4-10 0-0 0-1 1-3 0-0 0-2 20-61 23.1% 0.0% 100.0% laj Forsbe da-None.	FG-FGA 3-8 1-1 1-4 2-10 2-8 0-0 0-1 1-3 0-0 0-1 10-36 3rd: 7-14 7-12 0-0	2-2 0-0 0-0 0-0 0-0 0-0 0-0 0-0 1-2 3-4 50.0%	Off I 3 2 5 1 0 1 1 1 1 1 16 4th:	Def To 5 8 1 4 0 3 0 0 0 0 0 0 2 22 3	bt PF 8 0 0 3 9 2 1 1 3 1 1 1 0 0 1 0 1 0 1 2 3 8 10 35.3% 50.0%	19 9 3 8 10 0 0 0 1 53 Game	1 1 4 2 5 0 0 1 0 1 1 15	0 1 5 1 1 0 0 3 0 0 2 13	0 0 0 1 0 0 0 0 0 0 2 3 3 12.8%	1 2 1 1 0 0 0 0 0 0 0 0 0	34 32 32 33 33 0+ 2 20 2 12

Notables: Matthew Mitchell earned his 250th win at Kentucky as the Wildcats won their first conference game of the season ... It was UK's first win in Gainesville since Jan. 1, 2012 ... Kentucky led 20-18 at halftime, moving to 8-2 when leading at halftime this season ... Kentucky's seven-point third quarter deficit was the largest second half deficit it's overcome this season ... Taylor Murray led Kentucky in every category with 19 points, 6 rebounds, 2 assists, 3 steals and 1 block.

Last FG - UK 4th-00:54, UF 4th-00:06. Largest lead - UK by 9 1st-04:08, UF by 7 3rd-06:37. UK led for 22:57. UF led for 14:53. Game was tied for 02:10.

KENTUCKY 42, GEORGIA 56 - FINAL

Jan. 7, 2018 • Lexington, Ky. (Memorial Coliseum)



Georgia vs Kentucky
01/07/18 2:02pm at Memorial Coliseum, Lexington, Ky.

57	57
4	77
ď	

Ge	orgia 56 • 14-2, 2	-1 SEC													
			Total	3-Ptr			oour	ıds							
22	Player		FG-FGA	FG-FGA	FT-FTA	Off	Def	Tot	PF	TP	Α	TO	Blk	Stl	Min
04	Robinson, Caliya	f	4-12	1-3	3-3	3	8	11	3	12	2	3	6	0	25
33	Engram, Mackenzie	f	5-15	1-3	1-2	2	9	11	2	12	0	1	5	1	36
00	Cole, Taja	g	0-3	0-1	2-2	1	1	2	3	2	0	4	0	1	21
12	Clark, Haley	g	0-4	0-0	2-2	1	1	2	2	2	3	1	0	1	12
23	Morrison, Que	g	3-7	1-2	7-9	2	5	7	1	14	1	2	0	2	35
02	Connally, Gabby		2-4	1-2	5-6	1	2	3	2	10	0	2	0	0	27
03	Paul, Stephanie		0-2	0-0	0-0	1	3	4	4	0	1	2	1	1	16
11	Caldwell, Maya		1-3	0-2	0-0	0	1	1	2	2	0	0	0	1	9
24	Costa, Simone		0-4	0-2	2-2	0	3	3	3	2	2	3	1	2	16
51	Blanaru, Bianca		0-0	0-0	0-0	0	0	0	0	0	0	0	0	0	3
	Team					2	0	2							
	Totals		15-54	4-15	22-26	13	33	46	22	56	9	18	13	9	200
1st	- FG %: 5-12 41.7% 3FG %: 3-5 60.0% FT %: 2-3 66.7%	2nd: 3-13 0-4 5-5	23.1% 0.0% 100.0%	3rd: 2-18 1-4 4-6	11.1% 25.0% 66.7%	4th:	5-1 0-2 11-1		5.5% 0.0% 1.7%	Game	15- 4- 22-	15	27.8% 26.7% 84.6%		Deadball ebounds 4

Ke	ntucky 42 • 8-9, 0-	3 SEC													
			Total	3-Ptr			oun								
22	Player		FG-FGA	FG-FGA	FT-FTA	Off I	Def	Tot	PF	TP	Α	TO	Blk	Stl	Min
20	Harrison, Dorie	f	2-11	0-0	1-2	4	5	9	2	5	2	4	0	1	25
22	Cann, Makenzie	f	2-8	2-6	4-4	0	5	5	2	10	0	2	0	0	34
45	Rice, Alyssa	c	0-1	0-0	0-0	0	3	3	3	0	0	1	2	0	15
04	Morris, Maci	g	4-10	0-3	1-3	0	0	0	1	9	0	1	1	2	21
24	Murray, Taylor	g	0-6	0-0	0-0	2	2	4	3	0	4	3	0	2	25
02	Poffenberger, Paige		0-2	0-1	4-4	0	2	2	3	4	0	1	0	1	14
03	McKinney, KeKe		1-6	1-3	0-0	0	2	2	2	3	0	2	1	1	20
12	Paschal, Amanda		0-0	0-0	1-2	0	0	0	0	1	0	0	0	0	4
14	Wyatt, Tatyana		0-4	0-0	2-4	0	1	1	1	2	0	1	1	0	10
32	Roper, Jaida		2-6	0-1	4-4	0	4	4	5	8	0	2	0	1	32
	Team					5	2	7				1			
	Totals		11-54	3-14	17-23	11	26	37	22	42	6	18	5	8	200
1st		d: 3-11	27.3%	3rd: 1-11	9.1%	4th:	3-18		.7%	Game			20.4%		Deadball
	3FG %: 1-5 20.0% FT %: 1-4 25.0%	0-3 8-11	0.0% 72.7%	1-2 2-2	50.0% 100.0%		1-4 6-6		1.0%		3- 17-		21.4% 73.9%	F	tebounds 5
066	dala. David Catalian Cad			Cambrall											

Officials: Bryan Enterline, Carla Fountain, Jody Cantrell Technical fouls: Georgia-Costa, Simone. Kentucky-Roper, Jaida. Attendance: 5782

						Off	2nd	Fast
11	9	21	56	Points	Paint	T/O	Chance	Break
14	5	13	42		12	17	7	4
	14	14 5	14 5 13	14 5 13 42	11 5 21 30 UGA UK	14 F 13 43 UGA 22	11 5 21 30 UGA 22 17	14 F 12 42 UGA 22 17 12

Last FG - UGA 4th-02:42, UK 4th-01:14. Largest lead - UGA by 15 4th-02:42, UK by 2 1st-04:01. UGA led for 29:39. UK led for 06:11. Game, was tied for 04:04.

Score tied - 7 times. Lead changed - 12 times

Notables: The Wildcats had a 10-8 lead with 4:01 left in the first quarter, but Georgia ended the quarter on a 7-0 run ... UK outscored the Bulldogs 14-11 in the second stanza to cut the deficit to two (26-24) heading into halftime ... The first half alone saw 10 lead changes and seven ties ... Both teams struggled offensively, shooting below 30 percent in the contest ... UK shot a season-low 20.4 percent (11-of-54) in the game.

19

KENTUCKY 55, VANDERBILT 70 - FINAL

Jan. 15, 2018 • Nashville, Tenn. (Memorial Gym)

Official Basketball Box Score - Game Totals - Final Statistics
Kentucky vs Vanderbilt
01/15/18 6PM at Nashville, Tenn. (Memorial Gym)



			Total	3-Ptr		Rel	boun	ds .							
::	Player		FG-FGA	FG-FGA	FT-FTA	Off	Def	Tot	PF	TP	Α	TO	Blk	Stl	Min
4	Wyatt, Tatyana	f	1-8	0-1	0-0	0	4	4	5	2	0	1	0	1	18
15	Rice, Alyssa	c	3-7	0-0	2-2	3	3	6	4	8	0	1	0	0	19
22	Cann, Makenzie	g	0-3	0-3	0-0	0	1	1	1	0	0	0	0	2	15
24	Murray, Taylor	g	8-15	0-1	7-9	0	2	2	3	23	3	2	0	7	40
32	Roper, Jaida	g	0-4	0-0	3-4	0	2	2	0	3	2	1	0	1	18
)2	Poffenberger, Paige		0-0	0-0	0-0	0	0	0	1	0	0	1	0	2	7
13	McKinney, KeKe		3-6	1-3	2-2	3	3	6	3	9	0	2	0	1	26
12	Paschal, Amanda		1-8	0-2	0-2	2	0	2	1	2	2	2	0	0	31
20	Harrison, Dorie		3-7	0-0	0-0	2	3	5	1	6	0	2	2	2	22
23	Roach, Kameron		1-1	0-0	0-0	0	0	0	0	2	0	2	0	0	4
	Team					3	0	3							
	Totals		20-59	1-10	14-19	13	18	31	19	55	7	14	2	16	200

1st -FG %: 5-18 27.8% 2nd: 3-12 25.0% 3nd: 7-14 50.0% 4th: 5-15 33.3% Game: 20-59 33.9% Deadball 3FG %: 0-2 0.0% 1-3 33.3% 4nd: 0-10 0.0% 0-10 0.0% 1-10 10.0% Rebounds FT %: 0-0 0.0% 1-3 34 75.0% 4-6 66.7% 7-9 77.8% 14-19 77.3% 1 Vanderbilt 70 • 5-14, 1-4 SEC Total 3-Ptr | Total 3-Ptr | Rebounds | | FG-FGA | FG-FGA | FT-FTA | Off Def | Tot | PF | TP | A | TO | Blk | Sti | Min |

24	Newby, Autumn	f	4-8	0-0	3-3	1	6	7	2	11	2	1	0	0	18
02	Hall, Chelsie	g	2-7	0-1	0-0	0	4	4	4	4	5	5	0	5	25
03	Bell, Rachel	g	1-4	0-3	0-0	1	1	2	0	2	0	1	1	0	12
10	Walker, Cierra	g	5-8	5-7	0-0	0	4	4	2	15	0	2	0	0	40
33	Reed, Christa	g	3-8	1-2	5-6	2	5	7	3	12	2	5	0	0	35
00	Overbeck, Kayla		6-7	0-0	7-7	1	4	5	2	19	3	2	0	0	25
21	Whalen, Erin		3-7	1-2	0-0	3	2	5	2	7	2	2	0	0	17
22	Horrocks, Bree		0-0	0-0	0-0	0	0	0	1	0	0	0	0	0	3
30	Carter, Lealea		0-0	0-0	0-0	0	0	0	0	0	0	0	0	0	1
31	Ejiofor, Blessing		0-1	0-0	0-0	0	1	1	0	0	0	1	0	0	1
35	Clemons-Green, K.		0-2	0-1	0-0	2	1	3	4	0	3	0	0	0	22
41	Warren, Paige		0-1	0-0	0-0	0	0	0	1	0	0	0	0	0	1
	Team					2	2	4							
	Totals		24-53	7-16	15-16	12	30	42	21	70	17	19	1	5	200
1st		7-10 3-3	70.0% 100.0%	3rd: 8-11 3-4	72.7% 75.0%	4th:	6-15 0-2		0.0%	Gam	e: 24- 7-	16 4	5.3%		Deadball ebounds

Officials: R:Sue Blauch, U1:Bryan Enterline, U2:Metta Roberts Technical fouls: Kentucky-None. Vanderbilt-None. Attendance: 2215

 Score by periods
 1st
 2nd
 3rd
 4th
 Total

 Kentucky
 10
 10
 18
 17
 55

 Vanderbilt
 7
 22
 26
 15
 70
 Last FG - UK 4th-01:12, VANDY 4th-02:18. Largest lead - UK by 3 1st-00:04, VANDY by 19 4th-02:18. UK led for 00:45. VANDY led for 32:20. Game was tied for 06:55.

| In Off 2nd Fast | Points | Paint | T/O | Chance | Break | Bench | UK | 26 | 15 | 15 | 8 | 19 | VANDY | 30 | 17 | 9 | 2 | 26 |

Notables: The Wildcats ended the first quarter on a 5-0 run to take a three-point lead to end the quarter, but Vanderbilt opened the second stanza on a 15-0 run and UK would not recover. Kentucky outscored the Commodores in second-chance points, 15-9, and fast break points, 8-2 ... Taylor Murray had a season-high 23 points to go with a career-high seven steals to lead the Wildcats in the contest.

20

KENTUCKY 64, #10 SOUTH CAROLINA 81 - FINAL

Jan. 21, 2018 • Lexington, Ky. (Rupp Arena)



Official Basketball Box Score -- Game Totals -- Final Statistics

South Carolina vs Kentucky

01/21/18 12:02pm at Rupp Arena, Lexington, Ky.



50	South Carolina 81 • 16-3, 5-2 SEC													
			Total	3-Ptr		Rebo	ounds							
**	Player		FG-FGA	FG-FGA	FT-FTA	Off D	ef Tot	PF	TP	A	TO	Blk	Stl	Min
24	Grissett, Lele	f	0-3	0-0	1-2	2	4 6	4	1	1	3	2	1	26
35	Jennings, Alexis	f	7-10	0-0	3-4	3	4 7	3	17	1	2	2	0	30
04	Cliney, Doniyah	g	4-7	0-1	1-2	0	0 0	2	9	5	1	0	1	37
10	Jackson, Bianca	g	3-8	2-4	0-0	0	4 4	3	8	0	2	0	0	33
52	Harris, Tyasha	g	5-8	1-2	1-2	1	1 2	1	12	13	3	0	1	34
00	Patrick, Victoria		3-5	2-4	0-0	0	2 2	2	8	2	4	0	0	16
22	Wilson, A'Ja		10-12	1-1	5-8	2	6 8		26	1	2	4	3	21
23	Williams, Ladazhia	1	0-0	0-0	0-0	0	0 0	0	0	0	0	0	0	3
	Team					1	4 5							
	Totals		32-53	6-12	11-18	9 2	25 34	17	81	23	17	8	6	200
1st	FG %: 4-16 25.0% 3FG %: 0-3 0.0% FT %: 5-6 83.3%	2nd: 9-13 1-2 2-6	69.2% 50.0% 33.3%	3rd: 9-11 3-4 4-6	81.8% 75.0% 66.7%	4th:	2-3 €	6.9% 6.7% 0.0%	Gam	e: 32- 6- 11-	12	60.4% 50.0% 61.1%		Deadball ebounds 7

			-													/
Ke	ntucky 64 • 9-11	, 1-5	SE	С												
				Total	3-Ptr		Rel	oun	ds							
22	Player			FG-FGA	FG-FGA	FT-FTA	Off	Def	Tot	PF	TP	Α	TO	Blk	Stl	Min
03	McKinney, KeKe		f	5-12	1-3	1-1	5	2	7	3	12	1	2	2	1	32
22	Cann, Makenzie		f	1-7	1-5	0-0	0	2	2	1	3	0	1	0	1	36
45	Rice, Alyssa		c	0-1	0-0	0-2	4	1	5	2	0	1	2	0	0	16
04	Morris, Maci		q	6-15	2-5	5-5	0	1	1	3	19	4	2	0	2	30
24	Murray, Taylor		q	7-15	1-4	2-2	0	2	2	1	17	2	4	0	1	40
12	Paschal, Amanda			0-0	0-0	0-0	1	0	1	0	0	0	0	0	0	4
20	Harrison, Dorie			4-11	0-0	3-5	3	4	7	3	11	0	3	1	1	30
32	Roper, Jaida			1-1	0-0	0-0	0	0	0	1	2	3	1	0	0	12
	Team						2	0	2	1			1			
	Totals			24-62	5-17	11-15	15	12	27	15	64	11	16	3	6	200
1st	- FG %: 5-14 35.7%		-13	30.8%	3rd: 10-2		4th:			8.5%	Gam	e: 24		38.7%		Deadba
	3FG %: 1-6 16.7%		0-1	0.0%	4-7	57.1%		0-3		0.0%		5-		29.4%	R	ebound

Officials: Mark Zentz, Michael McConnell, Carla Fountain Technical Fouls: South Carolina-None. Kentucky-TEAM.

Score by periods	1st	2nd	3rd	4th	Total		In	Off	2nd	Fast	
South Carolina	13	21	25	22	81	Points	Paint	T/0	Chance	Break	Beno
Kentucky	12	8	28	16	64	SC UK	42 28	15 23	17	8	34 13

Last FG - SC 4th-01:53, UK 4th-01:14. Largest lead - SC by 22 4th-02:49, UK by 2 1st-00:48. SC led for 35:00. UK led for 02:12. Game was tied for 02:42. Score tied - 3 times.

Notables: Kentucky scored 28 points in the third quarter, which was its most scored in a single quarter in conference play this season ... The Wildcats had four players score in double digits in the game for the first time in SEC play this season ... Kentucky forced 17 turnovers in the contest, and scored 23 points off those turnovers ... Freshmen KeKe McKinney (12) and Dorie Harrison (11) each recorded career highs in scoring.

22

KENTUCKY 76, ARKANSAS 65 - FINAL

Jan. 29, 2018 • Fayetteville, Ark. (Bud Walton Arena)



Official Basketball Box Score -- Game Totals -- Final Statistics

Kentucky vs ARKANSAS

01/29/18 6 n m at Favetteville Ark (Rud Walton Arena)



٧.	ntucky 76 • 11-11, 3-5	•	EC												
••	intucky 70 v 11-11, 5-5	3	Total	3-Ptr		Rel	oour	ıds							
::	Player		FG-FGA	FG-FGA	FT-FTA	Off	Def	Tot	PF	TP	Α	то	Blk	StI	Min
13	McKinney, KeKe	f	3-5	0-0	0-0	3	9	12	4	6	2	3	1	2	27
15	Rice, Alyssa	с	1-2	0-0	2-4	1	2	3	4	4	1	1	0	1	17
4	Morris, Maci	q	4-12	1-3	2-2	1	1	2	1	11	0	1	0	0	28
2	Cann, Makenzie	q	5-9	2-5	0-1	1	1	2	0	12	2	0	0	2	31
4	Murray, Taylor	9	3-5	2-2	4-5	0	1	1	1	12	7	2	0	2	36
10	Halsel, LaShae		0-0	0-0	0-0	0	0	0	0	0	0	0	0	0	1
12	Poffenberger, Paige		0-0	0-0	0-0	0	0	0	0	0	0	0	0	0	1
2	Paschal, Amanda		5-10	0-1	0-0	1	2	3	2	10	0	1	0	2	22
0	Harrison, Dorie		5-14	0-0	6-6	2	2	4	3	16	0	3	1	2	23
2	Roper, Jaida		1-2	0-0	3-4	0	2	2	2	5	2	1	0	1	14
	Team					4	2	6				1			
	Totals		27-59	5-11	17-22	13	22	35	17	76	14	13	2	12	200
1st	- FG %: 9-16 56.3% 2nd: 9-1 3FG %: 3-4 75.0% 1- FT %: 0-0 0.0% 3-	2	56.3% 50.0% 60.0%	3rd: 6-15 0-2 9-11	40.0% 0.0% 81.8%	4th:	3-1 1-3 5-6	3 3	5.0% 3.3% 3.3%	Gam	e: 27- 5- 17-	11 4	45.8% 45.5% 77.3%		eadba eboun
AR	KANSAS 65 • 11-11, 2-	7	SEC												
			Total	3-Ptr			oour								
	Player		FG-FGA	FG-FGA	FT-FTA	Off	Def	Tot	PF	TP	Α	TO	Blk	StI	Min

			Total	3-Ptr		Re	boun	ıds .							
22	Player		FG-FGA	FG-FGA	FT-FTA	Off	Def	Tot	PF	TP	Α	TO	Blk	Stl	Min
10	WILLIAMS, KIARA	f	3-7	0-0	0-1	4	3	7	2	6	0	0	1	0	19
22	ZIMMERMAN, BAILE	Y f	2-6	2-4	2-2	3	2	5	1	8	3	5	0	2	30
03	MONK, MALICA	g	2-10	1-6	6-6	0	2	2	3	11	6	2	1	0	35
14	MASON, JAILYN	9	4-10	3-6	2-2	1	2	3	1	13	3	1	0	0	34
21	COSPER, DEVIN	9	6-12	3-6	2-2	2	3	5	3	17	1	4	1	0	26
01	NORTHCROSS-BAKE	ER,	1-5	0-3	1-2	0	3	3	1	3	2	2	0	0	14
04	SWENSON, KEIRYN		1-3	0-2	0-0	0	1	1	0	2	0	2	0	0	10
20	STOUT, SYDNEY		0-1	0-1	0-0	0	0	0	0	0	0	0	0	0	6
24	THOMAS, TAYLAH		2-2	0-0	0-0	0	1	1	3	4	0	1	0	1	16
30	WEAVER, MACY		0-0	0-0	1-2	1	0	1	4	1	0	1	0	0	10
	Team					3	2	5	1						
	Totals		21-56	9-28	14-17	14	19	33	19	65	15	18	3	3	200
	FG %: 5-13 38.5% 2 3FG %: 2-6 33.3% FT %: 2-2 100.0%	nd: 3-11 1-6 5-6	27.3% 16.7% 83.3%	3rd: 4-17 3-8 4-4	23.5% 37.5% 100.0%	4th	9-1: 3-8 3-5	3	0.0% 7.5% 0.0%	Gam	e: 21- 9-: 14-	28 :	37.5% 32.1% 32.4%		Deadball ebounds 2.2

Officials: Beverly Roberts, Bryan Enterline, Susan Blauch Technical fouls: Kentucky-None. ARKANSAS-TEAM. Attendance: 1313 Estimated Actual Attendance: 771

 Score by periods
 1st
 2nd
 3rd
 4th
 Total

 Kentucky
 21
 22
 21
 12
 76

 ARKANSAS
 14
 12
 15
 24
 65

Notables: Kentucky used a 12-0 run in the middle of the first quarter to take the lead, and the Wildcats never trailed in the remaining three stanzas ... UK led by as many as 28 in the win ... The Wildcats led 43-26 (17) at the half, which was its largest halftime lead in conference play this season ... It was the first time Kentucky had won back-to-back games in conference play this season ... Dorie Harrison had a career-high 16 points.

21

KENTUCKY 79, ALABAMA 54 - FINAL

Jan. 25, 2018 • Lexington, Ky. (Memorial Coliseum)



Official Basketball Box Score -- Game Totals -- Final Statistics **Alabama vs Kentucky**01/25/18 7:02pm at Memorial Coliseum, Lexington, Ky.



Αla	ıbama 54 • 14-7,	4-4	SEC	:												
				Total	3-Ptr		Rel	ooun	ds							
	Plaver			FG-FGA	FG-FGA	FT-FTA	Off	Def	Tot	PF	TP	A	то	Blk	Stil	Min
01	Bolton, Quanetria		f	2-5	1-1	2-2	1	4	5	2	7	3	- 1	0	1	18
03	Lewis, Jordan		q	2-5	2-3	1-2	ō	2	2	2	7	2	2	ō	0	29
11	Cook, Hannah		a	1-8	0-5	2-2	1	1	2	2	4	4	2	ō	õ	28
20	Williams, Ashley		9	6-6	0-0	3-4	2	1	3	0	15	2	4	0	0	33
23	Wade, Shaguera		a	3-10	1-4	0-0	2	0	2	1	7	1	1	0	- 1	23
02	Richardson, Amber		,	0-1	0-0	0-0	ō	ō	ō	ō	ò	ō	ō	ō	ōl	-4
05	da Silva.Alana			1-2	1-1	0-0	0	1	1	0	3	1	1	0	ol	8
10	Ruffin,DaiJia			0-0	0-0	0-0	0	0	0	1	0	0	2	0	0	6
13	Knight, Coco			0-0	0-0	0-0	0	0	0	0	0	0	0	0	0	1
15	Knight, Meoshonti			2-9	0-3	1-2	1	1	2	1	5	0	1	0	0	21
22	Copeland, Ariyah			0-0	0-0	0-0	0	0	0	1	0	0	0	0	0	1
25	Knight, Ashley			2-3	0-0	0-0	1	3	4	3	4	0	1	2	0	20
40	Walker, Jasmine			1-2	0-1	0-0	0	0	0	0	2	0	1	0	0	8
	Team						3	2	5							
	Totals			20-51	5-18	9-12	11	15	26	13	54	13	16	2	2	200
1et	- EG 94: 9-14 57 194 :	2nd:	4-14	70 604	2nd: 6-14	47 004	400	2.0	,	7 796		a: 20-	51	20 256)aadh
1st	3FG %: 1-3 33.3%	2nd:	2-6	28.6% 33.3%	3rd: 6-14 2-5	42.9% 40.0%	4th	0-4		2.2%		e: 20- 5-	8	39.2% 27.8%		
lst		2nd:					4th						8			Deadba eboun 3
	3FG %: 1-3 33.3% FT %: 0-0 0.0%		2-6 2-2	33.3% 100.0%	2-5	40.0%	4th	0-4		0.0%		5-	8	27.8%		eboun
	3FG %: 1-3 33.3%		2-6 2-2	33.3% 100.0%	2-5	40.0%		0-4	5	0.0%		5-	8	27.8%		eboun
Ke	3FG %: 1-3 33.3% FT %: 0-0 0.0% ntucky 79 ● 10-11		2-6 2-2	33.3% 100.0% EC Total	2-5 6-8 3-Ptr	40.0% 75.0%	Rel	0-4 1-2 0oun	ds	0.0% 0.0%	Gam	5- 9-	18	27.8% 75.0%	R	eboun 3
Ke	3FG %: 1-3 33.3% FT %: 0-0 0.0% ntucky 79 ● 10-11 Player		2-6 2-2 5 S	33.3% 100.0% EC Total FG-FGA	2-5 6-8 3-Ptr FG-FGA	40.0% 75.0%	Rei Off	0-4 1-2 Doun	ds Tot	0.0% 0.0%	Gam	5- 9-	TO	27.8% 75.0% Blk	StI	eboun 3 Min
Ke	3FG %: 1-3 33.3% FT %: 0-0 0.0% ntucky 79 ● 10-11 Player McKinney, KeKe		2-6 2-2	33.3% 100.0% EC Total	2-5 6-8 3-Ptr	40.0% 75.0%	Rel Off	o-4 1-2 ooun Def	ds Tot	0.0% 0.0%	Gam	5- 9-	TO 2	27.8% 75.0% Blk 0	Stl 0	eboun 3 Min
Ke	3FG %: 1-3 33.3% FT %: 0-0 0.0% ntucky 79 ● 10-11 Player McKinney, KeKe Cann, Makenzie		2-6 2-2 5 S	33.3% 100.0% EC Total FG-FGA 6-7	2-5 6-8 3-Ptr FG-FGA 0-1	40.0% 75.0% FT-FTA 0-0	Rei Off	ooun Def 3	ds Tot 5	0.0% 0.0%	Gam	A 1 1	TO 2 0	27.8% 75.0% Blk 0	StI	eboun 3
## 03 22 45	3FG %: 1-3 33,3% FT %: 0-0 0.0% ntucky 79 ● 10-11 Player McKinney, KeKe Cann, Makenzie Rice, Alyssa		2-6 2-2 5 S	33.3% 100.0% EC Total FG-FGA 6-7 2-4 3-4	3-Ptr FG-FGA 0-1 2-4 0-0	40.0% 75.0% FT-FTA 0-0 0-0 0-0	Rel Off 2 1	0-4 1-2 00un Def 3 4 3	ds Tot 5 5	PF 1 0 4	TP 12 6 6 6	A 1 1 2	TO 2 0 2	27.8% 75.0% Blk 0 0 2	Stl 0 2 0	Min 35 31 13
## 03 22	3FG %: 1-3 33.3% FT %: 0-0 0.0% ntucky 79 • 10-11 Player McKinney, KeKe Cann, Makenzie Rice, Alyssa Morris, Maci		2-6 2-2 5 S f f c	33.3% 100.0% EC Total FG-FGA 6-7 2-4	2-5 6-8 3-Ptr FG-FGA 0-1 2-4	40.0% 75.0% FT-FTA 0-0 0-0	Rei Off 2	0-4 1-2 00un Def 3 4 3	ds Tot 5 5 3	PF 1 0	TP 12 6	A 1 1	TO 2 0	27.8% 75.0% Blk 0	Sti 0 2 0 1	Min 35 31 13 28
## 03 22 45 04	3FG %: 1-3 33.3% FT %: 0-0 0.0% ntucky 79 ● 10-11 Player McKinney, KeKe Cann, Makenzie Rice, Alyssa Morris, Maci Murray, Taylor		2-6 2-2 5 S	33.3% 100.0% EC Total FG-FGA 6-7 2-4 3-4 7-11	3-Ptr FG-FGA 0-1 2-4 0-0 2-4	40.0% 75.0% FT-FTA 0-0 0-0 0-0 0-0	Rei Off 2 1 0	0-4 1-2 00un Def 3 4 3	ds Tot 5 5	PF 1 0 4 3	TP 12 6 6 16	A 1 1 2 1	TO 2 0 2 2 2	Blk 0 0 2 1	Stl 0 2 0	Min 35 31 13 28 38
## 03 22 45 04 24	3FG %: 1-3 33.3% FT %: 0-0 0.0% ntucky 79 ● 10-11 Player McKinney, KeKe Cann, Makenzie Rice, Alyssa Morris, Maci Murray, Taylor Halsel, LaShae		2-6 2-2 5 S f f c	33.3% 100.0% EC Total FG-FGA 6-7 2-4 3-4 7-11 8-11	2-5 6-8 3-Ptr FG-FGA 0-1 2-4 0-0 2-4 1-1	40.0% 75.0% FT-FTA 0-0 0-0 0-0 0-0 3-4	Rei Off 2 1 0 0	0-4 1-2 00un Def 3 4 3 1 3 0	ds Tot 5 5 3 1 3	PF 1 0 4 3 0	TP 12 6 6 16 20	A 1 1 2 1 10	TO 2 0 2 2 1	Blk 0 0 2 1	Stl 0 2 0 1 3	Min 35 31 13 28 38
## 03 22 45 04 24 00 02	3FG %: 1-3 33.3% FT %: 0-0 0.0% ntucky 79 ● 10-11 Player McKinney, KeKe Cann, Makenzie Rice, Alyssa Morris, Maci Murray, Taylor		2-6 2-2 5 S f f c	33.3% 100.0% EC Total FG-FGA 6-7 2-4 3-4 7-11 8-11 0-0	3-Ptr FG-FGA 0-1 2-4 0-0 2-4 1-1 0-0	#0.0% 75.0% FT-FTA 0-0 0-0 0-0 0-0 3-4 0-0	Rei Off 2 1 0 0 0	0-4 1-2 0oun Def 3 4 3 1 3	ds Tot 5 5 3 1	PF 1 0 4 3 0 0 0	TP 12 6 6 16 20 0	A 1 1 2 1 10 0	TO 2 0 2 2 1 0	Blk 0 0 2 1 0 0	Stl 0 2 0 1 3 0	Min 35 31 13 28 38 2
## 03 22 45 04 24 00 02 12	3F6 %: 1-3 3.3.3% rtucky 79 • 10-11 Player McKinney, KeKe Cann, Makenzie Rice, Alyssa Morris, Maci Murray, Taylor Halsel, LaShae Poffenberger, Paige Paschal, Amanda		2-6 2-2 5 S f f c	33.3% 100.0% EC Total FG-FGA 6-7 2-4 3-4 7-11 8-11 0-0 0-0	3-Ptr FG-FGA 0-1 2-4 0-0 2-4 1-1 0-0 0-0	#0.0% 75.0% FT-FTA 0-0 0-0 0-0 0-0 3-4 0-0 0-0	Rel Off 2 1 0 0 0 0	0-4 1-2 00un Def 3 4 3 1 3 0	ds Tot 5 5 3 1 3 0 0	PF 1 0 4 3 0 0 0 0	TP 12 6 6 16 20 0	A 1 1 2 1 10 0	TO 2 0 2 2 1 0 0	Blk 0 0 2 1 0 0	Stl 0 2 0 1 3 0 0 0	Min 35 31 13 28 38 2 1
## 03 22 45 04 24 00 02 12	3FG %: 1-3 33.3% FT %: 0-0 0.0% NTUCKY 79 ● 10-11 Player McKinney, KeKe Cann, Makenzie Rice, Alyssa Morris, Maci Murray, Taylor Halsel, LaShae Poffenberger, Paige		2-6 2-2 5 S f f c	33.3% 100.0% EC Total FG-FGA 6-7 2-4 3-4 7-11 8-11 0-0 0-0 1-1	3-Ptr FG-FGA 0-1 2-4 0-0 2-4 1-1 0-0 0-0 0-0	#0.0% 75.0% FT-FTA 0-0 0-0 0-0 0-0 3-4 0-0 0-0 0-0	Rei Off 2 1 0 0 0 0 0 0	0-4 1-2 0oun Def 3 4 3 1 3 0 0	ds Tot 5 5 3 1 3 0	PF 1 0 4 3 0 0 0 0 0 0	TP 12 6 6 16 20 0	A 1 1 2 1 10 0 0 2	TO 2 0 2 1 0 0 0	Blk 0 0 2 1 0 0 0	Sti 0 2 0 1 3 0 0	Min 35 31 13 28 38 2
## 03 22 45 04 24 00 02 12 15 20	3FG %: 1-3 3.3.3% FT %: 0-0 0.0% ntucky 79 ● 10-11 Player McKinney, KeKe Cann, Makenzie Rice, Alyssa Murray, Taylor Halsel, LaShae Poffenberger, Paige Paschal, Amanda Hardin, Jessica		2-6 2-2 5 S f f c	33.3% 100.0% EC Total FG-FGA 6-7 2-4 3-4 7-11 8-11 0-0 0-0 1-1 0-0	2-5 6-8 3-Ptr FG-FGA 0-1 2-4 0-0 2-4 1-1 0-0 0-0 0-0	40.0% 75.0% FT-FTA 0-0 0-0 0-0 0-0 3-4 0-0 0-0 0-0 0-0	Rei Off 2 1 0 0 0 0 0 1	0-4 1-2 200un Def 3 4 3 1 3 0 0 0	ds Tot 5 5 3 1 3 0 0 1 0	PF 1 0 4 3 0 0 0 0 0 0 0	TP 12 6 6 16 20 0 0 2	A 1 1 2 1 10 0 0 2	TO 2 0 2 2 1 0 0 0 0 0	Blk 0 0 2 1 0 0 0 0 0	Sti 0 2 0 1 3 0 0	Min 35 31 13 28 38 2 1 10 10
## 03 22 45 04 24 00 02 12 15 20 23	3FG %: 1-3 3.3.3% ntucky 79 ● 10-11 Player McKinney, KeKe Cann, Makenzie Rice, Alyssa Morris, Maci Murray, Taylor Halsel, LaShae Poffenberger, Paige Paschal, Amanda Hardin, Jessica Hardin, Jessica Hardin, Jessica		2-6 2-2 5 S f f c	33.3% 100.0% EC Total FG-FGA 6-7 2-4 3-4 7-11 8-11 0-0 0-0 1-1 0-0 5-9	2-5 6-8 3-Ptr FG-FGA 0-1 2-4 0-0 2-4 1-1 0-0 0-0 0-0 0-0	40.0% 75.0% FT-FTA 0-0 0-0 0-0 0-0 3-4 0-0 0-0 0-0 0-0 0-0 0-0	Rei 0 0 0 0 0 0 1 0 0 0 0	0-4 1-2 00un Def 3 4 3 1 3 0 0 0 0 5	ds Tot 5 5 3 1 3 0 0 1 0 5	PF 1 0 4 3 0 0 0 0 0 3	TP 12 6 6 16 20 0 0 2 0 15	A 1 1 2 1 10 0 0 2 0 0	TO 2 0 2 2 1 0 0 0 0 1	Blk 0 0 2 1 0 0 0 0 0	Sti 0 2 0 1 3 0 0 0 0 1	Min 35 31 13 28 38 2 1 10 12 27
## 03 22 45 04 24 00 02 12 15 20	3FG %: 1-3 3.3.3% FT %: 0-0 0.0% ntucky 79 ● 10-11 Player McKinney, KeKe Cann, Makenzie Rice, Alyssa Murray, Taylor Halsel, LaShae Poffenberger, Paige Paschal, Amanda Hardin, Jessica		2-6 2-2 5 S f f c	33.3% 100.0% EC Total FG-FGA 6-7 2-4 3-4 7-11 0-0 0-0 1-1 0-0 5-9 0-1	2-5 6-8 3-Ptr FG-FGA 0-1 2-4 0-0 2-4 1-1 0-0 0-0 0-0 0-0 0-0	40.0% 75.0% FT-FTA 0-0 0-0 0-0 3-4 0-0 0-0 0-0 0-0 0-0 0-0	Rel Off 2 1 0 0 0 0 1 0 0	0-4-1-2 000un Def 3 4 3 1 3 0 0 0 0 0 5 0	ds Tot 5 5 3 1 1 3 0 0 1 0 5 0	PF 1 0 4 3 0 0 0 0 0 3 0	TP 12 6 6 16 20 0 0 2 0 15 0	A 1 1 2 1 10 0 0 2 0 0	TO 2 0 0 0 0 0 1 0	Blk 0 0 0 2 1 0 0 0 0 0	Stl 0 2 0 1 3 0 0 0 0 1 0	Min 35

1at - 16 %: 8-12 66.7% 2nd: 7-14 50.0% 3nd: 8-12 66.7% 4ft: 10-13 76.9% Game: 33-51 64.7% Deadhall 376.% 20 0.0% 13 33.5% 1-3

Score by periods	1st	2nd	3rd	4th	Total
Alabama	17	12	20	5	54
Kentucky	16	18	20	25	79

| In Off 2nd Fast | Points | Paint | T/O | Chance Break | Ben UA | 20 | 10 | 6 | 0 | 14 | UK | 36 | 28 | 6 | 0 | 15 |

Last FG - UA 4th-02:10, UK 4th-01:21. Largest lead - UA by 6 2nd-06:02, UK by 26 4th-01:21. UR led for 12:47. UK led for 24:15. Game was tied for 02:58.

Notables: Kentucky won its fifth straight against Alabama, outscoring Alabama 25-5 in the fourth quarter to pull away... Kentucky shot 64.7 percent from the floor in the game, which was its first game shooting 60.0 percent or better since Feb. 18, 2007 vs. Arkansas ... The shooting perfor-

mance was UK's second-best in school history behind a 74.1 percent game vs. Alabama in 1987 ... Kentucky led by as many as 26 points in the final stanza.

23

KENTUCKY 65, AUBURN 48 - FINAL

Feb. 1, 2018 • Lexington, Ky. (Memorial Coliseum)



Official Basketball Box Score -- Game Totals -- Final Statistics **Auburn vs Kentucky**



a	02/0		m at Mem				aton.	Kv.					2 5	Š
۸.,	burn 48 • 11-10, 2-7 SEC							,						
~u	Duin 40 • 11-10, 2-7 SEC	Total	3-Ptr		Rel	oun	ds							
::	Player	FG-FGA	FG-FGA	FT-FTA	Off	Def	Tot	PF	TP	Α	то	Blk	StI	М
04	Jackson, Abigayle f	1-3	0-1	0-0	1	3	4	2	2	1	0	1	1	2
15	Jones, Jazmine f	1-2	0-0	1-2	2	1	3	3	3	2	5	0	ol	2
20	Thompson, Unique f	6-9	0-0	0-0	Ιo	2	2	2	12	1	1	0	2	2
00	Alexander, Daisa q	4-11	2-7	0-1	Ιo	1	1	1	10	2	7	2	1	2
33	McKay, Janiah g	5-12	1-2	0-0	1	4	5	2	11	4	6	0	2	3
05	Jones, Emari	2-7	1-5	1-1	1	3	4	2	6	0	2	0	o	1
14	Lewis, Tiffany	1-4	1-4	0-0	0	0	0	2	3	1	2	0	0	1
23	Jones, Jessica	0-1	0-0	1-2	2	2	4	4	1	0	1	1	1	1
32	Toure, Sira	0-1	0-0	0-0	0	0	0	0	o	2	0	0	o	
	Team				2	2	4				1			
	Totals	20-50	5-19	3-6	9	18	27	18	48	13	25	4	7	20
1st	- FG %: 5-12 41.7% 2nd: 5-12 3FG %: 1-5 20.0% 2-6 FT %: 1-2 50.0% 1-1	41.7% 33.3% 100.0%	3rd: 6-15 1-4 0-0	40.0% 25.0% 0.0%	4th:	4-11 1-4 1-3	25	.4% .0% .3%	Game	5-1 3-1	9 2	0.0% 6.3% 0.0%		bou 1,
Ke	ntucky 65 • 12-11, 4-5 S	EC												
		Total	3-Ptr		Ret	ooun	ds .							
22	Player	FG-FGA	FG-FGA	FT-FTA	Off	Def	Tot	PF	TP	Α	TO	Blk	Stl	М
03	McKinney, KeKe f	3-9	0-2	3-4	4	3	7	1	9	4	2	1	2	3
22	Cann, Makenzie f	0-5	0-3	0-0	0	8	8	0	0	2	2	0	2	3
45	Rice, Alyssa c	4-7	0-0	3-4	5	4	9	2	11	0	3	0	2	2
04	Morris, Maci g	5-10	5-7	3-3	0	2	2	1	18	1	6	0	1	2
24	Murray, Taylor g	3-9	1-3	7-8	0	2	2	2	14	5	1	0	5	2
00	Halsel, LaShae	0-0	0-0	0-0	0	0	0	0	0	0	0	0	0	
02	Poffenberger, Paige	1-1	0-0	0-0	0	0	0	0	2	0	0	0	0	
12	Paschal, Amanda	2-4	0-2	1-1	1	2	3	0	5	2	2	0	1	2
14	Wyatt, Tatyana	0-0	0-0	0-0	0	1	1	0	0	0	0	0	0	
15	Hardin, Jessica	0-0	0-0	0-0	0	0	0	0	0	0	1	0	0	
20	Harrison, Dorie	2-4	0-0	2-2	1	1	2	4	6	0	1	1	2	1
23	Roach, Kameron	0-0	0-0	0-0	0	0	0	1	0	0	1	0	0	
32	Roper, Jaida	0-2	0-0	0-0	0	0	0	0	0	2	0	0	1	
	Team	20.54	6.47	40.33	2	0	2		-		1	_	10	20
1st	Totals - FG %: 3-12 25.0% 2nd: 5-17 3FG %: 2-7 28.6% 2-4 FT %: 3-3 100.0% 6-7	29.4% 50.0% 85.7%	3rd: 3-7 0-0 7-9	19-22 42.9% 0.0% 77.8%	13 4th:	9-15 2-6 3-3	60	.0%	Game	20- 6-1 19-	7 3	9.2% 15.3% 16.4%	De	ead box
Tech	cials: Tina Napier, Eric Koch, Jody hnical fouls: Auburn-None. Kentuc endance: 4151	Cantrell	7-9	77.070		3.3	200			197		w.+78		2
	ore by periods 1st	2nd 3rd		Total		Point		In Paint	Of T/0		2nd hance	Fa:		sen
Aut	ourn 12 htucky 11	13 13 18 13		48 65		AU		26	24		6	6		10

Notables: The Wildcats won their third consecutive SEC game by double figures ... Maci Morris became the 33rd member of Kentucky's 1,000 point club, opening the game with back-to-back 3s ... Kentucky used two 14-0 runs to help pull away from the Tigers ... In its last three games, Kentucky has outscored opponents by an average of 17.7 points ... The Cats were 19-of-22 from the free throw line, which was their second-most made free throws in a game this season.

Score tied - 1 time. Lead changed - 5 times.

Last FG - AU 4th-00:18, UK 4th-01:24. Largest lead - AU by 7 2nd-05:42, UK by 24 4th-01:24. AU led for 13:00. UK led for 26:06. Game was tied for 00:54.

KENTUCKY 70, LSU 72 - FINAL

Feb. 4, 2018 • Lexington, Ky. (Rupp Arena)



Official Basketball Box Score – Game Totals – Final Statistics LSU vs Kentucky 02/04/18 12:02pm at Rupp Arena, Lexington, Ky.



LSU	72	•	15-6,	7-3	SEC

			Total	3-Ptr		Reb	oun	ds							
**	Player		FG-FGA	FG-FGA	FT-FTA	Off	Def	Tot	PF	TP	Α	TO	Blk	Stl	Min
05	Mitchell, Ayana	f	5-9	0-0	3-4	5	7	12	1	13	3	2	0	2	37
24	Aifuwa, Faustine	c	4-6	0-0	2-2	3	3	6	2	10	2	3	3	0	24
00	Jackson, Chloe	g	8-17	0-4	1-2	4	2	6	4	17	2	4	1	3	40
11	Louis, Raigyne	g	6-17	2-5	6-7	1	2	3	2	20	7	2	0	3	39
13	Richard-Harris, J.	g	1-5	0-3	0-0	2	1	3	1	2	2	0	0	0	26
02	Norton, Shanice		0-1	0-0	2-2	0	0	0	0	2	0	0	0	1	11
03	Pointer, Khayla		2-4	0-2	0-0	0	0	0	1	4	0	1	0	1	10
04	Farley, Raven		0-1	0-0	0-0	2	0	2	1	0	1	0	0	0	5
30	Cherry, Jailin		2-3	0-1	0-0	0	0	0	0	4	0	0	0	0	8
	Team					1	2	3							
	Totals		28-63	2-15	14-17	18	17	35	12	72	17	12	4	10	200
lst	- FG %: 6-14 42.9% 3FG %: 0-4 0.0% FT %: 4-4 100.0%	2nd: 10-18 2-5 0-0	55.6% 40.0% 0.0%	3rd: 4-14 0-4 5-5	28.6% 0.0% 100.0%	4th:	8-1 0-2 5-8		7.1% 0.0% 2.5%	Gam	e: 28- 2- 14-	15 :	14.4% 13.3% 32.4%		Deadball ebounds 2,2

Kentucky 70 • 12-12, 4-6 SEC

			Total	3-Ptr		Reb	oun	ds							
22	Player		FG-FGA	FG-FGA	FT-FTA	Off	Def	Tot	PF	TP	Α	TO	Blk	Stl	Min
03	McKinney, KeKe		4-5	2-3	0-0	1	2	Ω	5	10	2	3	1	0	34
22	Cann, Makenzie		1-6	1-5	2-2	0	3	3	1	5	3	2	0	2	25
45	Rice, Alyssa		2-3	0-0	1-1	0	2	2	3	5	0	2	0	0	23
04	Morris, Maci		6-14	3-6	2-2	0	2	2	1	17	4	2	0	0	32
24	Murray, Taylor			0-2	2-2	1	0	1	2	16	6	4	0	1	40
12	Paschal, Amanda		4-6	1-2	1-3	2	2	4	1	10	4	1	0	1	26
14	Wyatt, Tatyana		1-1	0-0	0-0	1	2	3	2	2	1	0	0	0	8
20	Harrison, Dorie		2-4	0-0	1-1	0	1	1	2	5	0	1	1	0	12
	Team					0	4	4							
	Totals		27-52	7-18	9-11	5	18	23	17	70	20	15	2	4	200
1st	- FG %: 2-15 13.3%	2nd: 9-1	90.0%	3rd: 6-11	54.5%	4th:	10-1	6 6	2.5%	Gam	e: 27	-52	51.9%		Deadball
	3FG %: 0-4 0.0% FT %: 1-3 33.3%	1-1 2-2	100.0%	3-8 2-2	37.5% 100.0%		3-5		0.0%		7- 9-		38.9% 81.8%	R	ebounds
	FT %: 1-3 33.3%	2-2	100.0%	2-2	100.0%		4-4	100	0.0%		9-	11 :	81.8%		3

Score by periods	1st	2nd	3rd	4th	Total
LSU	16	22	13	21	72
Kentucky	5	21	17	27	70

Last FG - LSU 4th-01:16, UK 4th-00:27. Largest lead - LSU by 15 3rd-01:18, UK None. LSU led for 38:35. UK led for 00:00. Game was tied for 01:03.

Notables: Kentucky overcame a 15-point deficit in the third quarter to come within one point with 18 seconds to go in the game ... A last-second jumper from Maci Morris to attempt overtime would not fall ... After shooting just 13.3 percent (2-15) in the first quarter, UK came back strong in the final three to end the game shooting 51.9 percent (27-52) ... The Wildcats outscored LSU 44-34 in the second half.



KENTUCKY 55, #2 MISSISSIPPI STATE 74 - FINAL

Feb. 11, 2018 • Starkville, Miss. (Humphrey Coliseum)



Official Basketball Box Score -- Game Totals -- Final Statistics **Kentucky vs Mississippi State**02/11/18 1:02 p.m. at Starkville, Miss. (Humphrey Coliseum)



Kentucky 55 • 12-14 (4-8 SEC) Total 3-Ptr

			Total	3-Ptr		Reb	ound	s .							
22	Player		FG-FGA	FG-FGA	FT-FTA	Off	Def T	ot	PF	TP	Α	TO	Blk	Stl	Min
03	McKinney, KeKe	f	1-3	1-3	0-0	1	4	5	3	3	1	3	0	0	29
45	Rice, Alyssa	c	0-0	0-0	0-2	0	2	2	0	0	0	0	0	0	10
04	Morris, Maci	g	7-15	2-5	5-5	1	3	4	5	21	2	4	0	0	31
22	Cann, Makenzie	g	1-2	1-2	0-0	0	1	1	1	3	0	1	0	0	22
24	Murray, Taylor	g	2-9	1-2	2-2	1	2	3	5	7	2	5	1	2	29
12	Paschal, Amanda		2-5	0-0	3-3	1	1	2	1	7	1	2	0	0	24
14	Wyatt, Tatyana		1-5	0-2	1-2	4	3	7	3	3	0	0	0	0	16
20	Harrison, Dorie		4-12	0-0	0-0	2	7	9	2	8	0	2	2	0	28
32	Roper, Jaida		1-1	1-1	0-0	1	1	2	2	3	2	1	0	0	11
	Team					3	1	4				1			
	Totals		19-52	6-15	11-14	14	25	39	22	55	8	19	3	2	200
1	st - FG %: 2-7 28.6% 3FG %: 0-1 0.0% FT %: 4-6 66.7%	2nd: 6-17 2-4 0-0	35.3% 50.0% 0.0%	3rd: 7-16 4-7 3-3	43.8% 57.1% 100.0%	4th:	4-12 0-3 4-5	0	1.3% 1.0% 1.0%	Game	6- 11-	15	36.5% 40.0% 78.6%		Deadball ebounds 1,1

Mississippi State 74 • 26-0 (12-0 SEC) Total 3-Ptr

## Player FG-FGA FG-FGA FT-FTA Off Def Tot PF TP A TO BIK Sti N																	
	22	5 Teaira McCowan			FG-FGA	FG-FGA	FT-FTA	Off	Def	Tot	PF	TP	Α	TO	Blk	Stl	Min
ľ	15	Teaira McCowan		с	7-11	0-0	7-10	10	6	16	3	21	0	3	3	2	34
	01	Blair Schaefer		9	2-7	2-7	0-0	0	2	2	1	6	2	0	0	1	40
	02	Morgan William		9	2-4	1-1	1-2	0	2	2	4	6	8	0	1	1	27
	11	Roshunda Johnson		9	6-12	5-8	0-0	0	0	0	2	17	2	1	0	1	33
	35	Victoria Vivians		9	8-21	1-5	6-6	2	5	7	1	23	2	2	0	2	40
	10				0-2	0-0	1-2	0	2	2	1	1	2	1	1	1	13
	24	Jordan Danberry			0-2	0-0	0-0	0	1	1	3	0	1	0	1	0	7
	25	Zion Campbell			0-2	0-0	0-0	0	1	1	1	0	1	0	0	0	6
		Team						0	2	2							
		Totals			25-61	9-21	15-20	12	21	33	16	74	18	7	6	8	200
	1st - FG %: 6-16 37.5% 2nd: 5-15			33.3%	3rd: 7-15	46.7%	4th	7-1		6.7%	Game	e: 25-		41.0%		Deadball	
	3FG %: 3-10 30.0%					0.0%		9-1 15-		42.9% 75.0%	Rebounds 3						

Officials: Sue Blauch, Brian Garland, Gina Cross Technical fouls: Kentucky-None. Mississippi State-None.

Score by periods	1st	2nd	3rd	4th	Total		In	Off	2nd	Fast	
Kentucky	8	14	21	12	55	Points	Paint	T/0	Chance	Break	Benc
Mississippi State	22	18	16	18	74	UK MS	16 30	23	13 15	2	21

Last FG - UK 4th-01:25, MS 4th-00:15. Largest lead - UK None, MS by 19 4th-01:41. UK led for 00:00. MS led for 38:44. Game was tied for 01:02.

Score tied - 1 time. Lead changed - 0 times

Notables: Kentucky's 55 points were the most allowed by a Mississippi State opponent in their last seven games ... The Wildcats outrebounded the Bulldogs 39-33 in the contest ... UK's bench outscored Mississippi State's, 21-1 ... Junior guard Maci Morris led UK in scoring for the 15th time this season with 21 points, which moved her to 27th on Kentucky's all-time scoring list with 1,074 career points.

KENTUCKY 78, #15 MISSOURI 83 - FINAL

Feb. 8, 2018 • Columbia, Mo. (Mizzou Arena)



Kentucky vs No. 15 Mizzou 02/08/18 8 p.m. at Mizzou Arena

Kentucky 78 • 12-13 (4-7)

			Total	3-Ptr		Reb	oun	ds								
22	Player		FG-FGA	FG-FGA	FT-FTA	Off I	Def	Tot	PF	TP	Α	TO	Blk	Stl	Min	
03	McKinney, KeKe	*	3-6	0-1	1-1	1	2	3	5	7	0	1	0	1	27	
04	Morris, Maci	*	9-17	3-5	1-2	1	1	2	4	22	0	2	0	1	32	
22	Cann, Makenzie	*	2-4	2-3	0-0	0	2	2	3	6	2	0	0	0	23	
24	Murray, Taylor	*	8-16	1-2	6-9	2	4	6	3	23	4	1	0	3	39	
45	Rice, Alyssa	*	0-2	0-0	0-0	1	0	1	2	0	0	2	2	1	17	
12	Paschal, Amanda		1-3	0-1	0-0	0	0	0	0	2	0	0	0	1	13	
14	Wyatt, Tatyana		1-3	1-3	3-3	1	0	1	4	6	0	0	0	1	18	
20	Harrison, Dorie		6-7	0-0	0-0	2	2	4	3	12	0	1	0	0	23	
32	Roper, Jaida		0-2	0-1	0-0	0	0	0	0	0	0	0	0	0	8	
	Team					3	0	3	1							
	Totals		30-60	7-16	11-15	11	11	22	25	78	6	7	2	8	200	
1st	- FG %: 6-15 40.0% 3FG %: 2-5 40.0%	2nd: 7-14	50.0%	3rd: 6-14	42.9%	4th:	11-1		4.7%	Game:	30-		50.0%		Deadball	
	3FG %: 2-5 40.0% FT %: 1-1 100.0%	1-3 2-4	33.3% 50.0%	2-2	100.0%		6-8		5.0%		11-		43.8% 73.3%		lebounds 3	

No. 15 Mizzou 83 • 19-5 (7-4)

140	Total 3-Ptr Rebounds														
			Total	3-Ptr		Reb	oun	ds							
22	Player		FG-FGA	FG-FGA	FT-FTA	Off	Def	Tot	PF	TP	Α	TO	Blk	Stl	Min
03	CUNNINGHAM, Sophie	*	8-10	5-7	8-10	0	1	1	3	29	5	2	0	0	37
05	ALDRIDGE, Lauren	*	1-5	1-5	3-4	0	2	2	5	6	1	2	0	0	31
21	PORTER, Cierra	*	5-10	0-2	6-6	3	8	11	2	16	5	2	2	1	35
22	FRERICKS, Jordan	*	6-10	0-0	3-4	6	3	9	3	15	3	4	1	0	34
23	SMITH, Amber		5-9	3-6	0-0	0	4	4	1	13	2	3	0	1	33
02			0-0	0-0	0-0	0	0	0	0	0	0	0	0	0	3
13	SCHUCHTS, Hannah		0-0	0-0	0-0	0	0	0	0	0	0	0	0	0	2
20	MICHAEL, Kayla		1-1	1-1	1-2	1	0	1	1	4	0	2	1	0	9
24	CHAVIS, Jordan		0-1	0-0	0-0	0	2	2	2	0	1	0	0	1	14
34	TAHANE, Emmanuelle		0-1	0-0	0-0	0	0	0	0	0	0	0	0	0	2
	Team					1	0	1				1			
	Totals		26-47	10-21	21-26	11	20	31	17	83	17	16	4	3	200
15	:- FG %: 11-14 78.6% 2nd: 5	-11	45.5%	3rd: 6-13	46.2%	4th:	4-9	4	1.4%	Game	e: 26-	47	55.3%		Deadball
		4-7	57.1%	3-7	42.9%		1-3		3.3%		10-		47.6%	R	ebounds
	FT %: 2-2 100.0%	1-2	50.0%	3-4	75.0%		15-1	8 8	3.3%		21-	26	80.8%		4

Officials: Amy Bonner, Luis Gonzalez, Ed Sidlasky Technical fouls: Kentucky-TEAM. No. 15 Mizzou-None. Attendance: 3430

Score by periods	1st	2nd	3rd	4th	Total
Kentucky	15	17	14	32	78
No. 15 Mizzou	26	15	18	24	83

Notables: Outscored Missouri 32-24 in the final stanza to mount a fourth-quarter comeback for the second consecutive game, coming within three points in the final seconds \dots Kentucky's 32 points in the fourth quarter marked its highest scoring production in a single quarter in confer-ence play this season ... UK claimed most of the specialty stats, outscoring Missouri 26-20 in the paint, 19-13 off turnovers, 6-0 off fast break points and 20-4 in bench points.



Kentucky Women's Basketball Kentucky Combined Team Statistics (as of Feb 11, 2018) All games



RECORD:	OVERALL	HOME	AWAY	NEUTRAL
ALL GAMES	12-14	8-6	4-8	0-0
CONFERENCE	4-8	2-4	2-4	0-0
NON-CONFERENCE	8-6	6-2	2-4	0-0

					Total		3-Poir	nt	F-Thro	W		Rebou	ınds									
##	Player	gp-gs	min	avg	fg-fga	fg%	3fg-fga	3fg%	ft-fta	ft%	off	def	tot	avg	pf	dq	а	to	blk	stl	pts	avg
04	Morris, Maci	25-25	726	29.0	148-316	.468	57-122	.467	49-59	.831	15	77	92	3.7	59	2	43	52	13	25	402	16.1
24	Murray, Taylor	26-26	868	33.4	109-250	.436	18-51	.353	78-94	.830	35	78	113	4.3	54	1	106	48	3	61	314	12.1
14	Wyatt, Tatyana	18-4	301	16.7	46-109	.422	10-31	.323	23-32	.719	30	39	69	3.8	42	1	6	19	7	7	125	6.9
45	Rice, Alyssa	26-26	571	22.0	72-149	.483	0-0	.000	32-56	.571	64	97	161	6.2	71	2	21	34	24	10	176	6.8
22	Cann, Makenzie	26-26	705	27.1	59-164	.360	39-112	.348	17-19	.895	19	69	88	3.4	29	1	47	26	3	20	174	6.7
20	Harrison, Dorie	26-8	428	16.5	67-180	.372	0-0	.000	32-52	.615	41	67	108	4.2	55	1	14	40	19	11	166	6.4
32	Roper, Jaida	24-2	485	20.2	47-122	.385	14-36	.389	33-50	.660	10	41	51	2.1	42	1	55	40	6	16	141	5.9
03	McKinney, KeKe	26-13	511	19.7	46-121	.380	12-44	.273	13-18	.722	37	55	92	3.5	53	2	17	41	13	18	117	4.5
12	Paschal, Amanda	24-0	355	14.8	39-91	.429	4-19	.211	16-28	.571	21	23	44	1.8	15	0	28	15	0	8	98	4.1
23	Roach, Kameron	13-0	106	8.2	10-26	.385	0-4	.000	4-4	1.000	1	6	7	0.5	12	0	4	15	1	3	24	1.8
02	Poffenberger, Paige	13-0	70	5.4	3-11	.273	0-3	.000	7-9	.778	0	4	4	0.3	10	0	1	3	0	4	13	1.0
15	Hardin, Jessica	11-0	53	4.8	3-13	.231	3-11	.273	1-2	.500	0	4	4	0.4	4	0	3	3	0	2	10	0.9
00	Halsel, LaShae	9-0	21	2.3	3-3	1.000	0-0	.000	0-0	.000	0	3	3	0.3	0	0	2	2	0	0	6	0.7
	Team										66	34	100		2			8				
	Total	26	5200		652-1555	.419	157-433	.363	305-423	.721	339	597	936	36.0	448	11	347	346	89	185	1766	67.9
	Opponents	26	5200		587-1453	.404	159-479	.332	330-447	.738	300	592	892	34.3	444	-	369	399	110	144	1663	64.0

TEAM STATISTICS	UK	OPP
SCORING	1766	1663
Points per game	67.9	64.0
Scoring margin	+4.0	-
FIELD GOALS-ATT	652-1555	587-1453
Field goal pct	.419	.404
3 POINT FG-ATT	157-433	159-479
3-point FG pct	.363	.332
3-pt FG made per game	6.0	6.1
FREE THROWS-ATT	305-423	330-447
Free throw pct	.721	.738
F-Throws made per game	11.7	12.7
REBOUNDS	936	892
Rebounds per game	36.0	34.3
Rebounding margin	+1.7	-
ASSISTS	347	369
Assists per game	13.3	14.2
TURNOVERS	346	399
Turnovers per game	13.3	15.3
Turnover margin	+2.0	-
Assist/turnover ratio	1.0	0.9
STEALS	185	144
Steals per game	7.1	5.5
BLOCKS	89	110
Blocks per game	3.4	4.2
ATTENDANČE	71664	40214
Home games-Avg/Game	14-5119	12-3351
Neutral site-Avg/Game	-	0-0

Score by Periods	1st	2nd	3rd	4th	Totals
Kentucky	422	417	445	482	1766
Opponents	416	385	451	411	1663

	Date	Opponent		Score	Att.
	11/10/17	SACRAMENTO STATE	W	101-70	4313
	11/12/17	GARDNER-WEBB	W	72-34	4256
	11/16/17	at Montana	W	71-54	2808
	11/19/17	at Washington State	W	73-68	991
	11/22/17	MOREHEAD STATE	W	86-53	4710
	11/26/17	MARSHALL	W	69-39	4276
	11/30/17	at Baylor	L	63-90	5356
	12/03/17	TENNESSEE TECH	W	82-54	4561
	12/05/17	EVANSVILLE	W	100-62	4071
	12/08/17	at FGCU	L	64-70	4333
	12/10/17	at Miami	L	54-65	868
	12/17/17	LOUISVILLE	L	63-87	5871
	12/21/17	CALIFORNIA	L	52-62	4753
	12/28/17	at Middle Tennessee	L	57-62	4209
*	12/31/17	TENNESSEE	L	49-63	8921
*	01/04/18	at Texas A&M	L	70-74	3662
*	01/07/18	GEORGIA	L	42-56	5782
*	01/11/18	at Florida	W	56-53	1509
*	01/15/18	at Vanderbilt	L	55-70	2215
*	01/21/18	SOUTH CAROLINA	L	64-81	6521
*	01/25/18	ALABAMA	W	79-54	4957
*	01/29/18	at ARKANSAS	W	76-65	1313
*	02/01/18	AUBURN	W	65-48	4151
*	02/04/18	LSU	L	70-72	4521
*	02/08/18	at Mizzou	L	78-83	3430
*	02/11/18	at Mississippi State	L	55-74	9520

^{* -} SEC game



Kentucky Women's Basketball Kentucky Combined Team Statistics (as of Feb 11, 2018) SEC games only



RECORD:	OVERALL	HOME	AWAY	NEUTRAL
ALL GAMES	4-8	2-4	2-4	0-0
CONFERENCE	4-8	2-4	2-4	0-0
NON-CONFERENCE	0-0	0-0	0-0	0-0

					Total		3-Poir	nt	F-Thro	W		Rebou	ınds									
##	Player	gp-gs	min	avg	fg-fga	fg%	3fg-fga	3fg%	ft-fta	ft%	off	def	tot	avg	pf	dq	а	to	blk	stl	pts	avg
04	Morris, Maci	11-11	314	28.5	65-140	.464	23-53	.434	25-29	.862	4	21	25	2.3	25	1	18	26	2	11	178	16.2
24	Murray, Taylor	12-12	429	35.8	59-132	.447	9-23	.391	35-44	.795	12	26	38	3.2	25	1	54	27	2	34	162	13.5
20	Harrison, Dorie	12-2	251	20.9	42-98	.429	0-0	.000	20-25	.800	18	37	55	4.6	28	0	4	22	10	9	104	8.7
03	McKinney, KeKe	12-8	310	25.8	30-70	.429	6-24	.250	7-8	.875	22	34	56	4.7	30	2	12	25	7	11	73	6.1
22	Cann, Makenzie	12-12	316	26.3	20-71	.282	17-52	.327	8-9	.889	2	28	30	2.5	9	0	17	11	0	11	65	5.4
12	Paschal, Amanda	11-0	186	16.9	21-46	.457	3-11	.273	6-11	.545	9	7	16	1.5	6	0	12	10	0	7	51	4.6
45	Rice, Alyssa	12-12	233	19.4	21-43	.488	0-0	.000	8-17	.471	23	30	53	4.4	32	0	6	15	6	4	50	4.2
14	Wyatt, Tatyana	9-2	134	14.9	11-39	.282	1-9	.111	8-11	.727	7	23	30	3.3	18	1	1	4	1	3	31	3.4
32	Roper, Jaida	11-1	175	15.9	10-38	.263	4-11	.364	10-12	.833	2	18	20	1.8	17	1	17	13	0	6	34	3.1
02	Poffenberger, Paige	7-0	37	5.3	1-3	.333	0-1	.000	7-8	.875	0	3	3	0.4	6	0	0	3	0	3	9	1.3
23	Roach, Kameron	3-0	8	2.7	1-2	.500	0-1	.000	0-0	.000	0	0	0	0.0	1	0	0	3	0	0	2	0.7
00	Halsel, LaShae	3-0	5	1.7	0-0	.000	0-0	.000	0-0	.000	0	0	0	0.0	0	0	0	0	0	0	0	0.0
15	Hardin, Jessica	2-0	2	1.0	0-0	.000	0-0	.000	0-0	.000	0	0	0	0.0	0	0	0	1	0	0	0	0.0
	Team										30	12	42		2			6				
	Total	12	2400		281-682	.412	63-185	.341	134-174	.770	129	239	368	30.7	199	6	141	166	28	99	759	63.2
	Opponents	12	2400		278-657	.423	80-233	.343	157-199	.789	151	278	429	35.8	196	-	190	194	57	67	793	66.1

TEAM STATISTICS	UK	OPP
SCORING	759	793
Points per game	63.2	66.1
Scoring margin	-2.8	-
FIELD GOALS-ATT	281-682	278-657
Field goal pct	.412	.423
3 POINT FG-ATT	63-185	80-233
3-point FG pct	.341	.343
3-pt FG made per game	5.3	6.7
FREE THROWS-ATT	134-174	157-199
Free throw pct	.770	.789
F-Throws made per game	11.2	13.1
REBOUNDS	368	429
Rebounds per game	30.7	35.8
Rebounding margin	-5.1	-
ASSISTS	141	190
Assists per game	11.8	15.8
TURNOVERS	166	194
Turnovers per game	13.8	16.2
Turnover margin	+2.3	-
Assist/turnover ratio	0.8	1.0
STEALS	99	67
Steals per game	8.3	5.6
BLOCKS	28	57
Blocks per game	2.3	4.8
ATTENDANČE	34853	21649
Home games-Avg/Game	6-5809	6-3608
Neutral site-Avg/Game	-	0-0

Score by Periods	1st	2nd	3rd	4th	Totals
Kentucky	144	182	203	230	759
Opponents	202	179	209	203	793

	Б	0 1			
_	Date	Opponent		Score	Att.
*	12/31/17	TENNESSEE	L	49-63	8921
*	01/04/18	at Texas A&M	L	70-74	3662
*	01/07/18	GEORGIA	L	42-56	5782
*	01/11/18	at Florida	W	56-53	1509
*	01/15/18	at Vanderbilt	L	55-70	2215
*	01/21/18	SOUTH CAROLINA	L	64-81	6521
*	01/25/18	ALABAMA	W	79-54	4957
*	01/29/18	at ARKANSAS	W	76-65	1313
*	02/01/18	AUBURN	W	65-48	4151
*	02/04/18	LSU	L	70-72	4521
*	02/08/18	at Mizzou	L	78-83	3430
*	02/11/18	at Mississippi State	L	55-74	9520

^{* -} SEC game



Kentucky Women's Basketball Kentucky Combined Team Statistics (as of Feb 04, 2018) Home games



RECORD:	OVERALL	HOME	AWAY	NEUTRAL
ALL GAMES	8-6	8-6	0-0	0-0
CONFERENCE	2-4	2-4	0-0	0-0
NON-CONFERENCE	6-2	6-2	0-0	0-0

					Total		3-Poir	nt	F-Thro	W		Rebou	nds									
##	Player	gp-gs	min	avg	fg-fga	fg%	3fg-fga	3fg%	ft-fta	ft%	off	def	tot	avg	pf	dq	a	to	blk	stl	pts	avg
04	Morris, Maci	14-14	376	26.9	84-171	.491	35-70	.500	23-26	.885	7	41	48	3.4	29	0	26	25	11	18	226	16.1
24	Murray, Taylor	14-14	448	32.0	55-132	.417	8-29	.276	32-39	.821	14	35	49	3.5	20	0	61	20	1	31	150	10.7
14	Wyatt, Tatyana	9-0	129	14.3	28-49	.571	5-11	.455	12-18	.667	16	18	34	3.8	14	0	4	7	5	4	73	8.1
45	Rice, Alyssa	14-14	300	21.4	41-78	.526	0-0	.000	20-34	.588	34	54	88	6.3	34	0	17	21	13	6	102	7.3
22	Cann, Makenzie	14-14	384	27.4	34-90	.378	22-63	.349	10-10	1.000	12	44	56	4.0	14	0	26	16	2	9	100	7.1
20	Harrison, Dorie	14-5	232	16.6	35-103	.340	0-0	.000	21-36	.583	23	35	58	4.1	29	1	10	22	12	6	91	6.5
32	Roper, Jaida	13-1	284	21.8	27-69	.391	5-18	.278	20-30	.667	4	22	26	2.0	29	1	38	21	5	9	79	6.1
03	McKinney, KeKe	14-8	303	21.6	33-83	.398	8-27	.296	8-13	.615	27	27	54	3.9	25	1	12	26	12	10	82	5.9
12	Paschal, Amanda	12-0	162	13.5	18-35	.514	2-8	.250	11-19	.579	12	13	25	2.1	4	0	16	6	0	2	49	4.1
23	Roach, Kameron	9-0	82	9.1	7-21	.333	0-3	.000	4-4	1.000	1	6	7	8.0	10	0	4	9	1	3	18	2.0
15	Hardin, Jessica	8-0	39	4.9	3-9	.333	3-8	.375	1-2	.500	0	3	3	0.4	3	0	3	3	0	1	10	1.3
02	Poffenberger, Paige	7-0	41	5.9	2-7	.286	0-2	.000	4-4	1.000	0	3	3	0.4	5	0	0	1	0	2	8	1.1
00	Halsel, LaShae	8-0	20	2.5	3-3	1.000	0-0	.000	0-0	.000	0	3	3	0.4	0	0	2	2	0	0	6	8.0
	Team										33	25	58		1			4				
	Total	14	2800		370-850	.435	88-239	.368	166-235	.706	183	329	512	36.6	217	3	219	183	62	101	994	71.0
	Opponents	14	2800		303-778	.389	70-232	.302	159-215	.740	153	307	460	32.9	244	-	191	236	67	73	835	59.6

TEAM STATISTICS	UK	OPP
SCORING	994	835
Points per game	71.0	59.6
Scoring margin	+11.4	-
FIELD ĞOALS-ATT	370-850	303-778
Field goal pct	.435	.389
3 POINT FG-ATT	88-239	70-232
3-point FG pct	.368	.302
3-pt FG made per game	6.3	5.0
FREE THROWS-ATT	166-235	159-215
Free throw pct	.706	.740
F-Throws made per game	11.9	11.4
REBOUNDS	512	460
Rebounds per game	36.6	32.9
Rebounding margin	+3.7	-
ASSISTS	219	191
Assists per game	15.6	13.6
TURNOVERS	183	236
Turnovers per game	13.1	16.9
Turnover margin	+3.8	-
Assist/turnover ratio	1.2	0.8
STEALS	101	73
Steals per game	7.2	5.2
BLOCKS	62	67
Blocks per game	4.4	4.8
ATTENDANCE	71664	0
Home games-Avg/Game	14-5119	0-0
Neutral site-Avg/Game	-	0-0

Score by Periods	1st	2nd	3rd	4th	Totals
Kentucky	245	238	240	271	994
Opponents	222	196	222	195	835

Date	Opponent		Score	Att.
11/10/17	SACRAMENTO STATE	W	101-70	4313
11/12/17	GARDNER-WEBB	W	72-34	4256
11/22/17	MOREHEAD STATE	W	86-53	4710
11/26/17	MARSHALL	W	69-39	4276
12/03/17	TENNESSEE TECH	W	82-54	4561
12/05/17	EVANSVILLE	W	100-62	4071
12/17/17	LOUISVILLE	L	63-87	5871
12/21/17	CALIFORNIA	L	52-62	4753
12/31/17	TENNESSEE	L	49-63	8921
01/07/18	GEORGIA	L	42-56	5782
01/21/18	SOUTH CAROLINA	L	64-81	6521
01/25/18	ALABAMA	W	79-54	4957
02/01/18	AUBURN	W	65-48	4151
02/04/18	LSU	L	70-72	4521

^{* -} SEC game



Kentucky Women's Basketball Kentucky Combined Team Statistics (as of Feb 11, 2018) Away games



RECORD:	OVERALL	HOME	AWAY	NEUTRAL
ALL GAMES	4-8	0-0	4-8	0-0
CONFERENCE	2-4	0-0	2-4	0-0
NON-CONFERENCE	2-4	0-0	2-4	0-0

					Total		3-Poir	nt	F-Thro	W		Rebou	ınds									
##	Player	gp-gs	min	avg	fg-fga	fg%	3fg-fga	3fg%	ft-fta	ft%	off	def	tot	avg	pf	dq	а	to	blk	stl	pts	avg
04	Morris, Maci	11-11	350	31.8	64-145	.441	22-52	.423	26-33	.788	8	36	44	4.0	30	2	17	27	2	7	176	16.0
24	Murray, Taylor	12-12	420	35.0	54-118	.458	10-22	.455	46-55	.836	21	43	64	5.3	34	1	45	28	2	30	164	13.7
20	Harrison, Dorie	12-3	196	16.3	32-77	.416	0-0	.000	11-16	.688	18	32	50	4.2	26	0	4	18	7	5	75	6.3
22	Cann, Makenzie	12-12	321	26.8	25-74	.338	17-49	.347	7-9	.778	7	25	32	2.7	15	1	21	10	1	11	74	6.2
45	Rice, Alyssa	12-12	271	22.6	31-71	.437	0-0	.000	12-22	.545	30	43	73	6.1	37	2	4	13	11	4	74	6.2
14	Wyatt, Tatyana	9-4	172	19.1	18-60	.300	5-20	.250	11-14	.786	14	21	35	3.9	28	1	2	12	2	3	52	5.8
32	Roper, Jaida	11-1	201	18.3	20-53	.377	9-18	.500	13-20	.650	6	19	25	2.3	13	0	17	19	1	7	62	5.6
12	Paschal, Amanda	12-0	193	16.1	21-56	.375	2-11	.182	5-9	.556	9	10	19	1.6	11	0	12	9	0	6	49	4.1
03	McKinney, KeKe	12-5	208	17.3	13-38	.342	4-17	.235	5-5	1.000	10	28	38	3.2	28	1	5	15	1	8	35	2.9
23	Roach, Kameron	4-0	24	6.0	3-5	.600	0-1	.000	0-0	.000	0	0	0	0.0	2	0	0	6	0	0	6	1.5
02	Poffenberger, Paige	6-0	29	4.8	1-4	.250	0-1	.000	3-5	.600	0	1	1	0.2	5	0	1	2	0	2	5	8.0
15	Hardin, Jessica	3-0	14	4.7	0-4	.000	0-3	.000	0-0	.000	0	1	1	0.3	1	0	0	0	0	1	0	0.0
00	Halsel, LaShae	1-0	1	1.0	0-0	.000	0-0	.000	0-0	.000	0	0	0	0.0	0	0	0	0	0	0	0	0.0
	Team										33	9	42		1			4				
	Total	12	2400		282-705	.400	69-194	.356	139-188	.739	156	268	424	35.3	231	8	128	163	27	84	772	64.3
	Opponents	12	2400		284-675	.421	89-247	.360	171-232	.737	147	285	432	36.0	200	-	178	163	43	71	828	69.0

TEAM STATISTICS	UK	OPP
SCORING	772	828
Points per game	64.3	69.0
Scoring margin	-4.7	-
FIELD GOALS-ATT	282-705	284-675
Field goal pct	.400	.421
3 POINT FG-ATT	69-194	89-247
3-point FG pct	.356	.360
3-pt FG made per game	5.8	7.4
FREE THROWS-ATT	139-188	171-232
Free throw pct	.739	.737
F-Throws made per game	11.6	14.3
REBOUNDS	424	432
Rebounds per game	35.3	36.0
Rebounding margin	-0.7	-
ASSISTS	128	178
Assists per game	10.7	14.8
TURNOVERS	163	163
Turnovers per game	13.6	13.6
Turnover margin	+0.0	-
Assist/turnover ratio	8.0	1.1
STEALS	84	71
Steals per game	7.0	5.9
BLOCKS	27	43
Blocks per game	2.3	3.6
ATTENDANCE	0	40214
Home games-Avg/Game	0-0	12-3351
Neutral site-Avg/Game	-	0-0

Score by Periods	1st	2nd	3rd	4th	Totals
Kentucky	177	179	205	211	772
Opponents	194	189	229	216	828

	Date	Opponent		Score	Att.
	11/16/17	at Montana	W	71-54	2808
	11/19/17	at Washington State	W	73-68	991
	11/30/17	at Baylor	L	63-90	5356
	12/08/17	at FGCU	L	64-70	4333
	12/10/17	at Miami	L	54-65	868
	12/28/17	at Middle Tennessee	L	57-62	4209
*	01/04/18	at Texas A&M	L	70-74	3662
*	01/11/18	at Florida	W	56-53	1509
*	01/15/18	at Vanderbilt	L	55-70	2215
*	01/29/18	at ARKANSAS	W	76-65	1313
*	02/08/18	at Mizzou	L	78-83	3430
*	02/11/18	at Mississippi State	L	55-74	9520

^{* -} SEC game



Kentucky Women's Basketball Kentucky Combined Team Statistics (as of Feb 11, 2018) Last 5 Games



RECORD:	OVERALL	HOME	AWAY	NEUTRAL
ALL GAMES	2-3	1-1	1-2	0-0
CONFERENCE	2-3	1-1	1-2	0-0
NON-CONFERENCE	0-0	0-0	0-0	0-0

					Total		3-Point		F-Throw		Rebounds											
##	Player	gp-gs	min	avg	fg-fga	fg%	3fg-fga	3fg%	ft-fta	ft%	off	def	tot	avg	pf	dq	а	to	blk	stl	pts	avg
04	Morris, Maci	5-5	148	29.6	31-68	.456	14-26	.538	13-14	.929	3	9	12	2.4	12	1	7	15	0	2	89	17.8
24	Murray, Taylor	5-5	172	34.4	23-52	.442	5-11	.455	21-26	.808	4	9	13	2.6	13	1	24	13	1	13	72	14.4
20	Harrison, Dorie	5-0	99	19.8	19-41	.463	0-0	.000	9-9	1.000	7	13	20	4.0	14	0	0	8	5	4	47	9.4
03	McKinney, KeKe	5-5	152	30.4	14-28	.500	3-9	.333	4-5	.800	10	20	30	6.0	18	2	9	12	3	5	35	7.0
12	Paschal, Amanda	5-0	113	22.6	14-28	.500	1-6	.167	5-7	.714	5	7	12	2.4	4	0	7	6	0	5	34	6.8
22	Cann, Makenzie	5-5	132	26.4	9-26	.346	6-18	.333	2-3	.667	1	15	16	3.2	5	0	9	5	0	6	26	5.2
45	Rice, Alyssa	5-5	92	18.4	7-14	.500	0-0	.000	6-11	.545	7	10	17	3.4	11	0	1	8	2	4	20	4.0
14	Wyatt, Tatyana	4-0	43	10.8	3-9	.333	1-5	.200	4-5	.800	6	6	12	3.0	9	0	1	0	0	1	11	2.8
32	Roper, Jaida	4-0	40	10.0	2-7	.286	1-2	.500	3-4	.750	1	3	4	1.0	4	0	6	2	0	2	8	2.0
02	Poffenberger, Paige	2-0	3	1.5	1-1	1.000	0-0	.000	0-0	.000	0	0	0	0.0	0	0	0	0	0	0	2	1.0
15	Hardin, Jessica	1-0	1	1.0	0-0	.000	0-0	.000	0-0	.000	0	0	0	0.0	0	0	0	1	0	0	0	0.0
23	Roach, Kameron	1-0	2	2.0	0-0	.000	0-0	.000	0-0	.000	0	0	0	0.0	1	0	0	1	0	0	0	0.0
00	Halsel, LaShae	2-0	3	1.5	0-0	.000	0-0	.000	0-0	.000	0	0	0	0.0	0	0	0	0	0	0	0	0.0
	Team										12	7	19		1			3				
	Total	5	1000		123-274	.449	31-77	.403	67-84	.798	56	99	155	31.0	92	4	64	74	11	42	344	68.8
	Opponents	5	1000		120-277	.433	35-104	.337	67-86	.779	64	95	159	31.8	82	-	80	78	21	31	342	68.4

TEAM STATISTICS	UK	OPP
SCORING	344	342
Points per game	68.8	68.4
Scoring margin	+0.4	-
FIELD GOALS-ATT	123-274	120-277
Field goal pct	.449	.433
3 POINT FG-ATT	31-77	35-104
3-point FG pct	.403	.337
3-pt FG made per game	6.2	7.0
FREE THROWS-ATT	67-84	67-86
Free throw pct	.798	.779
F-Throws made per game	13.4	13.4
REBOUNDS	155	159
Rebounds per game	31.0	31.8
Rebounding margin	-0.8	-
ASSISTS	64	80
Assists per game	12.8	16.0
TURNOVERS	74	78
Turnovers per game	14.8	15.6
Turnover margin	+0.8	-
Assist/turnover ratio	0.9	1.0
STEALS	42	31
Steals per game	8.4	6.2
BLOCKS	11	21
Blocks per game	2.2	4.2
ATTENDANČE	8672	14263
Home games-Avg/Game	2-4336	3-4754
Neutral site-Avg/Game	-	0-0

Score by Periods	1st	2nd	3rd	4th	Totals
Kentucky	60	92	86	106	344
Opponents	90	80	75	97	342

	Date	Opponent		Score	Att.
*	01/29/18	at ARKANSAS	W	76-65	1313
*	02/01/18	AUBURN	W	65-48	4151
*	02/04/18	LSU	L	70-72	4521
*	02/08/18	at Mizzou	L	78-83	3430
*	02/11/18	at Mississippi State	L	55-74	9520

^{* -} SEC game



Kentucky Women's Basketball Kentucky Game-by-Game Highs (as of Feb 11, 2018) All games



Opponent	Date	Score Points	Rebounds	Assists	Steals	Blocked shots
SACRAMENTO STATE	11/10/17	101-70 22-Murray,	Taylor 9-Harrison, Dorie	3-Murray, Taylor Roper, Jaida Harrison, Dorie Roach, Kameron	2-McKinney, KeKe	1-Murray, Taylor Rice, Alyssa Roper, Jaida Harrison, Dorie Roach, Kameron
GARDNER-WEBB	11/12/17	72-34 11-Rice, Al	yssa 10-Morris, Maci	4-Morris, Maci	1-Cann, Makenzie Murray, Taylor Morris, Maci	3-Morris, Maci
at Montana	11/16/17	71-54 18-Murray,	Taylor 12-Murray, Taylor	3-Murray, Taylor Roper, Jaida	3-Murray, Taylor	1-Morris, Maci Rice, Alyssa
at Washington State	11/19/17	73-68 20-Morris, I	Maci 10-Cann, Makenzie	8-Murray, Taylor	4-Murray, Taylor	1-Rice, Alyssa Roper, Jaida
MOREHEAD STATE MARSHALL	11/22/17 11/26/17	86-53 19-Morris, I 69-39 19-Rice, Al		6-Murray, Taylor 5-Roper, Jaida	3-Morris, Maci 2-Morris, Maci	3-McKinney, KeKe 2-Rice, Alyssa Roper, Jaida
at Baylor	11/30/17	63-90 22-Morris, I	Maci 7-Harrison, Dorie	5-Murray, Taylor	1-Roper, Jaida Murray, Taylor	1-Harrison, Dorie Rice, Alyssa Cann, Makenzie
TENNESSEE TECH	12/03/17	82-54 16-Morris, I	Maci 7-Harrison, Dorie	6-Roper, Jaida	3-Murray, Taylor	3-Wyatt, Tatyana Morris, Maci
EVANSVILLE	12/05/17	100-62 20-Wyatt, T Morris, M	•	6-Roper, Jaida Cann, Makenzie	1-Wyatt, Tatyana Murray, Taylor Roach, Kameron Rice, Alyssa Roper, Jaida	5-Harrison, Dorie
at FGCU	12/08/17	64-70 19-Murray,	Taylor 10-Cann, Makenzie	2-Roper, Jaida Morris, Maci Cann, Makenzie	2-Cann, Makenzie Roper, Jaida Murray, Taylor	1-Wyatt, Tatyana Rice, Alyssa
at Miami	12/10/17	54-65 18-Morris, I	Maci 12-Rice, Alyssa	2-Cann, Makenzie Murray, Taylor	2-Morris, Maci	1-Morris, Maci Rice, Alyssa
LOUISVILLE	12/17/17	63-87 16-Morris, I	Maci 7-Murray, Taylor	7-Murray, Taylor	5-Murray, Taylor	1-Rice, Alyssa Morris, Maci
CALIFORNIA	12/21/17	52-62 21-Morris, I	Maci 10-Rice, Alyssa	3-Murray, Taylor	2-Rice, Alyssa Murray, Taylor Roper, Jaida	1-Rice, Alyssa
at Middle Tennessee	12/28/17	57-62 13-Morris, I	Maci 8-Rice, Alyssa	3-Cann, Makenzie Morris, Maci	2-Murray, Taylor Morris, Maci	4-Rice, Alyssa
TENNESSEE	12/31/17	49-63 18-Morris, I	Maci 8-Rice, Alyssa	3-Murray, Taylor	4-Murray, Taylor	1-McKinney, KeKe Harrison, Dorie
at Texas A&M GEORGIA	01/04/18 01/07/18	70-74 22-Morris, I 42-56 10-Cann, N		6-Murray, Taylor 4-Murray, Taylor	2-McKinney, KeKe 2-Murray, Taylor Morris, Maci	None 2-Rice, Alyssa
at Florida	01/11/18	56-53 19-Murray,	Taylor 6-Wyatt, Tatyana Morris, Maci Roper, Jaida Murray, Taylor	2-Murray, Taylor Harrison, Dorie Morris, Maci	3-Murray, Taylor	1-Murray, Taylor
at Vanderbilt	01/15/18	55-70 23-Murray,	Taylor 6-McKinney, KeKe Rice, Alyssa	3-Murray, Taylor	7-Murray, Taylor	2-Harrison, Dorie
SOUTH CAROLINA	01/21/18	64-81 19-Morris, I	-	4-Morris, Maci	2-Morris, Maci	2-McKinney, KeKe
ALABAMA	01/25/18	79-54 20-Murray,	•	10-Murray, Taylor	3-Murray, Taylor	2-Rice, Alyssa



Kentucky Women's Basketball Kentucky Game-by-Game Highs (as of Feb 11, 2018) All games



Opponent	Date	Score	Points	Rebounds	Assists	Steals	Blocked shots
at ARKANSAS	01/29/18	76-65	16-Harrison, Dorie	12-McKinney, KeKe	7-Murray, Taylor	2-Murray, Taylor McKinney, KeKe Paschal, Amanda Cann, Makenzie Harrison, Dorie	1-McKinney, KeKe Harrison, Dorie
AUBURN	02/01/18	65-48	18-Morris, Maci	9-Rice, Alyssa	5-Murray, Taylor	5-Murray, Taylor	1-Harrison, Dorie McKinney, KeKe
LSU	02/04/18	70-72	17-Morris, Maci	4-Paschal, Amanda	6-Murray, Taylor	2-Cann, Makenzie	1-Harrison, Dorie McKinney, KeKe
at Mizzou	02/08/18	78-83	23-Murray, Taylor	6-Murray, Taylor	4-Murray, Taylor	3-Murray, Taylor	2-Rice, Alyssa
at Mississippi State	02/11/18	55-74	21-Morris, Maci	9-Harrison, Dorie	2-Roper, Jaida Morris, Maci Murray, Taylor	2-Murray, Taylor	2-Harrison, Dorie



Kentucky Women's Basketball Kentucky Team Game-by-Game (as of Feb 11, 2018) All games



TEAM STATISTICS

				Total	-	3-Pointers		Free throws		Rebounds		nds	s							
Opponent	Date	Score		fg-fga	pct	3fg-fga	pct	ft-fta	pct	off	def	tot	avg	pf	а	t/o	blk	stl	pts	avg
SACRAMENTO STATE	11/10/17	101-70	W	35-70	.500	9-20	.450	22-28	.786	14	28	42	42.0	16	18	11	5	6	101	101.0
GARDNER-WEBB	11/12/17	72-34	W	31-73	.425	4-18	.222	6-8	.750	17	36	53	47.5	14	14	7	6	3	72	86.5
at Montana	11/16/17	71-54	W	25-58	.431	8-26	.308	13-15	.867	12	29	41	45.3	23	14	11	2	7	71	81.3
at Washington State	11/19/17	73-68	W	27-65	.415	7-22	.318	12-15	.800	21	27	48	46.0	12	17	17	2	8	73	79.2
MOREHEAD STATE	11/22/17	86-53	W	31-55	.564	10-17	.588	14-22	.636	10	30	40	44.8	22	25	14	6	8	86	80.6
MARSHALL	11/26/17	69-39	W	26-63	.413	7-15	.467	10-16	.625	20	27	47	45.2	9	17	11	5	6	69	78.7
at Baylor	11/30/17	63-90	L	19-59	.322	11-19	.579	14-26	.538	17	19	36	43.9	15	11	15	3	2	63	76.4
TENNESSEE TECH	12/03/17	82-54	W	32-66	.485	6-17	.353	12-18	.667	18	28	46	44.1	20	22	14	9	7	82	77.1
EVANSVILLE	12/05/17	100-62	W	40-70	.571	8-17	.471	12-24	.500	17	21	38	43.4	15	23	6	10	5	100	79.7
at FGCU	12/08/17	64-70	L	26-66	.394	2-9	.222	10-14	.714	16	26	42	43.3	22	8	16	2	8	64	78.1
at Miami	12/10/17	54-65	L	20-63	.317	5-19	.263	9-12	.750	13	28	41	43.1	25	6	15	2	5	54	75.9
LOUISVILLE	12/17/17	63-87	L	22-49	.449	6-12	.500	13-20	.650	5	20	25	41.6	17	12	16	2	5	63	74.8
CALIFORNIA	12/21/17	52-62	L	18-68	.265	7-20	.350	9-12	.750	25	18	43	41.7	15	7	12	1	9	52	73.1
at Middle Tennessee	12/28/17	57-62	L	19-48	.396	4-17	.235	15-19	.789	5	21	26	40.6	24	12	15	6	7	57	71.9
TENNESSEE	12/31/17	49-63	L	20-66	.303	5-25	.200	4-6	.667	9	22	31	39.9	13	9	12	2	10	49	70.4
at Texas A&M	01/04/18	70-74	L	27-61	.443	7-18	.389	9-10	.900	11	16	27	39.1	19	15	9	0	3	70	70.4
GEORGIA	01/07/18	42-56	L	11-54	.204	3-14	.214	17-23	.739	11	26	37	39.0	22	6	18	5	8	42	68.7
at Florida	01/11/18	56-53	W	23-55	.418	6-12	.500	4-7	.571	10	26	36	38.8	8	10	12	1	6	56	68.0
at Vanderbilt	01/15/18	55-70	L	20-59	.339	1-10	.100	14-19	.737	13	18	31	38.4	19	7	14	2	16	55	67.3
SOUTH CAROLINA	01/21/18	64-81	L	24-62	.387	5-17	.294	11-15	.733	15	12	27	37.8	15	11	16	3	6	64	67.2
ALABAMA	01/25/18	79-54	W	33-51	.647	5-12	.417	8-10	.800	4	20	24	37.2	11	19	11	4	8	79	67.7
at ARKANSAS	01/29/18	76-65	W	27-59	.458	5-11	.455	17-22	.773	13	22	35	37.1	17	14	13	2	12	76	68.1
AUBURN	02/01/18	65-48	W	20-51	.392	6-17	.353	19-22	.864	13	23	36	37.0	11	16	20	2	16	65	68.0
LSU	02/04/18	70-72	L	27-52	.519	7-18	.389	9-11	.818	5	18	23	36.5	17	20	15	2	4	70	68.0
at Mizzou	02/08/18	78-83	L	30-60	.500	7-16	.438	11-15	.733	11	11	22	35.9	25	6	7	2	8	78	68.4
at Mississippi State	02/11/18	55-74	L	19-52	.365	6-15	.400	11-14	.786	14	25	39	36.0	22	8	19	3	2	55	67.9
Kentucky		1766		652-1555	.419	157-433	.363	305-423	.721	339	597	936	36.0	448	347	346	89	185	1766	67.9
Opponents		1663		587-1453	.404	159-479	.332	330-447	.738	300	592	892	34.3	444	369	399	110	144	1663	64.0

Games played: 26 Points/game: 67.9 FG Pct: 41.9 3FG Pct: 36.3 FT Pct: 72.1 Rebounds/game: 36.0 Assists/game: 13.3 Turnovers/game: 13.3 Assist/turnover ratio: 1.0 Steals/game: 7.1

Blocks/game: 3.4



Kentucky Women's Basketball Kentucky Opponent Game-by-Game (as of Feb 11, 2018) All games



OPPONENT STATISTICS

				Total		3-Pointers		Free throws		Rebounds		nds								
Opponent	Date	Score		fg-fga	pct	3fg-fga	pct	ft-fta	pct	off	def	tot	avg	pf	а	t/o	blk	stl	pts	avg
SACRAMENTO STATE	11/10/17	101-70	W	26-72	.361	5-25	.200	13-18	.722	17	25	42	42.0	25	15	16	4	8	70	70.0
GARDNER-WEBB	11/12/17	72-34	W	14-55	.255	3-15	.200	3-8	.375	5	23	28	35.0	13	7	16	5	2	34	52.0
at Montana	11/16/17	71-54	W	16-56	.286	4-19	.211	18-25	.720	14	22	36	35.3	13	12	10	3	4	54	52.7
at Washington State	11/19/17	73-68	W	29-70	.414	5-19	.263	5-5	1.000	13	19	32	34.5	17	12	12	3	8	68	56.5
MOREHEAD STATE	11/22/17	86-53	W	18-66	.273	3-17	.176	14-21	.667	19	18	37	35.0	17	7	15	6	5	53	55.8
MARSHALL	11/26/17	69-39	W	14-47	.298	3-10	.300	8-9	.889	5	17	22	32.8	15	6	16	1	4	39	53.0
at Baylor	11/30/17	63-90	L	35-65	.538	9-17	.529	11-16	.688	13	29	42	34.1	20	21	13	8	6	90	58.3
TENNESSEE TECH	12/03/17	82-54	W	17-51	.333	3-13	.231	17-20	.850	6	17	23	32.8	19	12	16	3	2	54	57.8
EVANSVILLE	12/05/17	100-62	W	22-47	.468	8-19	.421	10-11	.909	4	19	23	31.7	22	14	20	1	3	62	58.2
at FGCU	12/08/17	64-70	L	23-50	.460	9-23	.391	15-27	.556	8	26	34	31.9	15	12	16	2	7	70	59.4
at Miami	12/10/17	54-65	L	24-60	.400	2-15	.133	15-28	.536	14	29	43	32.9	17	15	12	6	9	65	59.9
LOUISVILLE	12/17/17	63-87	L	33-68	.485	10-23	.435	11-16	.688	15	21	36	33.2	24	22	11	3	4	87	62.2
CALIFORNIA	12/21/17	52-62	L	21-44	.477	8-14	.571	12-18	.667	8	23	31	33.0	12	15	17	6	6	62	62.2
at Middle Tennessee	12/28/17	57-62	L	17-45	.378	7-17	.412	21-26	.808	8	26	34	33.1	19	9	15	2	9	62	62.1
TENNESSEE	12/31/17	49-63	L	23-57	.404	5-17	.294	12-15	.800	14	36	50	34.2	15	18	21	7	5	63	62.2
at Texas A&M	01/04/18	70-74	L	24-51	.471	8-15	.533	18-22	.818	12	22	34	34.2	16	15	12	2	4	74	62.9
GEORGIA	01/07/18	42-56	L	15-54	.278	4-15	.267	22-26	.846	13	33	46	34.9	22	9	18	13	9	56	62.5
at Florida	01/11/18	56-53	W	20-61	.328	10-36	.278	3-4	.750	16	22	38	35.1	10	15	13	3	5	53	62.0
at Vanderbilt	01/15/18	55-70	L	24-53	.453	7-16	.438	15-16	.938	12	30	42	35.4	21	17	19	1	5	70	62.4
SOUTH CAROLINA	01/21/18	64-81	L	32-53	.604	6-12	.500	11-18	.611	9	25	34	35.3	17	23	17	8	6	81	63.3
ALABAMA	01/25/18	79-54	W	20-51	.392	5-18	.278	9-12	.750	11	15	26	34.9	13	13	16	2	2	54	62.9
at ARKANSAS	01/29/18	76-65	W	21-56	.375	9-28	.321	14-17	.824	14	19	33	34.8	19	15	18	3	3	65	63.0
AUBURN	02/01/18	65-48	W	20-50	.400	5-19	.263	3-6	.500	9	18	27	34.5	18	13	25	4	7	48	62.3
LSU	02/04/18	70-72	L	28-63	.444	2-15	.133	14-17	.824	18	17	35	34.5	12	17	12	4	10	72	62.8
at Mizzou	02/08/18	78-83	L	26-47	.553	10-21	.476	21-26	.808	11	20	31	34.4	17	17	16	4	3	83	63.6
at Mississippi State	02/11/18	55-74	L	25-61	.410	9-21	.429	15-20	.750	12	21	33	34.3	16	18	7	6	8	74	64.0
Opponents		1663		587-1453	.404	159-479	.332	330-447	.738	300	592	892	34.3	444	369	399	110	144	1663	64.0
Kentucky		1766		652-1555	.419	157-433	.363	305-423	.721	339	597	936	36.0	448	347	346	89	185	1766	67.9

Games played: 26 Points/game: 64.0 FG Pct: 40.4 3FG Pct: 33.2 FT Pct: 73.8 Rebounds/game: 34.3 Assists/game: 14.2 Turnovers/game: 15.3 Assist/turnover ratio: 0.9 Steals/game: 5.5

Blocks/game: 4.2



Kentucky Women's Basketball Kentucky Team Game-by-Game Comparison (as of Feb 11, 2018) All games



Opponent	1st	2nd	Score	Mar	Total FG	FG Pct	3-Pointers	3FG Pct	Free Throws	FT Pct	Rebou	unds	Assist	T/Over	Block	Steal	Fouls
SACRAMENTO STATE	56/42	45/28	101-70	+31	35-70/26-72	.500/.361	9-20/5-25	.450/.200	22-28/13-18	.786/.722	42/42	-	18/15	11/16	5/4	6/8	16/25
GARDNER-WEBB	35/16	37/18	72-34	+38	31-73/14-55	.425/.255	4-18/3-15	.222/.200	6-8/3-8	.750/.375	53/28	+25	14/7	7/16	6/5	3/2	14/13
Montana	27/27	44/27	71-54	+17	25-58/16-56	.431/.286	8-26/4-19	.308/.211	13-15/18-25	.867/.720	41/36	+5	14/12	11/10	2/3	7/4	23/13
Washington State	34/35	39/33	73-68	+5	27-65/29-70	.415/.414	7-22/5-19	.318/.263	12-15/5-5	.800/1000	48/32	+16	17/12	17/12	2/3	8/8	12/17
MOREHEAD STATE	46/27	40/26	86-53	+33	31-55/18-66	.564/.273	10-17/3-17	.588/.176	14-22/14-21	.636/.667	40/37	+3	25/7	14/15	6/6	8/5	22/17
MARSHALL	37/21	32/18	69-39	+30	26-63/14-47	.413/.298	7-15/3-10	.467/.300	10-16/8-9	.625/.889	47/22	+25	17/6	11/16	5/1	6/4	9/15
Baylor	34/50	29/40	63-90	(27)	19-59/35-65	.322/.538	11-19/9-17	.579/.529	14-26/11-16	.538/.688	36/42	(6)	11/21	15/13	3/8	2/6	15/20
TENNESSEE TECH	49/24	33/30	82-54	+28	32-66/17-51	.485/.333	6-17/3-13	.353/.231	12-18/17-20	.667/.850	46/23	+23	22/12	14/16	9/3	7/2	20/19
EVANSVILLE	55/23	45/39	100-62	+38	40-70/22-47	.571/.468	8-17/8-19	.471/.421	12-24/10-11	.500/.909	38/23	+15	23/14	6/20	10/1	5/3	15/22
FGCU	26/35	38/35	64-70	(6)	26-66/23-50	.394/.460	2-9/9-23	.222/.391	10-14/15-27	.714/.556	42/34	+8	8/12	16/16	2/2	8/7	22/15
Miami	30/23	24/42	54-65	(11)	20-63/24-60	.317/.400	5-19/2-15	.263/.133	9-12/15-28	.750/.536	41/43	(2)	6/15	15/12	2/6	5/9	25/17
LOUISVILLE	25/47	38/40	63-87	(24)	22-49/33-68	.449/.485	6-12/10-23	.500/.435	13-20/11-16	.650/.688	25/36	(11)	12/22	16/11	2/3	5/4	17/24
CALIFORNIA	27/30	25/32	52-62	(10)	18-68/21-44	.265/.477	7-20/8-14	.350/.571	9-12/12-18	.750/.667	43/31	+12	7/15	12/17	1/6	9/6	15/12
Middle Tennessee	32/20	25/42	57-62	(5)	19-48/17-45	.396/.378	4-17/7-17	.235/.412	15-19/21-26	.789/.808	26/34	(8)	12/9	15/15	6/2	7/9	24/19
TENNESSEE	20/36	29/27	49-63	(14)	20-66/23-57	.303/.404	5-25/5-17	.200/.294	4-6/12-15	.667/.800	31/50	(19)	9/18	12/21	2/7	10/5	13/15
Texas A&M	36/39	34/35	70-74	(4)	27-61/24-51	.443/.471	7-18/8-15	.389/.533	9-10/18-22	.900/.818	27/34	(7)	15/15	9/12	0/2	3/4	19/16
GEORGIA	24/26	18/30	42-56	(14)	11-54/15-54	.204/.278	3-14/4-15	.214/.267	17-23/22-26	.739/.846	37/46	(9)	6/9	18/18	5/13	8/9	22/22
Florida	20/18	36/35	56-53	+3	23-55/20-61	.418/.328	6-12/10-36	.500/.278	4-7/3-4	.571/.750	36/38	(2)	10/15	12/13	1/3	6/5	8/10
Vanderbilt	20/29	35/41	55-70	(15)	20-59/24-53	.339/.453	1-10/7-16	.100/.438	14-19/15-16	.737/.938	31/42	(11)	7/17	14/19	2/1	16/5	19/21
SOUTH CAROLINA	20/34	44/47	64-81	(17)	24-62/32-53	.387/.604	5-17/6-12	.294/.500	11-15/11-18	.733/.611	27/34	(7)	11/23	16/17	3/8	6/6	15/17
ALABAMA	34/29	45/25	79-54	+25	33-51/20-51	.647/.392	5-12/5-18	.417/.278	8-10/9-12	.800/.750	24/26	(2)	19/13	11/16	4/2	8/2	11/13
ARKANSAS	43/26	33/39	76-65	+11	27-59/21-56	.458/.375	5-11/9-28	.455/.321	17-22/14-17	.773/.824	35/33	+2	14/15	13/18	2/3	12/3	17/19
AUBURN	29/25	36/23	65-48	+17	20-51/20-50	.392/.400	6-17/5-19	.353/.263	19-22/3-6	.864/.500	36/27	+9	16/13	20/25	2/4	16/7	11/18
LSU	26/38	44/34	70-72	(2)	27-52/28-63	.519/.444	7-18/2-15	.389/.133	9-11/14-17	.818/.824	23/35	(12)	20/17	15/12	2/4	4/10	17/12
Mizzou	32/41	46/42	78-83	(5)	30-60/26-47	.500/.553	7-16/10-21	.438/.476	11-15/21-26	.733/.808	22/31	(9)	6/17	7/16	2/4	8/3	25/17
Mississippi State	22/40	33/34	55-74	(19)	19-52/25-61	.365/.410	6-15/9-21	.400/.429	11-14/15-20	.786/.750	39/33	+6	8/18	19/7	3/6	2/8	22/16

Note: Game totals are displayed in the format TEAM/OPPONENT for each category