

# 2017-18 SCHEDULE

Noven	mber 2017						
10	SACRAMENTO STA	TE (N1)	SECN+	W, 101-70			
12	GARDNER-WEBB (	N1)	SECN+	W, 72-34			
16	at Montana			W, 71-54			
19	at Washington Sta	te Pac-	12.com	W, 73-68			
22	<b>MOREHEAD STATE</b>	(N1)	SECN+	W, 86-53			
26	MARSHALL		SECN+	W, 69-39			
30	at #9/9 Baylor^	FoxColleg	eSports	L, 63-90			

### December 2017

03	TENNESSEE TECH	SECN+	W, 82-54
05	EVANSVILLE	SECN+	W, 100-62
80	at Florida Gulf Coast	ESPN3	L, 70-64
10	at Miami (Fla.)	ACCN Extra	L, 54-65
17	#3/4 LOUISVILLE S	SEC NETWORK	L, 87-63
21	#24/RV CAL	SEC NETWORK	L, 62-52
28	at Middle Tennessee	2	L, 62-57
31	#7/7 TENNESSEE*!	SEC NETWORK	L, 63-49

### January 2018

04	at #19/19 Texas A&M*	SEC Network	L, 74-70
07	GEORGIA*	SECN+	L, 56-42
11	at Florida*	SECN+	W, 56-53
15	at Vanderbilt*	SEC Network	L, 70-55
21	#10/10 S. CAROLINA	*! ESPNU	L, 81-64
25	ALABAMA*	SECN+	W, 79-54
29	at Arkansas*	SEC Network	W, 76-65

### February 2018

01	AUBURN*	SECN+	W, 65-48
04	LSU*!	SEC NETWORK	L, 72-70
08	at Missouri*	SEC Network	9 p.m.
11	at Mississippi State*	* ESPNU	2 p.m.
15	ARKANSAS*	SECN+	7 P.M.
18	at South Carolina*	SEC Network	3 p.m.
22	at Ole Miss*	SEC Network	8:30 p.m.
25	MISSISSIPPI STATE	*ESPNU/ESPN2	12/4 P.M.

### March 2018

28-4	SEC Tournament (N2)	TBA
16-19	NCAA First & Second Rounds (N3)	TBA
23-26	NCAA Regionals (N4)	TBA

### April 2018

30-1 NCAA Final Four (N5) TBA

All Times Eastern (ET); \* denotes SEC game; ^ denotes Big 12/ SEC Challenge; ! denotes game played at Rupp Arena; N1 -Matthew Mitchell Classic (multi-team event) - Morehead, Ky. (Johnson Arena); Lexington, Ky. (Memorial Coliseum); N2 - SEC Tournament - Nashville, Tenn. (Bridgestone Arena); N3 - NCAA First & Second Rounds - TBD; N4 - NCAA Regionals - Albany, N.Y. (Times Union Center), Kansas City, Mo. (Sprint Center), Lexington, Ky. (Rupp Arena), Spokane, Wash. (Veterans Memorial Arena); N5 – NCAA Final Four – Columbus, Ohio

# #BelieveInBlue

### **TELEVISION - SEC Network**

Play-by-Play Courtney Lyle Color Analyst Tamika Catchings

**RADIO - UK Sports Network** 

Play-by-Play Darren Headrick

ONLINE - ESPN3.com

### LIVE GAME STATS ON YOUR LAPTOP!

kentucky.statbroadcast.com (home games only) Passcode: ukwbb

### **TICKETS**

Tickets are available on ukathletics.com/tickets





SOCIAL MEDIA @KentuckyWBB





# Kentucky Wildcats vs. No. 15/15 Missouri Tigers

Thursday, Feb. 8, 2018 · 9 p.m. ET · SEC Network Columbia, Mo. - Mizzou Arena (15,061)

UK Media Relations • (859) 257-3838 • www.ukathletics.com

Kentucky WBB Contacts: Evan Crane (wesley.crane@uky.edu) and Karlie Kinneer (karlie.kinneer@uky.edu)

### **KENTUCKY**

Record: 12-12 (4-6 SEC) **H**: 8-6 | **A**: 4-6 | **N**: 0-0 Ranking: not ranked NCAA RPI: 106

Last Game: L, 72-70 vs. LSU on Feb. 4

**Overall:** 283-141 (.667) (13th season)

at UK: 253-112 (.693) (11th season)

Coach: Matthew Mitchell (Mississippi St, 1995)

**MISSOURI** Record: 18-5 (6-4 SEC) H: 9-2 | A: 5-2 | N: 4-1 **Ranking: 15/15** NCAA RPI: 16

Last Game: W, 66-64 vs Florida on Feb. 5



Coach: Robin Pingeton (St. Ambrose, 1990) Overall: 476-262 (.644) (23rd season) at MIZ: 141-105 (.573) (8th season)

### **QUICK NOTES**

- Kentucky is in its 44th season of varsity women's basketball with a 795-527 (.601) all-time record.
- The Wildcats have had great success in Memorial Coliseum, sitting at 438-155 (.738) overall in the historic building, including a 148-26 (.850) mark under head coach Matthew Mitchell.
- UK enters Thursday's game having won three of its last four after strong performances against Alabama, Arkansas and Auburn. In its last four games, UK is averaging 72.5 points per game with a +12.8 margin of victory, limiting opponents to just 59.8 points per game. The Cats are hitting 50.2 percent from the field and 39.7 percent from 3 with a +3.0 turnover margin.
- Against Bama, UK shot 64.7% from the field which was the second-best field-goal% in a game in program history. The Wildcats had 28 points off 16 Alabama miscues, earned a 36-20 advantage in points in the paint and had a 25-5 edge in scoring in the fourth quarter. Against Arkansas, UK shot 45.8 percent from the field and scored 25 points off Auburn miscues. The Wildcats had 31 bench points in the game.
- UK's win vs Auburn was its first this season when shooting a lower percentage than its opponent.
- Taylor Murray has been fantastic the past month scoring in double figures each of the last seven games. She was the star for UK against Alabama becoming the only player in school history to record 20 points and 10 assists in a SEC game. Over her last seven games, Murray is averaging 17.3 points per game with 35 assists and 22 steals shooting 55.0% overall and 46.7% from 3.
- Kentucky's young posts have been a huge part of the recent turnaround as Dorie Harrison has scored in double figures in three of her last five games while KeKe McKinney had a career-high 12 points against South Carolina and Alabama before a career-best 12 rebounds vs. Arkansas.











### **KeKe McKinney**

Shined vs. South Carolina and Alabama with career-high 12 points.

- Recorded a career high 12 boards at Arkansas, adding six points, two assists and two steals.
- Has posted nine or more points and five or more rebounds in four of her last six games.

### Pineville, Ky. MACI MORRIS 6-0 Jr. G

- Has 1,031 career points and became the 33rd UK player to join 1,000 Point Club vs. Auburn.
- Posted five games of 20+ this season, including 22 at top-20 ranked Baylor and Texas A&M.
  - Team leader in career 3s hit with 154, ranking seventh most in program history.

### **MAKENZIE CANN** 6-1 G Sr. Lawrenceburg, Ky.

- Shined in season opener with 17 points and six rebounds, hitting four 3s.
- Had back-to-back double-doubles with 15 points and 10 rebounds vs. Wash. State and MSU.
- Has hit a 3 in every game but four this year, including three or more in three games.

### TAYLOR MURRAY G 5-6 Jr.

- Led all scorers with 22 points, five rebounds and three assists in opener vs. Sac. State.
- Only player in program history with 20pts/10ast in SEC game, accomplishing the feat vs Bama.
- In her last seven games, she has scored a combined 121 points with 22 steals and 35 assists.

### Sr. Reynoldsburg, Ohio

- Recorded a double-double at Miami (Fla.) with 11 points and a career-high 12 boards.
- First career double-double vs. Marshall with career-high 19 points and 10 rebounds.
- Has five or more rebounds in every game but six this season, including 7+ in 13 games.

### **TELEVISION CHART**



6-0 - Jr. Bowling Green, Ky. (Warren Central HS)



PAIGE POFFENBERGER GUARD

5-8 - Soph. Morgantown, W.Va. (Morgantown HS)



KEKE MCKINNEY FORWARD

Knoxville, Tenn. (Fulton HS)



**MACI MORRIS** GUARD

Pineville, Ky. (Bell County HS)



GUARD

Brooklyn, N.Y. (Chipley HS/Gulf Coast St. JC)



Columbus, Ga. (Columbus HS)



JESSICA HARDIN GUARD

5-8 - R-Sr. Monticello, Ky. (Wayne County HS/ Bellarmine)



CENTER

Nashville, Tenn. (Hillsboro HS)



OGECHI ANYAGALIGBO FORWARD

Miami, Fla. (Miami County Day HS/ Stony Brook)



MAKENZIE CANN GUARD

Lawrenceburg, Ky. (Anderson County HS/ Cincinnati)



KAMERON ROACH GUARD

Hopkins, S.C. (Lower Richland HS)



**TAYLOR MURRAY** GUARD

Odenton, Md. (Annapolis Area Christian HS)

### **COACHING STAFF**



GUARD

5-6 - Soph. Memphis, Tenn. (Houston HS)



FORWARD

Reynoldsburg, Ohio (Reynoldsburg HS)



**MATTHEW MITCHELL** HEAD COACH

llth Louisville, Miss. (Mississippi State, '95)



ASSOCIATE HEAD COACH

(6th overall at UK) LaGrange, Ky. (Tennessee, '99, '01)



**NIYA BUTTS** ASSISTANT COACH

2nd (7th overall at UK) Americus, Ga. (Tennessee, '00/TTU, '02)



LIN DUNN ASSISTANT COACH

Dresden, Tenn. (UT Martin, '69)

# PRONUNCIATION GUIDE

# 2017-18 KENTUCKY WBB ROSTER

	NUMERICAL							
No.	Name	Pos.	Cl.	Ht.	Hometown/High School/Previous College			
0	LaShae Halsel	F	Jr.	6-0	Bowling Green, Ky./Warren Central HS			
2	Paige Poffenberger	G	So.	5-8	Morgantown, W.Va./Morgantown HS			
3	KeKe McKinney	F	Fr.	6-1	Knoxville, Tenn./Fulton HS			
4	Maci Morris	G	Jr.	6-0	Pineville, Ky./Bell County HS			
12	Amanda Paschal	G	Jr.	5-7	Brooklyn, N.Y./Chipley HS/Gulf Coast State			
14	Tatyana Wyatt	F	Fr.	6-2	Columbus, Ga./Columbus HS			
15	Jessica Hardin	G	R-Sr.	5-8	Monticello, Ky./Wayne County HS/Bellarmine			
20	Dorie Harrison	С	Fr.	6-3	Nashville, Tenn./Hillsboro HS			
21	Ogechi Anyagaligbo	F	Jr.	6-1	Miami, Fla./Miami Country Day/Stony Brook			
22	Makenzie Cann	G	Sr.	6-1	Lawrenceburg, Ky./Anderson County HS/Cincinnati			
23	Kameron Roach	G	Fr.	5-6	Hopkins, S.C./Lower Richland HS			
24	Taylor Murray	G	Jr.	5-6	Odenton, Md./Annapolis Area Christian			
32	Jaida Roper	G	So.	5-6	Memphis, Tenn./Houston HS			
45	Alyssa Rice	С	Sr.	6-3	Reynoldsburg, Ohio/Reynoldsburg HS			

	ALPHABETICAL						
No.	Name	Pos.	Cl.	Ht.	Hometown/High School/Previous College		
21	Ogechi Anyagaligbo	F	Jr.	6-1	Miami, Fla./Miami Country Day/Stony Brook		
22	Makenzie Cann	G	Sr.	6-1	Lawrenceburg, Ky./Anderson County HS/Cincinnati		
0	LaShae Halsel	F	Jr.	6-0	Bowling Green, Ky./Warren Central HS		
15	Jessica Hardin	G	R-Sr.	5-8	Monticello, Ky./Wayne County HS/Bellarmine		
20	Dorie Harrison	C	Fr.	6-3	Nashville, Tenn./Hillsboro HS		
3	KeKe McKinney	F	Fr.	6-1	Knoxville, Tenn./Fulton HS		
4	Maci Morris	G	Jr.	6-0	Pineville, Ky./Bell County HS		
24	Taylor Murray	G	Jr.	5-6	Odenton, Md./Annapolis Area Christian		
12	Amanda Paschal	G	Jr.	5-7	Brooklyn, N.Y./Chipley HS/Gulf Coast State		
2	Paige Poffenberger	G	So.	5-8	Morgantown, W.Va./Morgantown HS		
45	Alyssa Rice	C	Sr.	6-3	Reynoldsburg, Ohio/Reynoldsburg HS		
23	Kameron Roach	G	Fr.	5-6	Hopkins, S.C./Lower Richland HS		
32	Jaida Roper	G	So.	5-6	Memphis, Tenn./Houston HS		
14	Tatyana Wyatt	F	Fr.	6-2	Columbus, Ga./Columbus HS		

### **Coaching Staff**

Head Coach: Matthew Mitchell (Mississippi State, 1995) – 12th season, 10th at Kentucky Associate Head Coach: Kyra Elzy (Tennessee, 1999, 2001) - 2nd season, sixth at Kentucky Assistant Coach: Niya Butts (Tennessee, 2000; Tenn. Tech, 2002) - 2nd season, seventh at Kentucky

Assistant Coach: Lin Dunn (UT Martin, 1969) - 2nd season

### **Support Staff**

Assistant Athletics Director/Women's Basketball: Amy Tilley (Kentucky, 2007)

Director of Player Development: Amber Smith (Kentucky, 2011)

Exec. Associate AD/Women's Basketball Admin.: Rachel Baker (Berea, 1999; Ohio State, 2001)

Staff Support Associates: Beth Price (Kentucky, 2006), Carrie Marshall (Kentucky, 2003)

Coaching Video Coordinator: Daniel Boice (Arizona, 2014, 2016)

Creative Director: Kim Troxall (SCAD, 1994)

Senior Athletic Trainer: Courtney Jones (Purdue, 2001) Nutrition Coach: Monica Fowler (Kentucky, 2010) Team Physician: Dr. Robert Hosey (Virginia Tech, 1989)

Strength & Conditioning Coach: John Spurlock (Hanover College, 2005)

Academic Counselor: Tiffany Hayden (Kentucky, 2001) Media Relations Director: Evan Crane (Kentucky, 2010) Media Relations Assistant: Karlie Kinneer (Iowa State, 2015) Equipment Manager: Kortez Wilson (Kentucky, 2014, 2016)

### **NATIONAL POLLS**

The Associated Press Top 25					
1		22-0	900		
1 <b>2</b>	Connecticut (32)		800 <b>764</b>		
3	Mississippi State	23-0			
4	Baylor Louisville	21-1	732		
		24-1	701		
5	Notre Dame	22-2	683		
6	Texas	18-4	610		
7	South Carolina	18-4	579		
8	UCLA	18-4	558		
9	Oregon	21-4	555		
10	Maryland	20-3	535		
11	Tennessee	19-4	483		
12	Florida State	19-4	445		
13	Ohio State	19-5	360		
14	Texas A&M	18-6	348		
15	Missouri	17-5	332		
16	Oregon State	17-6	298		
17	Stanford	16-8	283		
18	Georgia	20-3	267		
19	Duke	18-6	219		
20	Green Bay	21-2	218		
21	Michigan	19-6	175		
22	Oklahoma State	16-6	92		
23	NC State	19-5	78		
24	TCU	16-6	72		
25	Arizona State	17-7	52		
Other UK opps receiving votes: LSU 21					

	USA Today/Co	aches Top 25	
1	Connecticut (32)	22-0	800
2	Mississippi State	24-0	766
3	Baylor	22-1	733
4	Louisville	24-1	696
5	Notre Dame	22-2	676
6	Texas	19-4	628
7	UCLA	19-4	582
8	South Carolina	18-5	576
9	Maryland	20-3	546
10	Oregon	21-4	535
11	Tennessee	19-4	445
12	Florida State	19-4	425
13	Ohio State	19-5	391
14	Texas A&M	18-6	373
15	Missouri	18-5	349
16	Oregon State	17-6	297
17	Green Bay	21-2	253
18	Georgia	20-3	241
19	Duke	18-6	235
20	Michigan	19-6	212
21	Stanford	16-8	130
22	South Florida	18-5	113

Other UK opps receiving votes: FGCU 9, Miami (Fla.) 5, LSU 3, Cal 1

19-5

16-6

92

76

NC State

Oklahoma State

TCU

23

25

	WEEK-BY	/-WEEK
DATE	AP	COACHES
Preseason	RV	RV
Nov. 13/14	25	(no poll)
Nov. 20/21	22	RV
Nov. 27/28	20	22
Dec. 4/5	20	23
Dec. 11/12	RV	RV
Dec. 18/19	RV	RV
Dec. 25	NR	NR
Jan. 1/2	NR	NR
Jan. 8/9	NR	NR
Jan. 15/16	NR	NR
Jan. 22/23	NR	NR
Jan. 29/30	NR	NR
Feb. 5/6	NR	NR

# BY THE BIG BLUE NUMBERS

13,225 Season-high attendance vs. Arizona State, 8t	ch highest in school history
5,213 Average attendance for	or 2016-17, 14th nationally
795	of wins in UK WBB history
283	wins for Matthew Mitchell
253 Wins a	t UK for Matthew Mitchell
47 Number of ranked teams UK had defeate	d under Matthew Mitchell
12 Consecutive years UK has parti	cipated in postseason play
8 Consecutive NCAA	Tournament appearances
2 Number of UK players sel	ected in 2017 WNBA Draft

### QUICK NOTES CONTINUED...

- UK has found its offense in the last few weeks as the Wildcats are shooting 47.6 percent (131-of-275)
  from the field in its last five games. The Wildcats have had four of more players score in double figures in
  four of the last five games, including five against Arkansas.
- Kentucky has had 14+ assists in each of its last four games and are 11-2 this season with 14+ dimes.
- UK is 9-2 this season when it scored 70 or more points and hits 40 percent or better from the field.
- The Wildcats have scored 20+ points off turnovers in five of their last four games and are 5-1 this season when they score 20+ of turnovers. UK had 28 points off turnovers vs. Alabama and 25 at Arkansas. The Cats turned Auburn over 25 times and scored a season-high 32 points off those miscues.
- The win at Florida snapped a eight-game losing streak for the Cats. The streak came against stiff competition falling on the road at Florida Gulf Coast (rv in USA Top 25), Miami (Fla.), Middle Tennessee (who have all been receiving votes this season) and No. 19 Texas A&M, and home setbacks vs. Georgia (currently No. 18 in AP Top 25), No. 3 Louisville, No. 7 Tennessee and No. 24 Cal.
- Eleven of Kentucky's 12 losses this season have come to teams that have been ranked or receiving votes in the national rankings. Six of the 10 losses have come to teams that were ranked inside the top-25 at the time UK played in (Baylor, UofL, Cal, Tennessee, Texas A&M, South Carolina).
- · Kentucky is the only team in the SEC to play six non-conference true road games this season.
- The Georgia game ended an eight-game stretch against opponents who had been or are ranked/receiving votes this season. The stretch included at FGCU (rv), at Miami (rv), vs. No. 3/4 Louisville, No. 24/ rv Cal, at MTSU (rv), vs. No. 7/7 Tennessee, at No. 19/19 Texas A&M and vs. Georgia (rv). UK is 0-6 vs. ranked foes this season, falling to Baylor, UofL, Cal, Tennessee, Texas A&M and South Carolina. UK is scheduled to play four more games against teams either ranked or receiving votes in the top 25s.
- The Wildcats have played 13 games this season against teams that currently rank top 100 in the NCAA RPI with three wins vs. No. 83 Washington State, No. 99 Alabama and No. 87 Arkansas.
- UK is in rebuilding mode this season after losing 33.6 of the it's 70.9 points scored from last season with
  the loss of All-America honorees Makayla Epps and Evelyn Akhator. UK lost 47.4% of its scoring, 42.0% of
  its rebounding, 49.7% of its made field goals, and 35.3% of its assists.
- The Wildcats are relying on five newcomers including four true freshmen to replace that production. The five newcomers are a part of a top-20 recruiting class last year by Mitchell and Co., but UK got thin in the post prior to the start of the season with the loss of Anyagaligbo.
- Kentucky entered the season with 11 of its 14 players having played only one season or less for the Wildcats. Rice, Murray, Morris are the only three that entered the season having played more than one season with the program. Cann, Hardin, Halsel, Poffenberger and Roper are in their second seasons, while the five newcomers and Anyagaligbo are in their first season.
- Maci Morris played limited minutes in UK's loss vs. Georgia and its win at Florida before missing the Vanderbilt game due to a bone bruise in her knee. She returned to play 30 minutes against South Carolina with a team-high 19 points while she scored 16 points and hit two 3s against Alabama. Morris played 25 minutes vs. Auburn and hit a season-high tying five 3s to lead UK with 18 points.
- Morris is making her way up the all-time 3-point field goals made list at Kentucky. The native of Pineville, Ky., has hit 154 career 3s which ranks her seventh all-time in UK history. Morris needs 8 more to tie Jenny Pfeiffer (2003-07) for sixth all-time. Earlier this season, Morris hit nine straight 3 attempts, going 3-for-3 in the second half vs. Baylor, 2-for-2 vs. TTU and 4-for-her-first-4 vs. UE.
- Morris became the 33rd member of UK's 1,000-Point Club scoring the first six points of UK's win vs. Auburn. The native of Bell County, Ky., is the 17th Kentuckian on the list. She now has 1,031 points.
- Kentucky ranks top five in the league in assist-turnover ratio, fewest turnovers, three-point field goal
  percentage, free-throw percentage and fewest turnovers per game. UK ranks 40th nationally and fourth
  in the league in fewest turnovers per game at 13.3, while UK ranks 50th nationally and fourth in the SEC
  in 3-point field-goal percentage. A complete list of UK's national and SEC rankings are on page 11.
- Kentucky is hitting 6.0 3s per game this season. If that shooting continues, the Wildcats are on pace for
  one of the best 3-point shooting seasons in program history. The 2012-13 team hit a program-record 240
   3s. Last year, the Wildcats hit 169 3-pointers, which was sixth-most in program history.
- Kentucky started the season with a 6-0 record for the first time since the 2015-16 season when UK began the year 11-0. This was the fifth time UK started a season 6-0 under Mitchell and the ninth such start in program history.
- Matthew Mitchell became the all-time winningest head coach in Kentucky women's basketball history in March of 2013 with his 139th win at UK. The win at Florida was Mitchell's 250th at Kentucky. Including the storied history of the UK MBB program, he is the fifth Kentucky Basketball head coach to win 250 games with the Wildcats joining Adolph Rupp, Joe B Hall, Tubby Smith and John Calipari.

### SEC STANDINGS (1/26)

Team	SEC	Pct.	All	Pct.
Mississippi State	10-0	1.000	24-0	1.000
Georgia	8-2	.800	20-3	.869
Tennessee	7-3	.700	19-4	.826
South Carolina	7-3	.700	18-5	.782
Texas A&M	7-3	.700	18-6	.750
LSU	7-3	.700	15-6	.714
Missouri	6-4	.600	18-5	.782
Alabama	4-6	.400	14-9	.608
KENTUCKY	4-6	.400	12-12	.500
Arkansas	3-7	.300	12-11	.521
Auburn	2-8	.200	11-11	.500
Florida	2-8	.200	10-13	.434
Vanderbilt	2-8	.200	6-18	.250
Ole Miss	1-9	.100	11-12	.478

- # Regular season co-champions
- ^ Tournament champions

### **QUICK FACTS**

Location: Lexington, Ky. Founded: 1865 Enrollment: 30,000 Nickname: Wildcats

Colors: Blue (PMS 286) and White

Conference: Southeastern (Eastern Division)

Arena: Memorial Coliseum (8,000)
President: Dr. Eli Capilouto
Athletics Director: Mitch Barnhart
Faculty Representative: Dr. Joseph L Fink III

### COACHING STAFF

Head Coach: Matthew Mitchell

Assistant Coaches: Kyra Elzy, Niya Butts, Lin Dunn

### MEDIA RELATIONS

Asst. Media Relations Dir./WBB Contact Evan Crane

270-559-8120 · cell wesley.crane@uky.edu Twitter: @EvanCraneKy

Media Relations Assistant (No. 2 WBB Contact)

Karlie Kinneer 515-460-1285 · cell karlie.kinneer@uky.edu Twitter: @KarlieKinneer

### WHO'S UP NEXT?



at Mississippi State Sunday, Feb. 11 2 p.m. ET Humphrey Coliseum (10,575) ESPNU

### **UK WBB ON SOCIAL MEDIA**

Kentucky women's basketball is one of the most popular programs on Twitter. UK's account ranks fourth nationally, while head coach Matthew Mitchell has the third-most followers among Division I women's basketball coaches.

@KentuckyWBB - 4th Nationally with 38,070 followers @UKCoachMitchell - 3rd Nationally with 33,706 followers

### KENTUCKY'S RECORD WHEN..

KENTUCKY'S RECORD	WHE	ΞN
	ALL	SEC
Leading or tied at halftime	11-2	4-0
Trailing at halftime Shoot 50 percent or higher	1-10 4-1	0-6 1-1
Shoot 60 percent or higher	1-0	1-0
Shoot less than 50 percent	8-11 11-2	
Shoot higher percentage than opp. Shoot lower percentage than opp	1-10	
Opp. shoot worse than 50 percent	12-10	
Opp. shoot 50 percent or higher Opp. shoot 60 percent or higher	0-3 0-1	0-2 0-1
Score less than 60 points	1-6	1-3
Score 60 or more points	11-5	3-2
Score 70 or more points Score 80 or more points	9-2 4-0	2-2 0-0
Score 90 or more points	2-0	0-0
Score 100 or more points	2-0	0-0
Opp. score 30 or less points Opp. score 40 or less points	0-0 2-0	0-0 0-0
Opp. score 50 or less points	3-0	1-0
Opp. score 60 or less points	8-1	3-1 4-3
Opp. score 70 or less points Opp. score 80 or less points	12-8 12-10	4-5
Opp. score 60 or more points	4-12	1-5
Opp. score 70 or more points	1-7 0-3	0-4 0-1
Opp. score 80 or more points Opp. score 90 or more points	0-3	0-0
Outrebound or same as opponent	10-3	2-0
Outrebounded by opponent Commit fewer turnovers than opp.	2-9 10-5	2-6 4-4
Commit same turnovers as opp.	0-3	0-1
Commit more turnovers than opp.	2-4	0-1
Commit single digit turnovers Force 20 or more turnovers	2-1 2-1	0-1 1-1
Force 25 or more turnovers	1-0	1-0
Make 6 or more 3-pointers	9-5 3-6	2-2 2-4
Make 5 or fewer 3-pointers Opp. make 6 or more 3-pointers	3-8	
Opp. make 5 or fewer 3-pointers	9-4	
Game decided by 10 pts or less: Game decided by 1-5 pts:	2-5 1-3	1-2 1-2
Game decided by 6-10 pts:	0-1	0-0
Game decided by 11-15 pts:	1-4	
Game decided by 16+ pts: Overtime games:	9-3 0-0	
Televised games:	11-12	
ACCN Extra SEC Network+	0-1 9-1	
Fox College Sports Central	0-1	
ESPNU ESPN2	0-1 0-0	0-1 0-0
ESPN3	0-1	0-0
SEC Network Pac-12 Network	1-6 1-0	1-4 0-0
Games vs. AP ranked opponents:	0-6	0-3
Games vs. AP Top 10	0-4 3-8	0-2 2-4
Games following a loss: Games following a win:	3-8 8-4	2-4
More points in the paint than opp.:	9-3	3-1
Fewer points in the paint than opp.: Same points in the paint than opp.:	2-9 1-0	1-5 0-0
More points off turnovers:	11-1	3-1
Fewer points off turnovers: Same points off turnovers:	1-10 0-1	1-5 0-0
More bench points than opp.:	10-6	4-3
Fewer bench points than opp.:	2-5 0-1	0-3 0-0
Same bench points as opp.:  More 2nd-chance points than opp.:	8-6	2-2
Fewer 2nd-chance points than opp.:	2-6	0-4
Same 2nd-chance points as opp.: One UK player scores 10+:	2-0 0-3	2-0 0-3
Two UK players score 10+:	2-4	1-0
Three UK players score 10+ Four UK players score 10+:	5-1 2-4	2-1 0-2
Five UK players score 10+:	3-0	1-0
Six UK players score 10+:	0-0	0-0
Seven UK players score 10+: Eight UK players score 10+:	0-0 0-0	0-0 0-0
On Monday:	1-1	1-1
On Tuesday: On Wednesday:	1-0 1-0	0-0 0-0
On Thursday:	4-4	3-1
On Friday:	1-1 0-0	0-0 0-0
On Saturday: On Sunday:	0-0 4-6	0-0
In November:	6-1	0-0
In December: In January:	2-5 2-4	0-1 2-4
In February:	1-1	1-1
In March: In April:	0-0 0-0	0-0 0-0
III APIII.	0-0	0-0

- UK has scored 80 or more points four time this season, including 100+ twice. The Wildcats have scored 100+ points 18 times under Matthew Mitchell with a 18-0 record in those games. This was the first time since 2013-14 that UK has scored 100+ points in at least two of its first nine games.
- All 13 eligible Wildcats this season have not only played but scored this season. That is the most players to score in a game for a UK team since 2012-13.
- The Wildcats showed their potential for an explosive offense in the season opener vs. Sacramento State by scoring a program-record 31 first-quarter points before breaking that record with 35 first-quarter points against Evansville. The 35 points scored is the most in any quarter for UK since the new four-quarter program was created in 2015-16.
- Junior forward Ogechi Anyagaligbo will miss the 2017-18 season due to sustaining a torn ACL in Kentucky's
  exhibition game vs. Southern Indiana. The loss leaves Kentucky with just one scholarship post player this
  season that is not a true freshmen.
- For the eighth straight year, UK began its season ranked or receiving votes inside in the USA Today/ Coaches' and AP Preseason Top 25, receiving votes in both listings. The Wildcats' highest ranking this season was No. 20 in the AP Top 25 and No. 23 in the USA Today/Coaches Top 25.
- In 44 years of varsity women's basketball, Kentucky has 88 wins over ranked opponents, including 47 of those wins coming under Mitchell.
- UK played three regular-season games inside Rupp Arena this year for the first time since the 2007-08 season when UK played five games inside the historic building. UK went 0-3 inside Rupp Arena this season.

### SERIES HISTORY VS. MISSOURI

- Kentucky leads the all-time series in games played against Missouri, 6-2, including a 2-1 mark in games played in Columbia, Mo. Kentucky is 5-1 against the Tigers since Mizzou joined the league.
- Missouri won the last meeting between the two teams 73-67 on Jan. 30, 2017 in Columbia. That win was the Tigers first against UK in Columbia as the Wildcats won the previous two 69-43 on Jan. 13, 2013 and 83-69 on Jan. 25, 2015.
- $\bullet\,$  Matthew Mitchell is 5-1 against Missouri as the head coach of the Wildcats.

### **SCOUTING MISSOURI**

- Missouri enters Thursday's game with a 18-5 overall record, including a 6-4 mark in SEC play. The Tigers are
   9-2 at home, 5-2 in true road games and 4-1 in neutral-site games. Mizzou's conference losses have come at home to LSU and No. 2 Mississippi State and on the road at highly ranked South Carolina and Georgia.
- The Tigers recently ended a three-game losing streak with a 66-64 win against Florida at home on Monday.
   Prior to Monday's win, Missouri has lost three straight games against at No. 20 Georgia, at No. 9 South
   Carolina and vs. No. 2 Mississippi State. Junior forward Cierra Porter paced the Tigers against the Gators, scoring 27 points with eight rebounds, while redshirt senior Jordan Frericks had 18 points and junior guard
   Sophie Cunningham had 10 points and nine rebounds.
- Cunningham leads the Tigers in scoring this season by averaging 18 points per game with 5.2 rebounds adding 67 assists and 21 steals. Frericks is averaging 11.5 points per game and 7.6 rebounds per game while Porter is the only other Tiger to average double figures with 10.0 points and 8.0 rebounds per game. As a team, the Tigers are averaging 70.1 points per game, hitting 45.8 percent from the field, 374. percent from 3 and out rebounding teams by 9.1 rebounds per game.

### LAST TIME VS. MISSOURI

- Kentucky and Missouri met twice last season with both teams protecting their home courts. UK won the battle in Lexington, 64-62, before the Tigers evened the season series with a 73-67 victory in Columbia.
- The Wildcats had to fend off a late Tiger's rally to win the game in Lexington. UK held a 58-42 edge with 8:01 left in the game before a 14-2 Missouri run eventually cut UK's lead down to 63-60 with 7.8 seconds remaining. UK would hit late free throws to seal the win. Makayla Epps scored 17 points in the game while Evelyn Akhator had 14 points and eight rebounds.
- It was a back-and-forth battle in Columbia that featured 14 lead changes and 10 times the score was tied. UK held a one-point lead at halftime but the Tigers outscored UK 18-14 in the third quarter and 25-22 in the fourth to earn the win. Sierra Michaelis had 19 points while Sophie Cunningham had 14 and nine rebounds and Cierra Porter had 17 points and seven rebounds, going 11-for-11 from the free-throw line. UK was paced by Taylor Murray, who had 18 points and 13 rebounds going 10-for-10 from the charity stripe. Makayla Epps had 20 points and Maci Morris added 14.

### **2017-18 GAME NOTES**

### OFFENSIVE TRENDS TELL THE STORY

There are some key offensive stats that have helped tell why the Wildcats have been able to turn the season around with some success in the past few weeks. In the last four games the Cats are 3-1 and shooting 50.2 percent from the field, including 40.5 percent from 3 and averaging 72.5 points per game. UK has a +12.8 margin of victory during this stretch. The Wildcats have scored 20+ points in nine of its last 18 quarters. UK has had at least four players in double figures in four of the last five games, including five against Arkansas. UK is 3-0 this season when five players are in double figures.

Other offensive trends that help tell UK's story are:

- Kentucky has had 14+ assists in each of its last four games and is 11-2 this season with 14+ dimes.
- UK is 9-2 this season when it scored 70 or more points and hits 40 percent or better from the field.
- The Wildcats have scored 20+ points off turnovers in four of their last five games and are 5-1 this season when they score 20+ of turnovers. UK had 28 points off turnovers vs. Alabama, 25 at Arkansas and a season-best 32 against Auburn forcing the Tigers into 25 turnovers.
- Three of UK's best six shooting games this season have come in the past four games.

### HARRISON NAMED SEC FRESHMAN OF THE WEEK

Dorie Harrison was been named the SEC Freshman of the Week on Jan. 30. Harrison started her strong week by posting a then career-high 15 points with five rebounds, one block and one steal vs. Alabama. The rookie went 5-of-9 from the field against the Crimson Tide, helping Kentucky shoot 64.7 percent from the field in the game. The native of Nashville posted another career night Monday at Arkansas, scoring a careerhigh 16 points with four rebounds, two steals and one block. Her performance vs. the Razorbacks marked the first time this season she had led UK in scoring.

Overall for the week, Harrison scored 31 points with nine rebounds, two blocks and three steals, hitting nearly 50 percent from the field. One major area for improvement was her free-throw shooting, going 11-of-12 from the charity stripe after entering the week shooting just 46.8 percent from the line.

### DEFENSE, CLUTCH FOURTH QUARTER POWERS UK OVER AUBURN

Kentucky shot just 39.2 percent from the floor against Auburn, but thanks to outscoring the Tigers 23-10 in the fourth quarter the Wildcats earned their third straight double-digit victory. The win marked the first time this season that UK had won a game when shooting a lower percentage than its opponent.

It was Kentucky's defense that helped the Cats earn the win, limiting the Tigers to just 48 points. UK forced a season-high 25 turnovers in the game and scored a season-high 32 points off those Auburn miscues. In its last four games, UK has limited its opponents to 20 points or less in 12 of 16 quarters including 13 or less points in seven quarters.

Although UK struggled in the fourth quarter against Arkansas to sustain a 25+ point lead, the Wildcats have used strong fourth quarters against Auburn and Alabama for wins. UK outscored Alabama 25-5 in the fourth quarter and Auburn 23-10. The Wildcats outscored LSU 27-21 in the fourth quarter.

### UK'S OFFENSE EXPLODES VS. ALABAMA

Kentucky had been putting in way too much hard work in practice everyone knew the Wildcats were going to have a breakout performance sooner rather than later. That performance came against Alabama as UK went 33-of-51 from the field for 64.7 percent - the second best field goal percentage in a game in program history. The Wildcats went on to win the game 79-54 thanks to a 25-5 edge in the fourth quarter. The 25-point margin of victory was UK's largest in a SEC game since defeating Ole Miss 89-57 in Jan, 2017. UK outscored the Tide in the paint, 36-20, and off turnovers, 28-10, while four Kentucky players scored in double figures.

Taylor Murray recorded her fourth career double-double with 20 points and a season-high 10 assists, becoming the first player in program history to have at least 20 points and 10 assists in an SEC game. The performance marked the fourth 20-point, 10-assist performance in UK women's basketball history, and the first since Makayla Epps vs. Morehead State on Nov. 18, 2015. Her 10 assists marked the first double-digit assist performance from a UK player since she had 11 vs. Florida on Feb. 19, 2017. It was the sixth time she's led UK in scoring this season.

Dorie Harrison and KeKe McKinney were also brilliant in the game. Harrison scored a career-high 15 points and grabbed five boards for UK, going 5-of-9 from the floor. She also made five free throws on six attempts. McKinney matched her career-high with 12 points to go with five rebounds in the victory. It was her second consecutive game scoring 12 points.

### KENTUCKY SHOWS OFFENSIVE POTENTIAL IN SECOND HALF VS. SOUTH CAROLINA

Kentucky scored 28 points in the third quarter against South Carolina, which was its most points in a quarter in conference play this season. It was the type of performance Mitchell and Co. know they can use to move forward. The Wildcats looked much more efficient on the offensive side against the Gamecocks, scoring 44 points in the second half on 42.5% shooting from the field, including four 3s. The Wildcats also showed some improvement in some "hustle areas" as Mitchell calls them with a 15-9 edge in offensive rebounds and 17-7 edge in second-chance points. UK forced South Carolina into 17 turnovers and scored 23 points off those miscues. Although UK ended the game with 16 turnovers, the Wildcats only had two miscues in the second half.

### MITCHELL'S DEFENSIVE FUNDAMENTALS WILL PLAY OFF IN LONG RUN

You don't have to spend too much time around Matthew Mitchell to understand his importance on defensive fundamentals. The Wildcats have showed they aren't where they need to be but are improving every day. UK's best defensive performance came against Gardner-Webb, limiting the Running' Bulldogs to just 34 points on 14-of-55 shooting in a 72-34 win inside Memorial Coliseum. UK was also strong defensively against Marshall, limiting the Herd to just 29.8% from the field on 14-of-47 shooting. Marshall did not make a field goal in the fourth quarter. UK limited Tennessee Tech to just 33.3 percent from the field and posted a

In league play, Kentucky limited Tennessee to just 63 points, which was the lowest scoring total of the season for the Lady Vols, who entered the game averaging 88.3 points per game. Against Georgia, the Wildcats limited the Bulldogs to just 56 points on 27.8 percent shooting, forcing 18 turnovers. The Crimson Tide hit just 39.2 percent from the field against UK scoring just 54 points, while Auburn scored just 48. UK has scored 20 points or more off opponent turnovers in four of its last five games.

### WILDCATS HOPE HOME SHOOTING TOUCH HAS RETURNED

Prior to its game against Cal, the Wildcats were shooting 48.7 percent from the field at home, including 43.1 percent from 3 and averaged 81.9 points per game. Against Cal, Tennessee and Georgia, the Wildcats shot 26.1 percent from the field at home, including 25.4 percent from 3 and averaged just 47.7 points per game. UK was 6-1 at home prior to the Cal game with the lone loss coming to top-three ranked UofL, while the Cats have lost to Cal, Tennessee, Georgia and South Carolina since.

Kentucky has hopefully come out of its home shooting slump as the Wildcats have hit 48.1 percent from the field in their last four home games and are averaging 69.5 points per game. Included in that is the 64.7 6 percent against Alabama.

### **DOUBLE-DOUBLES**

### **TAYLOR MURRAY: 4 CAREER (2 SEASON)**

2017-18 (2)

18 points - 12 rebounds at Montana, 11-16-17

20 points - 10 assists vs. Alabama, 1-25-18

2016-17 (2)

11 points - 13 rebounds at LSU, 1-19-17

18 points - 13 rebounds at Missouri, 1-30-17

### MACI MORRIS: 1 CAREER (1 SEASON)

10 points, 10 rebounds vs. Gardner-Webb, 11-12-17

### **MAKENZIE CANN: 2 CAREER (2 SEASON)**

2017-18 (3)

15 points, 10 rebounds at Wash. State, 11-19-17 15 points, 10 rebounds vs. Morehead St., 11-22-17

### ALYSSA RICE: 2 CAREER (2 SEASON)

2017-18 (2)

19 points, 10 rebounds vs. Marshall, 11-26-17 11 points, 12 rebounds at Miami, 12-10-17

### TATYANA WYATT: 1 CAREER (1 SEASON)

2017-18 (1)

20 points, 10 rebounds vs. Evansville, 12-5-17

### **CAREER 20-POINT GAMES**

Maci Mor	ris	6					
29	vs. Arizona State	12/11/16					
20	at Washington State	11/19/17					
22	at Baylor	11/30/17					
20	vs. Evansville	12/5/17					
21	vs. Cal	12/21/17					
22	at Texas A&M	1/4/18					
Taylor Mu	ırray	5					
21	at Louisville	12/4/16					
23	at Tennessee	1/1/17					
29	at South Carolina	2/26/17					
22	vs. Sacramento State	11/10/17					
23	at Vanderbilt	1/15/18					
20	vs. Alabama	1/25/18					
Makenzie	Cann	1					
20	vs. New Hampshire	11/17/16					
	vo. recti riamponiic	11, 17, 10					
Tatyana V	Vyatt	1					
20	vs. Evansville	12/5/17					

### MATTHEW MITCHELL ERA

MAII	HEW	MII	LH	ELL	EKA
	(20	07-Pre	sent)		<b>T</b>
Home Gam	nes				<u>Total</u> 154-35
Memorial	Coliseum				148-26
	na				
Road Game Neutral Site					
SEC Games					
Regular sea	ason, non-				
	d teams in				
SEC Tourna NCAA Tour					
WNIT					
Leading or					
Trailing at I Shoot 50 p					
Shoot less					
Shoot high	er percent	age th	an opp	)	132-17
Shoot lowe					
Shooting sa Opp. shoot					
Opp. shoot					
Score fewe					
Score 60 or					
Score 70 or Score 80 or					
Score 90 or					
Score 100 o					
Opp. score Opp. score	s 30 or few	ver poi	nts		2-0
Opp. score					
Opp. score					
Opp. score					
Opp. score					
Opp. score Opp. score					
Opp. score					
Opp. score	s 90 or mo	re poi	nts		2-10
Outreboun Outreboun	ds or same	e as op	ponen	t	173-41
Commits fe					
Commits sa	ame turno	vers as	opp.		3-10
Commits m					
Force 30 or Makes 6 or					
Makes 5 or	fewer 3-p	ointer	, S		123-84
Game deci	ded by 10	pts or	fewer:		97-64
Game deci					
Game decide					
Overtime g					
Televised g	ames				164-80
Games vs.	ranked opp	ponent	ts		47-59
Games follo					
Games follo					
More point	ts in the pa	aint tha	an opp		185-29
Fewer poin					
Same point More benc	ts in the pa	aint tha	an opp n		9-10 187-48
Fewer bend					
Same benc	h points as	opp.			3-2
More 2nd-	chance poi	ints th	an opp		168-58
Fewer 2nd- Same 2nd-	-chance po	ints th	an op	p	64-46 21-0
On Monda					
On Tuesda	y				11-5
On Wedne					
On Thursda					
On Friday On Saturda					
On Sunday					
In Novemb	er				60-9
In Decemb					
In January . In February					
In March					
In April					

STARTING LINEUP RECORDS						
Team	F/G	С	G	G	G	Result
Sacramento St	Harrison	Rice	Cann	Murray	Morris	W, 101-70
Gardner-Webb	Harrison	Rice	Cann	Murray	Morris	W, 72-34
Montana	Harrison	Rice	Cann	Murray	Morris	W, 71-54
Wash. State	Harrison	Rice	Cann	Murray	Morris	W, 73-68
Morehead St.	Harrison	Rice	Cann	Murray	Morris	W, 86-53
Marshall	Harrison	Rice	Cann	Murray	Morris	W, 69-39
Baylor	McKinney	Rice	Cann	Murray	Morris	L, 63-90
Tenn. Tech	McKinney	Rice	Cann	Murray	Morris	W, 82-54
Evansville	McKinney	Rice	Cann	Murray	Morris	W, 100-62
FGCU	Wyatt	Rice	Cann	Murray	Morris	L, 70-64
Miami	Wyatt	Rice	Cann	Murray	Morris	L, 65-54
UofL	Roper	Rice	Cann	Murray	Morris	L, 87-63
Cal	McKinney	Rice	Cann	Murray	Morris	L, 62-52
MTSU	McKinney	Rice	Cann	Murray	Morris	L, 62-57
Tennessee	McKinney	Rice	Cann	Murray	Morris	L, 63-49
TAMU	Harrison	Rice	Cann	Murray	Morris	L, 74-70
Georgia	Harrison	Rice	Cann	Murray	Morris	L, 56-42
Florida	Wyatt	Rice	Cann	Murray	Morris	W, 56-53
Vandy	Wyatt	Rice	Cann	Murray	Roper	L, 70-55
S. Carolina	McKinney	Rice	Cann	Murray	Morris	L, 81-64
Alabama	McKinney	Rice	Cann	Murray	Morris	W, 79-54
Arkansas	McKinney	Rice	Cann	Murray	Morris	W, 76-65
Auburn	McKinney	Rice	Cann	Murray	Morris	W, 65-48
LSU	McKinney	Rice	Cann	Murray	Morris	L, 72-70
Missouri						
Miss. State						
Arkansas						
S. Carolina						
Ole Miss						
Miss. State						
Record by Lineu	ıps:					
1.	Harrison	Rice	Cann	Murray	Morris	6-2
2.	McKinney	Rice	Cann	Murray	Morris	5-6
3.	Wyatt	Rice	Cann	Murray	Morris	1-2
4.	Roper	Rice	Cann	Murray	Morris	0-1
5.	Wyat	Rice	Cann	Murray	Roper	0-1
bold indicates last starting lineup used						

### **GUARDS TAKING CARE OF THE BALL**

UK's guard have showed great ball control this season as Taylor Murray and Jaida Roper have combined to play 1266 minutes over 24 games and only committed 81 turnovers while dishing out 153 assists. Murray has played 800 minutes and has 42 turnovers with 100 assists, while Roper has played 466 minutes and has 39 turnovers with 53 assists. Murray has an assist-turnover ratio of 2.4, which ranks 43rd nationally and fourth in the SEC. Roper has a 1.4 assist-turnover ratio. UK ranks 67th nationally and fifth in the SEC in assist-turnover ratio at 1.04. Collectively, Murray and Roper - the two guards who run the point the most - have a combined assist-turnover ratio of 1.8. The national leader in team assist-turnover ratio is 1.82 (Mercer). Murray has five games this season without a turnover, while she has one or less in 11 games. As a team, Kentucky ranks 40th in the nation and fourth in the SEC in fewest turnovers per game.

### **ITS RAINING 3S**

Kentucky returned 76.9% of its 3-point production from last season and a large part of that is due to junior guard Maci Morris and senior guard Makenzie Cann. Their strong shooting and the continued development of other players on the team has UK on pace for a monster season from long range.

Morris is 52-for-112 from 3 this season, which ranks sixth in the nation and first in the SEC in 3-point percentage at 46.4. Cann is 36-for-107 for 33.6 percent and has hit a 3 in every game but five this season. In all, eight Wildcats have hit a 3 this season.

The Wildcats are on pace to have one of the best 3-point shooting seasons in program history. Currently, UK has 144 made 3s through 23 games, averaging 6.0 3s per game. If that per game average continued through UK's 30 game regular-season schedule the Wildcats would hit 180 3-pointers. The school record for 3s made in a season is 240 by the 2012-13 team. UK has hit eight or more 3s in five games, including a season-best 11 against Baylor. Kentucky's 169 3-pointers made last season ranked sixth most in a season in UK history. The top six 3s hit in a season have all occurred under Matthew Mitchell.

### YOUNG CATS LOOKING FOR IDENTITY AS SEC PLAY ARRIVES

Kentucky entered the season needing to replace nearly 50 percent of its scoring and rebounding and so far the young and inexperienced Cats are still looking for their identity. UK is trying to replace All-America honorees Makayla Epps and Evelyn Akhator, with five newcomers - including four true freshmen - who have shown major potential but not enough consistency yet. Epps and Akhator were responsible for 47.4% of UK's scoring, 42.0% of its rebounding, 49.7% of its made field goals, 23.1% of its made 3-pointers and 35.3% of its assists. Kentucky entered the season with 11 of its 14 players having played only one complete season or less for the Wildcats. Rice, Murray, Morris are the only three that entered the season having played more

# TOP-10 HOME GAMES ATTENDANCES (! INCLUDES RUPP ARENA)

1.	23,705	Duke!	12/22/13
2.	22,075	Baylor!	11/17/14
3.	18,488	DePaul!	12/07/12
4.	17,150	Duke!	12/20/15
5.	14,508	Duke!	12/08/11
6.	14,425	Louisville!	12/10/15
7.	13,689	Tennessee!	01/26/06
8.	10,622	Old Dominion	02/05/83
9.	10,390	Rutgers!	01/12/80
10.	10,192	Louisville!	12/28/06

# TOP-10 MEMORIAL COLISEUM ATTENDANCES

1.	10,622	Old Dominion	02/06/83
2.	8,429	Tennessee	01/29/04
3.	8,223	Auburn	02/18/83
4.	8,200	Tennessee	02/09/83
5.	8,130	Tennessee	01/23/00
6.	7,965	Tennessee	03/03/13
7.	7,963	Louisville	12/11/13
8.	7,961	Tennessee	01/12/12
9.	7,951	Louisville	12/04/11
10.	7,888	Florida	01/22/12

# HOME COURT WINNING STREAKS (INCLUDES RUPP ARENA)

	Games	Began	Ended
1.	34	Feb. 13, 2011	Feb. 3, 2013
2	30	Feb. 12, 1980	Jan. 31, 1982
3.	25	March 19, 2009	Jan. 9, 2010
4.	19	Feb. 23, 1982	Feb. 9, 1983
5.	14	Jan. 31, 1990	Jan. 27, 1991
6.	13	Jan. 30, 1984	Jan. 13, 1985
	13	March 2, 2014	Jan. 29, 2015
8.	11	Feb. 7, 1987	Jan. 7, 1988
	11	Feb. 10, 1979	Feb. 2, 1980
10.	10	Nov. 19, 2004	Jan. 27, 2005

# KENTUCKY ATTENDANCE AVERAGES LAST 13 YEARS

Year	Total	(Games) Rank	Avg. PG
2003-04	72,533	(14 games) 16th	5,182
2004-05	90,663	(19 games) 20th	4,772
2005-06	77,411	(15 games) 20th	5,161
2006-07	87,943	(15 games) 13th	5,863
2007-08	85,769	(18 games) 23rd	4,756
2008-09	75,194	(17 games) 21st	4,423
2009-10	95,615	(17 games) 14th	5,624
2010-11	95,453	(15 games) 11th	6,364
2011-12	113,068	(18 games) 13th	6,282
2012-13	104,447	(17 games) 11th	6,144
2013-14	121,089*	(18 games) 9th	6,727*
2014-15	108,436	(17 games) 8th	6,379
2015-16	116,164	(18 games) 8th	6,454
2016-17	104,252	(20 games) 14th	5,213
* - SCHOO	L RECORD		



### Memorial Coliseum (8,000)

- The Cats own a 438-155 (.738) overall in the historic building, including a 148-26 (.850) mark under head coach Matthew Mitchell.
- UK is 134-22 (.858) at home over the last nine seasons (including 9 games in Rupp Arena).
- The Cats have ranked in the top 25 nationally, and in the SEC's top four, in average attendance 14 straight seasons. UK ranked 14th nationally in average attendance with 5,213 fans per game last year.
- UK's 13-game home winning streak (the sixth-longest in school history) was snapped on Jan. 29, 2015 vs. Tennessee.



# Rupp Arena (23,000)

- The Cats are 25-18 all-time in Rupp Arena (.581), including a 6-10 mark under Matthew Mitchell. (NOTE: UK's game against Washington in the 2016 Sweet 16 did not count as a home game, but does count in UK's record in the all-time building.)
- The second-highest attendance mark in school history was set on Nov. 17, 2014 when 22,075 fans witnessed UK's upset of No. 8/9 Baylor, 74-64.
- For the first time since the women's basketball Final Four in 1986, Rupp Arena and the University of Kentucky have been selected to host the NCAA regional tournament in 2016, 2017 and 2018 for women's basketball.
- Kentucky will play three games in Rupp Arena this season, squaring off against SEC foes South Carolina, LSU and Tennessee.

### **2016-17 NATIONAL 2016-17 NATIONAL** AVERAGE ATTENDANCE **TOTAL ATTENDANCE** Total Games Total Team Avg Avg Games So. Carolina 196,431 12,277 16 So. Carolina 196,431 12,277 Tennessee 146,948 9,184 16 3. Iowa State 173,018 9.106 19 2. Iowa State 173,018 9,106 19 4. **UConn** 142,213 8,888 16 3. Louisville 165,115 8,256 20 5. Louisville 165,115 8,256 20 4. 9,184 Tennessee 146,948 16 6. Notre Dame 137.764 17 8.104 6,641 Miss. St. 86,328 13 5. **UConn** 8,888 142,213 16 8. Michigan St. 84.152 6.011 14 6. Notre Dame 137,8+5 8,104 17 9. Purdue 89,099 5.940 15 10. Baylor 106,812 5,934 18 7. 5,934 **Baylor** 106,812 18 Maryland 11. 97,497 5,735 17 5,213 20 8. Kentucky 104,252 84,266 12. Gonzaga 5,618 15 93.921 Maryland 97,497 5,735 17 Ohio St. 5.218 18 13. 14. Kentucky 104,252 5,213 20 10. Ohio State 93.921 5.218 18 15. Kansas St. 92,454 5,136

### **MEDIA REQUESTS**

### **CREDENTIAL REQUESTS**

Requests for media credentials and parking passes for 2017-18 Kentucky WBB home games should be made to Evan Crane at wesley.crane@uky.edu. Requests for UK away games should go to the media relations office of the home team.

### **UK WEBSITE -- UKATHLETICS.COM**

Visit the official University of Kentucky Athletics web site at ukathletics.com. The official Southeastern Conference web site is secsports. com. A more interactive web site can be found at kentuckywomensbasketball.com.

### **GET LIVE STATS ON YOUR LAPTOP!**

The University of Kentucky has partnered with StatBroadcast Systems to provide stats technologies, namely its StatMonitr wireless stat monitors and online media stats, at Kentucky home women's basketball games this season.

To access live game stats on your personal laptop, go to: http://kentucky.statbroadcast.com.

### **UK MEDIA CONFERENCE**

Each game week in the UK Media Room head coach Matthew Mitchell will hold a press conference to discuss the upcoming game. Selected players are available following the press conference. Check with UK media relations for exact times and dates. Selected quotes from the media conference are available via ukathletics.com.

### WEEKDAY INTERVIEWS

Interview Policies-General — All interviews with Kentucky women's basketball players or staff members must be arranged through the Media Relations office. Media should never contact a player or coach directly. In accordance with NCAA time management legislation, player interview requests must be submitted by Sunday at noon for the following week. Team locker rooms, and other team quarters are private team areas. Media members are not permitted in these areas unless accompanied by appropriate University personnel.

### POST GAME INTERVIEWS

The visiting team coach and select players will be available in the Memorial Coliseum media room following a 10-minute cooling off period. UK's Matthew Mitchell will follow the visiting coach and UK players will be last. A member of the UK Media Relations staff will solicit media requests for players at the final media timeout. After the game, those players will be escorted to the interview area along with their coaches by a member of that school's media relations office as well as a representative of UK Media Relations. Quotes will be available for all working media in the UK Media Relations Office and on the official UK web site, ukathletics.com.

### PRACTICE SCHEDULE

Practice usually runs from 3:30 - 6 p.m. ET in the Joe Craft Center. Practices are open to the media. However, we ask you to please call in advance due to changing practice schedules during the season. Contact Evan Crane for further information.

than one season with the program. Cann, Hardin, Halsel, Poffenberger and Roper are in their second seasons, while the five newcomers and Anyagaligbo are in their first season.

### CATS GET BACK IN THE WIN COLUMN AT FLORIDA

Kentucky used its defense and some clutch shooting to end an eight-game losing streak and get back in the win column with a 56-53 victory at Florida. The Wildcats shot 58.3 percent from the field in the fourth quarter and 51.8 percent in the second half to earn the win. Murray scored a team-high 19 points with six rebounds going 8-of-12 from the field, while Paschal went 5-of-8 from the field to score 12 points off the bench. The Cats had a 22-18 advantage in paint points, 13-9 advantage in second-chance points and 23-4 edge in bench points.

### SHOOTING HURT CATS DURING LOSING SKID

Prior to Kentucky's eight-game losing streak, the Wildcats were shooting 45.9 percent from the field, 40.9 percent from 3 and scoring 79.7 points per game. Those numbers dipped during the streak as the Cats shot 34.3 percent from the field, 29.1 percent from 3 and scored just 56.4 points per game.

Those shooting woes are hopefully gone as in its last five games the Wildcats are shooting 47.6 percent from the floor and 37.3 percent from long range averaging 70.8 points per game.

### **DIFFICULT STRETCH**

Starting with the game at Florida Gulf Coast and ending with its game vs. Georgia, the Wildcats played eight straight teams that had been/are ranked or receiving votes in the national rankings this season. UK's losses have come to teams that are having success this season with 11 of the 12 teams currently having a winning record: Baylor (22-1), FGCU (21-4), Miami (Fla.) (16-7), Louisville (24-1), Cal (15-8), Middle Tennessee (13-9), Tennessee (19-4), Texas A&M (18-6), Georgia (20-3), South Carolina (18-5) and LSU (15-6). Kentucky is the only team in the league to play six non-conference road games.

### **COMEBACK CATS STRIKE IN PULLMAN**

Kentucky erased a 11-point deficit in the second quarter to earn a hard-fought, come-from-behind victory at Washington State on Nov. 19. UK trailed by 11 with 3:26 left in the second quarter before Makenzie Cann hit three 3s in UK's next four possessions to help cut the lead to 35-34 at halftime. In the second half, Maci Morris answered the call scoring 17 points to power the Wildcats to the win. Cann ended the game with her first career double-double with 15 points and 10 rebounds, while Taylor Murray had 13 points, eight assists and seven rebounds. The 11-point comeback tied the 12th largest come-from-behind victory under Mitchell.

UK's defense came up big late in the game. After a jumper by Amanda Paschal with just over two minutes to go, Alyssa Rice got a big-time block and was fouled on the ensuing possession. After Rice made 1-of-2 from the free-throw line, Morris came up with a huge steal near midcourt and was fouled making both foul shots to give UK a three-point lead. Taylor Murray followed suit with a steal at midcourt again to give UK another possession. The Wildcats iced the game after two free throws from Cann with 7 seconds to go after a missed 3 by Washington State. Paschal was huge in the game, playing 15 minutes going 4-of-7 from the field for a career-best eight points. She also added three assists and three rebounds.

### MITCHELL IN THE SEC

**SEC Record Under Mitchell:** 106-60 (.638) Home: 61-23 Away: 45-37

### SEC Standings in the Mitchell Era:

2008: 4th (8-6) 4-3 (H) - 4-3 (A) 2009: 10th (5-9) 3-4 (H) - 2-5 (A) 2010: 2nd (11-5) 8-0 (H) - 3-5 (A) 2011: 2nd (11-5) 6-2 (H) - 5-3 (A) 2012: 1st (13-3) 8-0 (H) - 5-3 (A) 2013: 2nd (13-3) 7-1 (H) - 6-2 (A) 2014: 4th (10-6) 5-3 (H) - 5-3 (A) 2015: t4th (10-6) 6-2 (H) - 4-4 (A) 2016: t4th (10-6) 6-2 (H) - 4-4 (A) 2017: t3rd (11-5) 6-2 (H) - 5-3 (A) 2018: t8th (4-6) 2-4 (H) - 2-2 (A)

SEC Championships: 2012

SEC Coach of the Year: 2010, 2012

### SEC Player of the Year:

Victoria Dunlap: 2010 and 2011 A'dia Mathies: 2012 and 2013

### SEC Freshman of the Year:

A'dia Mathies: 2010 Bria Goss: 2012

### SEC Defensive Player of the Year:

Victoria Dunlap: 2011

### SEC 6th Woman of the Year:

Keyla Snowden: 2012 (Co-player) Jen O'Neill: 2015 and 2014 (Co-player)

### All-SEC First Team Members:

Victoria Dunlap: 2010 and 2011 A'dia Mathies: 2012 and 2013 DeNesha Stallworth: 2013

Makayla Epps: 2015 and 2016 and 2017

Evelyn Akhator: 2017

### **All-SEC Second Team Members:**

Sarah Elliott: 2008 Samantha Mahoney: 2008 Victoria Dunlap: 2009 Eleia Roddy: 2009 A'dia Mathies: 2010 Samarie Walker: 2013

Jennifer O'Neill: 2014 and 2015 DeNesha Stallworth: 2014 Janee Thompson: 2016 Evelyn Akhator: 2016

### All-SEC Freshman Team:

Victoria Dunlap: 2008 Amber Smith: 2008 A'dia Mathies: 2010 Bernisha Pinkett: 2011 Bria Goss: 2012 Linnae Harper: 2014 Alexis Jennings: 2015 Maci Morris: 2016

### SEC All-Defensive Team:

Victoria Dunlap: 2010 and 2011 A'dia Mathies: 2011 and 2012 Samarie Walker: 2013 Linnae Harper: 2015

### 2017-18 HONORS

### **Taylor Murray**

• Preseason All-SEC Second Team by league coaches

### Dorie Harrison

• SEC Freshman of the Week (1/30)

### Alyssa Rice

- SEC WBB Leadership Council Chair
- SEC Representative for NCAA Competition Committee
- Lisa Leslie Award Watch List

### MITCHELL TOP 10 SEC WINS

Kentucky women's basketball head coach Matthew Mitchell has had a great tenure with the Wildcats and earned 103 career wins in Southeastern Conference play. That win total ranks him second amongst active coaches in the league in career SEC head coaching wins and 10th all-time. An updated career win list is below.

- 1. 306 Pat Summitt, Tennessee
- 2. 273 Andy Landers, Georgia
- 3. 141 Van Chancellor, Ole Miss/LSU (100 - Ole Miss / 41 - LSU)
- 4. 139 Joe Ciampi, Auburn
- 5. 132 Sue Gunter, LSU
- 6. 120 Sharon Fanning, Kentucky/Miss. State (29 - Kentucky / 96 - Mississippi State)
- 7. 115 Melanie Balcomb, Vanderbilt
- 8. 113 Carol Ross, Florida/Ole Miss (84 - Florida / 29 - Ole Miss)
- 9. 114 Gary Blair, A&M/Arkansas\* (60 - A&M / 54 - Arkansas)

### 10. 106 - MATTHEW MITCHELL, KENTUCKY\*

- 11. 104 Dawn Staley, South Carolina\*
- 12. 96 Rick Moody, Alabama
- \* denotes active coach

### **COMEBACK CATS**

The Cats are 95-59 (.616) in "close games" (games decided by 10 points or fewer) under Matthew Mitchell. UK is 1-0 in close games this season, including a come-from-behind win at Washington State.

### **BIGGEST COMEBACKS**

7.

9.

10.

- Miami (Ohio), 53-34, 16:27 in second half, (won, 77-71) 11/21/00 1. -19
- 2. -18 Miami (Ohio), 14:35 in second half, (won, 108-102, OT) 12/21/02
  - MTSU, 31-13, 3:54 in first half (also down 46-29, 14:29 in 2nd half) (won, 68-66) 1/8/89 -18
- 4. -17 Oregon State, 38-21, 2:29 in first half (won 73-70) 11/25/04
  - -17 WKU, 30-47, 17:09 in second half, (won 76-63) 12/22/03
  - -17 Villanova, 19-2, 11:52 in first half (won 63-54) 12/29/96
  - -16 Louisville, 32-16, 6:44 in first half (won 77-68) 12/7/14
  - South Carolina, 30-46 in second half, (won, 78-74) 2/14/13 -16
  - Vanderbilt, 53-37, 11:19 in second half (won, 74-68) 1/6/89 -16
  - -16 Ole Miss, 24-8, 6:51 in first half (won, 69-61) 2/8/07
- 11. -15 Mississippi State, 54-39, 15:18 in second half (won, 76-67) 3/6/15
- Baylor, 40-26, 18:31 in the second half (won, 74-64) 11/17/14 12. -14
  - Louisville, 21-7, 11:16 in first half (won 69-64) 12/1/13 -14
    - -14 Louisville, 35-21, 15:08 in second half (won, 48-47) 2/2/12
    - -14 Florida, 20-6, 12:46 in first half (won, 71-67) 3/2/12
    - Mississippi St., 40-26, 18:52 in second half, (won, 76-65) 3/6/10 -14
    - -14 Xavier, 40-26, 18:49 in second half (won, 67-62) 3/24/05
    - -14 Toledo, 32-18, 5:43 in second half (won, 85-76) 3/24/90

    - -14 Auburn, 22-8, 8:36 in first half (won 91-90 2OT) 2/2/86

### **BIGGEST COMEBACKS IN THE MITCHELL ERA**

- Louisville, 32-16, 6:44 in first half (won 77-68) 12/7/14 1. -16
  - -16 South Carolina, 30-46 in second half, (won, 78-74) 2/14/13
- 3. Mississippi State, 54-39, 15:18 in second half (won, 76-67) 3/6/15 -15
- 4. -14 Baylor, 40-26, 18:31 in the second half (won, 74-64) 11/17/14
  - -14 Louisville, 21-7, 11:16 in first half (won 69-64) 12/1/13
    - -14 Louisville, 35-21, 15:08 in second half, (won, 48-47) 12/2/12
    - -14 Florida, 20-6, 12:46 in first half, (won, 71-67) 3/2/12
    - Mississippi St., 40-26, 18:52 in second half, (won, 76-65) 3/6/10 -14
    - -13 Auburn, 25-12, 9:52 in first half, (won, 73-71) 1/19/14

    - Arizona State, 37-25, 5:01 in second half, (won, 68-64ot) 11/15/15 -12
    - -12 Cincinnati, 18-6, 13:18 in first half, (won, 58-55) 11/17/08
- 12. -11 Washington State, 30-19, 3:26 in second quarter, (won, 73-68), 11/17/19
  - -11 Middle Tenn., 52-41, 15:41 in second half, (won 81-72) 12/29/10
  - -11 Ole Miss, 36-25, 00:27 in first half, (won 74-68) 1/27/11
  - -11 Middle Tenn., 23-12, 9:54 in first half (won, 68-66 OT) 3/21/08
  - -11 Arkansas, 30-19 in first half (won, 80-74 OT) 2/7/13
  - DePaul, 21-10 in first half (won, 96-85) 12/12/13 -11

### CATS PASS FIRST TRUE-ROAD TEST AT MONTANA

Matthew Mitchell got exactly what he wanted out of Kentucky's first true road test of the season: a victory and a test. After Montana took its only lead of the game in the second quarter and a loud crowd got into the game the Wildcats were staring down a tough road ahead. But after evening the score going into the break, UK outscored Montana 44-27 in the second half to earn the win. The road win was important for the Wildcats, who did not have success on the road early last season. Kentucky didn't earn its first true-road win last season until Jan. 12 against Alabama going 0-5 before that in true road tests.

### **TOP TO BOTTOM SCORING**

With five newcomers on the squad Matthew Mitchell knew before the season started that depth was going to be to his advantage this season after having a short bench the past two years. With 13 eligible players on the team - including five that have played in their first career games this season - UK has shown it has a balanced scoring attack with all 13 players seeing playing time this season and scoring at least one point. Having 13 players score a point in a season is the most players to score at least one point in a season for the Wildcats since the 2012-13 season.

Kentucky has played nine or more players in every game but three, including 11 or more in nine games and 12 or more in seven games. The bench has not only played key minutes, but scored key baskets. UK has had 10 or more players score a point in seven games, including 11 or more in three games. All five newcomers not only played in the season opener, but scored, helping UK win the bench point battle 36-11 against Sacramento State. UK also won the bench point battle 28-0 against GWU and 33-13 against Morehead State. UK had a season-high 46 bench points against Evansville.

UK's freshmen posts shined against Tennessee Tech as KeKe McKinney started and scored nine points with five rebounds, while Dorie Harrison and Tatyana Wyatt came off the bench. Harrison scored seven points and seven rebounds,  $\overset{,}{10}$  while Wyatt had 12 points, three rebounds, three blocks and two assists. All five

newcomers combined to play 70 minutes against Evansville, scoring 37 points. Wyatt paced the squad with her first career double-double, earning 20 points with 10 rebounds.

UK had a 23-4 edge in bench points against Florida, including 12 from Amanda Paschal and seven from Dorie Harrison. UK was 31-10 in bench points against Arkansas and 17-10 against LSU.

### SPECIALTY STATS GIVING UK THE EDGE

Kentucky's success the past few seasons could be attributed to its success in the specialty stats. Below is a look at how the Wildcats have used these typically very important stats to their advantage:

Points in the Paint UK 694, Opps. 646 Points off Turnovers UK 409, Opps. 331 **Second-Chance Points** UK 393, Opps. 206 Fast Break Points UK 100, Opps. 89 **Bench Points** UK 401, Opps. 331

### **CATS VS. RANKED TEAMS**

Kentucky is 0-6 this season against teams either ranked or receiving votes in the national listings, falling at No. 9 Baylor, No. 3 Louisville, No. 24 Cal, No. 7 Tennessee, No. 19 Texas A&M and No. 10 South Carolina. UK does have a win against Washington State, who was receiving votes in the Preseason AP Top 25 and is currently top 100 in the NCAA RPI.

In order to be one of the nation's best, you have to play against the nation's best. In 2016-17, Kentucky was 3-7 against ranked opponents with wins against then-No. 14 Miami (Fla.), then-No. 12 Oklahoma and then-No. 3 Mississippi State. In 44 years of varsity women's basketball, Kentucky has 88 wins over ranked opponents, including 47 of those wins coming under Matthew Mitchell.

### **TOUGH SCHEDULE CONTINUES**

UK will have a chance to earn wins against highly ranked teams as it has four more games against teams either ranked or receiving votes in either poll, including three coming against top-10 teams. In the AP Top 25, UK is scheduled to play vs. No. 2 Mississippi State (twice), No. 7 South Carolina and No. 15 Missouri.

In the Coaches' Top 25, UK will play No. 2 Mississippi State (twice), No. 8 South Carolina and No. 15 Missouri.

### RICE LOOKING TO END CAREER WITH BEST SEASON

Senior post Alyssa Rice is having her best season as a Wildcat so far in 2017-18. The native of Reynoldsburg, Ohio, has five or more rebounds in 18 games, including 13 games of seven or more rebounds. Rice has two double-doubles this season with a career-high 19 points and 10 rebounds against Marshall before a career-high 12 rebounds and 11 points at Miami (Fla.) Offensively, she is hitting 49.0 percent from the field and has scored seven or more points in 12 games. Against Marshall, Rice shot a career best 72.7 percent from the field in games of five or more field goal attempts.

In the season opener vs. Sacramento State, Rice had four points and seven rebounds with a block. She followed that with a team-best 11 points against Gardner-Webb with eight rebounds and two blocks. Rice had a near double-double against Montana and Wash. State with 8 points, 9 rebounds vs. the Griz before 9 points and 8 rebounds vs. the Cougars. She had another near double-double against Auburn with 14 points and nine rebounds.

The native of Reynoldsburg, Ohio, has played in 117 career games with 67 career starts, averaging 4.1 points per game and 3.9 rebounds per game throughout her career. So far this season, Rice is averaging 7.3 points and 6.6 rebounds per game.

### MURRAY IS UK'S ALL-EVERYTHING PLAYER

Taylor Murray showed everyone last season that she is a special player and needs to continue to improve her consistency for the Wildcats to be successful. The junior started strong and seems to have found her old self. Murray is averaging 11.8 points per game and 4.3 rebounds per game. Murray has led Kentucky in scoring six times, rebounding three times, assists 16 times, steals 15 times and blocked shots twice. Her overall stat lines show her versatility and impact on the Wildcats.

In her last seven games, Murray is averaging 17.3 points per game with 35 assists and 22 steals. She is hitting 55.0 percent from the field and is 7-of-15 from long range.

The hot streak started against Florida, scoring 19 points on 8-of-12 shooting including 2-of-2 from long range. The guard no doubt gained confidence in the game evidence by hitting a huge 3 with :54 left in the game to put Kentucky on top 54-49 and secure the win. She had a season-best 23 points at Vandy and followed with 17 points against South Carolina and an impressive 20 points and 10 assists vs. Bama becoming the first UK player to do that in a SEC game in program history.

Murray led all scorers with 22 points, adding five rebounds and three assists vs. Sacramento State in the season opener. She went 8-of-12 from the field, 1-of-3 from 3 and 5-of-5 from the free-throw line in the game. Murray posted her third career double-double at Montana with 18 points and 12 rebounds and followed that performance by flirting with a triple-double at Washington State with 13 points, eight assists and seven rebounds.

### "MA-MO" TURNING INTO LETHAL WEAPON

Junior Maci Morris - known by her teammates as "Ma-Mo" - knew she was going to have to increase her game overall to be the player that she and the staff wanted her to be this season. She's done just that by leading Kentucky in scoring with 15.6 points per game. Morris is also averaging 3.7 rebounds per game and has hit a team-best 52 3s this season.

The guard has scored in double figures in every game but three this season (the last two due to limited minutes due to injury). Morris really got her offense going in the second half vs. Washington State where she scored 17 points in the second half only, hitting three 3s. She followed that with 19 points and five 3s against Morehead State. Against Marshall, Morris hit three 3s to score 15 points with two assists and two steals. Morris really shined against Baylor, scoring a game-high 22 points with five rebounds and hit five 3s. She led UK in scoring again vs. Tennessee Tech with 16 points, 6 rebounds and three blocked shots. Against Evansville, Morris was lights off from the floor going 8-of-9 from the field, including 4-of-5 from 3 for 20 points and three assists. She tied her season high with 22 points at Texas A&M going 9-of-18 from the field with three rebounds and four assists.

Earlier this season she hit nine straight 3-point attempts after going 3-for-3 in the second half vs. Baylor, 2-for-2 vs. Tennessee Tech and hit her first four tries against Evansville.

Morris has been rebounding better and defending better this season evidence by her first career double-double against Gardner-Webb with 10 points and 10 rebounds. She also ranks second on the team in steals and third in blocks.

Morris only played 21 minutes against Georgia and 20 minutes at Florida due to a bruised knee she sustained in practice. She missed the game against Vanderbilt but returned against South Carolina scoring a team-high 19 points with two 3s and four assists. She had 16 points and hit two 3s vs. Bama and 11 points against Arkansas. Morris scored a game-high 18 points against Auburn, going 5-of-7 from long range and added 17 points - 15 in the second half - against LSU.

### MORRIS TOP 10 ALL-TIME IN CAREER 3S

Maci Morris is making her way up the all-time 3-point field goals made list at Kentucky. The native of Pineville, Ky., has hit 154 career 3s which ranks her seventh all-time in UK history. Morris needs eight more to tie Jenny Pfeiffer (2003-07) for sixth all-time. So far this season, Morris is 52-of-112 (.464) from long range. She has hit three+ 3s 10 times, including five or more 3s three times.

Morris is only the second player in school history to have 100 or more 3s made at the conclusion of their true sophomore season.

### MORRIS JOINS 1,000 POINT CLUB

Maci Morris became the 33rd player in program history to score 1,000 career points after hitting back-to-back 3s to start the game vs. Auburn. Currently, Morris has 1,031 points. She currently ranks tied for 29th with Debbie Miller and needs 26 more to tie Kim Denkins for 28th all time.

### IF ANYONE CAN - MAKENZIE CANN - CAN

Last year, due to Kentucky's lack of depth in the post, Makenzie Cann had to play in more of a four position in the post when on the floor. And although she excelled by having a great season, she is much more comfortable this season having more flexibility to play around the perimeter.

# **UK IN THE SEC/NCAA STATS**

OK III TITE 2	/LC/I	ICAA -	, , , , , ,		
Team (as of Feb. 6, 2018)					
Category	NCAA	SEC	Stat		
Ast/TO Ratio	67	5	1.04		
Assists	100	8	333		
Assists/game	137	9	13.9		
Blocks	118	9	84		
Blocks/game	140	10	3.5		
Fewest Fouls	211	10	401		
Fewest TOs	73	5	320		
FG%	111	9	41.8		
FG% defense	162	7	39.9		
FT Attempts	163	10	394		
FT Made	137	9	283		
FT%	109	5	71.8		
Personal Fouls/game	144	8	16.7		
Rebound margin	139	9	2.0		
Rebounds	133	10	875		
Rebounds/game	232	12	36.4		
Scoring Defense	122	8	62.8		
Scoring Margin	111	8	62.8		
Scoring Offense	125	10	68.0		
Steals	168	8	175		
Steals/game	209	8	7.3		
3FG% defense	203	11	32.0		
3FG made	132	7	144		
3FG/game	165	7	6.0		
3FG%	50	4	35.8		
TO margin	92	6	2.33		
TOs Forced	198	6	15.6		
TOs/game	40	4	13.3		
W-L%	183	10	50.0		
VV-L70	103	10	50.0		
ı	ndividua	al			
Category	NCAA	SEC	Stat		
Ast-TO ratio- Murray	43	4	2.38		
Assists-Murray	96	6	100		
Assists/game - Murra	av 139	8	4.2		
FG Made- Morris	134	8	132		
FG%- Morris	141	10	46.5		
Final pts- Morris	152	12	359		
FT%- Murray	47	4	84.3		
Minutes- Murray	109	3	800:00		
Pts/game- Morris	179	13	15.6		
Steals- Murray	59	4	56		
Steals/game- Murray		4	2.33		
3PFG made- Morris	102	3	52		
3FG/game- Morris	137	5	2.26		
3FG%- Morris	6	1	46.4		
			10.4		

### **STAT SUPERLATIVES**

Here are some UK career statistical superlatives among current players:

### Most Games Played:

117 Alyssa Rice

### Most Games Started:

89 by Maci Morris

### **Consecutive Games Started:**

47 by Alyssa Rice

### Games with Double-Figure Scoring:

	2017-18	Career
Maci Morris	20	58
Taylor Murray	14	41
Jaida Roper	6	6
Tatyana Wyatt	6	6
Makenzie Cann	8	14
Alyssa Rice	8	11
Jessica Hardin	0	1
Dorie Harrison	4	4
Amanda Paschal	4	4
KeKe McKinney	3	3

# Current Streak of Consecutive Games with Double-Figure Scoring:

7 by Taylor Murray

5 by Maci Morris

1 by KeKe McKinney, Amanda Paschal

### Games with Double-Figure Rebounding:

	<u> 2017-18</u>	<u>Career</u>
Makenzie Cann	3	3
Alyssa Rice	3	3
Taylor Murray	1	3
Maci Morris	1	1
Tatyana Wyatt	1	1
KeKe McKinney	1	1

# Consecutive Games with Double-Figure Rebounding:

n/a

### Games with a Double-Double:

	2017-10	Career
Makenzie Cann	2	2
Alyssa Rice	2	2
Taylor Murray	2	4
Maci Morris	1	1
Tatyana Wyatt	1	1

# Consecutive Games with Double-Double: n/a

<b>40-point games:</b> n/a	2017-18	Career
<b>30-point games:</b> n/a	2017-18	Career
<b>20-point games:</b> Maci Morris Taylor Murray Makenzie Cann	2017-18 5 3	Career 6 6 1
Tatyana Wyatt	1	1

### Consecutive 20-point games:

n/a

### Consecutive Games with a 3-pointer:

5 by Maci Morris

1 by KeKe McKinney

1 by Amanda Paschal

1 by Makenzie Cann

### Consecutive Games with at least one steal:

13 by Taylor Murray 6 by Makenzie Cann

3 by Amanda Paschal

Cann, who has started every game this season, was huge for the Wildcats in the early going. She is averaging 6.2 points per game and 3.5 rebounds per game while sitting second with 36 made 3s. Cann has two double-doubles this season with 15 points and 10 rebounds each against Washington State and Morehead State.

### ROPER FITTING RIGHT IN FROM THE START

Watch the Kentucky women's basketball team huddle together right before time expires on the 60-minute pregame clock and you will see guard Jaida Roper in the middle of the huddle getting her teammates pumped up for the game. That is just how the fiery guard operates, never shy and always looking to encourage her teammates. That mentality has spilled over to her on-court development.

The native of Memphis, Tenn., played in 32 games last season with two starts. She started her sophomore season strong by scoring a career-high nine points with three assists vs. Sacramento State. Roper was 3-for-6 form the field, 1-for-2 from 3 and 2-for-2 from the free-throw line. She followed by breaking that career high with 10 points and two assists against GWU in 25 minutes. Roper recorded her third straight career game at Montana with 14 points, five rebounds and three assists, making several key shots late in the shot clock.

Roper is currently averaging 6.3 points per game while sitting second on the team with 53 assists. Roper had five assists and five rebounds against Marshall before 12 points and one assist against Baylor. She had an impressive line vs. Tennessee Tech with seven points, six assists and four rebounds before 10 points and six assists against Evansville. Roper did not play at Miami (coach's decision) but started her first game of the season against Louisville. She missed the LSU game in concussion protocol.

### HARRISON. MCKINNEY SHINNING IN SEC PLAY

It has been a great few weeks for freshman posts Dorie Harrison and KeKe McKinney, who has been huge in Kentucky's success the past few weeks.

Harrison has scored in double figures in three of her last five games, improving her career high point total all three times. Against South Carolina, Harrison had 11 points with seven rebounds before 15 points and five rebounds against Alabama. The native of Nashville, Tenn., topped those with 16 points and four rebounds against Arkansas. UK is 3-1 this season when she scored 10 or more points.

McKinney has also performed well lately with two career-high performances in her last three games scoring 12 points each against South Carolina and Alabama. Although she didn't score in double figures against Arkansas, she had a career-high 12 rebounds. McKinney has started the last four games and has played 26 or more minutes in each of the last five games. Against Auburn, McKinney tied her career high with 35 minutes played and scored nine points with seven rebounds. She scored 10 points vs. LSU.

### ANYAGALIGBO TO MISS 2017-18 DUE TO INJURY

Junior Ogechi Anyagaligbo will miss the 2017-18 season due to sustaining a torn ACL in Kentucky's exhibition game vs. Southern Indiana. Anyagaligbo, who missed the 2016-17 season due to NCAA Transfer rules, was expected to add depth in the post this season. She transfer to UK in the summer of 2016 after being named the America East Conference Rookie of the Year following her freshman season at Stony Brook. Anyagaligbo had successful surgery to repair her torn ACL on, Nov. 22.

### MURRAY NAMED PRESEASON ALL-SEC 2ND TEAM

Junior guard Taylor Murray was tabbed to the Preseason All-Southeastern Conference Second Team by league coaches. Murray earned the honor due to her impressive sophomore season where she started all 30 games she played and averaged 12.2 points per game while leading the Wildcats with 3.9 assists per game. She has lived up the expectations, averaging 11.8 points per game this season while leading UK in assists and steals and sitting second with 4.3 rebounds per game.

### RICE ON NCAA D1 WBB COMPETITION COMMITTEE

Alyssa Rice has been appointed to represent the Southeastern Conference on the NCAA Division I Women's Basketball Competition Committee. Her term begins immediately and continues through June 30, 2018. The NCAA Division I Women's Basketball Oversight Competition Committee is comprised of 12 members and is responsible for reviewing specific areas, and as appropriate, develop and recommend strategic principles in order to maintain the women's college basketball game true to its original rules, playable, watchable, popular and relevant. The committee reviews the areas of student-athlete health and safety, sportsmanship, integrity, game operations, game presentation, technology, and statistical trends.

### RICE NAMED CHAIR OF SEC LEADERSHIP COUNCIL

Alyssa Rice has been named by her peers in the league as the chair of the 2017-18 Southeastern Conference Women's Basketball Leadership Council. The SEC Basketball Leadership Council met in September in Birmingham with each men's and women's basketball program sending one representative. Rice was selected by the women's council as the chair and represented the SEC as an SEC autonomy representative during the NCAA Convention in January. She will also attend a portion of the SEC Spring Meetings in May, and potentially the SEC Athletics Directors meeting in March. In 2016, the SEC introduced new Student-Athlete Leadership Councils in the sports of football and men's and women's basketball in which, in addition to the conference's longstanding Student-Athlete Advisory Council (SAAC), provide student-athletes with additional opportunities to engage with campus leaders and conference office staff.

### RICE ON LISA LESLIE AWARD WATCH LIST

The Naismith Memorial Basketball Hall of Fame and the Women's Basketball Coaches Association announced Alyssa Rice as one of 20 watch list candidates for the 2018 Lisa Leslie Award. Named after the three-time All-American and 1994 National Player of the Year, the annual award in its inaugural year recognizes the top centers in women's NCAA Division I college basketball.

### **NEWCOMERS TO ADD DEPTH IN 2017-18**

Through its success in 2016-17 the Wildcats battled depth only regularly playing seven players. That appears to be fixed heading into 2017-18 as the Wildcats' roster is 13 deep and Coach Mitchell believes he will have all the depth he needs to be successful. Part of that fix is the emergence of five newcomers.

Kentucky's five newcomers are getting some quality time on the floor early this season. The five have combined to play 1,523 minutes so far this season with Harrison, McKinney and Wyatt all earning starts. All five newcomers played and scored in UK's season opener.

UK added junior college transfer Amanda

Paschal, who won a national championship at Gulf Coast State College her freshman season before sitting out last year due to injury. Kentucky also adds four true freshmen who were stars in high school in Dorie Harrison (6-2, F/C, Nashville, Tenn.), KeKe McKinney (6-1, G/F, Knoxville, Tenn.), Kameron Roach (5-6, G, Hopkins, S.C.) and Tatyana Wyatt (6-3, F, Columbus, Ga.). Mitchell describes all five as extremely athletic with a strong work ethic and all four are expected to see minutes this season.

### **CATS HIT CENTURY MARK TWICE IN 2017-18**

Kentucky's best offensive showings have come against Sacramento State and Evansville. The Wildcats scored a season-best 101 points against Sacramento State, including a then-program record 31 first-quarter points. That record was broken against Evansville as UK scored 35 first-quarter points. The 35 points vs. UE is the most points scored in a quarter for UK since going to the four-quarter format in 2015-16.

The Wildcats' scored 100 or more points in two of its first nine games, marking the first time UK has done that to start a season since 2013-14. This was only the second time under Matthew Mitchell that UK has scored 100+ twice in its first nine games. Kentucky has scored 100+ under Mitchell 18 times and sit 18-0 in those games.

### MITCHELL MOVES INTO ELITE SEC COMPANY

Kentucky's dominating 89-57 victory over Ole Miss on Jan. 26, 2017 was an historic one for Kentucky head coach Matthew Mitchell. The win was his 97th all-time in SEC play as a head coach, which ranked him 10th all-time on the SEC's career wins list. UK's win at Arkansas on Feb. 16 was Mitchell's 100th career SEC win.

Since arriving in Lexington in 2007, Mitchell has led Kentucky to unprecedented success. On top of leading UK to its first SEC Regular Season Championship in 30 years in 2012, Mitchell has four SEC Tournament title game appearances, nine top-four finishes in the league and has coached 18 all-conference performances, including four SEC Player of the Year honors.

Mitchell won his 250th game at Kentucky against Florida on Jan. 11, 2018. Including the storied history of the UK MBB program, he is the fifth Kentucky Basketball head coach to win 250 games with the Wildcats joining Adolph Rupp, Joe B Hall, Tubby Smith and John Calipari.

### SHOOTING WORK CONTINUES TO PAY OFF

After the 2014-15 season, Coach Mitchell put a point of emphasis on Kentucky becoming a better shooting team, asking his Wildcats to increase their field goal percentage from that season - which was 38% - to 42-45%.

The 2015-16 team responded by putting in a ton of offseason work and working hard on their shooting during preseason practice. It worked as the Wildcats shot 45.5% from the field that season, which was the highest field-goal percentage for a UK team since 1989-90, while its 35.6% from 3 was the highest since 2002-03. Overall, UK ranked top-10 in single-season UK history in points, scoring margin and field goals made, while its 154 3-pointers made and 475 assists just missed the top 10 by two 3-pointers and five assists.

The Wildcats strong shooting continued last season as UK hit 42.7% from the field, which was the third highest field-goal percentage since 2005-06. UK hit 169 3s last year, which was the sixth most in a single season in program history.

### AKHATOR, EPPS SELECTED IN WNBA DRAFT

Evelyn Akhator and Makayla Epps began their professional careers in the Women's National Basketball Association as both were selected in the 2017 WNBA Draft. Akhator was selected third overall by the Dallas Wings, becoming the highest draft pick in school history. Akhator is the third player in program history to be a first-round selection and the first since A'dia Mathies in 2013. Epps became the fifth Matthew Mitchell coached player to be selected, going 33rd overall to the Chicago Sky.

Akhator and Epps are the first Kentucky players selected in the WNBA Draft since DeNesha Stallworth was taken 25th overall in the 2014 draft. In his 10-year tenure with the Wildcats, Matthew Mitchell has had five players selected in the WNBA Draft. Victoria Dunlap was the second-ever UK player selected back in 2011, while Mathies was previously the highest pick in school history going 10th in 2013.

### MITCHELL INKS 2 HIGH SCHOOL STARS TO NLIS

Matthew Mitchell continues to sign some of the best high school basketball players in the country to play at Kentucky as he inked high school stars Blair Green (Harlan, Ky.) and Rhyne Howard (Cleveland, Tenn.) to National Letters of Intent on Nov. 8.

Green is a four-start prospect by ESPN.com which ranks her as the ninth best wing in the 2018 class. Green had a great junior season for Harlan County High School averaging 23.1 points per game, 7.2 rebounds per game and hit 53.8% from the field, including 43.8% from 3.

All-Star Girl's Report ranks Howard as the eighth best player overall in the 2018 class while ESPN tabbed her the 10th best guard in the class. Howard averaged 19.6 points per game, 7.2 rebounds per game, 4.6 steals per game, 3.8 assists per game and 1.2 blocks per game as a junior at Bradley Central High School. She scored 647 points last year for the Bears, hitting 55 percent from the field, 40 percent from 3 and 74 percent from the free throw line.

### HOWARD, GREEN ON NAISMITH HS WATCH LIST

Kentucky WBB signees Rhyne Howard (Cleveland, Tenn.) and Blair Green (Harlan, Ky.) have been named to the 2017 Naismith Girls' High School Watch List, which annually names the top player in high school basketball. Howard and Green are two of 50 players nationally to make the list. Howard was named to the mid-season top 25 in early January while both have been tabbed nominees for the 2018 McDonald's All-American Game.

### THE MAGIC "80"

The Wildcats hold a remarkable 341-23 (.936) record since 1974 when scoring 80 points or more. The last loss came at South Carolin on Feb. 26, 2017 when the Cats fell 95-87 in the regular-season finale. UK is 95-5 (.950) under Mitchell when scoring 80 points or more, including a 3-0 mark this season.

### **UK IN OVERTIME**

UK is 29-26 all-time in overtime games, including a 10-3 mark under Matthew Mitchell, who is 12-5 in his 11-year career as a head coach in extra minutes.

### KENTUCKY ALL-TIME

Kentucky is 795-527 (.601) in its 43rd year of varsity women's basketball, including 253-112 (.693) in 11 seasons under Matthew Mitchell. Win No. 750 came against Auburn on Jan. 17, 2016 in Memorial.

# CATS IN RECORD BOOK ...

### Career 3PFG Made

- 1. Sara Potts, 271
- 2. Jennifer O'Neill, 197
- 3. A'dia Mathies, 177
- 4. Keyla Snowden, 176
- 5. Stacey Reed, 175
- 6. Jenny Pfeiffer, 162
- 7. MACI MORRIS, 154
- 8. Tiffany Wait, 115
- 9. Sam Mahoney, 113
- 10. Bria Goss, 112

### Career Blocks

- 1. Sarah Elliott, 195
- 2. Victoria Dunlap, 178
- 3. Valerie Still, 156
- 4. Azia Bishop, 152
- 5. J. Humphrey, 107
- 6. Leslie Nichols, 102
- 7. Samarie Walker, 96
- 8. Laura Meadows, 95
- 9. Rita Adams/Shantia Owen, 81
- --- ALYSSA RICE, 79

### 1,000 Point Club

- 1. Valerie Still, 2,763
- 2. A'dia Mathies, 2,014
- 3. Victoria Dunlap, 1,846
- 4. Leslie Nichols, 1,797
- 5. Makayla Epps, 1,790
- 6. Samantha Mahoney, 1,601
- 7. Pam Browning, 1,598
- Sara Potts, 1,563
   Sarah Elliott, 1,502
- 10. Elisabeth Lukschu, 1,488
- 11. Selia "SeSe" Helm, 1,487
- 12. Stacey Reed, 1,482
- 13. Jennifer O'Neill, 1,449
- 14. Tiffany Wait, 1,445
- 15. Jodie Whitaker, 1,433
- 16. Kristi Cushenberry, 1,358
- 17. Belitta Croley, 1,339
- 18. Bria Goss, 1,318
- 19. Stacy McIntyre, 1,215
- 20. Maria Donhoff, 1,187
- 21. LaTonya McDole, 1,180
- 22. Lea Wise, 1,179
- 23. Patty Jo Hedges, 1,176
- 24. Jocelyn Mills, 1,170
- 25. Karen Mosley, 1,135
- 26. Janet Timperman, 1,080
- 27. Tedra Eberhart, 1,071
- 28. Kim Denkins, 1,057
- 29. **MACI MORRIS, 1,031**Debbie Miller, 1,031
- 31. Laura Meadows, 1,024 Janee Thompson, 1,024
- 33. Sandy Harding, 1,023
- --- TAYLOR MURRAY, 876

### MITCHELL TURNS PROGRAM AROUND

In 2009-10, Coach Mitchell implemented the "40 minutes of dread" style of play. Although UK doesn't play that style as much anymore, it started Kentucky on an impressive run of success.

- Recorded an impressive 220-79 overall record, including a 135-22 mark at home.
- Won 20-plus games every year, averaging 26.5 wins over the last seven years.
- · Advanced to a school-record eight straight NCAA Tournaments, including three Elite Eight trips during that span with 15 NCAA Tournament wins.
- Nine top-four SEC finishes, including winning the SEC regular season title in 2012, its first in 30 years.
- Advanced to the SEC Tournament championship game four times
- Four SEC Player of the Year Award Winners
- Two SEC Freshman of the Year Winners

### 20+ WIN SEASONS UNDER MITCHELL

The Wildcats have won 20 or more games 18 times in 43 years of varsity basketball, including a school-record eight in a row. It's important to note that UK had just 10 20-win seasons in its first 33 years of varsity women's basketball, but has eight in 10 seasons of the Matthew Mitchell era.

### THE KENTUCKY WBB COACHING STAFF HAS ...

Combined the Kentucky women's basketball coaching staff has compiled over 80 years of experience at the Division I level, including coaching or playing in a combined 38 NCAA Tournaments with eight Final Fours, four national championships and a WNBA Championship. Elzy and Butts are in their second stint in Lexington after serving on Mitchell's staffs before. Butts was an associate head coach on Mitchell's first staff at Kentucky before Elzy joined the staff for four successful seasons. Dunn, who is a Women's Basketball Hall of Famer, has over 40 years of coaching experience, including three decades in the collegiate ranks.

### **RECAPPING THE 2016-17 SEASON**

Kentucky is coming off a 22-11 record last season that saw the Wildcats make a school-record eighth straight appearance in the NCAA Tournament. The Wildcats also hosted the first and second rounds of the event for the fourth straight season. UK finished No. 18 in The Associated Press Top 25 and No. 25 in the USA Today/Coaches Top 25. It was the eighth straight season the Wildcats have finished inside the top 25 of both national listings. Mitchell's 2016-17 squad, which finished with the No. 14 overall RPI in the final NCAA RPI report, played the second-toughest schedule in the nation in 2016-17 with 25 of its 33 games being played against teams that finished in the top 100 of the NCAA RPI report. The Wildcats played 13 games against top-25 RPI teams with four wins, while it had six wins against RPI top 50 teams.

### CATS TABBED TO WBCA ACADEMIC TOP 25

UK ended the 2016-17 season with a 3.492 team grade point average, which ranked 24th nationally in the Women's Basketball Coaches Association's Academic Top 25 Team Honor Roll. Kentucky is the only Southeastern Conference team to make the WBCA Academic Top 25 and one of only three teams to claim the honor while also sitting top 20 in the final Association Press Top 25.

Matthew Mitchell has put an emphasis on academics since arriving on campus as the Wildcats have had a 3.0 team GPA or better each of the last 14 nine semesters. Last fall, the Wildcats posted a

3.517 team GPA, which was the highest GPA for a semester in the Mitchell era. UK followed that with a 3.464 team GPA in the spring with four players earning 4.0s. UK earned a 3.3 team GPA in the fall of 2017. Under Mitchell, 34 Wildcats have been tabbed to the SEC Academic Honor Roll and 100 percent of Mitchell's players have received their degrees.

### SIX CATS PLAYING OVERSEAS

Kentucky women's basketball currently has six alumnae who signed professional contracts to play overseas for the 2017-18 season.

- · Azia Bishop is playing for Feko Ilgaz in Turkey.
- Bria Goss is playing for Maccabi Raanana in
- DeNesha Stallworth and Jennifer O'Neill are playing Artego Bydg. in Poland.
- Janee Thompson is playing for Mark in
- Evelyn Akhator is playing for Dynamo NR in Russia.
- Makayla Epps is playing for Hoops Club in Lebanon.

### A WINNING INSTITUTION

Both the Kentucky men's and women's basketball team have been national contenders the past few years with great success on the court. UK has tallied a 576-134 combined record between its two programs since 2009-10. That record includes a 273-27 mark in Lexington. UK was one of three schools to have both men's and women's programs as a top four seed in the 2016 NCAA Tournament.

Both the UK men's and women's basketball teams have posted an eighth straight 20-win season in 2016-17. Kentucky is one of just three institutions (Duke and BYU) in the NCAA that have seen both their men's and women's basketball programs tally 20 or more wins in the last eight straight seasons.

### MATTHEW AND JENNA MITCHELL DONATE \$1 MILLION TO UK ATHLETICS

In June of 2014, Coach Matthew Mitchell and his wife, Jenna, pledged \$1 million over the next 10 years to the University of Kentucky Athletics Department, The donation will provide UK Athletics \$100,000 per year over the next 10 years to be used for a variety of capital projects, including updates and renovations for football. The donation is the largest ever given by a UK athletics employee to the athletics department.

Matthew and Jenna have been very active in the Lexington community since arriving in Lexington. In October 2016. Matthew and Jenna were presented the Community Service Award by the Urban League of Lexington.

### **RUPP ARENA CHOSEN FOR 3 STRAIGHT NCAA** REGIONAL TOURNAMENTS

For the first time since the women's basketball Final Four in 1986, Rupp Arena and the University of Kentucky hosted the NCAA regional tournament in 2016 and 2017 and will again 2018 for women's basketball. In 2018, Lexington will again play host at Rupp Arena, joined by Albany, N.Y. (Times Union Center), Kansas City, Mo. (Sprint Center) and Spokane, Wash. (Spokane Veterans Memorial Arena), with regional play taking place March 23-26.

# WHEN WAS THE LAST TIME ...

### **SCORING**

A player scored 40+ points: 42, Makayla Epps vs. Miss. State, 1-12-15 A player scored 30+ points: 30, Makayla Epps vs. Belmont, 3-17-17 A player scored 25+ points: 30, Makayla Epps vs. Belmont, 3-17-17 A player scored 20+ points: 20 by Taylor Murray vs. Alabama, 1-25-18 Player came off the bench to score 20 or more points: 20, Tatyana Wyatt vs. Evansville, 12-5-17

Two players score 20 or more points in a game: 20 by Maci Morris/ Tatyana Wyatt, vs. Evansville, 12-5-17

Three players had 20 or more points in a game: vs. Morehead St., 11-18-15 (28, Alexis Jennings; 22, Janee Thompson; 21 Makayla Epps)

Two players score 30 points or more in a game: n/a

A player record five or more consecutive 20-plus point games: 7 by Kim Denkins (27 vs. Indiana, 12-8-95; 22 vs. Florida, 12-16-95; 20 vs. Syracuse, 12-21-95; 24 vs. Miami (OH), 12-32-95; 21 vs. Duke, 12-29-95; 31 vs. N.C. State, 12-30-95; 20 vs. Ole Miss, 1-3-96)

A player record four or more consecutive 20-plus point games: 4 by Makayla Epps (20 vs. Ole Miss, 1-26-17; 20 at Missouri, 1-30-17; 23 vs. South Carolina, 2-2-17; 23 vs. Vandy, 2-5-17)

A player record three or more consecutive 20-plus point games: 3 by Makayla Epps (31 vs. South Carolina, 3/4/17; 30 vs. Belmont, 3-17-17; 21 vs. Ohio State, 3-19-17)

A player record back-to-back 20-plus point games: 3 by Makayla Epps (31 vs. South Carolina, 3/4/17; 30 vs. Belmont, 3-17-17; 21 vs. Ohio State, 3-19-17)

A player record back-to-back 30-plus point games: Makayla Epps 31 vs. S. Carolina, 3-4-17; 30 vs. Belmont, 3-17-17

A player score 15 or more points in the 1st half: 18, Maci Morris vs. Evansville, 12-5-17

A player score 15 or more points in the 2nd half and OT: 15, Maci Morris vs. LSU, 2-4-18

A player score 20+ points in the 1st half: 20, Taylor Murray vs. Sacramento State, 11-10-17

A player score 20+ points in the 2nd half and OT: 22, Evelyn Akhator vs. Miss. State, 2-23-17

A player hit a last-second shot to win the game: Makayla Epps vs. Mississippi State, 2-23-17 (hit the game-winning basket with 8.7 remaining in the contest to put Kentucky up 77-75 in OT)

A freshman score 25 points or more: 27, Alexis Jennings vs. Tennessee State, 12-28-14

All five starters in double figures: vs. Oklahoma, 3-21-16 No player scored in double figures: vs. LSU, 1-16-03

### **DOUBLE-DOUBLES**

A player record a double-double: Taylor Murray (20pts/10asts), vs. Alabama, 1-25-18

10-20 Game: Evelyn Akhator (14pts/23rebs), vs. Ohio State, 3-19-17 20-20 Game: Valerie Still (42 pts/20 rbs) vs. Charleston, 12-19-82 20-10 Game: Taylor Murray (20pts/10asts), vs. Alabama, 1-25-18 30-10 Game: Victoria Dunlap (33 pts/18 rbs) vs. Butler, 11-15-09

More than one player with a double-double in the same game: Evelyn Akhator (20 pts/11 rbs) and Taylor Murray (11 pts/13 rbs) at LSU, 1-19-17

Three players with a double-double in the same game: Alexis
Jennings (28pts/13rebs), Evelyn Akhator (12pts, 16rebs),
Makayla Epps (21pts, 11rebs,12asts) vs. Morehead State, 11-18-15

A player record back-to-back double-doubles: Makenzie Cann (2) (15pts/10rebs) at Wash. State, 11-19-17; (15pts/10rebs) vs. Morehaed State, 11-22-17

More than one player record back-to-back double-doubles: Victoria Dunlap (11 pts/12 rbs) and Eleia Roddy (13 pts/10 rbs) vs. NCAT, 1-1-09; Victoria Dunlap (20 pts/15 rbs) and Eleia Roddy (11 pts/10 rbs) vs. Miami (Ohio), 1-3-09

Double-Double in Points and Rebs: Alyssa Rice (11pts/12rebs), at

Miami (Fla.), 12-10-17

Double-Double in Points and Assists: Taylor Muray (20 pts/10 ast) vs. Alabama, 1-25-18

Double-Double in Points and Blocks: n/a

**Double-Double in Points and Steals:** Leslie Nichols (18 pts/11 steals) vs. Louisville, 2-14-86

A player record four or more consecutive double-doubles: 5 by Evelyn Akhator (10pts/14rebs) vs. Washington, 3-25-16, (18pts/10rebs) vs. Miami, 11-11-16, (28pts/13rebs) vs. Albany, 11-12-16, (17pts/11rebs) vs. New Hampshire, 11-17-16, (12pts/14rebs) at Colorado, 11-19-16

A player record five or more consecutive double-doubles: 5 by Evelyn Akhator (10pts/14rebs) vs. Washington, 3-25-16, (18pts/10rebs) vs. Miami, 11-11-16, (28pts/13rebs) vs. Albany, 11-12-16, (17pts/11rebs) vs. New Hampshire, 11-17-16, (12pts/14rebs) at Colorado, 11-19-16

A player record a triple-double in a game: (2nd in school history)
Makayla Epps, vs. Morehead State, (21pts, 12ast, 11 rebs) 11-18-15

A player record a perfect game (at least five FGs made): Makayla Epps vs. Middle Tennessee, 12-12-14 (6-of-6 FGs)

**5** or more players score in double figures: 5 at Arkansas (1-29-18) - Harrison (16), Cann (12), Murray (12), Morris (11), Paschal (10)

6 or more players score in double figures: 6 vs. New Hampshire (11-17-16) - Makenzie Cann (20), Eveyln Akhator (17), Makayla Epps (14), Jessica Hardin (11), Alyssa Rice (10), Maci Morris (10)

7 or more players score in double figures: 8 vs. Lipscomb (11-21-13) - Stallworth (14), Walker (10), Thompson (16), Goss (18), Evans (12), O'Neill (11), Pinkett (15), Harper (12)

### **FIELD GOALS**

Made 12 FG in a game: 12, Makayla Epps vs. S. Carolina, 3-4-17
Made 13 FG in a game: 13, Makayla Epps vs. Washington, 3-25-16
Made 14 FG in a game: 18, Makayla Epps vs. Mississippi State, 1-12-15
Made 15 FG in a game: 18, Makayla Epps vs. Mississippi State, 1-12-15
Made 16 FG in a game: 18, Makayla Epps vs. Mississippi State, 1-12-15
Made 17 FG in a game: 18, Makayla Epps vs. Mississippi State, 1-12-15
Made 18 FG in a game: 18, Makayla Epps vs. Mississippi State, 1-12-15

### FIELD GOALS ATTEMPTED

Attempted 29 FG in a game: 30, Makayla Epps vs. Miss. State, 1-12-15 Attempted 28 FG in a game: 30, Makayla Epps vs. Miss. State, 1-12-15 Attempted 26 FG in a game: 26, Maci Morris vs. Cal, 12-21-17 Attempted 25 FG in a game: 26, Maci Morris vs. Cal, 12-21-17 Attempted 24 FG in a game: 26, Maci Morris vs. Cal, 12-21-17 Attempted 23 FG in a game: 26, Maci Morris vs. Cal, 12-21-17 Attempted 22 FG in a game: 26, Maci Morris vs. Cal, 12-21-17 Attempted 21 FG in a game: 26, Maci Morris vs. Cal, 12-21-17 Attempted 20 FG in a game: 26, Maci Morris vs. Cal, 12-21-17

### THREE-POINTERS

A player with 5 in a game: 5, Maci Morris vs. Auburn, 2-1-18
A player with 6 in a game: 6, Makenzie Cann, vs. New Hamp., 11-17-16
A player with 7 in a game: \*7, Sara Potts vs. Chattanooga, 3-20-05 (7-14)
Attempted 10 or more in a game: 10, Jennifer O'Neill vs. Vandy, 3-5-15

### **FREE THROWS**

Made 10 FT in a game: 10, Taylor Murray at Missouri, 1-30-16
Made 11 FT in a game: 12, Makayla Epps at Ole Miss, 01-21-16
Made 12 FT or more in a game: 12, Makayla Epps at Ole Miss, 01-21-16
Attempted 10 FT in a game: 10, Makayla Epps vs. Vandy, 2-5-17
Attempted 11 FT in a game: 12, Evelyn Akhator, vs. Wash. St., 12-21-16
Attempted 12 FT in a game: 12, Evelyn Akhator, vs. Wash. St., 12-21-16
Attempted 15 or more FTs in a game: 15, Makayla Epps vs. Miami, 11-11-16

### WHEN WAS THE LAST TIME ...

Hit 100% (10 or more attempts): Taylor Murray, 01-30-17 (10-10)

### REBOUNDS

A player with 10+ rebounds: 12, KeKe McKinney at Arkansas, 1-29-18 A player with 11+ rebounds: 12, KeKe McKinney at Arkansas, 1-29-18 A player with 12+ rebounds: 12, KeKe McKinney at Arkansas, 1-29-18 A player with 13+ rebounds: 23, Evelyn Akhator vs. Ohio St., 3-19-17 A player with 14+ rebounds: 23, Evelyn Akhator vs. Ohio St., 3-19-17 A player with 15+ rebounds: 23, Evelyn Akhator vs. Ohio St., 3-19-17 A player with 16+ rebounds: 23, Evelyn Akhator vs. Ohio St., 3-19-17 A player with 17+ rebounds: 23, Evelyn Akhator vs. Ohio St., 3-19-17 A player with 18+ rebounds: 23, Evelyn Akhator vs. Ohio St., 3-19-17 A player with 19+ rebounds: 23, Evelyn Akhator vs. Ohio St., 3-19-17 A player with 20+ rebounds: 23, Evelyn Akhator vs. Ohio St., 3-19-17 A player with 21+ rebounds: 23, Evelyn Akhator vs. Ohio St., 3-19-17 A player with 25+ rebounds: \*27, Valerie Still vs. National College, 2-9-82 A player with back-to-back games with 15+ rebounds: Evelyn Akhator 15 rebs at Alabama (1-12-17); 16 rebs vs. Georgia (1-15-17)

**10+ Rebs in three consecutive games:** 3, Evelyn Akhator (3-4-17 to

10+ Rebs in four consecutive games: 5, Evelyn Akhator (3-25-16 -11-19-16)

10+ Rebs in five consecutive games: 5, Evelyn Akhator (3-25-16 -11-19-16)

10+ Rebs in six consecutive games: 7, Eleia Roddy (2008) Two players grab 10+ rebounds in a game: 11, Akhator; 13, Murray at LSU, 1-19-17

Three players grab 10+ rebounds in a game: 16, Akhator; 13, Jennings; 11, Epps vs. Morehead State, 11-18-15

### ASSISTS

A player with 8 or more assists in a game: 10, Taylor Murray vs. Alabama, 1-25-18

A player with 9 or more assists in a game: 10, Taylor Murray vs. Alabama, 1-25-18

A player with 10 or more assists in a game: 10, Taylor Murray vs. Alabama, 1-25-18

A player with 11 or more assists in a game: 11, Taylor Murray vs. Florida, 2-19-17

A player with 12 or more assists in a game: 12, Makayla Epps vs. Morehead State, 11-18-15

### **BLOCKS**

A player with 5 or more blocks in a game: 5, Dorie Harrison vs. Evansville, 12-5-17

A player with 6 or more blocks in a game: 6, Alexis Jennings vs. Oklahoma, 3-21-16

A player with 7 or more blocks in a game: \*7, DeNesha Stallworth vs. Texas A&M, 2-18-13

### STEALS

A player with 5 steals in a game: 5, Taylor Murray vs. Auburn, 2-1-18 A player with 6 steals in a game: 7, Taylor Murray at Vandy, 1-15-18 A player with 7 steals in a game: 7, Taylor Murray at Vandy, 1-15-18 A player with 8 steals in a game: 9, A'dia Mathies vs. Neb.-Omaha, 11-23-11 A player with 9 steals in a game: 9, A'dia Mathies vs. Neb.-Omaha, 11-23-11 A player with 10 steals in a game: 10, Erica Jackson vs. EKU, 2-16-99 A player with 11 or more steals in a game: \*11, Leslie Nichols vs. Louisville, 2-14-86

### MINUTES

Played every minute of a game: 40 Taylor Murray vs. LSU, 2-4-18 Played over 40 minutes: 44, Makayla Epps/Evelyn Akhator vs. Miss. State, 2-23-17

Louisville, 12-4-16

Played over 50 minutes: 51, Kastine Evans vs. Baylor - 40T, 12-6-13

### **FOULS**

Four or more UK players foul out in a game: Jennifer Humphrey, Sarah Elliott, Chanté Bowman, Brittany Edelen vs. Louisville, 12-3-06

### THE LAST TIME KENTUCKY...

Won a game by 20 or more pts: +25 (79-54) vs. Alabama, 1-25-18 Won an SEC game by 20 or more pts: +25 (79-54) vs. Alabama, 1-25-18 Won a game by 30 or more pts: +38 (100-62) vs. Evansville, 12-5-17 Won an SEC game by 30 or more pts: +32 (89-57) vs. Ole Miss, 1-26-17 Won a game by 40 or more pts: +49 (92-53) vs. UNH, 11-17-16 Won an SEC game by 40 or more points: +44 (97-53) vs. Auburn, 1-20-13 Won a game by 50 or more pts: +54 (85-31) vs. UNC Asheville, 3-19-16 Won an SEC game by 50 or more pts: \*+53 (100-47) vs. Miss. State, 1-17-13

Won a game by 60 or more pts: +68 (92-24) vs. Jackson St., 11-29-15 Won a game by 70 or more pts: +75 (100-25) vs. Jacksonville St.,

Scored 100 pts or more in a game: 100 vs. Evansville, 12-5-17 Scored 100 pts or more in an SEC game: 108 vs. Ole Miss, 2-13-14 Scored 90 points or more in a game: 100 vs. Evansville, 12-5-17 Scored 90 points or more in three straight games: 96 vs. Wagner, 11-10-13; 103 vs. Georgia Southern, 11-13-13; 96 vs. Central Michigan, 11-17-13

Scored 90 points or more in four straight games: 4 - 96 vs. Wagner, 11-10-13; 103 vs. Georgia Southern, 11-13-13; 96 vs. Central Michigan, 11-17-13, 116 vs. Lipscomb 11-12-13

Scored 80 points or more in a game: 100 vs. Evansville, 12-5-17 Scored 50 points or more in the first half: 55 vs. Evansville, 12-5-17 Scored 50 points or more in the second half: 50 vs. Florida, 3-4-16 Scored 60 points or more in first half: 60 vs. Grambling, 12-29-13 Scored 60 points or more in second half: 60 vs. Ole Miss, 2-13-14 Lost a game by 20 or more points: -24 (87-63) vs. UofL, 12-17-17 Lost a game by 30 or more points: -30 (93-63) vs. South Carolina, 3-5-16 Lost a game by 40 or more points: -44 (39-83) vs. Tennessee, 1-27-2001 Lost an SEC game by 40 or more pts: -44 (39-83) vs. Tennessee, 1-27-01 Lost a game by 50 or more points: -72 (38-110) vs. Tennessee, 1-21-01 **Lost a game by 60 or more points:** -72 (38-110) vs. Tennessee, 1-21-01 **Lost a game by 70 or more points:** -72 (38-110) vs. Tennessee, 1-21-01 Allowed 100 points: 130 by Baylor, 12-6-13

Allowed 90 or more points: 90 by Baylor, 11-30-17 Scored fewer than 50 points: 42 vs. Georgia, 1-7-17 Scored fewer than 40 points: 36 vs. LSU, 12-18-2005

Scored fewer than 25 points in a half: 20 (1st) vs. South Carolina, 1-21-18 Scored fewer than 20 points in a half: 20 (1st) vs. South Carolina, 1-21-18 Held opponent to 50 points or fewer: 48 vs. Auburn, 2-1-18 Held opponent to 40 points or fewer: 34 vs. Gardner-Webb, 11-12-17 Held opponent to 30 points or fewer: 24 by Jackson St., 11-29-15

Held opponent to 20 pts or fewer in the 1st half: 18 at Florida, 1-11-18 Held opponent to 20 pts or fewer in the 2nd half: 18 vs. Gardner-Webb,

Held SEC opp. to 20 pts or fewer in the 1st half: 18 at Florida, 1-11-18 Held an opponent to 10 points or fewer in the first half: \*9 by Charleston Southern, 12-10-04

Held an opponent to 10 points or fewer in the second half: \*7 by Jackson St., 11-29-15

Won a game after trailing at the half: at Wash. State, 11-19-17 (35-34) Won a game after trailing 10+ at the half: at Arizona St., 11-15-15 (29-17) Won an SEC game after trailing at the half: vs. Miss. ST., 2-23-17, (31-30) Won after trailing at the half at home: vs. Miss. State, 2-23-16 (31-30) Won a game after trailing at the half on the road: at Wash. State, 11-19-17 (35-34)

# WHEN WAS THE LAST TIME ...

```
Scored 100 or more points and lost: n/a
Scored 80 points or more and lost: at S. Carolina, 2-26-175 (95-87)
Scored 50 points or fewer and won: 48 vs. Louisville, 12-2-12
Game decided by one point: vs. Tennessee, 1-25-16 (W, 64-63)
Game decided by two points: vs. LSU, 2-4-18 (L, 72-70)
Game decided by three points: vs. Florida, 1-11-18 (56-53)
Shot 50 percent or better vs. non-conference opponent: 64.7% (33-
    of-51) vs. Alabama, 1-25-18
Shot 50% or better vs. SEC opponent: 51.9% (27-of-52) vs. LSU,
Shot 50 percent or better in consecutive games: two - NKU (55.2%)
    12-2-15; Louisville (51.8%) 12-10-15
Shot 55 percent or better: 64.7 vs. Alabama, 1-25-18
Shot 60 percent or better: 64.7 vs. Alabama, 1-25-18
Shot 70 percent or higher in a half: 72.0 (2nd half) vs. Alabama, 1-25-18
Shot 60 percent or higher from 3: 61.1 vs. Colorado, 11-22-15
Shot 30 percent or lower: 25.6 vs. Cal, (18-of-68), 12-21-17
Shot 20 percent or lower: 20.0 vs. Georgia, (12-of-60), 3-02-07
Shot 15% or lower in a half: 13.6 (1st half) vs. USC (3-of-22), 3-2-08
Held an opponent to lower than 30 percent: 27.8% (15-of-54) by
    Georgia, 1-7-18
Held an opponent to lower than 20 percent: 15.6% (7-of-45)
    by Jackson State, 11-29-15
Held an opponent to lower than 15 percent in a half: 4.2% (2nd half)
    vs. Jackson State, 11-29-15
Opponent shot 50 percent or better: 60.4% by South Carolina
    (32-of-53), 1-21-18
Opponent shot 60 percent or better: 60.4% by South Carolina
    (32-of-53), 1-21-18
Opponent shot 50 percent or better in consecutive games: Two
    straight - Florida, 58.0% (29-of-50), 1-31-16; South Carolina, 52.0%
    (26-of-50), 2-4-16
Did not hit a 3-pointer: vs. Middle Tenn., 12-9-16 (0-of-9)
Held opponent without a 3-pointer: Texas A&M (0-3), 2-28-16
Held consecutive opponents without a 3-pointer: Delaware State,
    11-10-12 (0-of-0) and Baylor, 11-13-12 (0-3)
Opponent hit 10 or more 3-pointers: 10 by Florida, 1-11-18
Hit 10 or more 3-pointers: 11 at Baylor, 11-30-17
Hit 11 or more 3-pointers: 11 at Baylor, 11-30-17
Hit 12 or more 3-pointers: 12 vs. New Hampshire, 11-17-16
Hit 13 or more 3-pointers: *14 vs. Mississippi State, 1-8-12 (14-of-30)
Pulled down 60 or more rebounds: *67 vs. Morehead State, 11-18-15
Pulled down 65 or more rebounds: *67 vs. Morehead State, 11-18-15
Had 20 or more Reb. than Opp: 25 vs. Marshall, 11-26-17 (47-22)
Had 30 or more assists in a game: 32 vs. Morehead St., 11-18-15
Had 20 or more assists in a game: 20 vs. LSU, 2-4-18
Had 20 or more assists in three straight games: 4 - 32 vs. Morhead
    St.,11-18-15; 24 vs. Colorado 11-22-15; 26 vs. Eastern Michigan
    11-25-15; 22 vs. Jackson State 11-29-15
Had 20 or more assists in four straight games: 32 vs. Morhead St.,
    11-18-15; 24 vs. Colorado 11-22-15; 26 vs. Eastern Michigan 11-25-
    15; 22 vs. Jackson State 11-29-15
Had 20 or more assists in five straight games: 26 vs. Louisville
    (2/23/82); 25 vs. Alabama (2/26/82); 29 vs. LSU (2/27/82), 27 vs.
    Tennessee (2/28/82) and 24 vs. Illinois (3/14/82)
Had 19 or more blocks in a game: *19 vs. North Carolina A&T, 12-6-05
Had 10 or more blocks in a game: 10 vs. Evansvillee, 12-5-17
Opponent had 10 or more blocks in a game: 10 vs. Ohio State, 3-19-17
Had 10 or more steals in a game: 16 vs. Auburn, 2-1-18
Had 20 or more steals in a game: 24 vs. Georgia Southern, 11-13-13
Had 25 or more steals in a game: *28 vs. West Virginia, 12-12-93
```

Opponent had 10 or more steals in a game: 10 by LSU, 2-4-18 Forced 30 or more turnovers in a game: 37 vs. Jackson State, 11-29-15 Forced 30 or more turnovers in an SEC game: 31 vs. Tennessee, 3-3-13 Forced 40 or more turnovers in a game: \*49 vs. ARK-Pine Bluff, 12-11-11 Committed 30 or more turnovers in a game: 30 at Florida, 1-31-16 Committed 30 or more turnovers and won: 34 vs. Green Bay, 3-19-12 Committed five turnovers or fewer: 5 vs. New Hampshire, 11-17-16 Committed 10 turnovers or fewer in a non-con game: 6 vs. Evansville, 12-5-17

Committed 10 turnovers or fewer in an SEC game: 9 at TAMU, 1-8-18

Opponent committed fewer than 10 turnovers: 6 by Ohio St., 3-19-17 Attempted 40 FT: 42 vs. Tennessee St., 3-20-15

Attempted fewer than five FT: 4 vs. South Carolina, 1-13-11

Made 30 FT: 31 vs. Tennessee St., 3-20-15

Made 40 FT: 49\* vs. Baylor, 12-6-13

Hit 100 percent from the free-throw line (min. 10 made): \*12-of-12 vs. Missouri, 1-13-13

Won an overtime game: vs. Miss. State, 2-23-17, (78-75) (H) 10T Lost an overtime game: vs. Arizona State, 12-11-16 (73-71) (A) 10T Played a double-overtime game: vs. Miss. State, 2-12-15 (92-90) (H) Played a triple-overtime game: vs. Baylor, 12-6-13 (133-130) (N) 40T Played a quadruple-overtime game: vs. Baylor, 12-6-13 (133-130) (N) 40T Started three freshmen in a game: (Evans, Conwright, Drake) vs. UTC, 12-11-10

Started four freshmen in a game: (Mendeng, Helm, Hawthorne, Stoglin) vs. Tennessee, 1-27-2001

**Defeated a Top-5 opponent:** 2-23-17 - #22/rv UK 78 - #3/2 vs. Miss. State 75 (OT) (H)

**Defeated a Top-10 opponent:** 2-23-17 - #22/rv UK 78 - #3/2 vs. Miss. State 75 (OT) (H)

**Defeated a Top-25 opponent:** 2-23-17 - #22/rv UK 78 - #3/2 vs. Miss. State 75 (OT) (H)

**Defeated a Top-25 non-conference opponent at home:** 12-1-16 - #17 UK 82 - #12 Oklahoma 68 (H)

Defeated a Top-25 non-conference opponent on the road: 11-15-15 - #17/18 UK 68 - #15/15 Arizona State 64 (A)

Defeated a Top-25 opponent at a neutral site: 3-4-16 #13/13 UK 92 - #25/24 Florida 69 (N) - SEC Tournament Quarterfinals

Defeated a Top-10 SEC opponent at home: 2-23-17 - #22/rv UK 78 - #3/2 vs. Miss. State 75 (OT) (H)

Defeated a Top-25 SEC opponent at home: 2-23-17 - #22/rv UK 78 - #3/2 vs. Miss. State 75 (OT) (H)

Defeated a Top-25 opponent on the road: 2-18-16 - #16/16 UK 83 - #14/14 Mississippi State 60 (A)

Defeated a Top-25 SEC opponent on the road: 2-18-16 - #16/16 UK 83 - #14/14 Mississippi State 60 (A)

Defeated a Top-10 opponent on the road: 12-7-14 - UK 77 - #7/7 Louisville 68 (A)

**Defeated a Top-10 SEC opponent on the road:** 2-16-14 - UK 75 - #8/8 Tennessee 71 (A)

Was defeated by an unranked opp. (while ranked) at home: vs. Texas A&M (77-68), 1-8-17 (#24/rv)

Was defeated by an unranked opp. (while ranked) on the road: at Miami (Fla.) (54-65), 12-10-17 (#20/23)

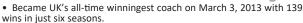
Was defeated by an unranked opp. (while ranked) at a neutral site: vs. Illinois (77-71), 11-27-14 (#9/10)

\* Denotes a school record

# Head Coach Matthew Mitchell

# **UK's All-Time Winningest Coach**

# 11th Season at Kentucky



- Including the storied history of the UK MBB program, he is the fifth Kentucky Basketball head coach to win 250 games with the Wildcats joining Adolph Rupp, Joe B Hall, Tubby Smith and John Calipari.
- Has 106 career SEC wins, which ranks 10th most in league history
- Two-time AP SEC Coach of the Year (2010 & 2012).
- Led UK to postseason event every season. (2 WNIT, 8 NCAA)
- School-record eight consecutive NCAA Tournament appearances.
- Three NCAA Elite Eight finishes. (2010, 2012 and 2013)
- Five Sweet 16 appearances. (2010, 2012, 2013, 2014, 2016)
  Led UK to its first SEC Regular Season Championship in 30 years during the 2011-12 season.
- Nine top-four finishes in the SEC in his 10 seasons.
- Four SEC Tournament title game appearances in the last six years. (2010, 2011, 2013, 2014)
- 132 consecutive appearances in the AP Top 25 poll from 2009-10 to 2016-17 (eighth longest streak in poll history.)
- School-record eight straight 20-win seasons.
- Compiled an impressive 154-35 (.814) mark at home (includes Rupp Arena), including a 134-22 (.858) over the last nine seasons.
- Led UK to a school-record 30 wins in 2012-13.
- Led UK to a school-record 13 SEC wins in 2011-12 and 2012-13.
- Sixteen NCAA Tournament wins.
- Forty-seven wins over ranked opponents, including 16 over top 10.
- Eight top-20 recruiting classes, including the nation's fifth-ranked class in 2009-10 and 2012-13 and 18th-ranked class in 2017-18.
- Has coached 18 All-Conference Performers, including two who were named SEC Player of the Year in Victoria Dunlap (twice) and A'dia Mathies (twice), two who were SEC Freshman of the Year win-

ners in A'dia Mathies and Bria Goss, and two SEC (Co) 6th Women of the Year winners in Keyla Snowden and Jennifer O'Neill (2014 and 2015).

- A UK player won the AP SEC Player of the Year 4 straight years, the 1st SEC school to accomplish that feat.
- Under his leadership, 34 different players have been named to the SEC Academic Honor Roll, seven have been All-SEC Freshmen honorees, three were named All-Americans, including just the second State Farm/WBCA All-American in school history in Victoria Dunlap and one player (Chelsea Chowning) was named an Academic All-American, the first in school history.
   Five WNBA draft picks, including three in the first round Dunlap was UK's first WNBA first round draft
- Five WNBA draft picks, including three in the first round Dunlap was UK's first WNBA first round draft pick when she was chosen as the 11th overall pick in the 2011 WNBA Draft and A'dia Mathies was selected 10th overall by the Los Angeles Sparks in the 2013 draft. Last year, Evelyn Akhator became UK's highest ever pick when she went third overall to the Dallas Wings before Makayla Epps went 33rd overall to Chicago. DID YOU KNOW?
- Coach Mitchell and his three brothers (David, Mark, Stephen) are all Eagle Scouts.
- Named an honorary Rotarian in the Lexington chapter in 2011.
- Has three daughters, Lacy Lea Arant, Saylor Rose and Presley Blue ... Lacy is a 2012 graduate of Mississippi State ... Daughter, Saylor Rose, is named after former Wildcat, Victoria Essence Rose Dunlap.
- Became a grandfather in October 2017 as Lacy and her husband Stephen had their first son.
- Used to be the lead singer of a band called "Coach Mitchell and the B Team" and is now the lead singer of "Matthew Mitchell and the Go Big Blue Band" which played prior to the football team's season opener at The New CWS.
- Gave \$100,000 of his new seven-year contract (May, 2012) back to the University of Kentucky for academic purposes.
- In 2014, pledged \$1 million over the next 10 years to UK Athletics through the Mitchell Family Foundation.
- In 2016, Matthew and Jenna were presented the Community Service Award by the Urban League of Lexington.

Year 17-18 16-17	School Kentucky Kentucky	Pos. Head Coach Head Coach	Record 12-12 22-11	SEC 4-6 11-5	Postseason n/a NCAA Second Round/SEC Semifinals
15-16	Kentucky	Head Coach	25-8	10-6	NCAA Sweet 16/SEC Semifinals
14-15	Kentucky	Head Coach	24-10	10-6	NCAA Second Round/SEC Semifinals
13-14	Kentucky	Head Coach	26-9	10-6	NCAA Sweet 16/SEC Tournament Finals
12-13	Kentucky	Head Coach	30-6	13-3	NCAA Elite Eight/SEC Tournament Finals
11-12	Kentucky	Head Coach	28-7	13-3	NCAA Elite Eight/SEC Regular Season Champions
10-11	Kentucky	Head Coach	25-9	11-5	NCAA Second Round/SEC Tournament Finals
09-10	Kentucky	Head Coach	28-8	11-5	NCAA Elite Eight/SEC Tournament Finals
08-09	Kentucky	Head Coach	16-16	5-9	WNIT Second Round
07-08	Kentucky	Head Coach	17-16	8-6	WNIT Quarterfinals/SEC Tournament Semifinals
06-07	Morehead St	. Head Coach	14-16		Third-place OVC finish
05-06	Morehead St	. Head Coach	16-13		OVC Tournament Semifinals
04-05	Kentucky	Asst. Coach	18-16		WNIT final four
03-04	Kentucky	Asst. Coach	11-17		-
02-03	Florida	Asst. Coach	9-19		-
01-02	Florida	Asst. Coach	18-11		NCAA Tournament
2000-01	Florida	Asst. Coach	24-6		NCAA Tournament
1999-00	Tennessee	Grad. Asst.	33-4		NCAA Runner-up

### MITCHELL VS. OPPONENTS

Alabama	UK Overall 12-2
Δlahama Δ&M	2-0 2-0
Albany. Alcorn State Appalachian State	1-0 1-0 1-0 1-0
Appalachian State	1-0 1-1 1-0
Arizona State	12-1 12-1
Arkansas Pine-Bluff	2-0 2-0 12-3 12-3
Auburn	4-1
Belmont	2-0 2-0
Binghamton	1-0 1-0 1-0
Boston	1-0
Butler	1-0 1-0 0-1 0-1
Centenary	1-0
Central Michigan	2-0 2-0 1-0 1-0
Chattanooga. Cincinnati College of Charleston Colorado.	2-0 2-0 1-0
Colorado	1-1
Connecticut	U-Z U-Z
Delaware	1-0 1-0
Delaware State. DePaul. Duke	1-0 1-0 2-0 2-0
Duke	2-4 2-4 1-1 1-1
Eastern Illinois	3-1
Eastern Kentucky	3-1 1-0 1-1
Eastern Michigan Evansville FGCU	1-0 1-1
Florida	12-4 12-5
Florida Atlantic	1-0 1-0
Furman	1-0
Georgia	1-0 1-0 9-8 9-8
Georgia Southern.	1-0 1-0
Gonzaga	1-1 1-1 1-0
Florida A&M. Furman Gardner-Webb. Georgia. Georgia Southern. George Washington. Gonzaga Grambling State. Green Bay. Hampton. High Point	1-0 2-0 1-0 1-0
Hampton.	1-0 1-0
Illinois	0-1 0-1
ILIPLII	1-0 1-1
Jackson State Jacksonville State. James Madison	1-0 4-1
James Madison	1-0 1-0
Liberty	1-0 1-0
Lipscomb	2-0 2-0 1-0 1-0
Long Island LSU Louisville	8-9 8-9 6-5 6-5
Marist	2-0 2-0
Marquette	0-1 0-1
McNeese State Miami (Fla.) Miami Ohio.	2-0 2-0 1-1 1-1
Miami Ohio	4-0 4-0 0-2 0-2
Michigan	1-0
Middle Tennessee	6-3 6-3 0-1 0-1 12-1 12-2
Minnesota Mississippi State Mississippi Valley State	12-1 12-2 2-0 2-0
Missouri	5-1 5-1
Morehead State	8-0 8-0
Murray State	1-0 2-3 1-0 1-0
Nebraska	1-0 1-0
New Hampshire	
Northern Kentucky	2-0 2-0
North Carolina	0-1 0-1
North Carolina A&T	1-1
Ohio State	3-1 3-1
Ole Miss	8-3 8-3
Pepperdine	1-0 1-0
Pikeville College	1-0 1-0
Rice	1-0 1-0
Samford	2-0 3-3
Sam Houston State	1-0 1-0 1-0 1-0
South Carolina	10-14 10-14
South Florida	1-0 1-0
Southeast Missouri	1-3
Syracuse	1-0 1-0
Tennessee-Chattanooga	2-0 2-0
Tennessee-Martin	2-0 5-2 3-0 3-0
Tennessee State	2-0 3-4
Texas	4-4 4-4
UNC Asheville	3-0 3-0
Vanderbilt	12-5 12-5
Virginia Tech	1-0 1-0
Washington Washington State	0-1 0-1
Western Kentucky	0-2 0-3
William & Mary	0-1 0-1
Wright State	1-0 1-0
Xavier	0-2 0-3
Yale Total	1-0 1-0 253-112 283-141
·	

# MISCELLANEOUS STATS

		MIDCEL	LAN	EUUSSIAIS					
LEADING SCORER		20-PLUS REBOUNDING GAM	FS						
Taylor Murray	6	TBD		DD. Daintain the naint		ECIALTY S		C	
Maci Morris	14	155		PP - Points in the paint			novers; 2na -	Secona-cr	nance points;
Alyssa Rice	2	SEASON DOUBLE-DOUBLES		FB - Fast break points;	BP - Bench	points			
Tatyana Wyatt	1	Makenzie Cann	2		VENITI	JCKY/OP	DONENT		
Makenzie Cann	1	Maci Morris	1	Onnonent	PP	POT		ED.	ВР
Dorie Harrison	1	Taylor Murray	2	Opponent vs. Sacramento State	48/40	18/9	2nd 17/7	FB 0/0	36/11
Done Harrison	1		2	vs. Gardner-Webb	48/40	17/6	15/2	8/0	28/0
LEADING BEROUNDER		Alyssa Rice		at Montana	26/20	18/10	9/12	6/0	14/22
LEADING REBOUNDER		Tatyana Wyatt	1	at Washington State	26/36	17/10	17/13		12/25
Makenzie Cann	4			vs. Morehead State		20/10	11/16	<u>14/4</u> 2/0	
Dorie Harrison	6	TECHNICAL FOULS		vs. Marshall	28/28				33/13
Maci Morris	2	Kentucky	2	at Baylor	32/18	17/2	<u>18/2</u> 12/11	0/0	14/7
Taylor Murray	3	Matthew Mitchell	1	vs. Tennessee Tech	12/46 36/24	17/22 19/10	21/5	<u>0/4</u> 2/4	19/31 36/10
Alyssa Rice	8	Jaida Roper	1	vs. Evansville	60/24	31/2	22/3		46/12
Tatyana Wyatt	2	Opponent	2	at FGCU		18/18	16/5	<u>8/2</u> 8/7	15/22
Jaida Roper	1			at Miami	40/28 22/38	10/12	10/9	2/14	10/9
KeKe McKinney	4	UK'S FIRST SUBSTITUTION		vs. Louisville	26/36	5/22	8/20	2/14	16/16
Amanda Paschal	1	Jaida Roper	15	vs. Cal					20/1
		Amanda Paschal	6	at MTSU	16/20 20/18	13/17	<u>19/8</u> 2/10	0/8	18/10
LEADER IN ASSISTS		Dorie Harrison	6			14/20		6/2	
Makenzie Cann	4	Tatyana Wyatt	4	vs. Tennessee	24/30	8/12	6/13	0/4	18/4
Dorie Harrison	2	Keke McKinney	4	at Texas A&M	26/18	8/11	11/9	2/0	13/16
Maci Morris	5	Rene Michilliey	4	vs. Georgia	12/22	12/17	7/12	0/4	18/14
		EIDET TO COORE		at Florida	22/18	11/17	13/9	6/2	23/4
Taylor Murray	17	FIRST TO SCORE		at Vanderbilt	26/30	15/17	15/9	8/2	19/26
Kameron Roach	1	Makenzie Cann	3	vs. South Carolina	28/42	23/15	17/7	8/8	13/34
Jaida Roper	6	Dorie Harrison	3	vs. Alabama	36/20	28/10	6/6	0/0	19/14
		Taylor Murray	4	at Arkansas	36/20	25/17	9/9	8/2	31/10
CHARGES DRAWN		Alyssa Rice	5	vs. Auburn	22/26	32/24	18/6	4/6	13/10
Kentucky	33	Maci Morris	6	vs. LSU	28/36	13/21	4/15	4/12	17/10
Alyssa Rice	15	Tatyana Wyatt	2	Total	694/650	409/331	393/218	96/93	501/331
Tatyana Wyatt	2	KeKe McKinney	1	0111701150			"DIIAI /65A		
Jaida Roper	5						/IDUAL/SEA		
Jessica Hardin	1	JUMP BALLS CONTROLLED		(final three min	utes of regu		d overtime in		t game)
LaShae Halsel	1	Kentucky	11	Player		FT-FTA		Pct.	
Amanda Paschal	2	Opponent	14	Makenzie Cann		4-4		1.000	
Taylor Murray	1	орронене		Maci Morris		7-8		.875	
Maci Morris	5	RUNS OF 10 OR BETTER		Alyssa Rice		4-6		.667	
Keke McKinney	1	Kentucky	15	Paige Poffenberger		1-2		.500	
Opponents	6	Opponent	10	Taylor Murray TOTAL		2-2 18-22		1.000 .818	
Kentucky Opponent  5-SEC. OUT-OF-BOUNDS CALLS F	1 1 ORCED	vs. Evansville  LARGEST HALFTIME LEAD (Si at Arkansas	32 EC)						
Kentucky	1	at Arkansas	1,						
Opponent	1	LARGEST HALFTIME DEFICIT							
Орропент	_	vs. Louisville	22	MAGE CONCECUENCE	DOINTS (ST		DOFGE AND		
SHOT CLOCK VIOLATIONS F	ORCED 7			vs Auburn			Florida	HALF DEF	7
Kentucky Opponent	10	vs. Tennessee	16	MOST CONSECUTIVE				ALF DEFIC	T IN SEC WIN
20 DOINT COORING CAREE		LADCECTURE		at Vanderbilt	1	5 vs	. Auburn		7
20-POINT SCORING GAMES		LARGEST UK LEAD	- 20		,				
Maci Morris	5	vs. Gardner-Webb	38	MOST CONSECUTIVE (	•	-,		IALF DEFIC	IT IN SEC WIN
Taylor Murray	3	vs. Morehead State	38	at Vanderbilt	1	5 at	Florida		7
Tatyana Wyatt	1								
		LARGEST UK WIN		LARGEST LEAD IN 1ST			NGEST WIN		
30-POINT SCORING GAMES TBD		vs. Gardner-Webb vs. Evansville	38 38	vs. Evansville	3	2 No	ov. 10-Nov. 2	6	6
				LARGEST DEFICIT IN 1	LST HALF	LC	NGEST SEC	WINNING	STREAK
DOUBLE-FIGURE SCORING	GAMES	LARGEST UK WIN (SEC)		vs. Louisville	2	2 Ja	n. 25-Feb. 1		3
Makenzie Cann	8	vs. Alabama	25		_				-
Taylor Murray	14			LARGEST LEAD IN 2NI	DHAIF	īc	NGEST LOS	ING STRE	ΔK
Maci Morris	20	LARGEST UK DEFICIT		vs. Gardner-Webb			ec. 8-Jan. 7.	51111	8
Tatyana Wyatt	6	at Baylor	33	vs. Morehead State		8	.c. o jan. /.		U
Dorie Harrison	4			vs. Evansville			DCEST MEN	AORIAL O	OL. CROWD
Alyssa Rice	8	LARGEST UK DEFICIT (SEC)		vs. Evalisville	3			IJNIAL C	
Jaida Roper	6	vs. Tennessee	23	LADOCCT DESIGNATION	AID HATE	VS	. Louisville		5,871
•		v3. 10111103300	23	LARGEST DEFICIT IN 2		<del>.</del>	DOEST	4E 600	
Amanda Paschal	4	LABORETHINIOSS		at Baylor	3		RGEST HON		
KeKe McKinney	3	at Baylor	27	LARGEST LEAD IN LOS	ss	VS	. Tennessee	кирр Arei	na) 8,921
DOUBLE-FIGURE REBOUND	GAMES	,		at MTSU		2 <b>LA</b>	RGEST ROA	D CROWI	)
Makenzie Cann	3	LARGEST UK LOSS (SEC)		30 111130	1		Baylor	_ CNO WI	5,356
Maci Morris	1	vs. South Carolina	17	LARGEST 1ST HALF DI	EEICIT INI M		Dayioi		2,330
Taylor Murray	1	.s. south carolina	1,				DCECT NEU	TDAL CDC	WD.
Alyssa Rice		MAGET CONSEQUENCE BOUNT		at Washington State	1		RGEST NEU	I NAL CK	עעע
	.)	MOST COMMENTATIONS DOMAIN				7.0	חי		
•	3 1	ws Marshall				TB	SD		
Tatyana Wyatt KeKe McKinney	3 1 1	vs. Marshall	20			TB	SD		

0

### LaShae Halsel • 6-0 • Forward • Junior

### BOWLING GREEN, KY. (WARREN CENTRAL HS)



### 2017-18 (Junior)

- Has six points this season, and is 3-of-3 from the floor.
- Scored her first career points against Morehead State on Nov. 22, scoring two points with one rebound and one assist in three minutes of action.
- Recorded her first career assist vs. Gardner-Webb on Nov. 12.
- Saw three minutes of action in the season opener vs. Sacramento State, grabbing one defensive board.
- Physical post/wing that has worked hard to improve her game since walking on to the program in the fall of 2016.
- Saw action in seven games last season, recording four rebounds and one block in 12 minutes.

		Haise	. 5 202		unic by	Guine	o tu tio				
Opponent	Min	FG-A	3PT-A	FT-A	O-D-T	PF	Α	то	BS	ST	PTS
vs. Sacramento St.	3	0-0	0-0	0-0	0-1-1	0	0	0	0	0	0
vs. Gardner-Webb	2	0-0	0-0	0-0	0-0-0	0	1	0	0	0	0
at Montana				DN	P - Coach	's Decisi	on				
at Washington St.				DN	P - Coach	's Decisi	on				
vs. Morehead St.	3	1-1	0-0	0-0	0-1-1	0	1	1	0	0	2
vs. Marshall	3	1-1	0-0	0-0	0-0-0	0	0	1	0	0	2
at Baylor				DN	P - Coach	's Decisi	on				
vs. Tennessee Tech	3	1-1	0-0	0-0	0-0-0	0	0	0	0	0	2
vs. Evansville	2	0-0	0-0	0-0	0-1-1	0	0	0	0	0	0
at FGCU				DN	P - Coach	's Decisi	on				
at Miami (Fla.)				DN	P - Coach	's Decisi	on				
vs. Louisville				DN	P - Coach	's Decisi	on				
vs. California				DN	P - Coach	's Decisi	on				
at Middle Tennessee				DN	P - Coach	's Decisi	on				
vs. Tennessee				DN	P - Coach	's Decisi	on				
at TAMU				DN	P - Coach	's Decisi	on				
vs Georgia				DN	P - Coach	's Decisi	on				
at Florida				DN	P - Coach	's Decisi	on				
at Vanderbilt				DN	P - Coach	's Decisi	on				
vs. South Carolina				DN	P - Coach	's Decisi	on				
vs. Alabama	2	0-0	0-0	0-0	0-0-0	0	0	0	0	0	0
at Arkansas	1	0-0	0-0	0-0	0-0-0	0	0	0	0	0	0
vs. Auburn	2	0-0	0-0	0-0	0-0-0	0	0	0	0	0	0
vs. LSU				DN	P - Coach	's Decisi	on				
at Missouri											
at Mississippi St.											
vs. Arkansas											
at South Carolina											
at Ole Miss											
vs. Mississippi St.											
* Started game											

Halsel's 2017-18 Game-by-Game Statistics

# 2017-18 Season Highs

POINTS:	2, 3x, last vs. Tennessee Tech, 12/03/17
FGM:	1, 3x, last vs. Tennessee Tech, 12/03/17
FGA:	1, 3x, last vs. Tennessee Tech, 12/03/17
FTM:	-
FTA:	-
3FGM:	-
3FGA:	-
O-REBOUNDS:	-
D-REBOUNDS:	1, 3x, last vs. Evansville, 12/05/17
TOTAL REBOUN	DS: 1, 3x, last vs. Evansville, 12/05/17
Assists:	1, twice, last vs. Morehead State, 11/22/17
BLOCKS:	-
STEALS:	-
MINUTES:	3, 4x, last vs. Tennessee Tech, 12/03/17

### Career Highs

2, 3x, last vs. Tennessee Tech, 12/03/17
<u> </u>
1, 3x, last vs. Tennessee Tech, 12/03/17
2 vs. Radford, 12/18/16
-
-
-
2 vs. Radford, 12/18/16
1, 5x, last vs. Evansville, 12/05/17
DS: 3 vs. Radford, 12/18/16
1, twice, last vs. Morehead State, 11/22/17
1 vs. Radford, 12/18/16
-
3, 5x, last vs. Tennessee Tech, 12/03/17

### Extras

	17-18	Career
Scored 10+ Points	-	-
Scored 15+ Points	-	-
Scored 20+ Points	-	-
Made 3+ 3FG	-	-
Double-figure Rebounds	-	-
Double-doubles	-	-
3+ Assists	-	-
2+ Steals	-	-
Led UK in Scoring	-	-
Led UK in Rebounds	-	-
Led UK in Assists	-	-
Led UK in Steals	-	-
Led UK in Blocks	-	-

### LaShae Halsel's Career Stats

Year	GP-GS	MIN	FG-FGA	PCT	3FG-FGA	PCT	FT-FTA	PCT	OFF-DEF	TOT-AVG	PF-FO	Α	TO	BLK	ST	PTS-AVG
2016-17	7-0	12-1.7	0-3	.000	0-0	.000	0-0	.000	2-2	4-0.6	1-0	0	0	1	0	0-0.0
2017-18	9-0	21-2.3	3-3	1.000	0-0	.000	0-0	.000	0-3	3-0.3	0-0	2	2	0	0	6-0.7
TOTAL	16-0	33-2.1	3-6	.500	0-0	.000	0-0	.000	2-5	7-0.4	1-0	2	2	1	0	6-0.4

2

### Paige Poffenberger • 5-8 • Guard • Sophomore

### Morgantown, W.Va. (Morgantown HS)



Trondrational, Private Torian

- Joined the team as a walk-on in the fall of 2016, and has been given more and more
  playing time due to her strong effort and hustle on the defensive end.
- Scored her first basket of the season against Marshall, adding one rebound and one steal.
- Hard-nosed player who prides herself in her defensive intensity.
- Played in 21 games during her freshman campaign, averaging 5.9 minutes per game.
- Scored 19 total points on the 2016-17 season with 15 rebounds and six steals.

### 2017-18 Season Highs

POINTS:	4 vs. Georgia, 01/07/18
FGM:	1, 3x, last vs. Auburn, 02/01/18
FGA:	2, 4x, last vs. Georgia, 01/07/18
FTM:	4 vs. Georgia, 01/07/18
FTA:	4 vs. Georgia, 01/07/18
3FGM:	
3FGA:	1, twice, last vs. Tennessee Tech, 12/03/17
O-REBOUNDS:	
D-REBOUNDS:	2 vs. Georgia, 01/07/18
TOTAL REBOUN	DS: 2 vs. Georgia, 01/07/18
Assists:	1 at Montana, 11/16/17
BLOCKS:	-
STEALS:	2 at Vanderbilt, 01/15/18
MINUTES:	14 vs. Georgia, 01/07/18

### **Career Highs**

POINTS:	5 vs. TAMU, 01/08/17
FGM:	2 vs. TAMU, 01/08/17
FGA:	5 vs. New Hampshire, 11/17/16
FTM:	4 vs. Georgia, 01/07/18
FTA:	4 vs. Georgia, 01/07/18
3FGM:	1, twice, last vs. TAMU, 01/08/17
3FGA:	2 vs. Missouri, 01/05/17
O-REBOUNDS:	1, twice, last vs. New Hampshire, 11/17/16
D-REBOUNDS:	4 at Alabama, 01/12/17
TOTAL REBOUN	DS: 4 at Alabama, 01/12/17
Assists:	1 , twice, last at Montana, 11/16/17
BLOCKS:	
STEALS:	3 vs. Vanderbilt, 02/05/17
MINUTES:	18 vs. Ole Miss, 01/26/17

### Extras

_			
	17-18	Career	
Scored 10+ Points	-	-	
Scored 15+ Points	-	-	
Scored 20+ Points	-	-	
Made 3+ 3FG	-	-	
Double-figure Rebounds	-	-	
Double-doubles	-	-	
3+ Assists	-	-	
2+ Steals	1	2	
Led UK in Scoring	-	-	
Led UK in Rebounds	-	-	
Led UK in Assists	-	-	
Led UK in Steals	-	-	
Led UK in Blocks	-	-	

Opponent	Min	FG-A	3PT-A		O-D-T	PF	Α	TO	BS	ST	PTS
vs. Sacramento St.					P - Concu						
vs. Gardner-Webb				DN	P - Concu	ssion Pr	otocol				
at Montana	4	0-2	0-1	0-0	0-0-0	1	1	0	0	0	0
at Washington St. DNP - Coach's Decision											
vs. Morehead St.	5	0-0	0-0	0-0	0-0-0	1	0	0	0	0	0
vs. Marshall	4	1-1	0-0	0-0	0-1-1	0	0	0	0	1	2
at Baylor				DN	P - Coach	's Decisi	on				
vs. Tennessee Tech	9	0-1	0-1	0-0	0-0-0	1	0	0	0	0	0
vs. Evansville	6	0-2	0-0	0-0	0-0-0	0	0	0	0	0	0
at FGCU					P - Coach						
at Miami (Fla.)				DN	P - Coach	's Decisi	on				
vs. Louisville DNP - Coach's Decision											
vs. California				DN	P - Coach	's Decisi	on				
at Middle Tennessee	5	1-2	0-0	0-1	0-0-0	1	0	0	0	0	2
vs. Tennessee				DN	P - Coach	's Decisi	on				
at TAMU	9	0-0	0-0	2-2	0-0-0	2	0	0	0	0	2
vs Georgia	14	0-2	0-2	4-4	0-2-2	3	0	1	0	1	4
at Florida	3	0-0	0-0	1-2	0-1-1	0	0	1	0	0	1
at Vanderbilt	7	0-0	0-0	0-0	0-0-0	1	0	1	0	2	0
vs. South Carolina				DN	P - Coach	's Decisi	on				
vs. Alabama	1	0-0	0-0	0-0	0-0-0	0	0	0	0	0	0
at Arkansas	1	0-0	0-0	0-0	0-0-0	0	0	0	0	0	0
vs. Auburn	2	1-1	0-0	0-0	0-0-0	0	0	0	0	0	2
vs. LSU				DN	P - Coach	's Decisi	on				
at Missouri											
at Mississippi St.											
vs. Arkansas											
at South Carolina											
at Ole Miss											
vs. Mississippi St.											
* Started game											

Poffenberger's 2017-18 Game-by-Game Statistics

### Paige Poffenberger's Career Stats

Year	GP-GS	MIN	FG-FGA	PCT	3FG-FGA	PCT	FT-FTA	PCT	OFF-DEF	TOT-AVG	PF-FO	Α	TO	BLK	ST	PTS-AVG
2016-17	21-0	123-5.9	7-19	.368	2-6	.333	3-4	.750	2-13	15-0.7	11-0	1	9	0	6	19-0.9
2017-18	13-0	70-5.4	3-11	.273	0-3	.000	7-9	.778	0-4	4-0.3	10-0	1	3	0	4	13-1.0
TOTAL	34-0	193-5.7	10-30	.333	2-9	.222	10-13	.769	2-17	19-0.6	21-0	2	12	0	10	32-0.9

3

### KEKE McKinney • 6-1 • Forward • Freshman

### KNOXVILLE, TENN. (FULTON HS)



### 2017-18 (Freshman)

- Had double-digit scoring vs. LSU on Feb. 4 for the third time in her career with 10 points.
- Recorded a career-high four assists vs. Auburn to go with nine points and seven boards.
- Led Kentucky on the boards with a career-high 12 rebounds against Arkansas.
- Matched her career high with 12 points in the win over Alabama, playing a career-high 35 minutes in the contest.
- Had a breakout game vs. No. 10 South Carolina, scoring a career-high 12 points and matching her career high with seven rebounds.
- Made a season-high two 3s against Middle Tennessee on Dec. 28.

McKinney's 2017-18 Game-by-Game Statistics

- Made her first career start at No. 9/9 Baylor.
- Against Morehead State on Nov. 22, added a team/career high three blocks.
- A four-star prospect by ESPN.com, which tabbed her the 88th overall player in the 2017 class, including the 17th best wing
- An impressive wing that led Fulton High School to a state tournament berth and 27 wins her senior season, averaging a double-double with over 16 points and 11 rebounds per game
- All-around athlete that can play multiple positions and really defend the post or the perimeter.

			•		Game-k	•					
Opponent	Min	FG-A	3PT-A		O-D-T	PF	Α	то	BS	ST	PTS
vs. Sacramento St.	12	1-5	0-3	1-2	1-1-2	1	0	1	0	2	3
vs. Gardner-Webb	18	3-9	1-3	0-0	5-2-7	1	0	1	0	0	7
at Montana	15	0-2	0-1	0-0	0-2-2	4	1	0	0	1	0
at Washington St.	12	0-1	0-1	0-0	0-0-0	1	0	0	0	0	0
vs. Morehead St.	20	2-5	0-1	1-2	3-3-6	3	0	2	3	1	5
vs. Marshall	23	2-6	1-1	2-4	2-3-5	2	1	2	1	1	7
at Baylor	15*	0-2	0-1	0-0	0-1-1	2	1	0	0	0	0
vs. Tennessee Tech	21*	4-5	1-1	0-0	1-4-5	0	1	0	2	0	9
vs. Evansville	15*	1-4	0-2	0-0	3-1-4	2	1	2	0	0	2
at FGCU	5	0-2	0-0	0-0	0-0-0	1	0	1	0	0	0
at Miami (Fla.)	4	0-1	0-0	0-0	0-1-1	0	0	1	0	1	0
vs. Louisville	8	1-2	1-1	0-0	0-1-1	4	0	3	0	0	3
vs. California	15*	0-3	0-1	0-0	0-0-0	0	0	1	0	1	0
at Middle Tennessee	19*	2-4	2-4	2-2	0-2-2	2	0	2	0	0	8
vs. Tennessee	16*	0-5	0-2	0-0	0-0-0	0	1	3	1	1	0
at TAMU	22	1-4	0-2	0-0	1-4-5	3	0	1	0	2	2
vs Georgia	20	1-6	1-3	0-0	0-2-2	2	0	2	1	1	3
at Florida	7	0-2	0-1	0-0	1-0-1	0	0	1	0	0	0
at Vanderbilt	26	3-6	1-3	2-2	3-3-6	3	0	2	0	1	9
vs. South Carolina	32*	5-12	1-3	1-1	5-2-7	3	1	2	2	1	12
vs. Alabama	35*	6-7	0-1	0-0	2-3-5	1	1	2	0	0	12
at Arkansas	27*	3-5	0-0	0-0	3-9-12	4	2	3	1	2	6
vs. Auburn	35*	3-9	0-2	3-4	4-3-7	1	4	2	1	2	9
vs. LSU	34*	4-5	2-3	0-0	1-2-3	5	2	3	1	0	10
at Missouri											
at Mississippi St.											
vs. Arkansas											
at South Carolina											
at Ole Miss											
vs. Mississippi St.											
* Started game											

### 2017-18 Season Highs

POINTS:	12, twice, last vs. Alabama, 01/25/18
FGM:	6 vs. Alabama, 01/25/18
FGA:	12 vs. South Carolina, 01/21/18
FTM:	3 vs. Auburn, 02/01/18
FTA:	4, twice, last vs. Auburn, 02/01/18
3FGM:	2, twice, last vs. LSU, 02/04/18
3FGA:	4 at MTSU, 12/28/17
O-REBOUNDS:	5, twice, last vs. South Carolina, 01/21/18
D-REBOUNDS:	9 at Arkansas, 01/29/18
TOTAL REBOUND	os: 12 at Arkansas, 01/29/18
Assists:	4 vs. Auburn, 02/01/18
Вьоскя:	3 vs. Morehead State, 11/22/17
STEALS:	2, 4x, last vs. Auburn, 02/01/18
MINUTES:	35, twice, last vs. Auburn, 02/01/18

# **Career Highs**

POINTS:	12, twice, last vs. Alabama, 01/25/18
FGM:	6 vs. Alabama, 01/25/18
FGA:	12 vs. South Carolina, 01/21/18
FTM:	3 vs. Auburn, 02/01/18
FTA:	4, twice, last vs. Auburn, 02/01/18
3FGM:	2, twice, last vs. LSU, 02/04/18
3FGA:	4 at MTSU, 12/28/17
O-REBOUNDS:	5, twice, last vs. South Carolina, 01/21/18
D-REBOUNDS:	9 at Arkansas, 01/29/18
TOTAL REBOUND	os: 12 at Arkansas, 01/29/18
Assists:	4 vs. Auburn, 02/01/18
BLOCKS:	3 vs. Morehead State, 11/22/17
STEALS:	2, 4x, last vs. Auburn, 02/01/18
MINUTES:	35, twice, last vs. Auburn, 02/01/18
IVIINUTES.	33, twice, last vs. Aubuill, 02/01/10

### Extras

Scored 10+ Points Scored 15+ Points Scored 20+ Points Made 3+ 3FG Double-figure Rebounds Double-doubles 3+ Assists	17-18 3 - - - 1	Career 3
2+ Steals Led UK in Scoring Led UK in Rebounds	4 -	4
Led UK in Assists Led UK in Steals Led UK in Blocks	- 2 6	- 2 6

### KeKe McKinney's Career Stats

Year	GP-GS MIN	FG-FGA	PCT	3FG-FGA	PCT	FT-FTA	PCT	OFF-DEF	TOT-AVG	PF-FO	Α	TO	BLK	ST	PTS-AVG
2017-18	24-11 455-19.0	0 42-112	.375	11-40	.275	12-17	.706	35-49	84-3.5	45-1	16	37	13	17	107-4.5
TOTAL	24-11 455-19.0	) 42-112	.375	11-40	.275	12-17	.706	35-49	84-3.5	45-1	16	37	13	17	107-4.5

4

### Maci Morris • 6-0 • Guard • Junior

### PINEVILLE, KY. (BELL COUNTY HS)

# 2017-18 (Junior) Ranks 29th an



- Ranks 29th among Kentucky's all-time scorers with 1,031 points.
- Entered UK's 1,000 point club by opening the Auburn game with back-to-back 3s.
- Morris leads UK with 15.6 points per game.
- Leads the team in 3s made this season with 52.
- Ranks sixth nationally (Div. I) and leads the SEC in 3-point shooting percentage at 46.4 percent.
- Ranks No. 7 on Kentucky's list of all-time three pointers made with 154.
- Scored in double digits in all but three contests this season.
- Missed the Vanderbilt game battling a bruised knee bone.
- Has scored 20 or more points in five games this season, after only having one game with 20+ points prior to this season.
- Led Kentucky with 19 points and a career-high four assists vs. No. 10 South Carolina.
- Matched a season-high 22 points to lead all scorers vs. No. 19 Texas A&M.
- Posted her second 20+ point game of the season against No. 9/9 Baylor, scoring a season-high 22 points to go along with five rebounds.
- Went 5-of-8 from the 3-point line against Baylor, tying a career-high with five 3s made.
- Posted 20 points in the win at Washington State for her second career 20+ performance.
- Recorded her first career double-double this season vs. Gardner-Webb with 10 points and a career-high 10 boards.

Morris' 2017-18 Game-by-Game Statistics													
Opponent	Min	FG-A	3PT-A	FT-A	O-D-T	PF	Α	то	BS	ST	PTS		
vs. Sacramento St.	16*	4-8	2-3	2-2	1-3-4	3	2	1	0	1	12		
vs. Gardner-Webb	32*	4-13	0-5	2-2	1-9-10	2	4	2	3	1	10		
at Montana	31*	5-8	3-6	3-3	0-2-2	4	2	2	1	0	16		
at Washington St.	32*	7-16	3-6	3-4	2-4-6	2	1	4	0	1	20		
vs. Morehead St.	23*	7-8	5-6	0-0	0-2-2	2	3	2	0	3	19		
vs. Marshall	28*	6-13	3-6	0-0	1-2-3	2	2	0	0	2	15		
at Baylor	35*	7-17	5-8	3-6	0-5-5	2	0	3	0	0	22		
vs. Tennessee Tech	17*	6-7	2-2	2-2	1-5-6	2	2	1	3	1	16		
vs. Evansville	21*	8-9	4-5	0-0	0-2-2	1	3	0	2	0	20		
at FGCU	33*	2-4	1-1	1-2	0-3-3	5	2	0	0	0	6		
at Miami (Fla.)	35*	7-22	2-8	2-2	2-5-7	3	1	4	1	2	18		
vs. Louisville	40*	6-13	1-3	3-4	0-5-5	1	0	4	1	0	16		
vs. California	34*	9-26	3-7	0-0	3-5-8	3	0	1	0	1	21		
at Middle Tennessee	35*	5-12	0-3	3-3	0-4-4	2	3	2	0	2	13		
vs. Tennessee	29*	6-14	3-8	3-3	0-2-2	4	0	1	0	3	18		
at TAMU	38*	9-18	2-6	2-2	0-3-3	2	4	4	0	0	22		
vs Georgia	21*	4-10	0-3	1-3	0-0-0	1	0	1	1	2	9		
at Florida	20*	2-4	0-1	1-2	1-5-6	0	2	1	0	1	5		
at Vanderbilt				DN	D - Left K	nee							
vs. South Carolina	30*	6-15	2-5	5-5	0-1-1	3	4	2	0	2	19		
vs. Alabama	28*	7-11	2-4	0-0	0-1-1	3	1	2	1	1	16		
at Arkansas	28*	4-12	1-3	2-2	1-1-2	1	0	1	0	0	11		
vs. Auburn	25*	5-10	5-7	3-3	0-2-2	1	1	6	0	1	18		
vs. LSU	32*	6-14	3-6	2-2	0-2-2	1	4	2	0	0	17		
at Missouri													
at Mississippi St.													
vs. Arkansas													
at South Carolina													
at Ole Miss													
vs. Mississippi St.													
* Started game													

### 2017-18 Season Highs

POINTS:	22, twice, last at TAMU, 01/04/18
FGM:	9, twice, last at TAMU, 01/04/18
FGA:	26 vs. Cal, 12/21/17
FTM:	5 vs. South Carolina, 01/21/18
FTA:	6 at Baylor, 11/30/17 7
3FGM:	5, 3x, last vs. Auburn, 02/01/18
3FGA:	8, 3x, last vs. Tennessee, 12/31/17
O-REBOUNDS:	3 vs. Cal, 12/21/17
D-REBOUNDS:	9 vs. Gardner-Webb, 11/12/17
TOTAL REBOUN	DS: 10 vs. Gardner-Webb, 11/12/17
Assists:	4, 4x, last vs. LSU, 02/04/18
Вьоскя:	3, twice, last vs. Tennessee Tech, 12/03/17
STEALS:	3, twice, last vs. Tennessee, 12/31/17
MINUTES:	40 vs. Louisville, 12/17/17

### **Career Highs**

POINTS:	29 vs. Arizona St., 12/11/16
FGM:	9, 3x, last at TAMU, 01/04/18
FGA:	26 vs. Cal, 12/21/17
FTM:	9 vs. Arizona St., 12/11/16
FTA:	9 vs. Arizona St., 12/11/16
3FGM:	5, 5x, last vs. Auburn, 02/01/18
3FGA:	10 at Auburn, 01/22/17
O-REBOUNDS:	3, twice, last vs. Cal, 12/21/17
D-REBOUNDS:	9, twice, last vs. Gardner-Webb, 11/12/17
TOTAL REBOUN	DS: 10 vs. Gardner-Webb, 11/12/17
Assists:	4, 6x, last vs. LSU, 02/04/18
BLOCKS:	3, twice, last vs. Tennessee Tech, 12/03/17
STEALS:	3, twice, last vs. Tennessee, 12/31/17
MINUTES:	42 at Louisville, 12/04/16

### Extras

	17-18	Career
Scored 10+ Points	20	58
Scored 15+ Points	16	27
Scored 20+ Points	5	6
Made 3+ 3FG	10	22
Double-figure Rebounds	1	1
Double-doubles	1	1
3+ Assists	7	18
2+ Steals	7	14
Led UK in Scoring	14	19
Led UK in Rebounds	2	4
Led UK in Assists	5	9
Led UK in Blocks	5	16

### Maci Morris' Career Stats

Year	GP-GS MIN	FG-FGA	PCT	3FG-FGA	PCT	FT-FTA	PCT	OFF-DEF	TOT-AVG	PF-FO	Α	то	BLK	ST	PTS-AVG
2015-16	33-33 820-24.8	101-254	.398	49-125	.392	30-35	.857	8-77	85-2.6	78-4	31	54	7	19	281-8.5
2016-17	33-33 1078-32.	7 132-383	.345	53-164	.323	74-84	.881	13-78	91-2.8	90-2	52	83	20	20	391-11.8
2017-18	23-23 663-28.8	132-284	.465	52-112	.464	43-52	.827	13-73	86-3.7	50-1	41	46	13	24	359-15.6
TOTAL	89-89 2561-28.	8 365-921	.396	154-401	.384	147-171	.860	34-228	262-2.9	218-7	124	183	40	63	1031-11.6



### Amanda Paschal • 5-7 • Guard • Junior

### Brooklyn, N.Y. (Gulf Coast State College/Chipley HS)



### 2017-18 (Junior)

- Had her fourth double-digit scoring performance of the season vs. LSU, adding 10 points to go with a career-high four assists.
- Matched her career high with five made field goals in the win at Arkansas.
- Came in clutch off the bench in the win over Florida, adding 12 points, 10 of which were in the second half.
- Played a season-high 20 minutes against Morehead State, going 5-of-8 from the floor to score in double-digits for the first time with 11 points.
- Provided important minutes on both ends of the court against Washington State, posting a career-high eight points with a career-best three assists and three rebounds.
- Had four points, five rebounds and two dimes vs. GWU on Nov. 12.
- Added five points in 17 minutes of action in her Kentucky debut vs. Sacramento State.
- Experienced player that won a junior college national championship.
- Missed her second year of junior college with an injury, but came into summer workouts motivated and was able to participate in summer workouts.

Paschal's 2017-18 Game-by-Game Statistics											
Opponent	Min	FG-A	3PT-A	FT-A	O-D-T	PF	Α	то	BS	ST	PTS
vs. Sacramento St.	17	1-2	0-1	3-4	0-0-0	0	2	0	0	0	5
vs. Gardner-Webb	15	2-4	0-1	0-0	1-4-5	1	2	0	0	0	4
at Montana	8	0-2	0-1	0-0	0-1-1	1	1	1	0	0	0
at Washington St.	15	4-7	0-1	0-0	2-1-3	0	3	1	0	0	8
vs. Morehead St.	20	5-8	0-1	1-3	1-1-2	0	2	0	0	0	11
vs. Marshall	11	0-4	0-0	2-2	4-1-5	0	0	1	0	0	2
at Baylor	17	0-2	0-0	0-2	2-1-3	1	3	0	0	0	0
vs. Tennessee Tech	15	1-2	0-0	1-2	1-1-2	1	2	2	0	0	3
vs. Evansville	8	2-3	1-1	0-0	0-2-2	0	0	0	0	0	5
at FGCU	9	1-5	0-1	0-0	0-1-1	0	0	0	0	0	2
at Miami (Fla.)	20	1-3	0-1	2-2	1-1-2	3	1	0	0	1	4
vs. Louisville	4	0-1	0-0	1-2	0-0-0	1	0	0	0	0	1
vs. California		DNP - Coach's Decision									
at Middle Tennessee	10	1-2	0-0	0-0	0-2-2	1	0	0	0	0	2
vs. Tennessee				DN	P - Coach	's Decisi	on				
at TAMU	3	0-1	0-0	0-0	0-0-0	0	0	1	0	0	0
vs Georgia	4	0-0	0-0	1-2	0-0-0	0	0	0	0	0	1
at Florida	21	5-8	2-3	0-0	0-0-0	1	1	1	0	2	12
at Vanderbilt	31	1-8	0-2	0-2	2-0-2	1	2	2	0	0	2
vs. South Carolina	4	0-0	0-0	0-0	1-0-1	0	0	0	0	0	0
vs. Alabama	10	1-1	0-0	0-0	1-0-1	0	2	0	0	0	2
at Arkansas	22	5-10	0-1	0-0	1-2-3	2	0	1	0	2	10
vs. Auburn	28	2-4	0-2	1-1	1-2-3	0	2	2	0	1	5
vs. LSU	26	4-6	1-2	1-3	2-2-4	1	4	1	0	1	10
at Missouri											
at Mississippi St.											
vs. Arkansas											
at South Carolina											
at Ole Miss											
vs. Mississippi St.											
* Started game											

### 2017-18 Season Highs

POINTS:	12 at Florida, 01/11/18
FGM:	5, 3x, last at Arkansas, 01/29/18
FGA:	10 at Arkansas, 01/29/18
FTM:	3 vs. Sacramento St., 11/10/17
FTA:	4 vs. Sacramento St., 11/10/17
3FGM:	2 at Florida, 01/11/18
3FGA:	3 at Florida, 01/11/18
O-REBOUNDS:	4 vs. Marshall, 11/26/17
D-REBOUNDS:	4 vs. Gardner-Webb, 11/12/17
TOTAL REBOUNDS:	5, twice, last vs. Marshall, 11/26/17
Assists:	4 vs. LSU, 02/04/18
BLOCKS:	-
STEALS:	2, twice, last at Arkansas, 01/29/18
MINUTES:	31 at Vanderbilt, 01/15/18

### **Career Highs**

POINTS:	12 at Florida, 01/11/18
FGM:	5, 3x, last at Arkansas, 01/29/18
FGA:	10 at Arkansas, 01/29/18
FTM:	3 vs. Sacramento St., 11/10/17
FTA:	4 vs. Sacramento St., 11/10/17
3FGM:	2 at Florida, 01/11/18
3FGA:	3 at Florida, 01/11/18
O-REBOUNDS:	4 vs. Marshall, 11/26/17
D-REBOUNDS:	4 vs. Gardner-Webb, 11/12/17
TOTAL REBOUNDS:	5, twice, last vs. Marshall, 11/26/17
Assists:	4 vs. LSU, 02/04/18
BLOCKS:	-
STEALS:	2, twice, last at Arkansas, 01/29/18
MINUTES:	31 at Vanderbilt, 01/15/18

### Extras

	17-18	Career
Scored 10+ Points	4	4
Scored 15+ Points	-	-
Scored 20+ Points	-	-
Double-figure Rebounds	-	-
Double-doubles	-	-
3+ Assists	3	3
2+ Steals	2	2
Led UK in Scoring	-	-
Led UK in Rebounds	1	1
Led UK in Assists	-	-
Led UK in Steals	1	1
Led UK in Blocks	-	-

### Amanda Paschal's Career Stats

Year	GP-GS MIN	FG-FGA	PCT	3FG-FGA	PCT	FT-FTA	PCT	OFF-DEF	TOT-AVG	PF-FO	Α	TO	BLK	ST	PTS-AVG
2017-18	22-0 318-14.5	36-83	.434	4-18	.222	13-25	.520	20-22	42-1.9	14-0	27	13	0	7	89-4.0
TOTAL	22-0 318-14.5	36-83	.434	4-18	.222	13-25	.520	20-22	42-1.9	14-0	27	13	0	7	89-4.0

14

### Tatyana Wyatt • 6-2 • Forward • Freshman

### COLUMBUS, GA. (COLUMBUS HS)



### 2017-18 (Freshman)

- Made her third career start at Florida, adding six points and a career-high six defensive rebounds.
- Had a career-high five defensive boards vs. No. 7 Tennessee.
- Added 10 points vs. No. 24 Cal on Dec. 21.
- Scored in double figures for the fifth time this season against No. 3 Louisville, adding 10 points.
- Made her first career start against FGCU, playing a season-high 20 minutes, scoring 11 points with eight rebounds.
- Recorded her first career double-double against Evansville with 20 points and 10 rebounds.
- The first player on the team to record a 20-10 game this season.
- Played a then-season-high 16 minutes against Tennessee Tech, adding 12 points on 6-of-9 shooting.
- Recorded a career-high and team-high three blocks in the win over Tennessee Tech.
- Sat out five games due to concussion protocol at the beginning of the season, and made her return to the court vs. No. 9 Baylor.
- Added 13 points in just 15 minutes of play in her collegiate debut vs. Sacramento State, going 5-of-6 from the floor, and 2-of-3 from the charity stripe in the contest.
- Was the highest-scoring newcomer in Kentucky's season opener.

		Wyat	t's 2017	7-18 G	iame-by-	Game	Statist	ics				
Opponent	Min	FG-A	3PT-A	FT-A	O-D-T	PF	Α	то	BS	ST	PTS	
vs. Sacramento St.	15	5-6	1-2	2-3	0-2-2	2	0	1	0	1	13	
vs. Gardner-Webb				DN	D - Concu	ssion Pr	otocol					
at Montana				DN	D - Concu	ssion Pr	otocol					
at Washington St.		DND - Concussion Protocol										
vs. Morehead St.		DND - Concussion Protocol										
vs. Marshall				DN	D - Concu	ssion Pr	otocol					
at Baylor	13	1-7	1-3	0-2	3-1-4	4	0	2	0	0	3	
vs. Tennessee Tech	16	6-9	0-1	0-1	2-1-3	3	2	2	3	0	12	
vs. Evansville	19	8-11	1-2	3-4	8-2-10	0	0	2	1	1	20	
at FGCU	20*	5-12	0-2	1-1	5-3-8	4	1	4	1	1	11	
at Miami (Fla.)	20*	2-8	2-4	0-0	1-1-2	2	0	1	0	0	6	
vs. Louisville	19	3-6	1-2	3-4	0-2-2	2	0	0	0	0	10	
vs. California	23	3-7	2-3	2-2	4-2-6	4	1	1	0	1	10	
at Middle Tennessee	22	2-4	1-3	4-4	0-2-2	3	1	2	1	0	9	
vs. Tennessee	18	2-5	0-1	0-0	1-5-6	0	0	0	0	1	4	
at TAMU	12	2-2	0-0	2-2	0-1-1	1	0	0	0	0	6	
vs Georgia	10	0-4	0-0	2-4	0-1-1	1	0	1	1	0	2	
at Florida	33*	3-11	0-2	0-0	0-6-6	2	0	2	0	0	6	
at Vanderbilt	18*	1-8	0-1	0-0	0-4-4	5	0	1	0	1	2	
vs. South Carolina				DN	D - Concu	ssion Pr	otocol					
vs. Alabama				DN	D - Concu	ssion Pr	otocol					
at Arkansas				DN	D - Concu	ssion Pr	otocol					
vs. Auburn	1	0-0	0-0	0-0	0-1-1	0	0	0	0	0	0	
vs. LSU	8	1-1	0-0	0-0	1-2-3	2	1	0	0	0	2	
at Missouri												
at Mississippi St.												
vs. Arkansas												
at South Carolina												
at Ole Miss												
vs. Mississippi St.												
* Started game												

### 2017-18 Season Highs

POINTS:	20 vs. Evansville, 12/05/17
FGM:	8 vs. Evansville, 12/05/17
FGA:	12 at FGCU, 12/08/17
FTM:	4 at MTSU, 12/28/17
FTA:	4, 4x, last vs. Georgia, 01/07/18
3FGM:	2, twice, last vs. Cal, 12/21/17
3FGA:	4 at Miami, 12/10/17
O-REBOUNDS:	8 vs. Evansville, 12/05/17
D-REBOUNDS:	6 at Florida, 01/11/18
TOTAL REBOUNDS:	10 vs. Evansville, 12/05/17
Assists:	2 vs. Tennessee Tech, 12/03/17
BLOCKS:	3 vs. Tennessee Tech, 12/03/17
STEALS:	1, 6x, last at Vanderbilt, 01/15/18
MINUTES:	33 at Florida, 01/11/18

### **Career Highs**

POINTS:	20 vs. Evansville, 12/05/17
FGM:	8 vs. Evansville, 12/05/17
FGA:	12 at FGCU, 12/08/17
FTM:	4 at MTSU, 12/28/17
FTA:	4, 4x, last vs. Georgia, 01/07/18
3FGM:	2, twice, last vs. Cal, 12/21/17
3FGA:	4 at Miami, 12/10/17
O-REBOUNDS:	8 vs. Evansville, 12/05/17
D-REBOUNDS:	6 at Florida, 01/11/18
TOTAL REBOUNDS:	10 vs. Evansville, 12/05/17
Assists:	2 vs. Tennessee Tech, 12/03/17
BLOCKS:	3 vs. Tennessee Tech, 12/03/17
STEALS:	1, 6x, last at Vanderbilt, 01/15/18
MINUTES:	33 at Florida, 01/11/18
	· · · · · · · · · · · · · · · · · · ·

### Extras

### Tatyana Wyatt's Career Stats

Year	GP-GS	MIN	FG-FGA	PCT	3FG-FGA	PCT	FT-FTA	PCT	OFF-DEF	TOT-AVG	PF-FO	Α	то	BLK	ST	PTS-AVG
2017-18	16-4 26	57-16.7	44-101	.436	9-26	.346	19-27	.704	25-36	61-3.8	35-1	6	19	7	6	116-7.3
TOTAL	16-4 26	57-16.7	44-101	.436	9-26	.346	19-27	.704	25-36	61-3.8	35-1	6	19	7	6	116-7.3



### Jessica Hardin • 5-8 • Guard • R-Senior

### MONTICELLO, KY. (BELLARMINE/WAYNE COUNTY HS)



### 2017-18 (Redshirt-Senior)

- Scored three points vs. Morehead State on 1-of-2 3-point shooting.
- Added one 3-pointer and one assist in the win over GWU.
- Played five minutes with one assist in UK's 2017-18 season opener.
- Former Kentucky high school standout that played at Bellarmine her freshman season before transferring to UK to focus on academics.
- Walked on the team during the summer of 2016 and impressed the coaches with her work ethic and skill and was awarded a scholarship at the end of summer workouts.
- Played in 16 games with 12.3 minutes per game in 2016-17, missing significant time after non-conference play due to a concussion.
- Led the Wildcats in 3-point percentage last season, going 12-of-33 from long range.

Opponent	Min	FG-A	3PT-A	FT-A	O-D-T	PF	Α	то	BS	ST	PTS
vs. Sacramento St.	5	0-0	0-0	0-0	0-0-0	0	1	1	0	0	0
vs. Gardner-Webb	7	1-2	1-2	0-0	0-1-1	1	1	0	0	0	3
at Montana	8	0-2	0-1	0-0	0-0-0	0	0	0	0	0	0
at Washington St.	3	0-2	0-2	0-0	0-0-0	1	0	0	0	1	0
vs. Morehead St.	6	1-3	1-2	0-0	0-1-1	1	0	0	0	0	3
vs. Marshall	7	0-1	0-1	0-0	0-0-0	0	1	0	0	0	0
at Baylor				DN	P - Coach	's Decisi	on				
vs. Tennessee Tech	6	1-2	1-2	0-0	0-1-1	1	0	1	0	1	3
vs. Evansville	6	0-1	0-1	1-2	0-0-0	0	0	0	0	0	1
at FGCU	GCU DNP - Coach's Decision										
at Miami (Fla.)	3	0-0	0-0	0-0	0-1-1	0	0	0	0	0	0
vs. Louisville				DN	P - Coach	's Decisi	on				
vs. California				DN	P - Coach	s Decisi	on				
at Middle Tennessee				DN	P - Coach	s Decisi	on				
vs. Tennessee					P - Coach						
at TAMU				DN	P - Coach	's Decisi	on				
vs Georgia					P - Coach		• • • •				
at Florida					P - Coach						
at Vanderbilt					P - Coach						
vs. South Carolina				DN	P - Coach	s Decisi	on				
vs. Alabama	1	0-1	0-1	0-0	0-1-1	0	0	0	0	0	0
at Arkansas				DN	P - Coach	's Decisi	on				
vs. Auburn	1	0-0	0-0	0-0	0-0-0	0	0	1	0	0	0
vs. LSU				DN	P - Coach	's Decisi	on				
at Missouri											
at Mississippi St.											
vs. Arkansas											
at South Carolina											
at Ole Miss											
vs. Mississippi St.											
* Started game											

Hardin's 2017-18 Game-by-Game Statistics

### 2017-18 Season Highs

POINTS:	3 , $3x$ , last vs. Tennessee Tech, $12/03/17$
FGM:	1, 3x, last vs. Tennessee Tech, 12/03/17
FGA:	3 vs. Morehead State, 11/22/17
FTM:	1 vs. Evansville, 12/05/17
FTA:	2 vs. Evansville, 12/05/17
3FGM:	1, 3x, last vs. Tennessee Tech, 12/03/17
3FGA:	2, 4x, last vs. Tennessee Tech, 12/03/17
O-REBOUNDS:	-
D-REBOUNDS:	1, 4x, last at Miami, 12/10/17
TOTAL REBOUNDS:	1, 4x, last at Miami, 12/10/17
Assists:	1, 3x, last vs. Marshall, 11/26/17
BLOCKS:	-
STEALS:	1 vs. Tennessee Tech, 12/03/17
MINUTES:	8 at Montana, 11/16/17

Career H	ligl	hs	
		_	

19 vs. Quincy, 02/06/14
7 vs. Quincy , 02/06/14
14, 3x, last vs. Maryville, 03/02/14
6, vs North Alabama, 11/17/13
7 vs. Truman State, 02/08/14
5, 3x, last vs. Quincy, 02/06/14
11, at Maryville, 03/02/14
5, vs. William Jewell, 01/03/14
5, vs. Missouri-St. Louis, 02/13/14
s: 7, 2x, last vs. Missouri-St. Louis, 02/13/14
3, vs. Indianapolis, 02/22/14
1, 4x, last vs. Missouri-St. Louis, 02/13/14
3, vs. Kentucky State, 11/24/13
29, vs. Southern Indiana, 01/2014

### Extras

	17-18	Career
Scored 10+ Points	-	12
Scored 15+ Points	-	4
Scored 20+ Points	-	-
Made 3+ 3FG	-	10
Double-figure Rebounds	-	-
Double-doubles	-	-
3+ Assists	-	1
2+ Steals	-	4
Led UK in Scoring	-	-
Led UK in Rebounds	-	-
Led UK in Assists	-	-
Led UK in Steals	-	1
Led UK in Blocks	-	1

### Jessica Hardin's Career Stats

Year	GP-GS MIN	FG-FGA	PCT	3FG-FGA	PCT	FT-FTA	PCT	OFF-DEF	TOT-AVG	PF-FO	Α	TO	BLK	ST	PTS-AVG
2013-14*	26-16 535-20.5	80-217	.369	52-140	.371	37-54	.685	28-45	73-2.8	74-2	23	33	4	20	249-9.6
2016-17	16-0 196-12.3	15-52	.288	12-33	.364	7-9	.778	7-14	21-1.3	19-0	5	2	1	2	49-3.1
2017-18	11-0 53-4.8	3-13	.231	3-11	.273	1-2	.500	0-4	4-0.4	4-0	3	3	0	2	10-0.9
TOTAL	53-16 784-14.8	98-282	.348	67-184	.364	45-65	.692	35-63	98-1.8	97-2	31	38	5	24	308-5.8

<sup>\*</sup> at Bellarmine



### Dorie Harrison • 6-3 • Center • Freshman

### NASHVILLE, TENN. (HILLSBORO HS)



### 2017-18 (Freshman)

- Named SEC Freshman of the Week on Jan. 30 after having back-to-back games with career scoring efforts vs. Alabama and at Arkansas.
- After starting the season 18-of-37 (.486) from free throw line, is 14-of-15 (.933) from the line in the past four games.
- Has not missed a free throw in three consecutive games.
- Led Kentucky in scoring for the first time in her career against Arkansas, scoring 16 points off the bench.
- Made a career-high six free throws, going 6-of-6 from the line at Arkansas.
- Matched her career high with nine rebounds vs. Georgia.
- Had a career-high five blocks against Evansville.
- Led UK in rebounds for the third time this season against Tennessee Tech, grabbing a season-high five offensive boards and seven total.
- Was Kentucky's leading rebounder at No. 9 Baylor, grabbing seven boards.
- Had five points and three boards in just 12 minutes of play vs. Morehead State.
- Had five points with five rebounds vs. GWU on Nov. 12.
- Earned the starting spot in her regular season debut for Kentucky.
- Was just one rebound shy of a double-double vs. Sacramento State, posting 10 points and nine boards in her freshman debut.
- Scored all 10 of her points vs. Sacramento State in the second half.

Opponent         Min         FG-A         3PT-A         FT-A         O-D-T         PF         A         TO         BS         ST         PTS           vs. Sacramento St.         20*         4-11         0-0         2-5         2-7-9         3         3         2         1         0         10           vs. Gardner-Webb         21*         2-12         0-0         1-2         4-1-5         1         0         0         0         0         5           at Montana         26*         4-8         0-0         1-2         3-5-8         0         1         2         0         0         9           at Washington St.         14*         2-5         0-0         0-0         1-3-4         2         0         3         0         1         4           vs. Morehead St.         12*         2-4         0-0         1-2         1-2-3         2         1         2         0         0         5           vs. Marshall         14*         1-6         0-0         2-4         3-4-7         1         1         1         1         4         1         2         0         0         0         7         7         1	Harrison's 2017-18 Game-by-Game Statistics											
vs. Gardner-Webb	Opponent	Min	FG-A	3PT-A	FT-A	O-D-T	PF	Α	то	BS	ST	PTS
at Montana	vs. Sacramento St.	20*	4-11	0-0	2-5	2-7-9	3	3	2	1	0	10
at Washington St. 14* 2-5 0-0 0-0 1-3-4 2 0 3 0 1 4 vs. Morehead St. 12* 2-4 0-0 1-2 0-3-3 5 2 2 1 0 5 vs. Marshall 14* 0-6 0-0 1-2 1-2-3 2 1 2 0 1 1 at Baylor 14 1-6 0-0 2-4 3-4-7 1 1 1 1 1 0 4 vs. Tennessee Tech 15 3-12 0-0 1-2 5-2-7 2 1 3 0 0 7 vs. Evansville 17 2-4 0-0 2-6 0-3-3 2 1 1 5 0 6 at FGCU 3 1-3 0-0 0-0 0-0-0 2 0 0 0 0 2 at Miami (Fla.) 5 1-3 0-0 0-0 0-0-0 2 0 0 0 0 0 2 at Miami (Fla.) 5 1-3 0-0 0-0 0-0-0 3 0 0 0 0 2 vs. Louisville 4 1-2 0-0 0-0 0-0-0 3 0 0 0 0 2 vs. California 5 2-4 0-0 0-0 3-0-3 0 0 1 0 0 4 at Middle Tennessee 7 0-2 0-0 1-2 1-0-1 4 0 1 1 0 1 vs. Tennessee 17 4-9 0-0 1-1 0-1-1 0 0 1 1 0 0 4 vs. Georgia 25* 2-11 0-0 1-2 4-5-9 2 2 4 0 1 5 st. Florida 22 3-7 0-0 1-2 1-4-5 1 2 2 0 0 7 at Vanderbilt 22 3-7 0-0 0-0 2-3-5 1 0 2 2 2 2 6 vs. South Carolina 30 4-11 0-0 3-5 3-4-7 3 0 3 1 1 1 15 at Arkansas 23 5-14 0-0 6-6 2-2-4 3 0 3 1 1 1 15 at Missouri at Mississippi St.	vs. Gardner-Webb	21*	2-12	0-0	1-2	4-1-5	1	0	0	0	0	5
vs. Morehead St. 12* 2-4 0-0 1-2 0-3-3 5 2 2 1 0 5 vs. Marshall 14* 0-6 0-0 1-2 1-2-3 2 1 2 0 1 1 at Baylor 14 1-6 0-0 2-4 3-4-7 1 1 1 1 1 0 4 vs. Tennessee Tech 15 3-12 0-0 1-2 5-2-7 2 1 3 0 0 0 7 vs. Evansville 17 2-4 0-0 2-6 0-3-3 2 1 1 5 0 6 at FGCU 3 1-3 0-0 0-0 0-0 0 2 0 0 0 0 2 at Maimi (Fla.) 5 1-3 0-0 0-0 0-0 0-0 2 0 0 0 0 0 2 vs. Louisville 4 1-2 0-0 0-0 0-0 0-0 3 0 0 0 0 2 vs. California 5 2-4 0-0 0-0 0-0 0-0 0 0 0 0 0 0 2 vs. California 5 2-4 0-0 0-0 3-0-3 0 0 1 0 0 4 at Middle Tennessee 7 0-2 0-0 1-2 1-0-1 4 0 1 1 0 1 vs. Tennessee 17 4-9 0-0 1-1 0-1-1 0 0 1 1 0 0 4 vs Georgia 25* 2-11 0-0 1-2 4-5-9 2 2 4 0 1 5 at Florida 22 3-7 0-0 1-2 1-4-5 1 2 2 0 0 0 7 at Florida 22 3-7 0-0 1-2 1-4-5 1 2 2 0 0 0 7 at Florida 30 4-11 0-0 3-5 3-4-7 3 0 3 1 1 11 vs. Alabama 27 5-9 0-0 5-6 0-5-5 3 0 1 1 1 2 6 vs. Auburn 13 2-4 0-0 2-2 1-1-2 4 0 1 1 2 6 vs. LSU 13 2-4 0-0 1-1 0-1-1 2 0 1 1 2 6 vs. LSU 13 2-4 0-0 1-1 0-1-1 2 0 1 1 0 5 at Missouri at t Mississippi St. vs. Mississippi St.	at Montana	26*	4-8	0-0	1-2	3-5-8	0	1	2	0	0	9
vs. Marshall 14* 0-6 0-0 1-2 1-2-3 2 1 2 0 1 1 at Baylor 14 1-6 0-0 2-4 3-4-7 1 1 1 1 1 0 4 vs. Tennessee Tech 15 3-12 0-0 1-2 5-2-7 2 1 3 0 0 7 vs. Evansville 17 2-4 0-0 2-6 0-3-3 2 1 1 5 0 6 at FGCU 3 1-3 0-0 0-0 0-0 0-0 2 0 0 0 0 2 at Miami (Fla.) 5 1-3 0-0 0-0 0-0-0 3 0 0 0 0 2 vs. Louisville 4 1-2 0-0 0-0 0-0-0 0 0 0 0 0 2 vs. California 5 2-4 0-0 0-0 3-0-3 0 0 1 0 0 2 vs. California 5 2-4 0-0 0-1 1-2 1-0-1 4 0 1 1 0 1 vs. Tennessee 17 4-9 0-0 1-1 0-1-1 0 0 1 1 0 0 4 vs Georgia 25* 2-11 0-0 1-2 4-5-9 2 2 4 0 1 5 at Florida 22 3-7 0-0 1-2 1-4-5 1 2 2 0 0 7 at Vanderbilt 22 3-7 0-0 1-2 1-4-5 1 2 2 0 0 7 at Vanderbilt 22 3-7 0-0 5-6 0-5-5 3 0 1 1 1 15 at Arkansas 23 5-14 0-0 6-6 2-2-4 3 0 3 1 2 16 vs. LSU 12 2-4 0-0 1-1 0-1-1 2 0 1 1 0 5 at Mississippi St. vs. Arkansas at South Carolina at Ole Miss vs. Mississippi St.	at Washington St.	14*	2-5	0-0	0-0	1-3-4	2	0	3	0	1	4
at Baylor 14 1-6 0-0 2-4 3-4-7 1 1 1 1 0 4  vs. Tennessee Tech 15 3-12 0-0 1-2 5-2-7 2 1 3 0 0 7  vs. Evansville 17 2-4 0-0 2-6 0-3-3 2 1 1 5 0 6  at FGCU 3 1-3 0-0 0-0 0-0 0-0 2 0 0 0 0 2  at Miami (Fla.) 5 1-3 0-0 0-0 0-0 0-0 3 0 0 0 0 2  vs. Louisville 4 1-2 0-0 0-0 0-0-0 0 0 0 0 0 2  vs. California 5 2-4 0-0 0-0 3-0 0 1 0 0 4  at Middle Tennessee 7 0-2 0-0 1-2 1-0-1 4 0 1 1 0 1  vs. Tennessee 17 4-9 0-0 1-1 0-1-1 0 0 1 1 0 0 4  vs Georgia 25* 2-11 0-0 1-2 4-5-9 2 2 4 0 1 5  at Florida 22 3-7 0-0 1-2 1-4-5 1 2 2 0 0 7  at Vanderbilt 22 3-7 0-0 1-2 1-4-5 1 2 2 0 0 7  at Vanderbilt 22 3-7 0-0 5-6 0-5-5 3 0 1 1 1 15  at Arkansas 23 5-14 0-0 6-6 2-2-4 3 0 3 1 2 16  vs. LSU 12 2-4 0-0 1-1 0-1-1 2 0 1 1 0 5  at Mississipipi St.	vs. Morehead St.	12*	2-4	0-0	1-2	0-3-3	5	2	2	1	0	5
vs. Tennessee Tech 15 3-12 0-0 1-2 5-2-7 2 1 3 0 0 7  vs. Evansville 17 2-4 0-0 2-6 0-3-3 2 1 1 5 0 6  at FGCU 3 1-3 0-0 0-0 0-0 0-0 2 0 0 0 0 2  at Miami (Fla.) 5 1-3 0-0 0-0 0-0 0-0 3 0 0 0 0 2  vs. Louisville 4 1-2 0-0 0-0 0-0 0-0 0 0 0 0 0 0 2  vs. California 5 2-4 0-0 0-0 3-0-3 0 0 1 0 0 4  at Middle Tennessee 7 0-2 0-0 1-2 1-0-1 4 0 1 1 0 1  vs. Tennessee 17 4-9 0-0 1-1 0-1-1 0 0 1 1 0 0 4  vs. Georgia 25* 2-11 0-0 1-2 4-5-9 2 2 4 0 1 5  at Florida 22 3-7 0-0 1-2 1-4-5 1 2 2 0 0 7  at Vanderbilt 22 3-7 0-0 0-0 2-3-5 1 0 2 2 2 6  vs. South Carolina 30 4-11 0-0 3-5 3-4-7 3 0 3 1 1 11  vs. Alabama 27 5-9 0-0 5-6 0-5-5 3 0 1 1 1 2 6  vs. Auburn 13 2-4 0-0 2-2 1-1-2 4 0 1 1 2 6  vs. LSU 12 2-4 0-0 1-1 0-1-1 2 0 1 1 0 5  at Missouri  at Mississippi St.	vs. Marshall	14*	0-6	0-0	1-2	1-2-3	2	1	2	0	1	1
vs. Evansville 17 2-4 0-0 2-6 0-3-3 2 1 1 5 0 6 at FGCU 3 1-3 0-0 0-0 0-0 0-0 2 0 0 0 0 2 at Miami (Fla.) 5 1-3 0-0 0-0 0-0 0-0 3 0 0 0 0 2 vs. Louisville 4 1-2 0-0 0-0 0-0 0 0 0 0 0 0 0 2 vs. California 5 2-4 0-0 0-0 3-0-3 0 0 1 0 0 4 at Middle Tennessee 7 0-2 0-0 1-2 1-0-1 4 0 1 1 0 1 vs. Tennessee 17 4-9 0-0 1-1 0-1-1 0 0 1 1 0 0 4 vs. Tennessee 17 4-9 0-0 1-1 0-1-1 0 0 1 1 0 0 4 vs. Georgia 25* 2-11 0-0 1-2 4-5-9 2 2 4 0 1 0 0 4 vs. Georgia 25* 2-11 0-0 1-2 4-5-9 2 2 4 0 1 5 at Florida 22 3-7 0-0 1-2 1-4-5 1 2 2 0 0 7 at Vanderbilt 22 3-7 0-0 0-0 2-3-5 1 0 2 2 2 6 vs. South Carolina 30 4-11 0-0 3-5 3-4-7 3 0 3 1 1 11 vs. Alabama 27 5-9 0-0 5-6 0-5-5 3 0 1 1 1 1 5 at Arkansas 23 5-14 0-0 6-6 2-2-4 3 0 3 1 2 16 vs. LSU 12 2-4 0-0 1-1 0-1-1 2 0 1 1 0 5 at Missouri at Mississippi St. vs. Arkansas at South Carolina at Ole Miss vs. Mississippi St.	at Baylor	14	1-6	0-0	2-4	3-4-7	1	1	1	1	0	4
at FGCU 3 1-3 0-0 0-0 0-0 0-0 2 0 0 0 0 2 at Miami (Fla.) 5 1-3 0-0 0-0 0-0 0 3 0 0 0 0 2 vs. Louisville 4 1-2 0-0 0-0 0-0 0 0 0 0 0 0 2 vs. California 5 2-4 0-0 0-0 3-0-3 0 0 1 0 0 4 at Middle Tennessee 7 0-2 0-0 1-2 1-0-1 4 0 1 1 0 1 vs. Tennessee 17 4-9 0-0 1-1 0-1-1 0 0 1 1 0 9 at TAMU 9* 2-3 0-0 0-0 1-2 1-3 4 0 1 0 0 4 vs Georgia 25* 2-11 0-0 1-2 4-5-9 2 2 4 0 1 5 at Florida 22 3-7 0-0 1-2 1-4-5 1 2 2 0 0 7 at Vanderbilt 22 3-7 0-0 0-0 2-3-5 1 0 2 2 2 6 vs. South Carolina 30 4-11 0-0 3-5 3-4-7 3 0 3 1 1 1 11 vs. Alabama 27 5-9 0-0 5-6 0-5-5 3 0 1 1 1 1 5 at Arkansas 23 5-14 0-0 6-6 2-2-4 3 0 3 1 2 16 vs. LSU 12 2-4 0-0 1-1 0-1-1 2 0 1 1 0 5 at Missouri at Mississippi St. vs. Arkansas at South Carolina 30 4-10 0-1-1 0-1-1 2 0 1 1 0 5 at Mississippi St. vs. Arkansas	vs. Tennessee Tech	15	3-12	0-0	1-2	5-2-7	2	1	3	0	0	7
at Miami (Fla.) 5 1-3 0-0 0-0 0-0 0 0 0 0 0 2 vs. Louisville 4 1-2 0-0 0-0 0-0 0 0 0 0 0 0 2 vs. California 5 2-4 0-0 0-0 3-0-3 0 0 1 0 0 4 at Middle Tennessee 7 0-2 0-0 1-2 1-0-1 4 0 1 1 0 1 vs. Tennessee 17 4-9 0-0 1-1 0-1-1 0 0 1 1 0 0 4 vs Georgia 25* 2-11 0-0 1-2 4-5-9 2 2 4 0 1 5 at Florida 22 3-7 0-0 1-2 1-4-5 1 2 2 0 0 7 at Vanderbilt 22 3-7 0-0 0-0 2-3-5 1 0 2 2 2 6 vs. South Carolina 30 4-11 0-0 3-5 3-4-7 3 0 3 1 1 1 11 vs. Alabama 27 5-9 0-0 5-6 0-5-5 3 0 1 1 1 1 5 at Arkansas 23 5-14 0-0 6-6 2-2-4 3 0 3 1 2 16 vs. LSU 12 2-4 0-0 1-1 0-1-1 2 0 1 1 0 5 at Mississippi St. vs. Arkansas at South Carolina 30 4-11 0-1-1 2 0 1 1 0 5 at Mississippi St. vs. Arkansas at South Carolina 30 4-10 0-1-1 0-1-1 2 0 1 1 0 5 at Mississippi St. vs. Mississippi St.	vs. Evansville	17	2-4	0-0	2-6	0-3-3	2	1	1	5	0	6
vs. Louisville	at FGCU	3	1-3	0-0	0-0	0-0-0	2	0	0	0	0	2
vs. California 5 2-4 0-0 0-0 3-0-3 0 0 1 0 0 4 at Middle Tennessee 7 0-2 0-0 1-2 1-0-1 4 0 1 1 0 1 vs. Tennessee 17 4-9 0-0 1-1 0-1-1 0 0 1 1 0 9 at TAMU 9* 2-3 0-0 0-0 1-2 4-5-9 2 2 4 0 1 5 at Florida 22 3-7 0-0 1-2 1-4-5 1 2 2 0 0 7 at Vanderbilt 22 3-7 0-0 0-0 2-3-5 1 0 2 2 2 6 vs. South Carolina 30 4-11 0-0 3-5 3-4-7 3 0 3 1 1 1 11 vs. Alabama 27 5-9 0-0 5-6 0-5-5 3 0 1 1 1 1 15 at Arkansas 23 5-14 0-0 6-6 2-2-4 3 0 3 1 2 16 vs. Auburn 13 2-4 0-0 2-2 1-1-2 4 0 1 1 2 6 vs. LSU 12 2-4 0-0 1-1 0-1-1 2 0 1 1 0 5 at Missouri at Mississippi St. vs. Arkansas at South Carolina at Ole Miss vs. Mississippi St.	at Miami (Fla.)	5	1-3	0-0	0-0	0-0-0	3	0	0	0	0	2
at Middle Tennessee 7 0-2 0-0 1-2 1-0-1 4 0 1 1 0 1 vs. Tennessee 17 4-9 0-0 1-1 0-1-1 0 0 1 1 0 9 at TAMU 9* 2-3 0-0 0-0 1-2 -3 4 0 1 0 0 4 vs Georgia 25* 2-11 0-0 1-2 4-5-9 2 2 4 0 1 5 at Florida 22 3-7 0-0 1-2 1-4-5 1 2 2 0 0 7 at Vanderbilt 22 3-7 0-0 0-0 2-3-5 1 0 2 2 2 6 vs. South Carolina 30 4-11 0-0 3-5 3-4-7 3 0 3 1 1 1 11 vs. Alabama 27 5-9 0-0 5-6 0-5-5 3 0 1 1 1 1 15 at Arkansas 23 5-14 0-0 6-6 2-2-4 3 0 3 1 2 16 vs. Auburn 13 2-4 0-0 2-2 1-1-2 4 0 1 1 2 6 vs. LSU 12 2-4 0-0 1-1 0-1-1 2 0 1 1 0 5 at Missouri at Mississippi St. vs. Arkansas at South Carolina at Ole Miss vs. Mississippi St.	vs. Louisville	4	1-2	0-0	0-0	0-0-0	0	0	0	0	0	2
vs. Tennessee 17 4-9 0-0 1-1 0-1-1 0 0 1 1 0 9 at TAMU 9* 2-3 0-0 0-0 1-2-3 4 0 1 0 0 4 vs Georgia 25* 2-11 0-0 1-2 4-5-9 2 2 4 0 1 5 at Florida 22 3-7 0-0 1-2 1-4-5 1 2 2 0 0 7 at Vanderbilt 22 3-7 0-0 0-0 2-3-5 1 0 2 2 2 6 vs. South Carolina 30 4-11 0-0 3-5 3-4-7 3 0 3 1 1 1 11 vs. Alabama 27 5-9 0-0 5-6 0-5-5 3 0 1 1 1 1 15 at Arkansas 23 5-14 0-0 6-6 2-2-4 3 0 3 1 2 16 vs. Auburn 13 2-4 0-0 2-2 1-1-2 4 0 1 1 2 6 vs. LSU 12 2-4 0-0 1-1 0-1-1 2 0 1 1 0 5 at Missouri at Mississippi St. vs. Arkansas at South Carolina at Ole Miss vs. Mississippi St.	vs. California	5	2-4	0-0	0-0	3-0-3	0	0	1	0	0	4
at TAMU 9* 2-3 0-0 0-0 1-2-3 4 0 1 0 0 4 vs Georgia 25* 2-11 0-0 1-2 4-5-9 2 2 4 0 1 5 at Florida 22 3-7 0-0 1-2 1-4-5 1 2 2 0 0 7 at Vanderbilt 22 3-7 0-0 0-0 2-3-5 1 0 2 2 2 6 vs. South Carolina 30 4-11 0-0 3-5 3-4-7 3 0 3 1 1 1 11 vs. Alabama 27 5-9 0-0 5-6 0-5-5 3 0 1 1 1 1 15 at Arkansas 23 5-14 0-0 6-6 2-2-4 3 0 3 1 2 16 vs. Auburn 13 2-4 0-0 2-2 1-1-2 4 0 1 1 2 6 vs. LSU 12 2-4 0-0 1-1 0-1-1 2 0 1 1 0 5 at Missouri at Mississippi St. vs. Arkansas at South Carolina at Ole Miss vs. Mississippi St.	at Middle Tennessee	7	0-2	0-0	1-2	1-0-1	4	0	1	1	0	1
vs Georgia 25* 2-11 0-0 1-2 4-5-9 2 2 4 0 1 5 at Florida 22 3-7 0-0 1-2 1-4-5 1 2 2 0 0 7 at Vanderbilt 22 3-7 0-0 0-0 2-3-5 1 0 2 2 2 6 vs. South Carolina 30 4-11 0-0 3-5 3-4-7 3 0 3 1 1 11 vs. Alabama 27 5-9 0-0 5-6 0-5-5 3 0 1 1 1 15 at Arkansas 23 5-14 0-0 6-6 2-2-4 3 0 3 1 2 16 vs. Auburn 13 2-4 0-0 2-2 1-1-2 4 0 1 1 2 6 vs. LSU 12 2-4 0-0 1-1 0-1-1 2 0 1 1 0 5 at Missouri at Mississippi St. vs. Arkansas at South Carolina at Ole Miss vs. Mississippi St.	vs. Tennessee	17	4-9	0-0	1-1	0-1-1	0	0	1	1	0	9
at Florida 22 3-7 0-0 1-2 1-4-5 1 2 2 0 0 7 at Vanderbilt 22 3-7 0-0 0-0 2-3-5 1 0 2 2 2 6 evs. South Carolina 30 4-11 0-0 3-5 3-4-7 3 0 3 1 1 1 11 vs. Alabama 27 5-9 0-0 5-6 0-5-5 3 0 1 1 1 1 15 at Arkansas 23 5-14 0-0 6-6 2-2-4 3 0 3 1 2 16 vs. Auburn 13 2-4 0-0 2-2 1-1-2 4 0 1 1 2 6 evs. LSU 12 2-4 0-0 1-1 0-1-1 2 0 1 1 0 5 at Missouri at Mississippi St. vs. Arkansas at South Carolina at Ole Miss vs. Mississippi St.	at TAMU	9*	2-3	0-0	0-0	1-2-3	4	0	1	0	0	4
at Vanderbilt 22 3-7 0-0 0-0 2-3-5 1 0 2 2 2 6 evs. South Carolina 30 4-11 0-0 3-5 3-4-7 3 0 3 1 1 111 vs. Alabama 27 5-9 0-0 5-6 0-5-5 3 0 1 1 1 15 at Arkansas 23 5-14 0-0 6-6 2-2-4 3 0 3 1 2 16 vs. Auburn 13 2-4 0-0 2-2 1-1-2 4 0 1 1 2 6 evs. LSU 12 2-4 0-0 1-1 0-1-1 2 0 1 1 0 5 at Missouri at Mississippi St. vs. Arkansas at South Carolina at Ole Miss vs. Mississippi St.	vs Georgia	25*	2-11	0-0	1-2	4-5-9	2	2	4	0	1	5
vs. South Carolina 30 4-11 0-0 3-5 3-4-7 3 0 3 1 1 1 11 vs. Alabama 27 5-9 0-0 5-6 0-5-5 3 0 1 1 1 15 at Arkansas 23 5-14 0-0 6-6 2-2-4 3 0 3 1 2 16 vs. Auburn 13 2-4 0-0 2-2 1-1-2 4 0 1 1 2 6 vs. LSU 12 2-4 0-0 1-1 0-1-1 2 0 1 1 0 5 at Missouri at Mississippi St. vs. Arkansas at South Carolina at Ole Miss vs. Mississippi St.	at Florida	22	3-7	0-0	1-2	1-4-5	1	2	2	0	0	7
vs. Alabama 27 5-9 0-0 5-6 0-5-5 3 0 1 1 1 1 15 at Arkansas 23 5-14 0-0 6-6 2-2-4 3 0 3 1 2 16 vs. Auburn 13 2-4 0-0 2-2 1-1-2 4 0 1 1 2 6 vs. LSU 12 2-4 0-0 1-1 0-1-1 2 0 1 1 0 5 at Missouri at Mississippi St. vs. Arkansas at South Carolina at Ole Miss vs. Mississippi St.	at Vanderbilt	22	3-7	0-0	0-0	2-3-5	1	0	2	2	2	6
at Arkansas 23 5-14 0-0 6-6 2-2-4 3 0 3 1 2 16 vs. Auburn 13 2-4 0-0 2-2 1-1-2 4 0 1 1 2 6 vs. LSU 12 2-4 0-0 1-1 0-1-1 2 0 1 1 0 5 at Missouri at Mississippi St. vs. Arkansas at South Carolina at Ole Miss vs. Mississippi St.	vs. South Carolina	30	4-11	0-0	3-5	3-4-7	3	0	3	1	1	11
vs. Auburn 13 2-4 0-0 2-2 1-1-2 4 0 1 1 2 6 vs. LSU 12 2-4 0-0 1-1 0-1-1 2 0 1 1 0 5 at Missouri at Mississippi St. vs. Arkansas at South Carolina at Ole Miss vs. Mississippi St.	vs. Alabama	27	5-9	0-0	5-6	0-5-5	3	0	1	1	1	15
vs. LSU 12 2-4 0-0 1-1 0-1-1 2 0 1 1 0 5 at Missouri at Mississippi St. vs. Arkansas at South Carolina at Ole Miss vs. Mississippi St.	at Arkansas	23	5-14	0-0	6-6	2-2-4	3	0	3	1	2	16
at Missouri at Mississippi St. vs. Arkansas at South Carolina at Ole Miss vs. Mississippi St.	vs. Auburn	13	2-4	0-0	2-2	1-1-2	4	0	1	1	2	6
at Mississippi St. vs. Arkansas at South Carolina at Ole Miss vs. Mississippi St.	vs. LSU	12	2-4	0-0	1-1	0-1-1	2	0	1	1	0	5
vs. Arkansas at South Carolina at Ole Miss vs. Mississippi St.	at Missouri											
at South Carolina at Ole Miss vs. Mississippi St.	at Mississippi St.											
at Ole Miss vs. Mississippi St.	vs. Arkansas											
vs. Mississippi St.	at South Carolina											
• •	at Ole Miss											
* Started game	vs. Mississippi St.											
	* Started game											

### 2017-18 Season Highs

POINTS:	16 at Arkansas, 01/29/18
FGM:	5, twice, last at Arkansas, 01/29/18
FGA:	14 at Arkansas, 01/29/18
FTM:	6 at Arkansas, 01/29/18
FTA:	6, 3x, last at Arkansas, 01/29/18
3FGM:	-
3FGA:	-
O-REBOUNDS:	5 vs. Tennessee Tech, 12/03/17
D-REBOUNDS:	7 vs. Sacramento St., 11/10/17
TOTAL REBOUNDS:	9 vs. Sacramento St., 11/10/17
ASSISTS:	3 vs. Sacramento St., 11/10/17
BLOCKS:	5 vs. Evansville, 12/05/17
STEALS:	2, 3x, last vs. Auburn, 02/01/18
MINUTES:	30 vs. South Carolina, 01/21/18

### **Career Highs**

POINTS:	16 at Arkansas, 01/29/18
FGM:	5, twice, last at Arkansas, 01/29/18
FGA:	14 at Arkansas, 01/29/18
FTM:	6 at Arkansas, 01/29/18
FTA:	6, 3x, last at Arkansas, 01/29/18
3FGM:	-
3FGA:	_
O-REBOUNDS:	5 vs. Tennessee Tech, 12/03/17
D-REBOUNDS:	7 vs. Sacramento St., 11/10/17
TOTAL REBOUNDS:	9 vs. Sacramento St., 11/10/17
Assists:	3 vs. Sacramento St., 11/10/17
BLOCKS:	5 vs. Evansville, 12/05/17
STEALS:	2, 3x, last vs. Auburn, 02/01/18
MINUTES:	30 vs. South Carolina, 01/21/18

### Extras

	17-18	Career
Scored 10+ Points	4	4
Scored 15+ Points	2	2
Scored 20+ Points	-	-
Made 3+ 3FG	-	-
Double-figure Rebounds	-	-
Double-doubles	-	-
3+ Assists	1	1
2+ Steals	3	3
Led UK in Scoring	1	1
Led UK in Rebounds	6	6
Led UK in Assists	2	2
Led UK in Steals	1	1
Led UK in Blocks	8	8

### Dorie Harrison's Career Stats

Year	GP-GS MIN	FG-FGA	PCT	3FG-FGA	PCT	FT-FTA	PCT	OFF-DEF	TOT-AVG	PF-FO	Α	то	BLK	ST	PTS-AVG
2017-18	24-8 377-15.7	57-161	.354	0-0	.000	32-52	.615	37-58	95-4.0	50-1	14	37	17	11	146-6.1
TOTAL	24-8 377-15.7	57-161	.354	0-0	.000	32-52	.615	37-58	95-4.0	50-1	14	37	17	11	146-6.1

21

### Ogechi Anyagaligbo • 6-1 • Forward • Junior

MIAMI, FLA. (STONY BROOK/MIAMI COUNTRY DAY)



### 2017-18 (Junior)

- Sustained a torn ACL in her left knee during the exhibition vs. Southern Indiana and will
  miss the entire 2017-18 season.
- Transfer from Stony Brook that had to sit out last season due to NCAA transfer rules, but practiced with the team.
- Was named the America East Conference Rookie of the Year last season at Stony Brook after averaging 10.1 points and 9.0 rebounds per game.

# POINTS: -FGM: -FGA: -FTM: -FTA: -SFGM: -COREBOUNDS: -COREBOUNDS: -COTAL REBOUNDS: -COTAL RE

Ca	reer Highs
POINTS:	23 vs. LIU, 12/21/15
FGM:	10 vs. LIU, 12/21/15
FGA:	16 vs. LIU, 12/21/15
FTM:	4 vs. Hartford, 03/05/16
FTA:	6 vs. Syracuse, 12/06/15
3FGM:	_
3FGA:	
O-REBOUNDS:	5, 2x, last vs. Hartford, 12/30/15
D-REBOUNDS:	16 vs. Wagner, 12/18/15
TOTAL REBOUNDS:	19 vs. Wagner, 12/18/15
Assists:	3 vs. UMBC, 01/13/16
BLOCKS:	4 vs. New Hampshire, 1/16/16
STEALS:	3 vs. New Hampshire, 1/16/16
MINUTES:	39 vs. St, Bonaventure, 12/01/15

E	xtras	;
Scored 10+ Points Scored 15+ Points Scored 20+ Points Made 3+ 3FG Double-figure Rebounds Double-doubles 3+ Assists 2+ Steals Led UK in Scoring Led UK in Rebounds	17-18	Career 16 4 1 1 - 12 9 - 7
Led UK in Assists Led UK in Steals	-	-
Led UK in Blocks	-	-

	Aı	nyagali	gbo's 2	017-1	8 Game-	by-Gam	e Sta	tistics			
Opponent	Min	FG-A	3PT-A	FT-A	O-D-T	PF	Α	то	BS	ST	PTS
vs. Sacramento St.											
vs. Gardner-Webb											
at Montana											
at Washington St.											
vs. Morehead St.											
vs. Marshall											
at Baylor											
vs. Tennessee Tech											
vs. Evansville											
at FGCU											
at Miami (Fla.)											
vs. Louisville											
vs. California											
at Middle Tennessee											
vs. Tennessee											
at TAMU											
vs Georgia											
at Florida											
at Vanderbilt											
vs. South Carolina											
vs. Alabama											
at Arkansas											
vs. Auburn											
vs. LSU											
at Missouri											
at Mississippi St.											
vs. Arkansas											
at South Carolina											
at Ole Miss											
vs. Mississippi St.											
* Started game											

### Ogechi Anyagaligbo's Career Stats

					_		_								
Year	GP-GS MIN	FG-FGA	PCT	3FG-FGA	PCT	FT-FTA	PCT	OFF-DEF	TOT-AVG	PF-FO	Α	TO	BLK	ST	PTS-AVG
2015-16*	32-31 916-28.6	135-243	.556	0-0	.000	54-89	.607	75-214	289-9.0	81-2	23	81	41	26	324-10.1
2016-17						DN	IP - Transf	er							
2017-18						DN	IP - Torn A	CL							
TOTAL	32-31 916-28.6	135-243	.556	0-0	.000	54-89	.607	75-214	289-9.0	81-2	23	81	41	26	324-10.1



### Makenzie Cann • 6-1 • Guard • Senior

### LAWRENCEBURG, Ky. (CINCINNATI/ANDERSON COUNTY HS)



### 2017-18 (Senior)

- Led Kentucky in scoring with 10 points against Georgia.
- Went 4-of-8 from beyond the arc vs. No. 19 Texas A&M, adding 14 points for UK.
- Matched her career high with 10 rebounds against FGCU.
- Is second on the team in 3-pointers made this season with 36.
- Leads UK in free throw percentage, having gone 17-of-19 (.895) from the line.
- Recorded her first career double-double in the win over Washington State, adding 15 points and a career-high 10 rebounds.
- Followed that with her second consecutive double-double, matching her 15 and 10 line.
- Also had a career-high five assist in the win over Morehead State.
- Went 3-of-9 from beyond the arc against WSU and went 4-of-4 from the charity stripe in the final three minutes of the game to ice it.
- Was 3-of-5 from long range in the win over Morehead State.
- Kentucky's second-highest scoring performer in the season opening win, adding 17 points on 4-of-6 3-point shooting.
- Tied a career high vs. Sacramento State with three offensive boards.
- Her 17 points vs. Sacramento State marked her highest point production since Nov. 17 of last season, where she scored a career-high 20 points vs. New Hampshire.

		Cann	's 2017	-18 G	ame-by-	Game S	Statist	ics			
Opponent	Min	FG-A	3PT-A	FT-A	O-D-T	PF	Α	то	BS	ST	PTS
vs. Sacramento St.	29*	6-9	4-6	1-1	3-3-6	1	1	2	0	0	17
vs. Gardner-Webb	24*	4-7	2-4	0-0	4-3-7	1	0	1	1	1	10
at Montana	23*	2-5	2-5	0-0	0-0-0	4	2	1	0	2	6
at Washington St.	37*	4-10	3-9	4-4	1-9-10	0	3	0	0	1	15
vs. Morehead St.	29*	5-8	3-5	2-2	2-8-10	1	5	2	1	1	15
vs. Marshall	27*	3-6	1-3	0-0	1-3-4	0	3	0	0	0	7
at Baylor	33*	4-8	2-3	0-0	1-0-1	1	0	3	1	0	10
vs. Tennessee Tech	19*	3-6	1-4	1-1	0-1-1	2	2	0	0	0	8
vs. Evansville	27*	3-7	1-3	0-0	0-2-2	2	6	0	0	0	7
at FGCU	38*	1-6	0-3	0-0	2-8-10	0	2	1	0	2	2
at Miami (Fla.)	33*	0-6	0-4	1-2	2-2-4	5	2	2	0	1	1
vs. Louisville	28*	2-4	2-3	0-0	0-0-0	2	1	1	0	0	6
vs. California	20*	1-5	1-5	0-0	1-1-2	1	0	1	0	0	3
at Middle Tennessee	22*	1-6	0-3	0-0	0-1-1	0	3	1	0	1	2
vs. Tennessee	24*	1-8	1-7	0-0	0-1-1	0	2	2	0	0	3
at TAMU	29*	4-13	4-8	2-2	0-0-0	0	4	1	0	0	14
vs Georgia	34*	2-8	2-6	4-4	0-5-5	2	0	2	0	0	10
at Florida	15*	1-2	1-1	0-0	0-0-0	0	1	0	0	0	3
at Vanderbilt	15*	0-3	0-3	0-0	0-1-1	1	0	0	0	2	0
vs. South Carolina	36*	1-7	1-5	0-0	0-2-2	1	0	1	0	1	3
vs. Alabama	31*	2-4	2-4	0-0	1-4-5	0	1	0	0	2	6
at Arkansas	31*	5-9	2-5	0-1	1-1-2	0	2	0	0	2	12
vs. Auburn	31*	0-5	0-3	0-0	0-8-8	0	2	2	0	2	0
vs. LSU	25*	1-6	1-5	2-2	0-3-3	1	3	2	0	2	5
at Missouri											
at Mississippi St.											
vs. Arkansas											
at South Carolina											
at Ole Miss											
vs. Mississippi St.											
* Started game											

### 2017-18 Season Highs

POINTS:	17 vs. Sacramento St., 11/10/17
FGM:	6 vs. Sacramento St., 11/10/17
FGA:	13 at TAMU, 01/04/18
FTM:	4, twice, last vs. Georgia, 01/07/18
FTA:	4, twice, last vs. Georgia, 01/07/18
3FGM:	4, twice, last at TAMU, 01/04/18
3FGA:	9 at Washington State, 11/19/17
O-REBOUNDS:	4 vs. Gardner-Webb, 11/12/17
D-REBOUNDS:	9 at Washington State, 11/19/17
TOTAL REBOUNDS:	10, 3x, last at FGCU, 12/08/17
Assists:	6 vs. Evansville, 12/05/17
Вьоскя:	1, twice, last at Baylor, 11/30/17
STEALS:	2, 6x, last vs. Auburn, 02/01/18
MINUTES:	38 at FGCU, 12/08/17

### **Career Highs**

POINTS:	23 vs. UCF, 03/06/15
FGM:	6, 4x, last vs. Sacramento St., 11/10/17
FGA:	13 at TAMU, 01/04/18
FTM:	5, twice, last vs. UCF, 03/06/15
FTA:	6 vs. UCF, 03/06/15
3FGM:	6, twice, last vs. New Hampshire, 11/17/16
3FGA:	12 vs. USF, 02/07/15
O-REBOUNDS:	4 vs. Gardner-Webb, 11/12/17
D-REBOUNDS:	9 at Washington State, 11/19/17
TOTAL REBOUN	DS: 10, 3x, last at FGCU, 12/08/17
Assists:	6 vs. Evansville, 12/05/17
Вьоскя:	1, 9x, last at Baylor, 11/30/17
STEALS:	5 at Duke, 12/29/16
MINUTES:	45 at Louisville, 12/04/16

### Extras

	17-18	Career
Scored 10+ Points	8	23
Scored 15+ Points	3	7
Scored 20+ Points	-	2
Made 3+ 3FG	4	14
Double-figure Rebounds	3	3
Double-doubles	2	2
3+ Assists	7	17
2+ Steals	7	11
Led UK in Scoring	1	2
Led UK in Rebounds	3	3
Led UK in Assists	4	6
Led UK in Steals	4	9
Led UK in Blocks	1	3

### Makenzie Cann's Career Stats

Year	GP-GS MIN	FG-FGA	PCT	3FG-FGA	PCT	FT-FTA	PCT	OFF-DEF	TOT-AVG	PF-FO	Α	то	BLK	ST	PTS-AVG
2014-15*	31-1 710-22.9	66-191	.346	51-139	.367	33-39	.846	8-50	58-1.9	36-0	37	21	5	11	216-7.0
2015-16						D	NP-Transfe	er							
2016-17	32-4 897-28.0	63-198	.318	42-152	.276	16-25	.640	40-72	112-3.5	44-0	37	30	3	18	184-5.8
2017-18	24-24 660-27.5	56-158	.354	36-107	.336	17-19	.895	19-66	85-3.5	25-1	45	25	3	20	165-6.9
TOTAL	87-29 2267-26.1	185-547	.338	129-398	.324	66-83	.795	67-188	255-2.9	105-1	119	76	11	49	565-6.5



### Kameron Roach • 5-6 • Guard • Freshman

### HOPKINS, S.C. (LOWER RICHLAND HS)



### 2017-18 (Freshman)

- Had four points on 2-of-2 shooting and added two defensive boards in nine minutes vs. Gardner-Webb.
- Added six points, two boards, three assists, one block and one steal in her collegiate debut.
- Played 16 minutes in the season opener vs. Sacramento State.
- Went 4-of-4 from the charity stripe in the season opener.
- Missed her senior year of high school with an injury, but performed well during summer conditioning and workouts.
- Was a four-star prospect according to ProspectsNation.com and three-star guard by ESPN.com.

		Koaci	1 5 201	/-18 G	ame-by	-Game	Statis	LICS			
Opponent	Min	FG-A	3PT-A	FT-A	O-D-T	PF	Α	то	BS	ST	PTS
vs. Sacramento St.	16	1-5	0-0	4-4	1-1-2	0	3	2	1	1	6
vs. Gardner-Webb	9	2-2	0-0	0-0	0-2-2	1	0	2	0	0	4
at Montana	4	0-0	0-0	0-0	0-0-0	1	0	0	0	0	0
at Washington St.				DN	P - Coach	's Decisi	on				
vs. Morehead St.	14	1-3	0-0	0-0	0-0-0	2	0	1	0	0	2
vs. Marshall	6	0-0	0-0	0-0	0-1-1	0	1	0	0	0	0
at Baylor				DN	P - Coach	's Decisi	on				
vs. Tennessee Tech	14	1-6	0-2	0-0	0-2-2	3	0	1	0	1	2
vs. Evansville	11	2-3	0-0	0-0	0-0-0	2	0	0	0	1	4
at FGCU				DN	P - Coach	's Decisi	on				
at Miami (Fla.)	15	2-4	0-1	0-0	0-0-0	0	0	4	0	0	4
vs. Louisville				DN	P - Coach	's Decisi	on				
vs. California	8	0-1	0-0	0-0	0-0-0	1	0	0	0	0	0
at Middle Tennessee	1	0-0	0-0	0-0	0-0-0	1	0	0	0	0	0
vs. Tennessee				DN	P - Coach	's Decisi	on				
at TAMU				DN	P - Coach	's Decisi	on				
vs Georgia				DN	P - Coach	's Decisi	on				
at Florida				DN	P - Coach	's Decisi	on				
at Vanderbilt	4	1-1	0-0	0-0	0-0-0	0	0	2	0	0	2
vs. South Carolina				DN	P - Coach	's Decisi	on				
vs. Alabama	2	0-0	0-0	0-0	0-0-0	0	0	0	0	0	0
at Arkansas				DN	P - Coach	's Decisi	on				
vs. Auburn	2	0-0	0-0	0-0	0-0-0	1	0	1	0	0	0
vs. LSU				DN	P - Coach	's Decisi	on				
at Missouri											
at Mississippi St.											
vs. Arkansas											
at South Carolina											
at Ole Miss											
vs. Mississippi St.											
* Started game											

Roach's 2017-18 Game-by-Game Statistics

### 2017-18 Season Highs

FGM:       2, 3x, last at Miami, 12/10/17         FGA:       6 vs. Tennessee Tech, 12/03/17         FTM:       4 vs. Sacramento St., 11/10/17         FTA:       4 vs. Sacramento St., 11/10/17         3FGM:       -         3FGA:       2 vs. Tennessee Tech, 12/03/17         O-REBOUNDS:       1 vs. Sacramento St., 11/10/17         D-REBOUNDS:       2, twice, last vs. Tennessee Tech, 12/03/17         TOTAL REBOUNDS:       2, 3x. last vs. Tennessee Tech, 12/03/17         ASSISTS:       3 vs. Sacramento St., 11/10/17         BLOCKS:       1 vs. Sacramento St., 11/10/17         STEALS:       1, 3x, last vs. Evansville, 12/05/17	POINTS:	6 vs. Sacramento St., 11/10/17
FTM:         4 vs. Sacramento St., 11/10/17           FTA:         4 vs. Sacramento St., 11/10/17           3FGM:         -           3FGA:         2 vs. Tennessee Tech, 12/03/17           O-REBOUNDS:         1 vs. Sacramento St., 11/10/17           D-REBOUNDS:         2, twice, last vs. Tennessee Tech, 12/03/17           TOTAL REBOUNDS:         2, 3x. last vs. Tennessee Tech, 12/03/17           ASSISTS:         3 vs. Sacramento St., 11/10/17           BLOCKS:         1 vs. Sacramento St., 11/10/17           STEALS:         1, 3x, last vs. Evansville, 12/05/17	FGM:	2, 3x, last at Miami, 12/10/17
FTA: 4 vs. Sacramento St., 11/10/17 3FGM: - 3FGA: 2 vs. Tennessee Tech, 12/03/17 O-REBOUNDS: 1 vs. Sacramento St., 11/10/17 D-REBOUNDS: 2, twice, last vs. Tennessee Tech, 12/03/17 TOTAL REBOUNDS: 2, 3x. last vs. Tennessee Tech, 12/03/17 ASSISTS: 3 vs. Sacramento St., 11/10/17 BLOCKS: 1 vs. Sacramento St., 11/10/17 STEALS: 1, 3x, last vs. Evansville, 12/05/17	FGA:	6 vs. Tennessee Tech, 12/03/17
3FGM:         -           3FGA:         2 vs. Tennessee Tech, 12/03/17           O-REBOUNDS:         1 vs. Sacramento St., 11/10/17           D-REBOUNDS:         2, twice, last vs. Tennessee Tech, 12/03/17           TOTAL REBOUNDS:         2, 3x. last vs. Tennessee Tech, 12/03/17           ASSISTS:         3 vs. Sacramento St., 11/10/17           BLOCKS:         1 vs. Sacramento St., 11/10/17           STEALS:         1, 3x, last vs. Evansville, 12/05/17	FTM:	4 vs. Sacramento St., 11/10/17
3FGA:         2 vs. Tennessee Tech, 12/03/17           O-REBOUNDS:         1 vs. Sacramento St., 11/10/17           D-REBOUNDS:         2, twice, last vs. Tennessee Tech, 12/03/17           TOTAL REBOUNDS:         2, 3x. last vs. Tennessee Tech, 12/03/17           ASSISTS:         3 vs. Sacramento St., 11/10/17           BLOCKS:         1 vs. Sacramento St., 11/10/17           STEALS:         1, 3x, last vs. Evansville, 12/05/17	FTA:	4 vs. Sacramento St., 11/10/17
O-REBOUNDS:         1 vs. Sacramento St., 11/10/17           D-REBOUNDS:         2, twice, last vs. Tennessee Tech, 12/03/17           TOTAL REBOUNDS:         2, 3x. last vs. Tennessee Tech, 12/03/17           ASSISTS:         3 vs. Sacramento St., 11/10/17           BLOCKS:         1 vs. Sacramento St., 11/10/17           STEALS:         1, 3x, last vs. Evansville, 12/05/17	3FGM:	-
D-REBOUNDS:       2, twice, last vs. Tennessee Tech, 12/03/17         TOTAL REBOUNDS:       2, 3x. last vs. Tennessee Tech, 12/03/17         ASSISTS:       3 vs. Sacramento St., 11/10/17         BLOCKS:       1 vs. Sacramento St., 11/10/17         STEALS:       1, 3x, last vs. Evansville, 12/05/17	3FGA:	2 vs. Tennessee Tech, 12/03/17
TOTAL REBOUNDS:         2, 3x. last vs. Tennessee Tech, 12/03/17           ASSISTS:         3 vs. Sacramento St., 11/10/17           BLOCKS:         1 vs. Sacramento St., 11/10/17           STEALS:         1, 3x, last vs. Evansville, 12/05/17	O-REBOUNDS:	1 vs. Sacramento St., 11/10/17
ASSISTS:         3 vs. Sacramento St., 11/10/17           BLOCKS:         1 vs. Sacramento St., 11/10/17           STEALS:         1, 3x, last vs. Evansville, 12/05/17	D-REBOUNDS:	2, twice, last vs. Tennessee Tech, 12/03/17
BLOCKS:         1 vs. Sacramento St., 11/10/17           STEALS:         1, 3x, last vs. Evansville, 12/05/17	TOTAL REBOUN	DS: 2, 3x. last vs. Tennessee Tech, 12/03/17
STEALS: 1, 3x, last vs. Evansville, 12/05/17	Assists:	3 vs. Sacramento St., 11/10/17
	BLOCKS:	1 vs. Sacramento St., 11/10/17
MINUTES: 16 vs Casramonto St 11/10/17	STEALS:	1, 3x, last vs. Evansville, 12/05/17
IVIINUTES. 10 VS. Sacramento St., 11/10/17	MINUTES:	16 vs. Sacramento St., 11/10/17

	Career Highs
POINTS:	6 vs. Sacramento St., 11/10/17
FGM:	2, 3x, last at Miami, 12/10/17
FGA:	6 vs. Tennessee Tech, 12/03/17
FTM:	4 vs. Sacramento St., 11/10/17
FTA:	4 vs. Sacramento St., 11/10/17
3FGM:	-
3FGA:	2 vs. Tennessee Tech, 12/03/17
O-REBOUNDS:	1 vs. Sacramento St., 11/10/17
D-REBOUNDS:	2, twice, last vs. Tennessee Tech, 12/03/17
TOTAL REBOUN	DS: 2, 3x. last vs. Tennessee Tech, 12/03/17
Assists:	3 vs. Sacramento St., 11/10/17
Вьоскя:	1 vs. Sacramento St., 11/10/17
STEALS:	1, 3x, last vs. Evansville, 12/05/17
MINUTES:	16 vs. Sacramento St., 11/10/17

E	xtras	5
	17-18	Career
Scored 10+ Points	-	-
Scored 15+ Points	-	-
Scored 20+ Points	-	-
Made 3+ 3FG	-	-
Double-figure Rebounds	-	-
Double-doubles	-	-
3+ Assists	1	1
2+ Steals	-	-
Led UK in Scoring	-	-
Led UK in Rebounds	-	-
Led UK in Assists	1	1
Led UK in Steals	1	1
Led UK in Blocks	1	1

### Kameron Roach's Career Stats

Year	GP-GS	MIN	FG-FGA	PCT	3FG-FGA	PCT	FT-FTA	PCT	OFF-DEF	TOT-AVG	PF-FO	Α	TO	BLK	ST	PTS-AVG
2017-18	13-0	106-8.2	10-26	.385	0-4	.000	4-4	1.000	1-6	7-0.5	12-0	4	15	1	3	24-1.8
TOTAL	13-0	106-8.2	10-26	.385	0-4	.000	4-4	1.000	1-6	7-0.5	12-0	4	15	1	3	24-1.8

24

### Taylor Murray • 5-6 • Guard • Junior

### ODENTON, MD. (ANNAPOLIS AREA CHRISTIAN)



### 2017-18 (Junior)

- Recorded her fourth career double-double vs. Alabama with 20 points and 10 assists.
- The first player in program history to have at least 20 points and 10 assists in an SEC game.
- Has scored in double digits in seven consecutive games, including two games with 20 or more points.
- Dished out five or more assists in each of Kentucky's last four games.
- Recorded a season-high 23 points and career-high seven steals against Vanderbilt.
- Led UK in every category against Florida with 19 points, six rebounds, two assists, three steals and one block.
- Had a team-high six assists with no turnovers against No. 19 Texas A&M.
- Recorded an impressive stat line against No. 3 Louisville with eight points, seven rebounds seven assists and a season-best five steals.
- Leads the team in total steals with 50 and assists with 89.
- Provided a balanced force for Kentucky against Washington State, posting a near triple-double with 13 points, seven rebounds and eight assists.
- Was the stat leader in points, rebounds, assists and steals at Montana on Nov. 16.
- Recorded her third career double-double at Montana, adding 18 points and 12 boards.
- Led the Wildcats with 22 points in the season opener against Sacramento State, going 8-of-12 from the floor and 5-of-5 from the free throw line.

Murray's 2017-18 Game-by-Game Statistics											
Opponent	Min	FG-A	3PT-A	FT-A	O-D-T	PF	Α	то	BS	ST	PTS
vs. Sacramento St.	29*	8-12	1-3	5-5	0-5-5	2	3	0	1	1	22
vs. Gardner-Webb	25*	3-12	0-3	2-2	0-4-4	1	3	0	0	1	8
at Montana	32*	5-11	2-6	6-6	3-9-12	4	3	2	0	3	18
at Washington St.	36*	5-8	1-2	2-2	3-4-7	2	8	4	0	4	13
vs. Morehead St.	24*	1-4	1-1	4-4	1-1-2	1	6	1	0	1	7
vs. Marshall	31*	5-9	2-3	1-2	3-3-6	1	2	1	0	1	13
at Baylor	33*	1-4	0-0	8-8	2-4-6	1	5	4	0	1	10
vs. Tennessee Tech	26*	3-7	0-1	0-0	2-2-4	1	5	0	0	3	6
vs. Evansville	26*	4-8	1-2	2-4	2-2-4	2	2	0	0	1	11
at FGCU	38*	6-14	0-1	7-8	3-4-7	4	1	3	0	2	19
at Miami (Fla.)	34*	3-8	1-1	1-2	1-7-8	4	2	1	0	0	8
vs. Louisville	40*	3-8	0-1	2-4	1-6-7	1	7	1	0	5	8
vs. California	39*	1-6	0-2	2-2	1-0-1	1	3	2	0	2	4
at Middle Tennessee	26*	2-7	0-2	1-1	1-1-2	4	2	2	0	2	5
vs. Tennessee	37*	2-12	0-3	0-0	1-3-4	2	3	2	0	4	4
at TAMU	40*	3-9	0-1	1-2	2-2-4	1	6	0	0	1	7
vs Georgia	25*	0-6	0-0	0-0	2-2-4	3	4	3	0	2	0
at Florida	37*	8-12	2-2	1-1	3-3-6	2	2	2	1	3	19
at Vanderbilt	40*	8-15	0-1	7-9	0-2-2	3	3	2	0	7	23
vs. South Carolina	40*	7-15	1-4	2-2	0-2-2	1	2	4	0	1	17
vs. Alabama	38*	8-11	1-1	3-4	0-3-3	0	10	1	0	3	20
at Arkansas	36*	3-5	2-2	4-5	0-1-1	1	7	2	0	2	12
vs. Auburn	28*	3-9	1-3	7-8	0-2-2	2	5	1	0	5	14
vs. LSU	40*	7-13	0-2	2-2	1-0-1	2	6	4	0	1	16
at Missouri											
at Mississippi St.											
vs. Arkansas											
at South Carolina											
at Ole Miss											
vs. Mississippi St.											
* Started game											

### 2017-18 Season Highs

POINTS:	23 at Vanderbilt, 01/15/18
FGM:	8, 4x, last vs. Alabama, 01/25/18
FGA:	15, twice, last vs. South Carolina, 01/21/18
FTM:	8 at Baylor, 11/30/17
FTA:	9 at Vanderbilt, 01/15/18
3FGM:	2, 4x, last at Arkansas, 01/29/18
3FGA:	6 at Montana, 11/16/17
O-REBOUNDS:	3, 5x, last at Florida, 01/11/18
D-REBOUNDS:	9 at Montana, 11/16/17
TOTAL REBOUNI	DS: 12 at Montana, 11/16/17
Assists:	10 vs. Alabama, 01/25/18
Вьоскя:	1, twice, last at Florida, 01/11/18
STEALS:	7 at Vanderbilt, 01/15/18
MINUTES:	40, 4x, last vs. LSU, 02/04/18

### **Career Highs**

POINTS:	29 at South Carolina, 02/26,17
FGM:	9 at South Carolina, 02/26,17
FGA:	15, 3x, last vs. South Carolina, 01/21/18
FTM:	10 at Missouri, 01/30/17
FTA:	10, twice, last at Missouri, 01/30/17
3FGM:	2, 10x, last at Arkansas, 01/29/18
3FGA:	6, 3x, last at Montana, 11/16/17
O-REBOUNDS:	8 at Missouri, 01/30/17
D-REBOUNDS:	11 at LSU, 01/19/17
TOTAL REBOUNDS:	13, twice, last at Missouri, 01/30/17
Assists:	11 vs. Florida, 02/19/17
Вьоскя:	1, 4x, last at Florida, 01/11/18
STEALS:	7 at Vanderbilt, 01/15/18
MINUTES:	44 at Louisville, 12/04/16

### Extras

	17-18	Career
Scored 10+ Points	14	42
Scored 15+ Points	8	19
Scored 20+ Points	3	6
Double-Doubles	2	4
Made 3+ 3FG	-	-
Double-figure Rebounds	1	3
5+ Assists	10	23
3+ Steals	8	29
Led UK in Scoring	6	14
Led UK in Rebounds	3	6
Led UK in Assists	17	36
Led UK in Steals	15	48

### Taylor Murray's Career Stats

Year	GP-GS MIN	FG-FGA	PCT	3FG-FGA	PCT	FT-FTA	PCT	OFF-DEF	TOT-AVG	PF-FO	Α	TO	BLK	ST	PTS-AVG
2015-16	33-0 757-22.9	81-185	.538	14-52	.269	50-60	.833	20-68	88-2.7	72-0	73	52	1	56	226-6.8
2016-17	30-30 1027-34.2	127-275	.462	11-51	.216	101-120	.842	43-104	147-4.9	57-0	118	48	1	61	366-12.2
2017-18	24-24 800-33.3	99-225	.440	16-47	.340	70-83	.843	32-72	104-4.3	46-0	100	42	2	56	284-11.8
TOTAL	87-54 2584-29.7	307-685	.448	41-150	.273	221-263	.840	95-244	339-3.9	175-0	291	142	4	173	876-10.1



### Jaida Roper • 5-6 • Guard • Sophomore

### MEMPHIS, TENN. (HOUSTON HS)



### 2017-18 (Sophomore)

- Started her second game of the season against Vanderbilt.
- Grabbed a career-high six rebounds in the win over Florida.
- Played a career-high 32 minutes vs. Georgia, adding eight points.
- Made her third career start and first of the season against No. 3 Louisville, adding nine points and two dimes.
- Played a then-career-high 29 minutes at FGCU, adding 11 points and a career-high two steals.
- Recorded a career-high three made 3s against No. 9 Baylor.
- Dished out a season-high five assists, plus had career highs with 5 rebounds and 2 blocks vs. Marshall on Nov. 26.
- Has scored in double-digits in six games this season after not scoring in double-figures a single time last season.
- Recorded a career-high scoring in each of her first three games this season.
- Added a career-high 14 points on 5-of-10 shooting against Montana on Nov. 16.
- Also recorded a career-high five rebounds at Montana.
- Played a career-high 26 minutes in the win over Montana.
- Went 5-of-5 from the floor in the win over GWU.

Opponent	Min	FG-A	3PT-A	FT-A	O-D-T	PF	Α	то	BS	ST	PTS
vs. Sacramento St.	21	3-6	1-2	2-2	2-0-2	2	3	1	1	0	9
vs. Gardner-Webb	25	5-5	0-0	0-0	0-1-1	3	2	0	0	0	10
at Montana	26	5-10	1-5	3-3	1-4-5	1	3	3	0	1	14
at Washington St.	21	1-6	0-1	2-3	2-1-3	1	2	2	1	0	4
vs. Morehead St.	25	3-6	0-1	4-7	0-2-2	4	3	2	0	1	10
vs. Marshall	22	0-5	0-1	1-2	0-5-5	0	5	1	2	0	1
at Baylor	24	4-7	3-4	1-4	0-0-0	0	1	1	0	1	12
vs. Tennessee Tech	24	1-5	1-3	4-6	1-3-4	3	6	2	1	1	7
vs. Evansville	23	4-8	0-1	2-5	1-1-2	3	6	1	1	1	10
at FGCU	29	5-8	1-1	0-0	1-3-4	3	2	5	0	2	11
at Miami (Fla.)				DN	P - Coach	's Decisi	on				
vs. Louisville	24*	3-5	1-2	2-2	0-1-1	2	2	3	0	0	9
vs. California	25	2-10	1-2	1-2	0-1-1	2	2	3	0	2	6
at Middle Tennessee	21	1-3	1-2	1-2	0-1-1	1	1	3	0	1	4
vs. Tennessee	32	2-7	1-4	0-0	0-4-4	4	2	2	0	1	5
at TAMU	5	1-3	1-1	0-0	0-0-0	2	1	0	0	0	3
vs Georgia	32	2-6	0-1	4-4	0-4-4	5	0	2	0	1	8
at Florida	24	1-7	1-2	0-0	1-5-6	1	1	2	0	0	3
at Vanderbilt	18*	0-4	0-0	3-4	0-2-2	0	2	1	0	1	3
vs. South Carolina	12	1-1	0-0	0-0	0-0-0	1	3	1	0	0	2
vs. Alabama	12	1-3	0-1	0-0	0-0-0	0	2	3	0	1	2
at Arkansas	14	1-2	0-0	3-4	0-2-2	2	2	1	0	1	5
vs. Auburn	7	0-2	0-0	0-0	0-0-0	0	2	0	0	1	0
vs. LSU				DN	P - Concu	ssion Pr	otocol				
at Missouri											
at Mississippi St.											
vs. Arkansas											
at South Carolina											
at Ole Miss											
vs. Mississippi St.											

### 2017-18 Season Highs

POINTS:	14 at Montana, 11/16/17
FGM:	5, 3x, last at FGCU, 12/08/17
FGA:	10, twice, last vs. Cal, 12/21/17
FTM:	4, 3x, last vs. Georgia, 01/07/18
FTA:	7 vs. Morehead State, 11/22/17
3FGM:	3 at Baylor, 11/30/17
3FGA:	5 at Montana, 11/16/17
O-REBOUNDS: 2, twi	ce, last at Washington State, 11/19/17
D-REBOUNDS:	5, twice, last at Florida, 01/11/18
TOTAL REBOUNDS:	6 at Florida, 01/11/18
Assists:	6, twice, last vs. Evansville, 12/05/17
BLOCKS:	2 vs. Marshall, 11/26/17
STEALS:	2, twice, last vs. Cal, 12/21/17
MINUTES:	32 vs. Georgia, 01/07/18

### **Career Highs**

POINTS:	14 at Montana, 11/16/17
FGM:	5, 3x, last at FGCU, 12/08/17
FGA:	10, twice, last vs. Cal, 12/21/17
FTM:	4, 3x, last vs. Georgia, 01/07/18
FTA:	7 vs. Morehead State, 11/22/17
3FGM:	3 at Baylor, 11/30/17
3FGA:	5 at Montana, 11/16/17
O-REBOUNDS: 2, tw	ice, last at Washington State, 11/19/17
D-REBOUNDS:	5, twice, last at Florida, 01/11/18
TOTAL REBOUNDS:	6 at Florida, 01/11/18
Assists:	6, twice, last vs. Evansville, 12/05/17
BLOCKS:	2 vs. Marshall, 11/26/17
STEALS:	2, twice, last vs. Cal, 12/21/17
MINUTES:	32 vs. Georgia, 01/07/18

### Extras

Scored 10+ Points Scored 15+ Points Scored 20+ Points Made 3+ 3FG Double-figure Rebounds Double-doubles 3+ Assists 2+ Steals Led UK in Scoring Led UK in Rebounds Led UK in Steals	17-18 6 - - 1 - - 4 1 - 1 6 4 3	Career 6 - 1 - 9 3 - 1 9 4
--	--	----------------------------

### Jaida Roper's Career Stats

Year	GP-GS N	MIN	FG-FGA	PCT	3FG-FGA	PCT	FT-FTA	PCT	OFF-DEF	TOT-AVG	PF-FO	Α	то	BLK	ST	PTS-AVG
2016-17	32-2 385	5-12.0	28-88	.318	10-32	.313	17-21	.810	11-18	29-0.9	35-0	39	29	1	12	83-2.6
2017-18	22-2 466	6-21.2	46-119	.387	13-34	.382	33-50	.660	9-40	49-2.2	40-1	53	39	6	16	138-6.3
TOTAL	54-4 853	1-15.8	74-207	.357	23-66	.348	50-71	.704	20-58	78-1.4	75-1	92	68	7	28	221-4.1

45

### ALYSSA RICE • 6-3 • CENTER • SENIOR

### REYNOLDSBURG, OHIO (REYNOLDSBURG HS)



### 2017-18 (Senior)

- Just one block away from entering Kentucky's top 10 in career blocks.
- Recorded a near double-double vs. Auburn with 11 points and nine rebounds.
- Kentucky's leading rebounder this season, grabbing 6.6 per game.
- Averaging a career-high 7.3 points per game in her senior season.
- Added double-digit rebounds against No. 24 Cal with 10, including a season-high five
  offensive boards.
- Played a career-high 33 minutes against No. 3 Louisville, adding eight points, four rebounds, two assists and a team-best one block.
- Recorded her second career double-double against Miami with 11 points and a career-best 12 rebounds.
- Dished out a career-high four assists in the win over Evansville.
- Had a career game vs. Marshall on Nov. 26, posting her first career double-double behind a career-best 19 points and career-high 10 rebounds.
- Matched a then-career high with 11 points vs. Gardner-Webb to lead UK in scoring.
- Led UK in scoring for the first time in her career against Gardner-Webb.
- Named one of 20 centers nationally to the Lisa Leslie Award Watch List.

	Rice's 2017-18 Game-by-Game Statistics										
Opponent	Min	FG-A	3PT-A	FT-A	O-D-T	PF	Α	то	BS	ST	PTS
vs. Sacramento St.	17*	2-6	0-0	0-0	3-4-7	2	0	0	1	0	4
vs. Gardner-Webb	22*	5-7	0-0	1-2	1-7-8	2	1	1	2	0	11
at Montana	23*	4-8	0-0	0-1	3-6-9	3	0	0	1	0	8
at Washington St.	30*	4-10	0-0	1-2	4-4-8	3	0	2	1	0	9
vs. Morehead St.	20*	3-5	0-0	1-2	2-6-8	2	3	1	1	1	7
vs. Marshall	24*	8-11	0-0	3-4	5-5-10	2	1	1	2	0	19
at Baylor	16*	1-6	0-0	0-0	3-2-5	2	0	0	1	0	2
vs. Tennessee Tech	15*	2-3	0-0	3-4	2-4-6	1	1	2	0	0	7
vs. Evansville	19*	6-10	0-0	2-3	2-3-5	1	4	0	1	1	14
at FGCU	25*	5-12	0-0	1-3	4-4-8	3	0	2	1	1	11
at Miami (Fla.)	31*	4-8	0-0	3-4	4-8-12	5	0	2	1	0	11
vs. Louisville	33*	3-8	0-0	2-4	1-3-4	4	2	4	1	0	8
vs. California	31*	0-6	0-0	4-6	5-5-10	3	1	2	1	2	4
at Middle Tennessee	32*	4-6	0-0	3-4	2-6-8	5	2	2	4	1	11
vs. Tennessee	27*	3-6	0-0	0-2	4-4-8	3	1	0	0	0	6
at TAMU	33*	5-8	0-0	0-0	4-4-8	4	0	1	0	0	10
vs Georgia	15*	0-1	0-0	0-0	0-3-3	3	0	1	2	0	0
at Florida	18*	0-2	0-0	0-0	1-2-3	1	1	0	0	0	0
at Vanderbilt	19*	3-7	0-0	2-2	3-3-6	4	0	1	0	0	8
vs. South Carolina	16*	0-1	0-0	0-2	4-1-5	2	1	2	0	0	0
vs. Alabama	13*	3-4	0-0	0-0	0-3-3	4	2	2	2	0	6
at Arkansas	17*	1-2	0-0	2-4	1-2-3	4	1	1	0	1	4
vs. Auburn	25*	4-7	0-0	3-4	5-4-9	2	0	3	0	2	11
vs. LSU	23*	2-3	0-0	1-1	0-2-2	3	0	2	0	0	5
at Missouri											
at Mississippi St.											
vs. Arkansas											
at South Carolina											
at Ole Miss											
vs. Mississippi St.											
* Started game											

### 2017-18 Season Highs

POINTS:	19 vs. Marshall, 11/26/17
FGM:	8 vs. Marshall, 11/26/17
FGA:	11 vs. Marshall, 11/26/17
FTM:	4 vs. Cal, 12/21/17
FTA:	6 vs. Cal, 12/21/17
3FGM:	-
3FGA:	-
O-REBOUNDS:	5, 3x, last vs. Auburn, 02/01/18
D-REBOUNDS:	8 at Miami, 12/10/17
TOTAL REBOUNDS:	12 at Miami, 12/10/17
ASSISTS:	4 vs. Evansville, 12/05/17
BLOCKS:	4 at MTSU, 12/28/17
STEALS:	2, twice, last vs. Auburn, 02/01/18
MINUTES:	33 vs. Louisville, 12/17/17

### **Career Highs**

POINTS:	19 vs. Marshall, 11/26/17
FGM:	8 vs. Marshall, 11/26/17
FGA:	11 vs. Marshall, 11/26/17
FTM:	4, 3x, last vs. Cal, 12/21/17
FTA:	8 vs. Albany, 11/12/16
3FGM:	-
3FGA:	-
O-REBOUNDS:	5, 4x, last vs. Auburn, 02/01/18
D-REBOUNDS:	8 at Miami, 12/10/17
TOTAL REBOUNDS:	12 at Miami, 12/10/17
Assists:	4 vs. Evansville, 12/05/17
BLOCKS:	4 at MTSU, 12/28/17
STEALS:	2, 5x, last vs. Auburn, 02/01/18
MINUTES:	33 vs. Louisville, 12/17/17

### Extras

	17-18	Career
Scored 10+ Points	7	10
Scored 15+ Points	1	1
Scored 20+ Points	-	-
Made 3+ 3FG	-	-
Double-figure Rebounds	2	2
Double-doubles	2	2
3+ Assists	1	2
2+ Steals	2	5
Led UK in Scoring	2	2
Led UK in Rebounds	8	9
Led UK in Assists	-	-
Led UK in Steals	2	13
Led UK in Blocks	11	24

### Alyssa Rice's Career Stats

Year	GP-GS	MIN	FG-FGA	PCT	3FG-FGA	PCT	FT-FTA	PCT	OFF-DEF	TOT-AVG	PF-FO	Α	TO	BLK	ST	PTS-AVG
2014-15	34-11	484-14.2	32-89	.360	0-0	.000	36-57	.632	37-54	91-2.7	98-3	7	37	24	9	100-2.9
2015-16	26-2	246-9.5	22-50	.440	0-0	.000	18-32	.563	27-34	61-2.3	54-1	6	23	11	3	62-2.4
2016-17	33-30	718-21.8	55-134	.410	0-0	.000	28-52	.538	58-90	148-4.5	95-5	24	39	22	11	138-4.2
2017-18	24-24	544-22.7	72-147	.490	0-0	.000	32-54	.593	63-95	158-6.6	69-2	21	32	22	9	176-7.3
TOTAL	117-67	1992-17.0	181-420	.431	0-0	.000	114-195	.585	185-273	458-3.9	316-11	58	131	79	32	476-4.1

# **2017-18 GAME REVIEWS**

KENTUCKY 87, SOUTHERN INDIANA 56 - FINAL [EXH]

Nov. 5, 2017 • Lexington, Ky. (Memorial Coliseum)



Southern Indiana 56



			Total	3-Ptr		Reb	oun	ds							
22	Player		FG-FGA	FG-FGA	FT-FTA	Off I	Def	Tot	PF	TP	Α	TO	Blk	Stl	Min
22	Dahlstrom, Morgan	f	2-7	0-0	2-2	2	0	2	3	6	0	3	0	1	23
33	Grooms, Kaydie	f	5-8	2-2	8-9	3	0	3	3	20	3	3	0	1	30
43	Eschweiler, Kacy	c	6-10	2-4	1-4	2	4	6	4	15	0	1	3	3	24
03	Harshbarger, Randa	q	1-4	0-2	2-2	0	2	2	4	4	2	4	0	1	24
21	Davidson, Alex	q	0-3	0-3	0-0	0	0	0	3	0	2	1	0	2	13
05	Matias, Milana		0-3	0-1	0-0	0	0	0	0	0	0	2	0	0	4
10	Guy, Imani		2-4	0-0	0-0	1	0	1	2	4	0	5	0	2	18
11	Sherwood, Morgan		1-5	1-2	1-2	2	2	4	2	4	2	2	0	2	18
12	Johnson, Ashley		0-4	0-2	1-2	0	0	0	3	1	2	3	0	1	18
30	DeHart, Emma		0-2	0-2	0-0	0	0	0	0	0	0	2	0	0	13
40	Rowan, Mikayla		1-2	0-0	0-0	0	2	2	1	2	0	1	0	1	15
	Team					3	2	5							
	Totals		18-52	5-18	15-21	13	12	25	25	56	11	27	3	14	200
1st	- FG %: 3-8 37.5%	2nd: 3-11	27.3%	3rd: 8-20	40.0%	4th:	4-13		0.8%	Game			34.6%		Deadball
	3FG %: 1-5 20.0%	0-3	0.0%	3-6	50.0%		1-4		5.0%		5-		27.8%	R	ebounds
	FT %: 11-13 84.6%	1-4	25.0%	0-0	0.0%		3-4	7	5.0%		15	-21	71.4%		4,1

			Total	3-Ptr		Reh	oun	ds							
	Player			FG-FGA	FT-FTA				PF	TP	Α	то	Blk	Stl	Min
20	Harrison, Dorie	f	3-4	0-0	2-2	0	3	3	2	8	0	4	0	0	21
45	Rice, Alvssa	f	3-6	0-0	3-3	1	2	3	3	9	1	3	3	0	18
04	Morris, Maci	q	6-8	3-4	4-5	0	1	1	1	19	4	2	0	1	20
22	Cann, Makenzie	g	1-3	1-3	0-0	0	4	4	1	3	2	3	0	0	23
24	Murray, Taylor	g	4-8	1-1	2-2	4	2	6	0	11	6	2	0	4	23
00	Halsel, LaShae	-	0-0	0-0	0-0	1	1	2	0	0	0	0	0	0	2
02	Poffenberger, Paige		0-1	0-0	0-0	0	0	0	1	0	0	0	0	0	4
03	McKinney, KeKe		4-6	0-1	1-2	2	1	3	2	9	1	4	1	1	20
12	Paschal, Amanda		0-2	0-1	0-0	1	1	2	2	0	1	0	0	0	9
14	Wyatt, Tatyana		4-8	0-2	2-4	4	1	5	4	10	1	0	1	3	19
15	Hardin, Jessica		2-4	1-3	0-0	0	2	2	1	5	0	0	0	1	6
21	Anyagaligbo, Ogechi		2-2	0-0	0-1	1	0	1	2	4	0	0	0	0	6
23	Roach, Kameron		0-3	0-1	0-0	0	1	1	1	0	1	2	0	1	11
32	Roper, Jaida		1-4	0-0	7-8	1	2	3	0	9	4	0	0	0	18
	Team					1	2	3				2			
	Totals		30-59	6-16	21-27	16	23	39	20	87	21	22	5	11	200
1st	- FG %: 10-16 62.5% 2nd:		50.0%	3rd: 5-13		4th:			0.0%	Gam	: 30-		50.8%		Deadball
	3FG %: 2-3 66.7% FT %: 4-8 50.0%	3-7	42.9%	0-2	0.0%		1-4		5.0%		6-		37.5%	R	ebounds
	FT %: 4-8 50.0%	2-2	100.0%	10-12	83.3%		5-5	100	0.0%		21	21	77.8%		6

Technical fouls: Southern Indiana-None. Kentucky-None. Attendance: 1089

Score by periods	1st	2nd	3rd	4th	Total		In	Off	2nd	Fast	
Southern Indiana	18	7	19	12	56	Points	Paint	T/0	Chance	Break	Ber
Kentucky	26	21	20	20	87	USI UK	14 46	12 30	14	8	1

Last FG - USI 4th-01:54, UK 4th-01:00. Largest lead - USI by 5 1st-07:53, UK by 31 4th-01:00.

Notables: Kentucky opened the game on an 11-1 run and went on a 12-0 run midway through the second  $\dots$  The Wildcats held USI to just seven points in the second quarter  $\dots$  Junior guard Maci Morris led Kentucky in scoring with 19 points to go along with four assists ... Kentucky's bench outscored USI's 37-11 ... The Wildcats allowed just four USI points to come off of layups and just 14 points in the paint.

### KENTUCKY 72, GARDNER-WEBB 34 - FINAL

Nov. 12, 2017 • Lexington, Ky. (Memorial Coliseum)



Official Basketball Box Score -- Game Totals -- Final Statistics **Gardner-Webb vs Kentucky** 



V	<b>.</b>	11/1	2/17 2:02p	m at Memo					Ky.					J	5
G-	rdner-Webb 34 • 1-1								-						
Ga	runer-webb 54 v 1-1		Total	3-Ptr		Reb	ounc	is							
	Player		FG-FGA	FG-FGA	FT-FTA	off t	Def 1	Tot	PF	TP	Α	то	Blk	StI	Min
14	Tibbs, Celia	С	1-4	0-0	1-2	2	3	5	2	3	1	0	3	2	23
03	Huntsman, Tierra	q	9-19	3-6	0-0	0	3	3	2	21	1	2	ō	0	36
10	Plentovich, Savannah	q	1-6	0-1	2-2	0	5	5	2	4	1	3	Ó	ol	27
20	Stanford, Ky'Asia	q	1-7	0-1	0-2	0	1	1	1	2	2	5	Ó	ol	36
25	Hill, Alexus	q	2-8	0-1	0-2	1	1	2	3	4	1	3	1	0	24
01	Stainer, Kate	-	0-0	0-0	0-0	0	0	0	0	0	0	0	0	0	2
02	Kelley, Taylor		0-2	0-1	0-0	0	0	0	0	0	0	0	0	0	2
05	Plentovich, Carley		0-2	0-1	0-0	0	1	1	0	0	1	0	0	0	11
22	Lee, Nia		0-1	0-0	0-0	0	0	0	1	0	0	1	0	0	12
32	Pointer, Morgan		0-2	0-2	0-0	0	3	3	1	0	0	1	1	0	17
34	Hueston, Alexis		0-3	0-2	0-0	0	1	1	1	0	0	1	0	0	8
44	Wiegand, Corinna		0-1	0-0	0-0	0	1	1	0	0	0	0	0	0	2
	Team					2	4	6							
	Totals		14-55	3-15	3-8	5	23	28	13	34	7	16	5	2	200
1st	- FG %: 5-12 41.7% 2nd: 3FG %: 2-4 50.0% FT %: 0-0 0.0%	2-14 0-4 0-2	14.3% 0.0% 0.0%	3rd: 6-15 1-2 1-2	40.0% 50.0% 50.0%	4th:	1-14 0-5 2-4	- 1	7.1% 0.0% 0.0%	Game	3- 3-	15 2	5.5% 10.0% 17.5%		Deadball ebounds 5,1
Ke	ntucky 72 • 2-0														
			Total	3-Ptr		Reb	ounc	is .							
22	Player		FG-FGA	FG-FGA	FT-FTA	Off [	Def 1	Tot	PF	TP	Α	то	Blk	Stl	
20	Harrison, Dorie	f	2-12	0-0	1-2	4	1	5	1	5	0	0	0	0	21

ĸe	ntucky /2 ● 2-0														
			Total	3-Ptr		Reb	oun	nds							
22	Player		FG-FGA	FG-FGA	FT-FTA	Off	Def	Tot	PF	TP	Α	TO	Blk	Stl	Min
20	Harrison, Dorie		f 2-12	0-0	1-2	4	1	5	1	5	0	0	0	0	21
22	Cann, Makenzie		f 4-7	2-4	0-0	4	3	7	1	10	0	1	1	1	24
45	Rice, Alyssa		c 5-7	0-0	1-2	1	7	8	2	11	1	1	2	0	22
04	Morris, Maci		9 4-13	0-5	2-2	1	9	10	2	10	4	2	3	1	32
24	Murray, Taylor		3-12	0-3	2-2	0	4	4	1	8	3	0	0	1	25
00	Halsel, LaShae		0-0	0-0	0-0	0	0	0	0	0	1	0	0	0	2
03	McKinney, KeKe		3-9	1-3	0-0	5	2	7	1	7	0	1	0	0	18
12	Paschal, Amanda		2-4	0-1	0-0	1	4	5	1	4	2	0	0	0	15
15	Hardin, Jessica		1-2	1-2	0-0	0	1	1	1	3	1	0	0	0	7
23	Roach, Kameron		2-2	0-0	0-0	0	2	2	1	4	0	2	0	0	9
32	Roper, Jaida		5-5	0-0	0-0	0	1	1	3	10	2	0	0	0	25
	Team					1	2	3							
	Totals		31-73	4-18	6-8	17	36	53	14	72	14	7	6	3	200
1st	- FG %: 7-14 50.0% 3FG %: 1-4 25.0% FT %: 2-2 100.0%	2nd: 7-2 0-1 4-1	0.0%	3rd: 7-19 2-5 0-0	36.8% 40.0% 0.0%	4th:	10-1 1-3 0-0	3	2.6% 3.3% 0.0%	Gam	e: 31- 4- 6-	18	42.5% 22.2% 75.0%		Deadball Debounds 3

Score by periods	1st	2nd	3rd	4th	Total		In	Off	2nd	Fast	
Gardner-Webb	12	4	14	4	34	Points	Paint	T/0	Chance	Break	Ben
Kentucky	17	18	16	21	72	GWU UK	42	17	15	8	28

Notables: Kentucky went on two 19-0 runs in the game, one in the first half and one in the second ... UK allowed only four points from GWU in both the second and fourth quarters ... Ten different Wildcats scored in the game ... Kentucky outrebounded GWU, 53-28 ... UK's bench outscored the Runnin' Bulldogs' 28-0 ... UK held its opponent to less than 40 points for the first time since Dec. 18, 2016 (36 by Radford).

### KENTUCKY 101, SACRAMENTO ST. 70 - FINAL

Nov. 10, 2017 • Lexington, Ky. (Memorial Coliseum)





	11/1	0/17 7:00p	m at Mem					y.					
Sacramento State 70 •	0-1												
		Total	3-Ptr			ounc							
## Player		FG-FGA	FG-FGA	FT-FTA	Off	Def '	Tot I	PF TP	A	TO	Blk	Stl	Min
30 Doughty, Kyhonta	f	6-9	0-0	0-0	2	1	3	3 12	0	0	1	1	20
32 Friend, Hannah	f	6-13	3-6	4-5	1	4	5	5 19	0	3	0	1	25
04 Dawson, Justyce	q	2-10	0-3	1-2	5	0	5	2 5	5	2	0	1	30
11 Degraffenreid, Dana	q	2-8	0-4	6-9	1	4	5	3 10	4	4	1	2	28
22 Johnson, Maranne	q	6-19	1-6	0-0	3	6	9	4 13	3	2	0	1	35
03 Scott, Tiara	-	2-6	0-2	0-0	0	1	1	3 4	2	1	0	1	14
os Johnson, Tiana		1-4	1-4	0-0	0	1	1	0 3	0	1	1	1	18
12 Weibel, Anna		0-0	0-0	0-0	l o	0	ol	0 0	Ó	0	0	0	1
14 Harris, Quayonna		0-2	0-0	0-0	l o	3	3	1 0	1	1	0	o	9
33 Nicholas, Kennedy		1-1	0-0	2-2	1	3	4	4 4	lο	1	1	0	20
Team					4	2	6		~	1	-	-	
Totals		26-72	5-25	13-18	17	25	42 2	5 70	15	16	4	8	200
1st - FG %: 8-18 44.4% 2nd: 3FG %: 2-7 28.6% FT %: 6-8 75.0%	7-22 1-7 3-6	31.8% 14.3% 50.0%	3rd: 5-13 1-3 2-2	38.5% 33.3% 100.0%	4th:	6-19 1-8 2-2	31.6 12.5 100.0	%	e: 26- 5- 13-	25 2	6.1% 0.0% 2.2%		eadball ebounds 5,1
Kentucky 101 • 1-0													
		Total	3-Ptr			ounc							
## Player		FG-FGA	FG-FGA	FT-FTA	Off	Def '	Tot I	PF TP	A	TO	Blk	Stl	Min
20 Harrison, Dorie	f	4-11	0-0	2-5	2	7	9	3 10	3	2	1	0	20
22 Cann, Makenzie	f	6-9	4-6	1-1	3	3	6	1 17	1	2	0	0	29
45 Rice, Alvssa	c	2-6	0-0	0-0	3	4	7	2 4	0	0	1	o	17
04 Morris, Maci	q	4-8	2-3	2-2	1	3	4	3 12	2	1	0	1	16
24 Murray, Taylor	9	8-12	1-3	5-5	0	5	5	2 22	3	0	1	1	29
oo Halsel, LaShae		0-0	0-0	0-0	l o	1	1	0 0	0	0	0	0	3
03 McKinney, KeKe		1-5	0-3	1-2	1	1	2	1 3	Ó	1	0	2	12
12 Paschal, Amanda		1-2	0-1	3-4									17
					0	0	ol	0 5	2	0	0	0	
		5-6	1-2	2-3	0	2	2	0 5 2 13	0	0	0	0	15
			1-2	2-3	ō	2	2	2 13	0	1	0	1	15
15 Hardin, Jessica		0-0	1-2 0-0	2-3 0-0	0	0	2	2 13 0 0	0	1	0	1	15 5
15 Hardin, Jessica 23 Roach, Kameron		0-0 1-5	1-2 0-0 0-0	2-3 0-0 4-4	0 0 1	0	0 2	2 13 0 0 0 6	0 1 3	1 1 2	0 0 1	1 0 1	15 5 16
15 Hardin, Jessica 23 Roach, Kameron 32 Roper, Jaida		0-0	1-2 0-0	2-3 0-0	0 0 1 2	2 0 1 0	2 0 2 2	2 13 0 0	0	1	0	1	15 5
15 Hardin, Jessica 23 Roach, Kameron		0-0 1-5	1-2 0-0 0-0	2-3 0-0 4-4	0 0 1	2 0 1 0	2 0 2 2 2	2 13 0 0 0 6	0 1 3 3	1 1 2	0 0 1	1 0 1	15 5 16
15 Hardin, Jessica 23 Roach, Kameron 32 Roper, Jaida Team Totals	8-15 3-4 6-6	0-0 1-5 3-6	1-2 0-0 0-0 1-2	2-3 0-0 4-4 2-2	0 0 1 2	2 0 1 0 1	2 0 2 2 2	2 13 0 0 0 6 2 9 6 101 % Garr	0 1 3 3	1 1 2 1 11	0 0 1 1	1 0 1 0	15 5 16 21 200
15 Hardin, Jessica 23 Roach, Kameron 32 Roper, Jaida Team Totals 1st - FG %: 10-20 50.0% 2nd: 315 %: 3-5 60.0% 2nd: FT %: 8-9 88.5% 2nd Officials: Tina Napier, Missy Bro Technical folis: Sacramento Sta Attendance: 4313	3-4 6-6 oks, B ate-No	0-0 1-5 3-6 35-70 53.3% 75.0% 100.0% ryan Ente	1-2 0-0 0-0 1-2 9-20 3rd: 8-17 0-5 6-8 rline cky-None	2-3 0-0 4-4 2-2 22-28 47.1% 0.0% 75.0%	0 0 1 2 1	2 0 1 0 1 28	2 0 2 2 2 2 42 1	2 13 0 0 0 0 6 2 9 6 101 % Garr	0 1 3 3 18 e: 35: 9- 22-	1 1 2 1 11 -70 5 20 4 -28 7	0 0 1 1 5 60.0% 15.0%	1 0 1 0	15 16 21 200 readball
15 Hardin, Jessica 23 Roach, Kameron 22 Roper, Jaida Team Totals 12s F6% 10 20 50.0% 2nd: 376 %: 35 50 60.0% 2nd: 576 %: 35 50 88.5% F7%: 89 88.5% Chicals: Tina Napler, Missy Bro Technical fouis: Sacramento Sta	3-4 6-6 oks, B ate-No	0-0 1-5 3-6 35-70 53.3% 75.0% 100.0% ryan Entene. Kentu	1-2 0-0 0-0 1-2 9-20 3rd: 8-17 0-5 6-8 rline cky-None	2-3 0-0 4-4 2-2 22-28 47.1% 0.0% 75.0%	0 0 1 2 1	2 0 1 0 1 28 9-18 3-6 2-5	2 0 2 2 2 2 42 1 50.0 50.0 40.0	2 13 0 0 0 0 6 2 9 6 101 % Garr	0 1 3 3 18 e: 35- 9- 22-	1 1 2 1 11 -70 5 20 4 -28 7	0 0 1 1 5 60.0% 15.0%	1 0 1 0 6	15 5 16 21 200 teadball ebounds 1,1
15 Hardin, Jessica 23 Roach, Kameron 23 Roper, Jaida Team Totals  1st - FG %: 10-20 50.0% 2nd: 376 %: 3-5 60.0% 28.5% FT %: 8-9 88.5%  Officials: Tina Napier, Missy Bro Cerchical fouls: Sacramento Sta Attendance: 4313	3-4 6-6 oks, B ate-No	0-0 1-5 3-6 35-70 53.3% 75.0% 100.0% ryan Ente	1-2 0-0 0-0 1-2 9-20 3rd: 8-17 0-5 6-8 rline cky-None	2-3 0-0 4-4 2-2 22-28 47.1% 0.0% 75.0%	0 0 1 2 1	2 0 1 0 1 28	2 0 2 2 2 2 42 1 50.0 50.0 40.0	2 13 0 0 0 0 6 2 9 6 101 % Garr	0 1 3 3 18 e: 35- 9- 22-	1 1 2 1 11 -70 5 20 4 -28 7	0 0 1 1 5 60.0% 15.0%	1 0 1 0	15 5 16 21 200 leadball ebounds

Notables: Kentucky won its ninth straight home opener with a dominating performance against Sacramento State ... The Wildcats scored a program-record 31 first-quarter points ... All five Kentucky newcomers that played in the game scored ... Taylor Murray paced the Wildcats' scoring efforts with 22 points on 8-of-12 shooting ... Makenzie Cann posted 17 points in the contest, going 4-of-6 from beyond the arc ... The Wildcats' bench outscored Sacramento State's, 36-11.

Last FG - SAC 4th-01:12, UK 4th-01:26. Largest lead - SAC by 2 1st-09:28, UK by 32 4th-01:26.

3

### #25 KENTUCKY 71, MONTANA 54 - FINAL

Nov. 16, 2017 • Missoula, Mont. (Dahlberg Arena)



ficial Basketball Box Score – Game Totals – Final Statistics **Kentucky vs Montana**11/16/17 7:00 pm at Missoula Mont (Poblice)



									9							
Ke	ntucky 71 • 3-0															
				Total	3-Ptr		Rel	oour	ıds							
22	Player			FG-FGA	FG-FGA	FT-FTA	Off	Def	Tot	PF	TP	Α	TO	Blk	Stl	Min
20	Harrison, Dorie		f	4-8	0-0	1-2	3	5	8	0	9	1	2	0	0	26
45	Rice, Alyssa		c	4-8	0-0	0-1	3	6	9	3	8	0	0	1	0	23
04	Morris, Maci		g	5-8	3-6	3-3	0	2	2	4	16	2	2	1	0	31
22	Cann, Makenzie		g	2-5	2-5	0-0	0	0	0	4	6	2	1	0	2	23
24	Murray, Taylor		g	5-11	2-6	6-6	3	9	12	4	18	3	2	0	3	32
02	Poffenberger, Paig	e		0-2	0-1	0-0	0	0	0	1	0	1	0	0	0	4
03	McKinney, KeKe			0-2	0-1	0-0	0	2	2	4	0	1	0	0	1	15
12	Paschal, Amanda			0-2	0-1	0-0	0	1	1	1	0	1	1	0	0	8
15	Hardin, Jessica			0-2	0-1	0-0	0	0	0	0	0	0	0	0	0	8
23	Roach, Kameron			0-0	0-0	0-0	0	0	0	1	0	0	0	0	0	4
32	Roper, Jaida			5-10	1-5	3-3	1	4	5	1	14	3	3	0	1	26
	Team						2	0	2							
	Totals			25-58	8-26	13-15	12	29	41	23	71	14	11	2	7	200
1st	FG %: 8-18 44.4% 3FG %: 4-10 40.0% FT %: 0-0 0.0%	2nd:	2-13 1-6 2-2	15.4% 16.7% 100.0%	3rd: 5-13 1-5 9-10	38.5% 20.0% 90.0%	4th:	10-1 2-5 2-3	4	1.4% 0.0% 6.7%	Gam	e: 25- 8- 13-	26	43.1% 30.8% 86.7%		Deadball ebounds

Мо	ntana 54 • 0-2															
			Total	3-Ptr		Rel	ooun	ds .								
22	Player		FG-FGA	FG-FGA	FT-FTA	Off	Def '	Tot	PF	TP	Α	TO	Blk	Stl	Min	
14	NICHOLSON, Hailey	f	1-2	0-0	0-0	0	0	0	0	2	0	0	0	1	8	
22	ISAAK, Mekayla	f	0-2	0-0	1-2	4	4	8	4	1	2	2	1	0	27	
04	ANDERSON, Sierra	g	1-6	1-3	3-4	0	2	2	2	6	2	0	0	0	26	
32	JOHNSTON, McKenzie	g	4-14	0-3	4-5	2	5	7	2	12	5	4	0	0	39	
34	SCHOENING, Madi	g	2-11	1-5	6-6	1	5	6	0	11	0	2	0	0	29	
02	STILES, Sophia		0-0	0-0	2-2	0	0	0	0	2	0	0	0	1	13	
12	KLICK, Nora		1-3	1-2	0-0	1	0	1	2	3	2	1	1	0	13	
24	HENDERSON, Jace		5-8	0-0	1-2	5	3	8	1	11	0	0	0	1	32	
44	STOCKHOLM, Emma		2-10	1-6	1-4	1	3	4	2	6	1	1	1	1	13	
	Team					0	0	0								
	Totals		16-56	4-19	18-25	14	22	36	13	54	12	10	3	4	200	
1st		6-15	40.0%	3rd: 4-17	23.5%	4th:			0.0%	Gam	e: 16-		28.6%		Deadball	
	3FG %: 0-2 0.0% FT %: 7-8 87.5%	1-3 1-2	33.3% 50.0%	0-6 2-5	0.0% 40.0%		3-8 8-10		7.5% 0.0%		18-		21.1% 72.0%	R	ebounds 4	
Tech	cials: Kyle Bacon, Lolly Saenz nnical fouls: Kentucky-None. I ndance: 2808															

Last FG - UK 4th-00:37, UM 4th-00:09. Largest lead - UK by 20 4th-00:37, UM by 2 2nd-05:29. UK led for 33:17. UM led for 03:02. Game was tied for 03:41.

Notables: After being tied 27-27 at halftime, Kentucky came out of the locker room and out-scored the Griz 44-27 in the second half ... Taylor Murray led the Wildcats in scoring, rebounds, assists and steals, recording her third career double-double ... UK recorded its second-most 3s in a game this season, going 8-of-26 from long range ... Kentucky held Montana to just 28.6 percent shooting in the contest.

# **2017-18 GAME REVIEWS**

### #25 KENTUCKY 73, WASHINGTON STATE 68 - FINAL

### Nov. 19, 2017 • Pullman, Wash. (Beasley Coliseum)

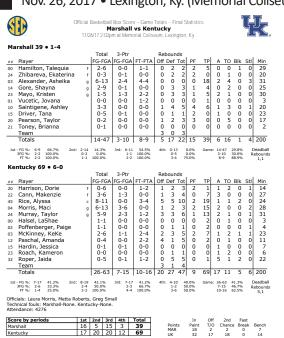
• · · · · · · · · · · · · · · · · · · ·		Basketball <b>Kentu</b> o 9/17 1:00 p	cky vs \	Nashin	gtor	Sta	ate		S			E.	F	
Kentucky 73 • 4-0														
		Total	3-Ptr			boun								
## Player		FG-FGA	FG-FGA	FT-FTA	Off	Def	Tot	PF	TP	Α	TO	Blk	Stl	Min
20 Harrison, Dorie	c	2-5	0-0	0-0	1	3	4	2	4	0	3	0	1	14
45 Rice, Alyssa	c	4-10	0-0	1-2	4	4	8	3	9	0	2	1	0	30
04 Morris, Maci	g	7-16	3-6	3-4	2	4	6	2	20	1	4	0	1	32
22 Cann, Makenzie	g	4-10	3-9	4-4	1	9	10	0	15	3	0	0	1	37
24 Murray, Taylor	g	5-8	1-2	2-2	3	4	7	2	13	8	4	0	4	36
03 McKinney, KeKe		0-1	0-1	0-0	0	0	0	1	0	0	0	0	0	12
12 Paschal, Amanda		4-7	0-1	0-0	2	1	3	0	8	3	1	0	0	15
15 Hardin, Jessica		0-2	0-2	0-0	0	0	0	1	0	0	0	0	1	. 3
32 Roper, Jaida		1-6	0-1	2-3	2	1	3	1	4	2	2	1	0	21
Team					6	1	7				1			
Totals		27-65	7-22	12-15	21	27	48	12	73	17	17	2	8	200
1st - FG %: 4-15 26.7% 2nd: 3FG %: 0-6 0.0% FT %: 3-4 75.0%	9-16 3-6 2-3	56.3% 50.0% 66.7%	3rd: 9-22 4-8 0-0	40.9% 50.0% 0.0%	4th	5-12 0-2 7-8		1.7% 0.0% 7.5%	Game	27- 7-: 12-	22 :	\$1.5% 31.8% 30.0%		Deadball tebounds 1
Player Player Model Brown, Louise Kostourkova, Maria Hailey, Caila Molina, Chanelle Hristova, Borislava So Washington, Kayla	f c g g	1-6 0-6 1-4 6-13 10-17 5-8	0-3 0-0 0-0 1-4 3-6 0-0	1-1 0-0 0-0 0-0 2-2 1-1	Off 2 1 2 0 1 4	Def 2 2 1 1 3 4	Tot 4 3 3 1 4 8	PF 2 1 1 1 1 4	3 0 2 13 25	0 3 1 1 2	3 1 0 1 3 0	0 0 1 0 0	1 0 1 1 1 0	Min 21 19 27 27 27 33 14
10 Muzet, Johanna		0-2	0-1	0-0	0	1	1	2	0	2	0	0	2	10
21 McClure,Nike		3-6	0-0	1-1	0	3	3	4	7	1	2	2	0	21
22 Pavlopoulou,Pinelopi		2-3	0-1	0-0	0	0	0	1	4	0	1	0	1	13
23 Swedlund,Alexys		1-5	1-4	0-0	2	0	2	0	3	2	1	0	1	15
Team Totals		29-70	5-19	5-5	13	19	32	17	68	12	12	3	8	200
	8-21 3-7 0-0	38.1% 42.9% 0.0%	3rd: 5-15		4th		5 5	6.3% 5.0% 0.0%		e: 29- 5- 5-	70 4	\$1.4% 26.3% 30.0%	-	Deadball tebounds
Officials: Lisa Jones, Cathi Corn Fechnical fouls: Kentucky-None Attendance: 991			ate-None											
Score by periods	1st	2nd 3rd		Total				In	0		2nd		st	
Kentucky	11	23 22		73		Point	s	Paint 26	T/		hanc 17		ak 4	Bench 12
Washington State	16	19 13	20	68		WSU		26 36	1		17		4	12 25
ast FG - UK 4th-02:07, WSU 4th-0 argest lead - UK by 10 3rd-00:35, JK led for 13:53. WSU led for 20:5	WSU I								core t					

Notables: Kentucky erased an 11-point first-half deficit to mount a come-from-behind win at Washington State ... Maci Morris scored 20 points, including 17 in the second half, to lift UK .. Makenzie Cann recorded her first career double-double with 15 points and 10 rebounds ... Cann hit three 3s in four trips in the second quarter to give the Wildcats momentum heading into the break ... Kentucky is now 3-0 all-time against the Cougars in women's basketball.

6

### #22 KENTUCKY 69, MARSHALL 39 - FINAL

### Nov. 26, 2017 • Lexington, Ky. (Memorial Coliseum)



Notables: Kentucky used a 20-0 run, its longest of the season, to pull ahead in the second quarter ... In total, UK held Marshall scoreless for 8:31 during that run ... The Wildcats also held Marshall without a single field goal in the fourth quarter, marking the first time Kentucky has accomplished the feat since the four-quarter format began ... Marshall's three points in the fourth quarter marked the lowest opponent total in a single quarter this season.

Score tied - 2 times. Lead changed - 4 tim

Last FG - MAR 3rd-01:04, UK 4th-00:01. Largest lead - MAR by 2 2nd-08:32, UK by 30 4th-00:01. MAR led for 00:29. UK led for 38:13. Game was tied for 01:18.

### #22 KENTUCKY 86, MOREHEAD ST. 53 - FINAL

### Nov. 22, 2017 • Lexington, Ky. (Memorial Coliseum)



Official Basketball Box Score -- Game Totals -- Final Statistics



Мо	rehead State 53 • 2	-3												
			Total	3-Ptr		Ret	ound	s .						
::	Player		FG-FGA	FG-FGA	FT-FTA	Off	Def T	ot PF	TP	Α .	TO I	Blk :	Stl	Min
02	Blaine, Erin	f	2-6	0-1	4-6	0	5	5 3	8	0	2	0	0	20
32	Mckee, Eriel	f	4-13	1-3	4-6	2	4	6 2	13	1	5	1	2	32
22	Mcgowan, Tierra	c	1-5	0-0	1-2	5	5 1	10 2	3	1	2	2	1	30
04	Seward, Darianne	g	4-13	1-5	0-0	0	0	0 3	9	1	2	1	2	28
11	Crockett, Miranda	g	3-14	0-0	1-3	4	0	4 3	7	1	2	0	0	33
01	Jackson, Breuna		1-3	0-2	2-2	1	0	1 2	4	0	2	0	0	11
20	Todd, Brooke		1-2	0-0	2-2	2	2	4 2	4	2	0	2	0	20
21	Lopez, Ashlei		2-8	1-6	0-0	0	0	0 0	5	0	0	0	0	16
25	Norman, Sisalynn		0-1	0-0	0-0	1	0	1 0	0	0	0	0	0	4
33	St. Louis, Dominique Team		0-1	0-0	0-0	1 3	0	1 0	0	1	0	0	0	6
	Totals		18-66	3-17	14-21	19	18 3	37 17	53	7	15	6	5	200
1st	- FG %: 4-14 28.6% 2nd: 3FG %: 1-2 50.0% FT %: 3-4 75.0%	6-16 1-4 2-2	37.5% 25.0% 100.0%	3rd: 3-13 0-1 6-10	0.0%	4th:	5-23 1-10 3-5	21.7% 10.0% 60.0%	Game	3-1: 14-2		7.3% 7.6% 5.7%		eadball bounds 5,1
Ke	ntucky 86 • 5-0													
			Total	3-Ptr			ound							
22	Player		FG-FGA	FG-FGA	FT-FTA	Off	Def T	ot PF	TP	Α.	TO I	3lk	Stl	Min
20	Harrison, Dorie	f	2-4	0-0	1-2	0	3	3 5	5	2	2	1	0	12
22	Cann, Makenzie	f	5-8	3-5	2-2	2		10 1	15	5	2	1	1	29
45	Rice, Alyssa	с	3-5	0-0	1-2	2	6	8 2	. 7	3	1	1	1	20
04	Morris, Maci	g	7-8	5-6	0-0 4-4	0	2	2 2 2	19	3 6	2	0	3	23
24 00	Murray, Taylor Halsel, LaShae	9	1-4	1-1 0-0	0-0	0	1	1 0	7	1	1	0	0	24 3
	Poffenberger, Paige		0-0	0-0	0-0	0	0	0 1	6	0	0	0	0	5
02 03	McKinney, KeKe		2-5	0-0	1-2	3	3	6 3	5	0	2	3	1	19
12	Paschal, Amanda		5-8	0-1	1-3	1	1	2 0	11	2	0	0	0	20
15	Hardin, Jessica		1-3	1-2	0-0	0	1	1 1	3	ō	n	0	0	6
23	Roach, Kameron		1-3	0-0	0-0	0	ñ	0 2	2	Ô	1	ñ	0	14
32	Roper, Jaida		3-6	0-1	4-7	0	2	2 4	10	3	2	ñ	1	25
	Team		- "		' '	1	2	3 .	-"	-	-	-	-	
	Totals		31-55	10-17	14-22	10	30 4	10 22	86	25	14	6	8	200
1st	- FG %: 10-15 66.7% 2nd: 3FG %: 4-7 57.1% FT %: 2-3 66.7%	7-18 3-6 3-5	38.9% 50.0% 60.0%	3rd: 5-11 2-3 7-12	66.7%	4th:	9-11 1-1 2-2	81.8% 100.0% 100.0%	Game	: 31-5 10-1 14-2	7 58	5.4% 3.8% 3.6%		eadball bounds 3.1
Tech	cials: Beverly Roberts, Eric E nnical fouls: Morehead State ndance: 4710	Brewto None	n, Tiffany . Kentuck	Bird y-None.										-,-
	re by periods	1st	2nd 3rd		Total			In	01		2nd	Fas		
	ehead State	12	15 12		53 86		Points MOR	Paint 28	T/1		nance 16	Brea 0	ak I	Bench 13
Mor		26	20   19	1 21 1										

Notables: The Wildcats raced out to a quick 18-7 lead, using a 12-2 run to begin the game .. UK built up its largest first-half lead of the season, ahead 26 points in the first half ... Kentucky matched its largest overall lead of the season as it took a 38-point lead in the fourth quarter. UK had 31 made field goals on 25 assists ... It was the first time Kentucky has had 20+ assists in a

### #20 KENTUCKY 63, #9 BAYLOR 90 - FINAL

### Nov. 30, 2017 • Waco, Texas (Ferrell Center)



Official Basketbal | Box Score -- Game Totals -- Final Statistics

Kentucky vs Baylor

11/30/17 7 p.m. at Ferrell Center (Waco, Texas)



		11/3	0/1	/ / p.n	i. at re	rreii Ce	ntei	( 44	acc	, ге	:xas)					
Ke	ntucky 63 • 6-1	#20/	22													
				Total	3-Ptr		Rel	ooun	ds							
22	Player			FG-FGA	FG-FGA	FT-FTA	Off	Def	Tot	PF	TP	Α	TO	Blk	Stl	Min
03	McKinney, KeKe		f	0-2	0-1	0-0	0	1	1	2	0	1	0	0	0	15
45	Rice, Alyssa		c	1-6	0-0	0-0	3	2	5	3	2	0	0	1	0	16
04	Morris, Maci		q	7-17	5-8	3-6	0	5	5	2	22	0	3	0	0	35
22	Cann, Makenzie		q	4-8	2-3	0-0	1	0	1	1	10	0	3	1	0	33
24	Murray, Taylor		9	1-4	0-0	8-8	2	4	6	1	10	5	4	0	1	33
12	Paschal, Amanda	1		0-2	0-0	0-2	2	1	3	1	0	3	0	0	0	17
14	Wyatt, Tatyana			1-7	1-3	0-2	3	1	4	4	3	0	2	0	0	13
20	Harrison, Dorie			1-6	0-0	2-4	3	4	7	1	4	1	1	1	0	14
32	Roper, Jaida			4-7	3-4	1-4	0	0	0	0	12	1	1	0	1	24
	Team						3	1	4				1			
	Totals			19-59	11-19	14-26	17	19	36	15	63	11	15	3	2	200
1st	- FG %: 6-15 40.0%	2nd:		53.8%	3rd: 0-13		4th:			3.3%	Game			32.2%		Deadball
	3FG %: 5-8 62.5% FT %: 0-0 0.0%		1-3 2-6	33.3% 33.3%	0-1 6-12	0.0% 50.0%		5-7 6-8		1.4% 5.0%		11-		57.9% 53.8%		ebounds 6,1
Ва	ylor 90 • 6-1 #9	/9														,

	Player		FG-FGA	FG-FGA	FT-FTA	Off	Def	Tot	PF	TP	Α	TO	Blk	Stl	Min
01	Cohen, Dekeiya	f	5-9	0-0	0-2	3	6	9	2	10	1	3	1	3	30
15	Cox, Lauren	f	6-14	0-1	1-2	2	7	9	3	13	3	0	1	1	34
21	Brown, Kalani	c	5-6	0-0	3-4	1	5	6	2	13	2	4	3	0	24
04	Wallace, Kristy	9	7-9	3-4	3-4	1	2	3	3	20	3	4	1	0	28
24	Chou, Natalie	9	1-7	1-5	0-0	1	4	5	0	3	3	1	1	1	23
02	Richards, Didi		0-1	0-0	0-0	1	0	1	2	0	2	0	0	0	9
03	Oliver, Trinity		1-1	0-0	0-0	0	0	0	0	2	0	0	0	0	3
11	Morris, Alexis		5-11	1-3	4-4	0	1	1	3	15	4	1	0	1	22
12	Ursin, Moon		0-0	0-0	0-0	0	0	0	2	0	0	0	0	0	4
20	Landrum, Juicy		5-7	4-4	0-0	2	4	6	3	14	3	0	1	0	23
	Team					2	0	2							
	Totals		35-65	9-17	11-16	13	29	42	20	90	21	13	8	6	200
1st	- FG %: 9-21 42.9% 3FG %: 2-6 33.3% FT %: 1-2 50.0%	2nd: 11-16 4-4 3-6	68.8% 100.0% 50.0%	3rd: 8-14 1-4 6-6	57.1% 25.0% 100.0%	4th	7-14 2-3 1-2	66	0.0% 5.7% 0.0%	Gami	9-: 11-	17 5	3.8% 52.9% 58.8%		Deadball ebounds 2

Officials: Mark Zentz, Jesse I Technical fouls: Kentucky-No Attendance: 5356 Big 12/SEC Challenge 2017

Score by periods 1/ 17 6 23 **63** 21 29 23 17 **90** 

2nd Chance 12 11

Last FG - UK 4th-00:27, BU 4th-01:03. Largest lead - UK by 4 1st-08:46, BU by 33 3rd-00:18. UK led for 03:06. BU led for 33:51. Game was tied for 03:03

Notables: Kentucky made a season-high 11 3-pointers on 19 attempts in the game, led by junior guard Maci Morris who went 5-of-8 from beyond the arc ... Four Wildcats scored in double figures in the contest for the fourth time this season ... UK outrebounded the Bears on the offensive glass, 17-13 ... Morris led Kentucky with a season-high 22 points in the game, marking the third time in her career she's scored 20+ points and the second time this season.

# **2017-18 GAME REVIEWS**

8

### #20 KENTUCKY 82, TENNESSEE TECH 54 - FINAL

### Dec. 3, 2017 • Lexington, Ky. (Memorial Coliseum)

9	17	Ten	all Box Scor nessee T 2pm at Mem	ech vs	Kent	uck	cy		CS				5	
Ter	nnessee Tech 54 • 1-6													
		Tota				ound								
22	Player		A FG-FGA					PF	TP	A			Stl	Min
25		f 1-3	0-0	1-1	0	0	0	3	3	1	3	0	0	14
33		f 5-8	0-1	5-5	0	3	3	5	15	0	0	3	0	28
00		g 0-3	0-1	0-0	0	0	0	1	0	5	3	0	1	24
05		g 6-14		3-3	0	3	3	2	16	1	2	0	1	27
20		g 3-9	0-0	4-5	3	6	9	2	10	2	1	0	0	36
02	Brock, Jordan	2-8	2-7	1-2	0	1	1	0	7	1	2	0	0	23
11	Alexander, Kentoria	0-1	0-0	0-0	0	0	0	0	0	0	1	0	0	8
14	Buckner, Abby	0-3	0-3	0-0	2	1	3	0	0	1	0	0	0	16
22	Iles, Makenzie	0-1	0-0	2-2	0	0	0	0	2	0	0	0	0	5
23	Okeke, Peace	0-0	0-0	0-0	0	1	1	3	0	0	2	0	0	2
44	Cantrell, Lacy	0-1	0-0	1-2	0	1	1	3	1	1	1	0	0	17
	Team				1	1	2				1			
	Totals	17-5	1 3-13	17-20	6	17	23	19	54	12	16	3	2	200
	- FG %: 5-14 35.7% 2nd: 3-1 3FG %: 0-3 0.0% 2-: FT %: 3-3 100.0% 3-:	28.6%	3rd: 5-1: 1-3 4-5	38.5% 33.3% 80.0%	4th:	4-10 0-0 7-9		0.0% 0.0% 7.8%	Game	8: 17- 3-: 17-	13	33.3% 23.1% 35.0%		
Kei	3FG %: 0-3 0.0% 2-1 FT %: 3-3 100.0% 3-1 ntucky 82 ● 7-1	28.6% 100.0%	1-3 4-5	33.3% 80.0%	Reb	0-0 7-9	ds (	0.0% 7.8%		3-: 17-	13 : 20 I	23.1% 35.0%	R	ebour 2,1
Kei	3FG %: 0-3 0.0% 2-5 FT %: 3-3 100.0% 3-3 ntucky 82 ● 7-1	28.6% 100.0% Tota	1-3 4-5 I 3-Ptr iA FG-FGA	33.3% 80.0%	Reb Off I	o-0 7-9 ound	ds Tot	0.0% 7.8% PF	ТР	3-: 17-	13 : 20 !	23.1% 35.0% Blk	Sti	ebour 2,1 Mir
<b>Ke</b> i	3FG %: 0-3 0.0% 2-7 FT %: 3-3 100.0% 3-3 ntucky 82 ● 7-1 Player McKinney, KeKe	70ta FG-F0 F 4-5	1-3 4-5 I 3-Ptr iA FG-FGA 1-1	33.3% 80.0% FT-FTA 0-0	Reb Off I	ound Def	ds Tot	PF 0	TP 9	3- 17-	TO 0	23.1% 35.0% Blk 2	Stl 0	ebour 2,1 Mir 21
<b>Ke</b> i	3FG %: 0-3 0.0% 2-1 FT %: 3-3 100.0% 3-1 ntucky 82 ◆ 7-1  Player  McKinney, KeKe Rice, Alyssa	Tota FG-FC f 4-5 c 2-3	1-3 4-5 I 3-Ptr iA FG-FGA 1-1 0-0	33.3% 80.0% FT-FTA 0-0 3-4	Reb Off I	ound Def 4	ds Tot 5	PF 0	TP 9 7	3- 17- A 1	TO 0 2	23.1% 85.0% Blk 2 0	Stl 0 0	Mir 2,1
## 03 45	3FG %: 0-3 0.0% 2:: Fr %: 3-3 100.0% 3:: ntucky 82 ● 7-1  Player  McKinney, KeKe Rice, Alyssa Morris, Maci	Tota FG-F0 f 4-5 c 2-3 g 6-7	1-3 4-5 I 3-Ptr iA FG-FGA 1-1 0-0 2-2	33.3% 80.0% FT-FTA 0-0 3-4 2-2	Reb Off 1 2 1	0-0 7-9 ound Def 4 4 4	ds Tot 5 6	PF 0 1 2	TP 9 7 16	3-: 17- A 1 1 2	TO 0 2 1	Blk 2 0 3	Stl 0 0 1	Mir 2,1 15 17
## 03 45 04 22	3FG %: 0-3 0.0% 2:- Ff %: 3-3 100.0% 3:- ntucky 82 ● 7-1 Player McKinney, KeKe Rice, Alyssa Morris, Maci Cann, Makenzie	Tota FG-FC f 4-5 c 2-3 g 6-7 g 3-6	1-3 4-5 I 3-Ptr iA FG-FGA 1-1 0-0 2-2 1-4	33.3% 80.0% FT-FTA 0-0 3-4 2-2 1-1	Reb Off I 1 2 1	0-0 7-9 ound Def 4 4 5	ds Tot 5 6 6	PF 0 1 2 2 2	TP 9 7 16 8	3-: 17- A 1 1 2 2 2	TO 0 2 1 0	Blk 2 0 3 0	Stl 0 0 1 0 0	Mir 2,1 15 17
## 03 45 04 22	3FG % 0-3 0.0% 2: Ff % 3-3 0.00% 3: ntucky 82 ● 7-1 Player McKinney, KeKe Rice, Alyssa Morris, Maci Cann, Makenzie Murray, Taylor	Tota FG-F0 f 4-5 c 2-3 g 6-7 g 3-6 g 3-7	1-3 4-5 I 3-Ptr iA FG-FGA 1-1 0-0 2-2 1-4 0-1	33.3% 80.0% FT-FTA 0-0 3-4 2-2 1-1 0-0	Reb Off 1 2 1 0 2	0-0 7-9 ound Def 4 4 4 5 1	ds Tot 5 6 1 4	PF 0 1 2 2 1	TP 9 7 16 8 6	A 1 1 2 2 5	TO 0 2 1 0 0 0	Blk 2 0 3 0	Stl 0 0 1 0 3	Mir 2,1 15 17 19 26
## 03 45 04 22 24	235 %: 0-3 0.0% 2-2; Ff%: 3-3 10.0% 3-2; ntucky 82 ● 7-1 Player McKinney, KeKe Rice, Alyssa Morris, Maci Cann, Makenzie Murray, Taylor Halsel, LaShae	Tota FG-F0 f 4-5 c 2-3 g 6-7 g 3-6 g 3-7 1-1	1-3 4-5 I 3-Ptr iA FG-FGA 1-1 0-0 2-2 1-4 0-1 0-0	33.3% 80.0% FT-FTA 0-0 3-4 2-2 1-1 0-0 0-0	Reb 0ff I 2 1 0 2	0-0 7-9 ound Def 4 4 5 1 2	ds Tot 5 6 1 4	PF 0 1 2 2 1 0	TP 9 7 16 8 6 2	A 1 1 2 2 5 0	TO 0 2 1 0 0 0 0	Blk 2 0 3 0 0	Stl 0 0 1 0 3 0	Mir 2,1 21 15 17 19 26
## 03 45 04 22 24 00 02	375%: 0-3 0.0% 2: Ffw: 3-3 1.00% 2: Thucky 82 • 7-1  Player  McKinney, KeKe Rice, Alyssa Morris, Maci Cann, Makenzie Murray, Taylor Halsel, LaShae Poffenberger, Paige	Tota FG-FC f 4-5 c 2-3 g 6-7 g 3-6 g 3-7 1-1 0-1	1-3 4-5 I 3-Ptr iA FG-FGA 1-1 0-0 2-2 1-4 0-1 0-0 0-1	33.3% 80.0% FT-FTA 0-0 3-4 2-2 1-1 0-0 0-0 0-0	Reb Off I 2 1 0 2 0 0	0-0 7-9 0 uni 0 ef 1 4 4 5 1 2 0	ds Tot 5 6 1 4 0	PF 0 1 2 2 1 0 1	TP 9 7 16 8 6 2 0	A 1 1 2 2 5 0 0	TO 0 2 1 0 0 0 0 0	Blk 2 0 3 0 0 0	Stl 0 0 1 0 3 0 0	Mir 2,1 15 17 19 26
## 03 45 04 22 24 00 02 12	370 %: 0-3 0.0% 2: 71%: 23 10.00% 2: 71%: 23 10.00% 2: 71 Player McKinney, KeKe Rice, Alyssa Morris, Maci Cann, Makenzie Murray, Taylor Halsel, LaShae Poffenberger, Paige Paschal, Amanda	Tota FG-FC f 4-5 c 2-3 g 6-7 g 3-6 g 3-7 1-1 0-1 1-2	1-3 4-5 I 3-Ptr IA FG-FGA 1-1 0-0 2-2 1-4 0-1 0-0 0-1 0-0	33.3% 80.0% FT-FTA 0-0 3-4 2-2 1-1 0-0 0-0 0-0 1-2	Reb Off I 2 1 0 2 0 0	0-0 7-9 ound Def 1 4 4 5 1 2 0 0	ds Tot 5 6 1 4 0 2	PF 0 1 2 2 1 0 1 1 1	TP 9 7 16 8 6 2 0 3	A 1 1 2 2 5 0 0 2	TO 0 2 1 0 0 0 0 2 2	Blk 2 0 3 0 0 0 0	Stl 0 0 1 0 3 0 0 0 0	Mir 21 15 17 26
## 03 45 04 22 24 00 02 12 14	370 %: 0-3 0.0% 2: 77% 23 10.00% 2: 77% 23 10.00% 3: 0-3 0.00% 2: 77 1 Player Rick, Alyssa McKinney, KeKe Rice, Alyssa Morris, Maci Cann, Makenzie Murray, Taylor Halsel, LaShae Poffenberger, Paige Paschal, Amanda Wyatt, Tatyana	Tota FG-FC f 4-5 c 2-3 g 6-7 g 3-6 g 3-7 1-1 0-1 1-2 6-9	1-3 4-5 I 3-Ptr IA FG-FGA 1-1 0-0 2-2 1-4 0-1 0-0 0-1 0-0	33.3% 80.0% FT-FTA 0-0 3-4 2-2 1-1 0-0 0-0 0-0 1-2 0-1	Reb Off I 2 1 0 2 0 0 1 2	0-0 7-9 0 unio 2 4 4 5 1 2 0 0 1 1	ds Tot 5 6 6 1 4 0 0 2 3	PF 0 1 2 2 1 0 1 1 3	TP 9 7 16 8 6 2 0 3 12	A 1 1 2 2 5 0 0 2 2	TO 0 2 1 0 0 0 0 0 2 2 2	Blk 2 0 3 0 0 0 0 0 3	Sti 0 0 1 0 3 0 0 0 0 0	Mir 21 15 17 19 26
## 03 45 04 22 24 00 02 11 14	370 %: 0-3 0.0% 2: 71%: 23 10.00% 2: 71%: 23 10.00% 2: 71 Player McKinney, KeKe Rice, Alyssa Morris, Maci Cann, Makenzie Murray, Taylor Halsel, LaShae Poffenberger, Paige Paschal, Amanda Wyatt, Tatyana Hardin, Jessica	Tota FG-FC f 4-5 c 2-3 g 6-7 g 3-6 g 3-7 1-1 1-2 6-9 1-2	1-3 4-5 I 3-Ptr IA FG-FGA 1-1 0-0 2-2 1-4 0-1 0-0 0-1 0-0	33.3% 80.0% FT-FTA 0-0 3-4 2-2 1-1 0-0 0-0 0-0 1-2 0-1 0-0	Reb Off I 2 1 0 2 0 0 1 2	0-0 7-9 sound Def 4 4 4 5 1 2 0 0 0 1 1	ds Tot 5 6 6 1 4 0 0 2 3	PF 0 1 2 2 1 0 1 1 3 1	TP 9 7 16 8 6 2 0 3 12 3	A 11 1 1 2 2 5 0 0 0 2 2 0	TO 0 2 1 0 0 0 0 2 2 1 1	Blk 2 0 3 0 0 0 0 0 3 0	Stl 0 0 1 0 3 0 0 0 1 1	Mir 21 15 17 26 3 4 15 16
## 03 45 04 22 24 00 02 12 14 15 20	Joseph College Carlo Car	Tota FG-FC f 4-5 c 2-3 g 6-7 g 3-6 g 3-7 1-1 1-2 6-9 1-2 3-1	1-3-Ptr IA FG-FGA 1-1 0-0 2-2 1-4 0-1 0-0 0-1 0-0 0-1 1-2 2 0-0	33.3% 80.0% FT-FTA 0-0 3-4 2-2 1-1 0-0 0-0 0-0 1-2 0-1 0-0 1-2	Reb Off I 2 1 0 2 0 0 1 2 0 5	0-0 7-9 sound Def : 4 4 5 1 2 0 0 1 1 1 2	ds Tot 5 6 6 1 4 0 0 2 3 1 7	PF 0 1 2 2 1 0 1 1 3 1 2	TP 9 7 16 8 6 2 0 3 12 3 7	A 1 1 1 2 2 5 0 0 2 2 0 1	TO 0 2 1 0 0 0 0 2 2 1 3	Blk 2 0 3 0 0 0 0 0 3 0 0 0	Sti 0 0 1 0 3 0 0 0 1 0	Mir 21 15 17 19 26 15 16 6 15 15 16 15 16 15 16 15 16 15 16 15 16 16 15 16 16 16 16 16 16 16 16 16 16 16 16 16
## 03 45 04 22 24 00 02 12 14 15 20 23	Jarone o James 23 dome 25 dome	Tota FG-FC f 2-5 g 6-7 g 3-6 g 3-7 1-1 0-1 1-2 6-9 1-2 3-1: 1-6	1-3 4-5 I 3-Ptr IA FG-FGA 1-1 0-0 2-2 1-4 0-1 0-0 0-1 0-0 0-1 1-2 0-2	33.3% 80.0% FT-FTA 0-0 3-4 2-2 1-1 0-0 0-0 0-0 1-2 0-1 0-0 1-2 0-0	Reb Off I 2 1 0 2 0 0 1 2 0 5	0-0 7-9 sound Def : 4 4 5 1 2 0 0 1 1 1 2 2	ds Tot 5 6 6 1 4 0 0 2 3 1 7 2	PF 0 1 2 2 1 0 1 1 3 1 2 3	TP 9 7 16 8 6 2 0 3 12 3 7	A 11 1 2 2 5 0 0 2 2 0 1 0	TO 0 2 1 0 0 0 0 2 2 1 3 1	Blk 2 0 3 0 0 0 0 0 0 0 0 0 0 0 0 0 0 0 0 0	Stl 0 0 1 0 3 0 0 0 1 0 1	Mir 21 15 17 19 26 3 9 15 16 6 15 17
## 03 45 04 22 24 00 02 12 14 15 20	Joseph College Carlotte Carlot	Tota FG-FC f 4-5 c 2-3 g 6-7 g 3-6 g 3-7 1-1 1-2 6-9 1-2 3-1	1-3-Ptr IA FG-FGA 1-1 0-0 2-2 1-4 0-1 0-0 0-1 0-0 0-1 1-2 2 0-0	33.3% 80.0% FT-FTA 0-0 3-4 2-2 1-1 0-0 0-0 0-0 1-2 0-1 0-0 1-2	Reb 0ff   1 2 1 0 2 0 0 1 2 0 0 1 2 0 1 0 1 1 0 1 0 1 0 1 0 1 0 1 0 1 0 1 0 1 0 1 0 1 0 0 1 0 0 1 0 0 0 0 0 0 0 0 0 0 0 0 0	0-0 7-9 sound Def 4 4 5 1 2 0 0 1 1 1 2 2 3	ds Tot 5 6 6 1 4 0 0 2 3 1 7 2 4	PF 0 1 2 2 1 0 1 1 3 1 2	TP 9 7 16 8 6 2 0 3 12 3 7	A 1 1 1 2 2 5 0 0 2 2 0 1	TO 0 2 1 0 0 0 0 2 2 1 3	Blk 2 0 3 0 0 0 0 0 3 0 0 0	Sti 0 0 1 0 3 0 0 0 1 0	Mir 21 15 17 19 26 15 16 6 15 15 16 15 16 15 16 15 16 15 16 15 16 16 15 16 16 16 16 16 16 16 16 16 16 16 16 16
## 03 45 04 22 24 00 02 12 14 15 20 23	Jarone o James 23 dome 25 dome	7 28.6% 100.0% Tota FG-FC 2-3 9 6-7 9 3-6 9 3-7 1-1 0-1 1-2 6-9 1-2 3-1: 1-6	1-3 4-5 I 3-Ptr IA FG-FGA 1-1 0-0 2-2 1-4 0-1 0-0 0-1 0-0 0-1 1-2 0-0 0-2 1-3	33.3% 80.0% FT-FTA 0-0 3-4 2-2 1-1 0-0 0-0 0-0 1-2 0-1 0-0 1-2 0-0 4-6	Reb Off I 2 1 0 2 0 0 1 2 0 0 1 2 0 0 1 2 0 0 1 1 2 0 0 1 1 1 1 2 0 0 1 1 1 1 1 1 1 1 1 1 1 1 1	oound Def 4 4 5 1 2 0 0 1 1 1 2 2 3	ds Tot 5 6 6 1 4 0 0 2 3 1 7 2 4 5	PF 0 1 2 2 1 0 1 1 3 1 2 3 3 3	TP 9 7 16 8 6 2 0 3 12 3 7 2 7	A 1 1 1 2 2 5 0 0 0 2 2 0 1 0 6	TO 0 2 1 0 0 0 0 2 2 1 3 1 2	Blk 2 0 3 0 0 0 0 0 3 0 0 0 1	Stl 0 0 1 0 3 0 0 0 1 1 1 1	Mir 21 15 17 19 26 6 15 16 6 15 14 24
## 03 45 04 22 24 00 02 14 15 20 23	Joseph College Carlotte Carlot	Tota FG-FC f 2-5 g 6-7 g 3-6 g 3-7 1-1 0-1 1-2 6-9 1-2 3-1: 1-6	1-3 4-5 I 3-Ptr IA FG-FGA 1-1 0-0 2-2 1-4 0-1 0-0 0-1 0-0 0-1 1-2 0-0 0-2 1-3	33.3% 80.0% FT-FTA 0-0 3-4 2-2 1-1 0-0 0-0 0-0 1-2 0-1 0-0 1-2 0-0	Reb 0ff   1 2 1 0 2 0 0 1 2 0 0 1 2 0 1 0 1 1 0 1 0 1 0 1 0 1 0 1 0 1 0 1 0 1 0 1 0 1 0 0 1 0 0 1 0 0 0 0 0 0 0 0 0 0 0 0 0	0-0 7-9 sound Def 4 4 5 1 2 0 0 1 1 1 2 2 3	ds Tot 5 6 6 1 4 0 0 2 3 1 7 2 4	PF 0 1 2 2 1 0 1 1 3 1 2 3	TP 9 7 16 8 6 2 0 3 12 3 7	A 11 1 2 2 5 0 0 2 2 0 1 0	TO 0 2 1 0 0 0 0 2 2 1 3 1	Blk 2 0 3 0 0 0 0 0 0 0 0 0 0 0 0 0 0 0 0 0	Stl 0 0 1 0 3 0 0 0 1 0 1	Mir 21 15 17 19 26 6 15 16 6 15 14 24
## 03 45 04 22 24 00 02 12 14 15 20 23 32	Jarone o James 23 dome 25 dome	7 28.6% 100.0% Tota FG-FC 6 4-5 6 2-3 9 6-7 9 3-6 9 3-7 1-1 1-2 6-9 1-2 3-1: 1-6 1-5	1-3 4-5 I 3-Ptr IA FG-FGA 1-1 0-0 2-2 1-4 0-1 0-0 0-1 0-0 0-1 1-2 0-0 0-2 1-3	33.3% 80.0% FT-FTA 0-0 3-4 2-2 1-1 0-0 0-0 0-0 1-2 0-1 0-0 1-2 0-0 1-2 0-0 1-2 1-1 0-0	Reb Off I 2 1 0 2 0 0 1 2 0 0 1 2 0 1 1 2 1 1 1 1 1 1 1 1 1 1 1 1 1	oound Def 4 4 5 1 2 0 0 1 1 1 2 2 3	ds Tot 5 6 6 1 4 0 0 2 3 1 7 7 2 4 5 46	PF 0 1 2 2 1 0 1 1 3 1 2 3 3 3	TP 9 7 16 8 6 2 0 3 3 12 3 7 2 7 82	A 1 1 1 2 2 5 0 0 0 2 2 0 1 0 6	TO 0 2 1 0 0 0 0 2 2 1 3 1 2 2 14 666	Blk 2 0 3 0 0 0 0 0 3 0 0 0 1	Stl 0 0 0 1 1 0 0 1 1 1 7 7	Mir 21 15 17 19 26 3 9 15 16 6 15 14

Notables: Kentucky got out to a hot start, shooting 9-of-12 from the field in the first quarter, including 3-of-3 from long range ... Kentucky used a 13-0 run and 10-0 run in the first half to earn its largest halftime lead of the season, 49-24 (25) ... Maci Morris added a game-high 16 points in just 17 minutes of play ... For the first time this season, 12 Kentucky players scored in the game, and UK recorded a season-high nine blocks in the contest.

 1st
 2nd
 3rd
 4th
 Total

 13
 11
 15
 15
 54

 22
 27
 19
 14
 82

10

Score by periods

### #20 KENTUCKY 64, FGCU 70 - FINAL

Off 2nd Fast T/O Chance Break Bench 10 5 4 10 19 21 2 36

Paint 24

Dec. 8, 2017 • Fort Myers, Fla. (Alico Arena)

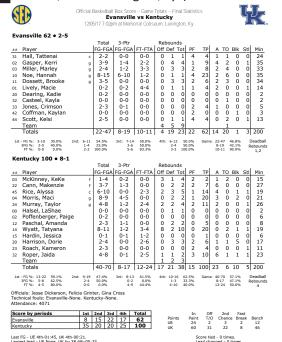
Kanturdur 64 a 0 2	12/08/	17 7 PM	at For	t Myers, Fla.			
Kentucky 64 • 8-2	Total	3-Ptr		Rehounds			
## Plaver	FG-FGA	FG-FGA	FT-FTA	Off Def Tot	PF TP	A TO BIK	Stl Min
14 Wyatt, Tatyana	f 5-12	0-2	1-1	5 3 8	4 11	1 4 1	1 20
45 Rice, Alyssa	f 5-12	0-0	1-3	4 4 8	3 11	0 2 1	1 25
	2-4	1-1	1-2	0 3 3	5 6	2 0 0	0 33
	1-6	0-3	0-0	2 8 10	0 2	2 1 0	2 38
	6-14	0-1	7-8	3 4 7	4 19	1 3 0	2 38
McKinney, KeKe	0-2	0-0	0-0	0 0 0	1 0	0 1 0	0 5
12 Paschal, Amanda	1-5	0-1	0-0	0 1 1	0 2	0 0 0	0 9
Harrison, Dorie	1-3	0-0	0-0	0 0 0	2 2	0 0 0	0 3
32 Roper, Jaida	5-8	1-1	0-0	1 3 4	3 11	2 5 0	2 29
Team	1	1	- 0	1 0 1		_ 5 0	7 -7
Totals	26-66	2-9	10-14	16 26 42 2	2 64	8 16 2	8 200
3FG %: 0-2 0.0% 0-: FT %: 2-2 100.0% 0-i		0-0 2-3	0.0% 66.7%	2-5 40.0 6-9 66.7		2-9 22.2% 10-14 71.4%	
	Total	3-Ptr		Rebounds			
## Player	FG-FGA	FG-FGA	FT-FTA	Off Def Tot I	PF TP	A TO BIK	Stl Min
31 ULEL, Nasrin	f 1-6	0-3	2-2	0 2 2	0 4	1 1 0	0 16
32 JULIEN, Rosemarie	f 8-14	2-8	5-7	1 0 1	1 23	3 2 1	0 37
42 ADDERLY, Tytionia	f 2-6	1-2	0-2	4 7 11	2 5	1 1 1	2 31
	g 2-3	2-2	2-6	0 3 3	3 8	1 5 0	2 31
	g 2-5	2-5	2-2	1 6 7	4 8	3 3 0	1 37
05 ZDERADICKA, Lisa	6-8	1-1	0-0	1 1 2	3 13	1 1 0	1 24
22 DOW, China	2-8	1-2	4-8	0 4 4	2 9	2 0 0	1 24
Team Totals	23-50	9-23	15-27	1 3 4 8 26 34 1	5 70	3 12 16 2	7 200
1st - FG %: 8-15 53.3% 2nd: 5-1	1	3rd: 5-12		4th: 5-12 41.7		: 23-50 46.0%	.,
3FG %: 1-7 14.3% 2-4 FT %: 1-2 50.0% 5-1	50.0%	3-5 4-6	60.0% 66.7%	3-7 42.9 5-7 71.4	96	9-23 39.1% 15-27 55.6%	Rehound
Officials: Ed Silasky, Mark McClenne Fechnical fouls: Kentucky-None. FG Attendance:		edington					
ittendance:			Total		In Off		ast
	2nd 3rd	d 4th					
			64	Points F	Paint T/C 40 18		eak Bench 8 15

Notables: Kentucky opened the game on an 8-2 run, but the Eagles responded with a 16-6 run to end the first quarter ... UK opened the fourth quarter on a 12-5 run to tie the game at 57-57 with 5:04 left in the game ... The Wildcats outscored FGCU 40-28 in the paint and outrebounded the Eagles, 42-33 ... Taylor Murray led UK in scoring with 19 points, while Makenzie Cann matched a career-high 10 rebounds to lead Kentucky on the boards.

# 9

### #20 KENTUCKY 100, EVANSVILLE 62 - FINAL

### Dec. 5, 2017 • Lexington, Ky. (Memorial Coliseum)

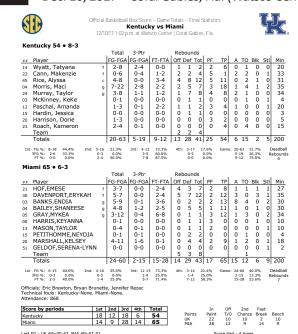


Notables: Kentucky reached the 100-point mark for the second time this season ... The Wildcats started the game on a 19-0 run - their second longest of the season - and never trailed in the game ... UK's 35 first-quarter points were the most scored in any single quarter since moving to the four-quarter format ... UK shot a season-high 57.1 percent in the game ... Kentucky had a season-high 60 points in the paint, 12 more than the prior season-best over Sacramento State.

11

### #20 KENTUCKY 54, MIAMI 65 - FINAL

Dec. 10, 2017 • Coral Gables, Fla. (Watsco Center)



Notables: Junior guard Maci Morris led all scorers with 18 points ... Senior post Alyssa Rice recorded her second career double-double with 11 points and a career-best 12 rebounds ... Kentucky led for most of the first half, but Miami outscored the Wildcats 42-24 in the second half ... It was the first game UK has lost after leading at halftime this season ... Kentucky shot a season-low 31.7 percent from the floor.

### KENTUCKY 63, #3 LOUISVILLE 87 - FINAL

Dec. 17, 2017 • Lexington, Ky. (Memorial Coliseum)



ничен размециан вих эсоге — Game Lotals — Final Statist **Louisville vs Kentucky** 12/17/17 3:02pm at Memorial Coliseum, Lexington, Ky.



-	Juisville 67 • 13-0														
			Total	3-Ptr		Reb	oun	ds							
22	Player		FG-FGA	FG-FGA	FT-FTA	Off	Def	Tot	PF	TP	Α	TO	Blk	Stl	Min
02	Hines-Allen, Myisha	f	9-15	0-0	0-4	4	5	9	3	18	1	1	0	1	25
03	Fuehring, Sam	f	4-8	0-1	2-2	5	5	10	4	10	0	1	0	0	34
11	Carter, Arica	g	4-8	3-6	0-0	1	1	2	3	11	8	1	0	1	32
23	Jones, Jazmine	g	0-3	0-0	0-0	1	0	1	4	0	2	2	0	0	16
25	Durr, Asia	g	12-22	6-11	2-2	1	2	3	1	32	1	1	0	1	36
01	Evans, Dana		2-6	0-2	7-8	0	3	3	4	11	10	2	0	1	27
10	Zambrotta, Sydney		0-1	0-1	0-0	1	0	1	0	0	0	1	0	0	10
21	Shook, Kylee		1-4	1-2	0-0	0	3	3	1	3	0	1	2	0	16
24	Laemmle, Jessica		0-0	0-0	0-0	0	0	0	0	0	0	0	0	0	1
33	Dunham, Bionca		1-1	0-0	0-0	1	1	2	4	2	0	1	1	0	3
	Team					1	1	2							
	Totals		33-68	10-23	11-16	15	21	36	24	87	22	11	3	4	200
1	st - FG %: 10-20 50.0% 2nd 3FG %: 2-4 50.0% FT %: 1-1 100.0%	8-18 3-9 5-6	44.4% 33.3% 83.3%	3rd: 9-17 2-4 2-4	52.9% 50.0% 50.0%	4th:	6-13 3-6 3-5	5	6.2% 0.0% 0.0%	Gam	e: 33- 10- 11-	23 4	18.5% 13.5% 58.8%		Deadball bebounds

Ke	ntucky 63 • 8-4														
			Total	3-Ptr		Rel	bour	nds							
22	Player		FG-FGA	FG-FGA	FT-FTA	Off	Def	Tot	PF	TP	Α	TO	Blk	Stl	Min
22	Cann, Makenzie	f	2-4	2-3	0-0	0	0	0	2	6	1	1	0	0	28
45	Rice, Alyssa	c	3-8	0-0	2-4	1	3	4	4	8	2	4	1	0	33
04	Morris, Maci	g	6-13	1-3	3-4	0	5	5	1	16	0	4	1	0	40
24	Murray, Taylor	g	3-8	0-1	2-4	1	6	7	1	8	7	1	0	5	40
32	Roper, Jaida	g	3-5	1-2	2-2	0	1	1	2	9	2	3	0	0	24
03	McKinney, KeKe		1-2	1-1	0-0	0	1	1	4	3	0	3	0	0	8
12	Paschal, Amanda		0-1	0-0	1-2	0	0	0	1	1	0	0	0	0	4
14	Wyatt, Tatyana		3-6	1-2	3-4	0	2	2	2	10	0	0	0	0	19
20	Harrison, Dorie		1-2	0-0	0-0	0	0	0	0	2	0	0	0	0	4
	Team					3	2	5							
	Totals		22-49	6-12	13-20	5	20	25	17	63	12	16	2	5	200
1st	:- FG %: 6-13 46.2% 3FG %: 2-5 40.0%	2nd: 3-13 0-2	23.1%	3rd: 6-12 3-4	50.0% 75.0%	4th	7-1		3.6%	Gam	e: 22-		44.9%		Deadbal
	FT %: 2-5 40.0%	3-4	75.0%	5-8 5-8	75.0% 62.5%		3-4		5.0%		13-		50.0% 65.0%		tebound

icials: Mark Zentz, Michael McConnell, Luis Gonzalez chnical fouls: Louisville-None. Kentucky-None. endance: 5871

Score by periods	1st	2nd	3rd	4th	Total
Louisville	23	24	22	18	87
Kentucky	16	9	20	18	63

Notables: The second quarter was the difference maker as Louisville outscored UK 24-9 in the period ... After shooting just 9-of-26 (.346) in the first half, UK had much improved shooting in the second half, going 13-of-23 (.565) from the floor ... Junior guard Maci Morris led UK in scoring for the seventh time this season with 16 points ... It was the first time Kentucky has lost to Louisville inside Memorial Coliseum since Feb. 6, 1979.

### KENTUCKY 57, MIDDLE TENN. 62 - FINAL

Dec. 28, 2017 • Murfreesboro, Tenn. (Murphy Center)



Official Basketball Box Score -- Game Totals -- Final Statistics

Kentucky vs Middle Tennessee

12/28/17 6:30 PM at Murfreesboro, Tenn.



Ke	ntucky 57 • 8-6														
			Total	3-Ptr		Reb	ound	ds .							
22	Player		FG-FGA	FG-FGA	FT-FTA	Off [	Def '	Tot	PF	TP	Α	TO	Blk	Stl	Min
03	McKinney, KeKe	f	2-4	2-4	2-2	0	2	2	2	8	0	2	0	0	19
45	Rice, Alyssa	c	4-6	0-0	3-4	2	6	8	5	11	2	2	4	1	32
04	Morris, Maci	9	5-12	0-3	3-3	0	4	4	2	13	3	2	0	2	35
22	Cann, Makenzie	9	1-6	0-3	0-0	0	1	1	0	2	3	1	0	1	22
24	Murray, Taylor	9	2-7	0-2	1-1	1	1	2	4	5	2	2	0	2	26
02	Poffenberger, Paige		1-2	0-0	0-1	0	0	0	1	2	0	0	0	0	5
12	Paschal, Amanda		1-2	0-0	0-0	0	2	2	1	2	0	0	0	0	10
14	Wyatt, Tatyana		2-4	1-3	4-4	0	2	2	3	9	1	2	1	0	22
20	Harrison, Dorie		0-2	0-0	1-2	1	0	1	4	1	0	1	1	0	7
23	Roach, Kameron		0-0	0-0	0-0	0	0	0	1	0	0	0	0	0	1
32	Roper, Jaida		1-3	1-2	1-2	0	1	1	1	4	1	3	0	1	21
	Team					1	2	3							
	Totals		19-48	4-17	15-19	5	21	26	24	57	12	15	6	7	200
1st	- FG %: 5-12 41.7% 2nd: 3FG %: 1-5 20.0%	6-8 1-1	75.0% 100.0%	3rd: 5-17 1-6	29.4% 16.7%	4th:	3-11 1-5	20	7.3%	Gami	e: 19-	17 3	39.6%		Deadball ebounds

			Total	3-Ptr		Rel	ooun	ds							
22	Player		FG-FGA	FG-FGA	FT-FTA	Off	Def	Tot	PF	TP	Α	TO	Blk	StI	Min
23	LYON, Gabby	f	2-4	0-0	1-2	2	1	3	3	5	2	2	0	1	37
24	REUTER, Rebecca	f	4-10	0-2	8-10	1	4	5	5	16	3	4	1	3	29
05	SISSOM, Abbey	g	6-11	5-7	5-6	0	2	2	3	22	3	1	0	2	39
12	LOURO, Jess	g	2-9	2-7	0-0	0	8	8	2	6	0	2	1	3	36
14	COLLIER, Katie	g	0-1	0-1	3-4	0	4	4	4	3	1	3	0	0	37
11	DAVIS, Jadona		0-2	0-0	0-0	0	1	1	1	0	0	1	0	0	3
13	MAJORS, Jordan		0-1	0-0	0-0	0	0	0	1	0	0	0	0	0	6
15	JONES, Anna		1-1	0-0	0-0	2	2	4	0	2	0	1	0	0	7
21	EDWARDS, LaSonja		0-1	0-0	0-0	0	0	0	0	0	0	0	0	0	1
35	SAVAGE, Charity		2-5	0-0	4-4	0	2	2	0	8	0	1	0	0	5
	Team					3	2	5							
	Totals		17-45	7-17	21-26	8	26	34	19	62	9	15	2	9	200
1st		12 -4 -2	33.3% 50.0% 50.0%	3rd: 6-11 2-3 8-10	66.7%	4th:	5-1: 2-8 8-8	2	8.5% 5.0% 0.0%	Game	17- 7- 21-	17 4	37.8% 41.2% 30.8%		Deadball ebounds 4

Officials: Bob Trammell, Bill Larance, Charlie Hust Technical fouls: Kentucky-None. Middle Tennessee-None. Attendance: 4209

Middle Tennessee 62 • 8-5

Kentucky 14 18 12 13 57 Points Paint UK 20	O Chanc	e Break	Ben
			11
Middle Tennessee 9 11 22 20 62 MT 18		2	10

Last FG - UK 4th-00:30, MT 4th-00:50. Largest lead - UK by 12 2nd-00:17, MT by 5 4th-00:01. UK led for 27:54, MT led for 08:57, Game was tied for 03:09.

Notables: Middle Tennessee scored the first point of the game, but UK followed with an 8-0 run and did not trail again in the first half ... The Wildcats ended the first half with its largest lead of the game, stretching it to 12 (32-20) by ending the half on a 5-0 run ... MTSU used a 14-0 run across the third and fourth quarters to take a 48-44 lead with 6:37 to go ... The 12-point lead marked UK's largest lead in a loss this season.

### KENTUCKY 52, #24 CALIFORNIA 62 - FINAL

Dec. 21, 2017 • Lexington, Ky. (Memorial Coliseum)



Official Basketball Box Score -- Game Totals -- Final Statisti

California vs Kentucky
12/21/17 12:02pm at Memorial Coliseum, Lexington, Ky.



California 62 • 9-2

			Total	3-Ptr		Rel	ooun	ds							
22	Player		FG-FGA	FG-FGA	FT-FTA	Off	Def	Tot	PF	TP	Α	TO	Blk	StI	Min
03	Cowling, Mikayla	f	7-15	1-2	0-0	0	0	0	0	15	1	3	2	2	40
12	Davidson, Penina	f	4-6	1-1	4-4	3	4	7	1	13	3	2	2	1	33
31	Anigwe, Kristine	c	1-3	0-0	0-2	2	5	7	3	2	0	8	0	0	19
01	Thomas, Asha	9	4-6	3-5	6-8	0	1	1	2	17	3	1	1	1	37
14	Smith, Kianna	9	5-10	3-6	1-2	0	4	4	2	14	8	1	0	1	37
04	Styles, Alaysia		0-0	0-0	1-2	0	0	0	2	1	0	0	0	0	7
30	West, CJ		0-2	0-0	0-0	3	7	10	2	0	0	1	1	1	20
33	Brown, Jaelyn		0-2	0-0	0-0	0	0	0	0	0	0	1	0	0	7
	Team					0	2	2							
	Totals		21-44	8-14	12-18	8	23	31	12	62	15	17	6	6	200
14	r - FG %- 5-9 55 6%	2nd: 6-11	54 5%	3rd: 6-15	40.0%	4th:	4-9	. 4	4 4%	Gam	e· 21-	-44	47.7%		Deadbal
	3FG %: 4-6 66.7%	1-2	50.0%	2-3	66.7%		1-3	3	3.3%		8-	14 !	57.1%		ebound

Kentucky 52 • 8-5

		Total	3-Ptr		Rebo	unds							
Player		FG-FGA	FG-FGA	FT-FTA	Off De	ef Tot	PF	TP	Α	TO	Blk	Stl	Min
McKinney, KeKe	f	0-3	0-1	0-0	0	0 0	0	0	0	1	0	1	15
Cann, Makenzie	f	1-5	1-5	0-0	1	1 2	1	3	0	1	0	0	20
Rice, Alyssa	c	0-6	0-0	4-6		5 10	3	4	1	2	1	2	31
Morris, Maci	g	9-26	3-7	0-0	3	5 8	3	21	0	1	0	1	34
Murray, Taylor	g	1-6	0-2	2-2	1	0 1	1	4	3	2	0	2	39
Wyatt, Tatyana		3-7	2-3	2-2		2 6	4	10	1	1	0	1	23
Harrison, Dorie		2-4	0-0	0-0			0	4	0	1	0	0	5
		0-1		0-0		0 0	1		0			0	8
Roper, Jaida		2-10	1-2	1-2		1 1	2	6	2	3	0	2	25
Team					8	4 12							
Totals		18-68	7-20	9-12	25 1	8 43	15	52	7	12	1	9	200
t - FG %: 6-20 30.0% 3FG %: 3-8 37.5% FT %: 5-6 83.3%	2nd: 2-11 1-4 2-4	18.2% 25.0% 50.0%	3rd: 4-16 0-1 2-2	25.0% 0.0% 100.0%		3-7 4	2.9%	Game:	7-2	20 :	35.0%		Deadball ebounds 2
	McKinney, KeKe Cann, Makenzie Rice, Alyssa Morris, Maci Murray, Taylor Wyatt, Tatyana Harrison, Dorie Roach, Kameron Roper, Jaida Team Totals	Player McKinney, KeKe r Cann, Makenzie r Rice, Alyssa c Morris, Maci Murray, Taylor g Wyatt, Tatyana r Harrison, Dorie Roach, Kameron Roper, Jaida Team Totals	Player	Total 3 -Ptr	Total   3-Ptr     Fig.   Fig	Player	Total 3 -Ptr   Rebounds   Rebou	Total 3 -Ptr   Rebounds   Rebou	Player   Total   3-Ptr   Rebounds   FG-FCA   FG-FCA   FT-FTA   Off Def T of   PF   TP	Total 3 -Ptr	Player	Total   3-Ptr   Rebounds   Rebo	Player   Total   3-Ptr   Rebounds   FG-FGA   FG-FGA   FT-FTA   Off Def Tot   FF   TP   A TO Blk   Stl

Score by periods	1st	2nd	3rd	4th	Total
California	15	15	16	16	62
Kentucky	20	7	10	15	52

Notables: The Wildcats used a 10-1 run in the middle of the first quarter to take a 20-15 lead at the end of the first stanza, but went without a field goal for the final 8:05 of the second quarter, and shot just 2-of-11 from the floor in the period ... Cal used a 10-0 run to end the third quarter and never trailed again ... The Wildcats recorded a season-high 25 offensive rebounds ... UK also led the steals category, with nine steals to Cal's six.

### KENTUCKY 49, #7 TENNESSEE 63 - FINAL

Dec. 31, 2017 • Lexington, Ky. (Rupp Arena)



Official Basketball Box Score -- Game Totals -- Final Statistics
Tennessee vs Kentucky
12/31/17 12:02pm at Rupp Arena, Lexington, Ky.



			Total	3-Ptr		Rel	oun	ds							
22	Player		FG-FGA	FG-FGA	FT-FTA	Off	Def	Tot	PF	TP	Α	TO	Blk	Stl	Min
10	Jackson, Meme	f	2-8	2-5	0-0	1	5	6	2	6	7	2	0	0	31
31	Nared, Jaime	f	2-11	0-2	7-8	3	7	10	0	11	6	2	0	2	34
21	Russell, Mercedes	c	7-10	0-0	2-3	1	6	7	1	16	1	1	4	2	32
00	Davis, Rennia	g	4-7	0-1	1-1	4	7	11	2	9	0	4	0	1	26
02	Westbrook, Evina	g	7-11	3-6	0-1	0	4	4	3	17	3	7	3	0	35
01	Hayes, Anastasia		1-4	0-1	2-2	1	3	4	4	4	0	4	0	0	25
11	Kushkituah,Kasiyahna		0-0	0-0	0-0	0	0	0	1	0	0	0	0	0	2
13	Dunbar, Kortney		0-4	0-2	0-0	1	1	2	0	0	0	0	0	0	6
15	Green, Cheridene		0-2	0-0	0-0	2	2	4	2	0	1	0	0	0	9
	Team					1	1	2				1			
	Totals		23-57	5-17	12-15	14	36	50	15	63	18	21	7	5	200
1s	t - FG %: 8-17 47.1% 2nd: 4- 3FG %: 5-8 62.5% 0 FT %: 5-6 83.3% 2-	-4	28.6% 0.0% 100.0%	3rd: 5-11 0-0 3-4	45.5% 0.0% 75.0%	4th:	6-1: 0-5 2-3		0.0% 0.0% 5.7%	Game	5- 12-	17	40.4% 29.4% 80.0%		Deadball bebounds 0,2

Kentucky 49 e 8-7

sr         Player         Total         3-Ptr         Rebounds         TP         A TO Bits           03         McKinney, Keke         F   G-FGA   F-FGA   F-FT   Def Tot         F   TP   A TO Bits         1           03         McKinney, Keke         r   0-5   0-2   0-0   0   0   0   0   0   1   3   1         3   2   2   0           22         Cann, Makenzie         r   1-8   1-7   0-0   0   1   1   0   3   2   2   0         3   2   2   0           45         Rice, Alyssa         c   3-6   0-0   0-2   4   4   8   3   6   1   0   0         0         Morris, Makenzie           4         Morris, Macia         a   6-14   3-8   3-3   3-3   0   2   2   4   18   0   1   0         1	
03         McKinney, KeKe         r         0-5         0-2         0-0         0         0         0         0         1         3         1           22         Cann, Makenzie         r         1-8         1-7         0-0         0         1         1         0         3         2         2           3 6         Rice, Alyssa         c         3-6         0-0         0-2         4         4         8         3         6         1         0	
22 Cann, Makenzie f 1-8 1-7 0-0 0 1 1 0 3 2 2 0 45 Rice, Alyssa c 3-6 0-0 0-2 4 4 8 3 6 1 0 0	Stl Min
45 Rice, Alyssa c 3-6 0-0 0-2 4 4 8 3 6 1 0 0	1 16
	0 24
04 Morris, Maci 0 6-14 3-8 3-3 0 2 2 4 18 0 1 0	0 27
	3 29
24 Murray, Taylor g 2-12 0-3 0-0 1 3 4 2 4 3 2 0	4 37
14 Wyatt, Tatyana   2-5   0-1   0-0   1 5 6 0 4 0 0 0	1 18
20 Harrison, Dorie 4-9 0-0 1-1 0 1 1 0 9 0 1 1	0 17
32 Roper, Jaida   2-7   1-4   0-0   0 4 4 4 5   2 2 0	1 32
Team 3 2 5 1	
Totals   20-66   5-25   4-6   9 22 31   13 49   9 12 2 :	0 200
1st - FG %: 3-16 18.8% 2nd: 5-19 26.3% 3rd: 5-15 33.3% 4th: 7-16 43.8% Game: 20-66 30.3% 3FG %: 1-7 14.3% 2-7 28.6% 1-5 20.0% 1-6 16.7% 5-725 20.0% FF %: 0-0 0.0% 1-1 100.00% 0-0 0.0% 3-5 60.0% 4-6 66.7%	Deadball Rebounds 1.1

Officials: Dee Kantner, Laura Morris, Douglas Knight Technical fouls: Tennessee-None. Kentucky-None. Attendance: 8921

Score by periods	1st	2nd	3rd	4th	Total		In	Off	
Tennessee	26	10	13	14	63	Points	Paint	T/0	С
Kentucky	7	13	11	18	49	UT UK	30 24	12 8	

Largest lead - UT by 23 3rd-05:32, UK None.
UT led for 38:45. UK led for 00:00. Game was tied for 00:50.

Notables: Tennessee opened the game on a 10-0 run and UK would never lead in the game  $\dots$ The Wildcats outscored UT 42-37 across the last three quarters ... Kentucky held the seventh-highest scoring offense in the country to a season-low 63 points ... The Wildcats forced a season-high 21 turnovers from its opponent in the contest, and gave up just 12 turnovers ... Maci Morris led all scorers in the game with 18 points.

16

### KENTUCKY 70, #19 TEXAS A&M 74 - FINAL

### Jan. 4, 2018 • College Station, Texas. (Reed Arena)



Kentucky vs Texas A&M 01/04/18 6 p.m. at College Station, Texas (Reed Arena)



ve	11LUCKY /U • 0-0, U-2 3	EC													
			Total	3-Ptr		Reb	ound	ds							
22	Player		FG-FGA	FG-FGA	FT-FTA	Off D	ef T	Tot	PF	TP	Α	TO	Blk	Stl	Min
04	Morris, Maci	*	9-18	2-6	2-2	0	3	3	2	22	4	4	0	0	38
20	Harrison, Dorie	*	2-3	0-0	0-0	1	2	3	4	4	0	1	0	0	9
22	Cann, Makenzie	*	4-13	4-8	2-2	0	0	0	0	14	4	1	0	0	29
24	Murray, Taylor	*	3-9	0-1	1-2	2	2	4	1	7	6	0	0	1	40
45	Rice, Alyssa	*	5-8	0-0	0-0	4	4	8	4	10	0	1	0	0	33
02	Poffenberger, Paige		0-0	0-0	2-2	0	0	0	2	2	0	0	0	0	9
03	McKinney, KeKe		1-4	0-2	0-0	1	4	5	3	2	0	1	0	2	22
12	Paschal, Amanda		0-1	0-0	0-0	0	0	0	0	0	0	1	0	0	3
14	Wyatt, Tatyana		2-2	0-0	2-2	0	1	1	1	6	0	0	0	0	12
32	Roper, Jaida		1-3	1-1	0-0	0	0	0	2	3	1	0	0	0	5
	Team					3	0	3							
	Totals		27-61	7-18	9-10	11	16	27	19	70	15	9	0	3	200
1st	3FG %: 3-6 50.0%	5-11 2-4	54.5% 50.0%	3rd: 8-19 1-5	42.1% 20.0%	4th:	7-16 1-3	33	3.8% 3.3%	Game	27- 7-1	8	14.3% 38.9%		Deadball ebounds

								-				-				1
Te	xas A&M 74 • 12-	-4, 1	l-1 S	EC												
				Total	3-Ptr		Reb	oun	ds							
22	Player			FG-FGA	FG-FGA	FT-FTA	Off	Def	Tot	PF	TP	Α	TO	Blk	Stl	Min
00	Hillsman, Khaalia		*	6-8	0-0	8-8	3	6	9	3	20	0	1	1	1	40
04	McKinney, Lulu		*	2-3	1-2	0-0	0	0	0	3	5	2	0	0	0	11
05	Howard, Anriel		*	1-11	0-1	8-12	8	4	12	2	10	0	2	0	1	40
12	Williams, Danni		*	7-12	5-8	0-0	0	4	4	3	19	0	3	0	1	36
21	Lumpkin, Jasmine		*	2-4	0-0	0-0	0	4	4	2	4	5	1	1	0	36
03	Carter, Chennedy			5-11	2-3	2-2	0	3	3	3	14	5	4	0	1	29
11	Wells, Kayla			1-2	0-1	0-0	0	0	0	0	2	3	1	0	0	8
	Team						1	1	2							
	Totals			24-51	8-15	18-22	12	22	34	16	74	15	12	2	4	200
1st	- FG %: 7-13 53.8%	2nd:	7-16	43.8%	3rd: 6-10	60.0%	4th:	4-1	2 3:	3.3%	Gam	e: 24-	-51	47.1%		Deadball
	3FG %: 3-3 100.0%		0-2	0.0%	3-5	60.0%		2-5		0.0%		8-		53.3%	F	ebounds

Officials: Roy Gulbeyan, Amy Bonner, Bill Larance Technical fouls: Kentucky-None. Texas A&M-None. Attendance: 3662

Score by periods	1st	2nd	3rd	4th	Total		In
Kentucky	18	18	19	15	70	Points	Paint
Texas A&M	24	15	20	15	74	UK TAMU	26 18

Last FG - UK 4th-00:10, TAMU 4th-02:50. Largest lead - UK by 1 1st-09:16, TAMU by 9 4th-07:32. UK led for 05:08. TAMU led for 34:26. Game was tied for 00:23.

Notables: After Kentucky trailed by three at halftime, the third quarter saw six lead changes  $\dots$ The Wildcats never led in the fourth quarter, but came within two points twice ... UK's 44.9 percent shooting marked its best shooting performance since Dec. 21 vs No. 3 Louisville when the Wildcats shot 44.9 percent (22-49) ... UK outscored the Aggies in the paint, 26-18 ... Maci Morris led all scorers with 22 points, matching her season high.

### KENTUCKY 56, FLORIDA 53 - FINAL

### Jan. 11, 2018 • Gainesville, Fla. (Exactech Arena)



Official Basketball Box Score -- Game Totals -- Final Statistics **Kentucky vs Florida**01/11/18 7 pm ET at Gainesville, FL \* Exactech Arena



Ke	ntucky 56 • 9-9, 1-3	SEC														
			Tota	1 :	3-Ptr		Reb	oun	ds							
22	Player		FG-FG	A F	G-FGA	FT-FTA	Off	Def	Tot	PF	TP	Α	то	Blk	Stl	Min
14	Wyatt, Tatyana	f	3-11		0-2	0-0	0	6	6	2	6	0	2	0	0	33
45	Rice, Alyssa	c	0-2		0-0	0-0	1	2	3	1	0	1	0	0	0	18
04	Morris, Maci	q	2-4		0-1	1-2	1	5	6	0	5	2	1	0	1	20
22	Cann, Makenzie	q	1-2		1-1	0-0	0	0	0	0	3	1	0	0	0	15
24	Murray, Taylor	g	8-12	2	2-2	1-1	3	3	6	2	19	2	2	1	3	37
02	Poffenberger, Paige		0-0		0-0	1-2	0	1	1	0	1	0	1	0	0	3
03	McKinney, KeKe		0-2		0-1	0-0	1	0	1	0	0	0	1	0	0	7
12	Paschal, Amanda		5-8		2-3	0-0	0	0	0	1	12	1	1	0	2	21
20	Harrison, Dorie		3-7		0-0	1-2	1	4	5	1	7	2	2	0	0	22
32	Roper, Jaida		1-7		1-2	0-0	1	5	6	1	3	1	2	0	0	24
	Team						2	0	2							
	Totals		23-5	5	6-12	4-7	10	26	36	8	56	10	12	1	6	200
	- FG %: 5-15 33.3% 2nd: 3FG %: 1-3 33.3% FT %: 0-0 0.0%	4-13 1-3 0-0	30.8% 33.3% 0.0%	31	rd: 7-15 1-2 1-2	50.0%	4th:	7-12 3-4 3-5	7	3.3% 5.0% 0.0%	Game	: 23- 6-: 4-	12 !	41.8% 50.0% 57.1%	R	Deadbal ebound
-ı_	rida 53 • 8-9, 0-4 SE		0.070			30.070			0.	2.070		-		37.170		3
FIO	rida 53 • 6-9, U-4 SE		Tota		3-Ptr		Dok	oun	de							
	Player					FT-FTA				PF	TP		то	Blk	CH	Min
	Hersler,Paulina	_	7-13		3-8	2-2	3	5	8	0	19	1	0	0	1	34
12	Lorenzen, Halev	f	4-9		3-0 1-1	0-0	2	8	10	3	9	1	1	0	2	32
44 00	Washington, Delicia		1-8		1-4	0-0	5	4	9	2	3	4	5	0	1	32
03	Nakkasoglu,Funda	g	3-15		2-10	0-0	1	0	1	1	8	2	1	1	1	33
11	Anderson, Dyandria	g q	4-10		2-10	0-0	٥١	3	3	1	10	5	1	0	0	33
01	Johnson, Tameria	9	0-0		0-0	0-0	1	0	1	1	10	0	Ô	0	0	0+
05	Portakal,Elif		0-1		0-1	0-0	0	ñ	ō	Ô	ŏ	0	0	0	0	2
15	Searcy,Sydney		1-3		1-3	0-0	1	0	1	0	3	1	3	0	0	20
23	Thomas, Jalaysha		0-0		0-0	0-0	1	0	1	0	0	0	0	0	0	20
74	Hayes,Mikayla		0-2		0-1	1-2	1	ñ	1	2	1	1	0	2	0	12
24	Team		0 2		0 1	1 * *	1	2	3	-	-1	-	2	-	۰	12
	Totals		20-6	1 1	0-36	3-4	16	22	38	10	53	15	13	3	5	200
1et	- FG %: 4-17 23.5% 2nd:	2-12	23.1%		rd: 7-14	50.0%	dth:	6-17		5 3%	Game	. 20-	61	32.8%		Deadhal
	3FG %: 2-8 25.0% FT %: 0-0 0.0%	0-7	0.0%	-	7-12 0-0	58.3%	*	1-9	1	1.1%		10-	36	27.8% 75.0%	R	ebound
						0.0%		1-2	51	2.076		3-	*	/3.0%		0
	ials: Billy Smith, Brian Garla inical fouls: Kentucky-None.															
	nicai fouis: Kentucky-None. ndance: 1509	i iorio	ua-IVUNE	=-												
Scn	re by periods	1st	2nd 3	3rd	4th	Total				In	Of	r	2nd	F	est	
		11		16	20	56		Point	s	Paint	T/C		hanc	e Br	eak	Bench
Flor		10		21	14	53		UK		22 18	11		13		5	23
01		10	<u> </u>		-/-			UF		18	1/		9		4	46

Notables: Matthew Mitchell earned his 250th win at Kentucky as the Wildcats won their first conference game of the season ... It was UK's first win in Gainesville since Jan. 1, 2012 ... Kentucky led 20-18 at halftime, moving to 8-2 when leading at halftime this season ... Kentucky's seven-point third quarter deficit was the largest second half deficit it's overcome this season ... Taylor Murray led Kentucky in every category with 19 points, 6 rebounds, 2 assists, 3 steals and 1 block.

Last FG - UK 4th-00:54, UF 4th-00:06. Largest lead - UK by 9 1st-04:08, UF by 7 3rd-06:37. UK led for 22:57, UF led for 14:53. Game was tied for 02:10.

### KENTUCKY 42, GEORGIA 56 - FINAL

### Jan. 7, 2018 • Lexington, Ky. (Memorial Coliseum)



Georgia vs Kentucky
01/07/18 2:02pm at Memorial Coliseum, Lexington, Ky.



Georgia 56 • 14-2, 2-1 SEC

			Total	3-Ptr		Ret	oour	nds							
22	Player		FG-FGA	FG-FGA	FT-FTA	Off	Def	Tot	PF	TP	Α	TO	Blk	Stl	Min
04	Robinson, Caliya	f	4-12	1-3	3-3	3	8	11	3	12	2	3	6	0	25
33	Engram, Mackenzie	f	5-15	1-3	1-2	2	9	11	2	12	0	1	5	1	36
00	Cole, Taja	g	0-3	0-1	2-2	1	1	2	3	2	0	4	0	1	21
12	Clark, Haley	g	0-4	0-0	2-2	1	1	2	2	2	3	1	0	1	12
23	Morrison, Que	g	3-7	1-2	7-9	2	5	7	1	14	1	2	0	2	35
02	Connally, Gabby		2-4	1-2	5-6	1	2	3	2	10	0	2	0	0	27
03	Paul, Stephanie		0-2	0-0	0-0	1	3	4	4	0	1	2	1	1	16
11	Caldwell, Maya		1-3	0-2	0-0	0	1	1	2	2	0	0	0	1	9
24	Costa, Simone		0-4	0-2	2-2	0	3	3	3	2	2	3	1	2	16
51	Blanaru, Bianca		0-0	0-0	0-0	0	0	0	0	0	0	0	0	0	3
	Team					2	0	2							
	Totals		15-54	4-15	22-26	13	33	46	22	56	9	18	13	9	200
1st		nd: 3-13	23.1%	3rd: 2-18		4th:			5.5%	Game	: 15-		27.8%		Deadball
	3FG %: 3-5 60.0% FT %: 2-3 66.7%	0-4 5-5	0.0%	1-4 4-6	25.0%		0-2		0.0%		22-		26.7% 84.6%	R	ebounds

Kε	ntucky 42 • 8-9, 0-3	SEC													
			Total	3-Ptr		Rel	ooun	ds							
22	Player		FG-FGA	FG-FGA	FT-FTA	Off	Def	Tot	PF	TP	Α	TO	Blk	Stl	Min
20	Harrison, Dorie	f	2-11	0-0	1-2	4	5	9	2	5	2	4	0	1	25
22	Cann, Makenzie	f	2-8	2-6	4-4	0	5	5	2	10	0	2	0	0	34
45	Rice, Alyssa	c	0-1	0-0	0-0	0	3	3	3	0	0	1	2	0	15
04	Morris, Maci	g	4-10	0-3	1-3	0	0	0	1	9	0	1	1	2	21
24	Murray, Taylor	g	0-6	0-0	0-0	2	2	4	3	0	4	3	0	2	25
02	Poffenberger, Paige		0-2	0-1	4-4	0	2	2	3	4	0	1	0	1	14
03	McKinney, KeKe		1-6	1-3	0-0	0	2	2	2	3	0	2	1	1	20
12	Paschal, Amanda		0-0	0-0	1-2	0	0	0	0	1	0	0	0	0	4
14	Wyatt, Tatyana		0-4	0-0	2-4	0	1	1	1	2	0	1	1	0	10
32	Roper, Jaida		2-6	0-1	4-4	0	4	4	5	8	0	2	0	1	32
	Team					5	2	7				1			
	Totals		11-54	3-14	17-23	11	26	37	22	42	6	18	5	8	200
1s	t - FG %: 4-14 28.6% 2nd: 3FG %: 1-5 20.0% FT %: 1-4 25.0%	3-11 0-3 8-11	27.3% 0.0% 72.7%	3rd: 1-11 1-2 2-2	9.1% 50.0% 100.0%	4th:	3-18 1-4 6-6	2	6.7% 5.0% 0.0%	Game	11- 3-: 17-	14	20.4% 21.4% 73.9%		Deadball ebounds 5

Officials: Bryan Enterline, Carla Fountain, Jody Cantrell Technical fouls: Georgia-Costa, Simone. Kentucky-Roper, Jaida. Attendance: 5782

Score by periods	1st	2nd	3rd	4th	Total	1	In	Off	2nd	Fast	
Georgia	15	11	9	21	56	Points UGA	Paint	T/O	Chance		Bench
Kentucky	10	14	5	13	42	UK	22 12	17	12 7	4	14 18

Last FG - UGA 4th-02:42, UK 4th-01:14. Largest lead - UGA by 15 4th-02:42, UK by 2 1st-04:01.

Notables: The Wildcats had a 10-8 lead with 4:01 left in the first quarter, but Georgia ended the quarter on a 7-0 run ... UK outscored the Bulldogs 14-11 in the second stanza to cut the deficit to two (26-24) heading into halftime ... The first half alone saw 10 lead changes and seven ties ... Both teams struggled offensively, shooting below 30 percent in the contest ... UK shot a season-low 20.4 percent (11-of-54) in the game.

19

### KENTUCKY 55, VANDERBILT 70 - FINAL

Jan. 15, 2018 • Nashville, Tenn. (Memorial Gym)



Official Basketball Box Score - Game Totals - Final Statistics
Kentucky vs Vanderbilt
01/15/18 6PM at Nashville, Tenn. (Memorial Gym)



ĸe	ntucky 55 • 9-10,	1-4 SE	C												
			Total	3-Ptr		Reb	ound	ls .							
22	Player		FG-FGA	FG-FGA	FT-FTA	Off I	Def T	Γot	PF	TP	Α	TO	Blk	Stl	Min
14	Wyatt, Tatyana	f	1-8	0-1	0-0	0	4	4	5	2	0	1	0	1	18
45	Rice, Alyssa	c	3-7	0-0	2-2	3	3	6	4	8	0	1	0	0	19
22	Cann, Makenzie	g	0-3	0-3	0-0	0	1	1	1	0	0	0	0	2	15
24	Murray, Taylor	g	8-15	0-1	7-9	0	2	2	3	23	3	2	0	7	40
32	Roper, Jaida	g	0-4	0-0	3-4	0	2	2	0	3	2	1	0	1	18
02	Poffenberger, Paige	9	0-0	0-0	0-0	0	0	0	1	0	0	1	0	2	7
03	McKinney, KeKe		3-6	1-3	2-2	3	3	6	3	9	0	2	0	1	26
12	Paschal, Amanda		1-8	0-2	0-2	2	0	2	1	2	2	2	0	0	31
20	Harrison, Dorie		3-7	0-0	0-0	2	3	5	1	6	0	2	2	2	22
23	Roach, Kameron		1-1	0-0	0-0	0	0	0	0	2	0	2	0	0	4
	Team					3	0	3							
	Totals		20-59	1-10	14-19	13	18	31	19	55	7	14	2	16	200
1st	- FG %: 5-18 27.8% : 3FG %: 0-2 0.0% FT %: 0-0 0.0%	2nd: 3-12 1-3 3-4	25.0% 33.3% 75.0%	3rd: 7-14 0-1 4-6	50.0% 0.0% 66.7%	4th:	5-15 0-4 7-9	0.	.3% .0% .8%	Game:	20- 1-: 14-	10	33.9% 10.0% 73.7%		Deadball ebounds
	11 /4. 0 0 0.0 /4	3.4	73.070		00.770		, ,		.0 70				, 3., 10		1

Vanderbilt 70 • 5-14, 1-4 SEC

			Total	3-Ptr		Rel	ooun	ds .							
22	Player		FG-FGA	FG-FGA	FT-FTA	Off	Def	Tot	PF	TP	Α	TO	Blk	Stl	Min
24	Newby, Autumn	f	4-8	0-0	3-3	1	6	7	2	11	2	1	0	0	18
02	Hall, Chelsie	g	2-7	0-1	0-0	0	4	4	4	4	5	5	0	5	25
03	Bell, Rachel	g	1-4	0-3	0-0	1	1	2	0	2	0	1	1	0	12
10	Walker, Cierra	g	5-8	5-7	0-0	0	4	4	2	15	0	2	0	0	40
33	Reed, Christa	g	3-8	1-2	5-6	2	5	7	3	12	2	5	0	0	35
00	Overbeck, Kayla		6-7	0-0	7-7	1	4	5	2	19	3	2	0	0	25
21	Whalen, Erin		3-7	1-2	0-0	3	2	5	2	7	2	2	0	0	17
22	Horrocks, Bree		0-0	0-0	0-0	0	0	0	1	0	0	0	0	0	3
30	Carter, Lealea		0-0	0-0	0-0	0	0	0	0	0	0	0	0	0	1
31	Ejiofor, Blessing		0-1	0-0	0-0	0	1	1	0	0	0	1	0	0	1
35	Clemons-Green, K.		0-2	0-1	0-0	2	1	3	4	0	3	0	0	0	22
41	Warren, Paige		0-1	0-0	0-0	0	0	0	1	0	0	0	0	0	1
	Team					2	2	4							
	Totals		24-53	7-16	15-16	12	30	42	21	70	17	19	1	5	200
1st	3FG %: 1-7 14.3%	-10 3-3	70.0% 100.0%	3rd: 8-11 3-4	72.7% 75.0%	4th:	0-2		0.0%	Game	: 24- 7-1	16 4	15.3% 13.8%		Deadball ebounds
	FT %: 0-0 0.0%	5-5	100.0%	7-8	87.5%		3-3	100	0.0%		15-	10 5	93.8%		0

Officials: R:Sue Blauch, U1:Bryan Enterline, U2:Metta Roberts Technical fouls: Kentucky-None. Vanderbilt-None. Attendance: 2215

Wildcats in the contest.

Score by periods 
 1st
 2nd
 3rd
 4th
 Total

 10
 10
 18
 17
 55

 7
 22
 26
 15
 70
 | In Off | 2nd | Fast | Fast | Points | Paint | T/O | Chance | Break | Bench | UK | 26 | 15 | 15 | 8 | 19 | VANDY | 30 | 17 | 9 | 2 | 26 |

Notables: The Wildcats ended the first quarter on a 5-0 run to take a three-point lead to end the quarter, but Vanderbilt opened the second stanza on a 15-0 run and UK would not recover. Kentucky outscored the Commodores in second-chance points, 15-9, and fast break points, 8-2 ... Taylor Murray had a season-high 23 points to go with a career-high seven steals to lead the

20

### KENTUCKY 64, #10 SOUTH CAROLINA 81 - FINAL

Jan. 21, 2018 • Lexington, Ky. (Rupp Arena)



Official Basketball Box Score -- Game Totals -- Final Statistics

South Carolina vs Kentucky

01/21/18 12:02pm at Rupp Arena, Lexington, Ky.



50	utn Carolina 81 •	16-3, 5	-2 SEC											
			Total	3-Ptr		Rebo	ounds							
**	Player		FG-FGA	FG-FGA	FT-FTA	Off D	ef Tot	PF	TP	A	TO	Blk	Stl	Min
24	Grissett, Lele	f	0-3	0-0	1-2	2	4 6	4	1	1	3	2	1	26
35	Jennings, Alexis	f	7-10	0-0	3-4	3	4 7	3	17	1	2	2	0	30
04	Cliney, Doniyah	g	4-7	0-1	1-2	0	0 0	2	9	5	1	0	1	37
10	Jackson, Bianca	g	3-8	2-4	0-0	0	4 4	3	8	0	2	0	0	33
52	Harris, Tyasha	g	5-8	1-2	1-2	1	1 2	1	12	13	3	0	1	34
00	Patrick, Victoria		3-5	2-4	0-0	0	2 2	2	8	2	4	0	0	16
22	Wilson, A'Ja		10-12	1-1	5-8	2	6 8		26	1	2	4	3	21
23	Williams, Ladazhia	1	0-0	0-0	0-0	0	0 0	0	0	0	0	0	0	3
	Team					1	4 5							
	Totals		32-53	6-12	11-18	9 2	25 34	17	81	23	17	8	6	200
1st	FG %: 4-16 25.0% 3FG %: 0-3 0.0% FT %: 5-6 83.3%	2nd: 9-13 1-2 2-6	69.2% 50.0% 33.3%	3rd: 9-11 3-4 4-6	81.8% 75.0% 66.7%	4th:	2-3 €	6.9% 6.7% 0.0%	Gam	e: 32- 6- 11-	12	60.4% 50.0% 61.1%		Deadball ebounds 7

																/
Ke	ntucky 64 • 9-11	, 1-5	SE	С												
				Total	3-Ptr		Reb	oun	ds							
22	Player			FG-FGA	FG-FGA	FT-FTA	Off	Def	Tot	PF	TP	Α	TO	Blk	Stl	Min
03	McKinney, KeKe		f	5-12	1-3	1-1	5	2	7	3	12	1	2	2	1	32
22	Cann, Makenzie		f	1-7	1-5	0-0	0	2	2	1	3	0	1	0	1	36
45	Rice, Alyssa		c	0-1	0-0	0-2	4	1	5	2	0	1	2	0	0	16
04	Morris, Maci		q	6-15	2-5	5-5	0	1	1	3	19	4	2	0	2	30
24	Murray, Taylor		9	7-15	1-4	2-2	0	2	2	1	17	2	4	0	1	40
12	Paschal, Amanda			0-0	0-0	0-0	1	0	1	0	0	0	0	0	0	4
20	Harrison, Dorie			4-11	0-0	3-5	3	4	7	3	11	0	3	1	1	30
32	Roper, Jaida			1-1	0-0	0-0	0	0	0	1	2	3	1	0	0	12
	Team						2	0	2	1			1			
	Totals			24-62	5-17	11-15	15	12	27	15	64	11	16	3	6	200
1st	- FG %: 5-14 35.7%	2nd:	4-13	30.8%	3rd: 10-2		4th:			8.5%	Gam	e: 24		38.7%		Deadba
	3FG %: 1-6 16.7%		0-1	0.0%	4-7	57.1%		0-3		0.0%		5-		29.4%	R	ebound

Officials: Mark Zentz, Michael McConnell, Carla Fountain Technical Fouls: South Carolina-None. Kentucky-TEAM.

Score by periods	1st	2nd	3rd	4th	Total		In	Off	2nd	Fast	
South Carolina	13	21	25	22	81	Points	Paint	T/0	Chance	Break	Beno
Kentucky	12	8	28	16	64	SC UK	42 28	15 23	17	8	34 13

Last FG - SC 4th-01:53, UK 4th-01:14. Largest lead - SC by 22 4th-02:49, UK by 2 1st-00:48. SC led for 35:00. UK led for 02:12. Game was tied for 02:42. Score tied - 3 times.

Notables: Kentucky scored 28 points in the third quarter, which was its most scored in a single quarter in conference play this season ... The Wildcats had four players score in double digits in the game for the first time in SEC play this season ... Kentucky forced 17 turnovers in the contest, and scored 23 points off those turnovers ... Freshmen KeKe McKinney (12) and Dorie Harrison (11) each recorded career highs in scoring.

22

### KENTUCKY 76, ARKANSAS 65 - FINAL

Jan. 29, 2018 • Fayetteville, Ark. (Bud Walton Arena)



Official Basketball Box Score -- Game Totals -- Final Statistics

Kentucky vs ARKANSAS

01/29/18 6 n m at Favetteville Ark (Rud Walton Arena)



<b>.</b>	ntucky 76 • 11-11, 3-5		EC												
••	intucky 70 - 11-11, 5-5	, ,	Total	3-Ptr		Rel	ooun	ds							
::	Player		FG-FGA	FG-FGA	FT-FTA	Off	Def	Tot	PF	TP	Α	то	Blk	StI	Min
03	McKinney, KeKe	f	3-5	0-0	0-0	3	9	12	4	6	2	3	1	2	27
15	Rice, Alyssa	с	1-2	0-0	2-4	1	2	3	4	4	1	1	0	1	17
14	Morris, Maci	q	4-12	1-3	2-2	1	1	2	1	11	0	1	0	ol	28
2	Cann, Makenzie	q	5-9	2-5	0-1	1	1	2	0	12	2	0	0	2	31
4	Murray, Taylor	9	3-5	2-2	4-5	0	1	1	1	12	7	2	0	2	36
10	Halsel, LaShae		0-0	0-0	0-0	0	0	0	0	0	0	0	0	0	1
12	Poffenberger, Paige		0-0	0-0	0-0	0	0	0	0	0	0	0	0	0	1
12	Paschal, Amanda		5-10	0-1	0-0	1	2	3	2	10	0	1	0	2	22
0	Harrison, Dorie		5-14	0-0	6-6	2	2	4	3	16	0	3	1	2	23
32	Roper, Jaida		1-2	0-0	3-4	0	2	2	2	5	2	1	0	1	14
	Team					4	2	6				1			
	Totals		27-59	5-11	17-22	13	22	35	17	76	14	13	2	12	200
1st		16 -2 -5	56.3% 50.0% 60.0%	3rd: 6-15 0-2 9-11	40.0% 0.0% 81.8%	4th:	3-1: 1-3 5-6	33	5.0% 3.3% 3.3%	Gam	e: 27- 5- 17-	11 4	15.8% 15.5% 77.3%		eadba eboun 3
AR	KANSAS 65 • 11-11, 2	-7	SEC												
			Total	3-Ptr			ooun								
::	Player		FG-FGA	FG-FGA	FT-FTA	Off	Def	Tot	PF	TP	Α	TO	Blk	StI	Min

			Total	3-Ptr		Re	boun	ıds .							
22	Player		FG-FGA	FG-FGA	FT-FTA	Off	Def	Tot	PF	TP	Α	TO	Blk	Stl	Min
10	WILLIAMS, KIARA	f	3-7	0-0	0-1	4	3	7	2	6	0	0	1	0	19
22	ZIMMERMAN, BAILE	Y f	2-6	2-4	2-2	3	2	5	1	8	3	5	0	2	30
03	MONK, MALICA	g	2-10	1-6	6-6	0	2	2	3	11	6	2	1	0	35
14	MASON, JAILYN	9	4-10	3-6	2-2	1	2	3	1	13	3	1	0	0	34
21	COSPER, DEVIN	9	6-12	3-6	2-2	2	3	5	3	17	1	4	1	0	26
01	NORTHCROSS-BAKE	ER,	1-5	0-3	1-2	0	3	3	1	3	2	2	0	0	14
04	SWENSON, KEIRYN		1-3	0-2	0-0	0	1	1	0	2	0	2	0	0	10
20	STOUT, SYDNEY		0-1	0-1	0-0	0	0	0	0	0	0	0	0	0	6
24	THOMAS, TAYLAH		2-2	0-0	0-0	0	1	1	3	4	0	1	0	1	16
30	WEAVER, MACY		0-0	0-0	1-2	1	0	1	4	1	0	1	0	0	10
	Team					3	2	5	1						
	Totals		21-56	9-28	14-17	14	19	33	19	65	15	18	3	3	200
	- FG %: 5-13 38.5% 2 3FG %: 2-6 33.3% FT %: 2-2 100.0%	nd: 3-11 1-6 5-6	27.3% 16.7% 83.3%	3rd: 4-17 3-8 4-4	23.5% 37.5% 100.0%	4th	9-1: 3-8 3-5	3	0.0% 7.5% 0.0%	Gam	e: 21- 9-: 14-	28 :	37.5% 32.1% 32.4%		Deadball ebounds 2.2

Officials: Beverly Roberts, Bryan Enterline, Susan Blauch Technical fouls: Kentucky-None. ARKANSAS-TEAM. Attendance: 1313 Estimated Actual Attendance: 771

 Score by periods
 1st
 2nd
 3rd
 4th
 Total

 Kentucky
 21
 22
 21
 12
 76

 ARKANSAS
 14
 12
 15
 24
 65

Notables: Kentucky used a 12-0 run in the middle of the first quarter to take the lead, and the Wildcats never trailed in the remaining three stanzas ... UK led by as many as 28 in the win ... The Wildcats led 43-26 (17) at the half, which was its largest halftime lead in conference play this season ... It was the first time Kentucky had won back-to-back games in conference play this season ... Dorie Harrison had a career-high 16 points.

21

### KENTUCKY 79, ALABAMA 54 - FINAL

Jan. 25, 2018 • Lexington, Ky. (Memorial Coliseum)



Official Basketball Box Score -- Game Totals -- Final Statistics **Alabama vs Kentucky**01/25/18 7:02pm at Memorial Coliseum, Lexington, Ky.



Αla	nbama 54 • 14-7, 4	4-4	SEC	2												
				Total	3-Ptr		Rel	ooun	ds							
	Player			FG-FGA	FG-FGA	FT-FTA	Off	Def	Tot	PF	TP	A	то	Blk	Stil	Min
01	Bolton, Ouanetria		f	2-5	1-1	2-2	1	4	5	2	7	3	- 1	0	1	18
03	Lewis, Jordan		q	2-5	2-3	1-2	ō	2	2	2	7	2	2	ō	0	29
11	Cook, Hannah		a	1-8	0-5	2-2	1	1	2	2	4	4	2	ō	õ	28
20	Williams, Ashley		9	6-6	0-0	3-4	2	1	3	0	15	2	4	0	0	33
23	Wade, Shaguera		a	3-10	1-4	0-0	2	0	2	1	7	1	1	0	- 1	23
02	Richardson, Amber		,	0-1	0-0	0-0	ō	ō	ō	ō	ò	ō	ō	ō	ōl	-4
05	da Silva.Alana			1-2	1-1	0-0	0	1	1	0	3	1	1	0	ol	8
10	Ruffin,DaiJia			0-0	0-0	0-0	0	0	0	1	0	0	2	0	0	6
13	Knight, Coco			0-0	0-0	0-0	0	0	0	0	0	0	0	0	0	1
15	Knight, Meoshonti			2-9	0-3	1-2	1	1	2	1	5	0	1	0	0	21
22	Copeland, Ariyah			0-0	0-0	0-0	0	0	0	1	0	0	0	0	0	1
25	Knight, Ashley			2-3	0-0	0-0	1	3	4	3	4	0	1	2	0	20
40	Walker, Jasmine			1-2	0-1	0-0	0	0	0	0	2	0	1	0	0	8
	Team						3	2	5							
	Totals			20-51	5-18	9-12	11	15	26	13	54	13	16	2	2	200
1et	- EG 94: 9-14 57 194 3	2nd:	4-14	70 604	7nd: 6-14	47 004	400	7-0		7 796			51	20 216		)eadh
1st	3FG %: 1-3 33.3%	2nd:	2-6	28.6% 33.3%	3rd: 6-14 2-5	42.9% 40.0%	4th	0-4		2.2%		e: 20- 5-	8	39.2% 27.8%		
lst		2nd:					4th					e: 20-	8			
	3FG %: 1-3 33.3% FT %: 0-0 0.0%		2-6 2-2	33.3% 100.0%	2-5	40.0%	4th	0-4		0.0%		e: 20- 5-	8	27.8%		Deadba eboun 3
	3FG %: 1-3 33.3%		2-6 2-2	33.3% 100.0%	2-5	40.0%		0-4	5	0.0%		e: 20- 5-	8	27.8%		eboun
Ke	3FG %: 1-3 33.3% FT %: 0-0 0.0% ntucky 79 • 10-11		2-6 2-2	33.3% 100.0% EC Total	2-5 6-8 3-Ptr	40.0% 75.0%	Rel	0-4 1-2 00un	ds	0.0% 0.0%	Gam	e: 20- 5- 9-	18	27.8% 75.0%	R	eboun 3
Ke	3FG %: 1-3 33.3% FT %: 0-0 0.0% ntucky 79 ● 10-11 Player		2-6 2-2 <b>5</b> S	33.3% 100.0% EC Total FG-FGA	2-5 6-8 3-Ptr FG-FGA	40.0% 75.0%	Rei Off	0-4 1-2 Doun	ds Tot	0.0% 0.0%	Gam	e: 20- 5- 9-	TO	27.8% 75.0% Blk	StI	eboun 3 Min
<b>Ke</b>	3FG %: 1-3 33.3% FT %: 0-0 0.0% ntucky 79 ● 10-11 Player McKinney, KeKe		2-6 2-2 <b>5 S</b>	33.3% 100.0% EC Total FG-FGA 6-7	2-5 6-8 3-Ptr FG-FGA 0-1	40.0% 75.0% FT-FTA 0-0	Rel Off	0-4 1-2 Doun Def	ds Tot	0.0% 0.0%	Gam	e: 20- 5- 9-	TO 2	27.8% 75.0% Blk 0	Stl 0	eboun 3 Min
## 03 22	3FG %: 1-3 33.3% FT %: 0-0 0.0% ntucky 79 ● 10-11 Player McKinney, KeKe Cann, Makenzie		2-6 2-2 <b>5 S</b>	33.3% 100.0% EC Total FG-FGA 6-7 2-4	2-5 6-8 3-Ptr FG-FGA 0-1 2-4	40.0% 75.0% FT-FTA 0-0 0-0	Rei Off 2	ooun Def 3	ds Tot 5	PF 1 0	TP 12 6	e: 20- 5- 9- A	TO 2 0	27.8% 75.0% Blk 0	Stl 0 2	Min 35
## 03 22 45	3FG %: 1-3 33.3% FT %: 0-0 0.0% ntucky 79 ● 10-11 Player McKinney, KeKe Cann, Makenzie Rice, Alyssa		2-6 2-2 <b>5 S</b> f f	33.3% 100.0% EC Total FG-FGA 6-7 2-4 3-4	3-Ptr FG-FGA 0-1 2-4 0-0	40.0% 75.0% FT-FTA 0-0 0-0 0-0	Rel Off 2 1	0-4 1-2 00un Def 3 4 3	ds Tot 5 5	PF 1 0 4	TP 12 6 6 6	e: 20- 5- 9- A 1 1 2	TO 2 0 2	27.8% 75.0% Blk 0 0 2	Stl 0 2 0	Min 35 31 13
## 03 22 45 04	3FG %: 1-3 33.3% FT %: 0-0 0.0% ntucky 79 ● 10-11 Player McKinney, KeKe Cann, Makenzie Rice, Alyssa Morris, Maci		2-6 2-2 • <b>5 S</b> f f c	33.3% 100.0% EC Total FG-FGA 6-7 2-4 3-4 7-11	3-Ptr FG-FGA 0-1 2-4 0-0 2-4	40.0% 75.0% FT-FTA 0-0 0-0 0-0 0-0	Rei Off 2 1 0	0-4 1-2 00un Def 3 4 3	ds Tot 5 5 3	PF 1 0 4 3	TP 12 6 6 16	e: 20- 5- 9- A 1 1 2	TO 2 0 2 2 2	Blk 0 0 2 1	Sti 0 2 0 1	Min 35 31 13 28
## 03 22 45 04 24	3FG %: 1-3 33.3% FT %: 0-0 0.0% ntucky 79 ● 10-11 Player McKinney, KeKe Cann, Makenzie Rice, Alyssa Morris, Maci Murray, Taylor		2-6 2-2 <b>5 S</b> f f	33.3% 100.0% EC Total FG-FGA 6-7 2-4 3-4 7-11 8-11	2-5 6-8 3-Ptr FG-FGA 0-1 2-4 0-0 2-4 1-1	40.0% 75.0% FT-FTA 0-0 0-0 0-0 0-0 3-4	Rei Off 2 1 0 0	0-4 1-2 Doun Def 3 4 3 1 3	ds Tot 5 5 3 1	PF 1 0 4 3 0	TP 12 6 6 16 20	e: 20- 5- 9- A 1 1 2 1 10	TO 2 0 2 2 1	Blk 0 0 2 1	Stl 0 2 0 1 3	Min 35 31 13 28 38
## 03 22 45 04 24	3FG %: 1-3 33.3% FT %: 0-0 0.0% ntucky 79 ● 10-11 Player McKinney, KeKe Cann, Makenzie Rice, Alyssa Morris, Maci Murray, Taylor Halsel, LaShae		2-6 2-2 • <b>5 S</b> f f c	33.3% 100.0% EC Total FG-FGA 6-7 2-4 3-4 7-11 8-11 0-0	3-Ptr FG-FGA 0-1 2-4 0-0 2-4 1-1 0-0	#0.0% 75.0% FT-FTA 0-0 0-0 0-0 0-0 3-4 0-0	Rei Off 2 1 0 0 0	0-4 1-2 00un Def 3 4 3 1 3 0	ds Tot 5 5 3 1 3	PF 1 0 4 3 0 0 0	TP 12 6 6 16 20 0	A 1 1 2 1 10 0	TO 2 0 2 2 1 0	Blk 0 0 2 1 0 0	Stl 0 2 0 1 3 0	Min 35 31 13 28 38
## 03 22 45 04 24 00	376 %: 1-3 33.3% FF %: 0-0 0.0% NTUCKY 79 ● 10-11 Player McKinney, KeKe Cann, Makenzie Rice, Alyssa Morris, Maci Murray, Taylor Halsel, LaShae Poffenberger, Paige		2-6 2-2 • <b>5 S</b> f f c	33.3% 100.0% EC Total FG-FGA 6-7 2-4 3-4 7-11 8-11	2-5 6-8 3-Ptr FG-FGA 0-1 2-4 0-0 2-4 1-1	40.0% 75.0% FT-FTA 0-0 0-0 0-0 0-0 3-4	Rel Off 2 1 0 0 0 0	0-4 1-2 Doun Def 3 4 3 1 3 0	ds Tot 5 5 3 1 3 0	PF 1 0 4 3 0	TP 12 6 6 16 20 0	A 1 1 2 1 10 0 0	TO 2 0 2 2 1	Blk 0 0 2 1	Stl 0 2 0 1 3	Min 35 31 13 28 38 2
## 03 22 45 04 24 00 02 12	3FG %: 1-3 3.3.3% FT %: 0-6 0.0% ntucky 79 • 10-11 Player McKinney, KeKe Cann, Makenzie Rice, Alyssa Morris, Maci Murray, Taylor Halsel, LaShae Poffenberger, Paige		2-6 2-2 • <b>5 S</b> f f c	33.3% 100.0% <b>EC</b> Total FG-FGA 6-7 2-4 3-4 7-11 8-11 0-0 0-0 1-1	3-Ptr FG-FGA 0-1 2-4 0-0 2-4 1-1 0-0 0-0 0-0	#0.0% 75.0% FT-FTA 0-0 0-0 0-0 0-0 3-4 0-0 0-0 0-0	Rei Off 2 1 0 0 0 0 0 0	0-4 1-2 200un Def 3 4 3 1 3 0 0	ds Tot 5 5 3 1 3 0 0	PF 1 0 4 3 0 0 0 0 0 0	TP 12 6 6 16 20 0	A 1 1 2 1 10 0 0 2	TO 2 0 2 1 0 0 0	Blk 0 0 2 1 0 0 0	Sti 0 2 0 1 3 0 0	Mir 35 31 13 28 38 2
## 03 22 45 04 24 00 02 12 15	3FG %: 1-3 3.3.3% rtucky 79 • 10-11 Player McKinney, Keke Cann, Makenzie Rice, Alyssa Morris, Maci Murray, Taylor Halsel, LaShae Poffenberger, Paige Paschal, Amanda Hardin, Jessica		2-6 2-2 • <b>5 S</b> f f c	33.3% 100.0% EC Total FG-FGA 6-7 2-4 3-4 7-11 8-11 0-0 0-0	3-Ptr FG-FGA 0-1 2-4 0-0 2-4 1-1 0-0 0-0	#0.0% 75.0% FT-FTA 0-0 0-0 0-0 0-0 3-4 0-0 0-0	Rel Off 2 1 0 0 0 0	0-4 1-2 0oun Def 3 4 3 1 3 0 0	ds Tot 5 5 3 1 3 0 0 1 0	PF 1 0 4 3 0 0 0 0	TP 12 6 6 16 20 0 0 2	A 1 1 2 1 10 0 0	TO 2 0 2 2 1 0 0	Blk 0 0 2 1 0 0	Stl 0 2 0 1 3 0 0 0	Min 35 31 13 28 38 2
## 03 22 45 04 24 00 02 12 15 20	376 %: 1-3 3.3.3% FT %: 0-0 0.0% ntucky 79 • 10-11 Player McKinney, KeKe Cann, Makenzie Rice, Alyssa Murray, Taylor Halsel, LaShaige Poffenberger, Paige Paschal, Amanda Hardin, Jessica		2-6 2-2 • <b>5 S</b> f f c	33.3% 100.0% EC Total FG-FGA 6-7 2-4 3-4 7-11 8-11 0-0 0-0 1-1 0-0	2-5 6-8 3-Ptr FG-FGA 0-1 2-4 0-0 2-4 1-1 0-0 0-0 0-0	40.0% 75.0% FT-FTA 0-0 0-0 0-0 0-0 3-4 0-0 0-0 0-0 0-0	Rei Off 2 1 0 0 0 0 0 1	0-4 1-2 200un Def 3 4 3 1 3 0 0	ds Tot 5 5 3 1 3 0 0	PF 1 0 4 3 0 0 0 0 0 0 0	TP 12 6 6 16 20 0	A 1 1 2 1 10 0 0 2 0	TO 2 0 2 2 1 0 0 0 0 0	Blk 0 0 2 1 0 0 0 0 0	Sti 0 2 0 1 3 0 0	Min 35 31 13 28 38 2 1 10 10
## 03 22 45 04 24 00 02 12 15 20 23	3FG %: 1-3 3.3.3% ntucky 79 • 10-11  Player  McKinney, KeKe Cann, Makenzie Rice, Alyssa Morris, Maci Murray, Taylor Halsel, LaShae Poffenberger, Paige Paschal, Amanda Hardin, Jessica Harrison, Dorie Roach, Kameron		2-6 2-2 • <b>5 S</b> f f c	33.3% 100.0% EC Total FG-FGA 6-7 2-4 3-4 7-11 8-11 0-0 0-0 1-1 0-0 5-9 0-1	2-5 6-8 3-Ptr FG-FGA 0-1 2-4 0-0 2-4 1-1 0-0 0-0 0-0 0-0 0-0	40.0% 75.0% FT-FTA 0-0 0-0 0-0 3-4 0-0 0-0 0-0 0-0 0-0 0-0	Rel Off 2 1 0 0 0 0 1 0 0	0-4 1-2 00un Def 3 4 3 1 3 0 0 0 0 0 5 0	ds Tot 5 5 3 1 1 3 0 0 1 0 5 0	PF 1 0 4 3 0 0 0 0 0 3	TP 12 6 6 16 20 0 0 2 0 15 0	A 1 1 2 1 10 0 0 2 0 0 0	TO 2 0 0 0 0 0 1 0	Blk 0 0 0 2 1 0 0 0 0 0	Stl 0 2 0 1 3 0 0 0 0 1 0	Min 35 31 13 28 38 2 1 10 12 27
## 03 22 45 04 24	376 %: 1-3 3.3.3% FT %: 0-0 0.0% ntucky 79 • 10-11 Player McKinney, KeKe Cann, Makenzie Rice, Alyssa Murray, Taylor Halsel, LaShaige Poffenberger, Paige Paschal, Amanda Hardin, Jessica		2-6 2-2 • <b>5 S</b> f f c	33.3% 100.0% EC Total FG-FGA 6-7 2-4 3-4 7-11 8-11 0-0 0-0 1-1 0-0 5-9	2-5 6-8 3-Ptr FG-FGA 0-1 2-4 0-0 2-4 1-1 0-0 0-0 0-0 0-0	40.0% 75.0% FT-FTA 0-0 0-0 0-0 0-0 3-4 0-0 0-0 0-0 0-0 0-0 0-0	Rei Off 2 1 0 0 0 0 0 1 0	0-4 1-2 0oun Def 3 4 3 1 3 0 0 0 0 5	ds Tot 5 5 3 1 3 0 0 1 0 5	PF 1 0 4 3 0 0 0 0 0 3 0	TP 12 6 6 16 20 0 0 2 0 15	A 1 1 2 1 10 0 0 2 0 0 0	TO 2 0 2 2 1 0 0 0 0 1	Blk 0 0 2 1 0 0 0 0 0	Sti 0 2 0 1 3 0 0 0 0 1	Min 35

1at - 16 %: 8-12 66.7% 2nd: 7-14 50.0% 3nd: 8-12 66.7% 4ft: 10-13 76.9% Game: 33-51 64.7% Deadhall 376.% 20 0.0% 13 33.5% 1-3

Score by periods	1st	2nd	3rd	4th	Total
Alabama	17	12	20	5	54
Kentucky	16	18	20	25	79

| In Off 2nd Fast | Points | Paint | T/O | Chance Break | Ben UA | 20 | 10 | 6 | 0 | 14 | UK | 36 | 28 | 6 | 0 | 15 |

Last FG - UA 4th-02:10, UK 4th-01:21. Largest lead - UA by 6 2nd-06:02, UK by 26 4th-01:21. UR led for 12:47. UK led for 24:15. Game was tied for 02:58.

Notables: Kentucky won its fifth straight against Alabama, outscoring Alabama 25-5 in the fourth quarter to pull away... Kentucky shot 64.7 percent from the floor in the game, which was its first game shooting 60.0 percent or better since Feb. 18, 2007 vs. Arkansas ... The shooting perfor-

mance was UK's second-best in school history behind a 74.1 percent game vs. Alabama in 1987 ... Kentucky led by as many as 26 points in the final stanza.

23

### KENTUCKY 65, AUBURN 48 - FINAL

Feb. 1, 2018 • Lexington, Ky. (Memorial Coliseum)



Official Basketball Box Score -- Game Totals -- Final Statistics **Auburn vs Kentucky** 



a	02/0		m at Mem				aton.	Kv.					2 5	Š
۸.,	burn 48 • 11-10, 2-7 SEC							,						
~u	Duin 40 • 11-10, 2-7 SEC	Total	3-Ptr		Rel	oun	ds							
::	Player	FG-FGA	FG-FGA	FT-FTA	Off	Def	Tot	PF	TP	Α	то	Blk	StI	М
04	Jackson, Abigayle f	1-3	0-1	0-0	1	3	4	2	2	1	0	1	1	2
15	Jones, Jazmine f	1-2	0-0	1-2	2	1	3	3	3	2	5	0	ol	2
20	Thompson, Unique f	6-9	0-0	0-0	Ιo	2	2	2	12	1	1	0	2	2
00	Alexander, Daisa q	4-11	2-7	0-1	Ιo	1	1	1	10	2	7	2	1	2
33	McKay, Janiah g	5-12	1-2	0-0	1	4	5	2	11	4	6	0	2	3
05	Jones, Emari	2-7	1-5	1-1	1	3	4	2	6	0	2	0	o	1
14	Lewis, Tiffany	1-4	1-4	0-0	0	0	0	2	3	1	2	0	0	1
23	Jones, Jessica	0-1	0-0	1-2	2	2	4	4	1	0	1	1	1	1
32	Toure, Sira	0-1	0-0	0-0	0	0	0	0	o	2	0	0	o	
	Team				2	2	4				1			
	Totals	20-50	5-19	3-6	9	18	27	18	48	13	25	4	7	20
1st	- FG %: 5-12 41.7% 2nd: 5-12 3FG %: 1-5 20.0% 2-6 FT %: 1-2 50.0% 1-1	41.7% 33.3% 100.0%	3rd: 6-15 1-4 0-0	40.0% 25.0% 0.0%	4th:	4-11 1-4 1-3	25	.4% .0% .3%	Game	5-1 3-1	9 2	0.0% 6.3% 0.0%		bou 1,
Ke	ntucky 65 • 12-11, 4-5 S	EC												
		Total	3-Ptr		Ret	ooun	ds .							
22	Player	FG-FGA	FG-FGA	FT-FTA	Off	Def	Tot	PF	TP	Α	TO	Blk	Stl	М
03	McKinney, KeKe f	3-9	0-2	3-4	4	3	7	1	9	4	2	1	2	3
22	Cann, Makenzie f	0-5	0-3	0-0	0	8	8	0	0	2	2	0	2	3
45	Rice, Alyssa c	4-7	0-0	3-4	5	4	9	2	11	0	3	0	2	2
04	Morris, Maci g	5-10	5-7	3-3	0	2	2	1	18	1	6	0	1	2
24	Murray, Taylor g	3-9	1-3	7-8	0	2	2	2	14	5	1	0	5	2
00	Halsel, LaShae	0-0	0-0	0-0	0	0	0	0	0	0	0	0	0	
02	Poffenberger, Paige	1-1	0-0	0-0	0	0	0	0	2	0	0	0	0	
12	Paschal, Amanda	2-4	0-2	1-1	1	2	3	0	5	2	2	0	1	2
14	Wyatt, Tatyana	0-0	0-0	0-0	0	1	1	0	0	0	0	0	0	
15	Hardin, Jessica	0-0	0-0	0-0	0	0	0	0	0	0	1	0	0	
20	Harrison, Dorie	2-4	0-0	2-2	1	1	2	4	6	0	1	1	2	1
23	Roach, Kameron	0-0	0-0	0-0	0	0	0	1	0	0	1	0	0	
32	Roper, Jaida	0-2	0-0	0-0	0	0	0	0	0	2	0	0	1	
	Team	20.54	6.47	40.33	2	0	2		-		1	_	10	20
1st	Totals - FG %: 3-12 25.0% 2nd: 5-17 3FG %: 2-7 28.6% 2-4 FT %: 3-3 100.0% 6-7	29.4% 50.0% 85.7%	3rd: 3-7 0-0 7-9	19-22 42.9% 0.0% 77.8%	13 4th:	9-15 2-6 3-3	60	.0%	Game	20- 6-1 19-	7 3	9.2% 15.3% 16.4%	De	ead box
Tech	cials: Tina Napier, Eric Koch, Jody hnical fouls: Auburn-None. Kentuc endance: 4151	Cantrell	7-9	77.070		3.3	200			197		w.+78		2
	ore by periods 1st	2nd 3rd		Total		Point		In Paint	Of T/0		2nd hance	Fa:		sen
Aut	ourn 12 htucky 11	13 13 18 13		48 65		AU		26	24		6	6		10

Notables: The Wildcats won their third consecutive SEC game by double figures ... Maci Morris became the 33rd member of Kentucky's 1,000 point club, opening the game with back-to-back 3s ... Kentucky used two 14-0 runs to help pull away from the Tigers ... In its last three games, Kentucky has outscored opponents by an average of 17.7 points ... The Cats were 19-of-22 from the free throw line, which was their second-most made free throws in a game this season.

Score tied - 1 time. Lead changed - 5 times.

Last FG - AU 4th-00:18, UK 4th-01:24. Largest lead - AU by 7 2nd-05:42, UK by 24 4th-01:24. AU led for 13:00. UK led for 26:06. Game was tied for 00:54.



# KENTUCKY 70, LSU 72 - FINAL

### Feb. 4, 2018 • Lexington, Ky. (Rupp Arena)



Official Basketball Box Score -- Game Totals -- Final Statistics
LSU vs Kentucky
02/04/18 12:02pm at Rupp Arena, Lexington, Ky.



LSU	72	٠	15-6,	7-3	SEC

			Total	3-Ptr											
22	Player		FG-FGA	FG-FGA	FT-FTA	Off	Def	Tot	PF	TP	Α	TO	Blk	Stl	Min
05	Mitchell, Ayana	f	5-9	0-0	3-4	5	7	12	1	13	3	2	0	2	37
24	Aifuwa, Faustine	c	4-6	0-0	2-2	3	3	6	2	10	2	3	3	0	24
00	Jackson, Chloe	g	8-17	0-4	1-2	4	2	6	4	17	2	4	1	3	40
11	Louis, Raigyne	g	6-17	2-5	6-7	1	2	3	2	20	7	2	0	3	39
13	Richard-Harris, J.	g	1-5	0-3	0-0	2	1	3	1	2	2	0	0	0	26
02	Norton, Shanice		0-1	0-0	2-2	0	0	0	0	2	0	0	0	1	11
03	Pointer, Khayla		2-4	0-2	0-0	0	0	0	1	4	0	1	0	1	10
04	Farley, Raven		0-1	0-0	0-0	2	0	2	1	0	1	0	0	0	5
30	Cherry, Jailin		2-3	0-1	0-0	0	0	0	0	4	0	0	0	0	8
	Team					1	2	3							
	Totals		28-63	2-15	14-17	18	17	35	12	72	17	12	4	10	200
1st	- FG %: 6-14 42.9% 3FG %: 0-4 0.0% FT %: 4-4 100.0%	2nd: 10-18 2-5 0-0	55.6% 40.0% 0.0%	3rd: 4-14 0-4 5-5	28.6% 0.0% 100.0%	4th:	8-1 0-2 5-8		7.1% 0.0% 2.5%	Game	28- 2- 14-	15 :	14.4% 13.3% 32.4%		Deadball ebounds 2,2

#### Kentucky 70 • 12-12, 4-6 SEC

			Total	3-Ptr		Reb	oun	ds .							
22	Player		FG-FGA	FG-FGA	FT-FTA	Off [	Def	Tot	PF	TP	Α	TO	Blk	Stl	Min
03	McKinney, KeKe	f	4-5	2-3	0-0	1	2	Ω	5	10	2	3	1	0	34
22	Cann, Makenzie	f	1-6	1-5	2-2	0	3	3	1	5	3	2	0	2	25
45	Rice, Alyssa	c	2-3	0-0	1-1	0	2	2	3	5	0	2	0	0	23
04	Morris, Maci	g	6-14	3-6	2-2	0	2	2	1	17	4	2	0	0	32
24	Murray, Taylor	g		0-2	2-2	1	0	1	2	16	6	4	0	1	40
12	Paschal, Amanda		4-6	1-2	1-3	2	2	4	1	10	4	1	0	1	26
14	Wyatt, Tatyana		1-1	0-0	0-0	1	2	3	2	2	1	0	0	0	8
20	Harrison, Dorie		2-4	0-0	1-1	0	1	1	2	5	0	1	1	0	12
	Team					0	4	4							
	Totals		27-52	7-18	9-11	5	18	23	17	70	20	15	2	4	200
1st	- FG %: 2-15 13.3%	2nd: 9-10	90.0%	3rd: 6-11		4th:			2.5%	Gam	e: 27		51.9%		Deadball
	3FG %: 0-4 0.0% FT %: 1-3 33.3%	1-1	100.0%	3-8	37.5% 100.0%		3-5		0.0%		7-		38.9% 81.8%	R	ebounds
		2-2		2-2			4-4		0.0%		9-				3

Score by periods	1st	2nd	3rd	4th	Total		In	Off	2nd	Fast	
LSU	16	22	13	21	72	Points	Paint	T/0	Chance	Break	В
Kentucky	5	21	17	27	70	LSU UK	36 28	13	15 4	12	

Last FG - LSU 4th-01:16, UK 4th-00:27. Largest lead - LSU by 15 3rd-01:18, UK None. LSU led for 38:35. UK led for 00:00. Game was tied for 01:03.

Notables: Kentucky overcame a 15-point deficit in the third quarter to come within one point with 18 seconds to go in the game ... A last-second jumper from Maci Morris to attempt overtime would not fall ... After shooting just 13.3 percent (2-15) in the first quarter, UK came back strong in the final three to end the game shooting 51.9 percent (27-52) ... The Wildcats outscored LSU 44-34 in the second half.



## Kentucky Women's Basketball Kentucky Combined Team Statistics (as of Feb 04, 2018) All games



RECORD:	OVERALL	HOME	AWAY	NEUTRAL
ALL GAMES	12-12	8-6	4-6	0-0
CONFERENCE	4-6	2-4	2-2	0-0
NON-CONFERENCE	8-6	6-2	2-4	0-0

					Total		3-Poir	nt	F-Thro	W		Rebou	ınds									
##	Player	gp-gs	min	avg	fg-fga	fg%	3fg-fga	3fg%	ft-fta	ft%	off	def	tot	avg	pf	dq	а	to	blk	stl	pts	avg
04	Morris, Maci	23-23	663	28.8	132-284	.465	52-112	.464	43-52	.827	13	73	86	3.7	50	1	41	46	13	24	359	15.6
24	Murray, Taylor	24-24	800	33.3	99-225	.440	16-47	.340	70-83	.843	32	72	104	4.3	46	0	100	42	2	56	284	11.8
45	Rice, Alyssa	24-24	544	22.7	72-147	.490	0-0	.000	32-54	.593	63	95	158	6.6	69	2	21	32	22	9	176	7.3
14	Wyatt, Tatyana	16-4	267	16.7	44-101	.436	9-26	.346	19-27	.704	25	36	61	3.8	35	1	6	19	7	6	116	7.3
22	Cann, Makenzie	24-24	660	27.5	56-158	.354	36-107	.336	17-19	.895	19	66	85	3.5	25	1	45	25	3	20	165	6.9
32	Roper, Jaida	22-2	466	21.2	46-119	.387	13-34	.382	33-50	.660	9	40	49	2.2	40	1	53	39	6	16	138	6.3
20	Harrison, Dorie	24-8	377	15.7	57-161	.354	0-0	.000	32-52	.615	37	58	95	4.0	50	1	14	37	17	11	146	6.1
03	McKinney, KeKe	24-11	455	19.0	42-112	.375	11-40	.275	12-17	.706	35	49	84	3.5	45	1	16	37	13	17	107	4.5
12	Paschal, Amanda	22-0	318	14.5	36-83	.434	4-18	.222	13-25	.520	20	22	42	1.9	14	0	27	13	0	7	89	4.0
23	Roach, Kameron	13-0	106	8.2	10-26	.385	0-4	.000	4-4	1.000	1	6	7	0.5	12	0	4	15	1	3	24	1.8
02	Poffenberger, Paige	13-0	70	5.4	3-11	.273	0-3	.000	7-9	.778	0	4	4	0.3	10	0	1	3	0	4	13	1.0
15	Hardin, Jessica	11-0	53	4.8	3-13	.231	3-11	.273	1-2	.500	0	4	4	0.4	4	0	3	3	0	2	10	0.9
00	Halsel, LaShae	9-0	21	2.3	3-3	1.000	0-0	.000	0-0	.000	0	3	3	0.3	0	0	2	2	0	0	6	0.7
	Team										60	33	93		1			7				
	Total	24	4800		603-1443	.418	144-402	.358	283-394	.718	314	561	875	36.5	401	8	333	320	84	175	1633	68.0
	Opponents	24	4800		536-1345	.399	140-437	.320	294-401	.733	277	551	828	34.5	411	-	334	376	100	133	1506	62.8

TEAM STATISTICS	UK	OPP
SCORING	1633	1506
Points per game	68.0	62.8
Scoring margin	+5.3	-
FIELD ĞOALS-ATT	603-1443	536-1345
Field goal pct	.418	.399
3 POINT FG-ATT	144-402	140-437
3-point FG pct	.358	.320
3-pt FG made per game	6.0	5.8
FREE THROWS-ATT	283-394	294-401
Free throw pct	.718	.733
F-Throws made per game	11.8	12.3
REBOUNDS	875	828
Rebounds per game	36.5	34.5
Rebounding margin	+2.0	-
ASSISTS	333	334
Assists per game	13.9	13.9
TURNOVERS	320	376
Turnovers per game	13.3	15.7
Turnover margin	+2.3	-
Assist/turnover ratio	1.0	0.9
STEALS	175	133
Steals per game	7.3	5.5
BLOCKS	84	100
Blocks per game	3.5	4.2
ATTENDANČE	71664	27264
Home games-Avg/Game	14-5119	10-2726
Neutral site-Avg/Game	-	0-0

Score by Periods	1st	2nd	3rd	4th	Totals
Kentucky	399	386	410	438	1633
Opponents	368	352	417	369	1506

Date	Opponent		Score	Att.
11/10/17	SACRAMENTO STATE	W	101-70	4313
11/12/17	GARDNER-WEBB	W	72-34	4256
11/16/17	at Montana	W	71-54	2808
11/19/17	at Washington State	W	73-68	991
11/22/17	MOREHEAD STATE	W	86-53	4710
11/26/17	MARSHALL	W	69-39	4276
11/30/17	at Baylor	L	63-90	5356
12/03/17	TENNESSEE TECH	W	82-54	4561
12/05/17	EVANSVILLE	W	100-62	4071
12/08/17	at FGCU	L	64-70	4333
12/10/17	at Miami	L	54-65	868
12/17/17	LOUISVILLE	L	63-87	5871
12/21/17	CALIFORNIA	L	52-62	4753
12/28/17	at Middle Tennessee	L	57-62	4209
12/31/17	TENNESSEE	L	49-63	8921
01/04/18	at Texas A&M	L	70-74	3662
01/07/18	GEORGIA	L	42-56	5782
01/11/18	at Florida	W	56-53	1509
01/15/18	at Vanderbilt	L	55-70	2215
01/21/18	SOUTH CAROLINA	L	64-81	6521
01/25/18	ALABAMA	W	79-54	4957
01/29/18	at ARKANSAS	W	76-65	1313
02/01/18	AUBURN	W	65-48	4151
02/04/18	LSU	L	70-72	4521

<sup>\* -</sup> SEC game



## Kentucky Women's Basketball Kentucky Combined Team Statistics (as of Feb 04, 2018) SEC games only



RECORD:	OVERALL	HOME	AWAY	NEUTRAL
ALL GAMES	4-6	2-4	2-2	0-0
CONFERENCE	4-6	2-4	2-2	0-0
NON-CONFERENCE	0-0	0-0	0-0	0-0

					Total		3-Poir	nt	F-Thro	W		Rebou	ınds									
##	Player	gp-gs	min	avg	fg-fga	fg%	3fg-fga	3fg%	ft-fta	ft%	off	def	tot	avg	pf	dq	а	to	blk	stl	pts	avg
04	Morris, Maci	9-9	251	27.9	49-108	.454	18-43	.419	19-22	.864	2	17	19	2.1	16	0	16	20	2	10	135	15.0
24	Murray, Taylor	10-10	361	36.1	49-107	.458	7-19	.368	27-33	.818	9	20	29	2.9	17	0	48	21	1	29	132	13.2
20	Harrison, Dorie	10-2	200	20.0	32-79	.405	0-0	.000	20-25	.800	14	28	42	4.2	23	0	4	19	8	9	84	8.4
03	McKinney, KeKe	10-6	254	25.4	26-61	.426	5-20	.250	6-7	.857	20	28	48	4.8	22	1	11	21	7	10	63	6.3
22	Cann, Makenzie	10-10	271	27.1	17-65	.262	14-47	.298	8-9	.889	2	25	27	2.7	5	0	15	10	0	11	56	5.6
45	Rice, Alyssa	10-10	206	20.6	21-41	.512	0-0	.000	8-15	.533	22	28	50	5.0	30	0	6	13	4	3	50	5.0
12	Paschal, Amanda	9-0	149	16.6	18-38	.474	3-10	.300	3-8	.375	8	6	14	1.6	5	0	11	8	0	6	42	4.7
32	Roper, Jaida	9-1	156	17.3	9-35	.257	3-9	.333	10-12	.833	1	17	18	2.0	15	1	15	12	0	6	31	3.4
14	Wyatt, Tatyana	7-2	100	14.3	9-31	.290	0-4	.000	4-6	.667	2	20	22	3.1	11	1	1	4	1	2	22	3.1
02	Poffenberger, Paige	7-0	37	5.3	1-3	.333	0-1	.000	7-8	.875	0	3	3	0.4	6	0	0	3	0	3	9	1.3
23	Roach, Kameron	3-0	8	2.7	1-2	.500	0-1	.000	0-0	.000	0	0	0	0.0	1	0	0	3	0	0	2	0.7
15	Hardin, Jessica	2-0	2	1.0	0-0	.000	0-0	.000	0-0	.000	0	0	0	0.0	0	0	0	1	0	0	0	0.0
00	Halsel, LaShae	3-0	5	1.7	0-0	.000	0-0	.000	0-0	.000	0	0	0	0.0	0	0	0	0	0	0	0	0.0
	Team										24	11	35		1			5				
	Total	10	2000		232-570	.407	50-154	.325	112-145	.772	104	203	307	30.7	152	3	127	140	23	89	626	62.6
	Opponents	10	2000		227-549	.413	61-191	.319	121-153	.791	128	237	365	36.5	163	-	155	171	47	56	636	63.6

TEAM STATISTICS	UK	OPP
SCORING	626	636
Points per game	62.6	63.6
Scoring margin	-1.0	-
FIELD GOALS-ATT	232-570	227-549
Field goal pct	.407	.413
3 POINT FG-ATT	50-154	61-191
3-point FG pct	.325	.319
3-pt FG made per game	5.0	6.1
FREE THROWS-ATT	112-145	121-153
Free throw pct	.772	.791
F-Throws made per game	11.2	12.1
REBOUNDS	307	365
Rebounds per game	30.7	36.5
Rebounding margin	-5.8	-
ASSISTS	127	155
Assists per game	12.7	15.5
TURNOVERS	140	171
Turnovers per game	14.0	17.1
Turnover margin	+3.1	-
Assist/turnover ratio	0.9	0.9
STEALS	89	56
Steals per game	8.9	5.6
BLOCKS	23	47
Blocks per game	2.3	4.7
ATTENDANCE	34853	8699
Home games-Avg/Game	6-5809	4-2175
Neutral site-Avg/Game	-	0-0

Score by Periods	1st	2nd	3rd	4th	Totals
Kentucky	121	151	168	186	626
Opponents	154	146	175	161	636

	Date	Opponent		Score	Att.
*	12/31/17	TENNESSEE	L	49-63	8921
*	01/04/18	at Texas A&M	L	70-74	3662
*	01/07/18	GEORGIA	L	42-56	5782
*	01/11/18	at Florida	W	56-53	1509
*	01/15/18	at Vanderbilt	L	55-70	2215
*	01/21/18	SOUTH CAROLINA	L	64-81	6521
*	01/25/18	ALABAMA	W	79-54	4957
*	01/29/18	at ARKANSAS	W	76-65	1313
*	02/01/18	AUBURN	W	65-48	4151
*	02/04/18	LSU	L	70-72	4521

<sup>\* -</sup> SEC game



## Kentucky Women's Basketball Kentucky Combined Team Statistics (as of Feb 04, 2018) Home games



RECORD:	OVERALL	HOME	AWAY	NEUTRAL
ALL GAMES	8-6	8-6	0-0	0-0
CONFERENCE	2-4	2-4	0-0	0-0
NON-CONFERENCE	6-2	6-2	0-0	0-0

					Total		3-Poir	nt	F-Thro	W		Rebou	nds									
##	Player	gp-gs	min	avg	fg-fga	fg%	3fg-fga	3fg%	ft-fta	ft%	off	def	tot	avg	pf	dq	a	to	blk	stl	pts	avg
04	Morris, Maci	14-14	376	26.9	84-171	.491	35-70	.500	23-26	.885	7	41	48	3.4	29	0	26	25	11	18	226	16.1
24	Murray, Taylor	14-14	448	32.0	55-132	.417	8-29	.276	32-39	.821	14	35	49	3.5	20	0	61	20	1	31	150	10.7
14	Wyatt, Tatyana	9-0	129	14.3	28-49	.571	5-11	.455	12-18	.667	16	18	34	3.8	14	0	4	7	5	4	73	8.1
45	Rice, Alyssa	14-14	300	21.4	41-78	.526	0-0	.000	20-34	.588	34	54	88	6.3	34	0	17	21	13	6	102	7.3
22	Cann, Makenzie	14-14	384	27.4	34-90	.378	22-63	.349	10-10	1.000	12	44	56	4.0	14	0	26	16	2	9	100	7.1
20	Harrison, Dorie	14-5	232	16.6	35-103	.340	0-0	.000	21-36	.583	23	35	58	4.1	29	1	10	22	12	6	91	6.5
32	Roper, Jaida	13-1	284	21.8	27-69	.391	5-18	.278	20-30	.667	4	22	26	2.0	29	1	38	21	5	9	79	6.1
03	McKinney, KeKe	14-8	303	21.6	33-83	.398	8-27	.296	8-13	.615	27	27	54	3.9	25	1	12	26	12	10	82	5.9
12	Paschal, Amanda	12-0	162	13.5	18-35	.514	2-8	.250	11-19	.579	12	13	25	2.1	4	0	16	6	0	2	49	4.1
23	Roach, Kameron	9-0	82	9.1	7-21	.333	0-3	.000	4-4	1.000	1	6	7	8.0	10	0	4	9	1	3	18	2.0
15	Hardin, Jessica	8-0	39	4.9	3-9	.333	3-8	.375	1-2	.500	0	3	3	0.4	3	0	3	3	0	1	10	1.3
02	Poffenberger, Paige	7-0	41	5.9	2-7	.286	0-2	.000	4-4	1.000	0	3	3	0.4	5	0	0	1	0	2	8	1.1
00	Halsel, LaShae	8-0	20	2.5	3-3	1.000	0-0	.000	0-0	.000	0	3	3	0.4	0	0	2	2	0	0	6	8.0
	Team										33	25	58		1			4				
	Total	14	2800		370-850	.435	88-239	.368	166-235	.706	183	329	512	36.6	217	3	219	183	62	101	994	71.0
	Opponents	14	2800		303-778	.389	70-232	.302	159-215	.740	153	307	460	32.9	244	-	191	236	67	73	835	59.6

TEAM STATISTICS	UK	OPP
SCORING	994	835
Points per game	71.0	59.6
Scoring margin	+11.4	-
FIELD ĞOALS-ATT	370-850	303-778
Field goal pct	.435	.389
3 POINT FG-ATT	88-239	70-232
3-point FG pct	.368	.302
3-pt FG made per game	6.3	5.0
FREE THROWS-ATT	166-235	159-215
Free throw pct	.706	.740
F-Throws made per game	11.9	11.4
REBOUNDS	512	460
Rebounds per game	36.6	32.9
Rebounding margin	+3.7	-
ASSISTS	219	191
Assists per game	15.6	13.6
TURNOVERS	183	236
Turnovers per game	13.1	16.9
Turnover margin	+3.8	-
Assist/turnover ratio	1.2	0.8
STEALS	101	73
Steals per game	7.2	5.2
BLOCKS	62	67
Blocks per game	4.4	4.8
ATTENDANCE	71664	0
Home games-Avg/Game	14-5119	0-0
Neutral site-Avg/Game	-	0-0

Score by Periods	1st	2nd	3rd	4th	Totals
Kentucky	245	238	240	271	994
Opponents	222	196	222	195	835

Date	Opponent		Score	Att.
11/10/17	SACRAMENTO STATE	W	101-70	4313
11/12/17	GARDNER-WEBB	W	72-34	4256
11/22/17	MOREHEAD STATE	W	86-53	4710
11/26/17	MARSHALL	W	69-39	4276
12/03/17	TENNESSEE TECH	W	82-54	4561
12/05/17	EVANSVILLE	W	100-62	4071
12/17/17	LOUISVILLE	L	63-87	5871
12/21/17	CALIFORNIA	L	52-62	4753
12/31/17	TENNESSEE	L	49-63	8921
01/07/18	GEORGIA	L	42-56	5782
01/21/18	SOUTH CAROLINA	L	64-81	6521
01/25/18	ALABAMA	W	79-54	4957
02/01/18	AUBURN	W	65-48	4151
02/04/18	LSU	L	70-72	4521

<sup>\* -</sup> SEC game



## Kentucky Women's Basketball Kentucky Combined Team Statistics (as of Jan 29, 2018) Away games



RECORD:	OVERALL	HOME	AWAY	NEUTRAL
ALL GAMES	4-6	0-0	4-6	0-0
CONFERENCE	2-2	0-0	2-2	0-0
NON-CONFERENCE	2-4	0-0	2-4	0-0

					Total		3-Poir	nt	F-Thro	W		Rebou	ınds									
##	Player	gp-gs	min	avg	fg-fga	fg%	3fg-fga	3fg%	ft-fta	ft%	off	def	tot	avg	pf	dq	а	to	blk	stl	pts	avg
04	Morris, Maci	9-9	287	31.9	48-113	.425	17-42	.405	20-26	.769	6	32	38	4.2	21	1	15	21	2	6	133	14.8
24	Murray, Taylor	10-10	352	35.2	44-93	.473	8-18	.444	38-44	.864	18	37	55	5.5	26	0	39	22	1	25	134	13.4
45	Rice, Alyssa	10-10	244	24.4	31-69	.449	0-0	.000	12-20	.600	29	41	70	7.0	35	2	4	11	9	3	74	7.4
32	Roper, Jaida	9-1	182	20.2	19-50	.380	8-16	.500	13-20	.650	5	18	23	2.6	11	0	15	18	1	7	59	6.6
22	Cann, Makenzie	10-10	276	27.6	22-68	.324	14-44	.318	7-9	.778	7	22	29	2.9	11	1	19	9	1	11	65	6.5
14	Wyatt, Tatyana	7-4	138	19.7	16-52	.308	4-15	.267	7-9	.778	9	18	27	3.9	21	1	2	12	2	2	43	6.1
20	Harrison, Dorie	10-3	145	14.5	22-58	.379	0-0	.000	11-16	.688	14	23	37	3.7	21	0	4	15	5	5	55	5.5
12	Paschal, Amanda	10-0	156	15.6	18-48	.375	2-10	.200	2-6	.333	8	9	17	1.7	10	0	11	7	0	5	40	4.0
03	McKinney, KeKe	10-3	152	15.2	9-29	.310	3-13	.231	4-4	1.000	8	22	30	3.0	20	0	4	11	1	7	25	2.5
23	Roach, Kameron	4-0	24	6.0	3-5	.600	0-1	.000	0-0	.000	0	0	0	0.0	2	0	0	6	0	0	6	1.5
02	Poffenberger, Paige	6-0	29	4.8	1-4	.250	0-1	.000	3-5	.600	0	1	1	0.2	5	0	1	2	0	2	5	8.0
00	Halsel, LaShae	1-0	1	1.0	0-0	.000	0-0	.000	0-0	.000	0	0	0	0.0	0	0	0	0	0	0	0	0.0
15	Hardin, Jessica	3-0	14	4.7	0-4	.000	0-3	.000	0-0	.000	0	1	1	0.3	1	0	0	0	0	1	0	0.0
	Team										27	8	35					3				
	Total	10	2000		233-593	.393	56-163	.344	117-159	.736	131	232	363	36.3	184	5	114	137	22	74	639	63.9
	Opponents	10	2000		233-567	.411	70-205	.341	135-186	.726	124	244	368	36.8	167	-	143	140	33	60	671	67.1

TEAM STATISTICS	UK	OPP
SCORING	639	671
Points per game	63.9	67.1
Scoring margin	-3.2	-
FIELD GOALS-ATT	233-593	233-567
Field goal pct	.393	.411
3 POINT FG-ATT	56-163	70-205
3-point FG pct	.344	.341
3-pt FG made per game	5.6	7.0
FREE THROWS-ATT	117-159	135-186
Free throw pct	.736	.726
F-Throws made per game	11.7	13.5
REBOUNDS	363	368
Rebounds per game	36.3	36.8
Rebounding margin	-0.5	-
ASSISTS	114	143
Assists per game	11.4	14.3
TURNOVERS	137	140
Turnovers per game	13.7	14.0
Turnover margin	+0.3	-
Assist/turnover ratio	0.8	1.0
STEALS	74	60
Steals per game	7.4	6.0
BLOCKS	22	33
Blocks per game	2.2	3.3
ATTENDANCE	0	27264
Home games-Avg/Game	0-0	10-2726
Neutral site-Avg/Game	-	0-0

Score by Periods	1st	2nd	3rd	4th	Totals
Kentucky	154	148	170	167	639
Opponents	146	156	195	174	671

	Date	Opponent		Score	Att.
	11/16/17	at Montana	W	71-54	2808
	11/19/17	at Washington State	W	73-68	991
	11/30/17	at Baylor	L	63-90	5356
	12/08/17	at FGCU	L	64-70	4333
	12/10/17	at Miami	L	54-65	868
	12/28/17	at Middle Tennessee	L	57-62	4209
k	01/04/18	at Texas A&M	L	70-74	3662
ŧ	01/11/18	at Florida	W	56-53	1509
k	01/15/18	at Vanderbilt	L	55-70	2215
ŧ	01/29/18	at ARKANSAS	W	76-65	1313

<sup>\* -</sup> SEC game



## Kentucky Women's Basketball Kentucky Combined Team Statistics (as of Feb 04, 2018) Last 5 Games



RECORD:	OVERALL	HOME	AWAY	NEUTRAL
ALL GAMES	3-2	2-2	1-0	0-0
CONFERENCE	3-2	2-2	1-0	0-0
NON-CONFERENCE	0-0	0-0	0-0	0-0

					Total		3-Poir	nt	F-Thro	OW	F	Rebou	nds									
##	Player	gp-gs	min	avg	fg-fga	fg%	3fg-fga	3fg%	ft-fta	ft%	off	def	tot	avg	pf	dq	а	to	blk	stl	pts	avg
04	Morris, Maci	5-5	143	28.6	28-62	.452	13-25	.520	12-12	1.000	1	7	8	1.6	9	0	10	13	1	4	81	16.2
24	Murray, Taylor	5-5	182	36.4	28-53	.528	5-12	.417	18-21	.857	1	8	9	1.8	6	0	30	12	0	12	79	15.8
20	Harrison, Dorie	5-0	105	21.0	18-42	.429	0-0	.000	17-20	.850	6	13	19	3.8	15	0	0	9	5	6	53	10.6
03	McKinney, KeKe	5-5	163	32.6	21-38	.553	3-9	.333	4-5	.800	15	19	34	6.8	14	1	10	12	5	5	49	9.8
12	Paschal, Amanda	5-0	90	18.0	12-21	.571	1-5	.200	2-4	.500	6	6	12	2.4	3	0	8	4	0	4	27	5.4
22	Cann, Makenzie	5-5	154	30.8	9-31	.290	6-22	.273	2-3	.667	2	18	20	4.0	2	0	8	5	0	9	26	5.2
45	Rice, Alyssa	5-5	94	18.8	10-17	.588	0-0	.000	6-11	.545	10	12	22	4.4	15	0	4	10	2	3	26	5.2
32	Roper, Jaida	4-0	45	11.3	3-8	.375	0-1	.000	3-4	.750	0	2	2	0.5	3	0	9	5	0	3	9	2.3
14	Wyatt, Tatyana	2-0	9	4.5	1-1	1.000	0-0	.000	0-0	.000	1	3	4	2.0	2	0	1	0	0	0	2	1.0
02	Poffenberger, Paige	3-0	4	1.3	1-1	1.000	0-0	.000	0-0	.000	0	0	0	0.0	0	0	0	0	0	0	2	0.7
15	Hardin, Jessica	2-0	2	1.0	0-0	.000	0-0	.000	0-0	.000	0	0	0	0.0	0	0	0	1	0	0	0	0.0
23	Roach, Kameron	2-0	4	2.0	0-1	.000	0-1	.000	0-0	.000	0	0	0	0.0	1	0	0	1	0	0	0	0.0
00	Halsel, LaShae	3-0	5	1.7	0-0	.000	0-0	.000	0-0	.000	0	0	0	0.0	0	0	0	0	0	0	0	0.0
_	Team										8	7	15		1			3				
	Total	5	1000		131-275	.476	28-75	.373	64-80	.800	50	95	145	29.0	71	1	80	75	13	46	354	70.8
	Opponents	5	1000		121-273	.443	27-92	.293	51-70	.729	61	94	155	31.0	79	-	81	88	21	28	320	64.0

TEAM STATISTICS	UK	OPP
SCORING	354	320
Points per game	70.8	64.0
Scoring margin	+6.8	-
FIELD GOALS-ATT	131-275	121-273
Field goal pct	.476	.443
3 POINT FG-ATT	28-75	27-92
3-point FG pct	.373	.293
3-pt FG made per game	5.6	5.4
FREE THROWS-ATT	64-80	51-70
Free throw pct	.800	.729
F-Throws made per game	12.8	10.2
REBOUNDS	145	155
Rebounds per game	29.0	31.0
Rebounding margin	-2.0	-
ASSISTS	80	81
Assists per game	16.0	16.2
TURNOVERS	75	88
Turnovers per game	15.0	17.6
Turnover margin	+2.6	-
Assist/turnover ratio	1.1	0.9
STEALS	46	28
Steals per game	9.2	5.6
BLOCKS	13	21
Blocks per game	2.6	4.2
ATTENDANCE	20150	1313
Home games-Avg/Game	4-5038	1-1313
Neutral site-Avg/Game	-	0-0

Score by Periods	1st	2nd	3rd	4th	Totals
Kentucky	65	87	99	103	354
Opponents	72	80	86	82	320

_	Date	Opponent		Score	Att.
*	01/21/18	SOUTH CAROLINA	L	64-81	6521
*	01/25/18	ALABAMA	W	79-54	4957
*	01/29/18	at ARKANSAS	W	76-65	1313
*	02/01/18	AUBURN	W	65-48	4151
*	02/04/18	LSU	L	70-72	4521

<sup>\* -</sup> SEC game



## Kentucky Women's Basketball Kentucky Game-by-Game Highs (as of Feb 04, 2018) All games



Opponent	Date	Score	Points	Rebounds	Assists	Steals	Blocked shots
SACRAMENTO STATE	11/10/17	101-70	22-Murray, Taylor	9-Harrison, Dorie	3-Murray, Taylor Roper, Jaida Harrison, Dorie Roach, Kameron	2-McKinney, KeKe	1-Murray, Taylor Rice, Alyssa Roper, Jaida Harrison, Dorie Roach, Kameron
GARDNER-WEBB	11/12/17	72-34	11-Rice, Alyssa	10-Morris, Maci	4-Morris, Maci	1-Cann, Makenzie Murray, Taylor Morris, Maci	3-Morris, Maci
at Montana	11/16/17	71-54	18-Murray, Taylor	12-Murray, Taylor	3-Murray, Taylor Roper, Jaida	3-Murray, Taylor	1-Morris, Maci Rice, Alyssa
at Washington State	11/19/17	73-68	20-Morris, Maci	10-Cann, Makenzie	8-Murray, Taylor	4-Murray, Taylor	1-Rice, Alyssa Roper, Jaida
MOREHEAD STATE MARSHALL	11/22/17 11/26/17		19-Morris, Maci 19-Rice, Alyssa	10-Cann, Makenzie 10-Rice, Alyssa	6-Murray, Taylor 5-Roper, Jaida	3-Morris, Maci 2-Morris, Maci	3-McKinney, KeKe 2-Rice, Alyssa Roper, Jaida
at Baylor	11/30/17	63-90	22-Morris, Maci	7-Harrison, Dorie	5-Murray, Taylor	1-Roper, Jaida Murray, Taylor	1-Harrison, Dorie Rice, Alyssa Cann, Makenzie
TENNESSEE TECH	12/03/17	82-54	16-Morris, Maci	7-Harrison, Dorie	6-Roper, Jaida	3-Murray, Taylor	3-Wyatt, Tatyana Morris, Maci
EVANSVILLE	12/05/17	100-62	20-Wyatt, Tatyana Morris, Maci	10-Wyatt, Tatyana	6-Roper, Jaida Cann, Makenzie	1-Wyatt, Tatyana Murray, Taylor Roach, Kameron Rice, Alyssa Roper, Jaida	5-Harrison, Dorie
at FGCU	12/08/17	64-70	19-Murray, Taylor	10-Cann, Makenzie	2-Roper, Jaida Morris, Maci Cann, Makenzie	2-Cann, Makenzie Roper, Jaida Murray, Taylor	1-Wyatt, Tatyana Rice, Alyssa
at Miami	12/10/17	54-65	18-Morris, Maci	12-Rice, Alyssa	2-Cann, Makenzie Murray, Taylor	2-Morris, Maci	1-Morris, Maci Rice, Alyssa
LOUISVILLE	12/17/17	63-87	16-Morris, Maci	7-Murray, Taylor	7-Murray, Taylor	5-Murray, Taylor	1-Rice, Alyssa Morris, Maci
CALIFORNIA	12/21/17	52-62	21-Morris, Maci	10-Rice, Alyssa	3-Murray, Taylor	2-Rice, Alyssa Murray, Taylor Roper, Jaida	1-Rice, Alyssa
at Middle Tennessee	12/28/17	57-62	13-Morris, Maci	8-Rice, Alyssa	3-Cann, Makenzie Morris, Maci	2-Murray, Taylor Morris, Maci	4-Rice, Alyssa
TENNESSEE	12/31/17	49-63	18-Morris, Maci	8-Rice, Alyssa	3-Murray, Taylor	4-Murray, Taylor	1-McKinney, KeKe Harrison, Dorie
at Texas A&M	01/04/18	70-74		8-Rice, Alyssa	6-Murray, Taylor	2-McKinney, KeKe	None
GEORGIA	01/07/18		10-Cann, Makenzie	9-Harrison, Dorie	4-Murray, Taylor	2-Murray, Taylor Morris, Maci	2-Rice, Alyssa
at Florida	01/11/18	56-53	19-Murray, Taylor	6-Wyatt, Tatyana Morris, Maci Roper, Jaida Murray, Taylor	2-Murray, Taylor Harrison, Dorie Morris, Maci	3-Murray, Taylor	1-Murray, Taylor
at Vanderbilt	01/15/18	55-70	23-Murray, Taylor	6-McKinney, KeKe Rice, Alyssa	3-Murray, Taylor	7-Murray, Taylor	2-Harrison, Dorie
SOUTH CAROLINA	01/21/18	64-81	19-Morris, Maci	7-Harrison, Dorie McKinney, KeKe	4-Morris, Maci	2-Morris, Maci	2-McKinney, KeKe
ALABAMA	01/25/18	79-54	20-Murray, Taylor	5-Cann, Makenzie Harrison, Dorie McKinney, KeKe	10-Murray, Taylor	3-Murray, Taylor	2-Rice, Alyssa



## Kentucky Women's Basketball Kentucky Game-by-Game Highs (as of Feb 04, 2018) All games



Opponent	Date	Score	Points	Rebounds	Assists	Steals	Blocked shots
at ARKANSAS	01/29/18	76-65	16-Harrison, Dorie	12-McKinney, KeKe	7-Murray, Taylor	2-Murray, Taylor McKinney, KeKe Paschal, Amanda Cann, Makenzie Harrison, Dorie	1-McKinney, KeKe Harrison, Dorie
AUBURN	02/01/18	65-48	18-Morris, Maci	9-Rice, Alyssa	5-Murray, Taylor	5-Murray, Taylor	1-Harrison, Dorie McKinney, KeKe
LSU	02/04/18	70-72	17-Morris, Maci	4-Paschal, Amanda	6-Murray, Taylor	2-Cann, Makenzie	1-Harrison, Dorie McKinney, KeKe



## Kentucky Women's Basketball Kentucky Team Game-by-Game (as of Feb 04, 2018) All games



### TEAM STATISTICS

				Total		3-Point	ers	Free thro	ows		Rebou	nds								
Opponent	Date	Score		fg-fga	pct	3fg-fga	pct	ft-fta	pct	off	def	tot	avg	pf	a	t/o	blk	stl	pts	avg
SACRAMENTO STATE	11/10/17	101-70	W	35-70	.500	9-20	.450	22-28	.786	14	28	42	42.0	16	18	11	5	6	101	101.0
GARDNER-WEBB	11/12/17	72-34	W	31-73	.425	4-18	.222	6-8	.750	17	36	53	47.5	14	14	7	6	3	72	86.5
at Montana	11/16/17	71-54	W	25-58	.431	8-26	.308	13-15	.867	12	29	41	45.3	23	14	11	2	7	71	81.3
at Washington State	11/19/17	73-68	W	27-65	.415	7-22	.318	12-15	.800	21	27	48	46.0	12	17	17	2	8	73	79.2
MOREHEAD STATE	11/22/17	86-53	W	31-55	.564	10-17	.588	14-22	.636	10	30	40	44.8	22	25	14	6	8	86	80.6
MARSHALL	11/26/17	69-39	W	26-63	.413	7-15	.467	10-16	.625	20	27	47	45.2	9	17	11	5	6	69	78.7
at Baylor	11/30/17	63-90	L	19-59	.322	11-19	.579	14-26	.538	17	19	36	43.9	15	11	15	3	2	63	76.4
TENNESSEE TECH	12/03/17	82-54	W	32-66	.485	6-17	.353	12-18	.667	18	28	46	44.1	20	22	14	9	7	82	77.1
EVANSVILLE	12/05/17	100-62	W	40-70	.571	8-17	.471	12-24	.500	17	21	38	43.4	15	23	6	10	5	100	79.7
at FGCU	12/08/17	64-70	L	26-66	.394	2-9	.222	10-14	.714	16	26	42	43.3	22	8	16	2	8	64	78.1
at Miami	12/10/17	54-65	L	20-63	.317	5-19	.263	9-12	.750	13	28	41	43.1	25	6	15	2	5	54	75.9
LOUISVILLE	12/17/17	63-87	L	22-49	.449	6-12	.500	13-20	.650	5	20	25	41.6	17	12	16	2	5	63	74.8
CALIFORNIA	12/21/17	52-62	L	18-68	.265	7-20	.350	9-12	.750	25	18	43	41.7	15	7	12	1	9	52	73.1
at Middle Tennessee	12/28/17	57-62	L	19-48	.396	4-17	.235	15-19	.789	5	21	26	40.6	24	12	15	6	7	57	71.9
TENNESSEE	12/31/17	49-63	L	20-66	.303	5-25	.200	4-6	.667	9	22	31	39.9	13	9	12	2	10	49	70.4
at Texas A&M	01/04/18	70-74	L	27-61	.443	7-18	.389	9-10	.900	11	16	27	39.1	19	15	9	0	3	70	70.4
GEORGIA	01/07/18	42-56	L	11-54	.204	3-14	.214	17-23	.739	11	26	37	39.0	22	6	18	5	8	42	68.7
at Florida	01/11/18	56-53	W	23-55	.418	6-12	.500	4-7	.571	10	26	36	38.8	8	10	12	1	6	56	68.0
at Vanderbilt	01/15/18	55-70	L	20-59	.339	1-10	.100	14-19	.737	13	18	31	38.4	19	7	14	2	16	55	67.3
SOUTH CAROLINA	01/21/18	64-81	L	24-62	.387	5-17	.294	11-15	.733	15	12	27	37.8	15	11	16	3	6	64	67.2
ALABAMA	01/25/18	79-54	W	33-51	.647	5-12	.417	8-10	.800	4	20	24	37.2	11	19	11	4	8	79	67.7
at ARKANSAS	01/29/18	76-65	W	27-59	.458	5-11	.455	17-22	.773	13	22	35	37.1	17	14	13	2	12	76	68.1
AUBURN	02/01/18	65-48	W	20-51	.392	6-17	.353	19-22	.864	13	23	36	37.0	11	16	20	2	16	65	68.0
LSU	02/04/18	70-72	L	27-52	.519	7-18	.389	9-11	.818	5	18	23	36.5	17	20	15	2	4	70	68.0
Kentucky		1633		603-1443	.418	144-402	.358	283-394	.718	314	561	875	36.5	401	333	320	84	175	1633	68.0
Opponents		1506		536-1345	.399	140-437	.320	294-401	.733	277	551	828	34.5	411	334	376	100	133	1506	62.8

Games played: 24 Points/game: 68.0 FG Pct: 41.8 3FG Pct: 35.8 FT Pct: 71.8 Rebounds/game: 36.5 Assists/game: 13.9 Turnovers/game: 13.3 Assist/turnover ratio: 1.0 Steals/game: 7.3

Blocks/game: 3.5



## Kentucky Women's Basketball Kentucky Opponent Game-by-Game (as of Feb 04, 2018) All games



### OPPONENT STATISTICS

				Total		3-Point	ers	Free th	rows		Rebou	nds								
Opponent	Date	Score		fg-fga	pct	3fg-fga	pct	ft-fta	pct	off	def	tot	avg	pf	а	t/o	blk	stl	pts	avg
SACRAMENTO STATE	11/10/17	101-70	W	26-72	.361	5-25	.200	13-18	.722	17	25	42	42.0	25	15	16	4	8	70	70.0
GARDNER-WEBB	11/12/17	72-34	W	14-55	.255	3-15	.200	3-8	.375	5	23	28	35.0	13	7	16	5	2	34	52.0
at Montana	11/16/17	71-54	W	16-56	.286	4-19	.211	18-25	.720	14	22	36	35.3	13	12	10	3	4	54	52.7
at Washington State	11/19/17	73-68	W	29-70	.414	5-19	.263	5-5	1.000	13	19	32	34.5	17	12	12	3	8	68	56.5
MOREHEAD STATE	11/22/17	86-53	W	18-66	.273	3-17	.176	14-21	.667	19	18	37	35.0	17	7	15	6	5	53	55.8
MARSHALL	11/26/17	69-39	W	14-47	.298	3-10	.300	8-9	.889	5	17	22	32.8	15	6	16	1	4	39	53.0
at Baylor	11/30/17	63-90	L	35-65	.538	9-17	.529	11-16	.688	13	29	42	34.1	20	21	13	8	6	90	58.3
TENNESSEE TECH	12/03/17	82-54	W	17-51	.333	3-13	.231	17-20	.850	6	17	23	32.8	19	12	16	3	2	54	57.8
EVANSVILLE	12/05/17	100-62	W	22-47	.468	8-19	.421	10-11	.909	4	19	23	31.7	22	14	20	1	3	62	58.2
at FGCU	12/08/17	64-70	L	23-50	.460	9-23	.391	15-27	.556	8	26	34	31.9	15	12	16	2	7	70	59.4
at Miami	12/10/17	54-65	L	24-60	.400	2-15	.133	15-28	.536	14	29	43	32.9	17	15	12	6	9	65	59.9
LOUISVILLE	12/17/17	63-87	L	33-68	.485	10-23	.435	11-16	.688	15	21	36	33.2	24	22	11	3	4	87	62.2
CALIFORNIA	12/21/17	52-62	L	21-44	.477	8-14	.571	12-18	.667	8	23	31	33.0	12	15	17	6	6	62	62.2
at Middle Tennessee	12/28/17	57-62	L	17-45	.378	7-17	.412	21-26	.808	8	26	34	33.1	19	9	15	2	9	62	62.1
TENNESSEE	12/31/17	49-63	L	23-57	.404	5-17	.294	12-15	.800	14	36	50	34.2	15	18	21	7	5	63	62.2
at Texas A&M	01/04/18	70-74	L	24-51	.471	8-15	.533	18-22	.818	12	22	34	34.2	16	15	12	2	4	74	62.9
GEORGIA	01/07/18	42-56	L	15-54	.278	4-15	.267	22-26	.846	13	33	46	34.9	22	9	18	13	9	56	62.5
at Florida	01/11/18	56-53	W	20-61	.328	10-36	.278	3-4	.750	16	22	38	35.1	10	15	13	3	5	53	62.0
at Vanderbilt	01/15/18	55-70	L	24-53	.453	7-16	.438	15-16	.938	12	30	42	35.4	21	17	19	1	5	70	62.4
SOUTH CAROLINA	01/21/18	64-81	L	32-53	.604	6-12	.500	11-18	.611	9	25	34	35.3	17	23	17	8	6	81	63.3
ALABAMA	01/25/18	79-54	W	20-51	.392	5-18	.278	9-12	.750	11	15	26	34.9	13	13	16	2	2	54	62.9
at ARKANSAS	01/29/18	76-65	W	21-56	.375	9-28	.321	14-17	.824	14	19	33	34.8	19	15	18	3	3	65	63.0
AUBURN	02/01/18	65-48	W	20-50	.400	5-19	.263	3-6	.500	9	18	27	34.5	18	13	25	4	7	48	62.3
LSU	02/04/18	70-72	L	28-63	.444	2-15	.133	14-17	.824	18	17	35	34.5	12	17	12	4	10	72	62.8
Opponents		1506		536-1345	.399	140-437	.320	294-401	.733	277	551	828	34.5	411	334	376	100	133	1506	62.8
Kentucky		1633		603-1443	.418	144-402	.358	283-394	.718	314	561	875	36.5	401	333	320	84	175	1633	68.0

Games played: 24 Points/game: 62.8 FG Pct: 39.9 3FG Pct: 32.0 FT Pct: 73.3 Rebounds/game: 34.5 Assists/game: 13.9 Turnovers/game: 15.7 Assist/turnover ratio: 0.9 Steals/game: 5.5

Blocks/game: 4.2



## Kentucky Women's Basketball Kentucky Team Game-by-Game Comparison (as of Feb 04, 2018) All games



Opponent	1st	2nd	Score	Mar	Total FG	FG Pct	3-Pointers	3FG Pct	Free Throws	FT Pct	Rebo	unds	Assist	T/Over	Block	Steal	Fouls
SACRAMENTO STATE	56/42	45/28	101-70	+31	35-70/26-72	.500/.361	9-20/5-25	.450/.200	22-28/13-18	.786/.722	42/42	-	18/15	11/16	5/4	6/8	16/25
GARDNER-WEBB	35/16	37/18	72-34	+38	31-73/14-55	.425/.255	4-18/3-15	.222/.200	6-8/3-8	.750/.375	53/28	+25	14/7	7/16	6/5	3/2	14/13
Montana	27/27	44/27	71-54	+17	25-58/16-56	.431/.286	8-26/4-19	.308/.211	13-15/18-25	.867/.720	41/36	+5	14/12	11/10	2/3	7/4	23/13
Washington State	34/35	39/33	73-68	+5	27-65/29-70	.415/.414	7-22/5-19	.318/.263	12-15/5-5	.800/1000	48/32	+16	17/12	17/12	2/3	8/8	12/17
MOREHEAD STATE	46/27	40/26	86-53	+33	31-55/18-66	.564/.273	10-17/3-17	.588/.176	14-22/14-21	.636/.667	40/37	+3	25/7	14/15	6/6	8/5	22/17
MARSHALL	37/21	32/18	69-39	+30	26-63/14-47	.413/.298	7-15/3-10	.467/.300	10-16/8-9	.625/.889	47/22	+25	17/6	11/16	5/1	6/4	9/15
Baylor	34/50	29/40	63-90	(27)	19-59/35-65	.322/.538	11-19/9-17	.579/.529	14-26/11-16	.538/.688	36/42	(6)	11/21	15/13	3/8	2/6	15/20
TENNESSEE TECH	49/24	33/30	82-54	+28	32-66/17-51	.485/.333	6-17/3-13	.353/.231	12-18/17-20	.667/.850	46/23	+23	22/12	14/16	9/3	7/2	20/19
EVANSVILLE	55/23	45/39	100-62	+38	40-70/22-47	.571/.468	8-17/8-19	.471/.421	12-24/10-11	.500/.909	38/23	+15	23/14	6/20	10/1	5/3	15/22
FGCU	26/35	38/35	64-70	(6)	26-66/23-50	.394/.460	2-9/9-23	.222/.391	10-14/15-27	.714/.556	42/34	+8	8/12	16/16	2/2	8/7	22/15
Miami	30/23	24/42	54-65	(11)	20-63/24-60	.317/.400	5-19/2-15	.263/.133	9-12/15-28	.750/.536	41/43	(2)	6/15	15/12	2/6	5/9	25/17
LOUISVILLE	25/47	38/40	63-87	(24)	22-49/33-68	.449/.485	6-12/10-23	.500/.435	13-20/11-16	.650/.688	25/36	(11)	12/22	16/11	2/3	5/4	17/24
CALIFORNIA	27/30	25/32	52-62	(10)	18-68/21-44	.265/.477	7-20/8-14	.350/.571	9-12/12-18	.750/.667	43/31	+12	7/15	12/17	1/6	9/6	15/12
Middle Tennessee	32/20	25/42	57-62	(5)	19-48/17-45	.396/.378	4-17/7-17	.235/.412	15-19/21-26	.789/.808	26/34	(8)	12/9	15/15	6/2	7/9	24/19
TENNESSEE	20/36	29/27	49-63	(14)	20-66/23-57	.303/.404	5-25/5-17	.200/.294	4-6/12-15	.667/.800	31/50	(19)	9/18	12/21	2/7	10/5	13/15
Texas A&M	36/39	34/35	70-74	(4)	27-61/24-51	.443/.471	7-18/8-15	.389/.533	9-10/18-22	.900/.818	27/34	(7)	15/15	9/12	0/2	3/4	19/16
GEORGIA	24/26	18/30	42-56	(14)	11-54/15-54	.204/.278	3-14/4-15	.214/.267	17-23/22-26	.739/.846	37/46	(9)	6/9	18/18	5/13	8/9	22/22
Florida	20/18	36/35	56-53	+3	23-55/20-61	.418/.328	6-12/10-36	.500/.278	4-7/3-4	.571/.750	36/38	(2)	10/15	12/13	1/3	6/5	8/10
Vanderbilt	20/29	35/41	55-70	(15)	20-59/24-53	.339/.453	1-10/7-16	.100/.438	14-19/15-16	.737/.938	31/42	(11)	7/17	14/19	2/1	16/5	19/21
SOUTH CAROLINA	20/34	44/47	64-81	(17)	24-62/32-53	.387/.604	5-17/6-12	.294/.500	11-15/11-18	.733/.611	27/34	(7)	11/23	16/17	3/8	6/6	15/17
ALABAMA	34/29	45/25	79-54	+25	33-51/20-51	.647/.392	5-12/5-18	.417/.278	8-10/9-12	.800/.750	24/26	(2)	19/13	11/16	4/2	8/2	11/13
ARKANSAS	43/26	33/39	76-65	+11	27-59/21-56	.458/.375	5-11/9-28	.455/.321	17-22/14-17	.773/.824	35/33	+2	14/15	13/18	2/3	12/3	17/19
AUBURN	29/25	36/23	65-48	+17	20-51/20-50	.392/.400	6-17/5-19	.353/.263	19-22/3-6	.864/.500	36/27	+9	16/13	20/25	2/4	16/7	11/18
LSU	26/38	44/34	70-72	(2)	27-52/28-63	.519/.444	7-18/2-15	.389/.133	9-11/14-17	.818/.824	23/35	(12)	20/17	15/12	2/4	4/10	17/12

Note: Game totals are displayed in the format TEAM/OPPONENT for each category