

## **STORY LINES**

- Mizzou Men's Basketball (14-8, 4-5) hosts its third-straight ranked opponent at Mizzou Arena as No. 21 Kentucky comes to Columbia on Saturday, Feb. 3, for a 1 p.m. tipoff on CBS.
- Head coach Cuonzo Martin won his 200th career game as Mizzou took down Alabama, 69-60, on the road on Wednesday, Jan. 31.
- Graduate senior guard Kassius Robertson led the Tigers in scoring for the 11th time this season with 22 points at Alabama (Jan. 31) -- his third-straight 20-point game and eighth overall this campaign.
- Robertson has averaged 16.0 points per game overall, a total that sets him apart as the nation's highest-scoring graduate transfer at the high major level (as of Jan. 31).
- Junior guard Jordan Geist has led Mizzou in rebounding over the past two games, grabbing seven at Mississippi State (Jan. 27) and nine, to match his career-high, at Alabama (Jan. 31).
- Martin has installed his patented defensive approach, while also shaping a sharp-shooting squad. Mizzou ranks in the nation's Top 50 in both off. (55.2, 33rd) and def. (46.2, 18th) effective FG percentage.
- Mizzou is devoted to keeping its opponents off the boards, allowing just 32.0 rebounds per game in league action, which ranks No. 1 in the SEC. Mizzou ranks tied for second in the SEC in scoring defense, holding opponents to 67.3 points per game.
- The Tigers' 198 three-pointers rank as the second-most in school history through 22 games, five triples behind the 1999-2000 season (203). Mizzou hit 194 treys in 2001-02, for the third-highest mark. Over the entire 2016-17 season, Mizzou made 225 three-pointers.
- Mizzou is the No. 2 free throw shooting team in the SEC, hitting on 78.5 percent of its foul shots (124of-158) through the first nine games of the league schedule.

RPI: 35 SOS: 16

200-129 (.608)

2-3

2-9

Conf.

66.3

673

.428

.420

.369

.319

785

34.8

32.0

11.2

13.8

46

3.4

14-8 (1st season)

Cuonzo Martin (10th season)

Overall

73.8

66.9

.462

404

.376

.319

749

37.8

311

14.0

14.7

5.5

4.4

YR PPG RPG APG MPG

Head Coach Career Record	RPI: 13 SOS: 9 John Calipari (26th season) 711-198 (.782) 266-58 (9th season)	
Category Points/Game	Overall	
Points Allowed/Game		
Field Goal Shooting		
Field Goal Defense	.406	
3-Point Shooting		
3-Point Defense		
Free Throw Shooting		
Rebounds/Game	39.1	36.7
Opponent Rebounds/Game	33.9	34.7
Assists/Game	13.9	10.7
Turnovers/Game		
Steals/Game	6.0	5.7
Blocks/Game		

### **PROJECTED STARTING LINEUPS \***

#	POS	WILDCATS ^	YR	PPG	RPG	APG	MPG
4	F	Nick Richards	Х	5.2	4.0	0.1	14.6
5	F	Kevin Knox	Х	14.2	5.8	1.0	31.9
32	F	Wenyen Gabriel	Х	5.7	5.8	0.3	24.4
3	G	Hamidou Diallo	Х	7.9	4.1	1.2	27.7
22	G	S. Gilgeous-Alexander	rх	15.8	3.7	4.4	35.2

\* Most recent lineup from Kentucky vs. Vanderbilt (Jan. 30)

6 PM	21	F	Jordan Barnett	Sr.	12.9
	23	F	Jeremiah Tilmon	Fr.	6.4
5 PM	24	F	Kevin Puryear	Jr.	7.2
TBD	3	G	Kassius Robertson	Gr.	17.2
	33	G	Cullen VanLeer	Jr.	2.4

**MIZZOU** (14-8, 4-5 SEC)

Head Coach

Career Record

Mizzou Record

Category

Points/Game

Martin vs. Alabama

Points Allowed/Game

Field Goal Shooting

Field Goal Defense

Free Throw Shooting\_

Opponent Rebounds/Game \_

Rebounds/Game\_\_\_\_

3-Point Shooting

3-Point Defense

Assists/Game

Steals/Game

Blocks/Game \_

Turnovers/Game\_

# POS TIGERS ^

All-Time vs. Alabama

\* Most recent lineup from Mizzou at Alabama (Jan. 31)

^ 2017-18 conference statistics

AdvoCare Invitational (ESPN Wide World of Sports Complex, Walt Disney World Resort)

Arkansas \*

**FULL MEDIA INFORMATION** 

SIRIUS: 137 XM: 190

TV TIME-CT

L. 59-77

SECN W. 74-59

ESPN2 W, 99-55

SECN+ W. 67-62

ESPN2 L. 79-83

ESPN2 W. 62-59

SECN W. 70-51

SECN W. 100-77

SECN W. 85-51

ESPNU W, 82-81

ESPN2 L, 64-70

ESPN2 W. 79-68

ESPN2 W. 68-56

SECN W, 59-55

L. 75-77

L. 63-65

L, 49-60

L, 71-93

L. 62-74

W, 69-60

1 PM

8 PM

1 PM

6 PM

1 PM

8 PM

5/7PM

CBS

ESPN2

ESPN2

SECN

SECN

ESPN2

CBS

SECN

ESPN2

ESPN

ESPN / 2

ESPN2

ESPN/2

ESPN/2

ESPN / 2

TBD

PAC12N

vs. Long Beach St. # ESPN2 W, 95-58

vs. St. John's # ESPNews W. 90-82

CBS

DATE

N 10 F

N 13 M

N 16 R

N 20 M

N 23 R

N 24 F

N 26 U N 30 R

D5T

D 9 S

D 16 S

D 19 T

D 23 S

J3W

JGS

J 10 W

J 13 S

J 17 W

J 20 S

J 24 W

J 27 S

J 31 W

F 3 S

F6T

F 10 S

F 13 T

F 17 S

F 20 T

F 24 S

F 27 T

M 3 S

M 7-11

PBP: lan Eagle

**PBP:** Mike Kelly

MIZ

RV / RV

RV / RV

RV / RV

NV / RV

- / -

- / -

- / -

- / -

- / -

- / -

- / -

-/-

- / -

- / -

- / -

- / -

- / -

- / -

- / -

- / -

- / -

NV/RV 23/20

NV/RV NV/RV

**ANALYST:** Bill Raftery

PRODUCER: Mark Wolff

ANALYST: Chris Gervino

TWITTER: @MizzouHoops

**OPP** 

- / -

- / -

- / -

- / -

- / -- / -

- / -

- / -

- / -

- / -

- / -

-/-

NV / RV NV / RV Florida \*

- / -

- / -

- / -

- / -

- / -

- / -

- / -

- / -

- / -

-/-

-/-

- / -

RV / NV Georgia \*

19/19 Auburn\*

21/21 Tennessee \*

RV / RV at Alabama \*

21/22 Kentucky\*

LIVE VIDEO: CBSSports.com

STREAMING AUDIO: MUTigers.com

2017-18 SCHEDULE & RESULTS (14-8, 4-5)

**OPPONENT** 

Emporia State

vs. West Virginia #

lowa State

Wagner

at Utah

at UCF \$

Miami (Ohio)

North Florida

vs. Illinois %

at Arkansas \*

at Texas A&M \*

at Ole Miss \*

Texas A&M \*

at LSU \*

Ole Miss \*

at Kentucky \*

at Vanderbilt \*

SEC Tournament

Mississippi St. \*

at Mississippi St. \*

Stephen F. Austin

at South Carolina \*

Green Bav

ENGINEER: Matt Winegardner

TIGER RADIO NETWORK

Non-bracketed game as part of the AdvoCare Invitational

37th Annual Bud Light Braggin' Rights Game (Scottrade Center, St. Louis, Mo.) Southeastern Conference Game Rankings: (AP/USAT)

12.9 5.6 0.9 35.1 2.8 0.2 167 26.3 4.4 0.7 .2 3.6 1.8 37.6 Jr. 2.4 1.6 0.8 12.4

^ 2017-18 conference statistics



### @MIZZOUHOOPS fy 🖸

#### PRONUNCIATIONS

#### Pro-nun-SEE-A-shun GUIDE

Cuonzo Martin	KHAN-zo
Kevin Puryear	PER-year
Jordan Geist	GUYst
Reed Nikko	NICK-oh
Kassius Robertson	CASH-us

#### QUICK FACTS

Location	Columbia, Mo.
	1839
Enrollment	33,226
Nickname	Tigers
Colors	Old Gold and Black
Arena (Capacity)	Mizzou Arena (15,061)
Conference	Southeastern
Starters Returning / Lost	5/3
Lettermen Returning / Lost _	

#### MIZZOU BASKETBALL

POSTION	NAME (YEAR AT MIZZOU)
Head Coach	Cuonzo Martin (1st)
	Purdue, 2000
Overall Record	200-129 / .608 (10th season)
Assistant Coaches	Cornell Mann (1st)
	Chris Hollender (1st)
	Michael Porter, Sr. (1st)
	_Nicodemus Christopher (1st)
Dir. of Player Development	Marco Harris (1st)
Dir. of Basketball Operations	
Asst. Dir. of Basketball Ops.	Marcus Green (1st)
Assistant to the Head Coach	John Poettgen (9th)
Graduate Assistants	Brandon Byer
	Carl Richburg
	Connor Wheeler

#### MIZZOU ADMINISTRATION

System President	Dr. Mun Y. Choi (Illinois, '87)
Chancellor	Dr. Alexander Cartwright (Iowa, '89)
Faculty Athletics Rep	Pamela Hinton (Wisconsin, '91)
Director of Athletics	Jim Sterk
	(Western Washington, '80)
Team Administrator	Brian White (Notre Dame, '06)
Department Phone _	573-882-6501
Ticket Office Phone	573-884-7297
	800-228-7297

#### STRATEGIC COMMUNICATIONS

Executive Assoc. Athletics D	irector Nick Joos
Office Phone	573-882-2702
E-Mail	joosn@missouri.edu
Associate Athletics Director	Chad Moller
Office Phone	573-882-0712
E-Mail	_ mollerc@missouri.edu
Men's Basketball Contact	Patrick Crawford
Office Phone	573-882-2531
E-Mail cra	wfordpa@missouri.edu
Secondary Contact	
E-Mailn	nelroea@missouri.edu
Associate Director	Kate Lakin
Assistant Director	Shawn Davis
Assistant Director	R.J. Layton
Assistant Director	Andy Oldenburg
Web Coordinator	Kevin Fletcher
Digital Media	Ali Fisher
Graphic Designer	Jacob Reeves
Graphic Design Intern	Tony Huynh
Twitter/Instagram/Facebook	@MizzouHoops
SnapChat	zouhoops
Website:	mutigers.com



A new era in Mizzou Men's Basketball began March 20, 2017, as **Cuonzo Martin** was introduced as the 19th head coach to lead the storied Tigers program. Martin, who spent the past three seasons as head coach at the University of California, has averaged 20.7 wins in nine seasons as a head coach with seven postseason appearances over the last eight years to his credit.

Martin, who was born in St. Louis and moved to East St. Louis, III., as a young child, owns a **10-year head coaching record of 200-129 (.608)**, which includes a three-year mark of

62-39 (.614) at California. He has registered six, 20-win seasons as a head coach, including a 21-13 mark in his final season at Cal, which earned the Golden Bears an NIT bid.

Martin's Golden Bears went 23-11 in 2015-16 and tied for third in the Pac-12 en route to the program's highest NCAA Tournament seed in school history (No. 4). A consensus top 10 recruiting class, which included top-five overall prospects Ivan Rabb and Jaylen Brown, helped the Bears fashion the best single-season record in school history at Haas Pavilion (18-0) and end the year with a 19-game homecourt win streak. All-told, the Golden Bears won a school-record 27-straight home games which spanned the 2015-16 and 2016-17 seasons.

Before moving to the West Coast, Martin spent three highly-successful seasons at Tennessee, where he guided the Volunteers to a 63-41 (.606) record and into the postseason each year (one NCAA, two NIT). His teams also finished among the top-five in the SEC standings every season, including a second-place tie in his first campaign after the Volunteers were ticketed for an 11th-place finish in the preseason poll.

After back-to-back NIT appearances in his first two years as the Volunteers head coach, Martin led Tennessee to a 24-13 record, the Sweet 16 and a No. 23 national ranking in the seasonending 2013-14 USA Today coaches poll In the process, Tennessee matched the fourth-best win total in school history and recorded its most postseason victories since the 2009-10 campaign. After earning a berth in the NCAA's First Four, the Martin-led Volunteers captured victories over lowa, Massachusetts and Mercer to equal the most wins in one NCAA Tournament in program history.

Martin is no stranger to the Show-Me State, having launched his head coaching career at Missouri State. After an 11-20 debut season at the Springfield school, Martin led the Bears to a 24-12 record and the 2009-10 CollegeInsider.com Championship in year two.

His third season saw Missouri State record a 26-9 record en route to the program's first-ever regular-season Missouri Valley Conference championship and an NIT bid. Martin was named the Missouri Valley Conference Coach of the Year and was the 2011 recipient of the Ben Jobe National Coach of the Year Award, presented annually to the nation's top minority head coach in Division I men's basketball.

The 46-year-old Martin has served the game of basketball for more than two decades, beginning with a standout four-year playing career at Purdue. He has played and coached alongside some of the game's most highly-regarded mentors, including Hall of Fame Coach Gene Keady. Martin is a member of a distinguished group of successful college basketball coaches to serve under Keady, along with Matt Painter (Purdue), Bruce Weber (Illinois and Kansas State), Steve Lavin (UCLA and St. John's) and Kevin Stallings (Vanderbilt and Pitt).

As a student-athlete, Martin was a 1995 first-team All-Big Ten selection at Purdue when he averaged 18.4 ppg and sank 91 three-pointers. He graduated as one of the program's all-time leaders in three-pointers (179) and among the Boilermakers' career scoring leaders (1,666). Playing under Keady and alongside All-American Glenn Robinson, Martin led Purdue to a pair of Big Ten titles and to a 90-37 four-year record. The Boilermakers went to the postseason each season with Martin, reaching the Elite Eight of the 1994 NCAA Tournament.

Following his collegiate playing career, Martin was selected by the Atlanta Hawks with the 57th overall pick of the 1995 NBA Draft. He played professionally for four years with the NBA's Hawks, Milwaukee Bucks and Vancouver Grizzlies. In 1997, Martin was the leading scorer for Felize Scandone in Italy.

Martin returned to his alma mater where he earned his bachelor's degree in restaurant, hotel, institutional and tourism management from Purdue in 2000, and served one season as an assistant on the staff at West Lafayette High School. After earning his degree, Martin joined Keady's Purdue staff for the 2000-01 season as an assistant coach, his college coach, and remained with the Boilermaker program when Painter took over as head coach upon Keady's retirement. He served as the Boilermaker's associate coach during the 2007-08 season before taking the Missouri State post the following season. In his eight-year tenure at Purdue, mentored several all-conference standouts, including All-American and current Minnesota Timberwolves forward Robbie Hummel.

He and his wife, Roberta, have two sons, Joshua and Chase, and a daughter, Addison.

### **MARTIN YEAR-BY-YEAR**

YEAR	TEAM	OVERALL	CONF.
2008-09	Missouri State	11-20	3-15
2009-10	Missouri State	24-12	8-10
2010-11	Missouri State	26-9	15-3
Missouri	State Totals	61-41	26-28
		(.598)	(.481)
2011-12	Tennessee	19-15	10-6
2012-13	Tennessee	20-13	11-7
2013-14	Tennessee	24-13	11-7
Tennesse	e Totals	63-41	32-20
		(.606)	(.615)
2014-15	California	18-15	7-11
2015-16	California	23-11	12-6
2016-17	California	21-13	10-8
California	a Totals	62-39	28-24
		(.614)	(.538)
2017-18	Missouri	14-8	4-5
Career To	otals	200-129	90-77
		(.608)	(.539)

### **MARTIN QUICK HITS**

Born	Sept. 23, 1971
Hometown	East Saint Louis, III.
Alma Mater	Purdue, 2000
Family	Wife, Roberta
Son, Josh; Son	, Chase; Daughter, Addison
Twitter	@CuonzoMartin
Instagram	@CoachCuonzo

#### AS A PLAYER

1992-95	Purdue
1995-96	Vancouver Grizzlies
	Grand Rapids Hoops
1996-97	Milwaukee Bucks
	Grand Rapids Hoops
	Felize Scandone (Italy)

#### AS A COACH

1999-00	West Lafayette HS (Asst.)
2000-07	Purdue (Asst.)
2007-08	Purdue (Assoc. HC)
2008-11	Missouri State
2011-14	Tennessee
2014-17	California
2017-present	Mizzou

#### HONORS

- BCA Coach of the Week (March 31, 2010)
- 2011 Missouri Valley Conference Coach of the Year
- 2011 Ben Jobe National Coach of the Year
- 2011 Hugh Durham National Coach of the Year Finalist
- 2012 Blue Ribbon SEC Co-Coach of the Year
   2013 Ben Jobe National
- Coach of the Year Finalist



### **MARTIN HEAD-TO-HEAD**

WL

15

1 1

0 2

23

1 0

1 5

6 1

2 0

1 0

0 1

1 0

2 0

1 0

0 1

1 0

0 2

1 0

0 1

1 0

6 0

1 0

2 0 1 0

1 0

24

1 0

1 0

1 1

1 0

1 0

0 1

1 3

1 0

2 0

1 0

1 0

22

2 0

1 0

1 0

3 1

1 0

2\_0

3<u>6</u>

0 1

0 1

4 2

13

1 0

0 1

1 0

3 0

2 1

1 0

1 2

SCHOOL	w	L	SCHOOL
Air Force	1	0	Northern Iowa
Alabama	3	3	Oakland
Alcorn State	2	0	Oklahoma State
Arizona	1	6	Ole Miss
Arizona State	4	2	Oral Roberts
Arkansas	3	3	Oregon
Arkansas State	4	0	Oregon State
Arkansas-Little Rock	3	0	Pacific
Auburn	5	2	Pepperdine
Austin Peay	0	1	Pittsburgh
Bradley	3	3	Presbyterian
Cal Poly	2	0	Princeton
Central Michigan	1	0	Rice
Chaminade	1	0	Richmond
College of Charleston	0	1	Sam Houston State
Chattanooga	1	0	San Diego State
The Citadel	3	0	Savannah State
Colorado	3	2	Seaton Hall
UConn	1	0	Seattle
Coppin State	1	0	South Carolina
Creighton	5	3	South Dakota State
Cal-State Bakersfield	0	2	Southeastern Louisiana
Davidson	1	0	Southern Illinois
Drake	4	2	Southern Indiana
Duke	0	1	Saint Louis
East Carolina	1	0	St. John's (N.Y.)
Eastern Michigan	1	0	Saint Mary's (Calif.)
Eastern Washington	1	0	Stanford
East Tennessee State	1	0	Stephen F. Austin
Evansville	5	2	Syracuse
Florida	3	4	Tennessee
Fresno State	1	0	Tennessee State
Georgetown	0	1	Tennessee Tech
Georgia	3	3	Texas
Hawaii	0	1	Texas A&M
Illinois	0	1	Tulsa
Illinois State	3	3	UC Davis
Incarnate Word	1		UC Irvine
Indiana State	2	5	UC Santa Barbara
lowa	1	0	UCF
lowa State	1	0	UCLA
Kennesaw State	2	0	UNC Asheville
Kentucky	1	4	UNC Greensboro
Long Beach State	1	0	Upper Iowa
Louisiana Tech	2	0	USC
Louisiana-Monroe	1	0	USC Update
LSU	3	0	UT Martin
Maryland Eastern Shore	1	0	Utah
Massachusetts	1	0	UTEP
Memphis	0	3	Valparaiso
Mercer	1	1	Vanderbilt
Miami (FL)	0	1	Virginia
Miami (OH)	1	0	Wagner
Michigan	0	1	Wake Forest
Middle Tennessee	1	2	Washington
Mississippi State	2	2	Washington State
Missouri	2	1	West Virginia
Montana	1	0	Western Carolina
Morehead State	1	0	Wichita State
Murray State	1		Wisconsin
NC State	0		Wisconsin-Green Bay
Nevada	2	0	Wyoming
Norfolk State	1	0	Xavier
North Florida	1	0	

### SCOUTING KENTUCKY

- No. 21 Kentucky visits Mizzou Arena as winners of its last two games, including an overtime victory over Vanderbilt, 83-81, on Tuesday, Jan. 30, at home in Lexington. The Wildcats are 2-2 on the road in Southeastern Conference games, losing at Tennessee (Jan. 6, 76-65) and at South Carolina (Jan. 16, 76-68).
- Head coach John Calipari has three players averaging double-figures in scoring during league action, led by freshman guard Shai Gilgeous-Alexander's 15.8 points per game. Freshman forward Kevin Knox follows that up with 14.2 points per game, while freshman forward PJ Washington averages 12.0 points per game.
- On the boards, both Knox and sophomore forward Wenyen Gabriel have averaged a team-best 5.8 rebounds per game in SEC play.
- Mizzou is on the hunt for its first-ever win against Kentucky, which leads the all-time series at 10-0. Only four meetings between the two schools took place prior to the Tigers joining the SEC for the 2012-13 season.

### KASH MONEY

- Graduate senior guard Kassius Robertson is averaging a solid 16.0 points per game, a total that ranks No. 1 among graduate transfers playing at the high major level. That total stands as fifth-best overall among all graduate transfers across NCAA Division I.
- The Toronto, Ontario, native is on, arguably, the best stretch of his season at Mizzou, scoring 20-or-more points in three-straight games for the second time this season with his 21 points vs. No. 19 Auburn (Jan. 24), 20 points at Mississippi State (Jan. 27) and 22 points at Alabama (Jan. 31).
- Robertson has five 20-point games out of Mizzou's nine conference games played, thus far.
- Robertson is one of four players in the SEC averaging 15.0 points per game while shooting at least 40.0 percent from the field, 40.0 percent from three-point range and 80.0 from the free throw line, according to Basketball-Reference.com.
- Robertson's 65 three-pointers on the season has cracked the program's all-time Top 10 for deep range makes by a senior at 10th-best. The next ladder rung, No. 9 all-time, are the 66 sank by former Big Eight Player of the Year Melvin Booker during his standout senior campaign in 1993-94.
- Robertson had his best game to-date as a Tiger, as he scored a season-high 26 points at Arkansas (Jan. 13) and posted season-bests in field goals made (9), three-pointers (6), rebounds (8) and steals (3).

### **NOTES FROM ALABAMA**

- The Tigers shot a conference season-best 53.2 percent (25-of-47) from the field at Alabama (Jan. 31), their best overall shooting performance since shooting 55.8 percent (24-of-43) in a 82-81 win over Stephen F. Austin (Dec. 19).
- Mizzou outrebounded the Crimson Tide, 37-27, the 18th time in 22 games this season the Tigers have outrebounded their opponent.

### **RELEVANT RECORDS & STATS**

# MIZZOU SENIOR SINGLE-SEASON 3-POINTERS

Na	me	Season	Made
1.	Clarence Gilbert	2001-02	118
2.	Marcus Demon	2011-12	99
3.	Matt Lawrence	2008-09	82
4.	Paul O'Liney	1994-95	79
5.	Kim English	2011-12	78
6.	Jason Sutherland	1996-97	72
7.	Mark Atkins	1993-94	71
	Brian Grawer	2000-01	71
9.	Melvin Booker	1993-94	66
10.	Kassius Robertson	2017-18 (22)	65

#### **MIZZOU FRESHMAN SINGLE-SEASON BLOCKS**

Na	me	Season	<b>Blocks</b>
1.	Arthur Johnson	2000-01	65
2.	Johnathan Williams, III	2013-14	57
3.	Jontay Porter	2017-18 (22	) 40
4.	Doug Smith	1987-88	34
5.	Tate Decker	1996-97	24
6.	Jeremiah Tilmon	2017-18 (22	) 21
7.	Reed Nikko	2016-17	19
	Nathan Buntin	1986-87	19
9.	Kalen Grimes	2004-05	18
10.	Gary Leonard	1985-86	17
	Mike Sandbothe	1985-86	17

#### TOP 10 FT % IN SEC GAMES - AS OF JAN. 31

Na	me	G	M	A %
1.	Auburn	9	187	236 .792
2.	Missouri	9	124	158 .785
3.	Tennessee	9	166	217 .765
4.	Florida	9	130	170 .765
5.	Ole Miss	9	152	200.760
6.	Georgia	9	134	182 .736
7.	Alabama	9	134	183 .732
8.	LSU	9	109	149 .732
9.	Vanderbilt	9	131	185 .708
10.	South Carolina	9	187	265 .706

### 3 PT FG MADE IN SEC GAMES - AS OF JAN. 31

Na	me	CL	G	3FG	<u>AVG</u>
1.	Bryce Brown-AU	Jr	9	36	4.0
2.	K. Robertson-MO	Sr	9	27	3.0
3.	Daryl Macon-AR	Sr	9	24	2.7
	Jordan Barnett-MO	Sr	9	24	2.7
5.	Jaylen Barford-AR	Sr	9	23	2.6
6.	John Petty-UA	Fr	9	22	2.4
7.	Egor Koulechov-UF	Sr	9	20	2.2
	Jalen Hudson-UF	Jr	9	20	2.2
	Riley LaChance-VU	Sr	9	20	2.2
10.	Deandre Burnett-UM	Sr	8	17	2.1

#### FT % IN SEC GAMES - AS OF JAN. 31

me	CI	GI	TM	FTA	%
Lamonte Turner-UT	So	9	37	39	.949
K. Robertson-MO	Sr	9	34	37	.919
Kevin Puryear-MO	Jr	9	28	31	.903
Egor Koulechov-UF	Sr	9	27	30	.900
Desean Murray-AU	Jr	9	48	54	.889
Daryl Macon-AR	Sr	9	40	46	.870
Yante Maten-UG	Sr	9	64	76	.842
Tremont Waters-LS	Fr	9	26	31	.839
Jared Harper-AU	So	9	57	68	.838
Q Weatherspoon-MS	Jr	9	25	30	.833
	Lamonte Turner-UT K. Robertson-MO Kevin Puryear-MO Egor Koulechov-UF Desean Murray-AU Daryl Macon-AR Yante Maten-UG Tremont Waters-LS Jared Harper-AU	Lamonte Turner-UTSoK. Robertson-MOSrKevin Puryear-MOJrEgor Koulechov-UFSrDesean Murray-AUJrDaryl Macon-ARSrYante Maten-UGSrTremont Waters-LSFrJared Harper-AUSo	Lamonte Turner-UTSo9K. Robertson-MOSr9Kevin Puryear-MOJr9Egor Koulechov-UFSr9Desean Murray-AUJr9Daryl Macon-ARSr9Yante Maten-UGSr9Tremont Waters-LSFr9Jared Harper-AUSo9	Lamonte Turner-UTSo937K. Robertson-MOSr934Kevin Puryear-MOJr928Egor Koulechov-UFSr927Desean Murray-AUJr948Daryl Macon-ARSr940Yante Maten-UGSr964Tremont Waters-LSFr926Jared Harper-AUSo957	Lamonte Turner-UT         So         9         37         39           K. Robertson-MO         Sr         9         34         37           Kevin Puryear-MO         Jr         9         28         31           Egor Koulechov-UF         Sr         9         27         30           Desean Murray-AU         Jr         9         48         54           Daryl Macon-AR         Sr         9         40         46           Yante Maten-UG         Sr         9         26         31           Jared Harper-AU         So         9         57         68

### NOTES FROM ALABAMA

- Freshman forward Jeremiah Tilmon had his most effective shooting night of the season, shooting a perfect 6-of-6 from the field for 12 points, the ninth time this season he has scored at least 10 points.
- Freshman forward Jontay Porter notched his ninth game in double-figures with 13 points.

### **MORE STORY LINES**

- Freshman forward Jontay Porter is one of just four players nationally to have compiled at least 40 assists (43) and 40 blocks (40) this season, according to Basketball-Reference.com.
- Mizzou has outrebounded its opponents in 18of-22 games. The Tigers rank third in the SEC in rebounding margin (+6.7) in overall games.
- Graduate senior guard Kassius Robertson became the first Tiger to score 20 points or more in three consecutive games since the 2013-14 season after his 23-point game at South Carolina (Jan. 3). Robertson scored 22 vs. Illinois (Dec. 23) and 23 vs. Stephen F. Austin (Dec. 19).
- Robertson accomplished the feat for a second time by completing the trifecta with 22 points at Alabama (Jan. 31). The Toronto, Ontario, native recorded 21 points vs. No. 19 Auburn (Jan. 24) and 20 points at Mississippi State (Jan. 27).
- Robertson leads the league in overall minutes played and in conference games-only, averaging 34.6 and 37.6 minutes, respectively.
- Senior forward Jordan Barnett ranks fourth in the SEC in minutes played overall and in conference games (33.0; 35.1).
- Barnett's four double-doubles thus far in 2017-18 rank tied for sixth-most in the Southeastern Conference. Georgia's Yante Maten (9) and Texas A&M's Tyler Davis (8) hold the No. 1 and No. 2 positions in the SEC.
- Junior forward Kevin Puryear ranks in the SEC's Top 10 for active career points (929, 8th) and rebounds (439, 10th).
- Puryear ranks third in SEC games for free throw percentage, sinking 90.3 percent of his foul shots through nine games (28-31).
- The Tigers have improved immensely as a blocking team (4.4 BPG), more than doubling last season's blocks per game average (2.1).
- The Black & Gold completed its most successful nonconference schedule since the 2013-14 season (12-1), winning 10 games against three losses.
- Mizzou's 78-69 win at South Carolina (Jan. 3) was the first road conference win for the program since Jan. 28, 2014, when the Tigers defeated Arkansas in Fayetteville, 75-71.
- Mizzou grabbed 52 rebounds against North Florida (Dec. 16) -- its first game with 50-or-more boards since last season vs. Auburn (51, Jan. 10, 2017).
- Mizzou put up 100 points for the first time since the 2012-13 season in its 100-77 victory over Green Bay (Dec. 9). The Tigers defeated South Carolina State by a score of 102-51 on Dec. 17, 2012.
- Iron Man! Graduate senior guard Kassius Robertson has played at least 20 minutes in 98-straight games dating back to midway through his freshman season (2014-15) at Canisius.

### **DIALED IN FROM DEEP**

- Mizzou has hit 198 three-pointers thus far in the 2017-18 season for an average of 9.0 per game that ranks third-best in the Southeastern Conference.
- The Tigers' 198 triples are the second-most ever by a Mizzou team through 22 games, according to historian Tom Orf. Mizzou sank 203 in the same time frame during the 1999-2000 season. The Tigers' 2001-02 squad sank 194 triples in 22 games for the third-best total.
- Martin's squad has already compiled 13 games of 10-or-more three-pointers through 21 contests this season. Last season's Mizzou group recorded exactly five games of 10-or-more three-pointers for the entire 2016-17 campaign (32 games). Last season, the Tigers made 225 total three-pointers.
- For an entire season, Mizzou's 13 games with 10-or-more triples already ranks tied for third-most in program history with the 2011-12 season. The 1999-2000 Tigers squad compiled 15 such games for the program record, while the 2001-02 campaign recorded 14 games with 10-or-more three-pointers.

### **BARNETT HAS SOME BOUNCE**

- Senior forward Jordan Barnett has been on his game for the Tigers, shaking off a slow start over his first five games to average 15.6 points and 6.6 rebounds per game over Mizzou's last 17 games.
- In Mizzou's first five games, Barnett posted averages of 8.4 points and 3.4 rebounds per game.
- In the past 17 games, Barnett has recorded four of his five career double-doubles.
- Barnett's 46.3-percent shooting clip from threepoint land in SEC games ranks second-best in the league. His 2.7 three-pointers made per SEC game ranks tied for third-best.
- Barnett had a career day with his fantastic shooting performance vs. Florida (Jan. 6), scoring a careerhigh 28 points thanks in part to his career-best six three-pointers (8-13 FG, 6-9 3PT, 6-7 FT).

### **BLOCKED BY JONTAY**

- Freshman forward Jontay Porter earned his first career start in Mizzou's 68-56 win vs. Georgia (Jan. 10) and did well with the nod from head coach Cuonzo Martin by recording the second double-double of his career (15 points, 10 rebounds).
- Porter's 40 blocks rank as second-most by a freshman Tiger through the first 22 games of a season. Mizzou's freshman single-season record holder, **Arthur Johnson**, totaled 65 blocks in the 2000-01 season. Johnson had 51 through 22 contests.

#### **MIZZOU ARENA**



The beautiful home to Mizzou Basketball, Mizzou Arena opened for the 2004-05 season, housing Norm Stewart Court along with locker rooms, practice and training facilities, coaches offices, team video room, medical training areas and a player lounge with attached kitchen.

Mizzou Arena received a multi-million dollar upgrade prior to the 2014-15 season, which saw a state-of-the-art video board installed above center court. Additionally, the Tigers' player lounge and locker room area received a tremendous upgrade. Ahead of the 2017-18 season, new \$600,000 ribbon boards were placed in the arena, along with new LED courtside tables and NBA-style shot clocks.



Constructing Mizzou Arena was an impressive feat in itself - more than 104,000 clay bricks were used on the building, as well as more than 2,000 tons of steel. The facility, from arena floor to roof, stands 117-feet, nine-inches tall.

The seating capacity of Mizzou Arena is 15,061, with 26 suites separating lower and upper decks of Black & Gold fans.

Mizzou's rowdy student section encompasses the entire west bleacher section, totaling approximately 4,000 seats.

The north entrance to Mizzou Arena features the Hall of Fame Lobby, which showcases the University of Missouri's many all-time great student-athletes and traditions.

The southern portion of Mizzou Arena houses many of the Tigers' administrative departments, ensuring that Mizzou's support staff are never far away.



#### **Retired Numbers Hanging in Mizzou Arena**

Bill Stauffer - #43 Norm Stewart - #22 Willie Smith - #30 Steve Stipanovich - #40 Jon Sundvold - #20 Doug Smith - #34

Mizzou Arena Record 185-54 (.774) \* \* Full home records on Page 7

### **SOLD OUT ARENA**

- Mizzou Arena is officially sold out of season tickets for the 2017-18 season, with the public season ticket sales total (9,572) standing as an arena record.
- Mizzou Arena holds 15,061 fans, and Mizzou Athletics has sold 15,600 season tickets to date, including 6,028 student combo tickets which are good for both men's basketball and football games.
- An increase of nearly 4,000 tickets took place in the offseason, as last season's final total of Mizzou public season ticket holders was 5,802.
- Mizzou's student season ticket total of 6,028 is double last year's total of 3,008 and marks the most sold since the 2013-14 campaign when 6,816 student tickets were purchased. Prior to this season, Mizzou Arena's last sold-out men's basketball game was for the Tigers' 93-63 victory over Arkansas, March 5, 2013.

#### NORM

- Mizzou's legendary head coach, Norm Stewart, was honored with the dedication of a statue outside Mizzou Arena on the Walsworth Family All-American Plaza on Nov. 10, ahead of Mizzou's exciting season-opening win vs. Iowa State.
- Funded by private donations, the statue honors Stewart's 39-year association with his alma mater as a student-athlete, assistant coach, and head coach of Mizzou Basketball from 1967-1999.
- Stewart won more than 630 games in his Hall of Fame career, guiding Mizzou to 16 of its 26 alltime NCAA Tournament appearances and 19 Big 8 Conference championships.

#### **ROBUST RECRUITING**

- Head coach Cuonzo Martin signed three future Tigers to Mizzou's 2018 recruiting class on Nov. 9. The trio is set to join Mizzou's 2018-19 roster.
- Guard Javon Pickett (Belleville, III.), currently in a postgrad year of prep school at Sunrise Christian Academy in Wichita, Kansas, was an exceptional scorer for Belleville East High School as a senior in 2016-17. Pickett scored 25.3 points per game to earn *St. Louis Post-Dispatch* All-Metro recognition.
- Originally a 2017 recruit, the 6-5 195-pound Pickett signed with Illinois before opting out of his NLI and reclassifying for a year of prep school.
- With three years of eligibility remaining, K.J. Santos (Geneva, III.) comes to Columbia by way of Tallahassee Community College after a freshman season at Illinois-Chicago in 2016-17 that saw him average 7.1 points and 4.2 rebounds per game. A 6-8, 220-pound forward, Santos made 30 starts within 35 total game appearances as a freshman and scored a career-best 19 points with five threepointers in an OT win at Milwaukee (Feb. 4, 2017).
- From The Whitfield School, the Tigers gained 6-5, 220-pound guard **Torrence Watson** (St. Louis, Mo.). The four-star standout was rated as a Top 150 recruit by both ESPN and Rivals after a junior campaign that saw Watson propel The Whitfield School to a Missouri Class 3 team runners-up finish. Watson averaged 28.0 points per game as a junior.

### SECTOURNAMENT IN ST. LOUIS

- For the first time ever, the Southeastern Conference Men's Basketball Tournament will be played west of the Mississippi River. St. Louis, Missouri, plays host to the 2018 edition of the event, at the Scottrade Center from March 7-11, 2018.
- The Scottrade Center is a contemporary, 12-story glass and concrete structure located in the heart of downtown St. Louis. The home of the NHL's St. Louis Blues, the Scottrade Center also features a full range of arena programming, including concerts, ice shows, family shows and other sporting events. The Scottrade Center plays host to approximately 175 events per year, bringing nearly two million guests and ranking among the top arenas in the country.
- The SEC Tournament will be carried on SEC Network and ESPN, with the quarterfinals, semifinals and championship game on the main network.
- The tournament, routinely in Nashville, Tennessee, deviates again to Tampa, Florida, in 2022.

#### STATEMENTS ON #MPJR

- Mizzou Men's Basketball announced the following on Nov. 21: Michael Porter, Jr. will undergo surgery on Nov. 21, in Dallas, Texas. The procedure, a microdiscectomy of the L3-L4 spinal discs, has a projected recovery time of three-four months and will likely cause him to miss the remainder of the season. Michael is expected to make a complete recovery, and the Mizzou Men's Basketball program wishes Michael the best during this process. No further information is available at this time.
- Statement from head coach Cuonzo Martin: "Our top priority as a program is the well-being of our student-athletes, so Michael beginning this process to be 100 percent healthy is important to all of us. Our focus has been on Michael's well-being, just like every other player in our locker room. We will continue to work every day to build Mizzou Basketball into a program to be proud of. We're preparing now for a trip that is a tremendous opportunity. I'm excited to get after it in Orlando."
- Statement from Michael Porter, Jr.: "I really appreciate the support of my family and the Mizzou Men's Basketball program as I begin this process. I'm thankful for all the kind words and messages I've received from fans. Those mean a lot to me. I cannot wait to be completely healthy and playing the game I love, once again."

#### **STATEMENT ON HARRIS**

Mizzou Men's Basketball head coach Cuonzo Martin announced the following on Jan. 5: "Blake Harris has decided to transfer from the Mizzou Men's Basketball program. We will support and assist him in any way possible."

### STATEMENT ON ROBERTS

Mizzou Men's Basketball head coach Cuonzo Martin announced the following on Dec. 7: "C.J. Roberts will transfer from the Mizzou Men's Basketball program. We wish him nothing but the best, and we will assist him in any way possible."

### **RELEVANT RECORDS & STATS**

N	MINUTES/GAME IN THE SEC - AS OF JAN. 31				
Na	me	CL	G	TOT	AVG
1.	K. Robertson-MO	Sr	9	338	37.6
2.	Yante Maten-UG	Sr	9	323	35.9
3.	S.Gilgeous-Alexander-UK	Fr	9	317	35.2
4.	Jordan Barnett-MO	Sr	9	316	35.1
5.	Jeff Roberson-VU	Sr	9	315	35.0
6.	Jaylen Barford-AR	Sr	9	307	34.1
7.	Daryl Macon-AR	Sr	9	305	33.9
8.	Egor Koulechov-UF	Sr	9	297	33.0
	Tremont Waters-LS	Fr	9	297	33.0
10.	Chris Chiozza-UF	Sr	9	291	32.3

1	FOP 10 3PT IN SEC OVERA	LL - AS OF	JAN.	31
Na	me	G	TOT	AVG
1.	Auburn	22	218	9.9
2.	Florida	22	212	9.6
3.	Missouri	22	198	9.0
4.	Ole Miss	22	182	8.3
5.	Vanderbilt	22	181	8.2
6.	Tennessee	21	172	8.2
7.	Arkansas	22	179	8.1
8.	LSU	21	160	7.6
9.	South Carolina	22	154	7.0
10.	Texas A&M	22	148	6.7

# MIZZOU ACTIVE CAREER POINTS LEADERS

G	TOT	AVG
122	1,587	13.0
85	929	10.9
70	642	9.2
83	627	7.6
54	388	7.2
	85 70 83	122         1,587           85         929           70         642           83         627

^ Robertson began his playing career at Canisius

^ Barnett began his playing career at Texas

### **RECORD TRENDS**

_6-0
_1-2
_2-0

Road games	3-4
Leading at halftime	3-0
Trailing at halftime	
Tied at halftime	0-1
Neutral site	2-2
Leading at halftime	
Trailing at halftime	0-1
Tied at halftime	
In games decided by 5 points or fewer	4-3
In games decided by 6-9 points	
In games decided by 10-19 points	
In games decided by 20+ points	4-0
Mizzou acoroa EQ pointa ar fawar	1-2
Mizzou scores 60-69 points	
Mizzou scores 70-79 points	
Mizzou scores 80-89 points	2-0
Mizzou scores 90 points or more	4-0

Opponent scores 59 points or fewer	8-0
Opponent scores 60-69 points	3-2
Opponent scores 70-79 points	
Opponent scores 80 points or more	2-2
Mizzou outrebounds opponent	12-6
Opponent outrebounds Mizzou	
Tied in rebounding	0-1
Fewer turnovers than opponent	5-0
More turnovers than opponent	8-8
Tied in turnovers	
White jerseys	9-1
Black jerseys	3-4
Anthracite jerseys	
Gold jerseys	0-1

### Specific Tiger high-scorer/co-high-scorer

When Kassius Robertson leads	_6-5
When Jordan Barnett leads	_3-3
When Kevin Puryear leads	_4-0
When Jordan Geist leads	_2-1
When Jontay Porter leads	_1-0
When Jeremiah Tilmon leads	_1-1

### **DEFENSE!**

Mizzou has held opponents under its season scoring average with regularity, doing so in in 16 out of a possible 20 games (Mizzou was the 2017-18 season-opener for both Iowa State and Wagner).

Opponent	Avq.	Pts.	Diff.	Res.
at Utah	87.0	77	- 10.0	L
Emporia State	74.8	62	- 12.8	W
vs. Long Beach State	80.2	58	- 22.2	W
vs. St. John's	77.8	82	+ 4.2	W
vs. West Virginia	88.7	83	- 5.7	L
at UCF	64.5	59	- 5.5	W
Miami (Ohio)	72.9	51	- 21.9	W
Green Bay	70.4	77	+ 6.6	W
North Florida	81.0	51	- 30.0	W
Stephen F. Austin	81.5	81	- 0.5	W
vs. Illinois	82.5	70	- 12.5	L
at South Carolina	72.3	68	- 4.3	W
Florida	83.4	77	- 6.4	L
Georgia	72.8	56	- 16.8	W
at Arkansas	86.3	65	- 21.3	L
Tennessee	79.6	55	- 24.6	W
at Texas A&M	76.4	60	- 16.4	L
Auburn	85.3	91	+ 5.7	L
at Mississippi State	74.0	74	= 0.0	L
at Alabama	74.4	60	- 14.4	W

### **CLUTCH FREE THROWS**

LAST 5 MINUTES			
PLAYER	FTM	FTA	FT%
Kevin Puryear	14	14	1.000
Reed Nikko	2	2	1.000
Terrence Phillips	7	8	.875
Kassius Robertson	28	35	.800
Jordan Barnett	8	10	.800
Jontay Porter	7	9	.778
Jordan Geist	15	24	.625
Jeremiah Tilmon	1	4	.250
Brett Rau	0	2	.000
LAST 2 MINUTES			
PLAYER	FTM	FTA	FT%
Kevin Puryear	6	6	1.000
Terrence Phillips	6	6	1.000
Kassius Robertson	18	23	.783

8 10

10 18

1 2

.800

.556

.500

Jordan Barnett

Jordan Geist

Jontay Porter

### **CONFERENCE CORNER**

ALL-TIME RECORDS VS. SEC OPPONENTS											
School	All-Time vs	HCCM	Strk	School	All-Time	vs. HCCM	Strk				
Alabama	3-9	3-3	W1	Ole Miss	1-9	2-3	L8				
Arkansas	20-26	3-3	L1	Miss. St.	3-6	3-1	L5				
Auburn	4-4	5-2	L1	S. Carolina	4-4	6-0	W1				
Florida	2-6	3-4	L3	Tennessee	6-5	1-1	W1				
Georgia	5-6	3-3	W1	Texas A&N	1 14-18	1-3	L4				
Kentucky	0-10	1-4	L10	Vanderbilt	4-6	4-2	W1				
LSU	2-5	3-0	L2								

#### STANDINGS (AS OF JAN, 31)

		1.01/						
SCHOOL	CONF	OVERALL	HOME	ROAD	NEUTRAL	PF	PA	STRK
Auburn	8-1	20-2	11-0	6-1	3-1	1886	1588	W4
Kentucky	6-3	17-5	13-1	3-2	1-2	1707	1548	W3
Tennessee	6-3	16-5	9-2	5-2	2-1	1617	1414	W4
Florida	6-3	15-7	9-3	3-2	3-2	1755	1579	L-1
Alabama	5-4	14-8	10-3	1-4	3-1	1623	1540	L-1
Mississippi State	4-5	16-6	14-1	1-5	1-0	1635	1446	W2
Arkansas	4-5	15-7	11-1	1-5	3-1	1828	1677	L-1
Missouri	4-5	14-8	9-2	3-4	2-2	1623	1471	W1
Georgia	4-5	13-8	9-2	3-5	1-1	1458	1381	W1
South Carolina	4-5	13-9	7-4	4-3	2-2	1560	1468	L-2
Ole Miss	4-5	11-11	10-4	0-6	1-1	1718	1672	L-2
Texas A&M	3-6	14-8	10-2	1-5	3-1	1649	1493	W1
LSU	3-6	12-9	8-4	3-3	1-2	1636	1533	L-2
Vanderbilt	2-7	8-14	8-5	0-7	0-2	1579	1591	L-1

#### **PRESEASON MEDIA POLL**

1. Kentucky 2. Florida 3. Texas A&M

4. Alabama 5. Missouri

6. Arkansas 7. Vanderbilt 8. Georgia 9. Auburn 10. Ole Miss 11. South Carolina 12. Mississippi State 13. Tennessee 14. LSU

#### **COACHES' PRESEASON PREDICTIONS** First Team All-SEC

KeVaughn Allen – Florida Yante Maten – Georgia Kevin Knox – Kentucky Deandre Burnett – Ole Miss Quinndary Weatherspoon - Miss State Michael Porter, Jr. – Missouri Tyler Davis – Texas A&M Robert Williams – Texas A&M Matthew Fisher-Davis - Vanderbilt

#### MEDIA PRESEASON PREDICTIONS First Team All-SEC

KeVaughn Allen - Florida Yante Maten - Georgia Hamidou Diallo - Kentucky Michael Porter, Jr. - Missouri Robert Williams - Texas A&M

#### Second Team All-SEC

Collin Sexton – Alabama Kevin Knox – Kentucky Terence Davis - Ole Miss Deandre Burnett – Ole Miss Quinndary Weatherspoon - Miss State Tyler Davis – Texas A&M Matthew Fisher-Davis - Vanderbilt

#### Second Team All-SEC

Braxton Key – Alabama Collin Sexton – Alabama Jaylen Barford – Arkansaa Daryl Macon – Arkansas Mustapha Heron – Auburn Chris Chiozza – Florida Terence Davis – Ole Miss Hamidou Diallo – Kentucky Chris Silva - South Carolina Grant Williams - Tennessee

### **STARTING LINEUPS**

GAME	F	F	F	G	G Re	cord
lowa State (Nov. 10)	13-Porter	21-Barnett	23-Tilmon	3-Robertson	33-VanLeer	1-0
Wagner (Nov. 13)	21-Barnett	23-Tilmon	24-Puryear	3-Robertson	33-VanLeer	1-0
at Utah (Nov. 16)	21-Barnett	23-Tilmon	24-Puryear	3-Robertson	33-VanLeer	1-1
Emporia State (Nov. 20)	21-Barnett	23-Tilmon	24-Puryear	3-Robertson	15-Geist	1-0
vs. Long Beach St. (Nov. 23)	21-Barnett	23-Tilmon	24-Puryear	3-Robertson	55-Harris	1-0
vs. St John's (Nov. 24)	21-Barnett	23-Tilmon	24-Puryear	3-Robertson	55-Harris	2-0
vs. West Virginia (Nov. 26)	21-Barnett	23-Tilmon	24-Puryear	3-Robertson	55-Harris	2-1
at UCF (Nov. 30)	21-Barnett	23-Tilmon	24-Puryear	3-Robertson	55-Harris	3-1
Miami (Ohio) (Dec. 5)	21-Barnett	23-Tilmon	24-Puryear	3-Robertson	55-Harris	4-1
Green Bay (Dec. 9)	21-Barnett	23-Tilmon	24-Puryear	3-Robertson	55-Harris	5-1
North Florida (Dec. 16)	21-Barnett	23-Tilmon	24-Puryear	3-Robertson	55-Harris	6-1
Stephen F. Austin (Dec. 19)	21-Barnett	23-Tilmon	24-Puryear	3-Robertson	55-Harris	7-1
vs. Illinois (Dec. 23)	21-Barnett	23-Tilmon	24-Puryear	3-Robertson	55-Harris	7-2
at South Carolina (Jan. 3)	21-Barnett	23-Tilmon	24-Puryear	3-Robertson	15-Geist	2-0
Florida (Jan. 6)	21-Barnett	23-Tilmon	24-Puryear	3-Robertson	15-Geist	2-1
Georgia (Jan. 10)	11-Porter	21-Barnett	23-Tilmon	3-Robertson	15-Geist	1-0
at Arkansas (Jan. 13)	11-Porter	21-Barnett	23-Tilmon	3-Robertson	15-Geist	1-1
Tennessee (Jan. 17)	11-Porter	21-Barnett	23-Tilmon	3-Robertson	15-Geist	2-1
at Texas A&M (Jan. 20)	11-Porter	21-Barnett	23-Tilmon	3-Robertson	15-Geist	2-2
Auburn (Jan. 24)	11-Porter	21-Barnett	23-Tilmon	3-Robertson	15-Geist	2-3
at Mississippi St. (Jan. 27)	11-Porter	21-Barnett	23-Tilmon	3-Robertson	15-Geist	2-4
at Alabama (Jan. 31)	21-Barnett	23-Tilmon	24-Puryear	3-Robertson	33-VanLeer	2-1

# CAREER DOUBLE-DOUBLES

PLAYER / GAME Jordan Barnett	Double	Double	Career Total
Lipscomb (Dec. 29, 2016)	15 points	13 rebounds	1st
vs. West Virginia (Nov. 26, 2017)	21 points	11 rebounds	2nd
North Florida (Dec. 16, 2017)	18 points	11 rebounds	3rd
vs. Illinois (Dec. 23)	19 points	10 rebounds	4th
at Arkansas (Jan. 13)	12 points	10 rebounds	5th
<b>Jontay Porter</b> Emporia State (Nov. 20, 2017) Georgia (Jan. 10, 2018)	11 points 15 points		1st 2nd
Kevin Puryear			
Auburn (Jan. 9, 2016)	14 points	11 rebounds	1st
vs. Xavier (Nov. 16, 2016)	22 points	10 rebounds	2nd
Tennessee (Jan. 17, 2018)	12 points	10 rebounds	3rd
<b>Terrence Phillips</b> Ole Miss (Jan. 21, 2017)	10 points	10 assists	1st
<b>Jeremiah Tilmon</b> Green Bay (Dec. 9, 2017)	12 points	11 assists	1st

### 20+ POINTS IN 2017-18

Player	Date	Opp.	Pts.
K. Robertson	11-13	Wagner	_ 23
Jordan Barnett	11-26	vs. West Virginia	21
Kevin Puryear	12-5	Miami (Ohio)	20
Jordan Geist	12-9	Green Bay	28
Jordan Barnett	12-19	Stephen F. Austin	22
K. Robertson	12-19	Stephen F. Austin	_ 23
K. Robertson	12-23	vs. Illinois	22
K. Robertson	1-3	at South Carolina	_ 23
Jordan Barnett	1-6	Florida	_ 28
K. Robertson	1-13	at Arkansas	26
K. Robertson	1-24	Auburn	21
K. Robertson	1-27	at Mississippi St	20
K. Robertson	1-31	at Alabama	_ 22

### HOME SWEET HOME

Season	Home Record
2017-18	9-2
2016-17	6-11
2015-16	10-7
2014-15	8-9
2013-14	*0-3
2012-13	17-0
2011-12	16-1
2010-11	17-1
2009-10	16-2
2008-09	18-0
2007-08	13-4
2006-07	15-4
2005-06	11-5
2004-05	14-5

All-Time: \_\_\_\_\_ 185-54 (.777) on-court record 170-54 (.759) in 14 seasons\*

\* 2013-14 wins later vacated (record was 15-3)

### @MIZZOUHOOPS fy 🗵



		/															D
	-	<b>CL</b> Junior	-				'n							-			
POINT	s					3-PT FIE	LD GOALS	MADE				REBOL	INDS				
2017-18	}		1	2, Wagner, 1	1-13-17	2017-18_				1,	7 times	2017-18	3			4,	Twice
Career_			2	2, Kentucky,	2-21-17	Career					5, Twice	Career_			_ 10, Texas :	A&M, 2-	27-16
	ES					3-PT FIE	LD GOALS	ATTEMPT	ED			ASSIS	rs				
2017-18	3		2	6. Wagner, 1	1-13-17	2017-18				2.	4 Times	2017-18	3			5.	Twice
Career_			40	vs. Xavier, 1	1-17-16	Career			12, at	Georgia	i, 1-7-17	Career			10, Ole	Miss, 1-	
Field (	GOALS M	ADE				FREE TH	ROWS MA	DE				BLOCK	S				
2017-18	}			3, Wagner, 1	1-13-17	2017-18_			5, W	agner, 1	1-13-17	2017-18	3				_N/A
🗨 Career_				7. at Georgia	. 1-7-17	Career			8 K	antucky	2-21-17	Career			2 1	uburn, 1-	-10-17
				,	1 · · ·				0, K	JIILUGKY,	22111	ouroor_			3, Al		
J FIELD @	GOALS AT	TTEMPT	ED	,			ROWS ATT		0, K	JITEUGKY,	22117	STEAL			3, AI		
FIELD 0						FREE THI	ROWS ATT	EMPTED				STEAL	S			1,	Twice
FIELD 0	3			Ĩ	4, Twice	FREE THI 2017-18_	ROWS ATT	EMPTED	7, W	'agner, 1	1-13-17	<b>STEAL</b> 2017-18	<b>S</b> 3				Twice Twice
FIELD 0 2017-18 Career_	3		1	7, at Georgia	4, Twice , 1-7-17	FREE THI 2017-18_ Career	ROWS ATT	EMPTED	7, W	'agner, 1	1-13-17 8, Twice	STEAL 2017-18 Career	<b>S</b> 3			5,	Twice
FIELD 0 2017-18 Career_	3				4, Twice , 1-7-17	FREE THI 2017-18_	ROWS ATT	EMPTED	7, W	'agner, 1	1-13-17 8, Twice	STEAL 2017-18 Career_ B / AVG	<b>S</b> 3			5,	
	11 18: POINT: 2017-18 Career_ MINUT 2017-18 Career_ 2017-18 Career_ FIELD ( 2017-18	11         185           POINTS         2017-18           Career	11         185         Junior           Points         2017-18	11         185         Junior         Gi           2017-18         1         1         1           Career         2         2         1           2017-18         2         2         1           2017-18         2         2         2           Career         40         40           FIELD GOALS MADE         2017-18         2	11         185         Junior         Guard           POINTS         2017-18         12, Wagner, 1           Career         22, Kentucky,           MINUTES         2017-18         26, Wagner, 1           Career         40, vs. Xavier, 1           FIELD GOALS MADE         2017-18         3, Wagner, 1	11         185         Junior         Guard         Comm           POINTS         2017-18         12, Wagner, 11-13-17         Career         22, Kentucky, 2-21-17           MINUTES         2017-18         26, Wagner, 11-13-17         Career         40, vs. Xavier, 11-17-16           FIELD GOALS MADE         2017-18         3, Wagner, 11-13-17         11-13-17	11         185         Junior         Guard         Communicatio           POINTS         3.PT FIEL         2017-18         2017-18         2017-18           Career         22, Kentucky, 2-21-17         Career         3.PT FIEL           WINUTES         2017-18         2017-18         2017-18           Career         40, vs. Xavier, 11-13-17         2017-18         Career           FIELD GOALS MADE         FREE THI         2017-18         2017-18	11         185         Junior         Guard         Communication           POINTS         3-PT FIELD GOALS I         2017-18	11         185         Junior         Guard         Communication         Orange           POINTS         2017-18         12, Wagner, 11-13-17         2017-18 <td< td=""><td>11         185         Junior         Guard         Communication         Orange Cou           POINTS         3-PT FIELD GOALS MADE         2017-18         5, W           FIELD GOALS MADE         2017-18         3, Wagner, 11-13-17         2017-18         5, W         2017-18         5, W</td><td>11         185         Junior         Guard         Communication         Orange County, C           POINTS         3-PT FIELD GOALS MADE         2017-18         1,           2017-18         12, Wagner, 11-13-17         2017-18         1,           Career         22, Kentucky, 2-21-17         Career         3-PT FIELD GOALS ATTEMPTED           2017-18         26, Wagner, 11-13-17         2017-18         2,           Career         40, vs. Xavier, 11-17-16         2017-18         2,           FIELD GOALS MADE         FREE THROWS MADE         2017-18         5, Wagner, 1</td><td>11         185         Junior         Guard         Communication         Orange County, Calif.           POINTS         3-PT FIELD GOALS MADE         2017-18         1, 7 times           2017-18         12, Wagner, 11-13-17         2017-18         1, 7 times           Career         22, Kentucky, 2-21-17         Career         5, Twice           MINUTES         3-PT FIELD GOALS ATTEMPTED         2017-18         2, 4 Times           Career         40, vs. Xavier, 11-17-16         2017-18         2, 4 Times           FIELD GOALS MADE         740, vs. Xavier, 11-17-17         2017-18         2, 4 Times           2017-18         3, Wagner, 11-13-17         2017-18         5, Wagner, 11-13-17</td><td>11         185         Junior         Guard         Communication         Orange County, Calif.         Oak Hil           POINTS         3-PT FIELD GOALS MADE         8-PT FIELD GOALS MADE         2017-18         1, 7 times         2017-18<td>11         185         Junior         Guard         Communication         Orange County, Calif.         Oak Hill Acade           POINTS         2017-18         12, Wagner, 11-13-17         2017-18         1, 7 times         2017-18         <td< td=""><td>11         185         Junior         Guard         Communication         Orange County, Calif.         Oak Hill Academy (Va.)           POINTS         3-PT FIELD GOALS MADE         REBOUNDS         2017-18         1, 7 times         2017-18         2017-18         2017-18         2017-18         Career         5, Twice         2017-18         2017-18         Career         5, Twice         2017-18         Career         40, vs. Xavier, 11-13-17         2017-18         <t< td=""><td>11         185         Junior         Guard         Communication         Orange County, Calif.         Oak Hill Academy (Va.)           POINTS         3-PT FIELD GOALS MADE         REBOUNDS         2017-18         1, 7 times         2017-18         2017-18         2017-18         2017-18         10, Texas /           Career         22, Kentucky, 2-21-17         Career         5, Twice         REBOUNDS         2017-18         20</td><td>WT         CL         POS         MAJOR         HOMETOWN         HIGH SCHOOL           11         185         Junior         Guard         Communication         Drange County, Calif.         Oak Hill Academy (Va.)           POINTS         2017-18         12, Wagner, 11-13-17         2017-18         1, 7 times         2017-18         2017-18         2017-18         10, Texas A&amp;M, 2-           MINUTES         2017-18         2017-18         2017-18         2, 4 Times         2017-18         2017-18         2017-18         2017-18         5, Gareer         10, Ole Miss, 1-           HELD GOALS MADE         FREE THROWS MADE         FREE THROWS MADE         BLOCKS         2017-18</td></t<></td></td<></td></td></td<>	11         185         Junior         Guard         Communication         Orange Cou           POINTS         3-PT FIELD GOALS MADE         2017-18         5, W           FIELD GOALS MADE         2017-18         3, Wagner, 11-13-17         2017-18         5, W         2017-18         5, W	11         185         Junior         Guard         Communication         Orange County, C           POINTS         3-PT FIELD GOALS MADE         2017-18         1,           2017-18         12, Wagner, 11-13-17         2017-18         1,           Career         22, Kentucky, 2-21-17         Career         3-PT FIELD GOALS ATTEMPTED           2017-18         26, Wagner, 11-13-17         2017-18         2,           Career         40, vs. Xavier, 11-17-16         2017-18         2,           FIELD GOALS MADE         FREE THROWS MADE         2017-18         5, Wagner, 1	11         185         Junior         Guard         Communication         Orange County, Calif.           POINTS         3-PT FIELD GOALS MADE         2017-18         1, 7 times           2017-18         12, Wagner, 11-13-17         2017-18         1, 7 times           Career         22, Kentucky, 2-21-17         Career         5, Twice           MINUTES         3-PT FIELD GOALS ATTEMPTED         2017-18         2, 4 Times           Career         40, vs. Xavier, 11-17-16         2017-18         2, 4 Times           FIELD GOALS MADE         740, vs. Xavier, 11-17-17         2017-18         2, 4 Times           2017-18         3, Wagner, 11-13-17         2017-18         5, Wagner, 11-13-17	11         185         Junior         Guard         Communication         Orange County, Calif.         Oak Hil           POINTS         3-PT FIELD GOALS MADE         8-PT FIELD GOALS MADE         2017-18         1, 7 times         2017-18 <td>11         185         Junior         Guard         Communication         Orange County, Calif.         Oak Hill Acade           POINTS         2017-18         12, Wagner, 11-13-17         2017-18         1, 7 times         2017-18         <td< td=""><td>11         185         Junior         Guard         Communication         Orange County, Calif.         Oak Hill Academy (Va.)           POINTS         3-PT FIELD GOALS MADE         REBOUNDS         2017-18         1, 7 times         2017-18         2017-18         2017-18         2017-18         Career         5, Twice         2017-18         2017-18         Career         5, Twice         2017-18         Career         40, vs. Xavier, 11-13-17         2017-18         <t< td=""><td>11         185         Junior         Guard         Communication         Orange County, Calif.         Oak Hill Academy (Va.)           POINTS         3-PT FIELD GOALS MADE         REBOUNDS         2017-18         1, 7 times         2017-18         2017-18         2017-18         2017-18         10, Texas /           Career         22, Kentucky, 2-21-17         Career         5, Twice         REBOUNDS         2017-18         20</td><td>WT         CL         POS         MAJOR         HOMETOWN         HIGH SCHOOL           11         185         Junior         Guard         Communication         Drange County, Calif.         Oak Hill Academy (Va.)           POINTS         2017-18         12, Wagner, 11-13-17         2017-18         1, 7 times         2017-18         2017-18         2017-18         10, Texas A&amp;M, 2-           MINUTES         2017-18         2017-18         2017-18         2, 4 Times         2017-18         2017-18         2017-18         2017-18         5, Gareer         10, Ole Miss, 1-           HELD GOALS MADE         FREE THROWS MADE         FREE THROWS MADE         BLOCKS         2017-18</td></t<></td></td<></td>	11         185         Junior         Guard         Communication         Orange County, Calif.         Oak Hill Acade           POINTS         2017-18         12, Wagner, 11-13-17         2017-18         1, 7 times         2017-18 <td< td=""><td>11         185         Junior         Guard         Communication         Orange County, Calif.         Oak Hill Academy (Va.)           POINTS         3-PT FIELD GOALS MADE         REBOUNDS         2017-18         1, 7 times         2017-18         2017-18         2017-18         2017-18         Career         5, Twice         2017-18         2017-18         Career         5, Twice         2017-18         Career         40, vs. Xavier, 11-13-17         2017-18         <t< td=""><td>11         185         Junior         Guard         Communication         Orange County, Calif.         Oak Hill Academy (Va.)           POINTS         3-PT FIELD GOALS MADE         REBOUNDS         2017-18         1, 7 times         2017-18         2017-18         2017-18         2017-18         10, Texas /           Career         22, Kentucky, 2-21-17         Career         5, Twice         REBOUNDS         2017-18         20</td><td>WT         CL         POS         MAJOR         HOMETOWN         HIGH SCHOOL           11         185         Junior         Guard         Communication         Drange County, Calif.         Oak Hill Academy (Va.)           POINTS         2017-18         12, Wagner, 11-13-17         2017-18         1, 7 times         2017-18         2017-18         2017-18         10, Texas A&amp;M, 2-           MINUTES         2017-18         2017-18         2017-18         2, 4 Times         2017-18         2017-18         2017-18         2017-18         5, Gareer         10, Ole Miss, 1-           HELD GOALS MADE         FREE THROWS MADE         FREE THROWS MADE         BLOCKS         2017-18</td></t<></td></td<>	11         185         Junior         Guard         Communication         Orange County, Calif.         Oak Hill Academy (Va.)           POINTS         3-PT FIELD GOALS MADE         REBOUNDS         2017-18         1, 7 times         2017-18         2017-18         2017-18         2017-18         Career         5, Twice         2017-18         2017-18         Career         5, Twice         2017-18         Career         40, vs. Xavier, 11-13-17         2017-18 <t< td=""><td>11         185         Junior         Guard         Communication         Orange County, Calif.         Oak Hill Academy (Va.)           POINTS         3-PT FIELD GOALS MADE         REBOUNDS         2017-18         1, 7 times         2017-18         2017-18         2017-18         2017-18         10, Texas /           Career         22, Kentucky, 2-21-17         Career         5, Twice         REBOUNDS         2017-18         20</td><td>WT         CL         POS         MAJOR         HOMETOWN         HIGH SCHOOL           11         185         Junior         Guard         Communication         Drange County, Calif.         Oak Hill Academy (Va.)           POINTS         2017-18         12, Wagner, 11-13-17         2017-18         1, 7 times         2017-18         2017-18         2017-18         10, Texas A&amp;M, 2-           MINUTES         2017-18         2017-18         2017-18         2, 4 Times         2017-18         2017-18         2017-18         2017-18         5, Gareer         10, Ole Miss, 1-           HELD GOALS MADE         FREE THROWS MADE         FREE THROWS MADE         BLOCKS         2017-18</td></t<>	11         185         Junior         Guard         Communication         Orange County, Calif.         Oak Hill Academy (Va.)           POINTS         3-PT FIELD GOALS MADE         REBOUNDS         2017-18         1, 7 times         2017-18         2017-18         2017-18         2017-18         10, Texas /           Career         22, Kentucky, 2-21-17         Career         5, Twice         REBOUNDS         2017-18         20	WT         CL         POS         MAJOR         HOMETOWN         HIGH SCHOOL           11         185         Junior         Guard         Communication         Drange County, Calif.         Oak Hill Academy (Va.)           POINTS         2017-18         12, Wagner, 11-13-17         2017-18         1, 7 times         2017-18         2017-18         2017-18         10, Texas A&M, 2-           MINUTES         2017-18         2017-18         2017-18         2, 4 Times         2017-18         2017-18         2017-18         2017-18         5, Gareer         10, Ole Miss, 1-           HELD GOALS MADE         FREE THROWS MADE         FREE THROWS MADE         BLOCKS         2017-18

350

.344

#### @FLOORGENERALO

#### HONORS:

■ 2016-17 SEC Men's Basketball Leadership Council Chairman

2017-18

TOTAL

20-0

83-54

212 10.6

1932 23.3

<u> 15-33</u>

196-519 .378

.455

7-20

89-259

2017 SEC Community Service Team

#### 2017-18 (JUNIOR):

Season-best four rebounds in 17 minutes off the bench in the win vs. Green Bay (Dec. 9).

Big minutes and impact off the bench in the win at UCF (Nov.

30), scoring five points inside the game's final three minutes.

■ Matched season-high with five assists in the win vs. St. John's (Nov. 24) at the AdvoCare Invitational in Orlando, Florida.

■ Scored 12 points (3-4 FG, 1-2 3PT, 5-7 FT) with a team-leading five assists in the 99-55 win vs. Wagner (Nov. 13).

#### 2016-17 (SOPHOMORE):

■ Averaged 10.4 points, 4.4 assists and 3.7 rebounds per game while appearing in all 32 games with 23 starts.

■ Dished 142 assists, which ranked tied for eighth all-time in the Tigers' single-season records and fourth all-time for Mizzou's sophomore class.

■ Led the Tigers with his 35.6 three-point field goal shooting percentage, as well as his 53 total hits from deep range.

#### 2015-16 (FRESHMAN):

 One of two Tigers to start all 31 games, averaging 7.8 points, 4.2 rebounds and 3.5 assists per game.

 Posted 107 assists, a mark that ranks third-best for freshmen in school history (117 - Phil Pressey; 109 - Jimmy McKinney).

#### **HIGH SCHOOL:**

■ Proven winner, leading national powerhouse Oak Hill Academy (Mouth of Wilson, Va.) to an 88-4 record as the team's starting point guard his last two seasons.

• Averaged an eye-popping 8.7 assists per game en route to setting Oak Hill's career assist record as a senior during the 2014-15 season.

Averaged 7.7 points and 4.2 steals per game while leading Oak Hill to a 47-1 season as a senior, with the squad also spending 10 weeks as the nation's No. 1-ranked boys basketball team.

Broke Oak Hill's career assist record that was previously held by former North Carolina standout Jeff McInnis.

#### PERSONAL:

 Son of Alice Knox and Ted Phillips, and born on Jan. 12, 1996, in Los Angeles, California.

Athlete he most models his game after is Chris Paul.

### **TERRENCE PHILLIPS - 2017-18 GAME-BY-GAME**

146-190 .768

13-16

.813

22

34 242 276/3.3

29/1.5

39

Opponent	Min	FG-A	3FG-A	FT-A	0 0	) Reb	PF	Α	т0	BLK	STL	Pts
Iowa State (11/10)	9	1-1	1-1	0-0	0 1	1	3	0	1	0	0	3
Wagner (11/13)	26	3-4	1-2	5-7	0 2	2	2	5	2	0	0	12
at Utah (11/16)	17	2-4	1-2	0-1	0 1	1	4	1	0	0	1	5
Emporia State (11/20)	5	0-0	0-0	0-0	0 1	1	2	2	1	0	0	0
vs Long Beach St. (11/23)	5	1-1	1-1	2-2	0 1	1	0	0	0	0	0	5
vs St. John's (11/24)	12	1-2	0-0	0-0	1 2	3	0	5	0	0	1	2
vs West Virginia (11/26)	8	1-2	0-1	0-0	1 1	2	2	3	2	0	0	2
at UCF (11/30)	20	2-2	1-1	0-0	0 2	2	2	3	0	0	0	5
Miami (Ohio) (12/5)	7	0-0	0-0	0-0	0 1	1	1	1	2	0	0	0
Green Bay (12/9)	17	1-3	1-2	0-0	1 3	4	2	4	2	0	0	3
North Florida (12/16)	1	0-0	0-0	0-0	0 0	0	1	0	0	0	0	0
Stephen F. Austin (12/19)	11	2-3	1-2	2-2	0 1	1	4	1	3	0	0	7
vs. Illinois % (12/23)	15	0-2	0-2	0-0	2 1	3	5	2	3	0	0	0
at South Carolina * (1/3)	6	0-0	0-0	0-0	0 1	1	0	1	1	0	0	0
Florida * (1/6)	12	1-3	0-1	0-0	0 0	0	3	0	1	0	1	2
<u>Georgia * (1/10)</u>	7	0-2	0-1	0-0	1 1	2	1	1	0	0	1	0
at Arkansas * (1/13)	15	0-1	0-1	0-0	0 0	0	4	3	1	0	0	0
Tennessee * (1/17)	5	0-0	0-0	0-0	0 0	0	1	1	1	0	0	0
at Texas A&M * (1/20)	5	0-1	0-1	2-2	0 0	0	0	1	0	0	0	2
Auburn * (1/24)	9	0-2	0-2	2-2	1 3	4	2	3	2	0	1	2
at Miss. State * (1/27)	DNP -	Suspend	ed									
<u>at Alabama * (1/31)</u>	DNP -	Suspend	ed									
Kentucky * (2/3)	-	-	-	-		-	-	-	-	-	-	-
at Ole Miss * (2/6)	-	-	-	-		-	-	-	-	-	-	-
Miss. State * (2/10)	-	-	-	-		-	-	-	-	-	-	-
Texas A&M * (2/13)	-	-	-	-		-	-	-	-	-	-	-
at LSU * (2/17)	-	-	-	-		-	-	-	-	-	-	-
Ole Miss * (2/20)	-	-	-	-		-	-	-	-	-	-	-
at Kentucky * (2/24)	-	-	-	-		-	-	-	-	-	-	-
at Vanderbilt * (2/27)	-	-	-	-		-	-	-	-	-	-	-
Arkansas * (3/3)	-	-	-	-		-	-	-	-	-	-	

### **PRODUCTIVITY & STREAKS**

ACHIEVEMENT	15-16	16-17	17-18	CAREER
Double-double	1	1	0	2
Scored 5+ points	22	27	5	54
Scored 10+ points	10	16	1	27
Scored 15+ points	3	9	0	12
Scored 20+ points	0	3	0	3
Hit 2+ 3-pointers	7	13	0	20
Hit 4+ 3-pointers	0	5	0	5
Grabbed 3+ rebounds	21	21	4	46
Grabbed 5+ rebounds	14	8	0	22
Dished 3+ assists	20	23	7	50
Dished 5+ assists	8	16	2	26
Recorded 3+ steals	4	3	0	7
Played 20+ minutes	28	31	2	61
Played 30+ minutes	10	16	0	26

CAREER STREAK	GAMES	FROM WHEN TO
Scored 10+ points	6	1-4-17 to 1-21-17
Dished 5+ assists	4	3-5-16 to 11-18-16
Grabbed 5+ rebound	ls 4	Twice
Played 30+ minutes	7	12-29-16 to 1-21-17
Hit 1+ 3-pointer	7	1-4-17 to 1-25-17
With 1+ steal	9	Twice

37 / 22

260 16 286 / 172 7 / 89 627

0/5

50

2.5

7.6

### @MIZZOUHOOPS f ♥ ◎



<b>HT</b> 6-6	<b>WT</b> 190		<b>CL</b> unior	<b>POS</b> Guard		IAJOR ommunic	ation		OMETO Vashingt			<b>CHOOL</b> Academy (Vt			<b>HOOL</b> Bradley
	POINT	\$				3-P	T FIELD GO		MPTED		ASSIST	rs			
					7, T					)elaware, 11-1					1.5 times
S										ndiana St., 2-2					
Ĩ	FIELD (	GOALS M	ADE			FRE	E THROWS	S MADE			BLOCK	s			
Ū				3,	Nevada, 12-	-3-16 201	6-17		:	3, SEMO, 11-1		-	1, Chica	qo State,	12-10-16
I	Career_				6, T	Twice Car	eer		7, Illir	nois State, 1-2	0-16 Career_		2, Nor	th Dakota	a, 12-5-15
Щ	FIELD (	GOALS AT	TEMPTED			FRE	E THROWS	S ATTEMP	TED		STEALS	5			
2	2016-17			5, Del	laware, 11-1	13-16 201	6-17		4	4, SEMO, 11-1	8-16 2016-17				1, 4 times
B	Career_				14, T	Twice Car	eer		8, Illir	nois State, 1-2	0-16 Career_			3, UN	l, 1-27-16
•	3-PT FI	ELD GOAI	S MADE			REE	BOUNDS								
	2016-17			1, Del	laware, 11-1	13-16 201	6-17			4, T	wice				
	Career_			4, at Indiar	na State, 2-2	27-16 Car	eer		10	, vs. Loyola, 3-	-3-16				
SEA	SON	G-GS	MIN	MPG	FG-A	FG%	3FG-A	3FG%	FT-A	FT%	REB / AVG.	AST / TO	BS/S	ТР	AVG.
2015	j-16*	32-19	962	30.1	91-271	.336	30-115	.261	61-87	.701	129 / 4.0	42 / 57	6 / 20	273	8.5
2016	6-17*	16-1	115	7.2	10-32	.313	1-15	.067	9-16	.563	28 / 1.8	5/5	1/4	30	1.9

- 2017-18 (REDSHIRT SOPHOMORE):
- Sitting out due to NCAA transfer rules.

### AT BRADLEY

#### 2016-17 (SOPHOMORE):

Played in 16 games with one start and averaged 1.9 points and 1.8 rebounds per game while shooting 31.3 percent from the field.

<u>2017-18</u>

TOTAL

48-20

1077

 Scored a season-best seven points against Delaware (Nov. 13) and Nevada (Dec. 3).

#### 2015-16 (FRESHMAN):

One of three players to appear in all 32 games, starting 19 games (including 15 of the final 16 contests).

- Ranked third on the team with 8.5 points per game, making 33.7 percent of his field goals.
- Also added 4.0 rebounds per contest.
- Scored a career-best 17 points at No. 10 Arizona (Nov. 16).

#### PREP SCHOOL:

■ Spent one season post-high school at Vermont Academy, a college preparatory school in Saxtons River, Vermont, that competes in the Lakes Region Athletic League of the New England Preparatory School Athletic Council.

■ Averaged 18.0 points, 8.0 rebounds and 3.0 steals per game during the 2014-15 season, leading Vermont Academy to the NEPSAC championship game for the first time in school history.

#### WASHINGTON HIGH SCHOOL:

■ Led Washington (Mo.) High School to consecutive district championships as a junior (2012-13) and senior (2013-14).

■ Averaged 16.8 points and 4.1 rebounds per game to earn all-state selection in Class 5 by the Missouri Basketball Coaches Association as a junior in 2012-13.

Repeated as an all-state selection as a senior in 2013-14 and was one of 10 finalists for Missouri Player of the Year after averaging 23.0 points and 8.0 rebounds per game.

#### PERSONAL:

 Son of Ron and Cassandra Suggs, and was born Feb. 12, 1996, in Milwaukee, Wisconsin.

■ Has three brothers: Scott, Skyler and Cason.

### RONNIE SUGGS - CAREER GAME-BY-GAME

70-103

.680

157 / 3.3

47 / 62

7/24

303 6.3

2016-17 SEASON\*

22.4

SITTING OUT DUE TO NCAA TRANSFER RULES

101-303 .333 31-130 .238

2010-17 SEASON"											
Opponent	Min	FG-A	3FG-A	FT-A	Reb	PF	Α	TO	BLK	STL	Pts
Illinois Springfield (11/11)	16	1-2	0-1	1-3	2	0	1	1	0	0	3
Delaware (11/13)	12	2-5	1-4	2-2	2	1	0	1	0	1	7
SE Missouri State (11/18)	8	1-3	0-1	3-4	0	2	0	1	0	0	5
at Hofstra (11/21)	13	0-2	0-1	0-0	2	0	0	0	0	1	0
vs Wofford (11/22) *	6	0-2	0-2	0-0	2	0	0	2	0	1	0
vs George Mason (11/23)	12	0-2	0-2	0-1	0	3	1	0	0	1	0
Nevada (12/03)	6	3-4	0-0	1-1	4	0	0	0	0	0	7
at Ball State (12/06)	4	0-0	0-0	2-3	1	0	1	0	0	0	2
Chicago State (12/10)	8	0-2	0-0	0-0	3	1	0	0	1	0	0
at TCU (12/21)	3	0-0	0-0	0-0	1	0	0	0	0	0	0
at Wichita State (01/01)	3	1-2	0-0	0-0	1	0	0	0	0	0	2
Loyola Chicago (01/07)	6	1-4	0-1	0-0	4	3	1	0	0	0	2
Illinois State (01/18)	3	0-2	0-2	0-0	2	0	0	0	0	0	0
at Loyola Chicago (01/25)	2	0-1	0-1	0-0	1	0	0	0	0	0	0
at Southern Illinois (02/01)	) 10	1-1	0-0	0-2	2	1	1	0	0	0	2
vs Wichita State (03/03)	3	0-0	0-0	0-0	1	0	0	0	0	0	0

#### 2015-16 SEASON\*

2015-16 SEASUN*	Min	FG-A	3FG-A	FT-A	Reb	PF	•	то	BLK	STL	Pts
Opponent Ball State (11/13)	23	<u>гс-а</u> 0-6	<u>3FG-A</u> 0-2	<u>- FI-A</u> 3-6	<u>- הפט</u> 3	2	<u>A</u> 3	0	<u>DLN</u>	<u> </u>	<u>- ris</u> 3
	34	<u>0-0</u> 6-12	2-4	<u>3-0</u> 3-4	3	3	0	2	1	0	<u> </u>
at #12/10 Arizona (11/16)			<u> </u>	- ·	-	<u> </u>	1	 	0	0	
vs #6/6 Virginia (11/19) *	27	2-5		0-0	3			1	0	0	5
vs Seton Hall (11/20) *	26	0-6	0-5	1-2	4	4	0		0		
vs Towson (11/22) *	22	1-4	1-3	3-3		3	0	2	0	0	6
New Orleans (11/25)	19	2-7	0-2	2-4	4	1	0	1	0	0	6
<u>Ole Miss (11/28)</u>	32	2-9	0-4	1-3	2	2	4	2	0		5
at Delaware (12/01)	23	1-7	0-5	1-2	1	2	1	1	0	0	3
North Dakota (12/05)	27	3-6	0-1	1-3	7	4	2	2	2	0	7
at UT Arlington (12/08) *	29	4-12	1-5	1-1	8	2	0	4	0	0	10
<u>Maryville, M0 (12/17)</u>	29	1-5	1-2	4-6	2	1	3	0	0	1	7
at Boise State (12/20)	22	2-8	2-6	2-2	5	1	2	0	0	0	8
TCU (12/23)	29	4-8	2-5	2-2	2	3	0	1	0	1	12
at UNI (12/30)	28	2-7	0-5	0-0	2	4	1	1	1	0	4
Wichita State (01/03)	27	2-10	1-5	2-2	1	1	2	3	0	2	7
Southern Illinois (01/06)	31	4-10	0-4	4-4	5	2	0	3	0	2	12
at Evansville (01/09) *	29	2-6	0-0	0-0	1	3	1	2	0	1	4
at Loyola Chicago (01/13)	* 36	4-10	0-0	1-1	3	1	2	2	0	1	9
Missouri State (01/16) *	37	4-9	2-4	2-2	2	3	2	1	0	1	12
Illinois State (01/20) *	39	4-10	1-4	7-8	8	2	1	3	0	1	16
at Wichita State (01/23) *	29	5-8	2-3	2-5	3	4	0	7	0	0	14
UNI (01/27) *	40	5-13	2-5	3-4	8	2	2	2	0	3	15
at Drake (01/30) *	36	4-14	0-3	0-0	9	4	1	0	0	1	8
at Missouri State (02/02)	* 38	1-5	1-3	4-4	4	2	4	3	0	1	7
Indiana State (02/06) *	32	3-8	0-0	4-5	5	3	3	1	0	0	10
Lovola Chicago (02/10) *	38	4-12	2-5	0-0	7	5	1	0	0	1	10
at Illinois State (02/14)	36	6-13	2-5	2-4	4	4	1	3	0	0	16
at Southern Illinois (02/17)		0-4	0-3	0-0	5	4	0	4	0	0	0
Drake (02/20) *	27	1-8	0-4	2-2	2	2	1	0	1	1	4
Evansville (02/23)	30	2-6	1-2	0-1	0	2	2	2	1	0	5
at Indiana State (02/27) *	35	5-14	4-8	1-1	4	3	2	2	0	1	15
vs Loyola (03/03) *	34	5-8	2-5	3-6	10	2	0	2	0	0	15
<u>vo Loyola (00/00)</u>	Ът	00	20	0.0	10	2	U	2	0	U	10

### @MIZZOUHOOPS fy 🖸



0																					U
	<b>HT</b> 6-3	<b>WT</b> 180	Seni	<b>CL</b> or (Gra	-	<b>OS</b> uard	<b>MAJ</b> Educa	<b>DR</b> tion Cou	nseling		<b>NETO</b> nto, Or		)		<b>HIGH</b> Thornl				PRE\	<b>. SCH</b> Can	<b>OOL</b> isius
		POINTS						3-PT FIEL							REBO						
						at Arkansas,													_8, at Arl		
	ິທີ	Jareer				_30, Marist,	- 4- /	Career			9	, iviaris	τ, Ι-Ι	4-17	Lareer					8,	Iwice
		MINUTE	S					3-PT FIEL	D GOALS	ATTEMPT	ED				ASSIS	TS					
					40	Tennessee,	1-17-18	2017-18			12, vs.	Illinois,	, 12-2	3-17	2017-1	8				5,	Twice
		Career			4	B, vs. ULM, 1	2-22-15	Career			13	, Maris	t, 2-2	4-17	Career					6, 3	times
	2 2					at Arkansas, Monmouth,	1-13-18			7, a	at South		na, 1-	-3-18		8		2,			
	F	FIELD GO	ALS AT	TEMPT	ED			FREE THR	OWS AT	TEMPTED					STEAL	.s					
						vs. Illinois, 1 Quinnipiac,															
Am		ON G		MIN	MPG	FG-A	FG%	3FG-A			FT%	, .						AST / TO			
April 1	2014-1		3-0	631	19.1	74-156	.474	29-76	.382	46-55	.836			72 / 3			0	37 / 25	1/15		6.8
1000 C	2015-		3-33	1121	34.0	153-350	.437	86-213	.404	73-100	.730	34		93 / 3			2	59 / 77	2/36		14.1
1000	2016-1		4-33	1135	33.4	178-398	.447	98-239	.410	94-117	.803	30			'3.1	52	-	82 / 53	5/30		16.1
1000	2017-1		<u>- 33</u> 2-22	761	34.6	104-247	.421	65-156	.417	78-94	.830	6		56 / 3			0	49/48	2/21	351	16.0
	TOTA		22-88	3648	<b>29.9</b>	509-1151		278-684	.406	<b>291-366</b>				328 /		<b>204</b>	-	227 / 203			

### 2017-18 (GRADUATE SENIOR):

■ Has at least one three-pointer in 20-of-22 games this season.

■ Has multiple three-pointers in 17-of-22 games this season.

Season average of 16.0 points per game places him as the nation's top-scoring graduate transfer at the high major level.

■ Third series of back-to-back-to-back 20-point games secured with his 22-point effort in the win at Alabama (Jan. 31).

■ Season-high 26 points with season-best six three-pointers, eight rebounds and three steals at Arkansas (Jan. 13).

■ First Tiger with three-straight 20-point games since the 2013-14 season, last accomplished by Jabari Brown, with his 23 points at South Carolina (Jan. 3).

• Second 23-point game of the season in the win vs. Stephen F. Austin (Dec. 19), hitting five three-pointers for the fourth time.

19 points with five three-pointers in road win at UCF (Nov. 30), hitting 5-of-7 from deep and 7-of-11 overall.

 Recorded Mizzou's first 20-point game of the season with his 23 points vs. Wagner (Nov. 13), hitting five three-pointers.

### CANISIUS COLLEGE\* 2016-17 (JUNIOR):

• Shot lights out as a junior for the Golden Griffins, hitting 41.0 percent of his three-pointer while averaging 16.1 points per game.

- All-MAAC Second Team as a junior, in which he recorded nine 20-point games and scored in double figures 29 times.
- 98 three-pointers as a junior, which ranked 33rd in Div. I.
- Tied school record with 9 three-pointers vs. Marist (Jan. 14).

### 2015-16 (SOPHOMORE):

- Averaged 14.1 points and 2.8 rebounds per game.
- Ranked second in the MAAC with 86 three-pointers made.

### 2014-15 (RS FRESHMAN):

Named to the 2014-15 MAAC All-Rookie Team.

### 2013-14 (FRESHMAN):

Opted to redshirt during his initial collegiate season.

### HIGH SCHOOL:

- Played 2012-13 season at Thornlea Secondary, averaging 22.0
- points and 5.0 assists per game to earn all-league recognition.
- Attended Vaughn Secondary School for two years.

### PERSONAL:

- Born April 20, 1994, in Toronto, Ontario.
- Son of Shannon Robertson and Wadsworth Walters.
- One sibling, younger brother, Tosh.

# **KASSIUS ROBERTSON - 2017-18 GAME-BY-GAME**

<u>Opponent</u>	Min	FG-A	3FG-A	FT-A	0	D	Reb	PF	Α	то	BLK	STL	Pts
lowa State (11/10)	* 34	3-12	2-6	3-4	0	5	5	0	2	3	0	1	11
Wagner (11/13)	* 29	7-10	5-8	4-4	0	0	0	0	3	1	0	1	23
at Utah (11/16)	* 34	3-10	1-7	5-5	0	2	2	2	5	3	0	0	12
Emporia State (11/20)	* 34	0-9	0-6	6-10	1	2	3	3	1	2	0	3	6
vs Long Beach St. (11/23)	* 30	3-10	2-6	5-6	0	3	3	1	1	1	0	2	13
vs St. John's (11/24)	* 28	6-11	5-7	0-0	0	2	2	2	5	3	0	1	17
vs West Virginia (11/26)	* 37	3-7	3-5	4-6	0	2	2	2	4	3	0	0	13
at UCF (11/30)	* 37	7-11	5-7	0-0	0	2	2	1	3	1	0	1	19
Miami (Ohio) (12/5)	* 38	5-9	3-7	4-4	0	1	1	0	3	5	2	1	17
Green Bay (12/9)	* 26	3-9	1-5	2-2	0	1	1	2	1	0	0	0	9
North Florida (12/16)	* 20	3-10	3-9	2-3	0	0	0	0	1	1	0	0	11
Stephen F. Austin (12/19)	* 38	7-12	5-9	4-6	0	0	0	1	3	4	0	2	23
vs. Illinois % (12/23)	* 38	7-18	3-12	5-7	0	3	3	3	1	2	0	0	22
at South Carolina * (1/3)	* 34	6-12	4-8	7-8	0	1	1	3	1	2	0	2	23
Florida * (1/6)	* 37	3-9	2-3	4-4	0	1	1	3	0	3	0	0	12
Georgia * (1/10)	* 35	5-11	3-5	2-2	2	3	5	2	1	1	0	1	15
at Arkansas * (1/13)	* 39	9-15	6-11	2-2	1	7	8	1	1	2	0	3	26
Tennessee * (1/17)	* 40	3-12	1-5	2-2	1	1	2	2	0	2	0	2	9
at Texas A&M * (1/20)	* 37	1-11	1-5	4-4	1	6	7	3	3	1	0	0	7
Auburn * (1/24)	* 39	6-15	3-10	6-6	0	2	2	2	2	2	0	1	21
at Miss. State * (1/27)	* 38	8-14	3-7	1-2	0	2	2	3	4	2	0	0	20
at Alabama * (1/31)	* 39	6-10	4-8	6-7	0	4	4	1	4	4	0	0	22
Kentucky * (2/3)	-	-	-	-	-	-	-	-		-	-	-	-
at Ole Miss * (2/6)	-	-	-	-	-	-	-	-	-	-	-	-	
Miss. State * (2/10)	-	-	-	-	-	-	-	-	-	-	-	-	
Texas A&M * (2/13)	-	-	-	-	-	-	-	-	-	-	-	-	
at LSU * (2/17)	-	-	-	-	-	-	-	-	-	-	-	-	-
Ole Miss * (2/20)	-	-	-	-	-	-	-	-		-	-	-	-
at Kentucky * (2/24)	-	-	-	-	-	-	-	-		-	-	-	-
at Vanderbilt * (2/27)	-	-	-	-	-	-	-	-	-	-	-	-	
Arkansas * (3/3)	-	-	-	-	-	-	-	-	-	-	-	-	

# **PRODUCTIVITY & STREAKS**

ACHIEVEMENT	14-15	15-16	16-17	17-18	CAREER
Team leading scorer	1	9	10	11	31
Double-double	0	0	0	0	0
Scored 10+ points	11	26	29	18	84
Scored 15+ points	1	14	18	12	45
Scored 20+ points	0	6	8	8	22
Scored 30+ points	0	0	1	0	1
Hit 2+ 3-pointers	10	24	29	17	80
Hit 5+ 3-pointers	0	5	4	5	14
Grabbed 3+ reb.	12	17	19	8	56
Grabbed 5+ reb.	4	7	7	4	22
Dished 3+ assists	2	10	16	10	38
Dished 5+ assists	0	2	2	2	6
Multiple steals	2	10	8	6	26
Recorded 3+ steals	0	4	2	2	8
Played 20+ minutes	20	33	34	22	109
Played 30+ minutes	0	28	27	18	63
Played 40+ minutes	0	3	2	1	6

CAREER STREAK	GAMES	FROM WHEN TO
Scored 20+ points	3	4 times, 1-24-18 to present
Hit 2+ 3-pointer	17	11-26-16 to 1-28-17
Hit 5+ field goals	6	11-26-16 to 12-12-16
Played 30+ minutes	s 18	11-26-16 to 1-30-17
With 1+ steal	7	1-4-17 to 1-23-17

### @MIZZOUHOOPS fy⊙



<b>r</b> 10	<b>WT</b> 215	<b>CL</b> Sophomore	<b>POS</b> Forward	<b>MAJ</b> Sport	<b>DR</b> Mgmt.	HOMETOWN Van Buren, Ark.	HIGH SCHOOL Van Buren HS	
-	OINTS	-		1 10 10	3-PT FIELD GOALS AT		ASSISTS	1. Twice
C					2016-17 Career			
n E fi	IELD GOA	LS MADE			FREE THROWS MADE		BLOCKS	
5 2	016-17			3, Twice	2016-17	2, Twic	e 2016-17	1, 4 times
C	areer			_ Same	Career	Sam	e Career	Same
LI FI	IELD GOA	LS ATTEMPTED			FREE THROWS ATTEM	IPTED	STEALS	
2 2	016-17	4	, Alabama A&M, 1	11-13-16	2016-17	3, Alabama A&M, 11-13-1	6 2016-17	1, 3 times
	areer			_ Same	Career	Sam	e Career	Same
<b>7</b> 3.	-PT FIELD	GOALS MADE			REBOUNDS			
20	016-17			N/A	2016-17	5, Alabama A&M, 11-13-1	6	
0	areer			N/A	Career	Sam	e	

2017-18 (SOPHOMORE):
 Head coach Cuonzo Martin announced his intention for Smith to redshirt during the 2017-18 season following Mizzou's win over Wagner (Nov. 13).

2016-17

<u>2017-18</u> TOTAL 11-0

11-0

83 7.5

83 7.5

10-17

10-17

.588 0-0

.588

0-0

#### 2016-17 (FRESHMAN):

Averaged 2.4 points and 1.7 rebounds per game across 11 game appearances while providing depth in Mizzou's front court.
 Sidelined for the remainder of the 2016-17 season after suffering a knee injury vs. LSU (Jan. 4).

■ Season-high minutes vs. No. 20 Arizona (Dec. 10) to that point in the season, playing 15 minutes off the bench with five points and two rebounds.

Seven points (3-of-4 FG, 1-of-3 FT) in his collegiate debut vs. Alabama A&M (Nov. 13), playing 13 minutes off the bench.

#### VAN BUREN HIGH SCHOOL:

Averaged 19.2 points and 9.9 rebounds per game for Van Buren (Ark.) High School and head coach Randy Loyd as a senior in 2015-16.

Broke Van Buren's career scoring record halfway through his senior season, reaching 1,359 points and surpassing a 35-year old record.

 Set career marks at Van Buren in several categories, including points (1,559), rebounds (865), blocks (163) and double-doubles (36).

Led the Pointers to back-to-back Arkansas Class 7A State Championship semifinal appearances, as well as consecutive outright conference championships.

■ Earned Arkansas Player of the Year Recognition from the Southwest Times following his standout senior campaign.

#### PERSONAL:

Grew up focusing on baseball, but switched to basketball exclusively heading into high school as a 6-7 freshman-to-be.

Son of Selvin Smith and was born on Oct. 28, 1997.

### MITCHELL SMITH - 2016-17 GAME-BY-GAME

6-14

6-14

.429

.429

.000

.000.

Opponent	Min	FG-A	3FG-A	FT-A	0 D	Reb	PF	Α	то	BLK	STL	Pts
Alabama A&M (11/13)	13	3-4	0-0	1-3	1 4	5	2	0	1	1	0	7
vs Xavier (11/17)	2	0-0	0-0	0-2	1 0	1	1	0	0	0	0	0
Northwestern State (11/26)	8	3-3	0-0	0-0	02	2	2	0	2	1	0	6
NC Central (11/28)	8	0-1	0-0	2-2	0 0	0	2	1	0	0	0	2
Western Kentucky (12/03)	12	0-1	0-0	0-1	03	3	2	0	0	0	1	0
Miami (Ohio) (12/06)	10	1-2	0-0	2-2	02	2	3	0	0	1	1	4
Arizona (12/10)	15	2-3	0-0	1-2	02	2	1	0	0	1	0	5
Eastern Illinois (12/17)	4	0-0	0-0	0-0	0 0	0	0	0	0	0	0	0
vs Illinois (12/21)	1	0-0	0-0	0-0	0 0	0	2	0	1	0	0	0
Lipscomb (12/29)	6	1-2	0-0	0-0	02	2	1	1	1	0	1	2
LŠU (01/04)	4	0-1	0-0	0-2	1 1	2	0	0	2	0	0	0

3 16 19/1.7

3 16 19/1.7

16 0

16 0

2/7 4/3

2/7 4/3

2F

26

2.4

2.4

### @MIZZOUHOOPS f∀



H <b>T</b> 5-4	<b>WT</b> 175	CL Senior	<b>POS</b> Guard		<b>DR</b> Management	HOMETOWN Burlington, III.	HIGH SCHOOL Burlington Central HS	PREV. SCHOO Elgin C.(
	POINTS				3-PT FIELD GOALS		REBOUNDS	
						1, Wagner, 11-13-1		
S	Career			_ Same	Career	Sam	e Career	1, 3 Tim
	MINUTES				3-PT FIELD GOALS	ΔΤΤΕΜΡΤΕΝ	ASSISTS	
			10. Wagner, 1	1-13-17		1, Twic		1. Wagner, 11-13-
			, , , , , , ,			Sam		
	FIELD GOALS					D.C.	DI OOKO	
	PIELD GUALS	SMADE	1,	2 timos	FREE THROWS MA		BLOCKS	Ν
5	2017-10		l,	Samo	2017-10	N// N//		
0						3am		0di
0	FIELD GOALS	S ATTEMPTED			FREE THROWS ATT	EMPTED	STEALS	
	2017-18		_ 2, North Florida, 1	2-16-17	2017-18	2, Wagner, 11-13-1	7 2017-18	1, at Florida, 2-2
	Career			Same	Career	Sam	e Career	1, at Florida, 2-2

.000

.000

.000

2 0

0 1

21

2/0.4

1/02

3/0.3

0

2 Ο

2 0 0/1

7

0.0

1.2

0.6

0/1

1/20/0

1/3 0/1

#### @BRETTRAU10

#### 2017-18 (SENIOR):

Two points (1-2 FG) in three minutes off the bench to close out the 85-51 win vs. North Florida (Dec. 16).

2016-17

2017-18

TOTAL

5-0

6-0

11-0

1.4

19 3.2

26 2.4

0-1

3-4

3-5

.000 0-0

750 1-2

.600

1-2

Made only field goal attempt in two minutes of action off the bench in the win vs. Green Bay (Dec. 9).

Surpassed his previous total of minutes played for his career (7) with 10 minutes of action off the bench in Mizzou's win vs. Wagner (Nov. 13), also hitting one three-pointer.

#### 2016-17 (JUNIOR):

■ Appeared in five games for Mizzou as a junior in 2016-17, logging a total of seven minutes and grabbing two rebounds.

Came off the bench twice during Southeastern Conference play, earning appearances at Florida (Feb. 2) and vs. Texas A&M (Feb. 28).

#### ELGIN COMMUNITY COLLEGE:

Earned Second Team NJCAA All-America recognition as a sophomore at Elgin Community College (NJCAA Div. II) during the 2015-16 season.

Averaged 15.5 points, 5.2 rebounds and 2.9 assists per game while leading head coach Reed Nosbisch's Spartans to a 20-11 record and Skyway Conference championship.

Efficient from the floor, hitting on 44.9 percent of his overall field goals attempts (172-of-383) and 35.8 percent of his three-point tries (29-of-81).

Averaged a strong 19.6 points per game for Elgin in the final fivegame stretch of his junior college career.

■ Surged as a sophomore at Elgin after posting 4.0 points and 2.3 rebounds per game as a freshman in 2014-15.

Took Mizzou coaching staff up on opportunity to join squad as a preferred walk-on over a handful of Division II scholarship offers.

#### **BURLINGTON CENTRAL HIGH SCHOOL:**

Helped lead Burlington Central (III.) High School to an 18-9 record as a senior in 2013-14.

■ Also played soccer for Burlington Central, taking the pitch at goalkeeper.

Once scored eight goals on his own during a high school soccer match.

#### PERSONAL:

- Son of Dawn Rau and Dave Prose.
- Born on July 24, 1996.

### BRETT RAU - 2017-18 GAME-BY-GAME

.000 0-0

.<u>500</u> 0-2

.500 0-2

Opponent	Min	FG-A	3FG-A	FT-A	0	D	Reb	PF	Α	то	BLK	STL	Pts
lowa State (11/10)	DNP	- Coach De	ecision										
Wagner (11/13)	10	1-1	1-1	0-2	0	1	1	0	1	2	0	0	3
at Utah (11/16)	DNP	- Injury											
Emporia State (11/20)		- Injury											
vs. Long Beach St. (11/23)	DNP	- Injury											
vs. St. John's (11/24)	DNP	- Injury											
vs. West Virginia (11/26)	DNP	- Injury											
at UCF (11/30)	DNP	- Injury											
Miami (Ohio) (12/5)	DNP	- Injury											
Green Bay (12/9)	2	1-1	0-0	0-0	0	0	0	1	0	0	0	0	2
North Florida (12/16)	3	1-2	0-1	0-0	0	0	0	0	0	0	0	0	2
Stephen F. Austin (12/19)	DNP	- Coach De	ecision										
vs. Illinois % (12/23)		- Coach De											
at South Carolina * (1/3)	DNP	- Coach De	ecision										
Florida * (1/6)	DNP	- Coach De	ecision										
<u>Georgia * (1/10)</u>	DNP	- Coach De	ecision										
at Arkansas * (1/13)	DNP	- Coach De	ecision										
Tennessee * (1/17)	DNP	- Coach De	ecision										
<u>at Texas A&amp;M * (1/20)</u>	DNP	- Coach De	ecision										
<u>Auburn * (1/24)</u>	2	0-0	0-0	0-0	0	0	0	1	0	0	0	0	0
<u>at Miss. State * (1/27)</u>	2	0-0	0-0	0-0	0	0	0	0	0	0	0	0	0
<u>at Alabama * (1/31)</u>	0	0-0	0-0	0-0	0	0	0	0	0	0	0	0	0
Kentucky * (2/3)	-	-	-	-	-	-	-	-	-	-	-	-	-
at Ole Miss * (2/6)		-	-	-	-	-	-	-	-	-	-	-	-
Miss. State * (2/10)	-	-	-	-	-	-	-	-	-	-	-	-	-
Texas A&M * (2/13)	-	-	-	-	-	-	-	-	-	-	-	-	-
<u>at LSU * (2/17)</u>	-	-	-	-	-	-	-	-	-	-	-	-	-
<u>Ole Miss * (2/20)</u>	-	-	-	-	-	-	-	-	-	-	-	-	-
at Kentucky * (2/24)	-	-	-	-	-	-	-	-	-	-	-	-	
at Vanderbilt * (2/27)	-	-	-	-	-	-	-	-	-	-	-	-	-
Arkansas * (3/3)	-	-	-	-	-	-	-	-	-	-	-	-	

### PRODUCTIVITY

ACHIEVEMENT	16-17	17-18	CAREER
Played 5+ minutes	0	1	1

### @MIZZOUHOOPS fy 🗵



<b>HT</b> 6-11	<b>WT</b> 240	<b>CL</b> Freshman	POS Forward	MAJ Undec		HOMETOWN Columbia, Mo.	<b>HIGH SCHOOL</b> Nathan Hale HS (Wash.)
S			I, at South Carolina			5, at South Carolina,	REBOUNDS           2017-18         11, Emporia State, 11-20-           Career         San
H			32, Georgia,		3-PT FIELD GOALS AT 2017-18 Career		ASSISTS 2017-186, Florida, 1-6- CareerSar
AM	FIELD GOAL 2017-18 Career			6, Twice _ Same	FREE THROWS MADE 2017-18 Career	7, Georgia, 1	BLOCKS           2017-185, Tw           CareerSa
	2017-18	S ATTEMPTED		), Twice _ Same			STEALS 2017-183, Stephen F. Austin, 12-19 CareerSa

#### **@JONTAYPORTER**

#### HONORS:

■ 2017 AdvoCare Invitational All-Tournament Team

#### 2017-18 (FRESHMAN):

Has pulled down at least five rebounds in 18-of-22 games.
 Fourth SEC game in double-figures with 13 points in 18

22-6

22-6

23.3

513 23.3

58-138

58-138

<u>5</u>13

minutes off the bench in the win at Alabama (Jan. 31).

Recorded second career double-double with 15 points and 10 rebounds while playing in a season-high 32 minutes in first career start vs. Georgia (Jan. 10).

Dropped a season-high 19 points at South Carolina (Jan. 3), sinking 5-of-7 three-pointers and 4-of-4 free throws.

■ Impacted all facets vs. North Florida (Dec. 16), recording six points, 10 rebounds, two blocks and five assists.

■ First Tiger to record five blocks in a game (vs. West Virginia, Nov. 26) since the 2013-14 season when Johnathan Williams III blocked five shots vs. Texas A&M on March 5, 2014.

Connected on a season-high 4-of-7 three-pointers en route to a season-high 16 points in the win vs. St. John's (Nov. 24).

■ Then-season-best 15 points on 6-of-9 FG shooting vs. Long Beach State (Nov. 23), hitting multiple three-pointers (2-3 3PT) for the first time as a Tiger.

■ First career double-double with 11 points (4-9 FG, 3-5 FT) and 11 rebounds vs. Emporia State (Nov. 20), also compiling a thenseason-high three blocked shots.

#### **HIGH SCHOOL:**

Reclassified from the 2018 recruiting class to join Mizzou's 2017-18 squad following his junior season at Nathan Hale High School (Seattle, Wash.) in 2016-17.

Averaged a double-double, 14.3 points and 13.6 rebounds, as

a junior for head coach Brandon Roy's Nathan Hale squad.

• Considered one of the nation's top juniors before coming to the collegiate level, rated as highly as 11th overall by *ESPN*.

Helped lead Father Tolton Catholic High School to the Missouri Class 3 State Championship as a sophomore in 2015-16.

Averaged 11.8 points and 7.8 rebounds per game, playing alongside current Tiger freshman and brother, Michael Porter, Jr.

#### PERSONAL:

• Son of Lisa and Michael Porter, Sr., with his father serving as an assistant coach on Cuonzo Martin's staff.

Seven siblings: Bri, Cierra, Michael, Coban, Jevan, Izaak & Jayda.
 Older sisters Bri and Cierra play for Mizzou Women's

Basketball, coached by their aunt, Robin Pingeton.

• Mother, Lisa, played college basketball at lowa, while his father, Michael, Sr., played collegiately at New Orleans.

### JONTAY PORTER - 2017-18 GAME-BY-GAME

42-51

42-51

.824

313

.313

<u>21-67</u>

21-67

.420

.420

<u>Opponent</u>	Min	FG-A	3FG-A	FT-A	0 D	Reb	PF	Α	то	BLK	STL	Pts
lowa State (11/10)	18	1-4	1-3	2-2	1 3	4	4	3	2	1	0	5
Wagner (11/13)	21	5-8	1-3	0-0	26	8	1	4	3	0	2	11
at Utah (11/16)	22	0-4	0-3	6-6	05	5	3	1	4	1	0	6
Emporia State (11/20)	23	4-9	0-1	3-5	56	11	2	0	1	3	1	11
vs Long Beach St. (11/23)	23	6-9	2-3	1-1	1 4	5	1	1	1	4	0	15
<u>vs St. John's (11/24)</u>	27	5-10	4-7	2-2	05	5	5	3	1	2	2	16
vs West Virginia (11/26)	23	2-3	1-2	4-4	27	9	5	2	1	5	1	9
at UCF (11/30)	17	0-3	0-2	0-0	23	5	3	0	0	0	0	0
<u> Miami (Ohio) (12/5)</u>	19	1-3	0-2	0-2	08	8	1	2	4	2	1	2
Green Bay (12/9)	27	3-7	1-4	5-6	35	8	0	4	2	5	1	12
North Florida (12/16)	22	2-6	0-2	2-2	28	10	1	5	1	2	1	6
Stephen F. Austin (12/19)	28	1-3	1-3	1-2	1 4	5	2	1	1	2	3	4
<u>vs. Illinois % (12/23)</u>	17	0-4	0-3	0-0	1 4	5	2	0	4	1	2	0
at South Carolina * (1/3)	27	5-9	5-7	4-4	1 6	7	5	1	2	4	0	19
Florida * (1/6)	27	3-7	1-2	2-2	07	7	4	6	0	2	1	9
<u>Georgia * (1/10)</u>	* 32	4-7	0-1	7-8	37	10	3	1	0	3	2	15
<u>at Arkansas * (1/13)</u>	* 24	1-4	1-3	2-4	1 2	3	5	2	3	1	1	5
Tennessee * (1/17)	* 28	4-10	1-4	1-1	1 6	7	2	2	1	1	0	10
<u>at Texas A&amp;M * (1/20)</u>	* 21	0-8	0-3	0-0	23	5	2	2	2	0	0	0
<u>Auburn * (1/24)</u>	* 27	2-5	1-3	0-0	26	8	1	2	3	1	2	5
<u>at Miss. State * (1/27)</u>	* 22	3-6	0-3	0-0	1 3	4	4	0	4	0	0	6
<u>at Alabama * (1/31)</u>	18	6-9	1-3	0-0	03	3	4	1	2	0	0	13
Kentucky * (2/3)	-	-	-	-		-	-	-	-	-	-	-
<u>at Ole Miss * (2/6)</u>	-	-	-	-		-	-	-	-	-	-	-
Miss. State * (2/10)	-	-	-	-		-	-	-	-	-	-	-
Texas A&M * (2/13)	-	-	-	-		-	-	-	-	-	-	-
<u>at LSU * (2/17)</u>	-	-	-	-		-	-	-	-	-	-	-
<u>Ole Miss * (2/20)</u>	-	-	-	-		-	-	-	-	-	-	-
<u>at Kentucky * (2/24)</u>	-	-	-	-		-	-	-	-	-	-	-
at Vanderbilt * (2/27)	-	-	-	-		-	-	-	-	-	-	-
<u>Arkansas * (3/3)</u>	-	-	-	-		-	-	-	-	-	-	-

31 111 142 / 6.5

.824 31 111 142 / 6.5

60 4

60 4

### **PRODUCTIVITY & STREAKS**

ACHIEVEMENT	17-18	CAREER
Scored 5+ points	17	17
Scored 10+ points	9	9
Scored 15+ points	4	4
Scored 20+ points	0	0
Grabbed 5+ reb.	18	18
<u>Grabbed 10+ reb.</u>	3	3
Hit 2+ 3-pointers	3	3
Hit 5+ 3-pointers	1	1
Multiple assists	11	11
Multiple blocks	11	11
Multiple steals	6	6
Played 20+ minutes	17	17
Played 30+ minutes	1	1

CAREER STREAK	GAMES	FROM WHEN TO
Scored 10+ points	3	11-20-17 to 11-24-17
Hit 2+ 3-pointers	2	11-23-17 to 11-24-17
Grabbed 5+ rebound	ds 15	11-13-17 to 1-10-18
Recorded 1+ block	10	12-5-17 to 1-17-18
Played 20+ minutes	8	1-3-18 to 1-27-18

81

8.1

43/42 40/20 179

43/42 40/20 179

### @MIZZOUHOOPS f∀⊙



<b>HT</b> 6-10		<b>CL</b> Freshman		MAJ Undec		HOMETOWN Columbia, Mo.		<b>HIGH SCHOOL</b> Nathan Hale HS (Wash.)	
	POINTS				3-PT FIELD GOALS			REBOUNDS	
								2017-18	
S	Career						_ Same	Career	S
	MINUTES				<b>3-PT FIELD GOALS</b>	ATTEMPTED		ASSISTS	
U	2017-18		2, Iowa State,	11-10-17	2017-18		N/A	2017-18	
E.	Career			Same	Career		_ Same	Career	S
ш	FIELD GOA	LS MADE			FREE THROWS MA	DE		BLOCKS	
2	2017-18		1, Iowa State,	11-10-17	2017-18		N/A	2017-18	
4	Career			Same	Career		_ Same	Career	S
U	FIELD GOA	LS ATTEMPTED			FREE THROWS ATT	EMPTED		STEALS	
			1, Iowa State,	11-10-17	2017-18		N/A	2017-18	
	Career			Same	Career		Same	Career	S

SEASON	G-GS	MIN	MPG	FG-A	FG%	3FG-A	3FG%	FT-A	FT%	0 D	<b>REB / AVG</b>	PF	<b>F0</b>	AST / TO	BS/S	TP	AVG.
2017-18	1-1	2	2.0	1-1	1.000	0-0	.000	0-0	.000	1 1	2/2.0	0	0	0/0	0/0	2	2.0
TOTAL	1-1	2	2.0	1-1	1.000	0-0	.000	0-0	.000	11	2/2.0	0	0	0/0	0/0	2	2.0

### #MPJr

#### 2017-18 PRESEASON HONORS:

- John R. Wooden Award Preseason Top 50 (Nov. 14)
- Coaches Preseason All-SEC First Team (Nov. 10)
- Citizen Naismith Trophy Watch List (Nov. 9)
- Sporting News Preseason First Team All-America (Nov. 8)
- Associated Press Preseason All-America Team (Nov. 6)
- USBWA Oscar Robertson Trophy Watch List (Nov. 6)
- ESPN Preseason National Freshman of the Year (Oct. 23)
- ESPN Preseason All-America First Team (Oct. 23)
- Julius Erving Award 2018 Watch List (Oct. 18)
- SEC Preseason Co-Player of the Year (Oct. 18)
- SEC Preseason First-Team (Oct. 18)
- Athlon Sports Preseason All-America First Team (Oct. 9)
- Blue Ribbon Preseason All-America First Team (Sept. 18)
- *NBC Sports* Preseason All-America First Team (May 25)

#### 2017-18 (FRESHMAN)

Missing three to four months of season due to microdiscectomy procedure on L3 and L4 spinal discs, likely leaving him out of competition for the remainder of the season, as announced Nov. 21 by the program.

#### **HIGH SCHOOL:**

Nation's No. 1 overall recruit as a high school senior out of Nathan Hale High School in Seattle, Washington, after playing three previous prep seasons in Columbia at Father Tolton Catholic.

• Averaged an outstanding 36.2 points and 13.6 rebounds per game as a senior for Nathan Hale in 2016-17.

Helped lead Nathan Hale to a perfect 29-0 record en route to the Washington Class 3A State Championship, the first-ever state title for the school.

MVP of McDonald's All-American Game, as well as the Naismith and Gatorade Boys National Player of the Year honoree, joining just Dwight Howard (2004), LeBron James (2003), Chris Webber (1991) and Alonzo Mourning (1988) to accomplish feat.

 Sixth McDonald's All-American signee at Mizzou, all-time, and first since 2000.

■ Averaged 28.5 points and 11.8 rebounds per game as a junior in 2015-16, helping Tolton to Columbia's first high school state basketball championship in 54 years.

#### **PERSONAL**:

Son of Lisa and Michael Porter, Sr., with his father serving as an assistant coach at Mizzou.

Mother, Lisa, played college basketball at lowa, while his father, Michael, Sr., played collegiately at New Orleans.

■ Has seven siblings: Bri, Cierra, Jontay, Coban, Jevan, Izaak and Jayda.

### MICHAEL PORTER, JR. - 2017-18 GAME-BY-GAME

Opponent	Min	FG-A	3FG-A	FT-A	0	D	Reb	PF	Α	то	BLK	STL	Pts
lowa State (11/10)	*2	1-1	0-0	0-0	1	1	2	0	0	0	0	0	2
Wagner (11/13)	DNP -	Injury											
at Utah (11/16)	DNP -	Injury											
Emporia State (11/20)	DNP -	Injury											
vs. Long Beach St. (11/23)	DNP -	Injury											
vs. St. John's (11/24)	DNP -	Injury											
vs. West Virginia (11/26)	DNP -	Injury											
at UCF (11/30)	DNP -	Injury											
Miami (Ohio) (12/5)		Injury											
Green Bay (12/9)	DNP -	Injury											
North Florida (12/16)		Injury											
Stephen F. Austin (12/19)	DNP -	Injury											
vs. Illinois % (12/23)		Injury											
at South Carolina * (1/3)	DNP -	Injury											
Florida * (1/6)	DNP -	Injury											
<u>Georgia * (1/10)</u>	DNP -	Injury											
<u>at Arkansas * (1/13)</u>	DNP -	Injury											
Tennessee * (1/17)	DNP -	Injury											
<u>at Texas A&amp;M * (1/20)</u>		Injury											
Auburn * (1/24)	DNP -	Injury											
at Miss. State * (1/27)	DNP -	Injury											
at Alabama * (1/30)	DNP -	Injury											
Kentucky * (2/3)	-	-	-	-	-	-	-	-	-	-	-	-	-
at Ole Miss * (2/6)	-	-	-	-	-	-	-	-	-	-	-	-	-
Miss. State * (2/10)	-	-	-	-	-	-	-	-	-	-	-	-	-
Texas A&M * (2/13)	-	-	-	-	-	-	-	-	-	-	-	-	-
<u>at LSU * (2/17)</u>	-	-	-	-	-	-	-	-	-	-	-	-	-
<u>Ole Miss * (2/20)</u>	-	-	-	-	-	-	-	-	-	-	-	-	-
<u>at Kentucky * (2/24)</u>	-	-	-	-	-	-	-	-	-	-	-	-	-
at Vanderbilt * (2/27)	-	-	-	-	-	-	-	-	-	-	-	-	-
<u>Arkansas * (3/3)</u>	-	-	-	-	-	-	-	-	-	-	-		-



							10
<b>HT</b> 6-10	WT CL 250 Sophor		<b>MAJOR</b> Fisheries &	Wildlife	HOMETOWN Maple Grove, Minn.	HIGH SCHOOL Maple Grove HS	
P	OINTS		3-PT	FIELD GOALS MA	ADE	REBOUNDS	
2	017-18	12, North Florida, 1	2-16-17 2017	-18	N/	A 2017-18	9, at Utah, 11-16-17
	areer		_ Same Caree	er	N/	A Career	9, Twice
۲, P	AINUTES		2 DT	FIELD GOALS AT	TEMDTED	ASSISTS	
		21 at Litab 1			N/		1, 4 times
		23, at Ole Miss,					
- <b>1</b>					,		
E F	IELD GOALS MADE		FREE	THROWS MADE		BLOCKS	
2 2	017-18	6, North Florida, 1	2-16-17 2017	-18	6, Wagner, 11-13-1	7 2017-18	3, Twice
<b>4</b> C	areer		_ Same Care	er	Sam	e Career	Same
۳.	IFLD GOALS ATTEN	IPTED	FRFF	THROWS ATTEN	/IPTFD	STFALS	
							1 3 Times
							2, at Auburn, 3-4-17
IELD GOALS ATTEMPTED         FREE THROWS ATTEMPTED           017-188, North Florida, 12-16-17         2017-187, Wagner, 11-13-1           areerSame         CareerSame	8, North Florida, 12-16-17 2017-187, Wagner, 11-13-1	2-16-17 2017-187, Wagner, 11-13-1	-187, Wagner, 11-13-1	7, Wagner, 11-13-1			

	SEASON	G-GS	MIN	MPG	FG-A	FG%	3FG-A	3FG%	FT-A	FT%	0 D	REB / AVG	PF	FO	AST / TO	BS/S	TP	
1	2016-17	28-0	294	10.5	28-55	.509	0-0	.000	13-25	.520	24 39	63 / 2.3	48	1	10/12	19/8	69	
	2017-18	22-0	186	8.5	22-38	.579	0-0	.000	16-32	.500	18 35	53 / 2.4	27	0	5/9	15/3	60	
	TOTAL	50-0	480	9.6	50-93	.538	0-0	.000	29-57	.509	42 74	116 / 2.3	75	1	15/21	34 / 11	129	

#### **HONORS**:

2016-17 First-Year SEC Academic Honor Roll

#### 2017-18 (SOPHOMORE):

Multiple blocks for the third time on the season with his two vs. No. 19 Auburn (Jan. 24).

■ 12 points (6-8 FG) in just 13 minutes off the bench vs. North Florida (Dec. 16) to surpass previous career-best in points (10 vs. Davidson on Nov. 18, 2016).

Matched career-best in blocks with three vs. West Virginia (Nov. 26) at the AdvoCare Invitational in Orlando, Florida.

■ Tied then-season-high in points (8) in high-energy 10 minutes off the bench vs. Emporia State (Nov. 20).

■ Matched career-high in rebounds with nine in 21 solid minutes off the bench at Utah (Nov. 16), also scoring eight points on stout 4-of-6 FG shooting.

■ Career-best three blocks in the 99-55 win vs. Wagner (Nov. 13), to go with eight points and eight rebounds.

#### 2016-17 (FRESHMAN):

Posted averages of 2.5 points and 2.3 rebounds per game in 28 appearances in his initial collegiate campaign.

Blocked 19 shots, a total that ranked tied for sixth all-time on Mizzou's freshman single-season chart.

■ Complete effort on the road at Ole Miss (Feb. 25), recording eight points and a season-high nine rebounds.

Posted five rebounds and two blocks against Eastern Illinois after missing four games due to injury.

Season-high five rebounds in the win vs. Tulane (Nov. 20) at the Tire Pros Invitational in Orlando, Fla.

Recorded a season-high 10 points (5-of-6 FG) in 16 minutes off the bench vs. Davidson (Nov. 18).

#### MAPLE GROVE HIGH SCHOOL:

Traditional big man for head coach Nick Schroeder at Maple Grove (Minn.) High School, posting marks of 10.7 points, 6.8 rebounds and 3.1 blocks per game as a senior in 2015-16.

■ Blocked 80 shots as a senior, a total that ranked as the seventh-highest mark in Minnesota that season.

■ Underwent surgery to correct hip impingement following his last campaign at Maple Grove, with the procedure aiming to increase his mobility and flexibility.

#### **PERSONAL:**

- Son of Kris Nikko and was born on Aug. 31, 1998.
- Likes to follow the career of NBA star DeAndre Jordan, also
- modeling his defensive game after Jordan.
- Outside of basketball and studies, enjoys fishing.

### **REED NIKKO - 2017-18 GAME-BY-GAME**

<u>Opponent</u>	Min	FG-A	3FG-A	FT-A	0	D	Reb	PF	Α	т0	BLK	STL	Pts
Iowa State (11/10)	5	0-0	0-0	0-0	0	0	0	0	0	0	1	0	0
Wagner (11/13)	14	1-2	0-0	6-7	2	6	8	1	0	0	3	1	8
at Utah (11/16)	21	4-6	0-0	0-3	2	7	9	1	0	0	0	0	8
Emporia State (11/20)	10	3-3	0-0	2-4	2	2	4	1	0	1	1	0	8
vs. Long Beach St. (11/23)	16	0-1	0-0	1-2	1	1	2	4	1	1	0	0	1
vs. St. John's (11/24)	3	0-0	0-0	0-0	0	1	1	3	0	1	0	0	0
vs. West Virginia (11/26)	3	0-0	0-0	0-0	0	1	1	0	0	0	3	0	0
at UCF (11/30)	8	1-4	0-0	1-2	1	3	4	3	0	1	1	0	3
Miami (Ohio) (12/5)	3	0-0	0-0	0-0	0	1	1	0	1	0	0	0	0
Green Bay (12/9)	3	0-0	0-0	0-2	0	0	0	0	0	0	0	0	0
North Florida (12/16)	13	6-8	0-0	0-0	3	2	5	2	1	0	0	0	12
Stephen F. Austin (12/19)	5	0-0	0-0	0-0	0	0	0	1	0	1	1	0	0
vs. Illinois % (12/23)	1	0-0	0-0	0-0	0	0	0	1	0	0	0	0	0
at South Carolina * (1/3)	8	0-2	0-0	0-0	0	2	2	2	0	0	0	1	0
Florida * (1/6)	10	1-2	0-0	0-0	1	0	1	1	1	0	1	1	2
<u>Georgia * (1/10)</u>	6	1-1	0-0	0-0	0	1	1	0	0	0	0	0	2
at Arkansas * (1/13)	7	0-0	0-0	0-0	1	0	1	0	0	0	0	0	0
Tennessee * (1/17)	3	0-0	0-0	3-4	0	0	0	0	0	0	0	0	3
at Texas A&M * (1/20)	11	1-2	0-0	0-1	0	4	4	1	0	0	0	0	2
Auburn * (1/24)	17	1-3	0-0	2-4	5	1	6	0	0	0	2	0	4
at Miss. State * (1/27)	8	1-1	0-0	1-2	0	1	1	2	1	2	1	0	3
<u>at Alabama * (1/31)</u>	11	2-3	0-0	0-1	0	2	2	4	0	2	1	0	4
Kentucky * (2/3)	-	-	-	-	-	-	-	-	-	-	-	-	-
<u>at Ole Miss * (2/6)</u>	-	-	-	-	-	-	-	-	-	-	-	-	-
Miss. State * (2/10)	-	-	-	-	-	-	-	-	-	-	-	-	-
Texas A&M * (2/13)	-	-	-	-	-	-	-	-	-	-	-	-	-
<u>at LSU * (2/17)</u>	-	-	-	-	-	-	-	-	-	-	-	-	-
Ole Miss * (2/20)	-	-	-	-	-	-	-	-	-	-	-	-	-
<u>at Kentucky * (2/24)</u>	-	-	-	-	-	-	-	-	-	-	-	-	-
at Vanderbilt * (2/27)	-	-	-	-	-	-	-	-	-	-	-	-	
Arkansas * (3/3)	-	-	-	-	-	-	-	-	-	-	-	-	

# **PRODUCTIVITY & STREAKS**

ACHIEVEMENT	16-17	17-18	CAREER
Double-double	0	0	0
Scored 5+ points	6	4	10
Scored 10+ points	1	1	2
Grabbed 5+ reb.	5	4	9
Multiple blocks	5	3	8
Played 20+ minutes	1	1	2

CAREER STREAK	GAMES
Recorded 1+ block	4

FROM WHEN TO ... 2-15-17 to 2-25-17

AVG.

2.5

2.6

### @MIZZOUHOOPS fy⊠



<b>PREV. SCHOO</b> Ranger College (Texa:	HIGH SCHOOL Homestead HS		<b>DR</b> Ed. Leadership	<b>)S MAJ</b> ard Agri. I	<b>CL</b> Junior	<b>WT</b> 180	<b>HT</b> 6-2
	REBOUNDS	IADE	<b>3-PT FIELD GOALS N</b>			POINTS	
9, Twie	2017-18	5, Green Bay, 12-9-17	2017-18	Green Bay, 12-9-17		2017-18	
Sam	Career	Same	Career	Same		Career	
	ASSISTS	TTEMPTED	3-PT FIELD GOALS A			MINUTES	HS
6, at South Carolina, 1-3-1			2017-18	4. Georgia, 1-10-18			
7, vs. Auburn, 3-8-1		Same		vs. Auburn, 3-8-17			
	BLOCKS	E	FREE THROWS MAD		S MADE	FIELD GOAL	ш
N/	2017-18	6, Twice	2017-18	Green Bay, 12-9-17		2017-18	Σ
	Career	8, Lipscomb, 12-29-16	Career	Same			4
	STEALS	MPTED	FREE THROWS ATTE		S ATTEMPTED	FIELD GOAL	U
3, North Florida, 12-16-1		9, vs. St. John's, 11-24-17		Green Bay, 12-9-17			
3, Twic		11, at Arkansas, 1-14-17		Same			

SEASON	G-GS	MIN	MPG	FG-A	FG%	3FG-A	3FG%	FT-A	FT%	0 D	REB / AVG	PF	F0	AST / TO	BS/S	TP	AVG.
2016-17	32-14	707	22.1	66-182	.363	22-77	.286	71-94	.755	10 85	95 / 3.0	53	1	63 / 38	0/22	225	7.0
2017-18	22-9	501	22.8	52-112	.464	22-59	.373	37-52	.712	15 72	87 / 4.0	34	2	60 / 35	0/16	163	7.4
TOTAL	54-23	1208	22.4	118-294	.401	44-136	.324	108-146	.740	25 15	7 182 / 3.4	87	3	123 / 73	0 / 38	388	7.2

#### 2017-18 (JUNIOR):

• Tied career-best with nine rebounds in the win at Alabama (Jan. 31), also dishing out four assists.

■ Seventh game of the season scoring in double-figures with 12 points (4-9 FG, 2-5 3PT, 2-2 FT) vs. No. 19 Auburn (Jan. 24).

■ Season-high 34 minutes vs. Georgia (Jan. 10), scoring 10 points and dishing four assists.

■ Exploded for career-high 28 points on a remarkable 11-of-14 shooting night in the 100-77 win vs. Green Bay (Dec. 9), setting career-bests in field goals (11), field goal attempts (14), three-pointers (5) and three-pointers attempted (8).

■ First Mizzou player to score 28 points in 23 minutes or less since the 1982-83 season, according to historian Tom Orf.

■ Then-season-best 16 points (4-6 FG, 2-3 3PT, 6-8 FT) in the win vs. Long Beach State (Nov. 23).

#### 2016-17 (SOPHOMORE):

• Averaged 7.0 points, 3.0 rebounds and 2.0 assists per game in his debut season at the NCAA Division I level.

Played superb basketball down the stretch of the season, averaging 8.8 points, 4.4 rebounds and 3.8 assists over the final five games of 2016-17.

■ Set his season-high in scoring for the second consecutive game with 18 points (4-of-10 FG, 2-of-5 3PT, 8-of-10 FT) in a season-high 35 minutes vs. Lipscomb (Dec. 29).

#### AT RANGER COLLEGE:

■ Averaged 15.1 points, 3.5 rebounds and 2.8 assists per game as a freshman during the 2015-16 season, helping head coach Billy Gillispie's squad to a stout 35-3 record.

Earned Second Team NJCAA All-America recognition after leading the Rangers to a fourth-place national finish.

• Showed impressive marksmanship, shooting 45.6 percent from the field and 35.3 percent from three-point territory.

#### HIGH SCHOOL:

■ Helped Homestead High School (Fort Wayne, Ind.) to an Indiana Class 4A State Championship as a senior in 2014-15.

Point guard for head coach Chris Johnson, averaging 16.8 points and 3.6 assists per game in his final high school season.

■ Earned Indiana Junior All-Star honors following his junior season at Penn High School (Mishawaka, Ind.), in which he averaged 17.7 points and 3.3 assists per game.

### PERSONAL:

Son of Scott Geist and Jennifer Perham, with her husband, Glenn Perham.

Born on Jan. 10, 1997, in Elkhart, Ind.

## | JORDAN GEIST - 2017-18 GAME-BY-GAME

<u>Opponent</u>	Min	FG-A	3FG-A	FT-A	0	D	Reb	PF	Α	то	BLK	STL	Pts
lowa State (11/10)	24	2-4	1-3	0-0	1	3	4	1	4	1	0	1	5
Wagner (11/13)	9	0-1	0-1	0-0	0	0	0	0	1	0	0	0	0
at Utah (11/16)	15	2-4	2-3	1-2	0	3	3	1	2	1	0	0	7
Emporia State (11/20)	* 10	0-2	0-2	0-0	2	1	3	0	1	1	0	0	0
vs. Long Beach St. (11/23)	26	4-6	2-3	6-8	2	5	7	1	4	1	0	2	16
vs. St. John's (11/24)	27	2-4	1-2	6-9	2	7	9	2	4	2	0	0	11
vs. West Virginia (11/26)	26	2-8	2-5	2-3	1	5	6	5	4	4	0	1	8
at UCF (11/30)	9	0-1	0-0	0-0	1	0	1	0	1	1	0	0	0
Miami (Ohio) (12/5)	16	0-0	0-0	0-0	1	2	3	3	4	0	0	0	0
Green Bay (12/9)	23	11-14	5-8	1-1	0	3	3	1	1	0	0	1	28
North Florida (12/16)	24	4-7	2-4	1-1	0	5	5	0	1	1	0	3	11
Stephen F. Austin (12/19)	19	0-0	0-0	4-4	2	2	4	2	3	6	0	1	4
vs. Illinois % (12/23)	7	0-1	0-1	0-0	0	1	1	1	0	4	0	0	0
at South Carolina * (1/3)	* 29	3-6	1-2	3-5	0	4	4	3	6	1	0	1	10
Florida * (1/6)	* 28	2-3	1-2	1-2	0	3	3	0	1	2	0	0	6
Georgia * (1/10)	* 34	4-12	0-4	2-3	0	4	4	0	4	0	0	2	10
at Arkansas * (1/13)	* 31	3-7	1-4	0-0	0	1	1	0	3	2	0	1	7
Tennessee * (1/17)	* 33	3-5	1-2	2-2	1	3	4	1	3	3	0	1	9
at Texas A&M * (1/20)	* 25	3-7	0-3	3-4	0	3	3	3	3	0	0	1	9
Auburn * (1/24)	* 31	4-9	2-5	2-2	0	3	3	5	2	3	0	0	12
at Miss. State * (1/27)	* 28	2-8	0-4	1-2	2	5	7	2	4	2	0	1	5
<u>at Alabama * (1/31)</u>	27	1-3	1-1	2-4	0	9	9	2	4	0	0	0	5
Kentucky * (2/3)	-	-	-	-	-	-	-	-	-	-	-	-	-
<u>at Ole Miss * (2/6)</u>	-	-	-	-	-	-	-	-	-	-	-	-	-
Miss. State * (2/10)	-	-	-	-	-	-	-	-	-	-	-	-	-
Texas A&M * (2/13)	-	-	-	-	-	-	-	-	-	-	-	-	-
at LSU * (2/17)	-	-	-	-	-	-	-	-	-	-	-	-	-
<u>Ole Miss * (2/20)</u>	-	-	-	-	-	-	-	-	-	-	-	-	-
<u>at Kentucky * (2/24)</u>	-	-	-	-	-	-	-	-	-	-	-	-	
at Vanderbilt * (2/27)	-	-	-	-	-	-	-	-	-	-	-	-	-
Arkansas * (3/3)	-	-	-	-	-	-	-	-	-	-	-	-	_

### **PRODUCTIVITY & STREAKS**

ACHIEVEMENT	16-17	17-18	CAREER
Scored 10+ points	9	7	16
Scored 15+ points	2	2	4
Scored 20+ points	0	1	1
Hit 2+ 3-pointers	4	6	10
Grabbed 3+ reb.	17	17	34
<u>Grabbed 5+ reb.</u>	6	6	12
Dished 3+ assists	10	13	23
Dished 5+ assists	4	1	5
Multiple steals	4	3	7
Played 20+ minutes	21	15	36
Played 30+ minutes	5	4	9

<b>CAREER STREAK</b>	GAMES	FROM WHEN TO
Scored 10+ points	3	12-21-16 to 1-4-17
Hit 1+ 3-pointer	4	3-4-17 to 11-10-17
Grabbed 4+ rebound	ls 5	2-28-17 to 11-10-17
Played 20+ minutes	9	1-3-19 to present
Played 30+ minutes	3	1-10-18 to 1-17-18

### @MIZZOUHOOPS fy 🖻

																		-	-
#21	JORDAN BARNETT		<b>WT</b> 215	<b>CL</b> Senior		<b>POS</b> rward		<b>OR</b> itality M		HON St. Lo	<b>AETOV</b> Duis, N					s College			DOL exas
		201						2017-18_		S MADE			1-6-18						
		<b>U</b> 201						2017-18_		S ATTEMPT			Times 2						
			LD GOALS 7-18 eer	MADE	9, a	at Texas A&N	_8, Twice /1, 2-8-17	<b>FREE TH</b> 2017-18_ Career	ROWS M	<b>ADE</b> g	, vs. St	John's, 11	-24-17 2 Same (	<b>BLOCKS</b> 2017-18 Career		3	, vs. St. Jo	hn's, 11-	24-17 Same
	MIZZOU	201	7-18		18, vs. We	est Virginia,	11-26-17	2017-18_		TEMPTED	, vs. St. J		-24-17						
		SEASO	N G-GS	MIN	MPG	FG-A	FG%	3FG-A	3FG%	FT-A	FT%	0 D	REB /	AVG PF	FO A	ST / TO	BS/S	ТР	AVG.
	31 4		5* 21-0		8.5	15-45	.333	7-21	.333	3-3	1.000	5 23	28 / 1.	3 11	0	10/9	6/7	40	1.9
B		2015-16	6* 4-0	24	6.0	4-7	.571	2-4	.500	3-4	.750	26	8/2.0	3	0	0/1	0/0	13	3.3
		<u>2016-17</u>	23-13	3 630	27.4	101-231	.437	36-120	.300	43-55	.782	42 90	132 / 5	5.7 47	1	14/30	10 / 14	281	12.2
		2017-18		2 726	33.0	102-218	.468	53-128	.414	51-56	.911	39 91	130 / 5		0	25 / 40	14 / 17	308	14.0
	@JBOUNCE33	TOTAL	70-3	5 1559	22.3	222-501	.443	98-273	.359	100-118	.847	88 210	0 298 / 4	1.3 96	1	49 / 80	30 / 38	642	9.2

#### HONORS:

■ 2017 AdvoCare Invitational All-Tournament Team

#### 2017-18 (SENIOR):

Has sank at least one three-pointer in 17-straight games.

• Averaging 15.6 points over the Tigers' last 17 games after beginning with 8.4 points per game over Mizzou's first five games.

 Fourth game with five-or-more three-pointers with his effort vs. No. 19 Auburn (Jan. 24), hitting on 5-of-8 from deep range.

Fifth career double-double and a return to double-figure

scoring at Arkansas (Jan. 13), recording 12 points and 10 rebounds.
 Hitting on 91.1 percent of his free throws (51-56) through 22

games, after shooting 78.2 percent from the charity stripe as a junior.

■ Posted career-highs in points (28) and three-pointers (6) in Mizzou's narrow setback vs. Florida (Jan. 6).

■ Third double-double of the season and fourth of his career with 19 points and 10 rebounds in the Braggin' Rights Game vs. Illinois (Dec. 23) in his hometown of St. Louis.

■ 21 points (8-18 FG, 3-9 3PT, 2-2 FT) vs. West Virginia (Nov. 26), his fourth career game scoring 20+ points; also 11 rebounds.

#### 2016-17 (JUNIOR):

Led Mizzou with his 12.2 points per game over 23 games.

#### 2015-16 (SOPHOMORE):

■ Sat out as part of transfer requirements for a year-long period, eligible to play in the second half of the 2016-17 season.

### AT TEXAS\*

### 2015-16:

Recorded 12 points and five boards vs. UTSA (Dec. 8).

### 2014-15:

21 appearances as a freshman, averaging 1.9 points per game.

### CHRISTIAN BROTHERS COLLEGE HIGH SCHOOL:

Considered one of the country's Top 100 players,, as he was ranked 70th overall by Rivals.com and 86th by ESPN.com.

Averaged 20.8 points and 8.2 rebounds per game as a senior for CBC High School, leading head coach Justin Tatum's team to a 25-7 record and 2014 Missouri Class 5 State Championship.

### PERSONAL:

■ Full name is Jordan Kahlil Barnett.

■ Son of Karen Barnett and Bob Bonner, and born Dec. 31, 1995, in St. Louis, Mo.

# JORDAN BARNETT - 2017-18 GAME-BY-GAME

Opponent	Min	FG-A	3FG-A	FT-A	0	D	Reb	PF	Α	то	BLK	STL	Pts
Iowa State (11/10)	* 31	5-10	3-7	2-2	1	2	3	2	3	1	1	0	15
Wagner (11/13)	* 23	4-7	1-3	4-5	2	3	5	2	0	1	0	2	13
at Utah (11/16)	* 31	1-6	0-5	2-2	2	3	5	0	1	0	1	0	4
Emporia State (11/20)	* 30	1-7	0-4	2-2	1	1	2	1	2	3	0	1	4
vs. Long Beach St. (11/23)	* 22	3-8	0-3	0-0	1	1	2	2	1	2	0	1	6
vs. St. John's (11/24)	* 35	4-7	2-4	9-10	5	4	9	1	1	2	3	1	19
vs. West Virginia (11/26)	* 37	8-18	3-9	2-2	4	7	11	3	3	3	0	2	21
<u>at UCF (11/30)</u>	* 35	6-12	2-5	3-4	2	4	6	1	2	3	0	0	17
<u>Miami (Ohio) (12/5)</u>	* 31	5-11	5-9	0-0	0	8	8	0	1	2	0	0	15
Green Bay (12/9)	* 32	7-12	5-9	0-0	0	2	2	2	0	0	1	0	19
North Florida (12/16)	* 29	8-12	2-4	0-0	3	8	11	2	1	1	0	2	18
Stephen F. Austin (12/19)	* 34	6-12	4-7	6-6	2	4	6	2	2	2	1	1	22
vs. Illinois % (12/23)	* 40	5-12	2-6	7-7	3	7	10	1	0	2	1	0	19
at South Carolina * (1/3)	* 39	6-9	4-6	3-3	0	2	2	3	1	3	1	2	19
Florida * (1/6)	* 39	8-13	6-9	6-7	2	7	9	2	0	1	0	1	28
<u>Georgia * (1/10)</u>	* 37	2-7	1-5	2-2	2	6	8	1	1	1	2	1	7
at Arkansas * (1/13)	* 33	5-11	2-6	0-0	3	7	10	2	3	2	0	0	12
Tennessee * (1/17)	* 35	4-11	1-6	0-0	1	3	4	1	2	0	1	0	9
at Texas A&M * (1/20)	* 34	2-6	2-4	3-4	1	3	4	0	0	4	2	0	9
Auburn * (1/24)	* 34	7-10	5-8	0-0	2	5	7	2	1	3	0	0	19
at Miss. State * (1/27)	* 35	2-10	1-5	0-0	2	2	4	2	0	2	0	2	5
<u>at Alabama * (1/31)</u>	* 30	3-7	2-4	0-0	0	2	2	3	0	2	0	1	8
Kentucky * (2/3)	-	-	-	-	-	-	-	-	-	-	-	-	-
<u>at Ole Miss * (2/6)</u>	-	-	-	-	-	-	-	-	-	-	-	-	-
Miss. State * (2/10)	-	-	-	-	-	-	-	-	-	-	-	-	-
Texas A&M * (2/13)	-	-	-	-	-	-	-	-	-	-	-	-	-
<u>at LSU * (2/17)</u>	-	-	-	-	-	-	-	-	-	-	-		-
Ole Miss * (2/20)	-	-	-	-	-	-	-	-	-	-	-	-	-
<u>at Kentucky * (2/24)</u>	-	-	-	-	-	-	-	-	-	-	-	-	-
at Vanderbilt * (2/27)	-	-	-	-	-	-	-	-	-	-	-	-	-
Arkansas * (3/3)	-	-	-	-	-	-	-	-	-	-	-	-	-

# **PRODUCTIVITY & STREAKS**

ACHIEVEMENT	14-15	15-16	16-17	17-18	CAREER
Team leading scorer	0	0	8	5	13
Double-double	0	0	1	4	5
Scored 10+ points	1	1	16	14	32
Scored 15+ points	0	0	9	12	21
Scored 20+ points	0	0	3	3	6
Grabbed 5+ reb.	0	1	15	13	29
Grabbed 10+ reb.	0	0	2	4	6
Hit 2+ 3-pointers	2	1	12	15	30
Hit 5+ 3-pointers	0	0	1	4	5
Multiple assists	3	0	4	7	14
Multiple steals	2	0	3	5	10
Played 20+ minutes	2	0	20	21	43
Played 30+ minutes	0	0	10	18	28
Played 40+ minutes	0	0	0	1	1

CAREER STREAK	GAMES	FROM WHEN TO
Scored 10+ points	10	11-24-17 to 1-6-18
Scored 20+ points	2	2-8-17 to 2-11-17
Grabbed 5+ rebound	ls 9	12-29-16 to 1-28-17
Hit 2+ 3-pointers	10	11-24-17 to 1-6-18
Played 30+ minutes	11	12-19-17 to present

### @MIZZOUHOOPS fy©



-10	252	Freshman	Forward	Undec	ided	East St. Lo	ouis, III.	E	ast St. Louis HS	
					<b>3-PT FIELD GOALS</b> 2017-18 Career			N/A ame	<b>REBOUNDS</b> 2017-18 Career	······ /·
GHS	<b>MINUTES</b> 2017-18		32, vs. Illinois,	12-23-17	<b>3-PT FIELD GOALS</b> 2017-18	ATTEMPTED			<b>ASSISTS</b> 2017-18	2, Green Bay, 12-9
ш.	FIFLD GOA	LS MADE			Career	DF		ame	Career	
5	Lareer			_7, Twice Same	Career		4, Florida, 1- S	6-18 ame	2017-18 Career	3, Tw Sa
	2017-18				FREE THROWS ATT 2017-18 Career				STEALS 2017-18 Career	

#### 2017-18 (FRESHMAN):

Dominant in the win at Alabama (Jan. 31), scoring 12 points on 6-for-6 shooting in 14 minutes of action.

2017-18

TOTAL

22-22

22-22

407 18.5

407 18.5

82-134

82-134

.612 0-0

.612 0-0

■ Two blocks for the first time since Mizzou's SEC opener with his two at Mississippi State (Jan. 27).

 Multiple blocks in four-straight games for Mizzou between North Florida (Dec. 16) & South Carolina (Jan. 3).

Season-best four free throw makes vs. Florida (Jan. 6).

Season-high 32 minutes in the Braggin' Rights Game vs. Illinois (Dec. 23), also recording the first two steals of his career.

■ Fifth-straight game scoring in double-figures with 10 points on a perfect 5-for-5 shooting night from the field vs. Stephen F. Austin (Dec. 19), also recording two blocks.

■ 10 points vs. North Florida (Dec. 16), along with two blocks.

■ First career double-double with 12 points and 11 rebounds in the win vs. Green Bay (Dec. 9), setting a season-high in boards.

■ Matched season-highs in points (14), rebounds (7), blocks (3) and field goals (7) in the win at UCF (Nov. 30).

■ 13 points (6-7 FG, 1-4 FT) in 19 minutes of action vs. Emporia State (Nov. 20), also recording a season-high three blocks.

■ Efficient debut as a Tiger, scoring 14 points (7-9 FG) and grabbing seven rebounds in Mizzou's win vs. Iowa State (Nov. 10).

■ 14 points ranks as ninth-most points scored by any Mizzou freshman player in their season debut.

#### **HIGH SCHOOL:**

 Considered a Top 50 recruit nationally by ESPN, Rivals.com, Scout.com and 247Sports.

• Averaged 15.3 points, 11.0 rebounds and 4.0 blocks per game for East St. Louis High School as a senior in 2016-17.

■ Earned First Team All-State recognition from the Illinois Basketball Coaches Association and Associated Press following his final high school campaign.

Played one season at The La Lumiere School, a preparatory academy in La Porte, Indiana, and averaged 13.2 points and 8.2 rebounds as a junior in 2015-16.

■ Helped lead the Lakers to the championship game of the DICK'S Sporting Goods High School Nationals.

• Averaged 9.8 points, 7.2 rebounds and 3.4 blocks per game en route to Illinois Class 4A All-State Honorable Mention recognition from the Associated Press as a sophomore in 2014-15 at East St. Louis High School.

■ Consistent shot-altering presence for his Flyers career, averaging 3.5 blocks per game in three seasons.

#### PERSONAL:

- Son of April Lewis and Jeremiah Tilmon, Sr.
- Born Nov. 25, 1998.

### | JEREMIAH TILMON - 2017-18 GAME-BY-GAME

19-40

19-40

475

.475

43 49 92 / 4.2

43 49 92/4.2

79

79 7

9/45

21/4

9/45 21/4 183

183

8.3

8.3

.000

.000

Opponent	Min	FG-A	3FG-A	FT-A	0	D	Reb	PF	Α	то	BLK	STL	Pts
lowa State (11/10)	* 25	7-9	0-0	0-0	2	5	7	3	1	1	1	0	14
Wagner (11/13)	* 10	3-4	0-0	1-2	1	1	2	5	1	3	0	0	7
at Utah (11/16)	* 6	0-3	0-0	2-4	1	1	2	5	0	1	0	0	2
Emporia State (11/20)	* 19	6-7	0-0	1-4	3	2	5	4	0	3	3	0	13
vs. Long Beach St. (11/23)	* 17	4-4	0-0	1-1	2	1	3	3	0	3	1	0	9
vs. St. John's (11/24)	* 16	2-4	0-0	3-4	3	2	5	3	0	2	0	0	7
vs. West Virginia (11/26)	* 21	3-6	0-0	2-5	1	2	3	4	0	1	0	0	8
at UCF (11/30)	* 23	7-12	0-0	0-2	4	3	7	3	1	1	3	0	14
Miami (Ohio) (12/5)	* 25	6-11	0-0	0-0	2	4	6	1	0	0	1	0	12
Green Bay (12/9)	* 23	5-10	0-0	2-2	7	4	11	2	2	2	0	0	12
North Florida (12/16)	* 19	5-7	0-0	0-0	1	4	5	2	0	3	2	0	10
Stephen F. Austin (12/19)	* 21	5-5	0-0	0-0	1	3	4	4	1	1	2	0	10
vs. Illinois % (12/23)	* 32	3-5	0-0	1-2	4	3	7	3	1	2	2	2	7
at South Carolina * (1/3)	* 11	1-2	0-0	0-2	2	0	2	5	0	3	2	0	2
Florida * (1/6)	* 8	2-3	0-0	4-5	1	0	1	5	0	1	0	0	8
Georgia * (1/10)	* 20	5-9	0-0	0-0	1	2	3	2	0	1	0	1	10
at Arkansas * (1/13)	* 18	2-6	0-0	0-2	2	2	4	5	0	3	0	0	4
Tennessee * (1/17)	* 24	3-5	0-0	1-2	1	0	1	4	1	4	0	0	7
at Texas A&M * (1/20)	* 24	4-9	0-0	1-2	1	4	5	5	0	0	1	1	9
Auburn * (1/24)	* 7	0-0	0-0	0-0	0	1	1	4	0	3	0	0	0
at Miss. State * (1/27)	* 24	3-7	0-0	0-0	3	2	5	2	0	4	2	0	6
at Alabama * (1/31)	* 14	6-6	0-0	0-1	0	3	3	5	1	3	1	0	12
Kentucky * (2/3)	-	-	-	-	-	-	-	-	-	-	-	-	-
at Ole Miss * (2/6)	-	-	-	-	-	-	-	-	-	-	-	-	-
Miss. State * (2/10)	-	-	-	-	-	-	-	-	-	-	-	-	-
Texas A&M * (2/13)	-	-	-	-	-	-	-	-	-	-	-	-	-
at LSU * (2/17)	-	-	-	-	-	-	-	-	-	-	-	-	-
<u>Ole Miss * (2/20)</u>	-	-	-	-	-	-	-	-	-	-	-	-	-
at Kentucky * (2/24)	-	-	-	-	-	-	-	-	-	-	-	-	-
at Vanderbilt * (2/27)	-	-	-	-	-	-	-	-	-	-	-	-	-
Arkansas * (3/3)	-	-	-	-	-	-	-	-	-	-	-	-	-

### **PRODUCTIVITY & STREAKS**

ACHIEVEMENT	17-18	CAREER
Scored 10+ points	9	9
Scored 15+ points	0	0
Hit 5+ FGs	9	9
Attempted 5+ FGs	15	15
Grabbed 5+ reb.	10	10
Multiple blocks	7	7
Played 20+ minutes	11	11
Played 30+ minutes	1	1

CAREER STREAK	GAMES	FROM WHEN TO
Scored 10+ points	5	11-30-17 to 12-19-17
Grabbed 5+ rebound	ls 4	11-30-17 to 12-16-17
Multiple blocks	4	12-16-17 to 1-3-18
Played 20+ minutes	4	11-26-17 to 12-9-17

### @MIZZOUHOOPS fy©



	HIGH SCHOOL Blue Springs Sout		<b>)R</b> Management	MAJO Sport N	<b>POS</b> Forward	<b>CL</b> Junior	<b>WT</b> 238	<b>HT</b> 6-7
	REBOUNDS	IADE	3-PT FIELD GOALS				POINTS	
10, vs. Tennessee, 1-17-	2017-18	2, 3 Times	2017-18	io), 12-5-17	_20, vs. Miami (Ohio		2017-18	
11, Auburn, 1-9-	Career	5, vs. Auburn, 3-8-17	Career	ourn, 3-8-17	30, vs. Aubu		Career	40
	ASSISTS	TTEMPTED	3-PT FIELD GOALS				MINUTES	ES
2, vs. Long Beach State, 11-23-	2017-18	4, at Utah, 11-16-17	2017-18	ma, 1-31-18	34, at Alabam		2017-18	Ū
4, at Texas A&M, 2-8-	Career	9, vs. Auburn, 3-8-17	Career	er, 11-17-16	40, vs. Xavier		Career	Ĩ
	BLOCKS	)E	FREE THROWS MA			LS MADE	FIELD GOA	ш
1, 5 Tim	2017-18	6, 5 Times	2017-18	6, Twice			2017-18	Σ
2, Tw	Career	11, vs. Xavier, 11-17-16	Career	iss, 1-21-17	11, Ole Mis		Career	A
	STEALS	EMPTED	FREE THROWS ATT		ED	LS ATTEMPT	FIELD GOA	U
3, Iowa State, 11-10-	2017-18	8, Auburn, 1-24-18	2017-18	's, 11-24-17	11, vs. St. John's		2017-18	
Sar	Career	12, Twice	Career	ourn, 3-8-17	19, vs. Aubu		Career	

<b>SEASON</b>	G-GS	MIN	MPG	FG-A	FG%	3FG-A	3FG%	FT-A	FT%	0	D	<b>REB / AVG</b>	PF	<b>FO</b>	AST / TO	BS/S	TP	AVG.
<u>2015-16</u>	31-31	767	24.7	120-258	.465	13-41	.317	102-122	.836	40	104	144 / 4.6	52	1	13 / 49	4/12	355	11.5
2016-17	32-32	946	29.6	132-323	.409	20-62	.323	92-125	.736	58	133	191 / 6.0	77	1	30 / 56	10/12	376	11.8
2017-18	22-15	573	26.0	62-147	.422	10-36	.278	64-76	.842	37	67	104 / 4.7	49	2	14/32	5/9	198	9.0
TOTAL	85-78	2286	26.9	314-728	.431	43-139	.309	258-323	.799	135	304	439 / 5.2	178	4	57 / 137	19 / 33	929	10.9

#### **HONORS**:

■ 2016 SEC All-Freshman Team

### 2017-18 (JUNIOR):

Third career double-double off the bench in win vs. No. 21 Tennessee (Jan. 17), recording 12 points and 10 rebounds.

- Came off bench and helped Mizzou put away Georgia (Jan.
- 10), scoring nine second-half points.
- Seventh career 20-point game with 20 vs. Miami (Ohio) on Dec. 5, making 6-of-8 FG attempts and 6-of-6 FT attempts.

 Second game of season hitting multiple three-pointers with his 2-of-3 outside shooting effort vs. West Virginia (Nov. 26).

 Earned a starting nod vs. Wagner (Nov. 13) after big debut game vs. Iowa State (Nov. 10), recording 12 points and five rebounds while shooting a perfect 4-of-4 from the field.

■ Led Mizzou in scoring (17) and rebounding (8) in seasonopening win vs. Iowa State (Nov. 10), all while coming off the bench for 29 minutes.

#### 2016-17 (SOPHOMORE):

■ Career-high 30 points and the game-winning, buzzer-beating three-pointer in overtime to defeat Auburn (March 8) in the opening round of the SEC Tournament in Nashville.

■ Averaged 11.8 points and 6.0 rebounds per game, a teambest mark in boards for the overall season and SEC play (5.7).

■ His 30-point outburst vs. Auburn was Mizzou's first 30-point game since the second-to-last game of 2013-14.

#### 2015-16 (FRESHMAN):

Posted the sixth-best scoring campaign for a Mizzou freshman in program history with 355 points (11.5 points per game).

- Most prolific Mizzou freshman scorer since the 1993-94 season when Kelly Thames scored 12.2 points per game.
- Named to 2016 SEC All-Freshman Team after averaging 11.2 points and 4.7 rebounds per game during Mizzou's SEC schedule.

#### **BLUE SPRINGS SOUTH HIGH SCHOOL:**

■ Averaged 20.1 points and 7.8 rebounds per game while shooting 53.4 percent from the floor as a senio.

- Led South to its first Missouri Class 5 State Championship in school history at Mizzou Arena as a senior.
- Was a 2015 Missouri Class 5 All-State selection.
- Kansas City Star's 2015 All-Metro Player of the Year.

#### **PERSONAL:**

- Son of Kevin and Vicki Puryear.
- Born Nov. 18, 1996, in New Brunswick, N.J.
- Grew up dreaming of chance to play at Mizzou.

### KEVIN PURYEAR - 2017-18 GAME-BY-GAME

<u>Opponent</u>	Min	FG-A	3FG-A	FT-A	0	D	Reb	PF	Α	т0	BLK	STL	Pts
Iowa State (11/10)	29	6-7	2-2	3-5	0	8	8	2	1	5	0	3	17
Wagner (11/13)	* 25	4-4	1-1	3-6	0	5	5	1	0	2	0	1	12
at Utah (11/16)	* 28	4-9	1-4	2-2	1	3	4	1	0	3	0	0	11
Emporia State (11/20)	* 25	4-9	0-1	5-5	6	2	8	2	1	2	0	1	13
vs. Long Beach St. (11/23)	* 17	3-7	0-1	2-2	1	2	3	5	2	1	0	1	8
vs. St. John's (11/24)	* 30	4-11	1-3	6-7	3	2	5	3	0	1	1	1	15
vs. West Virginia (11/26)	* 28	4-6	2-3	3-4	5	2	7	4	0	1	0	0	13
at UCF (11/30)	* 31	2-8	0-2	0-0	1	2	3	0	0	0	0	1	4
Miami (Ohio) (12/5)	* 30	6-8	2-3	6-6	1	4	5	1	1	0	1	0	20
Green Bay (12/9)	* 18	2-4	0-1	0-1	1	1	2	5	0	0	0	0	4
North Florida (12/16)	* 22	2-9	0-0	0-0	2	5	7	2	1	4	1	0	4
Stephen F. Austin (12/19)	* 26	1-4	0-1	4-5	1	3	4	2	1	1	0	0	6
vs. Illinois % (12/23)	* 27	2-4	0-2	2-2	1	2	3	2	1	1	0	0	6
at South Carolina * (1/3)	* 33	2-6	0-1	2-2	3	3	6	3	2	0	1	0	6
Florida * (1/6)	* 28	2-7	0-1	1-1	0	3	3	2	0	2	0	0	5
Georgia * (1/10)	22	3-8	1-3	2-2	3	0	3	1	1	2	0	0	9
at Arkansas * (1/13)	19	0-2	0-0	6-6	0	1	1	3	0	2	0	0	6
Tennessee * (1/17)	26	3-5	0-1	6-6	1	9	10	2	1	0	0	1	12
at Texas A&M * (1/20)	28	3-8	0-1	2-2	2	2	4	1	0	1	0	0	8
Auburn * (1/24)	23	2-9	0-1	6-8	0	2	2	2	1	0	1	0	10
at Miss. State * (1/27)	24	3-7	0-1	1-2	1	4	5	2	0	1	0	0	7
<u>at Alabama * (1/31)</u>	* 34	0-5	0-3	2-2	4	2	6	3	1	3	0	0	2
Kentucky * (2/3)	-	-	-	-	-	-	-	-	-	-	-	-	-
<u>at Ole Miss * (2/6)</u>	-	-	-	-	-	-	-	-	-	-	-	-	-
Miss. State * (2/10)	-	-	-	-	-	-	-	-	-	-	-	-	-
Texas A&M * (2/13)	-	-	-	-	-	-	-	-	-	-	-	-	-
<u>at LSU * (2/17)</u>	-	-	-	-	-	-	-	-	-	-	-	-	-
Ole Miss * (2/20)	-	-	-	-	-	-	-	-	-	-	-	-	-
<u>at Kentucky * (2/24)</u>	-	-	-	-	-	-	-	-	-	-	-	-	-
at Vanderbilt * (2/27)	-	-	-	-	-	-	-	-	-	-	-	-	-
Arkansas * (3/3)	-	-	-	-	-	-	-	-	-	-	-	-	-

### **PRODUCTIVITY & STREAKS**

ACHIEVEMENT Double-double	<b>15-16</b>	<b>16-17</b>	<b>17-18</b>	CAREER
Scored 10+ points	21	20	9	<u> </u>
Scored 15+ points	7	9	3	19
Scored 20+ points	3	3	1	7
Grabbed 5+ reb.	18	24	10	52
Grabbed 10+ reb.	1	1	1	3
Hit 2+ 3-pointers	3	3	3	9
Multiple blocks	0	2	0	2
Multiple steals	3	1	1	5
Played 20+ minutes	25	31	19	75
Played 30+ minutes	6	16	5	27
Played 40+ minutes	0	1	0	1

CAREER STREAK	GAMES	FROM WHEN TO
Scored 10+ points	7	3-4-17 to 11-20-17
Grabbed 5+ rebound	ds 11	11-26-16 to 1-10-17
Hit 2+ 3-pointers	3	2-4-17 to 2-11-17
Played 30+ minutes	4	12-29-16 to 1-10-17

### @MIZZOUHOOPS f y 🖸



	<b>HIGH SCHOOL</b> Beaver Dam HS		ion Beaver Dam,	MAJC Comm	<b>POS</b> Forward	<b>CL</b> Junio	<b>WT</b> 219
	REBOUNDS		IELD GOALS MADE				POINTS
		1, 3 times	8	3, 3 times	3		2017-18
3, Twid	Career	1, 4 times		12-29-15	Arkansas-Pine Bluff,		Career
	ASSISTS		IELD GOALS ATTEMPTED				MINUTES
N/	2017-18	1, 3 times	8	11-13-17	4, Wagner,		2017-18
N/					12, at Alabam		
	BLOCKS		HROWS MADE			ALS MADE	FIELD GO
N/	2017-18	N/A	8	, 3 times	1		2017-18
2, Arkansas-Pine Bluff, 12-29-1							
	STEALS		HROWS ATTEMPTED		ED	ALS ATTEM	FIELD GO
1, North Florida, 12-16-1	2017-18	N/A	8	, 4 times	1		2017-18
1, 3 time							

.000

.000

.000

.000

1 7

3 0

0 0

47

8/1.1

3/0.3

0/0.0

11/0.5

0

0

3

0 0

6 0 0/0 2/1

0 / 00 / '

0/0 0/1 9

0/0 2/3

#### 2017-18 (JUNIOR):

Sidelined for the remainder of the season due to a leg injury. Scored in back-to-back games for the first time in his career 

7-0

10-0

4-0

21-0

25 3.6

22

11

58 2.8

2.2

2.8

4-8

1 - 5

3-4

8-17

.500 1-4

200 0-2

.750

.471 4-9

3-3

with his three points (1-1 3PT) vs. North Florida (Dec. 16).

Drilled his only shot attempt, a straight-away three-pointer, during the final two minutes of the win vs. Green Bay (Dec. 9), helping the Tigers reach 100 points for the first time since the 2012-13 season.

Sank his second career three-pointer on the first shot attempt of his junior season in the win vs. Wagner (Nov. 13).

#### 2016-17 (SOPHOMORE):

Saw time in 10 games, including seven SEC contests. 

Made appearances in the majority of the Tigers' road conference games, including at Arkansas (Jan. 14), at Florida (Feb. 2), at Texas A&M (Feb. 8), at Tennessee (Feb. 18) and at Auburn (March 4).

Season-high seven minutes of action at Florida (Feb. 2), snagging one steal.

■ Made season debut in Mizzou's season-opening win vs. Alabama A&M (Nov. 13), playing six minutes and recording one rebound.

#### 2015-16 (FRESHMAN):

Appeared in seven games, shooting 4-of-8 from the field for the season with eight total rebounds.

Scored his first career points on a three-pointer in his first minute of collegiate action at No. 13 Arizona (Dec. 13).

■ Six points (3-of-4 FG) in just five minutes to close out the 78-25 win vs. Arkansas-Pine Bluff (Dec. 29), including three rebounds

and two blocks.

Season-high 12 minutes of action off the bench at Alabama (Feb. 6), recording a season-best three rebounds.

#### **HIGH SCHOOL:**

Averaged 17.0 points and 7.5 rebounds per game and led Beaver Dam (Wis.) High School to a 19-win season as a senior. ■ Named First Team All-State in Wisconsin's Division 2 by the Wisconsin Basketball Coaches Association (WBCA) as a senior.

■ Played three seasons at Lake Forest High School in Illinois before transferring to Beaver Dam in Wisconsin as a senior.

#### **PERSONAL:**

Born on March 21, 1997, in Milwaukee, Wis. 

Son of John and Jamie Wolf. 

Father, John was a walk-on basketball player at Marguette

from 1988-90.

Favorite movie is Star Wars.

### ADAM WOLF - 2017-18 GAME-BY-GAME

.250 0-0

.000 0-0

1.000 0-0

.444 0-0

Opponent	Min	FG-A	3FG-A	FT-A	0	D	Reb	PF	Α	т0	BLK	STL	Pts
Iowa State (11/10)	DNP	- Coach De	ecision										
Wagner (11/13)	4	1-1	1-1	0-0	0	0	0	0	0	0	0	0	3
at Utah (11/16)	DNP	- Coach De	ecision										
Emporia State (11/20)	DNP	- Coach De	ecision										
vs. Long Beach St. (11/23)	2	0-1	0-0	0-0	0	0	0	0	0	0	0	0	0
vs. TBD (11/24)	DNP	- Coach De	ecision										
vs. TBD (11/26)	DNP	- Coach De	ecision										
at UCF (11/30)	DNP	- Coach De	ecision										
Miami (Ohio) (12/5)	DNP	- Coach De	ecision										
Green Bay (12/9)	2	1-1	1-1	0-0	0	0	0	0	0	0	0	0	3
North Florida (12/16)	3	1-1	1-1	0-0	0	0	0	0	0	0	0	1	3
Stephen F. Austin (12/19)	DNP	- Coach De	ecision										
vs. Illinois % (12/23)	DNP	- Coach De	ecision										
at South Carolina * (1/3)	DNP	- Coach De	ecision										
Florida * (1/6)		- Coach De	ecision										
<u>Georgia * (1/10)</u>	DNP	- Injury											
at Arkansas * (1/13)	DNP	- Injury											
Tennessee * (1/17)	DNP	- Injury											
at Texas A&M * (1/20)	DNP	- Injury											
Auburn * (1/24)	DNP	- Injury											
at Miss. State * (1/27)	DNP	- Injury											
at Alabama * (1/30)	DNP	- Injury											
Kentucky * (2/3)	-	-	-	-	-	-	-	-	-	-	-		-
<u>at Ole Miss * (2/6)</u>	-	-	-	-	-	-	-	-	-	-	-		-
Miss. State * (2/10)	-	-	-	-	-	-	-	-	-	-	-		-
Texas A&M * (2/13)	-	-	-	-	-	-	-	-	-	-	-		-
at LSU * (2/17)	-	-	-	-	-	-	-	-	-	-	-		-
<u>Ole Miss * (2/20)</u>	-	-	-	-	-	-	-	-	-	-	-		-
<u>at Kentucky * (2/24)</u>	-	-	-	-	-	-	-	-	-	-	-		-
at Vanderbilt * (2/27)	-	-	-	-	-	-	-	-	-	-	-		-
Arkansas * (3/3)	-	-	-	-	-	-	-	-	-	-	-		-

### PRODUCTIVITY

ACHIEVEMENT	15-16	16-17	17-18	CAREER
Scored 5+ points	1	0	0	1
Multiple rebounds	3	1	0	4
Played 5+ minutes	2	2	1	5
Played 10+ minutes	1	0	0	1

0.2

2.3

1.0

### *@MIZZOUHOOPS* f ♥ ◎



<b>HT</b> 6-4	<b>WT</b> 208	<b>CL</b> Junior	<b>POS</b> Guard	<b>MAJO</b> Educat		HOMETOWN Pacific, Mo.	HIGH SCHOOL Pacific HS	
	POINTS				<b>3-PT FIELD GOALS</b>		REBOUNDS	
								_ 6, vs. Long Beach State, 11-23-17
	Career		16, vs. Aubur	rn, 3-8-17	Career	5, vs. Auburn, 3-8-17	Career	Same
<u>0</u>	MINUTEO					ATTEMPTED	ACCICTC	
	MINUTES		07	4 94 49	3-PT FIELD GOALS		ASSISTS	0 1 0 10 14 00 47
U	2017-18		27, at Alabama	a, 1-31-18	2017-18			_ 3, vs. Long Beach State, 11-23-17
코	Career		27, at Alabama :	37, Twice	Career	7, 7 times	Career	5, Alabama A&M, 11-13-16
					FREE THROWS MA	DE	BLOCKS	
5	2017-18			4. Twice	2017-18	N/A	2017-18	N/A
						3, NC Central, 11-28-16		
3								
0	FIELD GOALS	S ATTEMPTED			FREE THROWS ATT	EMPTED	STEALS	
	2017-18	8, vs.	Long Beach State,	11-23-17	2017-18	4, Emporia State, 11-20-17	2017-18	2, Twice
	Career		10, NC Central,	11-28-16	Career	4, Twice	Career	3, Twice

<b>SEASON</b>	G-GS	MIN	MPG	FG-A	FG%	3FG-A	3FG%	FT-A	FT%	0 D	REB / AVG	PF	FO	AST / TO	BS/S	TP	AVG.
2015-16	31-3	534	17.2	45-138	.326	30-110	.273	5-8	.625	7 29	36 / 1.2	37	0	24 / 14	1/10	125	4.0
2016-17	32-17	759	23.7	58-160	.363	44-132	.333	20-24	.833	6 51	57 / 1.8	66	1	42 / 26	8/23	180	5.6
2017-18	22-4	295	13.4	22-56	.393	16-49	.327	0-7	.000	2 29	31 / 1.4	21	0	20/16	0/10	60	2.7
TOTAL	85-24	1588	18.7	125-354	.353	90-291	.309	25-39	.641	15 10	9 124 / 1.5	124	1	86 / 56	9 / 43	365	4.3

#### HONORS:

- 2015-16 First-Year SEC Academic Honor Roll
- 2016-17 SEC Winter Academic Honor Roll

#### 2017-18 (JUNIOR):

■ Conference season-high of 10 points on the road at Mississippi State (Jan. 27), shooting a perfect 4-for-4 from the field and 2-for-2 from deep range.

■ Season-high 11 points (4-8 FG, 3-7 3PT) in the win vs. Long Beach State (Nov. 23) at the AdvoCare Invitational.

Matched career-best with five rebounds and made 2+ threepointers (2-6 3PT) for the 20th time in his career in 22 minutes off the bench vs. Emporia State (Nov. 20).

■ Earned start for the season-opener vs. Iowa State (Nov. 10) for his first start since Feb. 21, 2017, vs. Kentucky.

#### 2016-17 (SOPHOMORE):

• Averaged 5.6 points, 1.8 rebounds and 1.3 assists per game while appearing in all 32 games with 17 starts.

■ Ended his 2016-17 campaign with a career-best effort, scoring a career-high 16 points behind a career-best five three-pointers in the SEC Tournament victory over Auburn (March 8) in Nashville.

■ Sank 44 three-pointers as a sophomore, a total that ranked third-best on the squad.

#### 2015-16 (FRESHMAN):

Appeared in all 31 games for Mizzou in his first collegiate campaign, including three starts late in the Tigers' SEC schedule.

#### **PACIFIC HIGH SCHOOL:**

 Averaged 23.5 points and 7.3 rebounds per game for Pacific (Mo.) High School as a senior.

 Became the all-time leading scorer in Pacific history, snapping a record that stood since 1954.

- Reached 1,000 career points in just 58 games
- Named Missouri Class 4 Co-Player of the Year.
- Was a MBCA Class 4 All-State selection.
- Added academic all-conference honors as a senior.

 Also competed in golf in high school, receiving first team allconference recognition.

#### **PERSONAL:**

- Son of John and Lori VanLeer.
- Born on May 25, 1996, in Beaufort, Mo.
- Has been a fan of Mizzou Basketball since childhood.
- Has a younger brother named Cameron.

Avid golfer who sank the first hole-in-one of his golf career on an off day of Mizzou's first week of official 2016-17 practices.

### **CULLEN VANLEER - 2017-18 GAME-BY-GAME**

Opponent	Min	FG-A	3FG-A	FT-A	0 D	Reb	PF	Α	то	BLK	STL	Pts
Iowa State (11/10)	* 15	0-1	0-1	0-0	0 0	0	1	1	1	0	2	0
Wagner (11/13)	* 26	3-4	1-2	0-2	03	3	4	2	1	0	1	7
at Utah (11/16)	* 11	0-2	0-2	0-0	0 1	1	0	0	0	0	1	0
Emporia State (11/20)	22	3-7	2-6	0-4	1 4	5	1	0	2	0	0	8
vs. Long Beach St. (11/23)	21	4-8	3-7	0-0	06	6	1	3	0	0	0	11
vs. St. John's (11/24)	14	1-4	1-4	0-0	0 1	1	0	1	1	0	1	3
vs. West Virginia (11/26)	11	1-4	1-4	0-0	0 0	0	0	1	1	0	0	3
at UCF (11/30)	9	0-2	0-2	0-0	0 0	0	0	2	0	0	0	0
<u> Miami (Ohio) (12/5)</u>	14	0-1	0-1	0-0	0 0	0	3	1	0	0	2	0
Green Bay (12/9)	9	0-2	0-2	0-0	0 0	0	1	0	0	0	0	0
North Florida (12/16)	25	2-4	2-4	0-0	0 1	1	1	2	0	0	0	6
Stephen F. Austin (12/19)	5	0-0	0-0	0-0	0 0	0	1	0	0	0	0	0
vs. Illinois % (12/23)	1	0-0	0-0	0-0	0 0	0	0	0	0	0	0	0
at South Carolina * (1/3)	2	0-0	0-0	0-0	0 0	0	0	0	0	0	0	0
Florida * (1/6)	11	1-1	1-1	0-0	04	4	0	1	1	0	0	3
<u>Georgia * (1/10)</u>	7	0-1	0-1	0-0	0 0	0	0	1	1	0	0	0
at Arkansas * (1/13)	14	1-4	1-4	0-0	0 0	0	2	1	1	0	0	3
Tennessee * (1/17)	6	0-0	0-0	0-0	0 0	0	0	0	0	0	0	0
at Texas A&M * (1/20)	15	1-2	1-1	0-1	03	3	0	0	0	0	0	3
Auburn * (1/24)	11	0-1	0-1	0-0	1 2	3	0	0	4	0	0	0
at Miss. State * (1/27)	19	4-4	2-2	0-0	0 2	2	3	2	2	0	1	10
<u>at Alabama * (1/31)</u>	* 27	1-4	1-4	0-0	0 2	2	3	2	1	0	2	3
Kentucky * (2/3)	-	-	-	-		-	-	-	-	-	-	
<u>at Ole Miss * (2/6)</u>	-	-	-	-		-	-	-	-	-	-	
Miss. State * (2/10)	-	-	-	-		-	-	-	-	-	-	
Texas A&M * (2/13)	-	-	-	-		-	-	-	-	-	-	
<u>at LSU * (2/17)</u>	-	-	-	-		-	-	-	-	-	-	
Ole Miss * (2/20)	-	-	-	-		-	-	-	-	-	-	
<u>at Kentucky * (2/24)</u>	-	-	-	-		-	-	-	-	-	-	
at Vanderbilt * (2/27)	-	-	-	-		-	-	-	-	-	-	
Arkansas * (3/3)	-	-	-	-		-	-	-	-	-	-	

### **PRODUCTIVITY & STREAKS**

ACHIEVEMENT	15-16	16-17	17-18	CAREER
Scored 10+ points	3	7	2	12
Dished 3+ assists	1	6	1	8
Grabbed 3+ reb.	6	9	4	19
Hit 2+ 3-pointers	7	12	4	23
Multiple steals	3	5	1	9
Played 20+ minutes	9	24	5	38
Played 30+ minutes	2	10	0	12

CAREER STREAK	GAMES	FROM WHEN TO
Scored 10+ points	2	3-8-17 to 3-9-17
Hit 2+ 3-pointers	2	5 times
Played 30+ minutes	6	11-17-16 to 12-3-16
· · ·		

GAME-BY-GAME RESULTS

<b>RECORD:</b> ALL GAMES CONFERENCE NON-CONFERE	OVERALL 14-8 4-5 INCE 10-3	<b>HOME</b> 9-2 2-2 7-0	<b>AWAY</b> 3-4 2-3 1-1	NEUT	<b>RAL</b> 2-2 0-0 2-2			
11-10-17 8:0	05 PM	<b>OPPONENT</b> IOWA STATE		W/L W	<b>SCORE</b> 74-59	<b>ATTENDANCE</b> 15061	<b>HIGH POINTS</b> (17)PURYEAR, Kevin	HIGH REBOUNDS (8)PURYEAR, Kevin
11-13-17 8:0	05 PM	WAGNER		W	99-55	15061	(23)ROBERTSON, Kassius	(8)PORTER, Jontay (8)NIKKO, Reed
11-16-17 7:0	06 PM	at Utah		L	59-77	12064	(12)ROBERTSON, Kassius	(9)NIKKO, Reed
11-20-17 7:0	02 PM	EMPORIA STAT	E	W	67-62	15061	(13)PURYEAR, Kevin (13)TILMON, Jeremiah	(11)PORTER, Jontay
		vs Long Beach	St.	W	95-58		(16)GEIST, Jordan	(7)GEIST, Jordan
		vs St. John's		W	90-82		(19)BARNETT, Jordan	(9)GEIST, Jordan (9)BARNETT, Jordan
		vs West Virgini	а	L	79-83	2591	(21)BARNETT, Jordan	(11)BARNETT, Jordan
		at UCF		W	62-59	5122	(19)ROBERTSON, Kassius	(7)TILMON, Jeremiah
12-5-17 8:0	01 PM	MIAMI (OHIO)		W	70-51	15061	(20)PURYEAR, Kevin	(8)BARNETT, Jordan (8)PORTER, Jontay
		GREEN BAY		W	100-77	15061	(28)GEIST, Jordan	(11)TILMON, Jeremiah
		NORTH FLORID		W	85-51	15061	(18)BARNETT, Jordan	(11)BARNETT, Jordan
		STEPHEN F. AU	STIN	W	82-81	15061	(23)ROBERTSON, Kassius	(6)BARNETT, Jordan
		vs Illinois		L	64-70	21289	(22)ROBERTSON, Kassius	(10)BARNETT, Jordan
		* at South Card	olina	W	79-68	9846	(23)ROBERTSON, Kassius	(7)PORTER, Jontay
		* FLORIDA		L	75-77	15061	(28)BARNETT, Jordan	(9)BARNETT, Jordan
		* GEORGIA		W	68-56	15061	(15)ROBERTSON, Kassius (15)PORTER, Jontay	(10)PORTER, Jontay
		* at Arkansas		L	63-65	18297	(26)ROBERTSON, Kassius	(10)BARNETT, Jordan
		* TENNESSEE		W	59-55	15061	(12)PURYEAR, Kevin	(10)PURYEAR, Kevin
		* at Texas A&N	/	L	49-60	11704	(9)GEIST, Jordan (9)TILMON, Jeremiah (9)BARNETT, Jordan	(7)ROBERTSON, Kassius
		* AUBURN		L	73-91	15061	(21)ROBERTSON, Kassius	(8)PORTER, Jontay
		* at Mississipp	i State	L	62-74	7169	(20)ROBERTSON, Kassius	(7)GEIST, Jordan
1-31-18 8:0	05 p.m.	* at Alabama		W	69-60	11603	(22)ROBERTSON, Kassius	(9)GEIST, Jordan

# *@MIZZOUHOOPS* f y ⊙

### POINTS-REBOUNDS-ASSISTS

			01	03	05	10	11	13	14	15	21	23	24	32	33	55
Opponent	DATE	RESULT	PHILLIPS	ROBERTSON	SMITH	RAU	PORTER, J	PORTER, M	NIKKO	GEIST	BARNETT	TILMON	PURYEAR	WOLF	VANLEER	HARRIS
IOWA STATE	11-10-17	74-59 W	3-1-0	11-5-2	DNP	DNP	5-4-3	2-2-0	0-0-0	5-4-4	15-3-3	14-7-1	17-8-1	DNP	0-0-1	2-3-2
WAGNER	11-13-17	99-55 W	12-2-5	23-0-3	DNP	3-1-1	11-8-4	DNP	8-8-0	0-0-1	13-5-0	7-2-1	12-5-0	3-0-0	7-3-2	0-0-0
<u>at Utah</u>	11-16-17	59-77 L	5-1-1	12-2-5	DNP	DNP	6-5-1	DNP	8-9-0	7-3-2	4-5-1	2-2-0	11-4-0	DNP	0-1-0	4-2-1
EMPORIA STATE	11-20-17	67-62 W	0-1-2	6-3-1	DNP	DNP	11-11-0	DNP	8-4-0	0-3-1	4-2-2	13-5-0	13-8-1	DNP	8-5-0	4-1-4
<u>vs Long Beach St</u>	. 11-23-27	95-58 W	5-1-0	13-3-1	DNP	DNP	15-5-1	DNP	1-2-1	16-7-4	6-2-1	9-3-0	8-3-2	0-0-0	11-6-3	11-3-9
<u>vs St. John's</u>	11-24-17	90-82 W	2-3-5	17-2-5	DNP	DNP	16-5-3	DNP	0-1-0	11-9-4	19-9-1	7-5-0	15-5-0	DNP	3-1-1	0-1-1
<u>vs West Virginia</u>	11-26-17	79-83 L	2-2-3	13-2-4	DNP	DNP	9-9-2	DNP	0-1-0	8-6-4	21-11-3	8-3-0	13-7-0	DNP	3-0-1	2-3-1
at UCF	11-30-17	62-59 W	5-2-3	19-2-3	DNP	DNP	0-5-0	DNP	3-4-0	0-1-1	17-6-2	14-7-1	4-3-0	DNP	0-0-2	0-1-3
MIAMI (OHIO)	12-5-17	70-51 W	0-1-1	17-1-3	DNP	DNP	2-8-2	DNP	0-1-1	0-3-4	15-8-1	12-6-0	20-5-1	DNP	0-0-1	4-4-3
GREEN BAY	12-9-17	100-77 W	3-4-4	9-1-1	DNP	2-0-0	12-8-4	DNP	0-0-0	28-3-1	19-2-0	12-11-2	4-2-0	3-0-0	0-0-0	8-6-3
NORTH FLORIDA	12-16-17	85-51 W	0-0-0	11-0-1	DNP	2-0-0	6-10-5	DNP	12-5-1	11-5-1	18-11-1	10-5-0	4-7-1	3-0-0	6-1-2	2-4-7
SFA	12-19-17	82-81 W	7-1-1	23-0-3	DNP	DNP	4-5-1	DNP	0-0-0	4-4-3	22-6-2	10-4-1	6-4-1	DNP	0-0-0	6-1-5
vs Illinois	12-23-17	64-70 L	0-3-2	22-3-1	DNP	DNP	0-5-0	DNP	0-0-0	0-1-0	19-10-0	7-7-1	6-3-1	DNP	0-0-0	10-4-2
at South Carolina	1-3-18	79-68 W	0-1-1	23-1-1	DNP	DNP	19-7-1	DNP	0-2-0	10-4-6	19-2-1	2-2-0	6-6-2	DNP	0-0-0	0-1-3
FLORIDA	1-6-18	75-77 L	2-0-0	12-1-0	DNP	DNP	9-7-6	DNP	2-1-1	6-3-1	28-9-0	8-1-0	5-3-0	DNP	3-4-1	DNP
GEORGIA	1-10-18	68-56 W	0-2-1	15-5-1	DNP	DNP	15-10-1	DNP	2-1-0	10-4-4	7-8-1	10-3-0	9-3-1	DNP	0-0-1	DNP
at Arkansas	1-13-18	63-65 L	0-0-3	26-8-1	DNP	DNP	5-3-2	DNP	0-1-0	7-1-3	12-10-3	4-4-0	6-1-0	DNP	3-0-1	DNP
TENNESSEE	1-17-18	59-55 W	0-0-1	9-2-0	DNP	DNP	10-7-2	DNP	3-0-0	9-4-3	9-4-2	7-1-1	12-10-1	DNP	0-0-0	DNP
at Texas A&M	1-20-18	49-60 L	2-0-1	7-7-3	DNP	DNP	0-5-2	DNP	2-4-0	9-3-3	9-4-0	9-5-0	8-4-0	DNP	3-3-0	DNP
AUBURN	1-24-18	73-91 L	2-4-3	21-2-2	DNP	0-0-0	5-8-2	DNP	4-6-0	12-3-2	19-7-1	0-1-0	10-2-1	DNP	0-3-0	DNP
<u>at Mississippi St</u>	1-27-18	62-74 L	DNP	20-2-4	DNP	0-0-0	6-4-0	DNP	3-1-1	5-7-4	5-4-0	6-5-0	7-5-0	DNP	10-2-2	DNP
at Alabama	1/31/18	69-60 W	DNP	22-4-4	0-0-0	13-3-1	DNP	DNP	4-2-0	5-9-4	8-2-0	12-3-1	2-6-1	DNP	3-2-2	DNP

## *@MIZZOUHOOPS* f y ⊙

### GAME-BY-GAME STATS

OPPONENT	DATE	SCORE	W/L	FG FGA		3FG FG/		FT FTA	РСТ	OFF DEF	тот	AVG	PF	Α	т0	BLK	STL	PTS	AVG
Mizzou	11-10-17	74-59	W	27 51	.529	10 23	.435	10 13	.769	7 31	38	38.0	18	17	17	4	8	74	74.0
vs. Iowa State				24 61	.393	6 19	.316	5 11	.455	10 17	27	27.0	13	11	13	1	7	59	59.0
Mizzou	11-13-17	99-55	W	32 47	.681	12 22	.545	23 35	.657	8 30	38	38.0	18	17	16	3	8	99	86.5
vs. Wagner				18 55	.327	6 20	.300	13 19	.684	11 16	27	27.0	32	5	19	2	8	55	57.0
Mizzou	11-16-17	59-77	L	18 52	.346	5 27	.185	18 25	.720	11 29	40	38.7	19	11	14	2	2	59	77.3
<u>at Utah</u>				29 63	.460	9 28	.321	10 13	.769	8 26	34	29.3	20	14	6	5	3	77	63.7
Mizzou	11-20-17	67-62	W	23 58	.397	2 20	.100	19 34	.559	24 23	47	40.8	18	11	17	7	7	67	74.8
<u>vs. Emporia State</u>				22 55	.400	7 20	.350	11 12	.917	10 23	33	30.3	33	7	17	2	10	62	63.2
Mizzou	11-23-17	95-58	W	32 62	.516	10 24	.417	21 25	.840	10 28	38	40.2	20	22	12	5	8	95	78.8
<u>vs Long Beach St.</u>				19 54	.352	4 17	.235	16 22	.727	9 20	29	30.0	24	11	19	5	4	58	62.2
Mizzou	11-24-17	90-82	W	25 54	.463	14 27	.519	26 32	.813	14 27	41	40.3	19	20	16	6	7	90	80.7
<u>vs St. John's</u>				27 64	.422	11 25	.440	17 18	.944	11 16	27	29.5	26	18	11	5	4	82	65.5
Mizzou	11-26-17	79-83	L	24 56	.429	12 30	.400	19 26	.731	18 29	47	41.3	26	18	20	8	4	79	80.4
vs West Virginia				22 60	.367	8 26	.308	31 35	.886	12 19	31	29.7	21	10	8	4	13	83	68.0
Mizzou	11-30-17	62-59	W	25 55	.455	8 19	.421	48	.500	11 20	31	40.0	14	15	9	4	2	62	78.1
at UCF	10 - 17	70 54		23 52	.442	6 18	.333	7 12	.583	12 22	34	30.3	12	12	13	2	2	59	66.9
Mizzou	12-5-17	70-51	W	25 47	.532	10 23	.435	10 14	.714	4 34	38	39.8	12	17	17	6	5	70	77.2
vs. Miami (Ohio)	40.0.47	100 77		21 65	.323	5 24	.208	48	.500	12 20	32	30.4	13	6	12	1	7	51	65.1
Mizzou	12-9-17	100-77	W	38 72	.528	14 35	.400	10 14	.714	15 25	40	39.8	16	15	8	6	5	100	79.5
vs. Green Bay	40.40.47	05 54		28 63	.444	11 27	.407	10 12	.833	11 22	33	30.7	18	12	14	2	3	77	66.3
Mizzou	12-16-17	85-51	W	35 69	.507	10 25	.400	57	.714	12 40	52	40.9	12	19	12	5	8	85	80.0
vs. North Florida	10 10 17	00.04	14/	20 65	.308	5 28	.179	68	.750	7 24	31	30.7	11	6	10	3	3	51	64.9
Mizzou	12-19-17	82-81	W	24 43	.558	11 22	.500	23 27	.852	8 20	28	39.8	20	17	21	6	10	82	80.2
vs. SFA	12-23-17	C 4 70	-	31 63 21 55	.492	6 16	.375	13 17	.765	13 13	26 41	30.3 39.9	23 21	12	13 21	1 4	11	81	66.2
Mizzou	12-23-17	64-70	L			5 27	.185	17 21	.810	16 25				7		•	5	64	78.9
<u>vs Illinois</u> Mizzou	1-3-18	79-68	W	23 59 23 49	.390	<u>6 14</u> 14 24	.429 .583	<u>18 27</u> 19 24	.667 .792	13 20 8 23	<u>33</u> 31	30.5 39.3	20 26	<u>8</u> 15	10 13	<u>3</u> 8	11	70 79	66.5 78.9
at South Carolina	1-3-18	/9-08	VV	23 49 22 57					.792 .731	8 23 13 19	31	39.3 30.6	20 22				4	79 68	78.9 66.6
Mizzou	1-6-18	75-77	1	22 57	.386	<u>5 18</u> 11 19	.278 .579	<u>19 26</u> 18 21	.857	7 25	32	30.0	22	8 9	11 11	8	4	75	78.7
vs. Florida	1-0-10	/0-//	L	23 40 26 59	.479	8 22	.364	17 25	.680	11 19	32 30	30.0 30.6	20 16	9 13	6	з З	4 6	75 77	70.7 67.3
Mizzou	1-10-18	68-56	W	20 59	.441	5 20	.304	15 17	.882	12 25	30	38.7	10	10	6	<u> </u>	8	68	78.0
vs. Georgia	1-10-10	00-00	vv	26 59	.414	8 22	.250	17 25	.680	12 23	30	30.7	16	13	6	3	6	77	67.3
Mizzou	1-13-18	63-65	1	20 59	.441	11 29	.379	10 14	.714	10 22	30	38.3	22	13	16	1	5	63	77.1
at Arkansas	1-10-10	00-00	L	23 50	.460	5 15	.333	14 25	.560	10 22	32	31.0	20	13	13	1	J 7	65	66.5
Mizzou	1-17-18	59-55	W	20 48	.417	4 18	.222	15 17	.882	9 22	31	37.9	13	10	12	2	4	59	76.1
vs. Tennessee	1-17-10	00-00	vv	20 40 21 54	.389	5 21	.238	8 13	.615	10 18	28	30.8	14	9	9	4	9	55	65.9
Mizzou	1-20-18	49-60	1	15 54	.278	4 18	.222	15 20	.750	7 31	38	37.9	15	9	8	3	2	49	74.7
at Texas A&M	1 20 10	40 00	L	25 64	.391	3 17	.176	7 11	.636	10 36	46	31.6	18	15	4	5	2	60	65.6
Mizzou	1-24-18	73-91	1	22 54	.407	11 30	.367	18 22	.818	13 28	41	38.0	19	11	20	4	4	73	74.6
vs. Auburn	12410	70 01	L	27 61	.443	14 32	.438	23 26	.885	8 22	30	31.6	21	15	8	9	11	91	66.8
Mizzou	1-27-18	62-74		26 57	.456	6 22	.273	4 8	.500	12 22	34	37.9	20	11	19	3	4	62	74.0
at Mississippi Sta	,	02 / 7	L	29 53	.430	6 16	.275	10 14	.714	5 22	27	31.3	11	17	15	7	4 10	02 74	67.2
Mizzou	1-31-18	69-60	W	25 33	.532	9 23	.391	10 14	.667	6 31	37	37.8	25	13	19	2	3	69	73.8
at Alabama	1 01 10	00 00		17 48	.354	5 20	.250	21 32	.656	7 20	27	31.1	19	6	11	3	7	60	66.9
					.00т	0 20	.200	21 02	.000	1 20	L1	01.1	10	U	11	0	/	00	00.0

## @MIZZOUHOOPS f ♥ ◎

### TEAM HIGHS / LOWS

#### **MIZZOU TEAM GAME HIGHS**

POINTS 100 99	GREEN BAY (12-9-17) WAGNER (11-13-17)
95	vs Long Beach State (11/23/17)
90	vs St. John's (11/24/17)
FG MADE85 38	NORTH FLORIDA (12-16-17)
FG MADE 38	GREEN BAY (12-9-17)
35 EC ATTEMPTS 72	NORTH FLORIDA (12-16-17)
	GREEN BAY (12-9-17)
69	NORTH FLORIDA (12-16-17)
FG %681 (32-47)	WAGNER (11-13-17)
.558 (24-43)	STEPHEN F. AUSTIN (12-19-17)
3 PT FG MADE 14	at South Carolina (1/3/18)
14	GREEN BAY (12-9-17)
14 2 DT EC ATTEMADTS 25	vs St. John's (11/24/17)
	GREEN BAY (12-9-17)
30	AUBURN (1-24-18)
30 3 PT FG %583 (14-24)	vs West Virginia (11/26/17)
3 PT FG %583 (14-24)	at South Carolina (1/3/18)
.579 (11-19)	FLORIDA (1-6-18)
FT MADE 26	vs St. John's (11/24/17) STEPHEN F. AUSTIN (12-19-17)
23	WAGNER (11-13-17)
23 FT ATTEMPTS 35	WAGNER (11-13-17)
	EMPORIA STATE (11-20-17)
General Sector S	TENNESSEE (1-17-18)
.882 (15-17)	GEORGIA (1-10-18)
REBOUNDS 52	NORTH FLORIDA (12-16-17)
47	vs West Virginia (11/26/17)
47	EMPORIA STATE (11-20-17)
ASSISTS 22	vs Long Beach State (11/23/17)
20	vs St. John's (11/24/17)
STEALS 10	STEPHEN F. AUSTIN (12-19-17)
8	GEORGIA (1-10-18)
8	NORTH FLORIDA (12-16-17)
8	vs Long Beach State (11/23/17)
8	WAGNER (11-13-17)
8	IOWA STATE (11-10-17)
BLOCKED SHOTS 8	at South Carolina (1/3/18)
8	vs West Virginia (11/26/17)
IURINUVERS ZI	vs Illinois (12-23-17)
21	STEPHEN F. AUSTIN (12-19-17)
FUULS 26	at South Carolina (1/3/18)
26	vs West Virginia (11/26/17)

### 12-19-17) 16-17) 11/23/17) 7) . /18) 26/17) 12-19-17)

#### **OPPONENT TEAM GAME HIGHS**

POINTS 91 83 82 81 77 77	AUBURN (1-24-18) vs West Virginia (11/26/17) vs St. John's (11/24/17) STEPHEN F. AUSTIN (12-19-17) FLORIDA (1-6-18) GREEN BAY (12-9-17)
77 FG MADE 31	at Utah (11/16/17) STEPHEN F. AUSTIN (12-19-17)
29	at Mississippi State (01-27-18)
29	at Utah (11/16/17)
FG ATTEMPTS 65	NORTH FLORIDA (12-16-17)
65	MIAMI (OHIO) (12-5-17)
FG %547 (29-53)	at Mississippi State (01-27-18)
.492 (31-63)	STEPHEN F. AUSTIN (12-19-17)
3 PT FG MADE 14	AUBURN (1-24-18) GREEN BAY (12-9-17)
11	vs St. John's (11/24/17)
3 PT FG ATTEMPTS 32	AUBURN (1-24-18)
28	NORTH FLORIDA (12-16-17)
28	at Utah (11/16/17)
3 PT FG % .440 (11-25)	vs St. John's (11/24/17)
.438 (14-32)	AUBURN (1-24-18)
FT MADE 31	vs West Virginia (11/26/17)
23	AUBURN (1-24-18)
FT ATTEMPTS 35	vs West Virginia (11/26/17)
32	at Alabama (1/31/18)
FT % 1.000 (5-5)	GEORGIA (1-10-18)
.944 (17-18)	vs St. John's (11/24/17)
REBOUNDS 46	at Texas A&M (01/20/18)

	36	GEORGIA (1-10-18)
ASSISTS	18	vs St. John's (11/24/17)
	17	at Mississippi State (01-27-18)
STEALS	13	vs West Virginia (11/26/17)
	11	AUBURN (1-24-18)
	11	vs Illinois (12-23-17)
	11	STEPHEN F. AUSTIN (12-19-17)
BLOCKED SHOTS	_ 9	AUBURN (1-24-18)
	_ 8	at South Carolina (1/3/18)
TURNOVERS	19	vs Long Beach State (11/23/17)
	19	WAGNER (11-13-17)
FOULS	33	EMPORIA STATE (11-20-17)
	32	WAGNER (11-13-17)

### **MIZZOU TEAM GAME LOWS**

POINTS         49         at Texas A&M (01/20/18)           59         at Utah (11/16/17)	
59 at utan (11/1b/17)	
59 TENNESSEE (1-17-18)	
62 at UCF (11/30/17)	
62 at Mississippi State (01-27-18	3)
FG MADE 15 at Texas A&M (01/20/18)	
18 at Utah (11/16/17)	
FG ALTEMPTS 43 STEPHEN F. AUSTIN (12-19-17	7)
47 WAGNER (11-13-17)	
47 MIAMI (()HI()) (12-5-17)	
47 at Alabama (1/31/18)	
47         at Alabama (1/31/18)           FG %278 (15-54)         at Texas A&M (01/20/18)	
3 PT FG MADE 2 EMPORIA STATE (11-20-17)	
4 TENNESSEE (1-17-18)	
4 at Texas A&M (01/20/18)	
4 at Texas A&M (01/20/18) 3 PT FG ATTEMPTS18 TENNESSEE (1-17-18)	
18 at Jexas A&M (01/20/18)	
3 PT FG %100 (2-20) EMPORIA STATE (11-20-17)	
.185 (5-27) at Utah (11/16/17)	
.185 (5-27) vs Illinois (12-23-17)	
.185 (5-27) vs Illinois (12-23-17) FT MADE4 at UCF (11/30/17)	
4 at Mississippi State (01-27-18	۶١
4 at Mississippi State (01-27-18 FT ATTEMPTS7 NORTH FLORIDA (12-16-17)	,
8 at UCF (11/30/17)	
8 at UCF (11/30/17) 8 at Mississippi State (01-27-18)	٥١
8         at Mississippi State (01-27-18           FT %500 (4-8)         at UCF (11/30/17)	ונ
.500 (4-8) at Oct (11/30/17)	٥١
REBOUNDS         28         STEPHEN F. AUSTIN (12-19-17)	
31 at UCF (11/30/17)	()
31 TENNESSEE (1-17-18)	
ASSISTS7 vs Illinois (12-23-17)	
9 FLORIDA (1-6-18)	
9 at Texas A&M (01/20/18)	
STEALS 2 at Utah (11/16/17)	
2 at UCF (11/30/17) 2 at Texas A&M (01/20/18)	
2 at Texas A&M (01/20/18)	
BLOCKED SHOTS 1 at Arkansas (01/13/18)	
2 at Utah (11/16/17)	
2 TENNESSEE (1-17-18)	
2 TENNESSEE (1-17-18) 2 at Alabama (1/31/18)	
TURNOVERS 6 GEORGIA (1-10-18)	
8 GREEN BAY (12-9-17)	
8 at Texas A&M (01/20/18)	
8 at Texas A&M (01/20/18) FOULS10 GEORGIA (1-10-18)	
12 MIAMI (OHIO) (12-5-17)	
12 NORTH FLORIDA (12-16-17)	

#### **OPPONENT TEAM GAME LOWS**

POINTS	51 51	MIAMI (OHIO) (12-5-17) NORTH FLORIDA (12-16-17)
	55	WAGNER (11-13-17)
	55	TENNESSEE (1-17-18)
	56	GEORGIA (1-10-18)
FG MADE	17	at Alabama (1/31/18)
	18	WAGNER (11-13-17)
FG ATTEMPTS	48	at Alabama (1/31/18)
	50	at Arkansas (01/13/18)

FG %308 (20-65) 323 (21-65)	
3 PT FG MADE 3	
3 PT FG ATTEMPTS14	
3 PT FG %176 (3-17) 179 (5-28)	
FT MADE 4 5	
5 FT ATTEMPTS5	
8 FT %455 (5-11)	
27	
27 ASSISTS5 6 6	
STEALS 1	
2 BLOCKED SHOTS 1 1	
1 TURNOVERS4 6	
6 FOULS11 11	

)	NORTH FLORIDA (12-16-17)
)	MIAMI (OHIO) (12-5-17)
}	at Texas A&M (01/20/18)
ŀ	vs Long Beach State (11/23/17)
ŀ	vs Illinois (12-23-17)
)	at Arkansas (01/13/18)
)	at Texas A&M (01/20/18)
)	NORTH FLORIDA (12-16-17)
ļ	MIAMI (OHIO) (12-5-17)
	IOWA STATE (11-10-17)
; ;	GEORGIA (1-10-18)
)	GEORGIA (1-10-18)
}	MIAMI (OHIO) (12-5-17)
3	NORTH FLORIDA (12-16-17)
)	IOWA STATE (11-10-17)
)	MIAMI (OHIO) (12-5-17)
i	STEPHEN F. AUSTIN (12-19-17)
	IOWA STATE (11-10-17)
	WAGNER (11-13-17)
	vs St. John's (11/24/17)
	at Mississippi State (01-27-18)
	at Alabama (1/31/18)
)	WAGNER (11-13-17)
5	MIAMI (OHIO) (12-5-17)
6	NORTH FLORIDA (12-16-17)
6	at Alabama (1/31/18)
	GEORGIA (1-10-18)
-	at UCF (11/30/17)
-	at Texas A&M (01/20/18)
	IOWA STATE (11-10-17)
	MIAMI (OHIO) (12-5-17)
	STEPHEN F. AUSTIN (12-19-17)
	at Arkansas (01/13/18)
	at Texas A&M (01/20/18)
j	at Utah (11/16/17)
)	FLORIDA (1-6-18)
	NORTH FLORIDA (12-16-17)
	at Mississippi State (01-27-18)

#### **PLAYER HIGHS / LOWS**

#### **MIZZOU INDIVIDUAL GAME HIGHS**

Points 28 28 26 23 23 23 Field Goals Made\_ \_\_\_\_ 11 9 Field Goal Att. 18 \_\_\_\_\_ 18 1.000 (6-6) FG Pct (min 5 made) \_1.000 (5-5) 3-Point FG Made 6 6 3-Point FG Att. 12 11 3-Pt FG Pct (min 2 made) \_\_\_\_1.000 (2-2) 1.000 (2-2) Free Throws Made 9 7 \_ 7 7 Free Throw Att. 10 10 FT Pct (min 5 made) \_\_\_\_ \_1.000 (7-7) 1.000 (6-6) 1.000 (6-6) 1.000 (6-6) 1.000 (6-6) 1.000 (6-6) 1.000 (6-6) \_1.000 (5-5) \_1.000 (5-5) Rebounds \_ 11 11 11 11 Assists 9 7 Steals 3 3 3 3 3 3 3 Blocked Shots \_\_\_\_ 5 5 Turnovers 6 5 5 Fouls 5 5 5 5 5 5 5 5 5 5 5 5 5 5 5 Minutes 40 40 39 39 39 39 39

BARNETT, Jordan vs Florida (1-6-18) GEIST, Jordan vs Green Bay (12-9-17) ROBERTSON, Kassius at Arkansas (01/13/18) ROBERTSON, Kassius at South Carolina (1/3/18) ROBERTSON, Kassius vs Stephen F. Austin (12-19-17) ROBERTSON, Kassius vs Wagner (11-13-17) GEIST, Jordan vs Green Bay (12-9-17) ROBERTSON, Kassius at Arkansas (01/13/18) ROBERTSON, Kassius vs Illinois (12-23-17) BARNETT, Jordan vs West Virginia (11/26/17) TILMON, Jeremiah at Alabama (1/31/18) TILMON, Jeremiah vs Stephen F. Austin (12-19-17) ROBERTSON, Kassius at Arkansas (01/13/18) BARNETT, Jordan vs Florida (1-6-18) ROBERTSON, Kassius vs Illinois (12-23-17) ROBERTSON, Kassius at Arkansas (01/13/18) VANLEER, Cullen at Mississippi State (01-27-18) PURYEAR, Kevin vs Iowa State (11-10-17) BARNETT, Jordan vs St. John's (11/24/17) PORTER, Jontay vs Georgia (1-10-18) ROBERTSON, Kassius at South Carolina (1/3/18) BARNETT, Jordan vs Illinois (12-23-17) BARNETT, Jordan vs St. John's (11/24/17) ROBERTSON, Kassius vs Emporia State (11-20-17) BARNETT, Jordan vs Illinois (12-23-17) ROBERTSON, Kassius vs Auburn (1-24-18) PURYEAR, Kevin vs Tennessee (1-17-18) PURYEAR, Kevin at Arkansas (01/13/18) BARNETT, Jordan vs Stephen F. Austin (12-19-17) PURYEAR, Kevin vs Miami (Ohio) (12-5-17) PORTER, Jontay at Utah (11/16/17) PURYEAR, Kevin vs Emporia State (11-20-17) ROBERTSON, Kassius at Utah (11/16/17) BARNETT, Jordan vs North Florida (12-16-17) TILMON, Jeremiah vs Green Bay (12-9-17) BARNETT, Jordan vs West Virginia (11/26/17) PORTER, Jontay vs Emporia State (11-20-17) HARRIS, Blake vs Long Beach State (11/23/17) HARRIS, Blake vs North Florida (12-16-17) ROBERTSON, Kassius at Arkansas (01/13/18) HARRIS, Blake vs Stephen F. Austin (12-19-17) PORTER, Jontay vs Stephen F. Austin (12-19-17) GEIST, Jordan vs North Florida (12-16-17) HARRIS, Blake vs Green Bay (12-9-17) ROBERTSON, Kassius vs Emporia State (11-20-17) PURYEAR, Kevin vs Iowa State (11-10-17) PORTER, Jontay vs Green Bay (12-9-17) PORTER, Jontay vs West Virginia (11/26/17) GEIST, Jordan vs Stephen F. Austin (12-19-17) ROBERTSON, Kassius vs Miami (Ohio) (12-5-17) PURYEAR, Kevin vs Iowa State (11-10-17) TILMON, Jeremiah at Alabama (1/31/18) GEIST, Jordan vs Auburn (1-24-18) TILMON, Jeremiah at Texas A&M (01/20/18) PORTER, Jontay at Arkansas (01/13/18) TILMON, Jeremiah at Arkansas (01/13/18) TILMON, Jeremiah vs Florida (1-6-18) PORTER, Jontay at South Carolina (1/3/18) TILMON, Jeremiah at South Carolina (1/3/18) PHILLIPS, Terrence vs Illinois (12-23-17) PURYEAR, Kevin vs Green Bay (12-9-17) PORTER, Jontay vs West Virginia (11/26/17) GEIST, Jordan vs West Virginia (11/26/17) PORTER, Jontay vs St. John's (11/24/17) PURYEAR, Kevin vs Long Beach State (11/23/17) TILMON, Jeremiah at Utah (11/16/17) TILMON, Jeremiah vs Wagner (11-13-17) ROBERTSON, Kassius vs Tennessee (1-17-18) BARNETT, Jordan vs Illinois (12-23-17) ROBERTSON, Kassius at Alabama (1/31/18) ROBERTSON, Kassius vs Auburn (1-24-18) ROBERTSON, Kassius at Arkansas (01/13/18) BARNETT, Jordan vs Florida (1-6-18) BARNETT, Jordan at South Carolina (1/3/18)

#### **OPPONENT INDIVIDUAL GAME HIGHS**

Field Goals Made         Field Goal Att.         FG Pct (min 5 made)       1.000 (6.	Points		3
Field Goals Made			2
Field Goal Att.	Field Goals Made		2 1
FG Pct (min 5 made)       1.000 (6-	Field Goal Att		
	FG Pct (min 5 made)	1.000 (6	1 3-1
3-Point FG Att	3-Point FG Made	.857 (6	5- 
3-Pt FG Pct (min 2 made)1.000 (4 1.000 (2 1.000 (2 1.000 (2 Free Throws Made Free Throw Att FT Pct (min 3 made)1.000 (10-1 1.000 (8- 1.000 (7- 1.000 (6- 1.000 (6- 1.000 (6- 1.000 (6- 1.000 (6- 1.000 (6- 1.000 (6- 1.000 (6- 1.000 (7- 1.000 (6- 1.000 (7- 1.000 (7- 			_
1.000 (2- Free Throws Made Free Throw Att Free Throw Att Free Throw Att Free Throw Att FT Pct (min 3 made)1.000 (10-11.000 (61.000 (61.000 (61.000 (61.000 (7		1.000 (2 1.000 (2	2-: 2-:
Free Throw Att.	Free Throws Made	1.000 (2	2-: 1
FT Pct (min 3 made)      1.000 (10-1)        1.000 (7-1)      1.000 (6-1)        1.000 (6-1)      1.000 (6-1)        1.000 (4-1)      1.000 (4-1)        1.000 (3-1)      1.000 (3-1)			1
			1
1.000 (5- 1.000 (4- 1.000 (4- 1.000 (3- 1.000 (3- 		1.000 (8 1.000 (7 1.000 (6 1.000 (6	3-1 7-1 5-1 5-1
1.000 (3- 1.000 (3- 1.000 (3- Assists Steals Blocked Shots Turnovers		1.000 (5 1.000 (4 1.000 (4	5-! 4-4 4-4
Rebounds		1.000 (3 1.000 (3	3-: 3-:
Assists Steals Blocked Shots Turnovers	Rebounds		1
Steals Blocked Shots Turnovers	Assists		_
Turnovers	Steals		_
Turnovers			_
	Blocked Shots		_
			_
Fouls	Turnovers		_
	Fouls		-
			_
			-
			-
			_

PONDS, Shamorie vs St. John's (11/24/17) Carter, Jevon vs West Virginia (11/26/17) Miles Jr., Daxter vs West Virginia (11/26/17) Sexton, Collin at Alabama (1/31/18) Frazier, Trent vs Illinois (12-23-17) PONDS, Shamorie vs St. John's (11/24/17) Black, Leron vs Illinois (12-23-17) Carter, Jevon vs West Virginia (11/26/17) PONDS, Shamorie vs St. John's (11/24/17) Black, Leron vs Illinois (12-23-17) Carter, Jevon vs West Virginia (11/26/17) Alexander, Kyle vs Tennessee (1-17-18) JESPERSON, David vs Green Bay (12-9-17) FALL, Tacko at UCF (11/30/17) HARPER, Jared vs Auburn (1-24-18) JESPERSON, David vs Green Bay (12-9-17) Carter, Jevon vs West Virginia (11/26/17) FRANCIS, Blake vs Wagner (11-13-17) Carter, Jevon vs West Virginia (11/26/17) PONDS, Shamorie vs St. John's (11/24/17) FRANCIS, Blake vs Wagner (11-13-17) Harris, Kevon vs Stephen F. Austin (12-19-17) HAASE, Felipe at South Carolina (1/3/18) Black, Leron vs Illinois (12-23-17) SIMON, Justin vs St. John's (11/24/17) Bealer, Gabe at Utah (11/16/17) Miles Jr., Daxter vs West Virginia (11/26/17) Frazier, Trent vs Illinois (12-23-17) Levin, Gabe vs Long Beach State (11/23/17) Miles Jr., Daxter vs West Virginia (11/26/17) Frazier, Trent vs Illinois (12-23-17) Levin, Gabe vs Long Beach State (11/23/17) Carter, Jevon vs West Virginia (11/26/17) BROWN, Bryce vs Auburn (1-24-18) HARPER, Jared vs Auburn (1-24-18) MURRAY, Desean vs Auburn (1-24-18) AHMED, Bashir vs St. John's (11/24/17) MATEN, Yante vs Georgia (1-10-18) Holyfield, TJ vs Stephen F. Austin (12-19-17) SMALL, Khalil vs Green Bay (12-9-17) LoVETT, Marcus vs St. John's (11/24/17) Petty, John at Alabama (1/31/18) KOTSAR, Maik at South Carolina (1/3/18) Talley Jr., Zoran vs Iowa State (11-10-17) Davis, Tyler at Texas A&M (01/20/18) HORCHLER, Noah vs North Florida (12-16-17) Lamar Peters at Mississippi State (01-27-18) MACON, DARYL at Arkansas (01/13/18) SIMON, Justin vs St. John's (11/24/17) Barefield, Sedrick at Utah (11/16/17) Hayes, Kevarrius vs Florida (1-6-18) Carter, Jevon vs West Virginia (11/26/17) Miles Jr., Daxter vs West Virginia (11/26/17) MCLEMORE, Anfernee vs Auburn (1-24-18) Xavian Stapleton at Mississippi State (01-27-18) Davis, Tyler at Texas A&M (01/20/18) Alexander, Kyle vs Tennessee (1-17-18) KOTSAR, Maik at South Carolina (1/3/18) OWENS, Tariq vs St. John's (11/24/17) BARFORD, JAYLEN at Arkansas (01/13/18) RINGO, Darrian vs Miami (Ohio) (12-5-17) SPENCER, Horace vs Auburn (1-24-18) Williams, Grant vs Tennessee (1-17-18) MYERS, Wesley at South Carolina (1/3/18) Augustin, Aaron vs Stephen F. Austin (12-19-17) Konate, Sagaba vs West Virginia (11/26/17) OWENS, Tarig vs St. John's (11/24/17) CLARK II, Marvin vs St. John's (11/24/17) Yussuf, Temidayo vs Long Beach State (11/23/17) Thomas, Hassan vs Emporia State (11-20-17) JACKSON, Nigel vs Wagner (11-13-17) BROWN, Jamar vs Wagner (11-13-17) SUMBRY, AJ vs Wagner (11-13-17)

#### **#1: MIZZOU 74, IOWA STATE 59**

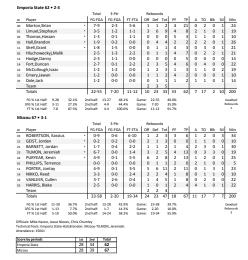
### Official Basketball Box Score -- Game Totals -- Final Statistics Iowa State vs MU-M 11-10-17 8:05 PM at Columbia, Mo. (Mizzou Arena) Iowa State 59 • 0-1 Player Weller-Babb, Nick Jackson, Donovan Wigginton, Lindell Young, Solomon Beverly, Jeff Long, Jakolby Talley Jr., Zoran Lewis, Terrence

24	Lewis, Terrence Team	1	1-5	0-3	0-2	3	3	6	1	2	0	1	0	- 1	15
	Totals	ł	24-61	6-19	5-11		17	27	13	50	11	13	1	7	200
3FG	% 1st Half: 10-32 31.3% 2n % 1st Half: 1-8 12.5% 2n	d	half: 14 half: 5		1% Gan 1% Gan	ne: 1		1 39 31	.3% .6% .5%	5.1		15			Deadball Sebounds 2
MU	-M 74 • 1-0														
			Total	3-Ptr			bour								
	Player		FG-FGA	FG-FGA	FT-FTA	orr	Def	Tot	PF	TP	Α	то	Blk	StI	Min
03	ROBERTSON, Kassius	I	3-12	2-6	3-4	0	5	5	0	11	2	3	0	1	34
13	PORTER, Michael	1	1-1	0-0	0-0	1	1	2	0	2	0	0	0	0	2
21	BARNETT, Jordan •	l	5-10	3-7	2-2	1	2	3	2	15	3	1	1	0	31
23	TILMON, Jeremiah ·		7-9	0-0	0-0	2	5	7	3	14	1	1	1	0	25
33	VANLEER, Cullen *	l	0-1	0-1	0-0	0	0	0	1	0	1	1	0	2	15
01	PHILLIPS, Terrence	l	1-1	1-1	0-0	0	1	1	3	3	0	1	0	0	9
11	PORTER, Jontay	1	1-4	1-3	2-2	1	3	4	4	5	3	2	1	0	18
14	NIKKO, Reed	ł	0-0	0-0	0-0	0	0	0	0	0	0	0	1	0	5
15	GEIST, Jordan	1	2-4	1-3	0-0	1	3	4	1	5	4	1	0	1	24
24	PURYEAR, Kevin	ł	6-7	2-2	3-5	0	8	8	2	17	1	5	0	3	29
55	HARRIS, Blake	l	1-2	0-0	0-0	1	2	3	2	2	2	2	0	1	8
	Team	1				0	1	1							
	Totals	1	27-51	10-23	10-13	7	31	38	18	74	17	17	4	8	200
3FG	% 1st Half: 5-12 41.7% 2n	d		-26 53.8 -11 45.5 -4 50.0	i% Gan	ne: 1 ne: 1 ne: 1	0-23	3 43							Deadball Sebounds 3
Tech Atter	ials: Pat Adams, Patrick Evans, V Inical fouls: Iowa State-None. ML ndance: 15061 re by periods 1st a State 25 M 39	J.	M-None.	otal 59 74			Poin ISU MU-		In Paint 20 28	0 T/ 1	ю с 5	2nd hanc 9	e Br	ast eak 4	Bench 17 32
Large	FG - ISU 2nd-00:39, MU-M 2nd-01:2 st lead - ISU None, MU-M by 22 2nd ed for 00:00. MU-M led for 39:11. G	Ŀ	04:04.	ed for 00:2	19.						ied - I		es. times		

### #4: MIZZOU 67, EMPORIA ST. 62

#### x Score -- Game Totals -- Final Statistics

Emporia State vs Mizzou 11-20-17 7:02 PM at Columbia, Mo. (Mizzou Arena)



### #2: MIZZOU 99, WAGNER 55

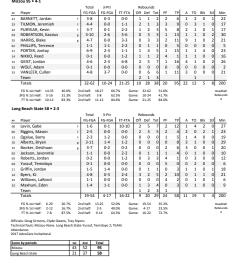
etball Box Score -- Game Totals -- Final Statistics Wagner vs Mizzou 11-13-17 8:05 PM at Columbia, Mo. (Mizzou Arena) Wagner 55 • 1-1

ayer ICKSON, Nigel RANCIS, Blake			3-Ptr			oun	ds –							
RANCIS, Blake		FG-FGA	FG-FGA	FT-FTA	Off I	Def	Tot	PF	TP	Α	то	Blk	Sti	Min
	*	1-3	1-3	0-0	0	2	2	5	3	0	4	0	0	10
		6-14	5-9	0-0	0	1	1	3	17	1	1	0	1	37
JMBRY, AJ		3-10	0-0	2-2	2	1	3	5	8	0	0	0	0	25
DOPER, JoJo		3-12	0-3	5-8	0	1	1	2	11	2	2	0	2	34
AVIS, Elijah		1-5	0-2	2-2	1	2	3	3	4	0	3	1	0	22
UMMER, Tyler		0-3	0-1	2-4	0	1	1	2	2	0	2	0	2	21
REEMAN, Chase		0-0	0-0	2-2	1	1	2	0	2	1	0	0	0	7
ROWN, Jamar		0-0	0-0	0-0	0	0	0	5	0	0	2	0	0	8
ADRAY, Nick		0-1	0-0	0-0	1	2	3	4	0	1	4	0	0	14
		4-7	0-2	0-1			8	3	8	0	1	1	3	22
am					3	0							_	
otals		18-55	6-20	13-19	11	16	27	32	55	5	19	2	8	200
1st Half: 3-11 27.3%	2nd	half: 3	-9 33.3	3% Gan	ne: é	-20	30	.0%					Ř	ebound 2
-		Total	3-Ptr			oun	ds							
ayer		FG-FGA	FG-FGA	FT-FTA	Off I	Def	Tot	PF	TP	Α	то	Blk	Sti	Min
OBERTSON, Kassius		7-10	5-8	4-4	0	0	0	0	23	3	1	0	1	29
ARNETT, Jordan		4-7	1-3	4-5	2	3	5	2	13	0	1	0	2	23
LMON, Jeremiah		3-4	0-0	1-2	1	1	2	5	7	1	3	ō	0	10
JRYEAR, Kevin		4-4	1-1	3-6	0	5	5	1	12	0	2	0	1	25
ANLEER, Cullen		3-4	1-2	0-2	0	3	3	4	7	2	1	0	-1	26
HILLIPS, Terrence		3-4	1-2	5-7	0	2	2	2	12	5	2	0	0	26
AU, Brett		1-1	1-1	0-2	0	1	1	0	3	1	2	0	0	10
ORTER, Jontay		5-8	1-3	0-0	2	6	8	1	11	4	3	0		21
IKKO, Reed			0-0	6-7	2	6	8	1	8	0	0	3	1	14
														9
		1-1	1-1	0-0	0	0	0	0		0	0	0	0	4
		0-1	0-0	0-0				1	0	0		0	0	3
am													_	
	ROWK, Jamar ADRAY, Nick GGEONS, Devin am Tala Tal Hait 7-26 26 9% Tal Hait 3-11 27 3% Tal Hait 3-12 27 3% Tal Hait 4-6 6.6 % Wer SDERTSON, Kassius RRNETT, Jordan LMOM, Jeremiah RYEAR, Kevin NILLER, Cullen HLLER, Cullen HLLER, Cullen LLER, Terrence SDERTSON, Reed TST, Jordan OLF, Adam	ROWN, Jamar           ROWN, Jamar           GGEOMS, Davin           Bit           Tai Hait, T.J.a. 36, 98, 37           Tai Hait, A.J.a. 37, 37, 37           Difference           Difference	XOWM, Jamari         0-0           DRAY, Nick         0-1           GGEONS, Devin         0-1           GGEONS, Devin         4-7           Mails         18-65           14 Hair 7,28         28.0%           14 Hair 3-13         29.5%           14 Hair 4.1         29.5%           14 Hair 3-14         29.5%           14 Hair 4.6         64.7%           14 Hair 4.7         17.10           14 Hair 4.7         17.10           14 Hair 4.7         17.10           14 Hull FER, Collary         5-4           14 HULER, Culler         3-4           14 HULER, Culler         3-4           14 HULER, Culler         3-4           15.7         164766         3-4           15.7         1676676         1-2           15.7         15.7         1-2           15.7         16.4         1-2	NOWN, Jamari         0-0         0-0         0-0           DRAY, Nick         0-1         0-0         0-0           GGEONS, Devin         4-7         0-2         0           Mils         18-55         6-20         1         1           Mils         18-55         6-20         1 <t< td=""><td>NOWN, Jamari         D-0         0-0         1-0         0-0         1-0         <t< td=""><td>NOWN, Jamari         0-0         0-1         3         3         3         0-0         0-0         0-0         1-3         3</td><td>NOWN, Jamar         0.0         0.0         0.0         0.0           MDAY, Nick         0.1         0.0         0.1         0.0         0.1           GGEOMS, Davin         4.7         0.2         0.1         3.5         5           Mais         18.55         5.0         1.11.12         7.17.6         5.8         1.3         5           Mais         18.55         5.0         1.11.12         7.17.6         Geme 19.55         1.35         Geme 19.55           Tai Hait         5.1         2.7.5         Schmit         1.9         7.10         Geme 19.55         Geme 19.55           Tai Hait         5.1         2.7.5         Schmit         8.2         Schmit         1.3         Geme 19.55           Virgit Sch         Schmit         8.1         8.1         7.1         Schmit         8.2         Schmit         1.4         0.1         0.0         0.0         0.2         1.1         1.1         0.0         1.2         1.1         1.2         1.1         1.2         1.1         1.2         1.1         1.2         1.2         1.1         1.2         1.2         1.2         1.1         1.2         1.2         1.2         1.2         1.2</td><td><math display="block"> \begin{array}{c c c c c c c c c c c c c c c c c c c </math></td><td><math display="block"> \begin{array}{c c c c c c c c c c c c c c c c c c c </math></td><td><math display="block"> \begin{array}{c c c c c c c c c c c c c c c c c c c </math></td><td><math display="block"> \begin{array}{c c c c c c c c c c c c c c c c c c c </math></td><td><math display="block"> \begin{array}{c c c c c c c c c c c c c c c c c c c </math></td><td><math display="block"> \begin{array}{c c c c c c c c c c c c c c c c c c c </math></td><td><math display="block"> \begin{array}{c c c c c c c c c c c c c c c c c c c </math></td></t<></td></t<>	NOWN, Jamari         D-0         0-0         1-0         0-0         1-0 <t< td=""><td>NOWN, Jamari         0-0         0-1         3         3         3         0-0         0-0         0-0         1-3         3</td><td>NOWN, Jamar         0.0         0.0         0.0         0.0           MDAY, Nick         0.1         0.0         0.1         0.0         0.1           GGEOMS, Davin         4.7         0.2         0.1         3.5         5           Mais         18.55         5.0         1.11.12         7.17.6         5.8         1.3         5           Mais         18.55         5.0         1.11.12         7.17.6         Geme 19.55         1.35         Geme 19.55           Tai Hait         5.1         2.7.5         Schmit         1.9         7.10         Geme 19.55         Geme 19.55           Tai Hait         5.1         2.7.5         Schmit         8.2         Schmit         1.3         Geme 19.55           Virgit Sch         Schmit         8.1         8.1         7.1         Schmit         8.2         Schmit         1.4         0.1         0.0         0.0         0.2         1.1         1.1         0.0         1.2         1.1         1.2         1.1         1.2         1.1         1.2         1.1         1.2         1.2         1.1         1.2         1.2         1.2         1.1         1.2         1.2         1.2         1.2         1.2</td><td><math display="block"> \begin{array}{c c c c c c c c c c c c c c c c c c c </math></td><td><math display="block"> \begin{array}{c c c c c c c c c c c c c c c c c c c </math></td><td><math display="block"> \begin{array}{c c c c c c c c c c c c c c c c c c c </math></td><td><math display="block"> \begin{array}{c c c c c c c c c c c c c c c c c c c </math></td><td><math display="block"> \begin{array}{c c c c c c c c c c c c c c c c c c c </math></td><td><math display="block"> \begin{array}{c c c c c c c c c c c c c c c c c c c </math></td><td><math display="block"> \begin{array}{c c c c c c c c c c c c c c c c c c c </math></td></t<>	NOWN, Jamari         0-0         0-1         3         3         3         0-0         0-0         0-0         1-3         3	NOWN, Jamar         0.0         0.0         0.0         0.0           MDAY, Nick         0.1         0.0         0.1         0.0         0.1           GGEOMS, Davin         4.7         0.2         0.1         3.5         5           Mais         18.55         5.0         1.11.12         7.17.6         5.8         1.3         5           Mais         18.55         5.0         1.11.12         7.17.6         Geme 19.55         1.35         Geme 19.55           Tai Hait         5.1         2.7.5         Schmit         1.9         7.10         Geme 19.55         Geme 19.55           Tai Hait         5.1         2.7.5         Schmit         8.2         Schmit         1.3         Geme 19.55           Virgit Sch         Schmit         8.1         8.1         7.1         Schmit         8.2         Schmit         1.4         0.1         0.0         0.0         0.2         1.1         1.1         0.0         1.2         1.1         1.2         1.1         1.2         1.1         1.2         1.1         1.2         1.2         1.1         1.2         1.2         1.2         1.1         1.2         1.2         1.2         1.2         1.2	$ \begin{array}{c c c c c c c c c c c c c c c c c c c $	$ \begin{array}{c c c c c c c c c c c c c c c c c c c $	$ \begin{array}{c c c c c c c c c c c c c c c c c c c $	$ \begin{array}{c c c c c c c c c c c c c c c c c c c $	$ \begin{array}{c c c c c c c c c c c c c c c c c c c $	$ \begin{array}{c c c c c c c c c c c c c c c c c c c $	$ \begin{array}{c c c c c c c c c c c c c c c c c c c $

### #5: MIZZOU 95, LONG BEACH ST. 58

Official Basketball Box Score -- Game Totals -- Final Statistics Mizzou vs Long Beach State 11/23/27 11:31 AM at HP Field House (Lake Buena Vista, Fla.)

Mizzou 95 • 4-1



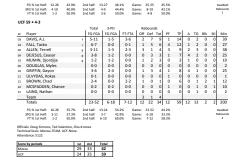
#### #6: MIZZOU 90, ST. JOHN'S 82 thall Box Score -- Game Totals -- Final Statistics Mizzou vs St. John's 11/24/17 11:01 AM at HP Field House (Lake Buena Vista, Fla.) Mizzou 90 • 5-1 Player BARNETT, Jordan TILMON, Jeremiah PURYLAR, Kevin ROBERTSON, Kasisis HARRIS, Blake PORTER, Jorntay NIKKO, Reed GEST, Jordan WIKKO, Reed GEST, Jordan VaNLER, Gulen Team Totals FG-FGA FG-FGA 2-4 0-0 1-3 5-7 0-0 0-0 4-7 0-0 1-2 1-4 9-10 3-4 6-7 0-0 0-0 0-0 2-2 0-0 6-9 0-0 Min 35 16 30 28 8 12 27 3 27 3 27 14 1 19 3 7 3 15 2 17 0 0 0 2 5 16 3 0 2 11 0 3 4-7 2-4 4-11 6-11 0-1 1-2 5-10 0-0 2-4 1-4 33 25.54 14-27 26-22 20 16 200 FG % 1st Half: 12-31 38.7% 2nd half: 13-23 56.5% Game: 25-54 46.3% 3FG % 1st Half: 5-13 38.5% 2nd half: 9-14 64.3% Game: 24-7 51.9% 7F % 1st Half: 13-14 29.2% 2nd half: 13-14 22.2% Game: 25-32 81.3% Deadball Rebounds



### **#7: WEST VIRGINIA 83, MIZZOU 79**

9					II Box Sco Mizzou M at HP F	vs West \	/irgini	а								SE
Mi	zzou 79 • 5-2															
				Total	3-Ptr			boun								
	Player			FG-FGA	FG-FGA	FT-FTA	Off	Def	Tot	PF	TP	A	TO	Bik	Stl	Min
21	BARNETT, Jordan		f	8-18	3-9	2-2	4	7	11	3	21	3	3	0	2	37
23	TILMON, Jeremiah		f	3-6	0-0	2-5	1	2	3	4	8	0	1	0	0	21
24	PURYEAR, Kevin		f	4-6	2-3	3-4	5	2	7	4	13	0	1	0	0	28
03	ROBERTSON, Kassius			3-7	3-5	4-6	0	2	2	2	13	4	3	0	0	37
55	HARRIS, Blake		ε	0-2	0-1	2-2	2	1	3	1	2	1	3	0	0	6
01	PHILLIPS, Terrence			1-2	0-1	0-0	1	1	2	2	2	3	2	0	0	8
11	PORTER, Jontay			2-3	1-2	4-4	2	7	9	5	9	2	1	5	1	23
14	NIKKO, Reed			0-0	0-0	0-0	0	1	1	0	0	0	0	3	0	3
15	GEIST, Jordan			2-8	2-5	2-3	1	5	6	5	8	4	4	0	1	26
33	VANLEER, Cullen			1-4	1-4	0-0	0	0	0	0	3	1	1	0	0	11
	Team						2	1	3				1			
	Totals			24-56	12-30	19-26	18	29	47	26	79	18	20	8	4	200
	3FG % 1st Half: 8-14 5	2.3% 7.1% 8.6%	2	nd half: 4	-16 25	.0% Ga	me:	24-56 12-30 19-26		42.9% 40.0% 73.1%						Deadball Rebounds 2
we	est Virginia 83 • 6-1															
We	est Virginia 83 • 6-1			Total	3.Ptr		Re	houn	ds.							
	est Virginia 83 • 6-1 Plaver			Total	3-Ptr FG-FGA	FT-FTA		boun Def	ds Tot	PF	тр	A	то	Bik	Stl	Min
			f			FT-FTA				PF 1	TP 3	A	то	Bik 1	Stl	Min 29
15	Player West, Lamont			FG-FGA	FG-FGA		Off	Def	Tot		3				1	
15 21	Player West, Lamont Harris, Wesley		f f	FG-FGA 1-8	FG-FGA 0-4	1-2	Off 2	Def 2 7	Tot 4 10	1	3	0	0	1		29
15 21 50	Player West, Lamont Harris, Wesley Konate, Sagaba	_	f f	FG-FGA 1-8 2-4 1-2	FG-FGA 0-4 0-1 0-0	1-2 5-6 0-0	0ff 2 3 0	Def 2 7 1	Tot 4 10	1 0 5	3 9 2	011	0 1 2	1 1 1	1 3 0	29 33 16
15 21 50 02	Player West, Lamont Harris, Wesley Konate, Sagaba Carter, Jevon		f f	FG-FGA 1-8 2-4	FG-FGA 0-4 0-1 0-0 5-9	1-2 5-6	0ff 2 3 0 0	Def 2 7 1 4	Tot 4 10 1 4	1	3 9 2 29	0 1 1 3	0 1 2 3	1 1 1 0	1	29 33
15 21 50 02 04	Player West, Lamont Harris, Wesley Konate, Sagaba Carter, Jevon Miles Jr., Daxter		f f	FG-FGA 1-8 2-4 1-2 8-18 5-14	FG-FGA 0-4 0-1 0-0 5-9 2-6	1-2 5-6 0-0 8-8 14-15	0ff 2 3 0 0 2	Def 2 7 1 4 3	Tot 4 10 1 4 5	1 0 5 4 4	3 9 2 29 26	0 1 1 3 2	0 1 2 3 1	1 1 0 0	1 3 0 4 4	29 33 16 34 35
15 21 50 02 04 03	Player West, Lamont Harris, Wesley Konate, Sagaba Carter, Jevon Milles Jr., Daxter Bolden, James		f f	FG-FGA 1-8 2-4 1-2 8-18	FG-FGA 0-4 0-1 0-0 5-9	1-2 5-6 0-0 8-8	0ff 2 3 0 0 2 1	Def 2 7 1 4	Tot 4 10 1 4 5 1	1 0 5 4 4 1	3 9 2 29 26 5	0 1 1 3	0 1 2 3	1 1 1 0	1 3 0 4	29 33 16 34
15 21 50 02 04 13	Player West, Lamont Harris, Wesley Konate, Sagaba Carter, Jevon Miles Jr., Daxter Bolden, James Allen, Teddy		f f	FG-FGA 1-8 2-4 1-2 8-18 5-14 2-5 3-4	FG-FGA 0-4 0-1 0-0 5-9 2-6 1-3 0-0	1-2 5-6 0-0 8-8 14-15 0-0	0ff 2 3 0 0 2 1 0	Def 2 7 1 4 3 0	Tot 4 10 1 4 5 1 1	1 0 5 4 4 1 1	3 9 29 26 5 8	0 1 3 2 1 0	0 1 2 3 1 0 0	1 1 0 0 0 0	1 3 0 4 4 0 0	29 33 16 34 35 12
15 21 50 02 04 03 13	Player West, Lamont Harris, Wesley Konate, Sagaba Carter, Jevon Miles Jr., Daxter Bolden, James Allen, Teddy Harler, Chase		f f	FG-FGA 1-8 2-4 1-2 8-18 5-14 2-5	FG-FGA 0-4 0-1 0-0 5-9 2-6 1-3	1-2 5-6 0-0 8-8 14-15 0-0 2-2	0ff 2 3 0 0 2 1	Def 2 7 1 4 3 0 1	Tot 4 10 1 4 5 1 1 0	1 0 5 4 4 1	3 9 2 29 26 5	0 1 3 2 1	0 1 2 3 1 0	1 1 0 0 0 0 0	1 3 0 4 4 0	29 33 16 34 35 12 11
15 21 50 12 13 13 14 25	Player West, Lamont Harris, Wesley Konate, Sagaba Carter, Jevon Miles Jr., Daxter Bolden, James Allen, Teddy Harler, Chase Bender, Maciej		f f	FG-FGA 1-8 2-4 1-2 8-18 5-14 2-5 3-4 0-2 0-3	FG-FGA 0-4 0-1 0-0 5-9 2-6 1-3 0-0 0-2 0-1	1-2 5-6 0-0 8-8 14-15 0-0 2-2 0-0 1-2	0ff 2 3 0 2 1 0 0 3	Def 2 7 1 4 3 0 1 0 0	Tot 4 10 1 4 5 1 1 0 3	1 0 5 4 4 1 1 2 3	3 9 29 26 5 8 0 1	0 1 3 2 1 0 1 1	0 1 2 3 1 0 0 0 0 0	1 1 0 0 0 0 0 0 0	1 3 0 4 4 0 0 0 0	29 33 16 34 35 12 11 11 17
15 21 50 12 13 13 14 25	Player West, Lamont Harris, Wesley Konate, Sagaba Carter, Jevon Miles Jr., Daxter Bolden, James Allen, Teddy Harler, Chase		f f	FG-FGA 1-8 2-4 1-2 8-18 5-14 2-5 3-4 0-2	FG-FGA 0-4 0-1 0-0 5-9 2-6 1-3 0-0 0-2	1-2 5-6 0-0 8-8 14-15 0-0 2-2 0-0	0ff 2 3 0 0 2 1 0 0 0	Def 2 7 1 4 3 0 1 0	Tot 4 10 1 4 5 1 1 0	1 0 5 4 4 1 1 2	3 9 29 26 5 8 0	0 1 3 2 1 0	0 1 2 3 1 0 0 0 0	1 1 0 0 0 0 0	1 3 0 4 4 0 0 0	29 33 16 34 35 12 11 11
15 21 50 12 13 13 14 25	Player West, Lamont Harris, Wesley Konate, Sagaba Carter, Jevon Miles Jr., Daxter Bolden, James Allen, Teddy Harler, Chase Bender, Maciej Routt, Logan Team		f f	FG-FGA 1-8 2-4 1-2 8-18 5-14 2-5 3-4 0-2 0-3 0-0	FG-FGA 0-4 0-1 0-0 5-9 2-6 1-3 0-0 0-2 0-1 0-0	1-2 5-6 0-0 8-8 14-15 0-0 2-2 0-0 1-2 0-0	0ff 2 3 0 0 2 1 0 0 3 0 3 0 1	Def 2 7 1 4 3 0 1 0 0 0 0 0	Tot 4 10 1 4 5 1 1 0 3 0 2	1 0 5 4 4 1 1 2 3 0	3 9 29 26 5 8 0 1 0	0 1 3 2 1 0 1 1 0	0 1 2 3 1 0 0 0 0 0 1	1 1 0 0 0 0 0 0 1	1 3 0 4 4 0 0 0 1 0	29 33 16 34 35 12 11 11 17 2
15 21 50 12 13 13 14 25	Player West, Lamont Harris, Wesley Konate, Sagaba Carter, Jevon Miles Jr., Daxter Bolden, James Allen, Teddy Harler, Chase Bender, Maxiej Routt, Logan Team Totals		f f 8 8	FG-FGA 1-8 2-4 1-2 8-18 5-14 2-5 3-4 0-2 0-3 0-0 22-60	FG-FGA 0-4 0-1 0-0 5-9 2-6 1-3 0-0 0-2 0-1 0-0 0-2 0-1 0-0 8-26	1-2 5-6 0-0 8-8 14-15 0-0 2-2 0-0 1-2 0-0 31-35	Off 2 3 0 2 1 0 0 3 0 1 12	Def 2 7 1 4 3 0 1 0 0 0 0 1 1 9	Tot 4 10 1 4 5 1 1 0 3 0 0 2 31	1 0 5 4 1 1 2 3 0 21	3 9 29 26 5 8 0 1	0 1 3 2 1 0 1 1 0	0 1 2 3 1 0 0 0 0 0 0	1 1 0 0 0 0 0 0 0	1 3 4 4 0 0 0 1 0 1 3	29 33 16 34 35 12 11 11 17 2 200
15 21 50 02 04 03 13 14 25	Player West, Lamont Harris, Wesley Konate, Sagaba Carter, Jevon Miles Jr., Daxter Bolden, James Allen, Teddy Harler, Chase Bender, Maciej Routt, Logan Team Totals F6 % tist Half: 11-33 3	3.3%	f f 8 8	FG-FGA 1-8 2-4 1-2 8-18 5-14 2-5 3-4 0-2 0-3 0-0 22-60 nd half: 1:	FG-FGA 0-4 0-1 0-0 5-9 2-6 1-3 0-0 0-2 0-1 0-0 8-26 3-27 40	1-2 5-6 0-0 8-8 14-15 0-0 2-2 0-0 1-2 0-0 31-35 7% Ga	Off 2 3 0 0 2 1 0 0 3 0 1 12 me:	Def 2 7 1 4 3 0 1 0 0 0 1 1 9 22-60	Tot 4 10 1 4 5 1 1 0 3 0 2 31	1 0 5 4 1 1 2 3 0 21 36.7%	3 9 29 26 5 8 0 1 0	0 1 3 2 1 0 1 1 0	0 1 2 3 1 0 0 0 0 0 1	1 1 0 0 0 0 0 0 1	1 3 0 4 4 4 0 0 0 1 1 0 13	29 33 16 34 35 12 11 11 17 2 200 Deathall
15 21 50 12 13 13 14 25	Player West, Lamont Harris, Wesley Konate, Sagaba Carter, Jevon Miles Jr., Daxter Bolden, James Allen, Teddy Harler, Chase Bender, Maciej Routt, Loga Routt, Loga Fosti, Startali 1543 FG 51 st Hall: 11-33 BG 51 st Hall: 11-33	1.3%	f f 8 8 2 2	FG-FGA 1-8 2-4 1-2 8-18 5-14 2-5 3-4 0-2 0-3 0-0 22-60 nd half: 1: nd half: 3	FG-FGA 0-4 0-1 0-0 5-9 2-6 1-3 0-0 0-2 0-1 0-0 8-26 8-26 1-27 40 -10 30	1-2 5-6 0-0 8-8 14-15 0-0 2-2 0-0 1-2 0-0 31-35 7% Ga	Off 2 3 0 2 1 0 2 1 0 3 0 3 0 1 1 2 2 1 0 0 3 0 1 1 2 2 3 0 0 0 2 2 1 0 0 0 2 2 1 0 0 0 0 2 1 0 0 0 0	Def 2 7 1 4 3 0 1 0 0 0 1 1 9 22-60 8-26	Tot 4 10 1 4 5 1 1 1 0 3 0 2 31	1 0 5 4 1 1 2 3 0 21 36.7% 30.8%	3 9 29 26 5 8 0 1 0	0 1 3 2 1 0 1 1 0	0 1 2 3 1 0 0 0 0 0 1	1 1 0 0 0 0 0 0 1	1 3 0 4 4 4 0 0 0 1 1 0 13	29 33 16 34 35 12 11 11 17 2 200
15 21 50 02 04 03 13 14 25 31	Verser West, Lumont Harris, Wesley Konate, Sagaba Carter, Jeron Miles Iz, Daxter Bolden, James Allen, Teddy Harler, Chase Bender, Maciej Routt, Logan Team Totals Ff & sist Half: 15-33 31'G % sist Half: 15-33 31'G % sist Half: 15-33	1.3% 0.0%	f f g g 2 2 2 2	FG-FGA 1-8 2-4 1-2 8-18 5-14 2-5 3-4 0-2 0-3 0-0 22-60 nd half: 1: nd half: 2:	FG-FGA 0-4 0-1 0-0 5-9 2-6 1-3 0-0 0-2 0-1 0-0 8-26 8-26 1-27 40 -10 30	1-2 5-6 0-0 8-8 14-15 0-0 2-2 0-0 1-2 0-0 31-35 7% Ga	Off 2 3 0 0 2 1 0 0 3 0 1 12 me:	Def 2 7 1 4 3 0 1 0 0 0 1 1 9 22-60 8-26	Tot 4 10 1 4 5 1 1 0 3 0 2 31	1 0 5 4 1 1 2 3 0 21 36.7%	3 9 29 26 5 8 0 1 0	0 1 3 2 1 0 1 1 0	0 1 2 3 1 0 0 0 0 0 1	1 1 0 0 0 0 0 0 1	1 3 0 4 4 4 0 0 0 1 1 0 13	29 33 16 34 35 12 11 11 17 2 200 Deadball Robounds
15 21 50 02 04 03 13 14 25 31 00% (ech 400 7 00% (ech 400 (ech 400 (ech 400) (ech 40) (ech (ech 40) (ech (ech (ech (ech (ech (ech (ech (ech	Player West, Lamont Harris, Wesley Konate, Sagaba Carter, Jevon Miles Jr., Daxter Bolden, James Allen, Teddy Harler, Chase Bender, Maciej Routt, Loga Routt, Loga Fosti, Startali 1543 FG 51 st Hall: 11-33 BG 51 st Hall: 11-33	1.3% 0.0% , Raymi an. Wes onship ( onds (SJ	f f f f f f f f f f f f f f f f f f f	FG-FGA 1-8 2-4 1-2 8-18 5-14 2-5 3-4 0-2 0-3 0-0 22-60 nd half: 11 nd half: 3 nd half: 2 whis riginia-Konat we for the formation of the formation on the formation of the formation we for the formation of the formation on the formation of the formation we formation of the format	FG-FGA 0-4 0-1 0-0 5-9 2-6 1-3 0-0 0-2 0-1 0-0 8-26 1-3 0-0 8-26 1-3 0-0 8-26 1-3 0-0 8-26 1-3 0-0 8-26 1-3 0-0 1 0-1 0-1 0-2 0-1 0-1 0-2 0-1 0-2 0-1 0-2 0-1 0-2 0-1 0-2 0-1 0-2 0-2 0-1 0-2 0-2 0-1 0-2 0-2 0-2 0-2 0-1 0-2 0-2 0-2 0-2 0-2 0-2 0-2 0-2 0-2 0-2	1-2 5-6 0-0 8-8 14-15 0-0 2-2 0-0 1-2 0-0 31-35 7% Ga	Off 2 3 0 2 1 0 2 1 0 3 0 3 0 1 1 2 2 1 0 0 3 0 1 1 2 2 3 0 0 0 2 2 1 0 0 0 2 2 1 0 0 0 0 2 1 0 0 0 0	Def 2 7 1 4 3 0 1 0 0 0 1 1 9 22-60 8-26	Tot 4 10 1 4 5 1 1 0 3 0 2 31	1 0 5 4 1 1 2 3 0 21 36.7% 30.8%	3 9 29 26 5 8 0 1 0	0 1 3 2 1 0 1 1 0	0 1 2 3 1 0 0 0 0 0 1	1 1 0 0 0 0 0 0 1	1 3 0 4 4 4 0 0 0 1 1 0 13	29 33 16 34 35 12 11 11 17 2 200 Deadball Robounds
15 21 50 02 04 03 13 14 25 31 24 25 31 24 25 31 24 25 31 24 25 31 24 25 31 24 25 31 24 25 31	Payer West, Lamont Harris, Wesley Konate, Sagaba Carter, Jevon Miles Jr., Danter Miles Jr., Danter Miles Jr., Danter Miles Jr., Chase Bender, Muciej Routt, Logan Taean Totas Bender, Muciej Konato, Sagaba Milano, Karlano, Sagaba Milano, Karlano, Sagaba Milano, Karlano, Sagaba Milano, Karlano, Karlano	1.3% 0.0% , Raymi an. Wes onship ( onds (SJ t (MIZ);	f f f f f f f f f f f f f f f f f f f	FG-FGA 1-8 2-4 1-2 8-18 5-14 2-5 3-4 0-2 0-3 0-0 22-60 nd hailt: 11 nd hailt: 32 yens nglinia-Konat le ton carter (W	FG-FGA 0-4 0-1 0-0 5-9 2-6 1-3 0-0 0-2 0-1 0-0 8-26 1-3 0-0 8-26 1-3 0-0 8-26 1-3 0-0 8-26 1-3 0-0 8-26 1-3 0-0 1 0-1 0-1 0-2 0-1 0-1 0-2 0-1 0-2 0-1 0-2 0-1 0-2 0-1 0-2 0-1 0-2 0-2 0-1 0-2 0-2 0-1 0-2 0-2 0-2 0-2 0-1 0-2 0-2 0-2 0-2 0-2 0-2 0-2 0-2 0-2 0-2	1-2 5-6 0-0 8-8 14-15 0-0 2-2 0-0 1-2 0-0 31-35 7% Ga	Off 2 3 0 2 1 0 2 1 0 3 0 3 0 1 1 2 2 1 0 0 3 0 1 1 2 2 3 0 0 0 2 2 1 0 0 0 2 2 1 0 0 0 0 2 1 0 0 0 0	Def 2 7 1 4 3 0 1 0 0 0 1 1 9 22-60 8-26	Tot 4 10 1 4 5 1 1 0 3 0 2 31	1 0 5 4 1 1 2 3 0 21 36.7% 30.8%	3 9 29 26 5 8 0 1 0	0 1 3 2 1 0 1 1 0	0 1 2 3 1 0 0 0 0 0 1	1 1 0 0 0 0 0 0 1	1 3 0 4 4 4 0 0 0 1 1 0 13	29 33 16 34 35 12 11 11 17 2 200 Deadball Robounds

#### #8: MIZZOU 62, UCF 59 Official Basketball Box Score -- Game Totals -- Final Statistics Mizzou vs UCF 11/30/17 9 p.m. at Orlando, Fla. (CFE Arena) Mizzou 62 • 6-2 Player BARNETT, Jordan TILMON, Jeremiah PURYEAR, Kevin ROBERTSON, Kassius HAARIS, Blake PHILLIPS, Terrence PORTER, Jontay NIKKO, Reed GEIST, Jordan VANLEER, Cullen Team A TO Bik St Min 2 3 0 0 35 1 1 3 0 23 0 0 0 1 31 3 1 0 1 31 3 1 0 0 20 0 0 0 17 0 1 1 0 0 9 2 0 0 0 9 1 1 0 0 9 Team Totals 31 14 62 15



### #9: MIZZOU 70, MIAMI (OHIO) 51

Official Basketball Box Score -- Game Totals -- Final Statistics Miami (Ohio) vs Mizzou 12-5-17 8:01 PM at Columbia, Mo. (Mizzou Arena)

Mia	ami (Ohio) 51 • 5-4													
		Total	3-Ptr			ooun								
	Player		FG-FGA						TP			Blk		
01	SIBANDE, Nike *	4-13	1-5	0-0	1	3	4	4	9	0	0	0	2	30
03	ADAWAY, Jalen *	5-10	1-3	2-4	3	2	5	0	13	0	0	0	0	34
11	McLANE, Logan *	2-10	0-4	0-2	1	2	3	2	4	0	1	0	3	28
12	RINGO, Darrian *	5-11	2-5	2-2	1	4	5	2	14	5	6	0	1	36
20	BROWN, Dalonte *	3-7	0-0	0-0	1	4	5	2	6	0	1	1	0	30
02	MILLS, Rod	1-4	0-2	0-0	0	2	2	0	2	1	0	0	0	10
04	COLEMAN-LANDS, Isaia	0-2	0-0	0-0	0	0	0	1	0	0	0	0	0	4
05	AYAH, Precious	0-1	0-0	0-0	0	0	0	1	0	0	0	0	0	5
13	WRIGHT, Jake	1-4	1-4	0-0	0	1	1	0	3	0	1	0	0	16
14	BOWMAN, Bam	0-3	0-1	0-0	1	1	2	1	0	0	1	0	1	7
	Team				4	1	5				2			
	Totals	21-65	5-24	4-8	12	20	32	13	51	6	12	1	7	200
FT		i half: 1	-11 18.2 I-3 33.3		10:	5-24 4-8	50	.8% .0%					R	2 2
		Total	3-Ptr			ooun								
	Player	FG-FGA	FG-FGA	FT-FTA	Off	Def	Tot	PF	TP	A	TO	Blk	StI	Min
03	ROBERTSON, Kassius	5-9	3-7	4-4	0	1	1	0	17	3	5	2	1	38
21	BARNETT, Jordan *	5-11	5-9	0-0	0	8	8	0	15	1	2	0	0	31
23	TILMON, Jeremiah *	6-11	0-0	0-0	2	4	6	1	12	0	0	1	0	25
24	PURYEAR, Kevin *	6-8	2-3	6-6	1	4	5	1	20	1	0	1	0	30
55	HARRIS, Blake *	2-4	0-1	0-2	0	4	4	2	4	3	4	0	1	17
01	PHILLIPS, Terrence	0-0	0-0	0-0	0	1	1	1	0	1	2	0	0	7
11	PORTER, Jontay	1-3	0-2	0-2	0	8	8	1	2	2	- 4	2	1	19
14	NIKKO, Reed	0-0	0-0	0-0	0	1	1	0	0	1	0	0	0	3
15	GEIST, Jordan	0-0	0-0	0-0	1	2	3	3	0	4	0	0	0	16
33	VANLEER, Cullen	0-1	0-1	0-0	0	0	0	3	0	1	0	0	2	14
	Team				0	1	1							
	Totals	25-47	10-23	10-14	4	34	38	12	70	17	17	6	5	200
3FG	% 1st Half: 6-13 46.2% 2nd		-23 52.2 -10 40.0 -6 100	9% Gar	ne: 2 ne: 1 ne: 1	0-23	43	.5%						Deadbal Nebound 2
Tech Atte	ials: Anthony Jordan, Brian O'Cor Inical fouls: Miami (Ohio)-None. N Indance: 15061	lizzou-No	ne.											
	re by periods 1st		otal					In	0		2nd	Fi		
Miar	mi (Ohio) 24		51			Poin		Paint 22	T/		Chanc 6	e Br	eak 6	Bench
Mizz	ou 36	34	70			MU-		24	1		4		в 8	2
Laro	FG - MIAMI 2nd-02:36, MU-M 2nd-03 ist lead - MIAMI None, MU-M by 23 2 Il led for 00:00. MU-M led for 36:06.	nd-08:36	s tied for 0	3:54.		-			core t					

3 200 Deadball Rebounds

### #3: UTAH 77, MIZZOU 59

Official Basketball Box Score -- Game Totals -- Final Statistics Mizzou vs Utah 11/16/17 6:06 p.m. at Salt Lake City, Utah (Huntsman Center)

			Total	3-Ptr			oun								
	Player		FG-FGA	FG-FGA	FT-FTA	Off	Def	Tot	PF	TP	Α	то	Blk	StI	Mi
21	BARNETT, Jordan	f	1-6	0-5	2-2	2	3	5	0	4	1	0	1	0	3
23	TILMON, Jeremiah	f	0-3	0-0	2-4	1	1	2	5	2	0	1	0	0	I 1
24	PURYEAR, Kevin	f	4-9	1-4	2-2	1	3	4	1	11	0	3	0	0	2
03	ROBERTSON, Kassius	9	3-10	1-7	5-5	0	2	2	2	12	5	3	0	0	3
33	VANLEER, Cullen	9	0-2	0-2	0-0	0	1	1	0	0	0	0	0	1	1
01	PHILLIPS, Terrence		2-4	1-2	0-1	0	1	1	4	5	1	0	0	1	1
11	PORTER, Jontay		0-4	0-3	6-6	0	5	5	3	6	1	4	1	0	2
14	NIKKO, Reed		4-6	0-0	0-3	2	7	9	1	8	0	0	0	0	2
15	GEIST, Jordan		2-4	2-3	1-2	0	3	3	1	7	2	1	0	0	1
55	HARRIS, Blake		2-4	0-1	0-0	0	2	2	2	4	1	2	0	0	1
	Team					5	1	6							
	Totals		18-52	5-27	18-25	11	29	40	19	59	11	14	2	2	20
3FC F	3 % 1st Half: 1-13 7.7%		i half: 4 i half: 10			ne: 1		72	.5% .0%					R	A de
3FC F	3 % 1st Half: 1-13 7.7% T % 1st Half: 8-10 80.0%	2nc 2nc	i half: 4- i half: 10 Total	-15 66.7 3-Ptr	1% Gan	ne: 1 Ret	8-25	ds	.0%						4
3FC F	5 % 1st Half: 1-13 7.7% 2 7 % 1st Half: 8-10 80.0% 2 ah 77 • 3-0 Player	2nc 2nc	thalf: 4- thalf: 10 Total FG-FGA	-15 66.7 3-Ptr FG-FGA	% Gan	Ret	8-25 oun	ds Tot	.0%	TP			Blk	Sti	4 M
3F0 F1 Ut	5 % 1st Half: 1-13 7.7% 2 7 % 1st Half: 8-10 80.0% 2 ah 77 • 3-0 Player Collette, David	2nd 2nd	Total FG-FGA	-15 66.7 3-Ptr FG-FGA 1-2	% Gan	Ret Off	8-25 oun <u>Def</u>	ds Tot	.0%	17	1	0	0	Sti	4 
3FC F	5 % 1st Half: 1-13 7.7% 2 7 % 1st Half: 8-10 80.0% 2 ah 77 • 3-0 Player Collette, David Rawson, Tyler	2nc 2nc	Total FG-FGA 5-13 5-9	-15 66.1 3-Ptr FG-FGA 1-2 2-6	% Gan FT-FTA 6-7 0-0	Ret Off 0 2	8-25 oun Def 0 3	ds Tot 0 5	PF 4 3	17 12	1	0	0	StI 0 0	4 M 2 3
3F0 F Ut 13 21 30	3 % 1st Half: 1-13 7.7% 2 7 % 1st Half: 8-10 80.0% 2 ah 77 • 3-0 Player Collette, David Rawson, Tyler Bealer, Gabe	2nd 2nd	Total FG-FGA 5-13 5-9 4-4	-15 66.7 3-Ptr FG-FGA 1-2 2-6 2-2	<ul> <li>FT-FTA</li> <li>6-7</li> <li>0-0</li> <li>0-0</li> </ul>	Ret Off 0 2 0	8-25 oun Def 0 3	ds Tot 0 5 3	PF 4 3 2	17 12 10	1 1 1	01	0 2 0	Stl 0 0	4 M 2 3 2
3F0 F Ut 13 21 30	3 % 1st Halt: 1-13 7.7% 1 % 1st Halt: 8-10 80.0% ah 77 • 3-0 Player Collette, David Rawson, Tyler Bealer, Gabe Barefield, Sedrick	f f	Total FG-FGA 5-13 5-9 4-4 2-11	-15 66.7 3-Ptr FG-FGA 1-2 2-6 2-2 1-6	% Gan FT-FTA 6-7 0-0 0-0 0-0	Ret Off 0 2 0 0	8-25 ooun Def 0 3 3 2	ds Tot 0 5 3 2	PF 4 3 2 1	17 12 10 5	1 1 1 8	0 1 1	02000	Stl 0 0 1	4 M 2 3 2 3
3F0 F1 13 21 30 00 01	3 % 1st Hait 1-13 7.7% 7 % 1st Hait 8-10 80.0% ah 77 • 3-0 Player Collette, David Rawson, Tyler Bealer, Gabe Barefield, Sedrick Bibbins, Justin	2nd 2nd f f	Total FG-FGA 5-13 5-9 4-4 2-11 4-8	3-Ptr FG-FGA 1-2 2-6 2-2 1-6 1-5	% Gan FT-FTA 6-7 0-0 0-0 0-0 0-0 0-1	Ret Off 0 2 0 0 0	8-25 oun Def 0 3 2 5	ds Tot 0 5 3 2 5	PF 4 3 2 1 2	17 12 10 5 9	1 1 1 8 3	0 1 1 1	020000000000000000000000000000000000000	Sti 0 0 1	4 2 3 2 3 3
3F0 F1 13 21 30 00 01 02	3 % ist Hait. 1-13 7.7% 7 % ist Hait. 8-10 80.0% ah 77 • 3-0 Player Collette, David Rawson, Tyler Bealer, Gabe Barefield, Sedrick Bibbins, Justin Caldwell, Kolbe	2nc 2nc f f f 9	Total FG-FGA 5-13 5-9 4-4 2-11 4-8 0-1	3-Ptr FG-FGA 1-2 2-6 2-2 1-6 1-5 0-1	FT-FTA           6-7           0-0           0-0           0-0           0-0           0-1           0-0	Ret Off 0 2 0 0 0 0	8-25 oun Def 0 3 2 5 1	ds Tot 0 5 3 2 5	PF 4 3 2 1 2 1	17 12 10 5 9 0	1 1 8 3 0	0 1 1 1 1	020000000000000000000000000000000000000	Sti 0 0 1 1	4 M 2 3 2 3 3
3F0 F1 13 21 30 00 01 02	5 % tst Hait. 1-13 7.7% 7 % tst Hait. 8-10 80.0% <b>ah 77 * 3-0</b> Player Collette, David Rawson, Tyler Bealer, Gabe Barefield, Sedrick Bibbins, Justin Caldwell, Kolbe Tillman, Donnie	2nc 2nc f f f 9	Total FG-FGA 5-13 5-9 4-4 2-11 4-8 0-1 4-7	3-Ptr FG-FGA 1-2 2-6 2-2 1-6 1-5 0-1 1-3	FT-FTA 6-7 0-0 0-0 0-0 0-1 0-0 2-3	Rek Off 0 2 0 0 0 0 3	8-25 Def 0 3 3 2 5 1 7	ds Tot 0 5 3 2 5 1 10	PF 4 3 2 1 2 1 1 2	17 12 10 5 9 0	1 1 8 3 0 0	0 1 1 1 1 1 0	0 2 0 0 0 0 1	StI 0 0 1 1 1	4 2 3 2 3 3 2 2 3 2 2 3 3 2
3FC F 13 21 30 00 01 02 03	5% ist Hair. 1-13 7.7% 2 T* ist Hair. 8-10 80.0% 2 ah 77 • 3-0 Player Collette, David Rawson, Tyler Bealer, Gabe Bibbins, Justin Caldwell, Kolbe Tillman, Donnie Van Dyke, Parker	2nc 2nc f f f 9	Total FG-FGA 5-13 5-9 4-4 2-11 4-8 0-1	-15 66.7 3-Ptr FG-FGA 1-2 2-6 2-2 1-6 1-5 0-1 1-3 1-3	% Gan 6-7 0-0 0-0 0-0 0-1 0-0 0-1 0-0 2-3 0-0	Ret Off 0 2 0 0 0 0 3 0	8-25 coun Def 0 3 3 2 5 1 7 0	ds Tot 0 5 3 2 5 1 10 0	PF 4 3 2 1 2 1 1 1 1	17 12 10 5 9 0 11 3	1 1 8 3 0 0 0	0 1 1 1 1 1 0 0	0 2 0 0 0 0 1	Sti 0 0 1 1 0 1 0	4 M 2 3 2 3 3 3
3FC F Ut	5 % ist Hair. 1-13 7.7% % ist Hair. 8-10 80.0% ah 77 • 3-0 Player Collette, David Rawson, Tyler Bealer, Gabe Barefield, Sedrick Bibbins, Justin Caldwell, Kolbe Tillman, Donile Van Dyke, Parker Connor, Jake	2nc 2nc f f f 9	Total FG-FGA 5-13 5-9 4-4 2-11 4-8 0-1 4-7 1-3 0-0	3-Ptr FG-FGA 1-2 2-6 2-2 1-6 1-5 0-1 1-3 1-3 0-0	% Gan 6-7 0-0 0-0 0-0 0-1 0-0 2-3 0-0 0-0 0-0	Ret Off 0 2 0 0 0 0 0 0 0 0 0 0 0 0 0 0 0 0 0	8-25 coun 0 3 3 2 5 1 7 0 0	ds Tot 0 5 3 2 5 1 10 0 0	PF 4 3 2 1 2 1 1 1 0	17 12 10 5 9 0 11 3 0	1 1 8 3 0 0 0 0	0 1 1 1 1 0 0 0	0 2 0 0 0 0 1 0	Stil 0 0 1 1 0 1 0 0	4 2 3 2 3 3 2 2 3 2 2
3FC F Ut 13 21 30 00 01 02 03 05	3% ist Hart 1-13 7.7% % ist Hart 8-10 80/% ah 77 • 3-0 Player Collette, David Rawson, Tyler Beaferd, Sedrick Bibbins, Justin Caldwell, Kolbe Tillman, Donnie Van Dyke, Parker Connor, Jake Seeley, Chris	2nc 2nc f f f 9	Total FG-FGA 5-13 5-9 4-4 2-11 4-8 0-1 4-7 1-3	3-Ptr FG-FGA 1-2 2-6 2-2 1-6 1-5 0-1 1-3 1-3 0-0 0-0	% Gan 6-7 0-0 0-0 0-0 0-1 0-0 2-3 0-0 0-0 0-0 0-0	Ret Off 0 2 0 0 0 0 0 0 0 0 0 0 0 0 0 0 0 0 0	8-25 00un Def 0 3 2 5 1 7 0 0 0 0	ds Tot 5 3 2 5 1 10 0 0 0	PF 4 3 2 1 2 1 1 1 0 1	17 12 10 5 9 0 11 3 0 0	1 1 8 3 0 0 0 0 0 0 0	0 1 1 1 1 0 0 0 0	0 2 0 0 0 0 1 0 0 0	Stil 0 0 1 1 1 0 1 0 0 0	M 2 3 2 3 3 2 2 2
3FC F 13 21 30 00 01 02 03 05 10	3% ist learn 1-13 7.7% (%) ist learn 1-18 8.70 80.0% ah 77 + 3-0 Player Collette, David Rawson, Tyler Bareford, Sedrick, Bibbins, Justin Caldwell, Kolbe Tillman, Donnie Van Dyke, Parker Connor, Jake Seeley, Chris Johnson, Jayce	2nc 2nc f f f 9	Total FG-FGA 5-13 5-9 4-4 2-11 4-8 0-1 4-7 1-3 0-0	3-Ptr FG-FGA 1-2 2-6 2-2 1-6 1-5 0-1 1-3 1-3 0-0 0-0 0-0 0-0	% Gan FT-FTA 6-7 0-0 0-0 0-0 0-0 0-1 0-0 2-3 0-0 0-0 0-0 0-0 0-0 2-3	Ret Off 0 2 0 0 0 0 0 0 0 0 0 0 0 1	8-25 00 0 3 3 2 5 1 7 0 0 0 4	ds Tot 5 3 2 5 1 10 0 0 0 5 5	PF 4 3 2 1 2 1 1 1 0 1 4	17 12 10 5 9 0 11 3 0 0 10	1 1 8 3 0 0 0 0 0 0 0 0	0 1 1 1 1 1 0 0 0 0 0 0 0	0 2 0 0 0 0 1 0 0 2	Stil 0 0 1 1 0 1 0 0 0 0	4 2 3 2 3 3 2 2 3 3 3 2 2
3FC F Ut 13 21 30 00 01 02 03 05 10 11	3 % ist learn 1-13 7.7% in tarkait 8-10 80.0% ah 77 • 3-0 Player Collette, David Rawson, Tyler Barefield, Sedrick Barefield, Sedrick Barefield, Sedrick Barefield, Sedrick Barefield, Sedrick Seeley, Chris Johnson, Jayce Reininger, Marc	2nc 2nc f f f 9	Total FG-FGA 5-13 5-9 4-4 2-11 4-8 0-1 4-7 1-3 0-0 0-0	3-Ptr FG-FGA 1-2 2-6 2-2 1-6 1-5 0-1 1-3 1-3 0-0 0-0	% Gan 6-7 0-0 0-0 0-0 0-1 0-0 2-3 0-0 0-0 0-0 0-0	Ret Off 0 2 0 0 0 0 0 0 0 0 0 0 0 0 0 0 0 0 0	8-25 coun Def 0 3 3 2 5 1 7 0 0 0 4 0 0	ds Tot 0 5 3 2 5 1 10 0 0 5 0	PF 4 3 2 1 2 1 1 1 0 1	17 12 10 5 9 0 11 3 0 0	1 1 8 3 0 0 0 0 0 0 0	0 1 1 1 1 0 0 0 0 0 0 0 0 0 0 0 0 0 0 0	0 2 0 0 0 0 1 0 0 0	Stil 0 0 1 1 1 0 1 0 0 0	4 2 3 2 3 3 2 2 3 2 2
3FC F 13 21 30 00 01 02 03 05 10 11 34	3% ist learn 1-13 7.7% (%) ist learn 1-18 8.70 80.0% ah 77 + 3-0 Player Collette, David Rawson, Tyler Bareford, Sedrick, Bibbins, Justin Caldwell, Kolbe Tillman, Donnie Van Dyke, Parker Connor, Jake Seeley, Chris Johnson, Jayce	2nc 2nc f f f 9	Total FG-FGA 5-13 5-9 4-4 2-11 4-8 0-1 4-7 1-3 0-0 0-0 4-7	3-Ptr FG-FGA 1-2 2-6 2-2 1-6 1-5 0-1 1-3 1-3 0-0 0-0 0-0 0-0	% Gan FT-FTA 6-7 0-0 0-0 0-0 0-0 0-1 0-0 2-3 0-0 0-0 0-0 0-0 0-0 2-3	Ret Off 0 2 0 0 0 0 0 0 0 0 0 0 0 1	8-25 00 0 3 3 2 5 1 7 0 0 0 4	ds Tot 5 3 2 5 1 10 0 0 0 5 5	PF 4 3 2 1 1 2 1 1 1 1 0 1 4 0	17 12 10 5 9 0 11 3 0 0 10	1 1 8 3 0 0 0 0 0 0 0 0	0 1 1 1 1 1 0 0 0 0 0 0 0	0 2 0 0 0 0 1 0 0 2	Stil 0 0 1 1 1 0 0 0 0 0 0	4 2 3 2 3 3 2 2 3 3 3 2 2

FG % 1st Half: 14-31 45.2% 2nd half: 15-32 46.9% Game: 29-63 46.0% 3FG % 1st Half: 4-15 26.7% 2nd half: 5-13 38.5% Game: 9-28 32.1% FT % 1st Half: 3-5 60.0% 2nd half: 7-8 87.5% Game: 10-13 76.9%

Officials: David Hall, Verne Harris, Randy McCall Technical fouls: Mizzou-None. Utah-None. Attendance: 12064 
 Score by periods
 1st
 2nd
 Total

 Mizzou
 19
 40
 59

 Utah
 35
 42
 77

Ð

### @MIZZOUHOOPS fy 🖸

#### #10: MIZZOU 100, GREEN BAY 77

# #13: ILLINOIS 70, MIZZOU 64



#16: MIZZOU 68, GEORGIA 56

Official Basketball Box Score - Game Totals - Final Statistics

Georgia vs Mizzou 1-10-18 8:05 PM at Columbia, Mo. (Mizzou Arena)

æ

Deadball Rebounds 0

Deadball Rebounds

Team Totals

00

Georgia 56 • 11-4, 2-2

Player
 JACKSON II, William
 JACKSON II, William
 MATEN, Yante
 WILRIDGE, ETorrion
 HAMMONDS, Rayshaun
 OGBEIDE, Derek
 HARRES, Jordan
 PARKER, Juwan
 CRUMP, Tyree
 DIATTA, Pape
 HIGHTOWER, Teshaun
 EDWARDS, Mike

EDWARDS, Mike CLAXTON, Nicolas

Mizzou 68 • 12-4, 2-1

Player
 Player
 ORDERTSON, Kassius
 PORTER, Jontay
 PORTER, Jontay
 ISGELST, Jordan
 BARNETT, Jordan
 PHILLIPS, Terrence
 NIKKO, Reed
 PURYERR, Kevin
 Team
 Team

Team Totals

FG % 1st Half: 9-29 31.0% 2nd half: 13-30 43.3% Game: 22-59 37.3% 3FG % 1st Half: 3-10 30.0% 2nd half: 4-11 36.4% Game: 7-21 33.3% FT % 1st Half: 2-2 100.0 2nd half: 3-3 100.0 Game: 5-5 100.0

 FG %
 1st Half:
 8-30
 26.7%
 2nd half:
 16-28
 57.1%
 Game:
 24-58
 41.4%

 3FG %
 1st Half:
 1-9
 11.1%
 2nd half:
 4-11
 36.4%
 Game:
 5-20
 25.0%

 FT %
 1st Half:
 31
 00.0
 2nd half:
 4-14
 85.7%
 Game:
 5-10
 25.0%

Icials: Mike Nance, Lamar Simpson, Brent Hampton chrical fouls: Georgia-None. Mizzou-None. endance: 15061

 Score by periods
 1st
 2nd
 Total

 Georgia
 23
 33
 56

 Mizzou
 20
 48
 68

3-Pt

03	Player														
					FT-FTA		Def		PF	TP			Bl		
21	ROBERTSON, Kassius		3-10	3-9	2-3	0	0	0	0	11		1	0		
	BARNETT, Jordan	-	8-12	2-4	0-0	3	8	11	2	18			0		
	TILMON, Jeremiah		5-7	0-0	0-0	1	4	5	2	10					
	PURYEAR, Kevin	•	2-9	0-0	0-0	2	5	7	2	4			1		
	HARRIS, Blake		1-3	0-0	0-1	0	4	4	1	2		1	0		
	PHILLIPS, Terrence		0-0	0-0	0-0	0	0	0	1	C					
	RAU, Brett		1-2	0-1	0-0	0	0	0	0	2					
	PORTER, Jontay		2-6	0-2	2-2	2	8	10	1	6					
	NIKKO, Reed		6-8	0-0	0-0	3	2	5	2	12	1	0	0		
	GEIST, Jordan			2-4				5				1			
	WOLF, Adam VANLEER, Cullen		1-1		0-0		0	0	0	3					
			2-4	2-4	0-0	1	3	4	1	6	1 2	0	0	) (	25
	Team Totals	-	25.70	10-25	5.7	12	40	4 52	12	0.5	19	12			8 201
FT ' Officia Techr	% 1st Half: 2-4 50.0% als: Brian Shey, Patrick Evans nical fouls: North Florida-None	2nd	half: 3			me: 1 me:	10-25 5-7		.0%						Rebound 0
	dance: 15061														
				otal 51											
				51 85											
Mizzo	ou 4	01	39 1	80 C											
1	Offet	al B	asketball	Box Scor		Totale									480.
21   23 <sup>2</sup> 24   03   15   11   14   33 <sup>2</sup> 55	V zou 79 • 11-3, 1-0 SEC Pisyer BARNETT, Jordan TILMON, Jeremiah PURYEAR, Kevin ROBERTSON, Kassius GEIST, Jordan PORTER, Jontay NIKKO, Reed VANLEER, Cullen HARRIS, Biake	;	Total	ZOLI VS Tat Colun 3-Ptr	FT-FTA 3-3 0-2 2-2 7-8 3-5 0-0 4-4 0-0 0-0 0-0 0-0	Reb Off I 0 2 3 0 0 0 1 0 0 0 0 0 0 0 0 0 0 0 0 0 0 0	ina iouno Def 2 0 3 1 4 1 6 2 0 1	is And dis Tot 2 2 6 1 4 1 7 2 0 1		TP 19 23 10 0 19 0 0 0	A 1 0 2 1 6 1 1 0 0 3	TO 3 3 0 2 1 1 2 0 0 0 1	Blk 1 2 1 0 0 4 0 0 0	Stil 2 0 2 1 0 0 0 1 0 0 1	Min 39 11 33 34 29 6 27 8 2 11
21   23 <sup>2</sup> 24   03   15   11   14   33 <sup>2</sup> 55	V zou 79 • 11-3, 1-0 SEC Player BARNETT, Jordan TILMON, Jeremiah PURTER, Kevin BORERT SON, Kasslus ROBERT SON, Kasslus PHILLIPS, Torrence PHILLIPS, Torrence PHILLIPS	1 1 1 9 9	Total FG-FGA 6-9 1-2 2-6 6-12 3-6 0-0 5-9 0-2 0-0 0-3	3-Ptr FG-FGA 4-6 0-0 0-1 4-8 1-2 0-0 5-7 0-0 0-0 0-0 0-0	South C bla, S.C. 1 FT-FTA 3-3 0-2 2-2 7-8 3-5 0-0 4-4 0-0 0-0 0-0	Reb Off I 0 2 3 0 0 0 1 0 0 0 2 2 3 0 0 0 0 0 1 0 0 0 0 2	ina iouno Def 2 0 3 1 4 1 6 2 0 1 3 1 3	dis Tot 2 2 6 1 4 1 7 7 2 0 1 5	PF 3 5 3 3 3 0 5 2 0 2 2	TP 19 2 3 10 0 19 0 0 0 0	1 0 2 1 6 1 1 0 0 3	3 3 0 2 1 1 2 0 0 1	1 2 1 0 0 4 0 0 0	2 0 2 1 0 0 1 0 1	39 11 33 34 29 6 27 8 27 8 2 11
##         1           21         1           23         24           03         1           15         0           11         1           13         3           55         1           7         3FG           FT         1	V zou 79 • 11-3, 1-0 SEC Player BARNETT, Jordan TILMON, Jeremiah PURTER, Kevin BOBERT SON, Kasslus ROBERT SON, Kasslus PHILLIPS, Terrence PHILLIPS, Terrence PHILLIPS	f f f g g a l nd l nd	Total FG-FGA 6-9 1-2 2-6 6-12 3-6 0-0 5-9 0-2 0-0 0-3 23-49 half: 12 half: 11 SEC	3-Ptr FG-FGA 4-6 0-0 0-1 4-8 1-2 0-0 5-7 0-0 0-0 14-24 1-24 5-7 0-0 0-0 14-24 1-24 5-7 15 73.3	South C http://scine 3-3 0-2 2-2 7-8 3-5 0-0 4-4 0-0 0-0 0-0 19-24 7% Gar 3% Gar	Reb           Off           0           2           3           0 <td>ina iouno Def 2 0 3 1 4 1 6 2 0 1 4 1 6 2 0 1 3 1 4 1 6 2 0 3 1 4 1 3 3 3 4 9 2 4 - - - - - - - - - - - - -</td> <td>dis Tot 2 2 6 1 4 1 7 2 0 1 5 31 46. 58. 79.</td> <td>PF 3 5 3 3 3 3 3 3 3 3 3 3 3 3 3 3 5 2 0 2 0 2 2 2 6 9% 3%</td> <td>TP 19 23 10 0 19 0 0 0</td> <td>1 0 2 1 6 1 1 0 0</td> <td>3 3 0 2 1 1 2 0 0</td> <td>1 2 1 0 0 4 0 0</td> <td>2 0 2 1 0 1 0 1 7</td> <td>39 11 33 34 29 6 27 8 27</td>	ina iouno Def 2 0 3 1 4 1 6 2 0 1 4 1 6 2 0 1 3 1 4 1 6 2 0 3 1 4 1 3 3 3 4 9 2 4 - - - - - - - - - - - - -	dis Tot 2 2 6 1 4 1 7 2 0 1 5 31 46. 58. 79.	PF 3 5 3 3 3 3 3 3 3 3 3 3 3 3 3 3 5 2 0 2 0 2 2 2 6 9% 3%	TP 19 23 10 0 19 0 0 0	1 0 2 1 6 1 1 0 0	3 3 0 2 1 1 2 0 0	1 2 1 0 0 4 0 0	2 0 2 1 0 1 0 1 7	39 11 33 34 29 6 27 8 27
FG 03FG 0 FT 0 Sou	V zou 79 + 11-3, 1-0 SEC Preser Preser RUPERAR, Kevin ROBERTSON, Kasslan RUPERAR, Kevin ROBERTSON, Kasslan RUPERAR, Kevin RUPERAR, Subia Vallet, S. Jonay WILLES, Ternore PORTER, Jonay WILLES, Ternore WILLES, Te	f f f g g a l nd l nd l nd	Total FG-FGA 6-9 1-2 2-6 6-12 3-6 0-0 5-9 0-2 0-0 0-3 23-49 half: 12 half: 11 5- half: 11 5- SEC Total	3-Ptr FG-FGA 4-6 0-0 0-1 4-8 1-2 0-0 0-0 0-0 0-0 0-0 14-24 -24 50.0 -15 73.3 3-Ptr	FT-FTA           3-3           0-2           2-2           7-8           3-5           0-0           4-4           0-0           19-24           7%           Gar           5%           6ar           5%           6ar	Reb Off I 0 2 3 0 0 0 0 1 1 0 0 0 0 0 0 0 0 0 0 0 0 0	ina la Li bound Def 2 0 3 1 4 1 6 2 0 1 4 1 6 2 0 1 4 1 6 2 0 3 1 4 1 3 3 3 3 4 9 2 4 5 6 9 1 9 1 1 1 1 1 1 1 1 1 1 1 1 1	te Are dis <u>Fot</u> 2 2 6 1 4 1 7 2 0 1 5 31 46. 58. 79. dis	PF 3 5 3 3 0 5 2 0 2 2 2 2 2 2 2 3 3 3 3 3 2 2 2 2 2 2 2 2 2 2 2 2 2	TP 19 23 10 0 19 0 0 0 79	1 0 2 1 6 1 1 0 0 3 15	3 3 0 2 1 1 2 0 0 1 1 1 3	1 2 1 0 0 0 4 0 0 8	2 0 2 1 0 0 1 0 1 7	39 11 33 34 29 6 27 8 2 11 200 Deadball Subbunds 3,4
FG 1 FG 3 FG 5 FT 5 Sou	V zou 79 + 11-3, 1-0 SEC Parent BANKETT, Jordan TILMON, Jeremiah TILMON, Jeremiah ROBERTSON, Kasilus GEIST, Jordan PHILIPS, Terrence PHILIPS, Terrence PHILIPS, Terrence PHILIPS, Terrence PHILIPS, Terrence Totals WALEER, Cullen HARRIS, Biake Totals Status 8-9 Status 8-9 Statu	r r g g a 2nd 2nd 2nd	Total FG-FGA 6-9 1-2 2-6 6-12 3-6 0-0 5-9 0-2 0-0 0-3 23-49 half: 12 half: 12 half: 11 SEC Total FG-FGA	3-Ptr FG-FGA 4-6 0-0 0-1 4-8 1-2 0-0 0-1 4-8 1-2 0-0 0-0 14-24 5-7 0-0 0-0 14-24 5-7 0-0 0-0 14-24 5-7 3-Ptr FG-FGA 4-6 5-7 0-0 0-1 14-24 5-7 3-Ptr FG-FGA 5-7 0-0 0-1 14-24 5-7 14-24 5-7 14-24 5-7 14-24 5-7 14-24 5-7 14-24 5-7 14-24 5-7 14-24 5-7 14-24 14-24 5-7 14-24	FT-FTA	Reb Off I 0 2 3 0 0 0 0 1 0 0 0 0 0 0 0 0 0 0 0 0 0 0	ina bound Def 2 0 3 1 4 1 6 2 0 1 4 1 6 2 0 3 1 4 1 6 2 0 3 1 4 1 3 3 4 9 2 4 - - - - - - - - - - - - -	is Tot 2 2 6 1 4 1 7 2 0 1 5 31 46. 58. 79. is Tot	PF 3 5 3 3 3 3 3 3 3 3 3 3 3 3 3 3 3 3 3	TP 19 23 10 0 19 0 0 0 79 TP	1 0 2 1 6 1 1 0 0 3 15	3 3 0 2 1 1 2 0 0 1 13 TO	1 2 1 0 0 4 0 0 0 8 8 Blk	2 0 2 1 0 0 1 0 1 7 5 5 1	39 11 33 34 29 6 27 8 2 11 200 Deadball bobunds 3,4
##         1           21         1           23         1           03         1           15         0           11         1           133         1           55         1           7FG         7           FFG         7           Sou         ##           10         10	V Zou 79 + 11-3, 1-0 SEC Pierer BANNEN Jackson RUNNEN, Kavins ROMENTS, Austins GEIST, Jordan GEIST, Jordan WALEER, Cullen VALEER, CULLEN VALE	f f g g a l l nd D-2	Total FG-FGA 6-9 1-2 2-6 6-12 3-6 0-0 5-9 0-2 0-0 0-3 23-49 half: 12 half: 12 half: 11 SEC Total FG-FGA 3-7 3-7	3-Ptr FG-FGA 4-6 0-0 0-1 4-8 1-2 0-0 5-7 0-0 0-0 14-24 -24 5-7 -3-Ptr FG-FGA -5-7 0-0 0-0 0-0 -24 5-7 -2 -5 -5 -5 -5 -5 -5 -5 -5 -5 -5	FT-FTA           3-3           0-2           2-2           7-8           3-5           0-0           4-4           0-0           19-24           7%           6ar           6%           6ar           5%           6ar           77           78           78           78           78           78           78           78	Reb           Off I           0           2           3           0 </td <td>ina ina ina ina ina ina ina ina</td> <td>ds Tot 2 2 2 6 1 4 1 7 2 0 1 5 31 46. 58. 79. 1 1 5 1 4 4 5 1 4 5 1 1 4 5 5 1 1 5 5 1 5 1 5 1</td> <td>PF 3 5 3 3 3 3 3 0 5 2 0 2 0 2 2 0 2 2 9% 3% 2% PF 2</td> <td>TP 19 2 6 23 10 0 19 0 0 0 79 79</td> <td>1 0 2 1 6 1 1 0 0 3 15 15</td> <td>3 3 0 2 1 1 2 0 0 1 1 1 3 1 3 7 0 2 1 1 2 2 2 2</td> <td>1 2 1 0 0 0 4 0 0 0 8 8 8 8</td> <td>2 0 2 1 0 0 1 0 1 7 5 5 5 1 0</td> <td>39 11 33 34 29 6 27 8 2 11 200 Deadball Subbunds 3,4</td>	ina ina ina ina ina ina ina ina	ds Tot 2 2 2 6 1 4 1 7 2 0 1 5 31 46. 58. 79. 1 1 5 1 4 4 5 1 4 5 1 1 4 5 5 1 1 5 5 1 5 1 5 1	PF 3 5 3 3 3 3 3 0 5 2 0 2 0 2 2 0 2 2 9% 3% 2% PF 2	TP 19 2 6 23 10 0 19 0 0 0 79 79	1 0 2 1 6 1 1 0 0 3 15 15	3 3 0 2 1 1 2 0 0 1 1 1 3 1 3 7 0 2 1 1 2 2 2 2	1 2 1 0 0 0 4 0 0 0 8 8 8 8	2 0 2 1 0 0 1 0 1 7 5 5 5 1 0	39 11 33 34 29 6 27 8 2 11 200 Deadball Subbunds 3,4
##         1           21         1           23         2           03         1           15         1           11         1           14         33           3FG         1           55         1	V zou 79 + 11-3, 1-0 SEC Payer Payer Depending of the second of the second DEPENDENT London DEPENDENT Control of the second DEPENDENT Control of the second DE	t f f g a 2nd 2nd 2nd 0-2	Total <u>FG-FGA</u> 6-9 1-2 2-6 6-12 3-6 0-0 0-3 0-2 0-0 0-3 23-49 half: 12 half: 12 half: 5 FG-FGA 3-7 3-8	3-Ptr FG-FGA 4-6 0-0 0-1 4-8 1-2 0-0 0-0 5-7 0-0 0-0 0-0 14-24 5-7 0-0 0-0 14-24 5-7 0-0 0-0 14-24 5-7 0-0 0-0 14-24 5-7 12	FT-FTA 3-3 0-2 2-2 7-8 3-5 0-0 4-4 0-0 0-0 19-24 7% Gar 5% Gar FT-FTA 1-3 3-3 3-3	Reb Off I 0 2 3 0 0 0 0 1 0 0 0 0 0 0 0 0 0 0 0 0 0	ina ial Li Def 2 0 3 1 4 1 6 2 0 3 1 4 1 6 2 0 1 3 2 3 4 9 24 0 1 3 4 9 24 0 0 1 1 1 1 1 1 1 1 1 1 1 1 1	e And is <u>Fot</u> 2 2 6 1 2 2 6 1 1 7 2 0 1 5 3 1 4 6 5 8 79 5 5 5 5 5 5 5 5 5 5 5 5 5	PF 3 5 3 3 3 0 5 2 0 2 2 0 2 2 0 2 2 0 2 2 0 2 2 0 2 2 9% 3% 2% 2%	TP 19 2 6 23 10 0 19 0 0 0 79 79 79	1 0 2 1 6 1 1 0 0 3 1 5 1 5 4 2 2	3 3 0 2 1 1 2 0 0 0 1 1 1 3 1 3 1 3	1 2 1 0 0 0 4 0 0 0 8 8 8 8 8 8 8 8 8 8 8 8 8	2 0 2 1 0 0 1 0 1 7 7 5 5 1 0 0 0	39 11 33 34 29 6 27 8 2 11 200 Deadball bobounds 3,4
##         1           221         1           23         2           103         1           15         1           11         1           135         1           55         1           7         555           9         7           55         1           10         1           10         1           10         1           10         1           21         1           30         2	V zou 79 + 11-3, 1-0 SEC Pager Berner Refer Xan Xan Xan Nettor Xan Nettor Xan Nettor Research NicKo, Research	t f f g g a 2nd 2nd 2nd 2nd 1 f f f	Total FG-FGA 6-9 1-2 2-6 6-12 3-6 0-2 0-2 0-2 0-2 0-2 0-3 23-49 half: 12 half: 12 half: 11 SEC Total FG-FGA 3-7 3-8 4-6	3-Ptr FG-FGA 4-6 0-0 0-1 4-8 1-2 0-0 5-7 0-0 0-0 14-24 -24 5-7 0-0 0-0 14-24 -24 5-7 -15 73.3 3-Ptr FG-FGA 1-2 0-2 1-1 1-1	FT-FTA           3-3           0-2           7-8           3-3           0-2           7-8           3-0           4-4           0-0           0-0           19-24           7%           6ar           5%           6ar           7% <t< td=""><td>Reb 0 0 0 0 0 0 0 0 0 0 0 0 0</td><td>ina iai Li bound Def 2 0 3 1 4 1 6 2 0 3 1 4 1 6 2 0 1 3 - 2 0 3 - 1 - 2 0 - - - - - - - - - - - - -</td><td>e And is <u>Fot</u> 2 2 6 1 2 2 6 1 1 7 2 0 1 5 311 46. 58. 79. <u>Fot</u> 4 4 5 5 5 5 5 5 5 5 5 5 5 5 5</td><td>PF 3 5 3 3 3 0 5 2 0 2 2 2 0 2 2 2 0 2</td><td>TP 2 6 23 10 0 19 0 0 0 0 79 79</td><td>1 0 2 1 6 1 1 0 3 1 5 1 5 4 2 2 0</td><td>3 3 0 2 1 1 2 0 0 1 1 2 0 0 1 1 3 1 3 1 3 1 3 1 2 1 1 2 1 1 2 0 0 1 1 1 2 1 1 2 1 1 1 2 1 1 1 2 1 1 1 1</td><td>1 2 1 0 0 0 4 0 0 0 8 8 8 8 8 8 8 8 8 1</td><td>2 0 2 1 0 0 1 0 1 7 7 5 1 5 1 0 0 0 0 0 0</td><td>39 11 33 34 29 6 27 8 2 11 200 Deadball bibounds 3,4 Min 30 33 17</td></t<>	Reb 0 0 0 0 0 0 0 0 0 0 0 0 0	ina iai Li bound Def 2 0 3 1 4 1 6 2 0 3 1 4 1 6 2 0 1 3 - 2 0 3 - 1 - 2 0 - - - - - - - - - - - - -	e And is <u>Fot</u> 2 2 6 1 2 2 6 1 1 7 2 0 1 5 311 46. 58. 79. <u>Fot</u> 4 4 5 5 5 5 5 5 5 5 5 5 5 5 5	PF 3 5 3 3 3 0 5 2 0 2 2 2 0 2 2 2 0 2	TP 2 6 23 10 0 19 0 0 0 0 79 79	1 0 2 1 6 1 1 0 3 1 5 1 5 4 2 2 0	3 3 0 2 1 1 2 0 0 1 1 2 0 0 1 1 3 1 3 1 3 1 3 1 2 1 1 2 1 1 2 0 0 1 1 1 2 1 1 2 1 1 1 2 1 1 1 2 1 1 1 1	1 2 1 0 0 0 4 0 0 0 8 8 8 8 8 8 8 8 8 1	2 0 2 1 0 0 1 0 1 7 7 5 1 5 1 0 0 0 0 0 0	39 11 33 34 29 6 27 8 2 11 200 Deadball bibounds 3,4 Min 30 33 17
##         1           21         1           23         24           03         1           15         0           15         1           11         1           13         3           355         1           355         1           767         5           777         5           780         7           70         10           10         1           10         1           10         1           10         1           30         5	Vacuo 79 + 11-3, 1-0 SEC Pager Pager DURON Jeremin PURYLAR, Kevin ROMON Jeremin PURYLAR, Kevin ROMON Read PURYLAR, Kevin ROMON PURYLAR, Kevin ROMON PURYLAR, Kevin PURYLAR, Kevin	t f f g q a a a a a a a a a a a a a a a a a a	Total FG-FGA 6-9 1-2 2-6 6-12 3-6 0-0 0-3 5-9 0-2 0-0 0-3 23-49 nalf: 12 SEC Total FG-FGA 7 3-8 4-6 1-5	3-Ptr FG-FGA 4-6 0-0 11-2 0-0 0-0 -0-0 -0-0 -0-0 -0-0 -0	FT-FTA         3-3           3-3         -2           7-8         3-5           0-0         -0           4-4         0           0-0         0-0           19-24         -0           7%         Gar           FT-FTA         -3-3           3-3         -10           7%         Gar           FT-FTA         -3-3           9-10         -14	Reb Off I 0 2 3 0 0 0 0 0 0 0 0 0 0 0 0 0	ina ina ina ina ina ina ina ina	is <u>Tot</u> 2 2 6 1 4 1 7 2 6 1 4 1 7 2 0 1 5 31 4 6 5 5 5 5 5 5 5 5 5 5 5 5 5	PF 3 3 3 3 3 3 3 3 3 3 3 3 3 3 3 3 3 3 3	TP 19 2 6 23 10 0 19 0 0 0 79 79 79	1 0 2 1 6 1 1 0 0 3 1 5 1 5 4 2 2 0 0	3 3 0 2 1 1 2 0 0 1 1 2 0 0 1 1 3 1 3 1 3 1 2 1 1 2 0 0 1 1 2 1 1 2 0 0 1 1 1 2 0 1 1 1 2 0 1 1 1 1	1 2 1 0 0 0 4 0 0 0 4 0 0 0 8 8 8 8 8 8 8 8 8	2 0 2 1 0 0 1 0 1 7 5 5 5 5 5 1 0 0 0 2 2	39 11 33 4 29 6 27 8 2 11 200 Deadball bobounds 3,4 Min 30 33 17 25
##         1           21         1           23         24           03         1           15         1           15         1           14         1           33         1           55         1           755         1           11         1           133         1           55         1           767         5           77         5           78         7           70         10           10         1           30         2           30         2           305         1	V 2020 279 - 11-3, 1-0 SEC Parent BARNETT, Jordan TILLAON, Jeremain TILLAON, Jeremain TILLAON, Jeremain PORTER, Jondan PORTER, Jondan MULLIPS, Terrence PORTER, Jonay Statistic 11-25, 44,0%, % taitain 11-25, 44,0%, % taitain 12-3, 44,0	t f f g g a 2nd 2nd 2nd 2nd 1 f f f	Sppm. E           FG-FGA           6-9           1-2           2-6           0-12           2-6           0-0           0-2           0-0           0-3           23-49           half: 5           half: 5           Total           FG-FGA           3-7           4-6           1-5           5-11	3-Ptr Tat Colum 3-Ptr Tat Colum FG-FGA 4-6 0-0 0-1 1-2 0-0 0-0 0-0 0-0 0-0 0-0 0-0 0	FT-FTA         3-3         3-3         9-2         2-2         7-8         0-0<	Reb Off I 0 0 0 0 0 0 0 0 0 0 0 0 0	ina ina ina ina ina ina ina ina	dis Tot 2 2 6 1 2 2 6 1 4 1 7 2 0 1 5 3 1 4 6 5 8 79 dis 5 5 5 5 5 5 5 5 5 1 4 5 5 5 5 5 5 5 5 5 5 5 5 5	PF 3 3 3 3 3 3 3 3 3 3 3 3 3 3 3 3 3 3 3	TP 19 2 6 23 10 0 0 0 0 0 0 0 79 79 79 79	1 0 2 1 6 1 1 0 0 3 1 5 1 5 4 2 2 0 0 2	3 3 0 2 1 1 2 0 0 1 1 1 3 1 1 1 3 1 1 2 0 0 1 1 1 2 0 0 1 1 1 2 0 0 1 1 1 2 0 0 0 1 1 1 2 0 0 0 1 1 1 2 0 0 0 1 1 1 2 0 0 0 1 1 1 2 0 0 0 1 1 1 2 0 0 0 1 1 1 2 0 0 0 1 1 1 2 0 0 0 1 1 1 2 0 0 0 1 1 1 1 2 0 0 0 1 1 1 2 1 1 1 2 1 1 1 2 1 1 1 2 1 1 1 1 1 1 1 1 1 1 1 1 1	1 2 1 0 0 4 0 0 0 4 0 0 0 8 8 8 8 8 8 8 8 8 8	2 0 2 1 0 0 1 0 1 7 7 5 1 0 0 0 0 2 0	39 11 33 29 6 27 8 2 11 200 Deadball Stobounds 3,4 Min 30 33 17 25 27
##         1           21         1           23         24           03         1           15         1           11         1           133         1           55         1           765         1           77         55           8         10           10         1           10         1           10         1           10         1           10         1           10         1           10         1           11         1           121         1           130         1           005         1           100         1	V Zoou 79 + 11-3, 1-0 SEC Parent Pa	t f f g a a a a a a a a a a a a a a a a a	Stress           FG-FGA           6-9           1-2           2-6           6-12           3-6           6-12           3-6           0-10           5-9           0-0           0-3           223-49           half: 12           half: 11           FG-FGA           5-71           2-71	3-Ptr Tat Colum 3-Ptr Colum FG-FGA 4-6 0-0 0-1 1-2 0-0 0-0 1-2 0-0 0-0 1-2 0-0 0-0 1-2 0-0 0-0 1-2 0-0 0-0 1-2 0-0 0-0 1-2 0-0 0-0 1-2 0-0 0-0 1-2 0-0 0-0 1-2 0-0 0-0 1-2 0-0 0-0 0-0 1-2 0-0 0-0 0-0 1-2 0-0 0-0 0-0 0-0 1-2 0-0 0-0 0-0 0-0 0-0 1-2 0-0 0-0 0-0 0-0 1-2 1-2 0-0 0-0 0-0 0-0 0-0 1-2 1-2 0-0 0-0 0-0 0-0 1-2 1-2 1-2 1-2 1-2 1-2 1-2 1-2	FT-FTA         3-3           3-3         0-2           2-2         2-2           2-2         2-2           2-3         5           0-0         0-0           19-24         4-4           0-0         0-0           19-24         6           6         Gar           7%         Gar           9-10         1-3           3-3         9-10           3-4         0-2           -0.0         0-0           19-24         5           5         Gar           6         Gar           3-3         3-3           3-4         0-2           2-2         2-2	Reb Off I 0 0 0 0 0 0 0 0 0 0 0 0 0	ina ina ina ina ina ina ina ina	e Ana is Tot 2 2 6 1 4 1 7 2 0 1 5 3 1 4 6 5 8 79 is Tot 4 4 5 5 1 1 0 1 5 5 1 1 0 1 5 5 1 1 1 1 1 1 1 1 1 1 1 1 1	PF 2 2 2 2 2 2 2 2 2 2 2 2 2	TP 19 2 3 10 0 19 0 0 0 79 79 79 79 8 9 18 5 10 6	1 0 2 1 6 1 1 0 0 3 1 5 4 2 2 0 0 2 1	3 3 0 2 1 1 2 0 0 1 1 1 3 0 0 1 1 1 2 0 0 1 1 1 2 0 0 1 1 2 0 0 1 1 2 0 0 0 1 1 2 0 0 0 1 1 2 0 0 0 1 1 2 0 0 0 1 1 2 0 0 0 1 1 1 2 0 0 0 1 1 1 2 0 0 0 1 1 1 2 0 0 0 1 1 1 2 0 0 0 1 1 1 2 0 0 0 1 1 1 1 2 0 0 0 1 1 1 1 2 0 0 0 1 1 1 1 1 1 1 1 1 1 1 1 1	1 2 1 0 0 4 0 0 0 4 0 0 0 8 8 8 8 8 8 8 8 8 8	2 0 2 1 0 0 1 0 1 7 7 5 5 1 0 0 0 0 2 0 1	39 11 33 29 6 27 8 2 11 200 Deadball Subounds 3,4 Min 30 33 17 25 27 18
##         1           21         1           23         1           03         1           15         1           11         1           14         1           33FG         1           55         1           7FG         3           7FG         1           10         1           110         1           121         1           30         1           15         1           00         1           15         1           00         1           12         1	V v zou 79 • 11-3, 1-0 SEC Payer Payer Depending of the second of the second DEPENDENT London DEPENDENT Control and DEPENDENT CONTROL AND CONTROL AND CONTROL DEPENDENT CONTROL AND CONTROL AND CONTROL AND CONTROL DEPENDENT CONTROL AND CON	t f f g a a a a a a a a a a a a a a a a a	Stress           FG-FGA           6-9           1-2           2-6           6-9           1-2           2-6           6-12           3-6           6-12           3-6           0-0           0-3           23-49	201 VS 1 Tat Colum 3-Ptr FG-FGA 4-6 0-0 0-0 14-24 0-0 0-0 14-24 5-7 0-0 0-0 0-0 14-24 5-7 0-0 0-0 0-0 14-24 5-7 3-Ptr 1-2 2 3-Ptr FG-FGA 4-6 0-0 0-0 0-0 14-24 0-0 0-0 0-0 0-0 0-0 0-0 0-0 0-0 0-0 0-	South C ible, S.C. 1 FT-FTA 3-3 0-2 2-2 2-2 2-2 2-2 2-2 2-2 2-2	Reb Off I 0 2 3 0 0 0 2 3 0 0 0 0 1 0 0 0 2 8 8 8 0 0 0 0 1 0 0 0 2 2 8 8 0 0 0 0 1 0 0 0 2 2 3 0 0 0 0 0 1 0 0 0 1 0 0 0 0 0 0 0 0 0 0	ina ina ina ina ina ina ina ina	ds Tot 2 2 6 1 4 1 7 2 0 1 5 31 4 58. 79. ds Tot 4 4 5 5 1 1 1 1 5 1 1 1 1 5 1 1 1 1 1 1 1 1 1 1 1 1 1	PF 3 5 3 3 3 3 3 3 3 3 5 5 2 0 2 2 0 2 2 0 2 2 4 0 5 2 2 4 0 5 2 0 2 2 0 2 0 2 0 2 0 2 0 2 0 2 0 2	TP 19 23 10 0 19 0 0 79 79 79 79 79 18 5 10 6 0 0	1 0 2 1 6 1 1 0 0 3 1 5 4 2 2 0 0 2 1 0 0 2	3 3 0 2 1 1 2 0 0 1 1 1 3 1 1 2 0 0 1 1 1 2 0 0 1 1 1 2 0 0 1 1 2 0 0 0 1 1 2 0 0 0 1 1 2 0 0 0 1 1 2 0 0 0 1 1 2 0 0 0 0 1 1 1 2 0 0 0 0 1 1 1 2 0 0 0 0 1 1 1 2 0 0 0 0 1 1 1 2 0 0 0 0 1 1 1 1 2 0 0 0 0 1 1 1 1 1 2 0 0 0 0 1 1 1 1 1 1 1 1 1 1 1 1 1	1 2 1 0 0 0 4 0 0 0 0 8 8 8 8 8 8 8 8 8 8 8 1 1 0 0 0 0	2 0 2 1 0 0 1 0 1 7 5 5 1 0 0 0 0 0 0 2 0 1 0	39 11 33 34 29 6 27 8 2 21 11 200 Deadball Subounds 3,4 30 33 17 25 27 18 5
##         1           21         1           23         24           03         1           15         0           11         1           14         33           55         1           76G         7           FG         7           Sou         10           10         1           110         1           12         1           13         12	V 200 79 + 11-3, 1-0 SEC Paret Pare	t f f g a a a a a a a a a a a a a a a a a	Sppm. E           Total           FG-FGA           6-9           1-2           2-6           6-12           3-6           0-0           0-3           23-49           half:           1:           SEC           Total           FG-FGA           3-7           3-8           4-6           1-5-11           2-211           0-0           2-2	3-Ptr Tat Colum 3-Ptr FG-FGA 4-6 0-0 0-1 1-2 0-0 0-0 14-24 5-7 0-0 0-0 0-0 14-24 5-7 0-0 0-0 0-0 14-24 5-7 0-0 0-0 0-0 1-2 0-0 0-0 0-0 1-2 0-0 0-0 0-0 1-2 0-0 0-0 0-0 0-0 0-0 0-0 0-0 0	FT-FTA         3-3           3-3         0-2           2-2         2-2           2-2         2-2           2-3         5           0-0         0-0           19-24         4-4           0-0         0-0           19-24         6           6         Gar           7%         Gar           9-10         1-3           3-3         9-10           3-4         0-2           -0.0         0-0           19-24         5           5         Gar           6         Gar           3-3         3-3           3-4         0-2           2-2         2-2	Reb 0 0 0 0 0 0 0 0 0 0 0 0 0	ina ina ina ina ina ina ina ina	dis <u>Fot</u> 2 2 6 1 4 1 7 2 0 1 5 31 4 6 5 5 1 4 4 5 5 1 1 2 0 1 5 5 1 1 2 0 1 5 5 1 1 1 5 5 1 1 1 5 5 1 1 1 5 5 1 1 1 5 5 1 1 1 5 5 5 1 1 1 5 5 5 1 1 1 5 5 5 1 1 1 5 5 5 1 1 1 5 5 5 5 1 1 1 5 5 5 5 5 5 5 5 5 5 5 5 5	PF 3 5 3 3 3 0 5 2 0 2 2 6 9% 3% 2 % PF 2 2 4 0 5 2 0 3	TP 19 2 3 10 0 19 0 0 0 79 79 79 79 8 9 18 5 10 6	1 0 2 1 6 1 1 0 0 3 3 15 A 2 2 0 0 2 1 0 0 2 1 0 0 0 2 0 0 0	3 3 0 2 1 1 2 0 0 1 1 3 1 2 0 0 1 1 3 1 2 1 1 2 0 0 1 1 2 0 0 1 1 2 0 0 1 1 2 0 0 1 1 2 0 0 1 1 2 0 0 1 1 2 0 0 1 1 2 0 0 1 1 2 0 0 1 1 2 0 0 1 1 1 2 0 0 1 1 1 2 0 0 1 1 1 2 0 0 1 1 1 2 0 0 1 1 1 1 1 1 1 1 1 1 1 1 1	1 2 1 0 0 0 4 0 0 0 0 8 8 8 8 8 8 8 8 8 8 8 1 1 0 1 1 0 1 1 1 1	2 0 2 1 0 0 1 0 1 7 5 5 1 0 0 0 0 2 0 0 1 0 0 0 0 0 0 0 0 0 0 0	39 11 33 29 6 27 8 2 11 200 Deadball Subounds 3,4 Min 30 33 17 25 27 18
##         1           21         23           23         1           03         1           11         1           14         1           55         1           56         3           767         3           767         3           767         3           760         10           10         1           100         1           100         1           100         1           115         100           115         100           115         100           112         1           113         1	V Zoo 79 + 11-3, 1-0 SEC Parent Par	t f f g a a a a a a a a a a a a a a a a a	Image: Section 2         Image: Section 2<	201 VS 1 Tat Colum 3-Ptr FG-FGA 4-6 0-0 0-0 14-28 0-0 5-7 0-0 0-0 0-0 14-24 5-7 7-0-0 0-0 0-0 14-24 5-7 7-3.2 1-1 7-2 1-5 1-2 0-2 1-5 1-2 0-2 1-5 1-2 0-2 1-5 1-2 0-0 0-0 0-0 0-0 0-0 0-0 0-0 0-0 0-0 0	FT-FTA           3-3           0-2           2-2           2-2           2-2           2-2           2-2           2-2           2-2           2-2           2-2           2-2           2-2           2-2           2-2           2-2           2-2           3-3           0-0           0-0           0-0           0-0           0-0           19-24           7%           Gar           6           7%           Gar           9-10           3-3           9-10           3-3           9-10           0-2           1-2           1-2           1-3           3-3           9-10           0-0           0-0	Reb 0 0 2 3 0 0 0 2 3 0 0 0 0 0 1 0 0 0 0 0 0 0 0 0 0 0 0 0	ina ina ina ina ina ina ina ina	ds Tot 2 2 6 1 4 1 7 2 6 1 4 1 7 2 0 1 5 331 46. 58. 79. ds Tot 4 4 5 5 1 0 1 1 1 1 1 1 1 1 1 1 1 1 1	PF 3 5 3 3 3 3 3 3 3 3 5 5 2 0 2 2 0 2 2 0 2 2 4 0 5 2 2 4 0 5 2 0 2 2 0 2 0 2 0 2 0 2 0 2 0 2 0 2	TP 19 2 6 23 10 0 19 0 0 0 0 0 79 79 79 79 79 79 8 9 8 9 8 5 10 6 0 0 0 0 0 0 0 0 0 0 0 0 0 0 0 0 0	1 0 2 1 6 1 1 0 0 3 3 15 4 2 2 2 0 0 2 1 0 0 2 1 0 0 0 0 0	3 3 0 2 1 1 2 0 0 1 1 3 1 2 0 0 1 1 3 1 1 2 0 0 1 1 1 2 0 0 1 1 2 0 0 1 1 2 0 0 0 1 1 2 0 0 0 1 1 2 0 0 0 1 1 2 0 0 0 1 1 2 0 0 0 1 1 1 2 0 0 0 1 1 1 2 0 0 0 1 1 1 2 0 0 0 1 1 1 1 2 0 0 0 1 1 1 1 1 1 1 1 1 1 1 1 1	1 2 1 0 0 4 0 0 4 0 0 8 8 8 8 8 8 8 8 8 8 8 1 1 0 1 0 0 0 0	2 0 0 1 0 0 1 0 1 7 7 5 5 1 0 0 0 0 0 0 0 0 0 0 0 0 0 0 0 0 0	39 11 33 34 29 6 27 8 2 21 11 200 Dadhali 11 200 Dadhali 3,4 30 30 31 7 25 27 18 5 5 16 6
##         1           21         23           23         1           03         1           11         1           14         1           55         1           56         3           767         3           767         3           767         3           760         10           10         1           100         1           100         1           100         1           115         100           115         100           115         100           112         1           113         1	V Zoo 79 + 11-3, 1-0 SEC Parent Par	t f f g a a a a a a a a a a a a a a a a a	Sppm. E           Total           FG-FGA           6-9           1-2           2-6           6-12           3-6           0-0           0-3           23-49           half:           1:           SEC           Total           FG-FGA           3-7           3-8           4-6           1-5-11           2-211           0-0           2-2	3-Ptr Tat Colum 3-Ptr FG-FGA 4-6 0-0 0-1 1-2 0-0 0-0 14-24 5-7 0-0 0-0 0-0 14-24 5-7 0-0 0-0 0-0 14-24 5-7 0-0 0-0 0-0 1-2 0-0 0-0 0-0 1-2 0-0 0-0 0-0 1-2 0-0 0-0 0-0 0-0 0-0 0-0 0-0 0	FT-FTA         3-3           3-3         -2           2-2         -2           2-2         -2           3-3         -5           0-0         -0           19-24         -0           7%         Gar           %         Gar           9-10         -3           3-3         -2           1-2         -0           0-0         -2           1-2         0-0           0-0         -2	Reb 0 0 0 0 0 0 0 0 0 0 0 0 0	ina ina ina ina ina ina ina ina	dis <u>Fot</u> 2 2 6 1 4 1 7 2 0 1 5 31 4 6 5 5 1 4 4 5 5 1 1 2 0 1 5 5 1 1 2 0 1 5 5 1 1 1 5 5 1 1 1 5 5 1 1 1 5 5 1 1 1 5 5 1 1 1 5 5 5 1 1 1 5 5 5 1 1 1 5 5 5 1 1 1 5 5 5 1 1 1 5 5 5 5 1 1 1 5 5 5 5 5 5 5 5 5 5 5 5 5	PF 3 5 3 3 3 0 5 2 0 2 2 6 9% 3% 2 % PF 2 2 4 0 5 2 0 3	TP 19 2 6 23 10 0 0 0 0 0 0 0 0 0 0 79 79 79 8 9 18 5 10 6 0 0 6	1 0 2 1 6 1 1 0 0 3 3 15 A 2 2 0 0 2 1 0 0 2 1 0 0 0 2 0 0 0	3 3 0 2 1 1 2 0 0 1 1 3 1 2 0 0 1 1 3 1 2 1 1 2 0 0 1 1 2 0 0 1 1 2 0 0 1 1 2 0 0 1 1 2 0 0 1 1 2 0 0 1 1 2 0 0 1 1 2 0 0 1 1 2 0 0 1 1 2 0 0 1 1 1 2 0 0 1 1 1 2 0 0 1 1 1 2 0 0 1 1 1 2 0 0 1 1 1 1 1 1 1 1 1 1 1 1 1	1 2 1 0 0 0 4 0 0 0 0 8 8 8 8 8 8 8 8 8 8 8 1 1 0 1 1 0 1 1 1 1	2 0 2 1 0 0 1 0 1 7 5 5 1 0 0 0 0 2 0 0 1 0 0 0 0 0 0 0 0 0 0 0	39 11 33 34 29 6 6 27 8 2 21 11 1200 Deadball 3,4 30 33 31 72 5 27 18 5 16
##	V 200 79 + 11-3, 1-0 SEC Paret Pare	t f f g a a a a a a a a a a a a a a a a a	Image: Section 2         Image: Section 2<	201 VS 1 Tat Colum 3-Ptr FG-FGA 4-6 0-0 0-0 14-28 0-0 5-7 0-0 0-0 0-0 14-24 5-7 7-0-0 0-0 0-0 14-24 5-7 7-3.2 1-1 7-2 1-5 1-2 0-2 1-5 1-2 0-2 1-5 1-2 0-2 1-5 1-2 0-0 0-0 0-0 0-0 0-0 0-0 0-0 0-0 0-0 0	FT-FTA           3-3           0-2           2-2           2-2           2-2           2-2           2-2           2-2           2-2           2-2           2-2           2-2           2-2           2-2           2-2           2-2           2-2           3-3           0-0           0-0           0-0           0-0           0-0           19-24           7%           Gar           6           7%           Gar           9-10           3-3           9-10           3-3           9-10           0-2           1-2           1-2           1-3           3-3           9-10           0-0           0-0	Reb 0 0 2 3 0 0 0 2 3 0 0 0 0 0 1 0 0 0 0 0 0 0 0 0 0 0 0 0	ina ina ina ina ina ina ina ina	ds Tot 2 2 6 1 4 1 7 2 6 1 4 1 7 2 0 1 5 331 46. 58. 79. ds Tot 4 4 5 5 1 0 1 1 1 1 1 1 1 1 1 1 1 1 1	PF 3 5 3 3 3 0 5 2 0 2 2 2 2 2 2 2 2 2 2 2 2 2 2 2 2	TP 19 2 6 23 10 0 19 0 0 0 0 0 79 79 79 79 79 79 8 9 8 9 8 5 10 6 0 0 0 0 0 0 0 0 0 0 0 0 0 0 0 0 0	1 0 2 1 6 1 1 0 0 3 3 15 4 2 2 2 0 0 2 1 0 0 2 1 0 0 0 0 0	3 3 0 2 1 1 2 0 0 1 1 3 1 2 0 0 1 1 3 1 2 1 1 2 0 0 1 1 2 1 1 2 0 0 1 1 2 0 0 1 1 2 0 0 1 1 2 0 0 1 1 2 0 0 1 1 2 0 0 0 1 1 1 2 0 0 0 1 1 1 2 0 0 0 1 1 1 2 0 0 0 1 1 1 1 2 0 0 0 1 1 1 1 2 0 0 0 1 1 1 1 2 0 0 0 1 1 1 1 1 1 1 1 1 1 1 1 1	1 2 1 0 0 4 0 0 4 0 0 8 8 8 8 8 8 8 8 8 8 8 1 1 0 1 0 0 0 0	2 0 0 1 0 0 1 0 1 7 7 5 5 1 0 0 0 0 0 0 0 0 0 0 0 0 0 0 0 0 0	39 11 33 34 29 6 27 8 2 21 11 200 Dadhali 11 200 Dadhali 3,4 30 30 31 7 25 27 18 5 5 16 6
##	V 2020 79 + 11-3, 1-0 SEC Pager Party Annotation (Construction) Public	t f f g a a a a a a a a a a a a a a a a a	Image: Second	201 V5 2 Tat Colum 3-Ptr FG-FGA 4-6 0-0 0-1 4-8 1-2 0-0 0-0 0-0 0-0 0-0 0-0 0-0 0	FT-FTA           3-3           0-2           2-2           2-2           2-2           2-2           2-2           2-2           2-3           5-5           0-0           0-0           0-0           0-0           0-0           0-10           19-24           %           Gar           FT-FTA           1-3           3-3           2-2           0-0           0-0           0-0           0-0	Reb Off I 0 2 3 0 0 0 0 2 3 0 0 0 0 0 0 0 0 0 0 0	ina bound Def 2 0 3 1 4 1 6 2 0 1 4 1 6 2 0 1 3 1 4 1 6 2 0 1 3 1 4 1 2 0 0 3 1 1 4 1 2 0 0 3 1 1 4 1 2 0 0 3 1 1 4 2 0 0 1 3 3 - 2 0 0 0 1 2 0 0 1 2 0 0 0 1 2 0 0 1 2 0 0 1 2 0 0 1 2 0 0 1 2 0 0 1 2 0 0 0 1 2 0 0 0 0 0 0 1 2 2 0 0 0 0 0 0 0 0 0 0 0 0 0	e An is Tot 2 2 6 1 4 1 7 2 0 1 5 1 4 6. 5 79. is Tot 4 5 5 1 0 1 2 1 5 1 4 5 5 1 4 1 7 2 0 1 5 1 4 1 7 2 0 1 5 1 1 5 1 1 1 1 1 1 1 1 1 1 1 1 1	PF 3 5 3 3 3 3 0 5 2 0 2 1 0 1 2 0 2 2 2 2 2 2 2 2 2 2 2 2 2 2 2 2 2 2 2 2	TP 19 2 6 23 10 0 9 79 79 79 79 79 79 79	1 0 2 1 6 1 1 0 0 3 1 5 1 5 4 2 2 0 0 2 1 0 0 2 1 0 0 2 1 0 0 2 1 0 1 5 1 5 1 5 1 5 1 5 1 5 1 5 1 5 1 5	3 3 0 2 1 1 2 0 0 1 1 3 1 2 0 0 1 1 3 1 2 0 0 1 1 2 0 0 1 1 2 0 0 0 1 1 2 0 0 0 1 1 2 0 0 0 1 1 2 0 0 0 1 1 2 0 0 0 1 1 2 1 1 2 0 0 0 1 1 1 2 0 0 0 1 1 1 2 1 1 1 2 1 1 1 2 1 1 1 2 1 1 1 2 1 1 1 1 1 1 1 1 1 1 1 1 1	1 2 1 0 0 4 0 0 4 0 0 8 8 8 8 8 8 8 8 8 8 1 1 0 1 0 1 0 1	2 0 0 2 1 0 0 1 0 1 7 7 5 1 0 0 0 0 2 0 1 0 0 0 0 1 0 0 0 1 0 0 1 0 0 1 0 1	39 11 33 34 29 6 27 8 2 27 8 2 20 0 Dasdball 3,4 3,4 3,4 3,4 3,4 3,4 3,4 5 16 6 6 14 9
##         21         1           23         1         1           15         03         1           15         1         1           11         1         1           33FG         7         55           ##         1         1           10         1         1           10         1         21           20         1         30           15         1         1           100         1         1           11         1         1           21         1         30         1           15         1         1         1           12         1         30         1           14         1         33         1	V 2020 27 9 - 11 - 3, 1 - 0 SEC Parent Paren	2 r r r 9 9 9 9 2 1 2 1 1 1 1 9 9 9 1 1 1 1 1 9 9 9 1 1 1 1 1 1 1 1 1 1 1 1 1	Image: Second	201 VS 2 Tat Colum 3-Ptr FG-FGA 4-6 0-0 0-1 4-8 1-2 4-8 1-2 0-0 0-0 14-24 4-8 1-2 0-0 0-0 0-0 14-24 5-7 0-0 0-0 0-0 0-0 14-24 5-7 0-0 0-0 0-0 0-0 0-0 14-24 5-7 0-0 0-0 0-0 0-0 0-0 0-0 0-0 0-0 0-0 0	FT-FTA           3-3           0-2           2-2           2-2           2-2           2-2           2-2           2-2           2-3           5-5           0-0           0-0           0-0           0-0           0-0           0-10           19-24           %           Gar           FT-FTA           1-3           3-3           2-2           0-0           0-0           0-0           0-0	Reb Off 2 3 0 0 0 2 3 0 0 0 0 0 0 0 0 0 0 0 0 0	ina ina ina ina ina ina ina ina	de Ano is Tot 2 2 6 1 4 1 7 2 0 1 5 3 1 4 6. 5 8. 79. 79. 3 3 1 4 6. 5 8. 79. 1 2 1 5 1 4 4 5 5 1 1 4 1 5 5 1 1 4 1 5 5 1 1 4 1 5 5 1 1 4 1 5 5 1 1 1 1	PF 3 5 3 3 0 5 2 0 2 2 6 9% 3% 2 2% PF 2 2 4 0 5 2 2 0 2 1 2 1 2 1	TP 19 2 6 23 10 0 9 79 79 79 79 79 79 79	1 0 2 1 6 1 1 0 0 3 1 5 1 5 4 2 2 0 0 2 1 0 0 0 2 1 0 0 0 1 0 0 1 0 0 1 5 1 1 0 0 3	3 3 0 2 1 1 2 0 0 1 1 3 1 2 0 0 1 1 3 1 2 0 0 1 1 2 0 0 1 1 2 0 0 0 1 1 2 0 0 0 1 1 2 0 0 0 1 1 2 0 0 0 1 1 2 0 0 0 1 1 2 1 1 2 0 0 0 1 1 1 2 0 0 0 1 1 1 2 1 1 1 2 1 1 1 2 1 1 1 2 1 1 1 2 1 1 1 1 1 1 1 1 1 1 1 1 1	1 2 1 0 0 4 0 0 4 0 0 8 8 8 8 8 8 8 8 8 8 1 1 0 1 0 1 0 1	2 0 0 2 1 0 0 1 0 1 7 7 5 1 0 0 0 0 2 0 1 0 0 0 0 1 0 0 0 1 0 0 1 0 0 1 0 1	39 11 33 34 29 6 27 8 2 27 8 2 21 11 200 Deadball 3.4 Min 30 33 17 7 5 27 18 5 6 6 6 14

# FG % 1st Half: 9-30 30.0% 2nd half: 13-27 48.1% Game: 22-57 38.6% 3FG % 1st Half: 1-9 11.1% 2nd half: 4-9 44.4% Game: 5-18 27.8% FT % 1st Half: 8-11 72.7% 2nd half: 11-15 73.3% Game: 19-26 73.1% Officials: Pat Adams, Joe Lindsay, Anthony Franklin (Brian Shey) Technical fouls: Mizzou-None. South Carolina-None. Attendance: 9846

 Score by periods
 1st
 2nd
 Total

 Mizzou
 39
 40
 **79** 

 South Carolina
 27
 41
 **68**

### #17: ARKANSAS 65, MIZZOU 63 SD æ Official Baskelball Box Score - Game Totals - Final Statistics Mizzou vs Arkansas 01/13/18 5:05 p.m. at Fayetteville, Ark. (Bud Walton Arena) Mizzou 63 • 12-5, 2-2 SEC Payer Payer Porter, Jonay Porter, Server, Ser FG % 1st Half: 10-29 34.5% 2nd half: 11-21 52.4% Game: 21-50 42.0% 3FG % 1st Half: 6-18 33.3% 2nd half: 5-11 45.5% Game: 11-29 37.9% FT % 1st Half: 2-3 66.7% 2nd half: 8-11 72.7% Game: 10-14 71.4% Deadball Rebounds Arkansas 65 • 12-5, 2-3 SEC 22 Player 10 GAFORD,DANIEL 1 11 THOMAS,DUSTIN 1 1 11 THOMAS,DUSTIN 1 1 11 THOMAS,DUSTIN 1 Team Totals FG % 1st Half: 12-23 52.2% 2nd half: 11-27 40.7% Game: 23-50 46.0% 3FG % 1st Half: 2-6 33.3% 2nd half: 3-9 33.3% Game: 5-15 33.3% FT % 1st Half: 9-17 52.9% 2nd half: 5-8 62.5% Game: 14-25 56.0% Deadball Rebounds 4,1 Officials: Tony Henderson, Chuck Jones, Brian Shay Technical fouls: Mizzou-None. Arkansas-None. Attendance: 18297 Fouled out: Missouri #11, J.Porter (1:37 2H); #23, Tilmon (0:57.9 2H)

 
 Score by periods
 1st
 2nd
 Total

 Mizzou
 28
 35
 63

 Arkansas
 35
 30
 65
 Mizzou Arkansas

#### #11: MIZZOU 85, NORTH FLORIDA 51

North Florida vs Mizzou 12-16-17 7:31 PM at Columbia, Mo. (Mizzou A

 FG % 1st Half:
 7-33
 21.2%
 2nd half:
 13-32
 40.6%
 Game:
 20-65
 30.8%

 3FG % 1st Half:
 3-15
 20.0%
 2nd half:
 2-13
 15.4%
 Game:
 5-28
 17.9%

 FT % 1st Half:
 2-2
 100.0
 2nd half:
 4-6
 6.7%
 Game:
 6-8
 75.0%

North Florida 51 • 5-8

Player
 Player
 Player
 AMINU, Wajid
 SCOBAR, JT
 SCOBAR, JT
 BURKHARDT, Ryan
 GANDIA-ROSA, Ivan
 GANDIA-ROSA, Ivan
 LAMBRIGHT, Ermanue
 BLOUNT, Osborn
 COFFEY II, Brian
 COFFEY II, Brian
 DRISCOLL, Chase
 Team

Mizzou 85 • 9-2

Team

sla Beskulball Box Score - Garon Totals - Final Statistics North Florida vs Mizzou 17 7:31 PM at Columbia, Mo. (Mizzou Arena)	Official Bestandail Rex Score - Game Totals - Final Statistics Stephen F. Austin vis Mizzou 12-19-17 8:05 PM at Columbia, Mo. (Mizzou Arena)
	Stephen F. Austin 81 • 10-2
Total 3-Ptr Rebounds	Total 3-Ptr Rebounds
FG-FGA FG-FGA FT-FTA Off Def Tot PF TP A TO Blk Stl Min	## Player FG-FGA FG-FGA FT-FTA Off Def Tot PF TP A TO Blk Stl Min
- 4-7 1-3 1-2 3 9 12 2 10 0 0 2 0 29 - 4-12 0-1 5-6 1 4 5 0 13 0 3 1 1 22	03 Gilmore III, Leon r 4-7 0-1 3-4 0 3 3 4 11 2 1 0 0 28
- 4-12 0-1 5-6 1 4 5 0 13 0 3 1 1 22 - 2-8 2-8 0-0 0 1 1 0 6 1 0 0 1 32	22         Holyfield, TJ         r         7-11         0-3         4-4         4         3         7         1         18         2         1         0         2         35           00         Augustin, Aaron         g         1-4         1-2         0-0         0         0         5         3         1         3         0         2         16
· 0-1 0-1 0-0 0 1 1 2 0 1 1 0 0 20	of Harris, Kevon g 6-12 4-4 3-5 1 1 2 0 19 2 4 0 2 29
· 4-12 2-8 0-0 0 1 1 1 10 3 2 0 0 30	11 Canete, Ivan 9 3-11 1-3 0-0 3 1 4 2 7 2 1 1 1 29
0-3 0-1 0-0 1 1 2 2 0 0 1 0 0 10	04 Charles, Ty 0-2 0-1 0-0 1 0 1 4 0 2 0 0 0 15
	os Boques, Shannon 6-10 0-2 0-0 1 0 1 1 12 0 0 0 1 17 10 Comeaux, John 3-4 0-0 3-4 2 1 3 1 9 1 2 0 1 19
	10 Comeaux, John 3-4 0-0 3-4 2 1 3 1 9 1 2 0 1 19 23 Bain, Nathan 1-1 0-0 0-0 0 0 0 1 2 0 0 0 1 3
	24 Nieminen, Samuli 0-1 0-0 0-0 0 0 0 4 0 0 0 1 9
	32 Grujic, Jovan 0-0 0-0 0-0 0 0 0 0 0 0 0 0 0 0 0 0 0
20-65 5-28 6-8 7 24 31 11 51 6 10 3 3 199	Totals 31-63 6-16 13-17 13 13 26 23 81 12 13 1 11 200
2nd half: 13-32 40.6% Game: 20-65 30.8% Deadball	FG % 1st Half: 17-33 51.5% 2nd half: 14-30 46.7% Game: 31-63 49.2% Deadball
2nd half: 2-13 15.4% Game: 5-28 17.9% Rebounds 2nd half: 4-6 66.7% Game: 6-8 75.0% 0	3FG % 1st Half:         2-7         28.6%         2nd half:         4-9         44.4%         Game:         6-16         37.5%         Rebounds           FT % 1st Half:         4-6         66.7%         qualitation         3
and man. He double dealine. deal partono	Mizzou 82 • 10-2
Total 3-Ptr Rebounds	Total 3-Ptr Rebounds
FG-FGA FG-FGA FT-FTA Off Def Tot PF TP A TO BIK Stil Min	# Player FG-FGA FG-FGA FT-FTA Off Def Tot PF TP A TO Blk Stil Min
* 3-10 3-9 2-3 0 0 0 0 11 1 1 0 0 20	21 BARNETT, Jordan r 6-12 4-7 6-6 2 4 6 2 22 2 2 1 1 34
· 8-12 2-4 0-0 3 8 11 2 18 1 1 0 2 29	23 TILMON, Jeremiah r 5-5 0-0 0-0 1 3 4 4 10 1 1 2 0 21
- 5-7 0-0 0-0 1 4 5 2 10 0 3 2 0 19 - 2-9 0-0 0-0 2 5 7 2 4 1 4 1 0 22	24 PURYEAR, Kevin r 1-4 0-1 4-5 1 3 4 2 6 1 1 0 0 26 03 ROBERTSON, Kassius 0 7-12 5-9 4-6 0 0 0 1 23 3 4 0 2 38
	03 ROBERTSON, Kassius 0 7-12 5-9 4-6 0 0 0 1 23 3 4 0 2 38
	5 HAPPIS Blake 0 2.4 0.0 2.2 0 1 1 1 6 5 2 0 3 13
	55 HARRIS, Blake 9 2-4 0-0 2-2 0 1 1 1 6 5 2 0 3 13 01 PHILLIPS, Terrence 2-3 1-2 2-2 0 1 1 4 7 1 3 0 0 11
0-0         0-0         0-0         0         0         1         0         0         0         0         1           1-2         0-1         0-0         0         0         0         2         0         0         0         3	
0-0         0-0         0-0         0         0         1         0         0         0         0         1           1-2         0-1         0-0         0         0         0         2         0         0         0         3           2-6         0-2         2-2         2         8         10         1         6         5         1         2         22	o1         PHILLIPS, Terrence         2-3         1-2         2-2         0         1         1         4         7         1         3         0         0         11           11         PORTER, Jontay         1-3         1-3         1-2         1         4         5         2         4         1         1         2         28           14         NIKKO, Reed         0-0         0         0         0         0         0         0         1         1         1         0         5
0         0         0         0         0         1         0         0         0         0         1           1-2         0.1         0.0         0         0         0         0         0         0         1           2-6         0.2         2.2         2         8         10         1         6         5         1         2         1         2           6-8         0.0         0.0         0         3         2         5         2         1         1         2	on         PHILLIPS, Terrence         2-3         1-2         2-2         0         1         4         7         1         3         0         11           PORTER_Jonday         1-3         1-3         1-2         2-2         0         1         4         5         2         4         1         1         2         3         28           14         NIKKO, Reed         0-0         0-0         0         0         0         0         0         1         1         0         5         2         4         2         4         3         6         0         1         0         0         1         1         0         5         5         5         5         7         1         3         6         0         0         0         0         0         0         1         1         0         5         5         5         7         1         3         6         0         1         0         0         1         1         0         5         1         1         0         5         1         1         0         5         1         1         0         5         1         1         1
	01         PHILLIPS, Ferrence         2-3         1-2         2-2         01         1         4         7         1         3         0         11           11         PORTER_Jontay         1-3         1-3         1-2         1         4         5         2         4         1         1         2         3         28           14         NIKKO, Reed         0-0         0-0         0-0         0         0         1         1         2         3         28           15         GETST, Jordan         0-0         0-0         4-4         2         2         4         1         0         0         1         1         5         3         6         0         1         1         0         1         1         2         3         3         6         0         1         1         0         0         0         0         0         0         0         0         0         0<
$ \begin{array}{cccccccccccccccccccccccccccccccccccc$	01         PHILLIPS, Ferrence         2-3         1-2         2-2         01         1         4         7         1         3         0         11           11         PORTER_Jontay         1-3         1-3         1-2         1         4         5         2         4         1         1         2         3         28           14         NIKKO, Reed         0-0         0-0         0-0         0         0         1         1         2         3         28           15         GETST, Jordan         0-0         0-0         4-4         2         2         4         1         0         0         1         1         5         3         6         0         1         1         0         1         1         2         3         3         6         0         1         1         0         0         0         0         0         0         0         0         0         0<
$ \begin{array}{cccccccccccccccccccccccccccccccccccc$	0         PHILLIPS, Terrence         2-3         1-2         2-2         0         1         1         4         7         1         3         0         0           1         PORTER, Jontay         1-3         1-3         1-3         1-2         1         4         7         1         4         7         1         3         0         0         1         1         3         2         28           14<
$ \begin{array}{cccccccccccccccccccccccccccccccccccc$	0         PHILLIPS, Terrence         2-3         1-2         2-2         0         1         1         4         7         1         3         0         0           II         PORTER, Sontay         1         1         1         1         1         1         3         2         2         3         1         1         1         3         2         2         3         1         1         1         3         1         1         3         1         1         1         1         1         1         1         1         1         3         1         1         1         1         1         1         1         1         1         1         1         1
$ \begin{array}{cccccccccccccccccccccccccccccccccccc$	$ \begin{array}{c c c c c c c c c c c c c c c c c c c $
$ \begin{array}{cccccccccccccccccccccccccccccccccccc$	$ \begin{array}{c c c c c c c c c c c c c c c c c c c $
$ \begin{array}{cccccccccccccccccccccccccccccccccccc$	$ \begin{array}{c c c c c c c c c c c c c c c c c c c $
$ \begin{array}{cccccccccccccccccccccccccccccccccccc$	0         PHILLIPS, Terrence         2-3         1-2         2-2         0         1         1         4         7         1         3         0         0           1         PORTER, Dontay         1         1         1         1         1         1         3         1         2         2         1         1         4         7         1         3         2         2           14         INKRC), Reed         0         0         0         0         1         1         0         5         1         3         0         1         1         0         5           3         VANLEER, Cullen         0-0         0<
$ \begin{array}{cccccccccccccccccccccccccccccccccccc$	0         PHILLIPS, Terrence         2-3         1-2         2-2         0         1         1         4         7         1         3         0         0           1         PORTER, Jontay         1         1         1         1         1         1         3         1         3         2         28         1         1         2         1         4         7         1         3         2         28           14<
0-0         0-0         0-0         0 </td <td>0         PHILLIPS, Terrence         2-3         1-2         2-2         0         1         1         4         7         1         3         0         0           1         PORTER, Dontay         1         1         1         1         1         1         3         1         2         2         1         1         4         7         1         3         2         2           14         INKRC), Reed         0         0         0         0         1         1         0         5         1         3         0         1         1         0         5           3         VANLEER, Cullen         0-0         0&lt;</td>	0         PHILLIPS, Terrence         2-3         1-2         2-2         0         1         1         4         7         1         3         0         0           1         PORTER, Dontay         1         1         1         1         1         1         3         1         2         2         1         1         4         7         1         3         2         2           14         INKRC), Reed         0         0         0         0         1         1         0         5         1         3         0         1         1         0         5           3         VANLEER, Cullen         0-0         0<
$ \begin{array}{cccccccccccccccccccccccccccccccccccc$	0         PHILLIPS, Terrence         2-3         1-2         2-2         0         1         1         4         7         1         3         0         0           1         PORTER, Jontay         1         1         1         1         1         1         3         1         3         2         28         1         1         2         1         4         7         1         3         2         28           14<

#### #15: FLORIDA 77, MIZZOU 75 Ð Official Basketball Box Score - Game Totals - Final Stat s Mizzou umbla, Mo. (Alzzou Arena) Florida v 1-6-18 12:07 PM CT at Col Florida 77 • 11-4, 3-0 Player Koulechov, Eqor Koulechov, Eqor Allen, KeVaughn Chiozza, Chris Hayes, Kevarrius Stone, Keith O Okarur, Mike Hudson, Jalen Casi, Gorjok Ballard, Deaundrae Taam Team Totals FG % 1st Half: 13-32 40.6% 2nd half: 13-27 48.1% Game: 26-59 44.1% 3FG % 1st Half: 5-13 38.5% 2nd half: 3-9 33.3% Game: 8-22 36.4% FT % 1st Half: 5-9 55.6% 2nd half: 12-16 75.0% Game: 17-25 68.0% Deadball Rebounds 4,1 Mizzou 75 • 11-4, 1-1 ee Player 03 ROBERTSON, Kassius O3 ROBERTSON, Kassius GEIST, Jordan BARNETT, Jordan BARNETT, Jordan TILMON, Jeremiah PURYEAR, Kevin PHILLIPS, Terrence PHILLIPS, Terrence NIKKO, Reed VANLEER, Cullen Taam Team FG % 1st Half: 12-26 46.2% 2nd half: 11-22 50.0% Game: 23-48 47.9% 3FG % 1st Half: 6-9 66.7% 2nd half: 5-10 50.0% Game: 11-19 57.9% FT % 1st Half: 5-5 100.0 2nd half: 13-16 81.3% Game: 18-21 85.7% Deadball Rebounds Officials: Don Daily, Olandis Poole, Garrick Shannon Technical fouls: Florida-None. Mizzou-None. Attendance: 15061 Score by periods 1st 2nd Total Florida 36 41 77 Mizzou 35 40 75

#12: MIZZOU 82, SFA 81

	01/1			Box Scon Nizzou v n. at Fayet	vs Arka	nsas	s								ગ
Mizzou 63	<ul> <li>12-5, 2-2 SEC</li> </ul>	2	Total	3-Ptr		Pat	oun	ele							
Player		k		FG-FGA	FT-FTA				PF	TP	А	то	Blk	Sti	Mir
1 PORTER	lontav	ſ	1-4	1-3	2-4	1	2	3	5	5	2	3	1	1	24
		1	5-11	2-6	0-0	3	7	10	2	12	3	2	0	0	3
		r	2-6	0.0	0-2	2	2	4	5	4	õ	3	0	ō	18
		9	9-15	6-11	2-2	1	7	8	1	26	1	2	ō	3	34
5 GEIST		9	3-7	1-4	0-0	0	1	1	0	7	3	2	0	1	3
1 PHILLIP	S. Terrence	Ŭ.,	0-1	0-1	0-0	0	0	0	4	0	3	1	0	0	1
4 NIKKO.	Reed		0-0	0.0	0-0	1	0	1	0	0	0	0	0	0	
4 PURYEA	R, Kevin		0-2	0-0	6-6	0	1	1	3	6	0	2	0	0	1
3 VANLEE	R, Cullen		1-4	1-4	0-0	0	0	0	2	3	1	1	0	0	1.
Team						2	2	4							
Totals FG % 1st Hal FG % 1st Hal FT % 1st Hal	If: 6-18 33.3% 2	2nd 2nd 2nd	;	11 45.5 11 72.7	1% Gar 5% Gar	10 ne: 2 ne: 1 ne: 1	22 1-50 1-25 0-14	32 9 42 9 37 1 71	.9%	63	13	16	1		Deadl
Totals FG % 1st Hal FG % 1st Hal FT % 1st Hal Arkansas 6	If: 6-18 33.3% 2 If: 2-3 66.7% 2	2nd 2nd 2nd SEC	half: 11 half: 5- half: 8- Total	-21 52.4	1% Gar 1% Gar 1% Gar	ne: 2 ne: 1 ne: 1 Ret	22 1-50 1-25 0-14	32 32 37 71	.0% .9%	63 TP		16 TO			Deadi Nebou 1,1
Totals FG % 1st Hal FG % 1st Hal FT % 1st Hal Arkansas 6 # Player	ir: 6-18 33.3% 2 ir: 2-3 66.7% 2 55 • 12-5, 2-3 S	2nd 2nd 2nd SEC	half: 11 half: 5- half: 8- Total	-21 52.4 11 45.5 11 72.7 3-Ptr	1% Gar 1% Gar 1% Gar	ne: 2 ne: 1 ne: 1 Ret	22 1-50 1-25 0-14	32 32 37 71	.0% .9% .4%					i R	Dead Sebou 1,1
Totals FG % 1st Hal FG % 1st Hal FT % 1st Hal Arkansas 6 # Player 0 GAFFOR	II: 6-18 33.3% 2 II: 2-3 66.7% 2 55 • 12-5, 2-3 S	2nd 2nd 2nd SEC	half: 11 half: 5- half: 8- Total FG-FGA	-21 52.4 11 45.5 11 72.7 3-Ptr FG-FGA	1% Gar 1% Gar 1% Gar	ne: 2 ne: 1 ne: 1 Ret	22 1-50 1-25 0-14 50un	32 37 37 71 ds Tot	.0% .9% .4%	TP	А	то	Bik	Sti	Dead Nbou 1,1 Mi
Totals FG % 1st Hal FG % 1st Hal FT % 1st Hal Arkansas 6 Player 0 GAFFOR 3 THOMAS	II: 6-18 33.3% 2 II: 2-3 66.7% 2 55 • 12-5, 2-3 S RD, DANIEL S, DUSTIN	2nd 2nd 2nd SEC	half: 11 half: 5- half: 8- Total FG-FGA 6-11	-21 52.4 11 45.5 11 72.7 3-Ptr FG-FGA 0-0	% Gar % Gar % Gar <u>FT-FTA</u> 3-4	ne: 2 ne: 1 ne: 1 Ret Off 4	22 1-50 1-25 0-14 50un Def 2	32 37 37 71 71 ds Tot 6	.0% .9% .4% PF 3	TP 15	A 0	<u>T0</u>	Blk 1	Sti	Mi 2
Totals FG % 1st Hal SFG % 1st Hal FT % 1st Hal Arkansas 6 Player 0 GAFFOR 3 THOMAS 10 HALL,D/	11: 6-18 33.3% 2 11: 2-3 66.7% 2 15: 5 • 12-5, 2-3 S 10: DANIEL S,DUSTIN ARIOUS	2nd 2nd 2nd 5EC	half: 11 half: 5- half: 8- Total FG-FGA 6-11 1-2	-21 52.4 11 45.5 11 72.7 3-Ptr FG-FGA 0-0 0-1	% Gar % Gar % Gar <u>FT-FTA</u> 3-4 3-6	ne: 2 ne: 1 ne: 1 Ret Off 4	22 1-50 1-25 0-14 5000 Def 2	32 37 71 1 71 ds Tot 6 3 5 4	.0% .9% .4% PF 3 4	TP 15 5	A 0	<u>TO</u> 1	Bik 1	Sti 2	Mi 2 2 2 2
Totals FG % 1st Hal FG % 1st Hal FT % 1st Hal Arkansas 6 Player 0 GAFFOR 3 THOMAS 10 BARFOR 10 BARFOR 11 BEARD,	17: 6-18 33.3% 2 17: 2-3 66.7% 2 15: 5 • 12-5, 2-3 S 10: DANIEL 5: DUSTIN ARIOUS XD. JAYLEN ANTON	2nd 2nd 2nd 2nd 5EC	half: 11 half: 5- half: 8- Total FG-FGA 6-11 1-2 4-4 5-11 4-9	-21 52.4 11 45.5 11 72.7 3-Ptr FG-FGA 0-0 0-1 0-0 2-5 2-5	5% Gar 5% Gar 5% Gar 5% Gar 5% 5% 5% 5% 5% 5% 5% 5% 5% 5% 5% 5% 5%	ne: 2 ne: 1 ne: 1 Off 4 1 3 0	22 11-50 11-25 10-14 50000 Def 2 2 4 1 2 2 4 1 2	32 37 71 71 ds Tot 6 3 5 4 2	0% .9% .4% PF 3 4 0 2 3	TP 15 5 10 13 11	A 0 1 0	TO 1 0 6 2	Blk 1 0 0 0	Sti 0 2 0 0	Mi 2 2 2 3 3
Totals FG % 1st Hal FG % 1st Hal FT % 1st Hal Arkansas 6 Player 0 GAFFOR 3 THOMAS 10 BARFOR 10 BARFOR 11 BEARD,	11: 6-18 33.3% 2 11: 2-3 66.7% 2 15: • 12-5, 2-3 S 10, DANIEL 5, DUSTIN ARIOUS RD, JAYLEN	2nd 2nd 2nd 2nd 5EC	half: 11 half: 5- half: 8- Total FG-FGA 6-11 1-2 4-4 5-11	-21 52.4 11 45.5 11 72.7 3-Ptr FG-FGA 0-0 0-1 0-0 2-5	FT-FTA 3-4 3-6 2-4 1-2	ne: 2 ne: 1 ne: 1 Off 4 1 3	22 11-50 11-25 0-14 0-14 0-14 0-14 0-14 0-14 0-14 0-14	32 37 71 1 71 ds Tot 6 3 5 4	0% .9% .4% PF 3 4 0 2	TP 15 5 10 13 11 3	A 0 1 0	TO 1 0 6	Bik 1 0 0	Sti 0 2 0	Mi 2 2 2 3 3
Totals FG % 1st Hai FT % 1st Hai FT % 1st Hai Arkansas ć Player 0 GAFFOR 3 THOMAS 0 BARFOR 1 BEARD, 11 THOMPS 12 BAILEY,	II: 6-18 33.3% 2 II: 2-3 66.7% 2 55 • 12-5, 2-3 S ID, DANIEL S, DUSTIN ARIOUS ID, JAYLEN ANTON SON, TREY ADRIO	2nd 2nd 2nd 2nd 5EC	half: 11 half: 5- half: 8- Total FG-FGA 6-11 1-2 4-4 5-11 4-9 1-2 0-1	-21 52.4 11 45.5 11 72.7 3-Ptr FG-FGA 0-0 0-1 0-0 2-5 2-5	FT-FTA 3-4 3-6 2-4 1-2 1-2 1-2 1-2 0-0	ne: 2 ne: 1 ne: 1 Off 4 1 1 3 0 1 0	22 21-50 11-25 10-14 500m Def 2 2 4 1 2 4 1 2 1	32 32 37 1 71 6 3 5 4 2 2 2 1	.0% .9% .4% PF 3 4 0 2 3 2 1	TP 15 5 10 13 11 3 0	A 0 1 0 1 2 0	TO 1 0 6 2 1 0	Blk 1 0 0 0 0 0	Sti 0 2 2 0 0 1 0	Mi 20 20 23 3 1
Totals FG % 1st Hal FG % 1st Hal FT % 1st Hal Arkansas 6 Player 0 GAFFOR 3 THOMAS 10 BARFOR 11 BEARD, 11 THOMPS 12 BAILEY, 14 MACON,	in: 6-18 33.3% 2 (1: 2-3 66.7% 2 55 5 12-5, 2-3 S (2),DANIEL S,DUSTIN ARIOUS KD,JAYLEN ANTON SON,TREY ADRIO ,DARYL	2nd 2nd 2nd 2nd 5EC	half: 11 half: 5- half: 8- Total FG-FGA 6-11 1-2 4-4 5-11 4-9 1-2 0-1 2-7	-21 52.4 11 45.5 11 72.7 3-Ptr FG-FGA 0-0 0-1 0-0 2-5 2-5 0-0 0-0 1-4	FT-FTA 3-4 3-6 2-4 1-2 1-2 1-2 1-2 0-0 3-5	ne: 2 ne: 1 ne: 1 Ret Off 4 1 3 0 1 0 1 0 0	22 22 11-50 11-25 00-14 20 1 2 2 4 1 2 1 1 6	32 422 377 1 71 1 71 6 3 5 4 2 2 1 6	.0% .9% .4% PF 3 4 0 2 3 2 1 4	TP 15 10 13 11 3 0 8	A 0 1 0 1 2 0 8	TO 1 0 6 2 1 0 3	Blk 1 0 0 0 0 0	Stil 0 2 2 0 0 1 0	Mi 2 2 3 3 1
Totals FG % 1st Hal IFG % 1st Hal IFG % 1st Hal Arkansas ( # Player 0 GAFFOR 0 HALL,D/ 0 HALL,D/ 0 HALL,D/ 1 BEARD, 1 THOMPS 2 BAILEY, 4 MACON, 5 COOK,A	III: 6-18 33.3% 2 III: 2-3 66.7% 2 55 • 12-5, 2-3 S ID, DANIEL S, DUSTIN ARIOUS BU, JAYLEN ANTON SON, TREY ADRIO JDARYL IRLANDO	2nd 2nd 2nd 2nd 5EC	half: 11 half: 5 half: 8 Total FG-FGA 6-11 1-2 4-4 5-11 4-9 1-2 0-1 2-7 0-0	-21 52.4 11 45.5 11 72.7 3-Ptr FG-FGA 0-0 0-1 0-0 2-5 2-5 0-0 0-0 1-4 0-0	FT-FTA 3-4 3-6 2-4 1-2 1-2 1-2 1-2 0-0 3-5 0-0	ne: 2 ne: 1 ne: 1 0 ff 4 1 1 3 0 1 0 1 0 0 0 0 0	22 11-50 11-25 10-14 5000 2 2 4 1 2 2 4 1 2 1 1 6 1	32 422 377 71 71 6 3 5 4 2 2 1 6 1 6 1	0% .9% .4% PF 3 4 0 2 3 2 1 4 1	TP 15 10 13 11 3 0 8 0	A 0 1 0 1 2 0 8 1	TO 1 0 6 2 1 0 3 0	Blk 1 0 0 0 0 0 0 0 0	Stil 0 2 2 0 0 1 1 1	Mi 2 2 3 3 1
Totals FG % 1st Hal FG % 1st Hal FG % 1st Hal FG % 1st Hal krkansas 6 # Player 0 GAFFOR 3 THOMAS 0 HALL,D/ 0 BARFOR 1 BEARD, 1 BEARD, 1 HOMPS 2 BAILEY, 4 MACON, 3 JONES,(	III: 6-18 33.3% 2 III: 2-3 66.7% 2 55 • 12-5, 2-3 S ID, DANIEL S, DUSTIN ARIOUS BU, JAYLEN ANTON SON, TREY ADRIO JDARYL IRLANDO	2nd 2nd 2nd 2nd 5EC	half: 11 half: 5- half: 8- Total FG-FGA 6-11 1-2 4-4 5-11 4-9 1-2 0-1 2-7	-21 52.4 11 45.5 11 72.7 3-Ptr FG-FGA 0-0 0-1 0-0 2-5 2-5 0-0 0-0 1-4	FT-FTA 3-4 3-6 2-4 1-2 1-2 1-2 1-2 0-0 3-5	Ret Off 4 1 3 0 1 0 0 0 0 0 0	22 21-50 11-25 10-14 2000 2 2 2 4 1 2 2 4 1 2 1 1 6 1 0	32 422 377 1 71 6 3 5 4 2 2 2 1 6 1 0	.0% .9% .4% PF 3 4 0 2 3 2 1 4	TP 15 10 13 11 3 0 8	A 0 1 0 1 2 0 8	TO 1 0 6 2 1 0 3	Blk 1 0 0 0 0 0	Stil 0 2 2 0 0 1 0	Mi 2 2 3 3 1
Totals FG % 1st Hal FG % 1st Hal rkansa <i>f</i> Ø GAFFOR 0 GAFFOR 0 BARFOR 1 BEARD,1 1 THOMPS 2 BAILEY, 4 MACON, 5 COOK,A 3 JONES, 7 Team	III: 6-18 33.3% 2 III: 2-3 66.7% 2 55 • 12-5, 2-3 S ID, DANIEL S, DUSTIN ARIOUS BU, JAYLEN ANTON SON, TREY ADRIO JDARYL IRLANDO	2nd 2nd 2nd f f f g g	half: 11 half: 5- half: 8- FG-FGA 6-11 1-2 4-4 5-11 4-9 1-2 0-1 2-7 0-0 0-3	-21 524 11 45.5 11 72.7 3-Ptr FG-FGA 0-0 0-1 0-0 2-5 2-5 0-0 0-0 1-4 0-0 0-0	FT-FTA 3-4 3-6 2-4 1-2 1-2 1-2 1-2 0-0 3-5 0-0 0-0	ne: 2 ne: 1 ne: 1 0ff 4 1 1 3 0 1 0 0 0 0 0 0 0 1	22 21-50 1-25 00-14 20 2 2 2 4 1 2 1 1 6 1 1 0 1	32 37 37 4 71 6 3 5 4 2 2 2 1 6 1 0 2	0% 9% 4% 9 7 8 7 8 7 8 7 8 7 8 7 8 7 8 7 8 7 8 7	TP 15 5 10 13 11 3 0 8 0 0	A 0 1 0 1 2 0 8 1 0	TO 1 0 6 2 1 0 3 0 0	Blk 1 0 0 0 0 0 0 0 0 0 0 0 0 0	Stil 0 2 2 0 0 1 1 1 0	Mi 2 2 2 3 3 1 1 1
Totals FG % 1st Hal FG % 1st Hal FG % 1st Hal FG % 1st Hal krkansas 6 # Player 0 GAFFOR 3 THOMAS 0 HALL,D/ 0 BARFOR 1 BEARD, 1 BEARD, 1 HOMPS 2 BAILEY, 4 MACON, 3 JONES,(	III: 6-18 33.3% 2 III: 2-3 66.7% 2 55 • 12-5, 2-3 S ID, DANIEL S, DUSTIN ARIOUS BU, JAYLEN ANTON SON, TREY ADRIO JDARYL IRLANDO	2nd 2nd 2nd f f f g g	half: 11 half: 5 half: 8 Total FG-FGA 6-11 1-2 4-4 5-11 4-9 1-2 0-1 2-7 0-0	-21 52.4 11 45.5 11 72.7 3-Ptr FG-FGA 0-0 0-1 0-0 2-5 2-5 0-0 0-0 1-4 0-0	FT-FTA 3-4 3-6 2-4 1-2 1-2 1-2 1-2 0-0 3-5 0-0	Ret Off 4 1 3 0 1 0 0 0 0 0 0	22 21-50 11-25 10-14 2000 2 2 2 4 1 2 2 4 1 2 1 1 6 1 0	32 422 377 1 71 6 3 5 4 2 2 2 1 6 1 0	.0% .9% .4% PF 3 4 0 2 3 2 1 4 1	TP 15 5 10 13 11 3 0 8 0 0	A 0 1 0 1 2 0 8 1	TO 1 0 6 2 1 0 3 0	Blk 1 0 0 0 0 0 0 0 0	Stil 0 2 2 0 0 1 1 1	Mi 2 2 2 3 3 1 1 1
Totals FG % 1st Hal FG % 1st Hal FT % 1st Hal FT % 1st Hal Arkansas 6 # Player 0 GAFFOR 3 THOMAS 10 HALL, D/ 0 BARFOR 11 BEARD, 11 BEARD, 11 BEARD, 12 BAILEY, 14 MACON, 15 JONES, 15 JONE	if: 6-16 33.3% 2 17 2-3 66.7% 2 255 • 12-5, 2-3 S D,DANIEL S,DUSTIN RRIOUS BD,JAYLEN ANTON SON, TREY ADRIV RLANDO CJ If: 12-23 52.2% 2	2nd 2nd 2nd 6 6 7 7 7 9 9 9	half: 11 half: 5- half: 8- Total FG-FGA 6-11 1-2 4-4 5-11 4-9 1-2 0-1 2-7 0-0 0-3 23-50 half: 11	-21 52.4 11 45.5 11 72.7 3-Ptr FG-FGA 0-0 0-1 0-0 0-1 0-0 0-2-5 2-5 0-0 0-0 1-4 0-0 0-0 5-15 -27 40.7	FT-FTA 3-4 3-6 2-4 1-2 1-2 1-2 1-2 0-0 3-5 0-0 0-0 14-25 % Gar	ne: 2 ne: 1 ne: 1 0ff 4 1 1 3 0 1 0 0 0 0 1 1 11 ne: 2	22 11-50 11-25 00-14 5000 2 2 4 1 2 2 4 1 2 1 1 6 1 0 1 2 1 2 1 2 1 2 1 2 1 2 2 4 1 2 2 4 1 2 2 2 4 1 2 5 1 2 1 2	32 32 377 1 71 6 3 5 4 2 2 2 1 6 1 0 2 32 0 460	0% 9% 4% 9 3 4 0 2 3 2 1 4 1 0 20 .0%	TP 15 5 10 13 11 3 0 8 0 0	A 0 1 0 1 2 0 8 1 0	TO 1 0 6 2 1 0 3 0 0	Blk 1 0 0 0 0 0 0 0 0 0 0 0 0 0	Stil 0 2 2 0 0 1 1 1 0 7	Mil 2 2 3 3 1 1 2 2 2 2 3 3 1 1 2 2 1 1 2 0 20 20 20
Totals           FG % 1st Hal           FG % 1st Hal           FG % 1st Hal           FT % 1st Hal           Arkansas 6           # Player           0           GAFFOR           3           THOMAS           0           BARPOR           11           BEARD,           12           BALLEY,           4           MACONKS, COOK, A           3           Totals           FG % 1st Hal	tr: 6-18 333% 2 5-5 + 12-5, 2-3 S 5-5 + 12-5, 2-3 S 10, DANIEL 5, DUSTIN ARIOUS 10, JAYLEN ANTON SON, TREY ADRIO DARYL IRLANDO 2J 11 12-23 52.2% 2 11 12-23 33.3% 2 11 12-24 33.3% 2 12 12 12 12 12 12 12 12 12 1	2nd 2nd 2nd 6 6 7 7 9 9 9	half: 11 half: 15 half: 8 Total <u>FG-FGA</u> 6-11 1-2 4-4 5-11 4-9 1-2 0-1 2-7 0-0 0-3 23-50 half: 11 half: 11 half: 11 half: 11 half: 15 1-2 4-4 1-2 0-1 2-7 0-0 0-3	-21 52.4 11 45.5 11 72.7 3.Ptr FG-FGA 0-0 0-1 0-0 2-5 0-0 0-0 1-4 0-0 5-15 -27 40.7 -9 33.3	FT-FTA 3-4 3-6 2-4 1-2 1-2 1-2 0-0 3-5 0-0 0-0 14-25 % Gar	ne: 2 ne: 1 ne: 1 0ff 4 1 1 3 0 0 0 0 0 0 1 11 ne: 2 ne: 2	22 1-50 1-25 0-14 5000 Def 2 2 4 1 2 2 4 1 2 1 1 0 1 2 2 4 1 2 1 2 2 4 1 2 1 2 2 4 1 2 1 2 5 1 2 5 1 2 5 1 2 5 1 2 5 1 2 5 1 2 5 1 2 5 1 2 5 1 2 5 1 2 5 1 2 5 1 2 5 1 2 5 1 2 5 1 2 5 1 2 5 1 2 5 1 2 1 2 2 2 4 1 1 1 1 1 1 1 1 1 1 1 1 1	32 422 377 171 0ds 171 0 3 5 4 2 2 1 0 2 32 46 32 32 32 32 32 32 32 32 32 32	0% 9% 4% 9 3 4 0 2 3 2 1 4 1 0 20 .0% 3%	TP 15 5 10 13 11 3 0 8 0 0	A 0 1 0 1 2 0 8 1 0	TO 1 0 6 2 1 0 3 0 0	Blk 1 0 0 0 0 0 0 0 0 0 0 0 0 0	Stil 0 2 2 0 0 1 1 1 0 7	Mi 2 2 2 3 3 1 1 2 2 2 2 3 3 1 1 1 2 0 20 20 20 20
Totals           FG % 131 Hal           FG % 131 Hal           FT % 131 Hal           FT % 131 Hal           Arkansas 6           // Player           0         GAFFOR           30         THOMAS           0         BAFFOR           0         BARFOR           0         BARFOR           0         BARFOR           0         BARFOR           11         BEARD, 0           12         BALLY, 1           13         JONES, 0           14         MACON.           15         COOK, A           15         JONES, 0           16         S11 Hal           FG % 131 Hal         FT % 131 Hal           FT % 131 Hal         FT % 131 Hal	if: 6-18 33.3% 2 2007	2nd 2nd 2nd 6 7 7 9 9 9	half: 11 half: 15 half: 8 Total <u>FG-FGA</u> 6-11 1-2 4-4 5-11 1-2 4-4 5-11 2-7 0-0 0-3 23-50 half: 11 half: 3 half: 13	-21 52.4 -21 52.4 -21 52.4 -27 52.5 -27 6.FGA 0-0 0-0 0-0 0-0 0-0 0-0 0-0 0-	FT-FTA 3-4 3-6 2-4 1-2 1-2 1-2 0-0 3-5 0-0 0-0 14-25 % Gar	ne: 2 ne: 1 ne: 1 0ff 4 1 1 3 0 1 0 0 0 0 1 1 11 ne: 2	22 1-50 1-25 0-14 5000 Def 2 2 4 1 2 2 4 1 2 1 1 0 1 2 2 4 1 2 1 2 2 4 1 2 1 2 2 4 1 2 1 2 5 1 2 5 1 2 5 1 2 5 1 2 5 1 2 5 1 2 5 1 2 5 1 2 5 1 2 5 1 2 5 1 2 5 1 2 5 1 2 5 1 2 5 1 2 5 1 2 5 1 2 5 1 2 1 2 2 2 4 1 1 1 1 1 1 1 1 1 1 1 1 1	32 422 377 171 0ds 171 0 3 5 4 2 2 1 0 2 32 46 32 32 32 32 32 32 32 32 32 32	0% 9% 4% 9 3 4 0 2 3 2 1 4 1 0 20 .0% 3%	TP 15 5 10 13 11 3 0 8 0 0	A 0 1 0 1 2 0 8 1 0	TO 1 0 6 2 1 0 3 0 0	Blk 1 0 0 0 0 0 0 0 0 0 0 0 0 0	Stil 0 2 2 0 0 1 1 1 0 7	Mi 2 2 2 3 3 1 1 1
Totals FG % 131 Hal FG % 131 Hal FT % 131 Hal Arkansas 6 # Player 0 GAFFOR 3 THOMAS 0 GAFFOR 3 THOMAS 0 BARFOR 10 BA	tr: 6-18 333% 2 5-5 + 12-5, 2-3 S 5-5 + 12-5, 2-3 S 10, DANIEL 5, DUSTIN ARIOUS 10, JAYLEN ANTON SON, TREY ADRIO DARYL IRLANDO 2J 11 12-23 52.2% 2 11 12-23 33.3% 2 11 12-24 33.3% 2 12 12 12 12 12 12 12 12 12 1	2nd 2nd 2nd 6 7 7 7 9 9 9 9 2nd 2nd 2nd	half: 11 half: 5- half: 8 Total FG-FGA 6-11 1-2 4-4 5-11 4-9 1-2 0-1 2-7 0-0 0-3 23-50 half: 11 half: 3 half: 3 half: 11 half: 3 half: 3 half: 11 half: 3 half: 4 half: 3 half: 3 half: 3 half: 3 half: 3 half: 3 half: 4 half: 3 half: 3 half	-21 52.4 -21 52.4 -21 52.4 -27 52.5 -27 6.FGA 0-0 0-0 0-0 0-0 0-0 0-0 0-0 0-	FT-FTA 3-4 3-6 2-4 1-2 1-2 1-2 0-0 3-5 0-0 0-0 14-25 % Gar	ne: 2 ne: 1 ne: 1 0ff 4 1 1 3 0 0 0 0 0 0 1 11 ne: 2 ne: 2	22 1-50 1-25 0-14 5000 Def 2 2 4 1 2 2 4 1 2 1 1 0 1 2 2 4 1 2 1 2 2 4 1 2 1 2 2 4 1 2 1 2 5 1 2 5 1 2 5 1 2 5 1 2 5 1 2 5 1 2 5 1 2 5 1 2 5 1 2 5 1 2 5 1 2 5 1 2 5 1 2 5 1 2 5 1 2 5 1 2 5 1 2 5 1 2 1 2 2 2 4 1 1 1 1 1 1 1 1 1 1 1 1 1	32 422 377 171 0ds 171 0 3 5 4 2 2 1 0 2 32 46 32 32 32 32 32 32 32 32 32 32	0% 9% 4% 9 3 4 0 2 3 2 1 4 1 0 20 .0% 3%	TP 15 5 10 13 11 3 0 8 0 0	A 0 1 0 1 2 0 8 1 0	TO 1 0 6 2 1 0 3 0 0	Blk 1 0 0 0 0 0 0 0 0 0 0 0 0 0	Stil 0 2 2 0 0 1 1 1 0 7	Mi 2 2 2 3 3 1 1 2 2 2 3 3 1 1 1 2 0 2 0 2 0 2 0 2 0 2 0 0 2 0 0 0 0
Totals           FG % 13t Hal           FG % 13t Hal           FT % 13t Hal           FT % 13t Hal           Arkansas 6           ** Player           10         GAFFOR           13         THOMAS           00         GAFFOR           13         THOMAS           00         BARFOR           13         THOMAS           14         BARCOR           15         ECARJ, A           16         BARFOR           17         HOMOS           18         EARP, A           10         TONES (           10         COCK, A           10         COCK, A           10         TOAIS           10         TOAIS	tr: 6-18 333% 2 5-5 + 12-5, 2-3 S 5-5 + 12-5, 2-3 S 10, DANIEL 5, DUSTIN ARIOUS 10, JAYLEN ANTON SON, TREY ADRIO DARYL IRLANDO 2J 11 12-23 52.2% 2 11 12-23 33.3% 2 11 12-24 33.3% 2 12 12 12 12 12 12 12 12 12 1	2nd 2nd 2nd 6 6 7 7 9 9 9	half: 11 half: 15 half: 8 Total <u>FG-FGA</u> 6-11 1-2 4-4 5-11 4-9 1-2 0-1 2-7 0-0 0-3 23-50 half: 11 half: 11 half: 11 half: 11 half: 15 1-2 4-4 1-2 0-1 2-7 0-0 0-3	-21 52.4 11 45.5 11 72.7 3.Ptr FG-FGA 0-0 0-1 0-0 2-5 0-0 0-0 1-4 0-0 5-15 -27 40.7 -9 33.3	FT-FTA 3-4 3-6 2-4 1-2 1-2 1-2 0-0 3-5 0-0 0-0 14-25 % Gar	ne: 2 ne: 1 ne: 1 0ff 4 1 1 3 0 0 0 0 0 0 1 11 ne: 2 ne: 2	22 1-50 1-25 0-14 5000 Def 2 2 4 1 2 2 4 1 2 1 1 0 1 2 2 4 1 2 1 2 2 4 1 2 1 2 2 4 1 2 1 2 5 1 2 5 1 2 5 1 2 5 1 2 5 1 2 5 1 2 5 1 2 5 1 2 5 1 2 5 1 2 5 1 2 5 1 2 5 1 2 5 1 2 5 1 2 5 1 2 5 1 2 5 1 2 1 2 2 2 4 1 1 1 1 1 1 1 1 1 1 1 1 1	32 422 377 171 0ds 171 0 3 5 4 2 2 1 0 2 32 46 32 32 32 32 32 32 32 32 32 32	0% 9% 4% 9 3 4 0 2 3 2 1 4 1 0 20 .0% 3%	TP 15 5 10 13 11 3 0 8 0 0	A 0 1 0 1 2 0 8 1 0	TO 1 0 6 2 1 0 3 0 0	Blk 1 0 0 0 0 0 0 0 0 0 0 0 0 0	Stil 0 2 2 0 0 1 1 1 0 7	N 20

### #19: TEXAS A&M 60, MIZZOU 49

	3-3 SEC	Tota	al 3-Ptr		Ret	2011D	ds							
Player		FG-F	GALEG-EGA	FT-FTA	lorr	Def	Tot	PF	TP	А	то	Blk	Sti	Min
3 ROBERTSON, Kas	sius ·	1-1	1 1-5	4-4	1	6	7	3	7	3	1	0	0	37
1 PORTER, Jontav		0-8	3 0-3	0-0	2	3	5	2	0	2	2	0	0	21
is GEIST, Jordan		3-1	0-3	3-4	0	3	3	3	9	3	0	0	1	25
BARNETT, Jordan				3-4	1	3	4	0	9	0	4	2	0	34
23 TILMON, Jeremia		4-9		1-2	1	4	5	5	9	0	0	1	1	24
9 PHILLIPS, Terren	ce	0-1		2-2	0	0	0	0	2	1	0	0	0	5
4 NIKKO, Reed		1-3		0-1	0	4	- 4	1	2	0	0	0	0	11
4 PURYEAR, Kevin		3-8		2-2	2	2	4	1	8	0	1	0	0	28
3 VANLEER, Cullen		1-3	2 1-1	0-1	0	3	3	0	3	0	0	0	0	15
Team			4 4-18		0	31	3						_	
				15-20	7									
3FG % 1st Half: 2-9	22.2% 2r 56.7% 2r		8-27 29. 2-9 22. 11-14 78.	6% Gar 2% Gar	ne: 1 ne: 1 ne: 1	5-54 4-18	22 75	.8% .2%	49	9	8	3		Deadt
FG % 1st Half: 7-27 3FG % 1st Half: 2-9 FT % 1st Half: 4-6	22.2% 2r 56.7% 2r	id half: id half: id half: SEC Tota	8-27 29. 2-9 22. 11-14 78.	6% Gar 2% Gar 6% Gar	ne: 1 ne: 1 ne: 1 Rei	5-54 4-18 5-20	27 22 75	.8% .2% .0%	49 TP		то	-	R	Deadb Sebour 1
FG % 1st Half: 7-27 : 3FG % 1st Half: 2-9 : FT % 1st Half: 4-6 : Texas A&M 60 • 13 # Player 11 Hogg,DJ	22.2% 2r 56.7% 2r	d half: id half: id half: SEC Tota FG-F	8-27 29. 2-9 22. 11-14 78. al 3-Ptr <u>5A FG-FGA</u> 8 0-3	6% Gar 2% Gar 6% Gar	ne: 1 ne: 1 ne: 1 Rei	5-54 4-18 5-20 xoun <u>Def</u>	27 22 75	.8% .2% .0% PF 3	TP 6	A 2	<u>TO</u>	Blk	Sti	Deadb tebour 1 Mir 28
FG % 1st Half: 7-27 : 3FG % 1st Half: 2-9 : FT % 1st Half: 4-6 : Fexas A&M 60 • 13 Player 1 Hogg,DJ 3 Gilder,Admon	22.2% 2r 56.7% 2r -6; 2-5	d half: d half: SEC Tota FG-F 3-8 2-0	8-27 29. 2-9 22. 11-14 78. al 3-Ptr <u>5A FG-FGA</u> 8 0-3 5 1-3	6% Gar 2% Gar 6% Gar FT-FTA 0-0 0-0	ne: 1 ne: 1 ne: 1 Rei	5-54 4-18 5-20 xoun Def 4	27 22 75 ds Tot 5 4	.8% .2% .0% PF 3 2	TP 6 5	A 2 2	TO 1 1	Blk 0	Sti 0	Mir 28
FG % 1st Half: 7-27 : 3FG % 1st Half: 2-9 : FT % 1st Half: 4-6 : <b>Texas A&amp;M 60 • 13</b> <i>Player</i> 1 Hogg,DJ 3 Gilder,Admon 1 Wilson,Duane	22.2% 2r 56.7% 2r -6; 2-5	d half: d half: d half: SEC Tot: FG-F 3-8 2-6 0-6	8-27 29. 2-9 22. 11-14 78. al 3-Ptr SA FG-FGA 8 0-3 5 1-3 5 0-2	6% Gar 2% Gar 6% Gar FT-FTA 0-0 0-0 0-0	ne: 1 ne: 1 Rei Off 1 0 0	5-54 4-18 5-20 00un Def 4 4 2	27 22 75 ds Tot 5 4 2	.8% .2% .0% PF 3 2 2	TP 6 5 0	A 2 2 1	TO 1 1 0	Blk 0 1	Stl 0 1	Mir 28 21
FG % 1st Half: 7-27 : 3FG % 1st Half: 2-9 : FT % 1st Half: 4-6 ( <b>Texas A&amp;M 60 • 13</b> <b>**</b> Player 1 Hogg,DJ 3 Gilder,Admon 3 Wilson,Duane 4 Davis:Tyler	22.2% 2r 56.7% 2r -6; 2-5	d half: d half: d half: <b>SEC</b> Tot: FG-F 3-8 2-6 0-6 4-1	8-27 29.1 2-9 22.1 11-14 78.1 5A FG-FGA 8 0-3 5 1-3 5 0-2 3 0-2	6% Gar 2% Gar 6% Gar 6% Gar 0-0 0-0 0-0 3-4	ne: 1 ne: 1 Rei Off 1 0 3	5-54 4-18 5-20 00un Def 4 4 2 11	27 22 75 75 ds Tot 5 4 2 14	.8% .2% .0% PF 3 2 2 2	TP 6 5 0	A 2 2 1 2	TO 1 1 0 0	Blk 0 1 3	Sti 0 1	Mir 28 21 18
FG % 1st Half: 7-27 : 3FG % 1st Half: 2-9 : FT % 1st Half: 2-9 : FT % 1st Half: 4-6 : <b>Texas A&amp;M 60 • 13</b> <i>**</i> Player 1 Hogg,DJ 3 Gilder,Admon 13 Wilson,Duane 4 Davis,Tyler 4 Williams,Robert	22.2% 2r 56.7% 2r -6; 2-5	d half: d half: d half: d half: FG-F 3-8 2-6 0-6 4-1 6-1	8-27 29.1 2-9 22.1 11-14 78.1 3-Ptr 5A FG-FGA 3 0-3 5 1-3 5 0-2 3 0-2 0 0-1	6% Gar 2% Gar 6% Gar 0-0 0-0 0-0 3-4 1-2	ne: 1 ne: 1 Ret Off 1 0 3 3	5-54 4-18 5-20 00un Def 4 2 11 6	27 22 75 ds Tot 5 4 2 14 9	.8% .2% .0% PF 3 2 2 2 2 1	TP 6 5 0 11 13	A 2 2 1 2 2	TO 1 1 0 2	Blk 0 1 3 1	Sti 0 0 1 0	Mir 28 21 18 29 21
FG % 1st Half: 7-27 : 3FG % 1st Half: 2-9 : FF % 1st Half: 4-6 : Fexas A&M 60 - 13 Player 1 Hogg,DJ 3 Gilder,Admon 3 Wilson,Duane 4 Davis,Tyler 4 Williams,Robert 5 Chandler_Jay Jay	22.2% 2r 56.7% 2r -6; 2-5	d half: d half: d half: d half: SEC Tota FG-F 3-8 2-6 0-6 4-1 6-1 0-1	8-27 29.1 2-9 22.1 11-14 78.1 al 3-Ptr <u>5A FG-FGA</u> 8 0-3 5 1-3 5 0-2 3 0-2 0 0-1 1 0-0	6% Gar 2% Gar 6% Gar 0-0 0-0 0-0 3-4 1-2 0-0	Ret Off 1 0 3 3 0	5-54 4-18 5-20 00un Def 4 4 2 11 6 0	27 22 75 ds Tot 5 4 2 14 9 0	.8% .2% .0% PF 3 2 2 2 2 1 1	TP 6 5 0 11 13 0	A 2 2 1 2 2 2 2 2 2 2 2 2 2	TO 1 1 0 2 0	Bik 0 1 3 1 0	Sti 0 1 0 0	Deadb sebour 1 28 21 18 29 21 21 20 21
FG % 1st Haff: 7-27 : 3FG % 1st Haff: 2-9 : Texas A&M 60 • 13 ** Player 11 Hogg,DJ 32 Gilder,Admon 33 Wilson,Duane 44 Davis,Tyler 44 Williams,Robert 30 Starks,TJ 21 Starks,TJ	22.2% 2r 56.7% 2r -6; 2-5	d half: d half: d half: SEC Tota FG-F 3-8 2-6 0-6 4-1 6-1 0-7 4-9	8-27 29-, 2-9 22: 11-14 78- al 3-Ptr <u>5A FG-FGA</u> 8 0-3 5 1-3 5 0-2 3 0-2 3 0-2 0 0-1 0 0-0	6% Gar 2% Gar 6% Gar 0-0 0-0 0-0 0-0 3-4 1-2 0-0 3-5	Ret Off 1 0 3 3 0 0	5-54 4-18 5-20 00un Def 4 4 2 11 6 0 1	27 22 75 ds Tot 5 4 2 14 9 0 1	.8% .2% .0% PF 3 2 2 2 1 1 2	TP 6 5 0 11 13 0 11	A 2 2 1 2 2 2 2 2 2 2 2 2	TO 1 0 2 0 0	Blk 0 1 3 1 0 0	Stil 0 0 1 0 0 0 0 0	Deadb sebour 1 28 21 18 29 21 24
F6 %6 1st Haff: 7-27 : 3F6 %6 1st Haff: 2-9 : Fexas A&M 60 • 13 Player Player Player Player Player Hogg,DJ 3 Gilder,Admon 13 Wilson,Duane 4 Davis,Tyler 4 Davis,Tyler 4 Davis,Syler 5 Chandler_Jay Jay 2 Starks,TJ 5 Flagg,Savion	22.2% 2r 56.7% 2r -6; 2-5	d half: d half: d half: d half: SEC Tot: FG-F 3-8 2-6 0-6 4-1 6-1 0-7 4-9 0-7	8-27 29.1 2-9 22.1 11-14 78.1 5A FG-FGA 3 0-3 5 1-3 5 0-2 3 0-2 0 0-1 1 0-0	6% Gar 2% Gar 6% Gar 0-0 0-0 0-0 3-4 1-2 0-0 3-5 0-0	ne: 1 ne: 1 Ret Off 1 0 0 3 3 0 0 0 1	5-54 4-18 5-20 5-20 0000 4 4 2 11 6 0 1 3	27 22 75 75 75 75 75 75 75 75 75 75 75 75 75	.8% .2% .0% PF 3 2 2 2 1 1 2 3	TP 6 5 0 11 13 0 11 0	A 2 2 1 2 2 2 2 2 2 1	TO 1 1 0 2 0 0 0 0	Blk 0 1 3 1 0 0 0	Stil 0 0 0 0 0 0 0 0 0	Mir 28 21 18 29 21 24 24 14
FG % 1st Haff: 7-27 : 3FG % 1st Haff: 2-9 : Texas A&M 60 • 13 ** Player 11 Hogg,DJ 32 Gilder,Admon 33 Wilson,Duane 44 Davis,Tyler 44 Williams,Robert 30 Starks,TJ 21 Starks,TJ	22.2% 2r 56.7% 2r -6; 2-5	d half: d half: d half: SEC Tota FG-F 3-8 2-6 0-6 4-1 6-1 0-7 4-9	8-27 29.1 2-9 22.1 11-14 78.1 5A FG-FGA 3 0-3 5 1-3 5 0-2 3 0-2 0 0-1 1 0-0	6% Gar 2% Gar 6% Gar 0-0 0-0 0-0 0-0 3-4 1-2 0-0 3-5	Ret Off 1 0 3 3 0 0	5-54 4-18 5-20 00un Def 4 4 2 11 6 0 1	27 22 75 ds Tot 5 4 2 14 9 0 1	.8% .2% .0% PF 3 2 2 2 1 1 2	TP 6 5 0 11 13 0 11	A 2 2 1 2 2 2 2 2 2 2 2 2	TO 1 0 2 0 0	Blk 0 1 3 1 0 0	Stil 0 0 1 0 0 0 0 0	Deadb sebour 1 28 21 18 29 21 21 20 21

## #20: AUBURN 91, MIZZOU 73

1	1-24	-18	8:05 PN	1 at Col	umbia,	Mo.	(Mi	zzo	u Ai	ena	)				_
۱u	burn 91 • 18-2, 6-1														
			Total	3-Ptr		Ret	oun	ds							
	Player		FG-FGA	FG-FGA	FT-FTA	Off	Def	Tot	PF	TP	A	то	Blk	Stl	Min
11	HARPER, Jared		5-10	5-7	6-6	0	1	1	3	21	6	0	0	3	36
12	BROWN, Bryce		3-9	3-6	7-7	1	2	3	3	16	2	2	Ö	2	27
6	HERON, Mustapha		5-12	1-4	3-4	3	8	11	1	14	2	1	0	1	34
13	MURRAY, Desean		4-9	2-5	6-6	0	0	0	2	16	2	1	1	2	23
4	MCLEMORE, Anfernee		2-5	1-2	0-1	0	2	2	3	5	0	1	6	0	21
00	SPENCER, Horace		1-3	0-0	1-2	2	2	4	5	3	2	1	1	2	19
34	OKEKE, Chuma		4-7	2-5	0-0	1	2	3	2	10	0	2	0	0	15
10	MITCHELL, Davion		2-3	0-1	0-0	0	0	0	2	4	0	0	1	1	17
14	DUNBAR, Malik		1-3	0-2	0-0	0	2	2	0	2	1	0	0	0	8
22	MACOY, WIII		0-0	0-0	0-0	0	0	0	0	0	0	0	0	0	0+
41	BLACKSTOCK, Cole		0-0	0-0	0-0	0	1	1	0	0	0	0	0	0	0+
_	Team		27-61	14-32	23-26	1	2	30	21	91	15	8	9	11	200
лі	zzou 73 • 13-7, 3-4														
wi			Total	3-Ptr			oun								
	Player		FG-FGA	FG-FGA	FT-FTA	Off	Def	Tot	PF	TP		то		Stl	Min
7.0	Player ROBERTSON, Kassius		FG-FGA 6-15	FG-FGA 3-10	6-6	Off	Def 2	Tot 2	2	21	2	2	0	1	39
33	Player ROBERTSON, Kassius PORTER, Jontay		FG-FGA 6-15 2-5	FG-FGA 3-10 1-3	6-6 0-0	Off 0 2	Def 2 6	Tot 2 8	2	21 5	2	2	0	1	39 27
03 11 15	Player ROBERTSON, Kassius PORTER, Jontay GEIST, Jordan	•	FG-FGA 6-15 2-5 4-9	FG-FGA 3-10 1-3 2-5	6-6 0-0 2-2	0ff 0 2 0	Def 2 6 3	Tot 2 8 3	2 1 5	21 5 12	2 2 2	233	0 1 0	1 2 0	39 27 31
03 11 15 21	Player ROBERTSON, Kassius PORTER, Jontay GEIST, Jordan BARNETT, Jordan	•	FG-FGA 6-15 2-5 4-9 7-10	FG-FGA 3-10 1-3 2-5 5-8	6-6 0-0 2-2 0-0	0ff 2 0 2	Def 2 6 3 5	Tot 2 8 3 7	2 1 5 2	21 5 12 19	2 2 2 1	2 3 3 3	0 1 0 0	1 2 0	39 27 31 34
23 23	Player ROBERTSON, Kassius PORTER, Jontay GEIST, Jordan BARNETT, Jordan TILMON, Jeremiah	•	FG-FGA 6-15 2-5 4-9 7-10 0-0	FG-FGA 3-10 1-3 2-5 5-8 0-0	6-6 0-0 2-2 0-0 0-0	0ff 2 0 2 0	Def 2 6 3 5 1	Tot 2 8 3 7 1	2 1 5 2 4	21 5 12 19 0	2 2 2 1 0	2 3 3 3 3	0 1 0 0	1 2 0 0	39 27 31 34 7
23 21 23 21	Player ROBERTSON, Kassius PORTER, Jontay GEIST, Jordan BARNETT, Jordan TILMON, Jeremiah PHILLIPS, Terrence	•	FG-FGA 6-15 2-5 4-9 7-10 0-0 0-2	FG-FGA 3-10 1-3 2-5 5-8 0-0 0-2	6-6 0-0 2-2 0-0 0-0 2-2	Off 0 2 0 2 0 1	Def 2 6 3 5 1 3	Tot 2 8 3 7 1 4	2 1 5 2 4 2	21 5 12 19 0 2	2 2 2 1 0 3	2 3 3 3 3 2	0 1 0 0 0	1 2 0 0 0	39 27 31 34 7 9
23 21 23 21 23 21	Player ROBERTSON, Kasslus PORTER, Jontay GEIST, Jordan BARNETT, Jordan TILMON, Jeremiah PHILLIPS, Terrence RAU, Brett	•	FG-FGA 6-15 2-5 4-9 7-10 0-0	FG-FGA 3-10 1-3 2-5 5-8 0-0	6-6 0-0 2-2 0-0 0-0 2-2 0-0	0ff 2 0 2 0	Def 2 6 3 5 1	Tot 2 8 3 7 1 4 0	2 1 5 2 4	21 5 12 19 0 2 0	2 2 2 1 0	2 3 3 3 3	0 1 0 0	1 2 0 0	39 27 31 34 7
23 21 23 21 23 21 23 21 23 21 23 21 23 21 23 21 23 21 23 21 23 21 23 21 23 21 23 21 23 21 23 21 24 24 24 25 24 24 25 24 24 25 24 24 25 24 25 24 25 25 25 25 25 25 25 25 25 25 25 25 25	Player ROBERTSON, Kasslus PORTER, Jontay GEIST, Jordan BARNETT, Jordan TILMON, Jeremiah PHILLIPS, Terrence RAU, Brett NIKKO, Reed	•	FG-FGA 6-15 2-5 4-9 7-10 0-0 0-2 0-0	FG-FGA 3-10 1-3 2-5 5-8 0-0 0-2 0-0	6-6 0-0 2-2 0-0 0-0 2-2	0ff 0 2 0 2 0 1	Def 2 6 3 5 1 3 0	Tot 2 8 3 7 1 4 0 6	2 1 5 2 4 2 1	21 5 12 19 0 2	2 2 2 1 0 3 0	2 3 3 3 3 2 0	0 1 0 0 0 0	1 2 0 0 0 1	39 27 31 34 7 9 2
23 21 23 21 23 21 23 21 23 21 23 21 23 21 24	Player ROBERTSON, Kasslus PORTER, Jontay GEIST, Jordan BARNETT, Jordan TILMON, Jeremiah PHILLIPS, Terrence RAU, Brett NIKKO, Reed PURYEAR, Kevin	•	FG-FGA 6-15 2-5 4-9 7-10 0-0 0-2 0-0 1-3	FG-FGA 3-10 1-3 2-5 5-8 0-0 0-2 0-0 0-0 0-0	6-6 0-0 2-2 0-0 0-0 2-2 0-0 2-2	Off 0 2 0 2 0 1 0 5	Def 2 6 3 5 1 3 0 1	Tot 2 8 3 7 1 4 0	2 1 5 2 4 2 1 0	21 5 12 19 0 2 0 4	2 2 1 0 3 0 0	2 3 3 3 3 2 0 0	0 1 0 0 0 0 0 2	1 2 0 0 0 1 0 0	39 27 31 34 7 9 2 17
13 11 15 13 10 14	Player ROBERTSON, Kasslus PORTER, Jontay GEIST, Jordan BARNETT, Jordan TILMON, Jeremlah PHILLIPS, Terrence RAU, Brett NIKKO, Reed PURYEAR, Kevin	•	FG-FGA 6-15 2-5 4-9 7-10 0-0 0-2 0-0 1-3 2-9	FG-FGA 3-10 1-3 2-5 5-8 0-0 0-2 0-0 0-0 0-0 0-1	6-6 0-0 2-2 0-0 0-0 2-2 0-0 2-2 0-0 2-4 6-8	Off 2 0 2 0 1 0 5 0	Def 2 6 3 5 1 3 0 1 2	Tot 2 8 3 7 1 4 0 6 2	2 1 5 2 4 2 1 0 2	21 5 12 19 0 2 0 4 10	2 2 2 1 0 3 0 0 1	2 3 3 3 2 0 0 0	0 1 0 0 0 0 2 1	1 2 0 0 1 0 0 0	39 27 31 34 7 9 2 17 23
13 11 15 13 10 14	Player ROBERTSON, Kasslus PORTER, Jontay GEIST, Jordan BARNETT, Jordan TILMON, Jeremiah PHILLIPS, Terrence RAU, Brett NIKKO, Reed PURYEAR, Kevin VANLEER, Cullen	•	FG-FGA 6-15 2-5 4-9 7-10 0-0 0-2 0-0 1-3 2-9 0-1	FG-FGA 3-10 1-3 2-5 5-8 0-0 0-2 0-0 0-0 0-1 0-1	6-6 0-0 2-2 0-0 0-0 2-2 0-0 2-2 0-0 2-4 6-8	Off 0 2 0 2 0 1 0 5 0 1 2 0 1 2 0 1 2 0 1 2 0 1 2 0 1 0 1 0 1 0 1 0 1 0 1 0 1 0 1 0 0 1 0 0 1 0 0 1 0 0 0 1 0 0 0 0 0 0 0 0 0 0 0 0 0	Def 2 6 3 5 1 3 0 1 2 2	Tot 2 8 3 7 1 4 0 6 2 3	2 1 5 2 4 2 1 0 2 0	21 5 12 19 0 2 0 4 10 0	2 2 2 1 0 3 0 0 1 0	2 3 3 3 2 0 0 0	0 1 0 0 0 0 2 1	1 2 0 0 1 0 0 0 0 0 0 0 0	39 27 31 34 7 9 2 17 23
23 21 23 21 23 21 23 21 23 21 23 21 23 21 23 21 23 21 23 21 23 21 23 21 23 21 23 21 23 21 23 21 23 21 24 24 24 25 21 24 24 24 24 24 24 24 24 24 24 24 24 24	Player ROBERTSON, Kassius PORTER, Jontay GEIST, Jordan BARNETT, Jordan TILMON, Jeremiah PHILLIPS, Terrence RAU, Brett NIKKO, Reed PURYEAR, Kevin VANLEER, Cullen Team	•	FG-FGA 6-15 2-5 4-9 7-10 0-0 0-2 0-0 1-3 2-9 0-1	FG-FGA 3-10 1-3 2-5 5-8 0-0 0-2 0-0 0-0 0-1 0-1 11-30	6-6 0-0 2-2 0-0 2-2 0-0 2-2 0-0 2-4 6-8 0-0 18-22	Off 0 2 0 2 0 1 0 5 0 1 2 0 1 2 0 1 2 0 1 2 0 1 2 0 1 0 5 0 1 0 1 0 1 0 1 0 1 0 1 0 0 1 0 0 1 0 0 0 0 0 0 0 0 0 0 0 0 0	Def 2 6 3 5 1 3 0 1 2 2 3 28	Tot 2 8 3 7 1 4 0 6 2 3 5 41	2 1 5 2 4 2 1 0 2 0	21 5 12 19 0 2 0 4 10 0	2 2 2 1 0 3 0 0 1 0	2 3 3 3 2 0 0 4	0 1 0 0 0 0 2 1 0	1 2 0 0 0 1 0 0 0 0 4	39 27 31 34 7 9 2 17 23 11 200
03 11 15 21 23 21 23 21 23 21 23 21 23 21 23 21 23 21 23 21 23 21 23 21 23 21 23 21 23 21 23 21 24 23 25 21 25 21 25 21 25 21 25 21 25 21 25 21 25 25 21 25 25 21 25 25 25 25 25 25 25 25 25 25 25 25 25	Player ROBERTSON, Kassius PORTER, Jordan BARNETT, Jordan BARNETT, Jordan TILMON, Joremiah PHILIPS, Terrence RAU, Brett NIKKO, Reed PURYEAR, Kevin VANLEER, Cullen Team Totals 3% Ist Hulf: 72-32 37.5% 3% Ist Hulf: 72-32 37.5%	* * *	FG-FGA 6-15 2-5 4-9 7-10 0-0 0-2 0-0 1-3 2-9 0-1 22-54 thalf: 10 thalf: 4	FG-FGA 3-10 1-3 2-5 5-8 0-0 0-2 0-0 0-1 11-30 0-2 45.5 -13 30.8	6-6 0-0 2-2 0-0 2-2 0-0 2-4 6-8 0-0 18-22	Off 0 2 0 2 0 1 0 5 0 1 2 1 3 13 ne: 2 ne: 1	Def 2 6 3 5 1 3 0 1 2 2 3 28 2-54 1-30	Tot 2 8 3 7 1 4 0 6 2 3 5 5 41 40 366	2 1 5 2 4 2 1 0 2 0 19	21 5 12 19 0 2 0 4 10 0	2 2 2 1 0 3 0 0 1 0	2 3 3 3 2 0 0 4	0 1 0 0 0 0 2 1 0	1 2 0 0 0 0 1 0 0 0 0 0 0 4	39 27 31 34 7 9 2 17 23 11 200 200
03 11 15 21 23 21 23 21 23 21 23 21 23 21 23 21 23 21 23 21 23 21 23 21 23 21 23 21 23 21 23 21 24 23 25 21 25 21 25 21 25 21 25 21 25 21 25 21 25 25 21 25 25 21 25 25 25 25 25 25 25 25 25 25 25 25 25	Player ROBERTSON, Kassius PORTER, Jorday GEIST, Jordan TILMON, Jeremiah PHILLIPS, Terrence RAU, Brett NIKKO, Reed PURYEAR, Kevin VANLEER, Cullen Totals 5% Ist Half: 12-32, 37.5%	* * *	FG-FGA 6-15 2-5 4-9 7-10 0-0 0-2 0-0 1-3 2-9 0-1 22-54 thalf: 10	FG-FGA 3-10 1-3 2-5 5-8 0-0 0-2 0-0 0-1 11-30 0-1 11-30 0-2 45.5 -13 30.8	6-6 0-0 2-2 0-0 2-2 0-0 2-4 6-8 0-0 18-22	Off 0 2 0 2 0 1 0 5 0 1 2 13	Def 2 6 3 5 1 3 0 1 2 2 3 28 2-54 1-30	Tot 2 8 3 7 1 4 0 6 2 3 5 5 41 40 366	2 1 5 2 4 2 1 0 2 0 19	21 5 12 19 0 2 0 4 10 0	2 2 2 1 0 3 0 0 1 0	2 3 3 3 2 0 0 4	0 1 0 0 0 0 2 1 0	1 2 0 0 0 0 1 0 0 0 0 0 0 4	39 27 31 34 7 9 2 17 23 11 200
23 11 15 21 23 10 14 24 33 F0 3F0 F0	Player ROBERTSON, Kassius PORTER, Jordan BARNETT, Jordan BARNETT, Jordan TILMON, Jeremiah PILLIPS, Terrence RAU, Brett NIKKO, Reed PURYEAR, Kevin VANLEER, Cullen Team Totals 5% Ist Half: 72-32 37.5% % Ist Half: 72-32 37.5% % Ist Half: 72-32 37.5% % Ist Half: 72-32 37.5%	* 2ni 2ni 2ni 2ni 2ni	FG-FGA 6-15 2-5 4-9 7-10 0-0 0-2 0-0 1-3 2-9 0-1 22-54 chalf: 10 chalf: 4 dhalf: 13 Leslie Joi	FG-FGA 3-10 1-3 2-5 5-8 0-0 0-2 0-0 0-1 0-1 11-30 0-2 45.5 13 30.8 14 92.5 14 92.5 15 80 16 90 17 90 10 90 1	6-6 0-0 2-2 0-0 2-2 0-0 2-4 6-8 0-0 18-22	Off 0 2 0 2 0 1 0 5 0 1 2 1 3 13 ne: 2 ne: 1	Def 2 6 3 5 1 3 0 1 2 2 3 28 2-54 1-30	Tot 2 8 3 7 1 4 0 6 2 3 5 5 41 40 366	2 1 5 2 4 2 1 0 2 0 19	21 5 12 19 0 2 0 4 10 0	2 2 2 1 0 3 0 0 1 0	2 3 3 3 2 0 0 4	0 1 0 0 0 0 2 1 0	1 2 0 0 0 0 1 0 0 0 0 0 0 4	39 27 31 34 7 9 2 17 23 11 200 200
03 11 15 21 23 01 10 14 24 33 10 10 14 24 33 17 10 10 10 10 10 10 10 10 10 10 10 10 10	Player ROBERTSON, Kassius PORTER, Jordan BARNETT, Jordan BARNETT, Jordan TILMON, Jeremiah PHILLIPS, Terrence RAU, Brett NIKKO, Reservin YANLEER, Cullen Totals 5% Ist Halt: 7.77 41.29 5% Ist Halt: 7.77 41.29 5% Ist Halt: 8.42.59 5% Ist Halt: 8% IST H	* 2ni 2ni 2ni 2ni 2ni	FG-FGA 6-15 2-5 4-9 7-10 0-0 0-2 0-0 1-3 2-9 0-1 22-54 chalf: 10 chalf: 4 dhalf: 13 Leslie Joi	FG-FGA 3-10 1-3 2-5 5-8 0-0 0-2 0-0 0-1 0-1 11-30 0-2 45.5 13 30.8 14 92.5 14 92.5 15 80 16 90 17 90 10 90 1	6-6 0-0 2-2 0-0 2-2 0-0 2-4 6-8 0-0 18-22	Off 0 2 0 2 0 1 0 5 0 1 2 1 3 13 ne: 2 ne: 1	Def 2 6 3 5 1 3 0 1 2 2 3 28 2-54 1-30	Tot 2 8 3 7 1 4 0 6 2 3 5 5 41 40 366	2 1 5 2 4 2 1 0 2 0 19	21 5 12 19 0 2 0 4 10 0	2 2 2 1 0 3 0 0 1 0	2 3 3 3 2 0 0 4	0 1 0 0 0 0 2 1 0	1 2 0 0 0 0 1 0 0 0 0 0 0 4	39 27 31 34 7 9 2 17 23 11 200 200
03 11 15 21 23 01 10 14 24 33 10 10 14 24 33 17 10 10 10 10 10 10 10 10 10 10 10 10 10	Player ROBERTSON, Kassius PORTER, Jordan BARNETT, Jordan BARNETT, Jordan TILMON, Jeremiah PILLIPS, Terrence RAU, Brett NIKKO, Reed PURYEAR, Kevin VANLEER, Cullen Team Totals 5% Ist Half: 72-32 37.5% % Ist Half: 72-32 37.5% % Ist Half: 72-32 37.5% % Ist Half: 72-32 37.5%	* 2ni 2ni 2ni 2ni 2ni	FG-FGA 6-15 2-5 4-9 7-10 0-0 0-2 0-0 1-3 2-9 0-1 22-54 chalf: 10 chalf: 4 dhalf: 13 Leslie Joi	FG-FGA 3-10 1-3 2-5 5-8 0-0 0-2 0-0 0-1 0-1 11-30 0-2 45.5 13 30.8 14 92.5 14 92.5 15 80 16 90 17 90 10 90 1	6-6 0-0 2-2 0-0 2-2 0-0 2-4 6-8 0-0 18-22	Off 0 2 0 2 0 1 0 5 0 1 2 1 3 13 ne: 2 ne: 1	Def 2 6 3 5 1 3 0 1 2 2 3 28 2-54 1-30	Tot 2 8 3 7 1 4 0 6 2 3 5 5 41 40 366	2 1 5 2 4 2 1 0 2 0 19	21 5 12 19 0 2 0 4 10 0	2 2 2 1 0 3 0 0 1 0	2 3 3 3 2 0 0 4	0 1 0 0 0 0 2 1 0	1 2 0 0 0 0 1 0 0 0 0 0 0 4	39 27 31 34 7 9 2 17 23 11 200 200
603 11 15 21 23 01 10 14 24 33 F( 3F( 5 0ff) Tech Atto	Player ROBERTSON, Kassius PORTER, Jordan BARNETT, Jordan BARNETT, Jordan TILMON, Jeremiah PHILLIPS, Terrence RAU, Brett NIKKO, Reservin YANLEER, Cullen Totals 5% Ist Halt: 7.77 41.29 5% Ist Halt: 7.77 41.29 5% Ist Halt: 8.42.59 5% Ist Halt: 8% IST H	* 2ni 2ni 2ni 2ni 2ni	FG-FGA 6-15 2-5 4-9 7-10 0-0 0-2 0-0 1-3 2-9 0-1 22-54 d half: 13 Leslie Joi -None.	FG-FGA 3-10 1-3 2-5 5-8 0-0 0-2 0-0 0-1 0-1 11-30 0-2 45.5 13 30.8 14 92.9	6-6 0-0 2-2 0-0 2-2 0-0 2-4 6-8 0-0 18-22	Off 0 2 0 2 0 1 0 5 0 1 2 1 3 13 ne: 2 ne: 1	Def 2 6 3 5 1 3 0 1 2 2 3 28 2-54 1-30	Tot 2 8 3 7 1 4 0 6 2 3 5 5 41 40 366	2 1 5 2 4 2 1 0 2 0 19	21 5 12 19 0 2 0 4 10 0	2 2 2 1 0 3 0 0 1 0	2 3 3 3 2 0 0 4	0 1 0 0 0 0 2 1 0	1 2 0 0 0 0 1 0 0 0 0 0 0 4	39 27 31 34 7 9 2 17 23 11 200 200
03 11 15 21 23 01 10 14 24 33 370 F0 500 Auto	Player ROBERTSON, Kassius PORTER, Jontay GEIST, Jordan ULL, John M. PHILLPS, Terrence RJU, Brett NIKKO, Reed PHILLPS, Terrence RJURYEAR, Kevin VANLEER, Cullen URYEAR, Kevin VANLEER, Cullen DIRYEAR, Kevin VANLEER, Cullen Statistic Statistic Statistics Statistic Statistics Statistics Audurn-None & Indiance 15061	i 2ni i 2ni i 2ni i 2ni	FG-FGA 6-15 2-5 4-9 7-10 0-0 0-2 0-0 1-3 2-9 0-1 1-3 2-9 0-1 1-3 2-9 0-1 1-3 2-9 0-1 1-3 2-9 0-1 1-3 2-9 0-1 1-3 2-5 4-9 0-1 5 2-5 4-9 0-2 1-3 2-5 1-4 9 0-2 1-2 1-4 9 0-2 1-3 2-5 1-4 9 0-2 0-2 1-3 2-5 1-4 9 0-2 0-2 1-3 2-5 1-4 9 0-2 0-2 1-3 2-5 1-4 9 0-2 0-2 1-3 2-5 1-4 9 0-2 0-2 1-3 2-5 1-4 9 0-2 0-2 1-3 2-5 1-3 2-5 1-4 1-9 0-2 0-2 0-2 1-3 2-9 0-1 1-3 2-9 0-1 1-3 2-9 0-1 1-3 2-9 0-1 1-3 2-9 0-1 1-3 2-9 0-1 1-3 2-9 0-1 1-3 2-9 0-1 1-3 2-9 0-1 1-3 2-9 0-1 1-3 2-9 0-1 1-3 2-9 0-1 1-3 2-9 0-1 1-3 2-9 0-1 1-4 1-4 1-4 1-4 1-4 1-4 1-4 1-4 1-4 1	FG-FGA 3-10 1-3 2-5 5-8 0-0 0-2 0-0 0-0 0-1 0-1 11-30 0-22 45.5 -13 30.8 -14 92.5 mes	6-6 0-0 2-2 0-0 2-2 0-0 2-4 6-8 0-0 18-22	Off 0 2 0 2 0 1 0 5 0 1 2 1 3 13 ne: 2 ne: 1	Def 2 6 3 5 1 3 0 1 2 2 3 28 2-54 1-30	Tot 2 8 3 7 1 4 0 6 2 3 5 5 41 40 366	2 1 5 2 4 2 1 0 2 0 19	21 5 12 19 0 2 0 4 10 0	2 2 2 1 0 3 0 0 1 0	2 3 3 3 2 0 0 4	0 1 0 0 0 0 2 1 0	1 2 0 0 0 0 1 0 0 0 0 0 0 4	39 27 31 34 7 9 2 17 23 11 200 200

	zou 62 • 13-8, 3-5													
			Total	3-Ptr	FT-FTA		ound							
	Player											Blk		L
	PORTER, Jontay	-f	3-6	0-3	0+0	1	3	4 4			4	0	0	
	BARNETT, Jordan	f	2-10	1-5	0-0	2	2	4 2			2	0	2	Ŀ
	TILMON, Jeremiah ROBERTSON, Kassius	-f	3-7	0-0	0-0	3	2	5 2			4	2	0	
		9	2-8	0-4	1-2	2	2	7 3			2	0	1	
	GEIST, Jordan RAU, Brett	9	2-8	0-4	1-2	2	0	0 0			2	0	0	
	NIKKO, Reed		1-1	0.0	1-2	0	1	1 3			2	1	0	
	PURYEAR, Kevin		3-7	0-1	1-2	1	4	5 2			1	0	0	
	VANLEER, Cullen		4-4	2-2	0-0	0	4	2 3			2	0	1	
	Team		4*4	2.2	0.0	3	1	4	10	1 1	- 1	0	- 1	
	Totals	-	26-57	6-22	4-8	12		34 20	62	11	19	3	4	Ŀ
3FG FT	% 1st Half: 4-15 26.7%	2nd 2nd	half: 3	-7 28.6 -6 50.0	5% Gar	ne: ne:	6-57 6-22 4-8	27.39 50.09						
3FG FT Mis	% 1st Half: 4-15 26.7% % 1st Half: 1-2 50.0% sissippi State 74 • 15	2nd 2nd -6,	half: 2 half: 3 3-5 Total	-7 28.6 -6 50.0 3-Ptr	5% Gar 3% Gar	ne: ne: Rel	6-22 4-8	27.39 50.09			то	Bik	F	bat
3FG FT Mis	% 1st Hall: 4-15 26.7% % 1st Hall: 1-2 50.0% sissippi State 74 • 15 Player	2nd 2nd -6,	half: 2 half: 3 3-5 Total FG-FGA	-7 28.6 -6 50.0 3-Ptr FG-FGA	5% Gar 1% Gar FT-FTA	ne: ne: Rel Off	6-22 4-8 bound	27.39 50.09 Is Fot Pi	TF			Bik	R Sti	bat
3FG FT Mis ## 24	% 1st Half: 4-15 26.7% % 1st Half: 1-2 50.0% sissisppi State 74 • 15 Player Abdul Ado	2nd 2nd -6,	half: 2 half: 3 3-5 Total FG-FGA 5-6	-7 28.6 -6 50.0 3-Ptr FG-FGA 0-0	6% Gar 7% Gar FT-FTA 2-2	ne: Rel Off 3	6-22 4-8 bound Def	27.39 50.09 Is Tot Pi 7 1	TF 12	A	3	0	Sti	bat
3FG FT Mis 24 35	% 1st Half: 4-15 26.7% % 1st Half: 1-2 50.0% sissispipi State 74 • 15- Player Abdul Ado Aric Holman	2nd 2nd -6,	half: 2 half: 3 <b>3-5</b> Total <u>FG-FGA</u> 5-6 4-6	-7 28.6 -6 50.0 3-Ptr FG-FGA 0-0 1-2	5% Gar 7% Gar FT-FTA 2-2 0-1	Rei Off 3	6-22 4-8 oound Def 4 2	27.39 50.09 Is Fot Pi 3 2	TF 12	A 0	3	0	Sti 1	bat
3FG FT Mis 24 35 00	% 1st Half: 4-15 26.7% % 1st Half: 1-2 50.0% sissispipi State 74 • 15- Player Abdul Ado Aric Holman Nick Weatherspoon	2nd 2nd -6,	half: 2 half: 3 3-5 Total FG-FGA 5-6	-7 28.6 -6 50.0 3-Ptr FG-FGA 0-0	6% Gar 7% Gar FT-FTA 2-2	Rel Off 3 1 0	6-22 4-8 500000 Def 4 2 4	27.39 50.09 Is Tot Pi 3 2 4 1	TF 12 9	A 0 3	3	0	F Sti 1 1	bet:
3FG FT Mis 24 35 00 01	% 1st Half: 4-15 26.7% % 1st Half: 1-2 50.0% isissippi State 74 • 15- Player Abdul Ado Aric Holman Nick Weatherspoon Lamar Peters	2nd 2nd -6, f f g	half: 2 half: 3 <b>3-5</b> Total <u>FG-FGA</u> 5-6 4-6 5-13	-7 28.6 -6 50.0 3-Ptr FG-FGA 0-0 1-2 1-3	% Gar % Gar FT-FTA 2-2 0-1 1-2	Rei Off 3	6-22 4-8 oound Def 4 2	27.39 50.09 fs fot Pl 3 2 4 1	TF 12 9 12	A 0 3 9	3 3 1	0 2 0	Sti 1	bet:
3FG FT Mis 24 35 00 01 11	% 1st Hait: 4-15 26.7% % 1st Hait: 1-2 50.0% isissispip i State 74 • 15- Player Abdul Ado Aric Holman Nick Weatherspoon Lamar Peters Q Weatherspoon	2nd 2nd -6,	half: 2 half: 3 <b>3-5</b> Total FG-FGA 5-6 4-6 5-13 2-4	-7 28.6 -6 50.0 3-Ptr FG-FGA 0-0 1-2 1-3 0-2	5% Gar 5% Gar 2-2 0-1 1-2 0-0	Rel 0ff 3 1 0 1	6-22 4-8 oouno Def 4 2 4 1	27.39 50.09 fot Pi 3 2 4 1 2 3	TF 12 9 12 4 20	A 0 3 9 4	3 3 1 3	0200	Stl 1 1 2	bet:
3FG FT Mis 24 35 00 01 11 02	% 1st Hait: 4-15 26.7% % 1st Hait: 1-2 50.0% sissispip State 74 • 15- Player Abdul Ado Aric Holman Nick Weatherspoon Lamar Peters Q Weatherspoon Elii Wright	2nd 2nd -6, f f g	half: 2 half: 3 <b>3-5</b> Total <u>FG-FGA</u> 5-6 4-6 5-13 2-4 7-9	3-Ptr FG-FGA 0-0 1-2 1-3 0-2 2-4	5% Gar 5% Gar 5% Gar 2-2 0-1 1-2 0-0 4-5	Ref 0ff 3 1 0 1 0	6-22 4-8 500m Def 4 2 4 1 6	27.39 50.09 Is fot Pl 3 2 4 1 2 3 6 1	TF 12 9 12 4 20 4	A 0 3 9 4	3 3 1 3 1	0 2 0 0	5ti 1 1 2 3	bet:
3FG FT Mis 24 35 00 01 11 02 03	% 1st Hait: 4-15 26.7% % 1st Hait: 1-2 50.0% isissispip i State 74 • 15- Player Abdul Ado Aric Holman Nick Weatherspoon Lamar Peters Q Weatherspoon	2nd 2nd -6, f f g	half: 2 half: 3 <b>3-5</b> Total FG-FGA 5-6 4-6 5-13 2-4 7-9 2-3	-7 28.6 -6 50.0 3-Ptr FG-FGA 0-0 1-2 1-3 0-2 2-4 0-0	5% Gar 7% Gar 7% Gar 2-2 0-1 1-2 0-0 4-5 0-0	Rel Off 3 1 0 1 0	6-22 4-8 00und Def 4 2 4 1 6 0	27.39 50.09 Is Tot Pi 3 2 4 1 2 3 6 1 0 1	TF 12 9 12 4 20 4 20	A 0 3 9 4 0	3 3 1 3 1 0	0 2 0 1	F Stl 1 1 2 3 0	Destroit
3FG FT Mis 24 35 00 01 11 02 03 23	% 1st Hait: 4-15 26.7% % 1st Hait: 1-2 50.0% sissippi State 74 • 15: Player Abdul Ado Aric Holman Nick Weatherspoon Lamar Peters O Weatherspoon Eil Wright Xavian Stapleton	2nd 2nd -6, f f g	half: 2 half: 3 <b>3-5</b> Total FG-FGA 5-6 4-6 5-13 2-4 7-9 2-3 1-4	-7 28.6 -6 50.0 3-Ptr FG-FGA 0-0 1-2 1-3 0-2 2-4 0-0 1-2	6% Gar 7% Gar FT-FTA 2-2 0-1 1-2 0-0 4-5 0-0 0-0	Rel 0ff 3 1 0 1 0 0 0 0	6-22 4-8 50und Def 4 2 4 1 6 0 0	27.39 50.09 is fot Pi 7 1 3 2 4 1 2 3 6 1 0 1 0 0	TF 12 9 12 4 20 4 0 3 0	A 0 3 9 4 0 1	3 3 1 3 1 0 1	02001	5tl 1 1 2 3 0 0	bet:
3FG FT Mis 24 35 00 01 11 02 03 23	% 1st Hai: 4-15 26.7% % 1st Hai: 1-2 50.0% sissippi State 74 • 15- Player Abdul Ado Aric Holman Nick Weatherspoon Lamar Peters Q Weatherspoon Eli Wright Xavian Stapleton Tyson Carter	2nd 2nd -6, f f g	half: 2 half: 3 <b>3-5</b> Total <u>FG-FGA</u> 5-6 4-6 5-13 2-4 7-9 2-3 1-4 3-8	-7 28.6 -6 50.0 3-Ptr FG-FGA 0-0 1-2 2-4 0-0 1-2 1-3	6 Gar 6 Gar 7% Gar 7% Gar 2-2 0-1 1-2 0-0 4-5 0-0 4-5 0-0 0-0 3-4	Rel Off 3 1 0 1 0 0 0 0 0	6-22 4-8 Def 4 2 4 1 6 0 0 2	27.39 50.09 is fot Pi 3 2 4 1 2 3 6 1 0 1 0 0 2 0	TF 12 9 12 4 20 4 0 3 0	A 0 3 9 4 0 1	3 3 1 3 1 0 1	0 2 0 1 0 3 0	5ti 1 1 2 3 0 2	bat

## #22: MIZZOU 69, ALABAMA 60

	1	1/31/1	0 0.00 p			. (	man	004							
NI:	zzou 69 • 14-8, 4-5		Total	3-Ptr			oun								
	Plaver				FT-FTA				PF	тр		то	Blk	Sti	Min
21	BARNETT, Jordan	f	3-7	2-4	0-0	0	2	2	3	8	0	2	0	1	30
23	TILMON. Jeremiah	f	6-6	0-0	0-1	0	3	3	5	12	1	3	1	ò	14
24	PURYEAR, Kevin		0-5	0-3	2-2	4	2	6	3	2	1	3	0	ŏ	34
	ROBERTSON, Kassius	a	6-10	4-8	6-7	0	4	4	1	22	4	4	0	0	39
33	VANLEER, Cullen	9	1-4	1-4	0-0	ő	2	2	3	3	2	1	ő	2	27
10	RAU, Brett		0-0	0-0	0-0	0	0	0	0	0	0	0	0	0	0+
11	PORTER, Jontay		6-9	1-3	0-0	0	3	3	4	13	1	2	0	0	18
14	NIKKO, Reed		2-3	0-0	0-1	0	2	2	4	4	0	2	1	0	11
15	GEIST, Jordan		1-3	1-1	2-4	0	9	9	2	5	4	0	0	0	27
	Team					2	4	6				2			
	Totals		25-47	9-23			31							3	
F	5 % 1st Half: 14-25 56.0% 5 % 1st Half: 5-11 45.5% 7 % 1st Half: 2-3 66.7% abama 60 • 14-8, 5-4	20	i half: 11 i half: 4- i half: 8-	-22 50.0 12 33.3 12 66.1	1% Gar	6 ne: 2 ne: 1 ne: 1	9-23 0-15	39 66	.2%	69	13	19	2		200 Deadball ebounds 1
FT Ala	5 % 1st Half: 14-25 56.0% 5 % 1st Half: 5-11 45.5% 7 % 1st Half: 2-3 66.7% abama 60 • 14-8, 5-4	20	i half: 11 i half: 4- i half: 8- Total	-22 50.0 12 33.3 12 66.7 3-Ptr	1% Gar 1% Gar 1% Gar	ne: 2 ne: 1 ne: 1 Ret	5-47 9-23 0-15	53 39 66	.2% .1% .7%				-	R	Deadball ebounds 1
Ala	5 % 1st Half: 14-25 56.0% 5 % 1st Half: 5-11 45.5% 7 % 1st Half: 2-3 66.7% abama 60 • 14-8, 5-4 Player	2n 2n	d half: 11 d half: 4- d half: 8- Total FG-FGA	-22 50.0 12 33.3 12 66.7 3-Ptr FG-FGA	% Gar % Gar % Gar	ne: 2 ne: 1 ne: 1 Ret	5-47 9-23 0-15 00un	53 39 66 ds Tot	.2% .1% .7%	TP	A	то	Bik	R Sti	Deadball ebounds 1 <u>Min</u>
3FC F1 Ala	3% 1st Half: 14-25 56.0% 3% 1st Half: 5-11 45.5% 5% 1st Half: 2-3 66.7% abama 60 • 14-8, 5-4 Player Hall, Donta	2n: 2n: f	Total FG-FGA 2-5	-22 50.0 12 33.3 12 66.7 3-Ptr FG-FGA 0-0	% Gar % Gar % Gar <u>FT-FTA</u> 5-8	ne: 2 ne: 1 ne: 1 Ret Off	5-47 9-23 0-15 00un Def 3	53 39 66 ds Tot 4	.2% .1% .7% PF 2	TP 9	<u>A</u>	<u>T0</u>	BIK	Sti	Min 23
3FC F1 Ala 00 25	% 1st Half: 14-25 56.0% 3% 1st Half: 5-11 45.5% 7% 1st Half: 2-3 66.7% abama 60 • 14-8, 5-4 Player Hall, Donta Key, Braxton	2ni 2ni f	thalf: 11 thalf: 4- thalf: 8- Total FG-FGA 2-5 0-1	-22 50.0 12 33.3 12 66.3 3-Ptr FG-FGA 0-0 0-1	% Gar % Gar % Gar <u>FT-FTA</u> 5-8 1-2	ne: 2 ne: 1 ne: 1 Ret Off 1	5-47 9-23 0-15 00un Def 3	53 39 66 ds Tot 4 3	.2% .1% .7% PF 2 2	TP 9	A 0	TO 2 2	BIK 0	Sti 1	Min 23 23
3FC F1 Ala 00 25 02	3% 1st Half: 14-25 56.0% 3% 1st Half: 5-11 45.5% 1% 1st Half: 2-3 66.7% abama 60 • 14-8, 5-4 Player Hall, Donta Key, Braxton Sexton, Collin	2ni 2ni 2ni f f	Total FG-FGA 2-5 0-1 7-16	-22 50.0 12 33.3 12 66.7 3-Ptr FG-FGA 0-0 0-1 3-7	% Gar % Gar % Gar <u>FT-FTA</u> 5-8 1-2 6-10	ne: 2 ne: 1 Ret Ofr 1 1	5-47 9-23 0-15 00un Def 3 2 3	53 39 66 ds Tot 4 3	.2% .1% .7% PF 2 2 4	TP 9 1 23	A 0 1 2	TO 2 2 1	Blk 0 0	Sti 1	Min 23 33
3FC F1 Ala 00 25 02 12	3% 1st Half: 14-25 56.0% 3% 1st Half: 5-11 45.5% f% 1st Half: 2-3 66.7% abama 60 • 14-8, 5-4 Player Hall, Donta Key, Braxton Sexton, Collin Ingram, Dazon	2n: 2n: 1 f f g	Total FG-FGA 2-5 0-1 7-16 3-6	-22 50.0 12 33.3 12 66.7 3-Ptr FG-FGA 0-0 0-1 3-7 1-2	% Gar % Gar % Gar 5-8 1-2 6-10 3-5	ne: 2 ne: 1 Ret Off 1 1 0	5-47 9-23 0-15 0000 Def 3 2 3 4	53 39 66 ds Tot 4 3 4	2% 1% 7% PF 2 2 4 3	TP 9 1 23 10	A 0 1 2 1	TO 2 2 1 0	Bik 0 0 1	Stl 1 1	Min 23 23 33 33
3FC F1 Ala 00 25 02 12 23	% 1st Half:         14-25         56.0%           3% 1st Half:         5-11         45.5%           9% 1st Half:         2-3         66.7%           abama 60 • 14-8, 5-4         Player           Hall, Donta         Key, Braxton           Sexton, Collin         Ingram, Dazon           Petty, John         Petty, John	2ni 2ni 2ni f f	Total FG-FGA 2-5 0-1 7-16	-22 50.0 12 33.3 12 66.7 3-Ptr FG-FGA 0-0 0-1 3-7	% Gar % Gar % Gar <u>FT-FTA</u> 5-8 1-2 6-10	ne: 2 ne: 1 Ret Ofr 1 1	5-47 9-23 0-15 00un Def 3 2 3	53 39 66 ds Tot 4 3 4 4 1	.2% .1% .7% PF 2 2 4	TP 9 1 23 10 5	A 0 1 2	TO 2 2 1	Blk 0 0	Sti 1	Min 23 33
3FC F1 Ala 00 25 02 12 23 03	% 1st Half:         14-25         56.0%           3% 1st Half:         5-11         45.5%           3% 1st Half:         2-3         66.7%           abama 60 • 14-8, 5-4         Player           Hall, Donta         Key, Braxton           Sexton, Collin         Ingram, Dazon           Petry, John         Reese, Alex	2n: 2n: 1 f f g	Total FG-FGA 2-5 0-1 7-16 3-6 1-6	-22 50.0 12 33.3 12 66.3 3-Ptr FG-FGA 0-0 0-1 3-7 1-2 0-5	% Gar % Gar % Gar <u>FT-FTA</u> 5-8 1-2 6-10 3-5 3-3	ne: 2 ne: 1 Ret Ofr 1 1 1 0 0	5-47 9-23 0-15 00un Def 3 2 3 4 1	53 39 66 ds Tot 4 3 4	2% 1% 7% PF 2 2 4 3 0	TP 9 1 23 10	A 0 1 2 1	TO 2 2 1 0	Blk 0 0 1	Stl 1 1 1 1	Min 23 23 33 28
3FC F1 Ala 00 25 02 12 23 03 04	% 1st Half:         14-25         56.0%           3% 1st Half:         5-11         45.5%           3% 1st Half:         5-3         66.7%           abama 60 • 14-8, 5-4         Player           Hall, Donta         Key, Braxton           Sexton, Collin         Ingram, Dazon           Petry, John         Reese, Alex	2n: 2n: 1 f f g	Total FG-FGA 2-5 0-1 7-16 3-6 1-3	-22 50.0 12 33.3 12 66.3 3-Ptr FG-FGA 0-0 0-1 3-7 1-2 0-5 1-3	% Gar % Gar % Gar 5-8 1-2 6-10 3-5 3-3 2-2	ne: 2 ne: 1 Ret Off 1 1 1 0 0 0	5-47 9-23 0-15 00un Def 3 2 3 4 1 2	53 39 66 ds Tot 4 3 4 4 1 2	2% 1% 7% PF 2 2 4 3 0 0	TP 9 1 23 10 5	A 0 1 2 1 1 0	TO 2 2 1 0 1 0	Bik 0 0 1 0	Stl 1 1 1 1	Min 23 23 33 28 9
3FC F1 Ala 00 25 02 12 23 03 04 05	W 1st Half: 14-25         56.0%           W 1st Half: 5-11         45.5%           W 1st Half: 2-3         66.7%           abama 60 • 14-8, 5-4         Player           Hall, Donta         Key, Braxton           Sexton, Collin         Ingram, Dazon           Petty, John         Reese, Alex           Giddens, Daniel         Johnson Jr., Avery	2n: 2n: 1 f f g	thalf: 11 thalf: 4- thalf: 8- Total FG-FGA 2-5 0-1 7-16 3-6 1-6 1-3 1-3	-22 50.0 12 33.3 12 66.1 3-Ptr FG-FGA 0-0 0-1 3-7 1-2 0-5 1-3 0-0	<ul> <li>Gar % Gar % Gar</li></ul>	ne: 2 ne: 1 Ret Off 1 1 1 0 0 0 0	25-47 9-23 0-15 00un Def 3 2 3 4 1 2 0	53 399 66 Tot 4 3 4 4 4 1 2 0	2% .1% .7% PF 2 2 4 3 0 0 4	TP 9 1 23 10 5 5 3	A 0 1 2 1 1 0 0	TO 2 1 0 1 0 2	Blk 0 0 1 0 0	Stl 1 1 1 1 1	Min 23 23 33 23 33 28 9 14
3FC F1 000 225 02 12 23 03 04 05 10	W 1st Half: 14-25         56.0%           W 1st Half: 5-11         45.5%           W 1st Half: 2-3         66.7%           abama 60 • 14-8, 5-4         Player           Hall, Donta         Key, Braxton           Sexton, Collin         Ingram, Dazon           Petty, John         Reese, Alex           Giddens, Daniel         Johnson Jr., Avery	2n: 2n: 1 f f g	thalf: 11 thalf: 44 thalf: 8- Total FG-FGA 2-5 0-1 7-16 3-6 1-6 1-3 1-3 1-3 1-3	-22 50.0 12 33.3 12 66.1 3-Ptr FG-FGA 0-0 0-1 3-7 1-2 0-5 1-3 0-0 0-1	<ul> <li>Gar</li> <li>Gar</li></ul>	ne: 2 ne: 1 Ret Off 1 1 1 0 0 0 0 0	25-47 9-23 0-15 0-15 0-15 3 2 3 4 1 2 0 0 0	53 399 666 Tot 4 3 4 4 4 1 2 0 0	2% .1% .7% PF 2 2 4 3 0 0 4 0	TP 9 1 23 10 5 5 3 2	A 0 1 2 1 1 0 0 0	TO 2 1 0 1 0 2 0	Blk 0 0 1 0 1 0 0	Stil 1 1 1 1 1 1 0	Min 23 23 33 23 33 28 9 14 7
3FC F1 Ala 20 25 02 23 03 04 05 10	W 1st Half: 14-25 56.0% W 1st Half: 5-11 45.5% W 1st Half: 5-23 66.7% abama 60 • 14-8, 5-4 Player Hall, Donta Key, Braxton Sexton, Collin Ingram, Dazon Petty, John Reesse, Alex Giddens, Daniel Johnson Jr., Avery Jones, Herbert	2n: 2n: 1 f f g	thalf: 11 thalf: 4.4 thalf: 8- Total FG-FGA 2-5 0-1 7-16 3-6 1-6 1-6 1-3 1-3 1-3 1-3 0-4	-22 50.0 -22 50.0 -23 50.0 -23 50.0 -22 50.0 -20 -20 -20 -20 -20 -20 -20 -20 -20 -20	/% Gar % Gar % Gar % Gar 5-8 1-2 6-10 3-5 3-3 2-2 1-2 0-0 0-0	ne: 2 ne: 1 ne: 1 0ff 1 1 1 1 0 0 0 0 0 0 0 0 0 0 0 1	25-47 9-23 0-15 0-15 0-15 2 3 4 1 2 0 0 2 2 3 4 1 2 0 0 2	ds Tot 4 3 4 4 1 2 0 0 4 0 3 4 3 4 4 3 4 4 3 4 4 3 4 4 3 4 4 3 4 4 3 4 4 4 3 4 4 4 5 6 6 6 6 6 6 6 6 6 6 6 6 6	2% 1% 7% PF 2 2 4 3 0 0 4 0 4 0 2	TP 9 1 23 10 5 5 3 2 0	A 0 1 2 1 1 0 0 0	TO 2 2 1 0 1 0 2 0 2	Blk 0 0 0 1 0 0 1 0 1	Stil 1 1 1 1 1 1 0 0	Min 23 23 33 23 33 28 9 14 7 19
3FC F1 Ala 00 25 02 12 23 03 04 05 10 24	Normal Half 16-22 56-07% Normal Half 16-22 56-07% Normal Half 2-33 66-7% abama 60 • 14-8, 5-4 Player Half, Donta Key, Braxton Sexton, Collinon Petty, John Resse, Alex Giddens, Daniel Johnson Jr., Avery Jones, Herbert Schaffer, Lawson	2n: 2n: 1 f f g	thalf:         11           thalf:         14           thalf:         4.           thalf:         8.           FG-FGA         2-5           0-1         7-16           3-6         1-6           1-3         1-3           1-3         0-4           0-0         0-0	-22 50.0 12 33.3 12 66.3 3-Ptr FG-FGA 0-0 0-1 3-7 1-2 0-5 1-3 0-0 0-1 0-1 0-0 0-0 0-1 0-0 0-0	1% Gar % Gar % Gar 5-8 1-2 6-10 3-5 3-3 2-2 1-2 0-0 0-0 0-0 0-0	ne: 2 ne: 1 ne: 1 0 0 1 1 1 1 0 0 0 0 0 0 0 0 0 0 0 1 1	25-47 9-23 0-15 0-15 0-15 0-15 0 2 3 4 1 2 0 0 2 0 0 2 0	ds Tot 4 3 4 4 4 1 2 0 0 4 0 0	.2% .1% .7% PF 2 2 4 3 0 0 4 0 4 0 2 0	TP 9 1 23 10 5 5 3 2 0 0	A 0 1 2 1 1 0 0 0 1 0	TO 2 2 1 0 1 0 2 0 2 0	Blk 0 0 1 0 0 1 0 0 1 0 0	Stil R Stil 1 1 1 1 1 1 1 1 1 0 0 0	Min 23 23 33 23 33 28 9 14 7 19
3FC F1 Ala 00 25 02 12 23 03 04 05 10 24	W 1st Half: 14-25 56.0% W 1st Half: 5-11 45.5% W 1st Half: 5-2 66.7% abama 60 • 14-8, 5-4 Player Hall, Donta Key, Braxton Sexton, Collin Ingram, Dazon Petty, John Reesse, Alex Giddens, Daniel Johnson Jr., Avery Jones, Herbert Schaffer, Lawson Smith, Galin	2n: 2n: 1 f f g	thalf:         11           thalf:         14           thalf:         4.           thalf:         8.           FG-FGA         2-5           0-1         7-16           3-6         1-6           1-3         1-3           1-3         0-4           0-0         0-0	-22 50.0 12 33.3 12 66.3 3-Ptr FG-FGA 0-0 0-1 1-2 0-5 1-3 0-0 0-1 0-1 0-1 0-0	1% Gar % Gar % Gar 5-8 1-2 6-10 3-5 3-3 2-2 1-2 0-0 0-0 0-0 0-0	ne: 2 ne: 1 ne: 1 0ff 1 1 1 1 0 0 0 0 0 0 0 0 0 0 0 1	25-47 9-23 0-15 0-15 0-15 0-15 0-15 0-15 0-15 0-15	ds Tot 4 3 4 4 1 2 0 0 4 0 3 4 3 4 4 3 4 4 3 4 4 3 4 4 3 4 4 3 4 4 3 4 4 4 3 4 4 4 5 6 6 6 6 6 6 6 6 6 6 6 6 6	2% .1% .7% PF 2 2 4 3 0 0 4 0 4 0 2 0 2	TP 9 1 23 10 5 5 3 2 0 0	A 0 1 2 1 1 0 0 0 1 0	TO 2 2 1 0 1 0 2 0 2 0 0 0	Blk 0 0 1 0 1 0 1 0	Stil R Stil 1 1 1 1 1 1 1 1 1 0 0 0	Min 23 23 33 23 33 28 9 14 7 19

 Score by periods
 1st
 2nd
 Total

 Mizzou
 35
 34
 69

 Alabama
 33
 27
 60

# *@MIZZOUHOOPS* f ♥ ◎

# INDIVIDUAL LAST TIME...

INDIVIDUAL LASTTIME	
Player score 25 points	Jordan Barnett (28) vs. Florida; Jan. 6, 2018
Player score 30 points	Kevin Puryear (30) vs. Auburn; March 8, 2017
Player score 35 points	Thomas Gardner (40) vs. Kansas; Jan. 16, 2006
Player score 40 points	Thomas Gardner (40) vs. Kansas; Jan. 16, 2006
Player grab 15 rebounds Johnatha	an Williams III (15) vs. Texas A&M March 14, 2014
Player grab 20 rebounds	Curtis Berry (20) vs. Kansas; Jan. 9, 1980
Player record a double-double	_Kevin Puryear (12 p, 10 r), Tennessee; Jan. 17, 2018
Two players record a double-double Terre	Russell Woods (13 p, 11 r) ence Phillips (10 p, 10 a) vs. Ole Miss; Jan. 21, 2017
	Never
Player score 20+ points in back-to-back	games Kassius Robertson pi State, Jan. 27, 2018; (22) at Alabama, Jan. 31, 2018
	games to start season Frankie Hughes a A&M, Nov. 13, 2016; (24) vs. Xavier, Nov. 17, 2016
	to-back games Kassius Robertson bi State, Jan. 27, 2018; (22) at Alabama, Jan. 31, 2018
Player dish out 10 assists	_ Terrence Phillips (10) vs. Ole Miss; Jan. 21, 2017
Player collect five steals	Terrence Phillips (5) vs. Miami (Ohio); Dec. 6, 2016
Player hit five three-point baskets	Jordan Barnett (5), vs. Auburn; Jan. 24, 2018
Player record five blocks	Jontay Porter (5), vs. Green Bay; Dec. 9, 2017
Two players hit five three-point baskets_	Jordan Barnett (5), Jordan Geist (5) vs. Green Bay, Dec. 9, 2017
Player make 10 free throws	Kevin Puryear (10-12) at Auburn; March 4, 2017
Two players score 20 points in a gameJo	Kassius Robertson (23) ordan Barnett (22), Stephen F. Austin; Dec. 19, 2017
	Frankie Hughes (24) Kevin Puryear (22) Terrence Phillips (21) vs. Xavier; Nov. 17, 2016
Two players grab 10 rebounds in a game	Jordan Barnett (11) Jontay Porter (10) vs. North Florida; Dec. 16, 2017
	eNegus Webster-Chan (11) Earnest Ross (10) Alex Oriakhi (10) vs. Alcorn State; Nov. 13, 2012
Five players score in double figures	Jordan Barnett (18) Reed Nikko (12) Jordan Geist (11)
	Matt Pressey (14) Phil Pressey (12) Ricardo Ratiliffe (12) Michael Dixon Jr. (12) Kim English (10) Steve Moore (10) at Iowa State; Jan. 11, 2012
Seven players score in double figures	Kim English (20) Justin Stafford (16) Laurence Bowers (16)

Laurence Bowers (16) \_\_\_\_\_ Laurence Bowers (16) \_\_\_\_\_ Marcus Denmon (12) \_\_\_\_\_ Matt Pressey (10) \_\_\_\_ Michael Dixon Jr. (10) \_\_\_ Ricky Kreklow (10) vs. North Alabama; Jan. 5, 2011

# TEAM LAST TIME...

Scored 100 points or more	Dec. 9, 2017; Mizzou 100, Green Bay 77
Scored less than 50 points	Jan. 20, 2018, Texas A&M 60, Mizzou 49
Scored less than 50 points and won	Nov. 14, 1997; Mizzou 45, DePaul 42
Allowed 100 points or more	Feb. 7, 2011; Kansas 103, Mizzou 86
Held an opponent to less than 40 points _	_Dec. 29, 2015; Mizzou 78, Arkansas-Pine Bluff 25
Held an opponent to less than 50 points _	Nov. 13, 2016; Mizzou 99, Alabama A&M 44
Had 50 rebounds	Dec. 16, 2016, vs. North Florida (52)
Had 20 assists	Nov. 24, 2017, vs. St. John's (20)
Had 30 assists	Dec. 18, 2010, vs. Central Arkansas (33)
Had 10 steals	Dec. 19, 2017, Stephen F. Austin (10)
Forced 20 turnovers	Jan. 7, 2017, at Georgia (20)
Held opponent to less than 25 percent sho	otingDec. 29, 2015, Arkansas-Pine Bluff (15.4)
Shot better than 60 percent from the field_	Nov. 13, 2017, vs. Wagner (.681)
Shot better than 70 percent from the field_	Dec. 6, 1989, vs. Hawaii Loa (.752)
Shot under 30 percent from the field	Feb. 28, 2017, vs. Texas A&M (.246)
Shot better than 90 percent from the free t	hrow line March 8, 2014 at Tennessee (13-for-14, .921)
	Dec. 29, 2016, vs. Lipscomb (41)
Made 10 3-pointers	Jan. 24, 2018, Auburn (11-for-30)
Made 15 3-pointers	March 8, 2017, vs. Auburn (16-for-34)
Attempted 35 three-pointers	Dec. 9, 2017, Green Bay (14-for-35)
Won an overtime game	Jan. 8, 2015 vs. LSU; Mizzou 74, LSU 67 (OT)
Lost an overtime game	Nov. 17, 2016 vs. Xavier; XU 83, Mizzou 82 (OT)
Played a double-OT game	March 14, 2014; Mizzou 91, Texas A&M 83
Played a triple-overtime game	_ Jan. 13, 2001; Mizzou 112, Iowa State 109 (40T)
Defeated an AP Top 25 team	Jan. 17, 2018; Mizzou 59, No. 21 Tennessee 55
Had a 20-point win	Dec. 16, 2017; Mizzou 85, North Florida 51
Had a 30-point win	Dec. 16, 2017; Mizzou 85, North Florida 51
Had a 40-point win	Nov. 13, 2017; Mizzou 99, Wagner 55
Had a 50-point win	Nov. 13, 2016; Mizzou 99, Alabama A&M 44
Won back-to-back road games	Nov. 30, 2017 at UCF (62-59) Jan. 3, 2018 at South Carolina (79-68)
Won by double digits over an SEC team	(12) Jan. 10, 2018 vs. Georgia (68-56)



### 2017-18 MIZZOU BASKETBALL Mizzou Combined Team Statistics (as of Jan 31, 2018) All games

	RECO	RD:			ov	'ERA	LL	н	OME		A	WAY			NEU	TRA	۱L	_				
	ALL G	AMES				14-8			9-2			3-4			2	-2						
	CONF	ERENC	E			4-5			2-2			2-3			0	-0						
	NON-0	CONFE	RENC	E		10-3			7-0			1-1			2	-2						
					Total		3-Poir	nt	F-Thro	W		Rebou	inds									
##	Player	gp-gs	min	avg	fg-fga	fg%	3fg-fga	3fg%	ft-fta	ft%	off	def	tot	avg	pf	dq	a	to	blk	stl	pts	avg
03	ROBERTSON, Kassiu	s 22-22	761	34.6	104-247	.421	65-156	.417	78-94	.830	6	50	56	2.5	37	0	49	48	2	21	351	16.0
21	BARNETT, Jordan	22-22	726	33.0	102-218	.468	53-128	.414	51-56	.911	39	91	130	5.9	35	0	25	40	14	17	308	14.0
24	PURYEAR, Kevin	22-15	573	26.0	62-147	.422	10-36	.278	64-76	.842	37	67	104	4.7	49	2	14	32	5	9	198	9.0
23	TILMON, Jeremiah	22-22	407	18.5	82-134	.612	0-0	.000	19-40	.475	43	49	92	4.2	79	7	9	45	21	4	183	8.3
11	PORTER, Jontay	22-6	513	23.3	58-138	.420	21-67	.313	42-51	.824	31	111	142	6.5	60	4	43	42	40	20	179	8.1
15	GEIST, Jordan	22-9	501	22.8	52-112	.464	22-59	.373	37-52	.712	15	72	87	4.0	34	2	60	35	0	16	163	7.4
55	HARRIS, Blake	14-9	195	13.9	22-54	.407	0-7	.000	9-13	.692	6	28	34	2.4	20	0	44	24	0	14	53	3.8
14	NIKKO, Reed	22-0	186	8.5	22-38	.579	0-0	.000	16-32	.500	18	35	53	2.4	27	0	5	9	15	3	60	2.7
33	VANLEER, Cullen	22-4	295	13.4	22-56	.393	16-49	.327	0-7	.000	2	29	31	1.4	21	0	20	16	0	10	60	2.7
01	PHILLIPS, Terrence	20-0	212	10.6	15-33	.455	7-20	.350	13-16	.813	7	22	29	1.5	39	1	37	22	0	5	50	2.5
32	WOLF, Adam	4-0	11	2.8	3-4	.750	3-3	1.000	0-0	.000	0	0	0	0.0	0	0	0	0	0	1	9	2.3
13	PORTER, Michael	1-1	2	2.0	1-1	1.000	0-0	.000	0-0	.000	1	1	2	2.0	0	0	0	0	0	0	2	2.0
10	RAU, Brett	6-0	19	3.2	3-4	.750	1-2	.500	0-2	.000	0	1	1	0.2	2	0	1	2	0	0	7	1.2
	Team										37	34	71					9				
	Total	22	4401		548-1186	.462	198-527	.376	329-439	.749	242	590	832	37.8	403	16	307	324	97	120	1623	73.8
	Opponents	22	4399		519-1284	.404	148-464	.319	285-391	.729	226	459	685	31.1	422	-	236	254	82	143	1471	66.9

TEAM STATISTICS	MIZ	OPP	Date	Opponent		Score	Att.
SCORING	1623	1471	11-10-17	IOWA STATE	W	74-59	15061
Points per game	73.8	66.9	11-13-17	WAGNER	W	99-55	15061
Scoring margin	+6.9	-	11/16/17	at Utah	L	59-77	12064
FIELD GOALS-ATT	548-1186	519-1284	11-20-17	EMPORIA STATE	W	67-62	15061
Field goal pct	.462	.404	11/23/17	vs Long Beach State	W	95-58	2712
3 POINT FG-ATT	198-527	148-464	11/24/17	vs St. John's	W	90-82	2367
3-point FG pct	.376	.319	11/26/17	vs West Virginia	L	79-83	2591
3-pt FG made per game	9.0	6.7	11/30/17	at UCF	W	62-59	5122
FREE THROWS-ATT	329-439	285-391	12-5-17	MIAMI (OHIO)	W	70-51	15061
Free throw pct	.749	.729	12-9-17	GREEN BAY	W	100-77	15061
F-Throws made per game	15.0	13.0	12-16-17	NORTH FLORIDA	W	85-51	15061
REBOUNDS	832	685	12-19-17	STEPHEN F. AUSTIN	W	82-81	15061
Rebounds per game	37.8	31.1	12-23-17	vs Illinois	L	64-70	21289
Rebounding margin	+6.7	-	* 1/3/18	at South Carolina	W	79-68	9846
ASSISTS	307	236	* 1-6-18	FLORIDA	L	75-77	15061
Assists per game	14.0	10.7	* 1-10-18	GEORGIA	W	68-56	15061
TURNOVERS	324	254	* 01/13/18	at Arkansas	L	63-65	18297
Turnovers per game	14.7	11.5	* 1-17-18	TENNESSEE	W	59-55	15061
Turnover margin	-3.2	-	* 01/20/18	at Texas A&M	L	49-60	11704
Assist/turnover ratio	0.9	0.9	* 1-24-18	AUBURN	L	73-91	15061
STEALS	120	143	* 01-27-18	at Mississippi State	L	62-74	7169
Steals per game	5.5	6.5	* 1/31/18	at Alabama	W	69-60	11603
BLOCKS	97	82					
Blocks per game	4.4	3.7	* = Conferen	ce game			
ATTENDANCE	165671	104764		5			
Home games-Avg/Game	11-15061	7-10829					
Neutral site-Avg/Game	-	4-7240					

Score by Periods	1st	2nd	Totals
Mizzou	778	845	1623
Opponents	673	798	1471





ASSISTS

STEALS

Opponents

Assists per game

Turnover margin

Turnovers per game

Assist/turnover ratio

TURNOVERS

### 2017-18 MIZZOU BASKETBALL Mizzou Combined Team Statistics (as of Jan 31, 2018) **Conference games only**

	RECOR	RD:			٥v	/ERA	LL	н	OME		A	WAY			NEU	TRA	L	_				
	ALL GA					4-5			2-2			2-3			0-	-0						
	CONFE					4-5			2-2			2-3			0.							
	NON-C	ONFEI	RENC	E		0-0			0-0		0	0-0			0.	-0						
					Total		3-Poi	nt	F-Thro	w		Rebou	nds									
##	Player	gp-gs	min	avg	fg-fga	fg%	3fg-fga	3fg%	ft-fta	ft%	off	def	tot	avg	pf	dq	а	to	blk	stl	pts	avg
03	ROBERTSON, Kassius	9-9	338	37.6	47-109	.431	27-62	.435	34-37	.919	5	27	32	3.6	20	0	16	19	0	9	155	17.2
21	BARNETT, Jordan	9-9	316	35.1	39-84	.464	24-53	.453	14-16	.875	13	37	50	5.6	16	0	8	18	6	7	116	12.9
11	PORTER, Jontay	9-6	226	25.1	28-65	.431	10-29	.345	16-19	.842	11	43	54	6.0	30	2	17	17	12	6	82	9.1
15	GEIST, Jordan	9-8	266	29.6	25-60	.417	7-27	.259	16-24	.667	3	35	38	4.2	16	1	30	13	0	7	73	8.1
24	PURYEAR, Kevin	9-3	237	26.3	18-57	.316	1-12	.083	28-31	.903	14	26	40	4.4	19	0	6	11	2	1	65	7.2
23	TILMON, Jeremiah	9-9	150	16.7	26-47	.553	0-0	.000	6-14	.429	11	14	25	2.8	37	5	2	22	6	2	58	6.4
33	VANLEER, Cullen	9-1	112	12.4	8-17	.471	6-14	.429	0-1	.000	1	13	14	1.6	8	0	7	10	0	3	22	2.4
14	NIKKO, Reed	9-0	81	9.0	7-14	.500	0-0	.000	6-12	.500	7	11	18	2.0	10	0	2	4	5	2	20	2.2
01	PHILLIPS, Terrence	7-0	59	8.4	1-9	.111	0-6	.000	4-4	1.000	2	5	7	1.0	11	0	10	6	0	3	6	0.9
10	RAU, Brett	3-0	4	1.3	0-0	.000	0-0	.000	0-0	.000	0	0	0	0.0	1	0	0	0	0	0	0	0.0
55	HARRIS, Blake	1-0	11	11.0	0-3	.000	0-0	.000	0-0	.000	0	1	1	1.0	2	0	3	1	0	1	0	0.0
	Team										17	17	34					3				
	Total	9	1800		199-465	.428	75-203	.369	124-158	.785	84	229	313	34.8	170	8	101	124	31	41	597	66.3
	Opponents	9	1800		212-505	.420	58-182	.319	124-177	.701	87	201	288	32.0	156	-	104	89	46	57	606	67.3

TEAM STATISTICS	MIZ	OPP		Date	Opponent		Score	Att.
SCORING	597	606	*	1/3/18	at South Carolina	W	79-68	9846
Points per game	66.3	67.3	*	1-6-18	FLORIDA	L	75-77	15061
Scoring margin	-1.0	-	*	1-10-18	GEORGIA	W	68-56	15061
FIELD GOALS-ATT	199-465	212-505	*	01/13/18	at Arkansas	L	63-65	18297
Field goal pct	.428	.420	*	1-17-18	TENNESSEE	W	59-55	15061
3 POINT FG-ATT	75-203	58-182	*	01/20/18	at Texas A&M	L	49-60	11704
3-point FG pct	.369	.319	*	1-24-18	AUBURN	L	73-91	15061
3-pt FG made per game	8.3	6.4	*	01-27-18	at Mississippi State	L	62-74	7169
FREE THROWS-ATT	124-158	124-177	*	1/31/18	at Alabama	W	69-60	11603
Free throw pct	.785	.701						
F-Throws made per game	13.8	13.8	*	= Conference	ame			
REBOUNDS	313	288			5			
Rebounds per game	34.8	32.0						
Rebounding margin	+2.8	-						

Steals per game			4.6	6.3
BLOCKS			31	46
Blocks per game			3.4	5.1
ATTENDANČE			60244	58619
Home games-Avg/Ga	me	4	4-15061	5-11724
Neutral site-Avg/Gam	е		-	0-0
Ū.				
Score by Periods	1st	2nd	Totals	
Mizzou	271	326	597	

282 324

101

11.2

124

13.8

-3.9

0.8

41

606

104

11.6

89

9.9

1.2

57

-

Q	иск зн	IEET VS. KENTUCKY - FE	B. 3 MIZZOU (14-8, 4-5) vs. KENTUCKY (17-5, 6-3) Sat., Feb. 3; 1:07 p.m. CT; Mizzou Arena (15,061) RP: 35; KENPOM: 43 RP: 13; KENPOM: 27 SERIES: 0-10   LAST MEETING: L, 72-62 (at Columbia, Mo.; Feb. 21, 2017) 0
1		<b>TERRENCE PHILLIPS</b> G = JR = 5-11 = 185 Orange County, California <b>Major:</b> Communication	LAST GAME (AUB/1-24)       5 pts. in final minutes at UCF (Nov. 30) to help Mizzou secure road win.         2 PTS, 3 AST, 9 MIN       10.4 PPG, 4.4 APG and 3.7 RPG appearing in all 32 games with 23 starts last season.         MIN PPG RPG APG FG% 3PT% FT%       2 nd 4.7 sepectively, in 16-17.         SEA 10.6       2.5       1.5       1.9       .455       .813         CAR 23.3       7.6       3.3       3.3       .378       .344       .768
3		KASSIUS ROBERTSON G = GR = 6-3 = 180 Toronto, Ontario Grad. Studies: Education Counseling	LAST GAME (at ALA/1-31)       (CASH-US)         P22 PTS, 4-8 3PT, 4 AST       (CASH-US)         MIN PPG RPG APG       FG%       3PT%         FT       SEA 34.6       16.0       2.5       2.2       .421       .417       .830         CAR 29.9       13.0       2.7       1.9       .442       .406       .795       Beard and non-price reprint with a properties of the specific reprint o
10	T	<b>BRETT RAU</b> G = SR = 6-4 = 175 Burlington, Illinois <b>Major:</b> Sport Management	LAST GAME (at ALA/1-31) 0 PTS, 0 MIN       Sank 1-of-2 FG attempts in 3 minutes of action off the bench in win vs. North Florida (Dec. 16).         MIN       PPG       RPG       APG       FG%       3PT%       FT%         SEA       3.2       1.2       0.2       .750       .500       .000         CAR       2.4       0.6       0.3       0.1       .600       .500       .000
11		JONTAY PORTER F = FR = 6-11 = 240 Columbia, Missouri Major: Undecided	LAST GAME (at ALA/1-31)       (JOHN-tay)         13 PTS, 6-9 FG, 3 REB       (JOHN-tay)         MIN PTS REB BLK FG% 3PT% FT%       Season-high 19 points at South Carolina (Jan. 3) powered by 5-7 3PT shooting; also 4 blocks.         First Tiger since the 2010-11 campaign (R. Ratliffe) with 5 blocks in a game twice in a season.       Reclassified from 2018 class to join Mizzou; 14.3 PPG, 13.6 RPG for Nathan Hale (Wash.) HS.         SEA 23.3       8.1       6.5       1.8       .420       .313       .824         CAR       Older sisters Bri and Cierra play for Mizzou Women's Basketball, coached by their aunt, Robin Pingeton; seven total siblings: Bri, Cierra, Michael, Coban, Jevan, Jeaak and Jayda.       Paak and Jayda.
13	20	MICHAEL PORTER, JR. F = FR = 6-10 = 215 Columbia, Missouri Major: Undecided	LAST GAME (ISU/11-10)       Provide a state of the state
14		REED NIKKO F = SO = 6-10 = 250 Maple Grove, Minnesota Major: Fisheries & Wildlife	LAST GAME (at ALA/1-31) 4 PTS, 2 REB, 1 BLK       (NICK-oh)         MIN       PTS       REB       BLK       FG%       3PT%       FT%         SEA       8.5       2.7       2.4       0.7       .579       .000       .500         CAR       9.6       2.6       2.3       0.7       .538       .000       .500
15	C	<b>JORDAN GEIST</b> G = JR = 6-2 = 180 Fort Wayne, Indiana <b>Major:</b> Agri. Education & Leadership	LAST GAME (at ALA/1-31) 5PTS, 9 REB, 4 AST       (GUYst)         MIN PTS REB AST       FG% 3PT% FT%         SEA 22.8       7.4       4.0       2.7       .464       .373       .712         CAR 22.4       7.2       3.4       2.2       .401       .324       .740
21		JORDAN BARNETT F = SR = 6-7 = 215 St. Louis, Missouri Major: Hospitality Management	LAST GAME (at ALA/1-31) 8 PTS, 2-4 3 PT, 1 STL       Has made at least one three-pointer in 17 consecutive games.         MIN       PTS       REB       AST       FG%       3PT%       FT%         SEA       33.0       14.0       5.9       1.1       .468       .414       .911         CAR       22.3       9.2       4.3       0.7       .443       .359       .847
23		JEREMIAH TILMON F = FR = 6-10 = 252 East St. Louis, Illinois Major: Undecided	LAST GAME (at ALA/1-31)       12 PTS, 3 REB, 1 BLKS         12 PTS, 3 REB, 1 BLKS       Has 21 blocks through 22 games, the sixth-most by a Mizzou freshman all-time.         Seven points, seven rebounds, two blocks and two steals in 32 minutes vs. Illinois (Dec. 23).         First career double-double with 12 points, 11 rebounds in win vs. Green Bay (Dec. 9).         Considered a Top 50 recruit nationally by <i>ESPN</i> , <i>Rivals.com, Scout.com</i> and <i>247 Sports</i> .         15 3 PPG, 11.0 RPG and 4.0 BPG for East St. Louis High School as a senior.         CAR
24		KEVIN PURYEAR F = JR = 6-7 = 238 Blue Springs, Missouri Major: Sport Management	LAST GAME (at ALA/1-31) 2 PTS, 6 REB, 34 MIN       (PER-year)         MIN PTS REB AST FG% 3PT% FT%       Big second half to help Mizzou put away Georgia (Jan. 10), scoring nine points after the break. Seventh career 20-point game with 20 on 6-of-8 FG shooting vs. Miami (Ohio) on Dec. 5.         SEA 26.0       9.0       4.7       0.6       .422       .278       .842         CAR 26.9       10.9       5.2       0.7       .431       .309       .799
32		ADAM WOLF F = JR = 6-7 = 219 Beaver Dam, Wisconsin Major: Communication	LAST GAME (UNF/12-16)       Sidelined for the remainder of the season due to a leg injury.         3 PTS, 1-1 3PT, 3 MIN       Passed up several Division II scholarship offers to accept a walk-on opportunity at Mizzou.         MIN       PTS       REB       AST       FG%       3PT%         SEA       2.8       2.3       0.0       0.0       .750       1.000       .000         CAR       2.8       1.0       0.5       0.0       .471       .444       .000
33		CULLEN VANLEER G = JR = 6-4 = 208 Pacific, Missouri Major: Education	LAST GAME (at ALA/1-31) 3 PTS, 2 AST, 2 STL       Improved three-point range from freshman to sophomore year: 27.3% to 33.3%.         9 TS, 2 AST, 2 STL       5.6 PPG, 1.8 RPG and 1.3 APG while appearing in all 32 games with 17 starts in 2016-17.         Two-time SEC Academic Honor Roll selection.       Avid golfer who sank the first hole-in-one of his golf career on an off day of Mizzou's first week of official 2016-17 practices (Hole N.e 9 on nearby A.L. Gustin Golf Course).         SEA       13.4       2.7       1.4       0.9       .393       .327       .000         CAR       18.7       4.3       1.5       1.0       .353       .309       .641
НС	8	CUONZO MARTIN Born: Sept. 23, 1971 (St. Louis, Mo.) Hometown: East St. Louis, III. Alma Mater: Purdue, 2000	<ul> <li>(KHAN-zo)</li> <li>CAREER RECORD 200-129 (508)</li> <li>Has averaged 20.7 wins per season as head coach.</li> <li>Six 20-win season in nine previous campaigns.</li> <li>Purdue Career #s (1991-95): 13.1 PPG, 38 RPG, 45.1% 3PT.</li> <li>Cormell Man</li> <li>Cormell Man</li> <li>Cormell Man</li> </ul>