

## 2017-18 SCHEDULE

Nov	ember 2017		
10	SACRAMENTO STATE (N	11) SECN+	W, 101-70
12	GARDNER-WEBB (N1)	SECN+	W, 72-34
16	at Montana		W, 71-54
19	at Washington State	Pac-12.com	W, 73-68
22	MOREHEAD STATE (N1)	SECN+	W, 86-53
26	MARSHALL	SECN+	W, 69-39
30	at #9/9 Baylor^ Fox	CollegeSports	L, 63-90

#### December 2017

03	TENNESSEE TECH	SECN+	W, 82-54
05	EVANSVILLE	SECN+	W, 100-62
80	at Florida Gulf Coast	ESPN3	L, 70-64
10	at Miami (Fla.)	ACCN Extra	L, 54-65
17	#3/4 LOUISVILLE	SEC NETWORK	L, 87-63
21	#24/RV CAL	SEC NETWORK	L, 62-52
28	at Middle Tennessee		L, 62-57
31	#7/7 TENNESSEE*!	SEC NETWORK	L, 63-49

#### January 2018

04	at #19/19 Texas A&M*	SEC Network	L, 74-70
07	GEORGIA*	SECN+	L, 56-42
11	at Florida*	SECN+	W, 56-53
15	at Vanderbilt*	SEC Network	L, 70-55
21	#10/10 S. CAROLINA*!	ESPNU	L, 81-64
25	ALABAMA*	SECN+	W, 79-54
29	at Arkansas*	SEC Network	W, 76-65

#### bruary 2018

	uu. y =0=0		
01	AUBURN*	SECN+	W, 65-48
04	LSU*!	SEC NETWORK	L, 72-70
80	at #15/15 Missouri*	SEC Network	L, 83-78
11	at #2/2 Mississippi St	ate* ESPNU	L, 74-55
15	ARKANSAS*	SECN+	W, 78-57
18	at #8/8 South Carolina	a* SEC Network	L, 81-63
22	at Ole Miss*	SEC Network	W, 79-71
25	#2/2 MISSISSIDDI ST	TATE* ESDNII	12 D M

#### March 2018

28-4	SEC Tournament (N2)	TBA
16-19	NCAA First & Second Rounds (N3)	TBA
23-26	NCAA Regionals (N4)	TBA

#### April 2018

30-1 NCAA Final Four (N5) TBA

All Times Eastern (ET); \* denotes SEC game; ^ denotes Big 12/ SEC Challenge; ! denotes game played at Rupp Arena; N1 -Matthew Mitchell Classic (multi-team event) - Morehead, Ky. (Johnson Arena); Lexington, Ky. (Memorial Coliseum); N2 SEC Tournament - Nashville, Tenn. (Bridgestone Arena); N3 - NCAA First & Second Rounds - TBD; N4 - NCAA Regionals - Albany, N.Y. (Times Union Center), Kansas City, Mo. (Sprint Center), Lexington, Ky. (Rupp Arena), Spokane, Wash. (Veterans Memorial Arena); N5 – NCAA Final Four – Columbus, Ohio

## #BelieveInBlue

#### **TELEVISION - ESPNU**

Play-by-Play **Beth Mowins** Color Analyst Rebecca Lobo Color Analyst **Andy Landers** 

**RADIO - UK Sports Network** Play-by-Play Darren Headrick

**ONLINE - ESPN3.com** 

#### LIVE GAME STATS ON YOUR LAPTOP!

kentucky.statbroadcast.com (home games only) Passcode: ukwbb

#### **TICKETS**

Tickets are available on ukathletics.com/tickets





SOCIAL MEDIA @KentuckyWBB





#### Kentucky Wildcats vs. No. 2 Mississippi State Bulldogs

Sunday, Feb. 25, 2018 · Noon ET · SEC Network Lexington, Ky. - Memorial Coliseum (8,000)

UK Media Relations · (859) 257-3838 · www.ukathletics.com

Kentucky WBB Contacts: Evan Crane (wesley.crane@uky.edu) and Karlie Kinneer (karlie.kinneer@uky.edu)

#### **KENTUCKY**

Record: 14-15 (6-9 SEC) **H**: 10-6 | **A**: 5-9 | **N**: 0-0 Ranking: not ranked NCAA RPI: 92

Last Game: W, 79-71 at Ole Miss on Feb. 22

Coach: Matthew Mitchell (Mississippi St, 1995) **Overall:** 285-144 (.664) (13th season) at UK: 255-115 (.689) (11th season)

#### MISSISSIPPI ST.

Record: 29-0 (14 SEC) H: 16-0 | A: 8-0 | N: 5-0 Ranking: No. 2/2 NCAA RPI: 3

Last Game: W, 82-61 vs. Auburn on Feb. 22



Coach: Vic Schaefer (Texas A&M, 1984) Overall: 153-51 (.750) (Sixth season) at MSU: 153-51 (.750) (Sixth season)

#### **QUICK NOTES**

- Kentucky is in its 44th season of varsity women's basketball with a 797-530 (.600) all-time record.
- The Wildcats have had great success in Memorial Coliseum, sitting at 439-155 (.739) overall in the historic building, including a 149-26 (.851) mark under head coach Matthew Mitchell.
- UK has won three straight games inside Memorial Coliseum all by 15+ points after defeating Arkansas 78-57 last Thursday. UK previous defeated Alabama 79-54 and Auburn 65-48.
- Maci Morris is the only player in the SEC to score 20 or more points in five straight league games this season. She is only the second UK player to ever accomplish this feat.
- Kentucky is the only team in the nation to play four games vs. the AP Top 25's top four teams (Louisville, Mississippi State (twice), Baylor).
- Against Alabama, UK shot 64.7% from the field which was the second-best field-goal% in a game in program history. The Wildcats had 28 points off 16 Alabama miscues, earned a 36-20 advantage in points in the paint and had a 25-5 edge in scoring in the fourth quarter.
- UK's win vs Auburn was its first this season when shooting a lower percentage than its opponent.
- The Wildcats swept the season series with Arkansas following a 76-65 win in Fayetteville and 78-57 win on Thursday in Lexington. In the season series against Arkansas, UK averaged 77.0 points per game, shot 47.1 percent from the field and 40 percent from 3.
- UK is averaging 71.4 points per game and hitting 47.1 percent from the field in its last nine games.
- Kentucky shot 47.4 percent from the field against the Rebels scoring 79 points, which is the most points the Wildcats have scored in an SEC game this season. UK had 19 assists with a 22-7 edge on points off turnovers and 27-19 advantage in points in the paint.











#### **KeKe McKinney**

Shined vs. South Carolina and Alabama at home with career-high 12 points in each game.

- Recorded a career high 12 boards at Arkansas, adding six points, two assists and two steals.
- Averaging 6.3 points per game and 4.7 rebounds per game in SEC play.

#### **MACI MORRIS** Pineville, Ky. 6-0

- Has 1.149 career points and currently ranks 25th all-time in school history in points scored.
- Second player in UK history with 20+ points in five straight SEC games. (Valerie Still) Career high 35 points at South Carolina. Third player in UK history with 35+ in SEC game.

#### **MAKENZIE CANN** 6-1 Sr. Lawrenceburg, Ky. G

- Shined in season opener with 17 points and six rebounds, hitting four 3s.
- Had back-to-back double-doubles with 15 points and 10 rebounds vs. Wash. State and MSU.
- Has hit a 3 in every game but five this year, including three or more in four games

#### TAYLOR MURRAY G 5-6 Odenton, Md.

- Scored 23 points against Missouri with six rebounds, four assists and three steals.
- Only player in program history with 20pts/10ast in SEC game, accomplishing the feat vs Bama.

#### Had a stretch during league play where she scored 10 or more points in eight straight games. Sr. Reynoldsburg, Ohio

- Recorded a double-double at Miami (Fla.) with 11 points and a career-high 12 boards.
- First career double-double vs. Marshall with career-high 19 points and 10 rebounds.
- Has five or more rebounds in 19 games this season, including 7 or more in 14 games.

#### **TELEVISION CHART**



6-0 - Jr. Bowling Green, Ky. (Warren Central HS)



PAIGE POFFENBERGER GUARD

5-8 - Soph. Morgantown, W.Va. (Morgantown HS)



KEKE MCKINNEY FORWARD

Knoxville, Tenn. (Fulton HS)



**MACI MORRIS** GUARD

Pineville, Ky. (Bell County HS)



GUARD

Brooklyn, N.Y. (Chipley HS/Gulf Coast St. JC)



Columbus, Ga. (Columbus HS)



JESSICA HARDIN GUARD

5-8 - R-Sr. Monticello, Ky. (Wayne County HS/ Bellarmine)



CENTER

Nashville, Tenn. (Hillsboro HS)



OGECHI ANYAGALIGBO FORWARD

Miami, Fla. (Miami County Day HS/ Stony Brook)



MAKENZIE CANN GUARD

Lawrenceburg, Ky. (Anderson County HS/ Cincinnati)



KAMERON ROACH GUARD

Hopkins, S.C. (Lower Richland HS)



**TAYLOR MURRAY** GUARD

Odenton, Md. (Annapolis Area Christian HS)

#### **COACHING STAFF**



GUARD

5-6 - Soph. Memphis, Tenn. (Houston HS)



FORWARD

Reynoldsburg, Ohio (Reynoldsburg HS)



HEAD COACH

llth Louisville, Miss. (Mississippi State, '95)



ASSOCIATE HEAD COACH

(6th overall at UK) LaGrange, Ky. (Tennessee, '99, '01)



**NIYA BUTTS** ASSISTANT COACH

2nd (7th overall at UK) Americus, Ga. (Tennessee, '00/TTU, '02)



LIN DUNN ASSISTANT COACH

Dresden, Tenn. (UT Martin, '69)

#### PRONUNCIATION GUIDE

#### 2017-18 KENTUCKY WBB ROSTER

	NUMERICAL							
No.	Name	Pos.	CI.	Ht.	Hometown/High School/Previous College			
0	LaShae Halsel	F	Jr.	6-0	Bowling Green, Ky./Warren Central HS			
2	Paige Poffenberger	G	So.	5-8	Morgantown, W.Va./Morgantown HS			
3	KeKe McKinney	F	Fr.	6-1	Knoxville, Tenn./Fulton HS			
4	Maci Morris	G	Jr.	6-0	Pineville, Ky./Bell County HS			
12	Amanda Paschal	G	Jr.	5-7	Brooklyn, N.Y./Chipley HS/Gulf Coast State			
14	Tatyana Wyatt	F	Fr.	6-2	Columbus, Ga./Columbus HS			
15	Jessica Hardin	G	R-Sr.	5-8	Monticello, Ky./Wayne County HS/Bellarmine			
20	Dorie Harrison	С	Fr.	6-3	Nashville, Tenn./Hillsboro HS			
21	Ogechi Anyagaligbo	F	Jr.	6-1	Miami, Fla./Miami Country Day/Stony Brook			
22	Makenzie Cann	G	Sr.	6-1	Lawrenceburg, Ky./Anderson County HS/Cincinnati			
23	Kameron Roach	G	Fr.	5-6	Hopkins, S.C./Lower Richland HS			
24	Taylor Murray	G	Jr.	5-6	Odenton, Md./Annapolis Area Christian			
32	Jaida Roper	G	So.	5-6	Memphis, Tenn./Houston HS			
45	Alyssa Rice	С	Sr.	6-3	Reynoldsburg, Ohio/Reynoldsburg HS			

	ALPHABETICAL						
No.	Name	Pos.	CI.	Ht.	Hometown/High School/Previous College		
21	Ogechi Anyagaligbo	F	Jr.	6-1	Miami, Fla./Miami Country Day/Stony Brook		
22	Makenzie Cann	G	Sr.	6-1	Lawrenceburg, Ky./Anderson County HS/Cincinnati		
0	LaShae Halsel	F	Jr.	6-0	Bowling Green, Ky./Warren Central HS		
15	Jessica Hardin	G	R-Sr.	5-8	Monticello, Ky./Wayne County HS/Bellarmine		
20	Dorie Harrison	С	Fr.	6-3	Nashville, Tenn./Hillsboro HS		
3	KeKe McKinney	F	Fr.	6-1	Knoxville, Tenn./Fulton HS		
4	Maci Morris	G	Jr.	6-0	Pineville, Ky./Bell County HS		
24	Taylor Murray	G	Jr.	5-6	Odenton, Md./Annapolis Area Christian		
12	Amanda Paschal	G	Jr.	5-7	Brooklyn, N.Y./Chipley HS/Gulf Coast State		
2	Paige Poffenberger	G	So.	5-8	Morgantown, W.Va./Morgantown HS		
45	Alyssa Rice	С	Sr.	6-3	Reynoldsburg, Ohio/Reynoldsburg HS		
23	Kameron Roach	G	Fr.	5-6	Hopkins, S.C./Lower Richland HS		
32	Jaida Roper	G	So.	5-6	Memphis, Tenn./Houston HS		
14	Tatyana Wyatt	F	Fr.	6-2	Columbus, Ga./Columbus HS		

#### **Coaching Staff**

Head Coach: Matthew Mitchell (Mississippi State, 1995) – 12th season, 10th at Kentucky Associate Head Coach: Kyra Elzy (Tennessee, 1999, 2001) - 2nd season, sixth at Kentucky

Assistant Coach: Niya Butts (Tennessee, 2000; Tenn. Tech, 2002) - 2nd season, seventh at Kentucky

Assistant Coach: Lin Dunn (UT Martin, 1969) - 2nd season

#### **Support Staff**

Assistant Athletics Director/Women's Basketball: Amy Tilley (Kentucky, 2007)

Director of Player Development: Amber Smith (Kentucky, 2011)

Exec. Associate AD/Women's Basketball Admin.: Rachel Baker (Berea, 1999; Ohio State, 2001)

Staff Support Associates: Beth Price (Kentucky, 2006), Carrie Marshall (Kentucky, 2003)

Coaching Video Coordinator: Daniel Boice (Arizona, 2014, 2016)

Creative Director: Kim Troxall (SCAD, 1994)

Senior Athletic Trainer: Courtney Jones (Purdue, 2001) Nutrition Coach: Monica Fowler (Kentucky, 2010) Team Physician: Dr. Robert Hosey (Virginia Tech, 1989)

Strength & Conditioning Coach: John Spurlock (Hanover College, 2005)

Academic Counselor: Tiffany Hayden (Kentucky, 2001) Media Relations Director: Evan Crane (Kentucky, 2010) Media Relations Assistant: Karlie Kinneer (Iowa State, 2015) Equipment Manager: Kortez Wilson (Kentucky, 2014, 2016)

#### **NATIONAL POLLS**

	The Associated				
1	Connecticut (32)	26-0	800		
2	Mississippi State	28-0	765		
3	Baylor	25-1	735		
4	Louisville	27-2	688		
5	Notre Dame	25-2	686		
6	Texas	22-4	632		
7	South Carolina	22-5	597		
8	Oregon	24-4	587		
9	Florida State	22-4	521		
10	UCLA	21-5	501		
11	Missouri	22-5	488		
12	Oregon State	21-6	443		
13	Maryland	22-5	367		
14	Ohio State	22-6	359		
15	Tennessee	21-6	358		
16	Stanford	19-9	319		
17	Texas A&M	20-8	247		
18	South Florida	22-5	229		
19	Georgia	21-5	214		
20	Duke	20-7	184		
21	NC State	21-6	132		
22	Green Bay	23-3	106		
23	Belmont	26-3	98		
24	LSU	18-7	87		
25	Oklahoma State	18-8	73		
Oth	Other UK opps receiving votes: Miami (Fla.)				
14. Cal 3					

14, Cal 3

	USA Today/Coaches Top 25					
1	Connecticut (32)	26-0	800			
2	Mississippi State	28-0	766			
3	Baylor	26-1	730			
4	Notre Dame	25-2	691			
5	Louisville	27-2	687			
6	South Carolina	22-5	615			
7	Oregon	25-4	604			
8	Texas	22-5	602			
9	Missouri	22-5	520			
10	UCLA	21-6	506			
11	Oregon State	21-6	471			
12	Florida State	22-5	434			
13	Maryland	22-5	386			
14	Tennessee	21-6	357			
15	Ohio State	22-6	346			
16	Duke	21-7	294			
17	South Florida	22-5	269			
18	Texas A&M	20-8	258			
19	Georgia	22-5	216			
20	Stanford	19-9	196			
21	Green Bay	24-3	194			
22	NC State	21-6	127			
23		18-8	62			
24	Syracuse	20-7	46			
25	Mercer	25-2	33			

Other UK opps receiving votes: FGCU 25, Miami (Fla.) 22, LSU 21, Alabama 1

	WEEK-BY	/-WEEK
DATE	AP	COACHES
Preseason	RV	RV
Nov. 13/14	25	(no poll)
Nov. 20/21	22	RV
Nov. 27/28	20	22
Dec. 4/5	20	23
Dec. 11/12	RV	RV
Dec. 18/19	RV	RV
Dec. 25	NR	NR
Jan. 1/2	NR	NR
Jan. 8/9	NR	NR
Jan. 15/16	NR	NR
Jan. 22/23	NR	NR
Jan. 29/30	NR	NR
Feb. 5/6	NR	NR
Feb. 12/13	NR	NR
Feb. 19/20	NR	NR

## BY THE BIG BLUE NUMBERS

13,2252016-17 season-high attendance vs. Arizona State, 8th highest in school history	
5,213 Average attendance for 2016-17, 14th nationally	
797Number of wins in UK WBB history	
285	
255 Wins at UK for Matthew Mitchell	
47Number of ranked teams UK had defeated under Matthew Mitchell	
12Consecutive years UK has participated in postseason play	
8 Consecutive NCAA Tournament appearances	
2 Number of UK players selected in 2017 WNBA Draft	

#### QUICK NOTES CONTINUED...

- The Wildcats have had four of more players score in double figures in 10 games this season and are 7-3 in those game. UK has had four or more players score 10+ in four of its last nine games.
- Kentucky has had 14+ assists in six of its last nine games and are 13-2 this season with 14+ dimes.
- UK is 11-3 this season when it scored 70 or more points and hits 40 percent or better from the field.
- The Wildcats are 6-1 this season when they score 20+ points of turnovers. UK had 28 points off turnovers vs. Alabama and 25 at Arkansas. The Cats turned Auburn over 25 times and scored a season-high 32 points off those miscues. UK had 22 points off turnovers at Ole Miss.
- The win at Florida snapped a eight-game losing streak for the Cats. The streak came against stiff competition falling on the road at Florida Gulf Coast, Miami (Fla.), Middle Tennessee (who have all been receiving votes this season) and No. 19 Texas A&M, and home setbacks vs. Georgia (currently No. 19 in AP Top 25), No. 3 Louisville, No. 7 Tennessee and No. 24 Cal.
- Fourteen of Kentucky's 15 losses this season have come to teams that have been ranked or receiving votes in the national rankings. Nine of the 13 losses have come to teams that were ranked inside the top-25 at the time UK played in (Baylor, UofL, Cal, Tenn., TAMU, South Carolina (2x), Mizzou, Miss. St.).
- Kentucky was the only team in the SEC to play six non-conference true road games this season.
- UK is 0-9 vs. ranked foes this season, falling to Baylor, UofL, Cal, Tennessee, Texas A&M, South Carolina
  (2x), Missouri and Mississippi State. UK is scheduled to play one more game against teams either ranked
  or receiving votes in the top 25s vs. No. 2 Mississippi State on Sunday.
- The Wildcats have played 15 games this season against teams that currently rank top 100 in the NCAA RPI with two wins vs. No. 98 Washington State and No. 87 Alabama.
- UK is in rebuilding mode this season after losing 33.6 of the it's 70.9 points scored from last season with the loss of All-America honorees Makayla Epps and Evelyn Akhator. UK lost 47.4% of its scoring, 42.0% of its rebounding, 49.7% of its made field goals, and 35.3% of its assists.
- The Wildcats are relying on five newcomers including four true freshmen to replace that production. The five newcomers are a part of a top-20 recruiting class last year by Mitchell and Co., but UK got thin in the post prior to the start of the season with the loss of Anyagaligbo.
- Kentucky entered the season with 11 of its 14 players having played only one season or less for the
  Wildcats. Rice, Murray, Morris are the only three that entered the season having played more than one
  season with the program. Cann, Hardin, Halsel, Poffenberger and Roper are in their second seasons,
  while the five newcomers and Anyagaligbo are in their first season.
- Maci Morris became the third player in program history to score 35 points or more in an SEC game with her career-high 35 points against South Carolina.
- Morris is making her way up the all-time 3-point field goals made list at Kentucky. The native of Pineville, Ky., has hit 168 career 3s which ranks her sixth all-time in UK history. Morris needs 7 more to tie Stacey Reed (1991-95) for fifth all-time. Earlier this season, Morris hit nine straight 3 attempts, going 3-for-3 in the second half vs. Baylor, 2-for-2 vs. TTU and 4-for-her-first-4 vs. UE. She had five 3s at South Carolina.
- Morris became the 33rd member of UK's 1,000-Point Club scoring the first six points of UK's win vs.
   Auburn. The native of Bell County, Ky., is the 17th Kentuckian on the list. She now has 1,149 points.
- Kentucky ranks top five in the league in fewest turnovers, three-point field goal percentage, free-throw
  percentage and fewest turnovers per game. UK ranks 41st nationally and fourth in the league in fewest
  turnovers per game at 13.3, while UK ranks 40th nationally and fourth in the SEC in 3-point field-goal
  percentage. A complete list of UK's national and SEC rankings are on page 11.
- Kentucky is hitting 6.1 3s per game this season. If that shooting continues, the Wildcats are on pace for one of the best 3-point shooting seasons in program history. The 2012-13 team hit a program-record 240 3s. UK's current total of 176 made 3s ranks sixth most in a season in program history.
- Kentucky started the season with a 6-0 record for the first time since the 2015-16 season when UK began the year 11-0. This was the fifth time UK started a season 6-0 under Mitchell and the ninth such start in program history.
- Matthew Mitchell became the all-time winningest head coach in Kentucky women's basketball history in March of 2013 with his 139th win at UK. The win at Florida was Mitchell's 250th at Kentucky. Including the storied history of the UK MBB program, he is the fifth Kentucky Basketball head coach to win 250 games with the Wildcats joining Adolph Rupp, Joe B Hall, Tubby Smith and John Calipari.
- UK has scored 80 or more points four time this season, including 100+ twice. The Wildcats have scored 100+ points 18 times under Matthew Mitchell with a 18-0 record in those games. This was the first time since 2013-14 that UK has scored 100+ points in at least two of its first nine games.
- All 13 eligible Wildcats this season have not only played but scored this season. That is the most players
  to score in a game for a UK team since 2012-13.

#### SEC STANDINGS (2/23)

Team	SEC	Pct.	All	Pct.
#Mississippi State	15-0	1.000	29-0	1.000
South Carolina	12-3	.800	23-5	.821
Georgia	11-4	.733	23-5	.821
Missouri	11-4	.733	23-5	.821
Tennessee	10-5	.666	22-6	.785
Texas A&M	10-5	.666	21-8	.724
LSU	10-5	.666	18-8	.692
Alabama	7-8	.466	17-11	.607
KENTUCKY	6-9	.400	14-15	.482
Auburn	4-11	.266	13-14	.764
Arkansas	3-12	.200	12-16	.428
Florida	3-12	.200	11-17	.392
Vanderbilt	2-13	.133	6-23	.206
Ole Miss	1-14	.066	11-17	.392

- # Regular season champions
- ^ Tournament champions

#### **QUICK FACTS**

Location: Lexington, Ky. Founded: 1865 Enrollment: 30,000 Nickname: Wildcats

Colors: Blue (PMS 286) and White

Conference: Southeastern (Eastern Division)

Faculty Representative: Dr. Joseph L Fink III

Arena: Memorial Coliseum (8,000) President: Dr. Eli Capilouto Athletics Director: Mitch Barnhart

#### COACHING STAFF

Head Coach: Matthew Mitchell

Assistant Coaches: Kyra Elzy, Niya Butts, Lin Dunn

#### MEDIA RELATIONS

Asst. Media Relations Dir./WBB Contact Evan Crane

270-559-8120 · cell wesley.crane@uky.edu Twitter: @EvanCraneKy

Media Relations Assistant (No. 2 WBB Contact)

Karlie Kinneer 515-460-1285 · cell karlie.kinneer@uky.edu Twitter: @KarlieKinneer

#### WHO'S UP NEXT?



vs. No. 2 Mississippi State Sunday, Feb. 25 Noon ET Memorial Coliseum (8,000) ESPNU

#### **UK WBB ON SOCIAL MEDIA**

Kentucky women's basketball is one of the most popular programs on Twitter. UK's account ranks fourth nationally, while head coach Matthew Mitchell has the se-most followers among Division I women's basketball coaches.

@KentuckyWBB - 4th nationally with 38K+ followers @UKCoachMitchell - 2nd nationally with 33K+ followers

#### KENTUCKY'S RECORD WHEN..

KENTUCKY'S RE	CORD	WHE	ĒΝ
		ALL	SEC
Leading or tied at halftime Trailing at halftime		13-2 1-13	6-0 0-9
Shoot 50 percent or higher		4-2	1-2
Shoot 60 percent or higher Shoot less than 50 percent		1-0 10-13	1-0 5-7
Shoot higher percentage that		13-2	5-1
Shoot lower percentage that Opp. shoot worse than 50 p		1-13 14-12	1-8 6-7
Opp. shoot 50 percent or hi		0-4	0-3
Opp. shoot 60 percent or hi	gher	0-1 1-7	0-1 1-4
Score 60 or more points		13-7	5-4
Score 70 or more points Score 80 or more points		11-3 4-0	4-3 0-0
Score 90 or more points		2-0	0-0
Score 100 or more points Opp. score 30 or less points		2-0 0-0	0-0 0-0
Opp. score 40 or less points		2-0	0-0
Opp. score 50 or less points Opp. score 60 or less points		3-0 9-1	1-0 4-1
Opp. score 70 or less points		13-8	5-3
Opp. score 80 or less points Opp. score 60 or more point	ts	14-11 5-15	6-6 2-8
Opp. score 70 or more poin	ts	2-10	1-7
Opp. score 80 or more point Opp. score 90 or more point		0-5 0-0	0-3 0-0
Outrebound or same as opp	onent	12-4	4-1
Outrebounded by opponent Commit fewer turnovers that		2-11 11-6	2-8 5-5
Commit same turnovers as	орр.	0-3	0-1
Commit more turnovers that Commit single digit turnove		3-6 2-2	1-3 0-2
Force 20 or more turnovers		2-1	1-1
Force 25 or more turnovers Make 6 or more 3-pointers		1-0 11-8	1-0 4-5
Make 5 or fewer 3-pointers		3-6	2-4
Opp. make 6 or more 3-poir Opp. make 5 or fewer 3-poi		5-11 9-4	4-6 2-3
Game decided by 10 pts or	ess:	3-6	2-3
Game decided by 1-5 pts: Game decided by 6-10 pts:		1-4 1-1	1-3 1-0
Game decided by 11-15 pts: Game decided by 16+ pts:		1-4	1-3
Overtime games:		10-5 0-0	3-3 0-0
Televised games:		13-15	6-9
ACCN Extra SEC Network+		0-1 10-1	0-0 4-1
Fox College Sports Cer	ıtral	0-1 0-2	0-0
ESPNU ESPN2		0-2	0-2 0-0
ESPN3 SEC Network		0-1 2-8	0-0 2-6
Pac-12 Network		1-0	0-0
Games vs. AP ranked oppon Games vs. AP Top 10	ents:	0-9 0-6	0-6 0-4
Games following a loss:		5-10	4-6
Games following a win:  More points in the paint tha	n onn ·	8-5 10-4	2-3 4-2
Fewer points in the paint th	an opp.:	2-11	1-7
Same points in the paint that More points off turnovers:	ın opp.:	2-0 12-2	1-0 4-2
Fewer points off turnovers:		1-13	1-8
Same points off turnovers: More bench points than opposite the same points and same points than opposite the same points are same points.	n ·	0-1 12-8	0-0 6-5
Fewer bench points than op		2-6	0-4
Same bench points as opp.: More 2nd-chance points that	an opp.:	0-1 8-6	0-0 2-2
Fewer 2nd-chance points th	an opp.:	3-9	1-7
Same 2nd-chance points as One UK player scores 10+:	opp.:	3-0 0-5	3-0 0-5
Two UK players score 10+:		2-4	1-0
Three UK players score 10+ Four UK players score 10+:		6-2 2-4	3-2 0-2
Five UK players score 10+:		4-0	2-0
Six UK players score 10+: Seven UK players score 10+:		0-0 0-0	0-0 0-0
Eight UK players score 10+:		0-0	0-0
On Monday: On Tuesday:		1-1 1-0	1-1 0-0
On Wednesday:		1-0	0-0
On Thursday: On Friday:		6-6 1-1	5-3 0-0
On Saturday:		0-0	0-0
On Sunday: In November:		4-7 6-1	0-5 0-0
In December:		2-5	0-1
In January: In February:		2-4 3-4	2-4 3-4
In March:		0-0 0-0	0-0 0-0
In April:		0-0	0-0

- The Wildcats showed their potential for an explosive offense in the season opener vs. Sacramento State by scoring a program-record 31 first-quarter points before breaking that record with 35 first-quarter points against Evansville. The 35 points scored is the most in any quarter for UK since the new four-quarter program was created in 2015-16.
- Junior forward Ogechi Anyagaligbo will miss the 2017-18 season due to sustaining a torn ACL in Kentucky's
  exhibition game vs. Southern Indiana. The loss leaves Kentucky with just one scholarship post player this
  season that is not a true freshmen.
- For the eighth straight year, UK began its season ranked or receiving votes inside in the USA Today/ Coaches' and AP Preseason Top 25, receiving votes in both listings. The Wildcats' highest ranking this season was No. 20 in the AP Top 25 and No. 23 in the USA Today/Coaches Top 25.
- In 44 years of varsity women's basketball, Kentucky has 88 wins over ranked opponents, including 47 of those wins coming under Mitchell.
- UK played three regular-season games inside Rupp Arena this year for the first time since the 2007-08 season when UK played five games inside the historic building. UK went 0-3 inside Rupp Arena this season.

#### IMPORTANT MOMENTS AT MEMORIAL ON SUNDAY

- Sunday's game against Mississippi State will be UK's annual Senior Day game as the program honors seniors Jessica Hardin and Alyssa Rice for their hard work and dedication to the program.
- Kentucky is 32-10 all-time in regular-season home finales (1974-75 season not included). The Cats have won 12 of their last 14 games on "Senior Day," including eight straight.
- Makenzie Cann, listed as a senior on the roster, still has a year of eligibility remaining. She is a senior academically.

#### SERIES HISTORY VS. MISSISSIPPI STATE

- Kentucky leads the all-time series in games played against Mississippi State 27-18, including a 12-8
  advantage in games played in Lexington. The Bulldogs defeated the Wildcats already this season, breaking a
  11-game winning streak in the series for the Wildcats.
- Three of the last six meetings in the series have gone to overtime, including the last meeting in Lexington where the Wildcats defeated the third-ranked Bulldogs 78-75 inside Memorial Coliseum on Feb. 23, 2017. The Bulldogs last win in the series was Jan. 18, 2009 in Lexington when they earned a 52-45 victory.
- Matthew Mitchell is 12-2 against Miss. State during his tenure at Kentucky and 12-3 overall as a head coach against his alma mater.

#### SCOUTING MISSISSIPPI STATE

- Mississippi State defeated top-20 ranked Texas A&M last Sunday in Starkville, 76-55, to set a new school
  record conference victories in a season, while claiming outright the program's first-ever regular-season SEC
  championship in any women's sport. The Bulldogs enter the weekend with a 29-0 record, including a 15-0
  mark in SEC play.
- The Bulldogs are coming off an 82-61 victory over Auburn on Thursday after outscoring the Tigers 28-15 in the first quarter to take control of the game. Three Bulldogs had 16 points in the game with Teaira McCowan scoring 16 with 18 rebounds while Roshunda Johnson hit four 3s en route to 16 points. Victoria Vivians added seven rebounds to her 16-point performance. Morgan William scored 13 points in just 19 minutes of action. MSU shot 47.3 percent from the field in the game while the Tigers shot 45 percent.
- Vivians is averaging a team-best 19.7 points per game, adding 5.9 rebounds per game. McCowan is
  averaging a double-double at 18.7 ppg/13.3 rpg, while Johnson has hit 59 3-pointers and is averaging 11.8
  points per game. Clair Schaefer leads the team with 77 made 3s averaging 9.7 points per game.

#### LAST TIME VS. MISSISSIPPI STATE

- Mississippi State jumped out to 22-8 lead in the first quarter and never looked back defeating the Wildcats
  for the first time in 12 tries, 74-55, on Sunday, Feb. 11 in Starkville, Miss., earlier this season. The Wildcats
  outscored the Bulldogs 21-16 in the third quarter and had the Bulldog advantage trimmed to nine with
  three minutes to go in the third quarter. MSU pulled away by outscoring UK 18-12 in the fourth quarter.
- UK shot just 36.5 percent from the field while the Bulldogs shot 41 percent, including hitting nine
   3-pointers. MSU forced UK into 19 turnovers and scored 23 points off those miscues, while also holding a
   30-16 advantage in points in the paint.
- McCowan scored 21 points with 16 rebounds, while Vivians had 23 points with seven rebounds and went 6-of-6 from the free-throw line. The Cats were led by Morris, who had 21 points and four rebounds. Dorie Harrison added eight points and nine rebounds.

#### **2017-18 GAME NOTES**

#### MORRIS HAS CAREER NIGHT VS. SOUTH CAROLINA

Although the Wildcats didn't get the win at No. 8 South Carolina, it was a career night for junior guard Maci Morris who led all scorers with 35 points on 13-of-23 shooting, including 5-of-9 from long range. Here are some notes about the incredible performance:

- The 30-point scoring effort was the first for a UK player since Makayla Epps had 31 against the Gamecocks on March 4, 2017 in the SEC Tournament.
- Morris the first player to score 35 or more points in a game since Makayla Epps accomplished the feat with 42 points against Mississippi State on Feb. 12, 2015.
- Morris is only the third player in school history to score 35 points or more in an SEC game, joining Makayla Epps and Valerie Still on that list.
- Morris has hit five or more 3s in a game four times this season.

#### MORRIS JOINING ELITE COMPANY AFTER OLE MISS WIN

Maci Morris led Kentucky with 20 points in the Wildcats' 79-71 win over Ole Miss on Thursday and that 20-point performance put her in elite company this season. Morris has now scored 20 or more points in five straight league games becoming only the second player in program history to accomplish that feat, joining former UK All-American Valerie Still. Morris is the only player in the SEC to score 20 or more points in five straight league games this season.

#### OFFENSIVE TRENDS TELL THE STORY

There are some key offensive stats that have helped tell why the Wildcats have been able to have more success the past few weeks. UK has won five of its last nine games shooting 47.1 percent from the field in those games, including 39.3 percent from 3 and averaging 71.4 points per game. In its previous seven games before that, UK was shooting just 35.6 percent from the field, 27.4 percent from 3 and averaging just 56.1 points per game.

UK has had at least four players in double figures in five of the last nine games, including five in both games vs. Arkansas. UK is 4-0 this season when five players are in double figures.

Other offensive trends that help tell UK's story are:

- Kentucky has had 14+ assists in six of its last nine games and is 13-2 this season with 14+ dimes.
- UK is 11-3 this season when it scored 70 or more points and hits 40 percent or better from the field.
- The Wildcats are 6-1 this season when they score 20+ points of turnovers. UK had 28 points off turnovers vs. Alabama, 25 at Arkansas and a season-best 32 vs. Auburn forcing the Tigers into 25 turnovers. The Cats had 22 points off Ole Miss turnovers.
- Six of UK's best nine shooting games this season have come in the past nine games. In fact, UK shot 45% or better from the field just four times in its first 20 games while they have accomplished the feat six times in the last nine games.

#### SECOND HALF CATS

The Wildcats have not come out of the gates the way Coach Mitchell would want them, but UK is getting it done in the second half this season. In its last 10 second halves, the Wildcats are shooting 48.2 percent from the field, 40.0 percent from 3 and averaging 39.2 points. Against Missouri, UK outscored the Tigers 46-42 in the second half with 32 4Q points and hit 54.8 percent from the field. The Cats outscored Alabama 45-25 (25-5 in the 4Q) in the second half hitting 72 percent from the field and followed that script vs. Auburn by outscoring the Tigers 36-23 in the second half and hit 54.5 percent. UK outscored LSU 44-34 in the second half. The Wildcats outscored No. 2 Mississippi State 21-16 in the third quarter and fell just short of outscoring the Bulldogs the entire second half, 33-34. UK continued its strong second half streak against Arkansas, outscoring the Razorbacks 39-25 in the final 20 minutes, including 21-10 in the fourth quarter.

#### TOUGHNESS, MATURITY HELP UK SWEEP SEASON SERIES VS. ARKANSAS

Early in the second half of the second meeting against Arkansas, the Wildcats held a 45-34 lead and looked to be in complete control. Then adversity hit as the Razorbacks went on a 11-0 run to tie the game at 45. Instead of backing down, however, the Wildcats showed toughness and maturity according to Mitchell by ending the third quarter on a 12-2 run to retake the lead and then sealed the win with a 14-1 run in the fourth quarter. It was two Maci Morris free throws that stopped the Arkansas run and then a huge 3-pointer by Tatyana Wyatt and layup by Taylor Murray to push the lead to 7. After an Arkansas free throw, Wyatt hit another 3 to give UK a nine-point lead and after another Arkansas free throw, Wyatt hit connected on two foul shots to give the Cats a 57-47 edge at the end of the third quarter.

Five Wildcats scored in double figures in the game with Morris leading the way with 20 while Wyatt had 11 with a career-high three 3s. Alyssa Rice had 13 points, nine rebounds and three blocks, while KeKe McKinney had 11 points and Dorie Harrison had 10 points. UK won the battle in the paint 38-12 and had a 32-7 edge in bench points.

#### DEFENSE, CLUTCH FOURTH QUARTER POWERS UK OVER AUBURN

Kentucky shot just 39.2 percent from the floor against Auburn, but thanks to outscoring the Tigers 23-10 in the fourth quarter the Wildcats earned their third straight double-digit victory. The win marked the first time this season that UK had won a game when shooting a lower percentage than its opponent.

It was Kentucky's defense that helped the Cats earn the win, limiting the Tigers to just 48 points. UK forced a season-high 25 turnovers in the game and scored a season-high 32 points off those Auburn miscues. In its last five games, UK has limited its opponents to 20 points or less in 17 of 24 quarters including 13 or less points in seven quarters.

Although UK struggled in the fourth quarter at Arkansas to sustain a 25+ point lead, the Wildcats have used strong fourth quarters against Auburn, Alabama and vs. Arkansas at home for wins. UK outscored Alabama 25-5 in the fourth and Auburn 23-10. The Wildcats outscored LSU 27-21 in the fourth quarter.

#### UK'S OFFENSE EXPLODES VS. ALABAMA

Kentucky had been putting in way too much hard work in practice everyone knew the Wildcats were going to have a breakout performance sooner rather than later. That performance came against Alabama as UK went 33-of-51 from the field for 64.7 percent - the second best field goal percentage in a game in program history. The Wildcats went on to win the game 79-54 thanks to a 25-5 edge in the fourth quarter. The 25-point margin of victory was UK's largest in a SEC game since defeating Ole Miss 89-57 in Jan, 2017. UK outscored the Tide in the paint, 36-20, and off turnovers, 28-10, while four Kentucky players scored in double figures.

Taylor Murray recorded her fourth career double-double with 20 points and a season-high 10 assists, becoming the first player in program history to have at least 20 points and 10 assists in an SEC game. The performance marked the fourth 20-point, 10-assist performance in UK women's basketball history, and the first since Makayla Epps vs. Morehead State on Nov. 18, 2015. Her 10 assists marked the first double-digit **6** assist performance from a UK player since she had 11 vs. Florida on Feb. 19, 2017.

#### **DOUBLE-DOUBLES**

#### TAYLOR MURRAY: 5 CAREER (3 SEASON)

2017-18 (3)

18 points - 12 rebounds at Montana, 11-16-17

20 points - 10 assists vs. Alabama, 1-25-18 12 points - 10 assists at Ole Miss, 2-22-18

2016-17 (2)

11 points - 13 rebounds at LSU, 1-19-17

18 points - 13 rebounds at Missouri, 1-30-17

#### MACI MORRIS: 1 CAREER (1 SEASON)

2017-18 (1)

10 points, 10 rebounds vs. Gardner-Webb, 11-12-17

#### **MAKENZIE CANN: 2 CAREER (2 SEASON)**

2017-18 (3)

15 points, 10 rebounds at Wash. State, 11-19-17 15 points, 10 rebounds vs. Morehead St., 11-22-17

#### ALYSSA RICE: 2 CAREER (2 SEASON)

2017-18 (2)

19 points, 10 rebounds vs. Marshall, 11-26-17 11 points, 12 rebounds at Miami, 12-10-17

#### TATYANA WYATT: 1 CAREER (1 SEASON)

2017-18 (1)

20 points, 10 rebounds vs. Evansville, 12-5-17

#### **CAREER 20-POINT GAMES**

Maci N	<b>Norris</b>	11
29	vs. Arizona State	12/11/16
20	at Washington State	11/19/17
22	at Baylor	11/30/17
20	vs. Evansville	12/5/17
21	vs. Cal	12/21/17
22	at Texas A&M	1/4/18
22	at Missouri	2/8/18
21	at Mississippi State	2/13/18
20	vs. Arkansas	2/15/18
35	at South Carolina	2/18/18
20	at Ole Miss	2/22/18
Taylor	Murray	6
21	at Louisville	12/4/16
23	at Tennessee	1/1/17
29	at South Carolina	2/26/17
22	vs. Sacramento State	11/10/17
23	at Vanderbilt	1/15/18
20	vs. Alabama	1/25/18
23	at Missouri	2/8/18
Maken	zie Cann	1
20	vs. New Hampshire	11/17/16
Tatyan	a Wyatt	1
20	vs. Evansville	12/5/17

#### **MATTHEW MITCHELL ERA**

MATTHEW MITCHELL	CRA
(2007-Present)	Tota
Home Games	. 155-35
Memorial Coliseum	. 149-26
Rupp Arena Road Games	
Neutral Sites	
SEC Games:	. 108-63
Home Road	
Regular season, non-conference	
Home	89-9
Road Neutral	
vs. ranked teams in non-conference	
SEC Tournament	
NCAA Tournament WNIT	
Leading or tied at halftime	
Trailing at halftime	
Shoot 50 percent or higher Shoot less than 50 percent	
Shoot less than 50 percentShoot higher percentage than opp	
Shoot lower percentage than opp	65-96
Shooting same percentage as opp	
Opp. shoots worse than 50 percent Opp. shoots 50 percent or higher	
Score fewer than 60 points	20-46
Score 60 or more points	
Score 70 or more points Score 80 or more points	
Score 90 or more points	41-1
Score 100 or more points	
Opp. scores 30 or fewer points Opp. scores 40 or fewer points	18-0
Opp. scores 50 or fewer points	57-1
Opp. scores 60 or fewer points	
Opp. scores 70 or fewer points Opp. scores 80 or fewer points	
Opp. scores 60 or more points	. 107-87
Opp. scores 70 or more points	
Opp. scores 80 or more points Opp. scores 90 or more points	2-32
Outrebounds or same as opponent	. 175-42
Outrebounded by opponent	
Commits rewer turnovers than opp	
Commits more turnovers than opp	46-47
Force 30 or more turnovers	
Makes 5 or fewer 3-pointers	. 124-84
Game decided by 10 pts or fewer:	98-65
Game decided by 1-5 pts:Game decided by 11-15 pts:	
Game decided by 11-13 pts:	. 115-20
Overtime games	9-4
Televised gamesGames vs. ranked opponents	
Games vs. top 10 ranked opponents	
Games following a loss	71-33
Games following a win	
Fewer points in the paint than opp	
Same points in the paint than opp	10-10
More bench points than opp Fewer bench points than opp	
Same bench points as opp	
More 2nd-chance points than opp	
Fewer 2nd-chance points than opp Same 2nd-chance points as opp	65-49
On Monday	12-9
On Tuesday	11-5
On Wednesday On Thursday	
On Friday	
On Saturday	24-12
On Sunday	
In NovemberIn December	
In January	62-33
In February	
In MarchIn April	

STARTING LINEUP RECORDS						
Team	F/G	С	G	G	G	Result
Sacramento St	Harrison	Rice	Cann	Murray	Morris	W, 101-70
Gardner-Webb	Harrison	Rice	Cann	Murray	Morris	W, 72-34
Montana	Harrison	Rice	Cann	Murray	Morris	W, 71-54
Wash. State	Harrison	Rice	Cann	Murray	Morris	W, 73-68
Morehead St.	Harrison	Rice	Cann	Murray	Morris	W, 86-53
Marshall	Harrison	Rice	Cann	Murray	Morris	W, 69-39
Baylor	McKinney	Rice	Cann	Murray	Morris	L, 63-90
Tenn. Tech	McKinney	Rice	Cann	Murray	Morris	W, 82-54
Evansville	McKinney	Rice	Cann	Murray	Morris	W, 100-62
FGCU	Wyatt	Rice	Cann	Murray	Morris	L, 70-64
Miami	Wyatt	Rice	Cann	Murray	Morris	L, 65-54
UofL	Roper	Rice	Cann	Murray	Morris	L, 87-63
Cal	McKinney	Rice	Cann	Murray	Morris	L, 62-52
MTSU	McKinney	Rice	Cann	Murray	Morris	L, 62-57
Tennessee	McKinney	Rice	Cann	Murray	Morris	L, 63-49
TAMU	Harrison	Rice	Cann	Murray	Morris	L, 74-70
Georgia	Harrison	Rice	Cann	Murray	Morris	L, 56-42
Florida	Wyatt	Rice	Cann	Murray	Morris	W, 56-53
Vandy	Wyatt	Rice	Cann	Murray	Roper	L, 70-55
S. Carolina	McKinney	Rice	Cann	Murray	Morris	L, 81-64
Alabama	McKinney	Rice	Cann	Murray	Morris	W, 79-54
Arkansas	McKinney	Rice	Cann	Murray	Morris	W, 76-65
Auburn	McKinney	Rice	Cann	Murray	Morris	W, 65-48
LSU	McKinney	Rice	Cann	Murray	Morris	L, 72-70
Missouri	McKinney	Rice	Cann	Murray	Morris	L, 83-78
Miss. State	McKinney	Rice	Cann	Murray	Morris	L, 74-55
Arkansas	McKinney	Rice	Cann	Murray	Morris	W, 78-57
S. Carolina	McKinney	Rice	Cann	Murray	Morris	L, 81-63
Ole Miss	McKinney	Rice	Cann	Murray	Morris	W, 79-71
Miss. State						
Record by Lineups:						
1.	Harrison	Rice	Cann	Murray	Morris	6-2
2.	McKinney	Rice	Cann	Murray	Morris	7-9
3.	Wyatt	Rice	Cann	Murray	Morris	1-2
4.	Roper	Rice	Cann	Murray	Morris	0-1
5.	Wyat	Rice	Cann	Murray	Roper	0-1
bold indicates last starting lineup used						

Dorie Harrison and KeKe McKinney were also brilliant in the game. Harrison scored a career-high 15 points and grabbed five boards for UK, going 5-of-9 from the floor. She also made five free throws on six attempts. McKinney matched her career-high with 12 points to go with five rebounds in the victory. It was her second consecutive game scoring 12 points.

#### KENTUCKY SHOWS OFFENSIVE POTENTIAL IN SECOND HALF VS. SOUTH CAROLINA (1/21)

Kentucky scored 28 points in the third quarter against South Carolina at home, which was its most points in a quarter in conference play this season. It was the type of performance Mitchell and Co. knew they could use to move forward. The Wildcats looked much more efficient on the offensive side against the Gamecocks, scoring 44 points in the second half on 42.5% shooting from the field, including four 3s. The Wildcats also showed some improvement in some "hustle areas" as Mitchell calls them with a 15-9 edge in offensive rebounds and 17-7 edge in second-chance points. UK forced South Carolina into 17 turnovers and scored 23 points off those miscues. Although UK ended the game with 16 turnovers, the Wildcats only had two miscues in the second half.

#### MITCHELL'S DEFENSIVE FUNDAMENTALS WILL PLAY OFF IN LONG RUN

You don't have to spend too much time around Matthew Mitchell to understand his importance on defensive fundamentals. The Wildcats have showed they aren't where they need to be but are improving every day. UK's best defensive performance came against Gardner-Webb, limiting the Running' Bulldogs to just 34 points on 14-of-55 shooting in a 72-34 win inside Memorial Coliseum. UK was also strong defensively against Marshall, limiting the Herd to just 29.8% from the field on 14-of-47 shooting. Marshall did not make a field goal in the fourth quarter. UK limited Tennessee Tech to just 33.3 percent from the field and posted a season-best 9 blocks.

In league play, Kentucky limited Tennessee to just 63 points, which was the lowest scoring total of the season for the Lady Vols, who entered the game averaging 88.3 points per game. Against Georgia, the Wildcats limited the Bulldogs to just 56 points on 27.8 percent shooting, forcing 18 turnovers. The Crimson Tide hit just 39.2 percent from the field against UK scoring just 54 points, while Auburn scored just 48. UK has scored 20 points or more off opponent turnovers in four of its last seven games. UK had 19 vs. Missouri. Against Arkansas at home, the Razorbacks scored just 57 points, its lowest scoring total in its past 5 games.

#### WILDCATS HOME SHOOTING TOUCH HAS RETURNED

Prior to its game against Cal, the Wildcats were shooting 48.7 percent from the field at home, including 43.1 percent from 3 and averaged 81.9 points per game. Against Cal, Tennessee and Georgia, the Wildcats

# TOP-10 HOME GAMES ATTENDANCES (! INCLUDES RUPP ARENA)

1.	23,705	Duke!	12/22/13
2.	22,075	Baylor!	11/17/14
3.	18,488	DePaul!	12/07/12
4.	17,150	Duke!	12/20/15
5.	14,508	Duke!	12/08/11
6.	14,425	Louisville!	12/10/15
7.	13,689	Tennessee!	01/26/06
8.	10,622	Old Dominion	02/05/83
9.	10,390	Rutgers!	01/12/80
10.	10,192	Louisville!	12/28/06

## TOP-10 MEMORIAL COLISEUM ATTENDANCES

1.	10,622	Old Dominion	02/06/83
2.	8,429	Tennessee	01/29/04
3.	8,223	Auburn	02/18/83
4.	8,200	Tennessee	02/09/83
5.	8,130	Tennessee	01/23/00
6.	7,965	Tennessee	03/03/13
7.	7,963	Louisville	12/11/13
8.	7,961	Tennessee	01/12/12
9.	7,951	Louisville	12/04/11
10.	7,888	Florida	01/22/12

# HOME COURT WINNING STREAKS (INCLUDES RUPP ARENA)

	Games	Began	Ended
1.	34	Feb. 13, 2011	Feb. 3, 2013
2	30	Feb. 12, 1980	Jan. 31, 1982
3.	25	March 19, 2009	Jan. 9, 2010
4.	19	Feb. 23, 1982	Feb. 9, 1983
5.	14	Jan. 31, 1990	Jan. 27, 1991
6.	13	Jan. 30, 1984	Jan. 13, 1985
	13	March 2, 2014	Jan. 29, 2015
8.	11	Feb. 7, 1987	Jan. 7, 1988
	11	Feb. 10, 1979	Feb. 2, 1980
10.	10	Nov. 19, 2004	Jan. 27, 2005

## KENTUCKY ATTENDANCE AVERAGES LAST 13 YEARS

Year	Total	(Games) Rank	Avg. PG
2003-04	72,533	(14 games) 16th	5,182
2004-05	90,663	(19 games) 20th	4,772
2005-06	77,411	(15 games) 20th	5,161
2006-07	87,943	(15 games) 13th	5,863
2007-08	85,769	(18 games) 23rd	4,756
2008-09	75,194	(17 games) 21st	4,423
2009-10	95,615	(17 games) 14th	5,624
2010-11	95,453	(15 games) 11th	6,364
2011-12	113,068	(18 games) 13th	6,282
2012-13	104,447	(17 games) 11th	6,144
2013-14	121,089*	(18 games) 9th	6,727*
2014-15	108,436	(17 games) 8th	6,379
2015-16	116,164	(18 games) 8th	6,454
2016-17	104,252	(20 games) 14th	5,213
* - SCHOO	L RECORD		



#### Memorial Coliseum (8,000)

- The Cats own a 439-155 (.739) overall in the historic building, including a 149-26 (.851) mark under head coach Matthew Mitchell.
- The Cats have ranked in the top 25 nationally, and in the SEC's top four, in average attendance 14 straight seasons. UK ranked 14th nationally in average attendance with 5,213 fans per game last year.
- UK's 13-game home winning streak (the sixth-longest in school history) was snapped on Jan. 29, 2015 vs. Tennessee.



#### Rupp Arena (23,000)

- The Cats are 25-18 all-time in Rupp Arena (.581), including a 6-10 mark under Matthew Mitchell. (NOTE: UK's game against Washington in the 2016 Sweet 16 did not count as a home game, but does count in UK's record in the all-time building.)
- The second-highest attendance mark in school history was set on Nov. 17, 2014 when 22,075 fans witnessed UK's upset of No. 8/9 Baylor, 74-64.
- For the first time since the women's basketball Final Four in 1986, Rupp Arena and the University of Kentucky have been selected to host the NCAA regional tournament in 2016, 2017 and 2018 for women's basketball.
- Kentucky will play three games in Rupp Arena this season, squaring off against SEC foes South Carolina, LSU and Tennessee.

#### **2016-17 NATIONAL 2016-17 NATIONAL** AVERAGE ATTENDANCE **TOTAL ATTENDANCE** Total Games Total Team Avg Avg Games So. Carolina 196,431 12,277 16 So. Carolina 196,431 12,277 Tennessee 146,948 9,184 16 3. Iowa State 173,018 9.106 19 2. Iowa State 173,018 9,106 19 4. **UConn** 142,213 8,888 16 3. Louisville 165,115 8,256 20 5. Louisville 165,115 8,256 20 4. 9,184 Tennessee 146,948 16 6. Notre Dame 137.764 8,104 17 6,641 Miss. St. 86,328 13 5. **UConn** 8,888 142,213 16 8. Michigan St. 84.152 6.011 14 6. Notre Dame 137,8+5 8,104 17 9. Purdue 89,099 5.940 15 10. Baylor 106,812 5,934 18 7. **Baylor** 5,934 106,812 18 Maryland 97,497 11. 5,735 17 5,213 20 8. Kentucky 104,252 84,266 15 12. Gonzaga 5,618 93.921 Maryland 97,497 5,735 17 Ohio St. 5.218 18 13. 14. Kentucky 104,252 5,213 20 10. Ohio State 93.921 5.218 18 15. Kansas St. 92,454 5,136

#### **MEDIA REQUESTS**

#### **CREDENTIAL REQUESTS**

Requests for media credentials and parking passes for 2017-18 Kentucky WBB home games should be made to Evan Crane at wesley.crane@uky.edu. Requests for UK away games should go to the media relations office of the home team.

#### **UK WEBSITE -- UKATHLETICS.COM**

Visit the official University of Kentucky Athletics web site at ukathletics.com. The official Southeastern Conference web site is secsports. com. A more interactive web site can be found at kentuckywomensbasketball.com.

#### **GET LIVE STATS ON YOUR LAPTOP!**

The University of Kentucky has partnered with StatBroadcast Systems to provide stats technologies, namely its StatMonitr wireless stat monitors and online media stats, at Kentucky home women's basketball games this season.

To access live game stats on your personal laptop, go to: http://kentucky.statbroadcast.com.

#### **UK MEDIA CONFERENCE**

Each game week in the UK Media Room head coach Matthew Mitchell will hold a press conference to discuss the upcoming game. Selected players are available following the press conference. Check with UK media relations for exact times and dates. Selected quotes from the media conference are available via ukathletics.com.

#### WEEKDAY INTERVIEWS

Interview Policies-General — All interviews with Kentucky women's basketball players or staff members must be arranged through the Media Relations office. Media should never contact a player or coach directly. In accordance with NCAA time management legislation, player interview requests must be submitted by Sunday at noon for the following week. Team locker rooms, and other team quarters are private team areas. Media members are not permitted in these areas unless accompanied by appropriate University personnel.

#### **POST GAME INTERVIEWS**

The visiting team coach and select players will be available in the Memorial Coliseum media room following a 10-minute cooling off period. UK's Matthew Mitchell will follow the visiting coach and UK players will be last. A member of the UK Media Relations staff will solicit media requests for players at the final media timeout. After the game, those players will be escorted to the interview area along with their coaches by a member of that school's media relations office as well as a representative of UK Media Relations. Quotes will be available for all working media in the UK Media Relations Office and on the official UK web site, ukathletics.com.

#### PRACTICE SCHEDULE

Practice usually runs from 3:30 - 6 p.m. ET in the Joe Craft Center. Practices are open to the media. However, we ask you to please call in advance due to changing practice schedules during the season. Contact Evan Crane for further information.

shot 26.1 percent from the field at home, including 25.4 percent from 3 and averaged just 47.7 points per game. UK was 6-1 at home prior to the Cal game with the lone loss coming to top-three ranked UofL, while the Cats have lost to Cal, Tennessee, Georgia and South Carolina since. Kentucky has come out of its home shooting slump as the Wildcats have hit 48.2 percent from the field in their last five home games and are averaging 71.2 points per game. Included in that is the 64.7 percent against Alabama.

#### **GUARDS TAKING CARE OF THE BALL**

UK's guard have showed great ball control this season as Taylor Murray and Jaida Roper have combined to play 1481 minutes over 29 games and only committed 97 turnovers while dishing out 178 assists. Murray has played 971 minutes and has 53 turnovers with 121 assists, while Roper has played 510 minutes and has 45 turnovers with 57 assists. Murray has an assist-turnover ratio of 2.28, which ranks 45th nationally and third in the SEC. Roper has a 1.3 assist-turnover ratio. UK ranks 86th nationally and sixth in the SEC in assist-turnover ratio at 1.0. Collectively, Murray and Roper - the two guards who run the point the most - have a combined assist-turnover ratio of 1.83. The national leader in team assist-turnover ratio is 1.80 (UCONN). Murray has six games this season without a turnover, while she has one or less in 13 games. As a team, Kentucky ranks 41st in the nation and fourth in the SEC in fewest turnovers per game at 13.3.

#### **ITS RAINING 3S**

Kentucky returned 76.9% of its 3-point production from last season and a large part of that is due to junior guard Maci Morris and senior guard Makenzie Cann. Their strong shooting and the continued development of other players on the team has UK on pace for a monster season from long range.

Morris is 66-for-142 from 3 this season, which ranks eighth in the nation and second in the SEC in 3-point percentage at 46.5. If the season ended today, Morris would have the best 3-point field-goal percentage in a season in program history (45.4). Cann is 43-for-124 for 34.7 percent and has hit a 3 in every game but six this season. In all, eight Wildcats have hit a 3 this season.

The Wildcats are on pace to have one of the best 3-point shooting years in UK history. The Cats have 176 3s, averaging 6.1 per game. If that average continues through UK's remaining schedule it would hit 183 3s. The school record for 3s in a season is 240 by the 2012-13 team. UK has hit eight or more 3s in five games, including a season-best 11 against Baylor. UK's 169 3s last year ranked sixth most in a season in UK history. The top six 3s hit in a season have all occurred under Matthew Mitchell.

#### YOUNG CATS LOOKING FOR IDENTITY IN SEC

Kentucky entered the season needing to replace nearly 50 percent of its scoring and rebounding and so far the young and inexperienced Cats are still looking for their identity. UK is trying to replace All-America honorees Makayla Epps and Evelyn Akhator, with five newcomers - including four true freshmen - who have shown major potential but not enough consistency yet. Epps and Akhator were responsible for 47.4% of UK's scoring, 42.0% of its rebounding, 49.7% of its made field goals, 23.1% of its made 3-pointers and 35.3% of its assists. Kentucky entered the season with 11 of its 14 players having played only one complete season or less for the Wildcats. Rice, Murray, Morris are the only

#### MITCHELL IN THE SEC

**SEC Record Under Mitchell:** 108-63 (.631) Home: 62-23 Away: 46-39

#### SEC Standings in the Mitchell Era:

2008: 4th (8-6) 4-3 (H) - 4-3 (A) 2009: 10th (5-9) 3-4 (H) - 2-5 (A) 2010: 2nd (11-5) 8-0 (H) - 3-5 (A) 2011: 2nd (11-5) 6-2 (H) - 5-3 (A) 2012: 1st (13-3) 8-0 (H) - 5-3 (A) 2013: 2nd (13-3) 7-1 (H) - 6-2 (A) 2014: 4th (10-6) 5-3 (H) - 5-3 (A) 2015: t4th (10-6) 6-2 (H) - 4-4 (A) 2016: t4th (10-6) 6-2 (H) - 4-4 (A) 2017: t3rd (11-5) 6-2 (H) - 5-3 (A) 2018: 9th (6-9) 3-4 (H) - 3-5 (A)

SEC Championships: 2012

SEC Coach of the Year: 2010, 2012

#### SEC Player of the Year:

Victoria Dunlap: 2010 and 2011 A'dia Mathies: 2012 and 2013

#### SEC Freshman of the Year:

A'dia Mathies: 2010 Bria Goss: 2012

#### SEC Defensive Player of the Year:

Victoria Dunlap: 2011

#### SEC 6th Woman of the Year:

Keyla Snowden: 2012 (Co-player) Jen O'Neill: 2015 and 2014 (Co-player)

#### All-SEC First Team Members:

Victoria Dunlap: 2010 and 2011 A'dia Mathies: 2012 and 2013 DeNesha Stallworth: 2013

Makayla Epps: 2015 and 2016 and 2017

Evelyn Akhator: 2017

#### **All-SEC Second Team Members:**

Sarah Elliott: 2008 Samantha Mahoney: 2008 Victoria Dunlap: 2009 Eleia Roddy: 2009 A'dia Mathies: 2010 Samarie Walker: 2013

Jennifer O'Neill: 2014 and 2015 DeNesha Stallworth: 2014 Janee Thompson: 2016 Evelyn Akhator: 2016

#### All-SEC Freshman Team:

Victoria Dunlap: 2008 Amber Smith: 2008 A'dia Mathies: 2010 Bernisha Pinkett: 2011 Bria Goss: 2012 Linnae Harper: 2014 Alexis Jennings: 2015 Maci Morris: 2016

#### SEC All-Defensive Team:

Victoria Dunlap: 2010 and 2011 A'dia Mathies: 2011 and 2012 Samarie Walker: 2013 Linnae Harper: 2015

#### 2017-18 HONORS

#### **Taylor Murray**

• Preseason All-SEC Second Team by league coaches

#### Dorie Harrison

• SEC Freshman of the Week (1/30)

#### Alyssa Rice

- SEC WBB Leadership Council Chair
- SEC Representative for NCAA Competition Committee
- Lisa Leslie Award Watch List

#### Makenzie Cann

SEC Community Service Team

#### MITCHELL ALL-TIME SEC WINS

Kentucky women's basketball head coach Matthew Mitchell has had a great tenure with the Wildcats and earned 108 career wins in Southeastern Conference play. That win total ranks him third amongst active coaches in the league in career SEC head coaching wins and top 12 all-time. An updated career win list is below.

- 1. 306 Pat Summitt, Tennessee
- 2. 273 Andy Landers, Georgia
- 3. 141 Van Chancellor, Ole Miss/LSU (100 - Ole Miss / 41 - LSU)
- 4. 139 Joe Ciampi, Auburn
- 5. 132 Sue Gunter, LSU
- 6. 120 Sharon Fanning, Kentucky/Miss. State (29 - Kentucky / 96 - Mississippi State)
- 7. 115 Melanie Balcomb, Vanderbilt
- 8. 113 Carol Ross, Florida/Ole Miss (84 - Florida / 29 - Ole Miss)
- 9. 116 Gary Blair, A&M/Arkansas\* (61 - A&M / 55 - Arkansas)
- 10. 109 Dawn Staley, South Carolina\*
- 11. 108 MATTHEW MITCHELL, KENTUCKY\*
- 12. 96 Rick Moody, Alabama
- \* denotes active coach

#### **COMEBACK CATS**

The Cats are 95-59 (.616) in "close games" (games decided by 10 points or fewer) under Matthew Mitchell. UK is 1-0 in close games this season, including a come-from-behind win at Washington State.

#### **BIGGEST COMEBACKS**

7.

9.

10.

- Miami (Ohio), 53-34, 16:27 in second half, (won, 77-71) 11/21/00 1. -19
- 2. -18 Miami (Ohio), 14:35 in second half, (won, 108-102, OT) 12/21/02
  - MTSU, 31-13, 3:54 in first half (also down 46-29, 14:29 in 2nd half) (won, 68-66) 1/8/89 -18
- 4. -17 Oregon State, 38-21, 2:29 in first half (won 73-70) 11/25/04
  - -17 WKU, 30-47, 17:09 in second half, (won 76-63) 12/22/03
  - -17 Villanova, 19-2, 11:52 in first half (won 63-54) 12/29/96
  - -16 Louisville, 32-16, 6:44 in first half (won 77-68) 12/7/14
    - South Carolina, 30-46 in second half, (won, 78-74) 2/14/13 -16
    - -16
    - Vanderbilt, 53-37, 11:19 in second half (won, 74-68) 1/6/89
  - -16 Ole Miss, 24-8, 6:51 in first half (won, 69-61) 2/8/07
- 11. -15 Mississippi State, 54-39, 15:18 in second half (won, 76-67) 3/6/15
- 12. -14 Baylor, 40-26, 18:31 in the second half (won, 74-64) 11/17/14
  - Louisville, 21-7, 11:16 in first half (won 69-64) 12/1/13 -14
    - -14 Louisville, 35-21, 15:08 in second half (won, 48-47) 2/2/12
    - -14 Florida, 20-6, 12:46 in first half (won, 71-67) 3/2/12
    - -14 Mississippi St., 40-26, 18:52 in second half, (won, 76-65) 3/6/10
    - -14 Xavier, 40-26, 18:49 in second half (won, 67-62) 3/24/05
    - -14 Toledo, 32-18, 5:43 in second half (won, 85-76) 3/24/90
    - -14 Auburn, 22-8, 8:36 in first half (won 91-90 2OT) 2/2/86

#### **BIGGEST COMEBACKS IN THE MITCHELL ERA**

- Louisville, 32-16, 6:44 in first half (won 77-68) 12/7/14 1. -16
  - -16 South Carolina, 30-46 in second half, (won, 78-74) 2/14/13
- 3. Mississippi State, 54-39, 15:18 in second half (won, 76-67) 3/6/15 -15
- 4. -14 Baylor, 40-26, 18:31 in the second half (won, 74-64) 11/17/14
- -14 Louisville, 21-7, 11:16 in first half (won 69-64) 12/1/13
  - -14
  - Louisville, 35-21, 15:08 in second half, (won, 48-47) 12/2/12 -14 Florida, 20-6, 12:46 in first half, (won, 71-67) 3/2/12
  - Mississippi St., 40-26, 18:52 in second half, (won, 76-65) 3/6/10 -14
  - -13 Auburn, 25-12, 9:52 in first half, (won, 73-71) 1/19/14
    - Arizona State, 37-25, 5:01 in second half, (won, 68-64ot) 11/15/15 -12
    - -12 Cincinnati, 18-6, 13:18 in first half, (won, 58-55) 11/17/08
- 12. -11 Washington State, 30-19, 3:26 in second quarter, (won, 73-68), 11/17/19
  - -11 Middle Tenn., 52-41, 15:41 in second half, (won 81-72) 12/29/10
  - -11 Ole Miss, 36-25, 00:27 in first half, (won 74-68) 1/27/11
  - -11 Middle Tenn., 23-12, 9:54 in first half (won, 68-66 OT) 3/21/08
  - Arkansas, 30-19 in first half (won, 80-74 OT) 2/7/13 -11 DePaul, 21-10 in first half (won, 96-85) 12/12/13 -11

three that entered the season having played more than one season with the program. Cann, Hardin, Halsel, Poffenberger and Roper are in their second seasons, while the five newcomers and Anyagaligbo are in their first season.

#### CATS GET BACK IN THE WIN COLUMN AT FLORIDA

Kentucky used its defense and some clutch shooting to end an eight-game losing streak and get back in the win column with a 56-53 victory at Florida. The Wildcats shot 58.3 percent from the field in the fourth quarter and 51.8 percent in the second half to earn the win. Murray scored a team-high 19 points with six rebounds going 8-of-12 from the field, while Paschal went 5-of-8 from the field to score 12 points off the bench. The Cats had a 22-18 advantage in paint points, 13-9 advantage in second-chance points and 23-4 edge in bench points.

#### SHOOTING HURT CATS DURING LOSING SKID

Prior to Kentucky's eight-game losing streak, the Wildcats were shooting 45.9 percent from the field, 40.9 percent from 3 and scoring 79.7 points per game. Those numbers dipped during the streak as the Cats shot 34.3 percent from the field, 29.1 percent from 3 and scored just 56.4 points per game.

#### **DIFFICULT STRETCH**

Starting with the game at Florida Gulf Coast and ending with its game vs. Georgia, the Wildcats played eight straight teams that had been/are ranked or receiving votes in the national rankings this season. UK's losses have come to teams that are having success this season with 13 of the 14 teams currently having a winning record: Baylor (26-1), FGCU (26-4), Miami (Fla.) (19-9), Louisville (28-2), Cal (18-9), Middle Tennessee (16-11), Tennessee (22-6), Texas A&M (21-8), Georgia (23-5), South Carolina (23-5), LSU (18-8), Missouri (23-5) and Mississippi State (29-0). Kentucky is the only team in the league to play six non-conference road games.

#### **COMEBACK CATS STRIKE IN PULLMAN**

Kentucky erased a 11-point deficit in the second quarter to earn a hardfought, come-from-behind victory at Washington State on Nov. 19. UK trailed by 11 with 3:26 left in the second quarter before Makenzie Cann hit three 3s in UK's next four possessions to help cut the lead to 35-34 at halftime. In the second half, Maci Morris answered the call scoring 17 points to power the Wildcats to the win. Cann ended the game with her first career double-double with 15 points and 10 rebounds, while Taylor Murray had 13 points, eight assists and seven rebounds. The 11-point comeback tied the 12th largest come-from-behind victory under Mitchell.

UK's defense came up big late in the game. After a jumper by Amanda Paschal with just over two minutes to go, Alyssa Rice got a big-time block and was fouled on the ensuing possession. After Rice made 1-of-2 from the freethrow line, Morris came up with a huge steal near midcourt and was fouled making both foul shots to give UK a three-point lead. Taylor Murray followed suit with a steal at midcourt again to give UK another possession. The Wildcats iced the game after two free throws from Cann with 7 seconds to go after a missed 3 by Washington State. Paschal was huge in the game, playing 15 minutes going 4-of-7 from the field for a career-best eight points. She also added three assists and three rebounds.

#### CATS PASS FIRST TRUE-ROAD TEST AT MONTANA

Matthew Mitchell got exactly what he wanted out of Kentucky's first true road test of the season: a victory and a test. After Montana took its only lead of the game in the second quarter and a loud crowd got into the game the Wildcats were staring down a tough road ahead. But after evening the score going into the break, UK outscored Montana 44-27 in the second half to earn the win. The road win was important for the Wildcats, who did not have success on the road early last season. Kentucky didn't earn its first true-road win last season until Jan. 12 against Alabama going 0-5 before that in true road tests.

#### TOP TO BOTTOM SCORING

With five newcomers on the squad Matthew Mitchell knew before the season started that depth was going to be to his advantage this season after having a short bench the past two years. With 13 eligible players on the team - including five that have played in their first career games this season -UK has shown it has a balanced scoring attack with all 13 players seeing playing time this season and scoring at least one point. Having 13 players score a point in a season is the most players to score at least one point in a season for the Wildcats since the 2012-13 season.

Kentucky has played nine or more players in every game but three, including 11 or more in 10 games and 12 or more in eight games. The bench has not only played key minutes, but scored key baskets. UK has had 10 or more players score a point in seven games, including 11 or more in three games. All five newcomers not only played in the season opener, but scored, helping UK win the bench point battle 36-11 against Sacramento State. UK also won the bench point battle 28-0 against GWU and 33-13 against Morehead State. UK had a season-high 46 bench points against Evansville.

UK's freshmen posts shined against Tennessee Tech as KeKe McKinney started and scored nine points with five rebounds, while Dorie Harrison and Tatyana Wyatt came off the bench. Harrison scored seven points and seven rebounds, while Wyatt had 12 points, three rebounds, three blocks and two assists. All five newcomers combined to play 70 minutes against Evansville, scoring 37 points. Wyatt paced the squad with her first career double-double, earning 20 points with 10 rebounds.

UK had a 23-4 edge in bench points against Florida, including 12 from Amanda Paschal and seven from Dorie Harrison. UK was 31-10 in bench points against Arkansas and 17-10 against LSU. UK outscored Miss. State 21-1 in bench points.

#### SPECIALTY STATS GIVING UK THE EDGE

Kentucky's success the past few seasons could be attributed to its success in the specialty stats. Below is a look at how the Wildcats have used these typically very important stats to their advantage:

Points in the Paint	UK 828, Opps. 776
Points off Turnovers	UK 473, Opps. 407
Second-Chance Points	UK 455, Opps. 275
Fast Break Points	UK 118, Opps. 103
Rench Points	UK 466 Onns 405

#### **CATS VS. RANKED TEAMS**

Kentucky is 0-9 this season against teams either ranked or receiving votes in the national listings, falling at No. 9 Baylor, No. 3 Louisville, No. 24 Cal, No. 7 Tennessee, No. 19 Texas A&M, No. 10/No. 8 South Carolina (two losses), at No. 15 Missouri and at No. 2 Mississippi State. UK does have a win against Washington State, who was receiving votes in the Preseason AP Top 25 and is currently top 100 in the NCAA RPI. In order to be one of the nation's best, you have to play against the nation's best. In 2016-17, Kentucky was 3-7 against ranked opponents with wins against then-No. 14 Miami (Fla.), then-No. 12 Oklahoma and then-No. 3 Mississippi State. In 44 years of women's basketball, Kentucky has 88 wins over ranked opponents, including 47 of those wins coming under Matthew Mitchell.

#### **TOUGH SCHEDULE CONTINUES**

UK has a chance to earn one win against a ranked foe as it has one more game against a highly ranked team when it plays host to No. 2 Mississippi State on Sunday inside Memorial Coliseum.

#### HARRISON NAMED SEC FRESHMAN OF THE WEEK

Dorie Harrison was named the SEC Freshman of the Week on Jan. 30. Harrison started her strong week by posting a then career-high 15 points with five rebounds, one block and one steal vs. Alabama. The rookie went 5-of-9 from the field against the Crimson Tide, helping Kentucky shoot 64.7 percent from the field in the game. The native of Nashville posted another career night Monday at Arkansas, scoring a career-high 16 points with four rebounds, two steals and one block. Her performance vs. the Razorbacks marked the first time this season she had led UK in scoring.

Overall on the week, Harrison scored 31 points with nine rebounds, two blocks and three steals, hitting nearly 50 percent from the field. One major area for improvement was her free-throw shooting, going 11-of-12 from the charity stripe after entering the week shooting just 46.8 percent from the line.

#### RICE LOOKING TO END CAREER WITH BEST SEASON

Senior post Alyssa Rice is having her best season as a Wildcat so far in 2017-18. The native of Reynoldsburg, Ohio, has five or more rebounds in 19 games, including 14 games of seven or more rebounds. Rice has two double-doubles this season with a career-high 19 points and 10 rebounds against Marshall before a career-high 12 rebounds and 11 points at Miami (Fla.) Offensively, she is hitting 49.1 percent from the field and has scored seven or more points in 12 games. Against Marshall, Rice shot a career best 72.7 percent from the field in games of five or more field goal attempts.

In the season opener vs. Sacramento State, Rice had four points and seven rebounds with a block. She followed that with a team-best 11 points against Gardner-Webb with eight rebounds and two blocks. Rice had a near double-double against Montana and Wash. State with 8 points, 9 rebounds vs. the Griz before 9 points and 8 rebounds vs. the Cougars. She had another near double-double against Auburn with 14 points and nine rebounds. Rice had 13 points, nine rebounds and three blocks against Arkansas.

The native of Reynoldsburg, Ohio, has played in 122 career games with 72 career starts, averaging 4.1 points per game and 3.9 rebounds per game throughout her career. So far this season, Rice is averaging 6.8 points and 6.0 rebounds per game.

#### MURRAY IS UK'S ALL-EVERYTHING PLAYER

Taylor Murray showed everyone last season that she is a special player and needs to continue to improve her consistency for the Wildcats to be successful. The junior started strong and seems to have found her old self. Murray is averaging 11.4 points per game and 4.3 rebounds per game. Murray has led Kentucky in scoring seven times, rebounding three times, assists 20 times, steals 18 times and blocked shots twice. Her overall stat lines show her versatility and impact on the Wildcats.

Murray recently had a stretch of eight straight double-digit scoring games including three 20+ point games during that stretch. She regained that form against Ole Miss with her third double-double of the season with 12 points and 10 assists.

The hot streak started against Florida, scoring 19 points on 8-of-12 shooting including 2-of-2 from long range. The guard no doubt gained confidence in the game evidence by hitting a huge 3 with :54 left in the game to put Kentucky on top 54-49 and secure the win. She had a season-best 23 points at Vandy and followed with 17 points against South Carolina and an impressive 20 points and 10 assists vs. Bama becoming the first UK player to do that in

#### LIK IN THE SEC/NOAA STATE

UK IN THE S	EC/I	NCAA S	TATS	
Team (as of Feb. 23, 2018)				
Category	NCAA	SEC	Stat	
Ast/TO Ratio	86	6	1.0	
Assists	118	9	385	
Assists/game	174	9	13.3	
Blocks	110	8	99	
Blocks/game	156	10	3.4	
Fewest Fouls	264	10	498	
Fewest TOs	82	5	385	
FG%	94	9	42.3	
FG% defense	194	8	40.4	
FT Attempts	149	9	477	
FT Made	110	8	350	
FT%	72	4	73.4	
Personal Fouls/game	182	9	17.2	
Rebound margin	139	9	1.8	
Rebounds	120	10	1042	
Rebounds/game	243	12	35.9	
Scoring Defense	162	8	64.6	
Scoring Margin	129	9	3.9	
Scoring Offense	110	8	68.5	
Steals	174	8	204	
Steals/game	226	8	7.0	
3FG% defense	299	13	34.1	
3FG made	114	7	176	
3FG/game	160	7	6.1	
3FG%	40	4	36.4	
TO margin	105	6	1.86	
TOs Forced	218	7	15.14	
TOs/game	41	4	13.3	
W-L%	195	9	48.3	
Į.	ndividu			
Category	NCAA	SEC	Stat	
Ast-TO ratio- Murray	45	3	2.28	
Assists-Murray	84	5	121	
Assists/game- Murra	y 135	8	4.2	
Blocks/game- Rice	236	12	1.07	
FG Made- Morris	74	7	176	
FG%- Morris	105	9	48.2	
Final pts- Morris	91	7	477	
FT%- Murray	54	4	83.7	
Minutes- Murray	79	3	971:00	

#### STAT SUPERLATIVES

Here are some UK career statistical superlatives among current players:

#### Most Games Played:

122 Alyssa Rice

#### Most Games Started:

94 by Maci Morris

#### **Consecutive Games Started:**

52 by Alyssa Rice

Games with Double-Figure Scoring:

	<u> 2017-18</u>	Career
Maci Morris	25	63
Taylor Murray	16	43
Jaida Roper	6	6
Tatyana Wyatt	7	7
Makenzie Cann	8	14
Alyssa Rice	9	12
Jessica Hardin	0	1
Dorie Harrison	7	7
Amanda Paschal	4	4
KeKe McKinney	4	4

## Current Streak of Consecutive Games with Double-Figure Scoring:

10 by Maci Morris

1 by Taylor Murray, Dorie Harrison

#### Games with Double-Figure Rebounding:

	2017-18	Career
Makenzie Cann	3	3
Alyssa Rice	3	3
Taylor Murray	1	3
Maci Morris	1	1
Tatyana Wyatt	1	1
KeKe McKinney	1	1

## Consecutive Games with Double-Figure Rebounding:

n/a

## Games with a Double-Double:

	2017-18	Career
Makenzie Cann	2	2
Alyssa Rice	2	2
Taylor Murray	3	5
Maci Morris	1	1
Tatyana Wyatt	1	1

#### Consecutive Games with Double-Double:

1 by Taylor Murray

<b>40-point games:</b> n/a	2017-18	Career
<b>30-point games:</b> Maci Morris	<u>2017-18</u> 1	Career 1
20-point games: Maci Morris	2017-18 10	Career 11
. 0		

#### Consecutive 20-point games:

5 by Maci Morris

#### Consecutive Games with a 3-pointer:

- 10 by Maci Morris
- 2 by Makenzie Cann
- 1 by Tatyana Wyatt

#### Consecutive Games with at least one steal:

3 by Maci Morris

2 by Alyssa Rice, Amanda Paschal, Dorie Harrison

1 by Tatyana Wyatt

a SEC game in program history. Murray had a great game at Missouri with a team-best 23 points adding six rebounds, four assists and three steals.

Murray led all scorers with 22 points, adding five rebounds and three assists vs. Sacramento State in the season opener. She went 8-of-12 from the field, 1-of-3 from 3 and 5-of-5 from the free-throw line in the game. Murray posted her third career double-double at Montana with 18 points and 12 rebounds and followed that performance by flirting with a triple-double at Washington State with 13 points, eight assists and seven rebounds.

#### "MA-MO" TURNING INTO LETHAL WEAPON

Junior Maci Morris - known by her teammates as "Ma-Mo" - knew she was going to have to increase her game overall to be the player that she and the staff wanted her to be this season. She's done just that by leading Kentucky in scoring with 17.0 points per game. Morris is also averaging 3.5 rebounds per game and has hit a team-best 66 3s this season.

The guard has scored in double figures in every game but three this season (the last two due to limited minutes due to injury). Morris really got her offense going in the second half vs. Washington State where she scored 17 points in the second half only, hitting three 3s. She followed that with 19 points and five 3s against Morehead State. Against Marshall, Morris hit three 3s to score 15 points with two assists and two steals. Morris really shined against Baylor, scoring a game-high 22 points with five rebounds and hit five 3s. She led UK in scoring again vs. Tennessee Tech with 16 points, 6 rebounds and three blocked shots. Against Evansville, Morris was lights off from the floor going 8-of-9 from the field, including 4-of-5 from 3 for 20 points and three assists. She tied her season high with 22 points at Texas A&M going 9-of-18 from the field with three rebounds and four assists.

Earlier this season she hit nine straight 3-point attempts after going 3-for-3 in the second half vs. Baylor, 2-for-2 vs. Tennessee Tech and hit her first four tries against Evansville.

Morris is hitting 46.5 percent from 3 this season which ranks second in the SEC and eighth in the nation. That percentage would be the highest in a single season in program history.

Morris only played 21 minutes against Georgia and 20 minutes at Florida due to a bruised knee she sustained in practice. She missed the game against Vanderbilt but returned against South Carolina scoring a team-high 19 points with two 3s and four assists. She had 16 points and hit two 3s vs. Bama and 11 points against Arkansas. Morris scored a game-high 18 points against Auburn, going 5-of-7 from long range and added 17 points - 15 in the second half - against LSU. Morris had 22 points at Missouri, including 15 in the fourth quarter, and had 21 at Mississippi State with 17 in the second half. After 14 points in the first half, Morris ended the game vs. Arkansas with 20 points and going 7-of-11 from the field. She had a career-game with 35 points and hit five 3s against South Carolina becoming the third UK player to score 35 or more points in an SEC game. Her fifth straight 20+ point performance came vs. Ole Miss where she had 20 with two 3s.

#### MORRIS TOP 10 ALL-TIME IN CAREER 3S

Maci Morris is making her way up the all-time 3-point field goals made list at Kentucky. The native of Pineville, Ky., has hit 168 career 3s which ranks her sixth all-time in UK history. Morris needs seven more to tie Stacey Reed (1991-95) for fifth all-time. So far this season, Morris is 66-of-142 (.465) from long range. She has hit three+ 3s 12 times, including

five or more 3s four times.

Morris is only the second player in school history to have 100 or more 3s made at the conclusion of their true sophomore season.

#### **MORRIS JOINS 1,000 POINT CLUB**

Maci Morris became the 33rd player in program history to score 1,000 career points after hitting back-to-back 3s to start the game vs. Auburn. Currently, Morris has 1,149 points. She currently ranks 25th all-time and needs 21 more to tie Jocelyn Mills (1990-93) for 24th all time.

#### IF ANYONE CAN - MAKENZIE CANN - CAN

Last year, due to Kentucky's lack of depth in the post, Makenzie Cann had to play in more of a four position in the post when on the floor. And although she excelled by having a great season, she is much more comfortable this season having more flexibility to play around the perimeter.

Cann, who has started every game this season, was huge for the Wildcats in the early going. She is averaging 6.6 points per game and 3.5 rebounds per game while sitting second with 43 made 3s. Cann has two double-doubles this season with 15 points and 10 rebounds each against WSU and Morehead State. Cann hit three 3s scoring nine points with a teambest seven rebounds at Ole miss.

#### HARRISON. MCKINNEY SHINNING IN SEC PLAY

It has been a great few weeks for freshman posts Dorie Harrison and KeKe McKinney, who has been huge in Kentucky's success the past few weeks.

Harrison has scored in double figures in six SEC games this season and had a stretch in late January where she improved her career high point total in all three games. Against South Carolina, Harrison had 11 points with seven rebounds before 15 points and five rebounds against Alabama. The native of Nashville, Tenn., topped those with 16 points and four rebounds against Arkansas. Harrison had 12 points and four rebounds against Missouri, going 6-of-7 from the field. Harrison had eight points and nine rebounds against Miss. State and 10 points and four rebounds vs. Arkansas. At Ole Miss, Harrison had 13 points with four rebounds, going 5-of-6 from the free-throw line.

McKinney has also performed well lately with two career-high performances recently scoring 12 points each against South Carolina and Alabama. Although she didn't score in double figures against Arkansas, she had a career-high 12 rebounds. McKinney has started the last eight games. Against Auburn, McKinney tied her career high with 35 minutes played and scored nine points with seven rebounds. She scored 10 points vs. LSU. Against Arkansas at home, she had 11 points with four rebounds. At Ole Miss, McKinney scored nine points with six rebounds.

#### ANYAGALIGBO TO MISS 2017-18 DUE TO INJURY

Junior Ogechi Anyagaligbo will miss the 2017-18 season due to sustaining a torn ACL in Kentucky's exhibition game vs. Southern Indiana. Anyagaligbo, who missed the 2016-17 season due to NCAA Transfer rules, was expected to add depth in the post this season. She transfer to UK in the summer of 2016 after being named the America East Conference Rookie of the Year following her freshman season at Stony Brook. Anyagaligbo had successful surgery to repair her torn ACL on, Nov. 22.

#### MURRAY NAMED PRESEASON ALL-SEC 2ND TEAM

Junior guard Taylor Murray was tabbed to the Preseason All-Southeastern Conference Second Team by league coaches. Murray earned the honor due to her impressive sophomore season where she started all 30 games she played and averaged 12.2 points per game while leading the Wildcats with 3.9 assists per game. She has lived up the expectations, averaging 11.4 points per game this season while leading UK in assists and steals and sitting second with 4.3 rebounds per game.

#### RICE ON NCAA D1 WBB COMPETITION COMMITTEE

Alyssa Rice has been appointed to represent the Southeastern Conference on the NCAA Division I Women's Basketball Competition Committee. Her term begins immediately and continues through June 30, 2018. The NCAA Division I Women's Basketball Oversight Competition Committee is comprised of 12 members and is responsible for reviewing specific areas, and as appropriate, develop and recommend strategic principles in order to maintain the women's college basketball game true to its original rules, playable, watchable, popular and relevant. The committee reviews the areas of student-athlete health and safety, sportsmanship, integrity, game operations, game presentation, technology, and statistical trends

#### RICE NAMED CHAIR OF SEC LEADERSHIP COUNCIL

Alyssa Rice has been named by her peers in the league as the chair of the 2017-18 Southeastern Conference Women's Basketball Leadership Council. The SEC Basketball Leadership Council met in September in Birmingham with each men's and women's basketball program sending one representative. Rice was selected by the women's council as the chair and represented the SEC as an SEC autonomy representative during the NCAA Convention in January. She will also attend a portion of the SEC Spring Meetings in May, and potentially the SEC Athletics Directors meeting in March. In 2016, the SEC introduced new Student-Athlete Leadership Councils in the sports of football and men's and women's basketball in which, in addition to the conference's longstanding Student-Athlete Advisory Council (SAAC), provide student-athletes with additional opportunities to engage with campus leaders and conference office staff.

#### RICE ON LISA LESLIE AWARD WATCH LIST

The Naismith Memorial Basketball Hall of Fame and the Women's Basketball Coaches Association announced Alyssa Rice as one of 20 watch list candidates for the 2018 Lisa Leslie Award. Named after the three-time All-American and 1994 National Player of the Year, the annual award in its inaugural year recognizes the top centers in women's NCAA Division I college basketball.

#### **NEWCOMERS TO ADD DEPTH IN 2017-18**

Through its success in 2016-17 the Wildcats battled depth only regularly playing seven players. That appears to be fixed heading into 2017-18 as the Wildcats' roster is 13 deep and Coach Mitchell believes he will have all the depth he needs to be successful. Part of that fix is the emergence of five newcomers.

Kentucky's five newcomers are getting some quality time on the floor early this season. The five have combined to play 1,936 minutes so far this season with Harrison, McKinney and Wyatt all earning starts. All five newcomers played and scored in UK's season opener.

UK added junior college transfer Amanda Paschal, who won a national championship at Gulf Coast State College her freshman season before sitting out last year due to injury. Kentucky also adds four true freshmen who were stars in high school in Dorie Harrison (6-2, F/C, Nashville, Tenn.), KeKe McKinney (6-1, G/F, Knoxville, Tenn.), Kameron Roach (5-6, G, Hopkins, S.C.) and Tatyana Wyatt (6-3, F, Columbus, Ga.). Mitchell describes all five as extremely athletic with a strong work ethic and all four are expected to see minutes this season.

#### **CATS HIT CENTURY MARK TWICE IN 2017-18**

Kentucky's best offensive showings have come against Sacramento State and Evansville. The Wildcats scored a season-best 101 points against Sacramento State, including a then-program record 31 first-quarter points. That record was broken against Evansville as UK scored 35 first-quarter points. The 35 points vs. UE is the most points scored in a quarter for UK since going to the four-quarter format in 2015-16.

The Wildcats' scored 100 or more points in two of its first nine games, marking the first time UK has done that to start a season since 2013-14. This was only the second time under Matthew Mitchell that UK has scored 100+ twice in its first nine games. Kentucky has scored 100+ under Mitchell 18 times and sit 18-0 in those games.

#### MITCHELL MOVES INTO ELITE SEC COMPANY

Kentucky's dominating 89-57 victory over Ole Miss on Jan. 26, 2017 was an historic one for Kentucky head coach Matthew Mitchell. The win was his 97th all-time in SEC play as a head coach, which ranked him 10th all-time on the SEC's career wins list. UK's win at Arkansas on Feb. 16 was Mitchell's 100th career SEC win.

Since arriving in Lexington in 2007, Mitchell has led Kentucky to unprecedented success. On top of leading UK to its first SEC Regular Season Championship in 30 years in 2012, Mitchell has four SEC Tournament title game appearances, nine top-four finishes in the league and has coached 18 all-conference performances, including four SEC Player of the Year honors.

Mitchell won his 250th game at Kentucky against Florida on Jan. 11, 2018. Including the storied history of the UK MBB program, he is the fifth Kentucky Basketball head coach to win 250 games with the Wildcats joining Adolph Rupp, Joe B Hall, Tubby Smith and John Calipari.

#### SHOOTING WORK CONTINUES TO PAY OFF

After the 2014-15 season, Coach Mitchell put a point of emphasis on Kentucky becoming a better shooting team, asking his Wildcats to increase their field goal percentage from that season - which was 38% - to 42-45%.

The 2015-16 team responded by putting in a ton of offseason work and working hard on their shooting during preseason practice. It worked as the Wildcats shot 45.5% from the field that season, which was the highest field-goal percentage for a UK team since 1989-90, while its 35.6% from 3 was the highest since 2002-03. Overall, UK ranked top-10 in single-season UK history in points, scoring margin and field goals made, while its 154 3-pointers made and 475 assists just missed the top 10 by two 3-pointers and five assists.

The Wildcats strong shooting continued last season as UK hit 42.7% from the field, which was the third highest field-goal percentage since 2005-06. UK hit 169 3s last year, which was the sixth most in a single season in program history.

#### AKHATOR, EPPS SELECTED IN WNBA DRAFT

Evelyn Akhator and Makayla Epps began their professional careers in the Women's National

#### CATS IN RECORD BOOK ...

#### Career 3PFG Made

- 1. Sara Potts, 271
- 2. Jennifer O'Neill, 197
- 3. A'dia Mathies, 177
- 4. Keyla Snowden, 1765. Stacey Reed, 175

#### 6. MACI MORRIS, 168

- 7. Jenny Pfeiffer, 162
- 8. Tiffany Wait, 115
- 9. Sam Mahoney, 113
- 10. Bria Goss, 112

#### **Career Blocks**

- 1. Sarah Elliott, 195
- 2. Victoria Dunlap, 178
- 3. Valerie Still, 156
- 4. Azia Bishop, 152
- 5. J. Humphrey, 107
- 6. Leslie Nichols, 102
- 7. Samarie Walker, 96
- 8. Laura Meadows, 95
- 9. ALYSSA RICE, 88
- 10. Rita Adams/Shantia Owen, 81

#### 1,000 Point Club

- 1. Valerie Still, 2,763
- 2. A'dia Mathies, 2,014
- 3. Victoria Dunlap, 1,846
- 4. Leslie Nichols, 1,797
- 5. Makayla Epps, 1,790
- 6. Samantha Mahoney, 1,601
- 7. Pam Browning, 1,598
- 8. Sara Potts, 1,563
- 9. Sarah Elliott, 1,502
- 10. Elisabeth Lukschu, 1,488
- 11. Selia "SeSe" Helm, 1,487
- 12. Stacey Reed, 1,482
- 13. Jennifer O'Neill, 1,449
- 14. Tiffany Wait, 1,445
- 15. Jodie Whitaker, 1,433
- 16. Kristi Cushenberry, 1,358
- 17. Belitta Croley, 1,339
- 18. Bria Goss, 1,318
- 19. Stacy McIntyre, 1,215
- 20. Maria Donhoff, 1,187
- 21. LaTonya McDole, 1,180
- 21. LaToriya McDole, 1,16
- 22. Lea Wise, 1,179
- 23. Patty Jo Hedges, 1,176
- 24. Jocelyn Mills, 1,170
- 25. MACI MORRIS, 1,149
- 26. Karen Mosley, 1,135
- 27. Janet Timperman, 1,08028. Tedra Eberhart, 1,071
- 29. Kim Denkins, 1,057
- 30. Debbie Miller, 1,031
- 31. Laura Meadows, 1,024 Janee Thompson, 1,024
- 33. Sandy Harding, 1,023
- --- TAYLOR MURRAY, 922

Basketball Association as both were selected in the 2017 WNBA Draft. Akhator was selected third overall by the Dallas Wings, becoming the highest draft pick in school history. Akhator is the third player in program history to be a first-round selection and the first since A'dia Mathies in 2013. Epps became the fifth Matthew Mitchell coached player to be selected, going 33rd overall to the Chicago Sky.

Akhator and Epps are the first Kentucky players selected in the WNBA Draft since DeNesha Stallworth was taken 25th overall in the 2014 draft. In his 10-year tenure with the Wildcats, Matthew Mitchell has had five players selected in the WNBA Draft. Victoria Dunlap was the second-ever UK player selected back in 2011, while Mathies was previously the highest pick in school history going 10th in 2013.

#### MITCHELL INKS 2 HIGH SCHOOL STARS TO NLIS

Matthew Mitchell continues to sign some of the best high school basketball players in the country to play at Kentucky as he inked high school stars Blair Green (Harlan, Ky.) and Rhyne Howard (Cleveland, Tenn.) to National Letters of Intent on Nov. 8.

Green is a four-start prospect by ESPN.com which ranks her as the ninth best wing in the 2018 class. Green had a great junior season for Harlan County High School averaging 23.1 points per game, 7.2 rebounds per game and hit 53.8% from the field, including 43.8% from 3.

All-Star Girl's Report ranks Howard as the eighth best player overall in the 2018 class while ESPN tabbed her the 10th best guard in the class. Howard averaged 19.6 points per game, 7.2 rebounds per game, 4.6 steals per game, 3.8 assists per game and 1.2 blocks per game as a junior at Bradley Central High School. She scored 647 points last year for the Bears, hitting 55 percent from the field, 40 percent from 3 and 74 percent from the free throw line.

#### HOWARD, GREEN ON NAISMITH HS WATCH LIST

Kentucky WBB signees Rhyne Howard (Cleveland, Tenn.) and Blair Green (Harlan, Ky.) have been named to the 2017 Naismith Girls' High School Watch List, which annually names the top player in high school basketball. Howard and Green are two of 50 players nationally to make the list. Howard was named to the mid-season top 25 in early January while both have been tabbed nominees for the 2018 McDonald's All-American Game.

#### THE MAGIC "80"

The Wildcats hold a remarkable 341-23 (.936) record since 1974 when scoring 80 points or more. The last loss came at South Carolin on Feb. 26, 2017 when the Cats fell 95-87 in the regular-season finale. UK is 95-5 (.950) under Mitchell when scoring 80 points or more, including a 3-0 mark this season.

#### **UK IN OVERTIME**

UK is 29-26 all-time in overtime games, including a 10-3 mark under Matthew Mitchell, who is 12-5 in his 11-year career as a head coach in OT.

#### KENTUCKY ALL-TIME

Kentucky is 797-530 (.600) in its 43rd year of varsity women's basketball, including 255-115 (.689) in 11 seasons under Matthew Mitchell. Win No. 750 came against Auburn on Jan. 17, 2016 in Memorial.

#### MITCHELL TURNS PROGRAM AROUND

In 2009-10, Coach Mitchell implemented the "40 minutes of dread" style of play. Although UK doesn't play that style as much anymore, it started 14 Kentucky on an impressive run of success.

- Recorded an impressive 222-83 overall record, including a 134-22 mark at home.
- Won 20-plus games every year, averaging 26.5 wins over the last seven years.
- · Advanced to a school-record eight straight NCAA Tournaments, including three Elite Eight trips during that span with 15 NCAA Tournament wins.
- · Nine top-four SEC finishes, including winning the SEC regular season title in 2012, its first in 30 years.
- Advanced to the SEC Tournament championship game four times
- Four SEC Player of the Year Award Winners
- Two SEC Freshman of the Year Winners

#### 20+ WIN SEASONS UNDER MITCHELL

The Wildcats have won 20 or more games 18 times in 43 years of varsity basketball, including a school-record eight in a row. It's important to note that UK had just 10 20-win seasons in its first 33 years of varsity women's basketball, but has eight in 10 seasons of the Matthew Mitchell era.

#### THE KENTUCKY WBB COACHING STAFF HAS ...

Combined the Kentucky women's basketball coaching staff has compiled over 80 years of experience at the Division I level, including coaching or playing in a combined 38 NCAA Tournaments with eight Final Fours, four national championships and a WNBA Championship. Elzy and Butts are in their second stint in Lexington after serving on Mitchell's staffs before. Butts was an associate head coach on Mitchell's first staff at Kentucky before Elzy joined the staff for four successful seasons. Dunn, who is a Women's Basketball Hall of Famer, has over 40 years of coaching experience, including three decades in the collegiate ranks.

#### RECAPPING THE 2016-17 SEASON

Kentucky is coming off a 22-11 record last season that saw the Wildcats make a school-record eighth straight appearance in the NCAA Tournament. The Wildcats also hosted the first and second rounds of the event for the fourth straight season. UK finished No. 18 in The Associated Press Top 25 and No. 25 in the USA Today/Coaches Top 25. It was the eighth straight season the Wildcats have finished inside the top 25 of both national listings. Mitchell's 2016-17 squad, which finished with the No. 14 overall RPI in the final NCAA RPI report, played the second-toughest schedule in the nation in 2016-17 with 25 of its 33 games being played against teams that finished in the top 100 of the NCAA RPI report. The Wildcats played 13 games against top-25 RPI teams with four wins, while it had six wins against RPI top 50 teams.

#### CATS TABBED TO WBCA ACADEMIC TOP 25

UK ended the 2016-17 season with a 3.492 team grade point average, which ranked 24th nationally in the Women's Basketball Coaches Association's Academic Top 25 Team Honor Roll. Kentucky is the only Southeastern Conference team to make the WBCA Academic Top 25 and one of only three teams to claim the honor while also sitting top 20 in the final Association Press Top 25.

Matthew Mitchell has put an emphasis on academics since arriving on campus as the Wildcats have had a 3.0 team GPA or better each of the last nine semesters. Last fall, the Wildcats posted a 3.517 team GPA, which was the highest GPA for a semester in the Mitchell era. UK followed that with a 3.464 team GPA in the spring with four players earning 4.0s. UK earned a 3.3 team GPA in the fall of 2017. Under Mitchell, 34 Wildcats have been

tabbed to the SEC Academic Honor Roll and 100 percent of Mitchell's players have received their degrees.

#### SIX CATS PLAYING OVERSEAS

Kentucky women's basketball currently has six alumnae who signed professional contracts to play overseas for the 2017-18 season.

- · Azia Bishop is playing for Feko Ilgaz in Turkey.
- Bria Goss is playing for Maccabi Raanana in Israel.
- · DeNesha Stallworth and Jennifer O'Neill are playing Artego Bydg. in Poland.
- · Janee Thompson is playing for Mark in
- · Evelyn Akhator is playing for Dynamo NR in
- Makayla Epps is playing for Hoops Club in Lebanon.

#### A WINNING INSTITUTION

Both the Kentucky men's and women's basketball team have been national contenders the past few years with great success on the court. UK has tallied a 579-139 combined record between its two programs since 2009-10. That record includes a 275-27 mark in Lexington. UK was one of three schools to have both men's and women's programs as a top four seed in the 2016 NCAA Tournament.

Both the UK men's and women's basketball teams have posted an eighth straight 20-win season in 2016-17. Kentucky is one of just three institutions (Duke and BYU) in the NCAA that have seen both their men's and women's basketball programs tally 20 or more wins in the last eight straight seasons.

#### MATTHEW AND JENNA MITCHELL DONATE \$1 MILLION TO UK ATHLETICS

In June of 2014, Coach Matthew Mitchell and his wife, Jenna, pledged \$1 million over the next 10 years to the University of Kentucky Athletics Department. The donation will provide UK Athletics \$100,000 per year over the next 10 years to be used for a variety of capital projects, including updates and renovations for football. The donation is the largest ever given by a UK athletics employee to the athletics department.

Matthew and Jenna have been very active in the Lexington community since arriving in Lexington. In October 2016, Matthew and Jenna were presented the Community Service Award by the Urban League of Lexington.

#### **RUPP ARENA CHOSEN FOR 3 STRAIGHT NCAA REGIONAL TOURNAMENTS**

For the first time since the women's basketball Final Four in 1986, Rupp Arena and the University of Kentucky hosted the NCAA regional tournament in 2016 and 2017 and will again 2018 for women's basketball. In 2018, Lexington will again play host at Rupp Arena, joined by Albany, N.Y. (Times Union Center), Kansas City, Mo. (Sprint Center) and Spokane, Wash. (Spokane Veterans Memorial Arena), with regional play taking place March 23-26.

#### WHEN WAS THE LAST TIME ...

#### **SCORING**

A player scored 40+ points: 42, Makayla Epps vs. Miss. State, 1-12-15
A player scored 30+ points: 35, Maci Morris at South Carolina, 2-18-18
A player scored 25+ points: 35, Maci Morris at South Carolina, 2-18-18
A player scored 20+ points: 20, Maci Morris at Ole Miss, 2-22-18

Player came off the bench to score 20 or more points: 20, Tatyana Wyatt vs. Evansville, 12-5-17

**Two players score 20 or more points in a game:** 22 by Maci Morris/ 23 Taylor Murray, at Missouri, 2-8-18

Three players had 20 or more points in a game: vs. Morehead St., 11-18-15 (28, Alexis Jennings; 22, Janee Thompson; 21 Makayla Epps)

Two players score 30 points or more in a game: n/a

A player record five or more consecutive 20-plus point games: 5 by Maci Morris (22 at Missouri, 2-8-18; 21 at Miss. State, 2-11-18; 20 vs. Arkansas, 2-15-18; 35 at South Carolina, 2-18-18; 20 at Ole Miss, 2-22-18)

A player record four or more consecutive 20-plus point games: 5 by Maci Morris (22 at Missouri, 2-8-18; 21 at Miss. State, 2-11-18; 20 vs. Arkansas, 2-15-18; 35 at South Carolina, 2-18-18; 20 at Ole Miss. 2-22-18)

A player record three or more consecutive 20-plus point games: 5 by Maci Morris (22 at Missouri, 2-8-18; 21 at Miss. State, 2-11-18; 20 vs. Arkansas, 2-15-18; 35 at South Carolina, 2-18-18; 20 at Ole Miss. 2-22-18)

A player record back-to-back 20-plus point games: 5 by Maci Morris (22 at Missouri, 2-8-18; 21 at Miss. State, 2-11-18; 20 vs. Arkansas, 2-15-18; 35 at South Carolina, 2-18-18; 20 at Ole Miss. 2-22-18)

A player record back-to-back 30-plus point games: Makayla Epps 31 vs. S. Carolina, 3-4-17; 30 vs. Belmont, 3-17-17

A player score 15 or more points in the 1st half: 16, Maci Morris at South Carolina, 2-18-18

A player score 15 or more points in the 2nd half and OT: 19, Maci Morris at South Carolina, 2-18-18

A player score 20+ points in the 1st half: 20, Taylor Murray vs. Sacramento State, 11-10-17

A player score 20+ points in the 2nd half and OT: 22, Evelyn Akhator vs. Miss. State, 2-23-17

A player hit a last-second shot to win the game: Makayla Epps vs. Mississippi State, 2-23-17 (hit the game-winning basket with 8.7 remaining in the contest to put Kentucky up 77-75 in OT)

A freshman score 25 points or more: 27, Alexis Jennings vs. Tennessee State, 12-28-14

All five starters in double figures: vs. Oklahoma, 3-21-16 No player scored in double figures: vs. LSU, 1-16-03

#### **DOUBLE-DOUBLES**

A player record a double-double: Taylor Murray (12pts/10asts), at Ole Miss, 2-22-18

10-20 Game: Evelyn Akhator (14pts/23rebs), vs. Ohio State, 3-19-17
20-20 Game: Valerie Still (42 pts/20 rbs) vs. Charleston, 12-19-82
20-10 Game: Taylor Murray (20pts/10asts), vs. Alabama, 1-25-18
30-10 Game: Victoria Dunlap (33 pts/18 rbs) vs. Butler, 11-15-09
More than one player with a double-double in the same game:
Evelyn Akhator (20 pts/11 rbs) and Taylor Murray (11 pts/13 rbs) at LSU, 1-19-17

Three players with a double-double in the same game: Alexis Jennings (28pts/13rebs), Evelyn Akhator (12pts, 16rebs), Makayla Epps (21pts, 11rebs,12asts) vs. Morehead State, 11-18-15

A player record back-to-back double-doubles: Makenzie Cann (2) (15pts/10rebs) at Wash. State, 11-19-17; (15pts/10rebs) vs. Morehaed State, 11-22-17

More than one player record back-to-back double-doubles: Victoria Dunlap (11 pts/12 rbs) and Eleia Roddy (13 pts/10 rbs) vs. NCAT, 1-1-09; Victoria Dunlap (20 pts/15 rbs) and Eleia Roddy (11 pts/10

rbs) vs. Miami (Ohio), 1-3-09

**Double-Double in Points and Rebs:** Alyssa Rice (11pts/12rebs), at Miami (Fla.), 12-10-17

**Double-Double in Points and Assists:** Taylor Muray (12 pts/10 ast) at Ole Miss, 2-22-18

**Double-Double in Points and Blocks:** n/a

**Double-Double in Points and Steals:** Leslie Nichols (18 pts/11 steals) vs. Louisville, 2-14-86

A player record four or more consecutive double-doubles: 5 by Evelyn Akhator (10pts/14rebs) vs. Washington, 3-25-16, (18pts/10rebs) vs. Miami, 11-11-16, (28pts/13rebs) vs. Albany, 11-12-16, (17pts/11rebs) vs. New Hampshire, 11-17-16, (12pts/14rebs) at Colorado, 11-19-16

A player record five or more consecutive double-doubles: 5 by Evelyn Akhator (10pts/14rebs) vs. Washington, 3-25-16, (18pts/10rebs) vs. Miami, 11-11-16, (28pts/13rebs) vs. Albany, 11-12-16, (17pts/11rebs) vs. New Hampshire, 11-17-16, (12pts/14rebs) at Colorado, 11-19-16

A player record a triple-double in a game: (2nd in school history)
Makayla Epps, vs. Morehead State, (21pts, 12ast, 11 rebs) 11-18-15

A player record a perfect game (at least five FGs made): Makayla Epps vs. Middle Tennessee, 12-12-14 (6-of-6 FGs)

**5 or more players score in double figures:** 5 vs. Arkansas (2-15-18) - Harrison (10), Wyatt (11), Rice (13), Morris (20), McKinney (11)

6 or more players score in double figures: 6 vs. New Hampshire (11-17-16) - Makenzie Cann (20), Eveyln Akhator (17), Makayla Epps (14), Jessica Hardin (11), Alyssa Rice (10), Maci Morris (10)

7 or more players score in double figures: 8 vs. Lipscomb (11-21-13) - Stallworth (14), Walker (10), Thompson (16), Goss (18), Evans (12), O'Neill (11), Pinkett (15), Harper (12)

#### FIELD GOALS

Made 12 FG in a game: 13, Maci Morris at South Carolina, 2-18-18
Made 13 FG in a game: 13, Maci Morris at South Carolina, 2-18-18
Made 14 FG in a game: 18, Makayla Epps vs. Mississippi State, 1-12-15
Made 15 FG in a game: 18, Makayla Epps vs. Mississippi State, 1-12-15
Made 16 FG in a game: 18, Makayla Epps vs. Mississippi State, 1-12-15
Made 17 FG in a game: 18, Makayla Epps vs. Mississippi State, 1-12-15
Made 18 FG in a game: 18, Makayla Epps vs. Mississippi State, 1-12-15

#### FIELD GOALS ATTEMPTED

Attempted 29 FG in a game: 30, Makayla Epps vs. Miss. State, 1-12-15 Attempted 28 FG in a game: 30, Makayla Epps vs. Miss. State, 1-12-15 Attempted 26 FG in a game: 26, Maci Morris vs. Cal, 12-21-17 Attempted 25 FG in a game: 26, Maci Morris vs. Cal, 12-21-17 Attempted 24 FG in a game: 26, Maci Morris vs. Cal, 12-21-17 Attempted 23 FG in a game: 23, Maci Morris at South Carolina, 2-18-18 Attempted 22 FG in a game: 23, Maci Morris at South Carolina, 2-18-18 Attempted 21 FG in a game: 23, Maci Morris at South Carolina, 2-18-18 Attempted 20 FG in a game: 23, Maci Morris at South Carolina, 2-18-18

#### THREE-POINTERS

A player with 5 in a game: 5, Maci Morris at South Carolina, 2-18-18
A player with 6 in a game: 6, Makenzie Cann, vs. New Hamp., 11-17-16
A player with 7 in a game: \*7, Sara Potts vs. Chattanooga, 3-20-05 (7-14)
Attempted 10 or more in a game: 10, Jennifer O'Neill vs. Vandy, 3-5-15

#### **FREE THROWS**

Made 10 FT in a game: 10, Taylor Murray at Missouri, 1-30-16
Made 11 FT in a game: 12, Makayla Epps at Ole Miss, 01-21-16
Made 12 FT or more in a game: 12, Makayla Epps at Ole Miss, 01-21-16
Attempted 10 FT in a game: 10, Makayla Epps vs. Vandy, 2-5-17
Attempted 11 FT in a game: 12, Evelyn Akhator, vs. Wash. St., 12-21-16
Attempted 12 FT in a game: 12, Evelyn Akhator, vs. Wash. St., 12-21-16
Attempted 15 or more FTs in a game: 15, Makayla Epps vs. Miami,

#### WHEN WAS THE LAST TIME ...

11-11-16

Hit 100% (10 or more attempts): Taylor Murray, 01-30-17 (10-10) at Missouri

#### REBOUNDS

A player with 10+ rebounds: 12, KeKe McKinney at Arkansas, 1-29-18 A player with 11+ rebounds: 12, KeKe McKinney at Arkansas, 1-29-18 A player with 12+ rebounds: 12, KeKe McKinney at Arkansas, 1-29-18 A player with 13+ rebounds: 23, Evelyn Akhator vs. Ohio St., 3-19-17 A player with 14+ rebounds: 23, Evelyn Akhator vs. Ohio St., 3-19-17 A player with 15+ rebounds: 23, Evelyn Akhator vs. Ohio St., 3-19-17 A player with 16+ rebounds: 23, Evelyn Akhator vs. Ohio St., 3-19-17 A player with 17+ rebounds: 23, Evelyn Akhator vs. Ohio St., 3-19-17 A player with 18+ rebounds: 23, Evelyn Akhator vs. Ohio St., 3-19-17 A player with 19+ rebounds: 23, Evelyn Akhator vs. Ohio St., 3-19-17 A player with 20+ rebounds: 23, Evelyn Akhator vs. Ohio St., 3-19-17 A player with 21+ rebounds: 23, Evelyn Akhator vs. Ohio St., 3-19-17 A player with 25+ rebounds: \*27, Valerie Still vs. National College, 2-9-82 A player with back-to-back games with 15+ rebounds: Evelyn Akhator 15 rebs at Alabama (1-12-17); 16 rebs vs. Georgia (1-15-17)

10+ Rebs in three consecutive games: 3, Evelyn Akhator (3-4-17 to 3-19-17)

10+ Rebs in four consecutive games: 5, Evelyn Akhator (3-25-16 -11-19-16)

10+ Rebs in five consecutive games: 5, Evelyn Akhator (3-25-16 -11-19-16)

10+ Rebs in six consecutive games: 7, Eleia Roddy (2008) Two players grab 10+ rebounds in a game: 11, Akhator; 13, Murray at LSU, 1-19-17

Three players grab 10+ rebounds in a game: 16, Akhator; 13, Jennings; 11, Epps vs. Morehead State, 11-18-15

#### ASSISTS

A player with 8 or more assists in a game: 10, Taylor Murray at Ole Miss, 1-25-18

A player with 9 or more assists in a game: 10, Taylor Murray at Ole Miss, 1-25-18

A player with 10 or more assists in a game: 10, Taylor Murray at Ole Miss, 1-25-18

A player with 11 or more assists in a game: 11, Taylor Murray vs. Florida, 2-19-17

A player with 12 or more assists in a game: 12, Makayla Epps vs. Morehead State, 11-18-15

#### BLOCKS

A player with 5 or more blocks in a game: 5, Dorie Harrison vs. Evansville, 12-5-17

A player with 6 or more blocks in a game: 6, Alexis Jennings vs. Oklahoma, 3-21-16

A player with 7 or more blocks in a game: \*7, DeNesha Stallworth vs. Texas A&M, 2-18-13

A player with 5 steals in a game: 5, Taylor Murray vs. Auburn, 2-1-18 A player with 6 steals in a game: 7, Taylor Murray at Vandy, 1-15-18 A player with 7 steals in a game: 7, Taylor Murray at Vandy, 1-15-18 A player with 8 steals in a game: 9, A'dia Mathies vs. Neb.-Omaha, 11-23-11 A player with 9 steals in a game: 9, A'dia Mathies vs. Neb.-Omaha, 11-23-11 A player with 10 steals in a game: 10, Erica Jackson vs. EKU, 2-16-99 A player with 11 or more steals in a game: \*11, Leslie Nichols vs. Louisville, 2-14-86

#### **MINUTES**

Played every minute of a game: 40 Taylor Murray vs. LSU, 2-4-18 **16** Played over 40 minutes: 44, Makayla Epps/Evelyn Akhator vs. Miss. State, 2-23-17

Played over 45 minutes: 45, Makayla Epps & Makenzie Cann at Louisville, 12-4-16

Played over 50 minutes: 51, Kastine Evans vs. Baylor - 4OT, 12-6-13

#### **FOULS**

Four or more UK players foul out in a game: Jennifer Humphrey, Sarah Elliott, Chanté Bowman, Brittany Edelen vs. Louisville, 12-3-06

#### THE LAST TIME KENTUCKY...

Won a game by 20 or more pts: +21 (78-57) vs. Arkansas, 2-15-18 Won an SEC game by 20 or more pts: +21 (78-57) vs. Arkansas, 2-15-18 Won a game by 30 or more pts: +38 (100-62) vs. Evansville, 12-5-17 Won an SEC game by 30 or more pts: +32 (89-57) vs. Ole Miss, 1-26-17 Won a game by 40 or more pts: +49 (92-53) vs. UNH, 11-17-16 Won an SEC game by 40 or more points: +44 (97-53) vs. Auburn, 1-20-13 Won a game by 50 or more pts: +54 (85-31) vs. UNC Asheville, 3-19-16 Won an SEC game by 50 or more pts: \*+53 (100-47) vs. Miss. State, 1-17-13

Won a game by 60 or more pts: +68 (92-24) vs. Jackson St., 11-29-15 Won a game by 70 or more pts: +75 (100-25) vs. Jacksonville St., 11-15-11

Scored 100 pts or more in a game: 100 vs. Evansville, 12-5-17 Scored 100 pts or more in an SEC game: 108 vs. Ole Miss, 2-13-14 Scored 90 points or more in a game: 100 vs. Evansville, 12-5-17 Scored 90 points or more in three straight games: 96 vs. Wagner, 11-10-13; 103 vs. Georgia Southern, 11-13-13; 96 vs. Central Michigan, 11-17-13

Scored 90 points or more in four straight games: 4 - 96 vs. Wagner, 11-10-13; 103 vs. Georgia Southern, 11-13-13; 96 vs. Central Michigan, 11-17-13, 116 vs. Lipscomb 11-12-13

Scored 80 points or more in a game: 100 vs. Evansville, 12-5-17 Scored 50 points or more in the first half: 55 vs. Evansville, 12-5-17 Scored 50 points or more in the second half: 50 vs. Florida, 3-4-16 Scored 60 points or more in first half: 60 vs. Grambling, 12-29-13 Scored 60 points or more in second half: 60 vs. Ole Miss, 2-13-14 Lost a game by 20 or more points: -24 (87-63) vs. UofL, 12-17-17 Lost a game by 30 or more points: -30 (93-63) vs. South Carolina, 3-5-16 **Lost a game by 40 or more points:** -44 (39-83) vs. Tennessee, 1-27-2001 Lost an SEC game by 40 or more pts: -44 (39-83) vs. Tennessee, 1-27-01 Lost a game by 50 or more points: -72 (38-110) vs. Tennessee, 1-21-01 Lost a game by 60 or more points: -72 (38-110) vs. Tennessee, 1-21-01 Lost a game by 70 or more points: -72 (38-110) vs. Tennessee, 1-21-01 Allowed 100 points: 130 by Baylor, 12-6-13

Allowed 90 or more points: 90 by Baylor, 11-30-17 Scored fewer than 50 points: 42 vs. Georgia, 1-7-17 Scored fewer than 40 points: 36 vs. LSU, 12-18-2005 Scored fewer than 25 points in a half: 20 (1st) vs. South Carolina, 1-21-18 Scored fewer than 20 points in a half: 20 (1st) vs. South Carolina, 1-21-18 Held opponent to 50 points or fewer: 48 vs. Auburn, 2-1-18

Held opponent to 40 points or fewer: 34 vs. Gardner-Webb, 11-12-17 Held opponent to 30 points or fewer: 24 by Jackson St., 11-29-15 Held opponent to 20 pts or fewer in the 1st half: 18 at Florida, 1-11-18 Held opponent to 20 pts or fewer in the 2nd half: 18 vs. Gardner-Webb,

Held SEC opp. to 20 pts or fewer in the 1st half: 18 at Florida, 1-11-18 Held an opponent to 10 points or fewer in the first half: \*9 by Charleston Southern, 12-10-04

Held an opponent to 10 points or fewer in the second half: \*7 by Jackson St., 11-29-15

Won a game after trailing at the half: at Wash. State, 11-19-17 (35-34) Won a game after trailing 10+ at the half: at Arizona St., 11-15-15 (29-17) Won an SEC game after trailing at the half: vs. Miss. ST., 2-23-17, (31-30) Won after trailing at the half at home: vs. Miss. State, 2-23-16 (31-30)

#### WHEN WAS THE LAST TIME ...

```
Won a game after trailing at the half on the road: at Wash. State,
    11-19-17 (35-34)
Scored 100 or more points and lost: n/a
Scored 80 points or more and lost: at S. Carolina, 2-26-175 (95-87)
Scored 50 points or fewer and won: 48 vs. Louisville, 12-2-12
Game decided by one point: vs. Tennessee, 1-25-16 (W, 64-63)
Game decided by two points: vs. LSU, 2-4-18 (L, 72-70)
Game decided by three points: vs. Florida, 1-11-18 (56-53)
Shot 50 percent or better vs. non-conference opponent: 64.7% (33-
    of-51) vs. Alabama, 1-25-18
Shot 50% or better vs. SEC opponent: 50.0% (30-of-60) at Missouri,
    2-8-18
Shot 50 percent or better in consecutive games: two - LSU (51.9%)
    2-4-18; Missouri (50.0%) 2-8-14
Shot 55 percent or better: 64.7 vs. Alabama, 1-25-18
Shot 60 percent or better: 64.7 vs. Alabama, 1-25-18
Shot 70 percent or higher in a half: 72.0 (2nd half) vs. Alabama, 1-25-18
Shot 60 percent or higher from 3: 61.1 vs. Colorado, 11-22-15
Shot 30 percent or lower: 25.6 vs. Cal, (18-of-68), 12-21-17
Shot 20 percent or lower: 20.0 vs. Georgia, (12-of-60), 3-02-07
Shot 15% or lower in a half: 13.6 (1st half) vs. USC (3-of-22), 3-2-08
Held an opponent to lower than 30 percent: 27.8% (15-of-54) by
    Georgia, 1-7-18
Held an opponent to lower than 20 percent: 15.6% (7-of-45)
    by Jackson State, 11-29-15
Held an opponent to lower than 15 percent in a half: 4.2% (2nd half)
    vs. Jackson State, 11-29-15
Opponent shot 50 percent or better: 55.3% by Missouri (26-of-47),
```

2-8-18

Opponent shot 60 percent or better: 60.4% by South Carolina (32-of-53), 1-21-18

Opponent shot 50 percent or better in consecutive games: Two straight - Florida, 58.0% (29-of-50), 1-31-16; South Carolina, 52.0% (26-of-50), 2-4-16

Did not hit a 3-pointer: vs. Middle Tenn., 12-9-16 (0-of-9)
Held opponent without a 3-pointer: Texas A&M (0-3), 2-28-16
Held consecutive opponents without a 3-pointer: Delaware State,
11-10-12 (0-of-0) and Baylor, 11-13-12 (0-3)

Opponent hit 10 or more 3-pointers: 10 by Ole Miss, 2-22-18 Hit 10 or more 3-pointers: 11 at Baylor, 11-30-17

Hit 11 or more 3-pointers: 11 at Baylor, 11-30-17

Hit 12 or more 3-pointers: 12 vs. New Hampshire, 11-17-16

Hit 13 or more 3-pointers: \*14 vs. Mississippi State, 1-8-12 (14-of-30)

Pulled down 60 or more rebounds: \*67 vs. Morehead State, 11-18-15

Pulled down 65 or more rebounds: \*67 vs. Morehead State, 11-18-15

Had 20 or more Reb. than Opp: 25 vs. Marshall, 11-26-17 (47-22)

Had 30 or more assists in a game: 32 vs. Morehead St., 11-18-15

Had 20 or more assists in a game: 20 vs. LSU, 2-4-18

Had 20 or more assists in three straight games: 4 - 32 vs. Morehead St.,11-18-15; 24 vs. Colorado 11-22-15; 26 vs. Eastern Michigan 11-25-15; 22 vs. Jackson State 11-29-15

Had 20 or more assists in four straight games: 32 vs. Morehead St., 11-18-15; 24 vs. Colorado 11-22-15; 26 vs. Eastern Michigan 11-25-15; 22 vs. Jackson State 11-29-15

Had 20 or more assists in five straight games: 26 vs. Louisville (2/23/82); 25 vs. Alabama (2/26/82); 29 vs. LSU (2/27/82), 27 vs. Tennessee (2/28/82) and 24 vs. Illinois (3/14/82)

Had 19 or more blocks in a game: \*19 vs. North Carolina A&T, 12-6-05 Had 10 or more blocks in a game: 10 vs. Evansvillee, 12-5-17 Opponent had 10 or more blocks in a game: 10 vs. Ohio State, 3-19-17

Had 10 or more steals in a game: 16 vs. Auburn, 2-1-18

Had 20 or more steals in a game: 24 vs. Georgia Southern, 11-13-13 Had 25 or more steals in a game: \*28 vs. West Virginia, 12-12-93 Opponent had 10 or more steals in a game: 10 by LSU, 2-4-18

Forced 30 or more turnovers in a game: 37 vs. Jackson State, 11-29-15
Forced 30 or more turnovers in an SEC game: 31 vs. Tennessee, 3-3-13
Forced 40 or more turnovers in a game: \*49 vs. ARK-Pine Bluff, 12-11-11
Committed 30 or more turnovers in a game: 30 at Florida, 1-31-16
Committed 30 or more turnovers and won: 34 vs. Green Bay, 3-19-12
Committed five turnovers or fewer: 5 vs. New Hampshire, 11-17-16
Committed 10 turnovers or fewer in a non-con game: 6 vs. Evansville, 12-5-17

Committed 10 turnovers or fewer in an SEC game: 10 vs. Arkansas, 2-15-18

**Opponent committed fewer than 10 turnovers:** 7 by Arkansas, 2-15-18 **Attempted 40 FT:** 42 vs. Tennessee St., 3-20-15

Attempted fewer than five FT: 4 vs. South Carolina, 1-13-11

Made 30 FT: 31 vs. Tennessee St., 3-20-15

Made 40 FT: 49\* vs. Baylor, 12-6-13

Hit 100 percent from the free-throw line (min. 10 made): \*12-of-12 vs. Missouri, 1-13-13

Won an overtime game: vs. Miss. State, 2-23-17, (78-75) (H) 10T Lost an overtime game: vs. Arizona State, 12-11-16 (73-71) (A) 10T Played a double-overtime game: vs. Miss. State, 2-12-15 (92-90) (H) Played a triple-overtime game: vs. Baylor, 12-6-13 (133-130) (N) 40T Played a quadruple-overtime game: vs. Baylor, 12-6-13 (133-130) (N) 40T Started three freshmen in a game: (Evans, Conwright, Drake) vs. UTC,

Started four freshmen in a game: (Mendeng, Helm, Hawthorne, Stoglin) vs. Tennessee, 1-27-2001

**Defeated a Top-5 opponent:** 2-23-17 - #22/rv UK 78 - #3/2 vs. Miss. State 75 (OT) (H)

**Defeated a Top-10 opponent:** 2-23-17 - #22/rv UK 78 - #3/2 vs. Miss. State 75 (OT) (H)

**Defeated a Top-25 opponent:** 2-23-17 - #22/rv UK 78 - #3/2 vs. Miss. State 75 (OT) (H)

Defeated a Top-25 non-conference opponent at home: 12-1-16 - #17 UK 82 - #12 Oklahoma 68 (H)

Defeated a Top-25 non-conference opponent on the road: 11-15-15 - #17/18 UK 68 - #15/15 Arizona State 64 (A)

Defeated a Top-25 opponent at a neutral site: 3-4-16 #13/13 UK 92 - #25/24 Florida 69 (N) - SEC Tournament Quarterfinals

Defeated a Top-10 SEC opponent at home: 2-23-17 - #22/rv UK 78 - #3/2 vs. Miss. State 75 (OT) (H)

Defeated a Top-25 SEC opponent at home: 2-23-17 - #22/rv UK 78 - #3/2 vs. Miss. State 75 (OT) (H)

Defeated a Top-25 opponent on the road: 2-18-16 - #16/16 UK 83 - #14/14 Mississippi State 60 (A)

Defeated a Top-25 SEC opponent on the road: 2-18-16 - #16/16 UK 83 - #14/14 Mississippi State 60 (A)

Defeated a Top-10 opponent on the road: 12-7-14 - UK 77 - #7/7 Louisville 68 (A)

**Defeated a Top-10 SEC opponent on the road:** 2-16-14 - UK 75 - #8/8 Tennessee 71 (A)

Was defeated by an unranked opp. (while ranked) at home: vs. Texas A&M (77-68), 1-8-17 (#24/rv)

Was defeated by an unranked opp. (while ranked) on the road: at Miami (Fla.) (54-65), 12-10-17 (#20/23)

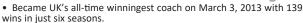
Was defeated by an unranked opp. (while ranked) at a neutral site: vs. Illinois (77-71), 11-27-14 (#9/10)

\* Denotes a school record

# Head Coach Matthew Mitchell

## **UK's All-Time Winningest Coach**

## 11th Season at Kentucky



- Including the storied history of the UK MBB program, he is the fifth Kentucky Basketball head coach to win 250 games with the Wildcats joining Adolph Rupp, Joe B Hall, Tubby Smith and John Calipari.
- Has 108 career SEC wins, which ranks 11th most in league history
- Two-time AP SEC Coach of the Year (2010 & 2012).
- Led UK to postseason event every season. (2 WNIT, 8 NCAA)
- School-record eight consecutive NCAA Tournament appearances.
- Three NCAA Elite Eight finishes. (2010, 2012 and 2013) Five Sweet 16 appearances. (2010, 2012, 2013, 2014, 2016)
- Led UK to its first SEC Regular Season Championship in 30 years during the 2011-12 season.
- Nine top-four finishes in the SEC in his 10 seasons.
- Four SEC Tournament title game appearances in the last six years. (2010, 2011, 2013, 2014)
- 132 consecutive appearances in the AP Top 25 poll from 2009-10 to 2016-17 (eighth longest streak in poll history.)
- School-record eight straight 20-win seasons.
- Compiled an impressive 155-35 (.815) mark at home (includes Rupp). Led UK to a school-record 30 wins in 2012-13.
- Led UK to a school-record 13 SEC wins in 2011-12 and 2012-13.
- Sixteen NCAA Tournament wins.
- Forty-seven wins over ranked opponents, including 16 over top 10.
- Eight top-20 recruiting classes, including the nation's fifth-ranked class in 2009-10 and 2012-13 and 18th-ranked class in 2017-18.
- Has coached 18 All-Conference Performers, including two who were named SEC Player of the Year in Victoria Dunlap (twice) and A'dia Mathies (twice), two who were SEC Freshman of the Year winners in A'dia Mathies and Bria Goss, and two SEC (Co) 6th Women of

the Year winners in Keyla Snowden and Jennifer O'Neill (2014 and 2015).

- A UK player won the AP SEC Player of the Year 4 straight years, the 1st SEC school to accomplish that feat.
- Under his leadership, 34 different players have been named to the SEC Academic Honor Roll, seven have been All-SEC Freshmen honorees, three were named All-Americans, including just the second State Farm/WBCA All-American in school history in Victoria Dunlap and one player (Chelsea Chowning) was named an Academic All-American, the first in school history.

  • Five WNBA draft picks, including three in the first round - Dunlap was UK's first WNBA first round draft
- pick when she was chosen as the 11th overall pick in the 2011 WNBA Draft and A'dia Mathies was selected 10th overall by the Los Angeles Sparks in the 2013 draft. Last year, Evelyn Akhator became UK's highest ever pick when she went third overall to the Dallas Wings before Makayla Epps went 33rd overall to Chicago. DID YOU KNOW?
- Coach Mitchell and his three brothers (David, Mark, Stephen) are all Eagle Scouts.
- Named an honorary Rotarian in the Lexington chapter in 2011.
- Has three daughters, Lacy Lea Arant, Saylor Rose and Presley Blue ... Lacy is a 2012 graduate of Mississippi State ... Daughter, Saylor Rose, is named after former Wildcat, Victoria Essence Rose Dunlap.
- Became a grandfather in October 2017 as Lacy and her husband Stephen had their first son.
- Used to be the lead singer of a band called "Coach Mitchell and the B Team" and is now the lead singer of "Matthew Mitchell and the Go Big Blue Band" which played prior to the football team's season opener at The New CWS.
- · Gave \$100,000 of his new seven-year contract (May, 2012) back to the University of Kentucky for academic purposes.
- In 2014, pledged \$1 million over the next 10 years to UK Athletics through the Mitchell Family Foundation.
- In 2016, Matthew and Jenna were presented the Community Service Award by the Urban League of Lexington.

Υ	ear	School	Pos.	Record	SEC	Postseason
1	7-18	Kentucky	Head Coach	14-15	6-9	n/a
1	.6-17	Kentucky	Head Coach	22-11	11-5	NCAA Second Round/SEC Semifinals
1	5-16	Kentucky	Head Coach	25-8	10-6	NCAA Sweet 16/SEC Semifinals
1	4-15	Kentucky	Head Coach	24-10	10-6	NCAA Second Round/SEC Semifinals
1	3-14	Kentucky	Head Coach	26-9	10-6	NCAA Sweet 16/SEC Tournament Finals
1	2-13	Kentucky	Head Coach	30-6	13-3	NCAA Elite Eight/SEC Tournament Finals
1	1-12	Kentucky	Head Coach	28-7	13-3	NCAA Elite Eight/SEC Regular Season Champions
1	0-11	Kentucky	Head Coach	25-9	11-5	NCAA Second Round/SEC Tournament Finals
10	9-10	Kentucky	Head Coach	28-8	11-5	NCAA Elite Eight/SEC Tournament Finals
0	8-09	Kentucky	Head Coach	16-16	5-9	WNIT Second Round
10	7-08	Kentucky	Head Coach	17-16	8-6	<b>WNIT Quarterfinals/SEC Tournament Semifinals</b>
0	6-07	Morehead St.	Head Coach	14-16		Third-place OVC finish
10	5-06	Morehead St.	Head Coach	16-13		OVC Tournament Semifinals
10	4-05	Kentucky	Asst. Coach	18-16		WNIT final four
10	3-04	Kentucky	Asst. Coach	11-17		-
10	12-03	Florida	Asst. Coach	9-19		-
10	1-02	Florida	Asst. Coach	18-11		NCAA Tournament
2	000-01	Florida	Asst. Coach	24-6		NCAA Tournament
I 1	.999-00	Tennessee	Grad. Asst.	33-4		NCAA Runner-up

#### MITCHELL VS. OPPONENTS

Alabama	UK 12-2	Overall 12-2
Alabama A&M	2-0 1-0	2-0 1-0
Albany. Alcorn State Appalachian State	1-0	1-0
Arizona State	1-1	1-0 1-1
Arkansas Pine-Bluff	13-1 2-0	13-1 2-0
Auburn	12-3	12-3 4-1
Baylor	2-3	2-3
Belmont	2-0	2-0 1-0
Binghamton	1-0	1-0 1-0
Boston	1-0	1-0
Cal	0-1 	0-1 1-0
Control Michigan	2-0	2-0 1-0
Chattanooga. Cincinnati College of Charleston Colorado.	2-0	2-0
College of Charleston	<del>-</del> 1-1	1-0 1-1
Connecticut	U-Z	0-2 1-1
Delaware	1-0	1-0
Delaware Delaware State. DePaul. Duke	1-0 2-0	1-0 2-0
Duke	2-4	2-4 1-1
Eastern Illinois		3-1
Eastern Kentucky	 1-0	3-1 1-1
Eastern Michigan	1-0	1-1 0-1
Florida	12-4	12-5
Florida Atlantic		1-0 1-0
Florida A&M. Furman Gardner-Webb. Georgia Georgia Gouthern. George Washington. Gonzaga Grambling State Green Bay. Hampton. High Point	1-0	1-0 1-0
Georgia	9-8	9-8
George Washington	1-0 1-1	1-0 1-1
Gonzaga	1-0 1-0	1-0 2-0
Green Bay	1-0	1-0
		1-0 1-0
Illinois	0-1	0-1 1-1
Jackson State	1-0	1-0
Jackson State Jacksonville State James Madison	1-0	4-1 1-0
Kentucky Christian		1-0 1-0
Liberty	2-0	2-0
Long Island	8-9	1-0 8-9
Louisville	6-5 2-0	6-5 2-0
Marshall	1-0	1-2 0-1
McNeese State	2-0	2-0
McNeese State Miami (Fla.) Miami Ohio.	1-1 4-0	1-1 4-0
Michigan	0-2	0-2 1-0
Middle Tennessee	6-3	6-3
Minnesota Mississippi State Mississippi Valley State	0-1 12-2	0-1 12-3
Mississippi Valley State	2-0	2-0 5-2
Montana	1-0	1-0
Morehead State	8-0 1-0	8-0 2-3
Navy	1-0 1-0	1-0 1-0
Nebraska Omaha	1-0	1-0
New Hampshire	1-0 1-0	1-0 1-0
North Carolina	2-0 0-1	2-0 0-1
North Carolina A&T Notre Dame Ohio State	1-0	1-0
Ohio State	1-1 0-1	1-1 0-1
OklahomaOle Miss	3-1	3-1 9-3
Old Dominion	0-1	0-1
Pepperdine		1-0 1-0
Radford	1-0	1-0 1-0
Sacramento State	1-0	1-0
Samford Sam Houston State South Alabama.	1-0	3-3 1-0
South Carolina	10-15	1-0 10-15
South Carolina-Upstate	2-0	2-0
South Florida		1-0 1-3
Syracuse	2-0 1-0	2-0 1-0
Tennessee	5-14	5-14 2-0
Tennessee-Martin	2-0	5-2
Tennessee State	3-0 2-0	3-0 3-4
Texas A&M	0-1 4-4	0-1 4-4
UC Santa Barbara	3-0	3-0
UNC Asheville	12-5	1-0 12-5
Virginia Tech	 1-0	0-1 1-0
Washington	0-1	0-1
Washington State	0-2	2-0 0-3
William & Mary	0-1	1-0 0-1
Wright State	1-0	1-0 1-0
Xavier	0-2	0-3
Yale	1-0 <b>255-115</b>	1-0 <b>285-144</b>

## MISCELLANEOUS STATS

LEADING SCORER		20-PLUS REBOUNDING GAM	1ES		SP	ECIALTY ST	TATS		
Taylor Murray	7	TBD		PP - Points in the paint	; POT - Poin	ts off turn	overs; 2nd -	- Second-ch	nance
Maci Morris	18			FB - Fast break points;			,		
Alyssa Rice	2	SEASON DOUBLE-DOUBLES		. z . ast z. can points,	J. J. 20.1011	pot5			
Tatyana Wyatt	1	Makenzie Cann	2		VENITI	JCKY/OPP	ONENT		
	1			0					
Makenzie Cann		Maci Morris	1	Opponent	PP	POT	2nd	FB	B
Dorie Harrison	1	Taylor Murray	3	vs. Sacramento State	48/40	18/9	17/7	0/0	36,
		Alyssa Rice	2	vs. Gardner-Webb	42/8	17/6	15/2	8/0	28
LEADING REBOUNDER		Tatyana Wyatt	1	at Montana	26/20	18/10	9/12	6/0	14,
	5	racyana vvyace	-	at Washington State	26/36	17/10	17/13	14/4	12,
Makenzie Cann								2/0	33,
Dorie Harrison	7	TECHNICAL FOULS		vs. Morehead State	28/28	20/10	11/16		
Maci Morris	2	Kentucky	3	vs. Marshall	32/18	17/2	18/2	0/0	14
Taylor Murray	4	Matthew Mitchell	2	at Baylor	12/46	17/22	12/11	0/4	19,
				vs. Tennessee Tech	36/24	19/10	21/5	2/4	36,
Alyssa Rice	9	Jaida Roper	1	vs. Evansville	60/24	31/2	22/3	8/2	46,
Tatyana Wyatt	3	Opponent	2	at FGCU	40/28	18/18	16/5	8/7	15/
Jaida Roper	1								
KeKe McKinney	5	<b>UK'S FIRST SUBSTITUTION</b>		at Miami	22/38	10/12	10/9	2/14	10
•			1.5	vs. Louisville	26/36	5/22	8/20	2/8	16,
Amanda Paschal	1	Jaida Roper	15	vs. Cal	16/20	13/17	19/8	0/8	20
		Amanda Paschal	9	at MTSU	20/18	14/20	2/10	6/2	18/
LEADER IN ASSISTS		Dorie Harrison	9	vs. Tennessee	24/30	8/12	6/13	0/4	18
Makenzie Cann	5	Tatyana Wyatt	5						
				at Texas A&M	26/18	8/11	11/9	2/0	13/
Dorie Harrison	2	Keke McKinney	4	vs. Georgia	12/22	12/17	7/12	0/4	18/
Maci Morris	6			at Florida	22/18	11/17	13/9	6/2	23
Taylor Murray	19	FIRST TO SCORE		at Vanderbilt	26/30	15/17	15/9	8/2	19/
Kameron Roach	1	Makenzie Cann	4	vs. South Carolina	28/42	23/15	17/7	8/8	13/
Jaida Roper	7	Dorie Harrison	3	vs. Alabama	36/20	28/10	6/6	0/0	19/
		Taylor Murray	5	at Arkansas	36/20	25/17	9/9	8/2	31/
CHARGES DRAWN		Alyssa Rice	6	vs. Auburn	22/26	32/24	18/6	4/6	13/
	36	Maci Morris	7	vs. LSU	28/36	13/21	4/15	4/12	17/
Kentucky				at Mizzou	26/20	19/13	12/17	6/0	20
Alyssa Rice	17	Tatyana Wyatt	2				13/15	4/2	21
Tatyana Wyatt	2	KeKe McKinney	2	at Mississippi State	16/30	5/23			
Jaida Roper	5	•		vs. Arkansas	38/12	6/10	17/16	0/0	32,
Jessica Hardin	1	JUMP BALLS CONTROLLED		at South Carolina	26/40	12/23	8/9	2/10	10/
			10	at Ole Miss	28/28	22/7	12/12	6/2	27/
LaShae Halsel	1	Kentucky	12	Total	828/780	473/407		114/107	
Amanda Paschal	2	Opponent	18	10141	020,700	1737 107	133/207	11 1/107	011/
Taylor Murray	1			6111761150	FF TUDO!		D / C. T. A		
	5	DUNC OF 10 OR RETTER		CLUTCH FR					
Maci Morris		RUNS OF 10 OR BETTER		(final three minu	ites of regu		overtime ir		t game
Keke McKinney	1	Kentucky	15	Player		FT-FTA		Pct.	
Dorie Harrison	1	Opponent	4.0					1.000	
	_	Орронене	13	Makenzie Cann		4-4		1.000	
Opponents	9	орроненс	13						
Opponents		• •	13	Maci Morris		8-10		.800	
	9	LARGEST HALFTIME LEAD		Maci Morris Alyssa Rice		8-10 4-6		.800 .667	
10-SEC. BACKCOURT VIOLATION F	9 FORCED	• •	32	Maci Morris Alyssa Rice Paige Poffenberger		8-10 4-6 1-2		.800 .667 .500	
	9	LARGEST HALFTIME LEAD		Maci Morris Alyssa Rice Paige Poffenberger Taylor Murray		8-10 4-6 1-2 4-4		.800 .667 .500 1.000	
10-SEC. BACKCOURT VIOLATION F	9 FORCED	LARGEST HALFTIME LEAD	32	Maci Morris Alyssa Rice Paige Poffenberger Taylor Murray Tatyana Wyatt		8-10 4-6 1-2 4-4 3-3		.800 .667 .500	
10-SEC. BACKCOURT VIOLATION F Kentucky	9 FORCED 1	LARGEST HALFTIME LEAD vs. Evansville LARGEST HALFTIME LEAD (S	32	Maci Morris Alyssa Rice Paige Poffenberger Taylor Murray		8-10 4-6 1-2 4-4		.800 .667 .500 1.000	
10-SEC. BACKCOURT VIOLATION F Kentucky Opponent	9 FORCED 1 1	LARGEST HALFTIME LEAD vs. Evansville	32 SEC)	Maci Morris Alyssa Rice Paige Poffenberger Taylor Murray Tatyana Wyatt		8-10 4-6 1-2 4-4 3-3		.800 .667 .500 1.000	
10-SEC. BACKCOURT VIOLATION F Kentucky Opponent 5-SEC. OUT-OF-BOUNDS CALLS FO	9 FORCED 1 1 PRCED	LARGEST HALFTIME LEAD vs. Evansville  LARGEST HALFTIME LEAD (Sat Arkansas	32 SEC) 17	Maci Morris Alyssa Rice Paige Poffenberger Taylor Murray Tatyana Wyatt		8-10 4-6 1-2 4-4 3-3		.800 .667 .500 1.000	
10-SEC. BACKCOURT VIOLATION F Kentucky Opponent 5-SEC. OUT-OF-BOUNDS CALLS FO Kentucky	9 FORCED 1 1 DRCED 1	LARGEST HALFTIME LEAD vs. Evansville  LARGEST HALFTIME LEAD (Sat Arkansas  LARGEST HALFTIME DEFICIT	32 SEC) 17	Maci Morris Alyssa Rice Paige Poffenberger Taylor Murray Tatyana Wyatt		8-10 4-6 1-2 4-4 3-3		.800 .667 .500 1.000	
10-SEC. BACKCOURT VIOLATION F Kentucky Opponent 5-SEC. OUT-OF-BOUNDS CALLS FO	9 FORCED 1 1 PRCED	LARGEST HALFTIME LEAD vs. Evansville  LARGEST HALFTIME LEAD (Sat Arkansas	32 SEC) 17	Maci Morris Alyssa Rice Paige Poffenberger Taylor Murray Tatyana Wyatt TOTAL	POINTS (SE	8-10 4-6 1-2 4-4 3-3 24-29	RGEST 2ND	.800 .667 .500 1.000 1.000 .828	FICIT IN
10-SEC. BACKCOURT VIOLATION F Kentucky Opponent 5-SEC. OUT-OF-BOUNDS CALLS FO Kentucky	9 FORCED 1 1 DRCED 1	LARGEST HALFTIME LEAD vs. Evansville  LARGEST HALFTIME LEAD (Sat Arkansas  LARGEST HALFTIME DEFICIT	32 SEC) 17	Maci Morris Alyssa Rice Paige Poffenberger Taylor Murray Tatyana Wyatt TOTAL  MOST CONSECUTIVE I	· ·	8-10 4-6 1-2 4-4 3-3 24-29	RGEST 2ND	.800 .667 .500 1.000 1.000 .828	FICIT IN
10-SEC. BACKCOURT VIOLATION F Kentucky Opponent 5-SEC. OUT-OF-BOUNDS CALLS FO Kentucky Opponent	9 FORCED 1 1 0RCED 1 2	LARGEST HALFTIME LEAD vs. Evansville  LARGEST HALFTIME LEAD (S at Arkansas  LARGEST HALFTIME DEFICIT vs. Louisville	32 SEC) 17	Maci Morris Alyssa Rice Paige Poffenberger Taylor Murray Tatyana Wyatt TOTAL	· ·	8-10 4-6 1-2 4-4 3-3 24-29	RGEST 2ND	.800 .667 .500 1.000 1.000 .828	FICIT IN
10-SEC. BACKCOURT VIOLATION F Kentucky Opponent 5-SEC. OUT-OF-BOUNDS CALLS FO Kentucky Opponent SHOT CLOCK VIOLATIONS FO	9 FORCED 1 1 0RCED 1 2 DRCED	LARGEST HALFTIME LEAD vs. Evansville  LARGEST HALFTIME LEAD (S at Arkansas  LARGEST HALFTIME DEFICIT vs. Louisville  LARGEST HALFTIME DEFICIT	32 SEC) 17 	Maci Morris Alyssa Rice Paige Poffenberger Taylor Murray Tatyana Wyatt TOTAL  MOST CONSECUTIVE I	1	8-10 4-6 1-2 4-4 3-3 24-29 EC) LAF at F	lorida	.800 .667 .500 1.000 1.000 .828	
10-SEC. BACKCOURT VIOLATION F Kentucky Opponent 5-SEC. OUT-OF-BOUNDS CALLS FO Kentucky Opponent SHOT CLOCK VIOLATIONS FO Kentucky	9 FORCED 1 1 2 DRCED 10	LARGEST HALFTIME LEAD vs. Evansville  LARGEST HALFTIME LEAD (S at Arkansas  LARGEST HALFTIME DEFICIT vs. Louisville	32 SEC) 17	Maci Morris Alyssa Rice Paige Poffenberger Taylor Murray Tatyana Wyatt TOTAL  MOST CONSECUTIVE I	1	8-10 4-6 1-2 4-4 3-3 24-29 EC) LAF at F		.800 .667 .500 1.000 1.000 .828	
10-SEC. BACKCOURT VIOLATION F Kentucky Opponent 5-SEC. OUT-OF-BOUNDS CALLS FO Kentucky Opponent SHOT CLOCK VIOLATIONS FO	9 FORCED 1 1 0RCED 1 2 DRCED	LARGEST HALFTIME LEAD vs. Evansville  LARGEST HALFTIME LEAD (S at Arkansas  LARGEST HALFTIME DEFICIT vs. Louisville  LARGEST HALFTIME DEFICIT	32 SEC) 17 	Maci Morris Alyssa Rice Paige Poffenberger Taylor Murray Tatyana Wyatt TOTAL  MOST CONSECUTIVE I vs Auburn	DPP. POIN	8-10 4-6 1-2 4-4 3-3 24-29 EC) LAR at F	lorida RGEST 1ST H	.800 .667 .500 1.000 1.000 .828	
10-SEC. BACKCOURT VIOLATION F Kentucky Opponent 5-SEC. OUT-OF-BOUNDS CALLS FO Kentucky Opponent SHOT CLOCK VIOLATIONS FO Kentucky	9 FORCED 1 1 2 DRCED 10	LARGEST HALFTIME LEAD vs. Evansville  LARGEST HALFTIME LEAD (S at Arkansas  LARGEST HALFTIME DEFICIT vs. Louisville  LARGEST HALFTIME DEFICIT at Mississippi State	32 SEC) 17 	Maci Morris Alyssa Rice Paige Poffenberger Taylor Murray Tatyana Wyatt TOTAL  MOST CONSECUTIVE I	DPP. POIN	8-10 4-6 1-2 4-4 3-3 24-29 EC) LAR at F	lorida	.800 .667 .500 1.000 1.000 .828	
10-SEC. BACKCOURT VIOLATION F Kentucky Opponent  5-SEC. OUT-OF-BOUNDS CALLS FO Kentucky Opponent  SHOT CLOCK VIOLATIONS FO Kentucky Opponent	9 FORCED 1 1 2 DRCED 10	LARGEST HALFTIME LEAD vs. Evansville  LARGEST HALFTIME LEAD (Sat Arkansas  LARGEST HALFTIME DEFICIT vs. Louisville  LARGEST HALFTIME DEFICIT at Mississippi State  LARGEST UK LEAD	32 SEC) 17 17 [ 22 r (SEC) 18	Maci Morris Alyssa Rice Paige Poffenberger Taylor Murray Tatyana Wyatt TOTAL  MOST CONSECUTIVE I vs Auburn  MOST CONSECUTIVE ( at Vanderbilt	DPP. POIN	8-10 4-6 1-2 4-4 3-3 24-29 EC) LAF 4 TS VS.	lorida RGEST 1ST H Auburn	.800 .667 .500 1.000 1.000 .828	IT IN SE
10-SEC. BACKCOURT VIOLATION F Kentucky Opponent  5-SEC. OUT-OF-BOUNDS CALLS FO Kentucky Opponent  SHOT CLOCK VIOLATIONS FO Kentucky Opponent  20-POINT SCORING GAMES	9 FORCED 1 1 0 RCED 1 2 DRCED 10 11 13	LARGEST HALFTIME LEAD vs. Evansville  LARGEST HALFTIME LEAD (Sat Arkansas  LARGEST HALFTIME DEFICIT vs. Louisville  LARGEST HALFTIME DEFICIT at Mississippi State  LARGEST UK LEAD vs. Gardner-Webb	32 SEC) 17 17 17 22 17 (SEC) 18	Maci Morris Alyssa Rice Paige Poffenberger Taylor Murray Tatyana Wyatt TOTAL  MOST CONSECUTIVE I vs Auburn  MOST CONSECUTIVE ( at Vanderbilt	DPP. POIN 1 DPP. PTS (SI	8-10 4-6 1-2 4-4 3-3 24-29  EC) LAF 5 VS.	Florida RGEST 1ST H Auburn RGEST 2ND H	.800 .667 .500 1.000 1.000 .828	IT IN SE
10-SEC. BACKCOURT VIOLATION F Kentucky Opponent  5-SEC. OUT-OF-BOUNDS CALLS FO Kentucky Opponent  SHOT CLOCK VIOLATIONS FO Kentucky Opponent  20-POINT SCORING GAMES Maci Morris	9 FORCED 1 1 0RCED 1 2 DRCED 10 13	LARGEST HALFTIME LEAD vs. Evansville  LARGEST HALFTIME LEAD (Sat Arkansas  LARGEST HALFTIME DEFICIT vs. Louisville  LARGEST HALFTIME DEFICIT at Mississippi State  LARGEST UK LEAD	32 SEC) 17 17 [ 22 r (SEC) 18	Maci Morris Alyssa Rice Paige Poffenberger Taylor Murray Tatyana Wyatt TOTAL  MOST CONSECUTIVE I vs Auburn  MOST CONSECUTIVE ( at Vanderbilt	DPP. POIN 1 DPP. PTS (SI	8-10 4-6 1-2 4-4 3-3 24-29  EC) LAF 5 VS.	lorida RGEST 1ST H Auburn	.800 .667 .500 1.000 1.000 .828	IT IN SE
10-SEC. BACKCOURT VIOLATION F Kentucky Opponent  5-SEC. OUT-OF-BOUNDS CALLS FO Kentucky Opponent  SHOT CLOCK VIOLATIONS FO Kentucky Opponent  20-POINT SCORING GAMES	9 FORCED 1 1 0 RCED 1 2 DRCED 10 11 13	LARGEST HALFTIME LEAD vs. Evansville  LARGEST HALFTIME LEAD (Sat Arkansas  LARGEST HALFTIME DEFICIT vs. Louisville  LARGEST HALFTIME DEFICIT at Mississippi State  LARGEST UK LEAD vs. Gardner-Webb	32 SEC) 17 17 17 22 17 (SEC) 18	Maci Morris Alyssa Rice Paige Poffenberger Taylor Murray Tatyana Wyatt TOTAL  MOST CONSECUTIVE I vs Auburn  MOST CONSECUTIVE ( at Vanderbilt	DPP. POIN 1 DPP. PTS (SI	8-10 4-6 1-2 4-4 3-3 24-29  EC) LAF 5 VS.	Florida RGEST 1ST H Auburn RGEST 2ND H	.800 .667 .500 1.000 1.000 .828	IT IN SE
10-SEC. BACKCOURT VIOLATION F Kentucky Opponent  5-SEC. OUT-OF-BOUNDS CALLS FO Kentucky Opponent  SHOT CLOCK VIOLATIONS FO Kentucky Opponent  20-POINT SCORING GAMES Maci Morris Taylor Murray	9 FORCED 1 1 2 ORCED 1 2 ORCED 10 13	LARGEST HALFTIME LEAD vs. Evansville  LARGEST HALFTIME LEAD (Sat Arkansas  LARGEST HALFTIME DEFICIT vs. Louisville  LARGEST HALFTIME DEFICIT at Mississippi State  LARGEST UK LEAD vs. Gardner-Webb vs. Morehead State	32 SEC) 17 17 17 22 17 (SEC) 18	Maci Morris Alyssa Rice Paige Poffenberger Taylor Murray Tatyana Wyatt TOTAL  MOST CONSECUTIVE I vs Auburn  MOST CONSECUTIVE O at Vanderbilt	DPP. POIN  DPP. PTS (SI	8-10 4-6 1-2 4-4 3-3 24-29  EC) LAR 7 5 LAR 7 5 LAR 8 6 1 LAR 8 6 6 6 6 6 6 7 8 6 7 8 8 8 8 8 8 8 8 8	RGEST 1ST H Auburn RGEST 2ND H	.800 .667 .500 1.000 1.000 .828 HALF DEFICI	IT IN SE
10-SEC. BACKCOURT VIOLATION F Kentucky Opponent  5-SEC. OUT-OF-BOUNDS CALLS FO Kentucky Opponent  SHOT CLOCK VIOLATIONS FO Kentucky Opponent  20-POINT SCORING GAMES Maci Morris	9 FORCED 1 1 0RCED 1 2 DRCED 10 13	LARGEST HALFTIME LEAD vs. Evansville  LARGEST HALFTIME LEAD (S at Arkansas  LARGEST HALFTIME DEFICIT vs. Louisville  LARGEST HALFTIME DEFICIT at Mississippi State  LARGEST UK LEAD vs. Gardner-Webb vs. Morehead State  LARGEST UK WIN	32 SEC) 17 I7 I 22 I (SEC) 18	Maci Morris Alyssa Rice Paige Poffenberger Taylor Murray Tatyana Wyatt TOTAL  MOST CONSECUTIVE I vs Auburn  MOST CONSECUTIVE O at Vanderbilt  MOST CONSECUTIVE O at Vanderbilt	DPP. POIN  1  PPP. PTS (SI  1  HALF	8-10 4-6 1-2 4-4 3-3 24-29  EC) LAR 7 vs.  EC) LAR 7 ts LAR 1 ts LOI	RGEST 1ST H Auburn RGEST 2ND H Florida	.800 .667 .500 1.000 1.000 .828 HALF DEFICE	IT IN SE
10-SEC. BACKCOURT VIOLATION F Kentucky Opponent 5-SEC. OUT-OF-BOUNDS CALLS FO Kentucky Opponent SHOT CLOCK VIOLATIONS FO Kentucky Opponent 20-POINT SCORING GAMES Maci Morris Taylor Murray Tatyana Wyatt	9 FORCED 1 1 2 ORCED 1 2 ORCED 10 13	LARGEST HALFTIME LEAD vs. Evansville  LARGEST HALFTIME LEAD (S at Arkansas  LARGEST HALFTIME DEFICIT vs. Louisville  LARGEST HALFTIME DEFICIT at Mississippi State  LARGEST UK LEAD vs. Gardner-Webb vs. Morehead State  LARGEST UK WIN vs. Gardner-Webb	32 SEC) 17 F 22 F (SEC) 18	Maci Morris Alyssa Rice Paige Poffenberger Taylor Murray Tatyana Wyatt TOTAL  MOST CONSECUTIVE I vs Auburn  MOST CONSECUTIVE O at Vanderbilt	DPP. POIN  1  PPP. PTS (SI  1  HALF	8-10 4-6 1-2 4-4 3-3 24-29  EC) LAR 7 vs  EC) LAR at F  LOI	RGEST 1ST H Auburn RGEST 2ND H	.800 .667 .500 1.000 1.000 .828 HALF DEFICE	IT IN SE
10-SEC. BACKCOURT VIOLATION F Kentucky Opponent  5-SEC. OUT-OF-BOUNDS CALLS FO Kentucky Opponent  SHOT CLOCK VIOLATIONS FO Kentucky Opponent  20-POINT SCORING GAMES Maci Morris Taylor Murray	9 FORCED 1 1 2 ORCED 1 2 ORCED 10 13	LARGEST HALFTIME LEAD vs. Evansville  LARGEST HALFTIME LEAD (S at Arkansas  LARGEST HALFTIME DEFICIT vs. Louisville  LARGEST HALFTIME DEFICIT at Mississippi State  LARGEST UK LEAD vs. Gardner-Webb vs. Morehead State  LARGEST UK WIN	32 SEC) 17 I7 I 22 I (SEC) 18	Maci Morris Alyssa Rice Paige Poffenberger Taylor Murray Tatyana Wyatt TOTAL  MOST CONSECUTIVE I vs Auburn  MOST CONSECUTIVE O at Vanderbilt  MOST CONSECUTIVE O at Vanderbilt	DPP. POIN  1  PPP. PTS (SI  1  HALF	8-10 4-6 1-2 4-4 3-3 24-29  EC) LAR 7 vs.  EC) LAR 7 ts LAR 1 ts LOI	RGEST 1ST H Auburn RGEST 2ND H Florida	.800 .667 .500 1.000 1.000 .828 HALF DEFICE	IT IN SE
10-SEC. BACKCOURT VIOLATION F Kentucky Opponent  5-SEC. OUT-OF-BOUNDS CALLS FO Kentucky Opponent  SHOT CLOCK VIOLATIONS FO Kentucky Opponent  20-POINT SCORING GAMES Maci Morris Taylor Murray Tatyana Wyatt  30-POINT SCORING GAMES	9 FORCED 1 1 2 ORCED 1 2 ORCED 10 13	LARGEST HALFTIME LEAD vs. Evansville  LARGEST HALFTIME LEAD (S at Arkansas  LARGEST HALFTIME DEFICIT vs. Louisville  LARGEST HALFTIME DEFICIT at Mississippi State  LARGEST UK LEAD vs. Gardner-Webb vs. Morehead State  LARGEST UK WIN vs. Gardner-Webb	32 SEC) 17 F 22 F (SEC) 18	Maci Morris Alyssa Rice Paige Poffenberger Taylor Murray Tatyana Wyatt TOTAL  MOST CONSECUTIVE I vs Auburn  MOST CONSECUTIVE O at Vanderbilt  LARGEST LEAD IN 1ST vs. Evansville	DPP. POIN  1  PPP. PTS (SI  HALF	8-10 4-6 1-2 4-4 3-3 24-29  EC) LAR 5 LAR at F  S LAR at F  LOI Nov	RGEST 1ST H Auburn RGEST 2ND H Florida NGEST WII 7. 10-Nov. 2	.800 .667 .500 1.000 1.000 .828 HALF DEFICE	IT IN SE
10-SEC. BACKCOURT VIOLATION F Kentucky Opponent 5-SEC. OUT-OF-BOUNDS CALLS FO Kentucky Opponent SHOT CLOCK VIOLATIONS FO Kentucky Opponent 20-POINT SCORING GAMES Maci Morris Taylor Murray Tatyana Wyatt	9 FORCED 1 1 2 PRCED 1 2 DRCED 10 13	LARGEST HALFTIME LEAD vs. Evansville  LARGEST HALFTIME LEAD (S at Arkansas  LARGEST HALFTIME DEFICIT vs. Louisville  LARGEST HALFTIME DEFICIT at Mississippi State  LARGEST UK LEAD vs. Gardner-Webb vs. Morehead State  LARGEST UK WIN vs. Gardner-Webb vs. Evansville	32 SEC) 17 F 22 F (SEC) 18	Maci Morris Alyssa Rice Paige Poffenberger Taylor Murray Tatyana Wyatt TOTAL  MOST CONSECUTIVE I vs Auburn  MOST CONSECUTIVE O at Vanderbilt  LARGEST LEAD IN 1ST vs. Evansville  LARGEST DEFICIT IN 1	DPP. POIN  1  PPP. PTS (SI  1  HALF  3	8-10 4-6 1-2 4-4 3-3 24-29  EC) LAR 5 LAR at F  LOI 2 Nov	RGEST 1ST H Auburn RGEST 2ND H Florida NGEST WII V. 10-Nov. 2	.800 .667 .500 1.000 1.000 .828 HALF DEFICE	IT IN SE
10-SEC. BACKCOURT VIOLATION F Kentucky Opponent  5-SEC. OUT-OF-BOUNDS CALLS FO Kentucky Opponent  SHOT CLOCK VIOLATIONS FO Kentucky Opponent  20-POINT SCORING GAMES Maci Morris Taylor Murray Tatyana Wyatt  30-POINT SCORING GAMES Maci Morris	9 FORCED 1 1 2 DRCED 1 2 DRCED 10 13 11 10 4 1	LARGEST HALFTIME LEAD vs. Evansville  LARGEST HALFTIME LEAD (S at Arkansas  LARGEST HALFTIME DEFICIT vs. Louisville  LARGEST HALFTIME DEFICIT at Mississippi State  LARGEST UK LEAD vs. Gardner-Webb vs. Morehead State  LARGEST UK WIN vs. Gardner-Webb vs. Evansville  LARGEST UK WIN (SEC)	32 SEC) 17 T 22 T (SEC) 18 38 38 38 38	Maci Morris Alyssa Rice Paige Poffenberger Taylor Murray Tatyana Wyatt TOTAL  MOST CONSECUTIVE I vs Auburn  MOST CONSECUTIVE O at Vanderbilt  LARGEST LEAD IN 1ST vs. Evansville	DPP. POIN  1  PPP. PTS (SI  1  HALF  3	8-10 4-6 1-2 4-4 3-3 24-29  EC) LAR 5 LAR at F  LOI 2 Nov	RGEST 1ST H Auburn RGEST 2ND H Florida NGEST WII 7. 10-Nov. 2	.800 .667 .500 1.000 1.000 .828 HALF DEFICE	IT IN SE
10-SEC. BACKCOURT VIOLATION F Kentucky Opponent  5-SEC. OUT-OF-BOUNDS CALLS FO Kentucky Opponent  SHOT CLOCK VIOLATIONS FO Kentucky Opponent  20-POINT SCORING GAMES Maci Morris Taylor Murray Tatyana Wyatt  30-POINT SCORING GAMES Maci Morris DOUBLE-FIGURE SCORING G	9 FORCED 1 1 2 ORCED 10 13 10 4 1 1 AMES	LARGEST HALFTIME LEAD vs. Evansville  LARGEST HALFTIME LEAD (S at Arkansas  LARGEST HALFTIME DEFICIT vs. Louisville  LARGEST HALFTIME DEFICIT at Mississippi State  LARGEST UK LEAD vs. Gardner-Webb vs. Morehead State  LARGEST UK WIN vs. Gardner-Webb vs. Evansville	32 SEC) 17 F 22 F (SEC) 18	Maci Morris Alyssa Rice Paige Poffenberger Taylor Murray Tatyana Wyatt TOTAL  MOST CONSECUTIVE I vs Auburn  MOST CONSECUTIVE O at Vanderbilt  LARGEST LEAD IN 1ST vs. Evansville  LARGEST DEFICIT IN 1 vs. Louisville	DPP. POIN  1  PPP. PTS (SI  1  HALF  3  ST HALF	8-10 4-6 1-2 4-4 3-3 24-29  EC) LAR 5 LAR 5 LOI Nov 2 LOI 2 Jan	RGEST 1ST H Auburn RGEST 2ND H Florida NGEST WIII 7. 10-Nov. 2 NGEST SEC	.800 .667 .500 1.000 1.000 .828 HALF DEFICE	IT IN SE
10-SEC. BACKCOURT VIOLATION F Kentucky Opponent  5-SEC. OUT-OF-BOUNDS CALLS FO Kentucky Opponent  SHOT CLOCK VIOLATIONS FO Kentucky Opponent  20-POINT SCORING GAMES Maci Morris Taylor Murray Tatyana Wyatt  30-POINT SCORING GAMES Maci Morris	9 FORCED 1 1 2 DRCED 1 2 DRCED 10 13 11 10 4 1	LARGEST HALFTIME LEAD vs. Evansville  LARGEST HALFTIME LEAD (S at Arkansas  LARGEST HALFTIME DEFICIT vs. Louisville  LARGEST HALFTIME DEFICIT at Mississippi State  LARGEST UK LEAD vs. Gardner-Webb vs. Morehead State  LARGEST UK WIN vs. Gardner-Webb vs. Evansville  LARGEST UK WIN (SEC)	32 SEC) 17 T 22 T (SEC) 18 38 38 38 38	Maci Morris Alyssa Rice Paige Poffenberger Taylor Murray Tatyana Wyatt TOTAL  MOST CONSECUTIVE I vs Auburn  MOST CONSECUTIVE O at Vanderbilt  LARGEST LEAD IN 1ST vs. Evansville  LARGEST DEFICIT IN 1	DPP. POIN  1  PPP. PTS (SI  1  HALF  3  ST HALF	8-10 4-6 1-2 4-4 3-3 24-29  EC) LAR 5 LAR 5 LOI Nov 2 LOI 2 Jan	RGEST 1ST H Auburn RGEST 2ND H Florida NGEST WII V. 10-Nov. 2	.800 .667 .500 1.000 1.000 .828 HALF DEFICE	IT IN SE
10-SEC. BACKCOURT VIOLATION F Kentucky Opponent  5-SEC. OUT-OF-BOUNDS CALLS FO Kentucky Opponent  SHOT CLOCK VIOLATIONS FO Kentucky Opponent  20-POINT SCORING GAMES Maci Morris Taylor Murray Tatyana Wyatt  30-POINT SCORING GAMES Maci Morris DOUBLE-FIGURE SCORING G Makenzie Cann	9 FORCED 1 1 2 ORCED 10 13 10 4 1 1 AMES 8	LARGEST HALFTIME LEAD vs. Evansville  LARGEST HALFTIME LEAD (Sat Arkansas  LARGEST HALFTIME DEFICIT vs. Louisville  LARGEST HALFTIME DEFICIT at Mississippi State  LARGEST UK LEAD vs. Gardner-Webb vs. Morehead State  LARGEST UK WIN vs. Gardner-Webb vs. Evansville  LARGEST UK WIN (SEC) vs. Alabama	32 SEC) 17 T 22 T (SEC) 18 38 38 38 38	Maci Morris Alyssa Rice Paige Poffenberger Taylor Murray Tatyana Wyatt TOTAL  MOST CONSECUTIVE I vs Auburn  MOST CONSECUTIVE O at Vanderbilt  LARGEST LEAD IN 1ST vs. Evansville  LARGEST DEFICIT IN 1 vs. Louisville  LARGEST LEAD IN 2ND	DPP. POIN  1  PPP. PTS (SI  1  HALF  3  ST HALF  2  D HALF	8-10 4-6 1-2 4-4 3-3 24-29  EC) LAR 5 LAR 5 LOI Nov LOI Jan.	RGEST 1ST H Auburn RGEST 2ND H Florida NGEST WII V. 10-Nov. 2 NGEST SEC . 25-Feb. 1	.800 .667 .500 1.000 1.000 .828 HALF DEFICE	IT IN SE
10-SEC. BACKCOURT VIOLATION F Kentucky Opponent  5-SEC. OUT-OF-BOUNDS CALLS FO Kentucky Opponent  SHOT CLOCK VIOLATIONS FO Kentucky Opponent  20-POINT SCORING GAMES Maci Morris Taylor Murray Tatyana Wyatt  30-POINT SCORING GAMES Maci Morris  DOUBLE-FIGURE SCORING G Makenzie Cann Taylor Murray	9 FORCED 1 1 2 PRCED 10 13 10 4 1 1 AMES 8 16	LARGEST HALFTIME LEAD vs. Evansville  LARGEST HALFTIME LEAD (S at Arkansas  LARGEST HALFTIME DEFICIT vs. Louisville  LARGEST HALFTIME DEFICIT at Mississippi State  LARGEST UK LEAD vs. Gardner-Webb vs. Morehead State  LARGEST UK WIN vs. Gardner-Webb vs. Evansville  LARGEST UK WIN (SEC) vs. Alabama  LARGEST UK DEFICIT	32 SEC) 17 17 17 22 18 38 38 38 38	Maci Morris Alyssa Rice Paige Poffenberger Taylor Murray Tatyana Wyatt TOTAL  MOST CONSECUTIVE I vs Auburn  MOST CONSECUTIVE O at Vanderbilt  LARGEST LEAD IN 1ST vs. Evansville  LARGEST DEFICIT IN 1 vs. Louisville  LARGEST LEAD IN 2ND vs. Gardner-Webb	DPP. POIN  1  PPP. PTS (SI  HALF  3  ST HALF  2  HALF  3	8-10 4-6 1-2 4-4 3-3 24-29  EC) LAR 5 LAR 7 vs.  EC) LAR 10 2 LOI 2 LOI 2 LOI 2 Dec	RGEST 1ST H Auburn RGEST 2ND H Florida NGEST WIII 7. 10-Nov. 2 NGEST SEC	.800 .667 .500 1.000 1.000 .828 HALF DEFICE	IT IN SE
10-SEC. BACKCOURT VIOLATION F Kentucky Opponent  5-SEC. OUT-OF-BOUNDS CALLS FO Kentucky Opponent  SHOT CLOCK VIOLATIONS FO Kentucky Opponent  20-POINT SCORING GAMES Maci Morris Taylor Murray Tatyana Wyatt  30-POINT SCORING GAMES Maci Morris  DOUBLE-FIGURE SCORING G Makenzie Cann Taylor Murray Maci Morris	9 FORCED 1 1 2 PRCED 10 13 10 4 1 1 AMES 8 16 25	LARGEST HALFTIME LEAD vs. Evansville  LARGEST HALFTIME LEAD (Sat Arkansas  LARGEST HALFTIME DEFICIT vs. Louisville  LARGEST HALFTIME DEFICIT at Mississippi State  LARGEST UK LEAD vs. Gardner-Webb vs. Morehead State  LARGEST UK WIN vs. Gardner-Webb vs. Evansville  LARGEST UK WIN (SEC) vs. Alabama	32 SEC) 17 T 22 T (SEC) 18 38 38 38 38	Maci Morris Alyssa Rice Paige Poffenberger Taylor Murray Tatyana Wyatt TOTAL  MOST CONSECUTIVE I vs Auburn  MOST CONSECUTIVE O at Vanderbilt  MOST CONSECUTIVE O at Vanderbilt  LARGEST LEAD IN 1ST vs. Evansville  LARGEST DEFICIT IN 1 vs. Louisville  LARGEST LEAD IN 2ND vs. Gardner-Webb vs. Morehead State	DPP. POIN  1  PPP. PTS (SI  HALF  3  ST HALF  2  HALF  3  HALF  3  3	8-10 4-6 1-2 4-4 3-3 24-29  EC) LAR 5 LAR vs EC) LAR at F  LOI 2 LOI 2 LOI 2 LOI 3 Dec 8	RGEST 1ST H Auburn RGEST 2ND H Florida NGEST WII 7. 10-Nov. 2 NGEST SEC . 25-Feb. 1 NGEST LOS C. 8-Jan. 7.	.800 .667 .500 1.000 1.000 .828 HALF DEFICE	IT IN SE
10-SEC. BACKCOURT VIOLATION F Kentucky Opponent  5-SEC. OUT-OF-BOUNDS CALLS FO Kentucky Opponent  SHOT CLOCK VIOLATIONS FO Kentucky Opponent  20-POINT SCORING GAMES Maci Morris Taylor Murray Tatyana Wyatt  30-POINT SCORING GAMES Maci Morris  DOUBLE-FIGURE SCORING G Makenzie Cann Taylor Murray	9 FORCED 1 1 2 PRCED 10 13 10 4 1 1 AMES 8 16 25 7	LARGEST HALFTIME LEAD vs. Evansville  LARGEST HALFTIME LEAD (S at Arkansas  LARGEST HALFTIME DEFICIT vs. Louisville  LARGEST HALFTIME DEFICIT at Mississippi State  LARGEST UK LEAD vs. Gardner-Webb vs. Morehead State  LARGEST UK WIN vs. Gardner-Webb vs. Evansville  LARGEST UK WIN (SEC) vs. Alabama  LARGEST UK DEFICIT	32 SEC) 17 17 17 22 18 38 38 38 38	Maci Morris Alyssa Rice Paige Poffenberger Taylor Murray Tatyana Wyatt TOTAL  MOST CONSECUTIVE I vs Auburn  MOST CONSECUTIVE O at Vanderbilt  LARGEST LEAD IN 1ST vs. Evansville  LARGEST DEFICIT IN 1 vs. Louisville  LARGEST LEAD IN 2ND vs. Gardner-Webb	DPP. POIN  1  PPP. PTS (SI  HALF  3  ST HALF  2  HALF  3  HALF  3  3	8-10 4-6 1-2 4-4 3-3 24-29  EC) LAR 5 LAR vs EC) LAR at F  LOI 2 LOI 2 LOI 2 LOI 3 Dec 8	RGEST 1ST H Auburn RGEST 2ND H Florida NGEST WII V. 10-Nov. 2 NGEST SEC . 25-Feb. 1	.800 .667 .500 1.000 1.000 .828 HALF DEFICE	IT IN SE
10-SEC. BACKCOURT VIOLATION F Kentucky Opponent  5-SEC. OUT-OF-BOUNDS CALLS FO Kentucky Opponent  SHOT CLOCK VIOLATIONS FO Kentucky Opponent  20-POINT SCORING GAMES Maci Morris Taylor Murray Tatyana Wyatt  30-POINT SCORING GAMES Maci Morris  DOUBLE-FIGURE SCORING G Makenzie Cann Taylor Murray Maci Morris	9 FORCED 1 1 2 PRCED 10 13 10 4 1 1 AMES 8 16 25	LARGEST HALFTIME LEAD vs. Evansville  LARGEST HALFTIME LEAD (S at Arkansas  LARGEST HALFTIME DEFICIT vs. Louisville  LARGEST HALFTIME DEFICIT at Mississippi State  LARGEST UK LEAD vs. Gardner-Webb vs. Morehead State  LARGEST UK WIN vs. Gardner-Webb vs. Evansville  LARGEST UK WIN (SEC) vs. Alabama  LARGEST UK DEFICIT at Baylor	32 SEC) 17 17 17 22 18 38 38 38 38	Maci Morris Alyssa Rice Paige Poffenberger Taylor Murray Tatyana Wyatt TOTAL  MOST CONSECUTIVE I vs Auburn  MOST CONSECUTIVE O at Vanderbilt  MOST CONSECUTIVE O at Vanderbilt  LARGEST LEAD IN 1ST vs. Evansville  LARGEST DEFICIT IN 1 vs. Louisville  LARGEST LEAD IN 2ND vs. Gardner-Webb vs. Morehead State	DPP. POIN  1  PPP. PTS (SI  HALF  3  ST HALF  2  HALF  3  HALF  3  3	8-10 4-6 1-2 4-4 3-3 24-29  EC) LAR 5 LAR TS LAR TS LAR TS LAR TS LAR TS LOI DOI DO DO R NOV LOI DO R R R R R R R R R R R R R R R R R R	RGEST 1ST H Auburn RGEST 2ND H Florida NGEST WII 7. 10-Nov. 2 NGEST SEC . 25-Feb. 1 NGEST LOS . 8-Jan. 7.	.800 .667 .500 1.000 1.000 .828 HALF DEFICE	IT IN SE
10-SEC. BACKCOURT VIOLATION F Kentucky Opponent  5-SEC. OUT-OF-BOUNDS CALLS FO Kentucky Opponent  SHOT CLOCK VIOLATIONS FO Kentucky Opponent  20-POINT SCORING GAMES Maci Morris Taylor Murray Tatyana Wyatt  30-POINT SCORING GAMES Maci Morris  DOUBLE-FIGURE SCORING G Makenzie Cann Taylor Murray Maci Morris Taylor Murray Maci Morris Tatyana Wyatt Dorie Harrison	9 FORCED 1 1 2 PRCED 1 2 PRCED 1 1 1  AMES 8 16 25 7 7	LARGEST HALFTIME LEAD vs. Evansville  LARGEST HALFTIME LEAD (S at Arkansas  LARGEST HALFTIME DEFICIT vs. Louisville  LARGEST HALFTIME DEFICIT at Mississippi State  LARGEST UK LEAD vs. Gardner-Webb vs. Morehead State  LARGEST UK WIN vs. Gardner-Webb vs. Evansville  LARGEST UK WIN (SEC) vs. Alabama  LARGEST UK DEFICIT at Baylor  LARGEST UK DEFICIT (SEC)	32 SEC) 17 T 22 T (SEC) 18 38 38 38 38	Maci Morris Alyssa Rice Paige Poffenberger Taylor Murray Tatyana Wyatt TOTAL  MOST CONSECUTIVE I vs Auburn  MOST CONSECUTIVE O at Vanderbilt  LARGEST LEAD IN 1ST vs. Evansville  LARGEST LEAD IN 2ND vs. Gardner-Webb vs. Morehead State vs. Evansville	DPP. POIN  1  PPP. PTS (SI  THALF  2  D HALF  3  3  3  3  3	8-10 4-6 1-2 4-4 3-3 24-29  EC) LAR 5 LAR TS LAR TS LAR TS LAR TS LAR TS LOI DOI DO DO R NOV LOI DO R R R R R R R R R R R R R R R R R R	RGEST 1ST H Auburn RGEST 2ND H Florida NGEST WII 7. 10-Nov. 2 NGEST SEC . 25-Feb. 1 NGEST LOS C. 8-Jan. 7.	.800 .667 .500 1.000 1.000 .828 HALF DEFICE	IT IN SE
10-SEC. BACKCOURT VIOLATION F Kentucky Opponent  5-SEC. OUT-OF-BOUNDS CALLS FO Kentucky Opponent  SHOT CLOCK VIOLATIONS FO Kentucky Opponent  20-POINT SCORING GAMES Maci Morris Taylor Murray Tatyana Wyatt  30-POINT SCORING GAMES Maci Morris  DOUBLE-FIGURE SCORING G Makenzie Cann Taylor Murray Maci Morris Tatyana Wyatt Dorie Harrison Alyssa Rice	9 FORCED 1 1 2 PRCED 1 2 PRCED 1 1 1  AMES 8 16 25 7 7 9	LARGEST HALFTIME LEAD vs. Evansville  LARGEST HALFTIME LEAD (S at Arkansas  LARGEST HALFTIME DEFICIT vs. Louisville  LARGEST HALFTIME DEFICIT at Mississippi State  LARGEST UK LEAD vs. Gardner-Webb vs. Morehead State  LARGEST UK WIN vs. Gardner-Webb vs. Evansville  LARGEST UK WIN (SEC) vs. Alabama  LARGEST UK DEFICIT at Baylor	32 SEC) 17 17 17 22 18 38 38 38 38	Maci Morris Alyssa Rice Paige Poffenberger Taylor Murray Tatyana Wyatt TOTAL  MOST CONSECUTIVE I vs Auburn  MOST CONSECUTIVE O at Vanderbilt  LARGEST LEAD IN 1ST vs. Evansville  LARGEST LEAD IN 2ND vs. Gardner-Webb vs. Morehead State vs. Evansville  LARGEST DEFICIT IN 2	DPP. POIN  1  PPP. PTS (SI  1  HALF  3  ST HALF  2  D HALF  3  3  ND HALF	8-10 4-6 1-2 4-4 3-3 24-29  EC) LAR 5 Vs.  EC) LAR at F  LOI 2 LOI 3 an  LOI 8 8 8 LAR vs.	RGEST 1ST H Auburn RGEST 2ND H Florida NGEST WII 7. 10-Nov. 2 NGEST SEC . 25-Feb. 1 NGEST LOS c. 8-Jan. 7. RGEST MEI Louisville	.800 .667 .500 1.000 1.000 .828 HALF DEFICE HALF DEFICE WINNING STI 26 WINNING	IT IN SE  IT IN SE  REAK  G STRE  AK  OL. CR
10-SEC. BACKCOURT VIOLATION F Kentucky Opponent  5-SEC. OUT-OF-BOUNDS CALLS FO Kentucky Opponent  SHOT CLOCK VIOLATIONS FO Kentucky Opponent  20-POINT SCORING GAMES Maci Morris Taylor Murray Tatyana Wyatt  30-POINT SCORING GAMES Maci Morris  DOUBLE-FIGURE SCORING G Makenzie Cann Taylor Murray Maci Morris Taylor Murray Maci Morris Tatyana Wyatt Dorie Harrison Alyssa Rice Jaida Roper	9 FORCED 1 1 2 DRCED 10 13  10 4 1  1  AMES 8 16 25 7 7 9 6	LARGEST HALFTIME LEAD vs. Evansville  LARGEST HALFTIME LEAD (Sat Arkansas  LARGEST HALFTIME DEFICIT vs. Louisville  LARGEST HALFTIME DEFICIT at Mississippi State  LARGEST UK LEAD vs. Gardner-Webb vs. Morehead State  LARGEST UK WIN vs. Gardner-Webb vs. Evansville  LARGEST UK WIN (SEC) vs. Alabama  LARGEST UK DEFICIT at Baylor  LARGEST UK DEFICIT (SEC) at South Carolina	32 SEC) 17 T 22 T (SEC) 18 38 38 38 38	Maci Morris Alyssa Rice Paige Poffenberger Taylor Murray Tatyana Wyatt TOTAL  MOST CONSECUTIVE I vs Auburn  MOST CONSECUTIVE O at Vanderbilt  LARGEST LEAD IN 1ST vs. Evansville  LARGEST LEAD IN 2ND vs. Gardner-Webb vs. Morehead State vs. Evansville	DPP. POIN  1  PPP. PTS (SI  1  HALF  3  ST HALF  2  D HALF  3  3  ND HALF	8-10 4-6 1-2 4-4 3-3 24-29  EC) LAR 5 Vs.  EC) LAR at F  LOI 2 LOI 3 an  LOI 8 8 8 LAR vs.	RGEST 1ST H Auburn RGEST 2ND H Florida NGEST WII 7. 10-Nov. 2 NGEST SEC . 25-Feb. 1 NGEST LOS . 8-Jan. 7.	.800 .667 .500 1.000 1.000 .828 HALF DEFICE HALF DEFICE WINNING STI 26 WINNING	IT IN SE  IT IN SE  REAK  G STRE  AK  OL. CR
10-SEC. BACKCOURT VIOLATION F Kentucky Opponent  5-SEC. OUT-OF-BOUNDS CALLS FO Kentucky Opponent  SHOT CLOCK VIOLATIONS FO Kentucky Opponent  20-POINT SCORING GAMES Maci Morris Taylor Murray Tatyana Wyatt  30-POINT SCORING GAMES Maci Morris  DOUBLE-FIGURE SCORING G Makenzie Cann Taylor Murray Maci Morris Tatyana Wyatt Dorie Harrison Alyssa Rice	9 FORCED 1 1 2 PRCED 1 2 PRCED 1 1 1  AMES 8 16 25 7 7 9	LARGEST HALFTIME LEAD vs. Evansville  LARGEST HALFTIME LEAD (S at Arkansas  LARGEST HALFTIME DEFICIT vs. Louisville  LARGEST HALFTIME DEFICIT at Mississippi State  LARGEST UK LEAD vs. Gardner-Webb vs. Morehead State  LARGEST UK WIN vs. Gardner-Webb vs. Evansville  LARGEST UK WIN (SEC) vs. Alabama  LARGEST UK DEFICIT at Baylor  LARGEST UK DEFICIT (SEC)	32 SEC) 17 T 22 T (SEC) 18 38 38 38 38	Maci Morris Alyssa Rice Paige Poffenberger Taylor Murray Tatyana Wyatt TOTAL  MOST CONSECUTIVE I vs Auburn  MOST CONSECUTIVE O at Vanderbilt  LARGEST LEAD IN 1ST vs. Evansville  LARGEST LEAD IN 2ND vs. Gardner-Webb vs. Morehead State vs. Evansville  LARGEST DEFICIT IN 2	DPP. POIN  1  PPP. PTS (SI  1  HALF  3  ST HALF  2  D HALF  3  3  ND HALF	8-10 4-6 1-2 4-4 3-3 24-29  EC) LAF 5 LAF 5 LOI 2 LOI 2 LOI 2 LOI 2 LOI 3 An Dec 8 8 8 LAF vs. 3 LAF	RGEST 1ST HAUBURN RGEST 2ND HEIDOTICA RGEST WII V. 10-NOV. 2 RGEST SEC. 25-Feb. 1 RGEST LOS C. 8-Jan. 7. RGEST MEI LOUISVIlle RGEST HOI	.800 .667 .500 1.000 1.000 .828  HALF DEFICE HALF DEFICE WINNING WINNINING WINNING WINNING WINNING WINNING WINNING WINNING WINNING WIN	IT IN SE  IT IN SE  REAK  G STRE  AK  OL. CR  5
10-SEC. BACKCOURT VIOLATION F Kentucky Opponent  5-SEC. OUT-OF-BOUNDS CALLS FO Kentucky Opponent  SHOT CLOCK VIOLATIONS FO Kentucky Opponent  20-POINT SCORING GAMES Maci Morris Taylor Murray Tatyana Wyatt  30-POINT SCORING GAMES Maci Morris  DOUBLE-FIGURE SCORING G Makenzie Cann Taylor Murray Maci Morris Tatyana Wyatt Dorie Harrison Alyssa Rice Jaida Roper Amanda Paschal	9 FORCED 1 1 2 ORCED 10 13  10 4 1  1  AMES 8 16 25 7 7 9 6 4	LARGEST HALFTIME LEAD vs. Evansville  LARGEST HALFTIME LEAD (Sat Arkansas  LARGEST HALFTIME DEFICIT vs. Louisville  LARGEST HALFTIME DEFICIT at Mississippi State  LARGEST UK LEAD vs. Gardner-Webb vs. Morehead State  LARGEST UK WIN vs. Gardner-Webb vs. Evansville  LARGEST UK WIN (SEC) vs. Alabama  LARGEST UK DEFICIT at Baylor  LARGEST UK DEFICIT (SEC) at South Carolina  LARGEST UK LOSS	32 SEC) 17 T 22 T (SEC) 18 38 38 38 38 25 33	Maci Morris Alyssa Rice Paige Poffenberger Taylor Murray Tatyana Wyatt TOTAL  MOST CONSECUTIVE I vs Auburn  MOST CONSECUTIVE O at Vanderbilt  MOST CONSECUTIVE O at Vanderbilt  LARGEST LEAD IN 1ST vs. Evansville  LARGEST DEFICIT IN 1 vs. Louisville  LARGEST LEAD IN 2ND vs. Gardner-Webb vs. Morehead State vs. Evansville  LARGEST DEFICIT IN 2 at Baylor	DPP. POIN  1  PPP. PTS (SI  THALF  3  ST HALF  2  D HALF  3  3  ND HALF  3  ND HALF	8-10 4-6 1-2 4-4 3-3 24-29  EC) LAF 5 LAF 5 LOI 2 LOI 2 LOI 2 LOI 2 LOI 3 An Dec 8 8 8 LAF vs. 3 LAF	RGEST 1ST H Auburn RGEST 2ND H Florida NGEST WII 7. 10-Nov. 2 NGEST SEC . 25-Feb. 1 NGEST LOS c. 8-Jan. 7. RGEST MEI Louisville	.800 .667 .500 1.000 1.000 .828  HALF DEFICE HALF DEFICE WINNING WINNINING WINNING WINNING WINNING WINNING WINNING WINNING WINNING WIN	IT IN SE  IT IN SE  REAK  G STRE  AK  OL. CR  5
10-SEC. BACKCOURT VIOLATION F Kentucky Opponent  5-SEC. OUT-OF-BOUNDS CALLS FO Kentucky Opponent  SHOT CLOCK VIOLATIONS FO Kentucky Opponent  20-POINT SCORING GAMES Maci Morris Taylor Murray Tatyana Wyatt  30-POINT SCORING GAMES Maci Morris  DOUBLE-FIGURE SCORING G Makenzie Cann Taylor Murray Maci Morris Taylor Murray Maci Morris Tatyana Wyatt Dorie Harrison Alyssa Rice Jaida Roper	9 FORCED 1 1 2 DRCED 10 13  10 4 1  1  AMES 8 16 25 7 7 9 6	LARGEST HALFTIME LEAD vs. Evansville  LARGEST HALFTIME LEAD (Sat Arkansas  LARGEST HALFTIME DEFICIT vs. Louisville  LARGEST HALFTIME DEFICIT at Mississippi State  LARGEST UK LEAD vs. Gardner-Webb vs. Morehead State  LARGEST UK WIN vs. Gardner-Webb vs. Evansville  LARGEST UK WIN (SEC) vs. Alabama  LARGEST UK DEFICIT at Baylor  LARGEST UK DEFICIT (SEC) at South Carolina	32 SEC) 17 T 22 T (SEC) 18 38 38 38 38	Maci Morris Alyssa Rice Paige Poffenberger Taylor Murray Tatyana Wyatt TOTAL  MOST CONSECUTIVE I vs Auburn  MOST CONSECUTIVE O at Vanderbilt  MOST CONSECUTIVE O at Vanderbilt  LARGEST LEAD IN 1ST vs. Evansville  LARGEST DEFICIT IN 1 vs. Louisville  LARGEST LEAD IN 2ND vs. Gardner-Webb vs. Morehead State vs. Evansville  LARGEST DEFICIT IN 2 at Baylor  LARGEST LEAD IN LOS	DPP. POIN  1  PPP. PTS (SI  HALF  3  ST HALF  2  HALF  3  ND HALF  3  S	8-10 4-6 1-2 4-4 3-3 24-29  EC) LAR 5 LAR 7 VS.  LOI 2 LOI 2 LOI 2 LOI 2 LOI 3 Dec 8 LAR 7 VS.  3 LAR 7 VS.	RGEST 1ST HAUBURN RGEST 2ND HEIORIGA RGEST WIII V. 10-Nov. 2 RGEST SEC V. 25-Feb. 1 RGEST LOS V. 8-Jan. 7. RGEST MEI LOUISVIIII RGEST HOI Tennessee	.800 .667 .500 1.000 1.000 .828  HALF DEFICE HALF DEFICE WINNING STIRE MORIAL C ME CROW (Rupp Area	REAK  G STRE  OL. CR  D  na) 8
10-SEC. BACKCOURT VIOLATION F Kentucky Opponent  5-SEC. OUT-OF-BOUNDS CALLS FO Kentucky Opponent  SHOT CLOCK VIOLATIONS FO Kentucky Opponent  20-POINT SCORING GAMES Maci Morris Taylor Murray Tatyana Wyatt  30-POINT SCORING GAMES Maci Morris  DOUBLE-FIGURE SCORING G Makenzie Cann Taylor Murray Maci Morris Tatyana Wyatt Dorie Harrison Alyssa Rice Jaida Roper Amanda Paschal KeKe McKinney	9 FORCED 1 1 2 DRCED 10 13  10 4 1  AMES 8 16 25 7 7 9 6 4 4	LARGEST HALFTIME LEAD vs. Evansville  LARGEST HALFTIME LEAD (S at Arkansas  LARGEST HALFTIME DEFICIT vs. Louisville  LARGEST HALFTIME DEFICIT at Mississippi State  LARGEST UK LEAD vs. Gardner-Webb vs. Morehead State  LARGEST UK WIN vs. Gardner-Webb vs. Evansville  LARGEST UK WIN (SEC) vs. Alabama  LARGEST UK DEFICIT at Baylor  LARGEST UK DEFICIT (SEC) at South Carolina  LARGEST UK LOSS at Baylor	32 SEC) 17 T 22 T (SEC) 18 38 38 38 38 25 33	Maci Morris Alyssa Rice Paige Poffenberger Taylor Murray Tatyana Wyatt TOTAL  MOST CONSECUTIVE I vs Auburn  MOST CONSECUTIVE O at Vanderbilt  MOST CONSECUTIVE O at Vanderbilt  LARGEST LEAD IN 1ST vs. Evansville  LARGEST DEFICIT IN 1 vs. Louisville  LARGEST LEAD IN 2ND vs. Gardner-Webb vs. Morehead State vs. Evansville  LARGEST DEFICIT IN 2 at Baylor	DPP. POIN  1  PPP. PTS (SI  HALF  3  ST HALF  2  HALF  3  ND HALF  3  S	8-10 4-6 1-2 4-4 3-3 24-29  EC) LAR 5 LAR 7 VS.  LOI 2 LOI 2 LOI 2 LOI 3 Dec 8 LAR 7 VS.  1 LAR 7 VS.  2 LAR 7 VS.  2 LAR 7 VS.	RGEST 1ST HAUBURN RGEST 2ND HEIORIGA RGEST WIII V. 10-Nov. 2 RGEST SEC V. 25-Feb. 1 RGEST LOS V. 8-Jan. 7. RGEST MEI LOUISVIlle RGEST HOI Tennessee	.800 .667 .500 1.000 1.000 .828  HALF DEFICE HALF DEFICE WINNING STIRE MORIAL C WE CROW (Rupp Are)	REAK  G STRE  OL. CR  D  na) 8
10-SEC. BACKCOURT VIOLATION F Kentucky Opponent  5-SEC. OUT-OF-BOUNDS CALLS FO Kentucky Opponent  SHOT CLOCK VIOLATIONS FO Kentucky Opponent  20-POINT SCORING GAMES Maci Morris Taylor Murray Tatyana Wyatt  30-POINT SCORING GAMES Maci Morris  DOUBLE-FIGURE SCORING G Makenzie Cann Taylor Murray Maci Morris Tatyana Wyatt Dorie Harrison Alyssa Rice Jaida Roper Amanda Paschal	9 FORCED 1 1 2 DRCED 10 13  10 4 1  AMES 8 16 25 7 7 9 6 4 4	LARGEST HALFTIME LEAD vs. Evansville  LARGEST HALFTIME LEAD (Sat Arkansas  LARGEST HALFTIME DEFICIT vs. Louisville  LARGEST HALFTIME DEFICIT at Mississippi State  LARGEST UK LEAD vs. Gardner-Webb vs. Morehead State  LARGEST UK WIN vs. Gardner-Webb vs. Evansville  LARGEST UK WIN (SEC) vs. Alabama  LARGEST UK DEFICIT at Baylor  LARGEST UK DEFICIT (SEC) at South Carolina  LARGEST UK LOSS	32 SEC) 17 T 22 T (SEC) 18 38 38 38 38 25 33	Maci Morris Alyssa Rice Paige Poffenberger Taylor Murray Tatyana Wyatt TOTAL  MOST CONSECUTIVE I vs Auburn  MOST CONSECUTIVE O at Vanderbilt  MOST CONSECUTIVE O at Vanderbilt  LARGEST LEAD IN 1ST vs. Evansville  LARGEST DEFICIT IN 1 vs. Louisville  LARGEST LEAD IN 2ND vs. Gardner-Webb vs. Morehead State vs. Evansville  LARGEST DEFICIT IN 2 at Baylor  LARGEST LEAD IN LOS	DPP. POIN  1  PPP. PTS (SI  HALF  3  ST HALF  2  HALF  3  ND HALF  3  S	8-10 4-6 1-2 4-4 3-3 24-29  EC) LAR 5 LAR 7 VS.  LOI 2 LOI 2 LOI 2 LOI 3 Dec 8 LAR 7 VS.  1 LAR 7 VS.  2 LAR 7 VS.  2 LAR 7 VS.	RGEST 1ST HAUBURN RGEST 2ND HEIORIGA RGEST WIII V. 10-Nov. 2 RGEST SEC V. 25-Feb. 1 RGEST LOS V. 8-Jan. 7. RGEST MEI LOUISVIIII RGEST HOI Tennessee	.800 .667 .500 1.000 1.000 .828  HALF DEFICE HALF DEFICE WINNING STIRE MORIAL C WE CROW (Rupp Are)	REAK  G STRE  OL. CR  D  na) 8
10-SEC. BACKCOURT VIOLATION F Kentucky Opponent  5-SEC. OUT-OF-BOUNDS CALLS FO Kentucky Opponent  SHOT CLOCK VIOLATIONS FO Kentucky Opponent  20-POINT SCORING GAMES Maci Morris Taylor Murray Tatyana Wyatt  30-POINT SCORING GAMES Maci Morris  DOUBLE-FIGURE SCORING G Makenzie Cann Taylor Murray Maci Morris Tatyana Wyatt Dorie Harrison Alyssa Rice Jaida Roper Amanda Paschal KeKe McKinney	9 FORCED 1 1 2 DRCED 10 13  10 4 1  AMES 8 16 25 7 7 9 6 4 4	LARGEST HALFTIME LEAD vs. Evansville  LARGEST HALFTIME LEAD (S at Arkansas  LARGEST HALFTIME DEFICIT vs. Louisville  LARGEST HALFTIME DEFICIT at Mississippi State  LARGEST UK LEAD vs. Gardner-Webb vs. Morehead State  LARGEST UK WIN vs. Gardner-Webb vs. Evansville  LARGEST UK WIN (SEC) vs. Alabama  LARGEST UK DEFICIT at Baylor  LARGEST UK DEFICIT (SEC) at South Carolina  LARGEST UK LOSS at Baylor  LARGEST UK LOSS (SEC)	32 SEC) 17 T 22 T (SEC) 18 38 38 38 38 25 33	Maci Morris Alyssa Rice Paige Poffenberger Taylor Murray Tatyana Wyatt TOTAL  MOST CONSECUTIVE I vs Auburn  MOST CONSECUTIVE O at Vanderbilt  MOST CONSECUTIVE O at Vanderbilt  LARGEST LEAD IN 1ST vs. Evansville  LARGEST LEAD IN 2ND vs. Gardner-Webb vs. Morehead State vs. Evansville  LARGEST DEFICIT IN 2 at Baylor  LARGEST LEAD IN LOS at MTSU	DPP. POIN  1  PPP. PTS (SI  THALF  2  DHALF  3  ST HALF  3  ND HALF  3  S  1	8-10 4-6 1-2 4-4 3-3 24-29  EC) LAR 5 LAR vs. EC) LAR at F  LOI 2 LOI 2 LOI 2 LOI 3 Dec 8 LAR vs. 3 LAR vs. 3 LAR vs. 2 LAR at S	RGEST 1ST HAUBURN RGEST 2ND HEIORIGA RGEST WIII V. 10-Nov. 2 RGEST SEC V. 25-Feb. 1 RGEST LOS V. 8-Jan. 7. RGEST MEI LOUISVIlle RGEST HOI Tennessee	.800 .667 .500 1.000 1.000 .828  HALF DEFICE HALF DEFICE WINNING STIRE MORIAL C WE CROW (Rupp Are)	REAK  G STRE  OL. CR  D  na) 8
10-SEC. BACKCOURT VIOLATION F Kentucky Opponent  5-SEC. OUT-OF-BOUNDS CALLS FO Kentucky Opponent  SHOT CLOCK VIOLATIONS FO Kentucky Opponent  20-POINT SCORING GAMES Maci Morris Taylor Murray Tatyana Wyatt  30-POINT SCORING GAMES Maci Morris  DOUBLE-FIGURE SCORING G Makenzie Cann Taylor Murray Maci Morris Tatyana Wyatt Dorie Harrison Alyssa Rice Jaida Roper Amanda Paschal KeKe McKinney  DOUBLE-FIGURE REBOUND O Makenzie Cann	9 FORCED 1 1 2 PRCED 10 13  10 4 1  1  AMES 8 16 25 7 7 9 6 4 4 4  GAMES 3	LARGEST HALFTIME LEAD vs. Evansville  LARGEST HALFTIME LEAD (S at Arkansas  LARGEST HALFTIME DEFICIT vs. Louisville  LARGEST HALFTIME DEFICIT at Mississippi State  LARGEST UK LEAD vs. Gardner-Webb vs. Morehead State  LARGEST UK WIN vs. Gardner-Webb vs. Evansville  LARGEST UK WIN (SEC) vs. Alabama  LARGEST UK DEFICIT at Baylor  LARGEST UK DEFICIT (SEC) at South Carolina  LARGEST UK LOSS at Baylor	32 SEC) 17 T 22 T (SEC) 18 38 38 38 25 33 29	Maci Morris Alyssa Rice Paige Poffenberger Taylor Murray Tatyana Wyatt TOTAL  MOST CONSECUTIVE I vs Auburn  MOST CONSECUTIVE O at Vanderbilt  MOST CONSECUTIVE O at Vanderbilt  LARGEST LEAD IN 1ST vs. Evansville  LARGEST LEAD IN 2ND vs. Gardner-Webb vs. Morehead State vs. Evansville  LARGEST DEFICIT IN 2 at Baylor  LARGEST LEAD IN LOS at MTSU  LARGEST LEAD IN LOS at MTSU	DPP. POIN  1  PPP. PTS (SI  1  HALF  2  D HALF  3  3  ND HALF  3  S  T  FICIT IN W	8-10 4-6 1-2 4-4 3-3 24-29  EC) LAR 5 Vs.  EC) LAR at F  Vs.  LOI 2 LOI 2 LOI 3 Dec 8 LAR vs. 3 LAR vs. 2 LAR vs.	RGEST 1ST HAUBURN RGEST 2ND HEIDORIDA RGEST WII V. 10-Nov. 2 RGEST SEC RGEST LOS RGEST LOS RGEST MEI LOUISVIlle RGEST HOI Tennessee RGEST ROA South Carol	.800 .667 .500 1.000 1.000 .828  HALF DEFICE HALF DEFICE WINNING STIE SING STRE MORIAL C ME CROW (Rupp Area AD CROW)	REAK  G STRE  OL. CR  5  D  na) 8
10-SEC. BACKCOURT VIOLATION F Kentucky Opponent  5-SEC. OUT-OF-BOUNDS CALLS FO Kentucky Opponent  SHOT CLOCK VIOLATIONS FO Kentucky Opponent  20-POINT SCORING GAMES Maci Morris Taylor Murray Tatyana Wyatt  30-POINT SCORING GAMES Maci Morris  DOUBLE-FIGURE SCORING G Makenzie Cann Taylor Murray Maci Morris Tatyana Wyatt Dorie Harrison Alyssa Rice Jaida Roper Amanda Paschal KeKe McKinney  DOUBLE-FIGURE REBOUND O Makenzie Cann Maci Morris	9 FORCED 1 1 1 PRECED 1 2 PRECED 10 13 10 4 1 1 AMES 8 16 25 7 7 9 6 4 4 4 GAMES 3 1	LARGEST HALFTIME LEAD vs. Evansville  LARGEST HALFTIME LEAD (S at Arkansas  LARGEST HALFTIME DEFICIT vs. Louisville  LARGEST HALFTIME DEFICIT at Mississippi State  LARGEST UK LEAD vs. Gardner-Webb vs. Morehead State  LARGEST UK WIN vs. Gardner-Webb vs. Evansville  LARGEST UK WIN (SEC) vs. Alabama  LARGEST UK DEFICIT at Baylor  LARGEST UK DEFICIT (SEC) at South Carolina  LARGEST UK LOSS at Baylor  LARGEST UK LOSS (SEC) at Mississippi State	32 SEC) 17 [7 22 [7 (SEC) 18 38 38 38 25 33 29 27	Maci Morris Alyssa Rice Paige Poffenberger Taylor Murray Tatyana Wyatt TOTAL  MOST CONSECUTIVE I vs Auburn  MOST CONSECUTIVE O at Vanderbilt  MOST CONSECUTIVE O at Vanderbilt  LARGEST LEAD IN 1ST vs. Evansville  LARGEST LEAD IN 2ND vs. Gardner-Webb vs. Morehead State vs. Evansville  LARGEST DEFICIT IN 2 at Baylor  LARGEST LEAD IN LOS at MTSU	DPP. POIN  1  PPP. PTS (SI  1  HALF  2  D HALF  3  3  ND HALF  3  S  T  FICIT IN W	8-10 4-6 1-2 4-4 3-3 24-29  EC) LAR 5 Vs.  LOI 2 LOI 2 LOI 3 An Vs.  LAF Vs.	RGEST 1ST HAUBURN RGEST 2ND HEIDORIGA RGEST WIII V. 10-Nov. 2 RGEST SEC RGEST LOS RGEST MEI LOUISVIlle RGEST HOI Tennessee RGEST ROA ROUTH CAROL RGEST NOAR RGEST NOA	.800 .667 .500 1.000 1.000 .828  HALF DEFICE HALF DEFICE WINNING STIE SING STRE MORIAL C ME CROW (Rupp Area AD CROW)	REAK  G STRE  OL. CR  5  D  na) 8
10-SEC. BACKCOURT VIOLATION F Kentucky Opponent  5-SEC. OUT-OF-BOUNDS CALLS FO Kentucky Opponent  SHOT CLOCK VIOLATIONS FO Kentucky Opponent  20-POINT SCORING GAMES Maci Morris Taylor Murray Tatyana Wyatt  30-POINT SCORING GAMES Maci Morris  DOUBLE-FIGURE SCORING G Makenzie Cann Taylor Murray Maci Morris Tatyana Wyatt Dorie Harrison Alyssa Rice Jaida Roper Amanda Paschal KeKe McKinney  DOUBLE-FIGURE REBOUND O Makenzie Cann	9 FORCED 1 1 1 PRCED 1 2 PRCED 10 13  10 4 1  1  AMES 8 16 25 7 7 9 6 4 4 4  GAMES 3 1 1	LARGEST HALFTIME LEAD vs. Evansville  LARGEST HALFTIME LEAD (S at Arkansas  LARGEST HALFTIME DEFICIT vs. Louisville  LARGEST HALFTIME DEFICIT at Mississippi State  LARGEST UK LEAD vs. Gardner-Webb vs. Morehead State  LARGEST UK WIN vs. Gardner-Webb vs. Evansville  LARGEST UK WIN (SEC) vs. Alabama  LARGEST UK DEFICIT at Baylor  LARGEST UK DEFICIT (SEC) at South Carolina  LARGEST UK LOSS at Baylor  LARGEST UK LOSS (SEC)	32 SEC) 17 T 22 T (SEC) 18 38 38 38 25 33 29 27	Maci Morris Alyssa Rice Paige Poffenberger Taylor Murray Tatyana Wyatt TOTAL  MOST CONSECUTIVE I vs Auburn  MOST CONSECUTIVE O at Vanderbilt  MOST CONSECUTIVE O at Vanderbilt  LARGEST LEAD IN 1ST vs. Evansville  LARGEST LEAD IN 2ND vs. Gardner-Webb vs. Morehead State vs. Evansville  LARGEST DEFICIT IN 2 at Baylor  LARGEST LEAD IN LOS at MTSU  LARGEST LEAD IN LOS at MTSU	DPP. POIN  1  PPP. PTS (SI  1  HALF  2  D HALF  3  3  ND HALF  3  S  T  FICIT IN W	8-10 4-6 1-2 4-4 3-3 24-29  EC) LAR 5 Vs.  EC) LAR at F  Vs.  LOI 2 LOI 2 LOI 3 An Vs. 3 LAR Vs. 3 LAR Vs. 2 LAR at S	RGEST 1ST HAUBURN RGEST 2ND HEIDORIGA RGEST WIII V. 10-Nov. 2 RGEST SEC RGEST LOS RGEST MEI LOUISVIlle RGEST HOI Tennessee RGEST ROA ROUTH CAROL RGEST NOAR RGEST NOA	.800 .667 .500 1.000 1.000 .828  HALF DEFICE HALF DEFICE WINNING STIE SING STRE MORIAL C ME CROW (Rupp Area AD CROW)	REAK  G STRE  OL. CR  5  D  na) 8
10-SEC. BACKCOURT VIOLATION F Kentucky Opponent  5-SEC. OUT-OF-BOUNDS CALLS FO Kentucky Opponent  SHOT CLOCK VIOLATIONS FO Kentucky Opponent  20-POINT SCORING GAMES Maci Morris Taylor Murray Tatyana Wyatt  30-POINT SCORING GAMES Maci Morris  DOUBLE-FIGURE SCORING G Makenzie Cann Taylor Murray Maci Morris Tatyana Wyatt Dorie Harrison Alyssa Rice Jaida Roper Amanda Paschal KeKe McKinney  DOUBLE-FIGURE REBOUND O Makenzie Cann Maci Morris	9 FORCED 1 1 1 PRECED 1 2 PRECED 10 13 10 4 1 1 AMES 8 16 25 7 7 9 6 4 4 4 GAMES 3 1	LARGEST HALFTIME LEAD vs. Evansville  LARGEST HALFTIME LEAD (S at Arkansas  LARGEST HALFTIME DEFICIT vs. Louisville  LARGEST HALFTIME DEFICIT at Mississippi State  LARGEST UK LEAD vs. Gardner-Webb vs. Morehead State  LARGEST UK WIN vs. Gardner-Webb vs. Evansville  LARGEST UK WIN (SEC) vs. Alabama  LARGEST UK DEFICIT at Baylor  LARGEST UK DEFICIT (SEC) at South Carolina  LARGEST UK LOSS at Baylor  LARGEST UK LOSS (SEC) at Mississippi State	32 SEC) 17 [7 22 [7 (SEC) 18 38 38 38 25 33 29 27	Maci Morris Alyssa Rice Paige Poffenberger Taylor Murray Tatyana Wyatt TOTAL  MOST CONSECUTIVE I vs Auburn  MOST CONSECUTIVE O at Vanderbilt  MOST CONSECUTIVE O at Vanderbilt  LARGEST LEAD IN 1ST vs. Evansville  LARGEST LEAD IN 2ND vs. Gardner-Webb vs. Morehead State vs. Evansville  LARGEST DEFICIT IN 2 at Baylor  LARGEST LEAD IN LOS at MTSU  LARGEST LEAD IN LOS at MTSU	DPP. POIN  1  PPP. PTS (SI  1  HALF  2  D HALF  3  3  ND HALF  3  S  T  FICIT IN W	8-10 4-6 1-2 4-4 3-3 24-29  EC) LAR 5 Vs.  LOI 2 LOI 2 LOI 3 An Vs.  LAF Vs.	RGEST 1ST HAUBURN RGEST 2ND HEIDORIGA RGEST WIII V. 10-Nov. 2 RGEST SEC RGEST LOS RGEST MEI LOUISVIlle RGEST HOI Tennessee RGEST ROA ROUTH CAROL RGEST NOAR RGEST NOA	.800 .667 .500 1.000 1.000 .828  HALF DEFICE HALF DEFICE WINNING STIE SING STRE MORIAL C ME CROW (Rupp Area AD CROW)	REAK  G STRE  OL. CR  5  D  na) 8
10-SEC. BACKCOURT VIOLATION F Kentucky Opponent  5-SEC. OUT-OF-BOUNDS CALLS FO Kentucky Opponent  SHOT CLOCK VIOLATIONS FO Kentucky Opponent  20-POINT SCORING GAMES Maci Morris Taylor Murray Tatyana Wyatt  30-POINT SCORING GAMES Maci Morris  DOUBLE-FIGURE SCORING G Makenzie Cann Taylor Murray Maci Morris Tatyana Wyatt Dorie Harrison Alyssa Rice Jaida Roper Amanda Paschal KeKe McKinney  DOUBLE-FIGURE REBOUND O Makenzie Cann Maci Morris Taylor Murray Maci Morris Taylor Murray Alyssa Rice	9 FORCED 1 1 1 PRCED 1 2 PRCED 10 13  10 4 1  1  AMES 8 16 25 7 7 9 6 4 4 4  GAMES 3 1 1 3	LARGEST HALFTIME LEAD vs. Evansville  LARGEST HALFTIME LEAD (Sat Arkansas  LARGEST HALFTIME DEFICIT vs. Louisville  LARGEST HALFTIME DEFICIT at Mississippi State  LARGEST UK LEAD vs. Gardner-Webb vs. Morehead State  LARGEST UK WIN vs. Gardner-Webb vs. Evansville  LARGEST UK WIN (SEC) vs. Alabama  LARGEST UK DEFICIT at Baylor  LARGEST UK DEFICIT (SEC) at South Carolina  LARGEST UK LOSS at Baylor  LARGEST UK LOSS (SEC) at Mississippi State  MOST CONSECUTIVE POINT	32 SEC) 17 T 22 T (SEC) 18 38 38 38 25 33 29 27	Maci Morris Alyssa Rice Paige Poffenberger Taylor Murray Tatyana Wyatt TOTAL  MOST CONSECUTIVE I vs Auburn  MOST CONSECUTIVE O at Vanderbilt  MOST CONSECUTIVE O at Vanderbilt  LARGEST LEAD IN 1ST vs. Evansville  LARGEST LEAD IN 2ND vs. Gardner-Webb vs. Morehead State vs. Evansville  LARGEST DEFICIT IN 2 at Baylor  LARGEST LEAD IN LOS at MTSU  LARGEST LEAD IN LOS at MTSU	DPP. POIN  1  PPP. PTS (SI  1  HALF  2  D HALF  3  3  ND HALF  3  S  T  FICIT IN W	8-10 4-6 1-2 4-4 3-3 24-29  EC) LAR 5 Vs.  LOI 2 LOI 2 LOI 3 An Vs.  LAF Vs.	RGEST 1ST HAUBURN RGEST 2ND HEIDORIGA RGEST WIII V. 10-Nov. 2 RGEST SEC RGEST LOS RGEST MEI LOUISVIlle RGEST HOI Tennessee RGEST ROA ROUTH CAROL RGEST NOAR RGEST NOA	.800 .667 .500 1.000 1.000 .828  HALF DEFICE HALF DEFICE WINNING STIE SING STRE MORIAL C ME CROW (Rupp Area AD CROW)	REAK  G STRE  OL. CR  5  D  na) 8
10-SEC. BACKCOURT VIOLATION F Kentucky Opponent  5-SEC. OUT-OF-BOUNDS CALLS FO Kentucky Opponent  SHOT CLOCK VIOLATIONS FO Kentucky Opponent  20-POINT SCORING GAMES Maci Morris Taylor Murray Tatyana Wyatt  30-POINT SCORING GAMES Maci Morris  DOUBLE-FIGURE SCORING G Makenzie Cann Taylor Murray Maci Morris Tatyana Wyatt Dorie Harrison Alyssa Rice Jaida Roper Amanda Paschal KeKe McKinney  DOUBLE-FIGURE REBOUND O Makenzie Cann Maci Morris Taylor Murray	9 FORCED 1 1 1 PRCED 1 2 PRCED 10 13  10 4 1  1  AMES 8 16 25 7 7 9 6 4 4 4  GAMES 3 1 1	LARGEST HALFTIME LEAD vs. Evansville  LARGEST HALFTIME LEAD (Sat Arkansas  LARGEST HALFTIME DEFICIT vs. Louisville  LARGEST HALFTIME DEFICIT at Mississippi State  LARGEST UK LEAD vs. Gardner-Webb vs. Morehead State  LARGEST UK WIN vs. Gardner-Webb vs. Evansville  LARGEST UK WIN (SEC) vs. Alabama  LARGEST UK DEFICIT at Baylor  LARGEST UK DEFICIT (SEC) at South Carolina  LARGEST UK LOSS at Baylor  LARGEST UK LOSS (SEC) at Mississippi State  MOST CONSECUTIVE POINT	32 SEC) 17 T 22 T (SEC) 18 38 38 38 25 33 29 27	Maci Morris Alyssa Rice Paige Poffenberger Taylor Murray Tatyana Wyatt TOTAL  MOST CONSECUTIVE I vs Auburn  MOST CONSECUTIVE O at Vanderbilt  MOST CONSECUTIVE O at Vanderbilt  LARGEST LEAD IN 1ST vs. Evansville  LARGEST LEAD IN 2ND vs. Gardner-Webb vs. Morehead State vs. Evansville  LARGEST DEFICIT IN 2 at Baylor  LARGEST LEAD IN LOS at MTSU  LARGEST LEAD IN LOS at MTSU	DPP. POIN  1  PPP. PTS (SI  1  HALF  2  D HALF  3  3  ND HALF  3  S  T  FICIT IN W	8-10 4-6 1-2 4-4 3-3 24-29  EC) LAR 5 Vs.  LOI 2 LOI 2 LOI 3 Jan  LOI 8 B 8 LAR vs. 3 LAR vs. 4 LAR vs.	RGEST 1ST HAUBURN RGEST 2ND HEIDORIGA RGEST WIII V. 10-Nov. 2 RGEST SEC RGEST LOS RGEST MEI LOUISVIlle RGEST HOI Tennessee RGEST ROA ROUTH CAROL RGEST NOAR RGEST NOA	.800 .667 .500 1.000 1.000 .828  HALF DEFICE HALF DEFICE WINNING STIE SING STRE MORIAL C ME CROW (Rupp Area AD CROW)	IT IN SE  IT IN SE  REAK  G STRE  AK  OL. CR  5  D  na) 8  D  14

0

#### LaShae Halsel • 6-0 • Forward • Junior

#### BOWLING GREEN, KY. (WARREN CENTRAL HS)



#### 2017-18 (Junior)

- Has eight points this season, and is 4-of-5 from the floor.
- Scored her first career points against Morehead State on Nov. 22, scoring two points with one rebound and one assist in three minutes of action.
- Recorded her first career assist vs. Gardner-Webb on Nov. 12.
- Saw three minutes of action in the season opener vs. Sacramento State, grabbing one defensive board.
- Also saw three minutes against Arkansas with two points.
- Physical post/wing that has worked hard to improve her game since walking on to the program in the fall of 2016.
- Saw action in seven games last season, recording four rebounds and one block in 12 minutes.

Opponent	Min	FG-A	3PT-A	FT-A	O-D-T	PF	Α	TO	BS	ST	PTS
vs. Sacramento St.	3	0-0	0-0	0-0	0-1-1	0	0	0	0	0	0
vs. Gardner-Webb	2	0-0	0-0	0-0	0-0-0	0	1	0	0	0	0
t Montana DNP - Coach's Decision											
at Washington St.	Washington St. DNP - Coach's Decision										
vs. Morehead St.	3	1-1	0-0	0-0	0-1-1	0	1	1	0	0	2
vs. Marshall	3	1-1	0-0	0-0	0-0-0	0	0	1	0	0	2
at Baylor				DN	P - Coach	's Decisi	on				
vs. Tennessee Tech	3	1-1	0-0	0-0	0-0-0	0	0	0	0	0	2
vs. Evansville	2	0-0	0-0	0-0	0-1-1	0	0	0	0	0	0
at FGCU				DN	P - Coach	's Decisi	on				
at Miami (Fla.)				DN	P - Coach	's Decisi	on				
vs. Louisville				DN	P - Coach	's Decisi	on				
vs. California				DN	P - Coach	's Decisi	on				
at Middle Tennessee				DN	P - Coach	's Decisi	on				
vs. Tennessee				DN	P - Coach	's Decisi	on				
at TAMU				DN	P - Coach	's Decisi	on				
vs Georgia				DN	P - Coach	's Decisi	on				
at Florida				DN	P - Coach	's Decisi	on				
at Vanderbilt				DN	P - Coach	's Decisi	on				
vs. South Carolina				DN	P - Coach	's Decisi	on				
vs. Alabama	2	0-0	0-0	0-0	0-0-0	0	0	0	0	0	0
at Arkansas	1	0-0	0-0	0-0	0-0-0	0	0	0	0	0	0
vs. Auburn	2	0-0	0-0	0-0	0-0-0	0	0	0	0	0	0
vs. LSU				DN	P - Coach	's Decisi	on				
at Missouri				DN	P - Coach	's Decisi	on				
at Mississippi St.				DN	P - Coach	's Decisi	on				
vs. Arkansas	3	1-2	0-0	0-0	0-0-0	0	0	0	0	0	2
at South Carolina				DN	P - Coach	's Decisi	on				
at Ole Miss				DN	P - Coach	's Decisi	on				
vs. Mississippi St.											

Halsel's 2017-18 Game-by-Game Statistics

#### 2017-18 Season Highs

POINTS:	2, 4x, last vs. Arkansas, 02/15/18
FGM:	1, 4x, last vs. Arkansas, 02/15/18
FGA:	2, vs. Arkansas, 02/15/18
FTM:	-
FTA:	-
3FGM:	-
3FGA:	-
O-REBOUNDS:	-
D-REBOUNDS:	1, 3x, last vs. Evansville, 12/05/17
TOTAL REBOUN	DS: 1, 3x, last vs. Evansville, 12/05/17
Assists:	1, twice, last vs. Morehead State, 11/22/17
BLOCKS:	-
STEALS:	-
MINUTES:	3, 5x, last vs. Arkansas, 02/15/18

## Career Highs

POINTS:	2, 4x, last vs. Arkansas, 02/15/18
FUINTS.	2, 4x, last vs. Alkalisas, 02/15/16
FGM:	1, 4x, last vs. Arkansas, 02/15/18
FGA:	2, 2x, last vs. Arkansas, 02/15/18
FTM:	-
FTA:	-
3FGM:	-
3FGA:	
O-REBOUNDS:	2 vs. Radford, 12/18/16
D-REBOUNDS:	1, 5x, last vs. Evansville, 12/05/17
TOTAL REBOUN	DS: 3 vs. Radford, 12/18/16
Assists:	1, twice, last vs. Morehead State, 11/22/17
BLOCKS:	1 vs. Radford, 12/18/16
STEALS:	
MINUTES:	3, 6x, last vs. Arkansas, 02/15/18

#### Extras

Scored 10+ Points	<b>17-18</b>	Career
Scored 15+ Points	-	-
Scored 20+ Points	-	-
Made 3+ 3FG	-	-
Double-figure Rebounds	-	-
Double-doubles	-	-
3+ Assists	-	-
2+ Steals	-	-
Led UK in Scoring	-	-
Led UK in Rebounds	-	-
Led UK in Assists	-	-
Led UK in Steals	-	-
Led UK in Blocks	-	-

#### LaShae Halsel's Career Stats

Year	GP-GS	MIN	FG-FGA	PCT	3FG-FGA	PCT	FT-FTA	PCT	OFF-DEF	TOT-AVG	PF-FO	Α	TO	BLK	ST	PTS-AVG
2016-17	7-0	12-1.7	0-3	.000	0-0	.000	0-0	.000	2-2	4-0.6	1-0	0	0	1	0	0-0.0
2017-18	10-0	24-2.4	4-5	.800	0-0	.000	0-0	.000	0-3	3-0.3	0-0	2	2	0	0	8-0.8
TOTAL	17-0	36-2.1	4-8	.500	0-0	.000	0-0	.000	2-5	7-0.4	1-0	2	2	1	0	8-0.5

2

#### Paige Poffenberger • 5-8 • Guard • Sophomore

#### Morgantown, W.Va. (Morgantown HS)



#### 2017-18 (Sophomore)

- Joined the team as a walk-on in the fall of 2016, and has been given more and more
  playing time due to her strong effort and hustle on the defensive end.
- Scored her first basket of the season against Marshall, adding one rebound and one steal.
- Played two minutes against Arkansas and recorded an offensive rebound and an assist.
- Hard-nosed player who prides herself in her defensive intensity.
- Played in 21 games during her freshman campaign, averaging 5.9 minutes per game.
- Scored 19 total points on the 2016-17 season with 15 rebounds and six steals.

## 2017-18 Season Highs

POINTS:	4 vs. Georgia, 01/07/18
FGM:	1, 3x, last vs. Auburn, 02/01/18
FGA:	2, 4x, last vs. Georgia, 01/07/18
FTM:	4 vs. Georgia, 01/07/18
FTA:	4 vs. Georgia, 01/07/18
3FGM:	-
3FGA:	1, twice, last vs. Tennessee Tech, 12/03/17
O-REBOUNDS:	1, vs. Arkansas, 2/15/18
D-REBOUNDS:	2 vs. Georgia, 01/07/18
TOTAL REBOUN	DS: 2 vs. Georgia, 01/07/18
Assists:	1, 2x, last vs. Arkansas, 02/15/18
Вьоскя:	-
STEALS:	2 at Vanderbilt, 01/15/18
MINUTES:	14 vs. Georgia, 01/07/18

#### **Career Highs**

POINTS:	5 vs. TAMU, 01/08/17
FGM:	2 vs. TAMU, 01/08/17
FGA:	5 vs. New Hampshire, 11/17/16
FTM:	4 vs. Georgia, 01/07/18
FTA:	4 vs. Georgia, 01/07/18
3FGM:	1, twice, last vs. TAMU, 01/08/17
3FGA:	2 vs. Missouri, 01/05/17
O-REBOUNDS:	1, 3x, last vs. Arkansas, 02/15/18
D-REBOUNDS:	4 at Alabama, 01/12/17
TOTAL REBOUNDS:	4 at Alabama, 01/12/17
Assists:	1, 3x, last vs. Arkansas, 02/15/18
BLOCKS:	-
STEALS:	3 vs. Vanderbilt, 02/05/17
MINUTES:	18 vs. Ole Miss, 01/26/17

#### Extras

_	7 CI GI	
	17-18	Career
Scored 10+ Points	-	-
Scored 15+ Points	-	-
Scored 20+ Points	-	-
Made 3+ 3FG	-	-
Double-figure Rebounds	-	-
Double-doubles	-	-
3+ Assists	-	-
2+ Steals	1	2
Led UK in Scoring	-	-
Led UK in Rebounds	-	-
Led UK in Assists	-	-
Led UK in Steals	-	-
Led UK in Blocks	-	-

Opponent	Min	FG-A	3PT-A		O-D-T	PF	Α	то	BS	ST	PTS
vs. Sacramento St.											
vs. Gardner-Webb					P - Concu						
at Montana	4	0-2	0-1	0-0	0-0-0	1	1	0	0	0	0
at Washington St.	Washington St. DNP - Coach's Decision										
vs. Morehead St.	5	0-0	0-0	0-0	0-0-0	1	0	0	0	0	0
vs. Marshall	4	1-1	0-0	0-0	0-1-1	0	0	0	0	1	2
at Baylor					P - Coach	's Decisi					
vs. Tennessee Tech	9	0-1	0-1	0-0	0-0-0	1	0	0	0	0	0
vs. Evansville	6	0-2	0-0	0-0	0-0-0	0	0	0	0	0	0
at FGCU				DN	P - Coach	's Decisi	on				
at Miami (Fla.)	DNP - Coach's Decision										
vs. Louisville	DNP - Coach's Decision										
vs. California	DNP - Coach's Decision										
at Middle Tennessee	5	1-2	0-0	0-1	0-0-0	1	0	0	0	0	2
vs. Tennessee	DNP - Coach's Decision										
at TAMU	9	0-0	0-0	2-2	0-0-0	2	0	0	0	0	2
vs Georgia	14	0-2	0-2	4-4	0-2-2	3	0	1	0	1	4
at Florida	3	0-0	0-0	1-2	0-1-1	0	0	1	0	0	1
at Vanderbilt	7	0-0	0-0	0-0	0-0-0	1	0	1	0	2	0
vs. South Carolina				DN	P - Coach	's Decisi	on				
vs. Alabama	1	0-0	0-0	0-0	0-0-0	0	0	0	0	0	0
at Arkansas	1	0-0	0-0	0-0	0-0-0	0	0	0	0	0	0
vs. Auburn	2	1-1	0-0	0-0	0-0-0	0	0	0	0	0	2
vs. LSU				DN	P - Coach	's Decisi	on				
at Missouri				DN	P - Coach	's Decisi	on				
at Mississippi St.				DN	P - Coach	's Decisi	on				
vs. Arkansas	2	0-0	0-0	0-0	1-0-1	0	1	0	0	0	0
at South Carolina				DN	P - Coach	's Decisi	on				
at Ole Miss				DN	P - Coach	's Decisi	on				
vs. Mississippi St.											

#### Paige Poffenberger's Career Stats

Year	GP-GS	MIN	FG-FGA	PCT	3FG-FGA	PCT	FT-FTA	PCT	OFF-DEF	TOT-AVG	PF-FO	Α	TO	BLK	ST	PTS-AVG
2016-17	21-0	123-5.9	7-19	.368	2-6	.333	3-4	.750	2-13	15-0.7	11-0	1	9	0	6	19-0.9
2017-18	14-0	72-5.1	3-11	.273	0-3	.000	7-9	.778	1-4	5-0.4	10-0	2	3	0	4	13-0.9
TOTAL	35-0	195-5.6	10-30	.333	2-9	.222	10-13	.769	3-17	20-0.6	21-0	3	12	0	10	32-0.9

3

#### KeKe McKinney • 6-1 • Forward • Freshman

#### KNOXVILLE, TENN. (FULTON HS)



\* Started game

#### 2017-18 (Freshman)

- Solid performance in the win vs. Ole Miss with nine points, six rebounds.
- Fifth career double-figure scoring game against Arkansas with 11 points and four offensive rebounds, going a perfect 4-for-4 from the free-throw line.
- Had double-digit scoring vs. LSU on Feb. 4 with 10 points.
- Recorded a career-high four assists vs. Auburn to go with nine points and seven boards.
- Led Kentucky on the boards with a career-high 12 rebounds against Arkansas.
- Matched her career high with 12 points in the win over Alabama, playing a career-high 35 minutes in the contest.
- Had a breakout game vs. No. 10 South Carolina, scoring a career-high 12 points and matching her career high with seven rebounds.
- Made a season-high two 3s against Middle Tennessee on Dec. 28.
- Made her first career start at No. 9/9 Baylor.
- Against Morehead State on Nov. 22, added a team/career high three blocks.
- A four-star prospect by ESPN.com, which tabbed her the 88th overall player in the 2017 class, including the 17th best wing
- An impressive wing that led Fulton High School to a state tournament berth and 27 wins her senior season, averaging a double-double with over 16 points and 11 rebounds per game
- All-around athlete that can play multiple positions and really defend the post or the perimeter.

		McKinn	ey's 20	17-18	Game-b	y-Gam	e Stat	istics			
Opponent	Min	FG-A	3PT-A	FT-A	O-D-T	PF	Α	то	BS	ST	PTS
vs. Sacramento St.	12	1-5	0-3	1-2	1-1-2	1	0	1	0	2	3
vs. Gardner-Webb	18	3-9	1-3	0-0	5-2-7	1	0	1	0	0	7
at Montana	15	0-2	0-1	0-0	0-2-2	4	1	0	0	1	0
at Washington St.	12	0-1	0-1	0-0	0-0-0	1	0	0	0	0	0
vs. Morehead St.	20	2-5	0-1	1-2	3-3-6	3	0	2	3	1	5
vs. Marshall	23	2-6	1-1	2-4	2-3-5	2	1	2	1	1	7
at Baylor	15*	0-2	0-1	0-0	0-1-1	2	1	0	0	0	0
vs. Tennessee Tech	21*	4-5	1-1	0-0	1-4-5	0	1	0	2	0	9
vs. Evansville	15*	1-4	0-2	0-0	3-1-4	2	1	2	0	0	2
at FGCU	5	0-2	0-0	0-0	0-0-0	1	0	1	0	0	0
at Miami (Fla.)	4	0-1	0-0	0-0	0-1-1	0	0	1	0	1	0
vs. Louisville	8	1-2	1-1	0-0	0-1-1	4	0	3	0	0	3
vs. California	15*	0-3	0-1	0-0	0-0-0	0	0	1	0	1	0
at Middle Tennessee	19*	2-4	2-4	2-2	0-2-2	2	0	2	0	0	8
vs. Tennessee	16*	0-5	0-2	0-0	0-0-0	0	1	3	1	1	0
at TAMU	22	1-4	0-2	0-0	1-4-5	3	0	1	0	2	2
vs Georgia	20	1-6	1-3	0-0	0-2-2	2	0	2	1	1	3
at Florida	7	0-2	0-1	0-0	1-0-1	0	0	1	0	0	0
at Vanderbilt	26	3-6	1-3	2-2	3-3-6	3	0	2	0	1	9
vs. South Carolina	32*	5-12	1-3	1-1	5-2-7	3	1	2	2	1	12
vs. Alabama	35*	6-7	0-1	0-0	2-3-5	1	1	2	0	0	12
at Arkansas	27*	3-5	0-0	0-0	3-9-12	4	2	3	1	2	6
vs. Auburn	35*	3-9	0-2	3-4	4-3-7	1	4	2	1	2	9
vs. LSU	34*	4-5	2-3	0-0	1-2-3	5	2	3	1	0	10
at Missouri	27*	3-6	0-1	1-1	1-2-3	5	0	1	0	1	7
at Mississippi St.	29*	1-3	1-3	0-0	1-4-5	3	1	3	0	0	3
vs. Arkansas	21*	3-6	1-2	4-4	4-0-4	0	0	1	0	1	11
at South Carolina	18*	0-2	0-1	1-2	1-4-5	4	0	1	1	1	1
at Ole Miss	22*	3-7	0-1	3-4	3-3-6	2	2	0	0	0	9
vs. Mississippi St.											

## 2017-18 Season Highs

POINTS:	12, twice, last vs. Alabama, 01/25/18
FGM:	6 vs. Alabama, 01/25/18
FGA:	12 vs. South Carolina, 01/21/18
FTM:	4 vs. Arkansas, 02/15/18
FTA:	4, 4x, last at Ole Miss, 02/22/18
3FGM:	2, twice, last vs. LSU, 02/04/18
3FGA:	4 at MTSU, 12/28/17
O-REBOUNDS:	5, twice, last vs. South Carolina, 01/21/18
D-REBOUNDS:	9 at Arkansas, 01/29/18
TOTAL REBOUND	os: 12 at Arkansas, 01/29/18
Assists:	4 vs. Auburn, 02/01/18
BLOCKS:	3 vs. Morehead State, 11/22/17
STEALS:	2, 4x, last vs. Auburn, 02/01/18
MINUTES:	35, twice, last vs. Auburn, 02/01/18

#### **Career Highs**

_	40
POINTS:	12, twice, last vs. Alabama, 01/25/18
FGM:	6 vs. Alabama, 01/25/18
FGA:	12 vs. South Carolina, 01/21/18
FTM:	4 vs. Arkansas, 02/15/18
FTA:	4, 4x, last at Ole Miss, 02/22/18
3FGM:	2, twice, last vs. LSU, 02/04/18
3FGA:	4 at MTSU, 12/28/17
O-REBOUNDS:	5, twice, last vs. South Carolina, 01/21/18
D-REBOUNDS:	9 at Arkansas, 01/29/18
TOTAL REBOUND	os: 12 at Arkansas, 01/29/18
Assists:	4 vs. Auburn, 02/01/18
Вьоскя:	3 vs. Morehead State, 11/22/17
STEALS:	2, 4x, last vs. Auburn, 02/01/18
MINUTES:	35, twice, last vs. Auburn, 02/01/18

#### Extras

	17-18	Career
Scored 10+ Points	4	4
Scored 15+ Points	-	-
Scored 20+ Points	-	-
Made 3+ 3FG	-	-
Double-figure Rebounds	1	1
Double-doubles	-	-
3+ Assists	1	1
2+ Steals	4	4
Led UK in Scoring	-	-
Led UK in Rebounds	5	5
Led UK in Assists	-	-
Led UK in Steals	3	3
Led UK in Blocks	6	6

#### KeKe McKinney's Career Stats

Year	GP-GS MIN	FG-FGA	PCT	3FG-FGA	PCT	FT-FTA	PCT	OFF-DEF	TOT-AVG	PF-FO	Α	TO	BLK	ST	PTS-AVG
2017-18	29-16 572-19.7	52-136	.382	13-48	.271	21-28	.750	45-62	107-3.7	59-2	19	43	14	20	138-4.8
TOTAL	29-16 572-19.7	52-136	382	13-48	.271	21-28	.750	45-62	107-3.7	59-2	19	43	14	20	138-4.8

4

#### Maci Morris • 6-0 • Guard • Junior

#### PINEVILLE, KY. (BELL COUNTY HS)

#### 2017-18 (Junior)



- Ranks 25th among Kentucky's all-time scorers with 1,149 career points.
- Entered UK's 1,000 point club by opening the Auburn game with back-to-back 3s.
- Morris leads UK with 17.0 points per game.
- Leads the team in 3s made this season with 66 and ranks No. 6 on Kentucky's list of alltime 3 pointers made with 168.
- Ranks eighth nationally (Div. I) and second in the SEC in 3-point shooting percentage at 46.5 percent.
- Scored in double digits in all but three contests this season.
- Missed the Vanderbilt game with a bruised knee bone.
- Has scored 20 or more points in 10 games this season.
- Has scored 20 or more points in five consecutive games of SEC play the first UK player to accomplish the feat since the 1995-96 season.
- Recorded a career-high 35 points at No. 8 South Carolina on Feb. 18, with a career-high 13 made field goals
  and became just the third player in program history to score 35+ points in an SEC game.
- Led UK with 21 points vs. No. 2 Mississippi State and followed with 20 points 14 in the first half vs. Arkansas.
- Matched her season high with 22 points at No. 15 Missouri, scoring 17 of those points in the second half.
- Posted her second 20+ point game of the season against No. 9/9 Baylor, scoring a season-high 22 points on 5-of-8 3-point shooting.
- Recorded her first career double-double this season vs. Gardner-Webb with 10 points and a career-high 10 boards.

Manual 2017 10 Come by Come Statistics

Morris' 2017-18 Game-by-Game Statistics											
Opponent	Min	FG-A	3PT-A	FT-A	O-D-T	PF	Α	то	BS	ST	PTS
vs. Sacramento St.	16*	4-8	2-3	2-2	1-3-4	3	2	1	0	1	12
vs. Gardner-Webb	32*	4-13	0-5	2-2	1-9-10	2	4	2	3	1	10
at Montana	31*	5-8	3-6	3-3	0-2-2	4	2	2	1	0	16
at Washington St.	32*	7-16	3-6	3-4	2-4-6	2	1	4	0	1	20
vs. Morehead St.	23*	7-8	5-6	0-0	0-2-2	2	3	2	0	3	19
vs. Marshall	28*	6-13	3-6	0-0	1-2-3	2	2	0	0	2	15
at Baylor	35*	7-17	5-8	3-6	0-5-5	2	0	3	0	0	22
vs. Tennessee Tech	17*	6-7	2-2	2-2	1-5-6	2	2	1	3	1	16
vs. Evansville	21*	8-9	4-5	0-0	0-2-2	1	3	0	2	0	20
at FGCU	33*	2-4	1-1	1-2	0-3-3	5	2	0	0	0	6
at Miami (Fla.)	35*	7-22	2-8	2-2	2-5-7	3	1	4	1	2	18
vs. Louisville	40*	6-13	1-3	3-4	0-5-5	1	0	4	1	0	16
vs. California	34*	9-26	3-7	0-0	3-5-8	3	0	1	0	1	21
at Middle Tennessee	35*	5-12	0-3	3-3	0-4-4	2	3	2	0	2	13
vs. Tennessee	29*	6-14	3-8	3-3	0-2-2	4	0	1	0	3	18
at TAMU	38*	9-18	2-6	2-2	0-3-3	2	4	4	0	0	22
vs Georgia	21*	4-10	0-3	1-3	0-0-0	1	0	1	1	2	9
at Florida	20*	2-4	0-1	1-2	1-5-6	0	2	1	0	1	5
at Vanderbilt				DN	D - Left K	nee					
vs. South Carolina	30*	6-15	2-5	5-5	0-1-1	3	4	2	0	2	19
vs. Alabama	28*	7-11	2-4	0-0	0-1-1	3	1	2	1	1	16
at Arkansas	28*	4-12	1-3	2-2	1-1-2	1	0	1	0	0	11
vs. Auburn	25*	5-10	5-7	3-3	0-2-2	1	1	6	0	1	18
vs. LSU	32*	6-14	3-6	2-2	0-2-2	1	4	2	0	0	17
at Missouri	32*	9-17	3-5	1-2	1-1-2	4	0	2	0	1	22
at Mississippi St.	31*	7-15	2-5	5-5	1-3-4	5	2	4	0	0	21
vs. Arkansas	30*	7-11	2-5	4-4	0-5-5	1	2	4	0	2	20
at South Carolina	39*	13-23	5-9	4-4	1-0-1	3	0	3	0	1	35
at Ole Miss	36*	8-15	2-6	2-2	0-1-1	2	2	2	0	3	20
vs. Mississippi St.											
d											

#### 2017-18 Season Highs

POINTS:	35 at South Carolina, 02/18/18
FGM:	13 at South Carolina, 02/18/18
FGA:	26 vs. Cal, 12/21/17
FTM:	5, twice, last at Miss. St., 02/11/18
FTA:	6 at Baylor, 11/30/17 7
3FGM:	5, 4x, last at South Carolina, 02/18/18
3FGA:	9 at South Carolina, 02/18/18
O-REBOUNDS:	3 vs. Cal, 12/21/17
D-REBOUNDS:	9 vs. Gardner-Webb, 11/12/17
TOTAL REBOUN	DS: 10 vs. Gardner-Webb, 11/12/17
Assists:	4, 4x, last vs. LSU, 02/04/18
Вьоскя:	3, twice, last vs. Tennessee Tech, 12/03/17
STEALS:	3, 3x, last at Ole Miss, 02/22/18
MINUTES:	40 vs. Louisville, 12/17/17

#### **Career Highs**

POINTS:	35 at South Carolina, 02/18/18
FGM:	13 at South Carolina, 02/18/18
FGA:	26 vs. Cal, 12/21/17
FTM:	9 vs. Arizona St., 12/11/16
FTA:	9 vs. Arizona St., 12/11/16
3FGM:	5, 6x, last at South Carolina, 02/18/18
3FGA:	10 at Auburn, 01/22/17
O-REBOUNDS:	3, twice, last vs. Cal, 12/21/17
D-REBOUNDS:	9, twice, last vs. Gardner-Webb, 11/12/17
TOTAL REBOUN	DS: 10 vs. Gardner-Webb, 11/12/17
ASSISTS:	4, 6x, last vs. LSU, 02/04/18
Вьоскя:	3, twice, last vs. Tennessee Tech, 12/03/17
STEALS:	3, 3x, last at Ole Miss, 02/22/18
MINUTES:	42 at Louisville, 12/04/16

#### Extras

	17-18	Career
Scored 10+ Points	25	63
Scored 15+ Points	21	32
Scored 20+ Points	10	11
Scored 30+ Points	1	1
Made 3+ 3FG	12	24
Double-figure Rebounds	1	1
Double-doubles	1	1
3+ Assists	7	18
2+ Steals	9	16
Led UK in Scoring	18	23
Led UK in Rebounds	2	4
Led UK in Assists	6	10
Led UK in Blocks	5	16

#### Maci Morris' Career Stats

	Year	GP-GS	MIN	FG-FGA	PCT	3FG-FGA	PCT	FT-FTA	PCT	OFF-DEF	TOT-AVG	PF-FO	Α	TO	BLK	ST	PTS-AVG
	2015-16	33-33	820-24.8	101-254	.398	49-125	.392	30-35	.857	8-77	85-2.6	78-4	31	54	7	19	281-8.5
	2016-17	33-33	1078-32.7	132-383	.345	53-164	.323	74-84	.881	13-78	91-2.8	90-2	52	83	20	20	391-11.8
	2017-18	28-28	831-29.7	176-365	.482	66-142	.465	59-69	.855	16-83	99-3.5	65-2	47	61	13	31	477-17.0
`	TOTAL	94-94	2729-29.0	409-1002	.408	168-431	.390	163-188	.867	37-238	275-2.9	233-8	130	198	40	70	1149-12.2

\* Started game

12

#### Amanda Paschal • 5-7 • Guard • Junior

#### Brooklyn, N.Y. (Gulf Coast State College/Chipley HS)

# INTRO-

#### 2017-18 (Junior)

- First player off the bench for the Wildcats vs. Ole Miss, adding six points, four assists and only one turnover.
- Played 23 minutes against Arkansas and scored four points with four rebounds.
- Had her fourth double-digit scoring performance of the season vs. LSU, adding 10 points to go with a career-high four assists.
- Matched her career high with five made field goals in the win at Arkansas.
- Came in clutch off the bench in the win over Florida, adding 12 points, 10 of which were in the second half.
- Played 20 minutes against Morehead State, going 5-of-8 from the floor to score in double-digits for the first time with 11 points.
- Provided important minutes on both ends of the court against Washington State, posting a career-high eight points with a career-best three assists and three rebounds.
- Had four points, five rebounds and two dimes vs. GWU on Nov. 12.
- Added five points in 17 minutes of action in her Kentucky debut vs. Sacramento State.
- Experienced player that won a junior college national championship.
- Missed her second year of junior college with an injury, but came into summer workouts motivated and was able to participate in summer workouts.

		Pascha	l's 201	7-18 G	iame-by	-Game	Statis	tics			
Opponent	Min	FG-A	3PT-A	FT-A	O-D-T	PF	Α	то	BS	ST	PTS
vs. Sacramento St.	17	1-2	0-1	3-4	0-0-0	0	2	0	0	0	5
vs. Gardner-Webb	15	2-4	0-1	0-0	1-4-5	1	2	0	0	0	4
at Montana	8	0-2	0-1	0-0	0-1-1	1	1	1	0	0	0
at Washington St.	15	4-7	0-1	0-0	2-1-3	0	3	1	0	0	8
vs. Morehead St.	20	5-8	0-1	1-3	1-1-2	0	2	0	0	0	11
vs. Marshall	11	0-4	0-0	2-2	4-1-5	0	0	1	0	0	2
at Baylor	17	0-2	0-0	0-2	2-1-3	1	3	0	0	0	0
vs. Tennessee Tech	15	1-2	0-0	1-2	1-1-2	1	2	2	0	0	3
vs. Evansville	8	2-3	1-1	0-0	0-2-2	0	0	0	0	0	5
at FGCU	9	1-5	0-1	0-0	0-1-1	0	0	0	0	0	2
at Miami (Fla.)	20	1-3	0-1	2-2	1-1-2	3	1	0	0	1	4
vs. Louisville	4	0-1	0-0	1-2	0-0-0	1	0	0	0	0	1
vs. California				DNI	P - Coach	's Decisi	on				
at Middle Tennessee	10	1-2	0-0	0-0	0-2-2	1	0	0	0	0	2
vs. Tennessee				DNI	P - Coach	's Decisi	on				
at TAMU	3	0-1	0-0	0-0	0-0-0	0	0	1	0	0	0
vs Georgia	4	0-0	0-0	1-2	0-0-0	0	0	0	0	0	1
at Florida	21	5-8	2-3	0-0	0-0-0	1	1	1	0	2	12
at Vanderbilt	31	1-8	0-2	0-2	2-0-2	1	2	2	0	0	2
vs. South Carolina	4	0-0	0-0	0-0	1-0-1	0	0	0	0	0	0
vs. Alabama	10	1-1	0-0	0-0	1-0-1	0	2	0	0	0	2
at Arkansas	22	5-10	0-1	0-0	1-2-3	2	0	1	0	2	10
vs. Auburn	28	2-4	0-2	1-1	1-2-3	0	2	2	0	1	5
vs. LSU	26	4-6	1-2	1-3	2-2-4	1	4	1	0	1	10
at Missouri	13	1-3	0-1	0-0	1-0-1	0	0	0	0	1	2
at Mississippi St.	24	2-5	0-0	3-3	1-1-2	1	1	2	0	0	7
vs. Arkansas	23	2-6	0-0	0-0	0-4-4	0	1	1	0	0	4
at South Carolina	18	1-2	0-0	0-0	0-0-0	0	1	1	0	1	2
at Ole Miss	21	1-4	0-0	4-4	4-1-5	1	4	1	0	2	6
vs. Mississippi St.											
* Started game											

## 2017-18 Season Highs

POINTS:	12 at Florida, 01/11/18
FGM:	5, 3x, last at Arkansas, 01/29/18
FGA:	10 at Arkansas, 01/29/18
FTM:	4 at Ole Miss, 02/22/18
FTA:	4, twice, last at Ole Miss, 02/22/18
3FGM:	2 at Florida, 01/11/18
3FGA:	3 at Florida, 01/11/18
O-REBOUNDS:	4, twice, last at Ole Miss, 02/22/18
D-REBOUNDS:	4, twice, last vs. Arkansas, 02/15/18
TOTAL REBOUNDS:	5, 3x, last at Ole Miss, 02/22/18
Assists:	4, twice, last at Ole Miss, 02/22/18
Вьоскя:	-
STEALS:	2, 3x, last at Ole Miss, 02/22/18
MINUTES:	31 at Vanderbilt, 01/15/18

#### **Career Highs**

POINTS:	12 at Florida, 01/11/18
FGM:	5, 3x, last at Arkansas, 01/29/18
FGA:	10 at Arkansas, 01/29/18
FTM:	4 at Ole Miss, 02/22/18
FTA:	4, twice, last at Ole Miss, 02/22/18
3FGM:	2 at Florida, 01/11/18
3FGA:	3 at Florida, 01/11/18
O-REBOUNDS:	4, twice, last at Ole Miss, 02/22/18
D-REBOUNDS:	4, twice, last vs. Arkansas, 02/15/18
TOTAL REBOUNDS:	5, 3x, last at Ole Miss, 02/22/18
Assists:	4, twice, last at Ole Miss, 02/22/18
BLOCKS:	-
STEALS:	2, 3x, last at Ole Miss, 02/22/18
MINUTES:	31 at Vanderbilt, 01/15/18

#### Extras

	17-18	Career
Scored 10+ Points	4	4
Scored 15+ Points	-	-
Scored 20+ Points	-	-
Double-figure Rebounds	-	-
Double-doubles	-	-
3+ Assists	4	4
2+ Steals	3	3
Led UK in Scoring	-	-
Led UK in Rebounds	1	1
Led UK in Assists	-	-
Led UK in Steals	2	2
Led UK in Blocks	-	-

Year	GP-GS	MIN	FG-FGA	PCT	3FG-FGA	PCT	FT-FTA	PCT	OFF-DEF	TOT-AVG	PF-FO	Α	TO	BLK	ST	PTS-AVG
2017-18	27-0	417-15.4	43-103	.417	4-19	.211	20-32	.625	25-28	53-2.0	16-0	34	18	0	11	110-4.1
TOTAL	27-0	Л17 <sub>-</sub> 15 Л	/13_103	/117	1-10	211	20-32	625	25-28	53-2 N	16-0	3/1	12	Λ	11	110-/ 1

14

#### Tatyana Wyatt • 6-2 • Forward • Freshman

#### COLUMBUS, GA. (COLUMBUS HS)



#### 2017-18 (Freshman)

- Third in scoring for Kentucky, averaging 7.2 points per game.
- Has made four starts for the Wildcats in her rookie campaign.
- Sat out eight games this season due to concussion protocol.
- Added eight points and five rebounds at No. 8 South Carolina on Feb. 18.
- Came off the bench to score 11 points and hit a season-best three 3s against Arkansas with all three 3s coming in the second half after the Razorbacks had tied the game.
- Made her third career start at Florida, adding six points and a career-high six defensive rebounds.
- Had a career-high five defensive boards vs. No. 7 Tennessee.
- Added 10 points vs. No. 24 Cal on Dec. 21.
- Scored in double figures for the fifth time against No. 3 Louisville, adding 10 points.
- Made her first career start against FGCU, playing a season-high 20 minutes, scoring 11 points with eight rebounds.
- Recorded her first career double-double against Evansville with 20 points and 10 rebounds.
- The first player on the team to record a 20-10 game this season.
- Played a then-season-high 16 minutes against Tennessee Tech, adding 12 points on 6-of-9 shooting.
- Added 13 points in just 15 minutes of play in her collegiate debut vs. Sacramento State, going 5-of-6 from the floor, and 2-of-3 from the charity stripe in the contest.
- Was the highest-scoring newcomer in Kentucky's season opener.

		Wyat	t's <b>201</b> 7	7-18 G	iame-by-	Game	Statist	ics				
Opponent	Min	FG-A	3PT-A	FT-A	O-D-T	PF	Α	то	BS	ST	PTS	
vs. Sacramento St.	15	5-6	1-2	2-3	0-2-2	2	0	1	0	1	13	
vs. Gardner-Webb				DN	D - Concu	ssion Pr	otocol					
at Montana				DN	D - Concu	ssion Pr	rotocol					
at Washington St.				DN	D - Concu	ssion Pr	otocol					
vs. Morehead St. DND - Concussion Protocol												
vs. Marshall DND - Concussion Protocol												
at Baylor	13	1-7	1-3	0-2	3-1-4	4	0	2	0	0	3	
vs. Tennessee Tech	16	6-9	0-1	0-1	2-1-3	3	2	2	3	0	12	
vs. Evansville	19	8-11	1-2	3-4	8-2-10	0	0	2	1	1	20	
at FGCU	20*	5-12	0-2	1-1	5-3-8	4	1	4	1	1	11	
at Miami (Fla.)	20*	2-8	2-4	0-0	1-1-2	2	0	1	0	0	6	
vs. Louisville	19	3-6	1-2	3-4	0-2-2	2	0	0	0	0	10	
vs. California	23	3-7	2-3	2-2	4-2-6	4	1	1	0	1	10	
at Middle Tennessee	22	2-4	1-3	4-4	0-2-2	3	1	2	1	0	9	
vs. Tennessee	18	2-5	0-1	0-0	1-5-6	0	0	0	0	1	4	
at TAMU	12	2-2	0-0	2-2	0-1-1	1	0	0	0	0	6	
vs Georgia	10	0-4	0-0	2-4	0-1-1	1	0	1	1	0	2	
at Florida	33*	3-11	0-2	0-0	0-6-6	2	0	2	0	0	6	
at Vanderbilt	18*	1-8	0-1	0-0	0-4-4	5	0	1	0	1	2	
vs. South Carolina				DN	D - Concu	ssion Pr	rotocol					
vs. Alabama				DN	D - Concu	ssion Pr	rotocol					
at Arkansas				DN	D - Concu	ssion Pr	rotocol					
vs. Auburn	1	0-0	0-0	0-0	0-1-1	0	0	0	0	0	0	
vs. LSU	8	1-1	0-0	0-0	1-2-3	2	1	0	0	0	2	
at Missouri	18	1-3	1-3	3-3	1-0-1	4	0	0	0	1	6	
at Mississippi St.	16	1-5	0-2	1-2	4-3-7	3	0	0	0	0	3	
vs. Arkansas	17	3-5	3-5	2-2	0-2-2	0	1	1	0	0	11	
at South Carolina 21 2-7 0-5 4-5 3-2-5 1 0 1 0 0 8												
at Ole Miss	21	3-5	1-1	1-4	1-0-1	3	0	0	0	1	8	
vs. Mississippi St.												
* Started game												

#### Tatyana Wyatt's Career Stats

Year	GP-GS	MIN	FG-FGA	PCT	3FG-FGA	PCT	FT-FTA	PCT	OFF-DEF	TOT-AVG	PF-FO	Α	TO	BLK	ST	PTS-AVG
2017-18	21-4	360-17.1	54-126	.429	14-42	.333	30-43	.698	34-43	77-3.7	46-1	7	21	7	8	152-7.2
TOTAL	21-4	360-17.1	54-126	.429	14-42	.333	30-43	.698	34-43	77-3.7	46-1	7	21	7	8	152-7.2

#### 2017-18 Season Highs

POINTS:	20 vs. Evansville, 12/05/17
FGM:	8 vs. Evansville, 12/05/17
FGA:	12 at FGCU, 12/08/17
FTM:	4, twice, last at South Carolina, 02/18/18
FTA:	5 at South Carolina, 02/18/18
3FGM:	3, vs. Arkansas, 02/15/18
3FGA:	4 at Miami, 12/10/17
O-REBOUNDS:	8 vs. Evansville, 12/05/17
D-REBOUNDS:	6 at Florida, 01/11/18
TOTAL REBOUNDS	: 10 vs. Evansville, 12/05/17
Assists:	2 vs. Tennessee Tech, 12/03/17
BLOCKS:	3 vs. Tennessee Tech, 12/03/17
STEALS:	1, 8x, last at Ole Miss, 02/22/18
MINUTES:	33 at Florida, 01/11/18

#### **Career Highs**

	_
POINTS:	20 vs. Evansville, 12/05/17
FGM:	8 vs. Evansville, 12/05/17
FGA:	12 at FGCU, 12/08/17
FTM:	4, twice, last at South Carolina, 02/18/18
FTA:	5 at South Carolina, 02/18/18
3FGM:	3, vs. Arkansas, 02/15/18
3FGA:	4 at Miami, 12/10/17
O-REBOUNDS:	8 vs. Evansville, 12/05/17
D-REBOUNDS:	6 at Florida, 01/11/18
TOTAL REBOUNDS:	: 10 vs. Evansville, 12/05/17
Assists:	2 vs. Tennessee Tech, 12/03/17
Вьоскя:	3 vs. Tennessee Tech, 12/03/17
STEALS:	1, 8x, last at Ole Miss, 02/22/18
MINUTES:	33 at Florida, 01/11/18

#### Extras

	17-18	Career
C 1 10 . D-:	17-10	career
Scored 10+ Points	/	/
Scored 15+ Points	1	1
Scored 20+ Points	1	1
Made 3+ 3FG	1	1
Double-figure Rebounds	1	1
Double-doubles	1	1
3+ Assists	-	-
2+ Steals	-	-
Led UK in Scoring	1	1
Led UK in Rebounds	3	3
Led UK in Assists	-	-
Led UK in Steals	1	1
Led UK in Blocks	2	2



#### Jessica Hardin • 5-8 • Guard • R-Senior

#### MONTICELLO, KY. (BELLARMINE/WAYNE COUNTY HS)



#### 2017-18 (Redshirt-Senior)

- Played two minutes against Arkansas and went 1-for-2 from the field with a 3.
- Scored three points vs. Morehead State on 1-of-2 3-point shooting.
- Added one 3-pointer and one assist in the win over GWU.
- Played five minutes with one assist in UK's 2017-18 season opener.
- Former Kentucky high school standout that played at Bellarmine her freshman season before transferring to UK to focus on academics.
- Walked on the team during the summer of 2016 and impressed the coaches with her work ethic and skill and was awarded a scholarship at the end of summer workouts.
- Played in 16 games with 12.3 minutes per game in 2016-17, missing significant time after non-conference play due to a concussion.
- Led the Wildcats in 3-point percentage last season, going 12-of-33 from long range.

		пагин	1 2 201	/-10 C	аппе-ву	-Gaine	Statis	tics			
Opponent	Min	FG-A	3PT-A	FT-A	O-D-T	PF	Α	то	BS	ST	PTS
vs. Sacramento St.	5	0-0	0-0	0-0	0-0-0	0	1	1	0	0	0
vs. Gardner-Webb	7	1-2	1-2	0-0	0-1-1	1	1	0	0	0	3
at Montana	8	0-2	0-1	0-0	0-0-0	0	0	0	0	0	0
at Washington St.	3	0-2	0-2	0-0	0-0-0	1	0	0	0	1	0
vs. Morehead St.	6	1-3	1-2	0-0	0-1-1	1	0	0	0	0	3
vs. Marshall	7	0-1	0-1	0-0	0-0-0	0	1	0	0	0	0
at Baylor				DN	P - Coach	's Decisi	on				
vs. Tennessee Tech 6 1-2 1-2 0-0 0-1-1 1 0 1 3											
vs. Evansville	6	0-1	0-1	1-2	0-0-0	0	0	0	0	0	1
at FGCU				DN	P - Coach	's Decisi	on				
at Miami (Fla.)	3	0-0	0-0	0-0	0-1-1	0	0	0	0	0	0
vs. Louisville				DN	P - Coach	's Decisi	on				
vs. California				DN	P - Coach	's Decisi	on				
at Middle Tennessee				DN	P - Coach	's Decisi	on				
vs. Tennessee				DN	P - Coach	's Decisi	on				
at TAMU				DN	P - Coach	's Decisi	on				
vs Georgia				DN	P - Coach	's Decisi	on				
at Florida				DN	P - Coach	's Decisi	on				
at Vanderbilt				DN	P - Coach	's Decisi	on				
vs. South Carolina				DN	P - Coach	's Decisi	on				
vs. Alabama	1	0-1	0-1	0-0	0-1-1	0	0	0	0	0	0
at Arkansas				DN	P - Coach	's Decisi	on				
vs. Auburn	1	0-0	0-0	0-0	0-0-0	0	0	1	0	0	0
vs. LSU				DN	P - Coach	's Decisi	on				
at Missouri				DN	P - Coach	's Decisi	on				
at Mississippi St.				DN	P - Coach	's Decisi	on				
vs. Arkansas	2	1-2	1-2	0-0	0-0-0	0	0	0	0	0	3
at South Carolina DNP - Coach's Decision											
at Ole Miss	at Ole Miss DNP - Coach's Decision										
vs. Mississippi St.											
* Started game											

Hardin's 2017-18 Game-by-Game Statistics

#### 2017-18 Season Highs

POINTS:	3 , 4x, last vs. Arkansas, 02/15/18
FGM:	1, 4x, last vs. Arkansas, 02/15/18
FGA:	3 vs. Morehead State, 11/22/17
FTM:	1 vs. Evansville, 12/05/17
FTA:	2 vs. Evansville, 12/05/17
3FGM:	1, 4x, last vs. Arkansas, 02/15/18
3FGA:	2, 5x, last vs. Arkansas, 02/15/18
O-REBOUNDS:	-
D-REBOUNDS:	1, 4x, last at Miami, 12/10/17
TOTAL REBOUNDS:	1, 4x, last at Miami, 12/10/17
Assists:	1, 3x, last vs. Marshall, 11/26/17
Вьоскя:	-
STEALS:	1 vs. Tennessee Tech, 12/03/17
MINUTES:	8 at Montana, 11/16/17

## Career Highs

19 vs. Quincy , 02/06/14
7 vs. Quincy , 02/06/14
14, 3x, last vs. Maryville, 03/02/14
6, vs North Alabama, 11/17/13
7 vs. Truman State, 02/08/14
5, 3x, last vs. Quincy, 02/06/14
11, at Maryville, 03/02/14
5, vs. William Jewell, 01/03/14
5, vs. Missouri-St. Louis, 02/13/14
s: 7, 2x, last vs. Missouri-St. Louis, 02/13/14
3, vs. Indianapolis, 02/22/14
1, 4x, last vs. Missouri-St. Louis, 02/13/14
3, vs. Kentucky State, 11/24/13
29, vs. Southern Indiana, 01/2014

#### Extras

	17-18	Career
Scored 10+ Points	-	12
Scored 15+ Points	-	4
Scored 20+ Points	-	-
Made 3+ 3FG	-	10
Double-figure Rebounds	-	-
Double-doubles	-	-
3+ Assists	-	1
2+ Steals	-	4
Led UK in Scoring	-	-
Led UK in Rebounds	-	-
Led UK in Assists	-	-
Led UK in Steals	-	1
Led UK in Blocks	-	1

#### Jessica Hardin's Career Stats

Year	GP-GS MIN	FG-FGA	PCT	3FG-FGA	PCT	FT-FTA	PCT	OFF-DEF	TOT-AVG	PF-FO	Α	TO	BLK	ST	PTS-AVG
2013-14*	26-16 535-20.5	80-217	.369	52-140	.371	37-54	.685	28-45	73-2.8	74-2	23	33	4	20	249-9.6
2016-17	16-0 196-12.3	15-52	.288	12-33	.364	7-9	.778	7-14	21-1.3	19-0	5	2	1	2	49-3.1
2017-18	12-0 55-4.6	4-15	.267	4-13	.308	1-2	.500	0-4	4-0.3	4-0	3	3	0	2	13-1.1
TOTAL	54-16 786-14.6	99-284	.349	68-186	.366	45-65	.692	35-63	98-1.8	97-2	31	38	5	24	311-5.8

<sup>\*</sup> at Bellarmine



#### Dorie Harrison • 6-3 • Center • Freshman

#### NASHVILLE, TENN. (HILLSBORO HS)



#### 2017-18 (Freshman)

- Added 13 points, four rebounds and matched her career high with two steals at Ole Miss.
- Posted 10 points and four rebounds going 4-of-7 from the field vs. Arkansas with a block.
- Had a near double-double vs. No. 2 Mississippi State with eight points and nine boards.
- Made a career-high six field goals (6-of-7) to score 12 points vs. No. 15 Mizzou.
- Named SEC Freshman of the Week on Jan. 30 after having back-to-back games with career scoring efforts vs. Alabama and at Arkansas.
- After starting the season 18-of-37 (.486) from free throw line, is 16-of-17 (.941) from the line in the past seven games.
- Led Kentucky in scoring for the first time in her career at Arkansas, scoring 16 points off the bench.
- Made a career-high six free throws, going 6-of-6 from the line at Arkansas.
- Matched her career high with nine rebounds vs. Georgia.
- Had a career-high five blocks against Evansville.
- Was Kentucky's leading rebounder at No. 9 Baylor, grabbing seven boards.
- Earned the starting spot in her regular season debut for Kentucky.
- Was just one rebound shy of a double-double vs. Sacramento State, posting 10 points and nine boards in her freshman debut.
- Scored all 10 of her points vs. Sacramento State in the second half.

		Harriso	n's 201	7-18	Game-b	y-Game	Stati	stics				
Opponent Min FG-A 3PT-A FT-A O-D-T PF A TO BS ST PTS												
vs. Sacramento St.	20*	4-11	0-0	2-5	2-7-9	3	3	2	1	0	10	
vs. Gardner-Webb	21*	2-12	0-0	1-2	4-1-5	1	0	0	0	0	5	
at Montana	26*	4-8	0-0	1-2	3-5-8	0	1	2	0	0	9	
at Washington St.	14*	2-5	0-0	0-0	1-3-4	2	0	3	0	1	4	
vs. Morehead St.	12*	2-4	0-0	1-2	0-3-3	5	2	2	1	0	5	
vs. Marshall	14*	0-6	0-0	1-2	1-2-3	2	1	2	0	1	1	
at Baylor	14	1-6	0-0	2-4	3-4-7	1	1	1	1	0	4	
vs. Tennessee Tech	15	3-12	0-0	1-2	5-2-7	2	1	3	0	0	7	
vs. Evansville	17	2-4	0-0	2-6	0-3-3	2	1	1	5	0	6	
at FGCU	3	1-3	0-0	0-0	0-0-0	2	0	0	0	0	2	
at Miami (Fla.)	5	1-3	0-0	0-0	0-0-0	3	0	0	0	0	2	
vs. Louisville	4	1-2	0-0	0-0	0-0-0	0	0	0	0	0	2	
vs. California	5	2-4	0-0	0-0	3-0-3	0	0	1	0	0	4	
at Middle Tennessee	7	0-2	0-0	1-2	1-0-1	4	0	1	1	0	1	
vs. Tennessee	17	4-9	0-0	1-1	0-1-1	0	0	1	1	0	9	
at TAMU	9*	2-3	0-0	0-0	1-2-3	4	0	1	0	0	4	
vs Georgia	25*	2-11	0-0	1-2	4-5-9	2	2	4	0	1	5	
at Florida	22	3-7	0-0	1-2	1-4-5	1	2	2	0	0	7	
at Vanderbilt	22	3-7	0-0	0-0	2-3-5	1	0	2	2	2	6	
vs. South Carolina	30	4-11	0-0	3-5	3-4-7	3	0	3	1	1	11	
vs. Alabama	27	5-9	0-0	5-6	0-5-5	3	0	1	1	1	15	
at Arkansas	23	5-14	0-0	6-6	2-2-4	3	0	3	1	2	16	
vs. Auburn	13	2-4	0-0	2-2	1-1-2	4	0	1	1	2	6	
vs. LSU	12	2-4	0-0	1-1	0-1-1	2	0	1	1	0	5	
at Missouri	23	6-7	0-0	0-0	2-2-4	3	0	1	0	0	12	
at Mississippi St.	28	4-12	0-0	0-0	2-7-9	2	0	2	2	0	8	
vs. Arkansas	12	4-7	0-0	2-2	1-3-4	5	0	1	1	0	10	
at South Carolina	15	0-2	0-0	0-0	0-1-1	3	0	2	0	1	0	
at Ole Miss	24	4-8	0-0	5-6	0-4-4	1	0	1	0	2	13	
vs. Mississippi St.												

#### Dorie Harrison's Career Stats

Year	GP-GS	MIN	FG-FGA	PCT	3FG-FGA	PCT	FT-FTA	PCT	OFF-DEF	TOT-AVG	PF-FO	Α	то	BLK	ST	PTS-AVG
2017-18	29-8	479-16.5	75-197	.381	0-0	.000	39-60	.650	42-75	117-4.0	64-2	14	44	20	14	189-6.5
TOTAL	29-8	479-16.5	75-197	.381	0-0	.000	39-60	.650	42-75	117-4.0	64-2	14	44	20	14	189-6.5

## 2017-18 Season Highs

POINTS:	16 at Arkansas, 01/29/18
FGM:	6 at Mizzou, 02/08/18
FGA:	14 at Arkansas, 01/29/18
FTM:	6 at Arkansas, 01/29/18
FTA:	6, 4x, last at Ole Miss, 02/22/18
3FGM:	-
3FGA:	-
O-REBOUNDS:	5 vs. Tennessee Tech, 12/03/17
D-REBOUNDS:	7, twice, last at Miss. St., 02/11/18
TOTAL REBOUNDS:	9, 3x, last at Miss. St., 02/11/18
Assists:	3 vs. Sacramento St., 11/10/17
BLOCKS:	5 vs. Evansville, 12/05/17
STEALS:	2, 4x, last at Ole Miss, 02/22/18
MINUTES:	30 vs. South Carolina, 01/21/18
D-REBOUNDS: TOTAL REBOUNDS: ASSISTS: BLOCKS: STEALS:	7, twice, last at Miss. St., 02/11/ 9, 3x, last at Miss. St., 02/11/ 3 vs. Sacramento St., 11/10/ 5 vs. Evansville, 12/05/ 2, 4x, last at Ole Miss, 02/22/

Ci	areer Highs
POINTS:	16 at Arkansas, 01/29/18
FGM:	6 at Mizzou, 02/08/18
FGA:	14 at Arkansas, 01/29/18
FTM:	6 at Arkansas, 01/29/18
FTA:	6, 4x, last at Ole Miss, 02/22/18
3FGM:	-
3FGA:	-
O-REBOUNDS:	5 vs. Tennessee Tech, 12/03/17
D-REBOUNDS:	7, twice, last at Miss. St., 02/11/18
TOTAL REBOUNDS:	9, 3x, last at Miss. St., 02/11/18
Assists:	3 vs. Sacramento St., 11/10/17
Вьоскя:	5 vs. Evansville, 12/05/17
STEALS:	2, 4x, last at Ole Miss, 02/22/18

MINUTES:

Extras										
17-18 Career										
Scored 10+ Points	7	7								
Scored 15+ Points	2	2								
Scored 20+ Points	-	-								
Made 3+ 3FG	-	-								
Double-figure Rebounds	-	-								
Double-doubles	-	-								
3+ Assists	1	1								
2+ Steals	4	4								
Led UK in Scoring	1	1								
Led UK in Rebounds	7	7								
Led UK in Assists	2	2								
Led UK in Steals	2	2								
Led UK in Blocks	9	9								

30 vs. South Carolina, 01/21/18

\* Started game

21

#### Ogechi Anyagaligbo • 6-1 • Forward • Junior

MIAMI, FLA. (STONY BROOK/MIAMI COUNTRY DAY)



#### 2017-18 (Junior)

- Sustained a torn ACL in her left knee during the exhibition vs. Southern Indiana and will
  miss the entire 2017-18 season.
- Transfer from Stony Brook that had to sit out last season due to NCAA transfer rules, but practiced with the team.
- Was named the America East Conference Rookie of the Year last season at Stony Brook after averaging 10.1 points and 9.0 rebounds per game.

#### 

C	areer Highs
POINTS:	23 vs. LIU, 12/21/15
FGM:	10 vs. LIU, 12/21/15
FGA:	16 vs. LIU, 12/21/15
FTM:	4 vs. Hartford, 03/05/16
FTA:	6 vs. Syracuse, 12/06/15
3FGM:	-
3FGA:	-
O-REBOUNDS:	5, 2x, last vs. Hartford, 12/30/15
D-REBOUNDS:	16 vs. Wagner, 12/18/15
TOTAL REBOUNDS:	19 vs. Wagner, 12/18/15
Assists:	3 vs. UMBC, 01/13/16
BLOCKS:	4 vs. New Hampshire, 1/16/16
STEALS:	3 vs. New Hampshire, 1/16/16
MINUTES:	39 vs. St, Bonaventure, 12/01/15

E	xtra	5	
Scored 10+ Points Scored 15+ Points Scored 20+ Points Made 3+ 3FG Double-figure Rebounds Double-doubles 3+ Assists 2+ Steals Led UK in Scoring Led UK in Rebounds	17-18	Career 16 4 1 - 12 9 - 7	
Led UK in Assists Led UK in Steals	-	-	
Led UK in Blocks	-	-	

	Aı	nyagali	gbo's 2	017-1	8 Game-	by-Gan	ne Sta	tistics			
Opponent	Min	FG-A	3PT-A	FT-A	O-D-T	PF	Α	то	BS	ST	PTS
vs. Sacramento St.											
vs. Gardner-Webb											
at Montana											
at Washington St.											
vs. Morehead St.											
vs. Marshall											
at Baylor											
vs. Tennessee Tech											
vs. Evansville											
at FGCU											
at Miami (Fla.)											
vs. Louisville											
vs. California											
at Middle Tennessee											
vs. Tennessee											
at TAMU											
vs Georgia											
at Florida											
at Vanderbilt											
vs. South Carolina											
vs. Alabama											
at Arkansas											
vs. Auburn											
vs. LSU											
at Missouri											
at Mississippi St.											
vs. Arkansas											
at South Carolina											
at Ole Miss											
vs. Mississippi St.											
* Started game											

#### Ogechi Anyagaligbo's Career Stats

Year	GP-GS MIN	FG-FGA	PCT	3FG-FGA	PCT	FT-FTA	PCT	OFF-DEF	TOT-AVG	PF-FO	Α	TO	BLK	ST	PTS-AVG
2015-16*	32-31 916-28.6	135-243	.556	0-0	.000	54-89	.607	75-214	289-9.0	81-2	23	81	41	26	324-10.1
2016-17						DN	IP - Transf	er							
2017-18						DN	P - Torn A	CL							
TOTAL	32-31 916-28.6	135-243	.556	0-0	.000	54-89	.607	75-214	289-9.0	81-2	23	81	41	26	324-10.1

#### Makenzie Cann • 6-1 • Guard • Senior

#### LAWRENCEBURG, Ky. (CINCINNATI/ANDERSON COUNTY HS)



#### 2017-18 (Senior)

- Is second on the team in 3-pointers made this season with 43.
- Leads UK in free throw percentage, having gone 19-of-21 (.905) from the line.
- Went 3-of-5 from 3 for the second consecutive game at Ole Miss.
- Added nine points on 3-of-5 shooting at No. 8 South Carolina.
- Led Kentucky in scoring with 10 points against Georgia.
- Went 4-of-8 from beyond the arc vs. No. 19 Texas A&M, adding 14 points for UK.
- Matched her career high with 10 rebounds against FGCU.
- Recorded her first career double-double in the win over Washington State, adding 15 points and a career-high 10 rebounds.
- Followed that with her second consecutive double-double, matching her 15 and 10 line.
- Also had a career-high five assist in the win over Morehead State.
- Went 3-of-9 from beyond the arc against WSU and went 4-of-4 from the charity stripe in the final three minutes of the game to ice it.
- Was 3-of-5 from long range in the win over Morehead State.
- Kentucky's second-highest scoring performer in the season opening win, adding 17 points on 4-of-6 3-point shooting.
- Tied a career high vs. Sacramento State with three offensive boards.
- Her 17 points vs. Sacramento State marked her highest point production since Nov. 17 of last season, where she scored a career-high 20 points vs. New Hampshire.

Cann's 2017-18 Game-by-Game Statistics											
Opponent	Min	FG-A	3PT-A	FT-A	O-D-T	PF	Α	то	BS	ST	PTS
vs. Sacramento St.	29*	6-9	4-6	1-1	3-3-6	1	1	2	0	0	17
vs. Gardner-Webb	24*	4-7	2-4	0-0	4-3-7	1	0	1	1	1	10
at Montana	23*	2-5	2-5	0-0	0-0-0	4	2	1	0	2	6
at Washington St.	37*	4-10	3-9	4-4	1-9-10	0	3	0	0	1	15
vs. Morehead St.	29*	5-8	3-5	2-2	2-8-10	1	5	2	1	1	15
vs. Marshall	27*	3-6	1-3	0-0	1-3-4	0	3	0	0	0	7
at Baylor	33*	4-8	2-3	0-0	1-0-1	1	0	3	1	0	10
vs. Tennessee Tech	19*	3-6	1-4	1-1	0-1-1	2	2	0	0	0	8
vs. Evansville	27*	3-7	1-3	0-0	0-2-2	2	6	0	0	0	7
at FGCU	38*	1-6	0-3	0-0	2-8-10	0	2	1	0	2	2
at Miami (Fla.)	33*	0-6	0-4	1-2	2-2-4	5	2	2	0	1	1
vs. Louisville	28*	2-4	2-3	0-0	0-0-0	2	1	1	0	0	6
vs. California	20*	1-5	1-5	0-0	1-1-2	1	0	1	0	0	3
at Middle Tennessee	22*	1-6	0-3	0-0	0-1-1	0	3	1	0	1	2
vs. Tennessee	24*	1-8	1-7	0-0	0-1-1	0	2	2	0	0	3
at TAMU	29*	4-13	4-8	2-2	0-0-0	0	4	1	0	0	14
vs Georgia	34*	2-8	2-6	4-4	0-5-5	2	0	2	0	0	10
at Florida	15*	1-2	1-1	0-0	0-0-0	0	1	0	0	0	3
at Vanderbilt	15*	0-3	0-3	0-0	0-1-1	1	0	0	0	2	0
vs. South Carolina	36*	1-7	1-5	0-0	0-2-2	1	0	1	0	1	3
vs. Alabama	31*	2-4	2-4	0-0	1-4-5	0	1	0	0	2	6
at Arkansas	31*	5-9	2-5	0-1	1-1-2	0	2	0	0	2	12
vs. Auburn	31*	0-5	0-3	0-0	0-8-8	0	2	2	0	2	0
vs. LSU	25*	1-6	1-5	2-2	0-3-3	1	3	2	0	2	5
at Missouri	23*	2-4	2-3	0-0	0-2-2	3	2	0	0	0	6
at Mississippi St.	22*	1-2	1-2	0-0	0-1-1	1	0	1	0	0	3
vs. Arkansas	17*	0-5	0-4	0-0	0-4-4	0	4	0	0	0	0
at South Carolina	25*	3-5	1-3	2-2	1-1-2	1	0	2	0	0	9
at Ole Miss	22*	3-7	3-5	0-0	0-7-7	2	1	1	0	0	9
vs. Mississippi St.											
* Started game											

#### 2017-18 Season Highs

POINTS:	17 vs. Sacramento St., 11/10/17
FGM:	6 vs. Sacramento St., 11/10/17
FGA:	13 at TAMU, 01/04/18
FTM:	4, twice, last vs. Georgia, 01/07/18
FTA:	4, twice, last vs. Georgia, 01/07/18
3FGM:	4, twice, last at TAMU, 01/04/18
3FGA:	9 at Washington State, 11/19/17
O-REBOUNDS:	4 vs. Gardner-Webb, 11/12/17
D-REBOUNDS:	9 at Washington State, 11/19/17
TOTAL REBOUNDS:	10, 3x, last at FGCU, 12/08/17
Assists:	6 vs. Evansville, 12/05/17
BLOCKS:	1, twice, last at Baylor, 11/30/17
STEALS:	2, 6x, last vs. Auburn, 02/01/18
MINUTES:	38 at FGCU, 12/08/17

#### **Career Highs**

POINTS:	23 vs. UCF, 03/06/15
FGM:	6, 4x, last vs. Sacramento St., 11/10/17
FGA:	13 at TAMU, 01/04/18
FTM:	5, twice, last vs. UCF, 03/06/15
FTA:	6 vs. UCF, 03/06/15
3FGM:	6, twice, last vs. New Hampshire, 11/17/16
3FGA:	12 vs. USF, 02/07/15
O-REBOUNDS:	4 vs. Gardner-Webb, 11/12/17
D-REBOUNDS:	9 at Washington State, 11/19/17
TOTAL REBOUNI	os: 10, 3x, last at FGCU, 12/08/17
Assists:	6 vs. Evansville, 12/05/17
Вьоскя:	1, 9x, last at Baylor, 11/30/17
STEALS:	5 at Duke, 12/29/16
MINUTES:	45 at Louisville, 12/04/16

#### Extras

#### Makenzie Cann's Career Stats

Year	GP-GS MIN	FG-FGA	PCT	3FG-FGA	PCT	FT-FTA	PCT	OFF-DEF	TOT-AVG	PF-FO	Α	то	BLK	ST	PTS-AVG
2014-15*	31-1 710-22.9	66-191	.346	51-139	.367	33-39	.846	8-50	58-1.9	36-0	37	21	5	11	216-7.0
2015-16						D	NP-Transfe	er							
2016-17	32-4 897-28.0	63-198	.318	42-152	.276	16-25	.640	40-72	112-3.5	44-0	37	30	3	18	184-5.8
2017-18	29-29 769-26.5	65-181	.359	43-124	.347	19-21	.905	20-81	101-3.5	32-1	52	29	3	20	192-6.6
TOTAL	92-34 2376-25.8	194-570	.340	136-415	.328	68-85	.800	68-203	271-2.9	112-1	126	80	11	49	592-6.4



## Kameron Roach • 5-6 • Guard • Freshman

#### HOPKINS, S.C. (LOWER RICHLAND HS)



#### 2017-18 (Freshman)

- Had four points on 2-of-2 shooting and added two defensive boards in nine minutes vs.
   Gardner-Webb.
- Added six points, two boards, three assists, one block and one steal in her collegiate debut.
- Played 16 minutes in the season opener vs. Sacramento State.
- Went 4-of-4 from the charity stripe in the season opener.
- Missed her senior year of high school with an injury, but performed well during summer conditioning and workouts.
- Was a four-star prospect according to ProspectsNation.com and three-star guard by ESPN.com.

		Roach	r's 2017	7-18 G	ame-by	Game	Statis	tics						
Opponent	Min	FG-A	3PT-A	FT-A	O-D-T	PF	Α	то	BS	ST	PTS			
vs. Sacramento St.	16	1-5	0-0	4-4	1-1-2	0	3	2	1	1	6			
vs. Gardner-Webb	9	2-2	0-0	0-0	0-2-2	1	0	2	0	0	4			
at Montana	4	0-0	0-0	0-0	0-0-0	1	0	0	0	0	0			
at Washington St.	DNP - Coach's Decision													
vs. Morehead St.														
vs. Marshall	6	0-0	0-0	0-0	0-1-1	0	1	0	0	0	0			
at Baylor DNP - Coach's Decision														
vs. Tennessee Tech														
vs. Evansville	11	2-3	0-0	0-0	0-0-0	2	0	0	0	1	4			
at FGCU				DN	P - Coach	s Decisi	on							
at Miami (Fla.)	15	2-4	0-1	0-0	0-0-0	0	0	4	0	0	4			
vs. Louisville				DN	P - Coach	s Decisi	on							
vs. California	8	0-1	0-0	0-0	0-0-0	1	0	0	0	0	0			
at Middle Tennessee	1	0-0	0-0	0-0	0-0-0	1	0	0	0	0	0			
vs. Tennessee				DN	P - Coach	s Decisi	on							
at TAMU				DN	P - Coach	s Decisi	on							
vs Georgia				DN	P - Coach	s Decisi	on							
at Florida				DN	P - Coach	s Decisi	on							
at Vanderbilt	4	1-1	0-0	0-0	0-0-0	0	0	2	0	0	2			
vs. South Carolina				DN	P - Coach	s Decisi	on							
vs. Alabama	2	0-0	0-0	0-0	0-0-0	0	0	0	0	0	0			
at Arkansas				DN	P - Coach	s Decisi	on							
vs. Auburn	2	0-0	0-0	0-0	0-0-0	1	0	1	0	0	0			
vs. LSU				DN	P - Coach	s Decisi	on							
at Missouri				DN	P - Coach	s Decisi	on							
at Mississippi St.				DN	P - Coach	s Decisi	on							
vs. Arkansas	2	0-0	0-0	0-0	0-0-0	1	0	0	0	0	0			
at South Carolina				DN	P - Coach	s Decisi	on							
at Ole Miss				DN	P - Coach	s Decisi	on							
vs. Mississippi St.														
* Started game														

#### 2017-18 Season Highs

FGM:       2, 3x, last at Miami, 12/10/17         FGA:       6 vs. Tennessee Tech, 12/03/17         FTM:       4 vs. Sacramento St., 11/10/17         FTA:       4 vs. Sacramento St., 11/10/17         3FGM:       -         3FGA:       2 vs. Tennessee Tech, 12/03/17         O-REBOUNDS:       1 vs. Sacramento St., 11/10/17         D-REBOUNDS:       2, twice, last vs. Tennessee Tech, 12/03/17         TOTAL REBOUNDS:       2, 3x. last vs. Tennessee Tech, 12/03/17         ASSISTS:       3 vs. Sacramento St., 11/10/17         BLOCKS:       1 vs. Sacramento St., 11/10/17         STEALS:       1, 3x, last vs. Evansville, 12/05/17	POINTS:	6 vs. Sacramento St., 11/10/17
FTM:         4 vs. Sacramento St., 11/10/17           FTA:         4 vs. Sacramento St., 11/10/17           3FGM:         -           3FGA:         2 vs. Tennessee Tech, 12/03/17           O-REBOUNDS:         1 vs. Sacramento St., 11/10/17           D-REBOUNDS:         2, twice, last vs. Tennessee Tech, 12/03/17           TOTAL REBOUNDS:         2, 3x. last vs. Tennessee Tech, 12/03/17           ASSISTS:         3 vs. Sacramento St., 11/10/17           BLOCKS:         1 vs. Sacramento St., 11/10/17           STEALS:         1, 3x, last vs. Evansville, 12/05/17	FGM:	2, 3x, last at Miami, 12/10/17
FTA: 4 vs. Sacramento St., 11/10/17 3FGM: - 3FGA: 2 vs. Tennessee Tech, 12/03/17 O-REBOUNDS: 1 vs. Sacramento St., 11/10/17 D-REBOUNDS: 2, twice, last vs. Tennessee Tech, 12/03/17 TOTAL REBOUNDS: 2, 3x. last vs. Tennessee Tech, 12/03/17 ASSISTS: 3 vs. Sacramento St., 11/10/17 BLOCKS: 1 vs. Sacramento St., 11/10/17 STEALS: 1, 3x, last vs. Evansville, 12/05/17	FGA:	6 vs. Tennessee Tech, 12/03/17
3FGM:         -           3FGA:         2 vs. Tennessee Tech, 12/03/17           O-REBOUNDS:         1 vs. Sacramento St., 11/10/17           D-REBOUNDS:         2, twice, last vs. Tennessee Tech, 12/03/17           TOTAL REBOUNDS:         2, 3x. last vs. Tennessee Tech, 12/03/17           ASSISTS:         3 vs. Sacramento St., 11/10/17           BLOCKS:         1 vs. Sacramento St., 11/10/17           STEALS:         1, 3x, last vs. Evansville, 12/05/17	FTM:	4 vs. Sacramento St., 11/10/17
3FGA:         2 vs. Tennessee Tech, 12/03/17           O-REBOUNDS:         1 vs. Sacramento St., 11/10/17           D-REBOUNDS:         2, twice, last vs. Tennessee Tech, 12/03/17           TOTAL REBOUNDS:         2, 3x. last vs. Tennessee Tech, 12/03/17           ASSISTS:         3 vs. Sacramento St., 11/10/17           BLOCKS:         1 vs. Sacramento St., 11/10/17           STEALS:         1, 3x, last vs. Evansville, 12/05/17	FTA:	4 vs. Sacramento St., 11/10/17
O-REBOUNDS:         1 vs. Sacramento St., 11/10/17           D-REBOUNDS:         2, twice, last vs. Tennessee Tech, 12/03/17           TOTAL REBOUNDS:         2, 3x. last vs. Tennessee Tech, 12/03/17           ASSISTS:         3 vs. Sacramento St., 11/10/17           BLOCKS:         1 vs. Sacramento St., 11/10/17           STEALS:         1, 3x, last vs. Evansville, 12/05/17	3FGM:	-
D-REBOUNDS:         2, twice, last vs. Tennessee Tech, 12/03/17           TOTAL REBOUNDS:         2, 3x. last vs. Tennessee Tech, 12/03/17           ASSISTS:         3 vs. Sacramento St., 11/10/17           BLOCKS:         1 vs. Sacramento St., 11/10/17           STEALS:         1, 3x, last vs. Evansville, 12/05/17	3FGA:	2 vs. Tennessee Tech, 12/03/17
TOTAL REBOUNDS:         2, 3x. last vs. Tennessee Tech, 12/03/17           ASSISTS:         3 vs. Sacramento St., 11/10/17           BLOCKS:         1 vs. Sacramento St., 11/10/17           STEALS:         1, 3x, last vs. Evansville, 12/05/17	O-REBOUNDS:	1 vs. Sacramento St., 11/10/17
ASSISTS:         3 vs. Sacramento St., 11/10/17           BLOCKS:         1 vs. Sacramento St., 11/10/17           STEALS:         1, 3x, last vs. Evansville, 12/05/17	D-REBOUNDS:	2, twice, last vs. Tennessee Tech, 12/03/17
BLOCKS:         1 vs. Sacramento St., 11/10/17           STEALS:         1, 3x, last vs. Evansville, 12/05/17	TOTAL REBOUN	DS: 2, 3x. last vs. Tennessee Tech, 12/03/17
STEALS: 1, 3x, last vs. Evansville, 12/05/17	Assists:	3 vs. Sacramento St., 11/10/17
	BLOCKS:	1 vs. Sacramento St., 11/10/17
MINUTES: 16 vs Casramonto St 11/10/17	STEALS:	1, 3x, last vs. Evansville, 12/05/17
IVIINUTES. 10 VS. Sacramento St., 11/10/17	MINUTES:	16 vs. Sacramento St., 11/10/17

	Career Highs
POINTS:	6 vs. Sacramento St., 11/10/17
FGM:	2, 3x, last at Miami, 12/10/17
FGA:	6 vs. Tennessee Tech, 12/03/17
FTM:	4 vs. Sacramento St., 11/10/17
FTA:	4 vs. Sacramento St., 11/10/17
3FGM:	-
3FGA:	2 vs. Tennessee Tech, 12/03/17
O-REBOUNDS:	1 vs. Sacramento St., 11/10/17
D-REBOUNDS:	2, twice, last vs. Tennessee Tech, 12/03/17
TOTAL REBOUN	DS: 2, 3x. last vs. Tennessee Tech, 12/03/17
Assists:	3 vs. Sacramento St., 11/10/17
Вьоскя:	1 vs. Sacramento St., 11/10/17
STEALS:	1, 3x, last vs. Evansville, 12/05/17
MINUTES:	16 vs. Sacramento St., 11/10/17

E	xtras	5	
	17-18	Career	
Scored 10+ Points	-	-	
Scored 15+ Points	-	-	
Scored 20+ Points	-	-	
Made 3+ 3FG	-	-	
Double-figure Rebounds	-	-	
Double-doubles	-	-	
3+ Assists	1	1	
2+ Steals	-	-	
Led UK in Scoring	-	-	
Led UK in Rebounds	-	-	
Led UK in Assists	1	1	
Led UK in Steals	1	1	
Led UK in Blocks	1	1	

#### Kameron Roach's Career Stats

Year	GP-GS MIN	FG-FGA	PCT	3FG-FGA	PCT	FT-FTA	PCT	OFF-DEF	TOT-AVG	PF-FO	Α	TO	BLK	ST	PTS-AVG
2017-18	14-0 108-7.7	10-26	.385	0-4	.000	4-4	1.000	1-6	7-0.5	13-0	4	15	1	3	24-1.7
TOTAL	14-0 108-7.7	10-26	.385	0-4	.000	4-4	1.000	1-6	7-0.5	13-0	4	15	1	3	24-1.7

24

#### Taylor Murray • 5-6 • Guard • Junior

#### ODENTON, MD. (ANNAPOLIS AREA CHRISTIAN)



#### 2017-18 (Junior)

- Ranks third in the SEC in assist-turnover ratio (2.28).
- Before the game at No. 2 Mississippi State, had scored in double digits in eight consecutive games, including three games with 20 or more points.
- Bounced back with a 12 point, 10 assist performance at Ole Miss on Thursday.
- The first player in program history to have at least 20 points and 10 assists in an SEC game (20-10 vs. Alabama).
- Matched her season high with 23 points vs. No. 15 Missouri, and also led UK with six rebounds, four assists and three steals.
- Dished out four or more assists in five of UK's last seven games.
- Recorded a season-high 23 points and career-high seven steals against Vanderbilt.
- Led UK in every category against Florida with 19 points, six rebounds, two assists, three steals and one block.
- Had a team-high six assists with no turnovers against No. 19 Texas A&M.
- Recorded an impressive stat line against No. 3 Louisville with eight points, seven rebounds seven assists and a season-best five steals.
- Leads the team in total steals with 50 and assists with 89.
- Provided a balanced force for Kentucky against Washington State, posting a near triple-double with 13 points, seven rebounds and eight assists.
- Recorded her third career double-double at Montana, adding 18 points and 12 boards.
- Led the Wildcats with 22 points in the season opener against Sacramento State, going 8-of-12 from the floor and 5-of-5 from the free throw line.

Murray's 2017-18 Game-by-Game Statistics												
Opponent	Min	FG-A	3PT-A	FT-A	O-D-T	PF	Α	то	BS	ST	PTS	
vs. Sacramento St.	29*	8-12	1-3	5-5	0-5-5	2	3	0	1	1	22	
vs. Gardner-Webb	25*	3-12	0-3	2-2	0-4-4	1	3	0	0	1	8	
at Montana	32*	5-11	2-6	6-6	3-9-12	4	3	2	0	3	18	
at Washington St.	36*	5-8	1-2	2-2	3-4-7	2	8	4	0	4	13	
vs. Morehead St.	24*	1-4	1-1	4-4	1-1-2	1	6	1	0	1	7	
vs. Marshall	31*	5-9	2-3	1-2	3-3-6	1	2	1	0	1	13	
at Baylor	33*	1-4	0-0	8-8	2-4-6	1	5	4	0	1	10	
vs. Tennessee Tech	26*	3-7	0-1	0-0	2-2-4	1	5	0	0	3	6	
vs. Evansville	26*	4-8	1-2	2-4	2-2-4	2	2	0	0	1	11	
at FGCU	38*	6-14	0-1	7-8	3-4-7	4	1	3	0	2	19	
at Miami (Fla.)	34*	3-8	1-1	1-2	1-7-8	4	2	1	0	0	8	
vs. Louisville	40*	3-8	0-1	2-4	1-6-7	1	7	1	0	5	8	
vs. California	39*	1-6	0-2	2-2	1-0-1	1	3	2	0	2	4	
at Middle Tennessee	26*	2-7	0-2	1-1	1-1-2	4	2	2	0	2	5	
vs. Tennessee	37*	2-12	0-3	0-0	1-3-4	2	3	2	0	4	4	
at TAMU	40*	3-9	0-1	1-2	2-2-4	1	6	0	0	1	7	
vs Georgia	25*	0-6	0-0	0-0	2-2-4	3	4	3	0	2	0	
at Florida	37*	8-12	2-2	1-1	3-3-6	2	2	2	1	3	19	
at Vanderbilt	40*	8-15	0-1	7-9	0-2-2	3	3	2	0	7	23	
vs. South Carolina	40*	7-15	1-4	2-2	0-2-2	1	2	4	0	1	17	
vs. Alabama	38*	8-11	1-1	3-4	0-3-3	0	10	1	0	3	20	
at Arkansas	36*	3-5	2-2	4-5	0-1-1	1	7	2	0	2	12	
vs. Auburn	28*	3-9	1-3	7-8	0-2-2	2	5	1	0	5	14	
vs. LSU	40*	7-13	0-2	2-2	1-0-1	2	6	4	0	1	16	
at Missouri	39*	8-16	1-2	6-9	2-4-6	3	4	1	0	3	23	
at Mississippi St.	29*	2-9	1-2	2-2	1-2-3	5	2	5	1	2	7	
vs. Arkansas	34*	1-6	0-0	0-0	1-4-5	3	3	0	0	1	2	
at South Carolina	33*	1-6	0-0	0-0	0-3-3	1	2	2	0	1	2	
at Ole Miss	36*	4-8	0-1	4-4	0-3-3	2	10	3	0	0	12	
vs. Mississippi St.												
* Started game												

#### 2017-18 Season Highs

POINTS:	23, twice, last at Mizzou, 02/08/18
FGM:	8, 5x, last at Mizzou, 02/08/18
FGA:	16 at Mizzou, 02/08/18
FTM:	8 at Baylor, 11/30/17
FTA:	9, twice, last at Mizzou, 02/08/18
3FGM:	2, 4x, last at Arkansas, 01/29/18
3FGA:	6 at Montana, 11/16/17
O-REBOUNDS:	3, 5x, last at Florida, 01/11/18
D-REBOUNDS:	9 at Montana, 11/16/17
TOTAL REBOUNDS:	12 at Montana, 11/16/17
Assists:	10, twice, last at Ole Miss, 02/22/18
BLOCKS:	1, twice, last at Florida, 01/11/18
STEALS:	7 at Vanderbilt, 01/15/18
MINUTES:	40, 4x, last vs. LSU, 02/04/18

#### **Career Highs**

POINTS:	29 at South Carolina, 02/26,17
FGM:	9 at South Carolina, 02/26,17
FGA:	16 at Mizzou, 02/08/18
FTM:	10 at Missouri, 01/30/17
FTA:	10, twice, last at Missouri, 01/30/17
3FGM:	2, 10x, last at Arkansas, 01/29/18
3FGA:	6, 3x, last at Montana, 11/16/17
O-REBOUNDS:	8 at Missouri, 01/30/17
D-REBOUNDS:	11 at LSU, 01/19/17
TOTAL REBOUNDS:	13, twice, last at Missouri, 01/30/17
Assists:	11 vs. Florida, 02/19/17
BLOCKS:	1, 4x, last at Florida, 01/11/18
STEALS:	7 at Vanderbilt, 01/15/18
MINUTES:	44 at Louisville, 12/04/16

#### Extras

Scored 10+ Points Scored 15+ Points Scored 20+ Points Double-Doubles Made 3+ 3FG Double-figure Rebounds 5+ Assists	17-18 16 9 4 3 - 1	Career 44 20 7 5 - 3 24
Double-Doubles	3	5
Made 3+ 3FG	-	-
Double-figure Rebounds	1	3
5+ Assists	11	24
3+ Steals	9	30
Led UK in Scoring	7	15
Led UK in Rebounds	4	7
Led UK in Assists	21	40
Led UK in Steals	18	51

## Taylor Murray's Career Stats

	Year	GP-GS MIN	FG-FGA	PCT	3FG-FGA	PCT	FT-FTA	PCT	OFF-DEF	TOT-AVG	PF-FO	Α	TO	BLK	ST	PTS-AVG
	2015-16	33-0 757-22.9	81-185	.538	14-52	.269	50-60	.833	20-68	88-2.7	72-0	73	52	1	56	226-6.8
	2016-17	30-30 1027-34.2	127-275	.462	11-51	.216	101-120	.842	43-104	147-4.9	57-0	118	48	1	61	366-12.2
	2017-18	29-29 971-33.5	115-270	.426	18-52	.346	82-98	.837	36-88	124-4.3	60-1	121	53	3	63	330-11.4
)	TOTAL	92-59 2755-29.9	323-730	.442	43-155	.277	233-278	.838	99-260	359-3.9	189-1	312	153	5	180	922-10.0



#### Jaida Roper • 5-6 • Guard • Sophomore

#### MEMPHIS, TENN. (HOUSTON HS)



#### 2017-18 (Sophomore)

- Started her second game of the season against Vanderbilt.
- Grabbed a career-high six rebounds in the win over Florida.
- Played a career-high 32 minutes vs. Georgia, adding eight points.
- Made her third career start and first of the season against No. 3 Louisville, adding nine points and two dimes.
- Played a then-career-high 29 minutes at FGCU, adding 11 points and a career-high two steals.
- Recorded a career-high three made 3s against No. 9 Baylor.
- Dished out a season-high five assists, plus had career highs with 5 rebounds and 2 blocks vs. Marshall on Nov. 26.
- Has scored in double-digits in six games this season after not scoring in double-figures a single time last season.
- Recorded a career-high scoring in each of her first three games this season.
- Added a career-high 14 points on 5-of-10 shooting against Montana on Nov. 16.
- Also recorded a career-high five rebounds at Montana.
- Played a career-high 26 minutes in the win over Montana.
- Went 5-of-5 from the floor in the win over GWU.

		Ropei	r's <b>201</b> 7	′-18 G	ame-by	-Game	Statist	tics			
Opponent	Min	FG-A	3PT-A	FT-A	O-D-T	PF	Α	то	BS	ST	PTS
vs. Sacramento St.	21	3-6	1-2	2-2	2-0-2	2	3	1	1	0	9
vs. Gardner-Webb	25	5-5	0-0	0-0	0-1-1	3	2	0	0	0	10
at Montana	26	5-10	1-5	3-3	1-4-5	1	3	3	0	1	14
at Washington St.	21	1-6	0-1	2-3	2-1-3	1	2	2	1	0	4
vs. Morehead St.	25	3-6	0-1	4-7	0-2-2	4	3	2	0	1	10
vs. Marshall	22	0-5	0-1	1-2	0-5-5	0	5	1	2	0	1
at Baylor	24	4-7	3-4	1-4	0-0-0	0	1	1	0	1	12
vs. Tennessee Tech	24	1-5	1-3	4-6	1-3-4	3	6	2	1	1	7
vs. Evansville	23	4-8	0-1	2-5	1-1-2	3	6	1	1	1	10
at FGCU	29	5-8	1-1	0-0	1-3-4	3	2	5	0	2	11
at Miami (Fla.)	Miami (Fla.) DNP - Coach's Decision										
vs. Louisville	24*	3-5	1-2	2-2	0-1-1	2	2	3	0	0	9
vs. California	25	2-10	1-2	1-2	0-1-1	2	2	3	0	2	6
at Middle Tennessee	21	1-3	1-2	1-2	0-1-1	1	1	3	0	1	4
vs. Tennessee	32	2-7	1-4	0-0	0-4-4	4	2	2	0	1	5
at TAMU	5	1-3	1-1	0-0	0-0-0	2	1	0	0	0	3
vs Georgia	32	2-6	0-1	4-4	0-4-4	5	0	2	0	1	8
at Florida	24	1-7	1-2	0-0	1-5-6	1	1	2	0	0	3
at Vanderbilt	18*	0-4	0-0	3-4	0-2-2	0	2	1	0	1	3
vs. South Carolina	12	1-1	0-0	0-0	0-0-0	1	3	1	0	0	2
vs. Alabama	12	1-3	0-1	0-0	0-0-0	0	2	3	0	1	2
at Arkansas	14	1-2	0-0	3-4	0-2-2	2	2	1	0	1	5
vs. Auburn	7	0-2	0-0	0-0	0-0-0	0	2	0	0	1	0
vs. LSU				DN	P - Concu	ssion Pr	otocol				
at Missouri	8	0-2	0-1	0-0	0-0-0	0	0	0	0	0	0
at Mississippi St.	11	1-1	1-1	0-0	1-1-2	2	2	1	0	0	3
vs. Arkansas	13	1-4	0-1	0-0	0-1-1	1	1	0	0	0	2
at South Carolina	6	0-0	0-0	0-0	0-2-2	1	1	3	0	0	0
at Ole Miss	6	0-1	0-0	0-0	0-1-1	1	0	2	1	0	0
vs. Mississippi St.											
* Started game											

#### 2017-18 Season Highs

POINTS:	14 at Montana, 11/16/17
FGM:	5, 3x, last at FGCU, 12/08/17
FGA:	10, twice, last vs. Cal, 12/21/17
FTM:	4, 3x, last vs. Georgia, 01/07/18
FTA:	7 vs. Morehead State, 11/22/17
3FGM:	3 at Baylor, 11/30/17
3FGA:	5 at Montana, 11/16/17
O-REBOUNDS: 2, tw	ice, last at Washington State, 11/19/17
D-REBOUNDS:	5, twice, last at Florida, 01/11/18
TOTAL REBOUNDS:	6 at Florida, 01/11/18
Assists:	6, twice, last vs. Evansville, 12/05/17
BLOCKS:	2 vs. Marshall, 11/26/17
STEALS:	2, twice, last vs. Cal, 12/21/17
MINUTES:	32 vs. Georgia, 01/07/18

#### **Career Highs**

POINTS:	14 at Montana, 11/16/17
FGM:	5, 3x, last at FGCU, 12/08/17
FGA:	10, twice, last vs. Cal, 12/21/17
FTM:	4, 3x, last vs. Georgia, 01/07/18
FTA:	7 vs. Morehead State, 11/22/17
3FGM:	3 at Baylor, 11/30/17
3FGA:	5 at Montana, 11/16/17
O-REBOUNDS: 2, tw	ice, last at Washington State, 11/19/17
D-REBOUNDS:	5, twice, last at Florida, 01/11/18
TOTAL REBOUNDS:	6 at Florida, 01/11/18
Assists:	6, twice, last vs. Evansville, 12/05/17
BLOCKS:	2 vs. Marshall, 11/26/17
STEALS:	2, twice, last vs. Cal, 12/21/17
MINUTES:	32 vs. Georgia, 01/07/18

#### Extras

Scored 10+ Points   6	1 - - 9 3
	3
Led UK in Scoring - Led UK in Rebounds 1	- 1
Led UK in Assists 7 Led UK in Steals 4	10 5
Led UK in Blocks 3	4

#### Jaida Roper's Career Stats

Year	GP-GS MI	IN FG-FGA	PCT	3FG-FGA	PCT	FT-FTA	PCT	OFF-DEF	TOT-AVG	PF-FO	Α	то	BLK	ST	PTS-AVG
2016-17	32-2 385-	12.0 28-88	.318	10-32	.313	17-21	.810	11-18	29-0.9	35-0	39	29	1	12	83-2.6
2017-18	27-2 510-2	18.9 48-127	.378	14-37	.378	33-50	.660	10-45	55-2.0	45-1	57	45	7	16	143-5.3
TOTAL	59-4 895-2	15.2 76-215	.353	24-69	.348	50-71	.704	21-63	84-1.4	80-1	96	74	8	28	226-3.8

45

#### ALYSSA RICE • 6-3 • CENTER • SENIOR

#### REYNOLDSBURG, OHIO (REYNOLDSBURG HS)



#### 2017-18 (Senior)

- Great game vs. Arkansas with 13 points, nine rebounds and three blocks.
- Went 6-for-6 from the field against the Razorbacks, which was her best field-goal percentage in a game (more than 5 attempts) in her career.
- Ranks ninth in program history in career blocks with 86.
- Recorded a near double-double vs. Auburn with 11 points and nine rebounds.
- Kentucky's leading rebounder this season, grabbing 6.6 per game.
- Averaging a career-high 7.0 points per game in her senior season.
- Added double-digit rebounds against No. 24 Cal with 10, including a season-high five
  offensive boards.
- Played a career-high 33 minutes against No. 3 Louisville, adding eight points, four rebounds, two assists and a team-best one block.
- Recorded her second career double-double against Miami with 11 points and a career-best 12 rebounds.
- Dished out a career-high four assists in the win over Evansville.
- Had a career game vs. Marshall on Nov. 26, posting her first career double-double behind a career-best 19
  points and career-high 10 rebounds.
- Matched a then-career high with 11 points vs. Gardner-Webb to lead UK in scoring.
- Led UK in scoring for the first time in her career against Gardner-Webb.
- Named one of 20 centers nationally to the Lisa Leslie Award Watch List.

Opponent	Min	FG-A									
	474		3PT-A	FT-A	O-D-T	PF	Α	то	BS	ST	PTS
vs. Sacramento St.	17*	2-6	0-0	0-0	3-4-7	2	0	0	1	0	4
vs. Gardner-Webb	22*	5-7	0-0	1-2	1-7-8	2	1	1	2	0	11
at Montana	23*	4-8	0-0	0-1	3-6-9	3	0	0	1	0	8
at Washington St.	30*	4-10	0-0	1-2	4-4-8	3	0	2	1	0	9
vs. Morehead St.	20*	3-5	0-0	1-2	2-6-8	2	3	1	1	1	7
vs. Marshall	24*	8-11	0-0	3-4	5-5-10	2	1	1	2	0	19
at Baylor	16*	1-6	0-0	0-0	3-2-5	2	0	0	1	0	2
vs. Tennessee Tech	15*	2-3	0-0	3-4	2-4-6	1	1	2	0	0	7
vs. Evansville	19*	6-10	0-0	2-3	2-3-5	1	4	0	1	1	14
at FGCU	25*	5-12	0-0	1-3	4-4-8	3	0	2	1	1	11
at Miami (Fla.)	31*	4-8	0-0	3-4	4-8-12	5	0	2	1	0	11
vs. Louisville	33*	3-8	0-0	2-4	1-3-4	4	2	4	1	0	8
vs. California	31*	0-6	0-0	4-6	5-5-10	3	1	2	1	2	4
at Middle Tennessee	32*	4-6	0-0	3-4	2-6-8	5	2	2	4	1	11
vs. Tennessee	27*	3-6	0-0	0-2	4-4-8	3	1	0	0	0	6
at TAMU	33*	5-8	0-0	0-0	4-4-8	4	0	1	0	0	10
vs Georgia	15*	0-1	0-0	0-0	0-3-3	3	0	1	2	0	0
at Florida	18*	0-2	0-0	0-0	1-2-3	1	1	0	0	0	0
at Vanderbilt	19*	3-7	0-0	2-2	3-3-6	4	0	1	0	0	8
vs. South Carolina	16*	0-1	0-0	0-2	4-1-5	2	1	2	0	0	0
vs. Alabama	13*	3-4	0-0	0-0	0-3-3	4	2	2	2	0	6
at Arkansas	17*	1-2	0-0	2-4	1-2-3	4	1	1	0	1	4
vs. Auburn	25*	4-7	0-0	3-4	5-4-9	2	0	3	0	2	11
vs. LSU	23*	2-3	0-0	1-1	0-2-2	3	0	2	0	0	5
at Missouri	17*	0-2	0-0	0-0	1-0-1	2	0	2	2	1	0
at Mississippi St.	10*	0-0	0-0	0-2	0-2-2	0	0	0	0	0	0
vs. Arkansas	24*	6-6	0-0	1-2	3-6-9	3	1	2	3	0	13
at South Carolina	25*	2-8	0-0	2-2	2-1-3	4	1	2	2	1	6
at Ole Miss	12*	1-2	0-0	0-1	1-0-1	4	0	0	2	1	2
vs. Mississippi St.											
* Started game											

#### 2017-18 Season Highs

POINTS:	19 vs. Marshall, 11/26/17
FGM:	8 vs. Marshall, 11/26/17
FGA:	11 vs. Marshall, 11/26/17
FTM:	4 vs. Cal, 12/21/17
FTA:	6 vs. Cal, 12/21/17
3FGM:	-
3FGA:	
O-REBOUNDS:	5, 3x, last vs. Auburn, 02/01/18
D-REBOUNDS:	8 at Miami, 12/10/17
TOTAL REBOUNDS:	12 at Miami, 12/10/17
ASSISTS:	4 vs. Evansville, 12/05/17
BLOCKS:	4 at MTSU, 12/28/17
STEALS:	2, twice, last vs. Auburn, 02/01/18
MINUTES:	33 vs. Louisville, 12/17/17

#### **Career Highs**

_	10 11 11 11 10 10 10
POINTS:	19 vs. Marshall, 11/26/17
FGM:	8 vs. Marshall, 11/26/17
FGA:	11 vs. Marshall, 11/26/17
FTM:	4, 3x, last vs. Cal, 12/21/17
FTA:	8 vs. Albany, 11/12/16
3FGM:	-
3FGA:	-
O-REBOUNDS:	5, 4x, last vs. Auburn, 02/01/18
D-REBOUNDS:	8 at Miami, 12/10/17
TOTAL REBOUNDS:	12 at Miami, 12/10/17
Assists:	4 vs. Evansville, 12/05/17
BLOCKS:	4 at MTSU, 12/28/17
STEALS:	2, 5x, last vs. Auburn, 02/01/18
MINUTES:	33 vs. Louisville, 12/17/17

#### Extras

	17-18	Career
Scored 10+ Points	8	11
Scored 15+ Points	1	1
Scored 20+ Points	-	-
Made 3+ 3FG	-	-
Double-figure Rebounds	2	2
Double-doubles	2	2
3+ Assists	1	2
2+ Steals	2	5
Led UK in Scoring	2	2
Led UK in Rebounds	9	10
Led UK in Assists	-	-
Led UK in Steals	3	14
Led UK in Blocks	15	28

#### Alyssa Rice's Career Stats

Year	GP-GS	MIN	FG-FGA	PCT	3FG-FGA	PCT	FT-FTA	PCT	OFF-DEF	TOT-AVG	PF-FO	Α	TO	BLK	ST	PTS-AVG
2014-15	34-11	484-14.2	32-89	.360	0-0	.000	36-57	.632	37-54	91-2.7	98-3	7	37	24	9	100-2.9
2015-16	26-2	246-9.5	22-50	.440	0-0	.000	18-32	.563	27-34	61-2.3	54-1	6	23	11	3	62-2.4
2016-17	33-30	718-21.8	55-134	.410	0-0	.000	28-52	.538	58-90	148-4.5	95-5	24	39	22	11	138-4.2
2017-18	29-29	632-21.8	81-165	.491	0-0	.000	35-61	.574	70-104	174-6.0	82-2	23	38	31	12	197-6.8
TOTAL	122-72	2080-17.0	190-438	.434	0-0	.000	117-202	.579	192-282	474-3.9	329-11	60	137	88	35	497-4.1

## **2017-18 GAME REVIEWS**

KENTUCKY 87, SOUTHERN INDIANA 56 - FINAL [EXH]

Nov. 5, 2017 • Lexington, Ky. (Memorial Coliseum)



Southern Indiana 56



			Total	3-Ptr		Reb	oun	ds							
22	Player		FG-FGA	FG-FGA	FT-FTA	Off I	Def	Tot	PF	TP	Α	TO	Blk	Stl	Min
22	Dahlstrom, Morgan	f	2-7	0-0	2-2	2	0	2	3	6	0	3	0	1	23
33	Grooms, Kaydie	f	5-8	2-2	8-9	3	0	3	3	20	3	3	0	1	30
43	Eschweiler, Kacy	c	6-10	2-4	1-4	2	4	6	4	15	0	1	3	3	24
03	Harshbarger, Randa	q	1-4	0-2	2-2	0	2	2	4	4	2	4	0	1	24
21	Davidson, Alex	q	0-3	0-3	0-0	0	0	0	3	0	2	1	0	2	13
05	Matias, Milana		0-3	0-1	0-0	0	0	0	0	0	0	2	0	0	4
10	Guy, Imani		2-4	0-0	0-0	1	0	1	2	4	0	5	0	2	18
11	Sherwood, Morgan		1-5	1-2	1-2	2	2	4	2	4	2	2	0	2	18
12	Johnson, Ashley		0-4	0-2	1-2	0	0	0	3	1	2	3	0	1	18
30	DeHart, Emma		0-2	0-2	0-0	0	0	0	0	0	0	2	0	0	13
40	Rowan, Mikayla		1-2	0-0	0-0	0	2	2	1	2	0	1	0	1	15
	Team					3	2	5							
	Totals		18-52	5-18	15-21	13	12	25	25	56	11	27	3	14	200
1st	- FG %: 3-8 37.5%	2nd: 3-11	27.3%	3rd: 8-20	40.0%	4th:	4-13		0.8%	Game			34.6%		Deadball
	3FG %: 1-5 20.0%	0-3	0.0%	3-6	50.0%		1-4		5.0%		5-		27.8%	R	ebounds
	FT %: 11-13 84.6%	1-4	25.0%	0-0	0.0%		3-4	7	5.0%		15	-21	71.4%		4,1

			Total	3-Ptr		Reh	oun	ds							
	Player			FG-FGA	FT-FTA				PF	TP	Α	то	Blk	Stl	Min
20	Harrison, Dorie	f	3-4	0-0	2-2	0	3	3	2	8	0	4	0	0	21
45	Rice, Alvssa	f	3-6	0-0	3-3	1	2	3	3	9	1	3	3	0	18
04	Morris, Maci	q	6-8	3-4	4-5	0	1	1	1	19	4	2	0	1	20
22	Cann, Makenzie	g	1-3	1-3	0-0	0	4	4	1	3	2	3	0	0	23
24	Murray, Taylor	g	4-8	1-1	2-2	4	2	6	0	11	6	2	0	4	23
00	Halsel, LaShae	-	0-0	0-0	0-0	1	1	2	0	0	0	0	0	0	2
02	Poffenberger, Paige		0-1	0-0	0-0	0	0	0	1	Ó	0	0	0	0	4
03	McKinney, KeKe		4-6	0-1	1-2	2	1	3	2	9	1	4	1	1	20
12	Paschal, Amanda		0-2	0-1	0-0	1	1	2	2	0	1	0	0	0	9
14	Wyatt, Tatyana		4-8	0-2	2-4	4	1	5	4	10	1	0	1	3	19
15	Hardin, Jessica		2-4	1-3	0-0	0	2	2	1	5	0	0	0	1	6
21	Anyagaligbo, Ogechi		2-2	0-0	0-1	1	0	1	2	4	0	0	0	0	6
23	Roach, Kameron		0-3	0-1	0-0	0	1	1	1	0	1	2	0	1	11
32	Roper, Jaida		1-4	0-0	7-8	1	2	3	0	9	4	0	0	0	18
	Team					1	2	3				2			
	Totals		30-59	6-16	21-27	16	23	39	20	87	21	22	5	11	200
1st	- FG %: 10-16 62.5% 2nd:		50.0%	3rd: 5-13		4th:			0.0%	Gam	: 30-		50.8%		Deadball
	3FG %: 2-3 66.7% FT %: 4-8 50.0%	3-7	42.9%	0-2	0.0%		1-4		5.0%		6-		37.5%	R	ebounds
	FT %: 4-8 50.0%	2-2	100.0%	10-12	83.3%		5-5	100	0.0%		21	21	77.8%		6

Technical fouls: Southern Indiana-None. Kentucky-None. Attendance: 1089

Score by periods	1st	2nd	3rd	4th	Total		In	Off	2nd	Fast	
Southern Indiana	18	7	19	12	56	Points	Paint	T/0	Chance	Break	Ber
Kentucky	26	21	20	20	87	USI UK	14 46	12 30	14	8	1

Last FG - USI 4th-01:54, UK 4th-01:00. Largest lead - USI by 5 1st-07:53, UK by 31 4th-01:00.

Notables: Kentucky opened the game on an 11-1 run and went on a 12-0 run midway through the second  $\dots$  The Wildcats held USI to just seven points in the second quarter  $\dots$  Junior guard Maci Morris led Kentucky in scoring with 19 points to go along with four assists ... Kentucky's bench outscored USI's 37-11 ... The Wildcats allowed just four USI points to come off of layups and just 14 points in the paint.

#### KENTUCKY 72, GARDNER-WEBB 34 - FINAL

Nov. 12, 2017 • Lexington, Ky. (Memorial Coliseum)



Official Basketball Box Score -- Game Totals -- Final Statistics **Gardner-Webb vs Kentucky** 



V	<b>.</b>	11/1	2/17 2:02p	m at Memo					Ky.					J	5
G-	rdner-Webb 34 • 1-1								-						
Ga	runer-webb 54 v 1-1		Total	3-Ptr		Reb	ounc	is							
	Player		FG-FGA	FG-FGA	FT-FTA	off t	Def 1	Tot	PF	TP	Α	то	Blk	StI	Min
14	Tibbs, Celia	С	1-4	0-0	1-2	2	3	5	2	3	1	0	3	2	23
03	Huntsman, Tierra	q	9-19	3-6	0-0	0	3	3	2	21	1	2	ō	0	36
10	Plentovich, Savannah	q	1-6	0-1	2-2	0	5	5	2	4	1	3	Ó	ol	27
20	Stanford, Ky'Asia	q	1-7	0-1	0-2	0	1	1	1	2	2	5	Ó	ol	36
25	Hill, Alexus	q	2-8	0-1	0-2	1	1	2	3	4	1	3	1	0	24
01	Stainer, Kate	-	0-0	0-0	0-0	0	0	0	0	0	0	0	0	0	2
02	Kelley, Taylor		0-2	0-1	0-0	0	0	0	0	0	0	0	0	0	2
05	Plentovich, Carley		0-2	0-1	0-0	0	1	1	0	0	1	0	0	0	11
22	Lee, Nia		0-1	0-0	0-0	0	0	0	1	0	0	1	0	0	12
32	Pointer, Morgan		0-2	0-2	0-0	0	3	3	1	0	0	1	1	0	17
34	Hueston, Alexis		0-3	0-2	0-0	0	1	1	1	0	0	1	0	0	8
44	Wiegand, Corinna		0-1	0-0	0-0	0	1	1	0	0	0	0	0	0	2
	Team					2	4	6							
	Totals		14-55	3-15	3-8	5	23	28	13	34	7	16	5	2	200
1st	- FG %: 5-12 41.7% 2nd: 3FG %: 2-4 50.0% FT %: 0-0 0.0%	2-14 0-4 0-2	14.3% 0.0% 0.0%	3rd: 6-15 1-2 1-2	40.0% 50.0% 50.0%	4th:	1-14 0-5 2-4	- 1	7.1% 0.0% 0.0%	Game	3- 3-	15 2	5.5% 10.0% 17.5%		Deadball ebounds 5,1
Ke	ntucky 72 • 2-0														
			Total	3-Ptr		Reb	ounc	is .							
22	Player		FG-FGA	FG-FGA	FT-FTA	Off [	Def 1	Tot	PF	TP	Α	то	Blk	Stl	
20	Harrison, Dorie	f	2-12	0-0	1-2	4	1	5	1	5	0	0	0	0	21

ĸe	ntucky /2 ● 2-0														
			Total	3-Ptr		Reb	oun	nds							
22	Player		FG-FGA	FG-FGA	FT-FTA	Off	Def	Tot	PF	TP	Α	TO	Blk	Stl	Min
20	Harrison, Dorie		f 2-12	0-0	1-2	4	1	5	1	5	0	0	0	0	21
22	Cann, Makenzie		f 4-7	2-4	0-0	4	3	7	1	10	0	1	1	1	24
45	Rice, Alyssa		c 5-7	0-0	1-2	1	7	8	2	11	1	1	2	0	22
04	Morris, Maci		9 4-13	0-5	2-2	1	9	10	2	10	4	2	3	1	32
24	Murray, Taylor		3-12	0-3	2-2	0	4	4	1	8	3	0	0	1	25
00	Halsel, LaShae		0-0	0-0	0-0	0	0	0	0	0	1	0	0	0	2
03	McKinney, KeKe		3-9	1-3	0-0	5	2	7	1	7	0	1	0	0	18
12	Paschal, Amanda		2-4	0-1	0-0	1	4	5	1	4	2	0	0	0	15
15	Hardin, Jessica		1-2	1-2	0-0	0	1	1	1	3	1	0	0	0	7
23	Roach, Kameron		2-2	0-0	0-0	0	2	2	1	4	0	2	0	0	9
32	Roper, Jaida		5-5	0-0	0-0	0	1	1	3	10	2	0	0	0	25
	Team					1	2	3							
	Totals		31-73	4-18	6-8	17	36	53	14	72	14	7	6	3	200
1st	- FG %: 7-14 50.0% 3FG %: 1-4 25.0% FT %: 2-2 100.0%	2nd: 7-2 0-1 4-1	0.0%	3rd: 7-19 2-5 0-0	36.8% 40.0% 0.0%	4th:	10-1 1-3 0-0	3	2.6% 3.3% 0.0%	Gam	e: 31- 4- 6-	18	42.5% 22.2% 75.0%		Deadball Debounds 3

Score by periods	1st	2nd	3rd	4th	Total		In	Off	2nd	Fast	
Gardner-Webb	12	4	14	4	34	Points	Paint	T/0	Chance	Break	Ben
Kentucky	17	18	16	21	72	GWU UK	42	17	15	8	28

Notables: Kentucky went on two 19-0 runs in the game, one in the first half and one in the second ... UK allowed only four points from GWU in both the second and fourth quarters ... Ten different Wildcats scored in the game ... Kentucky outrebounded GWU, 53-28 ... UK's bench outscored the Runnin' Bulldogs' 28-0 ... UK held its opponent to less than 40 points for the first time since Dec. 18, 2016 (36 by Radford).

#### KENTUCKY 101, SACRAMENTO ST. 70 - FINAL

Nov. 10, 2017 • Lexington, Ky. (Memorial Coliseum)





	11/1	0/17 7:00p	m at Mem					y.					
Sacramento State 70 •	0-1												
		Total	3-Ptr			ounc							
## Player		FG-FGA	FG-FGA	FT-FTA	Off	Def '	Tot I	PF TP	A	TO	Blk	Stl	Min
30 Doughty, Kyhonta	f	6-9	0-0	0-0	2	1	3	3 12	0	0	1	1	20
32 Friend, Hannah	f	6-13	3-6	4-5	1	4	5	5 19	0	3	0	1	25
04 Dawson, Justyce	q	2-10	0-3	1-2	5	0	5	2 5	5	2	0	1	30
11 Degraffenreid, Dana	q	2-8	0-4	6-9	1	4	5	3 10	4	4	1	2	28
22 Johnson, Maranne	q	6-19	1-6	0-0	3	6	9	4 13	3	2	0	1	35
03 Scott, Tiara	-	2-6	0-2	0-0	0	1	1	3 4	2	1	0	1	14
os Johnson, Tiana		1-4	1-4	0-0	0	1	1	0 3	0	1	1	1	18
12 Weibel, Anna		0-0	0-0	0-0	l o	0	ol	0 0	Ó	0	0	0	1
14 Harris, Quayonna		0-2	0-0	0-0	l o	3	3	1 0	1	1	0	o	9
33 Nicholas, Kennedy		1-1	0-0	2-2	1	3	4	4 4	lο	1	1	0	20
Team					4	2	6		~	1	-	-	
Totals		26-72	5-25	13-18	17	25	42 2	5 70	15	16	4	8	200
1st - FG %: 8-18	7-22 1-7 3-6	31.8% 14.3% 50.0%	3rd: 5-13 1-3 2-2	38.5% 33.3% 100.0%	4th:	6-19 1-8 2-2	31.6 12.5 100.0	%	e: 26- 5- 13-	25 2	6.1% 0.0% 2.2%		eadball ebounds 5,1
Kentucky 101 • 1-0													
		Total	3-Ptr			ounc							
## Player		FG-FGA	FG-FGA	FT-FTA	Off	Def '	Tot I	PF TP	A	TO	Blk	Stl	Min
20 Harrison, Dorie	f	4-11	0-0	2-5	2	7	9	3 10	3	2	1	0	20
22 Cann, Makenzie	f	6-9	4-6	1-1	3	3	6	1 17	1	2	0	0	29
45 Rice, Alvssa	c	2-6	0-0	0-0	3	4	7	2 4	0	0	1	o	17
04 Morris, Maci	q	4-8	2-3	2-2	1	3	4	3 12	2	1	0	1	16
24 Murray, Taylor	9	8-12	1-3	5-5	0	5	5	2 22	3	0	1	1	29
oo Halsel, LaShae	-	0-0	0-0	0-0	l o	1	1	0 0	0	0	0	0	3
03 McKinney, KeKe		1-5	0-3	1-2	1	1	2	1 3	Ó	1	0	2	12
12 Paschal, Amanda		1-2	0-1	3-4									17
					0	0	ol	0 5	2	0	0	0	
		5-6	1-2	2-3	0	2	2	0 5 2 13	0	0	0	0	15
			1-2	2-3	ō	2	2	2 13	0	1	0	1	15
15 Hardin, Jessica		0-0	1-2 0-0	2-3 0-0	0	0	2	2 13 0 0	0	1	0	1	15 5
15 Hardin, Jessica 23 Roach, Kameron		0-0 1-5	1-2 0-0 0-0	2-3 0-0 4-4	0 0 1	0	0 2	2 13 0 0 0 6	0 1 3	1 1 2	0 0 1	1 0 1	15 5 16
15 Hardin, Jessica 23 Roach, Kameron 32 Roper, Jaida		0-0	1-2 0-0	2-3 0-0	0 0 1 2	2 0 1 0	2 0 2 2	2 13 0 0	0	1	0	1	15 5
15 Hardin, Jessica 23 Roach, Kameron		0-0 1-5	1-2 0-0 0-0	2-3 0-0 4-4	0 0 1	2 0 1 0	2 0 2 2 2	2 13 0 0 0 6	0 1 3 3	1 1 2	0 0 1	1 0 1	15 5 16
15 Hardin, Jessica 23 Roach, Kameron 32 Roper, Jaida Team Totals	8-15 3-4 6-6	0-0 1-5 3-6	1-2 0-0 0-0 1-2	2-3 0-0 4-4 2-2	0 0 1 2	2 0 1 0 1	2 0 2 2 2	2 13 0 0 0 6 2 9 6 101 % Garr	0 1 3 3	1 1 2 1 11	0 0 1 1	1 0 1 0	15 5 16 21 200
15 Hardin, Jessica 23 Roach, Kameron 32 Roper, Jaida Team Totals 1st - FG %: 10-20 50.0% 2nd: 31G %: 3-5 60.0% 2nd: FF %: 80 98.8% Officials: Tina Napier, Missy Bro Technical folis: Sacramento Sta Attendance: 4313	3-4 6-6 oks, B ate-No	0-0 1-5 3-6 35-70 53.3% 75.0% 100.0% ryan Ente	1-2 0-0 0-0 1-2 9-20 3rd: 8-17 0-5 6-8 rline cky-None	2-3 0-0 4-4 2-2 22-28 47.1% 0.0% 75.0%	0 0 1 2 1	2 0 1 0 1 28	2 0 2 2 2 2 42 1	2 13 0 0 0 0 6 2 9 6 101 % Garr	0 1 3 3 18 e: 35: 9- 22-	1 1 2 1 11 -70 5 20 4 -28 7	0 0 1 1 5 60.0% 15.0%	1 0 1 0	15 16 21 200 readball
15 Hardin, Jessica 23 Roach, Kameron 22 Roper, Jaida Team Totals 12s 16s 10 20 50.0% 2nd: 376 %: 35 50.0% 2nd: 376 %: 35 50.0% 2nd: 376 %: 35 50.0% 385 % Ff %: 8-9 88.5% 385 % Chicals: Tina Napler, Missy Bro Technical fouis: Sacramento Sta	3-4 6-6 oks, B ate-No	0-0 1-5 3-6 35-70 53.3% 75.0% 100.0% ryan Entene. Kentu	1-2 0-0 0-0 1-2 9-20 3rd: 8-17 0-5 6-8 rline cky-None	2-3 0-0 4-4 2-2 22-28 47.1% 0.0% 75.0%	0 0 1 2 1	2 0 1 0 1 28 9-18 3-6 2-5	2 0 2 2 2 2 42 1 50.0 50.0 40.0	2 13 0 0 0 0 6 2 9 6 101 % Garr	0 1 3 3 18 e: 35- 9- 22-	1 1 2 1 11 -70 5 20 4 -28 7	0 0 1 1 5 60.0% 15.0%	1 0 1 0 6	15 5 16 21 200 teadball ebounds 1,1
15 Hardin, Jessica 23 Roach, Kameron 23 Roper, Jaida Team Totals  1st - FG %: 10-20 \$0.0% 2nd: 376 %: 3-5 \$0.0% 2nd: 975 %: 89.85%  Officials: Tina Napier, Missy Bro Fethical Fouls: Sacramento Sta Attendance: 4313	3-4 6-6 oks, B ate-No	0-0 1-5 3-6 35-70 53.3% 75.0% 100.0% ryan Ente	1-2 0-0 0-0 1-2 9-20 3rd: 8-17 0-5 6-8 rline cky-None	2-3 0-0 4-4 2-2 22-28 47.1% 0.0% 75.0%	0 0 1 2 1	2 0 1 0 1 28	2 0 2 2 2 2 42 1 50.0 50.0 40.0	2 13 0 0 0 0 6 2 9 6 101 % Garr	0 1 3 3 18 e: 35- 9- 22-	1 1 2 1 11 -70 5 20 4 -28 7	0 0 1 1 5 60.0% 15.0%	1 0 1 0	15 5 16 21 200 leadball ebounds

Notables: Kentucky won its ninth straight home opener with a dominating performance against Sacramento State ... The Wildcats scored a program-record 31 first-quarter points ... All five Kentucky newcomers that played in the game scored ... Taylor Murray paced the Wildcats' scoring efforts with 22 points on 8-of-12 shooting ... Makenzie Cann posted 17 points in the contest, going 4-of-6 from beyond the arc ... The Wildcats' bench outscored Sacramento State's, 36-11.

Last FG - SAC 4th-01:12, UK 4th-01:26. Largest lead - SAC by 2 1st-09:28, UK by 32 4th-01:26.

3

#### #25 KENTUCKY 71, MONTANA 54 - FINAL

Nov. 16, 2017 • Missoula, Mont. (Dahlberg Arena)



ficial Basketball Box Score – Game Totals – Final Statistics **Kentucky vs Montana**11/16/17 7:00 pm at Missoula Mont (Poblice)



									9							
Ke	ntucky 71 • 3-0															
				Total	3-Ptr		Rel	oour	ıds							
22	Player			FG-FGA	FG-FGA	FT-FTA	Off	Def	Tot	PF	TP	Α	TO	Blk	Stl	Min
20	Harrison, Dorie		f	4-8	0-0	1-2	3	5	8	0	9	1	2	0	0	26
45	Rice, Alyssa		с	4-8	0-0	0-1	3	6	9	3	8	0	0	1	0	23
04	Morris, Maci		g	5-8	3-6	3-3	0	2	2	4	16	2	2	1	0	31
22	Cann, Makenzie		g	2-5	2-5	0-0	0	0	0	4	6	2	1	0	2	23
24	Murray, Taylor		g	5-11	2-6	6-6	3	9	12	4	18	3	2	0	3	32
02	Poffenberger, Paig	e		0-2	0-1	0-0	0	0	0	1	0	1	0	0	0	4
03	McKinney, KeKe			0-2	0-1	0-0	0	2	2	4	0	1	0	0	1	15
12	Paschal, Amanda			0-2	0-1	0-0	0	1	1	1	0	1	1	0	0	8
15	Hardin, Jessica			0-2	0-1	0-0	0	0	0	0	0	0	0	0	0	8
23	Roach, Kameron			0-0	0-0	0-0	0	0	0	1	0	0	0	0	0	4
32	Roper, Jaida			5-10	1-5	3-3	1	4	5	1	14	3	3	0	1	26
	Team						2	0	2							
	Totals			25-58	8-26	13-15	12	29	41	23	71	14	11	2	7	200
1st	FG %: 8-18 44.4% 3FG %: 4-10 40.0% FT %: 0-0 0.0%	2nd:	2-13 1-6 2-2	15.4% 16.7% 100.0%	3rd: 5-13 1-5 9-10	38.5% 20.0% 90.0%	4th:	10-1 2-5 2-3	4	1.4% 0.0% 6.7%	Gam	e: 25- 8- 13-	26	43.1% 30.8% 86.7%		Deadball ebounds

Мо	ntana 54 • 0-2															
			Total	3-Ptr		Rel	ooun	ds .								
22	Player		FG-FGA	FG-FGA	FT-FTA	Off	Def '	Tot	PF	TP	Α	TO	Blk	Stl	Min	
14	NICHOLSON, Hailey	f	1-2	0-0	0-0	0	0	0	0	2	0	0	0	1	8	
22	ISAAK, Mekayla	f	0-2	0-0	1-2	4	4	8	4	1	2	2	1	0	27	
04	ANDERSON, Sierra	g	1-6	1-3	3-4	0	2	2	2	6	2	0	0	0	26	
32	JOHNSTON, McKenzie	g	4-14	0-3	4-5	2	5	7	2	12	5	4	0	0	39	
34	SCHOENING, Madi	g	2-11	1-5	6-6	1	5	6	0	11	0	2	0	0	29	
02	STILES, Sophia		0-0	0-0	2-2	0	0	0	0	2	0	0	0	1	13	
12	KLICK, Nora		1-3	1-2	0-0	1	0	1	2	3	2	1	1	0	13	
24	HENDERSON, Jace		5-8	0-0	1-2	5	3	8	1	11	0	0	0	1	32	
44	STOCKHOLM, Emma		2-10	1-6	1-4	1	3	4	2	6	1	1	1	1	13	
	Team					0	0	0								
	Totals		16-56	4-19	18-25	14	22	36	13	54	12	10	3	4	200	
1st		6-15	40.0%	3rd: 4-17	23.5%	4th:			0.0%	Gam	e: 16-		28.6%		Deadball	
	3FG %: 0-2 0.0% FT %: 7-8 87.5%	1-3 1-2	33.3% 50.0%	0-6 2-5	0.0% 40.0%		3-8 8-10		7.5% 0.0%		18-		21.1% 72.0%	R	ebounds 4	
Tech	cials: Kyle Bacon, Lolly Saenz nnical fouls: Kentucky-None. I ndance: 2808															

Last FG - UK 4th-00:37, UM 4th-00:09. Largest lead - UK by 20 4th-00:37, UM by 2 2nd-05:29. UK led for 33:17. UM led for 03:02. Game was tied for 03:41.

Notables: After being tied 27-27 at halftime, Kentucky came out of the locker room and out-scored the Griz 44-27 in the second half ... Taylor Murray led the Wildcats in scoring, rebounds, assists and steals, recording her third career double-double ... UK recorded its second-most 3s in a game this season, going 8-of-26 from long range ... Kentucky held Montana to just 28.6 percent shooting in the contest.

## **2017-18 GAME REVIEWS**

#### #25 KENTUCKY 73, WASHINGTON STATE 68 - FINAL

#### Nov. 19, 2017 • Pullman, Wash. (Beasley Coliseum)

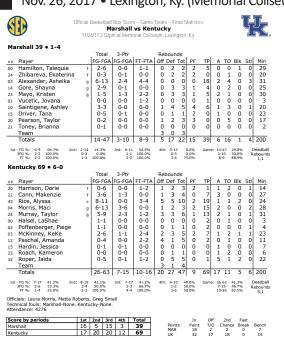
• · · · · · · · · · · · · · · · · · · ·		Basketball <b>Kentu</b> o 9/17 1:00 p	cky vs \	Nashin	gtor	Sta	ate		S			E.	F	
Kentucky 73 • 4-0														
		Total	3-Ptr			boun								
## Player		FG-FGA	FG-FGA	FT-FTA	Off	Def	Tot	PF	TP	Α	TO	Blk	Stl	Min
20 Harrison, Dorie	c	2-5	0-0	0-0	1	3	4	2	4	0	3	0	1	14
45 Rice, Alyssa	c	4-10	0-0	1-2	4	4	8	3	9	0	2	1	0	30
04 Morris, Maci	g	7-16	3-6	3-4	2	4	6	2	20	1	4	0	1	32
22 Cann, Makenzie	g	4-10	3-9	4-4	1	9	10	0	15	3	0	0	1	37
24 Murray, Taylor	g	5-8	1-2	2-2	3	4	7	2	13	8	4	0	4	36
03 McKinney, KeKe		0-1	0-1	0-0	0	0	0	1	0	0	0	0	0	12
12 Paschal, Amanda		4-7	0-1	0-0	2	1	3	0	8	3	1	0	0	15
15 Hardin, Jessica		0-2	0-2	0-0	0	0	0	1	0	0	0	0	1	. 3
32 Roper, Jaida		1-6	0-1	2-3	2	1	3	1	4	2	2	1	0	21
Team					6	1	7				1			
Totals		27-65	7-22	12-15	21	27	48	12	73	17	17	2	8	200
1st - FG %: 4-15 26.7% 2nd: 3FG %: 0-6 0.0% FT %: 3-4 75.0%	9-16 3-6 2-3	56.3% 50.0% 66.7%	3rd: 9-22 4-8 0-0	40.9% 50.0% 0.0%	4th	5-12 0-2 7-8		1.7% 0.0% 7.5%	Game	27- 7-: 12-	22 :	\$1.5% 31.8% 30.0%		Deadball tebounds 1
Player Player Model Brown, Louise Kostourkova, Maria Hailey, Caila Molina, Chanelle Hristova, Borislava So Washington, Kayla	f c g g	1-6 0-6 1-4 6-13 10-17 5-8	0-3 0-0 0-0 1-4 3-6 0-0	1-1 0-0 0-0 0-0 2-2 1-1	Off 2 1 2 0 1 4	Def 2 2 1 1 3 4	Tot 4 3 3 1 4 8	PF 2 1 1 1 1 4	3 0 2 13 25	0 3 1 1 2	3 1 0 1 3 0	0 0 1 0 0	1 0 1 1 1 0	Min 21 19 27 27 27 33 14
10 Muzet, Johanna		0-2	0-1	0-0	0	1	1	2	0	2	0	0	2	10
21 McClure,Nike		3-6	0-0	1-1	0	3	3	4	7	1	2	2	0	21
22 Pavlopoulou,Pinelopi		2-3	0-1	0-0	0	0	0	1	4	0	1	0	1	13
23 Swedlund,Alexys		1-5	1-4	0-0	2	0	2	0	3	2	1	0	1	15
Team Totals		29-70	5-19	5-5	13	19	32	17	68	12	12	3	8	200
	8-21 3-7 0-0	38.1% 42.9% 0.0%	3rd: 5-15		4th		5 5	6.3% 5.0% 0.0%		e: 29- 5- 5-	70 4	\$1.4% 26.3% 30.0%	-	Deadball tebounds
Officials: Lisa Jones, Cathi Corn Fechnical fouls: Kentucky-None Attendance: 991			ate-None											
Score by periods	1st	2nd 3rd		Total				In	0		2nd		st	
Kentucky	11	23 22		73		Point	s	Paint 26	T/		hanc 17		ak 4	Bench 12
Washington State	16	19 13	20	68		WSU		26 36	1		17		4	12 25
ast FG - UK 4th-02:07, WSU 4th-0 argest lead - UK by 10 3rd-00:35, JK led for 13:53. WSU led for 20:5	WSU I								core t					

Notables: Kentucky erased an 11-point first-half deficit to mount a come-from-behind win at Washington State ... Maci Morris scored 20 points, including 17 in the second half, to lift UK .. Makenzie Cann recorded her first career double-double with 15 points and 10 rebounds ... Cann hit three 3s in four trips in the second quarter to give the Wildcats momentum heading into the break ... Kentucky is now 3-0 all-time against the Cougars in women's basketball.

6

#### #22 KENTUCKY 69, MARSHALL 39 - FINAL

#### Nov. 26, 2017 • Lexington, Ky. (Memorial Coliseum)



Notables: Kentucky used a 20-0 run, its longest of the season, to pull ahead in the second quarter ... In total, UK held Marshall scoreless for 8:31 during that run ... The Wildcats also held Marshall without a single field goal in the fourth quarter, marking the first time Kentucky has accomplished the feat since the four-quarter format began ... Marshall's three points in the fourth quarter marked the lowest opponent total in a single quarter this season.

Score tied - 2 times. Lead changed - 4 tim

Last FG - MAR 3rd-01:04, UK 4th-00:01. Largest lead - MAR by 2 2nd-08:32, UK by 30 4th-00:01. MAR led for 00:29. UK led for 38:13. Game was tied for 01:18.

#### #22 KENTUCKY 86, MOREHEAD ST. 53 - FINAL

#### Nov. 22, 2017 • Lexington, Ky. (Memorial Coliseum)



Official Basketball Box Score -- Game Totals -- Final Statistics



Мо	rehead State 53 • 2	-3												
			Total	3-Ptr		Ret	ound	s .						
::	Player		FG-FGA	FG-FGA	FT-FTA	Off	Def T	ot PF	TP	Α .	TO I	Blk :	Stl	Min
02	Blaine, Erin	f	2-6	0-1	4-6	0	5	5 3	8	0	2	0	0	20
32	Mckee, Eriel	f	4-13	1-3	4-6	2	4	6 2	13	1	5	1	2	32
22	Mcgowan, Tierra	c	1-5	0-0	1-2	5	5 1	10 2	3	1	2	2	1	30
04	Seward, Darianne	g	4-13	1-5	0-0	0	0	0 3	9	1	2	1	2	28
11	Crockett, Miranda	g	3-14	0-0	1-3	4	0	4 3	7	1	2	0	0	33
01	Jackson, Breuna		1-3	0-2	2-2	1	0	1 2	4	0	2	0	0	11
20	Todd, Brooke		1-2	0-0	2-2	2	2	4 2	4	2	0	2	0	20
21	Lopez, Ashlei		2-8	1-6	0-0	0	0	0 0	5	0	0	0	0	16
25	Norman, Sisalynn		0-1	0-0	0-0	1	0	1 0	0	0	0	0	0	4
33	St. Louis, Dominique Team		0-1	0-0	0-0	1 3	0	1 0	0	1	0	0	0	6
	Totals		18-66	3-17	14-21	19	18 3	37 17	53	7	15	6	5	200
1st	- FG %: 4-14 28.6% 2nd: 3FG %: 1-2 50.0% FT %: 3-4 75.0%	6-16 1-4 2-2	37.5% 25.0% 100.0%	3rd: 3-13 0-1 6-10	0.0%	4th:	5-23 1-10 3-5	21.7% 10.0% 60.0%	Game	3-1: 14-2		7.3% 7.6% 5.7%		eadball bounds 5,1
Ke	ntucky 86 • 5-0													
			Total	3-Ptr			ound							
22	Player		FG-FGA	FG-FGA	FT-FTA	Off	Def T	ot PF	TP	Α.	TO I	3lk	Stl	Min
20	Harrison, Dorie	f	2-4	0-0	1-2	0	3	3 5	5	2	2	1	0	12
22	Cann, Makenzie	f	5-8	3-5	2-2	2		10 1	15	5	2	1	1	29
45	Rice, Alyssa	с	3-5	0-0	1-2	2	6	8 2	. 7	3	1	1	1	20
04	Morris, Maci	g	7-8	5-6	0-0 4-4	0	2	2 2 2	19	3 6	2	0	3	23
24 00	Murray, Taylor Halsel, LaShae	9	1-4	1-1 0-0	0-0	0	1	1 0	7	1	1	0	0	24 3
	Poffenberger, Paige		0-0	0-0	0-0	0	0	0 1	6	0	0	0	0	5
02 03	McKinney, KeKe		2-5	0-0	1-2	3	3	6 3	5	0	2	3	1	19
12	Paschal, Amanda		5-8	0-1	1-3	1	1	2 0	11	2	0	0	0	20
15	Hardin, Jessica		1-3	1-2	0-0	0	1	1 1	3	ō	n	0	0	6
23	Roach, Kameron		1-3	0-0	0-0	0	ñ	0 2	2	Ô	1	ñ	0	14
32	Roper, Jaida		3-6	0-1	4-7	0	2	2 4	10	3	2	ñ	1	25
	Team		- "		' '	1	2	3 .	-"	-	-	-	-	
	Totals		31-55	10-17	14-22	10	30 4	10 22	86	25	14	6	8	200
1st	- FG %: 10-15 66.7% 2nd: 3FG %: 4-7 57.1% FT %: 2-3 66.7%	7-18 3-6 3-5	38.9% 50.0% 60.0%	3rd: 5-11 2-3 7-12	66.7%	4th:	9-11 1-1 2-2	81.8% 100.0% 100.0%	Game	: 31-5 10-1 14-2	7 58	5.4% 3.8% 3.6%		eadball bounds 3.1
Tech	cials: Beverly Roberts, Eric E nnical fouls: Morehead State ndance: 4710	Brewto None	n, Tiffany . Kentuck	Bird y-None.										-,-
	re by periods	1st	2nd 3rd		Total			In	01		2nd	Fas		
	ehead State	12	15 12		53 86		Points MOR	Paint 28	T/1		nance 16	Brea 0	ak I	Bench 13
Mor		26	20   19	1 21 1										

Notables: The Wildcats raced out to a quick 18-7 lead, using a 12-2 run to begin the game .. UK built up its largest first-half lead of the season, ahead 26 points in the first half ... Kentucky matched its largest overall lead of the season as it took a 38-point lead in the fourth quarter. UK had 31 made field goals on 25 assists ... It was the first time Kentucky has had 20+ assists in a

#### #20 KENTUCKY 63, #9 BAYLOR 90 - FINAL

#### Nov. 30, 2017 • Waco, Texas (Ferrell Center)



Official Basketbal Box Score -- Game Totals -- Final Statistics

Kentucky vs Baylor

11/30/17 7 p.m. at Ferrell Center (Waco, Texas)



		11/3	0/1	/ / p.n	i. at re	rreii Ce	ntei	( 44	acc	, ге	:xas)					
Ke	ntucky 63 • 6-1	#20/	22													
				Total	3-Ptr		Rel	ooun	ds							
22	Player			FG-FGA	FG-FGA	FT-FTA	Off	Def	Tot	PF	TP	Α	TO	Blk	Stl	Min
03	McKinney, KeKe		f	0-2	0-1	0-0	0	1	1	2	0	1	0	0	0	15
45	Rice, Alyssa		c	1-6	0-0	0-0	3	2	5	3	2	0	0	1	0	16
04	Morris, Maci		q	7-17	5-8	3-6	0	5	5	2	22	0	3	0	0	35
22	Cann, Makenzie		q	4-8	2-3	0-0	1	0	1	1	10	0	3	1	0	33
24	Murray, Taylor		9	1-4	0-0	8-8	2	4	6	1	10	5	4	0	1	33
12	Paschal, Amanda	1		0-2	0-0	0-2	2	1	3	1	0	3	0	0	0	17
14	Wyatt, Tatyana			1-7	1-3	0-2	3	1	4	4	3	0	2	0	0	13
20	Harrison, Dorie			1-6	0-0	2-4	3	4	7	1	4	1	1	1	0	14
32	Roper, Jaida			4-7	3-4	1-4	0	0	0	0	12	1	1	0	1	24
	Team						3	1	4				1			
	Totals			19-59	11-19	14-26	17	19	36	15	63	11	15	3	2	200
1st	- FG %: 6-15 40.0%	2nd:		53.8%	3rd: 0-13		4th:			3.3%	Game			32.2%		Deadball
	3FG %: 5-8 62.5% FT %: 0-0 0.0%		1-3 2-6	33.3% 33.3%	0-1 6-12	0.0% 50.0%		5-7 6-8		1.4% 5.0%		11-		57.9% 53.8%		ebounds 6,1
Ва	ylor 90 • 6-1 #9	/9														,

	Player		FG-FGA	FG-FGA	FT-FTA	Off	Def	Tot	PF	TP	Α	TO	Blk	Stl	Min
01	Cohen, Dekeiya	f	5-9	0-0	0-2	3	6	9	2	10	1	3	1	3	30
15	Cox, Lauren	f	6-14	0-1	1-2	2	7	9	3	13	3	0	1	1	34
21	Brown, Kalani	c	5-6	0-0	3-4	1	5	6	2	13	2	4	3	0	24
04	Wallace, Kristy	9	7-9	3-4	3-4	1	2	3	3	20	3	4	1	0	28
24	Chou, Natalie	9	1-7	1-5	0-0	1	4	5	0	3	3	1	1	1	23
02	Richards, Didi		0-1	0-0	0-0	1	0	1	2	0	2	0	0	0	9
03	Oliver, Trinity		1-1	0-0	0-0	0	0	0	0	2	0	0	0	0	3
11	Morris, Alexis		5-11	1-3	4-4	0	1	1	3	15	4	1	0	1	22
12	Ursin, Moon		0-0	0-0	0-0	0	0	0	2	0	0	0	0	0	4
20	Landrum, Juicy		5-7	4-4	0-0	2	4	6	3	14	3	0	1	0	23
	Team					2	0	2							
	Totals		35-65	9-17	11-16	13	29	42	20	90	21	13	8	6	200
1st	- FG %: 9-21 42.9% 3FG %: 2-6 33.3% FT %: 1-2 50.0%	2nd: 11-16 4-4 3-6	68.8% 100.0% 50.0%	3rd: 8-14 1-4 6-6	57.1% 25.0% 100.0%	4th	7-14 2-3 1-2	66	0.0% 5.7% 0.0%	Gami	9-: 11-	17 5	3.8% 52.9% 58.8%		Deadball ebounds 2

Officials: Mark Zentz, Jesse I Technical fouls: Kentucky-No Attendance: 5356 Big 12/SEC Challenge 2017

Score by periods 1/ 17 6 23 **63** 21 29 23 17 **90** 

2nd Chance 12 11

Last FG - UK 4th-00:27, BU 4th-01:03. Largest lead - UK by 4 1st-08:46, BU by 33 3rd-00:18. UK led for 03:06. BU led for 33:51. Game was tied for 03:03

Notables: Kentucky made a season-high 11 3-pointers on 19 attempts in the game, led by junior guard Maci Morris who went 5-of-8 from beyond the arc ... Four Wildcats scored in double figures in the contest for the fourth time this season ... UK outrebounded the Bears on the offensive glass, 17-13 ... Morris led Kentucky with a season-high 22 points in the game, marking the third time in her career she's scored 20+ points and the second time this season.

## **2017-18 GAME REVIEWS**

8

#### #20 KENTUCKY 82, TENNESSEE TECH 54 - FINAL

#### Dec. 3, 2017 • Lexington, Ky. (Memorial Coliseum)

9	17	Ten	all Box Scor nessee T 2pm at Mem	ech vs	Kent	uck	cy		CS				5	
Ter	nnessee Tech 54 • 1-6													
		Tota				ound								
22	Player		A FG-FGA					PF	TP	A			Stl	Min
25		f 1-3	0-0	1-1	0	0	0	3	3	1	3	0	0	14
33		f 5-8	0-1	5-5	0	3	3	5	15	0	0	3	0	28
00		g 0-3	0-1	0-0	0	0	0	1	0	5	3	0	1	24
05		g 6-14		3-3	0	3	3	2	16	1	2	0	1	27
20		g 3-9	0-0	4-5	3	6	9	2	10	2	1	0	0	36
02	Brock, Jordan	2-8	2-7	1-2	0	1	1	0	7	1	2	0	0	23
11	Alexander, Kentoria	0-1	0-0	0-0	0	0	0	0	0	0	1	0	0	8
14	Buckner, Abby	0-3	0-3	0-0	2	1	3	0	0	1	0	0	0	16
22	Iles, Makenzie	0-1	0-0	2-2	0	0	0	0	2	0	0	0	0	5
23	Okeke, Peace	0-0	0-0	0-0	0	1	1	3	0	0	2	0	0	2
44	Cantrell, Lacy	0-1	0-0	1-2	0	1	1	3	1	1	1	0	0	17
	Team				1	1	2				1			
	Totals	17-5	1 3-13	17-20	6	17	23	19	54	12	16	3	2	200
	- FG %: 5-14 35.7% 2nd: 3-1 3FG %: 0-3 0.0% 2-: FT %: 3-3 100.0% 3-:	28.6%	3rd: 5-1: 1-3 4-5	38.5% 33.3% 80.0%	4th:	4-10 0-0 7-9		0.0% 0.0% 7.8%	Game	8: 17- 3-: 17-	13	33.3% 23.1% 35.0%		
Kei	3FG %: 0-3 0.0% 2-1 FT %: 3-3 100.0% 3-1 ntucky 82 ● 7-1	28.6% 100.0%	1-3 4-5	33.3% 80.0%	Reb	0-0 7-9	ds (	0.0% 7.8%		3-: 17-	13 : 20 I	23.1% 35.0%	R	ebour 2,1
Kei	3FG %: 0-3 0.0% 2-5 FT %: 3-3 100.0% 3-3 ntucky 82 ● 7-1	28.6% 100.0% Tota	1-3 4-5 I 3-Ptr iA FG-FGA	33.3% 80.0%	Reb Off I	o-0 7-9 ound	ds Tot	0.0% 7.8% PF	ТР	3-: 17-	13 : 20 !	23.1% 35.0% Blk	Sti	ebour 2,1 Mir
<b>Ke</b> i	3FG %: 0-3 0.0% 2-7 FT %: 3-3 100.0% 3-3 ntucky 82 ● 7-1 Player McKinney, KeKe	70ta FG-F0 F 4-5	1-3 4-5 I 3-Ptr iA FG-FGA 1-1	33.3% 80.0% FT-FTA 0-0	Reb Off I	ound Def	ds Tot	PF 0	TP 9	3- 17-	TO 0	23.1% 35.0% Blk 2	Stl 0	ebour 2,1 Mir 21
<b>Ke</b> i	3FG %: 0-3 0.0% 2-1 FT %: 3-3 100.0% 3-1 ntucky 82 ◆ 7-1  Player  McKinney, KeKe Rice, Alyssa	Tota FG-FC f 4-5 c 2-3	1-3 4-5 I 3-Ptr iA FG-FGA 1-1 0-0	33.3% 80.0% FT-FTA 0-0 3-4	Reb Off I	ound Def 4	ds Tot 5	PF 0	TP 9 7	3- 17- A 1	TO 0 2	23.1% 85.0% Blk 2 0	Stl 0 0	Mir 2,1
## 03 45	3FG %: 0-3 0.0% 2:: Ff %: 3-3 100.0% 3:: ntucky 82 ● 7-1  Player  McKinney, KeKe Rice, Alyssa Morris, Maci	Tota FG-F0 f 4-5 c 2-3 g 6-7	1-3 4-5 I 3-Ptr iA FG-FGA 1-1 0-0 2-2	33.3% 80.0% FT-FTA 0-0 3-4 2-2	Reb Off 1 2 1	0-0 7-9 ound Def 4 4 4	ds Tot 5 6	PF 0 1 2	TP 9 7 16	3-: 17- A 1 1 2	TO 0 2 1	Blk 2 0 3	Stl 0 0 1	Mir 2,1 15 17
## 03 45 04 22	3FG %: 0-3 0.0% 2:- Ff %: 3-3 100.0% 3:- ntucky 82 ● 7-1 Player McKinney, KeKe Rice, Alyssa Morris, Maci Cann, Makenzie	Tota FG-FC f 4-5 c 2-3 g 6-7 g 3-6	1-3 4-5 I 3-Ptr iA FG-FGA 1-1 0-0 2-2 1-4	33.3% 80.0% FT-FTA 0-0 3-4 2-2 1-1	Reb Off I 1 2 1	0-0 7-9 ound Def 4 4 5	ds Tot 5 6 6	PF 0 1 2 2 2	TP 9 7 16 8	3-: 17- A 1 1 2 2 2	TO 0 2 1 0	Blk 2 0 3 0	Stl 0 0 1 0 0	Mir 2,1 15 17
## 03 45 04 22	3FG %: 0-3 0.0% 2:: Ff %: 3-3 10.00% 3:: ntucky 82 ● 7-1 Player McKinney, KeKe Rice, Alyssa Morris, Maci Cann, Makenzie Murray, Taylor	Tota FG-F0 f 4-5 c 2-3 g 6-7 g 3-6 g 3-7	1-3 4-5 I 3-Ptr iA FG-FGA 1-1 0-0 2-2 1-4 0-1	33.3% 80.0% FT-FTA 0-0 3-4 2-2 1-1 0-0	Reb Off 1 2 1 0 2	0-0 7-9 ound Def 4 4 4 5 1	ds Tot 5 6 1 4	PF 0 1 2 2 1	TP 9 7 16 8 6	A 1 1 2 2 5	TO 0 2 1 0 0 0	Blk 2 0 3 0	Stl 0 0 1 0 3	Mir 2,1 15 17 19 26
## 03 45 04 22 24	235 %: 0-3 0.0% 2-2; Ff%: 3-3 10.0% 3-2; ntucky 82 ● 7-1 Player McKinney, KeKe Rice, Alyssa Morris, Maci Cann, Makenzie Murray, Taylor Halsel, LaShae	Tota FG-F0 f 4-5 c 2-3 g 6-7 g 3-6 g 3-7 1-1	1-3 4-5 I 3-Ptr iA FG-FGA 1-1 0-0 2-2 1-4 0-1 0-0	33.3% 80.0% FT-FTA 0-0 3-4 2-2 1-1 0-0 0-0	Reb 0ff I 2 1 0 2	0-0 7-9 ound Def 4 4 5 1 2	ds Tot 5 6 1 4	PF 0 1 2 2 1 0	TP 9 7 16 8 6 2	A 1 1 2 2 5 0	TO 0 2 1 0 0 0 0	Blk 2 0 3 0 0	Stl 0 0 1 0 3 0	Mir 2,1 21 15 17 19 26
## 03 45 04 22 24 00 02	375%: 0-3 0.0% 2: Ffw: 3-3 10.0% 2: Thucky 82 • 7-1  Player  McKinney, KeKe Rice, Alyssa Morris, Maci Cann, Makenzie Murray, Taylor Halsel, LaShae Poffenberger, Paige	Tota FG-FC f 4-5 c 2-3 g 6-7 g 3-6 g 3-7 1-1 0-1	1-3 4-5 I 3-Ptr iA FG-FGA 1-1 0-0 2-2 1-4 0-1 0-0 0-1	33.3% 80.0% FT-FTA 0-0 3-4 2-2 1-1 0-0 0-0 0-0	Reb Off I 2 1 0 2 0 0	0-0 7-9 0 uni 0 ef 1 4 4 5 1 2 0	ds Tot 5 6 1 4 0	PF 0 1 2 2 1 0 1	TP 9 7 16 8 6 2 0	A 1 1 2 2 5 0 0	TO 0 2 1 0 0 0 0 0	Blk 2 0 3 0 0 0	Stl 0 0 1 0 3 0 0	Mir 2,1 15 17 19 26
## 03 45 04 22 24 00 02 12	370 %: 0-3 0.0% 2: 71%: 23 10.00% 2: 71%: 23 10.00% 2: 71 Player McKinney, KeKe Rice, Alyssa Morris, Maci Cann, Makenzie Murray, Taylor Halsel, LaShae Poffenberger, Paige Paschal, Amanda	Tota FG-FC f 4-5 c 2-3 g 6-7 g 3-6 g 3-7 1-1 0-1 1-2	1-3 4-5 I 3-Ptr IA FG-FGA 1-1 0-0 2-2 1-4 0-1 0-0 0-1 0-0	33.3% 80.0% FT-FTA 0-0 3-4 2-2 1-1 0-0 0-0 0-0 1-2	Reb Off I 2 1 0 2 0 0	0-0 7-9 ound Def 1 4 4 5 1 2 0 0	ds Tot 5 6 1 4 0 2	PF 0 1 2 2 1 0 1 1 1	TP 9 7 16 8 6 2 0 3	A 1 1 2 2 5 0 0 2	TO 0 2 1 0 0 0 0 2 2	Blk 2 0 3 0 0 0 0	Stl 0 0 1 0 3 0 0 0 0	Mir 21 15 17 26
## 03 45 04 22 24 00 02 12 14	370 %: 0-3 0.0% 2: 77% 23 10.00% 2: 77% 23 10.00% 3: 0.00% 2: 71 Player Player Rick, Alyssa Morris, Maci Cann, Makenzie Murray, Taylor Halsel, LaShae Poffenberger, Paige Paschal, Amanda Wyatt, Tatyana	Tota FG-FC f 4-5 c 2-3 g 6-7 g 3-6 g 3-7 1-1 0-1 1-2 6-9	1-3 4-5 I 3-Ptr IA FG-FGA 1-1 0-0 2-2 1-4 0-1 0-0 0-1 0-0	33.3% 80.0% FT-FTA 0-0 3-4 2-2 1-1 0-0 0-0 0-0 1-2 0-1	Reb Off I 2 1 0 2 0 0 1 2	0-0 7-9 0 unio 2 4 4 5 1 2 0 0 1 1	ds Tot 5 6 6 1 4 0 0 2 3	PF 0 1 2 2 1 0 1 1 3	TP 9 7 16 8 6 2 0 3 12	A 1 1 2 2 5 0 0 2 2	TO 0 2 1 0 0 0 0 0 2 2 2	Blk 2 0 3 0 0 0 0 0 3	Sti 0 0 1 0 3 0 0 0 0 0	Mir 21 15 17 19 26
## 03 45 04 22 24 00 02 11 14	370 %: 0-3 0.0% 2: 71%: 23 10.00% 2: 71%: 23 10.00% 2: 71 Player McKinney, KeKe Rice, Alyssa Morris, Maci Cann, Makenzie Murray, Taylor Halsel, LaShae Poffenberger, Paige Paschal, Amanda Wyatt, Tatyana Hardin, Jessica	Tota FG-FC f 4-5 c 2-3 g 6-7 g 3-6 g 3-7 1-1 1-2 6-9 1-2	1-3 4-5 I 3-Ptr IA FG-FGA 1-1 0-0 2-2 1-4 0-1 0-0 0-1 0-0	33.3% 80.0% FT-FTA 0-0 3-4 2-2 1-1 0-0 0-0 0-0 1-2 0-1 0-0	Reb Off I 2 1 0 2 0 0 1 2	0-0 7-9 sound Def 4 4 4 5 1 2 0 0 1 1	ds Tot 5 6 6 1 4 0 0 2 3	PF 0 1 2 2 1 0 1 1 3 1	TP 9 7 16 8 6 2 0 3 12 3	A 11 1 1 2 2 5 0 0 0 2 2 0	TO 0 2 1 0 0 0 0 2 2 1 1	Blk 2 0 3 0 0 0 0 0 3 0	Stl 0 0 1 0 3 0 0 0 1 1	Mir 21 15 17 26 3 4 15 16
## 03 45 04 22 24 00 02 12 14 15 20	Joseph College Carlo Car	Tota FG-FC f 4-5 c 2-3 g 6-7 g 3-6 g 3-7 1-1 1-2 6-9 1-2 3-1	1-3-Ptr IA FG-FGA 1-1 0-0 2-2 1-4 0-1 0-0 0-1 0-0 0-1 1-2 2 0-0	33.3% 80.0% FT-FTA 0-0 3-4 2-2 1-1 0-0 0-0 0-0 1-2 0-1 0-0 1-2	Reb Off I 2 1 0 2 0 0 1 2 0 5	0-0 7-9 sound Def : 4 4 5 1 2 0 0 1 1 1 2	ds Tot 5 6 6 1 4 0 0 2 3 1 7	PF 0 1 2 2 1 0 1 1 3 1 2	TP 9 7 16 8 6 2 0 3 12 3 7	A 1 1 1 2 2 5 0 0 2 2 0 1	TO 0 2 1 0 0 0 0 2 2 1 3	Blk 2 0 3 0 0 0 0 0 3 0 0 0	Sti 0 0 1 0 3 0 0 0 1 0	Mir 21 15 17 19 26 15 16 6 15 15 16 15 16 15 16 15 16 15 16 15 16 16 15 16 16 16 16 16 16 16 16 16 16 16 16 16
## 03 45 04 22 24 00 02 12 14 15 20 23	Jarone o James 23 dome 24 dome	Tota FG-FC f 2-5 g 6-7 g 3-6 g 3-7 1-1 0-1 1-2 6-9 1-2 3-1: 1-6	1-3 4-5 I 3-Ptr IA FG-FGA 1-1 0-0 2-2 1-4 0-1 0-0 0-1 0-0 0-1 1-2 0-2	33.3% 80.0% FT-FTA 0-0 3-4 2-2 1-1 0-0 0-0 0-0 1-2 0-1 0-0 1-2 0-0	Reb Off I 2 1 0 2 0 0 1 2 0 5	0-0 7-9 sound Def : 4 4 5 1 2 0 0 1 1 1 2 2	ds Tot 5 6 6 1 4 0 0 2 3 1 7 2	PF 0 1 2 2 1 0 1 1 3 1 2 3	TP 9 7 16 8 6 2 0 3 12 3 7	A 11 1 2 2 5 0 0 2 2 0 1 0	TO 0 2 1 0 0 0 0 2 2 1 3 1	Blk 2 0 3 0 0 0 0 0 0 0 0 0 0 0 0 0 0 0 0 0	Stl 0 0 1 0 3 0 0 0 1 0 1	Mir 21 15 17 19 26 3 9 15 16 6 15 17
## 03 45 04 22 24 00 02 12 14 15 20	Joseph College Carlotte Carlot	Tota FG-FC f 4-5 c 2-3 g 6-7 g 3-6 g 3-7 1-1 1-2 6-9 1-2 3-1	1-3-Ptr IA FG-FGA 1-1 0-0 2-2 1-4 0-1 0-0 0-1 0-0 0-1 1-2 2 0-0	33.3% 80.0% FT-FTA 0-0 3-4 2-2 1-1 0-0 0-0 0-0 1-2 0-1 0-0 1-2	Reb 0ff   1 2 1 0 2 0 0 1 2 0 0 1 2 0 1 0 1 1 0 1 0 1 0 1 0 1 0 1 0 1 0 1 0 1 0 1 0 1 0 0 1 0 0 1 0 0 0 0 0 0 0 0 0 0 0 0 0	0-0 7-9 sound Def 4 4 5 1 2 0 0 1 1 1 2 2 3	ds Tot 5 6 6 1 4 0 0 2 3 1 7 2 4	PF 0 1 2 2 1 0 1 1 3 1 2	TP 9 7 16 8 6 2 0 3 12 3 7	A 1 1 1 2 2 5 0 0 2 2 0 1	TO 0 2 1 0 0 0 0 2 2 1 3	Blk 2 0 3 0 0 0 0 0 3 0 0 0	Sti 0 0 1 0 3 0 0 0 1 0	Mir 21 15 17 19 26 15 16 6 15 15 16 15 16 15 16 15 16 15 16 15 16 16 15 16 16 16 16 16 16 16 16 16 16 16 16 16
## 03 45 04 22 24 00 02 12 14 15 20 23	Jarone o James 23 dome 25 dome	7 28.6% 100.0% Tota FG-FC 2-3 9 6-7 9 3-6 9 3-7 1-1 0-1 1-2 6-9 1-2 3-1: 1-6	1-3 4-5 I 3-Ptr IA FG-FGA 1-1 0-0 2-2 1-4 0-1 0-0 0-1 0-0 0-1 1-2 0-0 0-2 1-3	33.3% 80.0% FT-FTA 0-0 3-4 2-2 1-1 0-0 0-0 0-0 1-2 0-1 0-0 1-2 0-0 4-6	Reb Off I 2 1 0 2 0 0 1 2 0 0 1 2 0 0 1 2 0 0 1 1 2 0 0 1 1 1 1 1 1 1 1 1 1 1 1 1	oound Def 4 4 5 1 2 0 0 1 1 1 2 2 3	ds Tot 5 6 6 1 4 0 0 2 3 1 7 2 4 5	PF 0 1 2 2 1 0 1 1 3 1 2 3 3 3	TP 9 7 16 8 6 2 0 3 12 3 7 2 7	A 1 1 1 2 2 5 0 0 0 2 2 0 1 0 6	TO 0 2 1 0 0 0 0 2 2 1 3 1 2	Blk 2 0 3 0 0 0 0 0 3 0 0 0 1	Stl 0 0 1 0 3 0 0 0 1 1 1 1	Mir 21 15 17 19 26 6 15 14 24
## 03 45 04 22 24 00 02 14 15 20 23	Joseph College Carlotte Carlot	Tota FG-FC f 2-5 g 6-7 g 3-6 g 3-7 1-1 0-1 1-2 6-9 1-2 3-1: 1-6	1-3 4-5 I 3-Ptr IA FG-FGA 1-1 0-0 2-2 1-4 0-1 0-0 0-1 0-0 0-1 1-2 0-0 0-2 1-3	33.3% 80.0% FT-FTA 0-0 3-4 2-2 1-1 0-0 0-0 0-0 1-2 0-1 0-0 1-2 0-0	Reb 0ff   1 2 1 0 2 0 0 1 2 0 0 1 2 0 1 0 1 1 0 1 0 1 0 1 0 1 0 1 0 1 0 1 0 1 0 1 0 1 0 0 1 0 0 1 0 0 0 0 0 0 0 0 0 0 0 0 0	0-0 7-9 sound Def 4 4 5 1 2 0 0 1 1 1 2 2 3	ds Tot 5 6 6 1 4 0 0 2 3 1 7 2 4	PF 0 1 2 2 1 0 1 1 3 1 2 3	TP 9 7 16 8 6 2 0 3 12 3 7	A 11 1 2 2 5 0 0 2 2 0 1 0	TO 0 2 1 0 0 0 0 2 2 1 3 1	Blk 2 0 3 0 0 0 0 0 0 0 0 0 0 0 0 0 0 0 0 0	Stl 0 0 1 0 3 0 0 0 1 0 1	Mir 21 15 17 19 26 6 15 14 24
## 03 45 04 22 24 00 02 12 14 15 20 23 32	Jarone o James 23 dome 25 dome	Total FG-FC 2-3 6-7 9 3-6 7 1-1 1-2 6-9 1-2 3-1 1-6 1-5 50.0%	1-3 4-5 I 3-Ptr IA FG-FGA 1-1 0-0 2-2 1-4 0-1 0-0 0-1 0-0 0-1 1-2 0-0 0-2 1-3	33.3% 80.0% FT-FTA 0-0 3-4 2-2 1-1 0-0 0-0 0-0 1-2 0-1 0-0 1-2 0-0 1-2 0-0 1-2 1-1 0-0	Reb Off I 2 1 0 2 0 0 1 2 0 0 1 2 0 1 1 2 1 1 1 1 1 1 1 1 1 1 1 1 1	oound Def 4 4 5 1 2 0 0 1 1 1 2 2 3	ds Tot 5 6 6 1 4 0 0 2 3 1 7 7 2 4 5 46	PF 0 1 2 2 1 0 1 1 3 1 2 3 3 3	TP 9 7 16 8 6 2 0 3 3 12 3 7 2 7 82	A 1 1 1 2 2 5 0 0 0 2 2 0 1 0 6	TO 0 2 1 0 0 0 0 2 2 1 3 1 2 2 14 666	Blk 2 0 3 0 0 0 0 0 3 0 0 0 1	Stl 0 0 0 1 1 0 0 1 1 1 7 7	Mir 21 15 17 19 26 3 9 15 16 6 15 14

Notables: Kentucky got out to a hot start, shooting 9-of-12 from the field in the first quarter, including 3-of-3 from long range ... Kentucky used a 13-0 run and 10-0 run in the first half to earn its largest halftime lead of the season, 49-24 (25) ... Maci Morris added a game-high 16 points in just 17 minutes of play ... For the first time this season, 12 Kentucky players scored in the game, and UK recorded a season-high nine blocks in the contest.

 1st
 2nd
 3rd
 4th
 Total

 13
 11
 15
 15
 54

 22
 27
 19
 14
 82

10

Score by periods

#### #20 KENTUCKY 64, FGCU 70 - FINAL

Off 2nd Fast T/O Chance Break Bench 10 5 4 10 19 21 2 36

Paint 24

Dec. 8, 2017 • Fort Myers, Fla. (Alico Arena)

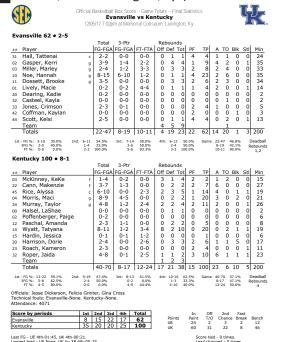
Kanturdur 64 a 0 2	12/08/	17 7 PM	at For	t Myers, Fla.			
Kentucky 64 • 8-2	Total	3-Ptr		Rehounds			
## Plaver	FG-FGA	FG-FGA	FT-FTA	Off Def Tot	PF TP	A TO BIK	Stl Min
14 Wyatt, Tatyana	f 5-12	0-2	1-1	5 3 8	4 11	1 4 1	1 20
45 Rice, Alyssa	f 5-12	0-0	1-3	4 4 8	3 11	0 2 1	1 25
	2-4	1-1	1-2	0 3 3	5 6	2 0 0	0 33
	1-6	0-3	0-0	2 8 10	0 2	2 1 0	2 38
	6-14	0-1	7-8	3 4 7	4 19	1 3 0	2 38
McKinney, KeKe	0-2	0-0	0-0	0 0 0	1 0	0 1 0	0 5
12 Paschal, Amanda	1-5	0-1	0-0	0 1 1	0 2	0 0 0	0 9
Harrison, Dorie	1-3	0-0	0-0	0 0 0	2 2	0 0 0	0 3
32 Roper, Jaida	5-8	1-1	0-0	1 3 4	3 11	2 5 0	2 29
Team	1	1	- 0	1 0 1		_ 5 0	7 -7
Totals	26-66	2-9	10-14	16 26 42 2	2 64	8 16 2	8 200
3FG %: 0-2 0.0% 0-: FT %: 2-2 100.0% 0-i		0-0 2-3	0.0% 66.7%	2-5 40.0 6-9 66.7		2-9 22.2% 10-14 71.4%	
	Total	3-Ptr		Rebounds			
## Player	FG-FGA	FG-FGA	FT-FTA	Off Def Tot I	PF TP	A TO BIK	Stl Min
31 ULEL, Nasrin	f 1-6	0-3	2-2	0 2 2	0 4	1 1 0	0 16
32 JULIEN, Rosemarie	f 8-14	2-8	5-7	1 0 1	1 23	3 2 1	0 37
42 ADDERLY, Tytionia	f 2-6	1-2	0-2	4 7 11	2 5	1 1 1	2 31
	g 2-3	2-2	2-6	0 3 3	3 8	1 5 0	2 31
	g 2-5	2-5	2-2	1 6 7	4 8	3 3 0	1 37
05 ZDERADICKA, Lisa	6-8	1-1	0-0	1 1 2	3 13	1 1 0	1 24
22 DOW, China	2-8	1-2	4-8	0 4 4	2 9	2 0 0	1 24
Team Totals	23-50	9-23	15-27	1 3 4 8 26 34 1	5 70	3 12 16 2	7 200
1st - FG %: 8-15 53.3% 2nd: 5-1	1	3rd: 5-12		4th: 5-12 41.7		: 23-50 46.0%	.,
3FG %: 1-7 14.3% 2-4 FT %: 1-2 50.0% 5-1	50.0%	3-5 4-6	60.0% 66.7%	3-7 42.9 5-7 71.4	96	9-23 39.1% 15-27 55.6%	Rehound
Officials: Ed Silasky, Mark McClenne Fechnical fouls: Kentucky-None. FG Attendance:		edington					
ittendance:			Total		In Off		ast
	2nd 3rd	d 4th					
			64	Points F	Paint T/C 40 18		eak Bench 8 15

Notables: Kentucky opened the game on an 8-2 run, but the Eagles responded with a 16-6 run to end the first quarter ... UK opened the fourth quarter on a 12-5 run to tie the game at 57-57 with 5:04 left in the game ... The Wildcats outscored FGCU 40-28 in the paint and outrebounded the Eagles, 42-33 ... Taylor Murray led UK in scoring with 19 points, while Makenzie Cann matched a career-high 10 rebounds to lead Kentucky on the boards.

## 9

#### #20 KENTUCKY 100, EVANSVILLE 62 - FINAL

#### Dec. 5, 2017 • Lexington, Ky. (Memorial Coliseum)

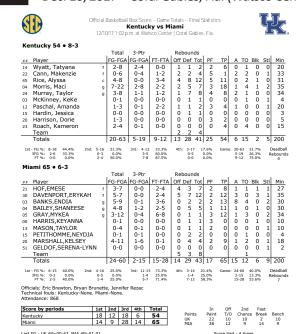


Notables: Kentucky reached the 100-point mark for the second time this season ... The Wildcats started the game on a 19-0 run - their second longest of the season - and never trailed in the game ... UK's 35 first-quarter points were the most scored in any single quarter since moving to the four-quarter format ... UK shot a season-high 57.1 percent in the game ... Kentucky had a season-high 60 points in the paint, 12 more than the prior season-best over Sacramento State.

11

#### #20 KENTUCKY 54, MIAMI 65 - FINAL

Dec. 10, 2017 • Coral Gables, Fla. (Watsco Center)



Notables: Junior guard Maci Morris led all scorers with 18 points ... Senior post Alyssa Rice recorded her second career double-double with 11 points and a career-best 12 rebounds ... Kentucky led for most of the first half, but Miami outscored the Wildcats 42-24 in the second half ... It was the first game UK has lost after leading at halftime this season ... Kentucky shot a season-low 31.7 percent from the floor.

#### KENTUCKY 63, #3 LOUISVILLE 87 - FINAL

Dec. 17, 2017 • Lexington, Ky. (Memorial Coliseum)



ничен размециан вих эсоге — Game Lotals — Final Statist **Louisville vs Kentucky** 12/17/17 3:02pm at Memorial Coliseum, Lexington, Ky.



-	Juisville 67 • 13-0														
			Total	3-Ptr		Reb	oun	ds							
22	Player		FG-FGA	FG-FGA	FT-FTA	Off	Def	Tot	PF	TP	Α	TO	Blk	Stl	Min
02	Hines-Allen, Myisha	f	9-15	0-0	0-4	4	5	9	3	18	1	1	0	1	25
03	Fuehring, Sam	f	4-8	0-1	2-2	5	5	10	4	10	0	1	0	0	34
11	Carter, Arica	g	4-8	3-6	0-0	1	1	2	3	11	8	1	0	1	32
23	Jones, Jazmine	g	0-3	0-0	0-0	1	0	1	4	0	2	2	0	0	16
25	Durr, Asia	g	12-22	6-11	2-2	1	2	3	1	32	1	1	0	1	36
01	Evans, Dana		2-6	0-2	7-8	0	3	3	4	11	10	2	0	1	27
10	Zambrotta, Sydney		0-1	0-1	0-0	1	0	1	0	0	0	1	0	0	10
21	Shook, Kylee		1-4	1-2	0-0	0	3	3	1	3	0	1	2	0	16
24	Laemmle, Jessica		0-0	0-0	0-0	0	0	0	0	0	0	0	0	0	1
33	Dunham, Bionca		1-1	0-0	0-0	1	1	2	4	2	0	1	1	0	3
	Team					1	1	2							
	Totals		33-68	10-23	11-16	15	21	36	24	87	22	11	3	4	200
1	st - FG %: 10-20 50.0% 2nd 3FG %: 2-4 50.0% FT %: 1-1 100.0%	8-18 3-9 5-6	44.4% 33.3% 83.3%	3rd: 9-17 2-4 2-4	52.9% 50.0% 50.0%	4th:	6-13 3-6 3-5	5	6.2% 0.0% 0.0%	Gam	e: 33- 10- 11-	23 4	18.5% 13.5% 58.8%		Deadball bebounds

Ke	ntucky 63 • 8-4														
			Total	3-Ptr		Rel	bour	nds							
22	Player		FG-FGA	FG-FGA	FT-FTA	Off	Def	Tot	PF	TP	Α	TO	Blk	Stl	Min
22	Cann, Makenzie	f	2-4	2-3	0-0	0	0	0	2	6	1	1	0	0	28
45	Rice, Alyssa	c	3-8	0-0	2-4	1	3	4	4	8	2	4	1	0	33
04	Morris, Maci	g	6-13	1-3	3-4	0	5	5	1	16	0	4	1	0	40
24	Murray, Taylor	g	3-8	0-1	2-4	1	6	7	1	8	7	1	0	5	40
32	Roper, Jaida	g	3-5	1-2	2-2	0	1	1	2	9	2	3	0	0	24
03	McKinney, KeKe		1-2	1-1	0-0	0	1	1	4	3	0	3	0	0	8
12	Paschal, Amanda		0-1	0-0	1-2	0	0	0	1	1	0	0	0	0	4
14	Wyatt, Tatyana		3-6	1-2	3-4	0	2	2	2	10	0	0	0	0	19
20	Harrison, Dorie		1-2	0-0	0-0	0	0	0	0	2	0	0	0	0	4
	Team					3	2	5							
	Totals		22-49	6-12	13-20	5	20	25	17	63	12	16	2	5	200
1st	:- FG %: 6-13 46.2% 3FG %: 2-5 40.0%	2nd: 3-13 0-2	23.1%	3rd: 6-12 3-4	50.0% 75.0%	4th	7-1		3.6%	Gam	e: 22-		44.9%		Deadbal
	FT %: 2-5 40.0%	3-4	75.0%	5-8 5-8	75.0% 62.5%		3-4		5 0%		13-		50.0% 65.0%		tebound

icials: Mark Zentz, Michael McConnell, Luis Gonzalez chnical fouls: Louisville-None. Kentucky-None. endance: 5871

Score by periods	1st	2nd	3rd	4th	Total
Louisville	23	24	22	18	87
Kentucky	16	9	20	18	63

Notables: The second quarter was the difference maker as Louisville outscored UK 24-9 in the period ... After shooting just 9-of-26 (.346) in the first half, UK had much improved shooting in the second half, going 13-of-23 (.565) from the floor ... Junior guard Maci Morris led UK in scoring for the seventh time this season with 16 points ... It was the first time Kentucky has lost to Louisville inside Memorial Coliseum since Feb. 6, 1979.

## KENTUCKY 57, MIDDLE TENN. 62 - FINAL

Dec. 28, 2017 • Murfreesboro, Tenn. (Murphy Center)



Official Basketball Box Score -- Game Totals -- Final Statistics

Kentucky vs Middle Tennessee

12/28/17 6:30 PM at Murfreesboro, Tenn.



Ke	ntucky 57 • 8-6														
			Total	3-Ptr		Reb	ound	ds .							
22	Player		FG-FGA	FG-FGA	FT-FTA	Off [	Def '	Tot	PF	TP	Α	TO	Blk	Stl	Min
03	McKinney, KeKe	f	2-4	2-4	2-2	0	2	2	2	8	0	2	0	0	19
45	Rice, Alyssa	c	4-6	0-0	3-4	2	6	8	5	11	2	2	4	1	32
04	Morris, Maci	9	5-12	0-3	3-3	0	4	4	2	13	3	2	0	2	35
22	Cann, Makenzie	9	1-6	0-3	0-0	0	1	1	0	2	3	1	0	1	22
24	Murray, Taylor	9	2-7	0-2	1-1	1	1	2	4	5	2	2	0	2	26
02	Poffenberger, Paige		1-2	0-0	0-1	0	0	0	1	2	0	0	0	0	5
12	Paschal, Amanda		1-2	0-0	0-0	0	2	2	1	2	0	0	0	0	10
14	Wyatt, Tatyana		2-4	1-3	4-4	0	2	2	3	9	1	2	1	0	22
20	Harrison, Dorie		0-2	0-0	1-2	1	0	1	4	1	0	1	1	0	7
23	Roach, Kameron		0-0	0-0	0-0	0	0	0	1	0	0	0	0	0	1
32	Roper, Jaida		1-3	1-2	1-2	0	1	1	1	4	1	3	0	1	21
	Team					1	2	3							
	Totals		19-48	4-17	15-19	5	21	26	24	57	12	15	6	7	200
1st	- FG %: 5-12 41.7% 2nd: 3FG %: 1-5 20.0%	6-8 1-1	75.0% 100.0%	3rd: 5-17 1-6	29.4% 16.7%	4th:	3-11 1-5	20	7.3%	Gami	e: 19-	17 3	39.6%		Deadball ebounds

			Total	3-Ptr		Rel	ooun	ds							
22	Player		FG-FGA	FG-FGA	FT-FTA	Off	Def	Tot	PF	TP	Α	TO	Blk	StI	Min
23	LYON, Gabby	f	2-4	0-0	1-2	2	1	3	3	5	2	2	0	1	37
24	REUTER, Rebecca	f	4-10	0-2	8-10	1	4	5	5	16	3	4	1	3	29
05	SISSOM, Abbey	g	6-11	5-7	5-6	0	2	2	3	22	3	1	0	2	39
12	LOURO, Jess	g	2-9	2-7	0-0	0	8	8	2	6	0	2	1	3	36
14	COLLIER, Katie	g	0-1	0-1	3-4	0	4	4	4	3	1	3	0	0	37
11	DAVIS, Jadona		0-2	0-0	0-0	0	1	1	1	0	0	1	0	0	3
13	MAJORS, Jordan		0-1	0-0	0-0	0	0	0	1	0	0	0	0	0	6
15	JONES, Anna		1-1	0-0	0-0	2	2	4	0	2	0	1	0	0	7
21	EDWARDS, LaSonja		0-1	0-0	0-0	0	0	0	0	0	0	0	0	0	1
35	SAVAGE, Charity		2-5	0-0	4-4	0	2	2	0	8	0	1	0	0	5
	Team					3	2	5							
	Totals		17-45	7-17	21-26	8	26	34	19	62	9	15	2	9	200
1st		12 -4 -2	33.3% 50.0% 50.0%	3rd: 6-11 2-3 8-10	66.7%	4th:	5-1: 2-8 8-8	2	8.5% 5.0% 0.0%	Game	17- 7- 21-	17 4	37.8% 41.2% 30.8%		Deadball ebounds 4

Officials: Bob Trammell, Bill Larance, Charlie Hust Technical fouls: Kentucky-None. Middle Tennessee-None. Attendance: 4209

Middle Tennessee 62 • 8-5

Kentucky 14 18 12 13 57 Points Paint UK 20	O Chanc	e Break	Ben
			11
Middle Tennessee 9 11 22 20 62 MT 18		2	10

Last FG - UK 4th-00:30, MT 4th-00:50. Largest lead - UK by 12 2nd-00:17, MT by 5 4th-00:01. UK led for 27:54, MT led for 08:57, Game was tied for 03:09.

Notables: Middle Tennessee scored the first point of the game, but UK followed with an 8-0 run and did not trail again in the first half ... The Wildcats ended the first half with its largest lead of the game, stretching it to 12 (32-20) by ending the half on a 5-0 run ... MTSU used a 14-0 run across the third and fourth quarters to take a 48-44 lead with 6:37 to go ... The 12-point lead marked UK's largest lead in a loss this season.

## KENTUCKY 52, #24 CALIFORNIA 62 - FINAL

Dec. 21, 2017 • Lexington, Ky. (Memorial Coliseum)



Official Basketball Box Score -- Game Totals -- Final Statisti

California vs Kentucky
12/21/17 12:02pm at Memorial Coliseum, Lexington, Ky.



California 62 • 9-2

			Total	3-Ptr		Rel	ooun	ds							
22	Player		FG-FGA	FG-FGA	FT-FTA	Off	Def	Tot	PF	TP	Α	TO	Blk	StI	Min
03	Cowling, Mikayla	f	7-15	1-2	0-0	0	0	0	0	15	1	3	2	2	40
12	Davidson, Penina	f	4-6	1-1	4-4	3	4	7	1	13	3	2	2	1	33
31	Anigwe, Kristine	c	1-3	0-0	0-2	2	5	7	3	2	0	8	0	0	19
01	Thomas, Asha	g	4-6	3-5	6-8	0	1	1	2	17	3	1	1	1	37
14	Smith, Kianna	g	5-10	3-6	1-2	0	4	4	2	14	8	1	0	1	37
04	Styles, Alaysia		0-0	0-0	1-2	0	0	0	2	1	0	0	0	0	7
30	West, CJ		0-2	0-0	0-0	3	7	10	2	0	0	1	1	1	20
33	Brown, Jaelyn		0-2	0-0	0-0	0	0	0	0	0	0	1	0	0	7
	Team					0	2	2							
	Totals		21-44	8-14	12-18	8	23	31	12	62	15	17	6	6	200
14	r - FG %- 5-9 55 6%	2nd: 6-11	54 5%	3rd: 6-15	40.0%	4th:	4-9	. 4	4 4%	Gam	e· 21-	-44	47.7%		Deadbal
	3FG %: 4-6 66.7%	1-2	50.0%	2-3	66.7%		1-3	3	3.3%		8-	14 !	57.1%		ebound

Kentucky 52 • 8-5

		Total	3-Ptr		Rebo	unds							
Player		FG-FGA	FG-FGA	FT-FTA	Off De	ef Tot	PF	TP	Α	TO	Blk	Stl	Min
McKinney, KeKe	f	0-3	0-1	0-0	0	0 0	0	0	0	1	0	1	15
Cann, Makenzie	f	1-5	1-5	0-0	1	1 2	1	3	0	1	0	0	20
Rice, Alyssa	c	0-6	0-0	4-6		5 10	3	4	1	2	1	2	31
Morris, Maci	g	9-26	3-7	0-0	3	5 8	3	21	0	1	0	1	34
Murray, Taylor	g	1-6	0-2	2-2	1	0 1	1	4	3	2	0	2	39
Wyatt, Tatyana		3-7	2-3	2-2		2 6	4	10	1	1	0	1	23
Harrison, Dorie		2-4	0-0	0-0			0	4	0	1	0	0	5
		0-1		0-0		0 0	1		0			0	8
Roper, Jaida		2-10	1-2	1-2		1 1	2	6	2	3	0	2	25
Team					8	4 12							
Totals		18-68	7-20	9-12	25 1	8 43	15	52	7	12	1	9	200
t - FG %: 6-20 30.0% 3FG %: 3-8 37.5% FT %: 5-6 83.3%	2nd: 2-11 1-4 2-4	18.2% 25.0% 50.0%	3rd: 4-16 0-1 2-2	25.0% 0.0% 100.0%		3-7 4	2.9%	Game:	7-2	20 :	35.0%		Deadball ebounds 2
	McKinney, KeKe Cann, Makenzie Rice, Alyssa Morris, Maci Murray, Taylor Wyatt, Tatyana Harrison, Dorie Roach, Kameron Roper, Jaida Team Totals	Player McKinney, KeKe r Cann, Makenzie r Rice, Alyssa c Morris, Maci Murray, Taylor g Wyatt, Tatyana r Harrison, Dorie Roach, Kameron Roper, Jaida Team Totals	Player	Total 3 -Ptr	Total   3-Ptr     Fig.   Fig	Player	Total 3 -Ptr   Rebounds   Ptr   Reboun	Total   3-Ptr   Rebounds   FGFGA   FGFGA   FTFTA   Ptf   P	Player   Total   3-Ptr   Rebounds   FG-FCA   FG-FCA   FT-FTA   Off Def T of   PF   TP	Total 3 -Ptr   Rebounds   Rebou	Player	Total   3-Ptr   Rebounds   Rebo	Player   Total   3-Ptr   Rebounds   FG-FGA   FG-FGA   FT-FTA   Off Def Tot   FF   TP   A TO Blk   Stl

Score by periods	1st	2nd	3rd	4th	Total
California	15	15	16	16	62
Kentucky	20	7	10	15	52

Notables: The Wildcats used a 10-1 run in the middle of the first quarter to take a 20-15 lead at the end of the first stanza, but went without a field goal for the final 8:05 of the second quarter, and shot just 2-of-11 from the floor in the period ... Cal used a 10-0 run to end the third quarter and never trailed again ... The Wildcats recorded a season-high 25 offensive rebounds ... UK also led the steals category, with nine steals to Cal's six.

## KENTUCKY 49, #7 TENNESSEE 63 - FINAL

Dec. 31, 2017 • Lexington, Ky. (Rupp Arena)



Official Basketball Box Score -- Game Totals -- Final Statistics
Tennessee vs Kentucky
12/31/17 12:02pm at Rupp Arena, Lexington, Ky.



			Total	3-Ptr		Rel	oun	ds							
22	Player		FG-FGA	FG-FGA	FT-FTA	Off	Def	Tot	PF	TP	Α	TO	Blk	Stl	Min
10	Jackson, Meme	f	2-8	2-5	0-0	1	5	6	2	6	7	2	0	0	31
31	Nared, Jaime	f	2-11	0-2	7-8	3	7	10	0	11	6	2	0	2	34
21	Russell, Mercedes	c	7-10	0-0	2-3	1	6	7	1	16	1	1	4	2	32
00	Davis, Rennia	g	4-7	0-1	1-1	4	7	11	2	9	0	4	0	1	26
02	Westbrook, Evina	g	7-11	3-6	0-1	0	4	4	3	17	3	7	3	0	35
01	Hayes, Anastasia		1-4	0-1	2-2	1	3	4	4	4	0	4	0	0	25
11	Kushkituah,Kasiyahna		0-0	0-0	0-0	0	0	0	1	0	0	0	0	0	2
13	Dunbar, Kortney		0-4	0-2	0-0	1	1	2	0	0	0	0	0	0	6
15	Green, Cheridene		0-2	0-0	0-0	2	2	4	2	0	1	0	0	0	9
	Team					1	1	2				1			
	Totals		23-57	5-17	12-15	14	36	50	15	63	18	21	7	5	200
1s	t - FG %: 8-17 47.1% 2nd: 4- 3FG %: 5-8 62.5% 0 FT %: 5-6 83.3% 2-	-4	28.6% 0.0% 100.0%	3rd: 5-11 0-0 3-4	45.5% 0.0% 75.0%	4th:	6-1: 0-5 2-3		0.0% 0.0% 5.7%	Game	5- 12-	17	40.4% 29.4% 80.0%		Deadball bebounds 0,2

Kentucky 49 e 8-7

sr         Player         Total         3-Ptr         Rebounds         TP         A TO Bits           03         McKinney, Keke         F   G-FGA   F-FGA   F-FT   Def Tot         F   TP   A TO Bits         1           03         McKinney, Keke         r   0-5   0-2   0-0   0   0   0   0   0   1   3   1         3   2   2   0           22         Cann, Makenzie         r   1-8   1-7   0-0   0   1   1   0   3   2   2   0         3   2   2   0           45         Rice, Alyssa         c   3-6   0-0   0-2   4   4   8   3   6   1   0   0         0         Morris, Makenzie         1   0   0   0           4         Morris, Macia         a   6-14   3-8   3-3   3-3   0   2   2   4   1   8   0   1   0         1   0   0   0	
03         McKinney, KeKe         r         0-5         0-2         0-0         0         0         0         0         1         3         1           22         Cann, Makenzie         r         1-8         1-7         0-0         0         1         1         0         3         2         2           3 6         Rice, Alyssa         c         3-6         0-0         0-2         4         4         8         3         6         1         0	
22 Cann, Makenzie f 1-8 1-7 0-0 0 1 1 0 3 2 2 0 45 Rice, Alyssa c 3-6 0-0 0-2 4 4 8 3 6 1 0 0	Stl Min
45 Rice, Alyssa c 3-6 0-0 0-2 4 4 8 3 6 1 0 0	1 16
	0 24
04 Morris, Maci 0 6-14 3-8 3-3 0 2 2 4 18 0 1 0	0 27
	3 29
24 Murray, Taylor g 2-12 0-3 0-0 1 3 4 2 4 3 2 0	4 37
14 Wyatt, Tatyana   2-5   0-1   0-0   1 5 6 0 4 0 0 0	1 18
20 Harrison, Dorie 4-9 0-0 1-1 0 1 1 0 9 0 1 1	0 17
32 Roper, Jaida   2-7   1-4   0-0   0 4 4 4 5   2 2 0	1 32
Team 3 2 5 1	
Totals   20-66   5-25   4-6   9 22 31   13 49   9 12 2 :	0 200
1st - FG %: 3-16 18.8% 2nd: 5-19 26.3% 3rd: 5-15 33.3% 4th: 7-16 43.8% Game: 20-66 30.3% 3FG %: 1-7 14.3% 2-7 28.6% 1-5 20.0% 1-6 16.7% 5-725 20.0% FF %: 0-0 0.0% 1-1 100.00% 0-0 0.0% 3-5 60.0% 4-6 66.7%	Deadball Rebounds 1.1

Officials: Dee Kantner, Laura Morris, Douglas Knight Technical fouls: Tennessee-None. Kentucky-None. Attendance: 8921

Score by periods	1st	2nd	3rd	4th	Total		In	Off	
Tennessee	26	10	13	14	63	Points	Paint	T/0	С
Kentucky	7	13	11	18	49	UT UK	30 24	12 8	

Largest lead - UT by 23 3rd-05:32, UK None.
UT led for 38:45. UK led for 00:00. Game was tied for 00:50.

Notables: Tennessee opened the game on a 10-0 run and UK would never lead in the game  $\dots$ The Wildcats outscored UT 42-37 across the last three quarters ... Kentucky held the seventh-highest scoring offense in the country to a season-low 63 points ... The Wildcats forced a season-high 21 turnovers from its opponent in the contest, and gave up just 12 turnovers ... Maci Morris led all scorers in the game with 18 points.

16

## KENTUCKY 70, #19 TEXAS A&M 74 - FINAL

## Jan. 4, 2018 • College Station, Texas. (Reed Arena)



Kentucky vs Texas A&M 01/04/18 6 p.m. at College Station, Texas (Reed Arena)



Ke	ntucky /U • 8-8,	0-23	SEC													
				Total	3-Ptr		Rel	ooun	ds							
22	Player			FG-FGA	FG-FGA	FT-FTA	Off	Def	Tot	PF	TP	Α	TO	Blk	Stl	Min
04	Morris, Maci		*	9-18	2-6	2-2	0	3	3	2	22	4	4	0	0	38
20	Harrison, Dorie		*	2-3	0-0	0-0	1	2	3	4	4	0	1	0	0	9
22	Cann, Makenzie		*	4-13	4-8	2-2	0	0	0	0	14	4	1	0	0	29
24	Murray, Taylor		*	3-9	0-1	1-2	2	2	4	1	7	6	0	0	1	40
45	Rice, Alyssa		*	5-8	0-0	0-0	4	4	8	4	10	0	1	0	0	33
02	Poffenberger, Paig	e		0-0	0-0	2-2	0	0	0	2	2	0	0	0	0	9
03	McKinney, KeKe			1-4	0-2	0-0	1	4	5	3	2	0	1	0	2	22
12	Paschal, Amanda			0-1	0-0	0-0	0	0	0	0	0	0	1	0	0	3
14	Wyatt, Tatyana			2-2	0-0	2-2	0	1	1	1	6	0	0	0	0	12
32	Roper, Jaida			1-3	1-1	0-0	0	0	0	2	3	1	0	0	0	5
	Team						3	0	3							
	Totals			27-61	7-18	9-10	11	16	27	19	70	15	9	0	3	200
1st	t - FG %: 6-15 40.0% 3FG %: 3-6 50.0% FT %: 3-4 75.0%	2nd:	6-11 2-4 4-4	54.5% 50.0% 100.0%	3rd: 8-19 1-5 2-2	42.1% 20.0% 100.0%	4th:	7-10 1-3 0-0	3:	3.8% 3.3% 0.0%	Gam	e: 27- 7- 9-	18	14.3% 38.9% 90.0%		Deadball ebounds 1

Τe	exas A&M 74 • 12	-4, 1	l-1 S	EC												
				Total	3-Ptr		Rel	boun	nds							
22	Player			FG-FGA	FG-FGA	FT-FTA	Off	Def	Tot	PF	TP	Α	TO	Blk	Stl	Min
00	Hillsman, Khaalia		*	6-8	0-0	8-8	3	6	9	3	20	0	1	1	1	40
04	McKinney, Lulu		*	2-3	1-2	0-0	0	0	0	3	5	2	0	0	0	11
05	Howard, Anriel		*	1-11	0-1	8-12	8	4	12	2	10	0	2	0	1	40
12	Williams, Danni		*	7-12	5-8	0-0	0	4	4	3	19	0	3	0	1	36
21	Lumpkin, Jasmine		*	2-4	0-0	0-0	0	4	4	2	4	5	1	1	0	36
03	Carter, Chennedy			5-11	2-3	2-2	0	3	3	3	14	5	4	0	1	29
11	Wells, Kayla			1-2	0-1	0-0	0	0	0	0	2	3	1	0	0	8
	Team						1	1	2							
	Totals			24-51	8-15	18-22	12	22	34	16	74	15	12	2	4	200
15	t - FG %: 7-13 53.8%	2nd:	7-16	43.8%	3rd: 6-10	60.0%	4th	4-1	2 3:	3.3%	Gam	e: 24	-51	47.1%		Deadball
	3FG %: 3-3 100.0%		0-2	0.0%	3-5	60.0%		2-5		0.0%		8-		53.3%	R	ebounds

Officials: Roy Gulbeyan, Amy Bonner, Bill Larance Technical fouls: Kentucky-None. Texas A&M-None. Attendance: 3662

Score by periods	1st	2nd	3rd	4th	Total
Kentucky	18	18	19	15	70
Texas A&M	24	15	20	15	74

Last FG - UK 4th-00:10, TAMU 4th-02:50. Largest lead - UK by 1 1st-09:16, TAMU by 9 4th-07:32. UK led for 05:08. TAMU led for 34:26. Game was tied for 00:23.

Points UK TAMU	In Paint 26 18	Off T/O 8 11	2nd Chance 11 9	Fast Break 2 0	Bench 13 16
			- 1 time. ged - 10 t	imes.	

Notables: After Kentucky trailed by three at halftime, the third quarter saw six lead changes  $\dots$ The Wildcats never led in the fourth quarter, but came within two points twice ... UK's 44.9 percent shooting marked its best shooting performance since Dec. 21 vs No. 3 Louisville when the Wildcats shot 44.9 percent (22-49) ... UK outscored the Aggies in the paint, 26-18 ... Maci Morris led all scorers with 22 points, matching her season high.

## KENTUCKY 56, FLORIDA 53 - FINAL

#### Jan. 11, 2018 • Gainesville, Fla. (Exactech Arena)



Official Basketball Box Score - Game Totals -- Final Statistics **Kentucky vs Florida** 



V	<b>v</b> .	01/	11/18 7 pm	ET at Gair	nesville, Fl	L ^ Exa	ctech /	Arena					ď	
Ke	ntucky 56 • 9-9, 1-3	SEC												
			Total	3-Ptr			ounds							
22	Player		FG-FGA	FG-FGA	FT-FTA	Off [		t PF	TP		TO	Blk	Stl	Min
14	Wyatt, Tatyana	f	3-11	0-2	0-0	0		6 2	6	0	2	0	0	33
45	Rice, Alyssa	c	0-2	0-0	0-0	1		3 1	0	1	0	0	0	18
04	Morris, Maci	g	2-4	0-1	1-2	1		6 0	5	2	1	0	1	20
22	Cann, Makenzie	g	1-2	1-1	0-0	0		0 0	3	1	0	0	0	15
24	Murray, Taylor	g	8-12	2-2	1-1	3		6 2	19	2	2	1	3	37
02	Poffenberger, Paige		0-0	0-0	1-2	0		1 0	1	0	1	0	0	3
03	McKinney, KeKe		0-2	0-1	0-0	1		1 0	0	0	1	0	0	7
12	Paschal, Amanda		5-8	2-3	0-0	0		0 1	12	1	1	0	2	21
20	Harrison, Dorie		3-7	0-0	1-2	1		5 1	7	2	2	0	0	22
32	Roper, Jaida Team		1-7	1-2	0-0	1 2		6 1	3	1	2	0	0	24
	Totals		23-55	6-12	4-7	10	26 3	6 8	56	10	12	1	6	200
1st	- FG %: 5-15 33.3% 2nd:	4-13	30.8%	3rd: 7-15	46.7%	4th:	7-12	58.3%	Game	: 23-		1.8%		Deadbal
	3FG %: 1-3 33.3% FT %: 0-0 0.0%	1-3 0-0	33.3%	1-2 1-2	50.0% 50.0%		3-4 3-5	75.0% 60.0%		6-1 4-		0.0%	R	ebound 3
														3
FIO	rida 53 • 8-9, 0-4 SI	EC												
			Total	3-Ptr			ounds		1				- 4	
::	Player		FG-FGA	FG-FGA		Off [	Def To	t PF	TP		то			Min
12	Hersler,Paulina	f	FG-FGA 7-13	FG-FGA 3-8	2-2	Off I	Def To	t PF 8 0	19	1	0	0	1	34
12 44	Hersler,Paulina Lorenzen,Haley	f	7-13 4-9	7-FGA 3-8 1-1	2-2 0-0	Off 1	5 8 1	ot PF 8 0 0 3	19 9	1	0	0	1 2	34 32
12 14 00	Hersler,Paulina Lorenzen,Haley Washington,Delicia	f g	FG-FGA 7-13 4-9 1-8	7-8 3-8 1-1 1-4	2-2 0-0 0-0	Off 1 3 2 5	5 8 1 4	ot PF 8 0 0 3 9 2	19 9 3	1 1 4	0 1 5	0 0 0	1 2 1	34 32 32
12 44 00 03	Hersler,Paulina Lorenzen,Haley Washington,Delicia Nakkasoglu,Funda	f g g	7-13 4-9 1-8 3-15	3-8 1-1 1-4 2-10	2-2 0-0 0-0 0-0	Off I	5 8 1 4 0	ot PF 8 0 0 3 9 2 1 1	19 9 3 8	1 1 4 2	0 1 5	0 0 0	1 2 1 1	34 32 32 33
12 44 00 03	Hersler,Paulina Lorenzen,Haley Washington,Delicia Nakkasoglu,Funda Anderson,Dyandria	f g	7-13 4-9 1-8 3-15 4-10	3-8 1-1 1-4 2-10 2-8	2-2 0-0 0-0 0-0 0-0	Off I	5 8 1 4 0	8 0 0 3 9 2 1 1 3 1	19 9 3 8 10	1 1 4 2 5	0 1 5 1	0 0 0 1	1 2 1 1 0	34 32 32 33 33
12 44 00 03 11	Hersler,Paulina Lorenzen,Haley Washington,Delicia Nakkasoglu,Funda Anderson,Dyandria Johnson,Tameria	f g g	7-13 4-9 1-8 3-15 4-10 0-0	3-8 1-1 1-4 2-10 2-8 0-0	2-2 0-0 0-0 0-0 0-0 0-0	Off I	5 8 1 4 0 3	bt PF 8 0 0 3 9 2 1 1 3 1 1 1	19 9 3 8 10 0	1 4 2 5 0	0 1 5 1 1	0 0 0 1 0	1 2 1 1 0 0	34 32 32 33 33 0+
12 44 00 03 11 01	Hersler,Paulina Lorenzen,Haley Washington,Delicia Nakkasoglu,Funda Anderson,Dyandria Johnson,Tameria Portakal,Elif	f g g	7-13 4-9 1-8 3-15 4-10 0-0 0-1	FG-FGA 3-8 1-1 1-4 2-10 2-8 0-0 0-1	2-2 0-0 0-0 0-0 0-0 0-0 0-0	3 2 5 1 0 1	5 8 1 4 0 3 0	bt PF 8 0 0 3 9 2 1 1 3 1 1 1 0 0	19 9 3 8 10 0	1 4 2 5 0	0 1 5 1 1 0 0	0 0 0 1 0 0	1 2 1 1 0 0	34 32 32 33 33 0+ 2
12 44 00 03 11 01 05	Hersler,Paulina Lorenzen,Haley Washington,Delicia Nakkasoglu,Funda Anderson,Dyandria Johnson,Tameria Portakal,Elif Searcy,Sydney	f g g	FG-FGA 7-13 4-9 1-8 3-15 4-10 0-0 0-1 1-3	FG-FGA 3-8 1-1 1-4 2-10 2-8 0-0 0-1 1-3	2-2 0-0 0-0 0-0 0-0 0-0 0-0	3 2 5 1 0 1 0	5 8 1 4 0 3 0 0	bt PF 8 0 0 3 9 2 1 1 3 1 1 1 0 0 1 0	19 9 3 8 10 0 0	1 4 2 5 0 1	0 1 5 1 1 0 0 3	0 0 0 1 0 0	1 2 1 1 0 0 0	34 32 32 33 33 0+ 2
12 44 00 03 11 01 05 15	Hersler, Paulina Lorenzen, Haley Washington, Delicia Nakkasoglu, Funda Anderson, Dyandria Johnson, Tameria Portakal, Elif Searcy, Sydney Thomas, Jalaysha	f g g	FG-FGA 7-13 4-9 1-8 3-15 4-10 0-0 0-1 1-3 0-0	FG-FGA 3-8 1-1 1-4 2-10 2-8 0-0 0-1 1-3 0-0	2-2 0-0 0-0 0-0 0-0 0-0 0-0 0-0	0ff t 3 2 5 1 0 1 0	5 8 1 4 0 3 0 0 0	bt PF 8 0 0 3 9 2 1 1 3 1 1 1 0 0 1 0	19 9 3 8 10 0 0 3	1 4 2 5 0 0 1	0 1 5 1 1 0 0 3	0 0 0 1 0 0 0	1 2 1 1 0 0 0 0	34 32 32 33 33 0+ 2 20 2
12 44 00 03 11 01 05 15	Hersler, Paulina Lorenzen, Haley Washington, Delicia Nakkasoglu, Funda Anderson, Dyandria Johnson, Tameria Portakal, Elif Searcy, Sydney Thomas, Jalaysha Hayes, Mikayla	f g g	FG-FGA 7-13 4-9 1-8 3-15 4-10 0-0 0-1 1-3	FG-FGA 3-8 1-1 1-4 2-10 2-8 0-0 0-1 1-3	2-2 0-0 0-0 0-0 0-0 0-0 0-0	Off I 3 2 5 1 0 1 0 1 1	5 8 1 4 0 3 0 0 0 0 0 0 0 0	bt PF 8 0 0 3 9 2 1 1 3 1 1 1 0 0 1 0 1 2	19 9 3 8 10 0 0	1 4 2 5 0 1	0 1 5 1 0 0 3 0	0 0 0 1 0 0	1 2 1 1 0 0 0	34 32 32 33 33 0+ 2
12 44 00 03 11 01 05 15	Hersler, Paulina Lorenzen, Haley Washington, Delicia Nakkasoglu, Funda Anderson, Dyandria Johnson, Tameria Portakal, Elif Searcy, Sydney Thomas, Jalaysha Hayes, Mikayla Team	f g g	FG-FGA 7-13 4-9 1-8 3-15 4-10 0-0 0-1 1-3 0-0 0-2	FG-FGA 3-8 1-1 1-4 2-10 2-8 0-0 0-1 1-3 0-0 0-1	2-2 0-0 0-0 0-0 0-0 0-0 0-0 0-0 1-2	Off I 3 2 5 1 0 1 0 1 1 1 1	5 8 1 4 0 3 0 0 0 0 0 0 0 2	bt PF 8 0 0 3 9 2 1 1 3 1 1 1 0 0 1 0 1 0 1 2	19 9 3 8 10 0 0 3 0	1 4 2 5 0 0 1	0 1 5 1 0 0 3 0 0 2	0 0 0 1 0 0 0 0	1 2 1 1 0 0 0 0	34 32 32 33 33 0+ 2 20 2
12 44 00 03 11 01 05 15	Hersler, Paulina Lorenzen, Haley Washington, Delicia Nakkasoglu, Funda Anderson, Dyandria Johnson, Tameria Portakal, Elif Searcy, Sydney Thomas, Jalaysha Hayes, Mikayla	f g g	FG-FGA 7-13 4-9 1-8 3-15 4-10 0-0 0-1 1-3 0-0	FG-FGA 3-8 1-1 1-4 2-10 2-8 0-0 0-1 1-3 0-0	2-2 0-0 0-0 0-0 0-0 0-0 0-0 0-0	Off I 3 2 5 1 0 1 0 1 1 1 1	5 8 1 4 0 3 0 0 0 0 0 0 0 2	bt PF 8 0 0 3 9 2 1 1 3 1 1 1 0 0 1 0 1 2	19 9 3 8 10 0 0 3	1 4 2 5 0 0 1	0 1 5 1 0 0 3 0	0 0 0 1 0 0 0	1 2 1 1 0 0 0 0 0	34 32 32 33 33 0+ 2 20 2 12
12 44 00 03 11 01 05 15 23 24	Hersler, Paulina Lorenzen, Haley Washington, Delicia Nakkasoglu, Funda Anderson, Dyandria Johnson, Tameria Portakal, Elif Searcy, Sydney Thomas, Jalaysha Hayes, Mikayla Team	f g g g	FG-FGA 7-13 4-9 1-8 3-15 4-10 0-0 0-1 1-3 0-0 0-2 20-61	FG-FGA 3-8 1-1 1-4 2-10 2-8 0-0 0-1 10-36 3rd: 7-14	2-2 0-0 0-0 0-0 0-0 0-0 0-0 0-0 1-2 3-4	Off I	Def To  5 8 1 4 0 3 0 0 0 0 2 22 3	bt PF 8 0 0 3 9 2 1 1 3 1 1 1 0 0 1 0 1 0 1 2 3 8 10	19 9 3 8 10 0 0 3 0 1	1 4 2 5 0 0 1 0 1	0 1 5 1 0 0 3 0 0 2	0 0 0 1 0 0 0 0 0 2	1 2 1 1 0 0 0 0 0	34 32 32 33 33 0+ 2 20 2 12
12 44 00 03 11 01 05 15 23 24	Hersler, Paulina Lorenzen, Haley Washington, Delicia Nakkasoglu, Funda Anderson, Dyandria Johnson, Tameria Portakal, Elif Searcy, Sydney Thomas, Jalaysha Hayes, Mikayla Team Totals	f g g g	FG-FGA 7-13 4-9 1-8 3-15 4-10 0-0 0-1 1-3 0-0 0-2	FG-FGA 3-8 1-1 1-4 2-10 2-8 0-0 0-1 1-3 0-0 0-1 10-36	2-2 0-0 0-0 0-0 0-0 0-0 0-0 0-0 1-2	Off I	Def To 5 8 1 4 0 3 0 0 0 0 2 22 3	bt PF 8 0 0 3 9 2 1 1 3 1 1 0 1 0 1 0 1 2 3	19 9 3 8 10 0 0 3 0 1	1 4 2 5 0 0 1 0 1	0 1 5 1 1 0 0 3 0 0 2 13	0 0 0 1 0 0 0 0 2	1 2 1 1 0 0 0 0 0	34 32 32 33 33 0+ 2 20 2 12
12 44 00 03 11 01 05 15 23 24	Hersler, Paulina Lorenzen, Haley Washington, Delicia Nakkasoglu, Funda Anderson, Dyandria Johnson, Tameria Portakal, Elif Searcy, Sydney Thomas, Jalaysha Hayes, Mikayla Team Totals	f g g g g g 3-13 0-7 2-2 and, M	FG-FGA 7-13 4-9 1-8 3-15 4-10 0-0 0-1 1-3 0-0 0-2 20-61 23.1% 0.0% laj Forsbe	FG-FGA 3-8 1-1 1-4 2-10 2-8 0-0 0-1 1-3 0-0 0-1 10-36 3rd: 7-14 7-12 0-0	2-2 0-0 0-0 0-0 0-0 0-0 0-0 0-0 1-2 3-4	Off I	Def To 5 8 1 4 0 3 0 0 0 0 0 0 2 22 3	bt PF 8 0 3 3 9 2 1 1 3 1 1 1 0 0 1 0 1 2 3 1 1 1 1 0 1 0 1 2 3 1	19 9 3 8 10 0 0 3 0 1	1 4 2 5 0 0 1 0 1	0 1 5 1 1 0 0 3 0 0 2 13	0 0 0 1 0 0 0 0 0 2	1 2 1 1 0 0 0 0 0	34 32 32 33 33 0+ 2 20 2 12
12 44 00 03 11 01 05 15 23 24	Hersler, Paulina Lorenzen, Haley Washington, Delicia Nakkasoglu, Funda Anderson, Dyandria Johnson, Tameria Portakal, Ellif Searcy, Sydney Thomas, Jalaysha Hayes, Mikayla Team Totals 176 %: 617 23 5% 2nd: 176 %: 617 20 23	f g g g g g 3-13 0-7 2-2 and, M	FG-FGA 7-13 4-9 1-8 3-15 4-10 0-0 0-1 1-3 0-0 0-2 20-61 23.1% 0.0% laj Forsbe	FG-FGA 3-8 1-1 1-4 2-10 2-8 0-0 0-1 1-3 0-0 0-1 10-36 3rd: 7-14 7-12 0-0	2-2 0-0 0-0 0-0 0-0 0-0 0-0 0-0 1-2 3-4	Off I	Def To 5 8 1 4 0 3 0 0 0 0 0 0 2 22 3	bt PF 8 0 3 3 9 2 1 1 3 1 1 1 0 0 1 0 1 2 3 1 1 1 1 0 1 0 1 2 3 1	19 9 3 8 10 0 0 3 0 1	1 1 4 2 5 0 0 1 0 1 15	0 1 5 1 1 0 0 3 0 0 2 13	0 0 0 1 0 0 0 0 0 2	1 2 1 1 0 0 0 0 0 0	34 32 32 33 33 0+ 2 20 2 12
Offic Tech Atte	Hersler, Paulina Lorenzen, Haley Washington, Delicia Nakkasoglu, Funda Anderson, Dyandria Johnson, Tameria Portakal, Elif Searcy, Sydney Thomas, Jalaysha Hayes, Mikayla Team Totals 176 %: 24 230% 27 %: 26 0 0.0% 1818: Billy Smith, Brian Gari nical floits: Kentucky-None udance: 1509	3-13 0-7 2-2 and, M	FG-FGA 7-13 4-9 1-8 3-15 4-10 0-0 0-1 1-3 0-0 0-2 20-61 23.1% 0.0% 100.0% laj Forsbe da-None.	FG-FGA 3-8 1-1 1-4 2-10 2-8 0-0 0-1 1-3 0-0 0-1 10-36 3rd: 7-14 7-12 0-0	2-2 0-0 0-0 0-0 0-0 0-0 0-0 0-0 1-2 3-4 50.0%	Off I 3 2 5 1 0 1 1 1 1 1 16 4th:	Def To 5 8 1 4 0 3 0 0 0 0 0 0 2 22 3	bt PF 8 0 0 3 9 2 1 1 3 1 1 1 0 0 1 0 1 0 1 2 3 8 10 35.3% 50.0%	19 9 3 8 10 0 0 0 1 53 Game	1 1 4 2 5 0 0 1 0 1 1 15	0 1 5 1 1 0 0 3 0 0 2 13	0 0 0 1 0 0 0 0 0 0 2 3 3 12.8%	1 2 1 1 0 0 0 0 0 0 0 0 0	34 32 32 33 33 0+ 2 20 2 12

Notables: Matthew Mitchell earned his 250th win at Kentucky as the Wildcats won their first conference game of the season ... It was UK's first win in Gainesville since Jan. 1, 2012 ... Kentucky led 20-18 at halftime, moving to 8-2 when leading at halftime this season ... Kentucky's seven-point third quarter deficit was the largest second half deficit it's overcome this season ... Taylor Murray led Kentucky in every category with 19 points, 6 rebounds, 2 assists, 3 steals and 1 block.

Last FG - UK 4th-00:54, UF 4th-00:06. Largest lead - UK by 9 1st-04:08, UF by 7 3rd-06:37. UK led for 22:57. UF led for 14:53. Game was tied for 02:10.

### KENTUCKY 42, GEORGIA 56 - FINAL

#### Jan. 7, 2018 • Lexington, Ky. (Memorial Coliseum)



Georgia vs Kentucky
01/07/18 2:02pm at Memorial Coliseum, Lexington, Ky.

57	57
4	77
ď	

Ge	orgia 56 • 14-2, 2	-1 SEC													
			Total	3-Ptr			oour	ıds							
22	Player		FG-FGA	FG-FGA	FT-FTA	Off	Def	Tot	PF	TP	Α	TO	Blk	Stl	Min
04	Robinson, Caliya	f	4-12	1-3	3-3	3	8	11	3	12	2	3	6	0	25
33	Engram, Mackenzie	f	5-15	1-3	1-2	2	9	11	2	12	0	1	5	1	36
00	Cole, Taja	g	0-3	0-1	2-2	1	1	2	3	2	0	4	0	1	21
12	Clark, Haley	g	0-4	0-0	2-2	1	1	2	2	2	3	1	0	1	12
23	Morrison, Que	g	3-7	1-2	7-9	2	5	7	1	14	1	2	0	2	35
02	Connally, Gabby		2-4	1-2	5-6	1	2	3	2	10	0	2	0	0	27
03	Paul, Stephanie		0-2	0-0	0-0	1	3	4	4	0	1	2	1	1	16
11	Caldwell, Maya		1-3	0-2	0-0	0	1	1	2	2	0	0	0	1	9
24	Costa, Simone		0-4	0-2	2-2	0	3	3	3	2	2	3	1	2	16
51	Blanaru, Bianca		0-0	0-0	0-0	0	0	0	0	0	0	0	0	0	3
	Team					2	0	2							
	Totals		15-54	4-15	22-26	13	33	46	22	56	9	18	13	9	200
1st	- FG %: 5-12 41.7% 3FG %: 3-5 60.0% FT %: 2-3 66.7%	2nd: 3-13 0-4 5-5	23.1% 0.0% 100.0%	3rd: 2-18 1-4 4-6	11.1% 25.0% 66.7%	4th:	5-1 0-2 11-1		5.5% 0.0% 1.7%	Game	15- 4- 22-	15	27.8% 26.7% 84.6%		Deadball ebounds 4

Ke	ntucky 42 • 8-9, 0-	3 SEC													
			Total	3-Ptr			oun								
22	Player		FG-FGA	FG-FGA	FT-FTA	Off I	Def	Tot	PF	TP	Α	TO	Blk	Stl	Min
20	Harrison, Dorie	f	2-11	0-0	1-2	4	5	9	2	5	2	4	0	1	25
22	Cann, Makenzie	f	2-8	2-6	4-4	0	5	5	2	10	0	2	0	0	34
45	Rice, Alyssa	c	0-1	0-0	0-0	0	3	3	3	0	0	1	2	0	15
04	Morris, Maci	g	4-10	0-3	1-3	0	0	0	1	9	0	1	1	2	21
24	Murray, Taylor	g	0-6	0-0	0-0	2	2	4	3	0	4	3	0	2	25
02	Poffenberger, Paige		0-2	0-1	4-4	0	2	2	3	4	0	1	0	1	14
03	McKinney, KeKe		1-6	1-3	0-0	0	2	2	2	3	0	2	1	1	20
12	Paschal, Amanda		0-0	0-0	1-2	0	0	0	0	1	0	0	0	0	4
14	Wyatt, Tatyana		0-4	0-0	2-4	0	1	1	1	2	0	1	1	0	10
32	Roper, Jaida		2-6	0-1	4-4	0	4	4	5	8	0	2	0	1	32
	Team					5	2	7				1			
	Totals		11-54	3-14	17-23	11	26	37	22	42	6	18	5	8	200
1st		d: 3-11	27.3%	3rd: 1-11	9.1%	4th:	3-18		.7%	Game			20.4%		Deadball
	3FG %: 1-5 20.0% FT %: 1-4 25.0%	0-3 8-11	0.0% 72.7%	1-2 2-2	50.0% 100.0%		1-4 6-6		1.0%		3- 17-		21.4% 73.9%	F	tebounds 5
066	dala. David Catalian Cad			Cambrall											

Officials: Bryan Enterline, Carla Fountain, Jody Cantrell Technical fouls: Georgia-Costa, Simone. Kentucky-Roper, Jaida. Attendance: 5782

						Off	2nd	Fast
11	9	21	56	Points	Paint	T/O	Chance	Break
14	5	13	42		12	17	7	4
	14	14 5	14 5 13	14 5 13 <b>42</b>	11 5 21 30 UGA UK	14 F 13 43 UGA 22	11 5 21 30 UGA 22 17	14 F 12 42 UGA 22 17 12

Last FG - UGA 4th-02:42, UK 4th-01:14. Largest lead - UGA by 15 4th-02:42, UK by 2 1st-04:01. UGA led for 29:39. UK led for 06:11. Game, was tied for 04:04.

Score tied - 7 times. Lead changed - 12 times

Notables: The Wildcats had a 10-8 lead with 4:01 left in the first quarter, but Georgia ended the quarter on a 7-0 run ... UK outscored the Bulldogs 14-11 in the second stanza to cut the deficit to two (26-24) heading into halftime ... The first half alone saw 10 lead changes and seven ties ... Both teams struggled offensively, shooting below 30 percent in the contest ... UK shot a season-low 20.4 percent (11-of-54) in the game.

19

## KENTUCKY 55, VANDERBILT 70 - FINAL

#### Jan. 15, 2018 • Nashville, Tenn. (Memorial Gym)

Official Basketball Box Score - Game Totals - Final Statistics
Kentucky vs Vanderbilt
01/15/18 6PM at Nashville, Tenn. (Memorial Gym)



			Total	3-Ptr		Rel	boun	ds .							
::	Player		FG-FGA	FG-FGA	FT-FTA	Off	Def	Tot	PF	TP	Α	TO	Blk	Stl	Min
4	Wyatt, Tatyana	f	1-8	0-1	0-0	0	4	4	5	2	0	1	0	1	18
15	Rice, Alyssa	c	3-7	0-0	2-2	3	3	6	4	8	0	1	0	0	19
22	Cann, Makenzie	g	0-3	0-3	0-0	0	1	1	1	0	0	0	0	2	15
24	Murray, Taylor	g	8-15	0-1	7-9	0	2	2	3	23	3	2	0	7	40
32	Roper, Jaida	g	0-4	0-0	3-4	0	2	2	0	3	2	1	0	1	18
)2	Poffenberger, Paige		0-0	0-0	0-0	0	0	0	1	0	0	1	0	2	7
13	McKinney, KeKe		3-6	1-3	2-2	3	3	6	3	9	0	2	0	1	26
12	Paschal, Amanda		1-8	0-2	0-2	2	0	2	1	2	2	2	0	0	31
20	Harrison, Dorie		3-7	0-0	0-0	2	3	5	1	6	0	2	2	2	22
23	Roach, Kameron		1-1	0-0	0-0	0	0	0	0	2	0	2	0	0	4
	Team					3	0	3							
	Totals		20-59	1-10	14-19	13	18	31	19	55	7	14	2	16	200

# 1st -FG %: 5-18 27.8% 2nd: 3-12 25.0% 3nd: 7-14 50.0% 4th: 5-15 33.3% Game: 20-59 33.9% Deadball 3FG %: 0-2 0.0% 1-3 33.3% 4nd: 0-10 0.0% 0-10 0.0% 1-10 10.0% Rebounds FT %: 0-0 0.0% 1-0 0.0% 1-10 1 Vanderbilt 70 • 5-14, 1-4 SEC Total 3-Ptr | Total 3-Ptr | Rebounds | | FG-FGA | FG-FGA | FT-FTA | Off Def | Tot | PF | TP | A | TO | Blk | Sti | Min |

24	Newby, Autumn	f	4-8	0-0	3-3	1	6	7	2	11	2	1	0	0	18
02	Hall, Chelsie	g	2-7	0-1	0-0	0	4	4	4	4	5	5	0	5	25
03	Bell, Rachel	g	1-4	0-3	0-0	1	1	2	0	2	0	1	1	0	12
10	Walker, Cierra	g	5-8	5-7	0-0	0	4	4	2	15	0	2	0	0	40
33	Reed, Christa	g	3-8	1-2	5-6	2	5	7	3	12	2	5	0	0	35
00	Overbeck, Kayla		6-7	0-0	7-7	1	4	5	2	19	3	2	0	0	25
21	Whalen, Erin		3-7	1-2	0-0	3	2	5	2	7	2	2	0	0	17
22	Horrocks, Bree		0-0	0-0	0-0	0	0	0	1	0	0	0	0	0	3
30	Carter, Lealea		0-0	0-0	0-0	0	0	0	0	0	0	0	0	0	1
31	Ejiofor, Blessing		0-1	0-0	0-0	0	1	1	0	0	0	1	0	0	1
35	Clemons-Green, K.		0-2	0-1	0-0	2	1	3	4	0	3	0	0	0	22
41	Warren, Paige		0-1	0-0	0-0	0	0	0	1	0	0	0	0	0	1
	Team					2	2	4							
	Totals		24-53	7-16	15-16	12	30	42	21	70	17	19	1	5	200
1st	- FG %: 3-17 17.6% 2nd: 3FG %: 1-7 14.3%	7-10 3-3	70.0% 100.0%	3rd: 8-11 3-4	72.7% 75.0%	4th:	6-15 0-2		0.0%	Gam	e: 24- 7-:		5.3% 3.8%		Deadball ebounds

Officials: R:Sue Blauch, U1:Bryan Enterline, U2:Metta Roberts Technical fouls: Kentucky-None. Vanderbilt-None. Attendance: 2215

 
 Score by periods
 1st
 2nd
 3rd
 4th
 Total

 Kentucky
 10
 10
 18
 17
 55

 Vanderbilt
 7
 22
 26
 15
 70
 Last FG - UK 4th-01:12, VANDY 4th-02:18. Largest lead - UK by 3 1st-00:04, VANDY by 19 4th-02:18. UK led for 00:45. VANDY led for 32:20. Game was tied for 06:55.

| In Off 2nd Fast | Points | Paint | T/O | Chance | Break | Bench | UK | 26 | 15 | 15 | 8 | 19 | VANDY | 30 | 17 | 9 | 2 | 26 |

Notables: The Wildcats ended the first quarter on a 5-0 run to take a three-point lead to end the quarter, but Vanderbilt opened the second stanza on a 15-0 run and UK would not recover Kentucky outscored the Commodores in second-chance points, 15-9, and fast break points, 8-2 ... Taylor Murray had a season-high 23 points to go with a career-high seven steals to lead the Wildcats in the contest.

20

## KENTUCKY 64, #10 SOUTH CAROLINA 81 - FINAL

Jan. 21, 2018 • Lexington, Ky. (Rupp Arena)



Official Basketball Box Score -- Game Totals -- Final Statistics

South Carolina vs Kentucky

01/21/18 12:02pm at Rupp Arena, Lexington, Ky.



50	utn Carolina 81 •	16-3, 5	-2 SEC											
			Total	3-Ptr		Rebo	ounds							
**	Player		FG-FGA	FG-FGA	FT-FTA	Off D	ef Tot	PF	TP	A	TO	Blk	Stl	Min
24	Grissett, Lele	f	0-3	0-0	1-2	2	4 6	4	1	1	3	2	1	26
35	Jennings, Alexis	f	7-10	0-0	3-4	3	4 7	3	17	1	2	2	0	30
04	Cliney, Doniyah	g	4-7	0-1	1-2	0	0 0	2	9	5	1	0	1	37
10	Jackson, Bianca	g	3-8	2-4	0-0	0	4 4	3	8	0	2	0	0	33
52	Harris, Tyasha	g	5-8	1-2	1-2	1	1 2	1	12	13	3	0	1	34
00	Patrick, Victoria		3-5	2-4	0-0	0	2 2	2	8	2	4	0	0	16
22	Wilson, A'Ja		10-12	1-1	5-8	2	6 8		26	1	2	4	3	21
23	Williams, Ladazhia	1	0-0	0-0	0-0	0	0 0	0	0	0	0	0	0	3
	Team					1	4 5							
	Totals		32-53	6-12	11-18	9 2	25 34	17	81	23	17	8	6	200
1st	FG %: 4-16 25.0% 3FG %: 0-3 0.0% FT %: 5-6 83.3%	2nd: 9-13 1-2 2-6	69.2% 50.0% 33.3%	3rd: 9-11 3-4 4-6	81.8% 75.0% 66.7%	4th:	2-3 €	6.9% 6.7% 0.0%	Gam	e: 32- 6- 11-	12	60.4% 50.0% 61.1%		Deadball ebounds 7

																/
Ke	ntucky 64 • 9-11	, 1-5	SE	С												
				Total	3-Ptr		Reb	oun	ds							
22	Player			FG-FGA	FG-FGA	FT-FTA	Off	Def	Tot	PF	TP	Α	TO	Blk	Stl	Min
03	McKinney, KeKe		f	5-12	1-3	1-1	5	2	7	3	12	1	2	2	1	32
22	Cann, Makenzie		f	1-7	1-5	0-0	0	2	2	1	3	0	1	0	1	36
45	Rice, Alyssa		c	0-1	0-0	0-2	4	1	5	2	0	1	2	0	0	16
04	Morris, Maci		q	6-15	2-5	5-5	0	1	1	3	19	4	2	0	2	30
24	Murray, Taylor		9	7-15	1-4	2-2	0	2	2	1	17	2	4	0	1	40
12	Paschal, Amanda			0-0	0-0	0-0	1	0	1	0	0	0	0	0	0	4
20	Harrison, Dorie			4-11	0-0	3-5	3	4	7	3	11	0	3	1	1	30
32	Roper, Jaida			1-1	0-0	0-0	0	0	0	1	2	3	1	0	0	12
	Team						2	0	2	1			1			
	Totals			24-62	5-17	11-15	15	12	27	15	64	11	16	3	6	200
1st	- FG %: 5-14 35.7%	2nd:	4-13	30.8%	3rd: 10-2		4th:			8.5%	Gam	e: 24		38.7%		Deadba
	3FG %: 1-6 16.7%		0-1	0.0%	4-7	57.1%		0-3		0.0%		5-		29.4%	R	ebound

Officials: Mark Zentz, Michael McConnell, Carla Fountain Technical Fouls: South Carolina-None. Kentucky-TEAM.

Score by periods	1st	2nd	3rd	4th	Total		In	Off	2nd	Fast	
South Carolina	13	21	25	22	81	Points	Paint	T/0	Chance	Break	Beno
Kentucky	12	8	28	16	64	SC UK	42 28	15 23	17	8	34 13

Last FG - SC 4th-01:53, UK 4th-01:14. Largest lead - SC by 22 4th-02:49, UK by 2 1st-00:48. SC led for 35:00. UK led for 02:12. Game was tied for 02:42. Score tied - 3 times.

Notables: Kentucky scored 28 points in the third quarter, which was its most scored in a single quarter in conference play this season ... The Wildcats had four players score in double digits in the game for the first time in SEC play this season ... Kentucky forced 17 turnovers in the contest, and scored 23 points off those turnovers ... Freshmen KeKe McKinney (12) and Dorie Harrison (11) each recorded career highs in scoring.

22

#### KENTUCKY 76, ARKANSAS 65 - FINAL

Jan. 29, 2018 • Fayetteville, Ark. (Bud Walton Arena)



Official Basketball Box Score -- Game Totals -- Final Statistics

Kentucky vs ARKANSAS

01/29/18 6 n m at Favetteville Ark (Rud Walton Arena)



<b>.</b>	ntucky 76 • 11-11, 3-5		EC												
••	intucky 70 v 11-11, 5-5	, ,	Total	3-Ptr		Rel	ooun	ds							
::	Player		FG-FGA	FG-FGA	FT-FTA	Off	Def	Tot	PF	TP	Α	то	Blk	StI	Min
03	McKinney, KeKe	f	3-5	0-0	0-0	3	9	12	4	6	2	3	1	2	27
15	Rice, Alyssa	с	1-2	0-0	2-4	1	2	3	4	4	1	1	0	1	17
14	Morris, Maci	q	4-12	1-3	2-2	1	1	2	1	11	0	1	0	ol	28
2	Cann, Makenzie	q	5-9	2-5	0-1	1	1	2	0	12	2	0	0	2	31
4	Murray, Taylor	9	3-5	2-2	4-5	0	1	1	1	12	7	2	0	2	36
10	Halsel, LaShae		0-0	0-0	0-0	0	0	0	0	0	0	0	0	0	1
12	Poffenberger, Paige		0-0	0-0	0-0	0	0	0	0	0	0	0	0	0	1
12	Paschal, Amanda		5-10	0-1	0-0	1	2	3	2	10	0	1	0	2	22
0	Harrison, Dorie		5-14	0-0	6-6	2	2	4	3	16	0	3	1	2	23
32	Roper, Jaida		1-2	0-0	3-4	0	2	2	2	5	2	1	0	1	14
	Team					4	2	6				1			
	Totals		27-59	5-11	17-22	13	22	35	17	76	14	13	2	12	200
1st		16 -2 -5	56.3% 50.0% 60.0%	3rd: 6-15 0-2 9-11	40.0% 0.0% 81.8%	4th:	3-1: 1-3 5-6	33	5.0% 3.3% 3.3%	Gam	e: 27- 5- 17-	11 4	15.8% 15.5% 77.3%		eadba eboun 3
AR	KANSAS 65 • 11-11, 2	-7	SEC												
			Total	3-Ptr			ooun								
::	Player		FG-FGA	FG-FGA	FT-FTA	Off	Def	Tot	PF	TP	Α	TO	Blk	StI	Min

			Total	3-Ptr		Re	boun	ıds .							
22	Player		FG-FGA	FG-FGA	FT-FTA	Off	Def	Tot	PF	TP	Α	TO	Blk	Stl	Min
10	WILLIAMS, KIARA	f	3-7	0-0	0-1	4	3	7	2	6	0	0	1	0	19
22	ZIMMERMAN, BAILE	Y f	2-6	2-4	2-2	3	2	5	1	8	3	5	0	2	30
03	MONK, MALICA	g	2-10	1-6	6-6	0	2	2	3	11	6	2	1	0	35
14	MASON, JAILYN	9	4-10	3-6	2-2	1	2	3	1	13	3	1	0	0	34
21	COSPER, DEVIN	9	6-12	3-6	2-2	2	3	5	3	17	1	4	1	0	26
01	NORTHCROSS-BAKE	ER,	1-5	0-3	1-2	0	3	3	1	3	2	2	0	0	14
04	SWENSON, KEIRYN		1-3	0-2	0-0	0	1	1	0	2	0	2	0	0	10
20	STOUT, SYDNEY		0-1	0-1	0-0	0	0	0	0	0	0	0	0	0	6
24	THOMAS, TAYLAH		2-2	0-0	0-0	0	1	1	3	4	0	1	0	1	16
30	WEAVER, MACY		0-0	0-0	1-2	1	0	1	4	1	0	1	0	0	10
	Team					3	2	5	1						
	Totals		21-56	9-28	14-17	14	19	33	19	65	15	18	3	3	200
	FG %: 5-13 38.5% 2 3FG %: 2-6 33.3% FT %: 2-2 100.0%	nd: 3-11 1-6 5-6	27.3% 16.7% 83.3%	3rd: 4-17 3-8 4-4	23.5% 37.5% 100.0%	4th	9-1: 3-8 3-5	3	0.0% 7.5% 0.0%	Gam	e: 21- 9-: 14-	28 :	37.5% 32.1% 32.4%		Deadball ebounds 2.2

Officials: Beverly Roberts, Bryan Enterline, Susan Blauch Technical fouls: Kentucky-None. ARKANSAS-TEAM. Attendance: 1313 Estimated Actual Attendance: 771

 Score by periods
 1st
 2nd
 3rd
 4th
 Total

 Kentucky
 21
 22
 21
 12
 76

 ARKANSAS
 14
 12
 15
 24
 65

Notables: Kentucky used a 12-0 run in the middle of the first quarter to take the lead, and the Wildcats never trailed in the remaining three stanzas ... UK led by as many as 28 in the win ... The Wildcats led 43-26 (17) at the half, which was its largest halftime lead in conference play this season ... It was the first time Kentucky had won back-to-back games in conference play this season ... Dorie Harrison had a career-high 16 points.

21

#### KENTUCKY 79, ALABAMA 54 - FINAL

Jan. 25, 2018 • Lexington, Ky. (Memorial Coliseum)



Official Basketball Box Score -- Game Totals -- Final Statistics **Alabama vs Kentucky**01/25/18 7:02pm at Memorial Collseum, Lexington, Ky.



Ala	nbama 54 • 14-7, 4	4-4	SEC	2												
				Total	3-Ptr		Rel	ooun	ds							
	Plaver			FG-FGA	FG-FGA	FT-FTA	Off	Def	Tot	PF	TP	A	то	Blk	Stil	Min
01	Bolton, Ouanetria		f	2-5	1-1	2-2	1	4	5	2	7	3	- 1	0	1	18
03	Lewis, Jordan		q	2-5	2-3	1-2	ō	2	2	2	7	2	2	ō	0	29
11	Cook, Hannah		9	1-8	0-5	2-2	1	1	2	2	4	4	2	ō	õ	28
20	Williams, Ashley		9	6-6	0-0	3-4	2	1	3	0	15	2	4	0	0	33
23	Wade, Shaguera		a	3-10	1-4	0-0	2	0	2	1	7	1	1	0	- 1	23
02	Richardson, Amber		,	0-1	0-0	0-0	ō	ō	ō	ō	ò	ō	ō	ō	ōl	-4
05	da Silva.Alana			1-2	1-1	0-0	0	1	1	0	3	1	1	0	ol	8
10	Ruffin,DaiJia			0-0	0-0	0-0	0	0	0	1	0	0	2	0	0	6
13	Knight, Coco			0-0	0-0	0-0	0	0	0	0	0	0	0	0	0	1
15	Knight, Meoshonti			2-9	0-3	1-2	1	1	2	1	5	0	1	0	0	21
22	Copeland, Ariyah			0-0	0-0	0-0	0	0	0	1	0	0	0	0	0	1
25	Knight, Ashley			2-3	0-0	0-0	1	3	4	3	4	0	1	2	0	20
40	Walker, Jasmine			1-2	0-1	0-0	0	0	0	0	2	0	1	0	0	8
	Team						3	2	5							
	Totals			20-51	5-18	9-12	11	15	26	13	54	13	16	2	2	200
1et	- EG 94: 9-14 57 194 3	2nd:	4-14	70 604	7nd: 6-14	47 004	400	7-0		7 796			51	20 216		)eadh
1st	3FG %: 1-3 33.3%	2nd:	2-6	28.6% 33.3%	3rd: 6-14 2-5	42.9% 40.0%	4th	0-4		2.2%		e: 20- 5-	8	39.2% 27.8%		
lst		2nd:					4th					e: 20-	8			
	3FG %: 1-3 33.3% FT %: 0-0 0.0%		2-6 2-2	33.3% 100.0%	2-5	40.0%	4th	0-4		0.0%		e: 20- 5-	8	27.8%		Deadba eboun 3
	3FG %: 1-3 33.3%		2-6 2-2	33.3% 100.0%	2-5	40.0%		0-4	5	0.0%		e: 20- 5-	8	27.8%		eboun
Ke	3FG %: 1-3 33.3% FT %: 0-0 0.0% ntucky 79 • 10-11		2-6 2-2	33.3% 100.0% EC Total	2-5 6-8 3-Ptr	40.0% 75.0%	Rel	0-4 1-2 00un	ds	0.0% 0.0%	Gam	e: 20- 5- 9-	18	27.8% 75.0%	R	eboun 3
Ke	3FG %: 1-3 33.3% FT %: 0-0 0.0% ntucky 79 ● 10-11 Player		2-6 2-2 <b>5</b> S	33.3% 100.0% EC Total FG-FGA	2-5 6-8 3-Ptr FG-FGA	40.0% 75.0%	Rei	0-4 1-2 Doun	ds Tot	0.0% 0.0%	Gam	e: 20- 5- 9-	TO	27.8% 75.0% Blk	StI	eboun 3 Min
<b>Ke</b>	3FG %: 1-3 33.3% FT %: 0-0 0.0% ntucky 79 ● 10-11 Player  McKinney, KeKe		2-6 2-2 <b>5 S</b>	33.3% 100.0% EC Total FG-FGA 6-7	2-5 6-8 3-Ptr FG-FGA 0-1	40.0% 75.0% FT-FTA 0-0	Rel Off	0-4 1-2 Doun Def	ds Tot	0.0% 0.0%	Gam	e: 20- 5- 9-	TO 2	27.8% 75.0% Blk 0	Stl 0	eboun 3 Min
## 03 22	3FG %: 1-3 33.3% FT %: 0-0 0.0% ntucky 79 ● 10-11 Player McKinney, KeKe Cann, Makenzie		2-6 2-2 <b>5 S</b>	33.3% 100.0% EC Total FG-FGA 6-7 2-4	2-5 6-8 3-Ptr FG-FGA 0-1 2-4	40.0% 75.0% FT-FTA 0-0 0-0	Rei Off 2	ooun Def 3	ds Tot 5	PF 1 0	TP 12 6	e: 20- 5- 9- A	TO 2 0	27.8% 75.0% Blk 0	Stl 0 2	Min 35
## 03 22 45	3FG %: 1-3 33.3% FT %: 0-0 0.0% ntucky 79 ● 10-11 Player McKinney, KeKe Cann, Makenzie Rice, Alyssa		2-6 2-2 <b>5 S</b> f f	33.3% 100.0% EC Total FG-FGA 6-7 2-4 3-4	3-Ptr FG-FGA 0-1 2-4 0-0	40.0% 75.0% FT-FTA 0-0 0-0 0-0	Rel Off 2 1	0-4 1-2 00un Def 3 4 3	ds Tot 5 5	PF 1 0 4	TP 12 6 6 6	e: 20- 5- 9- A 1 1 2	TO 2 0 2	27.8% 75.0% Blk 0 0 2	Stl 0 2 0	Min 35 31 13
## 03 22 45 04	3FG %: 1-3 33.3% FT %: 0-0 0.0% ntucky 79 ● 10-11 Player McKinney, KeKe Cann, Makenzie Rice, Alyssa Morris, Maci		2-6 2-2 • <b>5 S</b> f f c	33.3% 100.0% EC Total FG-FGA 6-7 2-4 3-4 7-11	3-Ptr FG-FGA 0-1 2-4 0-0 2-4	40.0% 75.0% FT-FTA 0-0 0-0 0-0 0-0	Rei Off 2 1 0	0-4 1-2 00un Def 3 4 3	ds Tot 5 5 3	PF 1 0 4 3	TP 12 6 6 16	e: 20- 5- 9- A 1 1 2	TO 2 0 2 2 2	Blk 0 0 2 1	Sti 0 2 0 1	Min 35 31 13 28
## 03 22 45 04 24	3FG %: 1-3 33.3% FT %: 0-0 0.0% ntucky 79 ● 10-11 Player McKinney, KeKe Cann, Makenzie Rice, Alyssa Morris, Maci Murray, Taylor		2-6 2-2 <b>5 S</b> f f	33.3% 100.0% EC Total FG-FGA 6-7 2-4 3-4 7-11 8-11	2-5 6-8 3-Ptr FG-FGA 0-1 2-4 0-0 2-4 1-1	40.0% 75.0% FT-FTA 0-0 0-0 0-0 0-0 3-4	Rei Off 2 1 0 0	0-4 1-2 Doun Def 3 4 3 1 3	ds Tot 5 5 3 1	PF 1 0 4 3 0	TP 12 6 6 16 20	e: 20- 5- 9- A 1 1 2 1 10	TO 2 0 2 2 1	Blk 0 0 2 1	Stl 0 2 0 1 3	Min 35 31 13 28 38
## 03 22 45 04 24	3FG %: 1-3 33.3% FT %: 0-0 0.0% ntucky 79 ● 10-11 Player McKinney, KeKe Cann, Makenzie Rice, Alyssa Morris, Maci Murray, Taylor Halsel, LaShae		2-6 2-2 • <b>5 S</b> f f c	33.3% 100.0% EC Total FG-FGA 6-7 2-4 3-4 7-11 8-11 0-0	3-Ptr FG-FGA 0-1 2-4 0-0 2-4 1-1 0-0	#0.0% 75.0% FT-FTA 0-0 0-0 0-0 0-0 3-4 0-0	Rei Off 2 1 0 0 0	0-4 1-2 00un Def 3 4 3 1 3 0	ds Tot 5 5 3 1 3	PF 1 0 4 3 0 0 0	TP 12 6 6 16 20 0	A 1 1 2 1 10 0	TO 2 0 2 2 1 0	Blk 0 0 2 1 0 0	Stl 0 2 0 1 3 0	Min 35 31 13 28 38
## 03 22 45 04 24 00	376 %: 1-3 33.3% FF %: 0-0 0.0% ntucky 79 ● 10-11 Player McKinney, KeKe Cann, Makenzie Rice, Alyssa Morris, Maci Murray, Taylor Halsel, LaShae Poffenberger, Paige		2-6 2-2 • <b>5 S</b> f f c	33.3% 100.0% EC Total FG-FGA 6-7 2-4 3-4 7-11 8-11	2-5 6-8 3-Ptr FG-FGA 0-1 2-4 0-0 2-4 1-1	40.0% 75.0% FT-FTA 0-0 0-0 0-0 0-0 3-4	Rel Off 2 1 0 0 0 0	0-4 1-2 Doun Def 3 4 3 1 3 0	ds Tot 5 5 3 1 3 0	PF 1 0 4 3 0	TP 12 6 6 16 20 0	A 1 1 2 1 10 0 0	TO 2 0 2 2 1	Blk 0 0 2 1	Stl 0 2 0 1 3	Min 35 31 13 28 38 2
## 03 22 45 04 24 00 02 12	3FG %: 1-3 3.3.3% FT %: 0-6 0.0% ntucky 79 • 10-11 Player McKinney, KeKe Cann, Makenzie Rice, Alyssa Morris, Maci Murray, Taylor Halsel, LaShae Poffenberger, Paige		2-6 2-2 • <b>5 S</b> f f c	33.3% 100.0% <b>EC</b> Total FG-FGA 6-7 2-4 3-4 7-11 8-11 0-0 0-0 1-1	3-Ptr FG-FGA 0-1 2-4 0-0 2-4 1-1 0-0 0-0 0-0	#0.0% 75.0% FT-FTA 0-0 0-0 0-0 0-0 3-4 0-0 0-0 0-0	Rei Off 2 1 0 0 0 0 0 0	0-4 1-2 200un Def 3 4 3 1 3 0 0	ds Tot 5 5 3 1 3 0 0	PF 1 0 4 3 0 0 0 0 0 0	TP 12 6 6 16 20 0	A 1 1 2 1 10 0 0 2	TO 2 0 2 1 0 0 0	Blk 0 0 2 1 0 0 0	Sti 0 2 0 1 3 0 0	Mir 35 31 13 28 38 2
## 03 22 45 04 24 00 02 12 15	3FG %: 1-3 3.3.3% rtucky 79 • 10-11 Player McKinney, Keke Cann, Makenzie Rice, Alyssa Morris, Maci Murray, Taylor Halsel, LaShae Poffenberger, Paige Paschal, Amanda Hardin, Jessica		2-6 2-2 • <b>5 S</b> f f c	33.3% 100.0% EC Total FG-FGA 6-7 2-4 3-4 7-11 8-11 0-0 0-0	3-Ptr FG-FGA 0-1 2-4 0-0 2-4 1-1 0-0 0-0	#0.0% 75.0% FT-FTA 0-0 0-0 0-0 0-0 3-4 0-0 0-0	Rel Off 2 1 0 0 0 0	0-4 1-2 0oun Def 3 4 3 1 3 0 0	ds Tot 5 5 3 1 3 0 0 1 0	PF 1 0 4 3 0 0 0 0	TP 12 6 6 16 20 0 0 2	A 1 1 2 1 10 0 0	TO 2 0 2 2 1 0 0	Blk 0 0 2 1 0 0	Stl 0 2 0 1 3 0 0 0	Min 35 31 13 28 38 2
## 03 22 45 04 24 00 02 12 15 20	376 %: 1-3 3.3.3% FT %: 0-0 0.0% ntucky 79 • 10-11 Player McKinney, KeKe Cann, Makenzie Rice, Alyssa Murray, Taylor Halsel, LaShaige Poffenberger, Paige Paschal, Amanda Hardin, Jessica		2-6 2-2 • <b>5 S</b> f f c	33.3% 100.0% EC Total FG-FGA 6-7 2-4 3-4 7-11 8-11 0-0 0-0 1-1 0-0	2-5 6-8 3-Ptr FG-FGA 0-1 2-4 0-0 2-4 1-1 0-0 0-0 0-0	40.0% 75.0% FT-FTA 0-0 0-0 0-0 0-0 3-4 0-0 0-0 0-0 0-0	Rei Off 2 1 0 0 0 0 0 1	0-4 1-2 200un Def 3 4 3 1 3 0 0	ds Tot 5 5 3 1 3 0 0	PF 1 0 4 3 0 0 0 0 0 0 0	TP 12 6 6 16 20 0	A 1 1 2 1 10 0 0 2 0	TO 2 0 2 2 1 0 0 0 0 0	Blk 0 0 2 1 0 0 0 0	Sti 0 2 0 1 3 0 0	Min 35 31 13 28 38 2 1 10 10
## 03 22 45 04 24 00 02 12 15 20 23	3FG %: 1-3 3.3.3% ntucky 79 • 10-11  Player  McKinney, KeKe Cann, Makenzie Rice, Alyssa Morris, Maci Murray, Taylor Halsel, LaShae Poffenberger, Paige Paschal, Amanda Hardin, Jessica Harrison, Dorie Roach, Kameron		2-6 2-2 • <b>5 S</b> f f c	33.3% 100.0% EC Total FG-FGA 6-7 2-4 3-4 7-11 8-11 0-0 0-0 1-1 0-0 5-9 0-1	2-5 6-8 3-Ptr FG-FGA 0-1 2-4 0-0 2-4 1-1 0-0 0-0 0-0 0-0 0-0	40.0% 75.0% FT-FTA 0-0 0-0 0-0 3-4 0-0 0-0 0-0 0-0 0-0 0-0	Rel Off 2 1 0 0 0 0 1 0 0	0-4 1-2 00un Def 3 4 3 1 3 0 0 0 0 0 5 0	ds Tot 5 5 3 1 1 3 0 0 1 0 5 0	PF 1 0 4 3 0 0 0 0 0 3	TP 12 6 6 16 20 0 0 2 0 15 0	A 1 1 2 1 10 0 0 2 0 0 0	TO 2 0 0 0 0 0 1 0	Blk 0 0 0 2 1 0 0 0 0 0	Stl 0 2 0 1 3 0 0 0 0 1 0	Min 35 31 13 28 38 2 1 10 12 27
## 03 22 45 04 24	376 %: 1-3 3.3.3% FT %: 0-0 0.0% ntucky 79 • 10-11 Player McKinney, KeKe Cann, Makenzie Rice, Alyssa Murray, Taylor Halsel, LaShaige Poffenberger, Paige Paschal, Amanda Hardin, Jessica		2-6 2-2 • <b>5 S</b> f f c	33.3% 100.0% EC Total FG-FGA 6-7 2-4 3-4 7-11 8-11 0-0 0-0 1-1 0-0 5-9	2-5 6-8 3-Ptr FG-FGA 0-1 2-4 0-0 2-4 1-1 0-0 0-0 0-0 0-0	40.0% 75.0% FT-FTA 0-0 0-0 0-0 0-0 3-4 0-0 0-0 0-0 0-0 0-0 0-0	Rei Off 2 1 0 0 0 0 0 1 0	0-4 1-2 0oun Def 3 4 3 1 3 0 0 0 0 5	ds Tot 5 5 3 1 3 0 0 1 0 5	PF 1 0 4 3 0 0 0 0 0 3 0	TP 12 6 6 16 20 0 0 2 0 15	A 1 1 2 1 10 0 0 2 0 0 0	TO 2 0 2 2 1 0 0 0 0 1	Blk 0 0 2 1 0 0 0 0 0	Sti 0 2 0 1 3 0 0 0 0 1	Min 35

1at - 16 %: 8-12 66.7% 2nd: 7-14 50.0% 3nd: 8-12 66.7% 4ft: 10-13 76.9% Game: 33-51 64.7% Deadhall 376.% 20 0.0% 13 33.5% 1-3

Score by periods	1st	2nd	3rd	4th	Total
Alabama	17	12	20	5	54
Kentucky	16	18	20	25	79

| In Off 2nd Fast | Points | Paint | T/O | Chance Break | Ben UA | 20 | 10 | 6 | 0 | 14 | UK | 36 | 28 | 6 | 0 | 15 |

Last FG - UA 4th-02:10, UK 4th-01:21. Largest lead - UA by 6 2nd-06:02, UK by 26 4th-01:21. UR led for 12:47. UK led for 24:15. Game was tied for 02:58.

Notables: Kentucky won its fifth straight against Alabama, outscoring Alabama 25-5 in the fourth quarter to pull away... Kentucky shot 64.7 percent from the floor in the game, which was its first game shooting 60.0 percent or better since Feb. 18, 2007 vs. Arkansas ... The shooting perfor-

mance was UK's second-best in school history behind a 74.1 percent game vs. Alabama in 1987 ... Kentucky led by as many as 26 points in the final stanza.

23

## KENTUCKY 65, AUBURN 48 - FINAL

Feb. 1, 2018 • Lexington, Ky. (Memorial Coliseum)



Official Basketball Box Score -- Game Totals -- Final Statistics **Auburn vs Kentucky** 



a	02/0		m at Mem				aton.	Kv.					2 5	Š
۸.,	burn 48 • 11-10, 2-7 SEC							,						
~u	Duin 40 • 11-10, 2-7 SEC	Total	3-Ptr		Rel	oun	ds							
::	Player	FG-FGA	FG-FGA	FT-FTA	Off	Def	Tot	PF	TP	Α	то	Blk	StI	М
04	Jackson, Abigayle f	1-3	0-1	0-0	1	3	4	2	2	1	0	1	1	2
15	Jones, Jazmine f	1-2	0-0	1-2	2	1	3	3	3	2	5	0	ol	2
20	Thompson, Unique f	6-9	0-0	0-0	Ιo	2	2	2	12	1	1	0	2	2
00	Alexander, Daisa q	4-11	2-7	0-1	Ιo	1	1	1	10	2	7	2	1	2
33	McKay, Janiah g	5-12	1-2	0-0	1	4	5	2	11	4	6	0	2	3
05	Jones, Emari	2-7	1-5	1-1	1	3	4	2	6	0	2	0	o	1
14	Lewis, Tiffany	1-4	1-4	0-0	0	0	0	2	3	1	2	0	0	1
23	Jones, Jessica	0-1	0-0	1-2	2	2	4	4	1	0	1	1	1	1
32	Toure, Sira	0-1	0-0	0-0	0	0	0	0	o	2	0	0	o	
	Team				2	2	4				1			
	Totals	20-50	5-19	3-6	9	18	27	18	48	13	25	4	7	20
1st	- FG %: 5-12 41.7% 2nd: 5-12 3FG %: 1-5 20.0% 2-6 FT %: 1-2 50.0% 1-1	41.7% 33.3% 100.0%	3rd: 6-15 1-4 0-0	40.0% 25.0% 0.0%	4th:	4-11 1-4 1-3	25	.4% .0% .3%	Game	5-1 3-1	9 2	0.0% 6.3% 0.0%		bou 1,
Ke	ntucky 65 • 12-11, 4-5 S	EC												
		Total	3-Ptr		Ret	ooun	ds .							
22	Player	FG-FGA	FG-FGA	FT-FTA	Off	Def	Tot	PF	TP	Α	TO	Blk	Stl	М
03	McKinney, KeKe f	3-9	0-2	3-4	4	3	7	1	9	4	2	1	2	3
22	Cann, Makenzie f	0-5	0-3	0-0	0	8	8	0	0	2	2	0	2	3
45	Rice, Alyssa c	4-7	0-0	3-4	5	4	9	2	11	0	3	0	2	2
04	Morris, Maci g	5-10	5-7	3-3	0	2	2	1	18	1	6	0	1	2
24	Murray, Taylor g	3-9	1-3	7-8	0	2	2	2	14	5	1	0	5	2
00	Halsel, LaShae	0-0	0-0	0-0	0	0	0	0	0	0	0	0	0	
02	Poffenberger, Paige	1-1	0-0	0-0	0	0	0	0	2	0	0	0	0	
12	Paschal, Amanda	2-4	0-2	1-1	1	2	3	0	5	2	2	0	1	2
14	Wyatt, Tatyana	0-0	0-0	0-0	0	1	1	0	0	0	0	0	0	
15	Hardin, Jessica	0-0	0-0	0-0	0	0	0	0	0	0	1	0	0	
20	Harrison, Dorie	2-4	0-0	2-2	1	1	2	4	6	0	1	1	2	1
23	Roach, Kameron	0-0	0-0	0-0	0	0	0	1	0	0	1	0	0	
32	Roper, Jaida	0-2	0-0	0-0	0	0	0	0	0	2	0	0	1	
	Team	20.54	6.47	40.33	2	0	2		-		1	_	10	20
1st	Totals - FG %: 3-12 25.0% 2nd: 5-17 3FG %: 2-7 28.6% 2-4 FT %: 3-3 100.0% 6-7	29.4% 50.0% 85.7%	3rd: 3-7 0-0 7-9	19-22 42.9% 0.0% 77.8%	13 4th:	9-15 2-6 3-3	60	.0%	Game	20- 6-1 19-	7 3	9.2% 15.3% 16.4%	De	ead box
Tech	cials: Tina Napier, Eric Koch, Jody hnical fouls: Auburn-None. Kentuc endance: 4151	Cantrell	7-9	77.070		3.3	200			197		w.+78		2
	ore by periods 1st	2nd 3rd		Total		Point		In Paint	Of T/0		2nd hance	Fa:		sen
Aut	ourn 12 htucky 11	13 13 18 13		48 65		AU		26	24		6	6		10

Notables: The Wildcats won their third consecutive SEC game by double figures ... Maci Morris became the 33rd member of Kentucky's 1,000 point club, opening the game with back-to-back 3s ... Kentucky used two 14-0 runs to help pull away from the Tigers ... In its last three games, Kentucky has outscored opponents by an average of 17.7 points ... The Cats were 19-of-22 from the free throw line, which was their second-most made free throws in a game this season.

Score tied - 1 time. Lead changed - 5 times.

Last FG - AU 4th-00:18, UK 4th-01:24. Largest lead - AU by 7 2nd-05:42, UK by 24 4th-01:24. AU led for 13:00. UK led for 26:06. Game was tied for 00:54.

24

## KENTUCKY 70, LSU 72 - FINAL

#### Feb. 4, 2018 • Lexington, Ky. (Rupp Arena)



Official Basketball Box Score – Game Totals – Final Statistics LSU vs Kentucky 02/04/18 12:02pm at Rupp Arena, Lexington, Ky.

T

LSU	72	•	15-6,	7-3	SEC

			Total	3-Ptr		Ret	ooun	ds .							
22	Player		FG-FGA	FG-FGA	FT-FTA	Off	Def	Tot	PF	TP	Α	TO	Blk	Stl	Min
05	Mitchell, Ayana	f	5-9	0-0	3-4	5	7	12	1	13	3	2	0	2	37
24	Aifuwa, Faustine	c	4-6	0-0	2-2	3	3	6	2	10	2	3	3	0	24
00	Jackson, Chloe	g	8-17	0-4	1-2	4	2	6	4	17	2	4	1	3	40
11	Louis, Raigyne	g	6-17	2-5	6-7	1	2	3	2	20	7	2	0	3	39
13	Richard-Harris, J.	g	1-5	0-3	0-0	2	1	3	1	2	2	0	0	0	26
02	Norton, Shanice		0-1	0-0	2-2	0	0	0	0	2	0	0	0	1	11
03	Pointer, Khayla		2-4	0-2	0-0	0	0	0	1	4	0	1	0	1	10
04	Farley, Raven		0-1	0-0	0-0	2	0	2	1	0	1	0	0	0	5
30	Cherry, Jailin		2-3	0-1	0-0	0	0	0	0	4	0	0	0	0	8
	Team					1	2	3							
	Totals		28-63	2-15	14-17	18	17	35	12	72	17	12	4	10	200
1st	- FG %: 6-14 42.9% 2nd 3FG %: 0-4 0.0% FT %: 4-4 100.0%	: 10-18 2-5 0-0	55.6% 40.0% 0.0%	3rd: 4-14 0-4 5-5	28.6% 0.0% 100.0%	4th:	8-1 0-2 5-8		7.1% 0.0% 2.5%	Game	e: 28- 2- 14-	15 :	14.4% 13.3% 32.4%		Deadball ebounds 2.2

# Kentucky 70 • 12-12, 4-6 SEC

			lotai	3"FU		. Rei	Jour	ius .							
22	Player		FG-FGA	FG-FGA	FT-FTA	Off	Def	Tot	PF	TP	Α	TO	Blk	Stl	Min
03	McKinney, KeKe	f	4-5	2-3	0-0	1	2	Ω	5	10	2	3	1	0	34
22	Cann, Makenzie	f	1-6	1-5	2-2	0	3	3	1	5	3	2	0	2	25
45	Rice, Alyssa	c	2-3	0-0	1-1	0	2	2	3	5	0	2	0	0	23
04	Morris, Maci	g	6-14	3-6	2-2	0	2	2	1	17	4	2	0	0	32
24	Murray, Taylor	g	7-13	0-2	2-2	1	0	1	2	16	6	4	0	1	40
12	Paschal, Amanda		4-6	1-2	1-3	2	2	4	1	10	4	1	0	1	26
14	Wyatt, Tatyana		1-1	0-0	0-0	1	2	3	2	2	1	0	0	0	8
20	Harrison, Dorie		2-4	0-0	1-1	0	1	1	2	5	0	1	1	0	12
	Team					0	4	4							
	Totals		27-52	7-18	9-11	5	18	23	17	70	20	15	2	4	200
1st	- FG %: 2-15 13.3% 3FG %: 0-4 0.0%	2nd: 9-10 1-1	90.0% 100.0%	3rd: 6-11 3-8	54.5% 37.5%	4th:	10-1 3-5	6	2.5%	Gam	e: 27-	18	51.9% 38.9%		Deadball ebounds
	FT %: 1-3 33.3%	2-2	100.0%	2-2	100.0%		4-4	101	0.0%		9-		81.8%		3

Officials: William L. Smith, Bill Larance, Missy Brooks Technical fouls: I SU-None, Kentucky-None

Score by periods	1st	2nd	3rd	4th	Total
LSU	16	22	13	21	72
Kentucky	5	21	17	27	70

Last FG - LSU 4th-01:16, UK 4th-00:27. Largest lead - LSU by 15 3rd-01:18, UK None. LSU led for 38:35. UK led for 00:00. Game was tied for 01:03.

Points	In Paint	Off T/O	2nd Chance	Fast Break	Bench
LSU	36	21	15	12	10
UK	28	13	4	4	17

Score tied - 0 times. Lead changed - 0 times

Notables: Kentucky overcame a 15-point deficit in the third quarter to come within one point with 18 seconds to go in the game ... A last-second jumper from Maci Morris to attempt overtime would not fall ... After shooting just 13.3 percent (2-15) in the first quarter, UK came back strong in the final three to end the game shooting 51.9 percent (27-52) ... The Wildcats outscored LSU 44-34 in the second half.

26

## KENTUCKY 55, #2 MISSISSIPPI STATE 74 - FINAL

Feb. 11, 2018 • Starkville, Miss. (Humphrey Coliseum)



Official Basketball Box Score -- Game Totals -- Final Statistics

Kentucky vs Mississippi State

02/11/18 1-02 p.m. at Starkville, Miss. (Humphrey Coliseum)



Kentucky	55	٠	12-14	(4-8)	SEC)

			rotai	3-Ptr		. Kei	Doun	as							
22	Player		FG-FGA	FG-FGA	FT-FTA	Off	Def	Tot	PF	TP	Α	TO	Blk	Stl	Min
03	McKinney, KeKe	f	1-3	1-3	0-0	1	4	5	3	3	1	3	0	0	29
45	Rice, Alyssa	c	0-0	0-0	0-2	0	2	2	0	0	0	0	0	0	10
04	Morris, Maci	g	7-15	2-5	5-5	1	3	4	5	21	2	4	0	0	31
22	Cann, Makenzie	g	1-2	1-2	0-0	0	1	1	1	3	0	1	0	0	22
24	Murray, Taylor	g	2-9	1-2	2-2	1	2	3	5	7	2	5	1	2	29
12	Paschal, Amanda		2-5	0-0	3-3	1	1	2	1	7	1	2	0	0	24
14	Wyatt, Tatyana		1-5	0-2	1-2	4	3	7	3	3	0	0	0	0	16
20	Harrison, Dorie		4-12	0-0	0-0	2	7	9	2	8	0	2	2	0	28
32	Roper, Jaida		1-1	1-1	0-0	1	1	2	2	3	2	1	0	0	11
	Team					3	1	4				1			
	Totals		19-52	6-15	11-14	14	25	39	22	55	8	19	3	2	200
1st	FG %: 2-7 28.6% 3FG %: 0-1 0.0% FT %: 4-6 66.7%	2nd: 6-17 2-4 0-0	35.3% 50.0% 0.0%	3rd: 7-16 4-7 3-3	43.8% 57.1% 100.0%	4th	0-3 4-5		3.3% 0.0% 0.0%	Game	6-: 11-	15	36.5% 40.0% 78.6%		Deadball ebounds 1,1

## Mississippi State 74 • 26-0 (12-0 SEC) Total 3-Ptr

22	Player		FG-FGA	FG-FGA	FT-FTA	Off	Def	Tot	PF	TP	Α	TO	Blk	Stl	Min
15	Teaira McCowan		c 7-11	0-0	7-10	10	6	16	3	21	0	3	3	2	34
01	Blair Schaefer		g 2-7	2-7	0-0	0	2	2	1	6	2	0	0	1	40
02	Morgan William		2-4	1-1	1-2	0	2	2	4	6	8	0	1	1	27
11	Roshunda Johnson	1	6-12	5-8	0-0	0	0	0	2	17	2	1	0	1	33
35	Victoria Vivians		8-21	1-5	6-6	2	5	7	1	23	2	2	0	2	40
10	Jazzmun Holmes		0-2	0-0	1-2	0	2	2	1	1	2	1	1	1	13
24	Jordan Danberry		0-2	0-0	0-0	0	1	1	3	0	1	0	1	0	7
25	Zion Campbell		0-2	0-0	0-0	0	1	1	1	0	1	0	0	0	6
	Team					0	2	2							
	Totals		25-61	9-21	15-20	12	21	33	16	74	18	7	6	8	200
1st	:- FG %: 6-16 37.5% 3FG %: 3-10 30.0% FT %: 7-10 70.0%	2nd: 5-1 5-7 3-4		3rd: 7-15 0-2 2-3	46.7% 0.0% 66.7%	4th	7-1: 1-2 3-3	5	6.7% 0.0% 0.0%	Game	25- 9-2 15-	21	41.0% 42.9% 75.0%		Deadball ebounds 3

Officials: Sue Blauch, Brian Garland, Gina Cross Technical fouls: Kentucky-None. Mississippi State-None. Attendance: 9520

Score by periods	1st	2nd	3rd	4th	Total
Kentucky	8	14	21	12	55
Mississippi State	22	18	16	18	74

Last FG - UK 4th-01:25, MS 4th-00:15. Largest lead - UK None, MS by 19 4th-01:41. UK led for 00:00. MS led for 38:44. Game was tied for 01:02. | In Off 2nd Fast | Points | Paint T/O Chance Break Bench UK 16 5 13 4 21 | MS 30 23 15 2 1

Notables: Kentucky's 55 points were the most allowed by a Mississippi State opponent in their last seven games ... The Wildcats outrebounded the Bulldogs 39-33 in the contest ... UK's bench outscored Mississippi State's, 21-1 ... Junior guard Maci Morris led UK in scoring for the 15th time this season with 21 points, which moved her to 27th on Kentucky's all-time scoring list with 1,074 career points.

# 25

#### KENTUCKY 78, #15 MISSOURI 83 - FINAL

Feb. 8, 2018 • Columbia, Mo. (Mizzou Arena)



Official Basketball Box Score -- Game Totals -- Final Statist Kentucky vs No. 15 Mizzou 02/08/18 8 p.m. at Mizzou Arena



#### Kentucky 78 • 12-13 (4-7)

			Total	3-Ptr		Ret	oun	ds							
22	Player		FG-FGA	FG-FGA	FT-FTA	Off	Def	Tot	PF	TP	Α	TO	Blk	Stl	Min
03	McKinney, KeKe	*	3-6	0-1	1-1	1	2	3	5	7	0	1	0	1	27
04	Morris, Maci	*	9-17	3-5	1-2	1	1	2	4	22	0	2	0	1	32
22	Cann, Makenzie	*	2-4	2-3	0-0	0	2	2	3	6	2	0	0	0	23
24	Murray, Taylor	*	8-16	1-2	6-9	2	4	6	3	23	4	1	0	3	39
45	Rice, Alyssa	*	0-2	0-0	0-0	1	0	1	2	0	0	2	2	1	17
12	Paschal, Amanda		1-3	0-1	0-0	0	0	0	0	2	0	0	0	1	13
14	Wyatt, Tatyana		1-3	1-3	3-3	1	0	1	4	6	0	0	0	1	18
20	Harrison, Dorie		6-7	0-0	0-0	2	2	4	3	12	0	1	0	0	23
32	Roper, Jaida		0-2	0-1	0-0	0	0	0	0	0	0	0	0	0	8
	Team					3	0	3	1						
	Totals		30-60	7-16	11-15	11	11	22	25	78	6	7	2	8	200
1st	- FG %: 6-15 40.0%	2nd: 7-14	50.0%	3rd: 6-14	42.9%	4th:	11-1	7 6	4.7%	Game	: 30-	60	50.0%		Deadball
	3FG %: 2-5 40.0%	1-3	33.3%	0-2	0.0%		4-6		5.7%		7-		43.8%	R	ebounds

#### No. 15 Mizzou 83 • 19-5 (7-4)

•••	J. 15	٠,	٠,												
			Total	3-Ptr		Reb	oun	ds							
22	Player		FG-FGA	FG-FGA	FT-FTA	Off	Def	Tot	PF	TP	Α	TO	Blk	Stl	Min
03	CUNNINGHAM, Sophie	*	8-10	5-7	8-10	0	1	1	3	29	5	2	0	0	37
05	ALDRIDGE, Lauren	*	1-5	1-5	3-4	0	2	2	5	6	1	2	0	0	31
21	PORTER, Cierra	*	5-10	0-2	6-6	3	8	11	2	16	5	2	2	1	35
22	FRERICKS, Jordan	*	6-10	0-0	3-4	6	3	9	3	15	3	4	1	0	34
23	SMITH, Amber	*	5-9	3-6	0-0	0	4	4	1	13	2	3	0	1	33
02	ROUNDTREE, Jordan		0-0	0-0	0-0	0	0	0	0	0	0	0	0	0	3
13	SCHUCHTS, Hannah		0-0	0-0	0-0	0	0	0	0	0	0	0	0	0	2
20	MICHAEL, Kayla		1-1	1-1	1-2	1	0	1	1	4	0	2	1	0	9
24	CHAVIS, Jordan		0-1	0-0	0-0	0	2	2	2	0	1	0	0	1	14
34	TAHANE, Emmanuelle		0-1	0-0	0-0	0	0	0	0	0	0	0	0	0	2
	Team					1	0	1				1			
	Totals		26-47	10-21	21-26	11	20	31	17	83	17	16	4	3	200
1s	t - FG %: 11-14 78.6% 2nd: 5		45.5%	3rd: 6-13	46.2%	4th:	4-9		1.4%	Game	: 26		55.3%		Deadball
		4-7 1-2	57.1%	3-7	42.9% 75.0%		1-3		3.3%		21-		47.6% 80.8%		ebounds

Officials: Amy Bonner, Luis Gonzalez, Ed Sidlasky Technical fouls: Kentucky-TEAM. No. 15 Mizzou-None. Attendance: 3430

Score by periods	1st	2nd	3rd	4th	Total
Kentucky	15	17	14	32	78
No. 15 Mizzou	26	15	18	24	83

Oints Paint 1/O Chance Break Bend UK 26 19 12 6 20 MU-W 20 13 17 0 4

Last FG - UK 4th-00:09, MU-W 4th-02:39. Largest lead - UK by 4 1st-08:52, MU-W by 16 2nd-07:39. UK led for 02:12. MU-W led for 37:35. Game was tied for 00:13 Score tied - 1 time. Lead changed - 4 times.

Notables: Outscored Missouri 32-24 in the final stanza to mount a fourth-quarter comeback for the second consecutive game, coming within three points in the final seconds ... Kentucky's 32 points in the fourth quarter marked its highest scoring production in a single quarter in conference play this season ... UK claimed most of the specialty stats, outscoring Missouri 26-20 in the paint, 19-13 off turnovers, 6-0 off fast break points and 20-4 in bench points.

27

## KENTUCKY 78, ARKANSAS 57 - FINAL

Feb. 15, 2018 • Lexington, Ky. (Memorial Coliseum)



Official Basketball Box Score -- Game Totals -- Final Statistics

ARKANSAS vs Kentucky

02/15/18 7-02pm at Memorial Colliseum Levication For



# ARKANSAS 57 ● 12-14, 3-10 SEC Total 3-Ptr

			lotai	3-Ptr		Reb	oun	ıas .							
22	Player		FG-FGA	FG-FGA	FT-FTA	Off [	Def	Tot	PF	TP	Α	TO	Blk	Stl	Min
10	Williams, Kiara	f	1-6	0-0	1-2	2	1	3	2	3	1	1	0	0	15
22	Zimmerman, Bailey	f	4-10	3-6	1-3	3	3	6	1	12	3	0	0	0	29
03	Monk, Malica	q	5-17	4-10	0-0	0	2	2	2	14	5	1	0	0	35
14	Mason, Jailyn	g	7-14	4-8	0-0	1	3	4	2	18	1	2	0	1	36
21	Cosper, Devin	g	1-12	0-7	1-2	0	4	4	3	3	3	1	0	2	36
01	Northcross-Baker, Ra		0-1	0-1	0-0	0	1	1	0	0	1	0	0	0	4
04	Swenson, Keiryn		1-4	0-3	0-0	1	0	1	1	2	0	0	0	0	13
12	Mcclure, Brenna		0-1	0-1	0-0	0	0	0	0	0	0	0	0	0	1
13	Spangler, Grayce		0-0	0-0	0-0	0	0	0	1	0	1	0	0	0	2
20	Stout, Sydney		0-0	0-0	0-0	0	0	0	0	0	0	0	0	0	3
24	Thomas, Taylah		1-3	0-0	0-0	1	1	2	1	2	0	2	0	0	20
30	Weaver, Macy		1-1	0-0	1-2	2	0	2	2	3	0	0	0	0	6
	Team					3	3	6							
	Totals		21-69	11-36	4-9	13	18	31	15	57	15	7	0	3	200
1st	- FG %: 7-18 38.9% 2n 3FG %: 5-11 45.5% FT %: 1-2 50.0%	d: 5-16 2-8 0-0	31.3% 25.0% 0.0%	3rd: 5-18 3-8 2-5	27.8% 37.5% 40.0%	4th:	4-17 1-9 1-2	1	3.5% 1.1% 0.0%	Game	21- 11- 4-	36	30.4% 30.6% 44.4%	R	Deadball ebounds 6

## Kentucky 78 • 13-14, 5-8 SEC

			Total	3-Ptr		Ret	oun	ds							
22	Player		FG-FGA	FG-FGA	FT-FTA	Off	Def	Tot	PF	TP	Α	TO	Blk	Stl	Min
03	McKinney, KeKe	f	3-6	1-2	4-4	4	0	4	0	11	0	1	0	1	21
22	Cann, Makenzie	f	0-5	0-4	0-0	0	4	4	0	0	4	0	0	0	17
45	Rice, Alyssa	c	6-6	0-0	1-2	3	6	9	3	13	1	2	3	0	24
04	Morris, Maci	g	7-11	2-5	4-4	0	5	5	1	20	2	4	0	2	30
24	Murray, Taylor	g	1-6	0-0	0-0	1	4	5	3	2	3	0	0	1	34
00	Halsel, LaShae		1-2	0-0	0-0	0	0	0	0	2	0	0	0	0	3
02	Poffenberger, Paige		0-0	0-0	0-0	1	0	1	0	0	1	0	0	0	2
12	Paschal, Amanda		2-6	0-0	0-0	0	4	4	0	4	1	1	0	0	23
14	Wyatt, Tatyana		3-5	3-5	2-2	0	2	2	0	11	1	1	0	0	17
15	Hardin, Jessica		1-2	1-2	0-0	0	0	0	0	3	0	0	0	0	2
20	Harrison, Dorie		4-7	0-0	2-2	1	3	4	5	10	0	1	1	0	12
23	Roach, Kameron		0-0	0-0	0-0	0	0	0	1	0	0	0	0	0	2
32	Roper, Jaida		1-4	0-1	0-0	0	1	1	1	2	1	0	0	0	13
	Team					0	5	5							
	Totals		29-60	7-19	13-14	10	34	44	14	78	14	10	4	4	200
1st	- FG %: 8-15 53.3% 3FG %: 1-4 25.0% FT %: 2-2 100.0%	2nd: 8-20 2-5 2-3	40.0% 40.0% 66.7%	3rd: 5-13 2-6 6-6	38.5% 33.3% 100.0%	4th:	8-12 2-4 3-3	- 5	5.7% 0.0% 0.0%	Gam	e: 29- 7-: 13-	19	48.3% 36.8% 92.9%		Deadball ebounds
	F1 76: 2-2 100:076	2-3	00.770	0-0	100.0%		3-3	10	3.0%		13"	14	92.9%		4

Technical fouls: ARKANSAS-None. Kentucky-None.

Score by periods	1st	2nd	3rd	4th	Total
ARKANSAS	20	12	15	10	57
Kentucky	19	20	18	21	78

Points Paint T/O Chance Break Bench
AR 12 10 16 0 7
UK 38 6 17 0 32

Last FG - AR 4th-01:41, UK 4th-00:56. Largest lead - AR by 1 1st-00:04, UK by 21 4th-04:26. AR led for 00:36. UK led for 37:24. Game was tied for 01:06.

the Razorbacks 38-12 in points in the paint and 32-7 in bench points.

Notables: Kentucky went on a 14-1 run in the fourth quarter to take complete control of the game ... Arkansas went on a 11-0 run in the third quarter to tie the game at 45-45 but UK finished the third quarter on a 12-2 run ... Tatyana Wyatt hit a career-best three 3-pointers in the game, all in the second half ... Maci Morris scored 20+ points, including 14 in the first half ... UK outscored

39

28

KENTUCKY 63, #8 SOUTH CAROLINA 81 - FINAL

#### Feb. 18, 2018 • Columbia, S.C. (Colonial Life Arena)



Otticial Basketball Box Score -- Game Totals -- Final Statistic

Kentucky vs South Carolina

02/18/18 3 p.m. at Columbia S.C./Colonial Life Arena



Kentucky	63 •	13-15	(5-9	SEC)	

			rotar	3-Ptr		Ket	oun	las							
22	Player		FG-FGA	FG-FGA	FT-FTA	Off	Def	Tot	PF	TP	Α	TO	Blk	Stl	Min
03	McKinney, KeKe	f	0-2	0-1	1-2	1	4	5	4	1	0	1	1	1	18
45	Rice, Alyssa	c	2-8	0-0	2-2	2	1	3	4	6	1	2	2	1	25
04	Morris, Maci	g	13-23	5-9	4-4	1	0	1	3	35	0	3	0	1	39
22	Cann, Makenzie	g	3-5	1-3	2-2	1	1	2	1	9	0	2	0	0	25
24	Murray, Taylor	g	1-6	0-0	0-0	0	3	3	1	2	2	2	0	1	33
12	Paschal, Amanda		1-2	0-0	0-0	0	0	0	0	2	1	1	0	1	18
14	Wyatt, Tatyana		2-7	0-5	4-5	3	2	5	1	8	0	1	0	0	21
20	Harrison, Dorie		0-2	0-0	0-0	0	1	1	3	0	0	2	0	1	15
32	Roper, Jaida		0-0	0-0	0-0	0	2	2	1	0	1	3	0	0	6
	Team					3	4	7				1			
	Totals		22-55	6-18	13-15	11	18	29	18	63	5	18	3	6	200
1st	- FG %: 8-18 44.4% 3FG %: 2-6 33.3% FT %: 0-0 0.0%	2nd: 2-11 0-3 4-4	18.2% 0.0% 100.0%	3rd: 7-17 2-6 2-2	41.2% 33.3% 100.0%	4th:	5-9 2-3 7-9	6	5.6% 5.7% 7.8%	Game:	22- 6- 13-	18	40.0% 33.3% 86.7%		Deadball ebounds

#### South Carolina 81 • 22-5 (11-3 SEC)

			Total 3-Ptr Rebounds												
22	Player		FG-FGA	FG-FGA	FT-FTA	Off	Def	Tot	PF	TP	Α	TO	Blk	Stl	Min
22	Wilson, A'Ja	f	9-16	0-0	11-12	3	6	9	2	29	5	1	1	2	26
35	Jennings, Alexis	f	2-6	0-0	2-2	1	2	3	2	6	0	2	3	2	20
04	Cliney, Doniyah	g	3-3	0-0	2-2	0	0	0	1	8	3	2	0	1	27
10	Jackson, Bianca	g	4-8	4-5	0-0	0	4	4	3	12	5	3	1	1	36
52	Harris, Tyasha	g	2-2	2-2	2-2	0	2	2	0	8	7	3	0	3	28
00	Patrick, Victoria		0-3	0-1	0-0	1	2	3	0	0	1	2	0	0	22
21	Herbert Harrigan, M.		3-8	0-1	4-5	1	4	5	2	10	0	1	2	0	17
23	Williams, Ladazhia		1-1	0-0	0-0	1	0	1	1	2	0	0	0	0	5
24	Grissett, Lele		2-6	0-0	2-2	2	2	4	3	6	0	2	0	0	19
	Team					1	1	2							
	Totals		26-53	6-9	23-25	10	23	33	14	81	21	16	7	9	200
1s	t - FG %: 7-12 58.3% 2nd: 3FG %: 2-2 100.0% FT %: 3-3 100.0%	7-15 1-2 4-4	46.7% 50.0% 100.0%	3rd: 8-13 2-3 11-12	66.7%	4th:	4-1: 1-2 5-6	51	0.8% 0.0% 3.3%	Game	26- 6- 23-	9 6	\$9.1% 56.7% 92.0%		Deadball ebounds 1,1

Officials: Lisa Mattingly, Bryan Enterline, Darren McClure Technical fouls: Kentucky-None. South Carolina-None.

Score by periods	1st	2nd	3rd	4th	Total		In	Off	2nd	Fast	
Kentucky	18	8	18	19	63	Points	Paint	T/0	Chance	Break	Ber
South Carolina	19	19	29	14	81	UK SC	26 40	12 23	9	10	1

Last FG - UK 4th-00:42, SC 4th-01:00. Largest lead - UK by 2 1st-09:25, SC by 29 4th-05:56. UK led for 04:35. SC led for 33:40. Game was tied for 01:43.

1st-09:25, SC by 29 4th-05:56. Lead chan d for 33:40. Game, was tied for 01:43.

Notables: Maci Morris and K'ja Wilson traded baskets in the first quarter as Morris ended the first stanza with 10 points and Wilson led all scorers with 11 ... South Carolina scored the final three points of the first quarter and the first 11 of the second quarter for a 14-0 run to take control of the game ... Morris led all scorers in the game with a career-high 35 points on 13-of-23 shooting.

28

## KENTUCKY 79, OLE MISS 71 - FINAL

Feb. 22, 2018 • Oxford, Miss. (The Pavilion at Ole Miss)



Official Basketball Box Score -- Game Totals -- Final Statistics **Kentucky vs Ole Miss** 02-22-18 7:30 p.m. at Oxford, Miss. (The Pavillon at Ole Miss)



			Total	3-Ptr	Rebounds											
#1	Player		FG-FGA	FG-FGA	FT-FTA	Off	Def	Tot	PF	TP	Α	TO	Blk	Stl	Min	
03	McKinney, KeKe	*	3-7	0-1	3-4	3	3	6	2	9	2	0	0	0	22	
04	Morris, Maci	*	8-15	2-6	2-2	0	1	1	2	20	2	2	0	3	36	
22	Cann, Makenzie	*	3-7	3-5	0-0	0	7	7	2	9	1	1	0	0	22	
24	Murray, Taylor	*	4-8	0-1	4-4	0	3	3	2	12	10	3	0	0	36	
45	Rice, Alyssa	*	1-2	0-0	0-1	1	0	1	4	2	0	0	2	1	12	
12			1-4	0-0	4-4	4	1	5	1	6	4	1	0	2	21	
14	Wyatt, Tatyana		3-5	1-1	1-4	1	0	1	3	8	0	0	0	1	21	

 14 Wystt, Tatyana
 3-5
 1-1
 1-4
 1
 0
 1
 3
 8
 0
 0
 1
 21

 20 Harrison, Dorie
 4-8
 0-0
 5-6
 0
 4
 4
 1
 3
 0
 1
 2
 2
 2

 21 Rem
 0-1
 0-0
 0-0
 0
 1
 1
 1
 0
 0
 2
 1
 0
 0
 2
 1
 0
 0
 2
 1
 0
 0
 2
 1
 0
 0
 2
 1
 0
 0
 2
 1
 0
 0
 2
 1
 0
 0
 2
 1
 0
 0
 2
 1
 0
 0
 2
 1
 0
 0
 2
 1
 0
 0
 2
 1
 0
 0
 2
 1
 0
 0
 2
 1
 0
 0
 0
 0
 1
 1
 0
 0
 0
 0
 0
 1
 1
 0
 0
 0
 0
 0
 0
 1
 1
 0
 0
 0
 0
 0
 0
 0
 0
 0
 0
 0
 0
 0
 0
 0
 0
 0
 0

#### Ole Miss 71 • 11-17, 1-14 SEC

Kentucky 79 • 14-15, 6-9 SEC

	Total 3-Ptr Rebounds														
22	Player		FG-FGA	FG-FGA	FT-FTA	Off	Def	Tot	PF	TP	Α	TO	Blk	Stl	Min
00	Nixon, Chyna	*	3-5	0-0	0-0	2	1	3	0	6	3	1	0	1	12
01	Glover, Bree	*	2-4	0-0	0-0	4	3	7	5	4	3	3	0	2	26
20	Muhammad, Madinah	*	6-18	5-12	4-4	1	1	2	4	21	5	3	0	0	36
25	Alston, Alissa	*	2-8	2-5	1-2	1	2	3	3	7	8	4	0	4	38
42	Gibson, Shelby	*	6-9	0-0	2-2	0	2	2	4	14	0	3	1	0	17
12	Johnson, Barbara		1-2	1-1	0-0	0	1	1	1	3	0	1	0	0	8
32	Rodgers, Kate		3-5	0-0	2-4	2	3	5	3	8	2	0	0	0	14
44	Lewis, Torri		2-4	2-4	0-0	0	1	1	2	6	3	1	0	0	27
55	Taylor, Promise		1-3	0-0	0-1	0	4	4	3	2	0	1	2	0	22
	Team					2	3	5							
	Totals		26-58	10-22	9-13	12	21	33	25	71	24	17	3	7	200
1st	- FG %: 6-15 40.0% 2nd: 3FG %: 3-5 60.0% FT %: 3-4 75.0%	5-11 3-7 0-0	45.5% 42.9% 0.0%	3rd: 8-14 2-4 2-5	57.1% 50.0% 40.0%	4th:	7-1 2-6 4-4	3	8.9% 3.3% 0.0%	Game	10- 9-	22 4	44.8% 45.5% 59.2%		Deadball ebounds 1

Officials: Tina Napier, Douglas Knight, Billy Smith Technical fouls: Kentucky-None. Ole Miss-None. Attendance: 1141

Score by periods	1st	2nd	3rd	4th	Total	1	In	Off	2nd	Fast	
Kentucky	19	25	17	18	79	Points	Paint	T/O	Chance	Break	Bench
Ole Miss	18	13	20	20	71	UK OM	28 28	22 7	12	2	19

Last FG - UK 4th-02:03, OM 4th-00:02. Largest lead - UK by 16 3rd-04:45, OM by 5 1st-02:48. UK led for 33:20. OM led for 03:55. Game was tied for 02:45. Score tied - 2 times. Lead changed - 2 times.

Notables: Kentucky took a one point lead just beford the end of the first quarter and never trailed again in the game ... UK went on an 18-2 run across the first and second quarters to stretch its lead ... Maci Morris scored 20+ points for the fifth consecutive game, becoming the first Wildcat since Kim Denkins in the 1995-96 season to have five or more consecutive SEC games with 20+ points.



# Kentucky Women's Basketball Kentucky Combined Team Statistics (as of Feb 22, 2018) All games



RECORD:	OVERALL	HOME	AWAY	NEUTRAL
ALL GAMES	14-15	9-6	5-9	0-0
CONFERENCE	6-9	3-4	3-5	0-0
NON-CONFERENCE	8-6	6-2	2-4	0-0

					Total		3-Poir	nt	F-Thro	W	ļ	Rebou	ınds									
##	Player	gp-gs	min	avg	fg-fga	fg%	3fg-fga	3fg%	ft-fta	ft%	off	def	tot	avg	pf	dq	а	to	blk	stl	pts	avg
04	Morris, Maci	28-28	831	29.7	176-365	.482	66-142	.465	59-69	.855	16	83	99	3.5	65	2	47	61	13	31	477	17.0
24	Murray, Taylor	29-29	971	33.5	115-270	.426	18-52	.346	82-98	.837	36	88	124	4.3	60	1	121	53	3	63	330	11.4
14	Wyatt, Tatyana	21-4	360	17.1	54-126	.429	14-42	.333	30-43	.698	34	43	77	3.7	46	1	7	21	7	8	152	7.2
45	Rice, Alyssa	29-29			81-165	.491	0-0	.000	35-61	.574	70	104	174	6.0	82	2	23	38	31	12	197	6.8
22	Cann, Makenzie	29-29			65-181	.359	43-124	.347	19-21	.905	20	81	101	3.5	32	1	52	29	3	20	192	6.6
20	Harrison, Dorie	29-8		16.5		.381	0-0	.000	39-60	.650	42	75	117	4.0	64	2	14	44	20	14	189	6.5
32	Roper, Jaida	27-2			48-127	.378	14-37	.378	33-50	.660	10	45	55	2.0	45	1	57	45	7	16	143	5.3
	McKinney, KeKe	29-16			52-136	.382	13-48	.271	21-28	.750	45	62	107	3.7	59	2	19	43	14	20	138	4.8
03	•				43-103		4-19				25	28					34				110	
12	Paschal, Amanda	27-0				.417		.211	20-32	.625			53	2.0	16	0		18	0	11		4.1
23	Roach, Kameron	14-0	108	7.7	10-26	.385	0-4	.000	4-4	1.000	1	6	7	0.5	13	0	4	15	1	3	24	1.7
15	Hardin, Jessica	12-0	55	4.6	4-15	.267	4-13	.308	1-2	.500	0	4	4	0.3	4	0	3	3	0	2	13	1.1
02	Poffenberger, Paige	14-0	72	5.1	3-11	.273	0-3	.000	7-9	.778	1	4	5	0.4	10	0	2	3	0	4	13	0.9
00	Halsel, LaShae	10-0	24	2.4	4-5	.800	0-0	.000	0-0	.000	0	3	3	0.3	0	0	2	2	0	0	8	8.0
	Team										71	45	116		2			10				
	Total	29	5800		730-1727	.423	176-484	.364	350-477	.734	371	671	1042	35.9	498	12	385	385	99	204	1986	68.5
	Opponents	29	5800		660-1633	.404	186-546	.341	366-494	.741	335	654	989	34.1	498	-	429	439	120	163	1872	64.6
TE.	AM STATISTICS			UK	OP	P			Date	0	ppone	ent							Scor	e		Att.
	ORING			986	187				11/10/17		ACRAI		O ST	ATE			W		101-7			313
P	oints per game			8.5	64	.6			11/12/17		ARDN						W		72-3	4		256
	coring margin			3.9		-			11/16/17	at	Monta	ana					W		71-5	4	2	808
	LD GOALS-ATT		730-1		660-163				11/19/17	at	Wash	ingtor	State	è			W		73-6	8		991
	eld goal pct			423	.40				11/22/17		OREH		STAT	E			W		86-5			710
	OINT FG-ATT		176-		186-54				11/26/17		ARSH						W		69-3			276
	point FG pct			364	.34				11/30/17		Baylo						L		63-9			356
	pt FG made per game			6.1	6				12/03/17		ENNES			ł			W		82-5			561
	EE THROWS-ATT		350-		366-49 .74				12/05/17		VANS\						W		100-6			071
	ree throw pct Throws made per game			734 2.1	.74				12/08/17		FGCL						L		64-7			333
	BOUNDS			2.1 042	98				12/10/17		Miam						L		54-6			868
	ebounds per game			5.9	34				12/17/17		OUISV						L		63-8			871 752
	ebounding margin			1.8	34				12/21/17 12/28/17		ALIFO Middle		nacca	^			L		52-6 57-6			753 209
	SISTS			385	42	9			12/31/17		ENNES		116226	е			L L		37-0 49-6			921
	ssists per game			3.3	14				01/04/18		Texas		ı				L		49-0 70-7			662
	RNOVERS			385	43				01/07/18		EORG		•				L		42-5			782
Τι	urnovers per game			3.3	15				01/11/18		Florid						W		56-5			509
	urnover margin			1.9		-			01/15/18		Vande						i.		55-7			215
A:	ssist/turnover ratio			1.0	1	.0			01/21/18		HTUC		OLINA				L		64-8			521
ST	EALS		:	204	16	53			01/25/18		_ABAN						W		79-5			957
	teals per game			7.0	5	.6			01/29/18		ARKA		S				W		76-6			313
BL	OCKS			99	12				02/01/18	Αl	JBUR	N					W		65-4			151
	ocks per game			3.4		.1			02/04/18		SU						L		70-7			521
	TENDANCE			970	5625			*	02/08/18	at	Mizzo	u					L		78-8	3	3	430
	ome games-Avg/Game		15-5	131	14-401			*	02/11/18	at	Missis	ssippi	State				L		55-7			520
N	eutral site-Avg/Game			-	0-	-0			02/15/18		RKANS						W		78-5			306
_	ana la co Danda d	-1 0	-1 0	. 4.	L T	_			02/18/18		South		lina				L		63-8			895
		st 2no						*	02-22-18	at	Ole M	liss					W		79-7	1	1	141
	,	78 470 73 420	0 498 9 51					*	SEC game	^												

\* - SEC game

473 429 515 455

Opponents

1872



# Kentucky Women's Basketball Kentucky Combined Team Statistics (as of Feb 22, 2018) SEC games only



RECORD:	OVERALL	HOME	AWAY	NEUTRAL
ALL GAMES	6-9	3-4	3-5	0-0
CONFERENCE	6-9	3-4	3-5	0-0
NON-CONFERENCE	0-0	0-0	0-0	0-0

					Total		3-Poir	nt	F-Thro	W		Rebou	nds									
##	Player	gp-gs	min	avg	fg-fga	fg%	3fg-fga	3fg%	ft-fta	ft%	off	def	tot	avg	pf	dq	a	to	blk	stl	pts	avg
04	Morris, Maci	14-14	419	29.9	93-189	.492	32-73	.438	35-39	.897	5	27	32	2.3	31	1	22	35	2	17	253	18.1
24	Murray, Taylor	15-15	532	35.5	65-152	.428	9-24	.375	39-48	.813	13	36	49	3.3	31	1	69	32	2	36	178	11.9
20	Harrison, Dorie	15-2	302	20.1	50-115	.435	0-0	.000	27-33	.818	19	45	64	4.3	37	1	4	26	11	12	127	8.5
03	McKinney, KeKe	15-11	371	24.7	36-85	.424	7-28	.250	15-18	.833	30	41	71	4.7	36	2	14	27	8	13	94	6.3
22	Cann, Makenzie	15-15	380	25.3	26-88	.295	21-64	.328	10-11	.909	3	40	43	2.9	12	0	22	14	0	11	83	5.5
14	Wyatt, Tatyana	12-2	193	16.1	19-56	.339	5-20	.250	15-22	.682	11	27	38	3.2	22	1	2	6	1	4	58	4.8
45	Rice, Alyssa	15-15	294	19.6	30-59	.508	0-0	.000	11-22	.500	29	37	66	4.4	43	0	8	19	13	6	71	4.7
12	Paschal, Amanda	14-0	248	17.7	25-58	.431	3-11	.273	10-15	.667	13	12	25	1.8	7	0	18	13	0	10	63	4.5
32	Roper, Jaida	14-1	200	14.3	11-43	.256	4-12	.333	10-12	.833	2	22	24	1.7	20	1	19	18	1	6	36	2.6
02	Poffenberger, Paige	8-0	39	4.9	1-3	.333	0-1	.000	7-8	.875	1	3	4	0.5	6	0	1	3	0	3	9	1.1
15	Hardin, Jessica	3-0	4	1.3	1-2	.500	1-2	.500	0-0	.000	0	0	0	0.0	0	0	0	1	0	0	3	1.0
00	Halsel, LaShae	4-0	8	2.0	1-2	.500	0-0	.000	0-0	.000	0	0	0	0.0	0	0	0	0	0	0	2	0.5
23	Roach, Kameron	4-0	10	2.5	1-2	.500	0-1	.000	0-0	.000	0	0	0	0.0	2	0	0	3	0	0	2	0.5
	Team										35	23	58		2			8				
	Total	15	3000		359-854	.420	82-236	.347	179-228	.785	161	313	474	31.6	249	7	179	205	38	118	979	65.3
	Opponents	15	3000		351-837	.419	107-300	.357	193-246	.785	186	340	526	35.1	250	-	250	234	67	86	1002	66.8

TEAM STATISTICS	UK	OPP
SCORING	979	1002
Points per game	65.3	66.8
Scoring margin	-1.5	-
FIELD GOALS-ATT	359-854	351-837
Field goal pct	.420	.419
3 POINT FG-ATT	82-236	107-300
3-point FG pct	.347	.357
3-pt FG made per game	5.5	7.1
FREE THROWS-ATT	179-228	193-246
Free throw pct	.785	.785
F-Throws made per game	11.9	12.9
REBOUNDS	474	526
Rebounds per game	31.6	35.1
Rebounding margin	-3.5	-
ASSISTS	179	250
Assists per game	11.9	16.7
TURNOVERS	205	234
Turnovers per game	13.7	15.6
Turnover margin	+1.9	-
Assist/turnover ratio	0.9	1.1
STEALS	118	86
Steals per game	7.9	5.7
BLOCKS	38	67
Blocks per game	2.5	4.5
ATTENDANCE	40159	37685
Home games-Avg/Game	7-5737	8-4711
Neutral site-Avg/Game	-	0-0

Score by Periods	1st	2nd	3rd	4th	Totals
Kentucky	200	235	256	288	979
Opponents	259	223	273	247	1002

	Date	Opponent		Score	Att.
*	12/31/17	TENNESSEE	L	49-63	8921
*	01/04/18	at Texas A&M	L	70-74	3662
*	01/07/18	GEORGIA	L	42-56	5782
*	01/11/18	at Florida	W	56-53	1509
*	01/15/18	at Vanderbilt	L	55-70	2215
*	01/21/18	SOUTH CAROLINA	L	64-81	6521
*	01/25/18	ALABAMA	W	79-54	4957
*	01/29/18	at ARKANSAS	W	76-65	1313
*	02/01/18	AUBURN	W	65-48	4151
*	02/04/18	LSU	L	70-72	4521
*	02/08/18	at Mizzou	L	78-83	3430
*	02/11/18	at Mississippi State	L	55-74	9520
*	02/15/18	ARKANSAS	W	78-57	5306
*	02/18/18	at South Carolina	L	63-81	14895
*	02-22-18	at Ole Miss	W	79-71	1141

<sup>\* -</sup> SEC game



# Kentucky Women's Basketball Kentucky Combined Team Statistics (as of Feb 15, 2018) Home games



RECORD:	OVERALL	HOME	AWAY	NEUTRAL
ALL GAMES	9-6	9-6	0-0	0-0
CONFERENCE	3-4	3-4	0-0	0-0
NON-CONFERENCE	6-2	6-2	0-0	0-0

					Total		3-Poir	nt	F-Thro	W		Rebou	ınds									
##	Player	gp-gs	min	avg	fg-fga	fg%	3fg-fga	3fg%	ft-fta	ft%	off	def	tot	avg	pf	dq	а	to	blk	stl	pts	avg
04	Morris, Maci	15-15	406	27.1	91-182	.500	37-75	.493	27-30	.900	7	46	53	3.5	30	0	28	29	11	20	246	16.4
24	Murray, Taylor	15-15	482	32.1	56-138	.406	8-29	.276	32-39	.821	15	39	54	3.6	23	0	64	20	1	32	152	10.1
14	Wyatt, Tatyana	10-0	146	14.6	31-54	.574	8-16	.500	14-20	.700	16	20	36	3.6	14	0	5	8	5	4	84	8.4
45	Rice, Alyssa	15-15	324	21.6	47-84	.560	0-0	.000	21-36	.583	37	60	97	6.5	37	0	18	23	16	6	115	7.7
20	Harrison, Dorie	15-5	244	16.3	39-110	.355	0-0	.000	23-38	.605	24	38	62	4.1	34	2	10	23	13	6	101	6.7
22	Cann, Makenzie	15-15	401	26.7	34-95	.358	22-67	.328	10-10	1.000	12	48	60	4.0	14	0	30	16	2	9	100	6.7
03	McKinney, KeKe	15-9	324	21.6	36-89	.404	9-29	.310	12-17	.706	31	27	58	3.9	25	1	12	27	12	11	93	6.2
32	Roper, Jaida	14-1	297	21.2	28-73	.384	5-19	.263	20-30	.667	4	23	27	1.9	30	1	39	21	5	9	81	5.8
12	Paschal, Amanda	13-0	185	14.2	20-41	.488	2-8	.250	11-19	.579	12	17	29	2.2	4	0	17	7	0	2	53	4.1
23	Roach, Kameron	10-0	84	8.4	7-21	.333	0-3	.000	4-4	1.000	1	6	7	0.7	11	0	4	9	1	3	18	1.8
15	Hardin, Jessica	9-0	41	4.6	4-11	.364	4-10	.400	1-2	.500	0	3	3	0.3	3	0	3	3	0	1	13	1.4
02	Poffenberger, Paige	8-0	43	5.4	2-7	.286	0-2	.000	4-4	1.000	1	3	4	0.5	5	0	1	1	0	2	8	1.0
00	Halsel, LaShae	9-0	23	2.6	4-5	.800	0-0	.000	0-0	.000	0	3	3	0.3	0	0	2	2	0	0	8	0.9
	Team										33	30	63		1			4				
	Total	15	3000		399-910	.438	95-258	.368	179-249	.719	193	363	556	37.1	231	4	233	193	66	105	1072	71.5
	Opponents	15	3000		324-847	.383	81-268	.302	163-224	.728	166	325	491	32.7	259	-	206	243	67	76	892	59.5

TEAM STATISTICS	UK	OPP
SCORING	1072	892
Points per game	71.5	59.5
Scoring margin	+12.0	-
FIELD ĞOALŠ-ATT	399-910	324-847
Field goal pct	.438	.383
3 POINT FĠ-ATT	95-258	81-268
3-point FG pct	.368	.302
3-pt FG made per game	6.3	5.4
FREE THROWS-ATT	179-249	163-224
Free throw pct	.719	.728
F-Throws made per game	11.9	10.9
REBOUNDS	556	491
Rebounds per game	37.1	32.7
Rebounding margin	+4.3	-
ASSISTS	233	206
Assists per game	15.5	13.7
TURNOVERS	193	243
Turnovers per game	12.9	16.2
Turnover margin	+3.3	-
Assist/turnover ratio	1.2	0.8
STEALS	105	76
Steals per game	7.0	5.1
BLOCKS	66	67
Blocks per game	4.4	4.5
ATTENDANČE	76970	0
Home games-Avg/Game	15-5131	0-0
Neutral site-Avg/Game	-	0-0

Score by Periods	1st	2nd	3rd	4th	Totals
Kentucky	264	258	258	292	1072
Opponents	242	208	237	205	892

	Date	Opponent		Score	Att.
	11/10/17	SACRAMENTO STATE	W	101-70	4313
	11/12/17	GARDNER-WEBB	W	72-34	4256
	11/22/17	MOREHEAD STATE	W	86-53	4710
	11/26/17	MARSHALL	W	69-39	4276
	12/03/17	TENNESSEE TECH	W	82-54	4561
	12/05/17	EVANSVILLE	W	100-62	4071
	12/17/17	LOUISVILLE	L	63-87	5871
	12/21/17	CALIFORNIA	L	52-62	4753
*	12/31/17	TENNESSEE	L	49-63	8921
*	01/07/18	GEORGIA	L	42-56	5782
*	01/21/18	SOUTH CAROLINA	L	64-81	6521
*	01/25/18	ALABAMA	W	79-54	4957
*	02/01/18	AUBURN	W	65-48	4151
*	02/04/18	LSU	L	70-72	4521
*	02/15/18	ARKANSAS	W	78-57	5306

<sup>\* -</sup> SEC game



# Kentucky Women's Basketball Kentucky Combined Team Statistics (as of Feb 22, 2018) Away games



RECORD:	OVERALL	HOME	AWAY	NEUTRAL
ALL GAMES	5-9	0-0	5-9	0-0
CONFERENCE	3-5	0-0	3-5	0-0
NON-CONFERENCE	2-4	0-0	2-4	0-0

					Total		3-Poir	nt	F-Throw		Rebounds											
##	Player	gp-gs	min	avg	fg-fga	fg%	3fg-fga	3fg%	ft-fta	ft%	off	def	tot	avg	pf	dq	а	to	blk	stl	pts	avg
04	Morris, Maci	13-13	425	32.7	85-183	.464	29-67	.433	32-39	.821	9	37	46	3.5	35	2	19	32	2	11	231	17.8
24	Murray, Taylor	14-14	489	34.9	59-132	.447	10-23	.435	50-59	.847	21	49	70	5.0	37	1	57	33	2	31	178	12.7
22	Cann, Makenzie	14-14	368	26.3	31-86	.360	21-57	.368	9-11	.818	8	33	41	2.9	18	1	22	13	1	11	92	6.6
20	Harrison, Dorie	14-3	235	16.8	36-87	.414	0-0	.000	16-22	.727	18	37	55	3.9	30	0	4	21	7	8	88	6.3
14	Wyatt, Tatyana	11-4	214	19.5	23-72	.319	6-26	.231	16-23	.696	18	23	41	3.7	32	1	2	13	2	4	68	6.2
45	Rice, Alyssa	14-14	308	22.0	34-81	.420	0-0	.000	14-25	.560	33	44	77	5.5	45	2	5	15	15	6	82	5.9
32	Roper, Jaida	13-1	213	16.4	20-54	.370	9-18	.500	13-20	.650	6	22	28	2.2	15	0	18	24	2	7	62	4.8
12	Paschal, Amanda	14-0	232	16.6	23-62	.371	2-11	.182	9-13	.692	13	11	24	1.7	12	0	17	11	0	9	57	4.1
03	McKinney, KeKe	14-7	248	17.7	16-47	.340	4-19	.211	9-11	.818	14	35	49	3.5	34	1	7	16	2	9	45	3.2
23	Roach, Kameron	4-0	24	6.0	3-5	.600	0-1	.000	0-0	.000	0	0	0	0.0	2	0	0	6	0	0	6	1.5
02	Poffenberger, Paige	6-0	29	4.8	1-4	.250	0-1	.000	3-5	.600	0	1	1	0.2	5	0	1	2	0	2	5	8.0
15	Hardin, Jessica	3-0	14	4.7	0-4	.000	0-3	.000	0-0	.000	0	1	1	0.3	1	0	0	0	0	1	0	0.0
00	Halsel, LaShae	1-0	1	1.0	0-0	.000	0-0	.000	0-0	.000	0	0	0	0.0	0	0	0	0	0	0	0	0.0
	Team										38	15	53		1			6				
	Total	14	2800		331-817	.405	81-226	.358	171-228	.750	178	308	486	34.7	267	8	152	192	33	99	914	65.3
	Opponents	14	2800		336-786	.427	105-278	.378	203-270	.752	169	329	498	35.6	239	-	223	196	53	87	980	70.0

TEAM STATISTICS	UK	OPP
SCORING	914	980
Points per game	65.3	70.0
Scoring margin	-4.7	-
FIELD GOALS-ATT	331-817	336-786
Field goal pct	.405	.427
3 POINT FG-ATT	81-226	105-278
3-point FG pct	.358	.378
3-pt FG made per game	5.8	7.5
FREE THROWS-ATT	171-228	203-270
Free throw pct	.750	.752
F-Throws made per game	12.2	14.5
REBOUNDS	486	498
Rebounds per game	34.7	35.6
Rebounding margin	-0.9	-
ASSISTS	152	223
Assists per game	10.9	15.9
TURNOVERS	192	196
Turnovers per game	13.7	14.0
Turnover margin	+0.3	-
Assist/turnover ratio	0.8	1.1
STEALS	99	87
Steals per game	7.1	6.2
BLOCKS	33	53
Blocks per game	2.4	3.8
ATTENDANCE	0	56250
Home games-Avg/Game	0-0	14-4018
Neutral site-Avg/Game	-	0-0

Score by Periods	1st	2nd	3rd	4th	Totals
Kentucky	214	212	240	248	914
Opponents	231	221	278	250	980

	Date	Opponent		Score	Att.
	11/16/17	at Montana	W	71-54	2808
	11/19/17	at Washington State	W	73-68	991
	11/30/17	at Baylor	L	63-90	5356
	12/08/17	at FGCU	L	64-70	4333
	12/10/17	at Miami	L	54-65	868
	12/28/17	at Middle Tennessee	L	57-62	4209
*	01/04/18	at Texas A&M	L	70-74	3662
*	01/11/18	at Florida	W	56-53	1509
*	01/15/18	at Vanderbilt	L	55-70	2215
*	01/29/18	at ARKANSAS	W	76-65	1313
*	02/08/18	at Mizzou	L	78-83	3430
*	02/11/18	at Mississippi State	L	55-74	9520
*	02/18/18	at South Carolina	L	63-81	14895
*	02-22-18	at Ole Miss	W	79-71	1141

<sup>\* -</sup> SEC game



# Kentucky Women's Basketball Kentucky Combined Team Statistics (as of Feb 22, 2018) Last 5 Games



RECORD:	OVERALL	HOME	AWAY	NEUTRAL
ALL GAMES	2-3	1-0	1-3	0-0
CONFERENCE	2-3	1-0	1-3	0-0
NON-CONFERENCE	0-0	0-0	0-0	0-0

					Total		3-Poir	nt	F-Throw		Rebounds											
##	Player	gp-gs	min	avg	fg-fga	fg%	3fg-fga	3fg%	ft-fta	ft%	off	def	tot	avg	pf	dq	а	to	blk	stl	pts	avg
04	Morris, Maci	5-5	168	33.6	44-81	.543	14-30	.467	16-17	.941	3	10	13	2.6	15	1	6	15	0	7	118	23.6
24	Murray, Taylor	5-5	171	34.2	16-45	.356	2-5	.400	12-15	.800	4	16	20	4.0	14	1	21	11	1	7	46	9.2
20	Harrison, Dorie	5-0	102	20.4	18-36	.500	0-0	.000	7-8	.875	5	17	22	4.4	14	1	0	7	3	3	43	8.6
14	Wyatt, Tatyana	5-0	93	18.6	10-25	.400	5-16	.313	11-16	.688	9	7	16	3.2	11	0	1	2	0	2	36	7.2
03	McKinney, KeKe	5-5	117	23.4	10-24	.417	2-8	.250	9-11	.818	10	13	23	4.6	14	1	3	6	1	3	31	6.2
22	Cann, Makenzie	5-5	109	21.8	9-23	.391	7-17	.412	2-2	1.000	1	15	16	3.2	7	0	7	4	0	0	27	5.4
12	Paschal, Amanda	5-0	99	19.8	7-20	.350	0-1	.000	7-7	1.000	5	6	11	2.2	2	0	7	5	0	4	21	4.2
45	Rice, Alyssa	5-5	88	17.6	9-18	.500	0-0	.000	3-7	.429	7	9	16	3.2	13	0	2	6	9	3	21	4.2
15	Hardin, Jessica	1-0	2	2.0	1-2	.500	1-2	.500	0-0	.000	0	0	0	0.0	0	0	0	0	0	0	3	3.0
00	Halsel, LaShae	1-0	3	3.0	1-2	.500	0-0	.000	0-0	.000	0	0	0	0.0	0	0	0	0	0	0	2	2.0
32	Roper, Jaida	5-0	44	8.8	2-8	.250	1-3	.333	0-0	.000	1	5	6	1.2	5	0	4	6	1	0	5	1.0
23	Roach, Kameron	1-0	2	2.0	0-0	.000	0-0	.000	0-0	.000	0	0	0	0.0	1	0	0	0	0	0	0	0.0
02	Poffenberger, Paige	1-0	2	2.0	0-0	.000	0-0	.000	0-0	.000	1	0	1	1.0	0	0	1	0	0	0	0	0.0
_	Team										11	12	23		1			3				
	Total	5	1000		127-284	.447	32-82	.390	67-83	.807	57	110	167	33.4	97	4	52	65	15	29	353	70.6
	Opponents	5	1000		124-288	.431	46-109	.422	72-93	.774	58	103	161	32.2	87	-	95	63	20	30	366	73.2

TEAM STATISTICS	UK	OPP
SCORING	353	366
Points per game	70.6	73.2
Scoring margin	-2.6	-
FIELD GOALS-ATT	127-284	124-288
Field goal pct	.447	.431
3 POINT FG-ATT	32-82	46-109
3-point FG pct	.390	.422
3-pt FG made per game	6.4	9.2
FREE THROWS-ATT	67-83	72-93
Free throw pct	.807	.774
F-Throws made per game	13.4	14.4
REBOUNDS	167	161
Rebounds per game	33.4	32.2
Rebounding margin	+1.2	-
ASSISTS	52	95
Assists per game	10.4	19.0
TURNOVERS	65	63
Turnovers per game	13.0	12.6
Turnover margin	-0.4	-
Assist/turnover ratio	0.8	1.5
STEALS	29	30
Steals per game	5.8	6.0
BLOCKS	15	20
Blocks per game	3.0	4.0
ATTENDANČE	5306	28986
Home games-Avg/Game	1-5306	4-7246
Neutral site-Avg/Game	-	0-0

Score by Periods	1st	2nd	3rd	4th	Totals
Kentucky	79	84	88	102	353
Opponents	105	77	98	86	366

	Date	Opponent		Score	Att.
*	02/08/18	at Mizzou	L	78-83	3430
*	02/11/18	at Mississippi State	L	55-74	9520
*	02/15/18	ARKANSAS	W	78-57	5306
*	02/18/18	at South Carolina	L	63-81	14895
*	02-22-18	at Ole Miss	W	79-71	1141

<sup>\* -</sup> SEC game



# Kentucky Women's Basketball Kentucky Game-by-Game Highs (as of Feb 22, 2018) All games



Opponent	Date	Score	Points	Rebounds	Assists	Steals	Blocked shots
SACRAMENTO STATE	11/10/17	101-70	22-Murray, Taylor	9-Harrison, Dorie	3-Murray, Taylor Roper, Jaida Harrison, Dorie Roach, Kameron	2-McKinney, KeKe	1-Murray, Taylor Rice, Alyssa Roper, Jaida Harrison, Dorie Roach, Kameron
GARDNER-WEBB	11/12/17	72-34	11-Rice, Alyssa	10-Morris, Maci	4-Morris, Maci	1-Cann, Makenzie Murray, Taylor Morris, Maci	3-Morris, Maci
at Montana	11/16/17	71-54	18-Murray, Taylor	12-Murray, Taylor	3-Murray, Taylor Roper, Jaida	3-Murray, Taylor	1-Morris, Maci Rice, Alyssa
at Washington State	11/19/17	73-68	20-Morris, Maci	10-Cann, Makenzie	8-Murray, Taylor	4-Murray, Taylor	1-Rice, Alyssa Roper, Jaida
MOREHEAD STATE MARSHALL	11/22/17 11/26/17		19-Morris, Maci 19-Rice, Alyssa	10-Cann, Makenzie 10-Rice, Alyssa	6-Murray, Taylor 5-Roper, Jaida	3-Morris, Maci 2-Morris, Maci	3-McKinney, KeKe 2-Rice, Alyssa Roper, Jaida
at Baylor	11/30/17	63-90	22-Morris, Maci	7-Harrison, Dorie	5-Murray, Taylor	1-Roper, Jaida Murray, Taylor	1-Harrison, Dorie Rice, Alyssa Cann, Makenzie
TENNESSEE TECH	12/03/17	82-54	16-Morris, Maci	7-Harrison, Dorie	6-Roper, Jaida	3-Murray, Taylor	3-Wyatt, Tatyana Morris, Maci
EVANSVILLE	12/05/17	100-62	20-Wyatt, Tatyana Morris, Maci	10-Wyatt, Tatyana	6-Roper, Jaida Cann, Makenzie	1-Wyatt, Tatyana Murray, Taylor Roach, Kameron Rice, Alyssa Roper, Jaida	5-Harrison, Dorie
at FGCU	12/08/17	64-70	19-Murray, Taylor	10-Cann, Makenzie	2-Roper, Jaida Morris, Maci Cann, Makenzie	2-Cann, Makenzie Roper, Jaida Murray, Taylor	1-Wyatt, Tatyana Rice, Alyssa
at Miami	12/10/17	54-65	18-Morris, Maci	12-Rice, Alyssa	2-Cann, Makenzie Murray, Taylor	2-Morris, Maci	1-Morris, Maci Rice, Alyssa
LOUISVILLE	12/17/17	63-87	16-Morris, Maci	7-Murray, Taylor	7-Murray, Taylor	5-Murray, Taylor	1-Rice, Alyssa Morris, Maci
CALIFORNIA	12/21/17	52-62	21-Morris, Maci	10-Rice, Alyssa	3-Murray, Taylor	2-Rice, Alyssa Murray, Taylor Roper, Jaida	1-Rice, Alyssa
at Middle Tennessee	12/28/17	57-62	13-Morris, Maci	8-Rice, Alyssa	3-Cann, Makenzie Morris, Maci	2-Murray, Taylor Morris, Maci	4-Rice, Alyssa
TENNESSEE	12/31/17	49-63	18-Morris, Maci	8-Rice, Alyssa	3-Murray, Taylor	4-Murray, Taylor	1-McKinney, KeKe Harrison, Dorie
at Texas A&M	01/04/18	70-74		8-Rice, Alyssa	6-Murray, Taylor	2-McKinney, KeKe	None
GEORGIA	01/07/18		10-Cann, Makenzie	9-Harrison, Dorie	4-Murray, Taylor	2-Murray, Taylor Morris, Maci	2-Rice, Alyssa
at Florida	01/11/18	56-53	19-Murray, Taylor	6-Wyatt, Tatyana Morris, Maci Roper, Jaida Murray, Taylor	2-Murray, Taylor Harrison, Dorie Morris, Maci	3-Murray, Taylor	1-Murray, Taylor
at Vanderbilt	01/15/18	55-70	23-Murray, Taylor	6-McKinney, KeKe Rice, Alyssa	3-Murray, Taylor	7-Murray, Taylor	2-Harrison, Dorie
SOUTH CAROLINA	01/21/18	64-81	19-Morris, Maci	7-Harrison, Dorie McKinney, KeKe	4-Morris, Maci	2-Morris, Maci	2-McKinney, KeKe
ALABAMA	01/25/18	79-54	20-Murray, Taylor	5-Cann, Makenzie Harrison, Dorie McKinney, KeKe	10-Murray, Taylor	3-Murray, Taylor	2-Rice, Alyssa



# Kentucky Women's Basketball Kentucky Game-by-Game Highs (as of Feb 22, 2018) All games



Opponent	Date	Score	Points	Rebounds	Assists	Steals	Blocked shots
at ARKANSAS	01/29/18	76-65	16-Harrison, Dorie	12-McKinney, KeKe	7-Murray, Taylor	2-Murray, Taylor McKinney, KeKe Paschal, Amanda Cann, Makenzie Harrison, Dorie	1-McKinney, KeKe Harrison, Dorie
AUBURN	02/01/18	65-48	18-Morris, Maci	9-Rice, Alyssa	5-Murray, Taylor	5-Murray, Taylor	1-Harrison, Dorie McKinney, KeKe
LSU	02/04/18	70-72	17-Morris, Maci	4-Paschal, Amanda	6-Murray, Taylor	2-Cann, Makenzie	1-Harrison, Dorie McKinney, KeKe
at Mizzou	02/08/18	78-83	23-Murray, Taylor	6-Murray, Taylor	4-Murray, Taylor	3-Murray, Taylor	2-Rice, Alyssa
at Mississippi State	02/11/18	55-74	21-Morris, Maci	9-Harrison, Dorie	2-Roper, Jaida Morris, Maci Murray, Taylor	2-Murray, Taylor	2-Harrison, Dorie
ARKANSAS	02/15/18	78-57	20-Morris, Maci	9-Rice, Alyssa	4-Cann, Makenzie	2-Morris, Maci	3-Rice, Alyssa
at South Carolina	02/18/18	63-81	35-Morris, Maci	5-McKinney, KeKe Wyatt, Tatyana	2-Murray, Taylor	1-Paschal, Amanda Morris, Maci Harrison, Dorie Rice, Alyssa McKinney, KeKe Murray, Taylor	2-Rice, Alyssa
at Ole Miss	02-22-18	79-71	20-Morris, Maci	7-Cann, Makenzie	10-Murray, Taylor	3-Morris, Maci	2-Rice, Alyssa



## Kentucky Women's Basketball Kentucky Team Game-by-Game (as of Feb 22, 2018) All games



## TEAM STATISTICS

				Total		3-Point	ers	Free thre	ows		Rebou	ınds								
Opponent	Date	Score		fg-fga	pct	3fg-fga	pct	ft-fta	pct	off	def	tot	avg	pf	a	t/o	blk	stl	pts	avg
SACRAMENTO STATE	11/10/17	101-70	W	35-70	.500	9-20	.450	22-28	.786	14	28	42	42.0	16	18	11	5	6	101	101.0
GARDNER-WEBB	11/12/17	72-34	W	31-73	.425	4-18	.222	6-8	.750	17	36	53	47.5	14	14	7	6	3	72	86.5
at Montana	11/16/17	71-54	W	25-58	.431	8-26	.308	13-15	.867	12	29	41	45.3	23	14	11	2	7	71	81.3
at Washington State	11/19/17	73-68	W	27-65	.415	7-22	.318	12-15	.800	21	27	48	46.0	12	17	17	2	8	73	79.2
MOREHEAD STATE	11/22/17	86-53	W	31-55	.564	10-17	.588	14-22	.636	10	30	40	44.8	22	25	14	6	8	86	80.6
MARSHALL	11/26/17	69-39	W	26-63	.413	7-15	.467	10-16	.625	20	27	47	45.2	9	17	11	5	6	69	78.7
at Baylor	11/30/17	63-90	L	19-59	.322	11-19	.579	14-26	.538	17	19	36	43.9	15	11	15	3	2	63	76.4
TENNESSEE TECH	12/03/17	82-54	W	32-66	.485	6-17	.353	12-18	.667	18	28	46	44.1	20	22	14	9	7	82	77.1
EVANSVILLE	12/05/17	100-62	W	40-70	.571	8-17	.471	12-24	.500	17	21	38	43.4	15	23	6	10	5	100	79.7
at FGCU	12/08/17	64-70	L	26-66	.394	2-9	.222	10-14	.714	16	26	42	43.3	22	8	16	2	8	64	78.1
at Miami	12/10/17	54-65	L	20-63	.317	5-19	.263	9-12	.750	13	28	41	43.1	25	6	15	2	5	54	75.9
LOUISVILLE	12/17/17	63-87	L	22-49	.449	6-12	.500	13-20	.650	5	20	25	41.6	17	12	16	2	5	63	74.8
CALIFORNIA	12/21/17	52-62	L	18-68	.265	7-20	.350	9-12	.750	25	18	43	41.7	15	7	12	1	9	52	73.1
at Middle Tennessee	12/28/17	57-62	L	19-48	.396	4-17	.235	15-19	.789	5	21	26	40.6	24	12	15	6	7	57	71.9
TENNESSEE	12/31/17	49-63	L	20-66	.303	5-25	.200	4-6	.667	9	22	31	39.9	13	9	12	2	10	49	70.4
at Texas A&M	01/04/18	70-74	L	27-61	.443	7-18	.389	9-10	.900	11	16	27	39.1	19	15	9	0	3	70	70.4
GEORGIA	01/07/18	42-56	L	11-54	.204	3-14	.214	17-23	.739	11	26	37	39.0	22	6	18	5	8	42	68.7
at Florida	01/11/18	56-53	W	23-55	.418	6-12	.500	4-7	.571	10	26	36	38.8	8	10	12	1	6	56	68.0
at Vanderbilt	01/15/18	55-70	L	20-59	.339	1-10	.100	14-19	.737	13	18	31	38.4	19	7	14	2	16	55	67.3
SOUTH CAROLINA	01/21/18	64-81	L	24-62	.387	5-17	.294	11-15	.733	15	12	27	37.8	15	11	16	3	6	64	67.2
ALABAMA	01/25/18	79-54	W	33-51	.647	5-12	.417	8-10	.800	4	20	24	37.2	11	19	11	4	8	79	67.7
at ARKANSAS	01/29/18	76-65	W	27-59	.458	5-11	.455	17-22	.773	13	22	35	37.1	17	14	13	2	12	76	68.1
AUBURN	02/01/18	65-48	W	20-51	.392	6-17	.353	19-22	.864	13	23	36	37.0	11	16	20	2	16	65	68.0
LSU	02/04/18	70-72	L	27-52	.519	7-18	.389	9-11	.818	5	18	23	36.5	17	20	15	2	4	70	68.0
at Mizzou	02/08/18	78-83	L	30-60	.500	7-16	.438	11-15	.733	11	11	22	35.9	25	6	7	2	8	78	68.4
at Mississippi State	02/11/18	55-74	L	19-52	.365	6-15	.400	11-14	.786	14	25	39	36.0	22	8	19	3	2	55	67.9
ARKANSAS	02/15/18	78-57	W	29-60	.483	7-19	.368	13-14	.929	10	34	44	36.3	14	14	10	4	4	78	68.3
at South Carolina	02/18/18	63-81	L	22-55	.400	6-18	.333	13-15	.867	11	18	29	36.0	18	5	18	3	6	63	68.1
at Ole Miss	02-22-18	79-71	W	27-57	.474	6-14	.429	19-25	.760	11	22	33	35.9	18	19	11	3	9	79	68.5
Kentucky		1986		730-1727	.423	176-484	.364	350-477	.734	371	671	1042	35.9	498	385	385	99	204	1986	68.5
Opponents		1872		660-1633	.404	186-546	.341	366-494	.741	335	654	989	34.1	498	429	439	120	163	1872	64.6

Games played: 29 Points/game: 68.5 FG Pct: 42.3 3FG Pct: 36.4 FT Pct: 73.4 Rebounds/game: 35.9 Assists/game: 13.3 Turnovers/game: 13.3 Assist/turnover ratio: 1.0 Steals/game: 7.0 Blocks/game: 3.4



# Kentucky Women's Basketball Kentucky Opponent Game-by-Game (as of Feb 22, 2018) All games



## OPPONENT STATISTICS

				Total		3-Point	ers	Free th	rows		Rebou	nds	- 1							
Opponent	Date	Score		fg-fga	pct	3fg-fga	pct	ft-fta	pct	off	def	tot	avg	pf	a	t/o	blk	stl	pts	avg
SACRAMENTO STATE	11/10/17	101-70	W	26-72	.361	5-25	.200	13-18	.722	17	25	42	42.0	25	15	16	4	8	70	70.0
GARDNER-WEBB	11/12/17	72-34	W	14-55	.255	3-15	.200	3-8	.375	5	23	28	35.0	13	7	16	5	2	34	52.0
at Montana	11/16/17	71-54	W	16-56	.286	4-19	.211	18-25	.720	14	22	36	35.3	13	12	10	3	4	54	52.7
at Washington State	11/19/17	73-68	W	29-70	.414	5-19	.263	5-5	1.000	13	19	32	34.5	17	12	12	3	8	68	56.5
MOREHEAD STATE	11/22/17	86-53	W	18-66	.273	3-17	.176	14-21	.667	19	18	37	35.0	17	7	15	6	5	53	55.8
MARSHALL	11/26/17	69-39	W	14-47	.298	3-10	.300	8-9	.889	5	17	22	32.8	15	6	16	1	4	39	53.0
at Baylor	11/30/17	63-90	L	35-65	.538	9-17	.529	11-16	.688	13	29	42	34.1	20	21	13	8	6	90	58.3
TENNESSEE TECH	12/03/17	82-54	W	17-51	.333	3-13	.231	17-20	.850	6	17	23	32.8	19	12	16	3	2	54	57.8
EVANSVILLE	12/05/17	100-62	W	22-47	.468	8-19	.421	10-11	.909	4	19	23	31.7	22	14	20	1	3	62	58.2
at FGCU	12/08/17	64-70	L	23-50	.460	9-23	.391	15-27	.556	8	26	34	31.9	15	12	16	2	7	70	59.4
at Miami	12/10/17	54-65	L	24-60	.400	2-15	.133	15-28	.536	14	29	43	32.9	17	15	12	6	9	65	59.9
LOUISVILLE	12/17/17	63-87	L	33-68	.485	10-23	.435	11-16	.688	15	21	36	33.2	24	22	11	3	4	87	62.2
CALIFORNIA	12/21/17	52-62	L	21-44	.477	8-14	.571	12-18	.667	8	23	31	33.0	12	15	17	6	6	62	62.2
at Middle Tennessee	12/28/17	57-62	L	17-45	.378	7-17	.412	21-26	.808	8	26	34	33.1	19	9	15	2	9	62	62.1
TENNESSEE	12/31/17	49-63	L	23-57	.404	5-17	.294	12-15	.800	14	36	50	34.2	15	18	21	7	5	63	62.2
at Texas A&M	01/04/18	70-74	L	24-51	.471	8-15	.533	18-22	.818	12	22	34	34.2	16	15	12	2	4	74	62.9
GEORGIA	01/07/18	42-56	L	15-54	.278	4-15	.267	22-26	.846	13	33	46	34.9	22	9	18	13	9	56	62.5
at Florida	01/11/18	56-53	W	20-61	.328	10-36	.278	3-4	.750	16	22	38	35.1	10	15	13	3	5	53	62.0
at Vanderbilt	01/15/18	55-70	L	24-53	.453	7-16	.438	15-16	.938	12	30	42	35.4	21	17	19	1	5	70	62.4
SOUTH CAROLINA	01/21/18	64-81	L	32-53	.604	6-12	.500	11-18	.611	9	25	34	35.3	17	23	17	8	6	81	63.3
ALABAMA	01/25/18	79-54	W	20-51	.392	5-18	.278	9-12	.750	11	15	26	34.9	13	13	16	2	2	54	62.9
at ARKANSAS	01/29/18	76-65	W	21-56	.375	9-28	.321	14-17	.824	14	19	33	34.8	19	15	18	3	3	65	63.0
AUBURN	02/01/18	65-48	W	20-50	.400	5-19	.263	3-6	.500	9	18	27	34.5	18	13	25	4	7	48	62.3
LSU	02/04/18	70-72	L	28-63	.444	2-15	.133	14-17	.824	18	17	35	34.5	12	17	12	4	10	72	62.8
at Mizzou	02/08/18	78-83	L	26-47	.553	10-21	.476	21-26	.808	11	20	31	34.4	17	17	16	4	3	83	63.6
at Mississippi State	02/11/18	55-74	L	25-61	.410	9-21	.429	15-20	.750	12	21	33	34.3	16	18	7	6	8	74	64.0
ARKANSAS	02/15/18	78-57	W	21-69	.304	11-36	.306	4-9	.444	13	18	31	34.2	15	15	7	0	3	57	63.7
at South Carolina	02/18/18	63-81	L	26-53	.491	6-9	.667	23-25	.920	10	23	33	34.1	14	21	16	7	9	81	64.3
at Ole Miss	02-22-18	79-71	W	26-58	.448	10-22	.455	9-13	.692	12	21	33	34.1	25	24	17	3	7	71	64.6
Opponents		1872		660-1633	.404	186-546	.341	366-494	.741	335	654	989	34.1	498	429	439	120	163	1872	64.6
Kentucky		1986		730-1727	.423	176-484	.364	350-477	.734	371	671	1042	35.9	498	385	385	99	204	1986	68.5

Games played: 29 Points/game: 64.6 FG Pct: 40.4 3FG Pct: 34.1 FT Pct: 74.1 Rebounds/game: 34.1 Assists/game: 14.8 Turnovers/game: 15.1 Assist/turnover ratio: 1.0 Steals/game: 5.6 Blocks/game: 4.1



# Kentucky Women's Basketball Kentucky Team Game-by-Game Comparison (as of Feb 22, 2018) All games



Opponent	1st 2nd	Score	Mar	Total FG	FG Pct	3-Pointers	3FG Pct	Free Throws	FT Pct	Rebound	ds A	Assist	T/Over	Block	Steal	Fouls
SACRAMENTO STATE	56/42 45/28	101-70	+31	35-70/26-72	.500/.361	9-20/5-25	.450/.200	22-28/13-18	.786/.722	42/42	-   1	18/15	11/16	5/4	6/8	16/25
GARDNER-WEBB	35/16 37/18	72-34	+38	31-73/14-55	.425/.255	4-18/3-15	.222/.200	6-8/3-8	.750/.375	53/28 +	25	14/7	7/16	6/5	3/2	14/13
Montana	27/27 44/27	71-54	+17	25-58/16-56	.431/.286	8-26/4-19	.308/.211	13-15/18-25	.867/.720	41/36 -	.5   1	14/12	11/10	2/3	7/4	23/13
Washington State	34/35 39/33	73-68	+5	27-65/29-70	.415/.414	7-22/5-19	.318/.263	12-15/5-5	.800/1000	48/32 +	16   1	17/12	17/12	2/3	8/8	12/17
MOREHEAD STATE	46/27 40/26	86-53	+33	31-55/18-66	.564/.273	10-17/3-17	.588/.176	14-22/14-21	.636/.667	40/37 -	3	25/7	14/15	6/6	8/5	22/17
MARSHALL	37/21 32/18	69-39	+30	26-63/14-47	.413/.298	7-15/3-10	.467/.300	10-16/8-9	.625/.889	47/22 +	25	17/6	11/16	5/1	6/4	9/15
Baylor	34/50 29/40	63-90	(27)	19-59/35-65	.322/.538	11-19/9-17	.579/.529	14-26/11-16	.538/.688	36/42 (	6)   1	11/21	15/13	3/8	2/6	15/20
TENNESSEE TECH	49/24 33/30	82-54	+28	32-66/17-51	.485/.333	6-17/3-13	.353/.231	12-18/17-20	.667/.850	46/23 +	23   2	22/12	14/16	9/3	7/2	20/19
EVANSVILLE	55/23 45/39	100-62	+38	40-70/22-47	.571/.468	8-17/8-19	.471/.421	12-24/10-11	.500/.909	38/23 +	15   2	23/14	6/20	10/1	5/3	15/22
FGCU	26/35 38/3	64-70	(6)	26-66/23-50	.394/.460	2-9/9-23	.222/.391	10-14/15-27	.714/.556	42/34 -	-8	8/12	16/16	2/2	8/7	22/15
Miami	30/23 24/42	54-65	(11)	20-63/24-60	.317/.400	5-19/2-15	.263/.133	9-12/15-28	.750/.536	41/43 (	2)	6/15	15/12	2/6	5/9	25/17
LOUISVILLE	25/47 38/40	63-87	(24)	22-49/33-68	.449/.485	6-12/10-23	.500/.435	13-20/11-16	.650/.688	25/36 (*	1)   1	12/22	16/11	2/3	5/4	17/24
CALIFORNIA	27/30 25/32	52-62	(10)	18-68/21-44	.265/.477	7-20/8-14	.350/.571	9-12/12-18	.750/.667	43/31 +	12	7/15	12/17	1/6	9/6	15/12
Middle Tennessee	32/20 25/42	57-62	(5)	19-48/17-45	.396/.378	4-17/7-17	.235/.412	15-19/21-26	.789/.808	26/34 (	8)	12/9	15/15	6/2	7/9	24/19
TENNESSEE	20/36 29/2	49-63	(14)	20-66/23-57	.303/.404	5-25/5-17	.200/.294	4-6/12-15	.667/.800	31/50 (*	9)	9/18	12/21	2/7	10/5	13/15
Texas A&M	36/39 34/3!	70-74	(4)	27-61/24-51	.443/.471	7-18/8-15	.389/.533	9-10/18-22	.900/.818	27/34 (	7)   1	15/15	9/12	0/2	3/4	19/16
GEORGIA	24/26 18/30	42-56	(14)	11-54/15-54	.204/.278	3-14/4-15	.214/.267	17-23/22-26	.739/.846	1	′ 1	6/9	18/18	5/13	8/9	22/22
Florida	20/18 36/3		+3	23-55/20-61	.418/.328	6-12/10-36	.500/.278	4-7/3-4	.571/.750	1	′ I	10/15	12/13	1/3	6/5	8/10
Vanderbilt	20/29 35/4	55-70	(15)	20-59/24-53	.339/.453	1-10/7-16	.100/.438	14-19/15-16	.737/.938	1 '	′ I	7/17	14/19	2/1	16/5	19/21
SOUTH CAROLINA	20/34 44/47	64-81	(17)	24-62/32-53	.387/.604	5-17/6-12	.294/.500	11-15/11-18	.733/.611	1	′ I	11/23	16/17	3/8	6/6	15/17
ALABAMA	34/29 45/2		+25	33-51/20-51	.647/.392	5-12/5-18	.417/.278	8-10/9-12	.800/.750	1	2)   1	19/13	11/16	4/2	8/2	11/13
ARKANSAS	43/26 33/39		+11	27-59/21-56	.458/.375	5-11/9-28	.455/.321	17-22/14-17	.773/.824		- 1	14/15	13/18	2/3	12/3	17/19
AUBURN	29/25 36/23		+17	20-51/20-50	.392/.400	6-17/5-19	.353/.263	19-22/3-6	.864/.500		- 1	16/13	20/25	2/4	16/7	11/18
LSU	26/38 44/3		(2)	27-52/28-63	.519/.444	7-18/2-15	.389/.133	9-11/14-17	.818/.824		′ I	20/17	15/12	2/4	4/10	17/12
Mizzou	32/41 46/42		(5)	30-60/26-47	.500/.553	7-16/10-21	.438/.476	11-15/21-26	.733/.808	1	′	6/17	7/16	2/4	8/3	25/17
Mississippi State	22/40 33/3		(19)	19-52/25-61	.365/.410	6-15/9-21	.400/.429	11-14/15-20	.786/.750		1	8/18	19/7	3/6	2/8	22/16
ARKANSAS	39/32 39/2		+21	29-60/21-69	.483/.304	7-19/11-36	.368/.306	13-14/4-9	.929/.444		·	14/15	10/7	4/0	4/3	14/15
South Carolina	26/38 37/43		(18)	22-55/26-53	.400/.491	6-18/6-9	.333/.667	13-15/23-25	.867/.920	1	7	5/21	18/16	3/7	6/9	18/14
Ole Miss	44/31 35/40	79-71	+8	27-57/26-58	.474/.448	6-14/10-22	.429/.455	19-25/9-13	.760/.692	33/33	-   1	19/24	11/17	3/3	9/7	18/25

Note: Game totals are displayed in the format TEAM/OPPONENT for each category