11 SEC CHAMPIONSHIPS | 25 ALL-AMERICANS | 12 SEC PLAYERS OF THE YEAR | 46 NBA DRAFT PICKS

#13/#12 2 TENNESSEE (25-7) vs. 4 KENTUCKY (23-10)

MARCH 11 » SCOTTRADE CENTER » ST. LOUIS, MO. » NOON CT



THE MATCHUP

² TENNESSEE VOLUNTEERS



⁴ KENTUCKY WILDCATS



	QUICK COMPARISON	
74.3 ppg	Points Per Game	76/7 ppg
66.1 ppg	Points Allowed Per Game	70.2 ppg
36.2 rpg	Rebounding Per Game	38.8 rpg
34.4 rpg	Rebounding Defense	33.9 rpg
.441	Field Goal Pct.	.469
.384	3-Point Pct.	.358



TENNESSEE QUICK FACTS

Head Coach: Rick Barnes (Lenoir-Rhyne, 1977) Record at Tennessee: 56-42 / 3rd year Career Record: 660-356 / 31st year

Scoring Leader: Grant Williams (15.3 ppg) Rebounds Leader: Admiral Schofield (6.2 rpg) Assists Leader: Jordan Bone (3.6 apg)

KENTUCKY QUICK FACTS

Head Coach: John Calipari (Clarion State, 1982) Record at Kentucky: 270-63 / 9th year Career Record: 673-202 / 26th year

Scoring Leader: Kevin Knox (15.5 ppg) Active Rebounds Leaders: PJ Washington (5.5) Assists Leader: Shai Gilgeous-Alexander (5.1 apg)

VOLS SEEKING FIRST SEC TOURNAMENT TITLE SINCE 1979

THE SERIES

Overall: Kentucky leads, 153-71

In Knoxville: UK leads, 52-50 In Lexington: UK leads, 90-17

Neutral Sites: UK leads. 11-4

Current Streak: UT has won two

Last Meeting: Tennessee won,

61-59, in Lexington, 2/6/18

Rick Barnes vs. Kentucky: 5-4 Rick Barnes vs. John Calipari:

Barnes leads, 6-4

Jordan Bone

RIGHT NOW

In its two wins over Kentucky this season, Tennessee has held the Wildcats to 62.0 ppg and owns a +4.5 rebounding margin and a +3.0 turnover margin.

SEC Co-Player of the Week Admiral Schofield is averaging 19.5 points and 6.7 during UT's six-game win streak.

KenPom.com rates Tennessee third nationally in defensive efficiency, behind only Virginia and Cincinnati.

A WIN WOULD...

Extend Tennessee's win streak to a season-best seven games.

Keep the Vols undefeated in rematch games this season. Tennessee is 7-0 in such games.

Give Tennessee its fifth SEC Tournament title and its first since 1979.

Mark just the third time a team has posted a 3-0 sweep over Kentucky in a single season. Tennessee did it in 1979, and Florida did it in 2014.

RPG

22

Other

3.6 apg

PPG

PROBABLE STARTERS Yr.

So

Wt

176

6-3

G F	23 5	Jordan Bowden Admiral Schofield	6-5 6-5	185 238	So. Jr.	Knoxville, Tenn. Zion, III.	9.5 13.6	6.2	.412 3FG% .391 3FG%
F F	2 11	Grant Williams Kyle Alexander	6-7 6-11	241 220	So. Jr.	Charlotte, N.C. Milton. Ontario	15.3 5.5	5.9 4.7	1.8 apg 2.5 orpg
						, , , , , ,			
Kent	Kentucky		Ht.	Wt.	Yr.	Hometown	PPG	RPG	Other
G	22	Shai Gilgeous-Alexander	6-6	180	Fr.	Hamilton, Ontario	13.4	3.8	5.1 apg
G	3	Hamidou Diallo	6-5	198	Fr.	Queens, N.Y.	10.3	3.6	.342 3FG%
G F	3 5	Hamidou Diallo Kevin Knox	6-5 6-9	198 215	Fr. Fr.	Queens, N.Y. Tampa, Fla.	10.3 15.5		.342 3FG% .351 3FG%
-	-								

2017-18 » SCHEDULE & RECORD

OVERALL RECORD:	25-7
SEC	13-5
NON-CONFERENCE	10-2
HOME	13-2
AWAY	8-4
NEUTRAL	4-1
	SEC NON-CONFERENCE HOME AWAY

Т	HE SCHEDULE	
DATE	OPPONENT (TV)	IME/RESULT
N10	Presbyterian (SEC Network+)	W, 88-53
N14	High Point (SEC Network+)	W, 84-53
N22	1-vs. #18 Purdue (ESPN2)	W, 78-75 (OT)
N23	1-vs. #5 Villanova (ESPN)	L, 85-76
N24	1- vs. NC State (ESPN2)	W, 67-58
N29	Mercer (SEC Network+)	<u>W, 84-60</u>
D3	at Georgia Tech (ESPNU)	<u>W, 77-70</u>
D9	Lispcomb (SEC Network)	W, 81-71
D17	#7 North Carolina (ESPN)	<u>L 78-73</u>
D20	Furman (SEC Network)	W, 66-61
D23	at Wake Forest (ESPN2)	W, 79-60
D30	at Arkansas* (SEC Network)	L, 95-93 (OT)
J2	Auburn* (ESPNU)	L, 94-84
J6	#17 Kentucky* (ESEC Network)	W, 76-65
J9	at Vanderbilt* (SEC Network)	W, 92-84
J13	Texas A&M* (SEC Network)	W, 75-62
J17	at Missouri* (SEC Network)	L, 59-55
J20	at South Carolina* (ESPN2)	W, 70-63
J23	Vanderbilt* (ESPNU)	W, 67-62
J27	2-at Iowa State (ESPNU)	W, 68-45
J31	LSU* (SEC Network)	<u>W, 84-61</u>
F3	Ole Miss* (SEC Network)	W, 94-61
F6	at #24 Kentucky* (ESPN)	W, 61-59
F10	at Alabama* (SEC Network)	<u>L, 78-50</u>
F13	South Carolina* (ESPNU)	W, 70-67
F17	at Georgia* (SEC Network)	L, 73-62
F21	Florida* (ESPN2)	W, 62-57
F24	at Ole Miss* (SEC Network)	W, 73-65
F27	at Mississippi State* (SEC Netwo	
M3	Georgia* (SEC Network)	W, 66-61
M9	3-vs. Mississippi State (SEC Netw	
M10	3-vs. Arkansas (ESPN)	W, 84-66

Schedule Kev

1-Bad Boy Mowers Battle 4 Atlantis (Paradise Island, Bahamas); 2-Big 12/SEC Challenge; 3-SEC Tournament (St. Louis, Mo.)

*Southeastern Conference Game

3-vs. Kentucky (ESPN)

All Times Eastern; Opponent Rankings are AP



Are you viewing these game notes on a wifi-enabled mobile device? If so, click on any game's score above to view the video highlights from that contest.

EXPERIENCE THE ACTION



Tennessee

0

TV ■ ESPN

Karl Ravech (PxP) Dick Vitale (analyst) Laura Rutledge (reporter) Scott Matthews (producer)



RADIO Vol Network

Bob Kesling (PxP) Bert Bertelkamp (analyst) Tim Berry (engineer)

Hometown

Nashville, Tenn.



SATELLITE RADIO

Sirius

Channel 84

XM

Channel 374



ONLINE/MOBILE

■UTsports.com

- Free audio stream only
- WatchESPN.com
- Video stream (thru cable provider)

1 p..m. ET

QUICK FACTS

THE BASICS

Location: Knoxville, Tenn.

Founded: 1794

Conference: Southeastern Enrollment: 28,321 Colors: Orange & White Nickname: Volunteers Mascot: Smokey

Band: Pride of the Southland University President: Dr. Joe DiPietro Knoxville Chancellor: Dr. Beverly Davenport Faculty Representative: Dr. Donald Bruce

Vice Chancellor/Director of Athletics: Phillip Fulmer Athletic Department Phone: 865-974-1220 Ticket Office Phone: 1-800-332-VOLS (8657)

COURT FACTS

Thompson-Boling Arena Capacity: 21,678

Record in Arena: 367-129 (.740), 31st season Largest Crowd: 25,610 vs. Kentucky (1/21/89)

at current capacity: 22,326 vs. Gonzaga (1/7/09) Record on Current Court: 36-11 (.766), 3rd season

► MEDIA INFORMATION

CREDENTIALS

Outlets interested in obtaining credentials to cover Tennessee basketball home games must apply for credentials via Sports Systems.

Link: www.sportssystems.com/clients/seccredentials/

Applications for single-game credentials should be submitted at least one week in advance of the game(s) one plans to cover.

COVERING PRACTICE

Only select Tennessee basketball practices are open to the media. Contact Assistant AD Tom Satkowiak (tomsid@tennessee.edu) for dates and times. See Page 261 of the Tennessee Media Guide for specific practice coverage guidelines.

WEEKLY PRESS CONFERENCES

During SEC play, Rick Barnes hosts weekly media press conferences in the Ray and Lucy Hand Digital Studio. Lunch for attendees is provided in the Media Relations office.

SEC COACHES TELECONFERENCE

This season's SEC coaches teleconferences are scheduled to occur on Jan. 8 and 25 (Thursday); Feb. 5 and 19; March 5. The postseason call takes place on March 12. All SEC basketball teleconferences can be listened to online at SECsports.com shortly after their conclusion.

Order of Appearance (All Times Eastern)

ei oi Appeaiaii	Le (All Tilles Easterli)
11:00 a.m.	Bryce Drew, Vanderbilt
11:07 a.m.	Michael White, Florida
11:14 a.m.	Frank Martin, South Carolina
11:21 a.m.	Mark Fox, Georgia
11:28 a.m.	Will Wade, LSU
11:35 a.m.	John Calipari, Kentucky
11:42 a.m.	Rick Barnes, Tennessee
11:49 a.m.	Mike Anderson, Arkansas
11:56 a.m.	Avery Johnson, Alabama
12:03 p.m.	Bruce Pearl, Auburn
12:10 pm.	Andy Kennedy, Ole Miss
12:17 p.m.	Ben Howland, Mississippi State
12:24 p.m.	Cuonzo Martin, Missouri
12:31 p.m.	Billy Kennedy, Texas A&M

INSIDE TENNESSEE



Front Row (L-R): James Daniel III, Lamonté Turner, Brad Woodson, Jordan Bone, Jordan Bowden, Lucas Campbell, Chris Darrington, Jacob Fleschman; Back Row (L-R): Yves Pons, Grant Williams, John Fulkerson, Kyle Alexander, Zach Kent, Derrick Walker, Admiral Schofield, Jalen, Johnson.

SCHOLARSHIP ROSTER & QUICK NOTES

30	HOLARSHIP	- KOSI	LR	# U U	IONIN	VIES
No.	Name	Pos.	Ht.	Wt.	Class	Hometown Previous School
11	Kyle Alexander	F	6-11	220	Jr.	Milton, Ontario, Canada Orangeville Prep
Note	: His field-goal percei	ntage and s	coring h	nave inc	reased ev	ery year; has two double-doubles on the year
0	Jordan Bone	G	6-3	176	So.	Nashville, Tenn. The Ensworth School
Note	: Arguably the team's	most natura	al point g	juard, hi	s conditio	ning is much improved from a year ago
23	Jordan Bowden	G	6-5	185	So.	Knoxville, Tenn. 22 Feet Academy (S.C.)
Note	: Knoxville native is o	ne of the te	eam's mo	ost pote	nt scoring	threats and top perimeter defenders
3	James Daniel III	G	6-0	172	Sr.	Hampton, Va. Howard University
Note	: Barnes' second-eve	er grad tran	sfer; he	led Divi	ision I in s	coring as a junior at Howard in 2015-16 (27.1 ppg)
32	Chris Darrington	G	6-1	179	Jr.	Toledo, Ohio Vincennes University (Ind.)
Note	: Was a first-team NJ	CAA All-Ar	nerican	last sea	son; very	dangerous player in transition (great finisher)
10	John Fulkerson	F	6-9	210	RS-Fr.	Kingsport, Tenn. The Christ School (N.C.)
Note	: Working his way ba	ick from tw	o surge	ries; hig	h-energy	forward appeared in only 10 games last season
13	Jalen Johnson	G	6-7	190	RS-Fr.	Durham, N.C. Wesleyan Christian Academy
Note	: Versatile wing adde	d close to 1	15 pound	ds of mu	uscle duri	ng his redshirt year; made his career debut Nov. 10
33	Zach Kent	F	6-10	224	Fr.	Magnolia, Del. Blair Academy (N.J.)
Note	: Barnes has said that	the true fre	shman f	orward i	may have	improved more than any player this preseason
35	Yves Pons	G/F	6-5	203	Fr.	Fuveau, France INSEP Academy
Note	: Perhaps the most a	thletic play	er on th	e roster	, he has st	eadily worked his way into the rotation in late-Jan.
5	Admiral Schofield	F	6-5	238	Jr.	Zion, III. Zion-Benton Township HS
Note	Team leader is seeing	increased a	ction on	the win	g this year	but still leads the Vols in rebounding (second in scoring)
1	Lamonté Turner	G	6-1	183	RS-So.	Florence, Ala. IMG Academy (Fla.)
Note	: SEC Co-Sixth Man o	f the Year h	nas gam	es of 24	and 25 (2	2x) points this season; led team in scoring nine times
15	Derrick Walker Jr.	F	6-8	238	Fr.	Kansas City, Mo. Sunrise Christian Academy
Note	Arrived on campus th	is summer p	ohysically	y prepar	ed for SEC	basketball; starred for the Vols in Europe back in August
2	Cuant Williams	F	6-7	241	So.	Charlotte, N.C. Providence Day School
2	Grant Williams	F	6-7	241	30.	Charlotte, N.C. Providence Day School

Note: SEC Player of the Year leads the Vols in minutes played and scoring; has eight 20-point games this year

STAFF

Head Coach: Rick Barnes

Record at Tennessee: 56-42 (3rd Year) Overall Record: 660-356 (31st Year)

Associate Head Coach: Rob Lanier Assistant Coach: Desmond Oliver Assistant Coach: Michael Schwartz

Strength & Conditioning Coach: Garrett Medenwald

Athletic Trainer: Chad Newman

Director of Player Development: Riley Davis **Director of Basketball Operations**: Mary-Carter Eggert

Director of Student-Athlete Development: Aubin Goporo

Assistant to the Head Coach: Kyle Condon

Graduate Managers: Parker Ratcliff and Todd Taravella

PRONUNCIATION GUIDE

Jordan Bowden	BAU-din (like old FSU coach)
Aubin Goporo	Aw-bin guh-POR-oh
Rob Lanier	luh-NEER
Garrett Medenwald	MAY-dihn-wald
Yves Pons	EEV POHNS
Lamonté Turner	luh-MAHN-tay

TENNESSEE BASKETBALL MEDIA RELATIONS CONTACTS

BY THE NUMBERS

6

» There are only six active NCAA head coaches who have more career Division I wins to their credit than **Rick Barnes** (660).

8

» Tennessee ranks eighth nationally in average home attendance, having drawn 16,210 fans through 15 home games at Thompson-Boling Arena.

12

» Tennessee allowed 65 or fewer points in 12 of its 18 SEC games this season. The Vols won 11 of those games, with the lone loss coming at Missouri, 59-55.

TEAM NOTES

TENNESSEE RIGHT NOW

- Tennessee enters Sunday's SEC Tournament Championship Game riding a league-best, six-game win streak during which the Vols are allowing only 60.3 points per game while boasting a +10.2 scoring margin.
- The Vols played a home-and-home series against five SEC teams this season: Kentucky, South Carolina, Vanderbilt, Ole Miss and Georgia. Prior to the season, Rick Barnes stressed the importance of those games to his coaching staff and said the Vols needed to go 8-2 in those contests. Tennessee was better than that—it went 9-1.
- Picked to finish 13th in the SEC during the preseason, Tennessee entered this week's SEC Tournament as the SEC Champion and ranked 13th in the AP top 25 poll.

FAST BREAK

The Volunteers under head coach **Rick Barnes** are a perfect 3-0 at home against bitter rival Kentucky, defeating the Wildcats in Thompson-Boling Arena in 2016, 2017 and 2018.

SEC TOURNAMENT HISTORY

- Tennessee is 67-53 (.558) in 58 all-time SEC Tournament appearances.
- The Vols own the third-best SEC Tournament winning percentage among league schools, trailing only Kentucky (.841) and Alabama (.559).
- Since the tournament was renewed in 1979, the Vols are 32-38 (.457).
- Tennessee has won the SEC Tournament four times, tying Florida for third-most among league schools. The Vols won the event in 1936, 1941, 1943 and 1979. In three of those tournaments—1941 (in Louisville), 1943 (in Louisville) and 1979 (in Birmingham)—Tennessee defeated Kentucky in the Championship Game.
- UT has reached the championship game 10 times (tied for third-most among league schools), most recently in 2009 in Tampa.
- Tennessee has been the No. 2 seed three times previously at the SEC Tournament. The Vols defeated Auburn and Kentucky to win the tournament as the No. 2 seed Birmingham in 1979. UT beat Vanderbilt before losing to Alabama as the No. 2 seed in 1982 in Lexington. And the Vols fell to Ole Miss in overtime as the No. 2 seed in New Orleans in 2012.
- Tennessee's all-time record in the state of Missouri is now 4-6. The only cities in which the Vols have appeared are St. Louis (3-1) and Columbia (1-5).

SERIES NOTES

- The Kentucky series is UT's oldest and most-played among SEC opponents. The Vols and Wildcats first met on Feb. 5, 1910, and have clashed 224 times over the years.
- No program in college basketball has logged more wins over Kentucky than Tennessee (71).
- Four Tennessee All-Americans were Kentucky natives: Allan Houston, Chris Lofton, Danny Schultz and Paul "Lefty" Walther.
- Tennessee has 14 all-time wins over the Wildcats at Thompson-Boling Arena, including three straight.
- The Vols have beaten the Wildcats five times at Rupp Arena, posting victories in 1977, 1979, 1999, 2006 and 2018 (a 61-59 win on Feb. 6).
- Kentucky has an 11-4 series edge at neutral sites.

VOLS BEAT CATS THREE TIMES IN 1979

- Beating the Wildcats was three times as nice during the 1978-79 season. UT notched program win No. 900 in Lexington on Jan. 20, 66-55, before topping UK 101-84 in Knoxville on Feb. 17. Then the Vols won the 1979 SEC Tournament with a 75-69 win over UK in Birmingham, Alabama, on March 3.
- Current Vol Network radio analyst Bert Bertelkamp was a junior on that Tennessee team.
- Tennessee's 2018 SEC Legend, **Howard Wood**, who is here in St. Louis and was honored during halftime of Tennessee's win over Mississippi State on Friday, also was a sophomore on that 1979 squad.

LAST MEETING WITH KENTUCKY

- A poised, all-around effort in the closing minutes lifted 15th-ranked Tennessee to a 61-59 victory over 24th-ranked Kentucky on Feb. 6, 2018, at Rupp Arena. The Volunteers have now won six straight games and stand alone in second place in the Southeastern Conference standings.
- The triumph was Tennessee's fifth all-time win over the Wildcats at Rupp Arena (1977, 1979, 1999, 2006). It also gave the Vols (18-5, 8-3 SEC) their first regular-season sweep over Kentucky since the 1998-99 season.
- SEC Co-Sixth Man of the Year **Lamonté Turner** drained the go-ahead 3-pointer with 26 seconds left to play and finished as Tennessee's top scorer on the night with a game-high 16 points.
- Jordan Bowden scored 11 of his 13 points in the second half, while Admiral Schofield and Grant Williams also scored in double figures with 12 and 10 points, respectively.
- Neither team led by more than three points until a pair of free throws by Williams gave UT a 50-46 advantage just inside the five-minute mark.
- With Kentucky holding a 58-56 lead, a diving defensive effort on the perimeter by Vols junior Kyle Alexander forced a Kentucky turnover, and rather than call a timeout, Tennessee head coach Rick Barnes opted to let the Vols run offense. The decision paid off, as Turner found space to launch the 3-pointer that gave the Big Orange a 59-58 lead.
- Alexander's final stat line included six points, four rebounds, two blocks and arguably the biggest steal of his career.
- Turner led the Vols with 11 first-half points as Tennessee took a 27-26 lead into the break.

TENNESSEE vs. KENTUCKY IN THE SEC TOURNAMENT

- Tennessee is 4-11 all-time against Kentucky at the SEC Tournament.
- The most recent meeting was an 74-45 Kentucky victory at the 2010 tournament in Nashville. UT was the East No. 3seed, and the Wildcats were the East No. 1 seed.
- Since the tournament was renewed in 1979, the teams have met at the event four times, with Kentucky holding a 3-1 edge.

VOLS HAVE SEVEN WINS vs. CALIPARI

 Since UK coach John Calipari returned to the college game in 2000-01, Tennessee has dealt him eight losses. No team has more wins over Caliparicoached teams during that span.

TEAM	WINS
TENNESSEE	8_
Florida	8
Louisville	7
Cincinnati	5
Ole Miss	4
Southern Miss	4

BARNES IN LEAGUE TOURNEYS

- Rick Barnes is 35-29 (.547) in conference tournament games as a head coach.
- He led Providence to the Big East Tournament championship in 1994.
- So in the last 30 years, Barnes has logged more conference tournament wins and as many conference tournament championships as Tennessee since the SEC Tournament was renewed 39 years ago in 1979 (Tennessee has one league tournament title and 32 wins during that span).

SEC CHAMPIONS

- Tennessee's win over Georgia last Saturday gave the Volunteers their 10th SEC Championship in program history—their fourth in the last 40 years.
- From 1933-50 the SEC Champion was determined by a tournament, except for 1935. Since 1951, when the round-robin schedule was introduced, the title has been decided by a winning percentage on the conference schedule.
- Tennessee won SEC Championships via the league tournament in 1936, 1941, 1943 and 1979. The Big Orange won the league via intra-conference win percentage in 1967, 1972, 1977, 1982, 2000, 2008 and now 2018.
- Only Kentucky (48) has more SEC regular-season titles than Tennessee (10).

BARNES CAPTURES FOURTH CONFERENCE CHAMPIONSHIP

- SEC Coach of the Year **Rick Barnes** has captured his fourth regular-season conference crown as a head coach
- Barnes previously led Texas to Big 12 titles in 1999, 2006 (co-champs) and 2008 (co-champs).
- He also has one conference tournament title to his credit, having led Providence to the Big East Tournament championship in 1994.

11 KYLE ALEXANDER

JR Forward | 6-11 | 220 | Communication Studies Milton, Ontario, Canada | Orangeville Prep



@KyleJamal4

- Shot 75 percent (38-of-51) from the field during SEC play (didn't shoot often but took "good" shots)
- Among DI players averaging at least two FG attempts per game, his shooting percentage of .688 ranks 12th in the nation
- Ranks eighth in the SEC in offensive rebounds per game with 2.39 and ninth in blocks per game with 1.65
- Recorded multiple blocks in 15 games this season; ranks 81st in the country in blocks per game (1.65)
- Locked down the paint in the win against Arkansas (3/10) with 12 points, seven rebounds and two blocks
- Came up with a huge steal with 38 seconds left vs. Georgia (3/3) to help seal the win and clinch a share of the SEC Title
- Posted his second career double-double with 10 points and a career-high-tying 13 rebounds at Georgia (2/17)
- Dominated the paint vs. Ole Miss (2/3) with a career-high-tying 14 points, six boards, four blocks and two steals
 Paced the Vols in rebounding during the Battle 4 Atlantis, tallying 10.3 rpg to go along with 8.3 ppg and 1.7 bpg
- Turned in his first career double-double with 13 points and 11 rebounds, both of which tied then-career highs, in UT's win over #18 Purdue (11/22)
- His oldest sister, 6-4 center Kayla Alexander, played collegiately at Syracuse from 2009-13 and is the school's all-time leading scorer (2,024) and shot-blocker (350); she now plays for the WNBA's Indiana Fever

SEASON/CAREER HIGHS

Points

Season 14 (2x), last vs. Ole Miss (2/3/18) Career Same

Career Janne

Rebounds

Season 13 (2x), last at Georgia (2/17/18)

Career Same

Assists

Season 3 at Wake Forest (12/23/17)

Career Same

Blocks

Season 4 (3x), last vs. Ole Miss (2/3/18)

Career 6 at TCU (1/30/16)

Steals

Season 2 (5x), last at Georgia (2/17/18) Career 2 (7x), last at Georgia (2/17/18)

Minutes

Season 30 vs. Texas A&M (1/13/18)

Career 31 at TCU (1/30/16)

Field Goals Made

Season 6 (2x), last at Missouri (1/17/18)

Career Same

Field Goals Attempted

Season 9 vs. Purdue (11/22/17)

Career Same

3-Pt. Field Goals Made

Season 1 vs. Purdue (11/22/17)

Career 1 (2x), last vs. Purdue (11/22/17)

3-Pt. Field Goals Attempted

Season 1 vs. Purdue (11/22/17)

Career 1 (7x), last vs. Purdue (11/22/17)

Free Throws Made

Season 4 vs. Ole Miss (2/3/18)

Career 5 vs. Chattanooga (11/11/16)

Free Throws Attempted

Season 5 (2x), last vs. Kentucky (1/6/18) Career 8 vs. Chattanooga (11/11/16)

2017-18 GAME-BY-GAME STATS

OPPONENT	DATE	St	MIN	FG-FGA	PCT	3FG-FGA	PCT	FT-FTA	PCT	OFF	DEF	TOT	PF	Α	T/O	BLK	STL	PTS
Presbyterian	11/10/17	f	17	2-3	.667	0-0	.000	0-1	.000	2	2	4	5	0	1	1	0	4
High Point	11/14/17	f	15	1-1	1.000	0-0	.000	1-2	.500	4	3	7	1	0	1	2	0	3
vs. Purdue	11/22/17	f	29	6-9	.667	1-1	1.000	0-0	.000	5	6	11	4	1	1	1	2	13
vs. Villanova	11/23/17	f	14	2-2	1.000	0-0	.000	0-0	.000	4	3	7	3	0	1	0	0	4
vs. NC State	11/24/17	f	29	3-7	.429	0-0	.000	2-5	.400	7	6	13	2	0	1	4	2	8
Mercer	11/29/17	f	15	0-1	.000	0-0	.000	1-2	.500	1	2	3	2	1	0	1	0	1
at Georgia Tech	12/3/17	f	25	3-5	.600	0-0	.000	1-2	.500	2	9	11	5	0	1	3	1	7
Lipscomb	12/9/17	f	20	2-4	.500	0-0	.000	2-2	1.000	1	2	3	1	1	0	4	1	6
North Carolina	12/17/17	f	19	2-3	.667	0-0	.000	1-2	.500	3	1	4	2	0	0	3	0	5
Furman	12/20/17	f	11	0-0	.000	0-0	.000	2-2	1.000	1	3	4	0	0	0	0	0	2
at Wake Forest	12/23/17	f	23	5-6	.833	0-0	.000	1-1	1.000	1	3	4	1	3	0	2	0	11
at Arkansas	12/30/17	f	22	2-2	1.000	0-0	.000	0-0	.000	2	4	6	5	0	1	1	0	4
Auburn	1/2/18	f	20	1-1	1.000	0-0	.000	0-0	.000	3	3	6	1	2	1	1	1	2
Kentucky	1/6/18	f	24	3-3	1.000	0-0	.000	3-5	.600	2	3	5	4	0	0	1	2	9
at Vanderbilt	1/9/18	f	11	0-0	.000	0-0	.000	0-0	.000	0	0	0	4	0	0	0	0	0
Texas A&M	1/13/18	f	30	5-6	.833	0-0	.000	4-4	1.000	3	3	6	0	1	1	3	1	14
at Missouri	1/17/18	f	22	6-6	1.000	0-0	.000	0-0	.000	3	1	4	3	0	1	3	0	12
at South Carolina	1/20/18	f	14	1-1	1.000	0-0	.000	1-1	1.000	1	2	3	2	0	0	2	0	3
Vanderbilt	1/23/18	f	19	2-2	1.000	0-0	.000	2-2	1.000	1	4	5	1	0	2	3	0	6
at Iowa State	1/27/18	f	27	1-2	.500	0-0	.000	2-2	1.000	5	5	10	3	0	1	1	0	4
LSU	1/31/18	f	26	2-3	.667	0-0	.000	0-0	.000	1	4	5	1	2	1	3	0	4
Ole Miss	2/3/18	f	23	5-6	.833	0-0	.000	4-4	1.000	4	2	6	3	0	2	4	2	14
at Kentucky	2/6/18	f	24	3-4	.750	0-0	.000	0-0	.000	2	2	4	2	0	1	2	1	6
at Alabama	2/10/18	f	14	1-3	.333	0-0	.000	0-0	.000	1	3	4	2	0	0	0	0	2
South Carolina	2/13/18	f	9	0-0	.000	0-0	.000	0-2	.000	0	1	1	3	0	1	1	1	0
at Georgia	2/17/18	f	27	5-7	.714	0-0	.000	0-0	.000	6	7	13	3	0	3	1	2	10
Florida	2/21/18	f	22	0-0	.000	0-0	.000	0-0	.000	0	3	3	2	0	1	1	0	0
at Ole Miss	2/24/18	f	15	0-1	.000	0-0	.000	0-0	.000	1	3	4	2	0	0	0	0	0
at Mississippi State		f	12	1-2	.500	0-0	.000	2-2	1.000	2	1	3	3	0	0	0	0	4
Georgia	3/3/18	f	29	1-4	.250	0-0	.000	0-0	.000	2	7	9	1	0	0	1	2	2
vs. Mississippi State		f	18	2-4	.500	0-0	.000	3-4	.750	4	2	6	4	0	1	2	0	7
vs. Arkansas	3/10/18	f	24	5-7	.714	0-0	.000	2-2	1.000	5	2	7	3	0	0	2	0	12

■ PRODUCTION TRACKER

	Last Season	inis Season	Career
Scored 5+ Points	12	15	30
Scored 10+ Points	1	7	8
Had 5+ Rebounds	12	17	38
Had 10+ Rebounds	-	5	6
Led the Vols in Rebounds	5	7	16
Had a Double-Double	-	2	2
Had Multiple Blocks	9	15	31
Led the Vols in Blocks	10	20	40
Had Multiple Steals	1	6	8
Had Multiple Dunks	1	5	6



	GP-GS	Min	Avg	FG-A	Pct	3FG-A	Pct	FT-A	Pct	Off-Def-Rebs	Avg	PF-FO	Ast	TO	Blk	Stl	Pts	Avg
2015-16	32-11	391	12.2	16-37	.432	0-0	.000	21-32	.656	49-52-101	3.2	55-0	2	14	31	5	53	1.7
2016-17	32-23	447	14.0	41-88	.466	1-6	.167	22-44	.500	57-72-129	4.0	53-0	6	15	33	6	105	3.3
2017-18	32-32	649	20.3	72-105	.686	1-1	1.000	34-47	.723	79-102-181	5.7	78-3	11	23	53	18	179	5.6
ΤΟΤΔΙ	96-66	1487	15 5	129-230	561	2-7	286	77-123	626	185-226-411	43	186-3	19	52	117	29	337	3.5

O JORDAN BONE

SO Guard | 6-3 | 176 | Recreation and Sport Management Nashville, Tenn. | The Ensworth School



SEASON/CAREER HIGHS

Points

Season 21 at Arkansas (12/30/17) Career 23 at Vanderbilt (1/14/17)

Rebounds

Season 6 (2x), last at Kentucky (2/6/18) Career 8 at Mississippi State (2/4/17)

Assists

Season 8 (2x), last at Ole Miss (2/24/18) Career 8 (3x), last at Ole Miss (2/24/18)

Blocks

Season 1 (2x), last vs. Arkansas (3/10/18) Career Same

Steals

Season 3 vs. Presbyterian (11/10/17)

Career 3 (3x) last vs. Presbyterian (11/10/17)

Minutes

Season 38 at Arkansas (12/30/17)

Career Same

Field Goals Made

Season 8 vs. Arkansas (3/10/18) Career 8 (3x), last vs. Arkansas (3/10/18)

Field Goals Attempted

Season 16 at Arkansas (12/30/17)

Career Same

3-Pt. Field Goals Made

Season 3 (2x), last vs. Arkansas (3/10/18) Career 4 (2x), last vs. Georgia (3/9/17)

3-Pt. Field Goals Attempted

Season 6 vs. Auburn (1/2/18) Career 6 (2x), last vs. Auburn (1/2/18)

Free Throws Made

Season 6 at Georgia Tech (12/3/17)

Career Same

Free Throws Attempted

Season 8 at Georgia Tech (12/3/17)

Career Same

@JordanBone23

- His career assist/turnover ratio stands at 2.41, while his season ratio (2.67) ranks second in the SEC and 33rd in the country
- Ranked second in the SEC during league play with an impressive 3.7 assist/turnover ratio with (66 assists, 18 turnovers)
- Team leader in assists (115); Vols lead the SEC with 16.0 apg this season
- Fueled UT's offense against Arkansas (3/10) with 19 points, 17 of which came in the first half, and four assists
- Tied a career high in assists with eight while adding six points and four rebounds in win over Ole Miss (2/24)
- Dropped season-highs in points (21) and rebounds (6) to go along with five assists at Arkansas (12/30)
- Used his elite speed to take over the second half at Wake Forest (12/23), dropping 12 points while dishing out five assists to jumpstart UT's offense
- Capped off the Battle 4 Atlantis with a 13-point performance to help the Vols defeat NC State (11/24)
- According to Rick Barnes, Bone's speed is elite and is on par with that of former Barnes pupil and National Player of the Year T.J. Ford
- His older brother, Josh Bone, was a two-year letterman for the Vols from 2009-11 and contributed on UT's 2010 Elite Eight team

2017-18 GAME-BY-GAME STATS

OPPONENT	DATE	St	MIN	FG-FGA	PCT	3FG-FGA	PCT	FT-FTA	PCT	OFF	DEF	TOT	PF	Α	T/O	BLK	STL	PTS
Presbyterian	11/10/17		16	2-5	.400	1-1	1.000	4-4	1.000	0	0	0	0	4	0	0	3	9
High Point	11/14/17	g	22	6-8	.750	2-3	.667	2-2	1.000	2	2	4	3	2	6	0	0	16
vs. Purdue	11/22/17	g	29	1-10	.100	1-2	.500	1-2	.500	1	1	2	0	3	2	0	2	4
vs. Villanova	11/23/17	g	15	1-3	.333	0-1	.000	2-2	1.000	0	2	2	3	4	1	0	0	4
vs. NC State	11/24/17	g	22	3-5	.600	2-3	.667	5-6	.833	1	1	2	1	2	2	0	2	13
Mercer	11/29/17	g	19	0-3	.000	0-2	.000	2-2	1.000	0	0	0	1	4	1	0	0	2
at Georgia Tech	12/3/17	g	26	0-4	.000	0-2	.000	6-8	.750	0	0	0	1	4	1	1	1	6
Lipscomb	12/9/17	g	23	2-3	.667	1-1	1.000	0-0	.000	0	1	1	1	6	1	0	0	5
North Carolina	12/17/17	g	26	4-9	.444	0-3	.000	2-2	.000	3	1	4	0	4	2	0	1	10
Furman	12/20/17	g	24	0-5	.000	0-1	.000	1-2	.500	0	0	0	1	1	0	0	1	1
at Wake Forest	12/23/17	g	30	5-11	.455	0-2	.000	2-2	1.000	0	0	0	2	5	3	0	1	12
at Arkansas	12/30/17	g	38	7-16	.438	2-3	.667	5-6	.833	0	6	6	1	5	1	0	1	21
Auburn	1/2/18	g	32	6-13	.462	3-6	.500	3-4	.750	0	2	2	2	2	1	0	0	18
Kentucky	1/6/18	g	9	2-3	.667	1-1	1.000	0-0	.000	0	0	0	0	1	1	0	0	5
at Vanderbilt	1/9/18	g	25	3-5	.600	2-3	.667	0-0	.000	0	3	3	3	2	0	0	0	8
Texas A&M	1/13/18	g	27	3-7	.429	0-2	.000	4-4	1.000	1	2	3	0	4	2	0	2	10
at Missouri	1/17/18	g	24	0-6	.000	0-1	.000	1-2	.000	0	2	2	1	3	0	0	1	1
at South Carolina	1/20/18	g	16	1-3	.333	0-0	.000	0-0	.000	0	1	1	2	1	3	0	0	2
Vanderbilt	1/23/18	g	13	1-4	.250	0-1	.000	0-0	.000	0	3	3	1	3	0	0	0	2
at Iowa State	1/27/18	g	17	1-5	.200	0-3	.000	0-0	.000	0	5	5	0	3	2	0	1	2
LSU	1/31/18	g	26	5-8	.625	2-4	.500	0-0	.000	0	4	4	0	8	0	0	0	12
Ole Miss	2/3/18	g	23	1-5	.200	1-3	.333	0-0	.000	0	2	2	1	6	0	0	0	3
at Kentucky	2/6/18	g	22	2-9	.222	0-1	.000	0-0	.000	0	6	6	1	4	2	0	2	4
at Alabama	2/10/18	g	14	1-5	.200	0-1	.000	0-0	.000	0	0	0	0	2	1	0	1	2
South Carolina	2/13/18	g	15	1-3	.333	0-0	.000	0-0	.000	0	3	3	1	4	0	0	0	2
at Georgia	2/17/18	g	19	1-5	.200	0-1	.000	2-2	1.000	0	0	0	2	7	0	0	0	4
Florida	2/21/18	g	32	3-9	.333	0-1	.000	0-0	.000	0	2	2	1	4	2	0	0	6
at Ole Miss	2/24/18	g	31	2-5	.400	0-1	.000	2-2	1.000	0	4	4	3	8	4	0	1	6
at Mississippi State	2/27/18	g	27	4-8	.500	0-2	.000	0-0	.000	0	3	3	0	2	1	0	0	8
Georgia	3/3/18		19	2-3	.667	2-2	1.000	0-0	.000	0	2	2	1	0	1	0	0	6
vs. Mississippi State	3/9/18	g	25	2-7	.286	0-2	.000	1-2	.500	0	2	2	1	3	2	0	1	5
vs. Arkansas	3/10/18	g	29	8-11	.727	3-4	.750	0-0	.000	0	2	2	1	4	1	1	1	19

■ PRODUCTION TRACKER

	Last Season	This Season	Career
Scored 10+ Points	5	9	14
Scored 15+ Points	3	4	7
Scored 20+ Points	2	1	3
Led the Vols in Scoring	4	3	7
Had 5+ Assists	6	7	13
Led the Vols in Assists	8	18	26
Had Multiple Steals	4	5	9
Had 3+ Steals	2	1	3
Led the Vols in Steals	4	6	10
Made Multiple 3-Pointers	3	8	11
Had a Positive Assist/TO Ratio	15	27	42



	GP-GS	Min	Avg	FG-A	Pct	3FG-A	Pct	FT-A	Pct	Off-Def-Rebs	Avg	PF-FO	Ast	TO	Blk	Stl	Pts	Avg
2016-17	23-17	450	19.6	61-164	.372	14-46	.304	30-39	.769	6-33-39	1.7	29-0	66	32	0	12	166	7.2
2017-18	32-30	737	23.0	80-206	.388	23-63	.365	45-54	.833	8-62-70	2.2	35-0	115	43	2	22	228	7.1
TOTAL	55-47	1187	21.6	141-370	.381	37-109	.339	75-93	.806	14-95-109	2.0	64-0	181	75	2	34	394	7.2

23 JORDAN BOWDEN

SO Guard | 6-5 | 185 | Sociology Knoxville, Tenn. | 22 Feet Academy (S.C.)



SEASON/CAREER HIGHS

Points

Season 21 vs. Furman (12/20/17) Career 21 (2x), last vs. Furman (12/20/17)

Rebounds

Season 8 at Kentucky (2/6/18)

Career Same

Assists

Season 7 vs. Georgia (3/3/18)

Career Same

Blocks

Season 2 (2x), last vs. Ole Miss (2/3/18)

Career Same

Steals

Season 3 (4x), last at Mississippi State (2/27/18) Career 3 (7x), last at Mississippi State (2/27/18)

Minutes

Season 37 vs. Vanderbilt (1/23/18)

Career Same

Field Goals Made

Season 7 vs. Mercer (11/29/17) Career 7 (2x), last vs. Mercer (11/29/17)

Field Goals Attempted

Season 14 vs. Furman (12/20/17) Career 16 at Ole Miss (1/17/17)

3-Pt. Field Goals Made

Season 5 (2x), last vs. Vanderbilt (1/23/18) Career 5 (3x), last vs. Vanderbilt (1/23/18)

3-Pt. Field Goals Attempted

Season 10 vs. South Carolina (2/13/18) Career 10 (2x), last vs. South Carolina (2/13/18)

Free Throws Made

Season 8 vs. Lipscomb (12/9/17)

Career Same

Free Throws Attempted

Season 9 vs. Furman (12/20/17) Career 9 (3x), last vs. Furman (12/20/17)

@JordyBow3

- Ranks as Tennessee's top-rebounding perimeter player, averaging 3.5 rpg
- Knocked down two free throws to take the lead vs. Georgia (3/3) and help UT claim a share of the SEC Title; finished with four points and a career-high seven assists in the win
- Recorded 15 points on three treys, four rebounds and a pair of steals in UT's win at Ole Miss (2/24)
- Dropped 14 points on four treys to go with five boards and two steals in win vs. South Carolina (2/13)
- Scored 13 points in UT's win at Kentucky (2/6) to go along with a career-high eight boards and a pair of steals
- Recorded 19 points behind five 3-pointers in UT's home win over Vanderbilt (1/23)
- Turned in a career-high-tying 21 points to go along with a season-high six boards (all offensive) in UT's comeback win over Furman (12/20)
- Averaged 7.7 ppg, 2.7 rbg and 2.3 apg in 29.7 minutes a game and posed as one of UT's most solidified defenders during the Battle 4 Atlantis
- Graduate of Carter High School was the first Knox County product to sign with UT as a freshman since Doug Roth (from Karns High School) in 1985

2017-18 GAME-BY-GAME STATS

OPPONENT	DATE	St	MIN	FG-FGA	PCT	3FG-FGA	PCT	FT-FTA	PCT	OFF	DEF	TOT	PF	Α	T/O	BLK	STL	PTS
Presbyterian	11/10/17	g	22	6-7	.857	3-3	1.000	0-0	.000	2	3	5	1	2	1	1	1	15
High Point	11/14/17	g	22	3-5	.600	2-4	.500	0-0	.000	0	4	4	3	0	1	1	0	8
vs. Purdue	11/22/17	g	26	2-7	.286	0-1	.000	0-0	.000	0	3	3	3	1	0	0	0	4
vs. Villanova	11/23/17	g	36	3-7	.429	3-7	.429	0-2	.000	2	0	2	3	3	2	0	0	9
vs. NC State	11/24/17	g	27	3-5	.600	2-3	.667	2-2	1.000	0	3	3	2	3	1	0	3	10
Mercer	11/29/17	g	27	7-10	.700	4-5	.800	0-0	.000	0	4	4	3	2	1	0	1	18
at Georgia Tech	12/3/17	g	31	3-5	.600	2-2	1.000	2-2	1.000	3	0	3	3	2	1	0	1	10
Lipscomb	12/9/17	g	21	0-5	.000	0-2	.000	8-8	1.000	1	2	3	2	2	1	1	0	8
North Carolina	12/17/17	g	27	3-7	.429	2-3	.667	4-4	1.000	1	2	3	4	1	0	0	2	12
Furman	12/20/17	g	30	6-14	.429	3-7	.429	6-9	.667	6	0	6	1	3	1	0	0	21
at Wake Forest	12/23/17	g	28	5-5	1.000	5-5	1.000	2-2	1.000	0	3	3	2	1	1	2	1	17
at Arkansas	12/30/17	g	22	3-5	.600	0-0	.000	1-3	.333	1	1	2	5	2	2	0	0	7
Auburn	1/2/18	g	24	0-4	.000	0-1	.000	1-2	.500	0	6	6	3	3	2	0	0	1
Kentucky	1/6/18	g	21	1-7	.142	1-3	.333	4-4	1.000	0	3	3	0	0	1	0	1	7
at Vanderbilt	1/9/18	g	33	4-7	.571	1-1	1.000	3-3	1.000	1	2	3	2	2	0	0	2	12
Texas A&M	1/13/18	g	28	4-8	.500	2-4	.500	5-5	1.000	2	4	6	1	1	1	0	3	15
at Missouri	1/17/18	g	30	1-7	.143	0-5	.000	0-1	.000	1	4	5	0	1	0	0	1	2
at South Carolina	1/20/18	g	13	0-3	.000	0-2	.000	0-2	.000	0	0	0	3	3	3	0	2	0
Vanderbilt	1/23/18	g	37	6-10	.600	5-7	.714	2-7	.286	0	2	2	2	0	1	0	0	19
at Iowa State	1/27/18	g	27	3-10	.300	1-4	.250	0-0	.000	0	3	3	2	1	1	0	1	7
LSU	1/31/18	g	29	1-5	.500	0-3	.000	0-0	.000	2	3	5	2	1	1	1	1	2
Ole Miss	2/3/18	g	29	3-7	.429	0-4	.000	4-6	.667	0	3	3	2	5	1	2	3	10
at Kentucky	2/6/18	g	32	4-8	.500	1-5	.200	4-4	1.000	2	6	8	5	0	1	0	2	13
at Alabama	2/10/18	g	27	2-10	.200	1-4	.250	0-0	.000	1	0	1	3	1	1	0	1	5
South Carolina	2/13/18	g	34	4-12	.333	4-10	.400	2-3	.667	2	3	5	1	3	1	0	2	14
at Georgia	2/17/18	g	36	4-11	.364	2-7	.286	3-5	.600	0	2	2	4	0	1	0	0	13
Florida	2/21/18	g	29	2-5	.400	0-1	.000	5-6	.833	0	3	3	2	4	2	1	1	9
at Ole Miss	2/24/18	g	29	5-13	.385	3-6	.500	2-2	1.000	1	3	4	4	1	3	0	2	15
at Mississippi State	2/27/18	g	30	2-7	.286	1-3	.333	2-2	1.000	2	2	4	1	2	1	0	3	7
Georgia	3/3/18	g	31	0-5	.000	0-2	.000	4-4	1.000	0	2	2	2	7	0	0	0	4
vs. Mississippi State	3/9/18	g	30	2-8	.250	1-5	.200	3-4	.750	1	5	6	3	2	4	1	1	8
vs. Arkansas	3/10/18	g	15	0-0	.000	0-0	.000	2-3	.667	0	1	1	4	2	0	1	0	2

■ PRODUCTION TRACKER

	Last Season	This Season	Career
Scored 5+ Points	21	24	45
Scored 10+ Points	10	15	25
Had Multiple Assists	12	17	29
Led the Vols in Assists	3	4	7
Had Multiple Steals	8	9	17
Had 3+ Steals	3	4	7
Led the Vols in Steals	9	13	22
Had Multiple Blocks	-	2	2
Made Multiple 3-Pointers	11	14	25
Had a Positive Assist/TO Ratio	12	18	30



	GP-GS	Min	Avg	FG-A	Pct	3FG-A	Pct	FT-A	Pct	Off-Def-Rebs	Avg	PF-FO	Ast	TO	Blk	Stl	Pts	Avg
2016-17	30-28	683	22.8	75-202	.371	35-111	.315	53-63	.841	24-63-87	2.9	62-1	40	22	5	27	238	7.9
2017-18	32-32	883	27.6	92-229	.402	49-119	.412	71-95	.747	31-82-113	3.5	78-2	61	37	11	35	304	9.5
TOTAL	62-60	1566	25.3	167-431	.387	84-230	.365	124-158	.785	55-145-200	3.2	140-3	101	59	16	62	542	8.7

24 LUCAS CAMPBELL

JR Guard | 6-4 | 186 | Supply Chain Management Knoxville, Tenn. | Christian Academy of Knoxville



@LucasCampbell11

- Tied his career-high for scoring (3 points) and set a new high for assists (2) in the win over Presbyterian (11/10)
- \bullet Has gained local notoriety for his energy and emotion on the bench
- · Saw action in three games during his sophomore year; each of his four total points came at the free-throw line
- Enrolled at Tennessee in the fall of 2015 and was a member of the track and field team before joining the basketball team as a walk-on on Oct. 7, 2016
- Knoxville native was an AAU teammate of current Vols forward John Fulkerson
- As a senior in high school, he earned District 4-AA MVP honors in basketball, and he was the bronze medalist in the long jump at the Class A-AA state track & field championships
- One of three walk-ons on the team, along with junior Brad Woodson and redshirt freshman Jacob Fleschman

SEASON/CAREER HIGHS

Season 3 vs. Presbyterian (11/10/17) Career 3 (2x), last vs. Presbyterian (11/10/17)

Rebounds

Season 1 vs. High Point (11/14/17) Career 1 (2x), last vs. High Point (11/14/17)

Season 2 vs. Presbyterian (11/10/17)

Career Same

Blocks

Career -

Steals

Season -Career -

Season 3 vs. Presbyterian (11/10/17) Career 4 vs. Auburn (3/9/16)

Field Goals Made

Season 1 vs. Presbyterian (11/10/17) Career 1 (2x), last vs. Presbyterian (11/10/17)

Field Goals Attempted

Season 1 vs. Presbyterian (11/10/17) Career 3 vs. Auburn (3/9/16)

3-Pt. Field Goals Made

Career 1 vs. Auburn (3/9/16)

3-Pt. Field Goals Attempted

Season

Career 2 vs. Auburn (3/9/16)

Free Throws Made

Season 1 vs. Presbyterian (11/10/17) Career 2 (2x), last vs. Missouri (2/18/17)

Free Throws Attempted

Season 1 vs. Presbyterian (11/10/17) Career 3 (2x), last vs. Missouri (2/18/17)

2017-18 GAME-BY-GAME STATS


OPPONENT	DATE	St	MIN	FG-FGA	PCT	3FG-FGA	PCT	FT-FTA	PCT	OFF	DEF	TOT	PF	Α	T/O	BLK	STL	PTS
Presbyterian	11/10/17		3	1-1	1.000	1-1	1.000	0-0	.000	0	0	0	0	2	0	0	0	3
High Point	11/14/17		2	0-0	.000	0-0	.000	0-0	.000	0	1	1	0	0	0	0	0	0
vs. Purdue	11/22/17							DNP										
vs. Villanova	11/23/17							DNP										
vs. NC State	11/24/17							DNP										
Mercer	11/29/17							DNP										
at Georgia Tech	12/3/17							DNP										
Lipscomb	12/9/17							DNP										
North Carolina	12/17/17							DNP										
Furman	12/20/17							DNP										
at Wake Forest	12/23/17							DNP										
at Arkansas	12/30/17							DNP										
Auburn	1/2/18							DNP										
Kentucky	1/6/18							DNP										
at Vanderbilt	1/9/18							DNP										
Texas A&M	1/13/18							DNP										
at Missouri	1/17/18							DNP										
at South Carolina	1/20/18							DNP										
Vanderbilt	1/23/18							DNP										
at Iowa State	1/27/18							DNP										
LSU	1/31/18							DNP										
Ole Miss	2/3/18							DNP										
at Kentucky	2/6/18							DNP										
at Alabama	2/10/18							DNP										
South Carolina	2/13/18							DNP										
at Georgia	2/17/18							DNP										
Florida	2/21/18							DNP										
at Ole Miss	2/24/18							DNP										
at Mississippi State	2/27/18							DNP										
Georgia	3/3/18							DNP										
vs. Mississippi State								DNP										
vs. Arkansas	3/10/18							DNP										



	GP-GS	Min	Avg	FG-A	Pct	3FG-A	Pct	FT-A	Pct	Off-Def-Rebs	Avg	PF-FO	Ast	TO	Blk	Stl	Pts	Avg
2015-16	4-0	8	2.0	1-3	.333	1-2	.500	0-0	.000	0-1-1	0.3	1-0	0	1	0	0	3	0.8
2016-17	3-0	5	1.7	0-0	.000	0-0	.000	4-6	.667	0-0-0	0.0	0-0	0	0	0	0	4	1.3
2017-18	2-0	5	2.5	1-1	1.000	1-1	1.000	0-0	.000	0-1-1	0.5	0-0	2	0	0	0	3	1.5
TOTAL	9-0	18	2.0	2-4	.500	2-3	.667	4-6	.667	0-2-2	0.2	1-0	2	1	0	0	10	1.1

3 JAMES DANIEL III

RS-SR Guard | 6-0 | 172 | Agricultural Leadership (graduate studies) | Hampton, Va. | Howard University



Points

Season 17 (2x), last vs. LSU (1/31/18) Career 39 vs. William & Mary (11/8/15)*

Rebounds

Season 4 (2x), last at Missouri (1/17/18) Career 6 (2x), last at UMES (2/1/16)*

Assists

Season 10 (2x), last vs. Mercer (11/29/17)

Career Same

Blocks

Season 2 vs. High Point (11/14/17)

Career Same

Steals

Season 4 vs. Ole Miss (2/3/18) Career 9 at Massachusetts (11/14/15)*

Minutes

Season 35 at Arkansas (12/30/17)

Career 49 (2x), last vs. Norfolk St. (2/6/16)*

Field Goals Made

Season 6 (2x), last vs. LSU (1/31/18) Career 13 vs. Radford (12/12/15)*

Field Goals Attempted

Season 11 vs. Lipscomb (12/9/17) Career 36 vs. Radford (12/12/15)*

3-Pt. Field Goals Made

Season 5 vs. LSU (1/31/18) Career 7 at N.C. Central (12/7/15)*

3-Pt. Field Goals Attempted

Season 9 vs. Lipscomb (12/9/17) Career 13 (3x), last vs. Florida A&M (1/4/17)*

Free Throws Made

Season 4 (2x), last at Arkansas (12/30/17) Career 17 at Coppin St. (2/13/16)*

Free Throws Attempted

Season 5 (2x), last at Arkansas (12/30/17) Career 24 vs. Hampton (2/22/14)*

*at Howard University

@jayd3_

- He is Division I's 11th-leading active career scorer, having totaled 2,120 points
- For the first time in his collegiate career, he has more assists (93) than made field goals (57)
- Has adjusted well from being a volume shooter (green-light guy) to playing a facilitator role within UT's system
- Had 12 points behind three treys to help UT defeat Arkansas (3/10) in the semifinals of the SEC Tournament
- Led the Vols in scoring against LSU (1/31), tying a season high with 17 points on 6-of-10 shooting and five treys
- Sparked Tennessee's offense in the first half at lowa State (1/27), scoring 14 of his 16 total points
- Came off the bench to drop a season-high 17 points, four assists and a pair of rebounds and steals at Arkansas (12/30)
- $\bullet \ \, \text{Eclipsed the 2,000-point mark with a stepback jumper in UT's win over Furman (12/20); also his 100th career game}$
- Finished with nine points and 10 assists in win vs. Mercer (11/19), becoming the first Vol with multiple games of 10+ assists in a single season since 1993-94 (LaMarcus Golden; 12 vs. UT-Martin (11/26/93), 14 at South Carolina (1/19/94).
- Tallied career-highs in assists (10) and blocks (2) in win over High Point (11/14); became the first Vol to record 10 assists in nearly six years since Trae Golden had 11 versus ULM on Nov. 16, 2011.
- Led the country in scoring at 27.1 points per game in 2015-16, ultimately earning MEAC Player of the Year honors and honorable mention All-America distinction

2017-18 GAME-BY-GAME STATS

OPPONENT	DATE	St	MIN	FG-FGA	PCT	3FG-FGA	PCT	FT-FTA	PCT	OFF	DEF	TOT	PF	Α	T/O	BLK	STL	PTS
Presbyterian	11/10/17	g	14	1-1	1.000	0-0	.000	0-1	.000	0	3	3	1	2	0	0	0	2
High Point	11/14/17		28	1-4	.000	1-4	.000	1-2	.500	0	0	0	4	10	0	2	2	4
vs. Purdue	11/22/17		13	0-2	.000	0-0	.000	2-2	1.000	0	0	0	3	3	3	0	1	2
vs. Villanova	11/23/17		20	4-9	.444	1-3	.333	1-2	.500	0	1	1	4	1	2	0	1	10
vs. NC State	11/24/17		24	2-7	.286	1-5	.200	4-5	.800	0	2	2	2	2	2	1	1	9
Mercer	11/29/17	g	23	3-5	.600	3-5	.600	0-0	.000	0	2	2	3	10	0	0	2	9
at Georgia Tech	12/3/17		15	1-5	.200	1-3	.333	0-0	.000	0	0	0	2	2	0	0	0	3
Lipscomb	12/9/17		23	4-11	.364	4-9	.444	0-2	.000	0	4	4	3	2	2	0	1	12
North Carolina	12/17/17		20	4-6	.667	4-6	.667	2-2	1.000	0	2	2	4	3	0	0	0	14
Furman	12/20/17		27	2-6	.333	1-4	.250	3-4	.750	0	1	1	3	4	0	0	0	8
at Wake Forest	12/23/17		19	1-4	.250	1-3	.333	0-0	.000	1	1	2	2	1	3	0	1	3
at Arkansas	12/30/17		35	5-10	.500	3-7	.429	4-5	.800	0	2	2	2	4	2	0	2	17
Auburn	1/2/18		20	0-4	.000	0-4	.000	0-0	.000	0	1	1	3	2	1	0	0	0
Kentucky	1/6/18		27	1-3	.333	1-3	.333	0-0	.000	1	2	3	2	6	1	0	0	3
at Vanderbilt	1/9/18		24	2-4	.500	1-2	.500	2-2	1.000	0	1	1	5	4	2	0	0	7
Texas A&M	1/13/18		14	1-4	.250	0-2	.000	2-3	.667	0	0	0	2	3	3	0	0	4
at Missouri	1/17/18		23	2-4	.500	2-3	.667	1-2	.500	4	0	4	1	3	2	0	1	7
at South Carolina	1/20/18		22	0-2	.000	0-1	.000	2-2	1.000	0	0	0	1	1	0	1	2	2
Vanderbilt	1/23/18		27	1-3	.333	1-1	1.000	0-1	.000	0	1	1	0	4	1	0	0	3
at Iowa State	1/27/18		26	6-10	.600	3-7	.429	1-1	1.000	2	1	3	3	3	2	0	1	16
LSU	1/31/18		22	6-10	.600	5-7	.714	0-0	.000	0	1	1	2	4	2	0	2	17
Ole Miss	2/3/18		26	1-7	.143	1-7	.143	0-0	.000	0	0	0	1	5	1	0	4	3
at Kentucky	2/6/18		13	0-2	.000	0-2	.000	0-0	.000	0	2	2	1	3	3	0	1	0
at Alabama	2/10/18		13	1-5	.200	1-4	.250	0-0	.000	1	1	2	1	1	1	0	0	3
South Carolina	2/13/18		26	1-6	.167	1-6	.167	2-2	1.000	0	0	0	0	0	4	0	1	5
at Georgia	2/17/18		20	1-5	.200	1-4	.250	0-0	.000	1	1	2	1	2	3	0	1	3
Florida	2/21/18		12	1-3	.333	1-2	.500	0-0	.000	0	0	0	2	1	2	0	1	3
at Ole Miss	2/24/18		6	0-1	.000	0-0	.000	0-0	.000	0	1	1	0	0	0	0	0	0
at Mississippi State	2/27/18		13	1-1	1.000	1-1	1.000	0-0	.000	0	2	2	1	0	2	0	0	3
Georgia	3/3/18	g	21	0-1	.000	0-1	.000	0-0	.000	1	0	1	2	4	1	0	1	0
vs. Mississippi State	3/9/18		16	1-3	.333	1-2	.500	0-0	.000	1	0	1	0	3	3	0	0	3
vs. Arkansas	3/10/18		22	3-4	.750	3-4	.750	3-4	.750	0	1	1	2	0	0	0	1	12

■ PRODUCTION TRACKER

	Last Season	This Season	Career
Scored 10+ Points	2	7	92
Scored 15+ Points	1	3	77
Scored 20+ Points	1	-	54
Led the Vols in Scoring	-	1	1
Had 5+ Assists	-	5	16
Led the Vols in Assists	-	8	8
Had a Positive Assist/TO Ratio) 1	17	40
Had Multiple Steals	1	6	56
Had 3+ Steals	-	1	19
Led the Vols in Steals	-	8	8
Made Multiple 3-Pointers	2	8	77



CAREER STATS

	GP-GS	Min	Avg	FG-A	Pct	3FG-A	Pct	FT-A	Pct	Off-Def-Rebs	Avg	PF-FO	Ast	TO	Blk	Stl	Pts	Avg
13-14*	28-26	891	31.8	155-421	.368	91-231	.394	186-233	.798	69	2.5	64-0	44	93	1	37	587	21.0
14-15*	30-30	972	32.4	140-414	.338	68-238	.286	152-186	.817	65	2.2	56-1	81	108	0	55	500	16.7
15-16*	30-29	1115	37.2	226-582	.388	80-241	.332	280-331	.846	66	2.2	62-0	84	123	7	62	812	27.1
16-17*	2-2	71	35.5	11-35	.314	6-21	.286	6-9	.667	5	2.5	2-0	8	6	0	3	34	17.0
2017-18	32-3	654	20.4	57-152	.375	43-112	.384	30-42	.714	12-33-45	1.4	63-1	93	48	4	27	187	5.8
TOTAL	122-90	3703	30.4	589-1604	.367	288-843	.342	654-801	.816	66-184-250	2.0	247-2	310	378	12	184	2120	17.4

*at Howard University

32 CHRIS DARRINGTON

JR Guard | 6-1 | 179 | Communication Studies Toledo, Ohio | Vincennes University (Ind.)



@Chris_Darington

- Battled an ankle injury early in the season but has scored multiple points in 14 games this season
- Enjoyed his most productive game in Tennessee's win over Lipscomb (12/9), as his 11 points, five assists and three rebounds were all season-highs
- Dropped six points behind a pair of threes in UT's win over NC State (11/24)
- Made his Big Orange debut in UT's opening win over Presbyterian (11/10), logging four points, three assists, no turnovers and a steal
- Missed both of UT's exhibition games while nursing an ankle injury
- Had the top scoring average on the team during Tennessee's three-game European exhibition tour, averaging 14.3 points per game
- Earned first-team NJCAA Division I All-America honors last season after averaging 20.7 points and 5.1 assists
- Attempted 245 free throws last season—third-most in NJCAA—and shot .804 at the foul line
- Plays with a chip on his shoulder and prides himself on being "just a kid from Toledo."
- Was named Ohio's Mr. Basketball, District Player of the Year and first-team All-Ohio as a HS senior in 2014-15

SEASON/CAREER HIGHS

Points

Season 11 vs. Lipscomb (12/9/17)

Career Same

Rebounds

Season 3 vs. Lipscomb (12/9/17)

Career Same

Assists

Season 5 vs. Lipscomb (12/9/17)

Career Same

Blocks

Season -Career -

Season 1 (7x), last vs. Arkansas (3/10/18)

Career Same

Minutes

Season 20 vs. Mercer (11/29/17)

Career Same

Field Goals Made

Season 3 vs. Lipscomb (12/9/17)

Career Same

Field Goals Attempted

Season 6 vs. Lipscomb (12/9/17)

Career Same

3-Pt. Field Goals Made

Season 2 vs. NC State (11/24/17)

Career Same

3-Pt. Field Goals Attempted

Season 4 vs. Mercer (11/29/17)

Career Same

Free Throws Made

Season 5 vs. Lipscomb (12/9/17)

Career Same

Free Throws Attempted

Season 6 vs. Lipscomb (12/9/17)

Career Same

2017-18 GAME-BY-GAME STATS

OPPONENT	DATE	St	MIN	FG-FGA	PCT	3FG-FGA	PCT	FT-FTA	PCT	OFF	DEF	TOT	PF	Α	T/O	BLK	STL	PTS
Presbyterian	11/10/17		15	2-4	.500	0-1	.000	0-0	.000	0	0	0	1	3	0	0	1	4
High Point	11/14/17		15	2-3	.667	1-1	1.000	2-2	1.000	0	1	1	1	2	1	0	0	7
vs. Purdue	11/22/17		15	1-5	.200	0-0	.000	2-2	1.000	0	2	2	0	1	1	0	1	4
vs. Villanova	11/23/17		8	1-2	.500	0-0	.000	0-0	.000	1	0	1	0	0	1	0	1	2
vs. NC State	11/24/17		11	2-3	.667	2-2	1.000	0-0	.000	0	0	0	0	0	0	0	0	6
Mercer	11/29/17		20	2-5	.400	1-4	.250	2-2	1.000	0	0	0	1	1	0	0	0	7
at Georgia Tech	12/3/17		13	2-3	.667	0-1	.000	0-0	.000	0	0	0	0	1	2	0	1	4
Lipscomb	12/9/17		19	3-6	.500	0-2	.000	5-6	.833	1	2	3	2	5	1	0	0	11
North Carolina	12/17/17		12	1-4	.250	1-2	.500	0-0	.000	0	0	0	1	1	1	0	0	3
Furman	12/20/17		13	0-2	.000	0-0	.000	0-0	.000	0	1	1	0	1	0	0	1	0
at Wake Forest	12/23/17		5	0-2	.000	0-1	.000	2-2	1.000	0	0	0	0	0	1	0	0	2
at Arkansas	12/30/17		9	1-4	.250	0-2	.000	2-4	.500	0	1	1	1	0	1	0	1	4
Auburn	1/2/18		11	1-2	.500	0-0	.000	1-2	.500	0	1	1	2	2	1	0	0	3
Kentucky	1/6/18							DNP										
at Vanderbilt	1/9/18		3	0-0	.000	0-0	.000	0-0	.000	0	0	0	1	0	0	0	0	0
Texas A&M	1/13/18							DNP										
at Missouri	1/17/18		1	0-0	.000	0-0	.000	0-0	.000	0	0	0	0	0	0	0	0	0
at South Carolina	1/20/18		3	0-0	.000	0-0	.000	0-0	.000	0	2	2	2	0	1	0	0	0
Vanderbilt	1/23/18							DNP										
at Iowa State	1/27/18		5	0-1	.000	0-0	.000	0-0	.000	0	1	1	1	0	1	0	0	0
LSU	1/31/18		2	1-1	1.000	1-1	1.000	0-0	.000	0	0	0	0	0	0	0	0	3
Ole Miss	2/3/18		2	0-0	000	0-0	.000	0-0	.000	0	0	0	0	0	0	0	0	0
at Kentucky	2/6/18							DNP										
at Alabama	2/10/18		8	0-3	.000	0-0	.000	3-4	.750	0	0	0	2	0	1	0	0	3
South Carolina	2/13/18		7	0-0	.000	0-0	.000	1-2	.500	1	0	1	1	0	0	0	0	1
at Georgia	2/17/18							DNP										
Florida	2/21/18		4	0-0	.000	0-0	.000	0-0	.000	0	1	1	0	0	1	0	0	0
at Ole Miss	2/24/18		6	0-2	.000	0-0	.000	0-0	.000	0	0	0	1	2	0	0	0	0
at Mississippi State	2/27/18							DNP										
Georgia	3/3/18							DNP										
vs. Mississippi State	3/9/18							DNP										
vs. Arkansas	3/10/18		1	0-0	.000	0-0	.000	0-0	.000	0	0	0	0	0	0	0	1	0

■ PRODUCTION TRACKER

	This Season
Scored 5+ Points	4
Scored 10+ Points	1
Scored 15+ Points	-
Led the Vols in Scoring	-
Led the Vols in 3-Pointers (Mac	le) 1
Made Multiple 3-Pointers	1
Led the Vols in Steals	1
Had 5+ Rebounds	-
Had Multiple Assists	4
Had Multiple Steals	-
Had Multiple Blocks	-



	GP-GS	Min	Avg	FG-A	Pct	3FG-A	Pct	FT-A	Pct	Off-Def-Rebs	Avg	PF-FO	Ast	TO	Blk	Stl	Pts	Avg
2017-18	24-0	208	8.7	19-52	.365	6-19	.316	20-26	.769	3-12-15	0.6	17-0	19	14	0	7	64	2.7
TOTAL	24-0	208	8.7	19-52	.365	6-19	.316	20-26	.769	3-12-15	0.6	17-0	19	14	0	7	64	2.7

4 JACOB FLESCHMAN

RS-FR Guard | 6-3 | 168 | Business Administration Austin, Texas | Westlake High School



@jfleschman4

- Played the final three minutes of UT's season-opening win over Presbyterian (11/10) and then made a two-minute appearance vs. High Point (11/14)
- Grabbed one rebound in three minutes off the bench during UT's exhibition win over Carson-Newman (11/2)
- Redshirted last season
- Is an extremely accurate shooter
- Known to his teammates by his nickname, "Black" or "Blackjack"
- Ranked among the top five in free-throw percentage in all of Central Texas as both a junior and senior
- Westlake has produced several high-profile athletes, including NFL quarterbacks Drew Brees and Nick Foles and MLB pitcher Huston Street
- One of three walk-ons on the team, along with juniors Lucas Campbell and Brad Woodson

SEASON/CAREER HIGHS

Points

Season -

Career -

Rebounds

Season -

Career -

Assists

Season -Career -

Blocks

Season

Career -

Steals Season -

Career -

Minutes

Season 3 vs. Presbyterian (11/10/17)

Career Same

Field Goals Made

Season -Career -

Field Goals Attempted

Season -

Career -

3-Pt. Field Goals Made

Season -

Career -

3-Pt. Field Goals Attempted

Season -Career -

Free Throws Made

Season -

Career -

Free Throws Attempted

Season -

Career -

2017-18 GAME-BY-GAME STATS

OPPONENT	DATE	St	MIN	FG-FGA	PCT	3FG-FGA	PCT	FT-FTA	PCT	OFF	DEF	TOT	PF	Α	T/O	BLK	STL	PTS
Presbyterian	11/10/17		3	0-0	.000	0-0	.000	0-0	.000	0	0	0	0	0	0	0	0	0
High Point	11/14/17		2	0-0	.000	0-0	.000	0-0	.000	0	0	0	0	0	0	0	0	0
vs. Purdue	11/22/17							DNP										
vs. Villanova	11/23/17							DNP										
vs. NC State	11/24/17							DNP										
Mercer	11/29/17							DNP										
at Georgia Tech	12/3/17							DNP										
Lipscomb	12/9/17							DNP										
North Carolina	12/17/17							DNP										
Furman	12/20/17							DNP										
at Wake Forest	12/23/17							DNP										
at Arkansas	12/30/17							DNP										
Auburn	1/2/18							DNP										
Kentucky	1/6/18							DNP										
at Vanderbilt	1/9/18							DNP										
Texas A&M	1/13/18							DNP										
at Missouri	1/17/18							DNP										
at South Carolina	1/20/18							DNP										
Vanderbilt	1/23/18							DNP										
at Iowa State	1/27/18							DNP										
LSU	1/31/18							DNP										
Ole Miss	2/3/18							DNP										
at Kentucky	2/6/18							DNP										
at Alabama	2/10/18							DNP										
South Carolina	2/13/18							DNP										
at Georgia	2/17/18							DNP										
Florida	2/21/18							DNP										
at Ole Miss	2/24/18							DNP										
at Mississippi State	2/27/18							DNP										
Georgia	3/3/18							DNP										
vs. Mississippi State								DNP										
vs. Arkansas	3/10/18							DNP										



	GP-GS	Min	Avg	FG-A	Pct	3FG-A	Pct	FT-A	Pct	Off-Def-Rebs	Avg	PF-FO	Ast	TO	Blk	Stl	Pts	Avg
2016-17								REDSHI	RT									
2017-18	2-0	5	2.5	0-0	.000	0-0	.000	0-0	.000	0-0-0	0.0	0-0	0	0	0	0	0	0.0
TOTAL	2-0	5	2.5	0-0	.000	0-0	.000	0-0	.000	0-0-0	0.0	0-0	0	0	0	0	0	0.0

10 JOHN FULKERSON

RS-FR Forward | 6-9 | 210 | Recreation and Sport Mgmt. Kingsport, Tenn. | The Christ School (N.C.)



@fulkerson_john

- Gave the Vols four points in seven minutes of action off the bench in UT's win over South Carolina (2/13)
- Was crucial in UT's comeback vs. #17 Kentucky (1/6), helping penetrate UK's zone defense to post three points, three rebounds and three assists in a season-high 19 minutes of action
- Contributed to the Vols' win vs. High Point (11/14), tallying eight points, three rebounds and a career-high three steals
- Underwent surgery on his left shoulder in May to repair a torn labrum
- Appeared in each of UT's first 10 games last season, but suffered a dislocated right elbow and fractured right wrist against Lipscomb (12/15/16), which sidelined him for the remainder of the season
- Turned in an impressive performance against No. 13 Oregon last season, logging his first career double-double with 12 points, a game-high 10 rebounds, five blocks, two steals and two assists in 37 minutes of work in Maui
- One of three left-handers on the team (along with Jalen Johnson and Yves Pons)
- Blocked 113 shots as a senior at The Christ School, breaking current Los Angeles Clippers center Marshall Plumlee's single-season school record
- His hometown of Kingsport, Tennessee, is just 100 miles northeast of Knoxville

SEASON/CAREER HIGHS

Points

Season 8 vs. High Point (11/14/17)

Career 12 (2x), last vs. Georgia Tech (12/3/16)

Rebounds

Season 5 vs. Presbyterian (11/10/17) Career 10 vs. Oregon (11/22/16)

Assists

Season 5 vs. Presbyterian (11/10/17)

Career Same

Blocks

Season 2 vs. Presbyterian (11/10/17) Career 5 vs. Oregon (11/22/16)

Steals

Season 3 vs. High Point (11/14/17)

Career Same

Minutes

Season 19 vs. Kentucky (1/6/18) Career 37 vs. Oregon (11/22/16)

Field Goals Made

Season 2 (5x), last vs. LSU (1/31/18) Career 5 vs. Georgia Tech (12/3/16)

Field Goals Attempted

Season 4 (2x), last vs. Texas A&M (1/13/18) Career 9 vs. Georgia Tech (12/3/16)

3-Pt. Field Goals Made

Season -Career -

3-Pt. Field Goals Attempted

Season -Career -

Free Throws Made

Season 4 vs. High Point (11/14/17) Career 8 vs. Oregon (11/22/16)

Free Throws Attempted

Season 4 (2x), last vs. Villanova (11/23/17) Career 12 vs. Oregon (11/22/16)

2017-18 GAME-BY-GAME STATS

OPPONENT	DATE	St	MIN	FG-FGA	PCT	3FG-FGA	PCT	FT-FTA	PCT	OFF	DEF	TOT	PF	Α	T/O	BLK	STL	PTS
Presbyterian	11/10/17		18	2-4	.500	0-0	.000	0-2	.000	0	5	5	1	5	1	2	1	4
High Point	11/14/17		13	2-3	.667	0-0	.000	4-4	1.000	1	2	3	1	0	0	0	3	8
vs. Purdue	11/22/17		6	0-1	.000	0-0	.000	0-0	.000	0	0	0	1	0	2	0	0	0
vs. Villanova	11/23/17		16	2-3	.667	0-0	.000	3-4	.750	1	0	1	2	0	0	0	0	7
vs. NC State	11/24/17		6	0-1	.000	0-0	.000	0-0	.000	1	1	2	0	0	2	0	1	0
Mercer	11/29/17		14	0-1	.000	0-0	.000	0-0	.000	1	3	4	2	2	2	1	1	0
at Georgia Tech	12/3/17		3	0-0	.000	0-0	.000	0-0	.000	0	1	1	0	1	0	0	0	0
Lipscomb	12/9/17		8	0-0	.000	0-0	.000	0-0	.000	1	0	1	1	0	2	0	1	0
North Carolina	12/17/17		14	0-2	.000	0-0	.000	2-2	1.000	4	0	4	4	1	0	1	2	2
Furman	12/20/17		15	1-3	.333	0-0	.000	2-2	1.000	1	2	3	2	0	1	1	1	4
at Wake Forest	12/23/17		6	0-1	.000	0-0	.000	1-2	.5000	0	0	0	4	0	2	0	2	1
at Arkansas	12/30/17		11	0-1	.000	0-0	.000	0-0	.000	1	1	2	1	1	0	0	0	0
Auburn	1/2/18		8	0-1	.000	0-0	.000	0-0	.000	0	0	0	0	0	0	0	1	0
Kentucky	1/6/18		19	1-2	.500	0-0	.000	1-2	.500	1	2	3	2	3	0	1	0	3
at Vanderbilt	1/9/18		12	0-0	.000	0-0	.000	0-0	.000	0	1	1	1	1	1	1	0	0
Texas A&M	1/13/18		8	2-4	.500	0-0	.000	0-0	.000	1	0	1	1	0	0	0	0	4
at Missouri	1/17/18		8	0-1	.000	0-0	.000	0-0	.000	0	0	0	1	0	1	0	0	0
at South Carolina	1/20/18							DNP										
Vanderbilt	1/23/18							DNP										
at Iowa State	1/27/18		5	0-0	.000	0-0	.000	0-0	.000	0	1	1	2	0	0	0	1	0
LSU	1/31/18		5	2-3	.667	0-0	.000	0-0	.000	0	0	0	1	0	2	0	0	4
Ole Miss	2/3/18		5	1-1	1.000	0-0	.000	2-2	1.000	0	0	0	1	1	1	0	0	4
at Kentucky	2/6/18		3	0-0	.000	0-0	.000	0-0	.000	0	0	0	1	0	0	0	1	0
at Alabama	2/10/18		13	0-1	.000	0-0	.000	1-2	.500	0	2	2	1	0	0	0	0	1
South Carolina	2/13/18		7	2-3	.667	0-0	.000	0-0	.000	1	0	1	0	0	0	1	0	4
at Georgia	2/17/18		8	1-1	1.000	0-0	.000	0-0	.000	0	0	0	1	0	0	0	0	2
Florida	2/21/18		6	0-2	.000	0-0	.000	0-0	.000	0	1	1	0	0	0	0	0	0
at Ole Miss	2/24/18							INJ										
at Mississippi State	2/27/18							INJ										
Georgia	3/3/18		1	0-0	.000	0-0	.000	0-0	.000	0	1	1	0	0	0	0	0	0
vs. Mississippi State	3/9/18							DNP										
vs. Arkansas	3/10/18		9	1-1	1.000	0-0	.000	0-0	.000	0	0	0	1	0	0	0	1	2

■ PRODUCTION TRACKER

	Last Season	This Season	Career
Scored 5+ Points	4	2	6
Scored 10+ Points	2	-	2
Led the Vols in Scoring	-	-	-
Had 5+ Rebounds	4	1	5
Had 10+ Rebounds	1	-	1
Led the Vols in Rebounds	3	-	3
Had Multiple Assists	3	3	6
Had Multiple Steals	4	3	7
Had Multiple Blocks	2	1	3
Led the Vols in Blocks	2	3	5
Had a Positive Assist/TO Ratio	5	5	10
Had Multiple Dunks	-	-	-



	GP-GS	Min	Avg	FG-A	Pct	3FG-A	Pct	FT-A	Pct	Off-Def-Rebs	Avg	PF-FO	Ast	TO	Blk	Stl	Pts	Avg
2016-17	10-6	160	16.0	17-30	.567	0-0	.000	13-20	.650	14-32-46	4.6	23-0	10	8	9	11	47	4.7
2017-18	27-0	247	9.1	17-40	.425	0-0	.000	16-22	.727	14-23-37	1.4	32-0	15	17	8	16	50	1.9
TOTAL	37-6	407	11.0	34-70	.486	0-0	.000	29-42	.690	28-55-83	2.2	55-0	25	25	17	27	97	2.6

13 JALEN JOHNSON

RS-FR Guard | 6-7 | 190 | Recreation and Sport Management Durham, N.C. | Wesleyan Christian Academy



@The_Jalen_

- Has appeared in 12 games this season, including eight SEC matchups
- Had a highlight reel dunk at Alabama (2/10), tallying two points, two boards and a block in a season-high 17 minutes of action
- Scored a season-high six points on two treys to go with two boards and an assist in four minutes vs. Ole Miss (2/3)
- Knocked down his first career three-pointer against LSU (1/31)
- Played a then-season-high nine minutes and dished out two assists in win vs. Texas A&M (1/13)
- Made his long-awaited Big Orange debut in UT's season-opening win over Presbyterian (11/10), logging two points, two rebounds and an assist in eight minutes off the bench
- Redshirted last season and then underwent a procedure in July to address a chronic stress fracture in his left shin
- Accurate shooter along the perimeter who also boasts elite athleticism and jumping ability
- Has demonstrated a knack for using his length and leaping ability to close out on shooters and block perimeter shots
- One of three left-handers on the team (along with John Fulkerson and Yves Pons)
- Both his parents were Division I track athletes (mother, Nikki Berry, at UNC; father, Brian Johnson, at ECU).

SEASON/CAREER HIGHS

Points

Season 6 vs. Ole Miss (2/3/18)

Career Same

Rebounds

Season 2 (3x), last at Alabama (2/10/18)

Career Same

Assists

Season 2 vs. Texas A&M (1/13/18)

Career Same

Blocks

Season 1 (2x), last at Alabama (2/10/18)

Career Same

Steals

Season 1 at Missouri (1/17/18)

Career Same

Minutes

Season 17 at Alabama (2/10/18)

Career Same

Field Goals Made

Season 2 vs. Ole Miss (2/3/18)

Career Same

Field Goals Attempted

Season 3 at Alabama (2/10/18)

Career Same

3-Pt. Field Goals Made

Season 2 vs. Ole Miss (2/3/18)

Career Same

3-Pt. Field Goals Attempted

Season 2 vs. Ole Miss (2/3/18)

Career Same

Free Throws Made

Season 1 vs. Mercer (11/29/17)

Career Same

Free Throws Attempted

Season 2 vs. Mercer (11/29/17)

Career Same

2017-18 GAME-BY-GAME STATS

OPPONENT	DATE	St	MIN	FG-FGA	PCT	3FG-FGA	PCT	FT-FTA	PCT	OFF	DEF	тот	PF	Α	T/O	BLK	STL	PTS
Presbyterian	11/10/17		8	1-2	.500	0-1	.000	0-0	.000	2	0	2	0	1	0	0	0	2
High Point	11/14/17		5	0-1	.000	0-0	.000	0-0	.000	0	0	0	0	0	0	0	0	0
vs. Purdue	11/22/17							DNP										
vs. Villanova	11/23/17							DNP										
vs. NC State	11/24/17							DNP										
Mercer	11/29/17		4	0-0	.000	0-0	.000	1-2	.500	1	0	1	0	0	1	1	0	1
at Georgia Tech	12/3/17							DNP										
Lipscomb	12/9/17							DNP										
North Carolina	12/17/17							DNP										
Furman	12/20/17							DNP										
at Wake Forest	12/23/17		1	0-0	.000	0-0	.000	0-0	.000	0	0	0	0	0	0	0	0	0
at Arkansas	12/30/17							DNP										
Auburn	1/2/18							DNP										
Kentucky	1/6/18							DNP										
at Vanderbilt	1/9/18							DNP										
Texas A&M	1/13/18		9	0-0	.000	0-0	.000	0-0	.000	0	1	1	0	2	0	0	0	0
at Missouri	1/17/18		4	0-0	.000	0-0	.000	0-0	.000	0	0	0	0	1	0	0	1	0
at South Carolina	1/20/18							DNP										
Vanderbilt	1/23/18							DNP										
at Iowa State	1/27/18							DNP										
LSU	1/31/18		6	1-1	1.000	1-1	1.000	0-0	.000	0	0	0	0	0	1	0	0	3
Ole Miss	2/3/18		4	2-2	1.000	2-2	1.000	0-0	.000	0	2	2	0	1	0	0	0	6
at Kentucky	2/6/18							DNP										
at Alabama	2/10/18		17	1-3	.333	0-1	.000	0-0	.000	0	2	2	0	0	0	1	0	2
South Carolina	2/13/18							DNP										
at Georgia	2/17/18							DNP										
Florida	2/21/18		2	0-0	.000	0-0	.000	0-0	.000	0	0	0	0	0	0	0	0	0
at Ole Miss	2/24/18		2	0-0	.000	0-0	.000	0-0	.000	0	0	0	0	0	0	0	0	0
at Mississippi State	2/27/18							DNP										
Georgia	3/3/18							DNP										
vs. Mississippi State	3/9/18							DNP										
vs. Arkansas	3/10/18		2	0-1	.000	0-1	.000	0-0	.000	0	1	1	0	0	0	0	0	0

■ PRODUCTION TRACKER

	This Season
Scored 5+ Points	1
Scored 10+ Points	-
Had Multiple Assists	1
Led the Vols in Assists	-
Had Multiple Steals	-
Had 3+ Steals	-
Led the Vols in Steals	-
Had Multiple Blocks	-
Made Multiple 3-Pointers	1
Had a Positive Assist/TO Ratio	2
Had Multiple Dunks	-



	GP-GS	Min	Avg	FG-A	Pct	3FG-A	Pct	FT-A	Pct	Off-Def-Rebs	Avg	PF-FO	Ast	TO	Blk	Stl	Pts	Avg
2016-17								REDSHIR	T.									
2017-18	12-0	64	5.3	5-10	.500	3-6	.500	1-2	.500	3-6-9	8.0	0-0	5	2	2	1	14	1.2
TOTAL	12-0	64	5.3	5-10	.500	3-6	.500	1-2	.500	3-6-9	0.8	0-0	5	2	2	1	14	1.2

33 ZACH KENT

FR Forward | 6-10 | 224 | Communication Studies Magnolia, Del. | Blair Academy



- Has appeared in two games this season
- Posted a fall GPA higher than 3.0 and thus earned the right to wear the VOLScholar patch on his jersey
- Made his collegiate debut in the season-opening victory over Presbyterian (11/10), logging four points and two rebounds in 10 minutes of action
- Had four points and an assist in eight minutes off the bench in UT's exhibition win over Carson-Newman (11/2)
- Barnes has said publicly that Kent may have improved more than any player on the roster during the preseason
- Has great touch for a player his size and is comfortable shooting from the perimeter
- Kent was one of four Blair Academy seniors who signed Division I NLIs; the school has produced several highprofile basketball alums, including Luol Deng, Charlie Villanueva and Royal Ivey, who played for Barnes at Texas before embarking on a career in the NBA
- He is the first Delaware native ever to suit up for the Vols
- Enjoys photography as a hobby

SEASON/CAREER HIGHS

Points

Season 4 vs. Presbyterian (11/10/17)

Career Same

Rebounds

Season 2 vs. Presbyterian (11/10/17)

Career Same

Assists

Season -

Career -

Blocks

Season -

Curcu

Steals Season -

Career -

Minutes

Season 10 vs. Presbyterian (11/10/17)

Career Same

Field Goals Made

Season 2 vs. Presbyterian (11/10/17)

Career Same

Field Goals Attempted

Season 5 vs. Presbyterian (11/10/17)

Career Same

3-Pt. Field Goals Made

Season -

Career -

3-Pt. Field Goals Attempted

Season 1 vs. Presbyterian (11/10/17)

Career Same

Free Throws Made

Season -

Career -

Free Throws Attempted

Season -

Career -

2017-18 GAME-BY-GAME STATS

	OPPONENT	DATE	St	MIN	FG-FGA	PCT	3FG-FGA	PCT	FT-FTA	PCT	OFF	DEF	TOT	PF	Α	T/O	BLK	STL	PTS
vs. Purdue 11/22/17 DNP vs. Villanova 11/23/17 DNP vs. NC State 11/24/17 DNP Mercer 11/29/17 DNP at Georgia Tech 12/3/17 DNP Lipscomb 12/9/17 DNP North Carolina 12/17/17 DNP Furman 12/20/17 DNP at Wake Forest 12/23/17 DNP at Arkansas 12/30/17 DNP Auburn 1/2/18 DNP Kentucky 1/6/18 DNP Kentucky 1/6/18 DNP at Vanderbilt 1/9/18 DNP at Missouri 1/17/18 DNP at South Carolina 1/20/18 DNP at Iowa State 1/22/18 DNP LSU 1/31/18 DNP LSU 1/31/18 DNP Ole Miss 2/3/18 DNP at Alabama 2/0/18 DNP Out Carolina 2/13/18 DNP <	Presbyterian	11/10/17		10	2-5	.400	0-1	.000	0-0	.000	0	2	2	1	0	0	0	0	4
vs. Villanova 11/23/17 DNP vs. NC State 11/24/17 DNP Mercer 11/29/17 DNP d Georgia Tech 12/3/17 DNP Lipscomb 12/9/17 DNP North Carolina 12/17/17 DNP Furman 12/20/17 DNP at Wake Forest 12/23/17 DNP at Arkansas 12/30/17 DNP Auburn 1/2/18 DNP Kentucky 1/6/18 DNP Kentucky 1/6/18 DNP at Vanderbilt 1/9/18 DNP Texas A&M 1/13/18 DNP at Missouri 1/17/18 DNP at Moscouri 1/17/18 DNP at South Carolina 1/20/18 DNP Vanderbilt 1/23/18 DNP at Iowa State 1/27/18 DNP LSU 1/31/18 DNP Ole Miss 2/3/18 DNP at Alabama 2/0/18 DNP	High Point	11/14/17		3	0-1	.000	0-0	.000	0-0	.000	1	0	1	0	0	0	0	0	0
vs. NC State 11/24/17 DNP Mercer 11/29/17 DNP at Georgia Tech 12/3/17 DNP Lipscomb 12/9/17 DNP North Carolina 12/17/17 DNP Furman 12/20/17 DNP at Wake Forest 12/23/17 DNP at Arkansas 12/30/17 DNP Auburn 1/2/18 DNP Kentucky 1/6/18 DNP at Vanderbilt 1/9/18 DNP Texas A&M 1/13/18 DNP at South Carolina 1/20/18 DNP at South Carolina 1/20/18 DNP at Iowa State 1/27/18 DNP LSU 1/31/18 DNP LSU 1/31/18 DNP Ole Miss 2/3/18 DNP at Kentucky 2/6/18 DNP at Kentucky 2/6/18 DNP 5outh Carolina 2/10/18 DNP Bouth Carolina 2/10/18 DNP<	vs. Purdue	11/22/17							DNP										
Mercer 11/29/17 DNP at Georgia Tech 12/3/17 DNP Lipscomb 12/9/17 DNP North Carolina 12/17/17 DNP Furman 12/20/17 DNP at Wake Forest 12/23/17 DNP at Arkansas 12/30/17 DNP Auburn 1/2/18 DNP Auburn 1/2/18 DNP Kentucky 1/6/18 DNP at Vanderbilt 1/9/18 DNP Texas A&M 1/13/18 DNP at Missouri 1/17/18 DNP at South Carolina 1/20/18 DNP at Iowa State 1/27/18 DNP LSU 1/31/18 DNP LSU 1/31/18 DNP Ole Miss 2/3/18 DNP at Alabama 2/10/18 DNP at Georgia 2/17/18 DNP at Georgia 2/17/18 DNP at Ole Miss 2/24/18 DNP <t< td=""><td>vs. Villanova</td><td>11/23/17</td><td></td><td></td><td></td><td></td><td></td><td></td><td>DNP</td><td></td><td></td><td></td><td></td><td></td><td></td><td></td><td></td><td></td><td></td></t<>	vs. Villanova	11/23/17							DNP										
at Georgia Tech 12/3/17 DNP Lipscomb 12/9/17 DNP North Carolina 12/17/17 DNP Furman 12/20/17 DNP at Wake Forest 12/23/17 DNP at Arkansas 12/30/17 DNP Auburn 1/2/18 DNP Kentucky 1/6/18 DNP at Anderbilt 1/9/18 DNP at Massouri 1/17/18 DNP at South Carolina 1/20/18 DNP at South Carolina 2/3/18 DNP at Iowa State 1/27/18 DNP at Iowa State 1/27/18 DNP at Iowa State 1/27/18 DNP at Kentucky 2/6/18 DNP at Gough DNP at Gough DNP at Iowa State 1/27/18 DNP at Iowa State 1/27/18 DNP at Iowa State 1/27/18 DNP at Gough DNP Union State 1/27/18 DNP at Gough DNP at Alabama 2/10/18 DNP south Carolina 2/3/18 DNP at Georgia 2/17/18 DNP at Georgia 2/17/18 DNP at Georgia 3/3/18 DNP at Mississippi State 2/24/18 DNP at Mississippi State 3/9/18 DNP at Mississispi State 3/9/18 DNP	vs. NC State	11/24/17							DNP										
Lipscomb 12/9/17	Mercer	11/29/17							DNP										
North Carolina 12/17/17 DNP Furman 12/20/17 DNP at Wake Forest 12/23/17 DNP at Arkansas 12/30/17 DNP Auburn 1/2/18 DNP Kentucky 1/6/18 DNP at Vanderbilt 1/9/18 DNP Texas A&M 1/13/18 DNP at Missouri 1/17/18 DNP at South Carolina 1/20/18 DNP Vanderbilt 1/23/18 DNP Vanderbilt 1/23/18 DNP at lowa State 1/27/18 DNP LSU 1/31/18 DNP Ole Miss 2/3/18 DNP at Kentucky 2/6/18 DNP at Kentucky 2/6/18 DNP South Carolina 2/13/18 DNP South Carolina 2/13/18 DNP at Georgia 2/17/18 DNP Florida 2/24/18 DNP at Ole Miss 2/24/18 DNP	at Georgia Tech	12/3/17							DNP										
Furman 12/20/17 DNP at Wake Forest 12/23/17 DNP at Arkansas 12/30/17 DNP Auburn 1/2/18 DNP Kentucky 1/6/18 DNP at Vanderbilt 1/9/18 DNP Texas A&M 1/13/18 DNP at South Carolina 1/20/18 DNP at South Carolina 1/20/18 DNP LSU 1/31/18 DNP DISSU 1/31/18 DNP LSU 1/31/18 DNP at Kentucky 2/6/18 DNP at Kentucky 2/6/18 DNP at Kentucky 2/6/18 DNP at Georgia 2/17/18 DNP at Georgia 3/3/18 DNP at ONP BONP BONP BONP BONP BONP BONP BONP B	Lipscomb	12/9/17							DNP										
at Wake Forest 12/23/17 DNP at Arkansas 12/30/17 DNP Auburn 1/2/18 DNP Kentucky 1/6/18 DNP Kentucky 1/6/18 DNP at Vanderbilt 1/9/18 DNP Texas A&M 1/13/18 DNP at Missouri 1/17/18 DNP at South Carolina 1/20/18 DNP Vanderbilt 1/23/18 DNP towas State 1/27/18 DNP LSU 1/31/18 DNP LSU 1/31/18 DNP Ole Miss 2/3/18 DNP at Kentucky 2/6/18 DNP at Alabama 2/10/18 DNP at Georgia 2/17/18 DNP South Carolina 2/13/18 DNP at Georgia 3/3/18 DNP at Mississippi State 2/27/18 DNP at Mississippi State 2/27/18 DNP at Mississippi State 2/27/18 DNP at Mississispi State 3/9/18 DNP at Mississispi State 3/9/18 DNP at Mississispi State 3/9/18 DNP	North Carolina	12/17/17							DNP										
at Arkansas 12/30/17 DNP Auburn 1/2/18 DNP Kentucky 1/6/18 DNP at Vanderbilt 1/9/18 DNP Texas A&M 1/13/18 DNP at South Carolina 1/20/18 DNP at Iowa State 1/27/18 DNP LSU 1/31/18 DNP LSU 1/31/18 DNP Ole Miss 2/3/18 DNP at Kentucky 2/6/18 DNP at Alabama 2/10/18 DNP at Georgia 2/17/18 DNP at Georgia 3/3/18 DNP at Mississispip State 2/27/18 DNP at Mississispip State 3/9/18 DNP	Furman	12/20/17							DNP										
Auburn 1/2/18 DNP Kentucky 1/6/18 DNP at Vanderbilt 1/9/18 DNP Texas A&M 1/13/18 DNP at Missouri 1/17/18 DNP at South Carolina 1/20/18 DNP Vanderbilt 1/23/18 DNP at Iowa State 1/27/18 DNP LSU 1/31/18 DNP Ole Miss 2/3/18 DNP at Kentucky 2/6/18 DNP at Alabama 2/10/18 DNP South Carolina 2/13/18 DNP at Georgia 2/17/18 DNP Florida 2/21/18 DNP at Ole Miss 2/24/18 DNP at Mississippi State 2/27/18 DNP georgia 3/3/18 DNP vs. Mississippi State 3/9/18 DNP	at Wake Forest	12/23/17							DNP										
Kentucky 1/6/18 DNP at Vanderbilt 1/9/18 DNP Texas A&M 1/13/18 DNP at Missouri 1/17/18 DNP at South Carolina 1/20/18 DNP Vanderbilt 1/23/18 DNP 4 I lowa State 1/27/18 DNP LSU 1/31/18 DNP Ole Miss 2/3/18 DNP at Kentucky 2/6/18 DNP at Alabama 2/10/18 DNP South Carolina 2/13/18 DNP at Georgia 2/21/18 DNP at Ole Miss 2/24/18 DNP at Ole Miss 2/24/18 DNP at Mississippi State 2/27/18 DNP Georgia 3/3/18 DNP vs. Mississippi State 3/9/18 DNP	at Arkansas	12/30/17							DNP										
at Vanderbilt 1/9/18 DNP Texas A&M 1/13/18 DNP at Missouri 1/17/18 DNP at South Carolina 1/20/18 DNP Vanderbilt 1/23/18 DNP At Iowa State 1/27/18 DNP CISU 1/31/18 DNP Ole Miss 2/3/18 DNP at Kentucky 2/6/18 DNP at Kentucky 2/6/18 DNP South Carolina 2/13/18 DNP South Carolina 2/13/18 DNP Florida 2/21/18 DNP at Ole Miss 2/3/18 DNP South Carolina 2/13/18 DNP at Georgia 2/17/18 DNP Florida 2/21/18 DNP at Ole Miss 2/24/18 DNP at Ole Miss 2/24/18 DNP at Ole Miss 2/24/18 DNP Briorida 2/21/18 DNP at Mississippi State 2/27/18 DNP at Mississippi State 2/27/18 DNP Georgia 3/3/18 DNP Georgia 3/3/18 DNP	Auburn	1/2/18							DNP										
Texas A&M 1/13/18 DNP at Missouri 1/17/18 DNP at South Carolina 1/20/18 DNP Vanderbilt 1/23/18 DNP at Iowa State 1/27/18 DNP LSU 1/31/18 DNP Ole Miss 2/3/18 DNP at Kentucky 2/6/18 DNP at Alabama 2/10/18 DNP South Carolina 2/13/18 DNP at Georgia 2/17/18 DNP Florida 2/21/18 DNP at Ole Miss 2/24/18 DNP at Mississippi State 2/27/18 DNP Georgia 3/3/18 DNP vs. Mississippi State 3/9/18 DNP	Kentucky	1/6/18							DNP										
at Missouri 1/17/18 DNP at South Carolina 1/20/18 DNP Vanderbilt 1/23/18 DNP at Iowa State 1/27/18 DNP LSU 1/31/18 DNP Cle Miss 2/3/18 DNP at Kentucky 2/6/18 DNP at Alabama 2/10/18 DNP South Carolina 2/13/18 DNP South Carolina 2/13/18 DNP Florida 2/21/18 DNP florida 2/21/18 DNP at Ole Miss 2/24/18 DNP at Georgia 3/3/18 DNP south Carolina 2/13/18 DNP Cle Miss 2/24/18 DNP Cle Miss 2/24/18 DNP Cle Miss 2/24/18 DNP At Mississippi State 2/27/18 DNP at Mississippi State 3/9/18 DNP sv. Mississippi State 3/9/18 DNP	at Vanderbilt	1/9/18							DNP										
at South Carolina 1/20/18 DNP Vanderbilt 1/23/18 DNP at Iowa State 1/27/18 DNP LSU 1/31/18 DNP Ole Miss 2/3/18 DNP at Kentucky 2/6/18 DNP at Alabama 2/10/18 DNP South Carolina 2/13/18 DNP South Carolina 2/13/18 DNP at Georgia 2/17/18 DNP at Ole Miss 2/24/18 DNP at Ole Miss 2/24/18 DNP south Carolina 2/13/18 DNP at Georgia 2/21/18 DNP at Ole Miss 2/24/18 DNP at Mississippi State 2/27/18 DNP georgia 3/3/18 DNP vs. Mississippi State 3/9/18 DNP	Texas A&M	1/13/18							DNP										
Vanderbilt 1/23/18 DNP at lowa State 1/27/18 DNP LSU 1/31/18 DNP Ole Miss 2/3/18 DNP at Kentucky 2/6/18 DNP at Alabama 2/10/18 DNP South Carolina 2/13/18 DNP at Georgia 2/17/18 DNP Florida 2/21/18 DNP at Ole Miss 2/24/18 DNP at Mississispipi State 2/27/18 DNP Georgia 3/3/18 DNP vs. Mississispipi State 3/9/18 DNP	at Missouri	1/17/18							DNP										
at lowa State 1/27/18 DNP LSU 1/31/18 DNP Ole Miss 2/3/18 DNP at Kentucky 2/6/18 DNP at Alabama 2/10/18 DNP South Carolina 2/13/18 DNP at Georgia 2/17/18 DNP at Ole Miss 2/24/18 DNP at Ole Miss 2/24/18 DNP at Ole Miss 2/24/18 DNP at Mississippi State 2/27/18 DNP georgia 3/3/18 DNP vs. Mississippi State 3/9/18 DNP	at South Carolina	1/20/18							DNP										
SU 1/31/18 DNP	Vanderbilt	1/23/18							DNP										
Ole Miss 2/3/18 DNP at Kentucky 2/6/18 DNP at Alabama 2/10/18 DNP South Carolina 2/13/18 DNP at Georgia 2/17/18 DNP Florida 2/21/18 DNP at Ole Miss 2/24/18 DNP at Mississippi State 2/27/18 DNP Georgia 3/3/18 DNP vs. Mississippi State 3/9/18 DNP	at Iowa State	1/27/18							DNP										
at Kentucky 2/6/18 DNP at Alabama 2/10/18 DNP South Carolina 2/13/18 DNP at Georgia 2/17/18 DNP Florida 2/21/18 DNP at Ole Miss 2/24/18 DNP at Mississippi State 2/27/18 DNP at Mississippi State 3/9/18 DNP vs. Mississippi State 3/9/18 DNP	LSU	1/31/18							DNP										
at Alabama 2/10/18 DNP South Carolina 2/13/18 DNP at Georgia 2/17/18 DNP Florida 2/21/18 DNP at Ole Miss 2/24/18 DNP at Mississippi State 2/27/18 DNP georgia 3/3/18 DNP vs. Mississippi State 3/9/18 DNP	Ole Miss	2/3/18							DNP										
South Carolina 2/13/18 DNP at Georgia 2/17/18 DNP Florida 2/21/18 DNP at Ole Miss 2/24/18 DNP at Mississippi State 2/27/18 DNP Georgia 3/3/18 DNP vs. Mississippi State 3/9/18 DNP	at Kentucky	2/6/18							DNP										
at Georgia 2/17/18 DNP Florida 2/21/18 DNP at Ole Miss 2/24/18 DNP at Mississippi State 2/27/18 DNP Georgia 3/3/18 DNP vs. Mississippi State 3/9/18 DNP	at Alabama	2/10/18							DNP										
Florida 2/21/18 DNP at Ole Miss 2/24/18 DNP at Mississippi State 2/27/18 DNP Georgia 3/3/18 DNP vs. Mississippi State 3/9/18 DNP	South Carolina	2/13/18							DNP										
at Ole Miss 2/24/18 DNP at Mississippi State 2/27/18 DNP Georgia 3/3/18 DNP vs. Mississippi State 3/9/18 DNP	at Georgia	2/17/18							DNP										
at Mississippi State 2/27/18 DNP Georgia 3/3/18 DNP vs. Mississippi State 3/9/18 DNP	Florida	2/21/18							DNP										
Georgia 3/3/18 DNP vs. Mississippi State 3/9/18 DNP	at Ole Miss	2/24/18							DNP										
vs. Mississippi State 3/9/18 DNP	at Mississippi State	2/27/18							DNP										
	Georgia	3/3/18							DNP										
vs. Arkansas 3/10/18 DNP	vs. Mississippi State	3/9/18							DNP										
	vs. Arkansas	3/10/18							DNP										

■ PRODUCTION TRACKER

	This Season
Scored 5+ Points	-
Scored 10+ Points	-
Had 5+ Rebounds	-
Had 10+ Rebounds	-
Had Multiple Blocks	-
Led the Vols in Blocks	-
Had 3+ Assists	-
Made Multiple 3-Pointers	-
Had a Positive Assist/TO Ratio) -
Had Multiple Dunks	-



	GP-GS	Min	Avg	FG-A	Pct	3FG-A	Pct	FT-A	Pct	Off-Def-Rebs	Avg	PF-FO	Ast	TO	Blk	Stl	Pts	Avg
2017-18	2-0	13	6.5	2-6	333	0-1	.000	0-0	.000	1-2-3	1.5	1-0	0	0	0	0	4	2.0

35 YVES PONS

FR Forward | 6-5 | 203 | Economics Fuveau, France | INSEP Academy



@PonsYves

Name pronounced: EEV POHNS

- Posted a fall GPA higher than 3.0 and thus earned the right to wear the VOLScholar patch on his jersey
- Recorded an all-around performance in win vs. Miss. State (2/27), tallying three points, three boards and one assist
- Hit a three in UT's win at Ole Miss (2/24); played in his 10th SEC game of the year
- Knocked down his first career 3-pointer and added a pair of assists in UT's win vs. Ole Miss (2/3)
- Saw significant playing time against South Carolina (1/20), posting two points, two boards and a block in 12 minutes of action off the bench
- Scored four points on a pair of dunks, including an alley-oop, to go along with two steals and a block in UT's win vs. Mercer (11/29)
- Arguably the most athletically gifted player on Tennessee's roster
- One of eight players named by Evan Daniels as the "best international newcomers in college basketball"
- Never took part in an organized weightlifting or strength training program before enrolling at UT
- Was born in Port-au-Prince, Haiti, and moved to France after being adopted at an early age (4-years-old)
- Attended the INSEP (National Institute of Sport and Physical Education) Academy in Paris; other notable INSEP basketball alums include Boris Diaw, Tony Parker and Ronny Turiaf
- He is Tennessee's first-ever men's basketball player from France and just the eighth international player in program history

SEASON/CAREER HIGHS

Points

Season 4 vs. Mercer (11/29/17)

Career Same

Rebounds

Season 3 at Mississippi State (2/27/18)

Career Same

Assists

Season 2 vs. Ole Miss (2/3/18)

Career Same

Blocks

Season 1 (2x), last at South Carolina (1/20/18)

Career Same

Steals

Season 2 vs. Mercer (11/29/17)

Career Same

Minutes

Season 12 at South Carolina (1/20/18)

Career Same

Field Goals Made

Season 2 vs. Mercer (11/29/17)

Career Same

Field Goals Attempted

Season 2 (3x), last at Mississippi State (2/27/18)

Career Same

3-Pt. Field Goals Made

Season 1(2x), last at Ole Miss (2/24/18)

Career Same

3-Pt. Field Goals Attempted

Season 1 (3x), last at Mississippi State (2/27/18)

Career Same

Free Throws Made

Season 1 at Mississippi State (2/27/18)

Career Same

Free Throws Attempted

Season 2 at Mississippi State (2/27/18)

Career Same

2017-18 GAME-BY-GAME STATS

OPPONENT	DATE	St	MIN	FG-FGA	PCT	3FG-FGA	PCT	FT-FTA	PCT	OFF	DEF	тот	PF	Α	T/O	BLK	STL	PTS
Presbyterian	11/10/17		4	0-1	.000	0-0	.000	0-0	.000	0	0	0	1	0	0	0	0	0
High Point	11/14/17							DNP										
vs. Purdue	11/22/17		1	0-0	.000	0-0	.000	0-0	.000	0	0	0	0	0	0	0	0	0
vs. Villanova	11/23/17							DNP										
vs. NC State	11/24/17		2	0-1	.000	0-0	.000	0-0	.000	1	0	1	0	0	0	0	0	0
Mercer	11/29/17		6	2-2	1.000	0-0	.000	0-0	.000	0	0	0	1	0	1	1	2	4
at Georgia Tech	12/3/17							DNP										
Lipscomb	12/9/17		3	0-0	.000	0-0	.000	0-0	.000	0	0	0	1	0	0	0	0	0
North Carolina	12/17/17							DNP										
Furman	12/20/17							DNP										
at Wake Forest	12/23/17		2	0-0	.000	0-0	.000	0-0	.000	0	0	0	0	0	0	0	0	0
at Arkansas	12/30/17							DNP										
Auburn	1/2/18							DNP										
Kentucky	1/6/18							DNP										
at Vanderbilt	1/9/18							DNP										
Texas A&M	1/13/18							DNP										
at Missouri	1/17/18							DNP										
at South Carolina	1/20/18		12	1-1	1.000	0-0	.000	0-0	.000	1	1	2	3	0	0	1	0	2
Vanderbilt	1/23/18		3	0-0	.000	0-0	.000	0-0	.000	0	0	0	1	0	1	0	1	0
at Iowa State	1/27/18		2	0-0	.000	0-0	.000	0-0	.000	0	0	0	0	0	0	0	0	0
LSU	1/31/18		3	0-0	.000	0-0	.000	0-0	.000	0	1	1	0	0	0	0	0	0
Ole Miss	2/3/18		10	1-1	1.000	1-1	1.000	0-0	.000	0	1	1	1	2	0	0	0	3
at Kentucky	2/6/18		5	0-0	.000	0-0	.000	0-0	.000	0	0	0	0	0	0	0	0	0
at Alabama	2/10/18		8	0-1	.000	0-0	.000	0-0	.000	1	0	1	0	1	1	0	0	0
South Carolina	2/13/18		4	0-0	.000	0-0	.000	0-0	.000	0	1	1	0	0	0	0	0	0
at Georgia	2/17/18		3	0-0	.000	0-0	.000	0-0	.000	0	1	1	0	0	0	0	0	0
Florida	2/21/18		3	0-0	.000	0-0	.000	0-0	.000	0	0	0	1	0	0	0	0	0
at Ole Miss	2/24/18		6	1-2	.500	1-1	1.000	0-0	.000	0	0	0	1	1	0	0	0	3
at Mississippi State	2/27/18		11	1-2	.500	0-1	.000	1-2	.000	0	3	3	1	1	0	0	0	3
Georgia	3/3/18		4	0-0	.000	0-0	.000	0-0	.000	0	1	1	0	0	0	0	0	0
vs. Mississippi State	3/9/18		4	0-0	.000	0-0	.000	0-0	.000	0	0	0	2	0	0	0	0	0
vs. Arkansas	3/10/18		8	0-0	.000	0-0	.000	0-0	.000	0	0	0	2	0	0	0	0	0

■ PRODUCTION TRACKER

This Spacon

	11112 2692011
Scored 5+ Points	-
Scored 10+ Points	-
Had 5+ Rebounds	-
Had Multiple Blocks	-
Led the Vols in Blocks	-
Made Multiple 3-Pointers	-
Had Multiple Steals	1
Led the Vols in Steals	2
Had a Positive Assist/TO Ratio	3
Had Multiple Dunks	1
Took Multiple Charges	-



CAREER STATS

Avg FG-A Pct 3FG-A Pct FT-A Pct Off-Def-Rebs Avg PF-FO Ast TO Blk Stl Pts Avg 2017-18 21-0 104 5.0 6-11 .545 2-3 667 1-2 500 3-9-12 15-0 15 0.6 5 3 2 3 0.7

5 ADMIRAL SCHOFIELD

JR Forward | 6-5 | 238 | Africana Studies Zion, III. | Zion-Benton Township HS



@admiralelite15

2018 Second-Team All-SEC

- After playing primarily in the post as an underclassman, he is logging major minutes at the No. 3 spot this season
- Second-team All-SEC honoree leads the Vols in rebounding (6.2 rpg) this year; paced UT on the boards in 15 games
- Reigning SEC co-POW ranked seventh in the SEC during league play with 6.7 rebounds per game
- He has made multiple 3-pointers in 21 games this season; his 54 threes are more than his first two seasons combined
- Recorded another strong performance with 16 points, seven boards and two assists in win over Arkansas (3/10)
- Tallied 13 points, eight boards and two steals in UT's win vs. Mississippi State (3/9) in the SEC Tournament
- Paced the Vols in scoring for the third game in a row with 23 points to help UT claim a share of the SEC Title vs. Georgia (3/3)
- Led UT to win at Mississippi State (2/27) with 24 points on 9-of-18 shooting and seven rebounds
- Finished with a career-high 25 points on 9-of-14 shooting and seven boards to lead the Vols past Ole Miss (2/24) • Capped off UT's win at Kentucky (2/6) with a fast-break dunk with four seconds left; finished with 12 points and six boards in 36 minutes of action
- Tied his career-high in points with 22 on 9-of-14 shooting to go along with nine boards to help the Vols beat Vandy (1/9)
- His older brother, O'Brien Schofield, played college football at Wisconsin before playing seven seasons in the NFL; O'Brien was a member of Seattle's 2014 Super Bowl XLVII championship team

SEASON/CAREER HIGHS

Points

Season 25 at Ole Miss (2/24/18) Career Same

Rebounds

Season 13 vs. Furman (12/20/17)

Career Same

Season 4 vs. Kentucky (1/6/18)

Career 4 (2x), last vs. Kentucky (1/6/18)

Season 2 vs. Texas A&M (1/13/18)

Career 2 (3x), last vs. Texas A&M (1/13/18)

Season 4 vs. Kentucky (1/6/18)

Career Same

Season 36 at Kentucky (2/6/18)

Career Same

Field Goals Made

Season 9 (3x), last at Mississippi State (2/27/18) Career 9 (4x), last at Mississippi State (2/27/18)

Field Goals Attempted

Season 18 at Mississippi State (2/27/18)

Career 19 at Auburn (1/2/16)

3-Pt. Field Goals Made

Season 4 at Arkansas (12/30/17)

Career Same

3-Pt. Field Goals Attempted

Season 7 (2x), last vs. Georgia (3/3/18) Career 7 (3x), last vs. Georgia (3/3/18)

Free Throws Made

Season 6 (2x), last at Mississippi State (2/27/18)

Career 7 vs. Missouri (2/18/17)

Free Throws Attempted

Season 7 (3x), last at Mississippi State (2/27/18)

Career 10 vs. Missouri (2/18/17)

2017-18 GAME-BY-GAME STATS

OPPONENT	DATE	St	MIN	FG-FGA	PCT	3FG-FGA	PCT	FT-FTA	PCT	OFF	DEF	тот	PF	Α	T/O	BLK	STL	PTS
Presbyterian	11/10/17	f	20	8-12	.667	2-3	.667	4-5	.800	1	4	5	0	1	1	0	2	22
High Point	11/14/17	f	20	4-7	.571	2-4	.500	4-4	1.000	0	6	6	3	2	2	0	0	14
vs. Purdue	11/22/17	f	34	4-13	.307	1-5	.200	1-1	1.000	3	4	7	4	1	0	1	2	10
vs. Villanova	11/23/17	f	25	6-13	.462	2-5	.400	2-3	.667	1	2	3	3	1	0	0	2	16
vs. NC State	11/24/17	f	22	0-6	.000	0-2	.000	0-0	.000	1	0	1	5	1	2	0	1	0
Mercer	11/29/17		17	4-6	.667	2-2	1.000	0-0	.000	2	1	3	3	0	3	1	0	10
at Georgia Tech	12/3/17	f	21	2-8	.250	2-4	.500	4-4	1.000	1	4	5	4	2	5	0	0	10
Lipscomb	12/9/17	f	28	5-9	.556	2-4	.500	1-3	.333	0	6	6	2	1	2	1	0	13
North Carolina	12/17/17	f	26	3-13	.231	2-6	.333	2-2	1.000	1	1	2	4	0	3	0	0	10
Furman	12/20/17	f	26	5-12	.417	1-4	.250	1-2	.500	2	11	13	3	3	3	0	2	12
at Wake Forest	12/23/17	f	26	6-9	.667	2-3	.667	0-2	.000	2	4	6	2	1	2	0	1	14
at Arkansas	12/30/17	f	27	4-10	.400	4-6	.667	4-4	1.000	0	7	7	5	1	2	0	0	16
Auburn	1/2/18	f	29	3-10	.300	1-5	.200	6-7	.857	3	3	6	5	2	3	1	1	13
Kentucky	1/6/18	f	33	8-13	.615	3-7	.429	1-1	1.000	3	6	9	3	4	2	1	4	20
at Vanderbilt	1/9/18	f	31	9-14	.643	3-4	.750	1-2	.500	4	5	9	2	1	1	0	1	22
Texas A&M	1/13/18	f	31	4-12	.333	2-6	.333	2-3	.667	4	4	8	3	3	1	2	2	12
at Missouri	1/17/18	f	32	4-10	.400	2-6	.333	1-2	.500	0	5	5	2	0	1	0	2	11
at South Carolina	1/20/18	f	32	5-7	.714	2-4	.500	0-0	.000	1	3	4	2	3	3	0	2	12
Vanderbilt	1/23/18	f	27	2-6	.333	0-1	.000	3-4	.750	1	5	6	5	2	0	0	1	7
at Iowa State	1/27/18	f	22	3-12	.250	2-6	.333	2-2	1.000	2	5	7	4	3	1	0	1	10
LSU	1/31/18	f	18	2-6	.333	2-3	.667	0-0	.000	1	7	8	5	2	3	0	0	6
Ole Miss	2/3/18	f	28	6-12	.500	3-6	.500	0-0	.000	3	9	12	2	1	0	1	1	15
at Kentucky	2/6/18	f	36	6-16	.375	0-6	.000	0-0	.000	2	4	6	2	1	1	1	1	12
at Alabama	2/10/18	f	23	2-8	.250	1-3	.333	2-4	.500	0	7	7	1	0	2	0	1	7
South Carolina	2/13/18	f	34	6-9	.667	1-3	.333	0-2	.000	1	3	4	3	2	2	0	1	13
at Georgia	2/17/18	f	31	5-13	.385	1-5	.200	0-0	.000	1	3	4	4	1	0	0	1	11
Florida	2/21/18	f	34	7-17	.412	1-4	.250	1-1	1.000	3	5	8	1	3	1	1	1	16
at Ole Miss	2/24/18	f	35	9-14	.643	2-4	.500	5-7	.714	3	4	7	2	3	4	0	0	25
at Mississippi State	2/27/18	f	33	9-18	.500	0-2	.000	6-7	.857	1	6	7	3	0	2	1	0	24
Georgia	3/3/18	f	33	8-16	.500	2-7	.286	5-6	.833	2	1	3	2	2	0	0	0	23
vs. Mississippi State	3/9/18	f	32	4-12	.333	2-6	.333	3-4	.750	1	7	8	0	1	2	0	2	13
vs. Arkansas	3/10/18	f	27	6-13	.462	2-2	1.000	2-2	1.000	0	7	7	4	2	2	1	0	16

PRODUCTION TRACKER

	Last Season	This Season	Career
Scored 10+ Points	9	28	51
Scored 15+ Points	7	11	23
Scored 20+ Points	-	6	7
Led the Vols in Scoring	3	5	8
Had 5+ Rebounds	12	25	48
Led the Vols in Rebounds	4	15	22
Had a Double-Double	1	2	3
Had Multiple Blocks	1	2	4
Led the Vols in Blocks	1	5	8
Made Multiple 3-Pointers	3	21	30
Had Multiple Dunks	1	2	3
Drew Multiple Charges	-	-	1



	GP-GS	Min	Avg	FG-A	Pct	3FG-A	Pct	FT-A	Pct	Off-Def-Rebs	Avg	PF-FO	Ast	TO	Blk	Stl	Pts	Avg
2015-16	32-22	598	18.7	92-207	.444	25-83	.301	35-39	.897	43-86-129	4.0	88-2	29	22	10	12	244	7.6
2016-17	28-1	533	19.0	78-172	.453	21-54	.389	53-68	.779	26-98-124	4.4	65-2	21	32	5	9	230	8.2
2017-18	32-31	893	27.9	159-356	.447	54-138	.391	63-84	.750	50-149-199	6.2	93-5	50	56	12	32	435	13.6
TOTAL	92-54	2024	22.0	329-735	.448	100-275	.364	151-191	.791	119-333-452	4.9	246-9	100	110	27	53	909	9.9

1 LAMONTÉ TURNER

RS-So. Guard | 6-1 | 183 | Communication Studies Florence, Ala. | IMG Academy (Fla.)



@LTurn1

2018 Co-SEC Sixth Man of the Year First name pronounced: luh-MAHN-tay

Led the SEC in FT shooting (.940; 47-50) and 3FG shooting (.452; 38-84) during league play

- 57 percent of his career field goals have been made from beyond the 3-point line; paced the offense nine times this season
- Authored a streak of 130+ consecutive minutes played without committing a turnover, dating from the first
- half at South Carolina on Jan. 20 to the first half of UT's win at Kentucky on Feb. 6.
- Has notched three of UT's highest scoring efforts this season (24 at Georgia Tech; 25 vs. Auburn; 25 at South Carolina)
- Posted a team-high 15 points, eight rebounds and a career-high four steals to lead UT to a win over Miss. State (3/9)
- Scored all nine of his points vs. Georgia (3/3) on treys to help UT close the title-clinching-win on a 20-12 run
 Drained the decisive go-ahead 3-pointer with 26 seconds left to play at Kentucky (2/6); led UT with 16 points
- Scored 14 of his 20 points in the second half at lowa State (1/27), while knocking down a season-high six treys
- Sparked Tennessee's offense with 25 points on 6-of-9 shooting in win at South Carolina (1/20)
- Dropped a career-high 25 points behind a perfect 13-for-13 performance from the charity stripe vs. Auburn (1/2)
- Totaled 17 points behind four 3-pointers in win vs. #18 Purdue (11/22), inlcuding a clutch trey with 5.1 seconds remaining in regulation to tie the game and force overtime

SEASON/CAREER HIGHS

Points

Season 25 (2x), last at South Carolina (1/20/18) Career Same

Rebounds

Season 9 vs. North Carolina (12/17/17)

Career Same

Assists

Season 5 (2x), last vs. Kentucky (1/6/18) Career 6 vs. Mississippi State (1/21/17)

Blocks

Season 1 (2x), vs. Villanova (11/23/17) Career 1 (8x), last vs. Villanova (11/23/17)

Steals

Season 4 vs. Mississippi State (3/9/18)

Career Same

Minutes

Season 33 vs. Purdue (11/22/17)

Career Same

Field Goals Made

Season 7 at Iowa State (1/27/18) Career 8 vs. Presbyterian (12/6/16)

Field Goals Attempted

Season 13 at Iowa State (1/27/18) Career 15 at Ole Miss (1/17/17)

3-Pt. Field Goals Made

Season 6 at Iowa State (1/27/18) Career 7 vs. Presbyterian (12/6/16)

3-Pt. Field Goals Attempted

Season 9 at Iowa State (1/27/18) Career 11 vs. Presbyterian (12/6/16)

Free Throws Made

Season 13 vs. Auburn (1/2/18)

Career Same

Free Throws Attempted

Season 13 vs. Auburn (1/2/18)

Career Same

2017-18 GAME-BY-GAME STATS

OPPONENT	DATE	St	MIN	FG-FGA	PCT	3FG-FGA	PCT	FT-FTA	PCT	OFF	DEF	TOT	PF	Α	T/O	BLK	STL	PTS
Presbyterian	11/10/17		15	0-2	.000	0-2	.000	0-0	.000	1	2	3	1	2	1	0	0	0
High Point	11/14/17		17	6-11	.545	4-7	.571	0-0	.000	0	0	0	3	1	2	1	0	16
vs. Purdue	11/22/17		33	6-12	.500	4-8	.500	1-1	1.000	2	3	5	1	2	2	0	0	17
vs. Villanova	11/23/17		29	1-9	.111	0-3	.000	2-3	.667	1	1	2	3	5	5	1	2	4
vs. NC State	11/24/17		21	1-4	.250	1-2	.500	2-2	1.000	0	2	2	3	2	5	0	1	5
Mercer	11/29/17		17	3-5	.600	3-5	.600	0-0	.000	0	1	1	3	2	0	0	0	9
at Georgia Tech	12/3/17		28	6-12	.500	3-8	.375	9-9	1.000	0	3	3	2	2	0	0	1	24
Lipscomb	12/9/17		22	3-10	.300	0-3	.000	1-2	.500	1	2	3	3	3	2	0	1	7
North Carolina	12/17/17		24	1-8	.125	0-5	.000	0-1	.000	2	7	9	0	1	2	0	0	2
Furman	12/20/17		17	2-9	.222	0-4	.000	0-0	.000	1	6	7	1	2	2	0	2	4
at Wake Forest	12/23/17		26	2-10	.200	1-7	.143	0-0	.000	1	4	5	3	2	1	0	1	5
at Arkansas	12/30/17		21	4-9	.444	2-6	.333	0-0	.000	0	2	2	2	2	1	0	0	10
Auburn	1/2/18		21	5-8	.625	2-4	.500	13-13	1.000	2	2	4	5	1	1	0	0	25
Kentucky	1/6/18		30	2-11	.181	2-8	.250	5-7	.714	0	4	4	1	5	1	0	0	11
at Vanderbilt	1/9/18		26	0-3	.000	0-2	.000	6-6	1.000	0	3	3	2	1	0	0	0	6
Texas A&M	1/13/18		17	3-7	.429	1-3	.333	0-0	.000	0	2	2	1	0	0	0	1	7
at Missouri	1/17/18		12	1-6	.167	1-5	.200	0-0	.000	0	0	0	0	0	0	0	1	3
at South Carolina	1/20/18		32	6-9	.667	3-3	1.000	10-10	1.000	0	6	6	2	2	2	0	1	25
Vanderbilt	1/23/18		27	3-9	.333	1-3	.333	0-0	.000	0	3	3	1	3	0	0	1	7
at Iowa State	1/27/18		31	7-13	.538	6-9	.667	0-0	.000	1	4	5	0	2	0	0	1	20
LSU	1/31/18		27	4-9	.444	1-6	.167	3-3	1.000	0	1	1	1	2	0	0	1	12
Ole Miss	2/3/18		21	6-8	.750	5-6	.833	0-0	.000	1	1	2	3	4	0	0	0	17
at Kentucky	2/6/18		31	6-10	.600	4-7	.571	0-0	.000	0	2	2	3	0	3	0	0	16
at Alabama	2/10/18		24	1-4	.250	1-3	.333	2-3	.667	0	1	1	1	1	3	0	1	5
South Carolina	2/13/18		25	3-6	.500	2-5	.400	0-0	.000	0	5	5	4	2	2	0	1	8
at Georgia	2/17/18		26	4-12	.333	4-8	.500	2-2	1.000	1	2	3	5	2	1	0	0	14
Florida	2/21/18		30	2-4	.500	1-1	1.000	0-0	.000	0	5	5	2	0	1	0	0	5
at Ole Miss	2/24/18		28	3-11	.273	3-7	.429	4-4	1.000	0	3	3	0	3	1	0	0	13
at Mississippi State	2/27/18		29	4-4	1.000	2-2	1.000	2-2	1.000	0	2	2	3	4	2	0	0	12
Georgia	3/3/18		29	3-7	.429	3-5	.600	0-0	.000	1	2	3	2	2	0	0	1	9
vs. Mississippi State	3/9/18		30	6-13	.462	1-5	.200	2-5	.400	3	5	8	1	1	1	0	4	15
vs. Arkansas	3/10/18		26	3-7	.429	3-6	.500	0-0	.000	0	2	2	2	4	1	0	2	9

■ PRODUCTION TRACKER


	Last Season	This Season	Career
Scored 10+ Points	11	15	26
Scored 15+ Points	4	9	13
Scored 20+ Points	1	4	5
Led the Vols in Scoring	3	9	12
Had 5+ Assists	5	2	7
Led the Vols in Assists	11	2	13
Had a Double-Double	-	-	-
Had Multiple Steals	4	4	8
Had 3+ Steals	2	1	3
Led the Vols in Steals	5	8	13
Made Multiple 3-Pointers	10	17	27
Had a Positive Assist/TO Ratio	18	16	34



	GP-GS	Min	Avg	FG-A	Pct	3FG-A	Pct	FT-A	Pct	Off-Def-Rebs	Avg	PF-FO	Ast	TO	Blk	Stl	Pts	Avg
2015-16								REDSHIR	T									
2016-17	32-6	663	20.7	76-214	.355	41-125	.328	70-91	.769	10-71-81	2.5	67-0	86	55	6	19	263	8.2
2017-18	32-0	792	24.8	107-262	.408	64-158	.405	64-73	.877	18-88-106	3.3	64-2	65	42	2	23	342	10.7
TOTAL	64-6	1455	22.7	183-476	.384	105-283	.371	134-164	.817	28-159-187	2.9	131-2	151	97	8	42	605	9.5

15 DERRICK WALKER JR.

FR Forward | 6-8 | 238 | Communication Studies Kansas City, Mo. | Sunrise Christian Academy



@derric_k

• While defense and rebounding are his main areas of focus, he shot .679 (19-of 28) during SEC play

- Dropped seven points on 3-of-3 shooting and grabbed two boards in 15 minutes played at Mississippi State (2/27)
- Posted five points, seven boards, one assist and one steal in 22 minutes of play at Ole Miss (2/24)
- Missed his first game of the year against Florida (2/21) after being held out with an injury
- Tallied season highs in rebounds (7) and blocks (2) to go with four points at Alabama (2/10)
- Recorded five points, six rebounds and a pair of assists in 14 minutes of action against LSU (1/31)
- Stepped up big in UT's win over South Carolina (1/20), posting 10 points on 5-of-5 shooting to go along wih four boards and a block in 25 minutes of action
- Played his AAU ball for MoKan Elite on the Nike EYBL circuit during the summer of 2016, helping that squad win the prestigious Nike Peach Jam championship in July; was teammates with Missouri freshman Michael Porter Jr. and National Freshman of the Year candidate Trae Young of Oklahoma
- On track to become the first Missouri native ever to letter for the Vols

SEASON/CAREER HIGHS

Points

Season 10 at South Carolina (1/20/18)

Career Same

Rebounds

Season 7 (2x), last at Ole Miss (2/24/18)

Career Same

Assists

Season 2 (2x), last vs. LSU (1/31/18)

Career Same

Blocks

Season 2 at Alabama (2/10/18)

Career Same

Steals

Season 1(2x), last at Ole Miss (2/24/18)

Career Same

Minutes

Season 25 at South Carolina (1/20/18)

Career Same

Field Goals Made

Season 5 at South Carolina (1/20/18)

Career Same

Field Goals Attempted

Season 5 (2x), last at Ole Miss (2/24/18)

Career Same

3-Pt. Field Goals Made

Season -

Career -

3-Pt. Field Goals Attempted

Season -Career -

Free Throws Made

Season 3 vs. Vanderbilt (1/23/18)

Career Same

Free Throws Attempted

Season 4 (2x), last at Ole Miss (2/24/18)

Career Same

2017-18 GAME-BY-GAME STATS

OPPONENT	DATE	St	MIN	FG-FGA	PCT	3FG-FGA	PCT	FT-FTA	PCT	OFF	DEF	TOT	PF	Α	T/O	BLK	STL	PTS
Presbyterian	11/10/17		10	2-3	.667	0-0	.000	1-2	.500	1	0	1	3	0	2	0	1	5
High Point	11/14/17		9	0-2	.000	0-0	.000	0-1	.000	2	3	5	0	1	1	1	0	0
vs. Purdue	11/22/17		9	1-3	.333	0-0	.000	0-0	.000	1	1	2	3	0	1	1	0	2
vs. Villanova	11/23/17		4	0-0	.000	0-0	.000	0-0	.000	0	1	1	2	0	0	0	0	0
vs. NC State	11/24/17		9	1-2	.500	0-0	.000	0-0	.000	1	1	2	3	0	1	1	0	2
Mercer	11/29/17		8	1-1	1.000	0-0	.000	0-0	.000	0	2	2	2	0	0	0	0	2
at Georgia Tech	12/3/17		14	1-2	.500	0-0	.000	0-0	.000	2	1	3	2	0	1	1	0	2
Lipscomb	12/9/17		6	0-0	.000	0-0	.000	0-0	.000	0	2	2	1	0	0	0	0	0
North Carolina	12/17/17		6	0-0	.000	0-0	.000	0-0	.000	1	1	2	0	0	0	0	0	0
Furman	12/20/17		2	0-0	.000	0-0	.000	0-0	.000	0	0	0	0	0	0	0	0	0
at Wake Forest	12/23/17		11	1-2	.500	0-0	.000	1-2	.500	1	2	3	3	2	2	0	0	3
at Arkansas	12/30/17		6	1-1	1.000	0-0	.000	0-0	.000	1	2	3	0	1	1	0	0	2
Auburn	1/2/18		2	0-0	.000	0-0	.000	0-0	.000	0	2	2	0	0	1	0	0	0
Kentucky	1/6/18		2	0-0	.000	0-0	.000	0-0	.000	0	0	0	0	0	3	0	0	0
at Vanderbilt	1/9/18		2	0-0	.000	0-0	.000	0-0	.000	0	0	0	0	0	1	0	0	0
Texas A&M	1/13/18		3	0-0	.000	0-0	.000	0-0	.000	0	2	2	1	0	0	0	0	0
at Missouri	1/17/18		9	2-2	1.000	0-0	.000	0-0	.000	1	0	1	1	0	0	0	0	4
at South Carolina	1/20/18		25	5-5	1.000	0-0	.000	0-2	.000	1	3	4	3	0	1	1	0	10
Vanderbilt	1/23/18		17	1-2	.500	0-0	.000	3-4	.750	4	2	6	2	0	0	0	0	5
at Iowa State	1/27/18		9	0-0	.000	0-0	.000	0-0	.000	0	0	0	2	0	1	0	0	0
LSU	1/31/18		14	2-2	1.000	0-0	.000	1-2	.500	1	5	6	1	2	0	0	0	5
Ole Miss	2/3/18		7	1-2	.500	0-0	.000	0-0	.000	1	1	2	0	0	0	0	0	2
at Kentucky	2/6/18		6	0-0	.000	0-0	.000	0-0	.000	1	0	1	0	0	0	0	1	0
at Alabama	2/10/18		15	2-3	.667	0-0	.000	0-0	.000	3	4	7	3	0	1	2	0	4
South Carolina	2/13/18		5	0-1	.000	0-0	.000	1-2	.500	1	1	2	1	0	2	0	0	1
at Georgia	2/17/18		5	0-1	.000	0-0	.000	0-0	.000	0	0	0	2	0	1	0	0	0
Florida	2/21/18							INJ										
at Ole Miss	2/24/18		22	2-5	.400	0-0	.000	1-4	.250	1	6	7	2	1	0	0	1	5
at Mississippi State	2/27/18		15	3-3	1.000	0-0	.000	1-2	.500	0	2	2	2	1	0	0	0	7
Georgia	3/3/18		6	0-1	.000	0-0	.000	0-0	.000	0	0	0	2	0	1	0	0	0
vs. Mississippi State			10	0-1	.000	0-0	.000	1-2	.500	4	0	4	0	0	0	0	0	1
vs. Arkansas	3/10/18		9	0-0	.000	0-0	.000	0-0	.000	0	0	0	1	0	0	0	0	0

■ PRODUCTION TRACKER

	This Season
Scored 5+ Points	6
Scored 10+ Points	1
Led the Vols in Scoring	-
Had 5+ Rebounds	5
Had 10+ Rebounds	-
Led the Vols in Rebounds	3
Had Multiple Assists	-
Had Multiple Steals	-
Had Multiple Blocks	1
Led the Vols in Blocks	2
Had Multiple Dunks	-
Drew Multiple Charges	-



CAREER STATS

Off-Def-Rebs Avg Avg FG-A Pct 3FG-A Pct FT-A Pct PF-FO Ast TO Blk Stl Pts Avg 2017-18 31-0 277 8.9 .400 26-44 .591 0-0 000 10-25 28-44-72 42-0 21 23 8 2.0

2 GRANT WILLIAMS

SO Forward | 6-7 | 241 | Business Administration Charlotte, N.C. | Providence Day School



SEASON/CAREER HIGHS

Points

Season 37 at Vanderbilt (1/9/18) Career Same

Saireer Sairie

Rebounds

Season 12 vs. High Point (11/14/17) Career 14 at LSU (3/1/17)

Assists

Season 4 (4x), last at Mississippi State (2/27/18)

Career 6 vs. Kentucky (1/24/17)

Blocks

Season 3 (5x), last at Ole Miss (2/24/18) Career 6 at Texas A&M (12/29/16)

Steals

Season 2 (3x), last at Missouri (1/17/18) Career 4 at South Carolina (2/25/17)

Minutes

Season 35 (3x), last at Missouri (1/17/18)

Career Same

Field Goals Made

Season 12 at Vanderbilt (1/9/18)

Career Same

Field Goals Attempted

Season 20 at Vanderbilt (1/9/18)

Career Same

3-Pt. Field Goals Made

Season 2 vs. Purdue (11/22/17)

Career 2 (2x), last vs. Purdue (11/22/17)

3-Pt. Field Goals Attempted

Season 4 vs. Purdue (11/22/17)

Career 4 (2x), last vs. Purdue (11/22/17)

Free Throws Made

Season 13 at Vanderbilt (1/9/18)

Career Same

Free Throws Attempted

Season 15 at Vanderbilt (1/9/18)

Career Same

@GrWill2

2018 SEC Player of the Year

- Team's top scorer has started each of UT's last 61 games—the longest active streak on the team
- SEC Player of the Year honoree ranked ninth in the SEC in scoring (16.1 ppg) and ninth in shooting percentage (.463) during league play despite being regularly double-teamed; scored 20-plus in five contests
- Recorded first double-double of the season with 10 points and 11 rebounds in win vs. Mississippi State (3/9)
- First-team All-SEC honoree scored 22 points in win vs. Georgia (3/3) to clinch a share of the SEC Title for the Vols
- Posted 23 points on 8-of-13 shooting and six boards in win vs. Florida (2/21); scored 11 of UT's final 18 points
- Hit a challenged layup with 11 seconds left to give Tennessee a 3-point lead vs. South Carolina (2/13); finished with a game-high 22 points on 7-of-10 shooting, five rebounds and two blocks
- Lifted the Vols to a road win at Vanderbilt (1/9) behind a career-high 37 points on 12-of-20 shooting from the floor, marking the most points by a Vol since SEC Player of the Year Ron Slay scored 38 vs. New Mexico on Jan. 4, 2003
- Paced the Vols in scoring (18.7 ppg), assists (3.0 apg) and blocks (2.0 bpg) while ranking second on the squad in rebounding (7.3 rpg) during the Battle 4 Atlantis tournament
- His 402 total points last season ranked sixth all-time among Tennessee freshmen, trailing Bernard King (661), Allan Houston (609), Tobias Harris (521), Ernie Grunfeld (453) and Chris Lofton (410)

2017-18 GAME-BY-GAME STATS

OPPONENT	DATE	St	MIN	FG-FGA	PCT	3FG-FGA	PCT	FT-FTA	PCT	OFF	DEF	TOT	PF	Α	T/O	BLK	STL	PTS
Presbyterian	11/10/17	f	21	4-8	.500	0-2	.000	6-8	.750	1	6	7	4	3	1	0	0	14
High Point	11/14/17	f	25	2-9	.222	0-2	.000	4-6	.667	4	8	12	1	2	2	2	2	8
vs. Purdue	11/22/17	f	30	8-18	.444	2-4	.500	4-4	1.000	4	4	8	4	2	2	1	0	22
vs. Villanova	11/23/17	f	33	9-16	.563	0-1	.000	2-3	.667	3	5	8	5	3	2	2	0	20
vs. NC State	11/24/17	f	27	5-12	.417	0-1	.000	4-8	.500	2	4	6	4	4	0	3	2	14
Mercer	11/29/17	f	30	8-15	.533	0-2	.000	5-6	.833	1	2	3	2	4	2	2	1	21
at Georgia Tech	12/3/17	f	24	5-9	.556	0-0	.000	1-2	.500	1	5	6	5	1	3	2	0	11
Lipscomb	12/9/17	f	27	6-11	.545	0-1	.000	7-7	1.000	2	6	8	3	2	4	3	1	19
North Carolina	12/17/17	f	26	7-15	.467	0-0	.000	1-2	.500	1	3	4	4	0	2	2	1	15
Furman	12/20/17	f	35	7-11	.636	0-0	.000	0-1	.000	4	4	8	2	3	3	1	0	14
at Wake Forest	12/23/17	f	23	4-6	.667	1-2	.500	2-3	.667	0	3	3	3	0	2	0	0	11
at Arkansas	12/30/17	f	34	5-13	.385	0-1	.000	2-4	.500	3	3	6	5	1	2	2	1	12
Auburn	1/2/18	f	33	8-15	.533	0-1	.000	6-9	.667	4	4	8	4	0	3	1	0	22
Kentucky	1/6/18	f	35	7-13	.538	0-0	.000	4-5	.800	4	4	8	4	4	3	1	1	18
at Vanderbilt	1/9/18	f	33	12-20	.600	0-1	.000	13-15	.867	2	5	7	2	2	2	3	0	37
Texas A&M	1/13/18	f	33	3-13	.231	0-0	.000	3-4	.750	2	3	5	2	2	2	1	1	9
at Missouri	1/17/18	f	35	5-12	.417	0-1	.000	5-6	.833	1	4	5	5	1	4	1	2	15
at South Carolina	1/20/18	f	31	4-9	.444	0-1	.000	6-7	.857	0	2	2	1	0	0	2	1	14
Vanderbilt	1/23/18	f	30	3-8	.375	0-0	.000	12-14	.857	1	2	3	3	3	4	0	0	18
at Iowa State	1/27/18	f	29	3-9	.333	0-1	.000	3-5	.600	2	8	10	4	2	2	0	0	9
LSU	1/31/18	f	22	7-13	.538	0-0	.000	2-5	.400	3	3	6	1	3	2	0	1	16
Ole Miss	2/3/18	f	22	6-11	.545	0-0	.000	5-7	.714	0	4	4	3	2	1	0	1	17
at Kentucky	2/6/18	f	28	1-3	.333	0-0	.000	8-10	.800	1	2	3	4	2	2	1	0	10
at Alabama	2/10/18	f	24	5-12	.417	0-1	.000	6-7	.857	4	0	4	2	1	1	1	0	16
South Carolina	2/13/18	f	34	7-10	.700	0-0	.000	8-9	.888	2	3	5	3	1	1	2	0	22
at Georgia	2/17/18	f	25	1-8	.125	0-0	.000	3-6	.500	3	1	4	5	0	2	3	1	5
Florida	2/21/18	f	26	8-13	.615	0-1	.000	7-8	.875	1	5	6	4	1	2	0	0	23
at Ole Miss	2/24/18	f	20	3-10	.300	0-1	.000	0-0	.000	2	3	5	4	1	1	3	0	6
at Mississippi State	2/27/18	f	30	2-3	.667	0-0	.000	4-6	.667	1	6	7	2	4	3	1	1	8
Georgia	3/3/18	f	27	7-17	.412	0-1	.000	8-8	1.000	0	3	3	5	0	1	1	0	22
vs. Mississippi State	3/9/18	f	33	3-12	.250	0-0	.000	4-7	.571	6	5	11	3	1	4	0	0	10
vs. Arkansas	3/10/18	f	28	2-5	.400	0-0	.000	8-9	.889	3	2	5	3	4	2	1	0	12

■ PRODUCTION TRACKER

	Last Season	This Season	Career
Scored 10+ Points	20	26	46
Scored 15+ Points	11	16	27
Scored 20+ Points	3	8	11
Led the Vols in Scoring	9	12	21
Had 5+ Rebounds	21	22	43
Had 10+ Rebounds	5	3	8
Led the Vols in Rebounds	12	9	21
Had Multiple Assists	10	18	28
Had Multiple Steals	7	3	10
Had Multiple Blocks	16	13	29
Led the Vols in Blocks	18	15	33
Had Multiple Dunks	-	2	2



	GP-GS	Min	Avg	FG-A	Pct	3FG-A	Pct	FT-A	Pct	Off-Def-Rebs	Avg	PF-FO	Ast	TO	Blk	Stl	Pts	Avg
2016-17	32-29	814	25.4	132-262	.504	12-32	.375	126-189	.667	94-95-189	5.9	105-6	36	62	61	26	402	12.6
2017-18	32-32	913	28.5	167-359	.465	3-25	.120	153-201	.761	68-122-190	5.9	106-6	59	67	42	17	490	15.3
TOTAL	64-61	1727	27.0	299-621	.481	15-57	.263	279-390	.715	162-217-379	5.9	211-12	95	129	103	43	892	13.9

12 BRAD WOODSON

JR Guard | 6-1 | 180 | Kinesiology Murfreesboro, Tenn. | Riverdale HS



SEASON/CAREER HIGHS

Points

Season -

Career 5 vs. Presbyterian (12/6/16)

Rebounds

Season -

Career 3 at South Carolina (2/24/16)

Assists

Season

Career 1 (4x), last vs. Missouri (2/18/17)

Blocks

Season -

Career 1 vs. Missouri (2/18/17)

Steals

Season

Career 1 (2x), last vs. Presbyterian (12/6/16)

Minutes

Season 4 vs. Presbyterian (11/10/17) Career 18 at South Carolina (2/24/16)

Field Goals Made

Season

Career 1 (4x), last vs. Missouri (2/18/17)

Field Goals Attempted

Season

Career 5 at South Carolina (2/24/16)

3-Pt. Field Goals Made

Season

Career 1 (2x), last vs. Presbyterian (12/6/16)

3-Pt. Field Goals Attempted

Season ·

Career 5 at South Carolina (2/24/16)

Free Throws Made

Season

Career 2 (2x), last vs. Presbyterian (12/6/16)

Free Throws Attempted

Season

Career 2 (2x), last vs. Presbyterian (12/6/16)

@Bwoodson 12

- Knows how to play every position on the court (assignments, responsibilities, etc.)
- Has appeared in two games this season
- The lowa State student section led chants of "We Want Brad," "Free Brad," and "Let Brad Loose" during UT's drubbing of the Cyclones (1/27) in the Big 12/SEC Challenge
- Logged a career-high 18 minutes at South Carolina as a freshman
- Was named to the 2015-16 First-Year SEC Academic Honor Roll
- Was a 1,000-point scorer at Riverdale High School, where his father, Kevin, was the varsity head coach
- Earned first-team *Murfreesboro Daily News Journal* All-Area Team honors as a high school senior in 2015 after averaging 15.8 points per game
- Also played third base for Riverdale's varsity baseball team, which won district, region and substate championships when he was a junior in 2014 (32 total wins)
- Had perfect attendance from kindergarten through high school
- Volunteers as a middle school mentor and Sunday school teacher at his church in Knoxville
- Big fan of the Chicago Cubs

2017-18 GAME-BY-GAME STATS

Presbyterian 11/10/17	OPPONENT	DATE	St	MIN	FG-FGA	PCT	3FG-FGA	PCT	FT-FTA	PCT	OFF	DEF	TOT	PF	Α	T/O	BLK	STL	PTS
vs. Purdue 11/22/17 DNP vs. Villanova 11/23/17 DNP vs. NC State 11/24/17 DNP Mercer 11/29/17 DNP at Georgia Tech 12/3/17 DNP Lipscomb 12/9/17 DNP North Carolina 12/17/17 DNP Furman 12/20/17 DNP at Wake Forest 12/23/17 DNP at Arkansas 12/30/17 DNP Auburn 1/2/18 DNP Kentucky 1/6/18 DNP at Vanderbilt 1/9/18 DNP Texas A&M 1/13/18 DNP at Missouri 1/17/18 DNP at South Carolina 1/20/18 DNP vanderbilt 1/23/18 DNP at lows State 1/27/18 DNP dat Kentucky 2/6/18 DNP at Kentucky 2/6/18 DNP at Alabama 2/10/18 DNP South Carolina 2/13/18	Presbyterian	11/10/17		4	0-0	.000	0-0	.000	0-0	.000	0	0	0	1	0	0	0	0	0
vs. Villanova 11/23/17 DNP vs. NC State 11/24/17 DNP Mercer 11/29/17 DNP at Georgia Tech 12/3/17 DNP Lipscomb 12/9/17 DNP North Carolina 12/17/17 DNP Furman 12/20/17 DNP at Wake Forest 12/23/17 DNP at Arkansas 12/30/17 DNP Auburn 1/2/18 DNP Kentucky 1/6/18 DNP at Vanderbilt 1/9/18 DNP Texas A&M 1/13/18 DNP at Missouri 1/17/18 DNP at South Carolina 1/20/18 DNP Vanderbilt 1/23/18 DNP vanderbilt 1/23/18 DNP at Iowa State 1/27/18 DNP Vanderbilt 1/23/18 DNP at Kentucky 2/6/18 DNP dt Kentucky 2/6/18 DNP dt Kentucky 2/6/18 <	High Point	11/14/17		2	0-2	.000	0-0	.000	0-0	.000	0	0	0	0	0	0	0	0	0
vs. NC State 11/24/17 DNP Mercer 11/29/17 DNP at Georgia Tech 12/3/17 DNP Lipscomb 12/9/17 DNP North Carolina 12/17/17 DNP Furman 12/20/17 DNP at Wake Forest 12/30/17 DNP Auburn 12/30/17 DNP Auburn 1/2/18 DNP Kentucky 1/6/18 DNP at Vanderbilt 1/9/18 DNP Texas A&M 1/13/18 DNP at South Carolina 1/20/18 DNP at South Carolina 1/20/18 DNP vanderbilt 1/23/18 DNP Vanderbilt 1/23/18 DNP Use Was State 1/27/18 DNP Ole Miss 2/3/18 DNP at Kentucky 2/6/18 DNP at Alabama 2/10/18 DNP South Carolina 2/13/18 DNP South Carolina 2/13/18	vs. Purdue	11/22/17							DNP										
Mercer 11/29/17 DNP at Georgia Tech 12/3/17 DNP Lipscomb 12/9/17 DNP North Carolina 12/17/17 DNP Furman 12/20/17 DNP at Wake Forest 12/23/17 DNP at Arkansas 12/30/17 DNP Auburn 1/2/18 DNP Kentucky 1/6/18 DNP at Vanderbilt 1/9/18 DNP Texas A&M 1/13/18 DNP at Missouri 1/17/18 DNP at South Carolina 1/20/18 DNP vanderbilt 1/23/18 DNP at Iowa State 1/27/18 DNP LSU 1/31/18 DNP Ole Miss 2/3/18 DNP at Kentucky 2/6/18 DNP at Alabama 2/10/18 DNP South Carolina 2/13/18 DNP at Georgia 2/17/18 DNP	vs. Villanova	11/23/17							DNP										
at Georgia Tech 12/3/17 DNP Lipscomb 12/9/17 DNP North Carolina 12/17/17 DNP Furman 12/20/17 DNP at Wake Forest 12/23/17 DNP Auburn 1/2/18 DNP Kentucky 1/6/18 DNP at Vanderbilt 1/9/18 DNP Texas A&M 1/13/18 DNP at Missouri 1/17/18 DNP at South Carolina 1/20/18 DNP Auburn 1/2/18 DNP Texas A&M 1/13/18 DNP Texas A&M 1/13/18 DNP Texas A&M 1/13/18 DNP Audicrbilt 1/23/18 DNP	vs. NC State	11/24/17							DNP										
Lipscomb 12/9/17 DNP North Carolina 12/17/17 DNP Furman 12/20/17 DNP at Wake Forest 12/23/17 DNP at Arkansas 12/30/17 DNP Auburn 1/2/18 DNP Kentucky 1/6/18 DNP at Vanderbilt 1/9/18 DNP Texas A&M 1/13/18 DNP at Missouri 1/17/18 DNP at South Carolina 1/20/18 DNP Vanderbilt 1/23/18 DNP at lows State 1/27/18 DNP #LetBradLoose LSU 1/31/18 DNP Ole Miss 2/3/18 DNP at Kentucky 2/6/18 DNP at Kentucky 2/6/18 DNP South Carolina 2/10/18 DNP 5outh Carolina 2/13/18 DNP 5outh Carolina 2/13/18 DNP	Mercer	11/29/17							DNP										
North Carolina 12/17/17 DNP Furman 12/20/17 DNP at Wake Forest 12/23/17 DNP at Arkansas 12/30/17 DNP Auburn 1/2/18 DNP Kentucky 1/6/18 DNP Kentucky 1/9/18 DNP Texas A&M 1/13/18 DNP at Missouri 1/17/18 DNP at South Carolina 1/20/18 DNP Vanderbilt 1/23/18 DNP at lowa State 1/27/18 DNP #LetBradLoose LSU 1/31/18 DNP Ole Miss 2/3/18 DNP at Kentucky 2/6/18 DNP at Alabama 2/10/18 DNP South Carolina 2/13/18 DNP at Georgia 2/17/18 DNP	at Georgia Tech	12/3/17							DNP										
Furman 12/20/17 DNP at Wake Forest 12/23/17 DNP at Arkansas 12/30/17 DNP Auburn 1/2/18 DNP Kentucky 1/6/18 DNP at Vanderbilt 1/9/18 DNP Texas A&M 1/13/18 DNP at Missouri 1/17/18 DNP at South Carolina 1/20/18 DNP Vanderbilt 1/23/18 DNP at lowa State 1/27/18 DNP #LetBradLoose LSU 1/31/18 DNP Ole Miss 2/3/18 DNP at Kentucky 2/6/18 DNP at Alabama 2/10/18 DNP South Carolina 2/13/18 DNP 5outh Carolina 2/13/18 DNP at Georgia 2/17/18 DNP	Lipscomb	12/9/17							DNP										
at Wake Forest 12/23/17 DNP at Arkansas 12/30/17 DNP Auburn 1/2/18 DNP Kentucky 1/6/18 DNP at Vanderbilt 1/9/18 DNP at Missouri 1/17/18 DNP at South Carolina 1/20/18 DNP at Iowa State 1/27/18 DNP at Iowa State 1/27/18 DNP at Kentucky 1/3/18 DNP at Iowa State 1/27/18 DNP at Iowa State 1/27/18 DNP at Kentucky 2/6/18 DNP at Kentucky 2/6/18 DNP at Kentucky 2/6/18 DNP at A Kentucky 2/6/18 DNP South Carolina 2/13/18 DNP South Carolina 2/13/18 DNP South Carolina 2/13/18 DNP	North Carolina	12/17/17							DNP										
at Arkansas 12/30/17 DNP Auburn 1/2/18 DNP Kentucky 1/6/18 DNP at Vanderbilt 1/9/18 DNP Texas A&M 1/13/18 DNP at Missouri 1/17/18 DNP at South Carolina 1/20/18 DNP Vanderbilt 1/23/18 DNP at lowa State 1/27/18 DNP #LetBradLoose LSU 1/31/18 DNP Ole Miss 2/3/18 DNP at Kentucky 2/6/18 DNP at Alabama 2/10/18 DNP South Carolina 2/13/18 DNP at Georgia 2/17/18 DNP	Furman								DNP										
Auburn 1/2/18 DNP Kentucky 1/6/18 DNP at Vanderbilt 1/9/18 DNP Texas A&M 1/13/18 DNP at Missouri 1/17/18 DNP at South Carolina 1/20/18 DNP Vanderbilt 1/23/18 DNP at lowa State 1/27/18 DNP #LetBradLoose LSU 1/31/18 DNP Ole Miss 2/3/18 DNP at Kentucky 2/6/18 DNP at Alabama 2/10/18 DNP South Carolina 2/13/18 DNP at Georgia 2/17/18 DNP	at Wake Forest	12/23/17							DNP										
Kentucky 1/6/18 DNP at Vanderbilt 1/9/18 DNP Texas A&M 1/13/18 DNP at Missouri 1/17/18 DNP at South Carolina 1/20/18 DNP Vanderbilt 1/23/18 DNP at lowa State 1/27/18 DNP #LetBradLoose LSU 1/31/18 DNP Ole Miss 2/3/18 DNP at Kentucky 2/6/18 DNP at Alabama 2/10/18 DNP South Carolina 2/13/18 DNP at Georgia 2/17/18 DNP	at Arkansas	12/30/17							DNP										
at Vanderbilt 1/9/18 DNP Texas A&M 1/13/18 DNP at Missouri 1/17/18 DNP at South Carolina 1/20/18 DNP Vanderbilt 1/23/18 DNP at lowa State 1/27/18 DNP #LetBradLoose LSU 1/31/18 DNP Ole Miss 2/3/18 DNP at Kentucky 2/6/18 DNP at Alabama 2/10/18 DNP South Carolina 2/13/18 DNP South Carolina 2/13/18 DNP South Carolina 2/13/18 DNP	Auburn	1/2/18							DNP										
Texas A&M 1/13/18 DNP at Missouri 1/17/18 DNP at South Carolina 1/20/18 DNP Vanderbilt 1/23/18 DNP at lowa State 1/27/18 DNP #LetBradLoose LSU 1/31/18 DNP Ole Miss 2/3/18 DNP at Kentucky 2/6/18 DNP at Alabama 2/10/18 DNP South Carolina 2/13/18 DNP at Georgia 2/17/18 DNP	Kentucky	1/6/18							DNP										
at Missouri 1/17/18 DNP at South Carolina 1/20/18 DNP Vanderbilt 1/23/18 DNP at lowa State 1/27/18 DNP #LetBradLoose LSU 1/31/18 DNP Ole Miss 2/3/18 DNP at Kentucky 2/6/18 DNP at Alabama 2/10/18 DNP South Carolina 2/13/18 DNP at Georgia 2/17/18 DNP	at Vanderbilt	1/9/18							DNP										
at South Carolina 1/20/18 DNP Vanderbilt 1/23/18 DNP at lowa State 1/27/18 DNP #LetBradLoose LSU 1/31/18 DNP Ole Miss 2/3/18 DNP at Kentucky 2/6/18 DNP at Alabama 2/10/18 DNP South Carolina 2/13/18 DNP at Georgia 2/17/18 DNP	Texas A&M	1/13/18							DNP										
Vanderbilt 1/23/18 DNP at lowa State 1/27/18 DNP #LetBradLoose LSU 1/31/18 DNP Ole Miss 2/3/18 DNP at Kentucky 2/6/18 DNP at Alabama 2/10/18 DNP South Carolina 2/13/18 DNP at Georgia 2/17/18 DNP	at Missouri	1/17/18							DNP										
at lowa State 1/27/18 DNP #LetBradLoose LSU 1/31/18 DNP Ole Miss 2/3/18 DNP at Kentucky 2/6/18 DNP at Alabama 2/10/18 DNP South Carolina 2/13/18 DNP at Georgia 2/17/18 DNP	at South Carolina	1/20/18							DNP										
LSU 1/31/18 DNP Ole Miss 2/3/18 DNP at Kentucky 2/6/18 DNP at Alabama 2/10/18 DNP South Carolina 2/13/18 DNP at Georgia 2/17/18 DNP	Vanderbilt	1/23/18							DNP										
Ole Miss 2/3/18 DNP at Kentucky 2/6/18 DNP at Alabama 2/10/18 DNP South Carolina 2/13/18 DNP at Georgia 2/17/18 DNP	at Iowa State	1/27/18						D	NP #LetBra	adLoose	9								
at Kentucky 2/6/18 DNP at Alabama 2/10/18 DNP South Carolina 2/13/18 DNP at Georgia 2/17/18 DNP	LSU	1/31/18							DNP										
at Alabama 2/10/18 DNP South Carolina 2/13/18 DNP at Georgia 2/17/18 DNP	Ole Miss								DNP										
South Carolina 2/13/18 DNP at Georgia 2/17/18 DNP	at Kentucky	2/6/18							DNP										
at Georgia 2/17/18 DNP	at Alabama	2/10/18							DNP										
	South Carolina	2/13/18							DNP										
	at Georgia	2/17/18							DNP										
Florida 2/21/18 DNP	Florida	2/21/18							DNP										
at Ole Miss 2/24/18 DNP	at Ole Miss	2/24/18							DNP										
at Mississippi State 2/27/18 DNP	at Mississippi State	2/27/18							DNP										
Georgia 3/3/18 DNP	Georgia	3/3/18							DNP										
vs. Mississippi State 3/9/18 DNP	vs. Mississippi State								DNP										
vs. Arkansas 3/10/18 DNP	vs. Arkansas	3/10/18							DNP										



	GP-GS	Min	Avg	FG-A	Pct	3FG-A	Pct	FT-A	Pct	Off-Def-Rebs	Avg	PF-FO	Ast	TO	Blk	Stl	Pts	Avg
2015-16	10-0	63	6.3	2-14	.143	1-9	.111	2-2	1.000	3-5-8	8.0	6-0	3	2	0	1	7	0.7
2016-17	4-0	11	2.8	2-7	.286	1-4	.250	2-2	1.000	0-0-0	0.0	1-0	1	0	1	1	7	1.8
2017-18	2-0	6	3.0	0-2	.000	0-2	.000	0-0	.000	0-0-0	0.0	1-0	0	0	0	0	0	0.0
TOTAL	16-0	80	5.0	4-23	174	2-15	.133	4-4	1.000	3-5-8	0.5	8-0	4	2	1	2	14	0.9

▶ THE LAST TIME

LAST TIME A TENNESSEE PLAYER...

Scored 40 Points: 43 by Allan Houston vs. LSU (2/10/90) Scored 35 Points: 37 by Grant Williams at Vanderbilt (1/9/18)

Scored 30 Points: 37 by Grant Williams at Vanderbilt (1/9/18)

Scored 25 Points: 25 by Admiral Schofield at Ole Miss (2/24/18)

Scored 30 Or More Points In Back-To-Back Games: Chris Lofton with 34 vs. Memphis (12/6/06) and 32 vs. Western Kentucky (12/16/06)

Scored 25 or More Points in Back-To-Back Games: Kevin Punter Jr. with 26 vs. Vanderbilt (1/20/16) and 36 vs. South Carolina (1/23/16)

Scored 20 or More Points in Five Consecutive Games:
Seven Games: Kevin Punter Jr. with 24 vs. Gardner-Webb (11/22/15), 26 vs. Army West Point (11/24/15), 24 vs. George Washington (12/27/15), 23 vs. Nebraska (11/28/15), 27 at Butler (12/12/15), 24 vs. Florida Atlantic (12/16/15) and 23 vs. Gonzaga (12/19/15)

Grabbed 20 Rebounds: 20 by Jeronne Maymon vs. Memphis (11/22/11)

Grabbed 15 Rebounds: 18 by Jarnell Stokes vs. Mercer (3/23/14)

Grabbed 10 Offensive Rebounds: 10 by Jeronne Maymon vs. NC State (12/18/13)

Made 15 Field Goals: 15 (15-19) by Dyron Nix vs. Tennessee Tech (11/25/88)

Made 10 Field Goals: 12 (12-20) by Grant Williams at Vanderbilt (1/9/18)

Attempted 25 Field Goals: 27 (14-27) by Allan Houston vs. LSU (2/10/90)

Attempted 20 Field Goals: 20 (12-20) by Grant Williams at Vanderbilt (1/9/18)

Made 8 3-pointers: 8 (8-11) by Jordan McRae at Georgia (3/2/13)

Made 7 3-pointers: 7 (7-11) by Lamonté Turner vs. Presbyterian (12/6/16)

Made 6 3-pointers: 6 (6-9) by Lamonté Turner at Iowa State (1/27/18)

Attempted 15 3-pointers: 15 (6-15) by Chris Lofton at Vanderbilt (2/26/08)

Attempted 10 3-pointers: 10 (4-10) by Jordan Bowden vs. South Carolina (2/13/18)

Made 15 Free Throws: 16 (16-17) by Jeronne Maymon vs. Memphis (11/22/11)

Made 10 Free Throws: 12 (12-14) by Grant Williams vs. Vanderbilt (1/23/18)

Attempted 20 Free Throws: 23 (22-23) by Bill Justus vs.
Ohio (3/17/69)

Attempted 15 Free Throws: 15 (13-15) by Grant Williams at Vanderbilt (1/9/18)

Had 15 Assists: 15 by Fred Jenkins vs. Georgia (2/28/87) **Had 10 Assists:** 10 by James Daniel III vs. Mercer (11/29/17)

Had 6 Steals: 6 by Josh Richardson vs. Butler (12/14/14) Had 5 Steals: 5 by Devon Baulkman vs. Vanderbilt (3/10/16)

Had 5 Blocks: 6 by Grant Williams at Texas A&M (12/29/16)

Played Every Minute Of A Game: 40 minutes by Kevin Punter Jr. at Mississippi State (1/16/16)

Converted A 4-Point Play: Jordan Bowden vs. Vanderbilt (1/23/18)

Hit A Shot At The Buzzer To Send A Game To Overtime:

Robert Hubbs III hit a driving layup as time expired to tie the game 67-67. Tennessee won 76-73 in overtime at Vanderbilt (2/11/15).

Hit A Shot In The Closing Seconds To Send A Game To Overtime: Lamonté Turner made a 3-pointer vs. Purdue with 5.1 seconds left in regulation, tying the game at 63. Tennessee went on to win, 78-75, in overtime (11/22/17)

Hit A Shot At The Buzzer To Win A Game: Brian Williams grabbed an offensive rebound off a Tobias Harris missed 3-pointer and sank a four-footer just off the right block at the buzzer to give Tennessee a 59-57 win at Georgia (1/18/11)

Hit A Closing-Seconds Shot To Win A Game: Lamonté Turner made a go-ahead 3-pointer with 26 seconds left to play in UT's 61-59 victory at Kentucky (2/6/18)

Scored 20 or more points in a first half: Jordan McRae (20) vs. South Carolina (2/8/14)

Scored 20 or more points in a second half: Grant Williamss (20 of his 37) at Vanderbilt (1/9/18)

Had A Triple-Double: Tyler Smith (12 points, 10 rebounds, 10 assists) vs. UNC Asheville (12/3/08)

The only triple-double in Tennessee basketball history

LAST TIME TENNESSEE...

Scored 110 Points: 124 vs. UNC Asheville (11/17/09) Scored 105 Points: 105 vs. East Carolina (11/20/09) Scored 100 Points: 103 vs. Appalachian State (11/15/16)

Allowed 100 Points: 105 vs. Texas (12/23/06, OT)

Scored 60 Points in a Half: 62 (2nd half) vs. East Carolina (11/20/09)

Did Not Score 20+ Points in a Half: 18 (1st half) vs. Vanderbilt (2/22/17)

Grabbed 55 Rebounds: 58 vs. UT Martin (11/18/08) **Grabbed 50 Rebounds:** 50 vs. Mississippi State (3/9/18)

Made 40 Field Goals: 40 (40-70) vs. East Carolina (11/20/09)

Attempted 90 Field Goals: 91 (38-91) vs. LSU (2/10/90) Attempted 80 Field Goals: 80 (29-80) vs. Purdue (11/22/17) Attempted 70 Field Goals: 71 (32-71) at Arkansas (12/30/17)

Made 15 3-pointers: 16 (16-33) vs. Presbyterian (12/6/16) **Made 10 3-pointers:** 11 (11-17) vs. Arkansas (3/10/18)

Attempted 35 3-pointers: 39 (13-39) vs. Chattanooga (1/2/12) **Attempted 30 3-pointers:** 30 (12-30) at lowa State (1/27/18)

Made 45 Free Throws: 45 (45-60) vs. George Washington (12/28/00)

Made 40 Free Throws: 45 (45-60) vs. George Washington (12/28/00)

Attempted 55 Free Throws: 60 (45-60) vs. George Washington (12/28/00)

Had 25 Assists: 27 vs. Ole Miss (2/3/18) Had 20 Steals: 21 vs. North Carolina A&T (12/23/09) Had 15 Steals: 15 at Vanderbilt (2/22/11)

Had 12 Blocks: 14 vs. Virginia (12/19/00)

Had 30 Assists: 30 vs. Tusculum (1/4/14)

Never trailed in a game: vs. Arkansas (3/10/18)

Faced a 25-Point Deficit: Trailed 82-55 in second half at South Carolina (2/25/17); lost 82-55

Faced a 20-Point Deficit: Trailed 82-55 in second half at South Carolina (2/25/17); lost 82-55

Faced a 15-Point Deficit: Trailed 40-24 in second half vs. Alabama (3/4/17); won 59-54

Overcame a 20-Point Deficit To Win: Trailed 13-34 in first half, won 84-77 vs. Kentucky (2/2/16)

Overcame a 15-Point Deficit To Win: Trailed 40-24 in second half vs. Alabama (3/4/17); won 59-54

Overcame a 10-Point Deficit To Win: Trailed 42-31 in first half vs. Georgia (3/3/18); won 66-61

Overcame a 15-Point Halftime Deficit To Win: Trailed 35-50 at halftime, won 111-105 in overtime vs. Texas (12/23/06)

Overcame a 10-Point Halftime Deficit To Win: Trailed 45-35 at halftime, won 92-84 at Vanderbilt (1/9/18)

Did Not Make A 3-Pointer: 0 (0-8) vs. Duke (11/21/11) Active 3-point streak: 231 games

Played a Half Without a Committing a Turnover: Second half vs. George Washington (11/27/15)

Had Six Players Score In Double Figures in Same Game: Robert Hubbs III (16), Lamonté Turner (15), Jordan Bowden (14), Kyle Alexander (13), Grant Williams (13), Shembari Phillips (11) vs. Appalachian State (11/15/16)

Had Seven Players Score In Double Figures in Same

Game: Vincent Yarbrough (18), Charles Hathaway (12), Harris Walker (12), Marcus Haislip (12), Isiah Victor (11), Tony Harris (11), Terrence Woods (11) vs. East Tennessee State (11/19/00)

Had Two Players Record Double-Doubles in Same Game:
Jeronne Maymon (11 pts, 11 rebs) and Jarnell Stokes (26 pts, 14 rebs) vs. UMass (3/21/14)

Tennessee Did Not Have A Player Score in Double Figures: at Georgetown (11/30/12)

Opponent Did Not Have A Player Score in Double Figures: vs. South Carolina (3/14/14)

Had Three Players Score 20+ Points in Same Game: Jordan McRae (21), Josh Richardson (20) and Jarnell Stokes (20) vs. Virginia (12/30/13)

Had Two Players Score 25+ Points in Same Game: Armani Moore (29) and Kevin Punter Jr. (26) vs. Army West Point (11/24/15)

Tennessee Player Made SportCenter's Top 10 Plays:Jordan Bowden vs. Tennessee Tech (12/13/16). Alley-

oop from Lamonté Turner on in-bounds play; No. 3 play

Tennessee Player was Called for a Technical Foul: Admiral Schofield vs. Georgia (3/3/18)

Tennessee Player was Ejected: Yemi Makanjuola (type-2 flagrant foul) at Vanderbilt (1/24/12)

Tennessee Head Coach was Called for a Technical Foul: Rick Barnes vs. Kentucky (1/6/18)

Tennessee Head Coach was Ejected: Bruce Pearl vs. College of Charleston (12/31/10)

Opposing Player was Ejected: Trayvon Reed of Auburn (technical foul and a type-1 flagrant foul, 1/31/15) Opposing Head Coach was Ejected: Mark Fox of Georgia

(2/4/12)

► RESULTS

Record:	Overall	Home	Away	Neutral
All Games	25-7	13-2	8-4	4-1
Conference	13-5	8-1	5-4	0-0
Non-Conference	10-2	5-1	3-0	2-1

Date	Time	Opponent	Score A	Attendance	High Points	High Rebounds	High Assists
Nov. 11	7 p.m.	Presbyterian (SEC Network+)	W, 88-53	15,047	22 Admiral Schofield	7 Grant Williams	5 John Fulkerson
Nov. 14	7 p.m.	High Point (SEC Network+)	W, 84-53	12,343	16 Jordan Bone 16 Lamonté Turner	12 Grant Williams	10 James Daniel III
Nov. 22	Noon	1-vs. #18 Purdue (ESPN2)	W, 78-75 (0	OT) 1,306	22 Grant Williams	11 Kyle Alexander	3 Jordan Bone 3 James Daniel III
Nov. 23	12:31 p.m.	1-vs. #5 Villanova (ESPN)	L, 85-76	2,102	20 Grant Williams	8 Grant Williams	5 Lamonté Turner
Nov. 24	2:30 p.m.	1-vs. NC State (ESPN2)	W, 67-58	1,329	14 Grant Williams	13 Kyle Alexander	4 Grant Williams
Nov. 29	7 p.m.	Mercer (SEC Network+)	W, 84-60	13,642	21 Grant Williams	4 Jordan Bowden 4 John Fulkerson	10 James Daniel III
Dec. 3	6 p.m.	at Georgia Tech (ESPNU)	W, 77-70	6,514	24 Lamonté Turner	11 Kyle Alexander	4 Jordan Bone
Dec. 9	2:15 p.m.	Lipscomb (SEC Network)	W, 81-71	14,051	19 Grant Williams	8 Grant Williams	6 Jordan Bone
Dec. 17	3 p.m.	#7 North Carolina (ESPN)	L, 78-73	21,678	15 Grant Williams	9 Lamonté Turner	4 Jordan Bone
Dec. 20	9 p.m.	Furman (SEC Network)	W, 66-61	13,095	21 Jordan Bowden	13 Admiral Schofield	4 James Daniel III
Dec. 23	12:30 p.m.	at Wake Forest (ESPN2)	W, 79-60	11,362	17 Jordan Bowden	6 Admiral Schofield	5 Jordan Bone
Dec. 30	1 p.m.	at Arkansas* (SEC Network)	L, 95-93 (O	T) 18,696	21 Jordan Bone	7 Admiral Schofield	5 Jordan Bone
Jan. 2	7 p.m.	Auburn* (ESPNU)	L, 94-84	14,755	25 Lamonté Turner	8 Grant Williams	3 Jordan Bowden
Jan. 6	9 p.m.	#17 Kentucky* (SEC Network)	W, 76-65	21,678	20 Admiral Schofield	9 Admiral Schofield	6 James Daniel III
Jan. 9	9 p.m.	at Vanderbilt* (SEC Network)	W, 92-84	11,510	37 Grant Williams	9 Admiral Schofield	4 James Daniel III
Jan. 13	6 p.m.	Texas A&M* (SEC Network)	W, 75-62	19,612	15 Jordan Bowden	8 Admiral Schofield	4 Jordan Bone
Jan. 17	9 p.m.	at Missouri* (SEC Network)	L, 59-55	15,061	15 Grant Williams	5 Jordan Bowden 5 Admiral Schofield	3 Jordan Bone3 James Daniel III
						5 Grant Williams	
Jan. 20	6 p.m.	at South Carolina* (ESPN2)	W, 70-63	18,000	25 Lamonté Turner	6 Lamonté Turner	3 Jordan Bowden3 Admiral Schofield
Jan. 23	7 p.m.	Vanderbilt* (ESPNU)	W, 67-62	14,127	19 Jordan Bowden	6 Admiral Schofield 6 Derrick Walker	4 James Daniel III
Jan. 27	4 p.m.	2-at Iowa State (ESPNU)	W, 68-45	14,384	20 Lamonté Turner	10 Kyle Alexander 10 Grant Willams	3 Jordan Bone3 James Daniel III3 Admiral Schofield
Jan. 31	6:30 p.m.	LSU* (SEC Network)	W, 84-61	13,425	17 James Daniel III	8 Admiral Schofield	8 Jordan Bone
Feb. 3	6 p.m.	Ole Miss* (SEC Network)	W, 94-61	18,316	17 Lamonté Turner 17 Grant Williams	12 Admiral Schofield	6 Jordan Bone
Feb. 6	7 p.m.	at #24 Kentucky* (ESPN)	W, 61-59	23,332	16 Lamonté Turner	8 Jordan Bowden	4 Jordan Bone
Feb. 10	6 p.m.	at Alabama* (SEC Network)	L, 78-50	15,383	16 Grant Williams	7 Admiral Schofield 7 Derrick Walker	2 Jordan Bone
Feb. 13	9 p.m.	South Carolina* (ESPNU)	W, 70-67	13,126	22 Grant Williams	5 Jordan Bowden 5 Lamonté Turner	4 Jordan Bone
						5 Grant Williams	
Feb. 17	6 p.m.	at Georgia* (SEC Network)	L, 73-62	10,028	14 Lamonté Turner	13 Kyle Alendar	7 Jordan Bone
Feb. 21	9 p.m.	Florida* (ESPN2)	W, 62-57	16,016	23 Grant Williams	8 Admiral Schofield	4 Jordan Bone 4 Jordan Bowden
Feb. 24	1 p.m.	at Ole Miss* (SEC Network)	W, 73-65	8,149	25 Admiral Schofield	7 Admiral Schofield7 Derrick Walker	8 Jordan Bone
Feb. 27	7 p.m.	at Mississippi State* (SEC Network)) W, 76-54	7,548	24 Admiral Schofield	7 Admiral Schofield7 Grant Williams	4 Lamonté Turner 4 Grant Williams
March 3	6 p.m.	Georgia* (SEC Network)	W, 66-61	22,237	23 Admiral Schofield	9 Kyle Alexander	7 Jordan Bowden
March 9	7 p.m.	3-vs. Mississippi State (SEC Network)	W, 62-59	14,596	15 Lamonté Turner	11 Grant Williams	3 Jordan Bone 3 James Daniel III
March 10	3:30 p.m.	3-vs. Arkansas (ESPN)	W, 84-66	18,729	19 Jordan Bone	7 Kyle Alexander 7 Admiral Schofield	4 Jordan Bone 4 Lamonté Turner 4 Grant Williams
March 11	1 p.m.	3-vs. Kentucky (ESPN)					1 Grant Williams
IAIQLCU II	ı p.m.	5-vs. Kentucky (ESPN)					

¹⁻Bad Boy Mowers Battle 4 Atlantis (Paradise Island, Bahamas)

²⁻Big 12/SEC Challenge presented by Sonic

³⁻SEC Tournament (Scottrade Center; St. Louis, Mo.)

^{*} Southeastern Conference Game Rankings listed are Associated Press

► TEAM GAME-BY-GAME STATS

									Rebounds								Pts. at
	Date	Result	FG-A	Pct	3FG-A	Pct	FT-A	Pct	O-D-Total	PF	Pts	Α	то	Blk	Stl	Min	Half
Presbyterian	2410		18-50	.360	8-26	.308	9-14	.643	7-21-28	21	53	12	19	0	3	200	14
at Tennessee	Nov. 10	W, 88-53	33-58	.569	7-15	.467	15-23	.652	10-29-39	20	88	25	8	4	9	200	46
High Point	1101.10	11, 00 00	19-57	.333	7-17	.412	8-17	.471	13-18-31	23	53	9	16	4	7	200	13
at Tennessee	Nov. 14	W, 88-54	27-57	.474	12-27	.444	18-23	.783	16-31-47	20	84	20	17	9	7	200	53
vs. #18 Purdue		11, 00 0 1	22-59	.373	10-27	.370	21-25	.840	10-31-41	16	75	13	18	4	7	225	31
Tennessee	Nov. 22	W, 78-75 OT			9-23	.391	11-12	.917	20-30-50	23	78	14	15	4	8	225	31
vs. #5 Villanova		,	23-50	.460	6-17	.353	33-37	.892	12-23-35	24	85	11	17	4	11	200	34
Tennessee	Nov. 23	L, 85-76	29-64	.453	6-20	.300	12-19	.632	16-16-32	28	76	17	15	3	6	200	46
vs. NC State		_,	21-55	.382	3-16	.188	13-22	.591	17-26-43	22	58	9	21	1	9	200	23
Tennessee	Nov. 24	W, 67-58	20-53	.377	8-18	.444	19-28	.679	15-21-36	22	67	14	16	9	13	200	30
Mercer			17-45	.378	7-17	.412	19-26	.731	12-19-31	19	60	10	20	1	2	200	27
at Tennessee	Nov. 29	W, 84-60	30-54		13-25	.520	11-14	.786	6-17-23	23	84	26	11	7	7	200	46
at Georgia Tech		,	21-54	.389	6-16	.375	22-33	.667	15-21-36	25	70	13	14	1	6	200	29
Tennessee	Dec. 3	W, 77-70	23-53	.434	8-20	.400	23-27	.852	11-24-35	24	77	15	14	7	5	200	35
Lipscomb			25-63	.397	7-20	.350	14-17	.824	10-27-37	23	71	12	15	4	5	200	27
at # 24 Tennessee	Dec. 9	W, 81-71	25-59	.424	7-22	.318		.800	10-29-39	20	81	22	15	9	5	200	40
#7 North Carolina			29-67	.433	6-17	.353	14-19	.737	19-25-44	16	78	17	16	2	4	200	32
at #20 Tennessee	Dec. 17	L, 78-73	25-67	.373	9-25	.360	14-17	.824	18-21-39	23	73	11	13	6	6	200	38
Furman		,	23-58	.397	7-27	.259	8-10	.800	7-26-33	18	61	10	13	2	9	200	26
at #21 Tennessee	Dec. 20	W, 66-61	23-62	.371	5-20	.250	15-24	.625	17-30-47	13	66	17	10	2	7	200	29
at Wake Forest			20-53	.377	6-17	.353	14-17	.824	13-22-35	21	60	7	20	2	5	200	35
#21 Tennessee	Dec. 23	W, 79-60	29-56	.518	10-23	.435	11-16	.688	6-23-29	22	79	15	17	4	7	200	36
at Arkansas		,	33-61	.541	8-20	.400	21-33	.636	6-28-34	20	95	9	12	7	4	225	31
#19 Tennessee	Dec. 30	L, 95-93 OT	32-71	.451	11-25	.440	18-26	.692	11-30-41	27	93	17	14	3	5	225	38
Auburn			30-74	.405	9-31	.290	25-29	.862	22-24-46	29	94	17	10	5	9	200	42
at #23 Tennessee	Jan. 2	L, 94-84	24-58	.414	6-21	.286	30-37	.811	14-24-38	25	84	14	15	3	3	200	36
#17 Kentucky			24-52	.462	7-19	.368	10-16	.625	8-22-30	23	65	14	16	4	7	200	37
at #23 Tennessee	Jan. 6	W, 76-65	25-55	.455	8-22	.364	18-24	.750	12-25-37	16	76	23	12	4	8	200	29
at Vanderbilt			29-56	.518	11-26	.423	15-22	.682	9-17-26	23	84	14	8	2	3	200	45
#24 Tennessee	Jan. 9	W, 92-84	30-53	.566	7-13	.538	25-28	.893	8-22-30	22	92	13	8	4	3	200	35
Texas A&M			24-54	.444	8-20	.400	6-10	.600	6-23-29	16	62	17	17	6	6	200	28
at #24 Tennessee	Jan. 13	W, 75-62	25-61	.410	5-17	.294	20-23	.870	14-24-38	11	75	16	10	6	10	200	36
at Missouri			20-48	.417	4-18	.222	15-17	.882	9-22-31	13	59	10	12	2	4	200	27
#21 Tennessee	Jan. 17	L, 59-55	21-54	.389	5-21	.238	8-13	.615	10-18-28	14	55	9	9	4	9	200	27
South Carolina			18-49	.367	10-23	.435	17-27	.630	15-16-31	19	63	13	14	1	6	200	30
at #21 Tennessee	Jan. 20	W, 70-63	23-40	.575	5-11	.455	19-24	.792	4-21-25	21	70	10	13	7	8	200	33
Vanderbilt			23-57	.404	5-24	.208	11-14	.786	13-24-37	24	62	9	9	3	3	200	15
at #22 Tennessee	Jan. 23	W, 67-62	19-44	.432	7-13	.538	22-32	.688	8-23-31	16	67	15	9	3	3	200	32
at Iowa State			17-51	.333	4-17	.235	7-17	.412	8-23-31	14	45	9	11	3	6	200	19
#22 Tennessee	Jan. 27	W, 68-45	24-62	.387	12-30	.400	8-10	.800	16-33-49	21	68	14	13	1	6	200	31
LSU			22-56	.393	3-19	.158	14-18	.778	7-22-29	13	61	9	12	4	9	200	31
at #18 Tennessee	Jan. 31	W, 84-61	33-61	.541	12-25	.480	6-10	.600	9-30-39	14	84	24	14	4	5	200	42
Ole Miss			21-60	.350	11-25	.440	8-11	.727	17-21-38	19	61	12	17	1	3	200	25
at #18 Tennessee	Feb. 3	W, 94-61	33-62		13-29	.448	15-19	.789	10-25-35	17	94	27	6	7	11	200	35
at #24 Kentucky					3-14	.214	18-25	.720	7-23-30	18	59	7	15	4	4	200	26
#15 Tennessee	Feb. 6	W, 61-59	22-52		5-21	.238	12-14	.857	8-24-32	19	61	10	13	4	9	200	27
at Alabama			32-56		5-14	.357	9-18	.500	8-32-40	16	78	15	11	7	8	200	37
#15 Tennessee	Feb. 10	L, 78-50		.276	4-17	.235		.700	13-22-35	16	50	7	13	4	4	200	27
South Carolina			22-50		6-20	.300	17-21	.810	7-22-29	23	67	13	12	2	4	200	34
at #18 Tennessee	Feb. 13	W, 70-67	24-50		8-24	.333	14-22	.636	10-22-32	17	70	12	15	4	6	200	38
at Georgia			20-47		6-14	429	27038		12-28-40	15	73	10	13	3	4	200	28
#18 Tennessee	Feb. 17	L, 73-62	22-63		8-25	.320	10-15	.667	14-19-33	27	62	12	11	4	5	200	26
Florida			21-60	.350	6-24	.250	9-16	.563	13-25-38	19	57	12	11	4	7	200	18
at #19 Tennessee	Feb. 21	W, 62-57	23-53		3-10	.300	13-15	.867	6-30-36	15	62	13	12	3	3	200	27
at Ole Miss			23-68		1-23	.043	18-26	.692	16-31-47	17	65	7	11	4	7	200	26
#19 Tennessee	Feb. 24	W, 73-65	25-64		9-20	.450	14-19	.737	10-33-43	19	73	20	13	3	4	200	41
at Mississippi State		== : :	20-51	.392	4-20	.200	10-16	.625	7-24-24	19	54	6	13	3	6	200	34
#16 Tennessee	Feb. 27	W, 76-54	27-48		4-11	.364	18-23	.783	7-27-34	16	76	14	11	2	4	200	40
Georgia			22-52		8-18	.444	9-15	.600	12-26-38	19	61	13	11	3	1	200	42
at #16 Tennessee	March 3	W, 66-61	21-54	.389	7-18	.389	17-18	.944	7-21-28	17	66	15	4	2	4	200	34
vs. Mississippi State			20-56		5-21	.238	14-16	.875	10-23-33	20	59	1	16	8	8	200	24
#13 Tennessee	March 9	W, 62-59	20-60		5-20	.250	17-28	.607	22-28-50	14	62	11	17	3	8	200	31
vs. Arkansas			20-49		6-15	.400	20-29		13-13-26	18	66	8	10	2	3	200	29
vs. #13 Tennessee	March 10	W, 84-66	28-49	.571	11-17	.647	17-20	.850	9-20-29	23	84	16	10	6	6	200	48
vs. Kentucky																	
#13 Tennessee	March 11																

Rankings listed are Associated Press

► INDIVIDUAL POINTS-REBOUNDS-ASSISTS

	Kyle Alexander	Jordan Bone	Jordan Bowden	Lucas Campbell	James Daniel III	Chris Darrington	John Fulkerson	Zach Kent	Jalen Johnson	Yves Pons	Admiral Schofield	Lamonté Turner	Derrick Walker	Grant Williams	Brad Woodson
Presbyterian	4-4-0	9-0-4	15-5-2	3-0-2	2-3-2	4-0-3	4-5-5	4-2-0	2-2-1	0-0-0	22-5-1	0-3-2	5-1-0	14-7-3	0-0-0
High Point	3-7-0	16-4-2	8-4-0	0-1-0	4-0-10	7-1-2	8-3-0	0-1-0	0-0-0	INJ	14-6-2	16-0-1	0-5-1	8-12-2	0-0-0
vs. #18 Purdue	13-11-1	4-2-3	4-3-1	DNP	2-0-3	4-2-1	0-0-0	DNP	DNP	0-0-0	10-7-1	17-5-2	2-2-0	22-8-2	DNP
vs. #5 Villanova	4-7-0	4-2-4	9-2-3	DNP	10-1-1	2-1-0	7-1-0	DNP	DNP	INJ	16-3-1	4-2-5	0-1-0	20-8-3	DNP
vs. NC State	8-13-0	13-2-2	10-3-3	DNP	9-2-2	6-0-0	0-2-0	DNP	DNP	0-1-0	0-1-1	5-2-2	2-2-0	14-6-4	DNP
Mercer	1-3-1	2-0-4	18-4-2	DNP	9-2-10	7-0-1	0-4-2	DNP	1-1-0	4-0-0	10-3-0	9-1-2	2-2-0	21-3-4	DNP
at Georgia Tech	7-11-0	6-0-4	10-3-2	DNP	3-0-2	4-0-1	0-1-1	DNP	DNP	DNP	10-5-2	24-3-2	2-3-0	11-6-1	DNP
Lipscomb	6-3-1	5-1-6	8-3-2	DNP	12-4-2	11-3-5	0-1-0	DNP	DNP	0-0-0	13-6-1	7-3-3	0-2-0	19-8-2	DNP
#7 North Carolina	5-4-0	10-4-4	12-3-1	DNP	14-2-3	3-0-1	2-4-1	DNP	DNP	DNP	10-2-0	2-9-1	0-2-0	15-4-0	DNP
Furman	2-4-0	1-0-1	21-6-3	DNP	8-1-4	0-1-1	4-3-0	DNP	DNP	DNP	12-13-3	4-7-2	0-0-0	14-8-3	DNP
at Wake Forest	11-4-3	12-0-5	17-3-1	DNP	3-2-1	2-0-0	1-0-0	DNP	0-0-0	0-0-0	14-6-1	5-5-2	3-3-2	11-3-0	DNP
at Arkansas	4-6-0	21-6-5	7-2-2	DNP	17-2-4	4-1-0	0-2-1	DNP	DNP	DNP	16-7-1	10-2-2	2-3-1	12-6-1	DNP
Auburn	2-6-2	18-2-2	1-6-3	DNP	0-1-2	3-1-2	0-0-0	DNP	DNP	DNP	13-6-2	25-4-1	0-2-0	22-8-0	DNP
#17 Kentucky	9-5-0	5-0-1	7-3-0	DNP	3-3-6	DNP	3-3-3	DNP	DNP	DNP	20-9-4	11-4-5	0-0-0	18-8-4	DNP
at Vanderbilt	0-0-0	8-3-2	12-3-2	DNP	7-1-4	0-0-0	0-1-1	DNP	DNP	ILLNESS	22-9-1	6-3-1	0-0-0	37-7-2	DNP
Texas A&M	14-6-1	10-3-4	15-6-1	DNP	4-0-3	DNP	4-1-0	DNP	0-1-2	DNP	12-8-3	7-2-0	0-2-0	9-5-2	DNP
at Missouri	12-4-0	1-2-3	2-5-1	DNP	7-4-3	0-0-0	0-0-0	DNP	0-0-1	DNP	11-5-0	3-0-0	4-1-0	15-5-1	DNP
at South Carolina	3-3-0	2-1-1	0-0-3	DNP	2-0-1	0-2-0	DNP	DNP	DNP	2-2-0	12-4-3	25-6-2	10-4-0	14-2-0	DNP
Vanderbilt	6-5-0	2-3-3	19-2-0	DNP	3-1-4	DNP	DNP	DNP	DNP	0-0-0	7-6-2	7-3-3	5-6-0	18-3-3	DNP
at Iowa State	4-10-0	2-5-3	7-3-1	DNP	16-3-3	0-1-0	0-1-0	DNP	DNP	0-0-0	10-7-3	20-5-2	0-0-0	9-10-2	DNP
LSU	4-5-2	12-4-8	2-5-1	DNP	17-1-4	3-0-0	4-0-0	DNP	3-0-0	0-1-0	6-8-2	12-1-2	5-6-2	16-6-3	DNP
Ole Miss	14-6-0	3-2-6	10-3-5	DNP	3-0-5	0-0-0	4-0-1	DNP	6-2-1	3-1-2	15-12-1	17-2-4	2-2-0	17-4-2	DNP
at #24 Kentucky	6-4-0	4-6-4	13-8-0	DNP	0-2-3	DNP	0-0-0	DNP	DNP	0-0-0	12-6-1	16-2-0	0-1-0	10-3-2	DNP
at Alabama	2-4-0	2-0-2	5-1-1	DNP	3-2-1	3-0-0	1-2-0	DNP	2-2-0	0-1-1	7-7-0	5-1-1	4-7-0	16-4-1	DNP
South Carolina	0-1-0	2-3-4	14-5-3	DNP	5-0-0	1-1-0	4-1-0	DNP	DNP	0-1-0	13-4-2	8-5-2	1-2-0	22-5-1	DNP
at Georgia	10-13-0	4-0-7	13-2-0	DNP	3-2-2	DNP	2-0-0	DNP	DNP	0-1-0	11-4-1	14-3-2	0-0-0	5-4-5	DNP
Florida	0-3-0	6-2-4	9-3-4	DNP	3-0-1	0-1-0	0-1-0	DNP	0-0-0	0-0-0	16-8-3	5-5-0	INJ	23-6-1	DNP
at Ole Miss	0-4-0	6-4-8	15-4-1	DNP	0-1-0	0-0-2	INJ	DNP	0-0-0	3-0-1	25-7-3	13-3-3	5-7-1	6-5-1	DNP
at Mississippi State	4-3-0	8-3-2	7-4-2	DNP	3-2-0	DNP	INJ	DNP	0-0-0	3-3-1	24-7-0	12-2-4	7-2-1	8-7-4	DNP
Georgia	2-9-0	6-2-0	4-2-7	DNP	0-1-4	DNP	0-1-0	DNP	DNP	0-1-0	23-3-2	9-3-2	0-0-0	22-3-0	DNP
vs. Mississippi State	7-6-0	5-2-3	8-6-2	DNP	3-1-3	DNP	DNP	DNP	DNP	0-0-0	13-8-1	15-8-1	1-4-0	10-11-1	DNP
vs. Arkansas	12-7-0	19-2-4	2-1-2	DNP	12-1-0	0-0-0	2-0-0	DNP	0-1-0	0-0-0	16-7-2	9-2-4	0-0-0	12-5-4	DNP
vs. Kentucky															

Rankings listed are Associated Press

GAME-BY-G	AME ST	ARTERS									
OPPONENT	1	2	3	4	5	OPPONENT	1	2	3	4	5
Presbyterian	Daniel III	Bowden	Schofield	Williams	Alexander	LSU	Bone	Bowden	Schofield	Williams	Alexander
High Point	Bone	Bowden	Schofield	Williams	Alexander	Ole Miss	Bone	Bowden	Schofield	Williams	Alexander
vs. #18 Purdue	Bone	Bowden	Schofield	Williams	Alexander	at #24 Kentucky	Bone	Bowden	Schofield	Williams	Alexander
vs. #5 Villanova	Bone	Bowden	Schofield	Williams	Alexander	at Alabama	Bone	Bowden	Schofield	Williams	Alexander
vs. NC State	Bone	Bowden	Schofield	Williams	Alexander	South Carolina	Bone	Bowden	Schofield	Williams	Alexander
Mercer	Daniel III	Bone	Bowden	Williams	Alexander	at Georgia	Bone	Bowden	Schofield	Williams	Alexander
at Georgia Tech	Bone	Bowden	Schofield	Williams	Alexander	Florida	Bone	Bowden	Schofield	Williams	Alexander
Lipscomb	Bone	Bowden	Schofield	Williams	Alexander	at Ole Miss	Bone	Bowden	Schofield	Williams	Alexander
#7 North Carolina	Bone	Bowden	Schofield	Williams	Alexander	at Mississippi State	Bone	Bowden	Schofield	Williams	Alexander
Furman	Bone	Bowden	Schofield	Williams	Alexander	Georgia	Daniel III	Bowden	Schofield	Williams	Alexander
at Wake Forest	Bone	Bowden	Schofield	Williams	Alexander	vs. Mississippi State	Bone	Bowden	Schofield	Williams	Alexander
at Arkansas	Bone	Bowden	Schofield	Williams	Alexander	vs. Arkansas	Bone	Bowden	Schofield	Williams	Alexander
Auburn	Bone	Bowden	Schofield	Williams	Alexander						
#17 Kentucky	Bone	Bowden	Schofield	Williams	Alexander						
at Vanderbilt	Bone	Bowden	Schofield	Williams	Alexander						
Texas A&M	Bone	Bowden	Schofield	Williams	Alexander						
at Missouri	Bone	Bowden	Schofield	Williams	Alexander						
at South Carolina	Bone	Bowden	Schofield	Williams	Alexander						
Vanderbilt	Bone	Bowden	Schofield	Williams	Alexander						
at Iowa State	Bone	Bowden	Schofield	Williams	Alexander						

► HIGHS & LOWS

Individual Category	Tennessee	Opponent
Points	37 by Grant Williams at Vanderbilt (1/9/18)	33 by Daryl Macon, Arkansas (12/30/17)
Points (Half)	20 (2nd half) by Grant Williams at Vanderbilt (1/9/18) 20 (2nd half) by Lamonté Turner vs. Auburn (1/2/18)	25 (2nd half) by Riley LaChance, Vanderbilt (1/23/18)
Field Goals Made	12 by Grant Williams at Vanderbilt (1/9/18)	10 three times, last by Macon and Barford, Arkansas (12/20/17)
Field Goals Attempted	20 by Grant Williams at Vanderbilt (1/9/18)	19 by Joel Berry II, North Carolina (12/17/17)
Field Goal Percentage (min. 5 made)	1.000 (6-6) by Kyle Alexander at Missouri (1/17/18)	.857 (6-7) by Derek Ogbeide, Georgia (2/17/18)
3-Pointers Made	6 by Lamonté Turner at Iowa State (1/27/18)	5 by D. Macon, Arkansas (12/30/17) and L. Peters, MSU (3/9/18)
3-Pointers Attempted	10 by Jordan Bowden vs. South Carolina (2/13/18)	12 by Bryce Brown, Auburn (1/2/18)
3-Point Percentage (min. 2 made)	1.000 (5-5) by Jordan Bowden at Wake Forest (12/23/17)	1.000 (2-2) Ethan Stair, Mercer (11/29/17)
Free Throws Made	13 by Grant Williams at Vanderbilt (1/9/18) 13 by Lamonté Turner vs. Auburn (1/2/18)	10 by Jared Harper, Auburn (1/2/18)
Free Throws Attempted	15 by Grant Williams 10 by Jared Harper, Auburn (1/2/18)	12 by Yante Maten, Georgia (2/17/18)
Free Throw Percentage (min. 3 made)	1.000 (13-13) by Lamonté Turner vs. Auburn (1/2/18)	1.000 (9-9) Jalen Brunson, Villanova (11/23/17)
Offensive Rebounds	7 by Kyle Alexander vs. NC State (11/24/17)	5 several times, last by Kevarrius Hayes, Florida (2/21/18)
Defensive Rebounds	11 by Admiral Schofield vs. Furman (12/20/17)	11 by Eli Pepper, Lipscomb (12/9/17)
Total Rebounds	13 by K. Alexander vs. NC State and at Georgia; A. Schofield vs. Furman	15 by Eli Pepper, Lipscomb (12/9/17)
Assists	10 by James Daniel III vs. Mercer (11/29/17) 10 by James Daniel III vs. High Point (11/14/17)	9 by Chris Chiozza, Florida (2/21/18)
Blocks	4 by Kyle Alexander 3x, last vs. Ole Miss (2/3/18)	5 by Daniel Gafford, Arkansas (12/30/17)
Steals	4 several times, last by Lamonté Turner vs. Miss. State (3/9/18)	
Minutes Played	38 by Jordan Bone at Arkansas (12/30/17)	42 by Anton Beard, Arkansas (12/30/17)
- mates rayed	30 by 301 dail 2011c dt / III.dail3d3 (12/30/11)	12 by Mitori Beard, Mitarisas (12/30/17)
Team Category	Tennessee	Opponent
Points	94 vs. Ole Miss (2/3/18)	95 by Arkansas (12/30/17)
Low	50 at Alabama (2/10/18)	45 by Iowa State (1/27/18)
Points (Half)	59 (2nd half) vs. Ole Miss (2/3/18)	52 (2nd half) by Auburn (1/2/18)
Low	23 at Alabama (2/10/18)	13 (1st half) by High Point (11/14/17)
Field Goals Made	33 vs. Presbyterian, LSU and Ole Miss	33 by Arkansas (12/30/17)
Low	16 at Alabama (2/10/18)	17 by Mercer (11/29/17)
Field Goals Attempted	80 vs. Purdue (11/22/17)	74 by Auburn (1/2/18)
Low Field Goal Percentage	40 at South Carolina (1/20/18) .575 at South Carolina (1/20/18)	45 by Mercer (11/29/17) and by Kentucky (2/6/18) .571 (32-56) by Alabama (2/10/18)
Low	.276 at Alabama (2/10/18)	.333 (19-57) by High Point (1/14/17) and Iowa State (1/27/18)
3-Pointers Made	13 vs. Mercer (11/29/17) and vs. Ole Miss (2/3/18)	11 by Vanderbilt (1/9/18) and Ole Miss (2/3/18)
Low	3 vs. Florida (2/22/18)	1 by Ole Miss (2/24/18)
3-Pointers Attempted	30 at Iowa State (1/27/18)	31 by Auburn (1/2/18)
Low	10 vs. Florida (2/22/18)	14 by Kentucky (2/6/18)
3-Point Percentage	.647 (11-17) vs. Arkansas (3/10/18)	.444 (8-18) by Georgia (3/3/18)
Low	.235 (4-17) at Alabama (2/10/18)	.043 (1-23) by Ole Miss (2/24/18)
Free Throws Made	30 vs. Auburn (1/2/18)	33 by Villanova (11/23/17)
Low	6 vs. LSU (1/31/18)	6 by Texas A&M (1/13/18)
Free Throws Attempted	37 vs. Auburn (1/2/18)	37 by Villanova (11/23/17)
Low	10 at Iowa State (1/27/18) and vs. LSU (1/31/18)	10 by Furman (12/20/17)
Free Throw Percentage	.944 (17-18) vs. Georgia (3/3/18)	.892 (33-37) by Villanova (11/23/17)
Low Personal Fouls	.600 (6-10) vs. LSU (1/31/18) 27 at Arkansas (12/30/17)	.412 (7-17) by Iowa State (1/27/18) 29 by Auburn (1/2/18)
Low	27 dt Arkdisds (12/30/17) 11 vs. Texas A&M (1/13/18)	13 by Missouri (1/17/18) and by LSU (1/31/18)
Total Rebounds	50 vs. Purdue (11/22/17) and vs. Mississippi State (3/9/18)	47 by Ole Miss (2/24/18)
Low	23 vs. Mercer (11/29/17)	24 by Mississippi State (2/27/18)
Offensive Rebounds	22 vs. Mississippi State (3/9/18)	22 by Auburn (1/2/18)
Low	4 at South Carolina (1/20/18)	6 by Arkansas (12/30/17) and Texas A&M (1/13/18)
Assists	27 vs. Ole Miss (2/3/18)	17 by North Carolina, Auburn and Texas A&M
Low	7 at Alabama (2/10/18)	1 by Mississippi State (3/9/18)
Turnovers	17 vs. High Point, Wake Forest (12/23/17) and Miss. State (3/9/18)	21 by NC State (11/24/17)
Low	4 vs. Georgia (3/3/18)	8 by Vanderbilt (1/9/18)
Blocks	9 vs. NC State (11/24/17) and vs. Lipscomb (12/9/17)	8 by Mississippi State (3/9/18)
Low	1 at Iowa State (1/27/18)	0 by Presbyterian (11/10/17)
Steals	13 vs. NC State (11/24/17)	9 by NC State, Furman, Auburn and LSU
Low	3, 3x (last vs. Vanderbilt [1/23/18])	1 by Georgia (3/3/18)

► SUPERLATIVES

AI I ENDANCE SUMMARY								
	Games	Totals	Average					
Home	15	243,148	16,210					

10 Away 12 159,967 13,331 7,612 5 Neutral 38.062 32 13,787 Total 441,177

■ UT's RECORD WHEN
Leading at halftime
Leading with 10:00 remaining 22-4 Trailing with 10:00 remaining 2-3 Tied with 10:00 remaining 1-0
Leading with 5:00 remaining 23-2 Trailing with 5:00 remaining 1-5 Tied with 5:00 remaining 1-0
In Overtime1-1
Tennessee out-rebounds opponent
Tennessee commits more turnovers
Tennessee shoots 50 percent or better9-0 Opponent shoots 50 percent or better1-2
Tennessee shoots less than 50 percent16-7 Opponent shoots less than 50 percent24-5
Tennessee shoots better than opponent
Tennessee has more free-throw attempts14-2 Opponent has more free-throw attempts11-5 Same amount of free-throw attempts0-0
Tennessee bench outscores opponent bench17-3 Opponent bench outscores Tennessee bench9-3 Benches score the same0-0
Tennessee scores less than 50 0-0 Tennessee scores between 50-59 0-2 Tennessee scores between 60-69 9-0 Tennessee scores between 70-79 9-2 Tennessee scores between 80-89 6-1 Tennessee scores between 90-99 2-1 Tennessee scores 100 or more 0-0
Opponent scores less than 50
In November 5-1 In December 4-2 In January 7-2 In February 6-2 In March 3-0
On Monday 0-0 On Tuesday 6-1 On Wednesday 5-1 On Thursday 0-1 On Friday 3-0 On Saturday 10-3 On Sunday 1-1

Starting Lineups	(listed in order of positions, 1-5)
Starting Lineups	(listed iii order or positions, 1-3)

W-L

22-7 Bone, Bowden, Schofield, Williams, Alexander 2-0 Daniel III, Bowden, Schofield, Williams, Alexander 1-0 Daniel III, Bone, Bowden, Williams, Alexander

Margin of Victory/Defeat

	1	2	3	4	5	6	7	8	9	10	11-15	16-19	20-24	25+
Wins	-	1	3	-	4	-	2	2	1	1	2	3	3	3
Losses	_	1	_	1	1	_	_	_	1	1	1	_	_	1

Most First Half Points

vs. High Point (11/14) Tennessee 53 Vanderbilt (1/9) 45 Opponents

Fewest First Half Points

at Georgia (2/17) Tennessee 26 Opponents 13 High Point (11/114)

Largest Halftime Lead

39 vs. High Point (11/14) Tennessee Opponents 10 Vanderbilt (1/9), Alabama (2/10)

Jump Balls Controlled Points Leader* Sea Car

8

5

5

3

2

1

R

7

5

2

1

11

4

4

2

How Scored First Po	ints 8
How Scored First Po	ints
How Scored First Po	ints
Opponents	13
Tennessee	20

Lay-up 3-Pointer Hook/Over Shoulder Jump Shot Free Throw Tip-in Dunk

Scored UT's First Points Grant Williams Jordan Bowden

Kyle Alexander Jordan Rone Admiral Schofield James Daniel

First Off UT Bench[^]

Lamonté Turner 17 James Daniel III 14 John Fulkerson 14 Derrick Walker Chris Darrington Yves Pons Jordan Bone Admiral Schofield

^ includes multiple subs

Sea	Car
23	33
15	24
d 11	22
5	5
4	11
3	3
2	2
2	5
1	1
1	1
	5 4 3 2 2 1

Grant Williams 12 21 Lamonté Turner 9 12 Admiral Schofield 5 8 Jordan Bowden 4 4 7 Jordan Bone 3 James Daniel 1

Reb. Leader* Sea Car Admiral Schofield 15 23 Grant Williams 10 22 Kyle Alexander 8 17 Jordan Bowden 5 4 Lamonté Turner 4 4 John Fulkerson 1 4 Derrick Walker 1 1 Jordan Bone

Assists Leader* Sea Car Jordan Bone 19 28 James Daniel III 10 10 Jordan Bowden 4 7 Lamonté Turner 3 14 Grant Williams 8 Admiral Schofield 2 6 John Fulkerson

Steals Leader* Sea Car Jordan Bowden 13 23 Admiral Schofield 11 18 Lamonté Turner 9 15 James Daniel 8 8 Jordan Bone 6 10 John Fulkerson 6 9 Kyle Alexander 6 8 Yves Pons 2 2 Grant Williams 2 10 Chris Darrington 1 1 Brad Woodson

Most Second Half Points

59 vs. Ole Miss (2/3) Tennessee 52 Opponents Auburn (1/2)

Fewest Second Half Points

at Alabama (2/10) Tennessee 23 Opponents 19 Georgia (3/3)

Largest Margin of Victory

vs. Presbyterian (11/10) Tennessee 35 Alabama (2/10) 28 Opponents

1

27

Blocks Leader* Sea Car Kyle Alexander 19 40

Grant Williams 15 33 Admiral Schofield 4 8 John Fulkerson 5 3 Jordan Bowden 2 4 Derrick Walker 2 2 James Daniel III 1

Lamonté Turner -Brad Woodson 10+ Points Sea Car Admiral Schofield 28 49 Grant Williams 26 46

Lamonté Turner 16 Jordan Bowden 15 24 Jordan Bone 9 14 James Daniel 7 Kyle Alexander 6 7 Chris Darrington 1 Derrick Walker 1 1 John Fulkerson

20+ Points Sea Car Grant Williams 8 11 Admiral Schofield 5 Lamonté Turner 4 5 Jordan Bowden 2 1 Jordan Bone

30+ Points Sea Car Grant Williams 1 3

10+ Rebounds Sea Car Kyle Alexander 5 Grant Williams 7 8 Admiral Schofield 2 John Fulkerson

10+ Assists Sea Car James Daniel III 2

Double-Doubles Sea Car Admiral Schofield 2 3 Kyle Alexander Grant Williams John Fulkerson

Charges Drawn Sea Ca James Daniel III 8 8 Grant Williams 8 16 Admiral Schofield 7 24 Kyle Alexander 6 15 Lamonté Turner 4 6

Chris Darrington 3

John Fulkerson

3

Floor Burns

(Diving Efforts) Sea Car Kyle Alexander 27 51 Grant Williams 17 28 James Daniel III 11 11 Jordan Bowden 10 14 John Fulkerson 8 12 Admiral Schofield 8 29 Derrick Walker 8 8 Jordan Bone 5 8 Lamonté Turner Chris Darrington 3 3 Yves Pons Brad Woodson 1

Free Throws in Final Four Minutes'

Chris Darrington 6-6 Kyle Alexander 4-4 Lamonté Turner 26-28 26-28 Iordan Rowden Admiral Schofield 13-15 5-6 James Daniel Jordan Bone 14-17 **Grant Williams** 21-28 John Fulkerson 3-4 James Daniel 1-2 Jalen Johnson 1-2 Derrick Walker 1-2

^{*} Includes all ties

[^] also includes all of OT

2017-18 Tennessee Basketball Tennessee Combined Team Statistics (as of Mar 10, 2018) All games



Overall record: 25-7 Conf: 13-5 Home: 13-2 Away: 8-4 Neutral: 4-1

					Total		3-Poir	nt	F-Thro	W		Rebou	ınds									
##	Player	gp-gs	min	avg	fg-fga	fg%	3fg-fga	3fg%	ft-fta	ft%	off	def	tot	avg	pf	dq	a	to	blk	stl	pts	avg
02	Williams, Grant	32-32	913	28.5	167-359	.465	3-25	.120	153-201	.761	68	122	190	5.9	106	6	59	67	42	17	490	15.3
05	Schofield, Admiral	32-31	893	27.9	159-356	.447	54-138	.391	63-84	.750	50	149	199	6.2	93	5	50	56	12	32	435	13.6
01	Turner, Lamonte	32-0	792	24.8	107-262	.408	64-158	.405	64-73	.877	18	88	106	3.3	64	2	65	42	2	23	342	10.7
23	Bowden, Jordan	32-32	883	27.6	92-229	.402	49-119	.412	71-95	.747	31	82	113	3.5	78	2	61	37	11	35	304	9.5
00	Bone, Jordan	32-30	737	23.0	80-206	.388	23-63	.365	45-54	.833	8	62	70	2.2	35	0	115	43	2	22	228	7.1
03	Daniel, James	32-3	654	20.4	57-152	.375	43-112	.384	30-42	.714	12	33	45	1.4	63	1	93	48	4	27	187	5.8
11	Alexander, Kyle	32-32	649	20.3	72-105	.686	1-1	1.000	34-47	.723	79	102	181	5.7	78	3	11	23	53	18	179	5.6
32	Darrington, Chris	24-0	208	8.7	19-52	.365	6-19	.316	20-26	.769	3	12	15	0.6	17	0	19	14	0	7	64	2.7
15	Walker, Derrick	31-0	277	8.9	26-44	.591	0-0	.000	10-25	.400	28	44	72	2.3	42	0	8	21	7	3	62	2.0
33	Kent, Zach	2-0	13	6.5	2-6	.333	0-1	.000	0-0	.000	1	2	3	1.5	1	0	0	0	0	0	4	2.0
10	Fulkerson, John	27-0	247	9.1	17-40	.425	0-0	.000	16-22	.727	14	23	37	1.4	32	0	15	17	8	16	50	1.9
24	Campbell, Lucas	2-0	5	2.5	1-1	1.000	1-1	1.000	0-0	.000	0	1	1	0.5	0	0	2	0	0	0	3	1.5
13	Johnson, Jalen	12-0	64	5.3	5-10	.500	3-6	.500	1-2	.500	3	6	9	8.0	0	0	5	2	2	1	14	1.2
35	Pons, Yves	21-0	104	5.0	6-11	.545	2-3	.667	1-2	.500	3	9	12	0.6	15	0	5	3	2	3	15	0.7
04	Fleschman, Jacob	2-0	5	2.5	0-0	.000	0-0	.000	0-0	.000	0	0	0	0.0	0	0	0	0	0	0	0	0.0
12	Woodson, Brad	2-0	6	3.0	0-2	.000	0-2	.000	0-0	.000	0	0	0	0.0	1	0	0	0	0	0	0	0.0
	Team										49	57	106					20				
	Total	32	6450		810-1835	.441	249-648	.384	508-673	.755	367	792	1159	36.2	625	19	508	393	145	204	2377	74.3
	Opponents	32	6450		718-1763	.407	203-642	.316	475-671	.708	360	741	1101	34.4	625	17	348	450	103	180	2114	66.1

TEAM STATISTICS	UT	OPP		Date	Opponent		Score	Att.
SCORING	2377	2114		11/10/17	PRESBYTERIAN	W	88-53	15047
Points per game	74.3	66.1		11/14/17	HIGH POINT	W	84-53	12343
Scoring margin	+8.2	-	1	11/22/17	vs Purdue	Wot	78-75	1306
FIELD GOALS-ATT	810-1835	718-1763	1	11/23/17	vs Villanova	L	76-85	2102
Field goal pct	.441	.407	1	11/24/17	vs NC State	W	67-58	1329
3 POINT FG-ATT	249-648	203-642		11/29/17	MERCER	W	84-60	13642
3-point FG pct	.384	.316		12/3/17	at Georgia Tech	W	77-70	6514
3-pt FG made per game	7.8	6.3		12/09/17	LIPSCOMB	W	81-71	14051
FREE THROWS-ATT	508-673	475-671		12/17/17	NORTH CAROLINA	L	73-78	21678
Free throw pct	.755	.708		12/20/17	FURMAN	W	66-61	13095
F-Throws made per game	15.9	14.8		12/23/17	at Wake Forest	W	79-60	11362
REBOUNDS	1159	1101	*	12/30/17	at Arkansas	Lot	93-95	18696
Rebounds per game	36.2	34.4	*	01/02/18	AUBURN	L	84-94	14755
Rebounding margin	+1.8	-	*	01/06/18	KENTUCKY	W	76-65	21678
ASSISTS	508	348	*	01/09/18	at Vanderbilt	W	92-84	11510
Assists per game	15.9	10.9	*	01/13/18	TEXAS A&M	W	75-62	19612
TURNOVERS	393	450	*	01/17/18	at Mizzou	L	55-59	15061
Turnovers per game	12.3	14.1	*	01/20/18	at South Carolina	W	70-63	18000
Turnover margin	+1.8	-	*	01/23/18	VANDERBILT	W	67-62	14127
Assist/turnover ratio	1.3	8.0	2	01/27/18	at Iowa State	W	68-45	14384
STEALS	204	180	*	01/31/18	LSU	W	84-61	13425
Steals per game	6.4	5.6	*	02/03/18	OLE MISS	W	94-61	18316
BLOCKS	145	103	*	02/06/18	at Kentucky	W	61-59	23332
Blocks per game	4.5	3.2	*	02/10/18	at Alabama	L	50-78	15383
ATTENDANCE	243148	198029	*	02/13/18	SOUTH CAROLINA	W	70-67	13126
Home games-Avg/Game	15-16210	12-13331	*	02/17/18	at Georgia	L	62-73	10028
Neutral site-Avg/Game	-	5-7612	*	02/21/18	FLORIDA	W	62-57	16016
			*	02/24/18	at Ole Miss	W	73-65	8149
Score by Periods 1st		<u>otals</u>	*	02/27/18	at Mississippi State	W	76-54	7548
Tennessee 1142		2377	*	03/03/18	GEORGIA	W	66-61	22237
Opponents 919	1161 34 2	2114	3	03/09/18	vs Mississippi State	W	62-59	14596
			3	03/10/18	vs Arkansas	W	84-66	18729

^{1 =} Battle 4 Atlantis (Bahamas) 2 = Big 12/SEC Challenge 3 = SEC Tournament (St. Louis, Mo.)

^{* =} Conference game

2017-18 Tennessee Basketball Tennessee Combined Team Statistics (as of Mar 03, 2018) Conference games



RECORD:	OVERALL	HOME	AWAY	NEUTRAL
ALL GAMES	13-5	8-1	5-4	0-0
CONFERENCE	13-5	8-1	5-4	0-0
NON-CONFERENCE	0-0	0-0	0-0	0-0

					Total		3-Poir	nt	F-Thro	W		Rebou	ınds									
##	Player	gp-gs	min	avg	fg-fga	fg%	3fg-fga	3fg%	ft-fta	ft%	off	def	tot	avg	pf	dq	a	to	blk	stl	pts	avg
02	Williams, Grant	18-18	522	29.0	94-203	.463	0-9	.000	102-130	.785	34	57	91	5.1	59	4	28	36	23	10	290	16.1
05	Schofield, Admiral	18-18	547	30.4	99-211	.469	30-82	.366	37-50	.740	33	87	120	6.7	52	4	31	28	8	19	265	14.7
01	Turner, Lamonte	18-0	456	25.3	60-137	.438	38-84	.452	47-50	.940	5	46	51	2.8	38	2	34	18	0	8	205	11.4
23	Bowden, Jordan	18-18	514	28.6	46-134	.343	21-68	.309	42-59	.712	15	49	64	3.6	42	2	36	22	4	24	155	8.6
00	Bone, Jordan	18-17	412	22.9	45-117	.385	13-33	.394	17-20	.850	1	45	46	2.6	20	0	66	19	0	8	120	6.7
11	Alexander, Kyle	18-18	363	20.2	38-51	.745	0-0	.000	16-20	.800	34	53	87	4.8	42	1	5	15	27	12	92	5.1
03	Daniel, James	18-1	364	20.2	24-75	.320	19-57	.333	13-17	.765	8	15	23	1.3	27	1	47	31	1	16	80	4.4
15	Walker, Derrick	17-0	161	9.5	19-28	.679	0-0	.000	7-16	.438	15	30	45	2.6	20	0	5	12	3	2	45	2.6
10	Fulkerson, John	14-0	114	8.1	9-20	.450	0-0	.000	4-6	.667	4	8	12	0.9	11	0	6	5	3	2	22	1.6
13	Johnson, Jalen	7-0	44	6.3	4-6	.667	3-4	.750	0-0	.000	0	5	5	0.7	0	0	4	1	1	1	11	1.6
32	Darrington, Chris	11-0	56	5.1	3-12	.250	1-3	.333	7-12	.583	1	5	6	0.5	10	0	4	5	0	1	14	1.3
35	Pons, Yves	12-0	72	6.0	4-7	.571	2-3	.667	1-2	.500	2	9	11	0.9	8	0	5	2	1	1	11	0.9
	Team										23	31	54					8				
	Total	18	3625		445-1001	.445	127-343	.370	293-382	.767	175	440	615	34.2	329	14	271	202	71	104	1310	72.8
	Opponents	18	3625		423-996	.425	115-372	.309	259-372	.696	194	423	617	34.3	345	13	207	224	65	95	1220	67.8

TEAM STATISTICS	UT	OPP
SCORING	1310	1220
Points per game	72.8	67.8
Scoring margin	+5.0	-
FIELD GOALS-ATT	445-1001	423-996
Field goal pct	.445	.425
3 POINT FG-ATT	127-343	115-372
3-point FG pct	.370	.309
3-pt FG made per game	7.1	6.4
FREE THROWS-ATT	293-382	259-372
Free throw pct	.767	.696
F-Throws made per game	16.3	14.4
REBOUNDS	615	617
Rebounds per game	34.2	34.3
Rebounding margin	-0.1	-
ASSISTS	271	207
Assists per game	15.1	11.5
TURNOVERS	202	224
Turnovers per game	11.2	12.4
Turnover margin	+1.2	-
Assist/turnover ratio	1.3	0.9
STEALS	104	95
Steals per game	5.8	5.3
BLOCKS	71	65
Blocks per game	3.9	3.6
ATTENDANCE	153292	127707
Home games-Avg/Game	9-17032	9-14190
Neutral site-Avg/Game	-	0-0

Score by Periods	1st	2nd	OT	Totals
Tennessee	603	687	20	1310
Opponents	556	642	22	1220

	Date	Opponent		Score	Att.
*	12/30/17	at Arkansas	Lot	93-95	18696
*	01/02/18	AUBURN	L	84-94	14755
*	01/06/18	KENTUCKY	W	76-65	21678
*	01/09/18	at Vanderbilt	W	92-84	11510
*	01/13/18	TEXAS A&M	W	75-62	19612
*	01/17/18	at Mizzou	L	55-59	15061
*	01/20/18	at South Carolina	W	70-63	18000
*	01/23/18	VANDERBILT	W	67-62	14127
*	01/31/18	LSU	W	84-61	13425
*	02/03/18	OLE MISS	W	94-61	18316
*	02/06/18	at Kentucky	W	61-59	23332
*	02/10/18	at Alabama	L	50-78	15383
*	02/13/18	SOUTH CAROLINA	W	70-67	13126
*	02/17/18	at Georgia	L	62-73	10028
*	02/21/18	FLORIDA	W	62-57	16016
*	02/24/18	at Ole Miss	W	73-65	8149
*	02/27/18	at Mississippi State	W	76-54	7548
*	03/03/18	GEORGIA	W	66-61	22237

^{1 =} Battle 4 Atlantis (Bahamas) 2 = Big 12/SEC Challenge * = Conference game

BROADCAST MEDIA CHEAT SHEET (probable starters noted with orange numbers)

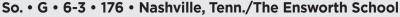






JORDAN BONE

	GP/GS	PPG	APG	SPG	FG%	3FG%	FT%
17-18	32/30	7.1	3.6	0.7	.388	.365	.833
Career	55/47	7.2	3.3	0.6	.381	.339	.806
Caree	r Highs	Pts: 23	Reb: 8	Ast:	8 5	stl: 3	Min: 38



- His career assist/turnover ratio stands at 2.41, while his season ratio (2.67) ranks second in the SEC and 33rd in the country • Ranked second in the SEC during league play with an impressive 3.7 assist/turnover ratio with (66 assists, 18 turnovers)
- Team leader in assists (115); Vols lead the SEC with 16.0 apg this season
- Fueled UT's offense against Arkansas (3/10) with 19 points, 17 of which came in the first half, and four assists









LAMONTÉ TURNER

	GP/GS	PPG	RPG	APG	FG%	3FG%	FT%
17-18	32/0	10.7	3.3	2.0	.408	.405	.877
Career	64/6	9.5	2.9	2.4	.384	.371	.817

Career Highs Pts: 25 Reb: 9 Ast: 6 Stl: 4 Min: 33 First Name Pronounced: luh-MON-tay

RS-So. • G • 6-1 • 183 • Florence, Ala./IMG Academy (Fla.)

- Led the SEC in FT shooting (.940; 47-50) and 3FG shooting (.452; 38-84) during league play
- Posted a team-high 15 points, eight rebounds and a career-high four steals to lead UT to a win over Miss. State (3/9)
- Scored all nine of his points vs. Georgia (3/3) on treys to help UT close the title-clinching-win on a 20-12 run • Drained the decisive go-ahead 3-pointer with 26 seconds left to play at Kentucky (2/6); led UT with 16 points

So. • F • 6-7 • 241 • Charlotte, N.C./Providence Day School



- SEC POY ranked ninth in scoring during league play with 16.1 ppg; has started 61 straight games • Recorded first double-double of the season with 10 points and 11 rebounds in win vs. Mississippi State (3/9)
- Scored 22 points in comeback win vs. Georgia (3/3) to clinch a share of the SEC regular-season title for UT Career Highs Pts: 37 Reb: 14 Blk: 6 Asst: 6 Min: 35 His 37 points at Vanderbilt (1/9) were the most by a Vol since SEC POY Ron Slay scored 38 vs. New Mexico (1/4/03)





JAMES DANIEL III

	GP/GS	PPG	RPG	APG	FG%	3FG%	FT%
17-18	32/3	5.8	1.4	2.9	.375	.384	.714
Career	122/90	17.4	2.0	2.5	.367	.342	.816

Career Highs Pts: 39 Reb: 6 Asst: 10 Stl: 9 Min: 49

RS-Sr. • G • 6-0 • 172 • Hampton, Va./Howard University

- For the first time in his collegiate career, he has more assists (93) than made field goals (57)
- Led the Vols in scoring against LSU (1/31) with a season-high-tying 17 points on 6-of-10 shooting and five treys
- Averaged 21.5 points, 2.4 assists, 2.3 rebounds and 1.7 steals per game during his career at Howard
- Was the No. 1 scorer in Division I in 2015-16 (27.1 ppg) and is now D-I's 11th-leading active career scorer









ADMIRAL SCHOFIELD GP/GS PPG RPG SPG FG% 3FG% 6.2

Career 92/54	9.9	4.9	0.6	.448	.364	.791
Career Highs	Pts: 25	Reb: 13	Blk: 2	2 St	l: 4	Min: 36

.447

Jr. • F • 6-5 • 238 • Zion, III./Zion-Benton Township HS

- Second-team All-SEC honoree leads the Vols in rebounding (6.2 rpg); paced UT on the boards in 15 games
- Has scored in double figures in 28 of UT's 32 games this season; team's second-leading scorer (13.5 ppg)
- Recorded another strong performance with 16 points, seven boards and two assists in win over Arkansas (3/10) • Paced the Vols in scoring for the third game in a row with 23 points as UT claimed a share of the SEC Title vs. Georgia (3/3)
- **JOHN FULKERSON**



C	u I II ada a	Dag 10	Dah. 10	A		AL 7	Min. 77
Career	37/6	2.6	2.2	0.7	0.7	.486	.690
17-18	27/0	1.9	1.4	0.6	0.6	.425	.727
	GP/GS	PPG	RPG /	APG	SPG	FG%	FT%

RS-Fr. • F • 6-9 • 210 • Kingsport, Tenn./The Christ School (N.C.)

- Was crucial in UT's comeback vs. #17 Kentucky (1/6), helping UT's offense penetrate UK's zone defense
- Provided a spark off the bench against #5 Villanova (11/23), scoring seven points in 16 minutes
- Missed the final 22 games last season after suffering a dislocated right elbow and fractured right wrist • Blocked 113 shots as a senior at The Christ School, breaking Marshall Plumlee's single-season school record
- **KYLE ALEXANDER**





	GP/GS	PPG	RPG	SPG	BPG	FG%	FT%
17-18	32/32	5.6	5.7	0.6	1.7	.686	.723
Career	96/66	3.5	4.3	0.3	1.2	.561	.626

Jr. • F • 6-11 • 220 • Milton, Ontario/Orangeville Prep

- Ranks eighth in the SEC in offensive rebounds per game with 2.39 and ninth in blocks per game with 1.65
- Among DI players averaging at least two FG attempts per game, his shooting percentage of .688 ranks 12th in the nation
- Recorded multiple blocks in 15 games this season; ranks 81st in the country in blocks per game (1.65)
- Career Highs Pts: 14 Reb: 13 Stl: 2 Blk: 6 Min: 31 Locked down the paint in the win against Arkansas (3/10) with 12 points, seven rebounds and two blocks





JALEN JOHNSON

	GP/GS	PPG	APG	BPG	FG%	3FG%	FT%
17-18	12/0	1.2	0.4	0.2	.500	.500	.500

Career Highs Pts: 6 Reb: 2 Asst: 2 Blk: 1

RS-Fr. • G • 6-7 • 190 • Durham, N.C./Wesleyan Christian Academy

- Had a highlight reel dunk at Alabama (2/10); played a season-high 17 minutes of action
- Recorded a season-high six points on two treys, two boards and an assist in four minutes vs. Ole Miss (2/30)
- Knocked down his first career three-pointer against LSU (1/31), giving him a season-high three points
- Both his parents were Division I track & field athletes (mother at UNC, father at East Carolina)





DERRICK WALKER JR.

BPG FG% 3FG% FT% .591 .000 .400

Fr. • F • 6-8 • 238 • Kansas City, Mo./Sunrise Christian Academy

- While his focus is rebounding and defense, he is shooting .704 from the field against SEC opponents • Posted five points, seven boards, one assist and one steal in 22 minutes of play at Ole Miss (2/24)
- Career Highs Pts: 10 Reb: 7 Asst: 1 Blk: 2 Min: 25 Posted 10 points on 5-of-5 shooting, four boards and a block in 25 minutes of action at South Carolina (1/20) • Seen the most action of any freshman this season, averaging 8.9 minutes off the bench





JORDAN BOWDEN

.365 Career 62/60

Career Highs Pts: 21 Reb: 8 Asst: 7 Stl: 3

So. • G • 6-5 • 185 • Knoxville, Tenn./22 Feet Academy (S.C.)

- Ranks as Tennessee's top-rebounding perimeter player, averaging 3.5 rpg
- Tallied seven points, four rebounds, three steals and two assists in win at Mississippi State (2/27)
- Recorded 15 points on three treys, four rebounds and a pair of steals in UT's win at Ole Miss (2/24)
- Became the first player from Knox County to receive a scholarship as a true freshman since Doug Roth (1985)





CHRIS DARRINGTON

GP/GS PPG RPG APG SPG FG% FT% 24/0 2.7 0.6 Career Highs Pts: 11 Reb: 3 Asst: 5 Stl: 1 Min: 20

Jr. • G • 6-1 • 179 • Toledo, Ohio/Vincennes University (Ind.)

- Enjoyed best game with the Vols vs. Lipscomb, logging season-highs in points (11), assists (5) and rebounds (3)
- Was Tennessee's top scorer during UT's summer European tour, averaging 14.3 points per game
- Was a first-team junior college All-American last season at Vincennes University in Indiana
- Averaged 20.7 points and 5.1 assists while shooting .431 from 3-point range last season





ZACH KENT

GP/GS PPG RPG FG% 3FG% 333 .000 .000 Career Highs Pts: 4 Reb: 2 Stl: -

Fr. • F • 6-10 • 224 • Magnolia, Del./Blair Academy

- Tallied four points and a pair of rebounds in 10 minutes off the bench vs. Presbyterian (11/10)
- Coach Barnes praised the improvements that Kent made during the preseason
- Has a soft shooting touch for a player his size and is comfortable shooting from the perimeter
- Is the first Delaware native ever to suit up for the Vols





YVES PONS

GP/GS PPG RPG APG FG% 3FG% .545 .667 .500

Career Highs Pts: 4 Reb: 3 Asst: 2 Stl: 2 Min: 12 • Knocked down his first career 3-pointer and added a pair of assists in UT's win vs. Ole Miss (2/3)

Name Pronounced: EEV PAHNS

Fr. • F • 6-5 • 203 • Fuveau, France/INSEP Academy

- Recorded an all-around performance in win at Miss. State (2/27) with three points, three boards and an assist
- Hit a three in UT's win at Ole Miss (2/24); played in his 10th SEC game of the year
- Was born in Port-au-Prince, Haiti, adopted by French parents and attended INSEP Academy in Paris