



# DAVIDSON WILDCATS

**Davidson Sports Information** Baker Sports Complex | B213 Davidson, NC 28035 MBB Contact: Joey Beeler

Office: 704.894.2217 Cell: 704.458.6198 Email: jobeeler@davidson.edu Web: DavidsonWildcats.com Twitter: @DavidsonWildcat

14 NCAA Tournament Appearances | 3 Elite Eight Berths | 7 NIT Appearances | 11 All-Americans | 43 All-Conference First-Team Selections

### **GAME INFORMATION**

Date | Time: March 15, 2018 | 5:10 PM (MT) / 7:10 PM (ET)

Location: Boise, Idaho

Site (Capacity): Taco Bell Arena (12,644)

Audio: Davidson Radio Network

Jarod Latch (Play-By-Play), Rich Perkey (Analyst)

TV/Video: CBS Sports

Website: Davidson (DavidsonWildcats.com)

### **SCHEDULE / RESULTS**

DAT	Έ	OPPONENT	TIME
Nov.	10	CHARLESTON SOUTHERN	W, 110-62
	14	UNC WILMINGTON	W, 108-81
	21	at Nevada (AT&T SportsNet)	L, 68-81
	25	at Appalachian State	L, 62-78
	28	at Charlotte (Stadium/Facebook)	W, 85-70
Dec.	1	vs. #11/13 North Carolina¹ (ESPN2)	L, 75-85
	5	VMI	W, 74-51
	16	at #16/16 Virginia (ACC Network)	L, 60-80

	2017 Hawaiian Airlines Diamond Head Classic		
	22	vs. New Mexico State <sup>2</sup> (ESPNU)	L, 68-69
	23	vs. Hawai'i² (ESPNU)	L, 71-79
	25	vs. Akron <sup>2</sup> (ESPNU)	W, 91-78
	30	at Richmond* (NBCSN)	L, 58-69
Jan.	3	SAINT LOUIS*	W, 54-51
	7	at George Mason* (NBCSN)	W, 86-59
	10	GEORGE WASHINGTON*	W, 72-45
	14	at Fordham* (NBCSN)	W, 75-45

14	at Polulialli (INDCSIN)	VV, 73-43
19	ST. BONAVENTURE* (ESPN2)	W, 83-73
23	at Dayton* (CBSSN)	L, 64-65
28	RICHMOND* (NBCSN)	L, 63-66
31	LA SALLE* (Stadium)	W, 84-65

	31	LA SALLE (Stautum)	VV, 04-0
Feb.	3	at George Washington* (NBC Wash.)	W, 87-5
	6	SAINT JOSEPH'S* (Stadium)	W, 91-6
	9	at #18/19 Rhode Island* (ESPN2)	L, 59-7
	14	at VCU* (CBSSN)	W, 74-6
	17	MASSACHUSETTS*	W, 83-7
	21	EORDHAM*	W 76-5

at Duquesne\* (AT&T SportsNet)

#17/16 RHODE ISLAND\* (CBSSN) W, 63-61

### 2018 Atlantic 10 Men's Basketball Tournament

9	vs. Saint Louis3 (NBCSN)	W, 78-60
10	vs. St. Bonaventure3 (CBSSN)	W, 82-70
11	vs. #25/24 Rhode Island3 (CBS)	W, 58-57

at St. Bonaventure\* (CBSSN) L, 113-117 (3ot)

### 2018 NCAA Men's Basketball Tournament

vs. Kentucky<sup>4</sup> (CBS) 5:10 PM (MT) / 7:10 PM (ET) vs. Arizona/Buffalo4 (TBA)

ALL CAPS Denotes Home Contest \* Denotes Atlantic 10 Conference Opponent <sup>1</sup>Spectrum Center (Charlotte, N.C.) <sup>2</sup> Stan Sheriff Center (Honolulu, Hawai'i) 3 Capital One Arena (Washington, D.C.) <sup>4</sup> Taco Bell Arena (Boise, Idaho)

### **SOCIAL MEDIA**

Facebook.com/DavidsonWildcats MBB Facebook: Facebook.com/DavidsonMensBasketball Twitter: @DavidsonWildcat Men's Basketball Twitter: @DavidsonMBB YouTube: YouTube.com/DavidsonAthletics



24

27







### 2018 NCAA Men's Basketball Tournament

### DAVIDSON COLLEGE WILDCATS

**Seed:** 12th | **Region:** South

Overall Record: 21-11 | Atlantic 10 Conference Record: 13-5

**Head Coach:** Bob McKillop (Hofstra, 1972) Career Record: 554-339 (29th season)

Record at Davidson: Same

### Wildcat Scratches

- Davidson is making its 14th NCAA Tournament appearance.
- Coming off their first-ever Atlantic 10 Tournament title, the Wildcats enter 21-11 overall.
- Peyton Aldridge was named Atlantic 10 Co-Player of the Year and first team all-conference, while Kellan Grady earned Rookie of the Year, second team all-conference and a spot on the all-rookie team.
- Davidson has hit the 20-win plateau 15 times under head coach **Bob McKillop**.
- The Wildcats own an 8-14 all-time record in the NCAA Tournament. Three years ago, Davidson fell to seventh-seeded Iowa, 73-52, in the second round.
- The Wildcats competed in the Southern Conference for 74 years before joining the Atlantic 10 in 2014.
- Every four-year player in the Davidson program since 1994 has played in the NCAA Tournament.

### Atlantic 10 Tournament Recap

- Davidson entered the 2018 Atlantic 10 Men's Basketball Tournament in Washington, D.C., as the third seed.
- The Wildcats, who received a double bye, captured their first-ever A-10 Tournament title,

### **DAVIDSON NCAA TOURNAMENT HISTORY** 1966, '68, '69, '70, '86, '98, 2002, '06, '07, '08, '12, '13, '15, '18

NCAA Tournament Record . . . . . . . . . . 8-14 First/Second Round Record . . . . . . . . . . . . . 5-9 Last NCAA Tournament Win......2008 Tournament Appearances Under McKillop . . . . . . . 9 NCAA Tournament Record Under McKillop.....3-8

with wins over Saint Louis, St. Bonaventure and nationally-ranked Rhode Island.

- Peyton Aldridge, the Tournament's Most Outstanding Player, averaged 24.0 points, 7.0 rebounds and 3.3 assists, while shooting 57.8 percent from the floor, including 12-of-14 from behind the 3-point line.
- He was joined on the all-tournament team by Kellan Grady, who averaged 19.7 points, shot 55.3 percent and drilled 7-of-16 (.438) from 3-point range.

### **Inside the Statistics**

• In addition to scoring in double figures 41 straight games dating back to last season, Peyton Aldridge continues to lead Davidson in

### **DAVIDSON PERSONNEL**

### PROJECTED STARTERS (BASED ON PREVIOUS CONTEST)



W, 71-60

Jon Axel Gudmundsson, G So., 6-4, 190, Grindavik, Iceland Fjölbrautaskóli Suðurnesj

PPG	RPG	APG	3FG%
13.0	6.1	5.0	.396



Oskar Michelsen, F Sr., 6-9, 220, Helsinki, Finland Makelanrinne

PPG	RPG	FG%	3FG%
5.5	2.5	.473	.396



KiShawn Pritchett, G **20** R-So., 6-6, 235, Mooresville, N.C.

Lake	NOTITIAIT		
PPG	RPG	APG	3FG%
5.9	2.2	3,3	.425



Peyton Aldridge, F Sr., 6-8, 225, Leavittsburg, Ohio

Labra	Labrae		
PG	RPG	APG	FT%
1.5	7.8	2.5	.848



Kellan Grady, G **31** Fr., 6-5, 195, Boston, Mass.

	Northinela Mount Hermon			
ı	PPG	RPG	APG	FG%
l	18.0	3.3	1.9	.508

### OFF THE BENCH

Dusan Kovacevic, F

R-So., 6-10, 245, Novi Sad, Serbia/Rabun Gap Nacoochee

Nathan Ekwu, F

Sr., 6-7, 245, Enugu, Nigeria/Cardinal Hayes Cal Freundlich, G

So., 6-2, 155, New York, N.Y./Friends Seminary Malcolm Wynter, G So., 5-10, 155, Greenlawn, N.Y./Harborfields

Michael Brown, G

So., 5-10, 165, Gainesville, Fla./Saint Francis Catholic Will Magarity, F

Sr., 6-11, 250, Stockholm, Sweden/Boston College

Carter Collins, G

Fr., 6-3, 180, Chapel Hill, N.C./East Chapel Hill

Bates Jones, F Fr., 6-8, 200, Charlotte, N.C./Charlotte Latin

32 Rusty Reigel, G Sr., 6-2, 210, Charlotte, N.C./Charlotte Latin

34 Luke Frampton, G Fr., 6-5, 200, Poca, W.Va./Poca

Head Coach: Bob McKillop, 29th Season Associate Head Coach: Matt McKillop Assistant Coaches: Ryan Mee, Will Reigel Director of Operations: Kevin Kuwik Assistant for Program Development: Will Thoni Athletic Trainer: Chris Hagemann

- scoring (21.5 ppg) and rebounding (7.8 rpg).
- The conference's leading scorer also ranks among league leaders in rebounding (7.8/5th), free-throw percentage (.848/6th), 3-pointers per game (10th/2.3), defensive rebounds (3rd/6.3) and minutes played (1st/37.7).
- Backcourt mates **Kellan Grady** and **Jon Axel Gudmundsson** are also averaging double figures at 18.0 and 13.0 points per game, respectively.
- Grady is the Cats top-scoring freshman since Stephen Curry averaged 21.5 points in 2006-07.
- The trio of Aldridge, Grady and Gudmundsson, account for 68.7 percent of Davidson's offense, while combining for 205 of the Wildcats' 342 treys and 32 outings of 20 points or more.
- In league play, the Wildcats led the A-10 in scoring defense (64.5), free-throw percentage (.818), scoring margin (+10.8), assist/turnover ratio (1.60), rebounding defense (29.2) and 3-pointers per game (10.0).
- Davidson leads the country in assist-turnover ratio (1.76), while also ranking among national leaders in free-throw percentage (3rd/79.7), 3-pointers per game (10th/10.7) and assists per game (16th/16.8).

### Jonny "A" Gudmundsson

• Sophomore **Jon Axel Gudmundsson** is one of only five NCAA players in the past 25 years to finish the regular season averaging at least 13 points, 6 rebounds and 5 assists, while shooting 40 percent from 3-point range.

### Get Better Every Day

- One of the Wildcats' philosophies is to get better every day, and Davidson has seen the fruits of that labor at the end of the year.
- Since 2003-04, the Wildcats own a 93-23 record in the month of February.
- Davidson is 42-22 in March during the same time period.

### Milestones

• In Davidson's 76-52 win over Fordham (2/21/18), **Peyton Aldridge** scored his 2,000th

(2/	21/18), <b>Feyton Aldridge</b> scored his 2,0	ootii
Al	LDRIDGE CLIMBING THE CHARTS	
Ca	reer Points	
1.	Stephen Curry (2006-09)	2635
2.	John Gerdy (1975-79)	2483
3.	Peyton Aldridge (2014-pr.)	2159
4.	Jack Gibbs (2013-17)	2036
5.	Fred Hetzel (1962-65)	2032
Ca	reer Rebounds	
1.	Mike Maloy (1967-70)	1111
2.	Fred Hetzel (1962-65)	1094
4.	Peyton Aldridge (2014-pr.)	889
Ca	reer 3-Pointers Made	
4.	Jack Gibbs (2013-17)	255
5.	Tyler Kalinoski (2011-15)	243
6.	Peyton Aldridge (2014-pr.)	238
Ca	reer Free-Throw Percentage	
3.	Jerry Kroll (1967-70)	.835
4.	Derek Rucker (1984-88)	.834
5.	Peyton Aldridge (2014-pr.)	.826
Ca	reer Blocks	
1.	Jake Cohen (2009-13)	197
2.	Jamie Hall (1978-82)	159
3.	Peyton Aldridge (2014-pr.)	115
Ca	reer Starts	
1.	Peyton Aldridge (2014-pr.)	129

career point, becoming just the fifth in school history to hit the milestone.

• Bob McKillop, who is the fifth longest tenured coach in the country and 23rd on the active Division I wins list, captured his 550th career win in the 'Cats victory over Duquesne on Feb. 24, 2018.

### **Instant Classic**

- In what many are calling "The Game of the Year" in College Basketball, Davidson's **Peyton Aldridge** (45) and **Kellan Grady** (39) combined for a school-record 84 points in a thrilling triple-overtime contest at St. Bonaventure on Feb. 27, 2018.
- Aldridge's 45 points were the fifth-most scored in a single game by a Wildcat and the most-ever by a Davidson player on the road.
- It was also the most points scored by an Atlantic 10 player this season.
- Along with moving into third on Davidson's all-time scoring list, Aldridge drilled a career-high 8 3-pointers and grabbed 12 rebounds for his fifth straight double-double.
- Grady made 10 field goals and connected on a school record 16-of-16 free throws in 53 minutes.
- Backcourt mate **Jon Axel Gudmundsson** also logged all but two minutes for the 'Cats and flirted with a triple-double, posting 14 points, 10 rebounds and 7 assists.
- The battle of the league's two second-place teams coming in, featured 15 ties and 23 lead changes.
- Davidson finished 16-of-40 from long range and made an impressive 29-of-32 at the charity stripe.
- The Bonnies also hit 40 percent (14-35) of their 3-point attempts and got to the line 15 more times, making 35, including 18-of-27 after regulation.
- In all, five players went over the 30-point plateau, including Jaylen Adams (34), Matt Mobley (33) and Courtney Stockard (31) for the Bonnies, who won their 11th straight.

### Wildcat Weekly Honors

- During the 2017-18 regular season, Davidson players combined for 11 Atlantic 10 Weekly honors.
- Peyton Aldridge and Kellan Grady (Rookie) were selected a league-best five times each, while Jon Axel Gudmundsson was tabbed the first week.

### A Looonnng-Range Streak

- The Wildcats have canned at least one 3-pointer in 769 consecutive games.
- The last time the Wildcats failed to hit a three-pointer in a contest came on January 15, 1994, in a 65-63 victory at East Tennessee State (0-for-0).

### Gerdy, Grady, Same Thing

- Kellan Grady is just the second freshman (John Gerdy) in school history to begin his career with consecutive 20-point outings.
- Grady scored 23 points against Charleston Southern in his collegiate debut before recording 24 points three days later in a win over UNCW.

### 2018 Charleston Classic Field Announced

• Davidson will take part in the 2018 Gildan Charleston Classic Nov. 15-18 at TD Arena in Charleston, S.C.

### **QUICK FACTS**

Name of School Davidson College
City/ZipDavidson, N.C. 28035
Founded
Enrollment
NicknameWildcats
ColorsRed (PMS 186) and Black
Arena/CapacityJohn M. Belk Arena (4,300
Court Name McKillop Cour
Press Row Phone704-894-SCOR (7267
Affiliation NCAA Division
ConferenceAtlantic 10
PresidentCarol Quillen, Univ. of Chicago '83
Athletics Director Jim Murphy, Davidson '78
WebsiteDavidsonWildcats.com
Athletics Twitter@DavidsonWildca
Basketball Twitter@DavidsonMBE

### **STAFF**

Head CoachBob McKil	lop, Hofstra '72
Record at Davidson (Years)	554-339 (29)
Career Record	Same
Associate Head Coach	. Matt McKillop
Assistant Coach	Ryan Mee
Assistant Coach	Will Reigel
Director of Operations	Kevin Kuwik
Director of SA Development	Will Thoni
Administrative Assistant	Susan Mercer

### **HISTORY**

First Year of Men's Basketball1907-08
All-Time Record1435-1208
NCAA Tournament Appearances (Last). 14 (2018)
NCAA Tournament Record8-14
NIT Appearances (Last) 7 (2016)
NIT Record3-7
CBI Appearances (Last)1 (2011)
CBI Record1-1

### **TEAM INFORMATION**

2016-17 Overall Record17-15
2016-17 A-10 Record (Place) 8-10 (9th)
Lettermen Returning/Lost12/4
Starters Returning/Lost4/1
Newcomers4

### SPORTS INFORMATION

Director (MBB Contact)	. Joey Beeler
Office Phone	704-894-2217
Cell Phone	704-458-6198
Emailjobeeler@d	avidson.edu
Associate Director Gav	in McFarlin
Emailgamcfarlin@d	avidson.edu
Assistant	Jake Brewer
Emailjabrewer@d	avidson.edu
Assistant	Caitie Smith
Email casmith@d	avidson.edu

• In addition to the Wildcats making their third appearance in the annual event, the 2018 field will feature Alabama, Appalachian State, Ball State, Northeastern, Purdue, Virginia Tech and Wichita State.

### **OH-pening Night to Remember**

- In Davidson's 110-62 season-opening win over Charleston the Wildcats drilled a school and Atlantic 10 record 26 3-pointers.
- The 'Cats, who shot 49.1 percent (26-53) from three-point range, were just two triples shy of the NCAA single-game record of 28 treys, set by

### 2017-18 RECORD WHEN...

Leading at half	
Trailing at half	
Tied at half	
DAV Shoots 50% + from field	
DAV shoots between 40-49% from field5-9	
DAV shoots under 40% from field 2-2	
Opp. shoots 50% + from field	
Opp. shoots between 40-49% from field 14-9	
Opp. shoots under 40% from field	
DAV outrebounds opponent	
Opponent outrebounds DAV4-7	
Tied in rebounds	
DAV commits less than 15 turnovers21-8	
DAV commits less turnovers than opp18-2	
Opp. commits less turnovers than DAV 3-9	
DAV shoots 37% + from 3-pt line	
DAV shoots under 37% from 3-pt line 6-7	
DAV shoots 70% + from free-throw line 17-7	
DAV shoots under 70% from free-throw line . 3-4	
DAV sores 100+	
DAV scores 90-99	
DAV scores 80-89	
DAV scores 70-79	
DAV scores 60-691-6	
DAV scores 59 or less	
Four or more 'Cats in double figures 9-0	
In November	
In December	
In January	
In February	
In March	
On Saturday	
On Sunday	
On Monday	
On Tuesday	
On Wednesday5-0	
On Thursday0-0	
On Thursday0-0 On Friday4-3	
On Thursday       .0-0         On Friday       .4-3         On TV       .15-10	
On Thursday       .0-0         On Friday       .4-3         On TV       .15-10         At Home       .11-2	
On Thursday       .0-0         On Friday       .4-3         On TV       .15-10         At Home       .11-2	
On Thursday       .0-0         On Friday       .4-3         On TV       .15-10         At Home       .11-2         At Belk Arena       .11-1	
On Thursday       .0-0         On Friday       .4-3         On TV       .15-10         At Home       .11-2         At Belk Arena       .11-1         On Road       .6-8	
On Thursday       .0-0         On Friday       .4-3         On TV       .15-10         At Home       .11-2         At Belk Arena       .11-1	
On Thursday       .0-0         On Friday       .4-3         On TV       .15-10         At Home       .11-2         At Belk Arena       .11-1         On Road       .6-8         On Neutral Court       .4-2	
On Thursday       .0-0         On Friday       .4-3         On TV       .15-10         At Home       .11-2         At Belk Arena       .11-1         On Road       .6-8         On Neutral Court       .4-2         At Night       .14-7	
On Thursday       .0-0         On Friday       .4-3         On TV       .15-10         At Home       .11-2         At Belk Arena       .11-1         On Road       .6-8         On Neutral Court       .4-2         At Night       .14-7         In afternoon       .6-3	
On Thursday       .0-0         On Friday       .4-3         On TV       .15-10         At Home       .11-2         At Belk Arena       .11-1         On Road       .6-8         On Neutral Court       .4-2         At Night       .14-7         In afternoon       .6-3         In morning       .1-0	
On Thursday       .0-0         On Friday       .4-3         On TV       .15-10         At Home       .11-2         At Belk Arena       .11-1         On Road       .6-8         On Neutral Court       .4-2         At Night       .14-7         In afternoon       .6-3         In morning       .1-0	
On Thursday       .0-0         On Friday       .4-3         On TV       .15-10         At Home       .11-2         At Belk Arena       .11-1         On Road       .6-8         On Neutral Court       .4-2         At Night       .14-7         In afternoon       .6-3         In morning       .1-0         Games Decided by 5 or less       .4-4	
On Thursday       .0-0         On Friday       .4-3         On TV       .15-10         At Home       .11-2         At Belk Arena       .11-1         On Road       .6-8         On Neutral Court       .4-2         At Night       .14-7         In afternoon       .6-3         In morning       .1-0         Games Decided by 5 or less       .4-4         Games Decided by 6-10       .1-2	
On Thursday       .0-0         On Friday       .4-3         On TV       .15-10         At Home       .11-2         At Belk Arena       .11-1         On Road       .6-8         On Neutral Court       .4-2         At Night       .14-7         In afternoon       .6-3         In morning       .1-0         Games Decided by 5 or less       .4-4         Games Decided by 6-10       .1-2         Games Decided by 11 +       .16-5	
On Thursday       .0-0         On Friday       .4-3         On TV       .15-10         At Home       .11-2         At Belk Arena       .11-1         On Road       .6-8         On Neutral Court       .4-2         At Night       .14-7         In afternoon       .6-3         In morning       .1-0         Games Decided by 5 or less       .4-4         Games Decided by 6-10       .1-2         Games Decided by 11 +       .16-5	
On Thursday       .0-0         On Friday       .4-3         On TV       .15-10         At Home       .11-2         At Belk Arena       .11-1         On Road       .6-8         On Neutral Court       .4-2         At Night       .14-7         In afternoon       .6-3         In morning       .1-0         Games Decided by 5 or less       .4-4         Games Decided by 6-10       .1-2         Games Decided by 11 +       .16-5         Overtime Games       .0-0	
On Thursday       .0-0         On Friday       .4-3         On TV       .15-10         At Home       .11-2         At Belk Arena       .11-1         On Road       .6-8         On Neutral Court       .4-2         At Night       .14-7         In afternoon       .6-3         In morning       .1-0         Games Decided by 5 or less       .4-4         Games Decided by 6-10       .1-2         Games Decided by 11 +       .16-5         Overtime Games       .0-0         vs. Ranked Teams       .1-3	
On Thursday       .0-0         On Friday       .4-3         On TV       .15-10         At Home       .11-2         At Belk Arena       .11-1         On Road       .6-8         On Neutral Court       .4-2         At Night       .14-7         In afternoon       .6-3         In morning       .1-0         Games Decided by 5 or less       .4-4         Games Decided by 6-10       .1-2         Games Decided by 11 +       .16-5         Overtime Games       .0-0	
On Thursday       .0-0         On Friday       .4-3         On TV       .15-10         At Home       .11-2         At Belk Arena       .11-1         On Road       .6-8         On Neutral Court       .4-2         At Night       .14-7         In afternoon       .6-3         In morning       .1-0         Games Decided by 5 or less       .4-4         Games Decided by 6-10       .1-2         Games Decided by 11 +       .16-5         Overtime Games       .0-0         vs. Ranked Teams       .1-3         vs. ACC       .0-2	
On Thursday       .0-0         On Friday       .4-3         On TV       .15-10         At Home       .11-2         At Belk Arena       .11-1         On Road       .6-8         On Neutral Court       .4-2         At Night       .14-7         In afternoon       .6-3         In morning       .1-0         Games Decided by 5 or less       .4-4         Games Decided by 6-10       .1-2         Games Decided by 11 +       .16-5         Overtime Games       .0-0         vs. Ranked Teams       .1-3         vs. ACC       .0-2         vs. Atlantic 10       .16-5	
On Thursday       .0-0         On Friday       .4-3         On TV       .15-10         At Home       .11-2         At Belk Arena       .11-1         On Road       .6-8         On Neutral Court       .4-2         At Night       .14-7         In afternoon       .6-3         In morning       .1-0         Games Decided by 5 or less       .4-4         Games Decided by 6-10       .1-2         Games Decided by 11 +       .16-5         Overtime Games       .0-0         vs. ACC       .0-2         vs. Atlantic 10       .16-5         vs. Big South       .1-0	
On Thursday       .0-0         On Friday       .4-3         On TV       .15-10         At Home       .11-2         At Belk Arena       .11-1         On Road       .6-8         On Neutral Court       .4-2         At Night       .14-7         In afternoon       .6-3         In morning       .1-0         Games Decided by 5 or less       .4-4         Games Decided by 6-10       .1-2         Games Decided by 11 +       .16-5         Overtime Games       .0-0         vs. Ranked Teams       .1-3         vs. ACC       .0-2         vs. Atlantic 10       .16-5	
On Thursday       .0-0         On Friday       .4-3         On TV       .15-10         At Home       .11-2         At Belk Arena       .11-1         On Road       .6-8         On Neutral Court       .4-2         At Night       .14-7         In afternoon       .6-3         In morning       .1-0         Games Decided by 5 or less       .4-4         Games Decided by 6-10       .1-2         Games Decided by 11 +       .16-5         Overtime Games       .0-0         vs. ACC       .0-2         vs. Atlantic 10       .16-5         vs. Big South       .1-0         vs. Big West       .0-1	
On Thursday       .0-0         On Friday       .4-3         On TV       .15-10         At Home       .11-2         At Belk Arena       .11-1         On Road       .6-8         On Neutral Court       .4-2         At Night       .14-7         In afternoon       .6-3         In morning       .1-0         Games Decided by 5 or less       .4-4         Games Decided by 6-10       .1-2         Games Decided by 11 +       .16-5         Over time Games       .0-0         vs. Ranked Teams       .1-3         vs. ACC       .0-2         vs. Atlantic 10       .16-5         vs. Big South       .1-0         vs. Big West       .0-1         vs. CAA       .1-0	
On Thursday       .0-0         On Friday       .4-3         On TV       .15-10         At Home       .11-2         At Belk Arena       .11-1         On Road       .6-8         On Neutral Court       .4-2         At Night       .14-7         In afternoon       .6-3         In morning       .1-0         Games Decided by 5 or less       .4-4         Games Decided by 6-10       .1-2         Games Decided by 11 +       .16-5         Overtime Games       .0-0         vs. Ranked Teams       .1-3         vs. ACC       .0-2         vs. Atlantic 10       .16-5         vs. Big South       .1-0         vs. CAA       .1-0         vs. CAA       .1-0         vs. C-USA       .1-0	
On Thursday       .0-0         On Friday       .4-3         On TV       .15-10         At Home       .11-2         At Belk Arena       .11-1         On Road       .6-8         On Neutral Court       .4-2         At Night       .14-7         In afternoon       .6-3         In morning       .1-0         Games Decided by 5 or less       .4-4         Games Decided by 6-10       .1-2         Games Decided by 11 +       .16-5         Overtime Games       .0-0         vs. Ranked Teams       .1-3         vs. ACC       .0-2         vs. Atlantic 10       .16-5         vs. Big South       .1-0         vs. CAA       .1-0         vs. CAA       .1-0         vs. C-USA       .1-0	
On Thursday       .0-0         On Friday       .4-3         On TV       .15-10         At Home       .11-2         At Belk Arena       .11-1         On Road       .6-8         On Neutral Court       .4-2         At Night       .14-7         In afternoon       .6-3         In morning       .1-0         Games Decided by 5 or less       .4-4         Games Decided by 6-10       .1-2         Games Decided by 11 +       .16-5         Overtime Games       .0-0         vs. ACC       .0-2         vs. Atlantic 10       .16-5         vs. Big South       .1-0         vs. CAA       .1-0         vs. CAA       .1-0         vs. MAC       .1-0         vs. MAC       .1-0	
On Thursday       .0-0         On Friday       .4-3         On TV       .15-10         At Home       .11-2         At Belk Arena       .11-1         On Road       .6-8         On Neutral Court       .4-2         At Night       .14-7         In afternoon       .6-3         In morning       .1-0         Games Decided by 5 or less       .4-4         Games Decided by 6-10       .1-2         Games Decided by 11 +       .16-5         Overtime Games       .0-0         vs. Ranked Teams       .1-3         vs. ACC       .0-2         vs. Atlantic 10       .16-5         vs. Big South       .1-0         vs. CAA       .1-0         vs. C-USA       .1-0         vs. MAC       .1-0         vs. Mountain West       .0-1	
On Thursday       .0-0         On Friday       .4-3         On TV       .15-10         At Home       .11-2         At Belk Arena       .11-1         On Road       .6-8         On Neutral Court       .4-2         At Night       .14-7         In afternoon       .6-3         In morning       .1-0         Games Decided by 5 or less       .4-4         Games Decided by 6-10       .1-2         Games Decided by 11 +       .16-5         Overtime Games       .0-0         vs. ACC       .0-2         vs. Atlantic 10       .16-5         vs. Big South       .1-0         vs. CAA       .1-0         vs. CAA       .1-0         vs. MAC       .1-0         vs. MAC       .1-0	
On Thursday       .0-0         On Friday       .4-3         On TV       .15-10         At Home       .11-2         At Belk Arena       .11-1         On Road       .6-8         On Neutral Court       .4-2         At Night       .14-7         In afternoon       .6-3         In morning       .1-0         Games Decided by 5 or less       .4-4         Games Decided by 6-10       .1-2         Games Decided by 11 +       .16-5         Overtime Games       .0-0         vs. Ranked Teams       .1-3         vs. ACC       .0-2         vs. Atlantic 10       .16-5         vs. Big South       .1-0         vs. CAA       .1-0         vs. C-USA       .1-0         vs. MAC       .1-0         vs. Mountain West       .0-1	
On Thursday       .0-0         On Friday       .4-3         On TV       .15-10         At Home       .11-2         At Belk Arena       .11-1         On Road       .6-8         On Neutral Court       .4-2         At Night       .14-7         In afternoon       .6-3         In morning       .1-0         Games Decided by 5 or less       .4-4         Games Decided by 6-10       .1-2         Games Decided by 11 +       .16-5         Overtime Games       .0-0         vs. Ranked Teams       .1-3         vs. ACC       .0-2         vs. Atlantic 10.       .16-5         vs. Big South       .1-0         vs. CAA       .1-0         vs. CAA       .1-0         vs. MAC       .1-0         vs. Mountain West       .0-1         vs. Southern       .1-0         vs. Sun Belt       .0-1	
On Thursday       .0-0         On Friday       .4-3         On TV       .15-10         At Home       .11-2         At Belk Arena       .11-1         On Road       .6-8         On Neutral Court       .4-2         At Night       .14-7         In afternoon       .6-3         In morning       .1-0         Games Decided by 5 or less       .4-4         Games Decided by 6-10       .1-2         Games Decided by 11 +       .16-5         Overtime Games       .0-0         vs. Ranked Teams       .1-3         vs. ACC       .0-2         vs. Atlantic 10       .16-5         vs. Big South       .1-0         vs. CAA       .1-0         vs. CAA       .1-0         vs. MAC       .1-0         vs. Mountain West       .0-1         vs. Southern       .1-0         vs. WAC       .0-1	
On Thursday       .0-0         On Friday       .4-3         On TV       .15-10         At Home       .11-2         At Belk Arena       .11-1         On Road       .6-8         On Neutral Court       .4-2         At Night       .14-7         In afternoon       .6-3         In morning       .1-0         Games Decided by 5 or less       .4-4         Games Decided by 6-10       .1-2         Games Decided by 11 +       .16-5         Overtime Games       .0-0         vs. Ranked Teams       .1-3         vs. ACC       .0-2         vs. Atlantic 10.       .16-5         vs. Big South       .1-0         vs. CAA       .1-0         vs. CAA       .1-0         vs. MAC       .1-0         vs. Mountain West       .0-1         vs. Sun Belt       .0-1         vs. WAC       .0-1         Wearing White       .12-2	
On Thursday       .0-0         On Friday       .4-3         On TV       .15-10         At Home       .11-2         At Belk Arena       .11-1         On Road       .6-8         On Neutral Court       .4-2         At Night       .14-7         In afternoon       .6-3         In morning       .1-0         Games Decided by 5 or less       .4-4         Games Decided by 6-10       .1-2         Games Decided by 11 +       .16-5         Overtime Games       .0-0         vs. Ranked Teams       .1-3         vs. ACC       .0-2         vs. Atlantic 10       .16-5         vs. Big South       .1-0         vs. CAA       .1-0         vs. CAA       .1-0         vs. MAC       .1-0         vs. Mountain West       .0-1         vs. Southern       .1-0         vs. WAC       .0-1	

Troy against George Mason on Dec. 10, 1994.

• In addition to its hot-shooting performance, Davidson dished out 29 assists on 35 field goals and only committed one turnover, also a school record.

### Aldridge Named to Olson Award Watch List

- **Peyton Aldridge** has been named to the 2017-18 Lute Olson Award Preseason Watch List.
- The Lute Olson Award is presented annually to the nation's top Division I player who has played at least two seasons.
- The 2017-18 Lute Olson National Player of the Year Award will be announced on March 31, 2018 at the CollegeInsider.com Awards Event in San Antonio, Texas, site of the NCAA Final Four.

### Roster Breakdown

- The 2017-18 men's basketball roster will feature six seniors, six sophomores (2 redshirt) and four freshmen.
- 11 players hail from the United States.
- Davidson also has five players with international roots Nathan Ekwu (Enugu, Nigeria),
   Jon Axel Gudmundsson (Grindavik, Iceland),
   Dusan Kovacevic (Novi Sad, Serbia), Will
   Magarity (Stockholm, Sweden) and Oskar Michelsen (Helsinki, Finland).
- A total of 34 international players have come through the Davidson program since McKillop took over in 1989.

### 'Cats Picked 6th; Aldridge All-League

- Davidson was picked sixth in the Atlantic 10 Preseason Poll, while **Peyton Aldridge** was named preseason all-conference.
- Last year's A-10 Tournament Champion, Rhode Island, was tabbed the favorites garnering 27 of 28 first-place votes, submitted by league head coaches and media members.
- St. Bonaventure, led by preseason all-conference selections Jaylen Adams and Matt Mobley, received the other first-place nod and was picked second ahead of St. Joseph's, VCU, Dayton and the Wildcats.

### McKillop Receives Lapchick Award

- **Bob McKillop** and TV analysts Bill Raftery and Doris Burke were chosen for the 2017 Lapchick Character Award.
- The three were honored on October 6 at a luncheon in New York to celebrate the life of Joe Lapchick, a Hall of Fame coach with St. John's and the New York Knicks, who was known for his compassion and integrity off the court.
- The Lapchick Award was first presented in 2008. Previous winners include Naismith Hall of Famers Mike Krzyzewski, Lou Carnesecca, Dean Smith, Pat Summitt, John Thompson Jr., Bob Hurley Sr., Pete Carril, Jody Conradt, Morgan Wootten, Pete Newell, C.M. Newton, Don Haskins and Kay Yow.

### Captains

- **Peyton Aldridge** and **Rusty Reigel** are serving as team captains for the 2017-18 season.
- Aldridge is just the second (Jack Gibbs, 2014-17) three-year captain under **Bob McKillop**.

### **EuroCats**

- This past summer, Davidson traveled to Italy (Treviso, Vicenza, Bormio, Sondrio and Milan) and Slovenia (Piran, Ljubljana, Domzale) Aug. 6-18, 2017.
- The Wildcats' 13-day tour included six exhibi-

tions, sightseeing and valuable opportunities to build team chemistry.

### Belk Arena - Home Sweet Home

- The building record is 26 consecutive wins (1/27/07 2/7/09).
- The program record for consecutive home wins is 59, a mark that was established from 1962-71 at Johnston Gymnasium, which is now the student center.
- After posting a 9-17 record in Belk Arena its first two seasons, Davidson has recorded a 292-65 mark there in the last 26 seasons, including two undefeated campaigns.
- Overall, Davidson boasts a 306-83 (.786) record in Belk Arena.
- Davidson's overall record at John M. Belk Arena since 2003:

Year	Won	Lost	Pct.
2003-04	13	0	1.000
2004-05	11	3	.786
2005-06	14	1	.933
2006-07	13	1	.928
2007-08	12	0	1.000
2008-09	12	3	.800
2009-10	10	4	.714
2010-11	10	3	.769
2011-12	13	2	.867
2012-13	12	1	.923
2013-14	8	4	.667
2014-15	14	1	.933
2015-16	15	1	.937
2016-17	8	5	.615
2017-18	11	1	.916
Last 15 yrs.	176	30	.854
All-time	306	83	.786

### Atlantic 10 Firsts

- On Jan. 3, 2015, Davidson played its first-ever Atlantic 10 contest against Richmond.
- The Wildcats defeated the Spiders 81-67 for their first A-10 victory.
- Davidson recorded its first-ever A-10 road win on Jan. 14, 2015 at UMass.
- With their win over Duquesne (3/7/15), the 'Cats captured their first-ever A-10 regular season title.
- Davidson's last-second win over La Salle in the 2015 quarterfinals was its first A-10 Tourney triumph.
- The Wildcats won their first Atlantic 10 Tournament Championship with a 58-57 victory over top-seeded Rhode Island (3/11/18).

### **Southern Conference Success**

- Davidson, which joined the Atlantic 10 in July of 2014, won 28 of its last 29 Southern Conference games and 35 of 37 dating back to 2011-12.
- The Wildcats were 124-22 (.849) in their last 146 regular-season Southern Conference contests, dating back to 2006-07.
- Davidson also won 30 of its last 31 conference games at home dating back to 2010-11.
- In addition to winning 14 straight league games away from home, the Wildcats went 61-12 (.835) in their last 73 SoCon road games.
- Davidson had a 43-game conference win streak snapped at home against College of Charleston Feb. 7, 2009. It was one win away from tying the record held by West Virginia and 8th-longest in college basketball history.
- McKillop led the Wildcats to double-digit league wins 20 times, including the last 13 years.

• Davidson won 23 Southern Conference regular-season championships in school history.

### Signature Wins Under McKillop

• Davidson has made a habit of being competitive against teams from BCS leagues. Below are some signature wins during the McKillop era.

02/01/92 - Davidson 66, Miami 62 12/19/93 - Davidson 82, Clemson 79 01/02/94 - Davidson 64, NC State 63 11/27/95 - Davidson 84, Ole Miss 83 (ot) 12/02/96 - Davidson 59, Ole Miss 56 02/02/00 - Davidson 54, Wake Forest 49 (ot) 11/20/01 - Davidson 58, North Carolina 54 11/19/04 - Davidson 84, Missouri 81 12/07/05 - Davidson 82, Missouri 73 11/22/06 - Davidson 75, Arizona State 70 03/21/08 - Davidson 82, Gonzaga 76 03/23/08 - Davidson 74, Georgetown 70 03/28/08 - Davidson 73, Wisconsin 56 12/06/08 - Davidson 72, NC State 67 12/09/08 - Davidson 68, W. Virginia 65 03/17/09 - Davidson 70, S. Carolina 63 12/19/11 - Davidson 80, Kansas 74 11/22/12 - Davidson 75, Vanderbilt 62 11/23/12 - Davidson 63, W. Virginia 60 11/21/13 - Davidson 94, Georgia 82

### McKillop Magic

- McKillop, who is the fifth longest tenured coach in the country and 23rd on the active Division I wins list, captured his 550th career win in the 'Cats victory over Duquesne on Feb. 24, 2018.
- On February 3, 2017 against Rhode Island, McKillop coached his 850th career game.
- McKillop picked up career win No. 500 in his 800th game coached, an 83-70 victory over Denison on November 28, 2015.
- He collected his 450th career win in Davidson's 86-59 triumph over Ga. Southern in the quarters of the 2013 Southern Conference Tourney March 9.
- Davidson's game at UNC Greensboro on Jan. 18, 2014 marked the 750th for McKillop.
- McKillop coached his 700th career collegiate contest at Milwaukee on November 17, 2012.
- McKillop recorded his 400th victory Feb. 26, 2011, in Belk Arena, a 78-67 win over UNCG.
- He coached in his 600th career collegiate contest at Saint Mary's (Calif.) March 23, 2009.
- He collected his 350th career victory against Samford Jan. 3, 2009, at Belk Arena, a 76-55 Davidson decision.
- McKillop logged his 200th career SoCon victory with a 79-56 win against Wofford Jan. 24, 2009, inside Belk Arena.
- During a pregame ceremony celebrating Bob McKillop's 25th season on Feb. 1, 2014, Davidson College officials announced that the basketball court at the Baker Sports Complex has been named "McKillop Court."

### A Family Affair

- Davidson basketball is truly a McKillop family affair.
- Bob and his wife, Cathy, live across the street from campus.
- All three children attended Davidson.
- Daughter, Kerrin, married a Davidson graduate, Henry Heil, in August of 2008.
- Matt McKillop, who played for his father from 2002-06, has been an assistant coach since 2008. Matt married Davidson graduate Kelsey

Linville, in July of 2013.

- Brendan McKillop earned four basketball letters at Davidson from 2007-11.
- Cathy helps out with the Fast Break Club and Bob's summer basketball camps.
- Kerrin and Henry have three children, Maggie, Claire and Jack.
- Matt and Kelsey welcomed their first child, Hazel, on Dec. 29, 2016.
- Bob and Cathy have four grandchildren.
- Senior **Rusty Reigel** is the younger brother of current assistant coach **Will Reigel** '12. Their father, Ernie '80, played for the Wildcats from 1978-80.

### Preseason Notes

- The 2017-18 season marks the 110th in the history of Davidson men's basketball.
- The Wildcats were picked sixth in the Atlantic 10 Preseason Poll, while senior Peyton Aldridge was tabbed preseason all-conference.
- The Wildcats return four starters from last year's team that finished 17-15 overall.
- A date with the defending National Champions, as many as 10 NCAA Tournament teams from a year ago, 18 conference games, and a trip to Honolulu, Hawai'i for the Diamond Head Classic, highlight the 2017-18 schedule.
- Aldridge ranked among league leaders in scoring (20.5/3rd), rebounding (8.2/4th), field-goal

	ing (20.5/3rd), rebounding	g (8.2/4th), field-goal
SI	IPERLATIVES	
Double-Figure Scoring Games	Season/Career	Davidson's Record
Peyton Aldridge	32/98	21-11/62-36
Jon Axel Gudmundsson	21/31	12-9/17-14
Kellan Grady	28/28	21-7/21-7
Oskar Michelsen	7/15	5-2/13-2
Nathan Ekwu	-/11	0-0/8-3
Will Magarity	2/12	1-1/8-4
KiShawn Pritchett	7/9	7-0/8-1
Rusty Reigel	2/8	2-0/7-1
Dusan Kovacevic	-/1	0-0/1-0
Double-Figure Rebounding Games	Season/Career	Record
Peyton Aldridge	7/23	5-2/15-8
Nathan Ekwu	-/3	0-0/3-0
Will Magarity	1/3	0-1/1-2
Jon Axel Gudmundsson	2/2	1-1/1-1
Oskar Michelsen	1/1	0-1/0-1
Double-Doubles	Season/Career	Record
Peyton Aldridge	7/20	5-2/12-8
Will Magarity	1/2	0-1/1-1
Jon Axel Gudmundsson	2/2	1-1/1-1
Nathan Ekwu	-/1	0-0/1-0
20 + Point Games	Season/Career	Record
Peyton Aldridge	16/46	10-6/28-18
Kellan Grady	11/11	9-2/9-2
Jon Axel Gudmundsson	5/5	4-1/4-1
Jordan Watkins	-/2	0-0/1-1
Oskar Michelsen	-/1	0-0/1-0
Games Leading Davidson in Points	Season/Career	Record
Peyton Aldridge	17/48	9-8/27-21
Kellan Grady	9/9	7-2/7-2
Jon Axel Gudmundsson	6/6	4-2/4-2
Will Magarity	-/1	0-0/0-1
Oskar Michelsen	-/1	0-0/1-0
Games Leading Davidson in Rebounds	Season/Career	Record
Peyton Aldridge	20/63	13-7/36-27
Nathan Ekwu	-/17	0-0/12-5
Jon Axel Gudmundsson	12/14	10-2/11-3
Will Magarity	4/9	1-3/3-6
Rusty Reigel	-/3	0-0/3-0
KiShawn Pritchett	1/3	1-0/3-0
Kellan Grady	3/3	2-1/2-1
Carter Collins	1/1	1-0/1-0
Dusan Kovacevic	1/1	1-0/1-0
Oskar Michelsen	1/2	0-1/1-1
Games Leading Davidson in Assists	Season/Career	Record
Jon Axel Gudmundsson	22/33	13-9/20-13
Peyton Aldridge	6/11	4-2/6-5
KiShawn Pritchett	7/8	5-2/5-3
Rusty Reigel	2/7	2-0/6-1
Will Magarity	-/2	0-0/0-2
Kellan Grady	1/1	1-0/1-0
·		

percentage (.495/11th), free-throw percentage (.833/7th) 3-point field-goal percentage (.409/4th), 3-pointers made (70/7th), 3-pointers per game (2.2/7th) and minutes played (36.9/4th) in 2016-17.

- In addition to 12 letterwinners returning, Davidson welcomes the addition of newcomers Carter Collins (Chapel Hill, N.C./East Chapel Hill), Bates Jones (Charlotte, N.C./Charlotte Latin), Kellan Grady (Boston, Mass./Northfield Mount Hermon) and Luke Frampton (Poca, W.Va./Poca).
- In three seasons in the Atlantic 10, the Wildcats have totaled 32 wins, while reaching the tournament semifinals in each of the first three seasons.
- Head Coach **Bob McKillop** is entering his 29th season at the helm.
- The 10-time Conference Coach of the Year has won more games in Davidson and league history than any other coach thanks to an all-time mark of 533-328.
- Entering the 2017-18 campaign, his victory total ranks 23rd on the NCAA's list of Division I winningest active coaches.
- McKillop also ranks fifth among active coaches on the NCAA's list of most seasons with their current school.
- McKillop along with TV analysts Bill Raftery and Doris Burke were chosen for the 2017 Lapchick Character Award, which he received earlier this month.
- This year's roster will feature five international players.
- Three members of McKillop's staff are Davidson graduates.
- Kevin Kuwik, who spent the last six seasons at Dayton, joined the staff in August as the Director of Operations.
- Davidson has advanced to postseason play 21 times (13 NCAA, 7 NIT, 1 CBI) in school history.
- The Wildcats have advanced to postseason play six of the last seven years and 11 of the last 13.
- Davidson has hit the 20-win plateau 14 times under McKillop, including 10 of the last 13 seasons.

### THE LAST TIME THE WILDCATS...

### DAVIDSON INDIVIDUALS...

Scored 30 Points: (Home) - Peyton Aldridge (38) vs. UMass, 2/17/18; (Belk Arena); (Away) - Peyton Aldridge (45), Kellan Grady (39) at St. Bonaventure, 2/27/18 (Reilly Center); (Neutral) - Peyton Aldridge (35) vs. Saint Louis, 3/9/18 (Capital One Arena)

Scored 35 Points: (Home) - Peyton Aldridge (38) vs. UMass, 2/17/18; (Belk Arena); (Away) - Peyton Aldridge (45), Kellan Grady (39) at St. Bonaventure, 2/27/18 (Reilly Center); (Neutral) - Stephen Curry (43) vs. Appalachian State, 3/7/09 (at The McKenzie Arena)

Scored 40 Points: (Home) - Jack Gibbs (43) vs. UMass, 1/16/16; (Belk Arena); (Away) - Peyton Aldridge (45) at St. Bonaventure, 2/27/18 (Reilly Center); (Neutral) - Stephen Curry (43) vs. Appalachian State, 3/7/09 (at The McKenzie Arena) Scored 20 Points in a Half: (Home) Peyton Aldridge (23, 1st) vs. UMass, 2/17/18; (Belk Arena); (Away) - Jack Gibbs (24, 1st) at Massachusetts, 2/18/17; (Neutral) Peyton Aldridge (22, 1st) vs. Saint Louis, 3/9/18 (Capital One Arena) Scored 20 Points in Both Halves: Stephen Curry (21, 1st, 23, 2nd) vs. NC State, 12/6/08

Scored 25 Points in a Half: Peyton Aldridge (29, 1st) vs. St. Joe's, 2/6/18; (Belk

Scored 30 Points in a Half: Stephen Curry (31, 2nd) vs. Chattanooga, 12/13/08Three Players Scored 20 Points: Jack Gibbs (37), Brian Sullivan (22) and Jordan Barham (22) vs. Eastern Washington, 12/9/15

Had 15 Rebounds: Andrew Lovedale (15) at Georgia Southern, 1/17/09 Triple-Double: John Falconi vs. Loyola, 12/28/73, (17 pts, 12 reb, 11 asst) Double-Double in Points and Assists: Jon Axel Gudmundsson (12 pts, 10 asst) at Charlotte, 11/28/17

Two Players Had Double-Doubles: Peyton Aldridge (45 pts, 12 reb), Jon Axel Gudmundsson (14 pts, 12 reb) at St. Bonaventure, 2/27/18

Three Straight Double-Doubles: Peyton Aldridge, 23 pts, 11 reb at VCU, 2/14/18; 38 pts, 14 reb vs. UMass, 2/17/18; 16 pts, 12 reb vs. Fordham, 2/21/18; 17 pts, 10 reb at Duquesne, 2/24/18; 45 pts, 12 reb at St. Bonaventure, 2/27/18; 18 pts, 12 reb vs. Rhode Island, 3/2/18

Five Scorers in Double-Figures: Jack Gibbs (27), Peyton Aldridge (18), Jon Axel Gudmundsson (13), Nathan Ekwu (13), Dusan Kovacevic (12), Will Magarity (10) vs. Hartford 12/28/16

Six Scorers in Double-Figures: Jack Gibbs (27), Peyton Aldridge (18), Jon Axel Gudmundsson (13), Nathan Ekwu (13), Dusan Kovacevic (12), Will Magarity (10) vs. Hartford 12/28/16

Five Starters in Double-Figures: Jake Cohen (11), Steve Rossiter (15), Brendan McKillop (15), JP Kuhlman (18), Will Archambault (13) at Georgia Southern, 1/23/10

A Player Scored 25 Points or More in 9 Straight Games: Stephen Curry; 40 vs Gonzaga, 3/21/08, 30 vs. Georgetown, 3/23/08, 33 vs. Wisconsin, 3/28/08, 25 vs. Kansas, 3/30/08, 29 vs. Guilford, 11/14/08, 33 vs. James Madison, 11/17/08, 44 at Oklahoma, 11/18/08, 30 vs. Winthrop, 11/21/08, 39 vs. Florida Atlantic,

A Player Scored 25 Points or More in 5 Straight Games: Stephen Curry; 26 vs. Western Carolina, 2/2/09, 29 at UNCG, 2/5/09, 25 vs. Coll. of Charleston, 2/7/09, 39 at Wofford, 2/12/09, 25 at Furman, 2/14/09

A Player Had 30 Points or More in Four Straight Games: Stephen Curry; 33 vs. James Madison, 11/17/08, 44 at Oklahoma, 11/18/08, 30 vs. Winthrop, 11/21/08, 39 vs. Florida Atlantic, 11/24/08

Led Davidson in Points, Rebounds, Assists and Steals: Jack Gibbs (18 pts, 8 reb, 6 asst, 4 stls) at VCU, 3/2/16

Led Davidson in Points, Rebounds and Assists: Peyton Aldridge (35 pts, 7 reb, 5 asst) vs. Saint Louis, 3/9/18

10 Assists: KiShawn Pritchett (10) vs. Saint Louis, 1/3/18

15 Assists: Jason Richards (16) vs. Colby, 11/21/06

5 Steals: Jack Gibbs (6) vs. George Washington, 3/5/16

5 Blocked Shots: Jake Cohen (5) vs. Wofford, 12/8/12

Five players played 40 minutes in regulation game: Marvin Lively, Rod Owens, Pat Hickert, Ernie Reigel, John Gerdy vs. Wake Forest, 2/16/77

### DAVIDSON TEAM...

Won an Overtime Game: 90-86 (OT) vs. St. Bonaventure, 3/11/16 Lost an Overtime Game: 113-117 (3OT) at St. Bonaventure, 2/27/18 Played Two Overtimes: 113-117 (3OT) at St. Bonaventure, 2/27/18 Played Three Overtimes: 113-117 (3OT) at St. Bonaventure, 2/27/18 **Shot 60 Percent for a Half:** 60.6 (1st, 20-33) vs. St. Joe's, 2/6/18

Shot 70 Percent for a Half: 72.7 (2nd, 16-22) vs. Morehead State, 12/23/15

Shot 50 Percent Both Halves: 54.2 (1st 13-24), 57.7 (2nd, 15-26) vs. St. Bonaventure, 3/10/18

Shot 50 Percent in 4 Consecutive Halves: 55.2 (1st 16-29), 54.5 (2nd 12-22), 54.5 vs. Saint Louis, 3/9/18; 54.2 (1st 13-24), 57.7 (2nd, 15-26) vs. St. Bonaventure, 3/10/18 Shot 60 Percent Both Halves: 61.5 (1st 16-26), 78.9 (2nd, 15-19) vs. Fordham, 2/21/18

Shot 60 Percent: 68.9 (31-45) vs. Fordham, 2/21/18 Shot 50 Percent in Consecutive Games: 55.1 vs. UMass 2/17/18; 68.9 vs. Ford-

ham, 2/21/18 Shot 50 Percent in 3 Straight Games: 55.6 at George Mason 1/7/18; 55.6 vs. George

Washington, 1/10/18; 52.8 at Fordham, 1/14/18; 52.8 vs. St. Bonaventure 1/19/18

**Shot Under 30 Percent in a Half:** 19.0 (1st, 4-21) vs. Fordham, 1/11/17 **Shot Under 20 Percent in a Half:** 19.0 (1st, 4-21) vs. Fordham, 1/11/17

**Shot Under 30 Percent in Both Halves:** 28.9 (1st), 29.7 (2nd) at Vanderbilt, 1/2/11

**Shot Under 30 Percent:** 28.9 (13-45) vs. Fordham, 1/11/17

Made 15 Three-Pointers: 16 (16-40) at St. Bonaventure, 2/27/18

**Shot 90 Percent Free Throws:** 90.6% (29-32) at St. Bonaventure, 2/27/18

**Shot 100 Percent Free Throws:** 100.0% (9-9) vs. La Salle, 1/31/18

Shot Under 50 Percent Free Throws: 47.1 % (8-17) vs. New Mexico, 11/24/13

Attempted Less Than Five Free Throws: 3 (1-3) at Appalachian State, 1/12/09

Attempted 40+ Free Throws: 41 vs. Western Carolina, 3/9/14

Attempted 35+ Free Throws: 36 at Montana, 12/10/14 Made 30+ Free Throws: 34 at Montana, 12/10/14

Made 20+ Free Throws: 29 at St. Bonaventure, 2/27/18

Scored 100 Points (Conference game): 113 at St. Bonaventure, 2/27/18

Scored 100 Points (Non-Conference game): 110 vs. Char. Southern, 11/10/17 (W

Scored 100 Points in a win: 108 vs. UNCW, 11/14/17 (W 108-81)

Scored 100 Points in a loss: 113 at St. Bonaventure, 2/27/18

Had Less Than 10 Turnovers: 8 vs. Rhode Island, 3/2/18

Had 50+ Rebounds: 53 vs. Charlotte, 11/26/16

Had 20+ Assists: 23 vs. St. Bonaventure, 3/10/18

Had 25+ Assists: 27 vs. St. Joe's, 2/6/18

Had 30+ Assists: 35 at Duquesne, 3/7/15

Had 10+ Steals: 10 vs. La Salle, 1/31/18

Had 15+ Steals: 15 vs. Georgia Southern, 2/28/09

Had 20+ Steals: 25 vs. Guilford, 11/14/08

Had 5+ Blocks: 5 vs. St. Joe's, 2/6/18

Had 10+ Blocks: 11 vs. Hofstra, 12/21/09

Failed to Make a 3-pointer: 0-for-0 vs. East Tennessee State, 1/15/94

### OPPONENT INDIVIDUALS...

Scored 30 Points: Jaylen Adams (34), Matt Mobley (33), Courtney Stockard (31) at St. Bonaventure, 2/27/18

Scored 35 Points: Ashton Moore (35), at The Citadel, 2/17/14

Scored 40 Points: Donald Sims (44) vs. Appalachian State, 1/9/10

Scored 20 Points in a Half: Jordan Price (21, 1st), at La Salle, 1/19/17

Scored 20 Points in both Halves: Donald Sims (21, 1st; 23, 2nd) vs. Appalachian

State, 1/9/10

Had 20 Points and 20 Rebounds in Same Game: Willis Hall (26 pts, 21 reb) vs. College of Charleston, 1/1/14

Three Players Had 20 Points: Jaylen Adams (34), Matt Mobley (33), Courtney Stockard (31) at St. Bonaventure, 2/27/18

Five Players Had Double-Figure Points: ShawnDre' Jones (18), TJ Cline (18), Julius Johnson (16), Khwan Fore (13), De'Monte Buckingham (10) at Richmond, 2/21/17 Two Players Had Double-Figure Rebounds: Hassan Martin (17) and Kuran Iverson (11) at Rhode Island, 3/4/17

Two Players Had Double-Doubles: Hassan Martin (21 pts, 17 rebs) and Kuran Iverson (17 pts, 11 rebs) at Rhode Island, 3/4/17

Double-Double in Points and Assists: Joseph Chartouny (24 pts, 13 ast) at Fordham, 2/26/16

Had 15 Rebounds: Luke Maye (17) vs. North Carolina, 12/1/17

Had 10 Assists: Ben Drayton (10) vs. Georgia Southern, 2/16/11

Led the Team in Scoring, Rebounds and Assists: Jaylen Adams (30 pts, 6 reb, 4 asst) at St. Bonaventure, 1/2/16

Had 5 Blocked Shots: Hassan Martin (5) at Rhode Island, 2/25/15 Had 5 Steals: J.P. Tokoto (5) at North Carolina, 12/21/13

### OPPONENT TEAM...

Shot 60 Percent: 60.4 (32-53) at Richmond, 2/21/17

**Shot Under 30 Percent:** 27.9 (19-68) vs. Charlotte, 11/26/16

Shot Under 35 Percent: 33.3 (18-54) vs. Fordham, 2/21/18

Shot 50 Percent in Both Halves: 60.7 (1st), 58.3 (2nd) at Richmond, 2/21/17

Shot 60 Percent in Both Halves: 60.7 (1st), 61.5 (2nd) vs. Clemson, 11/22/13

Shot 60 Percent for a Half: 68.0 (2nd), at Nevada, 11/21/17

**Shot 70 Percent for a Half:** 71.4 (1st) at Duke, 11/8/13

**Shot Under 20 Percent in a Half:** 18.2, 1st (4-22) vs. Furman, 2/20/13

Shot Under 25 Percent in a Half: 22.2, 1st (6-27) vs. Duquesne, 1/24/17

**Shot Under 30 Percent in a Half:** 28.6, 2nd (6-21) vs. Saint Louis, 1/3/18

Shot Under 50 Percent Free Throws: 25.0 (4-16) vs. Campbell, 11/18/14

Attempted 50 Free Throws: 54 at Gonzaga, 12/12/09

Attempted 40 Free Throws: 47 at St. Bonaventure, 2/27/18

Failed to Make a Free Throw: 0-1 vs. Wofford, 2/6/12

Made 40+ Free Throws: 45 vs. Dayton, 2/24/17

Made 30+ Free Throws: 45 vs. Dayton, 2/24/17

Shot 90 Percent Free Throws: 90.9 (10-11) vs. Fordham, 2/21/15

Scored 100 Points: 117 at St. Bonaventure, 2/27/18

Made 10 Three-Pointers: 14 at St. Bonaventure, 2/27/18

Made 15 Three-Pointers: 15 vs. Denison, 11/28/15

Had 5+ Blocks Shots: 8 at St. Bonaventure, 2/27/18

Had 50+ Rebounds: 54 vs. North Carolina, 12/1/17



NUM	IERICAL					
NO.	NAME	POS.	HT.	WT.	CL.	HOMETOWN/PREVIOUS SCHOOL
0	Dusan Kovacevic*	F	6-10	245	R-So.	Novi Sad, Serbia/Rabun Gap Nacoochee
1	Nathan Ekwu***	F	6-7	245	Sr.	Enugu, Nigeria/Cardinal Hayes
3	Jon Axel Gudmundsson*	G	6-4	190	So.	Grindavik, Iceland/ Fjölbrautaskóli Suðurnesja
4	Cal Freundlich*	G	6-2	155	So.	New York, N.Y./Friends Seminary
5	Malcolm Wynter*	G	5-10	155	So.	Greenlawn, N.Y./Harborfields
14	Michael Brown*	G	5-10	165	So.	Gainesville, Fla./Saint Francis Catholic
15	Oskar Michelsen***	F	6-9	220	Sr.	Helsinki, Finland / Makelanrinne Sports High
20	KiShawn Pritchett*	G	6-6	225	R-So.	Mooresville, N.C./Lake Norman
22	Will Magarity*	F	6-11	250	R-Sr.	Stockholm, Sweden/Boston College
23	Peyton Aldridge***	F	6-8	225	Sr.	Leavittsburg, Ohio/Labrae
24	Carter Collins	G	6-3	180	Fr.	Chapel Hill, N.C. / East Chapel Hill
25	Bates Jones	F	6-8	200	Fr.	Charlotte, N.C./Charlotte Latin
31	Kellan Grady	G	6-5	195	Fr.	Boston, Mass./Northfield Mount Hermon
32	Rusty Reigel***	G	6-2	210	Sr.	Charlotte, N.C./Charlotte Latin
34	Luke Frampton	G	6-5	200	Fr.	Poca, W.Va./Poca
ALPI	HABETICAL					
ALPI NO.	HABETICAL NAME	POS.	HT.	WT.	CL.	HOMETOWN/PREVIOUS SCHOOL
	NAME	POS.	HT. 6-8	WT. 225	CL. Sr.	
NO.						HOMETOWN/PREVIOUS SCHOOL Leavittsburg, Ohio/Labrae Gainesville, Fla./Saint Francis Catholic
<b>NO.</b> 23	<b>NAME</b> Peyton Aldridge***	F	6-8	225	Sr.	Leavittsburg, Ohio/Labrae
NO. 23 14	NAME Peyton Aldridge*** Michael Brown*	F G	6-8 5-10	225 165	Sr. So.	Leavittsburg, Ohio/Labrae Gainesville, Fla./Saint Francis Catholic Chapel Hill, N.C. / East Chapel Hill
NO. 23 14 24	NAME Peyton Aldridge*** Michael Brown* Carter Collins	F G G	6-8 5-10 6-3	225 165 180	Sr. So. Fr.	Leavittsburg, Ohio/Labrae Gainesville, Fla./Saint Francis Catholic
NO. 23 14 24 1	NAME Peyton Aldridge*** Michael Brown* Carter Collins Nathan Ekwu***	F G G F	6-8 5-10 6-3 6-7	225 165 180 245	Sr. So. Fr. Sr.	Leavittsburg, Ohio/Labrae Gainesville, Fla./Saint Francis Catholic Chapel Hill, N.C. / East Chapel Hill Enugu, Nigeria/Cardinal Hayes
NO. 23 14 24 1	NAME Peyton Aldridge*** Michael Brown* Carter Collins Nathan Ekwu*** Cal Freundlich	F G G F G	6-8 5-10 6-3 6-7 6-2	225 165 180 245 160	Sr. So. Fr. Sr. Fr.	Leavittsburg, Ohio/Labrae Gainesville, Fla./Saint Francis Catholic Chapel Hill, N.C. / East Chapel Hill Enugu, Nigeria/Cardinal Hayes New York, N.Y./Friends Seminary
NO. 23 14 24 1 4 34	NAME Peyton Aldridge*** Michael Brown* Carter Collins Nathan Ekwu*** Cal Freundlich Luke Frampton	F G G F G	6-8 5-10 6-3 6-7 6-2 6-5	225 165 180 245 160 200	Sr. So. Fr. Sr. Fr. Fr.	Leavittsburg, Ohio/Labrae Gainesville, Fla./Saint Francis Catholic Chapel Hill, N.C. / East Chapel Hill Enugu, Nigeria/Cardinal Hayes New York, N.Y./Friends Seminary Poca, W.Va./Poca
NO. 23 14 24 1 4 34 31	NAME Peyton Aldridge*** Michael Brown* Carter Collins Nathan Ekwu*** Cal Freundlich Luke Frampton Kellan Grady	F G F G G	6-8 5-10 6-3 6-7 6-2 6-5 6-5	225 165 180 245 160 200 195	Sr. So. Fr. Sr. Fr. Fr. Fr.	Leavittsburg, Ohio/Labrae Gainesville, Fla./Saint Francis Catholic Chapel Hill, N.C. / East Chapel Hill Enugu, Nigeria/Cardinal Hayes New York, N.Y./Friends Seminary Poca, W.Va./Poca Boston, Mass./Northfield Mount Hermon
NO. 23 14 24 1 4 34 31 3	NAME Peyton Aldridge*** Michael Brown* Carter Collins Nathan Ekwu*** Cal Freundlich Luke Frampton Kellan Grady Jon Axel Gudmundsson*	F G F G G G	6-8 5-10 6-3 6-7 6-2 6-5 6-5 6-4	225 165 180 245 160 200 195 190	Sr. So. Fr. Sr. Fr. Fr. Fo.	Leavittsburg, Ohio/Labrae Gainesville, Fla./Saint Francis Catholic Chapel Hill, N.C. / East Chapel Hill Enugu, Nigeria/Cardinal Hayes New York, N.Y./Friends Seminary Poca, W.Va./Poca Boston, Mass./Northfield Mount Hermon Grindavik, Iceland/Fjölbrautaskóli Suðurnesja
NO. 23 14 24 1 4 34 31 3 25	Peyton Aldridge*** Michael Brown* Carter Collins Nathan Ekwu*** Cal Freundlich Luke Frampton Kellan Grady Jon Axel Gudmundsson* Bates Jones Dusan Kovacevic* Will Magarity*	F G F G G G	6-8 5-10 6-3 6-7 6-2 6-5 6-5 6-4 6-8	225 165 180 245 160 200 195 190 200	Sr. So. Fr. Sr. Fr. Fr. Fr. Fr. Fr. Fr.	Leavittsburg, Ohio/Labrae Gainesville, Fla./Saint Francis Catholic Chapel Hill, N.C. / East Chapel Hill Enugu, Nigeria/Cardinal Hayes New York, N.Y./Friends Seminary Poca, W.Va./Poca Boston, Mass./Northfield Mount Hermon Grindavik, Iceland/ Fjölbrautaskóli Suðurnesja Charlotte, N.C./Charlotte Latin
NO. 23 14 24 1 4 34 31 3 25 0	NAME Peyton Aldridge*** Michael Brown* Carter Collins Nathan Ekwu*** Cal Freundlich Luke Frampton Kellan Grady Jon Axel Gudmundsson* Bates Jones	F G F G G G F	6-8 5-10 6-3 6-7 6-2 6-5 6-5 6-4 6-8 6-10	225 165 180 245 160 200 195 190 200 245	Sr. So. Fr. Sr. Fr. Fr. Fr. Fr. So. Fr. R-So.	Leavittsburg, Ohio/Labrae Gainesville, Fla./Saint Francis Catholic Chapel Hill, N.C. / East Chapel Hill Enugu, Nigeria/Cardinal Hayes New York, N.Y./Friends Seminary Poca, W.Va./Poca Boston, Mass./Northfield Mount Hermon Grindavik, Iceland/ Fjölbrautaskóli Suðurnesja Charlotte, N.C./Charlotte Latin Novi Sad, Serbia/Rabun Gap Nacoochee
NO. 23 14 24 1 4 34 31 3 25 0 22	Peyton Aldridge*** Michael Brown* Carter Collins Nathan Ekwu*** Cal Freundlich Luke Frampton Kellan Grady Jon Axel Gudmundsson* Bates Jones Dusan Kovacevic* Will Magarity*	F G F G G F F F G	6-8 5-10 6-3 6-7 6-2 6-5 6-5 6-4 6-8 6-10 6-11	225 165 180 245 160 200 195 190 200 245 250	Sr. So. Fr. Sr. Fr. Fr. Fr. Fr. So. Fr. R-So. R-Sr.	Leavittsburg, Ohio/Labrae Gainesville, Fla./Saint Francis Catholic Chapel Hill, N.C. / East Chapel Hill Enugu, Nigeria/Cardinal Hayes New York, N.Y./Friends Seminary Poca, W.Va./Poca Boston, Mass./Northfield Mount Hermon Grindavik, Iceland/ Fjölbrautaskóli Suðurnesja Charlotte, N.C./Charlotte Latin Novi Sad, Serbia/Rabun Gap Nacoochee Stockholm, Sweden/Boston College
NO. 23 14 24 1 4 34 31 3 25 0 22 15	NAME Peyton Aldridge*** Michael Brown* Carter Collins Nathan Ekwu*** Cal Freundlich Luke Frampton Kellan Grady Jon Axel Gudmundsson* Bates Jones Dusan Kovacevic* Will Magarity* Oskar Michelsen***	F G F G G G F F F	6-8 5-10 6-3 6-7 6-2 6-5 6-5 6-4 6-8 6-10 6-11 6-9	225 165 180 245 160 200 195 190 200 245 250 220	Sr. So. Fr. Sr. Fr. Fr. Fr. So. Fr. R-So. R-Sr. Sr.	Leavittsburg, Ohio/Labrae Gainesville, Fla./Saint Francis Catholic Chapel Hill, N.C. / East Chapel Hill Enugu, Nigeria/Cardinal Hayes New York, N.Y./Friends Seminary Poca, W.Va./Poca Boston, Mass./Northfield Mount Hermon Grindavik, Iceland/ Fjölbrautaskóli Suðurnesja Charlotte, N.C./Charlotte Latin Novi Sad, Serbia/Rabun Gap Nacoochee Stockholm, Sweden/Boston College Helsinki, Finland / Makelanrinne Sports High

<sup>\*</sup>Each asterik (\*) indicates a Davidson letter earned

Head Coach: Bob McKillop (Hofstra '72), 29th season
Associate Head Coach: Matt McKillop (Davidson '06), 10th season
Assistant Coach: Ryan Mee (Rochester '05), 6th season
Assistant Coach: Will Reigel (Davidson '12), 4th Season
Director of Operations: Kevin Kuwik (Notre Dame '96), 1st Season
Director of SA Development: Will Thoni (Davidson '14), 4th Season
Athletic Trainer: Chris Hagemann (Ithaca College '04), 6th Season
Strength Coach: Evan Simon (Frostburg State '02), 1st season

### PRONUNCIATION GUIDE

- 0 Dusan Kovacevic
- 1 Nathan Ekwu
- 3 Jon Axel Gudmundsson
- 4 Cal Freundlich
- 15 Oskar Michelsen
- 32 Rusty Reigel

DO-sahn Ko-vah-so-vitch eck-WOO


GOOD-mund-son

froin-lick

MICK-ul-sen

roo cull

ree-gull



# BOB MCKILLOP 29TH SEASON HOFSTRA, 1972 OVERALL: 554-339

### COACHING HONORS

2008 NABC National Coach of the Year 2008 Coach Clair Bee Award 10-Time Conference Coach of the Year 2007 & 2008 Hugh Durham Award Finalist 2017 Joe Lapchick Character Award

### **CONFERENCE CHAMPIONSHIPS**

1996 SOUTHERN CONFERENCE North Division Regular Season

1997 SOUTHERN CONFERENCE North Division Regular Season

1998 SOUTHERN CONFERENCE North Division Regular Season Southern Conference Tournament

2002 SOUTHERN CONFERENCE North Division Regular Season Southern Conference Tournament

2003 SOUTHERN CONFERENCE North Division Regular Season

2004 SOUTHERN CONFERENCE South Division Regular Season

2005 SOUTHERN CONFERENCE South Division Regular Season

2006 SOUTHERN CONFERENCE Southern Conference Tournament

2007 SOUTHERN CONFERENCE South Division Regular Season Southern Conference Tournament

2008 SOUTHERN CONFERENCE South Division Regular Season Southern Conference Tournament NCAA Tournament Regional Finalist

2009 SOUTHERN CONFERENCE South Division Regular Season

2012 SOUTHERN CONFERENCE South Division Regular Season Southern Conference Tournament

2013 SOUTHERN CONFERENCE South Division Regular Season Southern Conference Tournament

2014 SOUTHERN CONFERENCE Regular Season

2015 ATLANTIC 10 CONFERENCE Regular Season

2018 ATLANTIC 10 CONFERENCE A-10 Tournament Bob McKillop is in his 29th season as the head coach of the Davidson Wildcats.

Picked to finish 12th in the preseason poll, McKillop led the Wildcats to the 2015 Atlantic 10 Regular Season Title in their first season, earning him his 10th (9 - SoCon, 1 A-10) conference coach of the year honor.

In four seasons in the Atlantic 10, the 'Cats have won a regular season title (2015), tournament crown (2018) and totaled 45 league wins.

The 2007-08 NABC National Coach of the Year led Davidson to the 2008 NCAA Tournament Midwest Regional Championship game with victories over Gonzaga, Georgetown and Wisconsin. The Wildcats' unbelievable run ended with a two-point loss to eventual champion Kansas, and Davidson finished the campaign with a final ranking of ninth in the ESPN/USA Today Poll.

To go along with tying the school's single-season record for wins with 29, McKillop and the Wildcats strung together 25 consecutive victories, the longest streak in the nation, before falling to the Jayhawks on the doorstep of the Final Four.

Six of the last 11 campaigns have seen the Wildcats collect 24 or more victories, including a 25-8 mark in 2011-12 and 26-8 record in 2012-13.

The Wildcats' 2018 NCAA appearance marks the 16th postseason berth under McKillop — the NCAA Tournament in 1998, 2002, 2006-08, 2012, 2013, 2015, 2018 and the NIT in 1994, 1996, 2005, 2009, 2014 and 2016. McKillop-coached teams have now reached the 20-win plateau 15 times, and six have won 25 or more games.

The 10-time Conference Coach of the Year has won more games in Davidson and league history than any other coach thanks to an all-time mark of 554-339. Entering the 2017-18 campaign, his victory total ranked 23rd on the NCAA's list of Division I winningest active coaches. McKillop also ranks

fifth among active coaches on the NCAA's list of most seasons with their current school.

McKillop's teams have been successful off the court as well. He has had a perfect Academic Progress Rate of 1,000 each year since the NCAA began tracking it in 2003, and all 90 of his seniors have graduated. During his 28 years coaching against league competition, he has guided the Wildcats to at least 10 wins in conference play 23 times.

The Wildcats went undefeated in the SoCon with a 20-0 record in 2007-08, the third time Davidson accomplished the feat under McKillop (14-0, 1995-96; 16-0, 2004-05). Davidson had a 43-game conference win streak from 2007-09. It was one away from tying the SoCon record and the eighth longest in college basketball history.

A 1972 graduate of Hofstra, McKillop guided the Wildcats to 13 SoCon divisional titles, including 10 of the last 13 they were in the league.

Fifty-five of his players have gone on to play professionally, including Stephen Curry, the seventh pick in the 2009 NBA draft, who led the Golden State Warriors to the 2015 NBA Championship while earning back-to-back NBA MVP honors.

An inductee into the Hofstra Basketball and NYC Basketball Hall of Fame, McKillop was signed and then cut by the Philadelphia 76ers before beginning his coaching career at Holy Trinity HS.

In May, McKillop along with TV analysts Bill Raftery and Doris Burke were chosen for the 2017 Lapchick Character Award.

A native of Queens, N.Y., McKillop and his wife Cathy have three children — Kerrin, a 2002 Davidson graduate, Matt, a member of the 2006 NCAA Tournament team and 2006 graduate, and Brendan, a member of the 2008 Elite Eight team and a 2011 graduate. The McKillop's have four grandchildren, Maggie, Claire, Jack and Hazel.

	MCK			COAC					
		O	VERA	LL	C	CON	FERE	NCE	CONFERENCE
YEAR	SCHOOL	W	L	PCT.		W	L	PCT.	FINISH
1973-78	Holy Trinity H.S.	86	25	.775					
1979-89	Long Island Lutheran	182	51	.781					
1989-90	Davidson	4	24	.143					Independent
1990-91	Davidson	10	19	.345		6	8	.429	4th (Big South)
1991-92	Davidson	11	17	.393		6	8	.429	6th (Big South)
1992-93	Davidson	14	14	.500		10	8	.556	5th
1993-94	Davidson	22	8	.733		13	5	.722	T-2nd
1994-95	Davidson	14	13	.519		7	7	.500	3rd North Division
1995-96	Davidson	25	5	.833		14	0	1.000	1st North Division
1996-97	Davidson	18	10	.643		10	4	.714	T-1st North Division
1997-98	Davidson	20	10	.667		13	2	.867	T-1st North Division
1998-99	Davidson	16	11	.593		11	5	.688	2nd North Division
1999-00	Davidson	15	13	.536		10	6	.625	2nd North Division
2000-01	Davidson	15	17	.469		7	9	.438	4th North Division
2001-02	Davidson	21	10	.677		11	5	.688	T-1st North Division
2002-03	Davidson	17	10	.630		11	5	.688	T-1st North Division
2003-04	Davidson	17	12	.586		11	5	.688	T-1st South Division
2004-05	Davidson	23	9	.719		16	0	1.000	1st South Division
2005-06	Davidson	20	11	.645		10	5	.666	2nd South Division
2006-07	Davidson	29	5	.853		17	1	.944	1st South Division
2007-08	Davidson	29	7	.806		20	0	1.000	1st South Division
2008-09	Davidson	27	8	.771		18	2	.900	1st South Division
2009-10	Davidson	16	15	.516		11	7	.611	3rd South Division
2010-11	Davidson	18	15	.545		10	8	.556	4th South Division
2011-12	Davidson	25	8	.757		16	2	.888	1st South Division
2012-13	Davidson	26	8	.764		17	1	.944	1st South Division
2013-14	Davidson	20	13	.606		15	1	.937	1st
2014-15	Davidson	24	8	.750		14	4	.778	1st (Atlantic 10)
2015-16	Davidson	20	13	.625		10	8	.555	6th
2016-17	Davidson	17	15	.531		8	10	.444	9th
2017-18	Davidson	21	11	.656		13	5	.722	
DAVIDS	ON	554	339	.620	3	335	130	.720	
HIGH SO	CHOOL	268	76	.779					

 $NCAA\,Tournament\,-\,1998,\,2002,\,2006,\,2007,\,2008,\,2012,\,2013,\,2015,\,2018\\NIT\,-\,1994,\,1996,\,2005,\,2009,\,2014,\,2016\,/\,CBI\,-\,2011$ 

### GAME #1

### **DAVIDSON 110 - CHARLESTON SOUTHERN 62**

Official Basketball Box Score -- Game Totals -- Final Statistics Charleston Southern vs Davidson 11/10/17 7:00 PM at Davidson, N.C. -- John M. Belk Arena

Charleston Southern 62 ● 0-1

			Total	3-Ptr		Rel	ooun	ds							
##	Player		FG-FGA	FG-FGA	FT-FTA	Off	Def	Tot	PF	TP	Α	TO	Blk	Stl	Min
01	MCCONICO, Travis	*	7-12	2-6	1-3	3	3	6	0	17	0	2	0	0	26
04	BUSKEY, Deontaye	*	2-7	0-2	0-0	0	2	2	2	4	2	3	0	0	26
13	JONES, Jordan	*	3-5	0-0	1-2	1	3	4	1	7	0	1	0	0	16
24	FLEMING, Phlandrous	*	2-8	1-4	1-2	0	5	5	2	6	3	2	1	0	20
30	PRICE, Sean	*	3-6	1-2	0-0	0	4	4	2	7	2	1	0	1	27
00	DAVID, Jamaal		2-4	0-1	0-0	1	4	5	1	4	2	1	0	0	18
05	MARTIN, Jamar		0-0	0-0	0-0	0	1	1	1	0	1	1	0	0	3
10	SARKI, Abdul		0-0	0-0	0-0	0	0	0	0	0	0	0	0	0	3
12	JONES, Ty		2-10	0-3	3-3	1	1	2	2	7	0	1	0	0	13
15	THOMAS, Jamal		1-6	1-5	0-0	0	1	1	3	3	1	1	0	0	13
23	HOWARD, Javis		2-3	0-0	0-0	1	1	2	2	4	0	1	0	0	20
33	CAVIN, JC		1-1	1-1	0-0	0	0	0	1	3	0	0	0	0	15
	Team					2	1	3							
	Totals		25-62	6-24	6-10	9	26	35	17	62	11	14	1	1	200

FG % 1st Half: 9-29 31.0% 2nd half: 16-33 48.5% 3FG % 1st Half: 1-10 10.0% 2nd half: 5-14 35.7% FT % 1st Half: 4-7 57.1% 2nd half: 2-3 66.7% Game: 25-62 40.3% Game: 6-24 25.0% Game: 6-10 60.0% Deadball Rebounds

### Davidson 110 • 1-0

			rotai	. 3-Ptr		. Kei	ooun	ıas .							
##	Player		FG-FGA	FG-FGA	FT-FTA	Off	Def	Tot	PF	TP	Α	TO	Blk	Stl	Min
03	GUDMUNDSSON, Jon A	*	7-10	5-8	5-5	0	9	9	0	24	8	0	0	2	30
15	MICHELSEN, Oskar	*	6-10	6-9	0-0	1	1	2	4	18	0	0	1	1	18
20	PRITCHETT, KiShawn	٠	3-7	1-4	1-2	1	2	3	2	8	3	0	0	0	20
23	ALDRIDGE, Peyton	*	7-13	4-9	0-0	2	6	8	0	18	4	0	0	0	26
31	GIVADI, Kellali	٠	7-12	7-10	2-2	0	3	3	1	23	4	0	0	0	18
00	KOVACEVIC, Dusan	-	1-5	0-2	2-2	0	4	4	2	4	1	0	0	0	19
02	WATKINS, Jordan	- 1	3-7	3-6	0-0	0	2	2	1	9	2	0	0	0	17
04	FREUNDLICH, Cal	-	0-1	0-1	0-0	0	1	1	0	0	0	0	0	0	3
05	WYNTER, Malcolm	- 1	0-0	0-0	1-2	0	0	0	0	1	0	0	0	0	3
24	COLLINS, Carter	-	1-3	0-2	0-0	2	1	3	0	2	2	1	0	0	14
25	JONES, Bates	- 1	0-0	0-0	0-0	1	0	1	0	0	1	0	0	0	9
32	REIGEL, Rusty	-	0-2	0-2	3-4	2	1	3	2	3	4	0	0	3	23
	Team					1	1	2							
	Totals	П	35-70	26-53	14-17	10	31	41	12	110	29	1	1	6	200

FG % 1st Half: 20-36 55.6% 2nd half: 15-34 44.1% Game: 35-70 50.0% 3FG % 1st Half: 16-27 59.3% 2nd half: 10-26 38.5% Game: 26-53 49.1% FT % 1st Half: 2-2 10.00 2nd half: 12-15 80.0% Game: 14-17 82.4%

Officials: Jon Wall, Jerome Hall, Scott Smith Technical fouls: Charleston Southern-None. Davidson-None. Attendance: 3705

Score by periods	1st	2nd	Total
Charleston Southern	23	39	62
Davidson	58	52	110

Last FG - CSU 2nd-00:18, DAV 2nd-01:25. Largest lead - CSU None, DAV by 51 2nd-06:57. CSU led for 00:00. DAV led for 39:46. Game was tied for 00:14.

	In	Off	2nd	Fast	
Points	Paint	T/O	Chance	Break	Bench
CSU	30	3	10	0	21
DAV	16	22	9	0	19

Score tied - 0 times. Lead changed - 0 times.

Deadball Rebounds

### GAME #2

### **DAVIDSON 108 - UNC WILMINGTON 78**

Official Basketball Box Score -- Game Totals -- Final Statistics UNCW vs Davidson

11/14/17 7:00 PM at Davidson, N.C. -- John M. Belk Arena

### UNCW 81 · 1-1

			Total	3-Ptr		. He	boun	as .							
#	## Player		FG-FGA	FG-FGA	FT-FTA	Off	Def	Tot	PF	TP	Α	TO	Blk	Stl	Min
0	on Fornes, Jaylen	*	3-5	1-1	4-8	0	4	4	2	11	0	1	0	0	28
0	14 Talley, Jordon	*	5-9	3-5	0-0	0	- 1	1	3	13	12	2	0	1	28
- 1	15 Cacok, Devontae	*	9-15	0-0	4-7	8	9	17	2	22	2	5	1	0	34
2	21 Taylor, Ty	*	5-14	2-5	4-5	0	2	2	2	16	- 1	- 1	0	0	27
3	30 Bryan, Marcus	*	2-6	0-0	0-0	4	3	7	2	4	0	- 1	0	0	23
0	5 Gary, Jeffrey		0-2	0-2	0-0	0	0	0	2	0	0	0	0	0	12
1	12 Estime, Jay		3-5	2-3	1-2	0	2	2	1	9	0	0	0	0	21
1	13 Brown, Jacque		1-3	0-1	0-0	0	- 1	- 1	1	2	0	2	0	0	- 11
1	14 Powell, Nick		1-1	1-1	1-2	0	0	0	2	4	0	0	0	0	7
2	22 Etoroma, Daniel		0-0	0-0	0-0	0	0	0	0	0	0	0	0	0	1
3	33 Kalina, Trey		0-1	0-0	0-0	0	0	0	1	0	0	0	0	0	8
	Team					0	- 1	- 1							
	Totals		29-61	9-18	14-24	12	23	35	18	81	15	12	1	1	200

FG % 1st Half: 10-28 3FG % 1st Half: 3-8 FT % 1st Half: 9-13

### Davidson 108 · 2-0

			Total	3-Ptr		Re	boun	ds							
##	Player		FG-FGA	FG-FGA	FT-FTA	Off	Def	Tot	PF	TP	Α	то	Blk	Stl	Min
03	GUDMUNDSSON, Jon Ax.	*	6-7	3-4	4-5	- 1	5	6	4	19	5	0	0	0	22
15	MICHELSEN, Oskar	*	1-3	1-2	0-0	0	0	0	3	3	- 1	- 1	0	0	12
20	PRITCHETT, KiShawn	*	2-6	0-3	2-2	- 1	- 1	2	2	6	5	- 1	0	- 1	22
23	ALDRIDGE, Peyton	*	15-24	4-10	3-3	2	3	5	0	37	2	0	0	0	36
1	GRADY, Kellan	*	9-16	1-5	5-7	0	3	3	2	24	5	0	0	- 1	33
10	KOVACEVIC, Dusan		0-2	0-0	2-2	- 1	5	6	2	2	- 1	- 1	0	0	9
12	WATKINS, Jordan		0-3	0-3	0-0	0	0	0	1	0	- 1	- 1	0	0	10
14	FREUNDLICH, Cal		0-0	0-0	0-0	0	0	0	1	0	0	0	0	0	1
15	WYNTER, Malcolm		0-0	0-0	0-0	0	0	0	0	0	0	0	0	0	- 1
4	BROWN, Michael		0-0	0-0	0-0	0	0	0	0	0	0	0	0	0	1
2	MAGARITY, Will		1-1	1-1	0-0	0	- 1	- 1	3	3	- 1	- 1	0	0	12
4	COLLINS, Carter		1-2	0-1	1-3	2	4	6	0	3	- 1	0	0	0	18
25	JONES, Bates		0-0	0-0	0-0	0	- 1	- 1	0	0	0	0	0	0	2
32	REIGEL, Rusty		4-5	3-4	0-0	- 1	2	3	4	11	- 1	- 1	0	2	21
	Team					- 1	- 1	2							i
	Totals		39-69	13-33	17-22	9	26	35	22	108	23	6	0	4	200

FG % 1st Half: 18-37 48.6% 2nd half: 21-32 3FG % 1st Half: 6-16 37.5% 2nd half: 7-17 FT % 1st Half: 8-8 100.0% 2nd half: 9-14

Officials: Jerry Heater, A.J. Desai, Mark Schnur Technical fouls: UNCW-None. Davidson-None. Attendance: 3252

Score by periods	1st	2nd	Total
UNCW	32	49	81
Davidson	50	58	108

Last FG - UNCW 2nd-01:43, DAV 2nd-00:51. Largest lead - UNCW by 2 1st-13:58, DAV by 34 2nd-07:23. UNCW led for 02:18. DAV led for 37:00. Game was tied for 00:42.

Off T/O 8 17

Score tied - 3 times. Lead changed - 8 times.

### **GAME #3 NEVADA 81 - DAVIDSON 68**

Official Basketball Box Score -- Game Totals -- Final Statistics Davidson vs Nevada 11/21/17 7:05 PM at Reno, Nevada (Lawlor Events Center)

Davidson 68 • 2-1

			TOLAI	. J=PU		, Rei	Journ	ius .							
##	Player		FG-FGA	FG-FGA	FT-FTA	Off	Def	Tot	PF	TP	Α	TO	Blk	Stl	Min
15	MICHELSEN, Oskar	f	0-2	0-1	0-0	1	2	3	2	0	1	0	0	0	11
23	ALDRIDGE, Peyton	f	4-11	1-3	4-4	1	5	6	1	13	2	2	0	0	39
03	GUDMUNDSSON, Jon A	g	5-11	3-7	0-0	0	4	4	1	13	4	5	0	0	36
20	PRITCHETT, KiShawn	g	2-5	2-5	0-0	0	0	0	3	6	4	3	0	1	19
31	GRADY, Kellan	g	3-7	2-5	2-2	0	2	2	3	10	2	1	0	0	24
00	KOVACEVIC, Dusan		1-1	1-1	0-1	0	1	1	0	3	0	1	0	1	11
02	WATKINS, Jordan		2-4	2-4	0-0	1	0	1	0	6	1	1	0	2	12
22	MAGARITY, Will		3-7	0-4	0-0	1	5	6	2	6	1	1	0	0	18
24	COLLINS, Carter		2-5	1-4	0-0	0	0	0	1	5	1	0	0	1	10
32	REIGEL, Rusty		1-3	1-2	3-4	1	3	4	3	6	2	1	0	0	20
	Team					2	1	3							
	Totals		23-56	13-36	9-11	7	23	30	16	68	18	15	0	5	200

FG % 1st Half: 11-31 35.5% 2nd half: 12-25 48.0% Game: 23-56 41.1% 3FG % 1st Half: 5-18 27.8% 2nd half: 8-18 44.4% Game: 13-36 36.1% FT % 1st Half: 2-2 10.00 2nd half: 7-9 77.8% Game: 9-11 81.8% Deadball Rebounds

Rebounds

Total 3-Ptr

### Nevada 81 • 5-0

##	Player	FG-FGA	FG-FGA	FT-FTA	Off	Def	Tot	PF	TP	Α	то	Blk	Stl	Min
10	MARTIN, Caleb f	9-15	2-5	6-7	0	8	8	2	26	5	2	0	1	40-
11	MARTIN, Cody f	6-9	0-0	0-0	0	6	6	3	12	1	0	1	4	37
24	CAROLINE, Jordan f	6-10	2-4	2-4	1	8	9	3	16	4	6	0	2	34
14	DREW, Lindsey g	2-7	0-2	4-6	1	0	1	4	8	9	1	1	2	35
21	STEPHENS, Kendall g	0-3	0-2	0-0	0	1	1	0	0	0	0	2	0	15
04	WILLIAMS, Darien	1-3	0-1	0-0	0	2	2	1	2	0	0	0	1	8
13	COOKE, Hallice	0-0	0-0	0-0	0	0	0	0	0	1	1	0	1	4
33	HALL, Josh	6-7	5-6	0-0	0	1	1	2	17	0	0	0	0	27
	Team				2	0	2				1			
	Totals	30-54	9-20	12-17	4	26	30	15	81	20	11	4	11	200

FG % 1st Half: 13-29 44.8% 2nd half: 17-25 68.0% Game: 30-54 55.6% 3FG % 1st Half: 4-11 36.4% 2nd half: 5-9 55.6% Game: 9-20 45.0% FT % 1st Half: 1-2 50.0% 2nd half: 11-15 73.3% Game: 12-17 70.6% Deadball Rebounds 1,1

Officials: Randy McCall, Michael Irving, Kevin Brill Technical fouls: Davidson-None. Nevada-None. Attendance: 8225 Flagrant foul #24 NV at 3:34 2nd period

Score by periods	1st	2nd	Total
Davidson	29	39	68
Nevada	31	50	81

Last FG - DAV 2nd-01:33, NV 2nd-01:48. Largest lead - DAV by 2 1st-08:28, NV by 18 2nd-05:04. DAV led for 03:41. NV led for 32:57. Game was tied for 02:53.

2nd Fast Chance Break 3 2 2 15 Paint 16 36

Score tied - 3 times. Lead changed - 8 times.

### GAME #4 **APPALACHIAN STATE 78 - DAVIDSON 62**

Official Basketball Box Score -- Game Totals -- Final Statistics Davidson vs Appalachian State 11/25/17 7 p.m. at Boone, N.C. - Holmes Center

Total 3-Dtr

Total 3-Ptr

### Davidson 62 • 2-2

			TOLAI	. 3=PU		. Rei	Jour	ius .							
##	Player		FG-FGA	FG-FGA	FT-FTA	Off	Def	Tot	PF	TP	Α	TO	Blk	Stl	Min
15	MICHELSEN, Oskar	f	5-10	4-9	0-0	0	2	2	5	14	1	1	0	0	22
23	ALDRIDGE, Peyton	f	7-19	3-8	0-2	3	7	10	3	17	5	0	2	0	37
03	GUDMUNDSSON, Jon A	g	5-11	0-4	1-2	0	4	4	3	11	3	2	0	0	37
20	PRITCHETT, KiShawn	g	2-4	1-2	0-0	1	1	2	0	5	2	3	0	1	19
31	GRADY, Kellan	g	0-7	0-4	0-0	0	1	1	3	0	1	2	0	0	24
00	KOVACEVIC, Dusan		4-5	0-0	0-0	0	2	2	2	8	0	1	0	0	8
02	WATKINS, Jordan		0-2	0-1	0-0	0	0	0	0	0	0	0	0	0	8
22	MAGARITY, Will		1-2	0-1	0-0	2	2	4	1	2	0	0	0	0	7
24	COLLINS, Carter		0-2	0-2	0-0	1	0	1	1	0	1	0	0	0	6
32	REIGEL, Rusty		2-3	1-2	0-0	0	5	5	3	5	4	2	0	1	32
	Team					1	3	4							
	Totals		26-65	9-33	1-4	8	27	35	21	62	17	11	2	2	200

Pohoundo

FG % 1st Half: 10-32 31.3% 2nd half: 16-33 48.5% Game: 26-65 40.0% 3FG % 1st Half: 3-17 17.6% 2nd half: 6-16 37.5% Game: 9-33 27.3% FT% 1st Half: 0-0 0.0% 2nd half: 1-4 25.0% Game: 1-4 25.0% Deadball Rebounds

### Appalachian State 78 • 4-3

		. I Ottai				Jour	ius .							
##	Player	FG-FGA	FG-FGA	FT-FTA	Off	Def	Tot	PF	TP	Α	TO	Blk	Stl	Min
00	Johnson, Isaac f	2-4	0-1	5-9	3	6	9	1	9	0	0	1	0	28
05	Kinney, Griffin f	6-10	0-0	4-5	0	9	9	2	16	0	1	0	0	26
32	Johnson, Tyrell f	4-7	0-1	1-2	0	4	4	3	9	4	0	3	2	29
01	Forrest, Justin	5-9	2-5	4-6	0	4	4	1	16	2	2	0	2	28
02	Shabazz, Ronshad	6-14	4-7	2-4	0	2	2	0	18	4	1	0	1	33
04	Williams, O'Showen	0-4	0-1	1-2	0	1	1	0	1	1	0	0	0	22
14	Holley, Bennett	0-0	0-0	0-0	0	0	0	0	0	0	0	0	0	2
15	Wilson, Jake	1-1	0-0	0-0	1	1	2	2	2	0	1	0	0	9
24	Hinton, Craig	3-5	1-3	0-0	0	3	3	1	7	0	0	0	0	12
34	Cottrell, Zach	0-1	0-1	0-0	0	1	1	0	0	0	0	0	0	11
	Team				2	1	3				2			
	Totals	27-55	7-19	17-28	6	32	38	10	78	11	7	4	5	200

FG % 1st Half: 13-31 41.9% 2nd half: 14-24 58.3% Game: 27-55 49.1% 3FG % 1st Half: 4-11 36.4% 2nd half: 3-8 37.5% Game: 7-19 36.8% FT % 1st Half: 6-11 54.5% 2nd half: 11-17 64.7% Game: 17-28 67.3% Deadball Rebounds 6

Officials: Technical fouls: Davidson-None. Appalachian State-None. Attendance: 1216

Score by periods	1st	2nd	Total
Davidson	23	39	62
Annalachian State	36	42	78

Last FG - DAV 2nd-00:02, APP 2nd-03:00. Largest lead - DAV None, APP by 18 2nd-03:00. DAV led for 00:00. APP led for 38:10. Game was tied for 01:50.

Off 2nd Fast T/O Chance Break 4 8 0 11 6 4

### GAME #5

### **DAVIDSON 85 - CHARLOTTE 70**

Official Basketball Box Score -- Game Totals -- Final Statistics Davidson vs Charlotte 11/28/17 7:06 PM at Halton Arena

### Davidson 85 • 3-2

			Total	3-Ptr											
##	Player		FG-FGA	FG-FGA	FT-FTA	Off	Def	Tot	PF	TP	Α	TO	Blk	Stl	Min
15	MICHELSEN, Oskar	f	2-4	1-3	0-0	1	2	3	4	5	1	0	0	0	20
23	ALDRIDGE, Peyton	f	10-18	1-6	4-5	3	4	7	0	25	4	5	0	1	37
03	GUDMUNDSSON, Jon A	g	5-13	2-6	0-0	0	6	6	0	12	10	1	0	4	35
20	PRITCHETT, KiShawn	g	1-1	1-1	0-0	1	0	1	4	3	2	0	0	0	12
31	GRADY, Kellan	g	9-16	2-7	2-3	1	4	5	2	22	2	0	0	1	37
00	KOVACEVIC, Dusan		1-2	0-1	1-2	1	2	3	5	3	1	2	1	0	11
02	WATKINS, Jordan		0-1	0-1	0-0	0	2	2	1	0	1	1	0	0	6
04	FREUNDLICH, Cal		0-0	0-0	1-2	0	0	0	0	1	0	0	0	0	1
05	WYNTER, Malcolm		0-1	0-1	0-0	0	0	0	0	0	0	0	0	0	2
14	BROWN, Michael		0-0	0-0	0-0	0	0	0	0	0	0	0	0	0	1
22	MAGARITY, Will		1-3	0-1	0-0	0	1	1	0	2	0	0	1	0	9
24	COLLINS, Carter		0-1	0-1	1-2	0	1	1	1	1	0	1	0	0	8
25	JONES, Bates		0-0	0-0	0-0	0	1	1	0	0	0	0	0	0	2
32	REIGEL, Rusty		4-4	1-1	2-4	1	3	4	3	11	1	1	0	0	19
	Team					3	0	3							
	Totals		33-64	8-29	11-18	11	26	37	20	85	22	11	2	6	200

FG % 1st Half: 16-32 50.0% 2nd half: 17-32 53.1% Game: 33-64 51.6% 3FG % 1st Half: 4-15 26.7% 2nd half: 4-14 28.6% Game: 8-29 27.6% FT % 1st Half: 1-1 100.0 2nd half: 10-17 58.8% Game: 11-18 61.1%

Total 3-Ptr

Rebounds

### Charlotte 70 ● 3-3

##	Player		FG-FGA	FG-FGA	FT-FTA	Off	Def	Tot	PF	TP	Α	TO	Blk	Stl	Min
01	GARVIN, Najee	f	4-8	0-0	0-1	1	1	2	3	8	0	1	0	1	25
02	WHITE, Andrien	g	4-12	2-7	12-13	1	6	7	2	22	2	0	0	1	32
03	DAVIS, Jon	g	2-11	0-1	1-2	1	2	3	3	5	6	7	2	2	33
21	PRICE, Hudson	g	3-6	2-4	2-2	0	7	7	4	10	0	3	0	0	25
35	VASIC, Luka	g	1-1	1-1	1-3	0	1	1	1	4	2	2	0	1	24
00	HASLEM, Jailan		3-3	0-0	0-0	1	3	4	0	6	0	0	1	0	17
05	AJUKWA, Austin		0-4	0-2	1-2	2	1	3	5	1	0	1	1	0	18
12	MCGILL, Jaylan		1-2	1-2	0-0	0	0	0	0	3	1	1	0	0	7
15	SUPICA, Milos		4-4	0-0	0-3	2	1	3	1	8	0	1	0	0	13
24	MURPHY, Ryan		1-1	1-1	0-0	0	0	0	1	3	1	0	0	0	6
	Team					0	0	0				1			
	Totals		23-52	7-18	17-26	8	22	30	20	70	12	17	4	5	200

FG % 1st Half: 12-26 46.2% 2nd half: 11-26 42.3% Game: 23-52 44.2% 3FG % 1st Half: 4-8 50.0% 2nd half: 3-10 30.0% Game: 7-18 38.9% FT % 1st Half: 4-8 50.0% 2nd half: 13-18 72.2% Game: 17-26 55.4%

Officials: Doug Simmons, Raymond Styons, Bert Smith Technical fouls: Davidson-REIGEL, Rusty. Charlotte-DAVIS, Jon. Attendance: 4418

Score by periods	1st	2nd	Total
Davidson	37	48	85
Charlotte	32	38	70

Last FG - DAV 2nd-02:54, CHA 2nd-00:01. Largest lead - DAV by 22 2nd-03:56, CHA None. DAV led for 37:49. CHA led for 00:00. Game was tied for 02:11.

	In	Off	2nd	Fast	
Points	Paint	T/O	Chance	Break	Bench
DAV	46	15	10	8	18
CHA	32	16	9	2	21

Score tied - 0 times. Lead changed - 0 times.

### GAME #6

Total 2 Dtr

Total 2.Dtr

### **NORTH CAROLINA 85 - DAVIDSON 75**

Official Basketball Box Score -- Game Totals -- Final Statistics North Carolina vs Davidson 12/01/17 8:00 pm at Charlotte, N.C. (Spectrum Arena)

### North Carolina 85 · 7-1

		lotai	3-Ptr		He	ooun	as .							
##	Player	FG-FGA	FG-FGA	FT-FTA	Off	Def	Tot	PF	TP	Α	TO	Blk	StI	Min
01	PINSON, Theo *	2-4	0-0	2-3	0	6	6	3	6	5	2	1	0	27
02	BERRY II, Joel *	8-15	4-11	7-7	0	0	0	2	27	4	- 1	0	0	32
15	BROOKS, Garrison *	0-2	0-0	1-4	0	5	5	2	1	0	4	0	- 1	21
24	WILLIAMS, Kenny *	6-14	0-3	0-0	2	4	6	0	12	- 1	- 1	0	0	35
32	MAYE, Luke *	10-18	1-2	3-4	7	10	17	2	24	0	- 1	0	- 1	35
03	PLATEK, Andrew	0-2	0-1	0-0	- 1	2	3	0	0	2	0	0	0	13
04	ROBINSON, Brandon	4-7	0-1	0-0	1	- 1	2	3	8	- 1	0	0	0	13
05	FELTON, Jalek	0-4	0-2	0-0	0	2	2	1	0	- 1	- 1	0	0	9
11	RUSH, Shea	0-0	0-0	0-0	0	0	0	0	0	0	0	0	0	- 1
21	MANLEY, Sterling	2-2	0-0	3-5	0	4	4	1	7	0	0	- 1	0	10
22	MILLER, Walker	0-0	0-0	0-0	0	0	0	0	0	0	0	0	0	- 1
25	ROHLMAN, Aaron	0-0	0-0	0-0	0	0	0	0	0	0	0	0	0	- 1
42	HUFFMAN, Brandon	0-0	0-0	0-0	0	0	0	0	0	0	1	0	0	2
	Team				8	- 1	9							
	Totals	32-68	5-20	16-23	19	35	54	14	85	14	11	2	2	200

FG % 1st Half: 17-38 44.7% 3FG % 1st Half: 2-12 16.7% FT % 1st Half: 7-9 77.8% 2nd half: 15-30 2nd half: 3-8 2nd half: 9-14 Game: 5-20 16-23

### Davidson 75 · 3-3

			1 Otal	0111			bouii	uo .							
##	Player		FG-FGA	FG-FGA	FT-FTA	Off	Def	Tot	PF	TP	Α	TO	Blk	StI	Min
03	GUDMUNDSSON, Jon Ax.	*	6-11	3-7	4-4	0	6	6	4	19	6	2	0	2	38
15	MICHELSEN, Oskar	*	0-2	0-1	0-0	1	- 1	2	3	0	0	0	0	2	- 11
20	PRITCHETT, KiShawn	*	1-1	1-1	0-0	1	0	1	2	3	4	2	0	0	24
23	ALDRIDGE, Peyton	*	7-23	3-11	5-6	- 1	6	7	2	22	5	1	- 1	0	39
31	GRADY, Kellan	*	7-15	4-7	0-0	0	- 1	1	1	18	1	1	1	0	38
00	KOVACEVIC, Dusan		2-5	0-1	0-0	0	3	3	1	4	0	0	0	0	14
22	MAGARITY, Will		1-2	1-2	0-0	0	0	0	2	3	0	0	- 1	1	15
24	COLLINS, Carter		0-2	0-1	0-0	0	0	0	1	0	2	0	- 1	2	4
32	REIGEL, Rusty		2-3	2-2	0-0	1	2	3	5	6	1	1	0	0	17
	Team					0	0	0							
	Totals	Ī	26-64	14-33	9-10	4	19	23	21	75	19	7	4	7	200

FG % 1st Half: 14-34 41.2% 2nd half: 12-30 40.0% 3FG % 1st Half: 7-17 41.2% 2nd half: 7-16 43.8% FT % 1st Half: 2-2 100.0% 2nd half: 7-8 87.5% Game: 26-64 Game: 14-33 Game: 9-10

Officials: Ron Groover, Ted Valentine and Lee Cassell Technical fouls: North Carolina-None. Davidson-None. Attendance: 11395

Score by periods 1st 2nd Total North Carolina Davidson 43 42 **85** 37 38 **75** 

Last FG - NC 2nd-02:07, DAV 2nd-00:00. Largest lead - NC by 18 2nd-06:17, DAV by 7 1st-14:06. NC led for 29:09. DAV led for 09:25. Game was tied for 01:26.

### GAME #7 DAVIDSON 74 - VMI 51

Official Basketball Box Score -- Game Totals -- Final Statistics VMI vs Davidson 12/05/17 7:00 PM at Davidson, N.C. -- John M. Belk Arena

### VMI 51 • 4-4

			Total	3-Ptr		Re	boun	ds .							
##	Player		FG-FGA	FG-FGA	FT-FTA	Off	Def	Tot	PF	TP	Α	TO	Blk	StI	Min
01	Keith Smith	*	0-3	0-0	1-2	0	1	1	1	1	5	2	0	2	19
02	Garrett Gilkeson		4-8	2-5	0-0	0	- 1	1	1	10	- 1	0	0	1	17
23	Bubba Parham		4-9	2-2	0-0	0	4	4	- 1	10	0	3	0	- 1	26
24	Will Miller		0-1	0-1	0-0	0	- 1	1	3	0	0	- 1	0	0	14
25	Tyler Creammer		1-2	0-0	0-0	0	6	6	2	2	- 1	2	1	- 1	20
00	Austin Vereen		4-9	1-4	3-4	- 1	3	4	2	12	0	0	0	0	24
03	Tragen Fahl		0-0	0-0	0-0	0	0	0	0	0	0	0	0	0	1
04	Fred Iruafemi		1-2	0-0	0-0	- 1	3	4	2	2	- 1	0	0	0	18
05	Greg Parham		1-4	0-2	0-0	1	0	1	2	2	- 1	3	1	1	20
11	Jordan Ratliffe		2-4	1-2	0-0	0	2	2	0	5	- 1	2	0	1	12
12	Ta'Vonne Bond		0-0	0-0	0-0	0	0	0	0	0	0	0	0	0	2
15	Myles Lewis		0-2	0-1	0-0	0	2	2	2	0	0	2	- 1	0	8
31	Sarju Patel		2-6	1-3	2-2	0	1	1	3	7	- 1	1	0	0	19
	Team					0	3	3				_ 1			
	Totals		19-50	7-20	6-8	3	27	30	19	51	11	17	3	7	200
	BFG % 1st Half: 5-12 4	1.7% 2n	d half: 2	20 40.0 9-8 25.0 i-8 75.0	0% Gar	ne:	19-50 7-20 6-8	3	8.0% 5.0% 5.0%						Deadball lebounds 2

### Davidson 74 · 4-3

				Total	3-Ptr		Re	boun	ds .							
4	#	Player		FG-FGA	FG-FGA	FT-FTA	Off	Def	Tot	PF	TP	Α	TO	Blk	Stl	Min
-	03	GUDMUNDSSON, Jon Ax.	*	5-10	2-5	10-12	1	6	7	0	22	2	1	0	4	35
1	15	MICHELSEN, Oskar	*	1-3	0-0	0-1	2	0	2	1	2	- 1	1	0	0	13
2	20	PRITCHETT, KiShawn	*	2-5	1-4	3-3	3	4	7	0	8	4	2	0	0	25
2	23	ALDRIDGE, Peyton	*	7-18	2-5	4-5	2	5	7	1	20	7	1	0	- 1	37
3	31	GRADY, Kellan	*	5-13	1-6	0-0	0	6	6	4	11	3	0	0	1	38
(	00	KOVACEVIC, Dusan		0-2	0-0	0-0	0	0	0	0	0	0	0	0	0	3
2	22	MAGARITY, Will		3-4	2-3	0-0	0	- 1	1	0	8	0	0	- 1	1	17
2	24	COLLINS, Carter		0-1	0-1	0-0	0	- 1	1	0	0	0	2	0	0	4
3	32	REIGEL, Rusty		1-3	1-2	0-0	1	2	3	3	3	0	2	0	1	28
		Team					1	3	4							
		Totals		24-59	9-26	17-21	10	28	38	9	74	17	9	1	8	200
	31	FG % 1st Half: 6-15 40.0%	2n	d half: 3	-32 40.6 -11 27.3 -14 78.6	3% Gar	ne:	24-59 9-26 17-21	3	0.7% 4.6% 1.0%						Deadball lebounds 2

Officials: Tim Nestor, Brent Hampton, Greg Evans Technical fouls: VMI-None. Davidson-None. Attendance:

Score by periods	1st	2nd	Total
VMI	27	24	51
Davidson	34	40	74

Score tied - 1 time. Lead changed - 1 time

Virginia 80 • 9-1

GAM	E #8
VIRGINIA 80 -	DAVIDSON 60

Official Basketball Box Score -- Game Totals -- Final Statistics Davidson vs Virginia 12/16/17 2 p.m. at Charlottesville, Va. (JPJ)

### Davidson 60 • 4-4

υa	Viuson 60 • 4-4														
			Total	3-Ptr		Rel	boun	ıds .							
##	Player		FG-FGA	FG-FGA	FT-FTA	Off	Def	Tot	PF	TP	Α	TO	Blk	Stl	Min
15	MICHELSEN, Oskar	f	5-8	2-5	0-0	1	3	4	1	12	1	0	0	0	23
23	ALDRIDGE, Peyton	f	7-15	3-7	3-4	1	4	5	3	20	2	5	0	1	38
03	GUDMUNDSSON, Jon A	g	5-10	1-6	0-1	0	2	2	2	11	6	4	0	1	35
20	PRITCHETT, KiShawn	g	2-5	0-1	0-0	0	1	1	1	4	2	2	3	0	18
31	GRADY, Kellan	g	1-5	1-4	0-0	0	5	5	1	3	2	1	1	1	34
22	MAGARITY, Will		1-3	0-1	0-0	0	2	2	1	2	0	1	1	0	18
24	COLLINS, Carter		1-2	0-1	0-0	1	0	1	4	2	0	0	0	0	11
25	JONES, Bates		0-0	0-0	0-0	0	1	1	1	0	0	0	0	0	1
32	REIGEL, Rusty		2-2	1-1	1-2	1	2	3	4	6	1	0	0	0	22
	Team					0	4	4							
	Totals		24-50	8-26	4-7	4	24	28	18	60	14	13	5	3	200

FG % 1st Half: 11-22 50.0% 2nd half: 13-28 46.4% Game: 24-50 48.0% 3FG % 1st Half: 5-13 38.5% 2nd half: 3-13 23.1% Game: 8-26 30.8% FT % 1st Half: 2-2 10.00 2nd half: 2-5 40.0% Game: 4-7 57.1%

			Total	3-Ptr		Rel	ooun	ds							
##	Player		FG-FGA	FG-FGA	FT-FTA	Off	Def	Tot	PF	TP	Α	TO	Blk	Stl	Min
21	Isaiah Wilkins	f	3-7	0-1	2-2	3	5	8	2	8	1	1	0	2	34
33	Jack Salt	c	1-1	0-0	0-2	0	3	3	2	2	2	0	0	0	27
00	Devon Hall	9	7-12	4-6	2-2	0	5	5	3	20	5	2	1	0	33
05	Kyle Guy	g	6-13	3-4	4-4	1	2	3	0	19	1	0	0	0	35
11		9	1-5	0-1	0-0	0	1	1	3	2	1	0	0	1	17
02	Justice Bartley		0-0	0-0	1-2	1	0	1	0	1	0	1	0	0	1
10	Trevon Gross Jr.	Т	0-0	0-0	0-0	0	1	1	0	0	0	0	0	0	1
12	De'Andre Hunter	-1	1-3	0-1	0-0	1	0	1	0	2	1	0	0	0	7
23	Nigel Johnson	Т	7-10	3-4	5-6	0	3	3	0	22	3	2	0	4	26
24	Marco Anthony		0-0	0-0	0-0	0	0	0	0	0	0	0	0	0	1
25	Mamadi Diakite	Т	2-3	0-0	0-1	0	4	4	3	4	0	0	0	0	15
30	Jay Huff		0-1	0-1	0-0	0	0	0	0	0	0	0	0	0	2
45	Austin Katstra	Т	0-1	0-1	0-0	0	0	0	1	0	0	0	0	0	1
	Team					2	0	2							
	Totals	Т	28-56	10-19	14-19	8	24	32	14	80	14	6	1	7	200

FG % 1st Half: 14-31 45.2% 2nd half: 14-25 56.0% Game: 28-56 50.0% 3FG % 1st Half: 5-9 55.6% 2nd half: 5-10 50.0% Game: 10-19 52.6% FT % 1st Half: 4-5 80.0% 2nd half: 10-14 71.4% Game: 14-19 73.7% Deadball Rebounds 1

Officials: Ron Groover, Bill Covington, Jr., Jeremy Mosier Technical fouls: Davidson-None. Virginia-None. Attendance: 13910

Score by periods	1st	2nd	Total
Davidson	29	31	60
Virginia	37	13	80

Last FG - DAV 2nd-00:36, VA 2nd-01:41. Largest lead - DAV by 8 1st-11:54, VA by 21 2nd-05:08. DAV led for 11:54. VA led for 23:47. Game was tied for 04:10.

Score tied - 4 times. Lead changed - 3 times.

### GAME #9 **NEW MEXICO STATE 69 - DAVIDSON 68**

Official Basketball Box Score -- Game Totals -- Final Statistics Davidson vs New Mexico State 12/22/17 6:00 p.m. at Stan Sheriff Center - Honolulu, HI

### Davidson 68 • 4-5

			Total	3-Ptr		Rel	ooun	ıds							
##	Player		FG-FGA	FG-FGA	FT-FTA	Off	Def	Tot	PF	TP	Α	TO	Blk	StI	Min
03	GUDMUNDSSON, Jon A	*	3-9	1-5	4-6	0	9	9	2	11	5	3	0	2	40
15	MICHELSEN, Oskar	*	2-2	2-2	0-0	1	0	1	4	6	1	0	0	0	13
20	PRITCHETT, KiShawn	*	1-3	0-1	4-4	0	3	3	0	6	4	3	1	0	30
23	ALDRIDGE, Peyton	*	10-21	1-6	5-5	0	5	5	3	26	1	2	1	0	38
31	GRADY, Kellan	*	3-8	2-4	0-0	1	2	3	1	8	1	3	0	0	36
22	MAGARITY, Will		4-6	0-2	0-0	1	2	3	2	8	0	2	2	0	23
24	COLLINS, Carter		0-1	0-0	0-0	0	0	0	1	0	0	0	0	0	3
32	REIGEL, Rusty		1-1	1-1	0-0	1	3	4	0	3	2	0	0	0	17
	Team					1	0	1				1			
	Totals		24-51	7-21	13-15	5	24	29	13	68	14	14	4	2	200

FG % 1st Half: 10-26 88.5% 2nd half: 14-25 56.0% Game: 24-51 47.1% 3FG % 1st Half: 5-14 35.7% 2nd half: 2-7 28.6% Game: 7-21 33.3% FT % 1st Half: 2-3 66.7% 2nd half: 11-12 91.7% Game: 13-15 86.7% Deadball Rebounds 3,1

### New Mexico State 69 • 10-2

##	Player	FG-FGA	FG-FGA	FT-FTA	Off	Def	Tot	PF	TP	Α	TO	Blk	Stl	Min
10	Jones, Jemerrio *	4-7	0-2	0-0	3	2	5	4	8	2	1	1	1	18
11	Wilkins, Johnathon	1-6	0-1	0-0	0	1	1	1	2	1	1	0	0	11
12	Harris, AJ *	5-13	1-4	1-1	0	0	0	0	12	2	1	0	1	32
13	N'Dir, Sidy	4-9	1-5	0-0	0	2	2	1	9	0	1	0	2	28
23	Lofton, Zach *	4-13	0-4	2-2	2	6	8	1	10	2	2	0	2	37
00	Jones, Keyon	5-6	3-4	0-1	0	4	4	4	13	2	0	0	1	20
01	Buchanan, Shunn	0-0	0-0	0-0	0	1	1	1	0	0	2	0	0	8
22	Chuha, Eli	5-7	2-3	1-2	5	3	8	0	13	3	1	0	0	26
35	McCants, Johnny	1-7	0-0	0-0	4	1	5	2	2	0	2	1	2	20
	Team				0	1	1							
	Totals	29-68	7-23	4-6	14	21	35	14	69	12	11	2	9	200

Rebounds

FG % 1st Half: 15-33 45.5% 2nd half: 14-35 40.0% Game: 29-68 42.6% 3FG % 1st Half: 4-11 36.4% 2nd half: 3-12 25.0% Game: 7-23 30.4% FT % 1st Half: 1-1 100.0 2nd half: 3-5 60.0% Game: 4-6 66.7%

Total 3-Ptr

Officials: Tony Padilla, Jason Baker, Tyler Kumpf Technical fouls: Davidson-None. New Mexico State-None. Attendance: Hawaiian Airlines Diamond Head Classic 1st Round

Score by periods	1st	2nd	Total
Davidson	27	41	68
New Mexico State	35	34	69

Last FG - DAV 2nd-00:21, NMSU 2nd-00:08. Largest lead - DAV by 7 2nd-08:00, NMSU by 12 2nd-19:05. DAV led for 13:19. NMSU led for 24:24. Game was tied for 02:16.

	In	Off	2nd	Fast	
Points	Paint	T/O	Chance	Break	Bench
DAV	28	12	0	2	11
NMSU	36	15	14	4	28

Score tied - 2 times. Lead changed - 8 times.

### **GAME #10** HAWAII 79 - DAVIDSON 71

Official Basketball Box Score -- Game Totals -- Final Statistics

Davidson vs Hawai'i 12/23/17 7:30 p.m. at Stan Sheriff Center - Honolulu, HI

### Davidson 71 • 4-6

			lotai	3-Ptr		Kei	boun	as							
##	Player		FG-FGA	FG-FGA	FT-FTA	Off	Def	Tot	PF	TP	Α	TO	Blk	Stl	Min
03	GUDMUNDSSON, Jon A	*	3-8	1-1	6-7	2	3	5	4	13	5	4	0	1	35
15	MICHELSEN, Oskar	*	1-4	1-3	0-3	1	2	3	4	3	0	0	1	0	17
20	PRITCHETT, KiShawn	*	2-4	1-2	0-0	0	2	2	3	5	2	1	0	1	23
23	ALDRIDGE, Peyton	*	8-23	2-10	8-9	4	3	7	3	26	3	5	0	0	40-
31	GRADY, Kellan	*	7-14	2-6	0-1	1	4	5	4	16	1	0	0	0	34
22	MAGARITY, Will		0-5	0-1	0-0	2	3	5	3	0	0	1	0	1	18
24	COLLINS, Carter		0-0	0-0	0-0	0	0	0	1	0	1	0	0	0	6
32	REIGEL, Rusty		3-5	2-4	0-0	0	2	2	1	8	2	1	0	2	27
	Team					3	3	6							
	Totals		24-63	9-27	14-20	13	22	35	23	71	14	12	1	5	200

FG % 1st Half: 12-36 33.3% 2nd half: 12-27 44.4% Game: 24-63 38.1% 3FG % 1st Half: 4-15 26.7% 2nd half: 5-12 41.7% Game: 9-27 33.3% FT % 1st Half: 4-5 80.0% 2nd half: 10-15 66.7% Game: 14-20 70.0%

### Hawai'i 79 • 8-3

	Wai i / J v O J														
			Total	3-Ptr		Rel	boun	ıds							
##	Player		FG-FGA	FG-FGA	FT-FTA	Off	Def	Tot	PF	TP	Α	TO	Blk	Stl	Min
00	Green, Leland	*	4-12	3-8	0-2	0	5	5	1	11	1	0	0	1	33
01	Buggs, Drew	*	3-4	0-1	0-1	3	2	5	1	6	6	2	0	1	33
13	Thomas, Mike	*	0-3	0-0	0-0	1	1	2	5	0	0	1	0	0	8
21	Johnson, Gibson	*	8-11	0-0	3-3	4	3	7	3	19	2	1	3	1	36
23	Drammeh, Sheriff	*	6-14	1-7	9-13	0	7	7	2	22	4	4	0	0	37
02	Stepteau, Brocke		2-4	1-3	4-4	1	4	5	3	9	1	1	0	0	15
04	Thomas, Brandon		0-1	0-1	0-0	0	0	0	1	0	0	0	0	0	2
12	Purchase, Jack		4-8	2-5	0-0	0	1	1	4	10	2	2	1	2	26
15	Flaisher, Ido		0-1	0-0	0-0	1	1	2	0	0	0	0	0	0	4
32	Avea, Samuta		0-0	0-0	2-2	1	1	2	1	2	0	0	0	0	6
	Team					0	3	3							
	Totals		27-58	7-25	18-25	11	28	39	21	79	16	11	4	5	200

FG % 1st Half: 15-29 51.7% 2nd half: 12-29 41.4% Game: 27-58 46.6% 3FG % 1st Half: 5-15 33.3% 2nd half: 2-10 20.0% Game: 7-25 28.0% FT % 1st Half: 5-9 55.6% 2nd half: 13-16 81.3% Game: 18-25 72.0% Deadball Rebounds

Officials: Darron George, Tommy Short, Bart Lenox Technical fouls: Davidson-None. Hawai'i-None. Attendance: 5946 Hawaiian Airlines Diamond Head Classic Consolation Bracket

Score by periods	1st	2nd	Total
Davidson	32	39	71
Hawai'i	40	39	79

Last FG - DAV 2nd-00:16, UH 2nd-01:22. Largest lead - DAV by 3 1st-18:14, UH by 15 1st-08:55. DAV led for 01:54. UH led for 37:18. Game was tied for 00:48.

Off 2nd Fast T/O Chance Break Bench 15 7 0 8 18 12 4 21

Score tied - 2 times. Lead changed - 1 time.

### **GAME #11 DAVIDSON 91 - AKRON 78**

Rebounds

Official Basketball Box Score -- Game Totals -- Final Statistics Akron vs Davidson 12/25/17 7:30 a.m. at Stan Sheriff Center - Honolulu, HI

Total 3-Ptr

### Akron 78 • 6-5

			. I Ottai				Journ	ius .								
##	Player		FG-FGA	FG-FGA	FT-FTA	Off	Def	Tot	PF	TP	Α	TO	Blk	Stl	Min	
03	UTOMI, Daniel	f	7-15	4-10	4-5	2	7	9	1	22	2	1	1	1	37	
22	OLOJAKPOKE, Emmanu	f	1-3	0-0	0-1	1	0	1	4	2	0	0	0	0	20	
00	IVEY, Jimond	g	8-11	5-8	4-4	0	4	4	4	25	7	6	0	2	36	
04	DUVIVIER, Malcolm	g	8-16	5-12	0-0	0	2	2	3	21	2	3	0	1	33	
20	PARRISH, Eric	g	1-2	0-1	1-2	0	2	2	0	3	0	1	0	0	19	
05	EUBANKS, Craig		0-0	0-0	0-0	0	0	0	0	0	0	0	0	0	3	
11	COTTON, Virshon		0-2	0-2	2-2	0	1	1	1	2	2	2	0	0	16	
12	MCINTYRE, Marquelle		0-0	0-0	0-0	0	0	0	0	0	0	0	0	0	1	
14	GBADEBO, Sina		0-0	0-0	0-0	0	0	0	0	0	0	0	0	0	1	
23	SAYLES, Jaden		0-0	0-0	2-2	0	3	3	2	2	1	1	0	0	17	
24	PATTON, Torrey		0-1	0-1	1-2	0	2	2	1	1	0	1	0	0	13	
25	SMITH, Lucas		0-1	0-1	0-0	0	1	1	0	0	0	0	0	0	1	
44	KOSTELAC, Mark		0-0	0-0	0-0	0	0	0	1	0	0	0	0	0	3	
	Team					1	2	3								
	Totals		25-51	14-35	14-18	4	24	28	17	78	14	15	1	4	200	

FG % 1st Half: 12-25 48.0% 2nd half: 13-26 50.0% Game: 25-51 49.0% 3FG % 1st Half: 6-16 37.5% 2nd half: 8-19 42.1% Game: 14-35 40.0% FT % 1st Half: 4-6 66.7% 2nd half: 10-12 83.3% Game: 14-18 77.8% Deadball

### Davidson 91 • 5-6

Da	Viusuii 91 • 5-0														
			Total	3-Ptr		Rel	boun	ds .							
##	Player		FG-FGA	FG-FGA	FT-FTA	Off	Def	Tot	PF	TP	Α	TO	Blk	Stl	Min
15	MICHELSEN, Oskar	f	3-5	1-3	4-4	0	2	2	5	11	1	1	0	1	21
23	ALDRIDGE, Peyton	f	7-14	0-2	2-3	1	6	7	2	16	5	0	1	1	40
03	GUDMUNDSSON, Jon A	g	2-10	2-6	3-4	1	7	8	3	9	8	2	0	3	27
20	PRITCHETT, KiShawn	g	5-8	2-3	2-2	1	2	3	0	14	4	0	0	0	33
31	GRADY, Kellan	g	12-19	5-9	1-2	1	2	3	2	30	1	0	0	0	39
22	MAGARITY, Will		2-3	1-2	0-0	0	1	1	3	5	0	1	0	0	19
24	COLLINS, Carter		0-0	0-0	0-0	0	1	1	0	0	0	0	0	0	1
25	JONES, Bates		0-0	0-0	0-0	0	0	0	0	0	0	0	0	0	1
32	REIGEL, Rusty		2-3	2-3	0-0	0	3	3	2	6	2	2	1	0	19
	Team					0	1	1							
	Totals		33-62	13-28	12-15	4	25	29	17	91	21	6	2	5	200

FG % 1st Half: 16-34 48.5% 2nd half: 17-29 58.6% Game: 33-62 53.2% 3FG % 1st Half: 6-17 35.3% 2nd half: 7-11 63.6% Game: 13-28 46.4% FT % 1st Half: 1-3 33.3% 2nd half: 11-12 91.7% Game: 12-15 80.0%

Officials: Chris Beaver, Todd Apo, Nate Harris Technical fouls: Akron-None. Davidson-None. Attendance: Hawaiian Airlines Diamond Head Classic 7th Place Game

 Score by periods
 1st
 2nd
 Total

 Akron
 34
 44
 78

 Davidson
 39
 52
 91

Score tied - 5 times. Lead changed - 7 times.

### **GAME #12 RICHMOND 69 - DAVIDSON 58**

Official Basketball Box Score -- Game Totals -- Final Statistics Davidson vs RICHMOND 12/30/17 4:30 p.m. at Richmond, Va. (Robins Center)

### Davidson 58 • 5-7 (0-1)

Davidson 58 • 5-7 (0-1)															
			Total	3-Ptr		Rel	boun	ds							
##	Player		FG-FGA	FG-FGA	FT-FTA	Off	Def	Tot	PF	TP	Α	TO	Blk	Stl	Min
15	MICHELSEN, Oskar	f	1-2	1-2	0-0	2	8	10	4	3	0	0	1	0	26
23	ALDRIDGE, Peyton	f	4-15	0-5	5-6	1	8	9	0	13	3	2	1	0	40
03	GUDMUNDSSON, Jon A	g	2-10	1-5	2-2	0	5	5	2	7	1	2	0	0	40
20	PRITCHETT, KiShawn	g	1-5	0-4	0-0	1	1	2	3	2	3	1	0	0	23
31	GRADY, Kellan	g	9-17	4-7	3-4	0	1	1	4	25	1	0	0	0	35
02	WATKINS, Jordan		2-2	1-1	0-0	0	2	2	1	5	0	1	0	1	11
22	MAGARITY, Will		1-3	1-2	0-0	0	1	1	3	3	0	1	0	0	9
32	REIGEL, Rusty		0-1	0-1	0-0	1	0	1	1	0	2	1	0	0	16
	Team					0	0	0							
	Totals		20-55	8-27	10-12	5	26	31	18	58	10	8	2	1	200

FG % 1st Half: 11-27 40.7% 2nd half: 9-28 32.1% Game: 20-55 36.4% 3FG % 1st Half: 5-13 38.5% 2nd half: 3-14 21.4% Game: 8-27 29.6% FT% 1st Half: 2-2 10.00 2nd half: 8-10 80.0% Game: 10-12 83.0%

## RICHMOND 69 • 3-10 (1-0) Total 3-Ptr

			Total	3-Ptr		Re	boun	ıds į							
##	Player		FG-FGA	FG-FGA	FT-FTA	Off	Def	Tot	PF	TP	Α	TO	Blk	Stl	Min
33	GOLDEN, Grant	f	4-11	0-2	4-4	1	9	10	3	12	1	1	1	0	29
00	GILYARD, Jacob	g	1-6	0-3	5-6	1	4	5	2	7	2	0	0	1	37
02	FORE, Khwan	g	4-6	0-1	4-6	0	1	1	2	12	2	2	0	1	34
05	SHEROD, Nick	g	7-10	4-6	4-4	0	9	9	3	22	1	1	0	1	33
11	BUCKINGHAM, De'Mont	g	4-10	1-4	3-6	1	5	6	1	12	0	2	0	0	30
01	KIRBY, Joe		0-1	0-1	0-0	0	0	0	0	0	0	0	0	0	2
04	CAYO, Nathan		0-1	0-0	1-2	0	2	2	2	1	0	1	1	0	12
13	STANSBURY, Solly		0-0	0-0	0-0	0	1	1	1	0	0	0	0	0	9
32	JOHNSON, Julius		1-2	1-2	0-0	0	1	1	1	3	0	0	0	0	14
	Team					0	0	0							
	Totals		21-47	6-19	21-28	3	32	35	15	69	6	7	2	3	200

FG % 1st Half: 9-25 36.0% 2nd half: 12-22 54.5% Game: 21-47 47.7% 3FG % 1st Half: 3-12 25.0% 2nd half: 3-7 42.9% Game: 6-19 31.6% FT % 1st Half: 4-7 57.1% 2nd half: 17-21 81.0% Game: 21-28 75.0%

Officials: Mark Schnur, Scott Arbogast, Rick Crawford Technical fouls: Davidson-None. RICHMOND-None. Attendance: 6560

Score by periods	1st	2nd	Total
Davidson	29	29	58
RICHMOND	25	44	69

Last FG - DAV 2nd-00:12, RICHMOND 2nd-02:52. Largest lead - DAV by 5 1st-18:34, RICHMOND by 14 2nd-00:44. DAV led for 17:14. RICHMOND led for 16:35. Game was tied for 06:10.

Points Paint DAV 20 RICHMO 28 Off 2nd Fast T/O Chance Break Bench 9 3 0 8 7 6 0 4

Score tied - 5 times. Lead changed - 5 times.

# GAME #13 DAVIDSON 54 - SAINT LOUIS 51

Official Basketball Box Score -- Game Totals -- Final Statistics Saint Louis vs Davidson 01/03/18 7:00 PM at Davidson, N.C. -- John M. Belk Arena

Saint Louis 51 • 7-8, 0-2 A-10

		Total	3-Ptr		Re	boun	ds .							
##	Player	FG-FGA	FG-FGA	FT-FTA	Off	Def	Tot	PF	TP	Α	TO	Blk	StI	Min
00	GOODWIN, Jordan *	3-8	1-2	0-0	0	5	5	2	7	2	4	0	3	33
03	BESS, Javon *	2-7	0-2	3-6	1	5	6	2	7	0	2	0	0	31
05	ROBY, Davell *	3-7	3-5	2-4	1	6	7	2	11	2	1	0	- 1	39
20	JOHNSON, Jalen *	3-7	2-5	1-2	2	2	4	3	9	- 1	- 1	0	2	34
22	FRENCH, Hasahn *	4-8	0-0	0-3	3	3	6	4	8	- 1	5	1	0	35
01	FOREMAN, D.J.	0-0	0-0	2-2	1	0	1	0	2	0	- 1	0	0	2
24	HINES, Aaron	2-8	1-5	2-2	0	0	0	2	7	3	2	0	2	20
25	ANTHONY, Rashed	0-0	0-0	0-0	0	0	0	1	0	0	0	0	0	6
	Team				1	- 1	2							
	Totals	17-45	7-19	10-19	9	22	31	16	51	9	16	- 1	8	200

Davidson 54 • 6-7, 1-1 A-10

			TOTAL	. o-ru		ne	DOUIT	us .							
##	Player		FG-FGA	FG-FGA	FT-FTA	Off	Def	Tot	PF	TP	Α	TO	Blk	Stl	Min
03	GUDMUNDSSON, Jon Ax.	*	2-11	1-7	2-4	1	7	8	2	7	2	3	0	0	38
15	MICHELSEN, Oskar	*	1-3	1-3	0-0	0	2	2	1	3	0	2	0	2	20
20	PRITCHETT, KiShawn	*	0-1	0-1	0-0	0	- 1	1	4	0	10	4	0	- 1	27
23	ALDRIDGE, Peyton	*	7-12	1-3	6-6	2	5	7	2	21	0	0	0	0	34
31	GRADY, Kellan	*	7-14	0-5	0-0	0	3	3	2	14	- 1	2	- 1	4	40-
02	WATKINS, Jordan		0-0	0-0	0-0	0	0	0	0	0	0	- 1	0	0	3
22	MAGARITY, Will		4-6	1-3	0-0	2	3	5	3	9	0	1	0	0	25
25	JONES, Bates		0-0	0-0	0-0	0	0	0	0	0	0	0	0	0	0+
32	REIGEL, Rusty		0-1	0-1	0-0	0	- 1	1	1	0	- 1	1	0	0	13
	Team					1	2	3							
	Totals		21-48	4-23	8-10	6	24	30	15	54	14	14	1	7	200

FG % 1st Half: 8-25 32.0% 2nd half: 13-23 56.5% Game: 21-48 43.8% Deadball 3FG % 1st Half: 0-12 0.0% 2nd half: 4-11 36.4% Game: 4-23 17.4% Rebounds FT% 1st Half: 6-6 10.0% 2nd half: 2-4 50.0% Game: 8-10 80.0% 1

Officials: Ray Natili, Tim Comer, Justin Porterfield Technical fouls: Saint Louis-None. Davidson-None. Attendance: 3140

Score by periods	1st	2nd	Total
Saint Louis	33	18	51
Davidson	22	32	54

Last FG - SLU 2nd-11:15, DAV 2nd-00:23. Largest lead - SLU by 11 1st-00:17, DAV by 6 1st-17:14. SLU led for 25:15. DAV led for 12:24. Game was tied for 02:21.

	In	Off	2nd	Fast	
Points	Paint	T/O	Chance	Break	Bench
SLU	18	9	6	6	9
DAV	24	9	6	2	9

Score tied - 2 times. Lead changed - 4 times.

### **GAME #14**

### **DAVIDSON 86 - GEORGE MASON 59**

Official Basketball Box Score -- Game Totals -- Final Statistics Davidson vs George Mason 01/07/18 Noon at Fairfax, Va. (EagleBank Arena)

Davidson 86 • 7-7, 2-1

				. Total	3-Ptr		Rel	ooun	ıds ˌ							
_	##	Player		FG-FGA	FG-FGA	FT-FTA	Off	Def	Tot	PF	TP	Α	TO	Blk	Stl	Min
	23	ALDRIDGE, Peyton	f	7-14	1-3	2-3	3	4	7	1	17	3	1	3	0	35
	03	GUDMUNDSSON, Jon A	g	9-14	4-6	2-2	1	7	8	1	24	3	0	0	4	35
	15	MICHELSEN, Oskar	g	0-2	0-2	0-0	0	1	1	4	0	1	1	0	0	19
	20	PRITCHETT, KiShawn	g	6-7	2-3	1-1	0	3	3	0	15	2	3	0	1	25
	31	GRADY, Kellan	g	7-13	1-5	0-0	1	2	3	0	15	1	0	0	0	33
	02	WATKINS, Jordan		1-1	1-1	0-0	0	1	1	0	3	1	0	0	1	7
	04	FREUNDLICH, Cal		0-0	0-0	0-0	0	0	0	0	0	0	0	0	0	1
	05	WYNTER, Malcolm		0-0	0-0	0-0	0	0	0	0	0	0	0	0	0	1
	14	BROWN, Michael		0-0	0-0	0-0	0	0	0	0	0	0	0	0	0	1
	22	MAGARITY, Will		3-5	1-2	0-0	0	4	4	1	7	1	0	0	1	18
	24	COLLINS, Carter		0-1	0-0	0-0	0	0	0	0	0	0	0	0	0	3
	25	JONES, Bates		1-2	0-1	0-0	1	0	1	0	2	1	1	0	0	3
	32	REIGEL, Rusty		1-4	1-3	0-0	1	3	4	2	3	2	0	0	1	19
		Team					1	2	3				1			
		Totals		35-63	11-26	5-6	8	27	35	9	86	15	7	3	8	200

FG % 1st Half: 18-32 56.3% 2nd half: 17-31 54.8% Game: 35-63 55.6% Deadball 3FG % 1st Half: 61-4 42.9% 2nd half: 51-2 41.7% Game: 11-26 42.3% Rebounds FT% 1st Half: 3-4 75.0% 2nd half: 2-2 100.6 Game: 5-6 83.3% 0

George Mason 59 • 7-9, 1-2

		Total	3-Ptr		Reb	oun	ds .							
##	Player	FG-FGA	FG-FGA	FT-FTA	Off	Def	Tot	PF	TP	Α	TO	Blk	Stl	Min
00	MAR, Goanar	1-4	1-3	0-0	1	2	3	3	3	1	2	0	0	32
33	CALIXTE, Greg	3-4	0-0	1-2	1	4	5	1	7	2	2	0	1	29
01	KIER, Justin	1-7	0-1	0-0	0	5	5	1	2	3	1	1	0	33
04	LIVINGSTON II, Otis	7-12	4-5	2-4	0	3	3	2	20	3	4	0	0	33
05	GRAYER, Jaire	4-9	3-6	0-0	0	2	2	1	11	0	1	1	0	25
12	WILSON, AJ	3-6	0-1	0-0	2	0	2	1	6	0	2	3	0	15
23	GREENE, Javon	2-7	1-4	0-0	0	2	2	0	5	1	0	0	0	16
32	BOYD, Ian	2-5	1-2	0-0	0	0	0	0	5	2	2	0	0	17
	Team				1	3	4							
	Totals	23-54	10-22	3-6	5	21	26	9	59	12	14	5	1	200

FG % 1st Half: 10-24 41.7% 2nd half: 13-30 43.3% Game: 23-54 42.6% Deadball 3FG % 1st Half: 6-12 50.0% 2nd half: 4-10 40.0% Game: 10-22 45.5% Rebounds FT % 1st Half: 1-1 10.00 2nd half: 2-5 40.0% Game: 3-6 50.0% 2

Officials: Ed Corbett, Roger Ayers, Pat Driscoll Technical fouls: Davidson-None. George Mason-None. Attendance: 3023

Score by periods	1st	2nd	Total
Davidson	45	41	86
George Mason	27	32	59

Last FG - DAV 2nd-00:09, MASON 2nd-00:36. Largest lead - DAV by 32 2nd-03:16, MASON by 5 1st-16:15. DAV led for 34:14. MASON led for 02:53. Game was tied for 02:53. | In Off | 2nd Fast | Points | Paint | T/O | Chance Break | Bench | DAV | 42 | 21 | 5 | 6 | 15 | MASON | 24 | 5 | 6 | 2 | 16 |

Score tied - 2 times. Lead changed - 1 time.

# GAME #15 DAVIDSON 72 - GEORGE WASHINGTON 45

Rebounds

Official Basketball Box Score -- Game Totals -- Final Statistics George Washington vs Davidson 01/10/18 7:00 PM at Davidson, N.C. -- John M. Belk Arena

George Washington 45 ● 8-9, 1-3 A-10
Total 3-Ptr

##	Player		FG-FGA	FG-FGA	FT-FTA	Off	Def	Tot	PF	TP	Α	TO	Blk	Stl	Min
01	NOLAN JR, Terry	*	3-7	3-5	1-2	1	1	2	4	10	2	1	0	0	32
03	BOLDEN, Jair	*	2-12	1-8	0-0	0	2	2	3	5	2	4	0	0	34
10	STEEVES, Patrick	*	1-4	0-0	0-0	3	1	4	1	2	1	2	0	1	23
12	WATANABE, Yuta	*	5-12	1-4	1-2	0	5	5	1	12	2	3	2	1	37
35	ZEIGLER, Bo	*	3-3	0-0	1-2	1	1	2	2	7	0	1	3	0	18
00	MAZZULLA, Justin		2-4	0-1	0-1	1	1	2	2	4	1	0	0	0	22
04	WILLIAMS, Justin		0-2	0-1	1-2	2	0	2	1	1	0	0	0	0	5
05	MITOLA, Adam		0-1	0-1	0-0	0	0	0	0	0	2	1	0	0	5
11	TORO, Arnaldo		1-4	0-0	0-0	1	2	3	1	2	0	0	0	0	15
14	JACK, Maceo		0-3	0-2	0-0	0	0	0	0	0	2	0	0	0	6
21	SASSER, Luke		0-0	0-0	0-0	0	0	0	0	0	0	0	0	0	1
32	LANGARICA, Javier		0-0	0-0	2-2	0	1	1	0	2	0	0	0	0	2
	Team					2	2	4							
	Totals		17-52	5-22	6-11	11	16	27	15	45	12	12	5	2	200

 Totals
 | 17-52 | 5-22 | 6-11 | 11 16 27 | 15 45 | 12 12 5 2 | 200

 FG % 1st Half:
 7-22 | 31.8% 2nd half:
 10-30 33.3% Game:
 17-52 | 32.7% Same:
 10-30 32.3% Game:
 23.7% Same:
 10-30 32.3% Same

Davidson 72 • 8-7, 3-1 A-10

			Total	3-Ptr		Reb	oun	ids .							
##	Player		FG-FGA	FG-FGA	FT-FTA	Off	Def	Tot	PF	TP	Α	TO	Blk	Stl	Min
03	GUDMUNDSSON, Jon Ax.	*	6-12	1-4	1-1	1	8	9	1	14	3	0	0	2	35
15	MICHELSEN, Oskar	*	1-2	0-1	0-0	1	1	2	0	2	0	0	0	1	13
20	PRITCHETT, KiShawn	*	5-7	1-1	0-0	1	2	3	3	11	2	1	0	2	24
23	ALDRIDGE, Peyton	*	6-14	1-5	2-2	0	6	6	3	15	4	3	0	1	37
31	GRADY, Kellan	*	7-13	1-3	4-5	2	2	4	3	19	0	0	0	1	34
02	WATKINS, Jordan		0-0	0-0	0-0	0	0	0	0	0	1	0	0	0	6
04	FREUNDLICH, Cal		0-0	0-0	1-2	0	1	1	0	1	0	0	0	0	1
05	WYNTER, Malcolm		0-0	0-0	0-0	0	0	0	0	0	0	0	0	0	2
14	BROWN, Michael		0-0	0-0	0-0	0	0	0	0	0	0	0	0	0	1
22	MAGARITY, Will		4-5	0-0	0-0	6	3	9	1	8	2	2	1	0	25
24	COLLINS, Carter		1-1	0-0	0-1	0	0	0	0	2	0	0	0	0	3
25	JONES, Bates		0-1	0-1	0-0	0	0	0	1	0	0	0	0	0	3
32	REIGEL, Rusty		0-1	0-1	0-0	0	2	2	1	0	1	0	0	1	16
	Team					0	1	1							
	Totals		30-56	4-16	8-11	11	26	37	13	72	13	- 6	1	R	200

FG % 1st Half: 12-26 46.2% 2nd half: 18-30 60.0% Game: 30-56 53.6% Deadba 3FG % 1st Half: 1-10 10.0% 2nd half: 3-6 50.0% Game: 4-16 25.0% Rebount FT % 1st Half: 4-5 80.0% 2nd half: 4-6 66.7% Game: 8-11 72.7% 2

Officials: Tim Nestor, Raymond Styons, Terry Wymer Technical fouls: George Washington-None. Davidson-None. Attendance: 3310

Score by periods	1st	2nd	Total
George Washington	17	28	45
Davidson	29	43	72

Last FG - GW 2nd-02:36, DAV 2nd-01:07. Largest lead - GW by 1 1st-19:16, DAV by 29 2nd-00:39. GW led for 00:30. DAV led for 39:15. Game was tied for 00:15. | In Off 2nd Fast | Points | Paint T/O | Chance Break | Bench GW 18 4 7 2 9 | DAV 38 16 8 0 11

Score tied - 0 times. Lead changed - 2 times.

### GAME #16 DAVIDSON 75 - FORDHAM 45

Rebounds

Rebounds

Official Basketball Box Score -- Game Totals -- Final Statistics Davidson vs Fordham 01/14/18 3:00 PM at Bronx, N.Y. - Rose Hill Gym

Total 3-Ptr

Total 3-Ptr

Davidson 75 • 9-7, 4-1 A10

			Total				Jour	ius .							
##	Player		FG-FGA	FG-FGA	FT-FTA	Off	Def	Tot	PF	TP	Α	TO	Blk	Stl	Min
15	MICHELSEN, Oskar	f	5-7	2-4	1-2	1	3	4	1	13	0	1	0	0	18
23	ALDRIDGE, Peyton	f	5-8	1-2	0-0	3	4	7	1	11	3	0	0	1	36
03	GUDMUNDSSON, Jon A	g	6-9	3-5	3-6	1	5	6	0	18	3	1	0	1	34
20	PRITCHETT, KiShawn	g	2-4	2-4	0-0	1	1	2	1	6	9	3	0	0	33
31	GRADY, Kellan	g	5-8	4-5	0-0	0	3	3	1	14	3	0	0	1	31
02	WATKINS, Jordan		0-0	0-0	0-0	0	0	0	0	0	0	0	0	0	1
04	FREUNDLICH, Cal		0-0	0-0	0-0	0	1	1	0	0	0	0	0	0	2
05	WYNTER, Malcolm		1-1	1-1	0-0	0	0	0	0	3	0	0	0	0	2
14	BROWN, Michael		0-1	0-1	0-0	0	0	0	0	0	0	0	0	0	2
22	MAGARITY, Will		3-9	1-2	0-0	0	1	1	1	7	3	0	1	1	20
24	COLLINS, Carter		0-0	0-0	0-0	0	0	0	0	0	0	0	0	0	4
25	JONES, Bates		0-3	0-0	0-0	2	1	3	0	0	2	0	0	0	4
32	REIGEL, Rusty		1-3	1-2	0-0	0	2	2	0	3	2	0	0	0	13
	Team					1	2	3							
	Totals	Ī	28-53	15-26	4-8	9	23	32	5	75	25	5	1	4	200

FG % 1st Half: 14-24 58.3% 2nd half: 14-29 48.3% Game: 28-53 52.8% Deadb. 3FG % 1st Half: 7-12 58.3% 2nd half: 8-14 57.1% Game: 15-26 57.7% Rebour FT% 1st Half: 2-2 10.00. 2nd half: 2-6 33.3% Game: 4-8 50.0%

Fordham 45 • 6-11, 1-4 A10

##	Player	FG-FGA	FG-FGA	FT-FTA	Off	Def	Tot	PF	TP	Α	TO	Blk	Stl	Min
24	SLANINA, Prokop f	3-4	2-2	0-0	2	2	4	4	8	0	1	0	0	27
0	TAVARES, Will g	2-13	0-4	2-4	1	1	2	2	6	4	1	0	0	35
12	CHARTOUNY, Joseph g	3-5	2-2	0-0	0	4	4	1	8	4	1	1	3	36
23	HICKS, Perris g	5-11	5-10	0-0	0	1	1	0	15	0	2	0	0	30
33	PEKAREK, David g	1-6	0-5	0-0	0	5	5	1	2	0	1	0	0	21
02	SANCHEZ, Thomas	0-0	0-0	0-0	0	0	0	0	0	0	0	0	0	2
04	PETTY, Brenton	0-0	0-0	0-0	0	0	0	0	0	0	0	0	0	2
14	DOWNING, Chris	0-0	0-0	0-0	0	0	0	0	0	0	0	0	0	1
15	HAVSA, Cavit	0-0	0-0	0-0	0	1	1	0	0	4	0	1	0	20
20	RAUT, Ivan	2-4	0-1	2-2	0	4	4	1	6	2	0	0	0	26
	Team				1	1	2				3			
	Totals	16-43	9-24	4-6	4	19	23	9	45	14	9	2	3	200

FG % 1st Half: 9-23 99.1% 2nd half: 7-20 35.0% Game: 16-43 37.2% Dead 3FG % 1st Half: 5-11 45.5% 2nd half: 4-13 30.8% Game: 9-24 37.5% Rebox FT % 1st Half: 3-4 75.0% 2nd half: 1-2 50.0% Game: 4-6 66.7% 2

Officials: Pat Driscoll, Tim Clougherty, James Breeding Technical fouls: Davidson-None. Fordham-None. Attendance: 1734

Score by periods	1st	2nd	Total
Davidson	37	38	75
Fordham	26	19	45

Largest lead - DAV by 30 2nd-00:04, FOR None. DAV led for 38:25. FOR led for 00:00. Game was tied for 01:35.

Last FG - DAV 2nd-00:04, FOR 2nd-01:42.

Points Paint T/O Chance Break Ben
DAV 24 10 13 0 13
FOR 12 2 4 0 6

Score tied - 0 times. Lead changed - 0 times.

### **GAME #17**

### **DAVIDSON 83 - ST. BONAVENTURE 73**

Official Basketball Box Score -- Game Totals -- Final Statistics St. Bonaventure vs Davidson 01/19/18 7:00 PM at Davidson, N.C. -- John M. Belk Arena

### St. Bonaventure 73 • 12-6, 2-4 A-10

			Total	3-Ptr		Rel	oour	ıds							
##	Player		FG-FGA	FG-FGA	FT-FTA	Off	Def	Tot	PF	TP	Α	TO	Blk	Stl	Min
01	TAQQEE, Idris	*	4-6	2-2	0-0	3	5	8	4	10	2	1	0	0	33
02	MOBLEY, Matt	*	9-19	3-9	4-4	0	4	4	2	25	4	0	0	2	38
03	ADAMS, Jaylen	*	5-15	4-12	4-4	0	5	5	3	18	1	3	0	1	37
11	STOCKARD, Courtney	*	4-10	0-1	0-0	2	2	4	5	8	1	2	1	2	36
15	GRIFFIN, LaDarien	*	1-6	0-0	6-8	4	2	6	3	8	3	1	2	1	32
04	KAPUTO, Nelson		0-0	0-0	0-0	0	0	0	0	0	1	0	0	0	3
05	NGALAKULONDI, Tshief		0-0	0-0	0-0	0	0	0	0	0	0	0	0	0	1
21	BROCKINGTON, Izaiah		0-2	0-0	0-1	0	0	0	0	0	1	0	0	0	10
32	IKPEZE, Amadi		2-4	0-0	0-0	1	2	3	1	4	0	1	0	0	10
	Team					3	1	4							
	Totals		25-62	9-24	14-17	13	21	34	18	73	13	8	3	6	200

FG % 1st Half: 15-28 53.6% 2nd half: 10-34 29.4% Game: 25-62 40.3% Deadbt. 3FG % 1st Half: 5-12 41.7% 2nd half: 4-12 33.3% Game: 9-24 37.5% Rebourt FT % 1st Half: 2-2 100.0 2nd half: 12-15 80.0% Game: 14-17 82.4%

### Davidson 83 • 10-7, 5-1 A-10

			lotal	3-Ptr		Re	boun	ds							
##	Player		FG-FGA	FG-FGA	FT-FTA	Off	Def	Tot	PF	TP	Α	TO	Blk	Stl	Min
03	GUDMUNDSSON, Jon A	*	7-13	3-8	4-5	0	4	4	4	21	9	3	0	0	37
15	MICHELSEN, Oskar	*	1-4	0-2	1-1	1	3	4	0	3	0	1	1	2	15
20	PRITCHETT, KiShawn	*	4-5	3-3	0-0	0	2	2	3	11	4	3	1	0	31
23	ALDRIDGE, Peyton	*	7-11	3-6	8-8	1	8	9	2	25	2	3	0	1	40
31	GRADY, Kellan	*	6-12	4-10	0-0	0	3	3	3	16	1	0	0	0	39
02	WATKINS, Jordan		0-0	0-0	0-0	0	0	0	0	0	0	0	0	0	4
22	MAGARITY, Will		3-6	1-2	0-0	1	4	5	2	7	1	1	0	0	25
32	REIGEL, Rusty		0-2	0-2	0-0	0	1	1	2	0	0	0	0	0	9
	Team					2	1	3							
	Totals		28-53	14-33	13-14	5	26	31	16	83	17	11	2	3	200

FG % 1st Half: 15-28 53.6% 2nd half: 13-25 52.0% Game: 28-53 52.8% 3FG % 1st Half: 9-19 47.4% 2nd half: 5-14 35.7% Game: 14-33 42.4% FT% 1st Half: 2-2 10.00. 2nd half: 11-12 91.7% Game: 13-14 92.9%

Officials: James Luckie, Ted Valentine, Ron Groover Technical fouls: St. Bonaventure-None. Davidson-None. Attendance: 4305

Score by periods	1st	2nd	Total
St. Bonaventure	37	36	73
Davidson	41	42	83

Last FG - SBU 2nd-00:28, DAV 2nd-01:41. Largest lead - SBU by 4 1st-11:42, DAV by 14 2nd-06:10. SBU led for 03:57. DAV led for 33:16. Game was tied for 02:47.

Deadball Rebounds 0

Deadball Rebounds

Score tied - 5 times.

### GAME #18 DAYTON 65 - DAVIDSON 64

Official Basketball Box Score -- Game Totals -- Final Statistics Davidson vs Dayton 01/23/18 7:05 pm ET at University of Dayton Arena

### Davidson 64 • 10-8, 5-2 A-10

			Total	3-Ptr		Rel	oour	ıds							
##	Player		FG-FGA	FG-FGA	FT-FTA	Off	Def	Tot	PF	TP	Α	TO	Blk	Stl	Min
15	MICHELSEN, Oskar	f	1-3	1-3	0-0	0	2	2	3	З	0	2	0	0	13
23	ALDRIDGE, Peyton	f	9-17	3-7	3-5	1	6	7	1	24	1	0	0	0	40
03	GUDMUNDSSON, Jon A	g	5-10	4-6	0-0	1	1	2	1	14	4	0	0	0	39
20	PRITCHETT, KiShawn	g	0-0	0-0	0-0	0	1	1	0	0	3	3	0	0	28
31	GRADY, Kellan	g	4-15	1-4	0-0	1	3	4	4	9	2	1	0	1	40
02	WATKINS, Jordan		0-0	0-0	0-0	0	0	0	0	0	0	0	0	0	1
22	MAGARITY, Will		5-7	1-3	1-1	5	7	12	2	12	1	0	0	1	27
32	REIGEL, Rusty		1-1	0-0	0-0	1	0	1	2	2	0	1	0	0	12
	Team					0	1	1				2			
	Totals		25-53	10-23	4-6	9	21	30	13	64	11	9	0	2	200

FG % 1st Half: 10-22 45.5% 2nd half: 15-31 48.4% Game: 25-53 47.2% Deadball 3FG % 1st Half: 5-12 41.7% 2nd half: 5-14 45.5% Game: 10-23 43.5% Rebounds FT% 1st Half: 1-3 33.3% 2nd half: 3-3 40.0% Game: 4-6 66.7%

# Dayton 65 • 10-10, 4-4 A-10 Total 3-Ptr

,a	yton 05 • 10-10, 4-4 A		u												
			Total	3-Ptr		Re	bour	ıds							
##	Player		FG-FGA	FG-FGA	FT-FTA	Off	Def	Tot	PF	TP	Α	TO	Blk	Stl	Min
00	CUNNINGHAM, Josh	f	7-10	0-1	1-2	2	4	6	2	15	1	1	0	1	37
)1	DAVIS, Darrell	g	5-10	2-7	2-3	0	3	3	2	14	4	1	0	0	39
13	LANDERS, Trey	g	5-9	2-4	4-4	2	2	4	3	16	0	1	0	2	25
14	DAVIS, Jordan	g	1-5	1-3	0-0	0	2	2	0	3	1	0	0	1	35
LO	CRUTCHER, Jalen	g	4-10	2-7	2-2	0	3	3	2	12	6	0	0	0	39
13	ANTETOKOUNMPO,Kost		0-0	0-0	0-0	0	2	2	2	0	0	1	0	0	4
15	CROSBY, John		0-2	0-1	0-0	0	0	0	0	0	1	0	0	0	7
20	WILLIAMS, Xeyrius		2-3	1-1	0-0	1	3	4	1	5	0	2	1	0	14
	Team					1	1	2							
	Totals		24-49	8-24	9-11	6	20	26	12	65	13	6	1	4	200
			•	•	•										

FG % 1st Half: 12-29 41.4% 2nd half: 12-20 60.0% Game: 24-49 49.0% Deadball 3FG % 1st Half: 3-13 23.1% 2nd half: 5-11 45.5% Game: 8-24 33.3% Rebounds FT% 1st Half: 4-4 10.00 2nd half: 5-7 71.4% Game: 9-11 81.8% 0.1

Officials: Raymond Styons Jr., Brent Hampton, Bert Smith Technical fouls: Davidson-None. Dayton-CUNNINGHAM, Josh. Attendance: 13173

Score by periods	1st	2nd	Total
Davidson	26	38	64
Dayton	31	34	65

Last FG - DAV 2nd-00:03, UD 2nd-00:56. Largest lead - DAV by 1 2nd-13:07, UD by 12 1st-14:07. DAV led for 00:57. UD led for 38:13. Game was tied for 00:50. | In Off 2nd Fast | Points | Points | Points | Points | DAV | 28 | 8 | 9 | 0 | 14 | UD | 22 | 16 | 12 | 6 | 5 |

Score tied - 0 times. Lead changed - 6 times.

### GAME #19 RICHMOND 66 - DAVIDSON 63

Official Basketball Box Score -- Game Totals -- Final Statistics Richmond vs Davidson 01/28/18 2:00 PM at Davidson. N.C. -- John M. Belk Arena

Total 3-Ptr

### Richmond 66 • 8-13, 6-3 A-10

			· IOIGI	. 014			Douil	uo .							
##	Player		FG-FGA	FG-FGA	FT-FTA	Off	Def	Tot	PF	TP	Α	TO	Blk	Stl	Min
00	GILYARD, Jacob	*	5-10	3-6	1-3	1	- 1	2	1	14	4	2	0	3	37
02	FORE, Khwan	*	3-8	0-1	0-0	0	1	1	2	6	2	2	0	1	37
05	SHEROD, Nick	*	5-10	0-2	0-0	3	11	14	2	10	4	1	1	1	36
11	BUCKINGHAM, De'Monte	*	2-8	1-3	3-4	1	- 1	2	3	8	3	- 1	0	2	29
33	GOLDEN, Grant	*	11-15	2-3	0-4	- 1	4	5	3	24	2	0	1	1	28
01	KIRBY, Joe		0-2	0-2	0-0	0	0	0	1	0	0	0	0	- 1	6
04	CAYO, Nathan		2-2	0-0	0-0	0	1	1	0	4	0	0	0	0	8
25	MADRID-ANDREWS, J		0-1	0-1	0-0	0	0	0	0	0	0	0	0	0	6
32	JOHNSON, Julius		0-1	0-1	0-0	0	1	- 1	1	0	1	0	0	0	13
	Team					0	1	1							
	Totals		28-57	6-19	4-11	6	21	27	13	66	16	6	2	9	200

Rehounds

# 3FG % 1st Half: 1-10 10.0% 2nd half: 5-9 55.6% Game: 6-19 31.6% FT % 1st Half: 0-2 0.0% 2nd half: 4-9 44.4% Game: 4-11 36.4% Davidson 63 • 10-9, 5-3 A-10

FG % 1st Half: 12-30 40.0% 2nd half: 16-27 59.3%

			lotai	. 3-Ptr		. He	boun	us .							
##	Player		FG-FGA	FG-FGA	FT-FTA	Off	Def	Tot	PF	TP	Α	TO	Blk	StI	Min
03	GUDMUNDSSON, Jon Ax.	*	7-14	2-6	5-6	1	5	6	2	21	4	4	1	1	38
15	MICHELSEN, Oskar	*	0-0	0-0	0-0	0	2	2	1	0	0	- 1	0	0	12
20	PRITCHETT, KiShawn	*	2-6	1-3	0-0	0	3	3	1	5	1	5	0	0	29
23	ALDRIDGE, Peyton	*	7-13	1-3	3-4	1	4	5	2	18	- 1	- 1	- 1	0	40
31	GRADY, Kellan	*	5-13	2-8	2-2	2	2	4	4	14	2	2	0	1	40
02	WATKINS, Jordan		0-0	0-0	0-0	0	0	0	1	0	0	0	0	0	0+
22	MAGARITY, Will		2-3	1-1	0-0	3	5	8	1	5	0	2	1	0	28
32	REIGEL, Rusty		0-1	0-1	0-0	1	5	6	1	0	1	- 1	0	- 1	13
	Team					0	2	2				1			
	Totals		23-50	7-22	10-12	8	28	36	13	63	9	17	3	3	200

FG % 1st Half: 10-22 45.5% 2nd half: 13-28 46.4% Game: 23-50 46.0% 3FG % 1st Half: 3-9 33.3% 2nd half: 4-13 30.8% Game: 7-22 31.8% FT % 1st Half: 1-3 33.3% 2nd half: 9-9 100.0% Game: 10-12 83.3%

Officials: Jamie Luckie, Jeff Clark, Tim Clougherty Technical fouls: Richmond-GOLDEN, Grant. Davidson-None. Attendance: 4412

Score by periods	1st	2nd	Total
Richmond	25	41	66
Davidson	24	39	63

Last FG - RICHMOND 2nd-01:06, DAV 2nd-00:03. Largest lead - RICHMOND by 8 2nd-11:24, DAV by 6 1st-13:20. RICHMOND led for 19:31. DAV led for 17:50. Game was tied for 02:39. Score tied - 3 times. Lead changed - 7 times.

# GAME #20 DAVIDSON 84 - LA SALLE 65

Official Basketball Box Score -- Game Totals -- Final Statistics La Salle vs Davidson 01/31/18 7:00 PM at Davidson, N.C. -- John M. Belk Arena

### La Salle 65 • 9-13, 3-6 A-10

			TOLAI	. 3=FU		. Kei	Jour	ius .							
##	Player		FG-FGA	FG-FGA	FT-FTA	Off	Def	Tot	PF	TP	Α	TO	Blk	Stl	Min
00	POWELL, Pookie	*	2-6	0-2	0-0	0	2	2	2	4	6	5	1	1	31
02	STUKES, Amar	*	1-4	0-0	1-2	2	0	2	1	3	2	3	0	2	29
05	WASHINGTON, Tony	*	1-1	0-0	4-4	1	2	3	2	6	0	1	0	0	20
10	DEAS, Isiah	*	2-10	1-4	0-0	0	1	1	1	5	1	2	1	1	21
20	JOHNSON, B.J.	*	7-11	0-4	6-6	0	5	5	1	20	0	0	1	2	29
01	SHULER, Johnnie		1-3	1-3	0-0	0	1	1	0	3	0	1	0	0	8
03	MOULTRIE, Jamir		6-10	5-7	2-2	0	3	3	1	19	1	0	0	1	23
04	BROOKINS, Miles		1-1	0-0	0-0	0	2	2	2	2	0	0	1	1	17
11	COONEY, Kyle		0-1	0-1	0-0	1	0	1	0	0	1	0	0	0	2
13	PHIRI, Saul		0-4	0-4	0-0	0	3	3	5	0	1	2	0	0	18
14	KUHAR, Chris		1-1	1-1	0-0	0	1	1	0	3	0	0	0	0	2
	Team					0	2	2	1						
	Totals		22-52	8-26	13-14	4	22	26	16	65	12	14	4	8	200

FG % 1st Half: 8-25 32.0% 2nd half: 14-27 51.9% Game: 22-52 42.3% Deadball 3FG % 1st Half: 1-11 9.1% 2nd half: 3-15 45.7% Game: 8-26 30.8% Rebounds FT % 1st Half: 7-8 87-5% 2nd half: 6-6 10.0 Game: 13-14 92.9% 0

### Davidson 84 ● 11-9, 6-3 A-10

			Total	3-PLF		Ret	oun	us .							
##	Player		FG-FGA	FG-FGA	FT-FTA	Off	Def	Tot	PF	TP	Α	TO	Blk	Stl	Min
03	GUDMUNDSSON, Jon A	*	6-10	2-4	3-3	0	3	З	0	17	9	4	0	3	33
15	MICHELSEN, Oskar	*	2-4	2-4	0-0	2	1	3	2	6	2	0	0	0	16
20	PRITCHETT, KiShawn	*	1-2	1-1	2-2	0	4	4	2	5	0	1	0	1	21
23	ALDRIDGE, Peyton	*	5-13	2-6	4-4	0	5	5	2	16	0	1	0	1	33
31	GRADY, Kellan	*	11-18	4-9	0-0	2	4	6	1	26	3	1	0	2	36
02	WATKINS, Jordan		0-1	0-1	0-0	0	1	1	0	0	0	0	0	0	2
04	FREUNDLICH, Cal		0-0	0-0	0-0	0	1	1	0	0	0	0	0	0	1
05	WYNTER, Malcolm		0-1	0-1	0-0	0	0	0	0	0	0	0	0	0	2
14	BROWN, Michael		0-0	0-0	0-0	0	0	0	0	0	0	0	0	0	1
22	MAGARITY, Will		3-6	3-3	0-0	2	3	5	3	9	0	2	1	2	22
24	COLLINS, Carter		1-3	0-1	0-0	0	0	0	1	2	0	2	0	0	10
25	JONES, Bates		0-1	0-1	0-0	0	0	0	0	0	0	0	0	0	3
32	REIGEL, Rusty		1-1	1-1	0-0	0	3	3	1	3	2	0	0	1	20
	Team					2	2	4							
	Totals		30-60	15-32	9-9	8	27	35	12	84	16	11	1	10	200

FG % 1st Half: 13-25 52.0% 2nd half: 17-35 48.6% Game: 30-60 50.0% 3FG % 1st Half: 9-16 56.3% 2nd half: 6-16 37.5% Game: 15-32 46.9% FT % 1st Half: 6-6 100.0 2nd half: 3-3 100.0 Game: 9-9 100.0

Rebounds 0

Officials: Tony Chiazza, Rick Crawford, Paul Szelc Technical fouls: La Salle-TEAM. Davidson-None. Attendance: 3248

Score by periods	1st	2nd	Total
La Salle	24	41	65
Davidson	41	43	84

Last FG - LAS 2nd-00:53, DAV 2nd-02:27. Largest lead - LAS None, DAV by 25 1st-04:38. LAS led for 00:00. DAV led for 39:28. Game was tied for 00:32. | In Off 2nd Fast | Points Paint 7/O Chance Break Bench LAS 16 13 4 4 27 | DAV 24 18 6 7 14

Lead changed - 0 times.

### **GAME #21**

### **DAVIDSON 87 - GEORGE WASHINGTON 58**

Official Basketball Box Score -- Game Totals -- Final Statistics Davidson vs George Washington 02/03/18 4:05 p.m. at Charles E. Smith Center, Washington, DC

### Davidson 87 • 12-9, 7-3 A-10

			Total	3-Ptr		Rel	ooun	ıds .							
##	Player		FG-FGA	FG-FGA	FT-FTA	Off	Def	Tot	PF	TP	Α	TO	Blk	Stl	Min
15	MICHELSEN, Oskar	f	3-5	1-2	8-9	1	2	3	3	15	2	0	2	1	22
23	ALDRIDGE, Peyton	f	5-12	3-8	0-0	0	6	6	2	13	0	0	0	1	32
03	GUDMUNDSSON, Jon A	g	3-8	1-3	2-2	0	8	8	1	9	5	3	0	1	30
20	PRITCHETT, KiShawn	g	4-6	3-3	0-0	1	2	3	1	11	7	1	1	0	25
31	GRADY, Kellan	g	10-16	2-5	1-1	4	4	8	1	23	1	0	0	2	29
02	WATKINS, Jordan		1-2	1-2	0-0	0	0	0	0	3	0	0	0	0	4
05	WYNTER, Malcolm		0-1	0-0	0-0	1	0	1	0	0	0	0	0	0	3
14	BROWN, Michael		0-0	0-0	0-0	0	0	0	0	0	1	0	0	0	2
22	MAGARITY, Will		1-3	0-0	1-2	0	4	4	2	3	1	3	1	1	20
24	COLLINS, Carter		1-4	1-3	2-2	0	0	0	1	5	0	0	0	0	10
25	JONES, Bates		0-0	0-0	0-0	0	2	2	3	0	1	0	0	0	3
32	REIGEL, Rusty		2-4	1-3	0-0	0	1	1	2	5	3	0	0	1	20
	Team					_1	1	2				3			
	Totals		30-61	13-29	14-16	8	30	38	16	87	21	10	4	7	200
3FG	6 % 1st Half: 7-16 43.8% 2	nd	half: 6	-27 51.9 -13 46.2 -13 92.3	% Gan	ne: 3 ne: 1 ne: 1	3-29	44	.2% .8% .5%						Deadball ebounds 4

### George Washington 58 • 9-14, 2-8 A-10

			· IOCUI				Journ	us .							
##	Player		FG-FGA	FG-FGA	FT-FTA	Off	Def	Tot	PF	TP	Α	TO	Blk	Stl	Min
10	STEEVES, Patrick	f	3-7	0-0	1-2	1	3	4	1	7	0	2	0	0	27
00	MAZZULLA, Justin	g	2-4	0-1	1-4	0	2	2	3	5	5	1	0	1	31
01	NOLAN JR, Terry	g	1-4	1-2	0-0	1	4	5	5	3	3	3	0	1	24
03	BOLDEN, Jair	g	2-8	1-4	0-0	0	4	4	2	5	3	3	0	2	32
12	WATANABE, Yuta	g	7-17	1-4	5-7	0	3	3	1	20	1	0	1	0	35
11	TORO, Arnaldo		0-0	0-0	0-0	0	1	1	2	0	0	0	1	0	9
14	JACK, Maceo		3-6	1-3	0-0	0	1	1	0	7	0	1	2	0	13
21	SASSER, Luke		0-0	0-0	0-0	0	0	0	0	0	0	0	0	0	3
30	GRANGER, Jack		0-1	0-1	0-0	0	1	1	0	0	0	0	0	0	3
32	LANGARICA, Javier		1-1	1-1	4-4	2	0	2	0	7	0	0	0	0	6
35	ZEIGLER, Bo		2-4	0-0	0-2	0	2	2	0	4	0	1	0	1	17
	Team					1	0	1							
	Totals		21-52	5-16	11-19	5	21	26	14	58	12	11	4	5	200

FG % 1st Half: 13-30 43.3% 2nd half: 8-22 36.4% Game: 21-52 40.4% 3FG % 1st Half: 3-9 33.3% 2nd half: 2-7 28.6% Game: 51-6 31.3% FT % 1st Half: 0-2 0.0% 2nd half: 11-17 64.7% Game: 11-19 57.9% Deadball Rebounds

Officials: Les Jones, Jeff Pon, Greg Evans Technical fouls: Davidson-None. George Washington-None.

Attendance: 4018 Fouled Out: Nolan (GW) - 2nd, 3:22

		Total	
41	46	87	Points DAV
29	29	58	GW
	41 29	41 46 29 29	

Last FG - DAV 2nd-01:15, GW 2nd-01:42. Largest lead - DAV by 31 2nd-01:15, GW by 3 1st-19:43. DAV led for 34:06. GW led for 04:10. Game was tied for 01:44.

Score tied - 2 times. Lead changed - 5 times.

### **CAME #55 DAVIDSON 91 - SAINT JOSEPH'S 62**

Official Basketball Box Score -- Game Totals -- Final Statistics Saint Joseph's vs Davidson
02/06/18 7:00 PM at Davidson, N.C. -- John M. Belk Arena

### Saint Joseph's 62 • 9-14, 4-7 A-10

		Total	3-Ptr		Re	boun	ds							
##	Player	FG-FGA	FG-FGA	FT-FTA	Off	Def	Tot	PF	TP	Α	TO	Blk	StI	Min
24	OLIVA, Pierfrancesco f	0-1	0-1	2-4	1	2	3	- 1	2	3	1	0	1	11
25	DEMERY, James f	3-9	1-4	2-2	1	2	3	2	9	- 1	3	- 1	0	30
33	FUNK, Taylor f	1-3	1-2	0-0	0	4	4	2	3	0	3	0	0	18
01	NEWKIRK, Shavar g	5-10	2-4	4-8	1	- 1	2	0	16	3	2	0	3	35
15	CLOVER, Chris g	3-9	2-5	0-0	0	- 1	- 1	- 1	8	0	0	0	0	24
03	BOOTH, Michael	1-1	1-1	0-0	0	0	0	0	3	2	0	0	0	2
05	ROBINSON, Nick	4-6	0-1	0-0	0	6	6	0	8	4	2	0	- 1	25
10	BLOUNT, Gerald	1-1	0-0	0-0	0	- 1	- 1	0	2	0	0	0	0	2
11	FREEMAN, Toliver	0-1	0-1	0-0	0	0	0	0	0	0	0	0	0	1
12	LONGPRE', Anthony	2-4	2-3	0-0	0	3	3	1	6	0	0	0	0	23
13	VEGA, Christian	0-0	0-0	0-0	0	0	0	0	0	- 1	0	0	0	1
21	THOMPSON, Kyle	0-1	0-0	0-0	0	0	0	0	0	0	0	0	0	3
22	EDWARDS, Lorenzo	1-4	1-4	0-0	0	- 1	- 1	- 1	3	0	- 1	0	0	9
23	LODGE, Markell	0-0	0-0	0-0	1	- 1	2	0	0	0	- 1	0	0	11
32	WILLIAMS, Jai	1-2	0-0	0-0	0	0	0	- 1	2	0	0	0	0	5
	Team				1	- 1	2				_ 1			
	Totals	22-52	10-26	8-14	5	23	28	9	62	14	14	1	5	200

FG % 1st Half: 9-24 37.5% 2nd half: 13-28 46.4% 3FG % 1st Half: 4-12 33.3% 2nd half: 6-14 42.9% FT % 1st Half: 6-10 60.0% 2nd half: 2-4 50.0% Game: 22-52 42.3% Game: 10-26 38.5% Game: 8-14 57.1%

### Davidson 91 • 13-9, 8-3 A-10

			lotal	3-Ptr		. He	boun	ds .							
##	Player		FG-FGA	FG-FGA	FT-FTA	Off	Def	Tot	PF	TP	Α	то	Blk	Stl	Min
15	MICHELSEN, Oskar	f	1-3	0-1	0-0	1	2	3	- 1	2	0	1	1	0	18
20	PRITCHETT, KiShawn	f	4-6	4-6	0-0	1	- 1	2	- 1	12	9	0	- 1	- 1	24
23	ALDRIDGE, Peyton	f	13-22	5-11	1-1	2	7	9	0	32	4	0	- 1	1	32
03	GUDMUNDSSON, Jon Ax.	g	2-6	2-3	0-0	0	7	7	2	6	5	3	0	2	26
31	GRADY, Kellan	g	6-7	3-4	0-0	0	0	0	2	15	3	2	0	1	24
02	WATKINS, Jordan		1-2	1-2	0-0	0	0	0	2	3	- 1	0	0	0	7
04	FREUNDLICH, Cal		0-1	0-1	0-0	0	0	0	0	0	0	0	0	1	3
05	WYNTER, Malcolm		1-2	1-2	0-0	0	0	0	0	3	0	0	0	0	3
14	BROWN, Michael		0-0	0-0	0-0	0	0	0	- 1	0	0	0	0	0	2
22	MAGARITY, Will		2-5	1-3	2-2	0	6	6	- 1	7	0	2	2	0	22
24	COLLINS, Carter		1-3	1-3	0-0	0	- 1	1	- 1	3	2	- 1	0	0	15
25	JONES, Bates		1-1	0-0	0-0	0	2	2	0	2	- 1	0	0	0	5
32	REIGEL, Rusty		2-4	2-3	0-0	0	0	0	3	6	2	- 1	0	1	19
	Team					1	2	3				- 1			
	Totals		34-62	20-39	3-3	5	28	33	14	91	27	11	5	7	200

FG % 1st Half: 20-33 60.6% 2nd half: 14-29 48.3% 3FG % 1st Half: 11-19 57.9% 2nd half: 9-20 45.0% FT % 1st Half: 0-0 0.0% 2nd half: 3-3 100.0%

Officials: Doug Sirmons, Keith Kimble, James Breeding Technical fouls: Saint Joseph's-None. Davidson-None. Attendance: 3134

Score by periods	1st	2nd	Total
Saint Joseph's	28	34	62
Davidson	51	40	91

Score tied - 0 times. Lead changed - 1 time.

Last FG - SJU 2nd-00:44, DAV 2nd-01:17. Largest lead - SJU by 3 1st-19:41, DAV by 31 2nd-01:45 SJU led for 01:38. DAV led for 38:03. Game was tied for

### **GAME #24** DAVIDSON 74 - VCU 63

Official Basketball Box Score -- Game Totals -- Final Statistics Davidson vs VCU 2/14/18 7 p.m. at Richmond, Va. (Siegel Center)

### Davidson 74 • 14-10 (9-4 A-10)

			lotal	3-Ptr		Re	ooun	ıds į								
##	Player		FG-FGA	FG-FGA	FT-FTA	Off	Def	Tot	PF	TP	Α	TO	Blk	Stl	Min	
15	MICHELSEN, Oskar	f	1-2	1-2	0-0	1	1	2	4	3	2	1	0	0	17	
23	ALDRIDGE, Peyton	f	7-17	2-7	7-7	0	11	11	0	23	2	0	0	0	40	
03	GUDMUNDSSON, Jon A	g	3-7	2-3	4-4	0	7	7	1	12	5	2	0	2	35	
20	PRITCHETT, KiShawn	g	4-7	4-6	0-0	0	1	1	0	12	1	0	0	1	33	
31	GRADY, Kellan	g	8-16	1-6	2-2	0	3	3	1	19	4	2	0	0	36	
22	MAGARITY, Will		2-3	0-1	1-2	1	2	3	4	5	1	0	0	0	21	
32	REIGEL, Rusty		0-2	0-1	0-0	1	1	2	0	0	2	2	0	1	18	
	Team					0	3	3								
	Totals		25-54	10-26	14-15	3	29	32	10	74	17	7	0	4	200	

FG % 1st Half: 12-27 44.4% 2nd half: 13-27 48.1% Game: 25-54 46.3% 3FG % 1st Half: 4-15 26.7% 2nd half: 6-11 54.5% Game: 10-26 38.5% FT % 1st Half: 0-0 0.0% 2nd half: 14-15 93.3% Game: 14-15 93.3%

Total 3-Dtr

Rebounds

Deadball Rebounds 2

### VCU 63 • 15-11 (7-6 A-10)

			iotai	3=PU		Re	Jour	ius .							
##	Player		FG-FGA	FG-FGA	FT-FTA	Off	Def	Tot	PF	TP	Α	TO	Blk	Stl	Min
04	TILLMAN, Justin	f	9-15	1-4	3-5	2	6	8	2	22	0	1	1	1	36
05	MOBLEY, Sean	f	3-7	1-5	0-0	0	5	5	5	7	1	1	0	0	20
00	JENKINS, De'Riante	g	7-11	5-8	0-0	1	1	2	4	19	1	2	0	1	26
10	WILLIAMS, Jonathan	g	1-3	1-1	2-2	0	3	3	0	5	7	1	0	0	24
11	VANN, Issac	g	1-8	1-3	2-4	0	1	1	2	5	2	1	0	0	30
01	SIMMS, Mike'l		1-5	1-4	0-0	0	2	2	1	3	1	1	0	2	18
13	CROWFIELD, Malik		0-3	0-2	0-0	0	1	1	1	0	0	0	0	0	20
14	SANTOS-SILVA, Marcus		0-0	0-0	0-0	1	0	1	1	0	0	2	0	0	7
21	LANE, Khris		1-3	0-1	0-0	0	2	2	0	2	1	0	0	0	14
25	MAYE, Tyler		0-0	0-0	0-0	0	0	0	0	0	0	1	0	0	5
	Team					1	4	5							
	Totals		23-55	10-28	7-11	5	25	30	16	63	13	10	1	4	200

Officials: Sean Hull, James Breeding, Mark Schnur Technical fouls: Davidson-None. VCU-None. Attendance: 7637

Score by periods	1st	2nd	Total
Davidson	28	46	74
VCII	24	39	63

Last FG - DAV 2nd-03:31, VCU 2nd-00:32. Largest lead - DAV by 18 2nd-02:19, VCU by 8 1st-15:04. DAV led for 28:19. VCU led for 10:38. Game was tied for 01:03.

Off 2nd Fast T/O Chance Break Bench 12 0 0 5 8 5 0 5 In Paint 30 20

### **GAME #23 RHODE ISLAND 72 - DAVIDSON 59**

Official Basketball Box Score -- Game Totals -- Final Statistics Davidson vs Rhode Island 2/9/18 7:01 PM at Kingston, RI (Ryan Center)

Total 3-Ptr

### Davidson 59 • 13-10, 8-4 A-10

			TOTAL	. อ-คแ		. ne	Douil	us .							
##	Player		FG-FGA	FG-FGA	FT-FTA	Off	Def	Tot	PF	TP	Α	TO	Blk	StI	Min
15	MICHELSEN, Oskar	f	3-6	1-4	0-0	0	2	2	3	7	0	1	0	0	14
23	ALDRIDGE, Peyton	f	5-12	1-3	4-6	1	4	5	2	15	1	0	2	1	38
03	GUDMUNDSSON, Jon Ax.	g	3-5	0-1	0-0	0	5	5	2	6	5	5	0	1	37
20	PRITCHETT, KiShawn	g	0-3	0-1	0-0	0	0	0	3	0	2	- 1	0	2	21
31	GRADY, Kellan	g	8-14	1-5	2-4	0	3	3	0	19	3	0	0	0	39
05	WYNTER, Malcolm		0-0	0-0	0-0	0	0	0	0	0	0	0	0	0	1
22	MAGARITY, Will		2-4	0-1	0-0	1	3	4	1	4	0	- 1	1	2	16
24	COLLINS, Carter		2-2	0-0	1-1	0	- 1	- 1	0	5	0	0	0	0	8
25	JONES, Bates		0-0	0-0	0-0	0	1	1	0	0	0	0	0	0	1
32	REIGEL, Rusty		1-3	1-2	0-0	0	- 1	- 1	4	3	2	- 1	0	0	25
	Team					0	1	1				1			
	Totals		24-49	4-17	7-11	2	21	23	15	59	13	10	3	6	200
3	FG % 1st Half: 10-22 45.5% FG % 1st Half: 1-8 12.5% FT % 1st Half: 2-4 50.0%	2r	nd half: 3	-27 51.9 1-9 33.3 1-7 71.4	3% Gai	me:	24-49 4-17 7-11	2	9.0% 3.5% 3.6%						Deadball lebounds 3

Rehounds

### Rhode Island 72 • 20-3, 12-0 A-10

			Total	3-Ptr		Re	boun	ds							
##	Player		FG-FGA	FG-FGA	FT-FTA	Off	Def	Tot	PF	TP	Α	TO	Blk	StI	Min
34	BERRY, Andre	f	1-1	0-0	0-0	0	2	2	3	2	0	1	0	0	12
00	MATTHEWS, E.C.	g	3-11	0-6	0-0	1	- 1	2	2	6	2	2	0	1	29
11	DOWTIN, Jeff	g	2-7	1-3	0-0	0	5	5	0	5	5	4	1	0	32
13	ROBINSON, Stanford	g	4-6	2-3	0-0	2	4	6	3	10	2	0	0	1	27
32	TERRELL, Jared	g	2-8	1-3	3-3	1	2	3	3	8	2	- 1	0	0	29
01	GARRETT, Jarvis		6-8	4-5	1-1	1	3	4	1	17	2	0	0	0	29
02	RUSSELL, Fatts		4-8	2-5	0-0	0	0	0	0	10	3	- 1	0	1	18
10	LANGEVINE, Cyril		5-6	0-0	4-5	2	6	8	2	14	0	0	2	0	22
45	AKELE, Nicola		0-0	0-0	0-0	0	0	0	1	0	0	0	0	0	2
	Team					1	- 1	2				2			
	Totals		27-55	10-25	8-9	8	24	32	15	72	16	11	3	3	200
	EC 0/ 4-4   Jalk   44 00   40 00/	٥.,		00 507	00/		07 55		0.40/						S 11

Officials: Doug Shows, Jeffrey Anderson, Kipp Kissinger Technical fouls: Davidson-None. Rhode Island-LANGEVINE, Cyril. Attendance: 7743

Score by periods	1st	2nd	Total
Davidson	23	36	59
Rhode Island	34	38	72

Last FG - DAV 2nd-00:34, URI 2nd-01:27. Largest lead - DAV None, URI by 20 2nd-14:15. DAV led for 00:00. URI led for 38:16. Game was tied for 01:42.

Score tied - 2 times. Lead changed - 0 times.

### **GAME #25 DAVIDSON 83 - MASSACHUSETTS 78**

Official Basketball Box Score -- Game Totals -- Final Statistics Massachusetts vs Davidson 02/17/18 7:00 PM at Davidson, N.C. -- John M. Belk Arena

### Massachusetts 78 · 11-16, 4-10 A-10

			Total	3-Ptr											
##	Player		FG-FGA	FG-FGA	FT-FTA	Off	Def	Tot	PF	TP	Α	TO	Blk	Stl	Min
00	HINES, Malik	*	7-8	0-0	3-3	0	6	6	4	17	0	1	0	0	27
02	PIPKINS, Luwane	*	11-24	5-13	4-6	1	3	4	1	31	9	5	0	2	37
04	McLEAN, Unique	*	3-6	2-4	0-0	0	6	6	4	8	- 1	0	0	0	39
12	PIERRE, Carl	*	5-13	4-9	1-2	0	2	2	2	15	0	0	0	2	39
23	ANDERSON, C.J.	*	2-6	1-1	0-0	1	3	4	5	5	5	0	0	- 1	33
13	FRANKLIN, Jaylen		0-0	0-0	0-0	0	- 1	1	1	0	0	0	0	0	1
41	WEST, Randall		0-2	0-0	0-0	1	- 1	2	2	0	0	0	0	0	12
42	MILLER, Rayshawn		1-2	0-1	0-0	0	0	0	5	2	0	0	0	0	12
	Team					0	0	0							
	Totals		29-61	12-28	8-11	3	22	25	24	78	15	6	0	5	200
	FG % 1st Half: 13-27 48.1% FG % 1st Half: 6-13 46.2% FT % 1st Half: 4-6 66.7%	2r	d half: 6-	i-34 47. 15 40.0 -5 80.0	0% Gar	ne:	29-61 12-28 8-11	4	7.5% 2.9% 2.7%						Deadball lebounds 1

### Davidson 83 · 15-10, 10-4 A-10

			Total	3-Ptr		Re	boun	ds							
##	Player		FG-FGA	FG-FGA	FT-FTA	Off	Def	Tot	PF	TP	Α	TO	Blk	StI	Min
03	GUDMUNDSSON, Jon Ax.	*	2-5	1-4	2-3	0	6	6	2	7	9	3	0	0	39
15	MICHELSEN, Oskar	*	2-2	0-0	0-0	0	0	0	2	4	1	0	0	1	13
20	PRITCHETT, KiShawn	*	1-2	1-2	3-4	0	3	3	3	6	4	3	0	2	27
23	ALDRIDGE, Peyton	*	13-21	3-7	9-10	3	11	14	2	38	0	- 1	3	0	40
31	GRADY, Kellan	*	3-12	1-4	5-8	0	2	2	3	12	0	2	0	0	36
22	MAGARITY, Will		5-6	1-2	0-1	0	6	6	2	11	1	0	- 1	0	24
24	COLLINS, Carter		0-0	0-0	0-0	0	0	0	0	0	0	0	0	0	0+
32	REIGEL, Rusty		1-1	1-1	2-2	1	2	3	1	5	1	0	0	0	21
	Team					0	- 1	1							
	Totals		27-49	8-20	21-28	4	31	35	15	83	16	9	4	3	200
3	FG % 1st Half: 15-26 57.7% FG % 1st Half: 5-10 50.0% FT % 1st Half: 6-7 85.7%	2r	d half: 3-	9-23 52.2 -10 30.0 -21 71.4	0% Gar	me:	27-49 8-20 21-28	4	5.1% 0.0% 5.0%						Deadbal lebound 3

Officials: Bill McCarthy, Garrick Shannon, Mike Pearson Technical fouls: Massachusetts-None. Davidson-None. Attendance: 4202

Score by periods	1st	2nd	Total
Massachusetts	36	42	78
Davidson	41	42	83

Last FG - UMASS 2nd-00:05, DAV 2nd-01:03. Largest lead - UMASS by 8 1st-06:31, DAV by 13 2nd-08:07. UMASS led for 14:22. DAV led for 23:17. Game was tied for 02:21.

Points UMASS	In Paint 34	Off T/O 10	2nd Chance 3	Fast Break 0	Bench 2
DAV	30	9	3	0	16

### **GAME #26 DAVIDSON 76 - FORDHAM 52**

Official Basketball Box Score -- Game Totals -- Final Statistics Fordham vs Davidson 02/21/18 7:00 PM at Davidson, N.C. -- John M. Belk Arena

### Fordham 52 • 9-18, 4-11 A-10

		. To	otal	3-Ptr		Re	boun	ds .							
##	Player	FG-	FGA	FG-FGA	FT-FTA	Off	Def	Tot	PF	TP	Α	TO	Blk	Stl	Min
00	TAVARES, Will	1	-4	0-3	0-0	0	0	0	4	2	0	0	0	- 1	17
04	PETTY, Brenton	0	-0	0-0	0-0	1	- 1	2	3	0	0	0	0	0	9
12	CHARTOUNY, Joseph	6-	18	4-11	3-3	0	5	5	3	19	3	- 1	0	5	38
23	HICKS, Perris	0	-4	0-4	2-2	0	0	0	5	2	- 1	- 1	0	0	21
24	SLANINA, Prokop	4	-7	2-4	2-3	0	4	4	1	12	0	2	1	0	31
02	SANCHEZ, Thomas	0	-1	0-1	0-0	0	0	0	0	0	0	0	0	0	5
14	DOWNING, Chris	0	-1	0-0	0-0	1	0	- 1	0	0	0	0	0	0	1
15	HAVSA, Cavit	4	-9	0-3	2-2	4	0	4	0	10	- 1	- 1	0	2	33
20	RAUT, Ivan	2	-6	1-5	0-0	0	1	- 1	0	5	1	0	0	- 1	31
33	PEKAREK, David	1	-4	0-3	0-0	0	- 1	- 1	1	2	- 1	2	- 1	0	14
	Team					0	0	0				- 1			
	Totals	18	-54	7-34	9-10	6	12	18	17	52	7	8	2	9	200

FG % 1st Half: 8-25 32.0% 2nd half: 10-29 34.5% 3FG % 1st Half: 5-15 33.3% 2nd half: 2-19 10.5% FT % 1st Half: 4-4 100.0% 2nd half: 5-6 83.3%

Rebounds

### Davidson 76 • 16-10, 11-4 A-10

##	Player		FG-FGA	FG-FGA	FT-FTA	Off	Def	Tot	PF	TP	Α	TO	Blk	Stl	Min
03	GUDMUNDSSON, Jon Ax.	*	5-10	0-2	0-0	0	2	2	2	10	4	4	0	- 1	33
15	MICHELSEN, Oskar	*	2-4	1-2	2-2	0	3	3	4	7	0	- 1	0	0	16
20	PRITCHETT, KiShawn	*	2-3	0-0	0-0	2	1	3	1	4	3	3	0	0	26
23	ALDRIDGE, Peyton	*	7-11	1-3	1-1	1	11	12	1	16	3	- 1	0	0	36
31	GRADY, Kellan	*	11-13	1-3	5-6	- 1	4	5	1	28	1	2	0	0	34
04	FREUNDLICH, Cal		0-0	0-0	0-0	0	0	0	0	0	0	0	0	0	1
05	WYNTER, Malcolm		0-0	0-0	0-0	0	1	- 1	0	0	0	1	0	0	3
14	BROWN, Michael		0-0	0-0	0-0	0	0	0	0	0	0	0	0	0	1
22	MAGARITY, Will		1-1	1-1	1-3	2	5	7	0	4	2	0	1	- 1	23
24	COLLINS, Carter		2-2	0-0	0-1	0	1	- 1	4	4	0	- 1	0	0	9
25	JONES, Bates		0-0	0-0	0-0	0	1	- 1	0	0	1	0	0	0	4
32	REIGEL, Rusty		1-1	1-1	0-0	0	0	0	0	3	0	- 1	0	0	14
	Team					0	1	1							
	Totals		31-45	5-12	9-13	6	30	36	13	76	14	14	1	2	200

FG % 1st Half: 16-26 61.5% 2nd half: 15-19 3FG % 1st Half: 4-10 40.0% 2nd half: 1-2 FT % 1st Half: 3-5 60.0% 2nd half: 6-8 78.9% 50.0% 75.0% Game: 31-45 Game: 5-12 Game: 9-13

Total 3-Ptr

Officials: Raymond Styons, Brooks Wells, Raymond Natili Technical fouls: Fordham-None. Davidson-None. Attendance: 3212

	Score by periods	1st	2nd	Total
ı	Fordham	25	27	52
j	Davidson	39	37	76

Last FG - FOR 2nd-01:14, DAV 2nd-01:23. Largest lead - FOR None, DAV by 33 2nd-05:58. FOR led for 00:00. DAV led for 39:41. Game was tied for 00:19.

### **GAME #27 DAVIDSON 71 - DUOUESNE 60**

Official Basketball Box Score -- Game Totals -- Final Statistics Davidson vs Duquesne 02/24/18 12:00pm at A.J. Palumbo Center

# Davidson 71 ● 17-10, 12-4 Total 3-Ptr

			Total	3-Ptr		Rel	ooun	ids .							
##	Player		FG-FGA	FG-FGA	FT-FTA	Off	Def	Tot	PF	TP	Α	TO	Blk	Stl	Min
15	MICHELSEN, Oskar	f	2-3	1-2	0-0	0	2	2	3	5	0	0	0	1	12
23	ALDRIDGE, Peyton	f	6-17	2-6	3-4	1	9	10	2	17	2	0	0	0	39
03	GUDMUNDSSON, Jon A	g	3-7	2-4	0-0	1	9	10	1	8	2	2	0	2	39
20	PRITCHETT, KiShawn	g	1-1	1-1	4-4	0	0	0	2	7	2	2	0	1	23
31	GRADY, Kellan	g	8-14	3-6	11-14	0	0	0	1	30	3	1	0	2	39
05	WYNTER, Malcolm		0-0	0-0	0-0	0	0	0	0	0	0	0	0	0	1
22	MAGARITY, Will		2-4	0-1	0-0	2	6	8	0	4	0	1	0	0	28
24	COLLINS, Carter		0-1	0-0	0-0	0	0	0	2	0	0	0	0	0	6
25	JONES, Bates		0-0	0-0	0-0	0	1	1	0	0	0	0	0	0	1
32	REIGEL, Rusty		0-0	0-0	0-0	0	0	0	0	0	3	0	0	0	12
	Team					0	0	0							
	Totals		22-47	9-20	18-22	4	27	31	11	71	12	6	0	6	200

FG % 1st Half: 10-21 47.6% 2nd half: 12-26 46.2% Game: 22-47 46.8% 3FG % 1st Half: 3-7 42.9% 2nd half: 6-13 46.2% Game: 9-20 45.0% FT% 1st Half: 10-12 83.3% 2nd half: 8-10 80.0% Game: 18-22 81.8% Deadball Rebounds

### Duquesne 60 • 15-14, 6-10

			Total	3-Ptr											
##	Player		FG-FGA	FG-FGA	FT-FTA	Off	Def	Tot	PF	TP	Α	TO	Blk	Stl	Min
00	BROWN, Chas	f	3-3	1-1	0-2	3	2	5	3	7	1	0	0	1	21
02	JAMES, Eric	f	2-4	1-3	1-2	0	0	0	1	6	0	1	0	1	17
55	ROBINSON, Jordan	С	2-4	0-0	1-2	1	4	5	1	5	1	1	0	0	22
04	CASTRO-CANEDDY, Re	g	2-8	1-5	0-0	1	3	4	0	5	3	3	0	1	32
50	WILLIAMS JR, Eric	g	4-14	2-6	2-2	1	5	6	4	12	1	0	0	1	31
01	LEWIS II, Mike		5-12	5-11	0-0	0	3	3	1	15	0	1	0	0	26
03	SMITH, Tarin		3-9	1-4	1-1	0	3	3	2	8	4	2	0	1	23
20	TAYLOR, Kellon		0-0	0-0	0-0	0	1	1	2	0	0	1	0	0	13
22	KRIVACEVIC, Marko		0-0	0-0	0-0	0	0	0	1	0	0	0	0	0	2
25	VERHOEVEN, Tydus		1-2	0-0	0-0	0	0	0	4	2	1	0	0	0	13
	Team					2	1	3							
	Totals		22-56	11-30	5-9	8	22	30	19	60	11	9	0	5	200

FG % 1st Half: 11-27 40.7% 2nd half: 11-29 37.9% Game: 22-56 39.3% 3FG % 1st Half: 6-16 37.5% 2nd half: 5-14 35.7% Game: 11-30 36.7% FT % 1st Half: 3-7 42.9% 2nd half: 2-2 100.0 Game: 5-9 55.6%

Officials: Sean Hull, Chuck Jones, Greg Evans Technical fouls: Davidson-None. Duquesne-None. Attendance: 2555

Score by periods	1st	2nd	Total
Davidson	33	38	71
Duquesne	31	29	60

Last FG - DAV 2nd-01:08, DUQ 2nd-00:25. Largest lead - DAV by 13 2nd-00:52, DUQ by 11 1st-09:18. DAV led for 19:52. DUQ led for 16:30. Game was tied for 03:38.

Off 2nd Fast T/O Chance Break Bench 6 5 4 4 7 9 0 25 In Paint 22 20 DAV

> Score tied - 4 times. Lead changed - 3 times.

### **GAME #28** ST. BONAVENTURE 117 - DAVIDSON 113 (30T)

Official Baskethall Box Score -- Game Totals -- Final Statistics Davidson vs St. Bonaventure 02/27/18 9:00 PM at Reilly Center at St. Bonaventure, NY

Total 3-Ptr

### Davidson 113 • 17-11, A10 12-5

##	Player		FG-FGA	FG-FGA	FT-FTA	Off	Def	Tot	PF	TP	Α	TO	Blk	Stl	Min
15	MICHELSEN, Oskar	f	2-5	1-4	0-0	0	2	2	5	5	- 1	0	0	0	22
23	ALDRIDGE, Peyton	f	14-22	8-11	9-12	3	9	12	5	45	0	2	2	- 1	51
03	GUDMUNDSSON, Jon Ax.	g	5-12	2-4	2-2	1	9	10	1	14	7	2	0	1	53
20	PRITCHETT, KiShawn	g	1-6	1-5	0-0	2	2	4	2	3	6	4	0	0	45
31	GRADY, Kellan	g	10-26	3-14	16-16	1	3	4	3	39	2	5	0	1	53
05	WYNTER, Malcolm		0-0	0-0	0-0	0	0	0	1	0	0	0	0	0	0+
22	MAGARITY, Will		1-2	0-1	0-0	1	4	5	5	2	2	0	1	1	30
24	COLLINS, Carter		0-0	0-0	0-0	0	0	0	5	0	0	- 1	0	0	5
25	JONES, Bates		0-0	0-0	0-0	1	0	1	0	0	1	1	0	0	0+
32	REIGEL, Rusty		1-2	1-1	2-2	0	3	3	4	5	2	0	0	0	16
	Team					2	1	3				1			
	Totals		34-75	16-40	29-32	11	33	44	31	113	21	16	3	4	275

Rehounds

FG % 1st Half: 14-28 50.0% 2nd half: 12-28 42.9% OT: 8-19 42.1% Game: 34-75 3FG % 1st Half: 8-20 40.0% 2nd half: 41-1 36.4% OT: 4-9 44.4% Game: 16-40 FT % 1st Half: 5-5 10.0% 2nd half: 9-11 81.8% OT: 15-16 93.8% Game: 29-32 45.3% Deadball 40.0% Rebounds 90.6% 1,1

### St. Bonaventure 117 • 23-6, A10 13-4

			lotal	3-Ptr		. Re	boun	ds .							
##	Player		FG-FGA	FG-FGA	FT-FTA	Off	Def	Tot	PF	TP	Α	TO	Blk	StI	Min
11	STOCKARD, Courtney	f	11-17	4-7	5-5	- 1	6	7	5	31	3	3	2	2	44
32	IKPEZE, Amadi	С	0-5	0-0	0-4	1	4	5	2	0	0	1	1	0	20
01	TAQQEE, Idris	g	0-3	0-0	3-6	4	4	8	5	3	2	1	3	0	44
02	MOBLEY, Matt	g	7-17	5-15	14-16	0	6	6	4	33	- 1	0	0	- 1	55
03	ADAMS, Jaylen	g	10-18	5-12	9-9	0	4	4	5	34	5	4	0	2	49
04	KAPUTO, Nelson		1-2	0-1	3-3	0	0	0	1	5	2	1	0	0	11
05	NGALAKULONDI, Tshiefu		1-1	0-0	0-0	0	0	0	1	2	0	0	0	0	4
15	GRIFFIN, LaDarien		4-10	0-0	1-2	3	5	8	5	9	- 1	1	1	0	40-
21	BROCKINGTON, Izaiah		0-0	0-0	0-2	0	0	0	1	0	0	0	1	0	8
	Team					1	3	4							
	Totals		34-73	14-35	35-47	10	32	42	29	117	14	11	8	5	275

FG % 1st Half: 12-26 46.2% 2nd half: 14-29 48.3% OT: 8-18 44.4% 3FG % 1st Half: 6-14 42.9% 2nd half: 3-10 30.0% OT: 5-11 45.5% FT % 1st Half: 7-9 77.8% 2nd half: 10-11 90.9% OT: 18-27 66.7%

Officials: Brian O'Connell, Jeff Anderson, A.J. Desai Technical fouls: Davidson-None. St. Bonaventure-None. Attendance: 4865

Score by periods	1st	2nd	ОТ	OT2	OT3	Total
Davidson	41	37	13	9	13	113
St. Bonaventure	37	41	13	9	17	117

Last FG - DAV OT3-00:01, SBU OT3-02:00. Largest lead - DAV by 6 2nd-19:42, SBU by 15 1st-13:50. DAV led for 16:59. SBU led for 31:54. Game was tied for 06:03.

Score tied - 15 times. Lead changed - 23 times.

### **GAME #29 DAVIDSON 63 - RHODE ISLAND 61**

Official Basketball Box Score -- Game Totals -- Final Statistics Rhode Island vs Davidson 03/02/18 8:00 PM at Davidson, N.C. -- John M. Belk Arena

Rhode Island 61 • 23-6, 15-3 A-10

			Total	3-Ptr	Rebounds										
##	Player		FG-FGA	FG-FGA	FT-FTA	Off	Def	Tot	PF	TP	Α	TO	Blk	StI	Min
00	MATTHEWS, E.C.	*	3-9	0-5	0-1	- 1	3	4	3	6	4	4	1	1	28
11	DOWTIN, Jeff	*	2-6	0-0	0-0	0	6	6	0	4	3	0	0	0	32
13	ROBINSON, Stanford	*	5-10	1-3	0-0	2	6	8	0	11	0	1	0	0	30
32	TERRELL, Jared	*	8-16	4-9	2-6	1	0	1	1	22	3	1	0	1	36
34	BERRY, Andre	*	1-3	0-0	0-0	2	3	5	3	2	0	0	0	0	13
01	GARRETT, Jarvis		0-3	0-2	0-0	0	- 1	1	1	0	0	0	0	0	14
02	RUSSELL, Fatts		1-8	1-5	2-2	1	2	3	3	5	0	0	0	0	18
10	LANGEVINE, Cyril		5-6	0-0	1-2	6	5	11	1	11	0	- 1	0	0	25
45	AKELE, Nicola		0-1	0-0	0-0	0	0	0	1	0	0	0	0	0	4
	Team					0	1	1							
	Totals		25-62	6-24	5-11	13	27	40	13	61	10	7	1	2	200
FG % 1st Half: 14-32 43.8% 2nd half: 11-30 36.7% Game: 25-62 40.3% Deadball													Deadball		

FG % 1st Half: 14-32 43.8% 3FG % 1st Half: 5-16 31.3% FT % 1st Half: 2-2 100.0% 2nd half: 11-30 36.7% 2nd half: 1-8 12.5% 2nd half: 3-9 33.3%

Davidson 63 · 18-11, 13-5 A-10

			Total	3-Ptr		Re	boun	ds .							
##	Player		FG-FGA	FG-FGA	FT-FTA	Off	Def	Tot	PF	TP	Α	TO	Blk	StI	Min
03	GUDMUNDSSON, Jon Ax.	*	2-6	1-3	6-7	0	6	6	2	11	6	- 1	0	0	37
15	MICHELSEN, Oskar	*	2-6	1-5	0-0	0	- 1	1	0	5	2	0	- 1	0	19
22	MAGARITY, Will	*	4-7	1-2	0-0	4	2	6	2	9	0	3	0	0	21
23	ALDRIDGE, Peyton	*	6-14	2-6	4-4	1	11	12	1	18	- 1	- 1	0	1	40
32	REIGEL, Rusty	*	1-2	0-1	0-0	- 1	4	5	3	2	0	- 1	0	0	23
05	WYNTER, Malcolm		0-0	0-0	0-0	0	0	0	0	0	0	0	0	0	0+
20	PRITCHETT, KiShawn		1-9	0-6	0-0	1	- 1	2	0	2	0	0	1	0	22
31	GRADY, Kellan		6-12	2-5	2-3	1	- 1	2	3	16	- 1	2	0	2	38
	Team					1	3	4							
	Totals		22-56	7-28	12-14	9	29	38	11	63	10	8	2	3	200

Game: 7-28 Game: 12-14

Rebounds

FG % 1st Half: 10-26 38.5% 2nd half: 12-30 3FG % 1st Half: 5-14 35.7% 2nd half: 2-14 FT % 1st Half: 4-4 100.0% 2nd half: 8-10 Officials: Roger Ayers, Mike Eades, Lee Cassell Technical fouls: Rhode Island-None. Davidson-Non

Score by periods	1st	2nd	Total
Rhode Island	35	26	61
Davidson	29	34	63

Last FG - URI 2nd-02:47. DAV 2nd-00:03. Largest lead - URI by 9 1st-06:25, DAV by 5 1st-17:53. URI led for 31:37. DAV led for 02:37. Game was tied for 05:46.

Deadball Rebounds

### Score tied - 8 times Lead changed - 4 times.

### **GAME #30 DAVIDSON 78 - SAINT LOUIS 60**

Official Basketball Box Score -- Game Totals -- Final Statistics SAINT LOUIS vs DAVIDSON 03/09/18 8:30 PM at Washington, D.C. - Capital One Arena

SAINT LOUIS 60 • (17-16)

			Total	3-Ptr		Re	bour	ıds							
##	Player		FG-FGA	FG-FGA	FT-FTA	Off	Def	Tot	PF	TP	Α	TO	Blk	Stl	Min
01	FOREMAN, D.J.	f	0-0	0-0	0-0	2	0	2	4	0	0	3	0	0	13
20	JOHNSON, Jalen	f	2-7	2-6	4-4	1	3	4	3	10	2	0	0	0	40-
22	FRENCH, Hasahn	f	4-7	0-0	0-0	0	4	4	2	8	1	4	1	0	34
03	BESS, Javon	g	5-9	1-3	2-2	1	6	7	3	13	4	1	1	1	40
05	ROBY, Davell	g	8-15	6-9	4-4	2	1	3	4	26	1	1	0	0	36
21	PSIMITIS, Markos		0-1	0-1	0-0	0	0	0	0	0	0	0	0	0	2
24	HINES, Aaron		1-7	1-3	0-0	0	2	2	3	3	1	1	0	1	29
25	ANTHONY, Rashed		0-0	0-0	0-0	0	0	0	0	0	0	0	0	0	6
	Team					0	1	1				1			
	Totals		20-46	10-22	10-10	6	17	23	19	60	9	11	2	2	200

FG % 1st Half: 8-20 40.0% 2nd half: 12-26 46.2% Game: 20-46 43.5% 3FG % 1st Half: 5-9 55.6% 2nd half: 5-13 38.5% Game: 10-22 45.5% FT % 1st Half: 2-2 100.0 2nd half: 8-8 100.0 Game: 10-10 100.0

DAVIDSON 78 • (19-11)

			lotal	3-Ptr		. Re	bour	ıds							
##	Player		FG-FGA	FG-FGA	FT-FTA	Off	Def	Tot	PF	TP	Α	TO	Blk	Stl	Min
15	MICHELSEN, Oskar	f	0-2	0-1	0-0	0	1	1	4	0	1	2	0	1	15
23	ALDRIDGE, Peyton	f	13-19	6-6	3-4	0	7	7	0	35	5	0	1	0	36
03	GUDMUNDSSON, Jon A	g	2-5	2-4	2-2	0	4	4	0	8	4	1	0	1	35
20	PRITCHETT, KiShawn	g	0-2	0-2	0-0	2	1	3	2	0	3	0	0	1	33
31	GRADY, Kellan	g	7-11	1-4	4-6	2	3	5	1	19	3	0	0	3	35
04	FREUNDLICH, Cal		0-0	0-0	0-0	0	0	0	0	0	0	0	0	0	1
05	WYNTER, Malcolm		0-0	0-0	2-2	0	0	0	0	2	0	0	0	0	1
14	BROWN, Michael		0-0	0-0	0-0	0	0	0	0	0	0	0	0	0	1
22	MAGARITY, Will		3-5	1-3	0-0	0	0	0	3	7	1	0	0	0	16
24	COLLINS, Carter		1-2	0-1	0-0	0	2	2	0	2	0	0	0	0	3
25	JONES, Bates		0-1	0-0	0-0	0	0	0	1	0	0	0	0	0	3
32	REIGEL, Rusty		2-4	1-2	0-0	1	2	3	0	5	1	1	0	0	21
	Team					1	0	1				1			
	Totals		28-51	11-23	11-14	6	20	26	11	78	18	5	1	6	200

FG % 1st Half: 16-29 55.2% 2nd half: 12-22 54.5% Game: 28-51 54.9% 3FG % 1st Half: 9-16 56.3% 2nd half: 2-7 28.6% Game: 11-23 47.8% FT % 1st Half: 0-0 0.0% 2nd half: 11-14 78.6% Game: 11-14 78.6%

Officials: Wally Rutecki, Les Jones, Mark Schnur Technical fouls: SAINT LOUIS-None. DAVIDSON-None. Attendance: 7664 2018 Atlantic 10 Men's Basketball Championship - Quarterfinals

Score by periods	1st	2nd	Total
SAINT LOUIS	23	37	60
DAVIDSON	41	37	78

Off 2nd Fast T/O Chance Break Bench 4 11 3 3 22 10 2 16

Last FG - SLU 2nd-01:47, DAV 2nd-02:33. Largest lead - SLU None, DAV by 26 1st-04:14. SLU led for 00:00. DAV led for 38:11. Game was tied for 01:29.

Score tied - 1 time. Lead changed - 0 times

### **GAME #31 DAVIDSON 82 - ST. BONAVENTURE 70**

Official Basketball Box Score -- Game Totals -- Final Statistics DAVIDSON vs ST. BONAVENTURE 03/10/18 3:30 PM at Washington, D.C. - Capital One Arena

Total 3-Ptr

**DAVIDSON 82 • 20-11** 

##	Player		FG-FGA	FG-FGA	FT-FTA	Off	Def	Tot	PF	TP	Α	TO	Blk	Stl	Min
15	MICHELSEN, Oskar	f	3-7	3-7	0-0	0	3	3	3	9	0	0	0	0	16
23	ALDRIDGE, Peyton	f	8-14	6-7	2-2	0	7	7	1	24	3	2	0	0	39
03	GUDMUNDSSON, Jon A	g	3-7	0-3	3-5	0	5	5	2	9	8	0	0	1	39
20	PRITCHETT, KiShawn	g	0-0	0-0	0-0	0	0	0	3	0	1	0	0	0	13
31	GRADY, Kellan	g	8-14	4-7	3-3	0	1	1	2	23	3	1	0	0	38
04	FREUNDLICH, Cal		0-0	0-0	0-0	0	0	0	0	0	0	0	0	0	1
05	WYNTER, Malcolm		0-0	0-0	0-0	0	0	0	0	0	0	0	0	0	1
14	BROWN, Michael		0-0	0-0	0-0	0	0	0	0	0	0	0	0	0	1
22	MAGARITY, Will		3-4	1-2	0-0	1	1	2	2	7	0	1	0	0	23
24	COLLINS, Carter		0-0	0-0	0-0	0	0	0	0	0	0	0	0	0	1
25	JONES, Bates		0-0	0-0	0-0	0	0	0	0	0	0	0	0	0	1
32	REIGEL, Rusty		3-4	2-3	2-2	0	4	4	1	10	8	0	0	1	27
	Team					2	1	3				1			
	Totale		20 E0	16 20	10 12	0	2	J	1.4	S	2	_	0	1	200

FG % 1st Half: 13-24 54.2% 2nd half: 15-26 57.7% Game: 28-50 56.0% 3FG % 1st Half: 10-18 55.6% 2nd half: 6-11 54.5% Game: 16-29 55.2% FT % 1st Half: 1-2 50.0% 2nd half: 9-10 90.0% Game: 10-12 83.3%

Deadball

ST. BONAVENTURE 70 • 25-7

			Total	3-Ptr		Reb	ooun	ıds							
##	Player		FG-FGA	FG-FGA	FT-FTA	Off	Def	Tot	PF	TP	Α	TO	Blk	Stl	Min
15	GRIFFIN, LaDarien	f	1-6	0-0	0-0	1	2	3	1	2	2	1	1	0	39
32	IKPEZE, Amadi	С	6-9	0-0	0-4	5	3	8	3	12	0	0	0	0	31
01	TAQQEE, Idris	g	5-6	0-0	1-2	2	7	9	2	11	2	0	1	1	29
02	MOBLEY, Matt	g	6-17	5-16	0-0	0	3	3	3	17	1	1	0	0	39
03	ADAMS, Jaylen	g	6-15	2-7	6-6	3	1	4	3	20	8	3	0	1	38
04	KAPUTO, Nelson		0-0	0-0	0-0	0	0	0	0	0	1	0	0	0	2
05	NGALAKULONDI, Tshief		2-3	0-0	0-0	0	0	0	1	4	0	0	0	0	4
21	BROCKINGTON, Izaiah		1-3	0-1	0-1	1	2	3	0	2	2	0	0	0	11
33	AYENI, Josh		1-2	0-0	0-0	2	0	2	1	2	0	1	0	1	7
	Team					0	2	2							
	Totals		28-61	7-24	7-13	14	20	34	14	70	16	6	2	3	200

Officials: Paul Szelc, Clarence Armstrong, Earl Walton Technical fouls: DAVIDSON-None. ST. BONAVENTURE-None. 2018 Atlantic 10 Men's Basketball Championship - Semifinals

Score by periods	1st	2nd	Total
DAVIDSON	37	45	82
ST. BONAVENTURE	31	39	70

Last FG - DAV 2nd-01:49, SBU 2nd-00:27. Largest lead - DAV by 14 2nd-00:39, SBU by 3 1st-17:01. DAV led for 32:26. SBU led for 02:11. Game was tied for 05:13.

Chance Break Bench

Score tied - 3 times. Lead changed - 2 times.

### **GAME #32 DAVIDSON 58 - RHODE ISLAND 57**

Official Basketball Box Score -- Game Totals -- Final Statistics DAVIDSON vs RHODE ISLAND 03/11/18 1:00 PM at Washington, D.C. - Capital One Arena

DAVIDSON 58 • 21-11

			Total	3-Ptr		Rel	ooun	ds .							
##	Player		FG-FGA	FG-FGA	FT-FTA	Off	Def	Tot	PF	TP	Α	TO	Blk	Stl	Min
15	MICHELSEN, Oskar	f	2-4	1-2	3-4	1	3	4	4	8	1	1	0	1	20
23	ALDRIDGE, Peyton	f	5-12	0-1	3-3	1	6	7	0	13	2	0	0	0	40
03	GUDMUNDSSON, Jon A	g	3-8	0-0	3-4	1	6	7	2	9	4	2	0	2	40
20	PRITCHETT, KiShawn	g	3-10	3-8	0-0	1	1	2	0	9	0	3	1	0	30
31	GRADY, Kellan	g	6-13	2-5	3-3	1	2	3	2	17	1	1	0	1	40
22	MAGARITY, Will		0-1	0-1	2-2	0	3	3	3	2	1	2	3	0	18
32	REIGEL, Rusty		0-2	0-1	0-0	0	3	3	3	0	0	2	0	0	12
	Team					1	2	3				1			
	Totals		19-50	6-18	14-16	6	26	32	14	58	9	12	4	4	200

FG % 1st Half: 13-29 44.8% 2nd half: 6-21 28.6% Game: 19-50 38.0% 3F6 % 1st Half: 4-11 36.4% 2nd half: 2-7 28.6% Game: 6-18 33.3% FT % 1st Half: 2-3 66.7% 2nd half: 12-13 92.3% Game: 14-16 87.2%

Rehounds

Total 3-Ptr

RHODE ISLAND 57 • 25-7

##	Player		FG-FGA	FG-FGA	FT-FTA	Off	Def	Tot	PF	TP	Α	TO	Blk	Stl	Min
34	BERRY, Andre	f	4-6	0-0	0-2	1	1	2	2	8	0	2	0	0	17
00	MATTHEWS, E.C.	g	7-16	4-8	2-4	2	6	8	1	20	0	2	1	0	35
11	DOWTIN, Jeff	g	3-9	1-5	2-2	1	3	4	2	9	3	2	0	0	35
13	ROBINSON, Stanford	g	1-7	1-3	0-0	1	5	6	0	3	3	1	0	1	33
32	TERRELL, Jared	g	1-5	1-3	2-2	0	5	5	4	5	1	1	0	0	25
01	GARRETT, Jarvis		2-2	1-1	1-1	0	4	4	2	6	4	2	0	0	22
02	RUSSELL, Fatts		0-3	0-3	1-2	0	0	0	3	1	1	1	0	1	11
10	LANGEVINE, Cyril		2-4	0-0	1-4	4	2	6	2	5	0	3	3	1	22
	Team					2	0	2							
	Totals		20-52	8-23	9-17	11	26	37	16	57	12	14	4	3	200

Deadball Rebounds

Officials: Roger Ayers, Mike Eades, Jeff Anderson Technical fouls: DAVIDSON-None. RHODE ISLAND-None. Attendance: 7643 2018 Atlantic 10 Men's Basketball Championship - Final Davidson wins first Atlantic 10 Championship

Score by periods	1st	2nd	Total
DAVIDSON	32	26	58
DHODE ICLAND	33	2/	57

Last FG - DAV 2nd-01:14, URI 2nd-03:41. Largest lead - DAV by 8 2nd-12:43, URI by 4 2nd-03:41. DAV led for 28:06. URI led for 07:06. Game was tied for 04:48.

Score tied - 4 times. Lead changed - 10 times.

### 2017-18 Davidson Men's Basketball Davidson Team Game-by-Game (as of Mar 11, 2018) All games

### **TEAM STATISTICS**

CHARLESTON SOUTHER 11/10/17 110-62 W 35-70 .500 26-53 .491 14-17 .824 10 31 41 41.0 12 29 1 1 6 110 110.0 UNCW 11/14/17 108-81 W 39-69 .565 13-33 .394 17-22 .773 9 26 35 38.0 22 23 6 0 4 108 109.0 at Nevada 11/21/17 68-81 L 23-56 .411 13-36 .361 9-11 .818 7 23 30 35.3 16 18 15 0 5 68 95.3 at Appalachian State 11/25/17 62-78 L 26-65 .400 9-33 .273 1-4 .250 8 27 35 35.2 21 17 11 2 2 2 62 87.0 at Charlotte 11/28/17 85-70 W 33-64 .516 8-29 .276 11-18 .611 11 26 37 35.6 20 22 11 2 6 85 86.6 NORTH CAROLINA 12/01/17 75-85 L 26-64 .406 14-33 .424 9-10 .900 4 19 23 33.5 21 19 7 4 7 75 84.7 VMI 12/05/17 74-51 W 24-59 .407 9-26 .346 17-21 .810 10 28 38 34.1 9 17 9 1 8 74 83.1 at Virginia 12/25/17 60-80 L 24-50 .480 8-26 .308 4-7 .571 4 24 28 33.4 18 14 13 5 3 60 80.2 vs New Mexico State 12/22/17 68-69 L 24-51 .471 7-21 .333 13-15 .867 5 24 29 32.9 13 14 14 4 2 6 68 78.9 at Hawai'i 12/23/17 71-79 L 24-63 .381 9-27 .333 14-20 .700 13 22 35 33.1 23 14 12 1 5 71 78.1 vs Akron 12/25/17 91-78 W 33-62 .532 13-28 .464 12-15 .800 4 25 29 32.7 17 21 6 2 5 91 79.3 at Richmond 12/30/17 88-69 L 20-55 .364 8-27 .296 10-12 .833 5 26 31 32.6 18 10 8 2 1 58 77.5 SAINT LOUIS 01/03/18 54-51 W 21-48 .438 4-23 .174 8-10 .800 6 24 30 32.4 15 14 14 1 7 7 54 75.7 at George Mason 01/07/18 86-59 W 35-63 .556 11-26 .423 5-6 .833 8 27 35 32.8 13 13 6 1 8 72 76.1 at Fordham 01/14/18 75-45 W 28-53 .528 15-26 .577 4-8 .500 9 23 32 32 32.8 5 25 5 1 4 75 76.1 at Fordham 01/14/18 75-45 W 28-53 .528 15-26 .577 4-8 .500 9 23 32 32.8 5 25 5 5 1 4 75 76.1 at Fordham 01/128/18 83-73 W 28-53 .528 15-26 .577 4-8 .500 9 21 30 32.6 13 11 9 0 2 2 64 75.8 at Dayton 01/28/18 63-66 L 23-50 .460 7-22 .318 10-12 .833 8 28 36 32.7 13 9 17 3 3 63 75.1					Total		3-Point	ers	Free thi	rows		Rebou	ınds								
UNCW 11/1/17 108-81 W 39-69 .565 13-33 .394 17-22 .773 9 26 35 38.0 22 23 6 0 4 108 109.0 at Nevada 11/21/17 68-81 L 23-56 .411 13-36 .361 9-11 .818 7 23 30 35.3 16 18 15 0 5 68 95.3 at Appalachian State 11/25/17 62-78 L 26-65 .400 9-33 .273 1-4 .250 8 27 35 35.2 21 17 11 2 2 2 62 87.0 at Charlotte 11/28/17 85-70 W 33-64 .516 8-29 .276 11-18 .611 11 26 37 35.6 20 22 11 2 6 85 86.6 NORTH CAROLINA 12/01/17 75-85 L 26-64 .406 14-33 .424 9-10 .900 4 19 23 33.5 21 19 7 4 7 75 84.7 VMI 12/05/17 74-51 W 24-59 .407 9-26 .346 17-21 .810 10 28 38 34.1 9 17 9 1 8 74 83.1 at Virginia 12/16/17 68-69 L 24-50 .480 8-26 .308 4-7 .571 4 24 28 33.4 18 14 13 5 3 60 80.2 vs New Mexico State 12/22/17 68-69 L 24-51 .471 7-21 .333 13-15 .867 5 24 29 32.9 13 14 14 4 2 68 78.9 at Richmond 12/30/17 58-69 L 24-63 .381 9-27 .333 14-20 .700 13 22 35 33.1 23 14 12 1 5 71 78.1 vs Akron 12/25/17 91-78 W 33-62 .532 13-28 .464 12-15 .800 6 24 30 32.4 15 14 14 1 7 5 54 75.7 at George Mason 01/07/18 86-59 W 35-63 .556 11-26 .423 5-6 .833 8 27 35 32.6 9 15 7 3 8 86 76.4 GEORGE WASHINGTON 01/10/18 72-45 W 30-56 .536 4-16 .250 8-11 .727 11 26 37 32.9 13 13 6 1 8 72 76.1 at Fordham 01/14/18 75-45 W 28-53 .528 15-26 .577 4-8 .500 9 23 32 32.8 13 11 9 0 2 2 64 75.8 at Dayton 01/23/18 64-65 L 25-53 .472 10-23 .435 4-6 .667 9 21 30 32.6 13 11 9 0 2 2 64 75.8 at Dayton 01/28/18 63-66 L 23-50 .460 7-22 .318 10-12 .833 8 28 36 32.7 13 9 17 3 3 63 75.1	Opponent	Date	Score		fg-fga	pct	3fg-fga	pct	ft-fta	pct	off	def	tot	avg	pf	а	t/o	blk	stl	pts	avg
at Nevada 11/21/17 68-81 L 23-56 411 13-36 361 9-11 818 7 23 30 35.3 16 18 15 0 5 68 95.3 at Appalachian State 11/25/17 62-78 L 26-65 400 9-33 .273 1-4 .250 8 27 35 35.2 21 17 11 2 2 6 85 86.6 NORTH CAROLINA 12/01/17 75-85 L 26-64 406 14-33 .424 9-10 .900 4 19 23 33.5 21 19 7 4 7 75 84.7 VMI 12/05/17 74-51 W 24-59 .407 9-26 .346 17-21 .810 10 28 38 34.1 9 17 9 1 8 74 83.1 at Virginia 12/05/17 74-51 W 24-59 .407 9-26 .346 17-21 .810 10 28 38 .34.1 9 17 9 1 8 74 83.1 at Virginia 12/22/17 68-69 L 24-51 .471 7-21 .333 13-15 .867 5 24 29 32.9 13 14 14 4 2 68 78.9 at Hawai'i 12/23/17 71-79 L 24-63 .381 9-27 .333 14-20 .700 13 22 35 33.1 23 14 12 1 5 71 78.1 vs Akron 12/25/17 91-78 W 33-62 .532 13-28 .464 12-15 .800 4 25 29 32.7 17 21 6 2 5 91 79.3 at Richmond 12/30/17 58-69 L 20-55 .364 8-27 .296 10-12 .833 5 26 31 32.6 18 10 8 2 1 5 8 77.5 at George Mason 01/07/18 86-59 W 35-63 .556 11-26 .423 5-66 .833 8 27 35 32.2 13 1 9 7 3 8 86 76.4 GEORGE WASHINGTON 01/10/18 72-45 W 28-53 .528 15-26 .577 4-8 .500 9 23 32 32.7 13 9 17 3 3 63 75.1	CHARLESTON SOUTHER	11/10/17	110-62	W	35-70	.500	26-53	.491	14-17	.824	10	31	41	41.0	12	29	1	1	6	110	110.0
at Appalachian State	UNCW	11/14/17	108-81	W	39-69	.565	13-33	.394	17-22	.773	9	26	35	38.0	22	23	6	0	4	108	109.0
at Charlotte 11/28/17 85-70 W 33-64 .516 8-29 .276 11-18 .611 11 26 37 35.6 20 22 11 2 6 85 86.6 NORTH CAROLINA 12/01/17 75-85 L 26-64 .406 14-33 .424 9-10 .900 4 19 23 33.5 21 19 7 4 7 75 84.7 VMI 12/05/17 74-51 W 24-59 .407 9-26 .346 17-21 .810 10 28 38 34.1 9 17 9 1 8 74 83.1 at Virginia 12/16/17 60-80 L 24-50 .480 8-26 .308 4-7 .571 4 24 28 33.4 18 14 13 5 3 60 80.2 vs New Mexico State 12/22/17 68-69 L 24-51 .471 7-21 .333 13-15 .867 5 24 29 32.9 13 14 14 4 2 68 78.9 at Hawai'i 12/23/17 71-79 L 24-63 .381 9-27 .333 14-20 .700 13 22 35 33.1 23 14 12 1 5 71 78.1 vs Akron 12/25/17 91-78 W 33-62 .532 13-28 .464 12-15 .800 4 25 29 32.7 17 21 6 2 5 91 79.3 at Richmond 12/30/17 58-69 L 20-55 .364 8-27 .296 10-12 .833 5 26 31 32.6 18 10 8 2 1 58 77.5 SAINT LOUIS 01/03/18 54-51 W 21-48 .438 4-23 .174 8-10 .800 6 24 30 32.4 15 14 14 1 7 54 75.7 at George Mason 01/07/18 86-59 W 35-63 .556 11-26 .423 5-6 .833 8 27 35 32.6 9 15 7 3 8 86 76.4 GEORGE WASHINGTON 01/10/18 72-45 W 30-56 .536 4-16 .250 8-11 .727 11 26 37 32.9 13 13 6 1 8 72 76.1 at Fordham 01/14/18 75-45 W 28-53 .528 15-26 .577 4-8 .500 9 23 32 32.8 5 25 5 1 4 75 76.1 ST. BONAVENTURE 01/19/18 83-73 W 28-53 .528 15-26 .577 4-8 .500 9 23 32.7 13 9 17 3 3 63 75.1 at Dayton 01/28/18 63-66 L 23-50 .460 7-22 .318 10-12 .833 8 28 36 32.7 13 9 17 3 3 63 75.1	at Nevada	11/21/17	68-81	L	23-56	.411	13-36	.361	9-11	.818	7	23	30	35.3	16	18	15	0	5	68	95.3
NORTH CAROLINA 12/01/17 75-85 L 26-64 .406 14-33 .424 9-10 .900 4 19 23 33.5 21 19 7 4 7 75 84.7 VMI 12/05/17 74-51 W 24-59 .407 9-26 .346 17-21 .810 10 28 38 34.1 9 17 9 1 8 74 83.1 at Virginia 12/16/17 60-80 L 24-50 .480 8-26 .308 4-7 .571 4 24 28 33.4 18 14 13 5 3 60 80.2 vs New Mexico State 12/22/17 68-69 L 24-51 .471 7-21 .333 13-15 .867 5 24 29 32.9 13 14 14 4 2 68 78.9 at Hawai'i 12/23/17 71-79 L 24-63 .381 9-27 .333 14-20 .700 13 22 35 33.1 23 14 12 1 5 71 78.1 vs Akron 12/25/17 91-78 W 33-62 .532 13-28 .464 12-15 .800 4 25 29 32.7 17 21 6 2 5 91 79.3 at Richmond 12/30/17 58-69 L 20-55 .364 8-27 .296 10-12 .833 5 26 31 32.6 18 10 8 2 1 58 77.5 SAINT LOUIS 01/03/18 54-51 W 21-48 .438 4-23 .174 8-10 .800 6 24 30 32.4 15 14 14 1 7 7 54 75.7 at George Mason 01/07/18 86-59 W 35-63 .556 11-26 .423 5-6 .833 8 27 35 32.6 9 15 7 3 8 86 76.4 GEORGE WASHINGTON 01/10/18 72-45 W 30-56 .536 4-16 .250 8-11 .727 11 26 37 32.9 13 13 6 1 8 72 76.1 at Fordham 01/14/18 75-45 W 28-53 .528 15-26 .577 4-8 .500 9 23 32 32.8 5 25 5 1 4 75 76.1 ST. BONAVENTURE 01/19/18 83-73 W 28-53 .528 14-33 .424 13-14 .929 5 26 31 32.7 16 17 11 2 3 83 76.5 at Dayton 01/23/18 64-65 L 25-53 .472 10-23 .435 4-6 .667 9 21 30 32.6 13 11 9 0 2 2 64 75.8 RICHMOND 01/28/18 63-66 L 23-50 .460 7-22 .318 10-12 .833 8 28 36 32.7 13 9 17 3 3 63 75.1	at Appalachian State	11/25/17	62-78	L	26-65	.400	9-33	.273	1-4	.250	8	27	35	35.2	21	17	11	2	2	62	87.0
VMII 12/05/17 74-51 W 24-59 .407 9-26 .346 17-21 .810 10 28 38 34.1 9 17 9 1 8 74 83.1 at Virginia 12/16/17 60-80 L 24-50 .480 8-26 .308 4-7 .571 4 24 28 33.4 18 14 13 5 3 60 80.2 at Hawai'i 12/23/17 71-79 L 24-63 .381 9-27 .333 13-15 .867 5 24 29 32.9 13 14 14 4 2 68 78.9 at Hawai'i 12/25/17 91-78 W 33-62 .532 13-28 .464 12-15 .800 4 25 29 32.7 17 21 6 2 5 91 79.3 at Richmond 12/30/17 58-69 L 20-55 .364 8-27 .296 10-12 .833 5 26 31 32.6 18 10 8 2 1 58 77.5 SAINT LOUIS 01/03/18 54-51 W 21-48 .438 4-23 .174 8-10 .800 6 24 30 32.4 15 14 14 1 7 5 4 75.7 at George Mason 01/07/18 86-59 W 35-63 .556 11-26 .423 5-66 .833 8 27 35 32.6 9 15 7 3 8 86 76.4 GEORGE WASHINGTON 01/10/18 72-45 W 30-56 .536 4-16 .250 8-11 .727 11 26 37 32.9 13 13 6 1 8 72 76.1 at Fordham 01/14/18 75-45 W 28-53 .528 15-26 .577 4-8 .500 9 23 32 32 32.8 5 25 5 1 4 75 76.1 ST. BONAVENTURE 01/19/18 83-73 W 28-53 .528 14-33 .424 13-14 .929 5 26 31 32.6 13 11 9 0 2 6 4 75.8 RICHMOND 01/28/18 63-66 L 23-50 .460 7-22 .318 10-12 .833 8 28 36 32.7 13 9 17 3 3 6 3 75.1	at Charlotte	11/28/17	85-70	W	33-64	.516	8-29	.276	11-18	.611	11	26	37	35.6	20	22	11	2	6	85	86.6
at Virginia  12/16/17 60-80 L 24-50 .480 8-26 .308 4-7 .571 4 24 28 33.4 18 14 13 5 3 60 80.2  vs New Mexico State  12/22/17 68-69 L 24-51 .471 7-21 .333 13-15 .867 5 24 29 32.9 13 14 14 4 2 68 78.9  at Hawai'i  12/23/17 71-79 L 24-63 .381 9-27 .333 14-20 .700 13 22 35 33.1 23 14 12 1 5 71 78.1  vs Akron  12/25/17 91-78 W 33-62 .532 13-28 .464 12-15 .800 4 25 29 32.7 17 21 6 2 5 91 79.3  at Richmond  12/30/17 58-69 L 20-55 .364 8-27 .296 10-12 .833 5 26 31 32.6 18 10 8 2 1 58 77.5  SAINT LOUIS  01/03/18 54-51 W 21-48 .438 4-23 .174 8-10 .800 6 24 30 32.4 15 14 14 1 7 54 75.7  at George Mason  01/07/18 86-59 W 35-63 .556 11-26 .423 5-6 .833 8 27 35 32.6 9 15 7 3 8 86 76.4  GEORGE WASHINGTON  01/10/18 72-45 W 30-56 .536 4-16 .250 8-11 .727 11 26 37 32.9 13 13 6 1 8 72 76.1  at Fordham  01/14/18 75-45 W 28-53 .528 15-26 .577 4-8 .500 9 23 32 32.8 5 25 5 1 4 75 76.1  ST. BONAVENTURE  01/19/18 83-73 W 28-53 .528 14-33 .424 13-14 .929 5 26 31 32.7 16 17 11 2 3 83 76.5  at Dayton  01/23/18 64-65 L 25-53 .472 10-23 .435 4-6 .667 9 21 30 32.6 13 11 9 0 2 64 75.8  RICHMOND  01/28/18 63-66 L 23-50 .460 7-22 .318 10-12 .833 8 28 36 32.7 13 9 17 3 3 63 75.1	NORTH CAROLINA	12/01/17	75-85	L	26-64	.406	14-33	.424	9-10	.900	4	19	23	33.5	21	19	7	4	7	75	84.7
vs New Mexico State 12/22/17 68-69 L 24-51 .471 7-21 .333 13-15 .867 5 24 29 32.9 13 14 14 4 2 68 78.9 at Hawai'i 12/23/17 71-79 L 24-63 .381 9-27 .333 14-20 .700 13 22 35 33.1 23 14 12 1 5 71 78.1 vs Akron 12/25/17 91-78 W 33-62 .532 13-28 .464 12-15 .800 4 25 29 32.7 17 21 6 2 5 91 79.3 at Richmond 12/30/17 58-69 L 20-55 .364 8-27 .296 10-12 .833 5 26 31 32.6 18 10 8 2 1 58 77.5 SAINT LOUIS 01/03/18 54-51 W 21-48 .438 4-23 .174 8-10 .800 6 24 30 32.4 15 14 14 1 7 54 75.7 at George Mason 01/07/18 86-59 W 35-63 .556 11-26 .423 5-6 .833 8 27 35 32.6 9 15 7 3 8 86 76.4 GEORGE WASHINGTON 01/10/18 72-45 W 30-56 .536 4-16 .250 8-11 .727 11 26 37 32.9 13 13 6 1 8 72 76.1 at Fordham 01/14/18 75-45 W 28-53 .528 15-26 .577 4-8 .500 9 23 32 32.8 5 25 5 1 4 75 76.1 ST. BONAVENTURE 01/19/18 83-73 W 28-53 .528 14-33 .424 13-14 .929 5 26 31 32.7 16 17 11 2 3 83 76.5 RICHMOND 01/23/18 64-65 L 25-53 .472 10-23 .435 4-6 .667 9 21 30 32.6 13 11 9 0 2 64 75.8 RICHMOND 01/28/18 63-66 L 23-50 .460 7-22 .318 10-12 .833 8 28 36 32.7 13 9 17 3 3 63 75.1	VMI	12/05/17	74-51	W	24-59	.407	9-26	.346	17-21	.810	10	28	38	34.1	9	17	9	1	8	74	83.1
at Hawai'i 12/23/17 71-79 L 24-63 .381 9-27 .333 14-20 .700 13 22 35 33.1 23 14 12 1 5 71 78.1 vs Akron 12/25/17 91-78 W 33-62 .532 13-28 .464 12-15 .800 4 25 29 32.7 17 21 6 2 5 91 79.3 at Richmond 12/30/17 58-69 L 20-55 .364 8-27 .296 10-12 .833 5 26 31 32.6 18 10 8 2 1 58 77.5 SAINT LOUIS 01/03/18 54-51 W 21-48 .438 4-23 .174 8-10 .800 6 24 30 32.4 15 14 14 1 7 54 75.7 at George Mason 01/07/18 86-59 W 35-63 .556 11-26 .423 5-6 .833 8 27 35 32.6 9 15 7 3 8 86 76.4 GEORGE WASHINGTON 01/10/18 72-45 W 30-56 .536 4-16 .250 8-11 .727 11 26 37 32.9 13 13 6 1 8 72 76.1 at Fordham 01/14/18 75-45 W 28-53 .528 15-26 .577 4-8 .500 9 23 32 32.8 5 25 5 1 4 75 76.1 ST. BONAVENTURE 01/19/18 83-73 W 28-53 .528 14-33 .424 13-14 .929 5 26 31 32.7 16 17 11 2 3 83 76.5 at Dayton 01/23/18 64-65 L 25-53 .472 10-23 .435 4-6 .667 9 21 30 32.6 13 11 9 0 2 64 75.8 RICHMOND 01/28/18 63-66 L 23-50 .460 7-22 .318 10-12 .833 8 28 36 32.7 13 9 17 3 3 63 75.1	at Virginia	12/16/17	60-80	L	24-50	.480	8-26	.308	4-7	.571	4	24	28	33.4	18	14	13	5	3	60	80.2
vs Akron 12/25/17 91-78 W 33-62 .532 13-28 .464 12-15 .800 4 25 29 32.7 17 21 6 2 5 91 79.3 at Richmond 12/30/17 58-69 L 20-55 .364 8-27 .296 10-12 .833 5 26 31 32.6 18 10 8 2 1 58 77.5 SAINT LOUIS 01/03/18 54-51 W 21-48 .438 4-23 .174 8-10 .800 6 24 30 32.4 15 14 14 1 7 54 75.7 at George Mason 01/07/18 86-59 W 35-63 .556 11-26 .423 5-6 .833 8 27 35 32.6 9 15 7 3 8 86 76.4 GEORGE WASHINGTON 01/10/18 72-45 W 30-56 .536 4-16 .250 8-11 .727 11 26 37 32.9 13 13 6 1 8 72 76.1 at Fordham 01/14/18 75-45 W 28-53 .528 15-26 .577 4-8 .500 9 23 32 32.8 5 25 5 1 4 75 76.1 ST. BONAVENTURE 01/19/18 83-73 W 28-53 .528 14-33 .424 13-14 .929 5 26 31 32.7 16 17 11 2 3 83 76.5 at Dayton 01/23/18 64-65 L 25-53 .472 10-23 .435 4-6 .667 9 21 30 32.6 13 11 9 0 2 64 75.8 RICHMOND 01/28/18 63-66 L 23-50 .460 7-22 .318 10-12 .833 8 28 36 32.7 13 9 17 3 3 63 75.1	vs New Mexico State	12/22/17	68-69	L	24-51	.471	7-21	.333	13-15	.867	5	24	29	32.9	13	14	14	4	2	68	78.9
at Richmond 12/30/17 58-69 L 20-55 .364 8-27 .296 10-12 .833 5 26 31 32.6 18 10 8 2 1 58 77.5 SAINT LOUIS 01/03/18 54-51 W 21-48 .438 4-23 .174 8-10 .800 6 24 30 32.4 15 14 14 1 7 54 75.7 at George Mason 01/07/18 86-59 W 35-63 .556 11-26 .423 5-6 .833 8 27 35 32.6 9 15 7 3 8 86 76.4 GEORGE WASHINGTON 01/10/18 72-45 W 30-56 .536 4-16 .250 8-11 .727 11 26 37 32.9 13 13 6 1 8 72 76.1 at Fordham 01/14/18 75-45 W 28-53 .528 15-26 .577 4-8 .500 9 23 32 32.8 5 25 5 1 4 75 76.1 ST. BONAVENTURE 01/19/18 83-73 W 28-53 .528 14-33 .424 13-14 .929 5 26 31 32.7 16 17 11 2 3 83 76.5 at Dayton 01/23/18 64-65 L 25-53 .472 10-23 .435 4-6 .667 9 21 30 32.6 13 11 9 0 2 64 75.8 RICHMOND 01/28/18 63-66 L 23-50 .460 7-22 .318 10-12 .833 8 28 36 32.7 13 9 17 3 3 63 75.1	at Hawai'i	12/23/17	71-79	L	24-63	.381	9-27	.333	14-20	.700	13	22	35	33.1	23	14	12	1	5	71	78.1
SAINT LOUIS 01/03/18 54-51 W 21-48 .438 4-23 .174 8-10 .800 6 24 30 32.4 15 14 14 1 7 54 75.7 at George Mason 01/07/18 86-59 W 35-63 .556 11-26 .423 5-6 .833 8 27 35 32.6 9 15 7 3 8 86 76.4 GEORGE WASHINGTON 01/10/18 72-45 W 30-56 .536 4-16 .250 8-11 .727 11 26 37 32.9 13 13 6 1 8 72 76.1 at Fordham 01/14/18 75-45 W 28-53 .528 15-26 .577 4-8 .500 9 23 32 32.8 5 25 5 1 4 75 76.1 ST. BONAVENTURE 01/19/18 83-73 W 28-53 .528 14-33 .424 13-14 .929 5 26 31 32.7 16 17 11 2 3 83 76.5 at Dayton 01/23/18 64-65 L 25-53 .472 10-23 .435 4-6 .667 9 21 30 32.6 13 11 9 0 2 64 75.8 RICHMOND 01/28/18 63-66 L 23-50 .460 7-22 .318 10-12 .833 8 28 36 32.7 13 9 17 3 3 63 75.1	vs Akron	12/25/17	91-78	W	33-62	.532	13-28	.464	12-15	.800	4	25	29	32.7	17	21	6	2	5	91	79.3
at George Mason 01/07/18 86-59 W 35-63 .556 11-26 .423 5-6 .833 8 27 35 32.6 9 15 7 3 8 86 76.4 GEORGE WASHINGTON 01/10/18 72-45 W 30-56 .536 4-16 .250 8-11 .727 11 26 37 32.9 13 13 6 1 8 72 76.1 at Fordham 01/14/18 75-45 W 28-53 .528 15-26 .577 4-8 .500 9 23 32 32.8 5 25 5 1 4 75 76.1 ST. BONAVENTURE 01/19/18 83-73 W 28-53 .528 14-33 .424 13-14 .929 5 26 31 32.7 16 17 11 2 3 83 76.5 at Dayton 01/23/18 64-65 L 25-53 .472 10-23 .435 4-6 .667 9 21 30 32.6 13 11 9 0 2 64 75.8 RICHMOND 01/28/18 63-66 L 23-50 .460 7-22 .318 10-12 .833 8 28 36 32.7 13 9 17 3 3 63 75.1	at Richmond	12/30/17	58-69	L	20-55	.364	8-27	.296	10-12	.833	5	26	31	32.6	18	10	8	2	1	58	77.5
GEORGE WASHINGTON 01/10/18 72-45 W 30-56 .536 4-16 .250 8-11 .727 11 26 37 32.9 13 13 6 1 8 72 76.1 at Fordham 01/14/18 75-45 W 28-53 .528 15-26 .577 4-8 .500 9 23 32 32.8 5 25 5 1 4 75 76.1 ST. BONAVENTURE 01/19/18 83-73 W 28-53 .528 14-33 .424 13-14 .929 5 26 31 32.7 16 17 11 2 3 83 76.5 at Dayton 01/23/18 64-65 L 25-53 .472 10-23 .435 4-6 .667 9 21 30 32.6 13 11 9 0 2 64 75.8 RICHMOND 01/28/18 63-66 L 23-50 .460 7-22 .318 10-12 .833 8 28 36 32.7 13 9 17 3 3 63 75.1	SAINT LOUIS	01/03/18	54-51	W	21-48	.438	4-23	.174	8-10	.800	6	24	30	32.4	15	14	14	1	7	54	75.7
at Fordham 01/14/18 75-45 W 28-53 .528 15-26 .577 4-8 .500 9 23 32 32.8 5 25 5 1 4 75 76.1 ST. BONAVENTURE 01/19/18 83-73 W 28-53 .528 14-33 .424 13-14 .929 5 26 31 32.7 16 17 11 2 3 83 76.5 at Dayton 01/23/18 64-65 L 25-53 .472 10-23 .435 4-6 .667 9 21 30 32.6 13 11 9 0 2 64 75.8 RICHMOND 01/28/18 63-66 L 23-50 .460 7-22 .318 10-12 .833 8 28 36 32.7 13 9 17 3 3 63 75.1	at George Mason	01/07/18	86-59	W	35-63	.556	11-26	.423	5-6	.833	8	27	35	32.6	9	15	7	3	8	86	76.4
ST. BONAVENTURE 01/19/18 83-73 W 28-53 .528 14-33 .424 13-14 .929 5 26 31 32.7 16 17 11 2 3 83 76.5 at Dayton 01/23/18 64-65 L 25-53 .472 10-23 .435 4-6 .667 9 21 30 32.6 13 11 9 0 2 64 75.8 RICHMOND 01/28/18 63-66 L 23-50 .460 7-22 .318 10-12 .833 8 28 36 32.7 13 9 17 3 3 63 75.1	GEORGE WASHINGTON	01/10/18	72-45	W	30-56	.536	4-16	.250	8-11	.727	11	26	37	32.9	13	13	6	1	8	72	76.1
at Dayton 01/23/18 64-65 L 25-53 .472 10-23 .435 4-6 .667 9 21 30 32.6 13 11 9 0 2 64 75.8 RICHMOND 01/28/18 63-66 L 23-50 .460 7-22 .318 10-12 .833 8 28 36 32.7 13 9 17 3 3 63 75.1	at Fordham	01/14/18	75-45	W	28-53	.528	15-26	.577	4-8	.500	9	23	32	32.8	5	25	5	1	4	75	76.1
RICHMOND 01/28/18 63-66 L 23-50 .460 7-22 .318 10-12 .833 8 28 36 32.7 13 9 17 3 3 63 75.1	ST. BONAVENTURE	01/19/18	83-73	W	28-53	.528	14-33	.424	13-14	.929	5	26	31	32.7	16	17	11	2	3	83	76.5
	at Dayton	01/23/18	64-65	L	25-53	.472	10-23	.435	4-6	.667	9	21	30	32.6	13	11	9	0	2	64	75.8
LA SALLE 01/31/18 84-65 W 30-60 .500 15-32 .469 9-9 1.000 8 27 35 32.8 12 16 11 1 10 84 75.6	RICHMOND	01/28/18	63-66	L	23-50	.460	7-22	.318	10-12	.833	8	28	36	32.7	13	9	17	3	3	63	75.1
	LA SALLE	01/31/18	84-65	W	30-60	.500	15-32	.469	9-9	1.000	8	27	35	32.8	12	16	11	1	10	84	75.6
at George Washington 02/03/18 87-58 W 30-61 .492 13-29 .448 14-16 .875 8 30 38 33.1 16 21 10 4 7 87 76.1	at George Washington	02/03/18	87-58	W	30-61	.492	13-29	.448	14-16	.875	8	30	38	33.1	16	21	10	4	7	87	76.1
SAINT JOSEPH'S 02/06/18 91-62 W 34-62 .548 20-39 .513 3-3 1.000 5 28 33 33.1 14 27 11 5 7 91 76.8	SAINT JOSEPH'S	02/06/18	91-62	W	34-62	.548	20-39	.513	3-3	1.000	5	28	33	33.1	14	27	11	5	7	91	76.8
at Rhode Island 02/09/18 59-72 L 24-49 .490 4-17 .235 7-11 .636 2 21 23 32.7 15 13 10 3 6 59 76.0	at Rhode Island	02/09/18	59-72	L	24-49	.490	4-17	.235	7-11	.636	2	21	23	32.7	15	13	10	3	6	59	76.0
at VCU 02/14/18 74-63 W 25-54 .463 10-26 .385 14-15 .933 3 29 32 32.6 10 17 7 0 4 74 75.9	at VCU	02/14/18	74-63	W	25-54	.463	10-26	.385	14-15	.933	3	29	32	32.6	10	17	7	0	4	74	75.9
MASSACHUSETTS 02/17/18 83-78 W 27-49 .551 8-20 .400 21-28 .750 4 31 35 32.7 15 16 9 4 3 83 76.2	MASSACHUSETTS	02/17/18	83-78	W	27-49	.551	8-20	.400	21-28	.750	4	31	35	32.7	15	16	9	4	3	83	76.2
FORDHAM 02/21/18 76-52 W 31-45 .689 5-12 .417 9-13 .692 6 30 36 32.8 13 14 14 1 2 76 76.2	FORDHAM	02/21/18	76-52	W	31-45	.689	5-12	.417	9-13	.692	6	30	36	32.8	13	14	14	1	2	76	76.2
at Duquesne 02/24/18 71-60 W 22-47 .468 9-20 .450 18-22 .818 4 27 31 32.8 11 12 6 0 6 71 76.0	at Duquesne	02/24/18	71-60	W	22-47	.468	9-20	.450	18-22	.818	4	27	31	32.8	11	12	6	0	6	71	76.0
at St. Bonaventure 02/27/18 113-117 Lot 34-75 .453 16-40 .400 29-32 .906 11 33 44 33.2 31 21 16 3 4 113 77.3	at St. Bonaventure	02/27/18	113-117	Lot	34-75	.453	16-40	.400	29-32	.906	11	33	44	33.2	31	21	16	3	4	113	77.3
RHODE ISLAND 03/02/18 63-61 W 22-56 .393 7-28 .250 12-14 .857 9 29 38 33.3 11 10 8 2 3 63 76.8	RHODE ISLAND	03/02/18	63-61	W	22-56	.393	7-28	.250	12-14	.857	9	29	38	33.3	11	10	8	2	3	63	76.8
vs SAINT LOUIS 03/09/18 78-60 W 28-51 .549 11-23 .478 11-14 .786 6 20 26 33.1 11 18 5 1 6 78 76.9	vs SAINT LOUIS	03/09/18	78-60	W	28-51	.549	11-23	.478	11-14	.786	6	20	26	33.1	11	18	5	1	6	78	76.9
vs ST. BONAVENTURE 03/10/18 82-70 W 28-50 .560 16-29 .552 10-12 .833 3 22 25 32.8 14 23 5 0 2 82 77.0	vs ST. BONAVENTURE	03/10/18	82-70	W	28-50	.560	16-29	.552	10-12	.833	3	22	25	32.8	14	23	5	0	2	82	77.0
vs RHODE ISLAND 03/11/18 58-57 W 19-50 .380 6-18 .333 14-16 .875 6 26 32 32.8 14 9 12 4 4 58 76.4	vs RHODE ISLAND	03/11/18	58-57	W	19-50	.380	6-18	.333	14-16	.875	6	26	32	32.8	14	9	12	4	4	58	76.4
Davidson 2446 875-1813 .483 342-874 .391 354-444 .797 221 829 1050 32.8 481 539 306 63 153 2446 76.4	Davidson		2446		875-1813	.483	342-874	.391	354-444	.797	221	829	1050	32.8	481	539	306	63	153	2446	76.4
Opponents 2162 776-1775 .437 266-755 .352 344-508 .677 253 753 1006 31.4 507 406 342 80 152 2162 67.6	Opponents		2162		776-1775	.437	266-755	.352	344-508	.677	253	753	1006	31.4	507	406	342	80	152	2162	67.6

Games played: 32 Points/game: 76.4 FG Pct: 48.3 3FG Pct: 39.1 FT Pct: 79.7 Rebounds/game: 32.8 Assists/game: 16.8 Turnovers/game: 9.6 Assist/turnover ratio: 1.8 Steals/game: 4.8

Blocks/game: 2.0

### 2017-18 Davidson Men's Basketball Davidson Opponent Game-by-Game (as of Mar 11, 2018) All games

### **OPPONENT STATISTICS**

				Total		3-Point	ers	Free thr	rows	Rebounds		ws Rebounds		I							
Opponent	Date	Score		fg-fga	pct	3fg-fga	pct	ft-fta	pct	off	def	tot	avg	pf	а	t/o	blk	stl	pts	avg	
CHARLESTON SOUTHER	11/10/17	110-62	W	25-62	.403	6-24	.250	6-10	.600	9	26	35	35.0	17	11	14	1	1	62	62.0	
UNCW	11/14/17	108-81	W	29-61	.475	9-18	.500	14-24	.583	12	23	35	35.0	18	15	12	1	1	81	71.5	
at Nevada	11/21/17	68-81	L	30-54	.556	9-20	.450	12-17	.706	4	26	30	33.3	15	20	11	4	11	81	74.7	
at Appalachian State	11/25/17	62-78	L	27-55	.491	7-19	.368	17-28	.607	6	32	38	34.5	10	11	7	4	5	78	75.5	
at Charlotte	11/28/17	85-70	W	23-52	.442	7-18	.389	17-26	.654	8	22	30	33.6	20	12	17	4	5	70	74.4	
NORTH CAROLINA	12/01/17	75-85	L	32-68	.471	5-20	.250	16-23	.696	19	35	54	37.0	14	14	11	2	2	85	76.2	
VMI	12/05/17	74-51	W	19-50	.380	7-20	.350	6-8	.750	3	27	30	36.0	19	11	17	3	7	51	72.6	
at Virginia	12/16/17	60-80	L	28-56	.500	10-19	.526	14-19	.737	8	24	32	35.5	14	14	6	1	7	80	73.5	
vs New Mexico State	12/22/17	68-69	L	29-68	.426	7-23	.304	4-6	.667	14	21	35	35.4	14	12	11	2	9	69	73.0	
at Hawai'i	12/23/17	71-79	L	27-58	.466	7-25	.280	18-25	.720	11	28	39	35.8	21	16	11	4	5	79	73.6	
vs Akron	12/25/17	91-78	W	25-51	.490	14-35	.400	14-18	.778	4	24	28	35.1	17	14	15	1	4	78	74.0	
at Richmond	12/30/17	58-69	L	21-47	.447	6-19	.316	21-28	.750	3	32	35	35.1	15	6	7	2	3	69	73.6	
SAINT LOUIS	01/03/18	54-51	W	17-45	.378	7-19	.368	10-19	.526	9	22	31	34.8	16	9	16	1	8	51	71.8	
at George Mason	01/07/18	86-59	W	23-54	.426	10-22	.455	3-6	.500	5	21	26	34.1	9	12	14	5	1	59	70.9	
GEORGE WASHINGTON	01/10/18	72-45	W	17-52	.327	5-22	.227	6-11	.545	11	16	27	33.7	15	12	12	5	2	45	69.2	
at Fordham	01/14/18	75-45	W	16-43	.372	9-24	.375	4-6	.667	4	19	23	33.0	9	14	9	2	3	45	67.7	
ST. BONAVENTURE	01/19/18	83-73	W	25-62	.403	9-24	.375	14-17	.824	13	21	34	33.1	18	13	8	3	6	73	68.0	
at Dayton	01/23/18	64-65	L	24-49	.490	8-24	.333	9-11	.818	6	20	26	32.7	12	13	6	1	4	65	67.8	
RICHMOND	01/28/18	63-66	L	28-57	.491	6-19	.316	4-11	.364	6	21	27	32.4	13	16	6	2	9	66	67.7	
LA SALLE	01/31/18	84-65	W	22-52	.423	8-26	.308	13-14	.929	4	22	26	32.0	16	12	14	4	8	65	67.6	
at George Washington	02/03/18	87-58	W	21-52	.404	5-16	.313	11-19	.579	5	21	26	31.8	14	12	11	4	5	58	67.1	
SAINT JOSEPH'S	02/06/18	91-62	W	22-52	.423	10-26	.385	8-14	.571	5	23	28	31.6	9	14	14	1	5	62	66.9	
at Rhode Island	02/09/18	59-72	L	27-55	.491	10-25	.400	8-9	.889	8	24	32	31.6	15	16	11	3	3	72	67.1	
at VCU	02/14/18	74-63	W	23-55	.418	10-28	.357	7-11	.636	5	25	30	31.5	16	13	10	1	4	63	67.0	
MASSACHUSETTS	02/17/18	83-78	W	29-61	.475	12-28	.429	8-11	.727	3	22	25	31.3	24	15	6	0	5	78	67.4	
FORDHAM	02/21/18	76-52	W	18-54	.333	7-34	.206	9-10	.900	6	12	18	30.8	17	7	8	2	9	52	66.8	
at Duquesne	02/24/18	71-60	W	22-56	.393	11-30	.367	5-9	.556	8	22	30	30.7	19	11	9	0	5	60	66.6	
at St. Bonaventure	02/27/18	113-117	Lot	34-73	.466	14-35	.400	35-47	.745	10	32	42	31.1	29	14	11	8	5	117	68.4	
RHODE ISLAND	03/02/18	63-61	W	25-62	.403	6-24	.250	5-11	.455	13	27	40	31.4	13	10	7	1	2	61	68.1	
vs SAINT LOUIS	03/09/18	78-60	W	20-46	.435	10-22	.455	10-10	1.000	6	17	23	31.2	19	9	11	2	2	60	67.8	
vs ST. BONAVENTURE	03/10/18	82-70	W	28-61	.459	7-24	.292	7-13	.538	14	20	34	31.3	14	16	6	2	3	70	67.9	
vs RHODE ISLAND	03/11/18	58-57	W	20-52	.385	8-23	.348	9-17	.529	11	26	37	31.4	16	12	14	4	3	57	67.6	
Opponents		2162		776-1775	.437	266-755	.352	344-508	.677	253	753	1006	31.4	507	406	342	80	152	2162	67.6	
Davidson		2446		875-1813	.483	342-874	.391	354-444	.797	221	829	1050	32.8	481	539	306	63	153	2446	76.4	

Games played: 32 Points/game: 67.6 FG Pct: 43.7 3FG Pct: 35.2 FT Pct: 67.7 Rebounds/game: 31.4 Assists/game: 12.7 Turnovers/game: 10.7 Assist/turnover ratio: 1.2 Steals/game: 4.8 Blocks/game: 2.5

### 2017-18 Davidson Men's Basketball Davidson Points-Rebounds-Assists (as of Mar 11, 2018) All games

_				00	02	03	04	05	14	15
Opponent	Date	Score		KOVACEVIC,	WATKINS,JO	GUDMUNDSS	FREUNDLICH	WYNTER,MAL	BROWN,MICH	MICHELSEN,
CHARLESTON SOUTHERN		110-62	W	4-4-1	9-2-2	24-9-8	0-1-0	1-0-0	DNP	18-2-0
UNCW	11/14/17	108-81	W	2-6-1	0-0-1	19-6-5	0-0-0	0-0-0	0-0-0	3-0-1
at Nevada	11/21/17	68-81	L	3-1-0	6-1-1	13-4-4	DNP	DNP	DNP	0-3-1
at Appalachian State	11/25/17	62-78 85-70	L	8-2-0	0-0-0	11-4-3 12-6-10	DNP 1-0-0	DNP	DNP 0-0-0	14-2-1 5-3-1
at Charlotte NORTH CAROLINA	11/28/17 12/01/17	75-85	W	3-3-1 4-3-0	0-2-1 DNP	19-6-6	DNP	0-0-0 DNP	DNP	0-2-0
VMI	12/01/17	74-51	W	0-0-0	DNP	22-7-2	DNP	DNP	DNP	2-2-1
at Virginia	12/05/17	60-80	VV	DNP	DNP	11-2-6	DNP	DNP	DNP	12-4-1
vs New Mexico State	12/22/17	68-69	ı	DNP	DNP	11-9-5	DNP	DNP	DNP	6-1-1
at Hawai'i	12/23/17	71-79	ī	DNP	DNP	13-5-5	DNP	DNP	DNP	3-3-0
vs Akron	12/25/17	91-78	w	DNP	DNP	9-8-8	DNP	DNP	DNP	11-2-1
at Richmond	12/30/17	58-69	L	DNP	5-2-0	7-5-1	DNP	DNP	DNP	3-10-0
SAINT LOUIS	01/03/18	54-51	W	DNP	0-0-0	7-8-2	DNP	DNP	DNP	3-2-0
at George Mason	01/07/18	86-59	W	DNP	3-1-1	24-8-3	0-0-0	0-0-0	0-0-0	0-1-1
GEORGE WASHINGTON	01/10/18	72-45	W	DNP	0-0-1	14-9-3	1-1-0	0-0-0	0-0-0	2-2-0
at Fordham	01/14/18	75-45	W	DNP	0-0-0	18-6-3	0-1-0	3-0-0	0-0-0	13-4-0
ST. BONAVENTURE	01/19/18	83-73	W	DNP	0-0-0	21-4-9	DNP	DNP	DNP	3-4-0
at Dayton	01/23/18	64-65	L	DNP	0-0-0	14-2-4	DNP	DNP	DNP	3-2-0
RICHMOND	01/28/18	63-66	L	DNP	0-0-0	21-6-4	DNP	DNP	DNP	0-2-0
LA SALLE	01/31/18	84-65	W	DNP	0-1-0	17-3-9	0-1-0	0-0-0	0-0-0	6-3-2
at George Washington	02/03/18	87-58	W	DNP	3-0-0	9-8-5	DNP	0-1-0	0-0-1	15-3-2
SAINT JOSEPH'S	02/06/18	91-62	W	DNP	3-0-1	6-7-5	0-0-0	3-0-0	0-0-0	2-3-0
at Rhode Island	02/09/18	59-72	L	DNP	DNP	6-5-5	DNP	0-0-0	DNP	7-2-0
at VCU	02/14/18	74-63	W	DNP	DNP	12-7-5	DNP	DNP	DNP	3-2-2
MASSACHUSETTS	02/17/18	83-78	W	DNP	DNP	7-6-9	DNP	DNP	DNP	4-0-1
FORDHAM	02/21/18	76-52	W	DNP	DNP	10-2-4	0-0-0	0-1-0	0-0-0	7-3-0
at Duquesne	02/24/18	71-60	W	DNP	DNP	8-10-2	DNP	0-0-0	DNP	5-2-0
at St. Bonaventure	02/27/18	113-117		DNP	DNP	14-10-7	DNP	0-0-0	DNP	5-2-1
RHODE ISLAND	03/02/18	63-61	W	DNP	DNP	11-6-6	DNP	0-0-0	DNP	5-1-2
VS SAINT LOUIS	03/09/18	78-60	W	DNP	DNP	8-4-4	0-0-0	2-0-0	0-0-0	0-1-1
vs ST. BONAVENTURE vs RHODE ISLAND	03/10/18 03/11/18	82-70 58-57	W	DNP DNP	DNP DNP	9-5-8 9-7-4	0-0-0 DNP	0-0-0 DNP	0-0-0 DNP	9-3-0 8-4-1
Opponent	Date			20 PRITCHETT.	22 MAGARITY.W	23 ALDRIDGE.P	24 COLLINS.CA	25 JONES BATE	31 GRADY.KELL	32 REIGEL RUS
Opponent CHARLESTON SOLITHERN	Date	Score	۱۸/	PRITCHETT,	MAGARITY,W	ALDRIDGE,P	COLLINS,CA	JONES,BATE	GRADY,KELL	REIGEL,RUS
CHARLESTON SOUTHERN	11/10/17	<b>Score</b> 110-62	W	PRITCHETT, 8-3-3	MAGARITY,W DNP	ALDRIDGE,P 18-8-4	COLLINS,CA 2-3-2	JONES,BATE 0-1-1	GRADY,KELL 23-3-4	REIGEL,RUS
CHARLESTON SOUTHERN UNCW	11/10/17 11/14/17	Score 110-62 108-81	W	8-3-3 6-2-5	MAGARITY,W DNP 3-1-1	18-8-4 37-5-2	2-3-2 3-6-1	<b>JONES,BATE</b> 0-1-1 0-1-0	23-3-4 24-3-5	3-3-4 11-3-1
CHARLESTON SOUTHERN UNCW at Nevada	11/10/17 11/14/17 11/21/17	Score 110-62 108-81 68-81	W L	8-3-3 6-2-5 6-0-4	DNP 3-1-1 6-6-1	18-8-4 37-5-2 13-6-2	2-3-2 3-6-1 5-0-1	0-1-1 0-1-0 DNP	23-3-4 24-3-5 10-2-2	3-3-4 11-3-1 6-4-2
CHARLESTON SOUTHERN UNCW at Nevada at Appalachian State	11/10/17 11/14/17 11/21/17 11/25/17	Score 110-62 108-81 68-81 62-78	W L L	8-3-3 6-2-5 6-0-4 5-2-2	DNP 3-1-1 6-6-1 2-4-0	18-8-4 37-5-2 13-6-2 17-10-5	2-3-2 3-6-1 5-0-1 0-1-1	0-1-1 0-1-0 DNP DNP	23-3-4 24-3-5 10-2-2 0-1-1	3-3-4 11-3-1 6-4-2 5-5-4
CHARLESTON SOUTHERN UNCW at Nevada at Appalachian State at Charlotte	11/10/17 11/14/17 11/21/17 11/25/17 11/28/17	Score 110-62 108-81 68-81 62-78 85-70	W L	8-3-3 6-2-5 6-0-4 5-2-2 3-1-2	DNP 3-1-1 6-6-1 2-4-0 2-1-0	18-8-4 37-5-2 13-6-2 17-10-5 25-7-4	2-3-2 3-6-1 5-0-1	0-1-1 0-1-0 DNP DNP 0-1-0	23-3-4 24-3-5 10-2-2 0-1-1 22-5-2	3-3-4 11-3-1 6-4-2 5-5-4 11-4-1
CHARLESTON SOUTHERN UNCW at Nevada at Appalachian State	11/10/17 11/14/17 11/21/17 11/25/17 11/28/17 12/01/17	Score 110-62 108-81 68-81 62-78 85-70 75-85	W L L	8-3-3 6-2-5 6-0-4 5-2-2	DNP 3-1-1 6-6-1 2-4-0 2-1-0 3-0-0	18-8-4 37-5-2 13-6-2 17-10-5	2-3-2 3-6-1 5-0-1 0-1-1 1-1-0	0-1-1 0-1-0 DNP DNP	23-3-4 24-3-5 10-2-2 0-1-1 22-5-2 18-1-1	3-3-4 11-3-1 6-4-2 5-5-4 11-4-1 6-3-1
CHARLESTON SOUTHERN UNCW at Nevada at Appalachian State at Charlotte NORTH CAROLINA VMI	11/10/17 11/14/17 11/21/17 11/25/17 11/28/17 12/01/17 12/05/17	Score 110-62 108-81 68-81 62-78 85-70 75-85 74-51	W L L W	8-3-3 6-2-5 6-0-4 5-2-2 3-1-2 3-1-4 8-7-4	MAGARITY,W  DNP 3-1-1 6-6-1 2-4-0 2-1-0 3-0-0 8-1-0	ALDRIDGE,P 18-8-4 37-5-2 13-6-2 17-10-5 25-7-4 22-7-5 20-7-7	2-3-2 3-6-1 5-0-1 0-1-1 1-1-0 0-0-2	0-1-1 0-1-0 DNP DNP 0-1-0 DNP	GRADY,KELL 23-3-4 24-3-5 10-2-2 0-1-1 22-5-2 18-1-1 11-6-3	3-3-4 11-3-1 6-4-2 5-5-4 11-4-1
CHARLESTON SOUTHERN UNCW at Nevada at Appalachian State at Charlotte NORTH CAROLINA	11/10/17 11/14/17 11/21/17 11/25/17 11/28/17 12/01/17	Score 110-62 108-81 68-81 62-78 85-70 75-85	W L L W L	8-3-3 6-2-5 6-0-4 5-2-2 3-1-2 3-1-4	DNP 3-1-1 6-6-1 2-4-0 2-1-0 3-0-0	ALDRIDGE,P 18-8-4 37-5-2 13-6-2 17-10-5 25-7-4 22-7-5	2-3-2 3-6-1 5-0-1 0-1-1 1-1-0 0-0-2 0-1-0	0-1-1 0-1-0 DNP DNP 0-1-0 DNP DNP	23-3-4 24-3-5 10-2-2 0-1-1 22-5-2 18-1-1	3-3-4 11-3-1 6-4-2 5-5-4 11-4-1 6-3-1 3-3-0
CHARLESTON SOUTHERN UNCW at Nevada at Appalachian State at Charlotte NORTH CAROLINA VMI at Virginia	11/10/17 11/14/17 11/21/17 11/25/17 11/28/17 12/05/17 12/16/17 12/22/17 12/23/17	Score 110-62 108-81 68-81 62-78 85-70 75-85 74-51 60-80	W L W L W	8-3-3 6-2-5 6-0-4 5-2-2 3-1-2 3-1-4 8-7-4 4-1-2	MAGARITY,W  DNP 3-1-1 6-6-1 2-4-0 2-1-0 3-0-0 8-1-0 2-2-0	ALDRIDGE,P  18-8-4  37-5-2  13-6-2  17-10-5  25-7-4  22-7-5  20-7-7  20-5-2	2-3-2 3-6-1 5-0-1 0-1-1 1-1-0 0-0-2 0-1-0 2-1-0	0-1-1 0-1-0 DNP DNP 0-1-0 DNP DNP 0-1-0	GRADY,KELL 23-3-4 24-3-5 10-2-2 0-1-1 22-5-2 18-1-1 11-6-3 3-5-2	3-3-4 11-3-1 6-4-2 5-5-4 11-4-1 6-3-1 3-3-0 6-3-1
CHARLESTON SOUTHERN UNCW at Nevada at Appalachian State at Charlotte NORTH CAROLINA VMI at Virginia vs New Mexico State	11/10/17 11/14/17 11/21/17 11/25/17 11/28/17 12/01/17 12/05/17 12/16/17 12/22/17 12/23/17 12/25/17	Score 110-62 108-81 68-81 62-78 85-70 75-85 74-51 60-80 68-69 71-79 91-78	W L W L W	8-3-3 6-2-5 6-0-4 5-2-2 3-1-2 3-1-4 8-7-4 4-1-2 6-3-4 5-2-2 14-3-4	MAGARITY,W  DNP 3-1-1 6-6-1 2-4-0 2-1-0 3-0-0 8-1-0 2-2-0 8-3-0 0-5-0 5-1-0	ALDRIDGE,P  18-8-4 37-5-2 13-6-2 17-10-5 25-7-4 22-7-5 20-7-7 20-5-2 26-5-1 26-7-3 16-7-5	2-3-2 3-6-1 5-0-1 0-1-1 1-1-0 0-0-2 0-1-0 2-1-0 0-0-0 0-0-1 0-1-0	0-1-1 0-1-0 DNP DNP 0-1-0 DNP 0-1-0 DNP 0-1-0 DNP 0-1-0 DNP	23-3-4 24-3-5 10-2-2 0-1-1 22-5-2 18-1-1 11-6-3 3-5-2 8-3-1 16-5-1 30-3-1	REIGEL,RUS  3-3-4  11-3-1 6-4-2 5-5-4 11-4-1 6-3-1 3-3-0 6-3-1 3-4-2 8-2-2 6-3-2
CHARLESTON SOUTHERN UNCW at Nevada at Appalachian State at Charlotte NORTH CAROLINA VMI at Virginia vs New Mexico State at Hawai'i vs Akron at Richmond	11/10/17 11/14/17 11/21/17 11/25/17 11/28/17 12/01/17 12/05/17 12/16/17 12/22/17 12/23/17 12/25/17 12/30/17	Score 110-62 108-81 68-81 62-78 85-70 75-85 74-51 60-80 68-69 71-79 91-78 58-69	W L W L W L L	8-3-3 6-2-5 6-0-4 5-2-2 3-1-2 3-1-4 8-7-4 4-1-2 6-3-4 5-2-2 14-3-4 2-2-3	MAGARITY,W  DNP 3-1-1 6-6-1 2-4-0 2-1-0 3-0-0 8-1-0 2-2-0 8-3-0 0-5-0 5-1-0 3-1-0	ALDRIDGE,P  18-8-4 37-5-2 13-6-2 17-10-5 25-7-4 22-7-5 20-7-7 20-5-2 26-5-1 26-7-3 16-7-5 13-9-3	2-3-2 3-6-1 5-0-1 0-1-1 1-1-0 0-0-2 0-1-0 2-1-0 0-0-0 0-0-1 0-1-0 DNP	0-1-1 0-1-0 DNP DNP	23-3-4 24-3-5 10-2-2 0-1-1 22-5-2 18-1-1 11-6-3 3-5-2 8-3-1 16-5-1 30-3-1 25-1-1	REIGEL,RUS  3-3-4  11-3-1 6-4-2 5-5-4 11-4-1 6-3-1 3-3-0 6-3-1 3-4-2 8-2-2 6-3-2 0-1-2
CHARLESTON SOUTHERN UNCW at Nevada at Appalachian State at Charlotte NORTH CAROLINA VMI at Virginia vs New Mexico State at Hawai'i vs Akron at Richmond SAINT LOUIS	11/10/17 11/14/17 11/25/17 11/25/17 11/28/17 12/05/17 12/05/17 12/16/17 12/22/17 12/23/17 12/25/17 12/30/17 01/03/18	Score 110-62 108-81 68-81 62-78 85-70 75-85 74-51 60-80 68-69 71-79 91-78 58-69 54-51	W L W L W L L L	8-3-3 6-2-5 6-0-4 5-2-2 3-1-2 3-1-4 8-7-4 4-1-2 6-3-4 5-2-2 14-3-4 2-2-3 0-1-10	MAGARITY,W  DNP 3-1-1 6-6-1 2-4-0 2-1-0 3-0-0 8-1-0 2-2-0 8-3-0 0-5-0 5-1-0 3-1-0 9-5-0	ALDRIDGE,P  18-8-4 37-5-2 13-6-2 17-10-5 25-7-4 22-7-5 20-7-7 20-5-2 26-5-1 26-7-3 16-7-5 13-9-3 21-7-0	2-3-2 3-6-1 5-0-1 0-1-1 1-1-0 0-0-2 0-1-0 2-1-0 0-0-1 0-1-1 DNP DNP	0-1-1 0-1-0 DNP DNP	GRADY,KELL  23-3-4  24-3-5  10-2-2  0-1-1  22-5-2  18-1-1  11-6-3  3-5-2  8-3-1  16-5-1  30-3-1  25-1-1  14-3-1	REIGEL,RUS  3-3-4  11-3-1  6-4-2  5-5-4  11-4-1  6-3-1  3-3-0  6-3-1  3-4-2  8-2-2  6-3-2  0-1-2  0-1-1
CHARLESTON SOUTHERN UNCW at Nevada at Appalachian State at Charlotte NORTH CAROLINA VMI at Virginia vs New Mexico State at Hawai'i vs Akron at Richmond SAINT LOUIS at George Mason	11/10/17 11/14/17 11/25/17 11/25/17 11/28/17 12/05/17 12/05/17 12/16/17 12/22/17 12/23/17 12/23/17 12/30/17 01/03/18 01/07/18	\$core 110-62 108-81 68-81 62-78 85-70 75-85 74-51 60-80 68-69 71-79 91-78 58-69 54-51 86-59	W L W L W L U W V V W	8-3-3 6-2-5 6-0-4 5-2-2 3-1-2 3-1-4 8-7-4 4-1-2 6-3-4 5-2-2 14-3-4 2-2-3 0-1-10 15-3-2	MAGARITY,W  DNP 3-1-1 6-6-1 2-4-0 2-1-0 3-0-0 8-1-0 2-2-0 8-3-0 0-5-0 5-1-0 3-1-0 9-5-0 7-4-1	ALDRIDGE,P  18-8-4 37-5-2 13-6-2 17-10-5 25-7-4 22-7-5 20-7-7 20-5-2 26-5-1 26-7-3 16-7-5 13-9-3 21-7-0 17-7-3	2-3-2 3-6-1 5-0-1 0-1-1 1-1-0 0-0-2 0-1-0 2-1-0 0-0-0 0-0-1 0-1-0 DNP DNP 0-0-0	0-1-1 0-1-0 DNP DNP 0-1-0 DNP DNP 0-1-0 DNP DNP 0-1-0 DNP DNP DNP 0-1-0 DNP DNP DNP 0-0-0	23-3-4 24-3-5 10-2-2 0-1-1 22-5-2 18-1-1 11-6-3 3-5-2 8-3-1 16-5-1 30-3-1 25-1-1 14-3-1	REIGEL,RUS  3-3-4  11-3-1  6-4-2  5-5-4  11-4-1  6-3-1  3-3-0  6-3-1  3-4-2  8-2-2  6-3-2  0-1-2  0-1-1  3-4-2
CHARLESTON SOUTHERN UNCW at Nevada at Appalachian State at Charlotte NORTH CAROLINA VMI at Virginia vs New Mexico State at Hawai'i vs Akron at Richmond SAINT LOUIS at George Mason GEORGE WASHINGTON	11/10/17 11/14/17 11/21/17 11/25/17 11/28/17 12/05/17 12/05/17 12/16/17 12/22/17 12/23/17 12/25/17 12/35/17 01/03/18 01/07/18	\$core  110-62 108-81 68-81 62-78 85-70 75-85 74-51 60-80 68-69 71-79 91-78 58-69 54-51 86-59 72-45	W L W L W L W V W W W	8-3-3 6-2-5 6-0-4 5-2-2 3-1-2 3-1-4 8-7-4 4-1-2 6-3-4 5-2-2 14-3-4 2-2-3 0-1-10 15-3-2 11-3-2	MAGARITY,W  DNP 3-1-1 6-6-1 2-4-0 2-1-0 3-0-0 8-1-0 2-2-0 8-3-0 0-5-0 5-1-0 3-1-0 9-5-0 7-4-1 8-9-2	ALDRIDGE,P  18-8-4 37-5-2 13-6-2 17-10-5 25-7-4 22-7-5 20-7-7 20-5-2 26-5-1 26-7-3 16-7-5 13-9-3 21-7-0 17-7-3 15-6-4	2-3-2 3-6-1 5-0-1 0-1-1 1-1-0 0-0-2 0-1-0 2-1-0 0-0-1 0-1-0 DNP DNP 0-0-0 2-0-0	0-1-1 0-1-0 DNP DNP 0-1-0 DNP DNP 0-1-0 DNP 0-1-0 DNP 0-1-0 DNP 0-1-0 DNP DNP 0-0-0 DNP	GRADY,KELL  23-3-4  24-3-5  10-2-2  0-1-1  22-5-2  18-1-1  11-6-3  3-5-2  8-3-1  16-5-1  30-3-1  25-1-1  14-3-1  15-3-1  19-4-0	REIGEL,RUS  3-3-4  11-3-1 6-4-2 5-5-4 11-4-1 6-3-1 3-3-0 6-3-1 3-4-2 8-2-2 6-3-2 0-1-2 0-1-1 3-4-2 0-2-1
CHARLESTON SOUTHERN UNCW at Nevada at Appalachian State at Charlotte NORTH CAROLINA VMI at Virginia vs New Mexico State at Hawai'i vs Akron at Richmond SAINT LOUIS at George Mason GEORGE WASHINGTON at Fordham	11/10/17 11/14/17 11/21/17 11/25/17 11/28/17 12/05/17 12/05/17 12/16/17 12/22/17 12/23/17 12/23/17 12/30/17 01/03/18 01/10/18 01/14/18	\$core 110-62 108-81 68-81 62-78 85-70 75-85 74-51 60-80 68-69 71-79 91-78 58-69 54-51 86-59 72-45 75-45	W L W L W L W V W W W W	8-3-3 6-2-5 6-0-4 5-2-2 3-1-2 3-1-4 8-7-4 4-1-2 6-3-4 5-2-2 14-3-4 2-2-3 0-1-10 15-3-2 11-3-2 6-2-9	MAGARITY,W  DNP 3-1-1 6-6-1 2-4-0 2-1-0 3-0-0 8-1-0 2-2-0 8-3-0 0-5-0 5-1-0 3-1-0 9-5-0 7-4-1 8-9-2 7-1-3	ALDRIDGE,P  18-8-4 37-5-2 13-6-2 17-10-5 25-7-4 22-7-5 20-7-7 20-5-2 26-5-1 26-7-3 16-7-5 13-9-3 21-7-0 17-7-3 15-6-4 11-7-3	2-3-2 3-6-1 5-0-1 0-1-1 1-1-0 0-0-2 0-1-0 2-1-0 0-0-1 0-1-0 DNP DNP 0-0-0 2-0-0 0-0-0	0-1-1 0-1-0 DNP DNP 0-1-0 DNP DNP 0-1-0 DNP 0-1-0 DNP 0-1-0 DNP 0-1-0 DNP 0-0-0 DNP 0-0-0 DNP	GRADY,KELL  23-3-4  24-3-5  10-2-2  0-1-1  22-5-2  18-1-1  11-6-3  3-5-2  8-3-1  16-5-1  30-3-1  25-1-1  14-3-1  15-3-1  19-4-0  14-3-3	REIGEL,RUS  3-3-4  11-3-1 6-4-2 5-5-4 11-4-1 6-3-1 3-3-0 6-3-1 3-4-2 8-2-2 6-3-2 0-1-2 0-1-1 3-4-2 0-2-1 3-2-2
CHARLESTON SOUTHERN UNCW at Nevada at Appalachian State at Charlotte NORTH CAROLINA VMI at Virginia vs New Mexico State at Hawai'i vs Akron at Richmond SAINT LOUIS at George Mason GEORGE WASHINGTON at Fordham ST. BONAVENTURE	11/10/17 11/14/17 11/21/17 11/25/17 11/28/17 12/05/17 12/05/17 12/05/17 12/22/17 12/23/17 12/25/17 12/30/17 01/03/18 01/07/18 01/10/18 01/14/18	\$core 110-62 108-81 68-81 62-78 85-70 75-85 74-51 60-80 68-69 71-79 91-78 58-69 54-51 86-59 72-45 75-45 83-73	W L W L W U L W W U U W W W W W	8-3-3 6-2-5 6-0-4 5-2-2 3-1-2 3-1-4 8-7-4 4-1-2 6-3-4 5-2-2 14-3-4 2-2-3 0-1-10 15-3-2 11-3-2 6-2-9 11-2-4	MAGARITY,W  DNP 3-1-1 6-6-1 2-4-0 2-1-0 3-0-0 8-1-0 2-2-0 8-3-0 0-5-0 5-1-0 3-1-0 9-5-0 7-4-1 8-9-2 7-1-3 7-5-1	ALDRIDGE,P  18-8-4 37-5-2 13-6-2 17-10-5 25-7-4 22-7-5 20-7-7 20-5-2 26-5-1 26-7-3 16-7-5 13-9-3 21-7-0 17-7-3 15-6-4 11-7-3 25-9-2	2-3-2 3-6-1 5-0-1 0-1-1 1-1-0 0-0-2 0-1-0 2-1-0 0-0-0 0-0-1 0-1-0 DNP DNP 0-0-0 2-0-0 0-0-0	0-1-1 0-1-0 DNP DNP 0-1-0 DNP DNP 0-1-0 DNP DNP 0-1-0 DNP 0-1-0 DNP DNP 0-0-0 DNP 0-0-0 DNP	23-3-4 24-3-5 10-2-2 0-1-1 22-5-2 18-1-1 11-6-3 3-5-2 8-3-1 16-5-1 30-3-1 25-1-1 14-3-1 15-3-1 19-4-0 14-3-3 16-3-1	REIGEL,RUS  3-3-4  11-3-1 6-4-2 5-5-4 11-4-1 6-3-1 3-3-0 6-3-1 3-4-2 8-2-2 6-3-2 0-1-2 0-1-1 3-4-2 0-2-1 3-2-2 0-1-0
CHARLESTON SOUTHERN UNCW at Nevada at Appalachian State at Charlotte NORTH CAROLINA VMI at Virginia vs New Mexico State at Hawai'i vs Akron at Richmond SAINT LOUIS at George Mason GEORGE WASHINGTON at Fordham ST. BONAVENTURE at Dayton	11/10/17 11/14/17 11/21/17 11/25/17 11/28/17 12/05/17 12/05/17 12/16/17 12/22/17 12/23/17 12/25/17 12/30/17 01/03/18 01/07/18 01/10/18 01/19/18 01/19/18	\$core 110-62 108-81 68-81 62-78 85-70 75-85 74-51 60-80 68-69 71-79 91-78 58-69 54-51 86-59 72-45 75-45 83-73 64-65	W L W L W U L W U U U U W U U U U U U U	8-3-3 6-2-5 6-0-4 5-2-2 3-1-2 3-1-4 8-7-4 4-1-2 6-3-4 5-2-2 14-3-4 2-2-3 0-1-10 15-3-2 11-3-2 6-2-9 11-2-4 0-1-3	MAGARITY,W  DNP 3-1-1 6-6-1 2-4-0 2-1-0 3-0-0 8-1-0 2-2-0 8-3-0 0-5-0 5-1-0 3-1-0 9-5-0 7-4-1 8-9-2 7-1-3 7-5-1 12-12-1	ALDRIDGE,P  18-8-4 37-5-2 13-6-2 17-10-5 25-7-4 22-7-5 20-7-7 20-5-2 26-5-1 26-7-3 16-7-5 13-9-3 21-7-0 17-7-3 15-6-4 11-7-3 25-9-2 24-7-1	2-3-2 3-6-1 5-0-1 0-1-1 1-1-0 0-0-2 0-1-0 2-1-0 0-0-1 0-1-0 DNP DNP 0-0-0 2-0-0 0-0-1 DNP DNP	0-1-1 0-1-0 DNP DNP 0-1-0 DNP DNP 0-1-0 DNP DNP 0-1-0 DNP 0-1-0 DNP 0-1-0 DNP 0-0-0 DNP 0-0-0 DNP	23-3-4 24-3-5 10-2-2 0-1-1 22-5-2 18-1-1 11-6-3 3-5-2 8-3-1 16-5-1 30-3-1 25-1-1 14-3-1 15-3-1 19-4-0 14-3-3 16-3-1 9-4-2	REIGEL,RUS  3-3-4  11-3-1 6-4-2 5-5-4 11-4-1 6-3-1 3-3-0 6-3-1 3-4-2 8-2-2 6-3-2 0-1-2 0-1-1 3-4-2 0-2-1 3-2-2 0-1-0 2-1-0
CHARLESTON SOUTHERN UNCW at Nevada at Appalachian State at Charlotte NORTH CAROLINA VMI at Virginia vs New Mexico State at Hawai'i vs Akron at Richmond SAINT LOUIS at George Mason GEORGE WASHINGTON at Fordham ST. BONAVENTURE at Dayton RICHMOND	11/10/17 11/14/17 11/21/17 11/25/17 11/28/17 12/05/17 12/05/17 12/16/17 12/22/17 12/23/17 12/25/17 12/30/17 01/03/18 01/07/18 01/10/18 01/14/18 01/19/18 01/23/18 01/23/18	\$core 110-62 108-81 68-81 62-78 85-70 75-85 74-51 60-80 68-69 71-79 91-78 58-69 54-51 86-59 72-45 75-45 83-73 64-65 63-66	W L W L W U L W U L W U L U W U L L L W U L L L W U L L L L	8-3-3 6-2-5 6-0-4 5-2-2 3-1-2 3-1-4 8-7-4 4-1-2 6-3-4 5-2-2 14-3-4 2-2-3 0-1-10 15-3-2 11-3-2 6-2-9 11-2-4 0-1-3 5-3-1	MAGARITY,W  DNP 3-1-1 6-6-1 2-4-0 2-1-0 3-0-0 8-1-0 2-2-0 8-3-0 0-5-0 5-1-0 3-1-0 9-5-0 7-4-1 8-9-2 7-1-3 7-5-1 12-12-1 5-8-0	ALDRIDGE,P  18-8-4 37-5-2 13-6-2 17-10-5 25-7-4 22-7-5 20-7-7 20-5-2 26-5-1 26-7-3 16-7-5 13-9-3 21-7-0 17-7-3 15-6-4 11-7-3 25-9-2 24-7-1 18-5-1	2-3-2 3-6-1 5-0-1 0-1-1 1-1-0 0-0-2 0-1-0 2-1-0 0-0-1 0-1-0 DNP DNP 0-0-0 2-0-0 0-0-0 DNP DNP DNP	0-1-1 0-1-0 DNP DNP 0-1-0 DNP DNP 0-1-0 DNP DNP 0-1-0 DNP 0-1-0 DNP 0-0-0 DNP 0-0-0 DNP 0-0-0 DNP 0-0-0 DNP	23-3-4 24-3-5 10-2-2 0-1-1 22-5-2 18-1-1 11-6-3 3-5-2 8-3-1 16-5-1 30-3-1 25-1-1 14-3-1 15-3-1 19-4-0 14-3-3 16-3-1 9-4-2	REIGEL,RUS  3-3-4  11-3-1 6-4-2 5-5-4 11-4-1 6-3-1 3-3-0 6-3-1 3-4-2 8-2-2 6-3-2 0-1-2 0-1-1 3-4-2 0-2-1 3-2-2 0-1-0 0-6-1
CHARLESTON SOUTHERN UNCW at Nevada at Appalachian State at Charlotte NORTH CAROLINA VMI at Virginia vs New Mexico State at Hawai'i vs Akron at Richmond SAINT LOUIS at George Mason GEORGE WASHINGTON at Fordham ST. BONAVENTURE at Dayton RICHMOND LA SALLE	11/10/17 11/14/17 11/25/17 11/25/17 11/28/17 12/05/17 12/05/17 12/16/17 12/22/17 12/23/17 12/25/17 12/30/17 01/03/18 01/07/18 01/10/18 01/19/18 01/19/18 01/23/18 01/23/18 01/23/18 01/28/18 01/31/18	\$core 110-62 108-81 68-81 62-78 85-70 75-85 74-51 60-80 68-69 71-79 91-78 58-69 54-51 86-59 72-45 75-45 83-73 64-65 63-66 84-65	W L L W L L W U L W W W W W W W W W W W	8-3-3 6-2-5 6-0-4 5-2-2 3-1-2 3-1-4 8-7-4 4-1-2 6-3-4 5-2-2 14-3-4 2-2-3 0-1-10 15-3-2 11-3-2 6-2-9 11-2-4 0-1-3 5-3-1 5-4-0	MAGARITY,W  DNP 3-1-1 6-6-1 2-4-0 2-1-0 3-0-0 8-1-0 2-2-0 8-3-0 0-5-0 5-1-0 3-1-0 9-5-0 7-4-1 8-9-2 7-1-3 7-5-1 12-12-1 5-8-0 9-5-0	ALDRIDGE,P  18-8-4 37-5-2 13-6-2 17-10-5 25-7-4 22-7-5 20-7-7 20-5-2 26-5-1 26-7-3 16-7-5 13-9-3 21-7-0 17-7-3 15-6-4 11-7-3 25-9-2 24-7-1 18-5-1 16-5-0	2-3-2 3-6-1 5-0-1 0-1-1 1-1-0 0-0-2 0-1-0 2-1-0 0-0-1 0-1-0 DNP DNP 0-0-0 2-0-0 0-0-0 DNP DNP DNP DNP DNP DNP DNP	JONES,BATE  0-1-1 0-1-0 DNP DNP 0-1-0 DNP DNP 0-1-0 DNP 0-0-0 DNP 0-0-0 DNP 0-0-0 DNP 0-0-0 DNP 0-0-0 0-3-2 DNP	23-3-4 24-3-5 10-2-2 0-1-1 22-5-2 18-1-1 11-6-3 3-5-2 8-3-1 16-5-1 30-3-1 25-1-1 14-3-1 15-3-1 19-4-0 14-3-3 16-3-1 9-4-2 14-4-2 26-6-3	REIGEL,RUS  3-3-4  11-3-1 6-4-2 5-5-4 11-4-1 6-3-1 3-3-0 6-3-1 3-4-2 8-2-2 6-3-2 0-1-2 0-1-1 3-4-2 0-2-1 3-2-2 0-1-0 0-6-1 3-3-2
CHARLESTON SOUTHERN UNCW at Nevada at Appalachian State at Charlotte NORTH CAROLINA VMI at Virginia vs New Mexico State at Hawai'i vs Akron at Richmond SAINT LOUIS at George Mason GEORGE WASHINGTON at Fordham ST. BONAVENTURE at Dayton RICHMOND LA SALLE at George Washington	11/10/17 11/14/17 11/21/17 11/25/17 11/28/17 12/05/17 12/05/17 12/16/17 12/22/17 12/23/17 12/25/17 12/30/17 01/03/18 01/07/18 01/10/18 01/14/18 01/19/18 01/23/18 01/23/18 01/3/18 01/3/18	\$core  110-62 108-81 68-81 62-78 85-70 75-85 74-51 60-80 68-69 71-79 91-78 58-69 54-51 86-59 72-45 75-45 83-73 64-65 87-58	W L L W L L W U L W W W W W W W W W W W	8-3-3 6-2-5 6-0-4 5-2-2 3-1-2 3-1-4 8-7-4 4-1-2 6-3-4 5-2-2 14-3-4 2-2-3 0-1-10 15-3-2 11-3-2 6-2-9 11-2-4 0-1-3 5-3-1 5-4-0 11-3-7	MAGARITY,W  DNP 3-1-1 6-6-1 2-4-0 2-1-0 3-0-0 8-1-0 2-2-0 8-3-0 0-5-0 5-1-0 3-1-0 9-5-0 7-4-1 8-9-2 7-1-3 7-5-1 12-12-1 5-8-0 9-5-0 3-4-1	ALDRIDGE,P  18-8-4 37-5-2 13-6-2 17-10-5 25-7-4 22-7-5 20-7-7 20-5-2 26-5-1 26-7-3 16-7-5 13-9-3 21-7-0 17-7-3 15-6-4 11-7-3 25-9-2 24-7-1 18-5-1 16-5-0 13-6-0	2-3-2 3-6-1 5-0-1 0-1-1 1-1-0 0-0-2 0-1-0 2-1-0 0-0-1 0-1-1 0-1-0 DNP DNP 0-0-0 2-0-0 DNP	JONES,BATE  0-1-1 0-1-0 DNP DNP 0-1-0 DNP 0-1-0 DNP 0-1-0 DNP 0-0-0 DNP 0-0-0 2-1-1 0-0-0 0-3-2 DNP	GRADY,KELL  23-3-4 24-3-5 10-2-2 0-1-1 22-5-2 18-1-1 11-6-3 3-5-2 8-3-1 16-5-1 30-3-1 25-1-1 14-3-1 15-3-1 19-4-0 14-3-3 16-3-1 9-4-2 14-4-2 26-6-3 23-8-1	REIGEL,RUS  3-3-4  11-3-1 6-4-2 5-5-4  11-4-1 6-3-1 3-3-0 6-3-1 3-4-2 8-2-2 6-3-2 0-1-2 0-1-1 3-4-2 0-2-1 3-2-2 0-1-0 2-1-0 0-6-1 3-3-2 5-1-3
CHARLESTON SOUTHERN UNCW at Nevada at Appalachian State at Charlotte NORTH CAROLINA VMI at Virginia vs New Mexico State at Hawai'i vs Akron at Richmond SAINT LOUIS at George Mason GEORGE WASHINGTON at Fordham ST. BONAVENTURE at Dayton RICHMOND LA SAILE at George Washington SAINT JOSEPH'S	11/10/17 11/14/17 11/25/17 11/25/17 11/28/17 12/05/17 12/05/17 12/05/17 12/22/17 12/23/17 12/23/17 12/25/17 12/30/17 01/03/18 01/07/18 01/10/18 01/14/18 01/19/18 01/23/18 01/23/18 01/23/18 01/3/18 01/3/18 02/03/18	\$core  110-62 108-81 68-81 62-78 85-70 75-85 74-51 60-80 68-69 71-79 91-78 58-69 72-45 75-45 83-73 64-65 63-66 84-65 87-58 91-62	W L L W U L W U L W W W W W W W W W W W	8-3-3 6-2-5 6-0-4 5-2-2 3-1-2 3-1-4 8-7-4 4-1-2 6-3-4 5-2-2 14-3-4 2-2-3 0-1-10 15-3-2 11-3-2 6-2-9 11-2-4 0-1-3 5-3-1 5-4-0 11-3-7 12-2-9	MAGARITY,W  DNP 3-1-1 6-6-1 2-4-0 2-1-0 3-0-0 8-1-0 2-2-0 8-3-0 0-5-0 5-1-0 3-1-0 9-5-0 7-4-1 8-9-2 7-1-3 7-5-1 12-12-1 5-8-0 9-5-0 3-4-1 7-6-0	ALDRIDGE,P  18-8-4 37-5-2 13-6-2 17-10-5 25-7-4 22-7-5 20-7-7 20-5-2 26-5-1 26-7-3 16-7-5 13-9-3 21-7-0 17-7-3 15-6-4 11-7-3 25-9-2 24-7-1 18-5-1 16-5-0 13-6-0 32-9-4	2-3-2 3-6-1 5-0-1 0-1-1 1-1-0 0-0-2 0-1-0 2-1-0 0-0-0 0-0-1 0-1-0 DNP DNP 0-0-0 2-0-0 0-0-0 DNP	JONES,BATE  0-1-1 0-1-0 DNP DNP 0-1-0 DNP DNP 0-1-0 DNP DNP 0-0-0 DNP DNP 0-0-0 2-1-1 0-0-0 0-3-2 DNP	GRADY,KELL  23-3-4 24-3-5 10-2-2 0-1-1 22-5-2 18-1-1 11-6-3 3-5-2 8-3-1 16-5-1 30-3-1 25-1-1 14-3-1 15-3-1 19-4-0 14-3-3 16-3-1 9-4-2 14-4-2 26-6-3 23-8-1 15-0-3	REIGEL,RUS  3-3-4 11-3-1 6-4-2 5-5-4 11-4-1 6-3-1 3-3-0 6-3-1 3-4-2 8-2-2 6-3-2 0-1-2 0-1-1 3-4-2 0-2-1 3-2-2 0-1-0 2-1-0 0-6-1 3-3-2 5-1-3 6-0-2
CHARLESTON SOUTHERN UNCW at Nevada at Appalachian State at Charlotte NORTH CAROLINA VMI at Virginia vs New Mexico State at Hawai'i vs Akron at Richmond SAINT LOUIS at George Mason GEORGE WASHINGTON at Fordham ST. BONAVENTURE at Dayton RICHMOND LA SALLE at George Washington SAINT JOSEPH'S at Rhode Island	11/10/17 11/14/17 11/21/17 11/25/17 11/28/17 12/05/17 12/05/17 12/05/17 12/22/17 12/23/17 12/25/17 12/23/17 12/30/17 01/03/18 01/10/18 01/19/18 01/19/18 01/23/18 01/23/18 01/23/18 01/23/18 02/03/18 02/03/18 02/06/18 02/09/18	\$core  110-62 108-81 68-81 62-78 85-70 75-85 74-51 60-80 68-69 71-79 91-78 58-69 54-51 86-59 72-45 75-45 83-73 64-65 63-66 84-65 87-58 91-62 59-72	W L L W W W W W W W W L L W W W L L W W W W L L W W W W L L W W W W L L W W W W L L W W W L L W W W L L W W W L L W W W W L L W W W W L L W W W W L L W W W W L L W W W W L L W W W W L L W W W W L W W W W L W W W W L W W W W W L W	8-3-3 6-2-5 6-0-4 5-2-2 3-1-2 3-1-4 8-7-4 4-1-2 6-3-4 5-2-2 14-3-4 2-2-3 0-1-10 15-3-2 11-3-2 6-2-9 11-2-4 0-1-3 5-3-1 5-4-0 11-3-7 12-2-9 0-0-2	MAGARITY,W  DNP 3-1-1 6-6-1 2-4-0 2-1-0 3-0-0 8-1-0 2-2-0 8-3-0 0-5-0 5-1-0 3-1-0 9-5-0 7-4-1 8-9-2 7-1-3 7-5-1 12-12-1 5-8-0 9-5-0 3-4-1 7-6-0 4-4-0	ALDRIDGE,P  18-8-4 37-5-2 13-6-2 17-10-5 25-7-4 22-7-5 20-7-7 20-5-2 26-5-1 26-7-3 16-7-5 13-9-3 21-7-0 17-7-3 15-6-4 11-7-3 25-9-2 24-7-1 18-5-1 16-5-0 13-6-0 32-9-4 15-5-1	2-3-2 3-6-1 5-0-1 0-1-1 1-1-0 0-0-2 0-1-0 2-1-0 0-0-1 0-1-0 DNP DNP 0-0-0 2-0-0 0-0-0 DNP	JONES,BATE  0-1-1 0-1-0 DNP DNP 0-1-0 DNP DNP 0-1-0 DNP DNP 0-0-0 DNP 0-0-0 2-1-1 0-0-0 0-3-2 DNP	GRADY,KELL  23-3-4  24-3-5  10-2-2  0-1-1  22-5-2  18-1-1  11-6-3  3-5-2  8-3-1  16-5-1  30-3-1  25-1-1  14-3-1  15-3-1  19-4-0  14-3-3  16-3-1  9-4-2  14-4-2  26-6-3  23-8-1  15-0-3  19-3-3	REIGEL,RUS  3-3-4 11-3-1 6-4-2 5-5-4 11-4-1 6-3-1 3-3-0 6-3-1 3-4-2 8-2-2 6-3-2 0-1-2 0-1-1 3-4-2 0-2-1 3-2-2 0-1-0 0-6-1 3-3-2 5-1-3 6-0-2 3-1-2
CHARLESTON SOUTHERN UNCW at Nevada at Appalachian State at Charlotte NORTH CAROLINA VMI at Virginia vs New Mexico State at Hawai'i vs Akron at Richmond SAINT LOUIS at George Mason GEORGE WASHINGTON at Fordham ST. BONAVENTURE at Dayton RICHMOND LA SALLE at George Washington SAINT JOSEPH'S at Rhode Island at VCU	11/10/17 11/14/17 11/21/17 11/25/17 11/28/17 12/05/17 12/05/17 12/05/17 12/22/17 12/23/17 12/25/17 12/25/17 12/30/17 01/03/18 01/07/18 01/10/18 01/10/18 01/19/18 01/13/18 01/23/18 01/23/18 01/23/18 01/23/18 02/03/18 02/03/18 02/09/18	\$core  110-62 108-81 68-81 62-78 85-70 75-85 74-51 60-80 68-69 71-79 91-78 58-69 54-51 86-59 72-45 75-45 83-73 64-65 63-66 84-65 87-58 91-62 59-72 74-63	W L L W W W W W W W W W W W W W W W W W	8-3-3 6-2-5 6-0-4 5-2-2 3-1-2 3-1-4 8-7-4 4-1-2 6-3-4 5-2-2 14-3-4 2-2-3 0-1-10 15-3-2 11-3-2 6-2-9 11-2-4 0-1-3 5-3-1 5-4-0 11-3-7 12-2-9 0-0-2 12-1-1	MAGARITY,W  DNP 3-1-1 6-6-1 2-4-0 2-1-0 3-0-0 8-1-0 2-2-0 8-3-0 0-5-0 5-1-0 3-1-0 9-5-0 7-4-1 8-9-2 7-1-3 7-5-1 12-12-1 5-8-0 9-5-0 3-4-1 7-6-0 4-4-0 5-3-1	ALDRIDGE,P  18-8-4 37-5-2 13-6-2 17-10-5 25-7-4 22-7-5 20-7-7 20-5-2 26-5-1 26-7-3 16-7-5 13-9-3 21-7-0 17-7-3 15-6-4 11-7-3 25-9-2 24-7-1 18-5-1 16-5-0 32-9-4 15-5-1 23-11-2	2-3-2 3-6-1 5-0-1 0-1-1 1-1-0 0-0-2 0-1-0 2-1-0 0-0-1 0-1-0 DNP DNP 0-0-0 2-0-0 0-0-0 DNP	0-1-1 0-1-0 DNP DNP 0-1-0 DNP DNP 0-1-0 DNP DNP 0-1-0 DNP DNP 0-0-0 DNP 0-0-0 2-1-1 0-0-0 0-3-2 DNP	23-3-4 24-3-5 10-2-2 0-1-1 22-5-2 18-1-1 11-6-3 3-5-2 8-3-1 16-5-1 30-3-1 25-1-1 14-3-1 15-3-1 19-4-0 14-3-3 16-3-1 9-4-2 14-4-2 26-6-3 23-8-1 15-0-3 19-3-3 19-3-4	REIGEL,RUS  3-3-4 11-3-1 6-4-2 5-5-4 11-4-1 6-3-1 3-3-0 6-3-1 3-4-2 8-2-2 6-3-2 0-1-2 0-1-1 3-4-2 0-2-1 3-2-2 0-1-0 2-1-0 0-6-1 3-3-2 5-1-3 6-0-2 3-1-2 0-2-2
CHARLESTON SOUTHERN UNCW at Nevada at Appalachian State at Charlotte NORTH CAROLINA VMI at Virginia vs New Mexico State at Hawai'i vs Akron at Richmond SAINT LOUIS at George Mason GEORGE WASHINGTON at Fordham ST. BONAVENTURE at Dayton RICHMOND LA SALLE at George Washington SAINT JOSEPH'S at Rhode Island at VCU MASSACHUSETTS	11/10/17 11/14/17 11/21/17 11/25/17 11/28/17 12/05/17 12/05/17 12/05/17 12/22/17 12/23/17 12/25/17 12/25/17 12/30/17 01/03/18 01/07/18 01/10/18 01/10/18 01/14/18 01/23/18 01/23/18 01/28/18 01/31/18 02/03/18 02/06/18 02/06/18 02/06/18 02/14/18	\$core 110-62 108-81 68-81 62-78 85-70 75-85 74-51 60-80 68-69 71-79 91-78 58-69 54-51 86-59 72-45 75-45 83-73 64-65 63-66 84-65 87-58 91-62 59-72 74-63 83-78	W L L W W W W W W W W W W W W W W W W W	8-3-3 6-2-5 6-0-4 5-2-2 3-1-2 3-1-4 8-7-4 4-1-2 6-3-4 5-2-2 14-3-4 2-2-3 0-1-10 15-3-2 11-3-2 6-2-9 11-2-4 0-1-3 5-3-1 5-4-0 11-3-7 12-2-9 0-0-2 12-1-1 6-3-4	MAGARITY,W  DNP 3-1-1 6-6-1 2-4-0 2-1-0 3-0-0 8-1-0 2-2-0 8-3-0 0-5-0 5-1-0 3-1-0 9-5-0 7-4-1 8-9-2 7-1-3 7-5-1 12-12-1 5-8-0 9-5-0 3-4-1 7-6-0 4-4-0 5-3-1 11-6-1	ALDRIDGE,P  18-8-4 37-5-2 13-6-2 17-10-5 25-7-4 22-7-5 20-7-7 20-5-2 26-5-1 26-7-3 16-7-5 13-9-3 21-7-0 17-7-3 15-6-4 11-7-3 25-9-2 24-7-1 18-5-1 16-5-0 13-6-0 32-9-4 15-5-1 23-11-2 38-14-0	2-3-2 3-6-1 5-0-1 0-1-1 1-1-0 0-0-2 0-1-0 2-1-0 0-0-1 0-1-0 DNP DNP 0-0-0 2-0-0 0-0-0 DNP	0-1-1 0-1-0 DNP DNP 0-1-0 DNP DNP 0-1-0 DNP DNP 0-1-0 DNP 0-1-0 DNP 0-0-0 DNP 0-0-0 2-1-1 0-0-0 0-3-2 DNP	23-3-4 24-3-5 10-2-2 0-1-1 22-5-2 18-1-1 11-6-3 3-5-2 8-3-1 16-5-1 30-3-1 25-1-1 14-3-1 15-3-1 19-4-0 14-3-3 16-3-1 9-4-2 14-4-2 26-6-3 23-8-1 15-0-3 19-3-3 19-3-4 12-2-0	REIGEL,RUS  3-3-4  11-3-1 6-4-2 5-5-4 11-4-1 6-3-1 3-3-0 6-3-1 3-4-2 8-2-2 6-3-2 0-1-2 0-1-1 3-4-2 0-2-1 3-2-2 0-1-0 2-1-0 0-6-1 3-3-2 5-1-3 6-0-2 3-1-2 0-2-2 5-3-1
CHARLESTON SOUTHERN UNCW at Nevada at Appalachian State at Charlotte NORTH CAROLINA VMI at Virginia vs New Mexico State at Hawai'i vs Akron at Richmond SAINT LOUIS at George Mason GEORGE WASHINGTON at Fordham ST. BONAVENTURE at Dayton RICHMOND LA SALLE at George Washington SAINT JOSEPH'S at Rhode Island at VCU MASSACHUSETTS FORDHAM	11/10/17 11/14/17 11/21/17 11/25/17 11/25/17 11/28/17 12/05/17 12/05/17 12/16/17 12/22/17 12/25/17 12/25/17 12/30/17 01/03/18 01/07/18 01/10/18 01/14/18 01/23/18 01/23/18 01/23/18 01/28/18 01/28/18 02/03/18 02/03/18 02/03/18 02/14/18	\$core 110-62 108-81 68-81 62-78 85-70 75-85 74-51 60-80 68-69 71-79 91-78 58-69 54-51 86-59 72-45 75-45 83-73 64-65 63-66 84-65 87-58 91-62 59-72 74-63 83-78 76-52	W L L W W W W W W W W W W W W W W W W W	8-3-3 6-2-5 6-0-4 5-2-2 3-1-2 3-1-4 8-7-4 4-1-2 6-3-4 5-2-2 14-3-4 2-2-3 0-1-10 15-3-2 11-3-2 6-2-9 11-2-4 0-1-3 5-3-1 5-4-0 11-3-7 12-2-9 0-0-2 12-1-1 6-3-4 4-3-3	MAGARITY,W  DNP 3-1-1 6-6-1 2-4-0 2-1-0 3-0-0 8-1-0 2-2-0 8-3-0 0-5-0 5-1-0 3-1-0 9-5-0 7-4-1 8-9-2 7-1-3 7-5-1 12-12-1 5-8-0 9-5-0 3-4-1 7-6-0 4-4-0 5-3-1 11-6-1 4-7-2	ALDRIDGE,P  18-8-4 37-5-2 13-6-2 17-10-5 25-7-4 22-7-5 20-7-7 20-5-2 26-5-1 26-7-3 16-7-5 13-9-3 21-7-0 17-7-3 15-6-4 11-7-3 25-9-2 24-7-1 18-5-1 16-5-0 13-6-0 32-9-4 15-5-1 23-11-2 38-14-0 16-12-3	2-3-2 3-6-1 5-0-1 0-1-1 1-1-0 0-0-2 0-1-0 2-1-0 0-0-1 0-1-0 DNP DNP 0-0-0 2-0-0 0-0-0 DNP	0-1-1 0-1-0 DNP DNP 0-1-0 DNP DNP 0-1-0 DNP 0-1-0 DNP 0-1-0 DNP 0-1-0 DNP 0-0-0 DNP 0-0-0 2-1-1 0-0-0 0-3-2 DNP DNP DNP 0-0-1 0-3-2 DNP	23-3-4 24-3-5 10-2-2 0-1-1 22-5-2 18-1-1 11-6-3 3-5-2 8-3-1 16-5-1 30-3-1 25-1-1 14-3-1 15-3-1 19-4-0 14-3-3 16-3-1 9-4-2 14-4-2 26-6-3 23-8-1 15-0-3 19-3-3 19-3-4 12-2-0 28-5-1	REIGEL,RUS  3-3-4  11-3-1 6-4-2 5-5-4  11-4-1 6-3-1 3-3-0 6-3-1 3-4-2 8-2-2 6-3-2 0-1-2 0-1-1 3-4-2 0-2-1 3-2-2 0-1-0 2-1-0 0-6-1 3-3-2 5-1-3 6-0-2 3-1-2 0-2-2 5-3-1 3-0-0
CHARLESTON SOUTHERN UNCW at Nevada at Appalachian State at Charlotte NORTH CAROLINA VMI at Virginia vs New Mexico State at Hawai'i vs Akron at Richmond SAINT LOUIS at George Mason GEORGE WASHINGTON at Fordham ST. BONAVENTURE at Dayton RICHMOND LA SALLE at George Washington SAINT JOSEPH'S at Rhode Island at VCU MASSACHUSETTS FORDHAM at Duquesne	11/10/17 11/14/17 11/21/17 11/25/17 11/25/17 11/28/17 12/05/17 12/05/17 12/16/17 12/22/17 12/23/17 12/25/17 12/30/17 01/03/18 01/07/18 01/10/18 01/14/18 01/19/18 01/23/18 01/28/18 01/28/18 02/03/18 02/03/18 02/04/18	\$core 110-62 108-81 68-81 62-78 85-70 75-85 74-51 60-80 68-69 71-79 91-78 58-69 54-51 86-59 72-45 75-45 83-73 64-65 63-66 84-65 87-58 91-62 71-60	W L L W W W W W L L W W W W W W W W W W	8-3-3 6-2-5 6-0-4 5-2-2 3-1-2 3-1-4 8-7-4 4-1-2 6-3-4 5-2-2 14-3-4 2-2-3 0-1-10 15-3-2 11-3-2 6-2-9 11-2-4 0-1-3 5-3-1 5-4-0 11-3-7 12-2-9 0-0-2 12-1-1 6-3-4 4-3-3 7-0-2	MAGARITY,W  DNP 3-1-1 6-6-1 2-4-0 2-1-0 3-0-0 8-1-0 2-2-0 8-3-0 0-5-0 5-1-0 3-1-0 9-5-0 7-4-1 8-9-2 7-1-3 7-5-1 12-12-1 5-8-0 9-5-0 3-4-1 7-6-0 4-4-0 5-3-1 11-6-1 4-7-2 4-8-0	ALDRIDGE,P  18-8-4 37-5-2 13-6-2 17-10-5 25-7-4 22-7-5 20-7-7 20-5-2 26-5-1 26-7-3 16-7-5 13-9-3 21-7-0 17-7-3 15-6-4 11-7-3 25-9-2 24-7-1 18-5-1 16-5-0 13-6-0 32-9-4 15-5-1 23-11-2 38-14-0 16-12-3 17-10-2	2-3-2 3-6-1 5-0-1 0-1-1 1-1-0 0-0-2 0-1-0 2-1-0 0-0-1 0-1-0 DNP DNP 0-0-0 2-0-0 0-0-0 0-0-0 3-1-2 5-1-0 DNP 0-0-0 4-1-0 0-0-0	JONES,BATE  0-1-1 0-1-0 DNP DNP 0-1-0 DNP 0-1-0 DNP 0-1-0 DNP 0-0-0 DNP 0-0-0 2-1-1 0-0-0 0-3-2 DNP	23-3-4 24-3-5 10-2-2 0-1-1 22-5-2 18-1-1 11-6-3 3-5-2 8-3-1 16-5-1 30-3-1 25-1-1 14-3-1 15-3-1 19-4-0 14-3-3 16-3-1 9-4-2 26-6-3 23-8-1 15-0-3 19-3-3 19-3-4 12-2-0 28-5-1 30-0-3	REIGEL,RUS  3-3-4 11-3-1 6-4-2 5-5-4 11-4-1 6-3-1 3-3-0 6-3-1 3-4-2 8-2-2 0-1-2 0-1-1 3-4-2 0-2-1 3-2-2 0-1-0 0-6-1 3-3-2 5-1-3 6-0-2 3-1-2 0-2-2 5-3-1 3-0-0 0-0-3
CHARLESTON SOUTHERN UNCW at Nevada at Appalachian State at Charlotte NORTH CAROLINA VMI at Virginia vs New Mexico State at Hawai'i vs Akron at Richmond SAINT LOUIS at George Mason GEORGE WASHINGTON at Fordham ST. BONAVENTURE at Dayton RICHMOND LA SALLE at George Washington SAINT JOSEPH'S at Rhode Island at VCU MASSACHUSETTS FORDHAM at Duquesne at St. Bonaventure	11/10/17 11/14/17 11/21/17 11/25/17 11/28/17 12/05/17 12/05/17 12/16/17 12/22/17 12/23/17 12/25/17 12/30/17 01/03/18 01/07/18 01/11/18 01/19/18 01/19/18 01/23/18 01/23/18 01/28/18 02/06/18 02/06/18 02/14/18 02/17/18 02/24/18 02/24/18	\$core  110-62 108-81 68-81 62-78 85-70 75-85 74-51 60-80 68-69 71-79 91-78 58-69 72-45 75-45 83-73 64-65 84-65 87-58 91-62 59-72 74-63 83-78 76-52 71-60 113-117	W L L W W W W W L L W W W W L L W W W W	8-3-3 6-2-5 6-0-4 5-2-2 3-1-2 3-1-4 8-7-4 4-1-2 6-3-4 5-2-2 14-3-4 2-2-3 0-1-10 15-3-2 11-3-2 6-2-9 11-2-4 0-1-3 5-3-1 5-4-0 11-3-7 12-2-9 0-0-2 12-1-1 6-3-4 4-3-3 7-0-2 3-4-6	MAGARITY,W  DNP 3-1-1 6-6-1 2-4-0 2-1-0 3-0-0 8-1-0 2-2-0 8-3-0 0-5-0 5-1-0 3-1-0 9-5-0 7-4-1 8-9-2 7-1-3 7-5-1 12-12-1 5-8-0 9-5-0 3-4-1 7-6-0 4-4-0 5-3-1 11-6-1 4-7-2 4-8-0 2-5-2	ALDRIDGE,P  18-8-4 37-5-2 13-6-2 17-10-5 25-7-4 22-7-5 20-7-7 20-5-2 26-5-1 26-7-3 16-7-5 13-9-3 21-7-0 17-7-3 15-6-4 11-7-3 25-9-2 24-7-1 18-5-1 16-5-0 13-6-0 32-9-4 15-5-1 23-11-2 38-14-0 16-12-3 17-10-2 45-12-0	2-3-2 3-6-1 5-0-1 0-1-1 1-1-0 0-0-2 0-1-0 2-1-0 0-0-1 0-1-0 DNP DNP 0-0-0 2-0-0 DNP DNP DNP 2-0-0 5-0-0 3-1-2 5-1-0 DNP 0-0-0 4-1-0 0-0-0 0-0-0	0-1-1 0-1-0 DNP DNP 0-1-0 DNP DNP 0-1-0 DNP 0-1-0 DNP 0-0-0 DNP 0-0-0 2-1-1 0-0-0 0-3-2 DNP	GRADY,KELL  23-3-4 24-3-5 10-2-2 0-1-1 22-5-2 18-1-1 11-6-3 3-5-2 8-3-1 16-5-1 30-3-1 25-1-1 14-3-1 15-3-1 19-4-0 14-3-3 16-3-1 9-4-2 26-6-3 23-8-1 15-0-3 19-3-3 19-3-4 12-2-0 28-5-1 30-0-3 39-4-2	REIGEL,RUS  3-3-4 11-3-1 6-4-2 5-5-4 11-4-1 6-3-1 3-3-0 6-3-1 3-4-2 8-2-2 6-3-2 0-1-2 0-1-1 3-4-2 0-2-1 3-2-2 0-1-0 2-1-0 0-6-1 3-3-2 5-1-3 6-0-2 3-1-2 0-2-2 5-3-1 3-0-0 0-0-3 5-3-2
CHARLESTON SOUTHERN UNCW at Nevada at Appalachian State at Charlotte NORTH CAROLINA VMI at Virginia vs New Mexico State at Hawai'i vs Akron at Richmond SAINT LOUIS at George Mason GEORGE WASHINGTON at Fordham ST. BONAVENTURE at Dayton RICHMOND LA SALLE at George Washington SAINT JOSEPH'S at Rhode Island at VCU MASSACHUSETTS FORDHAM at Duquesne at St. Bonaventure RHODE ISLAND	11/10/17 11/14/17 11/21/17 11/25/17 11/28/17 12/05/17 12/05/17 12/16/17 12/22/17 12/23/17 12/23/17 12/25/17 12/30/17 01/03/18 01/07/18 01/19/18 01/19/18 01/19/18 01/23/18 01/23/18 01/23/18 02/03/18 02/03/18 02/03/18 02/14/18 02/14/18 02/17/18 02/14/18 02/14/18 02/14/18 02/14/18 02/14/18 02/14/18 02/14/18 02/14/18 02/14/18 02/14/18	\$core  110-62 108-81 68-81 62-78 85-70 75-85 74-51 60-80 68-69 71-79 91-78 58-69 72-45 75-45 83-73 64-65 84-65 84-65 84-65 84-65 87-58 91-62 59-72 74-63 83-78 76-52 71-60 113-117 63-61	W L L W W W W W L L W W W W L L W W W W	8-3-3 6-2-5 6-0-4 5-2-2 3-1-2 3-1-4 8-7-4 4-1-2 6-3-4 5-2-2 14-3-4 2-2-3 0-1-10 15-3-2 11-3-2 6-2-9 11-2-4 0-1-3 5-3-1 5-4-0 11-3-7 12-2-9 0-0-2 12-1-1 6-3-4 4-3-3 7-0-2 3-4-6 2-2-0	MAGARITY,W  DNP 3-1-1 6-6-1 2-4-0 2-1-0 3-0-0 8-1-0 2-2-0 8-3-0 0-5-0 5-1-0 3-1-0 9-5-0 7-4-1 8-9-2 7-1-3 7-5-1 12-12-1 5-8-0 9-5-0 3-4-1 7-6-0 4-4-0 5-3-1 11-6-1 4-7-2 4-8-0 2-5-2 9-6-0	ALDRIDGE,P  18-8-4 37-5-2 13-6-2 17-10-5 25-7-4 22-7-5 20-7-7 20-5-2 26-5-1 26-7-3 16-7-5 13-9-3 21-7-0 17-7-3 15-6-4 11-7-3 25-9-2 24-7-1 18-5-1 16-5-0 13-6-0 32-9-4 15-5-1 23-11-2 38-14-0 16-12-3 17-10-2 45-12-0 18-12-1	2-3-2 3-6-1 5-0-1 0-1-1 1-1-0 0-0-2 0-1-0 2-1-0 0-0-1 0-1-1 0-1-0 DNP DNP 0-0-0 2-0-0 DNP DNP DNP DNP 0-0-0 3-1-2 5-1-0 DNP 0-0-0 4-1-0 0-0-0 DNP	JONES,BATE  0-1-1 0-1-0 DNP DNP 0-1-0 DNP DNP 0-1-0 DNP 0-0-0 DNP 0-0-0 2-1-1 0-0-0 0-3-2 DNP	GRADY,KELL  23-3-4 24-3-5 10-2-2 0-1-1 22-5-2 18-1-1 11-6-3 3-5-2 8-3-1 16-5-1 30-3-1 25-1-1 14-3-1 15-3-1 19-4-0 14-3-3 16-3-1 9-4-2 14-4-2 26-6-3 23-8-1 15-0-3 19-3-3 19-3-4 12-2-0 28-5-1 30-0-3 39-4-2 16-2-1	REIGEL,RUS  3-3-4 11-3-1 6-4-2 5-5-4 11-4-1 6-3-1 3-3-0 6-3-1 3-4-2 8-2-2 6-3-2 0-1-2 0-1-1 3-4-2 0-2-1 3-2-2 0-1-0 2-1-0 2-1-1 3-3-2 5-1-3 6-0-2 3-1-2 0-2-2 5-3-1 3-0-0 0-0-3 5-3-2 2-5-0
CHARLESTON SOUTHERN UNCW at Nevada at Appalachian State at Charlotte NORTH CAROLINA VMI at Virginia vs New Mexico State at Hawai'i vs Akron at Richmond SAINT LOUIS at George Mason GEORGE WASHINGTON at Fordham ST. BONAVENTURE at Dayton RICHMOND LA SALLE at George Washington SAINT JOSEPH'S at Rhode Island at VCU MASSACHUSETTS FORDHAM at Duquesne at St. Bonaventure	11/10/17 11/14/17 11/21/17 11/25/17 11/28/17 12/05/17 12/05/17 12/16/17 12/22/17 12/23/17 12/25/17 12/30/17 01/03/18 01/07/18 01/11/18 01/19/18 01/19/18 01/23/18 01/23/18 01/28/18 02/06/18 02/06/18 02/14/18 02/17/18 02/24/18 02/24/18	\$core  110-62 108-81 68-81 62-78 85-70 75-85 74-51 60-80 68-69 71-79 91-78 58-69 72-45 75-45 83-73 64-65 84-65 87-58 91-62 59-72 74-63 83-78 76-52 71-60 113-117	W L L W W W W W L L W W W W L L W W W W	8-3-3 6-2-5 6-0-4 5-2-2 3-1-2 3-1-4 8-7-4 4-1-2 6-3-4 5-2-2 14-3-4 2-2-3 0-1-10 15-3-2 11-3-2 6-2-9 11-2-4 0-1-3 5-3-1 5-4-0 11-3-7 12-2-9 0-0-2 12-1-1 6-3-4 4-3-3 7-0-2 3-4-6	MAGARITY,W  DNP 3-1-1 6-6-1 2-4-0 2-1-0 3-0-0 8-1-0 2-2-0 8-3-0 0-5-0 5-1-0 3-1-0 9-5-0 7-4-1 8-9-2 7-1-3 7-5-1 12-12-1 5-8-0 9-5-0 3-4-1 7-6-0 4-4-0 5-3-1 11-6-1 4-7-2 4-8-0 2-5-2	ALDRIDGE,P  18-8-4 37-5-2 13-6-2 17-10-5 25-7-4 22-7-5 20-7-7 20-5-2 26-5-1 26-7-3 16-7-5 13-9-3 21-7-0 17-7-3 15-6-4 11-7-3 25-9-2 24-7-1 18-5-1 16-5-0 13-6-0 32-9-4 15-5-1 23-11-2 38-14-0 16-12-3 17-10-2 45-12-0	2-3-2 3-6-1 5-0-1 0-1-1 1-1-0 0-0-2 0-1-0 2-1-0 0-0-1 0-1-0 DNP DNP 0-0-0 2-0-0 DNP DNP DNP 2-0-0 5-0-0 3-1-2 5-1-0 DNP 0-0-0 4-1-0 0-0-0 0-0-0	0-1-1 0-1-0 DNP DNP 0-1-0 DNP DNP 0-1-0 DNP 0-1-0 DNP 0-0-0 DNP 0-0-0 2-1-1 0-0-0 0-3-2 DNP	GRADY,KELL  23-3-4 24-3-5 10-2-2 0-1-1 22-5-2 18-1-1 11-6-3 3-5-2 8-3-1 16-5-1 30-3-1 25-1-1 14-3-1 15-3-1 19-4-0 14-3-3 16-3-1 9-4-2 26-6-3 23-8-1 15-0-3 19-3-3 19-3-4 12-2-0 28-5-1 30-0-3 39-4-2	REIGEL,RUS  3-3-4 11-3-1 6-4-2 5-5-4 11-4-1 6-3-1 3-3-0 6-3-1 3-4-2 8-2-2 6-3-2 0-1-2 0-1-1 3-4-2 0-2-1 3-2-2 0-1-0 2-1-0 0-6-1 3-3-2 5-1-3 6-0-2 3-1-2 0-2-2 5-3-1 3-0-0 0-0-3 5-3-2

### 2017-18 Davidson Men's Basketball Davidson Combined Team Statistics (as of Mar 12, 2018) **Home games**

RECORD:	OVERALL	HOME	AWAY	NEUTRAL
ALL GAMES	11-2	11-2	0-0	0-0
CONFERENCE	8-1	8-1	0-0	0-0
NON-CONFERENCE	3-1	3-1	0-0	0-0

					Total		3-Poir	nt	F-Thro	W	Rebounds		Rebounds										
##	Player	gp-gs	min	avg	fg-fga	fg%	3fg-fga	3fg%	ft-fta	ft%	off	def	tot	avg	pf	dq	а	to	blk	stl	pts	avg	
23	ALDRIDGE, Peyton	13-13	470	36.2	107-209	.512	32-85	.376	50-54	.926	18	88	106	8.2	18	0	33	13	6	6	296	22.8	
31	GRADY, Kellan	13-12	448	34.5	90-170	.529	31-79	.392	25-33	.758	8	34	42	3.2	30	0	25	14	2	13	236	18.2	
03	GUDMUNDSSON, Jon	13-13	441	33.9	63-125	.504	26-65	.400	46-55	.836	5	74	79	6.1	25	0	72	28	1	17	198	15.2	
22	MAGARITY, Will	12-1	259	21.6	33-52	.635	14-23	.609	3-6	.500	20	39	59	4.9	20	0	7	14	9	5	83	6.9	
20	PRITCHETT, KiShawn	13-12	322	24.8	28-60	.467	14-35	.400	11-13	.846	11	25	36	2.8	24	0	49	25	3	8	81	6.2	
15	MICHELSEN, Oskar	13-13	196	15.1	20-46	.435	12-30	.400	3-4	.750	9	17	26	2.0	22	0	7	8	4	9	55	4.2	
32	REIGEL, Rusty	13-1	237	18.2	13-27	.481	11-22	.500	5-6	.833	8	25	33	2.5	27	1	14	9	0	10	42	3.2	
00	KOVACEVIC, Dusan	4-0	45	11.3	3-14	.214	0-3	.000	4-4	1.000	1	12	13	3.3	5	0	2	1	0	0	10	2.5	
24	COLLINS, Carter	9-0	77	8.6	7-17	.412	1-9	.111	1-5	.200	4	8	12	1.3	7	0	7	7	1	2	16	1.8	
02	WATKINS, Jordan	8-0	49	6.1	4-13	.308	4-12	.333	0-0	.000	0	3	3	0.4	5	0	5	2	0	0	12	1.5	
05	WYNTER, Malcolm	7-0	14	2.0	1-3	.333	1-3	.333	1-2	.500	0	1	1	0.1	0	0	0	1	0	0	4	0.6	
25	JONES, Bates	7-0	26	3.7	1-3	.333	0-2	.000	0-0	.000	1	4	5	0.7	1	0	3	0	0	0	2	0.3	
04	FREUNDLICH, Cal	6-0	10	1.7	0-2	.000	0-2	.000	1-2	.500	0	3	3	0.5	1	0	0	0	0	1	1_	0.2	
14	BROWN, Michael	5-0	6	1.2	0-0	.000	0-0	.000	0-0	.000	0	0	0	0.0	1	0	0	0	0	0	0	0.0	
	Team										10	20	30					2					
	Total	13	2600		370-741	.499	146-370	.395	150-184	.815	95	353	448	34.5	186	1	224	124	26	71	1036	79.7	
	Opponents	13	2600		308-738	.417	97-304	.319	119-183	.650	113	297	410	31.5	209	-	159	145	26	65	832	64.0	

DAV	OPP
1036	832
79.7	64.0
+15.7	-
370-741	308-738
.499	.417
146-370	97-304
.395	.319
11.2	7.5
150-184	119-183
.815	.650
11.5	9.2
448	410
34.5	31.5
+2.9	-
224	159
17.2	12.2
124	145
9.5	11.2
+1.6	-
1.8	1.1
71	65
5.5	5.0
26	26
2.0	2.0
55600	0
13-4277	0-0
-	0-0
	1036 79.7 +15.7 370-741 .499 146-370 .395 11.2 150-184 .815 11.5 448 34.5 +2.9 224 17.2 124 9.5 +1.6 1.8 71 5.5 26 2.0

Score by Periods	1st	2nd	<b>Totals</b>
Davidson	496	540	1036
Opponents	385	447	832

	Date	Opponent		Score	Att.
	11/10/17	CHARLESTON SOUTHERN	W	110-62	3705
	11/14/17	UNCW	W	108-81	3252
	12/01/17	NORTH CAROLINA	L	75-85	11395
	12/05/17	VMI	W	74-51	3843
*	01/03/18	SAINT LOUIS	W	54-51	3140
*	01/10/18	GEORGE WASHINGTON	W	72-45	3310
*	01/19/18	ST. BONAVENTURE	W	83-73	4305
*	01/28/18	RICHMOND	L	63-66	4412
*	01/31/18	LA SALLE	W	84-65	3248
*	02/06/18	SAINT JOSEPH'S	W	91-62	3134
*	02/17/18	MASSACHUSETTS	W	83-78	4202
*	02/21/18	FORDHAM	W	76-52	3212
*	03/02/18	RHODE ISLAND	W	63-61	4442

<sup>! =</sup> Diamond Head Classic (Honolulu, Hawaii) \$ = Atlantic 10 Tournament (Washington, D.C.) \* = Conference game

### 2017-18 Davidson Men's Basketball Davidson Combined Team Statistics (as of Mar 12, 2018) Away games

RECORD:	OVERALL	HOME	AWAY	NEUTRAL
ALL GAMES	6-8	0-0	6-8	0-0
CONFERENCE	5-4	0-0	5-4	0-0
NON-CONFERENCE	1-4	0-0	1-4	0-0

					Total		3-Poir	nt	F-Thro	w	Rebounds											
##	Player	gp-gs	min	avg	fg-fga	fg%	3fg-fga	3fg%	ft-fta	ft%	off	def	tot	avg	pf	dq	а	to	blk	stl	pts	avg
23	ALDRIDGE, Peyton	14-14	542	38.7	98-220	.445	31-86	.360	52-67	.776	25	84	109	7.8	24	1	31	22	10	6	279	19.9
31	GRADY, Kellan	14-14	488	34.9	89-188	.473	27-83	.325	39-47	.830	9	38	47	3.4	28	0	28	13	1	9	244	17.4
03	GUDMUNDSSON, Jon	14-14	520	37.1	62-135	.459	26-61	.426	22-28	.786	7	75	82	5.9	20	0	63	33	0	18	172	12.3
15	MICHELSEN, Oskar	14-14	256	18.3	31-63	.492	17-46	.370	9-14	.643	9	34	43	3.1	46	2	10	7	4	2	88	6.3
20	PRITCHETT, KiShawn	14-14	347	24.8	28-58	.483	18-38	.474	5-5	1.000	7	15	22	1.6	23	0	47	27	4	8	79	5.6
00	KOVACEVIC, Dusan	3-0	30	10.0	6-8	.750	1-2	.500	1-3	.333	1	5	6	2.0	7	1	1	4	1	1	14	4.7
22	MAGARITY, Will	14-0	259	18.5	26-60	.433	4-21	.190	3-5	.600	15	45	60	4.3	26	1	10	9	6	8	59	4.2
32	REIGEL, Rusty	14-0	271	19.4	19-37	.514	11-23	.478	8-12	.667	7	26	33	2.4	29	0	28	10	0	6	57	4.1
02	WATKINS, Jordan	8-0	50	6.3	6-12	.500	5-10	.500	0-0	.000	1	5	6	8.0	2	0	3	3	0	4	17	2.1
24	COLLINS, Carter	11-0	77	7.0	6-18	.333	2-11	.182	4-5	.800	2	2	4	0.4	16	1	3	2	0	1	18	1.6
05	WYNTER, Malcolm	7-0	10	1.4	1-3	.333	1-2	.500	0-0	.000	1	0	1	0.1	1	0	0	0	0	0	3	0.4
04	FREUNDLICH, Cal	3-0	4	1.3	0-0	.000	0-0	.000	1-2	.500	0	1	1	0.3	0	0	0	0	0	0	1	0.3
25	JONES, Bates	8-0	15	1.9	1-5	.200	0-1	.000	0-0	.000	4	7	11	1.4	4	0	5	2	0	0	2	0.3
14	BROWN, Michael	4-0	6	1.5	0-1	.000	0-1	.000	0-0	.000	0	0	0	0.0	0	0	1	0	0	0	0	0.0
	Team										14	22	36					8				
	Total	14	2875		373-808	.462	143-385	.371	144-188	.766	102	359	461	32.9	226	6	230	140	26	63	1033	73.8
	Opponents	14	2875		346-759	.456	123-324	.380	181-261	.693	91	348	439	31.4	218	-	184	140	43	66	996	71.1

DAV	OPP
1033	996
73.8	71.1
+2.6	-
373-808	346-759
.462	.456
143-385	123-324
.371	.380
10.2	8.8
144-188	181-261
.766	.693
10.3	12.9
461	439
32.9	31.4
+1.6	-
230	184
16.4	13.1
140	140
10.0	10.0
+0.0	-
1.6	1.3
63	66
4.5	4.7
26	43
1.9	3.1
0	85023
0-0	14-6073
-	0-0
	1033 73.8 +2.6 373-808 .462 143-385 .371 10.2 144-188 .766 10.3 461 32.9 +1.6 230 16.4 140 10.0 +0.0 +0.0 1.6 63 4.5 26 1.9

Score by Periods	1st	2nd	OT	OT2	OT3	Totals
Davidson	453	545	13	9	13	1033
Opponents	440	517	13	9	17	996

	Date	Opponent		Score	Att.
	11/21/17	at Nevada	L	68-81	8225
	11/25/17	at Appalachian State	L	62-78	1216
	11/28/17	at Charlotte	W	85-70	4418
	12/16/17	at Virginia	L	60-80	13910
!	12/23/17	at Hawai'i	L	71-79	5946
*	12/30/17	at Richmond	L	58-69	6560
*	01/07/18	at George Mason	W	86-59	3023
*	01/14/18	at Fordham	W	75-45	1734
*	01/23/18	at Dayton	L	64-65	13173
*	02/03/18	at George Washington	W	87-58	4018
*	02/09/18	at Rhode Island	L	59-72	7743
*	02/14/18	at VCU	W	74-63	7637
*	02/24/18	at Duquesne	W	71-60	2555
*	02/27/18	at St. Bonaventure	Lo3	113-117	4865

<sup>! =</sup> Diamond Head Classic (Honolulu, Hawaii) \$ = Atlantic 10 Tournament (Washington, D.C.) \* = Conference game

### 2017-18 Davidson Men's Basketball Davidson Combined Team Statistics (as of Mar 12, 2018) Neutral site games

RECORD:	OVERALL	HOME	AWAY	NEUTRAL
ALL GAMES	4-1	0-0	0-0	4-1
CONFERENCE	0-0	0-0	0-0	0-0
NON-CONFERENCE	4-1	0-0	0-0	4-1

					Total		3-Poi	nt	F-Thre	ow		Rebou	nds									
##	Player	gp-gs	min	avg	fg-fga	fg%	3fg-fga	3fg%	ft-fta	ft%	off	def	tot	avg	pf	dq	а	to	blk	stl	pts	avg
23	ALDRIDGE, Peyton	5-5	193	38.6	43-80	.538	13-22	.591	15-17	.882	2	31	33	6.6	6	0	16	4	3	1	114	22.8
31	GRADY, Kellan	5-5	188	37.6	36-65	.554	14-29	.483	11-14	.786	5	10	15	3.0	8	0	9	5	0	4	97	19.4
03	GUDMUNDSSON, Jon	5-5	181	36.2	13-39	.333	5-18	.278	15-21	.714	2	31	33	6.6	9	0	29	8	0	9	46	9.2
15	MICHELSEN, Oskar	5-5	85	17.0	10-20	.500	7-15	.467	7-8	.875	2	9	11	2.2	20	1	4	4	0	3	34	6.8
20	PRITCHETT, KiShawn	5-5	139	27.8	9-23	.391	5-14	.357	6-6	1.000	4	7	11	2.2	5	0	12	6	2	1	29	5.8
22	MAGARITY, Will	5-0	99	19.8	12-19	.632	3-10	.300	2-2	1.000	2	7	9	1.8	13	0	2	6	5	0	29	5.8
32	REIGEL, Rusty	5-0	96	19.2	8-14	.571	6-10	.600	2-2	1.000	2	15	17	3.4	6	0	13	5	1	1	24	4.8
05	WYNTER, Malcolm	2-0	2	1.0	0-0	.000	0-0	.000	2-2	1.000	0	0	0	0.0	0	0	0	0	0	0	2	1.0
24	COLLINS, Carter	4-0	8	2.0	1-3	.333	0-1	.000	0-0	.000	0	3	3	8.0	1	0	0	0	0	0	2	0.5
04	FREUNDLICH, Cal	2-0	2	1.0	0-0	.000	0-0	.000	0-0	.000	0	0	0	0.0	0	0	0	0	0	0	0	0.0
25	JONES, Bates	3-0	5	1.7	0-1	.000	0-0	.000	0-0	.000	0	0	0	0.0	1	0	0	0	0	0	0	0.0
14	BROWN, Michael	2-0	2	1.0	0-0	.000	0-0	.000	0-0	.000	0	0	0	0.0	0	0	0	0	0	0	0	0.0
	Team										5	4	9					4				
	Total	5	1000		132-264	.500	53-119	.445	60-72	.833	24	117	141	28.2	69	1	85	42	11	19	377	75.4
	Opponents	5	1000		122-278	.439	46-127	.362	44-64	.688	49	108	157	31.4	80	-	63	57	11	21	334	66.8

TEAM STATISTICS	DAV	OPP
SCORING	377	334
Points per game	75.4	66.8
Scoring margin	+8.6	-
FIELD GOALS-ATT	132-264	122-278
Field goal pct	.500	.439
3 POINT FG-ATT	53-119	46-127
3-point FG pct	.445	.362
3-pt FG made per game	10.6	9.2
FREE THROWS-ATT	60-72	44-64
Free throw pct	.833	.688
F-Throws made per game	12.0	8.8
REBOUNDS	141	157
Rebounds per game	28.2	31.4
Rebounding margin	-3.2	-
ASSISTS	85	63
Assists per game	17.0	12.6
TURNOVERS	42	57
Turnovers per game	8.4	11.4
Turnover margin	+3.0	-
Assist/turnover ratio	2.0	1.1
STEALS	19	21
Steals per game	3.8	4.2
BLOCKS	11	11
Blocks per game	2.2	2.2
ATTENDANCE	0	38430
Home games-Avg/Game	0-0	0-0
Neutral site-Avg/Game	-	5-7686

Score by Periods	1st	2nd	<b>Totals</b>
Davidson	176	201	377
Opponents	156	178	334

	Date	Opponent		Score	Att.
!	12/22/17	vs New Mexico State	L	68-69	7669
!	12/25/17	vs Akron	W	91-78	6698
\$	03/09/18	vs SAINT LOUIS	W	78-60	7664
\$	03/10/18	vs ST. BONAVENTURE	W	82-70	8756
\$	03/11/18	vs RHODE ISLAND	W	58-57	7643

<sup>! =</sup> Diamond Head Classic (Honolulu, Hawaii)

<sup>\$ =</sup> Atlantic 10 Tournament (Washington, D.C.)

<sup>\* =</sup> Conference game

### 2017-18 Davidson Men's Basketball Davidson Combined Team Statistics (as of Mar 11, 2018) A-10 Tournament

RECORD:	OVERALL	HOME	AWAY	NEUTRAL
ALL GAMES	3-0	0-0	0-0	3-0
CONFERENCE	0-0	0-0	0-0	0-0
NON-CONFERENCE	3-0	0-0	0-0	3-0

					Tota	l	3-Poi	nt	F-Thr	ow	ı	Rebou	nds									
##	Player	gp-gs	min	avg	fg-fga	fg%	3fg-fga	3fg%	ft-fta	ft%	off	def	tot	avg	pf	dq	а	to	blk	stl	pts	avg
23	ALDRIDGE, Peyton	3-3	115	38.3	26-45	.578	12-14	.857	8-9	.889	1	20	21	7.0	1	0	10	2	1	0	72	24.0
31	GRADY, Kellan	3-3	113	37.7	21-38	.553	7-16	.438	10-12	.833	3	6	9	3.0	5	0	7	2	0	4	59	19.7
03	GUDMUNDSSON, Jon	3-3	114	38.0	8-20	.400	2-7	.286	8-11	.727	1	15	16	5.3	4	0	16	3	0	4	26	8.7
15	MICHELSEN, Oskar	3-3	51	17.0	5-13	.385	4-10	.400	3-4	.750	1	7	8	2.7	11	0	2	3	0	2	17	5.7
22	MAGARITY, Will	3-0	57	19.0	6-10	.600	2-6	.333	2-2	1.000	1	4	5	1.7	8	0	2	3	3	0	16	5.3
32	REIGEL, Rusty	3-0	60	20.0	5-10	.500	3-6	.500	2-2	1.000	1	9	10	3.3	4	0	9	3	0	1	15	5.0
20	PRITCHETT, KiShawn	3-3	76	25.3	3-12	.250	3-10	.300	0-0	.000	3	2	5	1.7	5	0	4	3	1	1	9	3.0
05	WYNTER, Malcolm	2-0	2	1.0	0-0	.000	0-0	.000	2-2	1.000	0	0	0	0.0	0	0	0	0	0	0	2	1.0
24	COLLINS, Carter	2-0	4	2.0	1-2	.500	0-1	.000	0-0	.000	0	2	2	1.0	0	0	0	0	0	0	2	1.0
04	FREUNDLICH, Cal	2-0	2	1.0	0-0	.000	0-0	.000	0-0	.000	0	0	0	0.0	0	0	0	0	0	0	0	0.0
14	BROWN, Michael	2-0	2	1.0	0-0	.000	0-0	.000	0-0	.000	0	0	0	0.0	0	0	0	0	0	0	0	0.0
25	JONES, Bates	2-0	4	2.0	0-1	.000	0-0	.000	0-0	.000	0	0	0	0.0	1	0	0	0	0	0	0	0.0
	Team										4	3	7					3				
	Total	3	600		75-151	.497	33-70	.471	35-42	.833	15	68	83	27.7	39	0	50	22	5	12	218	72.7
	Opponents	3	600		68-159	.428	25-69	.362	26-40	.650	31	63	94	31.3	49	-	37	31	8	8	187	62.3

TEAM STATISTICS	DAV	OPP
SCORING	218	187
Points per game	72.7	62.3
Scoring margin	+10.3	-
FIELD GOALS-ATT	75-151	68-159
Field goal pct	.497	.428
3 POINT FG-ATT	33-70	25-69
3-point FG pct	.471	.362
3-pt FG made per game	11.0	8.3
FREE THROWS-ATT	35-42	26-40
Free throw pct	.833	.650
F-Throws made per game	11.7	8.7
REBOUNDS	83	94
Rebounds per game	27.7	31.3
Rebounding margin	-3.7	-
ASSISTS	50	37
Assists per game	16.7	12.3
TURNOVERS	22	31
Turnovers per game	7.3	10.3
Turnover margin	+3.0	-
Assist/turnover ratio	2.3	1.2
STEALS	12	8
Steals per game	4.0	2.7
BLOCKS	5	8
Blocks per game	1.7	2.7
ATTENDANCE	0	24063
Home games-Avg/Game	0-0	0-0
Neutral site-Avg/Game	-	3-8021

Score by Periods	1st	2nd	<b>Totals</b>
Davidson	110	108	218
Opponents	87	100	187

Date	Opponent		Score	Att.
\$ 03/09/18	vs SAINT LOUIS	W	78-60	7664
\$ 03/10/18	vs ST. BONAVENTURE	W	82-70	8756
\$ 03/11/18	vs RHODE ISLAND	W	58-57	7643

<sup>! =</sup> Diamond Head Classic (Honolulu, Hawaii) \$ = Atlantic 10 Tournament (Washington, D.C.) \* = Conference game

### 2017-18 Davidson Men's Basketball Davidson Combined Team Statistics (as of Mar 02, 2018) **Conference games**

RECORD:	OVERALL	HOME	AWAY	NEUTRAL
ALL GAMES	13-5	8-1	5-4	0-0
CONFERENCE	13-5	8-1	5-4	0-0
NON-CONFERENCE	0-0	0-0	0-0	0-0

					Total		3-Poir	nt	F-Thro	W	Rebounds											
##	Player	gp-gs	min	avg	fg-fga	fg%	3fg-fga	3fg%	ft-fta	ft%	off	def	tot	avg	pf	dq	а	to	blk	stl	pts	avg
23	ALDRIDGE, Peyton	18-18	683	37.9	133-265	.502	40-102	.392	71-83	.855	24	129	153	8.5	29	1	30	16	13	9	377	20.9
31	GRADY, Kellan	18-17	656	36.4	131-253	.518	38-108	.352	53-65	.815	15	43	58	3.2	37	0	32	22	1	18	353	19.6
03	GUDMUNDSSON, Jon	18-18	658	36.6	78-169	.462	32-78	.410	38-47	.809	8	104	112	6.2	27	0	86	42	1	21	226	12.6
22	MAGARITY, Will	18-1	404	22.4	48-85	.565	14-30	.467	6-11	.545	30	69	99	5.5	34	1	15	19	11	10	116	6.4
20	PRITCHETT, KiShawn	18-17	487	27.1	39-80	.488	24-50	.480	10-11	.909	10	29	39	2.2	30	0	68	38	4	12	112	6.2
15	MICHELSEN, Oskar	18-18	305	16.9	30-63	.476	14-43	.326	12-14	.857	10	38	48	2.7	41	1	11	12	6	8	86	4.8
32	REIGEL, Rusty	18-1	299	16.6	13-34	.382	10-25	.400	4-4	1.000	7	29	36	2.0	28	0	26	10	0	7	40	2.2
24	COLLINS, Carter	11-0	73	6.6	8-17	.471	2-7	.286	3-5	.600	0	3	3	0.3	14	1	2	5	0	0	21	1.9
02	WATKINS, Jordan	11-0	46	4.2	5-8	.625	4-7	.571	0-0	.000	0	4	4	0.4	4	0	3	2	0	2	14	1.3
05	WYNTER, Malcolm	11-0	18	1.6	2-5	.400	2-4	.500	0-0	.000	1	1	2	0.2	1	0	0	1	0	0	6	0.5
25	JONES, Bates	11-0	27	2.5	2-8	.250	0-3	.000	0-0	.000	4	8	12	1.1	4	0	7	2	0	0	4	0.4
04	FREUNDLICH, Cal	6-0	9	1.5	0-1	.000	0-1	.000	1-2	.500	0	3	3	0.5	0	0	0	0	0	1	1	0.2
14	BROWN, Michael	7-0	10	1.4	0-1	.000	0-1	.000	0-0	.000	0	0	0	0.0	1	0	1	0	0	0	0	0.0
	Team										12	26	38					10				
	Total	18	3675		489-989	.494	180-459	.392	198-242	.818	121	486	607	33.7	250	4	281	179	36	88	1356	75.3
	Opponents	18	3675		414-981	.422	153-445	.344	180-264	.682	124	402	526	29.2	279	-	219	179	45	87	1161	64.5

TEAM STATISTICS	DAV	OPP
SCORING	1356	1161
Points per game	75.3	64.5
Scoring margin	+10.8	-
FIELD GOALS-ATT	489-989	414-981
Field goal pct	.494	.422
3 POINT FG-ATT	180-459	153-445
3-point FG pct	.392	.344
3-pt FG made per game	10.0	8.5
FREE THROWS-ATT	198-242	180-264
Free throw pct	.818	.682
F-Throws made per game	11.0	10.0
REBOUNDS	607	526
Rebounds per game	33.7	29.2
Rebounding margin	+4.5	-
ASSISTS	281	219
Assists per game	15.6	12.2
TURNOVERS	179	179
Turnovers per game	9.9	9.9
Turnover margin	+0.0	-
Assist/turnover ratio	1.6	1.2
STEALS	88	87
Steals per game	4.9	4.8
BLOCKS	36	45
Blocks per game	2.0	2.5
ATTENDANCE	33405	51308
Home games-Avg/Game	9-3712	9-5701
Neutral site-Avg/Game	-	0-0

Score by Periods	1st	2nd	OT	OT2	OT3	<u>Totals</u>
Davidson	620	701	13	9	13	1356
Opponents	524	598	13	9	17	1161

	Date	Opponent		Score	Att.
*	12/30/17	at Richmond	L	58-69	6560
*	01/03/18	SAINT LOUIS	W	54-51	3140
*	01/07/18	at George Mason	W	86-59	3023
*	01/10/18	GEORGE WASHINGTON	W	72-45	3310
*	01/14/18	at Fordham	W	75-45	1734
*	01/19/18	ST. BONAVENTURE	W	83-73	4305
*	01/23/18	at Dayton	L	64-65	13173
*	01/28/18	RICHMOND	L	63-66	4412
*	01/31/18	LA SALLE	W	84-65	3248
*	02/03/18	at George Washington	W	87-58	4018
*	02/06/18	SAINT JOSEPH'S	W	91-62	3134
*	02/09/18	at Rhode Island	L	59-72	7743
*	02/14/18	at VCU	W	74-63	7637
*	02/17/18	MASSACHUSETTS	W	83-78	4202
*	02/21/18	FORDHAM	W	76-52	3212
*	02/24/18	at Duquesne	W	71-60	2555
*	02/27/18	at St. Bonaventure	Lo3	113-117	4865
*	03/02/18	RHODE ISLAND	W	63-61	4442

<sup>! =</sup> Diamond Head Classic (Honolulu, Hawaii)
\* = Conference game

### 2017-18 Davidson Men's Basketball Davidson Combined Team Statistics (as of Mar 11, 2018) **All games**

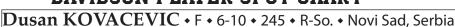
RECORD:	OVERALL	HOME	AWAY	NEUTRAL
ALL GAMES	21-11	11-2	6-8	4-1
CONFERENCE	13-5	8-1	5-4	0-0
NON-CONFERENCE	8-6	3-1	1-4	4-1

					Total		3-Poir	nt	F-Thro	W	Rebounds											
##	Player	gp-gs	min	avg	fg-fga	fg%	3fg-fga	3fg%	ft-fta	ft%	off	def	tot	avg	pf	dq	а	to	blk	stl	pts	avg
23	ALDRIDGE, Peyton	32-32	1205	37.7	248-509	.487	76-193	.394	117-138	.848	45	203	248	7.8	48	1	80	39	19	13	689	21.5
31	GRADY, Kellan	32-31	1124	35.1	215-423	.508	72-191	.377	75-94	.798	22	82	104	3.3	66	0	62	32	3	26	577	18.0
03	GUDMUNDSSON, Jon	32-32	1142	35.7	138-299	.462	57-144	.396	83-104	.798	14	180	194	6.1	54	0	164	69	1	44	416	13.0
20	PRITCHETT, KiShawn	32-31	808	25.3	65-141	.461	37-87	.425	22-24	.917	22	47	69	2.2	52	0	108	58	9	17	189	5.9
15	MICHELSEN, Oskar	32-32	537	16.8	61-129	.473	36-91	.396	19-26	.731	20	60	80	2.5	88	3	21	19	8	14	177	5.5
22	MAGARITY, Will	31-1	617	19.9	71-131	.542	21-54	.389	8-13	.615	37	91	128	4.1	59	1	19	29	20	13	171	5.5
32	REIGEL, Rusty	32-1	604	18.9	40-78	.513	28-55	.509	15-20	.750	17	66	83	2.6	62	1	55	24	1	17	123	3.8
00	KOVACEVIC, Dusan	7-0	75	10.7	9-22	.409	1-5	.200	5-7	.714	2	17	19	2.7	12	1	3	5	1	1	24	3.4
02	WATKINS, Jordan	16-0	99	6.2	10-25	.400	9-22	.409	0-0	.000	1	8	9	0.6	7	0	8	5	0	4	29	1.8
24	COLLINS, Carter	24-0	162	6.8	14-38	.368	3-21	.143	5-10	.500	6	13	19	8.0	24	1	10	9	1	3	36	1.5
05	WYNTER, Malcolm	16-0	26	1.6	2-6	.333	2-5	.400	3-4	.750	1	1	2	0.1	1	0	0	1	0	0	9	0.6
25	JONES, Bates	18-0	46	2.6	2-9	.222	0-3	.000	0-0	.000	5	11	16	0.9	6	0	8	2	0	0	4	0.2
04	FREUNDLICH, Cal	11-0	16	1.5	0-2	.000	0-2	.000	2-4	.500	0	4	4	0.4	1	0	0	0	0	1	2	0.2
14	BROWN, Michael	11-0	14	1.3	0-1	.000	0-1	.000	0-0	.000	0	0	0	0.0	1	0	1	0	0	0	0	0.0
	Team										29	46	75					14				
	Total	32	6475		875-1813	.483	342-874	.391	354-444	.797	221	829	1050	32.8	481	8	539	306	63	153	2446	76.4
	Opponents	32	6475		776-1775	.437	266-755	.352	344-508	.677	253	753	1006	31.4	507	-	406	342	80	152	2162	67.6

TEAM STATISTICS	DAV	OPP	_	Date	Opponent		Score	Att.
SCORING	2446	2162	_	11/10/17	CHARLESTON SOUTHERN	W	110-62	3705
Points per game	76.4	67.6		11/14/17	UNCW	W	108-81	3252
Scoring margin	+8.9	-		11/21/17	at Nevada	L	68-81	8225
FIELD GOALS-ATT	875-1813	776-1775		11/25/17	at Appalachian State	L	62-78	1216
Field goal pct	.483	.437		11/28/17	at Charlotte	W	85-70	4418
3 POINT FG-ATT	342-874	266-755		12/01/17	NORTH CAROLINA	L	75-85	11395
3-point FG pct	.391	.352		12/05/17	VMI	W	74-51	3843
3-pt FG made per game	10.7	8.3		12/16/17	at Virginia	L	60-80	13910
FREE THROWS-ATT	354-444	344-508	!	12/22/17	vs New Mexico State	L	68-69	7669
Free throw pct	.797	.677	!	12/23/17	at Hawai'i	L	71-79	5946
F-Throws made per game	11.1	10.8	!	12/25/17	vs Akron	W	91-78	6698
REBOUNDS	1050	1006	*	12/30/17	at Richmond	L	58-69	6560
Rebounds per game	32.8	31.4	*	01/03/18	SAINT LOUIS	W	54-51	3140
Rebounding margin	+1.4	-	*	01/07/18	at George Mason	W	86-59	3023
ASSISTS	539	406	*	01/10/18	GEORGE WASHINGTON	W	72-45	3310
Assists per game	16.8	12.7	*	01/14/18	at Fordham	W	75-45	1734
TURNOVERS	306	342	*	01/19/18	ST. BONAVENTURE	W	83-73	4305
Turnovers per game	9.6	10.7	*	01/23/18	at Dayton	L	64-65	13173
Turnover margin	+1.1	-	*	01/28/18	RICHMOND	L	63-66	4412
Assist/turnover ratio	1.8	1.2	*	01/31/18	LA SALLE	W	84-65	3248
STEALS	153	152	*	02/03/18	at George Washington	W	87-58	4018
Steals per game	4.8	4.8	*	02/06/18	SAINT JOSEPH'S	W	91-62	3134
BLOCKS	63	80	*	02/09/18	at Rhode Island	L	59-72	7743
Blocks per game	2.0	2.5	*	02/14/18	at VCU	W	74-63	7637
ATTENDANCE	55600	123453	*	02/17/18	MASSACHUSETTS	W	83-78	4202
Home games-Avg/Game	13-4277	14-6073	*	02/21/18	FORDHAM	W	76-52	3212
Neutral site-Avg/Game	-	5-7686	*	02/24/18	at Duquesne	W	71-60	2555
			*	02/27/18	at St. Bonaventure	Lo3	113-117	4865
Score by Periods 1st			*	03/02/18	RHODE ISLAND	W	63-61	4442
Davidson 1125		9 13 2446	\$	03/09/18	vs SAINT LOUIS	W	78-60	7664
Opponents 981	1142 13	9 17 2162	\$	03/10/18	vs ST. BONAVENTURE	W	82-70	8756
			\$	03/11/18	vs RHODE ISLAND	W	58-57	7643

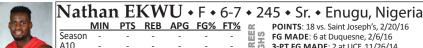
<sup>! =</sup> Diamond Head Classic (Honolulu, Hawaii) \$ = Atlantic 10 Tournament (Washington, D.C.) \* = Conference game

### DAVIDSON PLAYER SPOT CHART



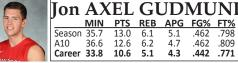
POINTS: 12 vs. Hartford, 12/28/16 409 .714 FG MADE: 5 vs. Hartford, 12/28/16 3-PT FG MADE: 2, Last at Nevada, 11/21/17 422 .500 FT MADE: 2, Last vs. UNCW, 11/14/17 Season 10.7 A10 Career 9.2 0.3

REBOUNDS: 6 vs. UNCW, 11/14/17 ASSISTS: 1, Last vs. UNCW, 11/14/17 BLOCKS: 1 vs. Fordham, 1/11/17 STEALS: 1 vs. Fordham, 1/11/17



.489

FG MADE: 6 at Duquesne, 2/6/16 <u>E</u> EGARI FIGH 3-PT FG MADE: 2 at UCF, 11/26/14 FT MADE: 10 vs. Saint Joseph's, 2/20/16 REBOUNDS: 12 vs. La Salle, 3/10/16 ASSISTS: 2, Last vs. Morehead St., 12/23/15 BLOCKS: 4, Last vs. E. Washington, 12/9/15 STEALS: 2, Last at CofC, 12/20/14



4.1 4.2 0.5

Career 14.5

POINTS: 24. Last at George Mason. 1/7/18 .798 # 9 FG MADE: 9 at George Mason, 1/7/18 .809 3-PT FG MADE: 5, vs. Charleston So., 11/10/17 FT MADE: 10 vs. VMI, 12/5/17

GUDMUNDSSON • G • 6-4 • 190 • So. • Grindavik, Iceland **REBOUNDS**: 10, Last at St. Bona, 2/27/18 ASSISTS: 10 at Charlotte, 11/28/17 BLOCKS: 1, Last vs. Richmond, 1/28/18 STEALS: 4, Last vs. George Mason, 1/7/18



**Cal FREUNDLICH •** G • 6-2 • 155 • So. • New York, N.Y.

.500 .500. HGAS ER C.500. POINTS: 1, Last vs. G. Wash., 1/10/18 Season 1.5 0.2 0.4 0.0 .000 FG MADE: N/A 0.2 0.5 0.0 A10 .000 3-PT FG MADE: N/A Career 1.3 0.3 0.0 .000 FT MADE: 1 at Fordham, 1/14/18

REBOUNDS: 1, Last vs. La Salle, 1/31/18 ASSISTS: N/A BLOCKS: N/A STEALS: 1 vs. St. Joe's, 2/6/18



Malcolm WYNTER • G • 5-10 • 150 • So. • Greenlawn, N.Y.

MIN PTS REB APG FG% 3FG%
1.6 0.6 0.1 0.0 333 400
1.6 0.5 0.2 0.0 .400 .500
1.4 0.5 0.1 0.1 .286 333 ST FG MADE: 1 at Fordham, 1/14/18
3-PT FG MADE: 1 vs. Charleston So., 11/10/17
FG MADE: 1 vs. Charleston So., 11/10/17
FG MADE: 1 vs. Charleston So., 11/10/17 Season 1.6 Δ10 3-PT FG MADE: 1, Last vs. St. Joe's, 2/6/18 Career 1.4

REBOUNDS: 1, Last vs. Fordham, 2/21/18 ASSISTS: 1 vs. Hartford, 12/28/16 BLOCKS: N/A STEALS: N/A



Michael Brown • G • 5-10 • 165 • So. • Gainesville, Fla.

REB APG FG% FT%

0.0 0.1 .000 -MIN PTS POINTS: N/A CAREER HIGHS Season 1.3 0.0 A10 0.0 3-PT FG MADE: N/A Career 1.2 0.0 0.0 0.1 .000 FT MADE: N/A

REBOUNDS: N/A ASSISTS: 1 at G. Washington, 2/3/18 **BLOCKS: N/A** STEALS: N/A



### **Oskar MICHELSEN •** F • 6-9 • 225 • Sr. • Helsinki, Finland

APG FG% 3FG%
0.7 473 396 FG MADE: 6, Last vs. Char. So., 11/10/17
0.8 390 336 FG MADE: 5 at George Mason, 1/24/15
FT MADE: 5 at George Mason, 1/24/15 MIN PTS REB Season 16.8 3-PT FG MADE: 6, Last vs. Char. So., 11/10/17 Career 15.4 4.4 1.9

REBOUNDS: 10 at Richmond, 12/30/17 ASSISTS: 5 at Richmond, 1/25/16 BLOCKS: 1 Last vs. Char. So., 11/10/17 STEALS: 2 at UCF. 11/26/14



### KiShawn PRITCHETT • G • 6-6 • 230 • R-So. • Mooresville, N.C.

REB FG% 3FG% FT%
2.2 .461 .425 .917
2.2 .488 .480 .909
2.4 .408 .370 .727 POINTS: 14 vs. Akron, 12/25/17 Season 25.3 A10 27.1 5.9 FG MADE: 6, Last at George Mason, 1/7/18 6.4 **3-PT FG MADE**: 4 at VCU, 2/14/18 Career 21.9 5.0 FT MADE: 4 at VCU, 2/11/17

REBOUNDS: 10 at Fordham, 1/28/17 ASSISTS: 10 vs. Saint Louis, 1/3/18 BLOCKS: 2 vs. George Mason, 2/8/17 STEALS: 3 vs. Fordham, 1/28/17



### Will MAGARITY • F • 6-11 • 250 • Sr. • Stockholm, Sweden

 
 MIN
 PTS
 REB
 APG
 FG%
 FT%

 n 19.9
 5.5
 4.1
 0.6
 .542
 .615

 22.4
 6.4
 5.5
 0.8
 .565
 .545

 r 17.7
 5.1
 3.4
 0.6
 .483
 .688
 POINTS: 19 vs. Rhode Island, 2/3/17 Season 19.9 FG MADE: 7 (2), Last vs. Rhode Island, 2/3/17 A10 3-PT FG MADE: 3 vs. George Mason, 2/8/17 Career 17.7 FT MADE: 6 vs. Duguesne, 1/24/17

REBOUNDS: 12 at Dayton, 1/23/18 ASSISTS: 3, Last vs. Mizzou, 11/18/16 BLOCKS: 4, Last vs. Fordham, 1/11/17 STEALS: 2, Last vs. Rh. Island, 3/4/17



### **Peyton ALDRIDGE** • F • 6-8 • 225 • Sr. • Leavittsburg, Ohio

MIN PTS REB APG FG% FT% FG MADE: 10, Last at St. Bonaventure, 3 are 13.7 21.5 7.8 2.5 487 848 FG MADE: 15 vs. UNCW, 11/14/17 37.9 20.9 8.5 1.6 .502 .855 FG MADE: 15 vs. UNCW, 11/14/17 3-PT FG MADE: 8, Last at St. Bonaventure, 3 are 15 are 15 vs. UNCW, 11/14/17 3-PT FG MADE: 11 at Richmond, 1/25/16 POINTS: 10, Last at St. Bonaventure, 2/27/18 Season 37.7 3-PT FG MADE: 8, Last at St. Bona, 2/27/18 Career 34.9

REBOUNDS: 15 at Rhode Island, 3/4/17 ASSISTS: 7 vs. VMI, 12/5/17 BLOCKS: 4 at CofC, 12/20/14 STEALS: 3, Last vs. UMass, 2/18/17



### Carter COLLINS • G • 6-3 • 180 • Fr. • Chapel Hill, N.C.

APG FG% FT%
0.4 .368 .500
0.2 .471 .600
0.4 .368 .500
0.4 .368 .500
0.5 FT MADE: 2 at George Washington, 2/3/18 Season 6.8 1.5 1.9 0.8 A10 6.6 0.3 Career 6.8 0.8 1.5

REBOUNDS: 6 vs UNCW 11/14/17 ASSISTS: 2. Last vs. St. Joe's, 2/6/18 BLOCKS: 1 vs. North Carolina, 12/3/17 STEALS: 1 at Nevada, 11/21/17



### $f Bates\ IONES$ + F + 6-8 + 220 + Fr. + Charlotte, N.C.

Season 2.6 A10

REBOUNDS: 3 at Fordham, 1/14/18 ASSISTS: 2 at Fordham, 1/14/18 **BLOCKS: N/A** STEALS: N/A



### **Kellan GRADY •** G • 6-5 • 195 • Fr. • Boston, Mass.

FG% FT% POINTS: 39 at St. Bonaventure, 2/27/18

508 .798 FG MADE: 12 vs. Akron, 12/25/17

3-PT FG MADE: 7 vs. Charleston So., 11/10/
508 .798 FT MADE: 16 at St. Bonaventure, 2/27/18 PTS APG 1.9 18.0 3.3 19.6 3.3 1.8 3-PT FG MADE: 7 vs. Charleston So., 11/10/17

REBOUNDS: 8 at G. Washington, 2/3/18 ASSISTS: 5 vs. UNCW. 11/14/17 BLOCKS: 1. Last vs. Saint Louis. 1/3/18 STEALS: 4 vs. Saint Louis, 1/3/18



### **Rustv REIGEL •** G • 6-2 • 210 • Sr. • Charlotte, N.C.

	MIN	PTS	REB	APG	FG%	FT%	04	POINTS: 14 vs. Richmond, 2/16/16
Season	18.9	3.8	2.6	1.7	.513	.750	出약	FG MADE: 6 vs. Richmond, 2/16/16
A10	16.6	2.2	2.0	1.4	.382	1.000	3 5	<b>3-PT FG MADE</b> : 2, Last vs. St. Joe's, 2/6/18
Career	18.1	3.2	2.5	1.4	.420	.726	강토	FT MADE: 3, Last vs. VCU, 1/14/17

REBOUNDS: 8, Last vs. App. St., 11/12/16 ASSISTS: 8 vs. St. Bonaventure, 3/10/18 BLOCKS: 2 vs. VCU, 1/14/17 STEALS: 3 vs. App State, 11/12/16

# 2018 NCAA DIVISION I MEN'S BASKETBALL CHAMPIONSHIP BRACKET

First Round MARCH 15-16 Mar 15 LIU Brooklyn/Radford 16 Butler (20-13) 10 Mar 16 CSU Fullerton (20-11) 15 Mar 16 New Mexico St. (28-5) 12 Charleston (26-7) 13 Oklahoma (18-13) 10 lona (20-13) 15 Murray St. (26-5) 12 Marshall (24-10) 13 lar 15 St. Bonaventure/UCLA 11 S.F. Austin (28-6) 14 Penn (24-8) 16 Bucknell (25-9) 14 Virginia Tech (21-11) 8 Alabama (19-15) 9 West Virginia (24-10) 5 Florida (20-12) 6 Seton Hall (21-11) 8 NC St. (21-11) 9 Auburn (25-7) 4 TCU (21-11) 6 Rhode Island (25-7) 7 Duke (26-7) 2 Villanova (30-4) 1 Wichita St. (25-7) 4 Texas Tech (24-9) 3 Arkansas (23-11) 7 Purdue (28-6) 2 Kansas (27-7) 1 Clemson (23-9) 5 Arizona St./Syracuse 11 Michigan St. (29-4) 3 Mar 15 Mar 15 Second Round MARCH 17-18 Pittsburgh Mar 17 San Diego Mar 18 San Diego Mar 18 Pittsburgh Mar 17 Arizona St. (20-11) 11 Syracuse (20-13) 11 Detroit Mar 18 Wichita Detroit Mar 18 Dallas Mar 17 Regional Semifinals MARCH 22-23 Mar 23 Mar 23 Mar 23 Mar 23 MIDWEST OMAHA March 25 Regional Finals MARCH 24-25 N BOSTON March 25 **EAST** Texas Southern (15-19) 16 NC Central (19-15) 16 National Semifinals MARCH 31 March 31 March 15 and 17 first-/second-round sites: Pittsburgh, Wichita, Dalias, Bolse, March 16 and 18 first-/second-round sites: Charlotte March 22 and 25 regional sites: Los Angeles, Atlanta, March 23 and 25 regional sites: Omaha, Bosto ≥ Watch the tournament on these networks or online at NCAA.COM/MARCHMADNESS #MarchMadness CHAMPIONSHIP 13 SAN ANTONIO MARCH 31 AND APRIL 2 **FIRST FOUR FINAL FOUR** NATIONAL DAYTON MARCH 13-14 watch on APRIL 2 ©CBS ш **Saf** 11 St. Bonaventure (25-7) March 31 National Semifinals MARCH 31 11 UCLA (21-11) Regional Finals MARCH 24-25 SOUTH ATLANTA March 24 WEST LOS ANGELES March 24 ш Mar 22 Mar 22 Mar 22 Mar 22 Regional Semifinals MARCH 22-23 16 LIU Brooklyn (18-16) 16 Radford (22-12) Nashville Mar 18 Nashville Mar 18 Wichita Mar 17 Charlotte Mar 18 Charlotte Mar 18 Boise Mar 17 Boise Mar 17 Second Round MARCH 17-18 Mar 15 Mar 15 Mar 16 Mar 15 Mar 15 Mar 16 Mar 16 11 Loyola-Chicago (28-5) 2 North Carolina (25-10) 11 San Diego St. (22-10) 16 NC Central/Texas So 12 S. Dakota St. (28-6) 6 Miami (Fla.) (22-9) Georgia St. (24-10) 7 Texas A&M (20-12) 10 Providence (21-13) 14 Wright St. (25-9) 2 Cincinnati (30-4) 9 Florida St. (20-11) 9 Kansas St. (22-11) 5 Kentucky (24-10) 3 Tennessee (25-8) 15 Lipscomb (23-9) 8 Creighton (21-11) 12 Davidson (21-11) 8 Missouri (20-12) 4 Gonzaga (30-4) 3 Michigan (28-7) 14 Montana (26-7) 6 Houston (26-7) 5 Ohio St. (24-8) 4 Arizona (27-7) 13 Buffalo (26-8) 16 UMBC (24-10) 7 Nevada (27-7) 1 Virginia (31-2) 10 Texas (19-14) 1 Xavier (28-5) 13 UNCG (27-7) First Round MARCH 15-16