# **KENTUCKY**





# 





## Season in Review

- Kentucky won its 31st Southeastern Conference Tournament title in 2017-18, its fourth straight and sixth in nine seasons under John Calipari
- UK made its seventh Sweet 16 appearance under Calipari, more than any other team in the country since he took at over at Kentucky
- The Wildcats are 6-1 in Sweet 16 games under Calipari
- Kentucky owns a 126-51 record in NCAA action with a .712 winning percentage. The Wildcats' 126 wins are the most in the nation and their 28 victories under Calipari are also the most since 2010
- Calipari moved past Tubby Smith for the third-most wins in UK history with a victory at home vs. Mississippi State. He's behind only Adolph Rupp (876) and Joe B. Hall (297) for wins in school history and now has 275 wins
- Six Kentucky underclassmen -- Hamidou Diallo, Wenyen Gabriel, Shai Gilgeous-Alexander, Kevin Knox, Jarred Vanderbilt and PJ Washington -- have declared for the 2018 NBA Draft. Diallo, Gilgeous-Alexander and Knox plan to sign with an agent, which would effectively end their collegiate careers. Gabriel, Vanderbilt and Washington do not have plans to sign with an agent at this time, opening up the possibility of a return
- Knox and Gilgeous-Alexander, Kentucky's two leading scorers and most consistent performers, were honored by the SEC's league coaches in the annual postseason award selections. Knox was named, alongside Alabama's Collin Sexton, as the SEC Freshman of the Year, and a first-team selection, while Gilgeous-Alexander was a second-team pick by the 14 head coaches. The duo was among eight players on the All-SEC Freshman Team. Knox was also an Associated Press All-America honorable mention honoree
- After losing four straight in mid-February -- the first time in the Calipari era a UK team had ever lost more than two in a row -- the Wildcats won nine of their final 11 games, including the torrid stretch through the SEC Tournament. Over the final 11 games, UK averaged 79.5 points per game and scored at least 77 in seven of the games
- UK finished the season with just 0.18 years of experience in the KenPom.com experience rankings. It's the most inexperienced team since KenPom.com began tracking its experience rankings in 2006-07
- This group of freshmen was relied upon more than any other freshman class under Calipari. The freshmen produced 81.2 percent of the minutes, 86.8 percent of the scoring load and 72.3 percent of the rebounding numbers.

#### The Basics

Season Breakdown Overall - 26-11, 10-8 SEC In NCAA Tournament - Sweet 16 In SEC Tournament - Champions Longest winning streak -Record vs. ranked/RV teams - 10-7



#### John Calipari Overall Record: 720-204\*

Record at UK: 275-64 Overall Seasons: 26 At UK: Nine

\*on-court record

#### By the Numbers

| 2,263 | UK all-time wins, NCAA<br>leader                    |
|-------|---|
| .868  | Perentage of scoring by the Wildcats' freshmen      |
| 57    | NCAA leader in all-time<br>NCAA tourney appearances |

Straight SEC Tournament titles

## Tale of the Tape

| RS^  | STAT              | PS*  |
|------|-------------------|------|
| 76.9 | Points PG         | 76.0 |
| 71.2 | Opp. Points PG    | 65.5 |
| 39.2 | Rebounds PG       | 35.7 |
| 13.3 | Assists PG        | 12.7 |
| 5.0  | Blocks PG         | 3.7  |
| 5.7  | Steals PG         | 5.2  |
| .466 | FG Pct.           | .503 |
| .348 | 3-Pt FG Pct.      | .405 |
| .695 | FT Pct.           | .714 |
| .411 | Opp. FG Pct.      | .363 |
| .297 | Opp. 3-Pt FG Pct. | .319 |

#### **SEASON LEADERS**

#### **Points Per Game**

UK - Kevin Knox (15.6) Rebounds Per Game

UK - Jarred Vanderbilt (7.9)

#### Assists Per Game

UK - Shai Gilgeous-Alexander (5.1)

#### Steals Per Game

UK - Shai Gilgeous-Alexander (1.6)

## Blocks Per Game

UK - Wenyen Gabriel (1.1)

#### 3-Pointers

UK - Kevin Knox (57)

Field-Goal Percentage

#### UK - Nick Richards (.616) Free-Throw Percentage

UK - Shai Gilgeous-Alexander (.817)

#### 3-Point Field-Goal Percentage

UK - Shai Gilgeous-Alexander (.404)

- ^ Reaular season
- \* Postseason

## **SCHEDULE**

#### October

| Fri. | 27 | ^THOMAS MORE   | SEC  | W, 103-61 |
|------|----|----------------|------|-----------|
| Mon. | 30 | ^MOREHEAD STAT | E1 - | W, 92-67  |

#### November

| Fri. | 3  | ^CENTRE COLLEGE          | SEC  | W, 106-63 |
|------|----|--------------------------|------|-----------|
| Fri. | 10 | UTAH VALLEY              | SEC  | W, 73-63  |
| Sun. | 12 | VERMONT                  | ESPN | W, 73-69  |
| Tue. | 14 | #4/3 Kansas <sup>2</sup> | ESPN | L, 65-61  |
| Fri. | 17 | ETSU <sup>3</sup>        | SEC  | W, 78-61  |
| Mon. | 20 | TROY <sup>3</sup>        | SEC  | W, 70-62  |
| Wed. | 22 | FORT WAYNE <sup>3</sup>  | SEC  | W, 86-67  |
| Sun. | 26 | UIC <sup>3</sup>         | SEC  | W. 107-73 |

#### December

| 200  |    | ,                   |              |          |
|------|----|---------------------|--------------|----------|
| Sat. | 2  | HARVARD             | ESPN         | W, 79-70 |
| Sat. | 9  | Monmouth⁴           | <b>ESPNU</b> | W, 93-76 |
| Sat. | 16 | RV/RV VIRGINIA TECH | ESPN2        | W, 93-86 |
| Sat. | 23 | UCLA <sup>5</sup>   | CBS          | L, 83-75 |
| Fri. | 29 | RV/RV LOUISVILLE    | CBS          | W, 90-61 |
| Sun. | 31 | GEORGIA*            | ESPN         | W, 66-61 |

#### **January**

|      | ,  |                                    |       |                        |
|------|----|------------------------------------|-------|------------------------|
| Wed. | 3  | at LSU*                            | SEC   | W, 74-71               |
| Sat. | 6  | at #23/22 Tennessee*               | SEC   | L, 76-65               |
| Tue. | 9  | vs. RV/RV TEXAS A&M*               | *ESPN | W, 74-73               |
| Sat. | 13 | at Vanderbilt*                     | ESPN  | W, 74-67               |
| Tue. | 16 | at South Carolina*                 | ESPN  | L, 76-68               |
| Sat. | 20 | RV/RV FLORIDA*                     | ESPN  | L, 66-64               |
| Tue. | 23 | MISSISSIPPI STATE*                 | ESPN  | W, 78-65               |
| Sat. | 27 | at #7/7 West Virginia <sup>6</sup> | ESPN  | W, 83-76               |
| Tue. | 30 | VANDERBILT*                        | ESPN  | W, 83-81 <sup>OT</sup> |
|      |    |                                    |       |                        |

#### **February**

|      |    | 1                  |       |          |
|------|----|--------------------|-------|----------|
| Sat. | 3  | at Missouri*       | CBS   | L, 69-60 |
| Tue. | 6  | #15/14 TENNESSEE*  | ESPN  | L, 61-59 |
| Sat. | 10 | at Texas A&M*      | ESPN  | L, 85-74 |
| Wed. | 14 | at #10/11 Auburn*  | ESPN2 | L, 76-66 |
| Sat. | 17 | RV/RV ALABAMA*     | CBS   | W, 81-71 |
| Tue. | 20 | at RV/RV Arkansas* | ESPN  | W, 87-72 |
| Sat. | 24 | RV/NR MISSOURI*    | ESPN  | W, 87-66 |
| Wed. | 28 | OLF MISS*          | FSPN2 | W. 96-78 |

#### March

| iviai | CII |                                   |      |          |
|-------|-----|-----------------------------------|------|----------|
| Sat.  | 3   | at RV/RV Florida*                 | CBS  | L, 80-67 |
| Fri.  | 9   | vs. Georgia <sup>7</sup>          | ESPN | W, 62-49 |
| Sat.  | 10  | vs. Alabama <sup>7</sup>          | ESPN | W, 86-63 |
| Sun.  | 11  | vs. #13/12 Tennessee <sup>7</sup> | ESPN | W, 77-72 |
| Thu.  | 15  | vs. RV/RV Davidson8               | CBS  | W, 78-73 |
| Sat.  | 17  | vs. RV/RV Buffalo <sup>8</sup>    | CBS  | W, 95-75 |
| Thu.  | 22  | vs. RV/RV Kansas St.9             | CBS  | L, 61-58 |

All times Eastern | \*SEC confernece game | HOME GAMES IN CAPS ^Exhibition | ¹Kentucky Cares Classic (Rupp Arena | Lexington, Ky.) | <sup>2</sup>Champions Classic (United Center | Chicago) | <sup>3</sup>Adolph Rupp Classic (Rupp Arena | Lexington, Ky.) | 4Citi Hoops Classic (Madison Square Garden | New York) | 5CBS Sports Classic (Smoothie King Arena | New Orleans) | 6SEC/Bia 12 Challenge (WVU Coliseum | Morgantown. W.Va.) | <sup>7</sup>SEC Tournament (Scottrade Center | St. Louis) | <sup>8</sup>NCAA First and Second Rounds (Taco Bell Arena | Boise, Idaho) | 9NCAA Regional Rounds (Philips Arena | Atlanta)



## TV CHART



**Quade Green** 6-0 | 180 | Freshman Philadelphia | Neumann-Goretti @Q Green1 @q\_boogi



Sacha Killeya-Jones 6-10 | 221 | Sophomore Chapel Hill, N.C. | Virginia Episcopal @SKI @the\_skj



**Jarred Vanderbilt** 6-9 | 214 | Freshman Houston | Victory Prep @JVando @jvando\_



**Hamidou Diallo** 6-5 | 198 | RS-Freshman Queens, N.Y. | Putnam Science Acad. @hamidoudiallo 0 @hami.diallo



**Nick Richards** 6-11 | 240 | Freshman Kingston, Jamaica | The Patrick School @iamnickrichards (iii) @nickrichards



**Kevin Knox** 6-9 | 215 | Freshman Tampa, Fla. | Tampa Catholic @KevKnox @kknox\_23



**Jonny David** 6-2 | 183 | Junior Pittsburgh | Mt. Lebanon @JonnyDavid @idavid010



**Brad Calipari** 6-0 | 176 | Sophomore Franklin Lakes, N.J. | MacDuffie School @bradcalipari @brad.calipari



Jemarl Baker 6-4 | 182 | Freshman @\_jeyb3



6-10 | 250 | RS-Sophomore Menifee, Calif. | Eleanor Roosevelt Auckland, New Zealand | Rangitoto College Hamilton, Canada | Hamilton Heights @taiwynyard @taiwynyard



6-6 | 180 | Freshman @shaigalex @sav\_shai2



**PJ Washington** 6-7 | 236 | Freshman Dallas | Findlay Prep @PJWashington 0 @pj\_washington



**Dillon Pulliam** 6-3 | 195 | RS-Junior @dillonpulliam30

@ @dillon\_pulliam



**Wenyen Gabriel** 6-9 | 205 | Sophomore Cynthiana, Ky. | Transylvania Univ. Manchester, N.H. | Wilbraham & Monson Acad. @WenyenGabriel @wenyengabriel



**Head Coach** Ninth season at UK y @UKCoachCalipari @UKCoachCalipari



**Assoc. Head Coach** Eighth season at UK Fourth season as associate HC



**Assistant Coach** Fourth season at UK Third season as assistant



**Assistant Coach** Fourth season at UK Second season as assistant

Equipment Manager: Mark Evans (Kentucky, 2013)

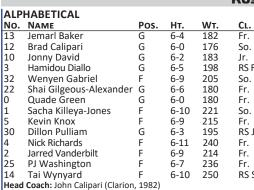


**Special Asstistant** Ninth season at UK Second season as special asst.

#### **Pronunciation Guide**

| JEMARL Baker          | (Jamal)                 |
|-----------------------|-------------------------|
| HAMIDOU DIALLO (HA-   | -muh-dew) (dee-AH-low)  |
| Brad/John CALIPARI    | (cal-uh-PEAR-ee)        |
| WENYEN Gabriel        | (WHEN-yen)              |
| SHAI GILGEOUS-Alexand | der (shay) (GILL-juss)  |
| QUADE Green           | (KWAH-day)              |
| SACHA KILLEYA-Jones   | (SAH-shuh) (kuh-LEE-uh) |
| TAI WYNYARD           | (tie) (WIN-yard)        |





## Poster

|      | RUSTEI   |      |      |     |        |  |  |
|------|--|------|------|-----|--------|--|--|
| ALI  | ALPHABETICAL   |      |      |     |        |  |  |
| No.  | . NAME   | Pos. | HT.  | WT. | CL.    | HOMETOWN (PREVIOUS SCHOOL)                                 |  |
| 13   | Jemarl Baker   | G    | 6-4  | 182 | Fr.    | Menifee, Calif. (Eleanor Roosevelt)                        |  |
| 12   | Brad Calipari  | G    | 6-0  | 176 | So.    | Franklin Lakes, N.J. (MacDuffie School)                    |  |
| 10   | Jonny David  | G    | 6-2  | 183 | Jr.    | Pittsburgh (Mt. Lebanon)                                   |  |
| 3    | Hamidou Diallo   | G    | 6-5  | 198 | RS Fr. | Queens, N.Y. (Putnam Science Academy)                      |  |
| 32   | Wenyen Gabriel   | F    | 6-9  | 205 | So.    | Manchester, N.H. (Wilbraham & Monson Academy)              |  |
| 22   | Shai Gilgeous-Alexander  | G    | 6-6  | 180 | Fr.    | Hamilton, Canada (Hamilton Heights)                        |  |
| 0    | Quade Green  | G    | 6-0  | 180 | Fr.    | Philadelphia (Neumann-Goretti)                             |  |
| 1    | Sacha Killeya-Jones  | F    | 6-10 | 221 | So.    | Chapel Hill, N.C. (Virginia Episcopal)                     |  |
| 5    | Kevin Knox   | F    | 6-9  | 215 | Fr.    | Tampa, Fla. (Tampa Catholic)                               |  |
| 30   | Dillon Pulliam   | G    | 6-3  | 195 | RS Jr. | Cynthiana, Ky. (Transylvania University)                   |  |
| 4    | Nick Richards  | F    | 6-11 | 240 | Fr.    | Kingston, Jamaica (The Patrick School)                     |  |
| 2    | Jarred Vanderbilt  | F    | 6-9  | 214 | Fr.    | Houston (Victory Prep Academy)                             |  |
| 25   | PJ Washington  | F    | 6-7  | 236 | Fr.    | Dallas (Findlay Prep)                                      |  |
| 14   | Tai Wynyard  | F    | 6-10 | 250 | RS So. | Auckland, New Zealand (Rangitoto College)                  |  |
|      | d Coach: John Calipari (Clarion  |      |      |     |        | ssoc. AD/Basketball Operations: Chris Woolard (UCLA, 1997) |  |
|      | ociate Head Coach: Kenny Payr  | •    | ,    | 03) |        | irector of Basketball Admin.: Will Barton (Kentucky, 2013) |  |
|      | stant Coaches: Tony Barbee (U  |      | 993) |     |        | trength Coach: Robert Harris (Kentucky State, 2009)        |  |
| Joel | Joel Justus (UNC Wilmington, 2004) Athletic Trainer: Chris Simmons (Memphis, 2002) |      |      |     |        |  |  |

Special Asst. to the Head Coach: John Robic (Denison, 1986)

# **POLLS, STATS, MEDIA INFO**

## Big Blue Bahamas (Aug. 6-13)

6<sub>Mon</sub>

8 Wed

10 Eri

Travel to the **Bahamas** 

Practice day

vs. Bahamas **National Team** 

vs. San Lorenzo de Almagro

Off day

vs. Mega Bemax

vs. Team Toronto

Travel to Lexington

#### **UK Media Relations Staff**



#### **Eric Lindsey**

Associate Media Relations Director Cell - 859.619.0944





#### Deb Moore

Associate Media Relations Director Cell - 859.559.5781

Email - deb.moore@uky.edu



#### Jake Most

Assistant Media Relations Director Cell - 516.996.3229

Email - jake.most@uky.edu

#### **Media Information**

CREDENTIAL REQUESTS

Requests for single-game credentials should be made as far in advance as possible and no later than five days prior to game day online at sportssystems.com/Kentucky.

The University of Kentucky's decision to issue credentials to a media outlet for the purposes of covering a UK basketball home or away event is determined by a variety of factors. They include the following:

- Amount of coverage given to Kentucky throughout the season Intention/ability to cover all 22 sports at Kentucky Distribution/size of publication: free, subscription, sale on newstands, website traffic, etc.
  Radio or TV station program format and size of audience.

- Radio or TV station program format and size of audience Length of existence of the publication, amount of original copy generated, number of full-time employees of the publication and the journalistic experience of the reporter(s) Attendance at Kentucky media sessions, including Olympic sport opportunities Space availability Professionalism, which includes but is not limited to conduct at games, press conferences, practices, on social media, etc.

The University of Kentucky has the right to revoke credentials under its own discretion.

GENERAL INTERVIEW POLICIES
All interviews with University of Kentucky basketball players or staff members must be arranged through the Media Relations office. Media should never contact a player or coach directly.

The Wildcat Coal Lodge, dormitories, team locker rooms and other team quarters are private team areas. Media members are not permittled in these areas unless accompanied by appropriate university personnel.

#### PRACTICE/PRESS CONFERENCES

Other than announced exceptions, UK basketball practices are closed to the media. UK will accept requests to attend practice. All requests must be made by 10 a.m. on the day of the practice. In cases in which practices are open to the media, no cell phones are allowed in the practice facility.

Player interviews are conducted prior to practices the day before a game and will be available to all UK media in the Memorial Coliseum media room. UK will accept requests for player interviews, but they must be submitted 24 hours prior to the scheduled availability.

Coach John Calipari or an assistant coach will meet with members of the media immediately following player interviews in the Memorial Coliseum media room.

Gameday shoot-arounds are closed to the media.

TELEPHONE PLAYER INTERVIEWS
Telephone interviews are available to the media on a call-back basis. Individual player and coach telephone numbers will not be given to members of the media.

Players are instructed not to conduct interviews when contacted directly by telephone. The UK Media Relations office will arrange for telephone interviews at a time most convenient for the student-athlete.

Other special requests are handled on a case-by-case basis.

#### POSTGAME INTERVIEWS

Following each game, there is a 20-minute cooling-off period, during which time the players shower and dress. Approximately 10 minutes after the game ends, Coach Calipari conducts his postgame press conference while a player is taken to the UK Sports Network.

Following Coach Calipari's press conference and the cooling-off period, selected UK players are brought to the media interview

## The Polls

#### **Associated Press Top 25** March 12

- 1. Virginia (65)
- 2. Villanova
- 3. Xavier
- 4. Kansas
- 5. Michigan State
- 6. Cincinnati
- 7. Michigan
- 8. Gonzaga
- 9. Duke
- 10. North Carolina
- 11. Purdue
- 12. Arizona
- 13. Tennessee
- 14. Texas Tech
- 15. West Virginia
- 16. Wichita State
- 17. Ohio State
- 18. Kentucky
- 19. Auburn
- 20. Clemson
- 21. Houston
- 22. Miami (Fla.)
- 23. Florida
- 24. Nevada 25. Saint Mary's

Receiving Votes: Arkansas, Loyloa-Chicago, Rhode Island, TCU, Providence, New Mexico State, Butler, St. Bonaventure, USC, Kansas State, Buffalo, UCLA, Seton Hall, Creighton, South Dakota State, Murray State, San Diego State, Middle Tennessee State, Virginia Tech, Davidson, Missouri

#### Kentucky Week by Week

|           | , |       |
|-----------|---|-------|
| Preseason |   | 5/4   |
| Nov. 13   |   | 7/4   |
| Nov. 20   |   | 8/8   |
| Nov. 27   |   | 7/7   |
| Dec. 4    |   | 8/7   |
| Dec. 11   |   | 8/5   |
| Dec. 18   |   | 7/6   |
| Dec. 25   |   | 16/15 |
| Jan. 1    |   | 17/14 |
|           |   |       |

## USA Today Coaches Poll

- 1. Villanova (32)
- 2. Michigan
- 3. Kansas
- 4. Duke
- 5. Virginia
- 6. Texas Tech
- 7. Loyola-Chicago
- 8. Xavier
- 9. Purdue
- 10. Gonzaga
- 11. Michigan State
- 12. Cincinnati
- 13. West Virginia
- 14. North Carolina
- 15. Clemson 16. Tennessee
- 17. Kentucky
- 18. Florida State
- 19. Kansas State
- 20. Nevada
- 21. Ohio State
- 22. Houston
- 23. Auburn 24. Texas A&M
- 25. Wichita State

Receiving Votes: Syracuse, Arizona, Rhode Island, Florida, Penn State, Butler, Buffalo, Seton Hall, St. Mary's, UMBC, Utah, Miami, Providence, Creighton

| Jan. 8     | 21/20 |
|------------|-------|
| Jan. 15    | 18/16 |
| Jan. 22    | RV/RV |
| Jan. 29    | 21/22 |
| Feb. 5     | 24/24 |
| Feb. 12    | RV/RV |
| Feb. 19    | RV/RV |
| Feb. 26    | 23/25 |
| March 5    | RV/RV |
| March 12   | 18/20 |
| Postseason | -/17  |

#### Final SEC Standings

| Team              | SEC Record  | <b>Overall Record</b> | <b>Games Back</b> |
|-------------------|-------------|-----------------------|-------------------|
| Auburn            | 13-5 (.722) | 26-8 (.765)           | 0.0               |
| Tennessee         | 13-5 (.722) | 26-9 (.743)           | 0.0               |
| Florida           | 11-7 (.611) | 21-13 (.618)          | 2.0               |
| Kentucky          | 10-8 (.556) | 26-11 (.703)          | 3.0               |
| Missouri          | 10-8 (.556) | 20-13 (.606)          | 3.0               |
| Arkansas          | 10-8 (.556) | 23-12 (.657)          | 3.0               |
| Mississippi State | 9-9 (.500)  | 25-12 (.676)          | 4.0               |
| Texas A&M         | 9-9 (.500)  | 22-13 (.629)          | 4.0               |
| Alabama           | 8-10 (.444) | 20-16 (.556)          | 5.0               |
| LSU               | 8-10 (.444) | 18-15 (.545)          | 5.0               |
| South Carolina    | 7-11 (.389) | 17-16 (.515)          | 6.0               |
| Georgia           | 7-11 (.389) | 18-15 (.545)          | 6.0               |
| Vanderbilt        | 6-12 (.333) | 12-20 (.375)          | 7.0               |
| Ole Miss          | 5-13 (.278) | 12-20 (.375)          | 8.0               |

#### **UK in the Rankings**

#### Team Rankings (Through April 2)

| Catanami            | Ctat | CEC /NICA    |
|---------------------|------|--------------|
| Category            | Stat | SEC (NCA     |
| Scoring             | 76.8 | 4th (87th)   |
| Scoring Defense     | 70.2 | 7th (116th)  |
| Scoring Margin      | +6.5 | 4th (68th)   |
| Free Throw %        | .698 | 10th (242nd) |
| Field Goal %        | .472 | 3rd (50th)   |
| Field Goal % Def.   | .404 | 2nd (14th)   |
| 3-Point FG %        | .357 | 5th (136th)  |
| 3-Point FG % Def.   | .301 | 1st (4th)    |
| Rebounding Off.     | 38.6 | 3rd (36th)   |
| Rebounding Def.     | 33.5 | 3rd (N/A)    |
| Rebounding Margin   | +5.1 | 3rd (40th)   |
| Blocks Per Game     | 4.8  | 6th (31st)   |
| Assists Per Game    | 13.2 | 9th (204th)  |
| Steals Per Game     | 5.6  | 9th (243rd)  |
| Turnover Margin     | -1.2 | 10th (274th) |
| Assist/TO Ratio     | 1.0  | 9th (200th)  |
| Off. Rebs. Per Game | 11.9 | 4th (52nd)   |
| Def. Rebs. Per Game | 26.7 | 4th (71st)   |
| Def. Rebound %      | .690 | 11th (N/A)   |
| Off. Rebound %      | .357 | 1st (N/A)    |
| 3-Point FG Per Game | 5.3  | 14th (340th) |
|                     |      |              |

#### **Individual Rankings**

#### SEC (NCAA) Category/Player Stat Assists/Gilgeous-Alexander 5.1 4th (60th) Assist-TO/Gilgeous-Alexander 1.9 8th (147th) FT Perct/Gilgeous-Alexander .817 6th (158th) Minutes/Gilgeous-Alexander33.7 5th (214th) Minutes/Knox 32.4 7th 10th Points/Knox 15.6 Points/Gilgeous-Alexander 14.4 15th Steals/Gilgeous-Alexander 1.6 3rd (99th)

#### **Key Upcoming Dates**

- May 16-20 | NBA Draft Combine | Chicago
- May 30 | NCAA deadline to return to school for players in the NBA Draft
- June 6 | Summer classes begin
- June 11 | NBA Draft early withdrawal deadline
- June 21 | NBA Draft | Barclays Center | Brooklyn, N.Y.
- Aug. 6-13 | Big Blue Bahamas | Atlantis, Paradise Island, Bahamas
- Aug. 22 | First day of fall classes



## NOTES

#### Honoring the Cats

#### **Brad Calipari**

SEC Academic Honor Roll

#### Jonny David

• SEC Academic Honor Roll

#### **Hamidou Diallo**

- SEC Freshman of the Week (Dec. 18)
- John R. Wooden Award Preseason Top 50
- Naismith Trophy Preseason Watch List
- Oscar Robertson Trophy Preseason Watch List
- Preseason All-SEC First Team (Media)
- Preseason All-SEC Second Team (Coaches)
- Jerry West Award Preseason Watch List
- Blue Ribbon College Basketball Yearbook Preseason All-American Fourth Team

#### Wenven Gabriel

• SEC All-Tournament Team

#### Shai Gilgeous-Alexander

- SEC Tournament MVP
- SEC All-Tournament Team
- All-SEC Second Team (Coaches)
- SEC All-Freshman Team (Coaches)
- USBWA District IV Team
- SEC Freshman of the Week (Jan. 15)
- Bluegrass Sports Commission MVP of Kentucky-Louisville game
- NetScouts International Player of the Week on Jan. 2

#### **Kevin Knox**

- Associated Press All-America Honorable Mention
- SEC All-Tournament Team
- Co-SEC Freshman of the Year (Coaches)
- All-SEC First Team (Coaches)
- SEC All-Freshman Team (Coaches)
- USBWA District IV Team
- Naismith Trophy Midseason Watch List
- Julius Erving Award Midseason Final 10
- USBWA Oscar Robertson National Player of the Week (Jan. 30)
- USBWA Wayman Tisdale National Freshman of the Week (Jan. 30)
- Citizen Naismith Player of the Week (Jan. 30)
- SEC Freshman of the Week (Jan. 29)
- Lute Olson Award Midseason Watch List
- John R. Wooden Award Preseason Ton 50.
- CNaismith Trophy Preseason Watch List
- Oscar Robertson Trophy Preseason Watch
- Preseason All-SEC First Team (Coaches)
- Preseason All-SEC Second Team (Media)
- Julius Erving Award Preseason Watch List

#### **Dillon Pulliam**

- SEC Academic Honor Roll
- SEC Community Service Team
- Male Scholar-Athlete of the Year CATSPY

#### Nick Richards

• Kareem Abdul-Jabbar Award Preseason Watch List

#### Jarred Vanderbilt

• SEC Freshman of the Week (Feb. 24)

#### PJ Washington

• Karl Malone Award Preseason Watch List

#### Six Underclassmen Declare for NBA Draft; Three Eligible to Return

Six Kentucky underclassmen -- Hamidou Diallo, Wenyen Gabriel, Shai Gilgeous-Alexander, Kevin Knox, Jarred Vanderbilt and PJ Washington -- have declared for the 2018 NBA Draft.

Diallo, Gilgeous-Alexander and Knox plan to sign with an agent, which would effectively end their collegiate careers. Gabriel, Vanderbilt and Washington do not have plans to sign with an agent at this time, opening up the possibility of a return.

So long as Gabriel, Vanderbilt and Washington don't hire agents, they will have until May 30 (10 days after the NBA Draft Combine) to make a final decision as to whether they wish to remain in the draft or return to Kentucky.

Combined the six players accounted for 73.6 percent of UK's minutes in 2017-18, 77.9 percent of the scoring, 70.6 percent of the rebounds, 77.7 percent of the assists, 69.9 percent of the blocks and 88.5 percent of the steals. The six players led UK in every major statistical category.

Should all six stay in the NBA Draft, it would be the second-most underclassmen UK has had declare for one draft. The 2014-15 Wildcats that went 38-1 featured seven underclassmen, six of which were drafted and all seven of whom have played in an NBA game.

The NBA Draft will be held June 21 at the Barclays Center in Brooklyn, New York. The NBA Draft Combine is slated for May 16-20 in Chicago. Since Calipari joined the Wildcat program for the 2009-10 season, UK has produced 31 NBA Draft picks over eight seasons, 14 more than the next closest school (Duke). Included in the 31 are 24 first-round selections, three No. 1 overall picks, 12 top-10 selections and 17 lottery picks.

Of the 21 players in the Calipari era who declared for the NBA Draft after one season at Kentucky heading into this season, all 21 were drafted in the first round.

#### **Other Roster Moves**

Sophomore Sacha Killeya-Jones and redshirt sophomore Tai Wynyard will transfer from Kentucky and have been granted full releases with no restrictions. Redshirt junior Dillon Pulliam will complete his bachélor's degrees in computer enginéering and computer science in May and has been admitted to Carnegie Mellon's master's program. He will begin pursuing a degree in electrical and computer engineering starting in the fall

Killeya-Jones enjoyed an improved sophomore season, charting career highs in every statistical category, including minutes, points, free throws, rebounds, assists, blocks and steals. For his career he averaged, 3.1 points and 2.7 rebounds per game while shooting at a 58.5-percent clip. He appeared in 49 total games during his career.

Killeya-Jones' UK highlights included a career-high 12 points vs. UT Martin during his freshman campaign, a career-high nine rebounds in Kentucky's State Farm Champions Classic matchup with Kansas in the third game of the 2017-18 season, and a memorable performance at the 2018 SEC Tournament where he posted 16 points, 14 rebounds and four blocks over the three games.

Wynyard appeared in 23 career games as a Wildcat but his sophomore season was cut short due to a back injury. An All-Southeastern Conference Honor Roll member in 2017, Wynyard scored 19 points and grabbed 27 rebounds in 97 minutes during his career. His sophomore season was highlighted by a four-point, six-rebound game in a career-high 12 minutes vs. Monmouth on Dec. 3.

Last summer, Wynyard suited up for New Zealand at the 2017 FIBA U19 World Cup and averaged team highs in points per game (13.8) and rebounds per game (9.2) in his six games for his native country.

Pulliam owns a 4.0 grade-point average and will graduate in May with honors with undergraduate degrees in computer engineering and computer science. He also minored in mathematics while regularly appearing on the Dean's List. A three-time SEC Academic Honor Roll member, Pulliam was one of the winners of the Male Scholar-Athlete of the Year at the 2018 CATSPY Awards, UK's annual awards show that recognizes athletic and academic performances, as well as Kentucky basketball's 2018 representative on the SEC Community Service Team.

#### Wildcats Headed Back to the Bahamas for Foreign Exhibition Trip

The Wildcats will return to the Atlantis on Paradise Island in the Bahamas for a four-game, eight-day foreign trip from Aug. 6-13. UK will train on the island and play four professional teams during its stay as it prepares for the 2018-19 season.

Kentucky will play the Bahamas national team on Aug. 8, San Lorenzo de Almagro on Aug. 9, Mega Bemax on Aug. 11 and Team Toronto on Aug. 12. The Wildcats will arrive Aug. 6, practice on Aug. 7 and enjoy an off day Aug. 10. Fans won't have to leave to resort as all games will be played at the Atlantis Imperial Arena, where Kentucky played Arizona State during the 2016-17 season.

NCAA rules allow for a foreign tour by an intercollegiate team once every four academic years. Kentucky's Big Blue Bahamas tour is a joint venture between Complete Sports Management and the Bahamas Basketball Federation.

Fans will remember the Bahamas served a similar purpose for UK's memorable 2014-15 season. The Wildcats tipped off their 38-1 season with a 5-1 mark vs. the Dominican Republic national team, the Puerto Rico national team reserves and French first-division club team Champagne Chalons-Reims Basket in the Bahamas. It was the start of magical season that ended with an undefeated regular season. SEC regular-season and tournament titles, and a trip to the Final Four.

Of course, fans are encouraged to join the Wildcats on Paradise Island. Travel packages, which vary from as little as \$173 a night to \$479 for a stay at the Cove at the Atlantis, are available and include a variety of options.

Rooms at the Atlantis can be booked online at AtlantisBahamas.com/UK or by calling 1.800.285.2684. Fans must stay at the Atlantis resort for entry into games. Tickets can only be purchased if fans have a room reservation at the Atlantis. Fans may purchase tickets online through the UK Ticket Office via the exclusive link at AtlantisBahamas.com/UK once you have booked your room reservation in the Kentucky block.

Tickets are not included with hotel packages and must be purchased separately. Ticket books are priced at \$400 each and will include entry into all four games. Children under the age of 2 will not require a ticket for admission. Tickets will be mailed in late June. All seating is general admission, except those held for team guests. K Fund members interested in the exclusive travel package, including charter flight from Lexington, may call (859) 257-6300 for more information.

Fans must stay at the Atlantis to attend games. Four-night minimum accommodations at the Atlantis are available. Nights may be added to the stay before Aug. 6 or after Aug. 13. All taxes and fees are included when booking rooms.

#### UK's 2018-19 Nonconference Schedule Starting to Take Shape

In addition to the 2018 Big Blue Bahamas trip, Kentucky's nonconference schedule is starting to take shape. The Wildcats have four games on the schedule thus far, plus the annual rivalry game with Louisville, the SEC/Big 12 Challenge and the league season.

Dates for the Southeastern Conference slate, challenge with the Big 12 and the Louisville game will be announced at a later time.

- Nov. 6 vs. Duke | Indianapolis | Bankers Life Fieldhouse | State Farm Champions Classic
- Nov. 28 vs. Monmouth | Rupp Arena
- Dec. 8 vs. Seton Hall | New York | Madison Square Garden | Citi Hoop Classic
- Dec. 22 vs. North Carolina | Chicago | United Center | CBS Sports Classic

#### Kentucky Makes Another Sweet 16 Appearance

Kentucky made its nation-leading 57th all-time appearance and fifth straight in the NCAA Tournament in 2018 (58 on-court appearances as the 1988 appearance was vacated) and its 26th Sweet 16 appearance since 1975 (the first year that all teams in the tournament were required to win at least one game to advance to the Sweet 16). That's the second-most appearances in the country.

The Wildcats were selected as the No. 5 seed in the South Region and downed No. 12 seed Davidson 78-73 in the opening-round game before rolling No. 13 seed Buffalo 95-75 in the second round. The Wildcats fell to Kansas State, the No. 9 seed in the region, in the Sweet 16 despite 18 points and a career-high 15 rebounds from freshman forward PJ Washington.

UK has advanced to the Sweet 16 in seven of John Calipari's nine seasons and won six of seven under Coach Cal. Calipari is 11-3 all-time in Sweet 16 games. Kentucky's loss to Kansas State was its first in its last nine appearances in the Sweet 16.

The Wildcats own a 126-51 record all-time in NCAA action, with its .712 winning percentage the fifth best in NCAA history. Kentucky is 28-7 (.800) in NCAA Tournament games under the direction of Calipari. Calipari is 53-18 (.746) as a head coach in NCAA Tournament games. Since Calipari took over the reins at UK, the Wildcats lead the country in:

- NCAA Tournament wins (28)
- Final Four appearances (four)
- Elite Eight appearances (six)
- Sweet 16 appearances (seven)



|                  | 20           | 017-18 Le       | ad-Defic    | it Com  | par  | ison   |         |                        |
|------------------|--------------|-----------------|-------------|---------|------|--------|---------|------------------------|
|                  |              |                 |             |         |      |        |         |                        |
| Opponent         | Biggest Lead | Biggest Deficit | Biggest Run | Changes | Ties | Led    | Trailed | Result                 |
| UTAH VALLEY      | 14 (2nd)     | 12 (2nd)        | 18-0        | 4       | 5    | 20:04  | 17:08   | W, 73-63               |
| VERMONT          | 14 (2nd)     | 2 (1st)         | 10-0        | 5       | 2    | 37:03  | 1:06    | W, 73-69               |
| vs. Kansas       | 2 (2nd)      | 11 (1st)        | 6-0         | 12      | 10   | 4:10   | 31:00   | L, 65-61               |
| ETSU             | 22 (2nd)     | 10 (1st)        | 16-0        | 3       | 0    | 25:10  | 14:26   | W, 78-61               |
| TROY             | 21 (2nd)     | None            | 8-0         | 0       | 2    | 39:14  | 0:00    | W, 70-62               |
| FORT WAYNE       | 30 (2nd)     | 4 (1st)         | 15-0        | 8       | 2    | 33:16  | 4:14    | W, 86-67               |
| UIC              | 38 (2nd)     | 1 (1st)         | 10-0        | 2       | 0    | 39:30  | 0:20    | W, 107-73              |
| HARVARD          | 20 (2nd)     | None            | 13-0        | 0       | 2    | 38:59  | 0:00    | W, 79-70               |
| vs. Monmouth     | 29 (2nd)     | 1 (1st)         | 13-0        | 2       | 0    | 39:28  | 0:18    | W, 93-76               |
| VIRGNIA TECH     | 8 (2nd)      | 8 (1st)         | 10-0        | 11      | 8    | 19:43  | 15:32   | W, 93-86               |
| vs. UCLA         | 8 (1st)      | 12 (2nd)        | 13-0        | 8       | 3    | 8:41   | 28:23   | L, 83-75               |
| LOUISVILLE       | 32 (2nd)     | 6 (1st)         | 12-0        | 4       | 4    | 30:44  | 6:18    | W, 90-61               |
| GEORGIA          | 7 (2nd)      | 8 (2nd)         | 8-0         | 5       | 4    | 6:48   | 28:08   | W, 66-61               |
| at LSU           | 7 (1st)      | 7 (2nd)         | 9-0         | 12      | 5    | 25:18  | 12:04   | W, 74-71               |
| at Tennessee     | 9 (1st)      | 11 (2nd)        | 8-0         | 5       | 7    | 19:17  | 13:58   | L, 76-65               |
| TEXAS A&M        | 6 (1st)      | 6 (2nd)         | 7-0         | 12      | 14   | 12:57  | 21:16   | W, 74-73               |
| at Vanderbilt    | 9 (1st)      | 4 (1st)         | 11-0        | 3       | 3    | 32:43  | 2:17    | W, 74-67               |
| at South Carolin | na 14 (2nd)  | 9 (1st)         | 12-0        | 4       | 7    | 19:34  | 16:14   | L, 76-68               |
| FLORIDA          | 8 (1st)      | 8 (2nd)         | 7-0         | 4       | 12   | 14:05  | 20:42   | L, 66-64               |
| MISSISSIPPI STA  | TE 13 (2nd)  | 6 (1st)         | 7-0         | 8       | 10   | 24:36  | 10:29   | W, 78-65               |
| at West Virginia | 7 (2nd)      | 17 (2nd)        | 11-0        | 6       | 5    | 8:16   | 28:08   | W, 83-76               |
| VANDERBILT       | 5 (1st)      | 14 (2nd)        | 7-0         | 7       | 5    | 12:47  | 30:12   | W, 83-81 <sup>OT</sup> |
| at Missouri      | 3 (1st)      | 14 (2nd)        | 6-0         | 5       | 4    | 5:01   | 33:27   | L, 69-60               |
| TENNESSEE        | 3 (1st)      | 4 (2nd)         | 7-0         | 17      | 13   | 13:06  | 16:04   | L, 61-59               |
| at Texas A&M     | 4 (1st)      | 23 (2nd)        | 8-0         | 9       | 7    | 8:02   | 26:30   | L, 85-74               |
| at Auburn        | 6 (1st)      | 10 (2nd)        | 7-0         | 7       | 1    | 13:40  | 24:41   | L, 76-66               |
| ALABAMA          | 11 (2nd)     | 3 (1st)         | 6-0         | 15      | 8    | 31:12  | 4:25    | W, 81-71               |
| at Arkansas      | 17 (2nd)     | 11 (1st)        | 10-0        | 9       | 12   | 14:41  | 18:39   | W, 87-72               |
| MISSOURI         | 24 (2nd)     | 3 (1st)         | 11-0        | 3       | 5    | 30:39  | 3:53    | W, 87-66               |
| OLE MISS         | 20 (2nd)     | 2 (1st)         | 10-0        | 7       | 2    | 36:56  | 1:12    | W, 96-78               |
| at Florida       | 1 (1st)      | 23 (2nd)        | 7-0         | 2       | 2    | 0:57   | 37:56   | L, 80-67               |
| vs. Georgia      | 17 (2nd)     | 2 (1st)         | 11-0        | 3       | 4    | 36:40  | 0:34    | W, 62-49               |
| vs. Alabama      | 23 (2nd)     | 2 (1st)         | 8-0         | 8       | 1    | 35:21  | 2:14    | W, 86-63               |
| vs. Tennessee    | 17 (1st)     | 3 (2nd)         | 7-0         | 7       | 5    | 35:30  | 2:11    | W, 77-72               |
| vs. Davidson     | 13 (1st)     | 2 (1st)         | 8-0         | 4       | 5    | 33:47  | 1:06    | W, 78-73               |
| vs. Buffalo      | 20 (2nd)     | 2 (1st)         | 8-0         | 1       | 2    | 38:03  | 0:15    | W, 95-75               |
| vs. Kansas State |              | 12 (1st)        | xx-xx       | 6       | 4    | 2:32   | 34:11   | L, 61-58               |
| BIGGEST/MOST     |              | 23              | 18-0        | 17      | 14   | 39:30  | 37:56   |                        |
| TOTALS           |              |                 |             |         |      |        | 498:31  |                        |
|                  |              |                 |             |         |      | 2.3.30 |         |                        |

#### Wildcats Claim 31st SEC Tournament Title

The fourth-seeded Wildcats (24-10) completed their march through St. Louis, taking down No. 2 seed Tennessee (25-8) in a 77-72 victory. The win gave UK its 31st Southeastern Conference Tournament championship and fourth in a row while avenging two regular-season defeats at the hands of the Volunteers.

UK had a primarily blue-clad Scottrade Center crowd rolling in the early going, answering an opening Tennessee basket with a Kevin Knox 3-pointer. Soon after, UK's lead ballooned to 10-3 and eventually 33-16 before the league co-champion Vols closed to within five points by the end of the first half with a 15-3 run. It was game on from there.

The Vols picked up where they left off to start the second half, with Admiral Schofield – who had 22 points for the game – continuing his barrage with a 3-pointer to give Tennessee a 41-38 lead. But as they did all tournament, the Cats had the answer.

Shai Gilgeous-Alexander scored five straight points to reclaim the lead and soon after found Knox for a 3-pointer to key a 14-2 run. Tennessee wouldn't go quietly and even took back the lead at one point, but the Volunteers couldn't pry the title away from the Cats nor SEC Tournament Most Valuable Player honors from Gilgeous-Alexander, who had 29 points, seven rebounds and three assists

Gilgeous-Alexander piled up gaudy averages of 21 points and 6.7 assists in three UK wins to claim the big award, but the darling of the weekend in St. Louis was Wenyen Gabriel. Gabriel joined Gilgeous-Alexander and Knox on the all-tournament team, backing up a semifinal performance of 23 points on seven made 3s by posting 12 points, six rebounds, three steals and two blocks against UT. His biggest play came with just over four minutes left, when he rebounded a missed free throw by Knox and scored the go-ahead put-back.

The next time down, Gabriel was one-upped by his fellow sophomore. When Gabriel's corner 3 rimmed out, the miss caromed perfectly to Sacha Killeya-Jones as he flew toward the hoop. In one motion, Killeya-Jones dropped the hammer with a ferocious dunk to give UK a four-point lead.

The daggers would come from Killeya-Jones as well, as he came up with two big blocks in the final minutes to help close out the game. Seven made free throws in eight attempts in the final 34 seconds finished the job.

#### NOTABLES:

- Not only was it UK's fourth SEC Tournament title in a row, it was the Wildcats' sixth in nine seasons under Calipari. For Calipari, it was his 15th conference tournament championship in 19 appearances in title games
- It's the third time UK has won at least four consecutive SEC Tournament championships (the Wildcats won seven in a row from 1944-50 and four straight from 1992-95)
- Kentucky has an all-time record of 133-25 in the SEC Tournament and has won 12 in a row
- Calipari improved to 22-3 in the SEC Tournament and has been in the finals eight times during his nine years

#### Knox, Gilgeous-Alexander Win SEC Honors

Freshmen Kevin Knox and Shai Gilgeous-Alexander, Kentucky's two leading scorers and most consistent performers, were honored by the Southeastern Conference's league coaches in the annual postseason award selections. Knox was named, alongside Alabama's Collin Sexton, as the SEC Freshman of the Year, and a first-team selection, while Gilgeous-Alexander was a second-team pick by the 14 head coaches. The duo was among eight players on the All-SEC Freshman Team.

All 14 conference head coaches voted on the eight-man first- and second-team All-SEC squads. Ties were not broken.

Knox was joined on the first team by Jaylen Barford (Arkansas), Chris Chiozza (Florida), Yante Maten (Georgia), Kassius Robertson (Missouri), Chris Silva (South Carolina), Grant Williams (Tennessee) and Tyler Davis (Texas A&M).

Gilgeous-Alexander was a second-team member alongside Sexton, Daryl Macon (Arkansas), Bryce Brown (Auburn), Jared Harper (Auburn), Quinndary Weatherspoon (Mississippi State), Admiral Schofield (Tennessee) and Jeff Roberson (Vanderbilt).

Knox is the ninth Wildcat to win SEC Freshman of the Year, as voted on by the league's coaches, in Kentucky's storied history. He is the eighth player in the last nine seasons under John Calipari's direction to claim the distinction. With the freshman duo capturing league honors, Calipari has now coached 23 players who have earned All-SEC accolades. At least one player has been named to the All-SEC Freshman Team, including 24 total, in all nine seasons under Calipari, and in eight of the nine seasons multiple players have been tabbed to the squad.

In addition to UK's two freshmen, Sexton, Daniel Gafford (Arkansas), Tremont Waters (LSU), Nick Weatherspoon (Mississippi State), Jontay Porter (Missouri) and TJ Stars (Texas A&M) made up the All-SEC Freshman Team.

After earning All-SEC honors, Gilgeous-Alexander and Knox were also among 10 players selected for the United States Basketball Writers Association's District IV Team. The District IV Team includes players from the states of Kentucky, Tennessee, Mississippi, Alabama, Georgia and Florida.

Joining UK's freshmen on the list were Brown, Chiozza, Harper, Nick King (Middle Tennessee State), Maten, Sexton, Jonathan Stark (Murray State) and Williams

The Wildcats have had 19 players named to the USBWA All-District team in the nine seasons under the direction of Calipari. Fifteen of those players were freshmen, including Devin Booker (2015), DeMarcus Cousins (2010), Anthony Davis (2012), De'Aaron Fox (2017), Terrence Jones (2011), Michael Kidd-Gilchrist (2012), Brandon Knight (2011), Malik Monk (2017), Jamal Murray (2016), Nerlens Noel (2013), Julius Randle (2014), Karl-Anthony Towns (2015) and John Wall (2010).



## NOTES

#### **CATS IN THE NBA**

At the beginning of the 2017-18 season, 27 former Wildcats were on an opening-day roster, more than any other school in the country. The following listing includes any player who has appeared on an NBA roster this season

| Name                   | Team                   |
|------------------------|------------------------|
| Bam Adebayo            | Miami Heat             |
| Eric Bledsoe           | Milwaukee Bucks        |
| Devin Booker           | Phoenix Suns           |
| Willie Cauley-Stein    | Sacramento Kings       |
| DeMarcus Cousins       | New Orleans Pelicans   |
| Anthony Davis          | New Orleans Pelicans   |
| De'Aaron Fox           | Sacramento Kings       |
| Aaron Harrison         | Dallas Mavericks       |
| Andrew Harrison        | Memphis Grizzlies      |
| Dakari Johnson         | Oklahoma City Thunder  |
| Enes Kanter            | New York Knicks        |
| Michael Kidd-Gilchrist | Charlotte Hornets      |
| Brandon Knight         | Phoenix Suns           |
| Skal Labissiere        | Sacramento Kings       |
| DeAndre Liggins        | New Orleans Pelicans   |
| Trey Lyles             | Denver Nuggets         |
| Jodie Meeks            | Washington Wizards     |
| Darius Miller          | New Orleans Pelicans   |
| Malik Monk             | Charlotte Hornets      |
| Jamal Murray           | Denver Nuggets         |
| Nerlens Noel           | Dallas Mavericks       |
| Patrick Patterson      | Oklahoma City Thunder  |
| Alex Poythress         | Indiana Pacers         |
| Julius Randle          | Los Angeles Lakers     |
| Rajon Rondo            | Sacramento Kings       |
| Marquis Teague         | Memphis Grizzlies      |
| Karl-Anthony Towns     | Minnesota Timberwolves |
| Tyler Ulis             | Phoenix Suns           |
| John Wall              | Washington Wizards     |
| James Young            | Philadelphia 76ers     |

Several former Wildcats are among the NBA league leaders in the major statistical categories. Stats are through the regular season. Former UK players are in **BOLD**.

1. James Harden (Rockets) - 30.4
2. Anthony Davis (Pelicans) - 28.1
20. Karl-Anthony Towns (Timberwolves) - 21.3

#### Rebounds Per Game

1. Andre Drummond (Pistons) 16.0

4. Karl-Anthony Towns (Timberwolves) - 12.3

5. Anthony Davis (Pelicans) - 11.1 T6. Enes Kanter (Knicks) - 11.0 T20. Julius Randle (Lakers) - 8.0

#### **Assists Per Game**

1. Russell Westbrook (Thunder) - 10.3

T4. Rajon Rondo (Pelicans) - 8.2

#### **Steals Per Game**

1. Victor Oladipo (Pacers) - 2.36 3. Eric Bledsoe (Bucks) - 2.01 15. Anthony Davis (Pelicans) - 1.53

1. Anthony Davis (Pelicans) - 2.57

13. Karl-Anthony Towns (Timberwolves) - 1.40

Field-Goal Percentage
1. Clint Capela (Rockets) - .652
5. Enes Kanter (Knicks) - .592
10. Julius Randle (Lakers) - .558
12. Karl-Anthony Towns (Timeberwolves) - .545

16. Anthony Davis (Pelicans) - .534

#### Free-Throw Percentage

1. Stephen Curry (Warriors) - .921 5. Jamal Murray (Nuggets) - .905 13. Devin Booker (Suns) - .878

#### 3-Point Field-Goal Percentage

Darren Collison (Pacers) - .468
 Karl-Anthony Towns (Timeberwolves) - .421

#### **Double-Doubles**

1. Karl-Anthony Towns (Timberwolves) - 68

6. Anthony Davis (Pelicans) - 50 10. Enes Kanter (Knicks) - 39 T11. DeMarcus Cousins (Pelicans) - 38

T19. Julius Randle (Lakers) - 28

## Wildcats Played Their Best at the Right Time In February, things looked bleak for the Wildcats.

Kentucky was in the midst of a four-game losing streak. Fans were nervous, UK's historically young team was dealing with adversity and pressure it never had experienced before, and there were some in the media wondering if the Wildcats were going to make the NCAA Tournament.

The Wildcats turned it around in a hurry.

After enduring one of the toughest stretches in recent memory, Kentucky played its best basketball of the season when it mattered the most. UK won nine of its last 11 games to end the season with seven victories over NCAA Tournament teams and a Southeastern Conference Tournament championship.

Over the last 11 games, the Wildcats averaged 79.5 points per game and scored at least 77 in seven of the games, which was above Kentucky's season average. UK was averaging 75.6 points in the first 26 games. Six players averaged 8.4 points or more during the stretch with Shai Gilgeous-Alexander (17.8) and Kevin Knox (16.5) leading the way.

UK's offensive uptick was highlighted by a 48.7-percent field-goal clip and 42.2-percent shooting from behind the arc. In the previous 26 games, Kentucky was shooting 46.6 percent from the field and 32.9 percent from 3.

The Wildcats made an average of 6.4 made 3-pointer a game during the stretch, despite not hitting one against Davidson. That number was up from 4.8 prior to. Kentucky got to the free-throw line plenty as well, making 18.9 free throws per game on 72.5-percent shooting after making free throws 68.6 percent of the time in the first 26 games.

Perhaps the biggest difference in Kentucky's late-season stellar play was its ability to share the basketball and cut down on the turnovers. Over the last 11 games UK had a plus-1.2 assist-to-turnover ratio after going through most of the season with

#### Three Wildcats on SEC Academic Honor Roll

Brad Calipari, Jonny David and Dillon Pulliam made the Southeastern Conference Winter Sports Academic Honor Roll in 2017-18. The 2017-18 Winter SEC Academic Honor Roll includes the sports of men's and women's basketball, gymnastics, rifle, and men's and women's swimming and diving teams. It is based on grades from the 2017 spring, summer and fall terms. Among other qualifications, student-athletes must have a 3.0 grade-point average to be on the honor roll. Freshmen are not eligible for

#### Gilgeous-Alexander UK's 'Best Player?'

One of the least heralded players of Kentucky's 2018 signing class, Shai Gilgeous-Alexander not only evolved into perhaps the gem of the class -- he may have been the most valuable player on the team.

Since moving into the starting lineup on Jan. 9 vs. Texas A&M, he averaged 16.4 points, 5.7 assists and 4.6 rebounds over the final 22 games of the season. Capped by his 29 points in the championship game, he averaged a team-best 21.0 points, 6.7 assists and 5.0 rebounds while shooting 55.3 percent from the floor en route to Most Valuable Player honors at the Southeastern Conference Tournament. He didn't slow down in NCAA Tournament play, posting 19 points, a career-high eight rebounds, seven assists and a career-high five steals vs. Davidson, followed by 27 points, six rebounds and six assists vs. Buffalo.

All told, Gilgeous-Alexander averaged 20.7 points, 6.3 assists, 5.7 rebounds and 2.0 steals in the postseason.

Other notable performances this season included a 30-point game in a 14-point second-half comeback vs. Vanderbilt at home. The native of Canada scored or assisted on 32 of UK's final 56 points in that come-from-behind win, including scoring eight of UK's final 10 points of the second half when the Wildcats were staring at a loss -- even hitting the two clutch free throws with just over two seconds left and Kentucky down two.

Gilgeous-Alexander started the season as a spark off the bench. He forced himself into the starting lineup after back-to-back games of 20 points or more vs. Louisville and Georgia. Those back-to-back games marked the first time a player has scored 20 or more points off the bench since Deron Feldhaus turned the trick Jan. 21 and 25, 1992. Gilgeous-Alexander nearly made it three in a row with 18 points in Baton Rouge, Louisiana, in the Wildcats' first road victory of the season.

Said John Calipari after the back-to-back 20-point performances vs. Louisville and Georgia: "He's our best player." And now, after his play in the postseason, Calipari said following the win vs. Buffalo: "He's playing himself into being one of the best players in the country.'

And Gilgeous-Alexander is far from a score-first point guard. He proved to be an adept passer, leading the team in assists with a 5.1 average, ranked fourth in the SEC. He led the team in assists in a team-best 29 games. He finished third on the all-time UK freshman assists list with 189, behind only John Wall (241) and Marquis Teague (191).

Defensively, Gilgeous-Alexander was a menace, averaging 1.6 steals per game. That was the third most in the SEC this season, and his 61 total steals are the third most by a freshman in school history, behind only Rajon Rondo (87) and Wall (66).

#### Knox Among the Best Freshmen in the Nation

Kevin Knox re-asserted himself into the national discussion as one of the nation's best freshmen after a 34-point performance at then-No. 7/7 West Virginia and didn't look back.

The U.S. Basketball Writers of America named him both the Oscar Robertson National Player of the Week and the Wayman Tisdale National Freshman of the Week and the Atlanta Tipoff Club tabbed him its Citizen Naismith National Player of the Week honors on Jan. 31. On Feb. 8, he was named one of 10 finalists for the Julius Erving Award, presented annually by the Naismith Memorial Basketball Hall of Fame to the nation's top small forward, and he was an Associated Press All-America honorable mention.

Knox was one of only two freshmen this season to earn both USBWA honors in the same week, joining Oklahoma's Trae Young, who did it in December. It was also his first SEC honor.

Knox is the first UK freshman to earn Tisdale Freshman of the Week honors since Tyler Ulis and Karl-Anthony Towns claimed the honor during the historic 2014-15 season. Malik Monk was tabbed the Oscar Robertson National Player of Week following his 47-point performance against North Carolina last season.

#### Measurables

#### **Top Wing Span**

1. Nick Richards - 7'5'

2. PJ Washington - 7'3"

3. Sacha Killeya-Jones - 7'2"

4. Jarred Vanderbilt - 7'1"

T5. Hamido Diallo - 7'0.25"

2. Sacha Killeya-Jones - 9'2"

T3. Wenyen Gabriel - 9'0"

T3. Jarred Vanderbilt - 9'0"

T3. Kevin Knox - 9'0"

T3. Tai Wynyard - 9'0"

T5. Kevin Knox - 7'0.25'

Top Reach 1. Nick Richards - 9'2.50"

#### **Maximum Vertical**

1. Hamidou Diallo - 44.5"

2. PJ Washington - 43.0"

3. Jarred Vanderbilt - 39.5"

T4. Wenyen Gabriel - 37.5"

T4. Kevin Knox - 37.5"

## **No-Step Vertical**

1. Hamidou Diallo - 36.0"

2. PJ Washington - 35.5"

3. Jarred Vanderbilt - 34.0"

4. Wenyen Gabriel - 32.5"

5. Nick Richards - 32.0"

#### **Top Hand Width**

1. Sacha Killeya-Jones - 11.0"

2. Nick Richards - 10.5"

3. PJ Washington - 10.25"

T4. Jarred Vanderbilt - 10.0"

T4. Tai Wynyard -10.0"

#### 3/4 Court Sprint

1. Hamidou Diallo - 3.10

2. Kevin Knox - 3.22

3. Jarred Vanderbilt - 3.28

4. Shai Gilgeous-Alexander - 3.29

5. Wenyen Gabriel - 3.32



Knox averaged 26.5 points and 6.5 rebounds per game in wins over Mississippi State and at No. 7/7 West Virginia that week. He had 19 points, six boards and a pair of steals against the Bulldogs. In the epic come-from-behind win over West Virginia, Knox poured in 34 points and added seven rebounds. The scoring output was the most since De'Aaron Fox had 39 in a win over UCLA in the Sweet 16 in the 2017 NCAA Tournament. The 34 points tied Monk's freshman school scoring record on the road (Monk scored 34 at Ole Miss to open SEC play a season ago). They're also the most by a UK freshman in a nonconference true road game.

Overall, Knox led the Wildcats in scoring at 15.5 points per game. He reached double-figure scoring in 30 games this season and posted a team-high 10 games of 20 or more points, while also leading the team in rebounding on eight occasions. He was tied for third on the team in rebounding with 5.4 per game. Knox also drained a team-high 57 3-pointers.

He scored in double figures in 12 consecutive games before Buffalo limited him to eight points, becoming the first player to achieve that feat this season and first since Fox concluded the 2016-17 season scoring in double figures in 12 straight. He also notched 20 or more points in three straight games vs. Arkansas, Missouri and Ole Miss, the first player to do that since Monk did it in November and December of 2016.

#### 2017-18 Freshmen Calipari's Most Productive Yet

Coach John Calipari's youngest team during his tenure and the youngest among all of college basketball this past season carried the bulk of the load in 2017-18.

With no other choice than to produce after mass losses from the 2016-17 team, this group of freshmen was relied upon more than any other freshman class under Calipari. The freshmen produced 81.2 percent of the minutes, 86.8 percent of the scoring load and 72.3 percent of the rebounding numbers.

The Wildcats' top five scorers were all freshmen and six of the top seven rebounders were first-year players.

Outside of blocks and steals per game, this version of the young Cats led in every other Calipari-era category in average production from the freshmen.

| Year    | PPG  | RPG  | APG  | SPG | BPG | Year    | PPG  | RPG  | APG  | SPG | BPG |
|---------|------|------|------|-----|-----|---------|------|------|------|-----|-----|
| 2017-18 | 66.6 | 27.9 | 12.4 | 4.5 | 3.1 | 2012-13 | 40.3 | 22.9 | 5.3  | 3.6 | 5.9 |
| 2016-17 | 54.5 | 20.0 | 8.2  | 3.3 | 3.4 | 2011-12 | 41.3 | 22.2 | 8.3  | 3.4 | 6.3 |
| 2015-16 | 38.6 | 16.5 | 5.9  | 2.7 | 2.7 | 2010-11 | 45.6 | 15.1 | 7.4  | 2.4 | 2.3 |
| 2014-15 | 33.4 | 15.2 | 6.6  | 2.3 | 2.8 | 2009-10 | 46.3 | 20.7 | 10.7 | 4.7 | 3.9 |
| 2013-14 | 61.5 | 26.4 | 9.6  | 3.2 | 2.5 |         |      |      |      |     |     |

The success of the freshmen was a collective effort, but each player enjoyed a prolific game as well, showcasing Coach Calipari's sentiment that as the team succeeds, so do the individuals.

- well, snowcasing Coach Calipari's sentiment that as the team succeeds, so do the individuals.

  Hamidou Diallo SEC Freshman of the Week after scoring 23 points vs. Virginia Tech; 22 points vs. Buffalo in the NCAA Tournament
- Shai Gilgeous-Alexander SEC Tournament MVP with 29 points and seven boards in the championship game; 27 points, six rebounds and six assists in the NCAA Tournament win over Ruffalo
- Quade Green Game-winning layup in overtime vs. Vanderbilt, had 12 points in the game
- Kevin Knox National Player of the Week after scoring 37 points at No. 7 West Virginia
- Nick Richards Had 25 points and 15 rebounds in win over Fort Wayne
- Jarred Vanderbilt SEC Freshman of the Week after logging first double-double vs. Missouri with 11 points and 15 boards

#### **Historically Young**

It seems like with every John Calipari team youth is the story, but this past year's team was on a whole new level.

Zero seniors. Eight freshmen. Nearly 93 percent of the 2016-17 team's scoring and almost 77 percent of the rebounding gone. And the leading returner, Wenyen Gabriel, averaged just 4.6 points and 4.8 rebounds in 2016-17.

The Wildcats finished the season with just 0.18 years of experience in the KenPom.com experience rankings. Not only was that the least experience of any team this season, it's the most inexperienced team since KenPom.com began tracking its experience rankings in 2006-07

For another perspective, only Mississippi Valley State (386) and Pittsburgh (648) returned fewer minutes from 2016-17 than the Wildcats (890), according to a survey sent to all Division I men's basketball schools.

Even for a Calipari-coached team, this team was extremely young. Entering the 2017-18 season, the average age of the Wildcats' roster was just 19.43 years old. In an updated survey, no other team was younger than the Cats after Chattanooga added a player to its roster at the semester.

Although all of Calipari's teams have been young, they've all had some sort of veteran presence. The 2010 team with John Wall and DeMarcus Cousins had Patrick Patterson. The 2012 national title squad featured Darius Miller. The unforgettable 2015 team that flirted with an undefeated season had Willie Cauley-Stein, Alex Poythress and three sophomores who started in a National Championship game as freshmen.

In another survey, UK's lineup featured more underclassmen without a senior on the roster than any school in the country. The Wildcats were one of just a handful of schools without any seniors on the roster and were tied for the fewest amount of upperclassmen (juniors and seniors) with just two. It's worth noting those upperclassmen were walk-ons.

#### Wildcats' Schedule Ranked No. 4 in Country

Kentucky's young team was put to the test this season with a formidable nonconference schedule and an even harder league slate.

Kentucky finished the season with the eighth-toughest nonconference schedule in the country, according to the NCAA's RPI report. Throw in the much-improved Southeastern Conference, which was considered by some this year to be the best league in the country from top to bottom, and UK's strength of schedule was No. 4 in the country.

Twenty of Kentucky's 2017-18 opponents made a postseason tournament, which includes eight SEC teams in the NCAA Tournament and four nonconference opponents in the Big Dance. Eleven of UK's foes finished the season ranked in the top 50 of the RPI.

Kentucky's nonconference schedule saw the Wildcats play in premier venues such as the United Center in Chicago (vs. Kansas) and Madison Square Garden in New York (vs. Monmouth), took them to a Big Blue Nation favorite in New Orleans (vs. UCLA), and featured a difficult trip to Morgantown, West Virginia, to play the West Virginia Mountaineers in January.

#### The Cal-Zone

John Calipari isn't shy in voicing his aversion to zone defenses. The way he explains it, it doesn't hold players personally accountable like man-to-man defense does and it isn't the defense his players will have to play if they are fortunate enough to make it to the NBA.

But, as Calipari conceded at times this season, he also has a responsibility to win, and the best way to do that with this team given its length was to use a zone from time to time.

#### UK's Record vs. AP Ranked Opponents and as an AP Ranked Opponent Under Coach Cal Opponent Rank 15 Kentucky (RK) 1 2 6 8 9 10 11 12 13 14 16 17 18 19 20 21 22 24 25 NR TOTAL 2-0 0-1 0-1 1-0 2-0 2-0 1-0 0-1 2-0 1-0 1-0 \_ 1-0 3-0 1-0 6-2 46-2 69-7 1-0 0-1 1-0 1-0 1-0 0-1 4-0 22-0 31-2 1-0 3 1-0 0-1 1-0 0-1 1-0 17-0 20-2 0-1 1-0 1-0 1-0 6-2 9-3 1-0 1-0 8-0 10-0 0-1 1-0 1-0 0-1 1-0 1-0 6-0 10-2 0-1 2-1 2-2 1-0 0-1 2-3 11-0 14-4 3-1 3-1 0-3 4-1 4-5 0 - 11-0 0-1 1-0 0-1 6-1 11-3 1-0 12 1-0 1-1 3-1 13 6-1 6-1 1-1 7-1 0-1 8-3 15 1-0 1-0 3-0 5-0 1-0 1-0 4-1 16 6-1 17 1-1 3-2 4-3 3-2 7-4 18 0-1 4-2 19 1-0 1-0 2-0 20 0 - 11-0 3-1 4-2 2-1 21 1-0 3-1 1-0 1-0 5-1 7-1 23 0-1 3-0 3-1 24 0-1 0-1 0-2 0-1 25 0 - 11-1 1-3 RV 0 - 11-0 1-0 2-0 0 - 11-0 1-0 0 - 16-3 NR 1-0 2-1 250-58 Total TOTAL 1-2 1-2 0-2 3-3 4-1 2-1 4-1 3-0 1-2 1-2 1-1 4-0 5-0 1-1 1-1 4-0 3-0 1-2 1-1 1-1 4-0 3-0 1-2 1-1 1-0 Total 52-26

## NOTES

#### Tracking the Cats

#### **Charges Drawn**

Wenyen Gabriel - 3 Shai Gilgeous-Alexander - 2

Quade Green - 2

Nick Richards - 1

#### First Sub

Wenyen Gabriel - 20 Quade Green - 13 Sacha Killeya-Jones - 13 Shai Gilgeous-Alexander - 7 Jarred Vanderbilt - 8 PJ Washington - 5 Tai Wynyard - 1

#### **Shot-Clock Violations**

Forced by Kentucky - 19

Forced by Opponent - 7

#### **Traditional 3-Point Plays**

Kevin Knox - 13
PJ Washington - 12
Shai Gilgeous-Alexander - 11
Hamidou Diallo - 8
Wenyen Gabriel - 4
Sacha Killeya-Jones - 2
Nick Richards - 2
Jarred Vanderbilt - 1

#### **Clutch Free Throws**

FT totals during a single-digit game with 5:00 to play or OT:

| Player                  | FTs (Pct.)     |
|-------------------------|----------------|
| Sacha Killeya-Jones     | 2-2 (1.000)    |
| Shai Gilgeous-Alexander | 32-37 (.865)   |
| Quade Green             | 16-19 (.842)   |
| Kevin Knox              | 26-32 (.813)   |
| PJ Washington           | 22-42 (.524)   |
| Wenyen Gabriel          | 4-9 (.444)     |
| Hamidou Diallo          | 3-11 (.273)    |
| Kentucky                | 105-152 (.691) |

According to Synergy Sports, UK played zone defense on 16.8 percent of its defensive possessions this season, by far the most of the Calipari era at Kentucky. The 2013-14 team played zone 5.3 percent of the time, but no other Calipari team featured it more than 3.4 percent of the time.

Calipari is still primarily a man-to-man defensive coach and didn't play as much zone down the stretch as he did earlier in the season -- the Wildcats were at one point playing zone more than 20 percent of the time -- but the success of the zone gave the Wildcats a change-of-pace defense it could go to at times.

"The issue becomes I have a responsibility to teach these kids how to play pick-and-roll defense, how to stay in front of people, man-to-man," Calipari said early in the season. "I mean, from here on there is no more zone. I mean, they're going to have to learn. But I also have a responsibility to win, so I'll play as much as I have to, to win a game. ... Whatever this team needs, I'm going to have to do."

#### **Tall Order Facing These Cats**

John Calipari has said before that you can teach shooting, defense and effort, among other things, but you can't teach height and you can't teach length. This group of Wildcats had both.

The average wingspan of this Kentucky team was just over 6-foot-9. Take out walk-ons Jonny David and Dillon Pulliam and the average wingspan of the scholarship players increased to more than 6-10.

Seven players on the roster had a wingspan of 7 feet or more, making this team a disruptive one on the defensive end.

Just in terms of pure height, the Wildcats averaged better than 6-6 in height. According to kenpom.com, UK's average playing height of 78.9 inches was the fourth tallest in the country. Syracuse, San Jose State, and Duke were the only teams taller than the Cats. The Orange led the country at 80.1.

#### No Fly Zone Behind the 3-Point Line

With all that Kentucky length, especially when the Wildcats went to the 2-3 zone, it was difficult for opponents to get a clear look from behind the 3-point line during the 2017-18 season.

Kentucky held its opponents to just 30.1 percent from behind the arc, easily first in the Southeastern Conference and fourth overall in the country.

Historically it ranks as the second-best mark in school history, behind only the historic 2014-15 team's 27.1-percent record. As a matter of fact, since the 3-point line was adopted during for the 1986-87 season, only the 2014-15 team held its opponents to less than 30 percent from long range.

#### Four-Game Skid an Anomaly for UK, Calipari

Kentucky's four-game losing streak from Feb. 3-14 were unchartered waters in the John Calipari era but worth pointing out for perspective of the success UK and Calipari have had:

- The four-game losing streak was the longest in Calipari's nine seasons at UK. As a matter of fact, prior to the four-game skid, UK had never lost more than two in a row under Calipari
- Calipari hadn't lost four in a row since dropping four straight games at Memphis to end the 2004-05 regular season. As a matter of fact, Calipari -- owner of the most single-season wins at UK, Memphis and UMass -- has only lost four or more games four times during his career (once at UK, once at Memphis and twice at UMass). His longest career losing streak is just five games, done twice at UMass. On the flipside, he's had 18 streaks in his career where his teams have won 10 or more consecutive games during the season, including winning 15 or more straight games nine times, 20 or more six times, 25 or more five times, and 30 or more one time
- Another example of UK's long and storied success, it was just the seventh streak of four or more losses for Kentucky since the 1927-28 season

#### **Getting Back on Track, Perspective**

One can point to a number of reasons for UK's four-game losing streak from Feb. 3-14. Areas the Wildcats were sound in for much of the season had fallen off during the stretch.

The good news was the body of work suggested those things would return to the median -- and they did as Kentucky won nine of 11 to close the season, including the Southeastern Conference Tournament. From a big-picture perspective, several numbers were outliers in that stretch.

For one, after shooting the ball well for most of the season, UK made just 40.9 percent of its shots over the four-game stretch down from 48.0 percent in UK's 32 other games. The Wildcats were also making only 22.2 percent of their shots from behind the 3-point line. The other 32 games that mark was a respectable 37.5 percent.

Missed shots lead to scoring droughts, and the Wildcats battled through one prolonged one in each of the four losses. In all four games, UK had to battle through five or more consecutive minutes in the game without a field goal. Generally speaking, that's a deep hole to dig out of.

But perhaps the inconsistent shooting can be attributed to the types of looks the Wildcats were getting. UK's assists per game dipped off to just 10.0 per game over the four losses -- and that's really inflated by 15 assists at Texas A&M. The other three games featured nine, seven and nine assists, respectively.

Or maybe it's the fact that Kentucky wasn't getting nearly as many

easy transition baskets as it was earlier in the season. UK was averaging just 5.5 fastbreak points per game over the four-game stretch. Over the previous 22 games the Wildcats were averaging 9.5.

Whether it's one factor or the other or a combination of both, all appear to be outliers -- perhaps magnified by the quality of competition Kentucky faced in a difficult league.

Consider the four opponents UK faced during the streak -- all of them made the 2018 NCAA Tournament field. As Alabama head coach Avery Johnson so eloquently put it after UK defeated the Crimson Tide to get back in the winning column: "They weren't against a YMCA team. They played Missouri, Tennessee, A&M, Auburn. Pretty good teams, right?" Right.

On top of all that, Kentucky and Calipari had been there before; maybe not to the degree of the consecutive losses, but they've endured February growing pains before and gone on to great endings. Consider the following teams:

- 2010-11 Lost six games in the league and dropped four games in February. That team won the SEC Tournament title and ended up in the Final Four
- 2013-14 Lost six games in the league, including four of the last seven regular-season games. That team put together one of the most memorable runs in the NCAA Tournament in school history and made it to the national championship game
- 2015-16 Lost four games in a month's span late in the season but went on to win the SEC regular-season and tournament crowns
   2017-18 - Lost four straight in February before rallying to win UK's fourth straight SEC Tournament title and advance to the Sweet 16

#### **Always Efficient**

According to Ken Pomeroy's calculations on kenpom.com, UK's teams under John Calipari have consistently ranked among the most efficient teams in the country per possession.

| Year   | Offense (Rank)   | Defense (Rank)  | Overall                                  |
|--|--|---|--|
| 2018   | 115.8 (24)   | 95.4 (22)   | 17th                                     |
| 2017   | 119.1 (12)   | 91.4 (7)  | 4th                                      |
| 2016   | 120.4 (5)  | 98.0 (53)   | 6th                                      |
| 2015   | 119.3 (5)  | 86.5 (2)  | 1st                                      |
| 2014   | 117.6 (10)   | 96.9 (41)   | 11th                                     |
| 2013   | 108.8 (42)   | 99.1 (129)  | 42nd                                     |
| 2012   | 122.9 (2)  | 88.2 (9)  | 1st                                      |
| 2011   | 118.1 (7)  | 90.4 (15)   | 6th                                      |
| 2010   | 116.1 (15)   | 86.2 (6)  | 3rd                                      |
| 2016<br>2015<br>2014<br>2013<br>2012<br>2011 | 120.4 (5)<br>119.3 (5)<br>117.6 (10)<br>108.8 (42)<br>122.9 (2)<br>118.1 (7) | 98.0 (53)<br>86.5 (2)<br>96.9 (41)<br>99.1 (129)<br>88.2 (9)<br>90.4 (15) | 6th<br>1st<br>11th<br>42nd<br>1st<br>6th |

numbers through April 2

#### **Bounce Back**

The Wildcats don't lose very often during the John Calipari era, but when they do, they almost always bounce back. UK is 44-12 under Calipari following a loss.

The Wildcats have only lost back-to-back games 12 times during the Calipari era with three of those losses having come during a four-game losing streak from Feb. 3-14, 2018. That was the first four-game losing streak under Calipari.

Previously, the last time UK lost four games in a row was in February 2009, when the Wildcats dropped four straight games to end the regular season. It's the first time Calipari had lost four straight since the end of the 2004-05 season at Memphis.

#### Scoring Droughts

A common occurrence for the Wildcats during their four-game skid from Feb. 3-14 was five-minute scoring droughts without a field goal. Kentucky had one drought in each of the those four games that essentially cost the Wildcats a win. The first three in that stretch were droughts that put UK in too deep of a hole to climb out of. The last, at Auburn, closed out the game and allowed the Tigers to pull away. Kentucky had 13 such games in which the team failed to score a

field goal at least once over a five-minute stretch. The Wildcats were 5-8 in such games with wins over Utah Valley, Troy, Georgia, Texas A&M and at No. 7/7 West Virginia. In addition to the four-game losing streak, UK also suffered droughts at Tennessee and in back-to-back games against Florida and over the final six minutes at South Carolina.

No surprise, during Kentucky's bounce-back four-game winning streak there were no such scoring droughts. However, a more than eight-mintue field-goal drought vs. Kansas State in the NCAA Tournament was too much for the Wildcats to overcome.

#### S-E-C! S-E-C! S-E-C!

Kentucky has the unquestionable reputation as the league's gold standard. Since the SEC's inception in 1932-33, the Wildcats have been the most dominant team in the league, recording a 982-278 mark (.779) in regular-season conference play. Only two other teams have won more than 700 regular-season SEC games (Alabama and Tennessee), and no other team has a better winning percentage.

- Kentucky has averaged 11.6 wins and only 3.3 losses per season in 85 seasons in the SEC
- UK has won 48 SEC titles and 31 SEC Tournament championships
- The Wildcats have won 16 of the last 26 SEC Tournament titles
- Kentucky has won at least a share of five of the last nine SEC regular-season championships under head coach John Calipari
- UK has played in the championship game of the SEC Tournament



| Points            | Per Poss | ession   |
|-------------------|----------|----------|
| iame              | Off. PPP | Def. PPP |
| JTAH VALLEY       | 1.03     | 0.89     |
| ERMONT            | 1.09     | 1.03     |
| s. Kansas         | 0.87     | 0.93     |
| TSU               | 1.07     | 0.84     |
| ROY               | 0.99     | 0.87     |
| ORT WAYNE         | 1.23     | 0.96     |
| IIC               | 1.32     | 0.90     |
| IARVARD           | 1.08     | 0.96     |
| s. Monmouth       | 1.19     | 0.97     |
| IRGINIA TECH      | 1.22     | 1.13     |
| s. UCLA           | 1.04     | 1.15     |
| OUISVILLE         | 1.22     | 0.82     |
| EORGIA            | 0.97     | 0.90     |
| t LSU             | 1.04     | 1.00     |
| t Tennessee       | 0.97     | 1.13     |
| EXAS A&M          | 1.14     | 1.12     |
| t Vanderbilt      | 1.17     | 1.06     |
| t South Carolina  | 0.91     | 1.01     |
| LORIDA            | 0.90     | 0.93     |
| MISSISSIPPI STATE | 1.08     | 0.90     |
| t West Virginia   | 1.26     | 1.15     |
| 'ANDERBILT        | 1.11     | 1.08     |
| t Missouri        | 0.86     | 0.99     |
| ENNESSEE          | 0.92     | 0.95     |
| t Texas A&M       | 1.00     | 1.15     |
| t Auburn          | 0.93     | 1.07     |
| LABAMA            | 1.16     | 1.01     |
| t Arkansas        | 1.24     | 1.03     |
| MISSOURI          | 1.34     | 1.02     |
| DLE MISS          | 1.22     | 0.99     |
| t Florida         | 1.03     | 1.23     |
| s. Georgia        | 1.07     | 0.84     |
| s. Alabama        | 1.34     | 0.98     |
| s. Florida        | 1.24     | 1.16     |
| s. Davidson       | 1.11     | 1.04     |
| s. Buffalo        | 1.28     | 1.01     |
|                   | 1.20     | 1.01     |

#### **Overall**

Kentucky offensive high - 1.34 vs. Missouri, vs. Alabama

Kentucky offensive low - 0.86 at Missouri Kentucky SEC offensive high - 1.34 vs. Missouri Kentucky SEC offensive low - 0.86 at Missouri Kentucky postseason high - 1.34 vs. Alabama Kentucky postseason low - 0.91 vs. Kansas State

Opponent offensive high - 1.23 at Florida
Opponent offensive low - 0.82 vs. Louisville
Opponent SEC offensive high - 1.23 at Florida
Opponent SEC offensive low - 0.90 vs. Georgia, Mississippi St.
Opponent postseason high - 1.16 vs. Tennessee
Opponent postseason low - 0.84 vs. Georgia

in eight of Calipari's nine seasons, winning the tournament six times, including each of the last four

- The SEC won the Big 12/SEC Challenge for the first time with a 6-4 margin in 2018
- Eight teams made the 2018 NCAA Tournament field, the second most of any league in the country and a new conference record. The league went 8-8

#### **Cats Deliver the Knockout Punch**

UK is 233-5 (.979) in the John Calipari era when leading by at least 10 points at any time in the contest.

When Kentucky failed to put away South Carolina on Jan. 16 after leading by as many as 14 points in the second half, it was the first time the Wildcats let a double-digit lead wind up in a loss since losing two such games in the 2015-16 campaign.

Kentucky also blew two double-digit leads during the 2012-13 season. Four of the five losses have been to conference opponents. Perhaps most impressive of all is that 70.2 percent of games Calipari has coached in at Kentucky have produced 10-point leads at some point during the game for UK. The Wildcats have led by 10 points or more in a whopping 84.7 percent of Calipari's 275 career wins at Kentucky.

#### Cats Didn't Count on the Long Ball

There's an old expression in basketball that's been around since the 3-point line came into existence: Live by the 3, die by the 3. With as little as Kentucky shot it from behind the arc this season, UK did neither. As a matter of fact, Kentucky took the fewest number of 3-point shots in the John Calipari era.

UK attempted a 3-point shot on just 25.8 percent of its total field-goal attempts, the lowest of the Calipari era. That ranked 344th out of 351 teams in the country, according to KenPom.com.

Kentucky's program record low for percentage of 3-point attempts is 13.7 percent in 1987-88, just the second year of existence for the 3-point shot. Only one other team (1988-89) had a rate less than 20 percent at 16.9 percent.

UK's rate was the lowest since Kentucky attempted a 3-pointer on 27.2 percent of its attempts during the 1995-96 season. That same team holds the program record for the best 3-point field-goal percent with a 39.7 rate.

Not only did UK shoot fewer 3-pointers than just about anyone else, the Wildcats relied on it less than most teams. Kentucky relied on just 20.6 percent of its points from 3-pointers, ranked 344th out of 351 teams, according to KenPom.com.

Having said all that, Kentucky filled it up from behind the arc late in the season. UK failed to make a 3-pointer against Davidson, but the Wildcats made seven or more 3-pointers in six of the last 10 outings -- including a season-best 12 vs. Alabama in the Southeastern Conference Tournament -- and made 42.6 percent from behind the arc during that time frame.

Here's a look at UK's percentages of 3-point attempts and 3-point field-goal percentages in the Calipari era:

| Year     | Pct. of FG Atts. from 3 | 3-Point FG Pct. | Pct. of Points from 3s |
|----------|-------------------------|-----------------|------------------------|
| 2009-10: | .313                    | .331 (lowest)   | .230                   |
| 2010-11: | .324 (highest)          | .397 (highest)  | .296 (highest)         |
| 2011-12: | .265                    | .378            | .218                   |
| 2012-13: | .293                    | .346            | .230                   |
| 2013-14: | .276                    | .332            | .204 (lowest)          |
| 2014-15: | .271                    | .349            | .271                   |
| 2015-16: | .310                    | .366            | .256                   |
| 2016-17: | .316                    | .353            | .248                   |
| 2017-18: | .258 (lowest)           | .357            | .206                   |

#### Historic 3-Pointer Streak Ends in Win over Davidson

Kentucky entered the 2018 NCAA Tournament having made a least one 3-pointer in a nation-leading 1,047 straight games. With an 0-for-6 performance from behind the arc in a 78-73 opening-round win over Davidson, the historic streak came to an end.

The Wildcats had hit at least one 3-pointer for nearly 30 consecutive years dating back to Nov. 28, 1988, vs. California. Previously, UK's last game without a 3 came against Seton Hall on Nov. 26, 1988. UK was 807-240 during the streak.

Since the inception of the 3-pointer beginning in the 1986-87 season, UK's win over Davidson marked the first time in program history the team won a game without making at least one 3-pointer.

Kentucký and UNLV went back and forth all season long last year for the claim of having the longest active streak of consecutive games with a made 3-pointer. Fittingly, both schools reached a historic milestone -- 1,000 straight games -- within a few hours of each other.

UK just beat out the Runnin' Rebels by mere hours, becoming the first school ever to hit a 3-pointer in 1,000 straight games with a trey at Alabama on Feb. 11, 2017. Malik Monk, UK's leader in 3-point field goals last season, got the Wildcats to 1,000 straight games with a 3-pointer from the right wing with 15:26 to go in the first half. UNLV would match it later in the day.

Kentucky passed UNLV for the nation's longest active streak of consecutive games with a made 3-pointer in its final game of 2015-16.

#### Washington, Gabriel Came on Strong Down the Stretch

Kentucky's late-season surge coincided with the improved play of PJ Washington and Wenyen Gabriel.

Starting with a six-game stretch where he came off the bench, Washington played inspired basketball. He averaged 12.9 points and 6.8 rebounds over his final 12 games. In the prior 25 he was averaging 9.8 points and 5.2 boards per game. He scored in double figures in all but one game, in the SEC Tournament championship in which he was in foul trouble.

In the six games Washington was coming off the bench, Wenyen Gabriel was starting in his place. When John Calipari went back to Washington in the starting lineup, it didn't affect Gabriel's confidence one bit.

During the SEC Tournament run, Gabriel averaged 13.7 points and made a team-best 11 of 15 treys, including a 7-for-7 performance in the semifinals vs. Alabama. The seven made 3-pointers was a school record in the SEC Tournament and the most made 3-pointers in school history without a miss in any game.

In the win over Buffalo, Gabriel posted his first double-double of the season and second of his career with 16 points and 12 rebounds.

Gabriel made 56.7 percent (17 of 30) from 3-point range over the final eight games.

#### The Rebound Went to Jarred

Jarred Vanderbilt was on the roster all season, but his presence in the lineup felt like a midseason addition when the freshman forward returned from a left foot injury. The injury kept him out of the first 17 games of the season.

Vanderbilt made his debut at South Carolina after suffering the injury in late September. He made an immediate impact by

Vanderbilt made his debut at South Carolina after suffering the injury in late September. He made an immediate impact by leading the Wildcats in rebounding with 7.9 boards per game despite averaging just 17.0 minutes. He grabbed 10 or more boards five times in just 17 games, including 11 rebounds in 11 minutes in the comeback win at No. 7/7 West Virginia. He snagged a season-high 15 boards in the win over Missouri. Overall he averaged a rebound once every 2.16 minutes of play (more on that below).

Head coach John Calipari pointed to Vanderbilt's play as the difference-maker in a win over Alabama to help snap a four-game losing streak. Vanderbilt, according to Calipari is a "beast." The energy-playmaking forward provided a career-high 11 points and a game-high nine rebounds in the win. He followed it up with the same stat line in the road win at Arkansas and then turned in his first career double-double with 11 points and 15 boards against Missouri.

His ratio of rebounds per minutes played ended as the best single-season ratio in school history (minimum 100 minutes played, with minutes statistics available since the 1962-63 season).

| Player (season)             | Minutes | Rebounds | Ratio* |
|-----------------------------|---------|----------|--------|
| Jarred Vanderbilt (2017-18) | 238     | 110      | 2.16   |
| DeMarcus Cousins (2009-10)  | 893     | 375      | 2 38   |



## NOTES

| Dan Issel (1967-68)      | 836  | 328 | 2.55 |
|--------------------------|------|-----|------|
| Jim Andrews (1970-71)    | 306  | 120 | 2.55 |
| John Adams (1962-63)     | 239  | 91  | 2.63 |
| Jim Andrews (1972-73)    | 936  | 348 | 2.69 |
| Mark Soderberg (1970-71) | 129  | 47  | 2.74 |
| Dan Issel (1968-69)      | 1063 | 381 | 2.79 |
| Dan Issel (1969-70)      | 1044 | 369 | 2.83 |
| Rick Robey (1974-75)     | 616  | 214 | 2.88 |
| Tom Payne (1970-71)      | 816  | 283 | 2.88 |

<sup>\*</sup>One rebound per minutes played

#### **Big-Game Cal, Cats**

John Calipari's teams aren't just good against the best teams in the country, they're great. Not only does Kentucky have a 52-26 record (.667) vs. Associated Press Top 25 teams,

UK is 5-3 when both teams are ranked in the AP top five under Calipari.
All-time, Calipari is 11-7 when both teams are ranked in the AP top five. When both teams are ranked in the AP Top 25, Calipari's all-time record is 75-49, including a 45-21 mark at Kentucky. When both are ranked in the top 10 he has a 24-15 record, including 13-8 at UK.

#### **Taking Care of Business**

Kentucky's 52-26 record vs. opponents ranked in the Associated Press Top 25 in John Calipari's tenure is impressive, but the Wildcats' ability to beat all-comers can't be overlooked. Under Calipari, UK is 223-38 vs. unranked competition, an .854 winning percentage.

#### Hold Them to 55 Points and 40 Percent from the Field

Defense has always been a recipe for success for the Wildcats under John Calipari. The special ingredient: 55 points. UK is a perfect 64-0 under Calipari when holding the opponent to 55 points or fewer. The Wildcats are 152-7 under Calipari when limiting the opponent to 63 points or less. Kentucky's 61-59 loss to Tennessee on Feb. 6 snapped a 60-game winning streak when holding the opponent to 63 or less.

Kentucky has also fared well when it keeps its opponents to less than a 40-percent fieldgoal clip from the floor. UK is 164-15 against opponents under Calipari when its field-goal percentage is 40 percent or lower. UK was 16-5 in such games this season and held six straight opponents in the postseason to less than 40 percent.

#### **Next Man Up**

The Wildcats dealt with plenty of injuries in 2017-18.

- Jarred Vanderbilt missed the first 17 games of the season with a left foot injury he sustained during the preseason. He suffered a left leg injury in practice the week of the Southeastern Conference Tournament. He missed the SEC Tournament and UK's three NCAA Tournament games
- Quade Green missed three games (Vanderbilt, Texas A&M and South Carolina) with
- Tai Wynyard's last game was Dec. 31 because of a back injury
- Jemarl Baker underwent left knee surgery on Oct. 27 and did not appear in a game

#### Comeback Cats

Kentucky came back from double-digit deficits in victories at West Virginia and against Vanderbilt. It was the first time that's happened since the Wildcats rallied from three straight double-figure holes vs. Florida, Vanderbilt and Texas A&M to end the 2016-17 regular season.

Both comeback victories were impressive in their own right. The one vs. Vanderbilt, saw the Wildcats rally back, fall behind again, get behind by five points with 40 seconds, and pull off a stunning late charge to force overtime and eventually win it.

The victory vs. West Virginia was impressive considering the circumstances. UK trailed by as many as 17 in the second half in one of the most hostile environments in college basketball. All the Wildcats did after intermission was outscore West Virginia 50-28 in the second half en route to one of the biggest comebacks in program history.

- It was the first 17-point or more deficit UK overcame since trailing by 19 vs. Vanderbilt on Feb. 28, 2017
- It was the largest deficit overcome of a top-10 opponent since trailing No. 3 Duke by 18 points on March 22, 1998, in the NCAA Tournament South Regional finals
   Kentucky's comeback from a 15-point halftime deficit was the third-largest halftime
- comeback in school history. UK rallied from a 16-point halftime deficit at LSU on Feb. 15, 1994, for a 99-95 victory in what's known as the Mardi Gras Miracle. The Wildcats also rallied from a 16-point halftime deficit at No. 13 Louisville on Dec. 18, 2004
- The five biggest halftime comebacks in school history have all been on the road
- UK also rallied from an 11-point hole to start the game at Arkansas

#### Best in the Bluegrass

Kentucky has been dominant against teams in the state under John Calipari. UK is 16-2 against in-state foes with Calipari at the helm.

The mark also includes a 9-2 mark vs. Louisville. Two of the victories over the Cardinals came in postseason play. UK had its four-game winning streak snapped in 2016-17 but has won all five meetings played in Rupp Arena, including a 29-point blowout this season, the third-biggest margin of victory in the history of the series. Louisville's two wins have come by a combined six points.

Here's a list of the meetings between the state's two premier programs since Calipari took over at UK:

- Jan. 2, 2010 UK won 71-62 at Rupp Arena
- Dec. 31, 2010 UK won 78-63 at KFC YUM! Center
- Dec. 31, 2011 UK won 69-62 at Rupp Arena
- March 31, 2012 UK won 69-61 at the Superdome (NCAA Final Four in New Orleans)
   Dec. 29, 2012 Louisville won 80-77 at KFC YUM! Center
- Dec. 28, 2013 UK won 73-66 at Rupp Arena
- March 28, 2014 UK won 74-69 at Lucas Oil Stadium (NCAA Sweet 16 in Indianapolis)
- Dec. 27, 2014 UK won 58-50 at KFC YUM! Center
- Dec. 26, 2015 UK won 75-73 at Rupp Arena
- Dec. 21, 2016 Louisville won 73-70 at KFC YUM! Center
- Dec. 29, 2017 UK won 90-61 at Rupp Arena

#### **Recruit and Reload**

With everything the Wildcats lost last season to the professional ranks and graduation, UK reloaded with a historic recruiting class.

The Recruiting Services Consensus Index, which tallies major recruiting rankings and plugs them into a formula to calculate a consensus ranking, not only rated UK's 2017 class

With 582 points in its recruiting calculations, this 2017 Kentucky group beat out another Wildcat class – the 2013 haul – to claim the title as the best recruiting class ever. That 2013 group had 557 points and consisted of Julius Randle, Andrew Harrison, Aaron Harrison, Dakari Johnson, James Young, Marcus Lee and Derek Willis. The RSCI rankings began in 1998.

The 2017 class consists of Kevin Knox (No. 10), Jarred Vanderbilt (No. 13), PJ Washington (No. 14), Nick Richards (No. 18), Quade Green (No. 23), Shai Gilgeous-Alexander (No. 30), Hamidou Diallo (No. 46) and Jemarl Baker (No. 72).

The RSCI includes individual player rankings from all of the major recruiting services, which this season featured Rivals, Scout, 247Sports and longtime recruiting analyst Van Coleman. The RSCI formula uses each of those services' rankings (only the top 100) players to assign a point value to each recruit. Using the point totals for all the five major services, it then adds the totals for all players in a class for the team's final score.

If all five RSCI sources had counted Diallo with the 2017 class, the Wildcats' score would have been closer to 630, according to the site.

UK has ranked No. 1 in the RSCI in seven of Calipari's nine classes at Kentucky.

#### **Pulliam Named to SEC Community Service Team**

Kentucky redshirt junior guard Dillon Pulliam was named to the Southeastern Conference's Men's Basketball Community Service team. Pulliam was UK's representative on the 14-man team that honors players' exemplary service to their communities.

It marked the 20th year for the SEC Community Service Team for men's basketball. All 21 league-sponsored sports have had a Community Service Team since 2004. The team honors student-athletes beyond the field for their on-going efforts in the community.

Pulliam has been a mainstay in the community since his arrival on campus in 2015. He spent countless hours serving in any capacity he can. The Cynthiana, Kentucky, native spent his summer break serving on a mission trip to Belize in August of 2017.

Pulliam has delivered gifts, served dinner and sang Christmas carols to families in the Lexington community every holiday season in his three years at Kentucky. He is an annual participant in UK's Back Pack Program with God's Pantry to help pack and distribute lunches to students across the city. During the God's Pantry delivery over the years, he has played kickball and other activities with students.

In September, Pulliam and his teammates helped raise more than \$1 million along with the Red Cross in a Hurricane Harvey tel-e-thon.

Other initiatives he's been a part of include: serving Thanksgiving lunch at the Salvation Army and serving as a guest speaker at local elementary schools.

#### Docu-Series on 2017-18 Team Available on Facebook Watch

Fans got an unprecedented view into the inner workings of the program with a sports docu-series that began airing Feb. 17 on Facebook Watch.

"Inside the Madness: University of Kentucky Basketball" was a 10-episode series that

#### 2017-18 Lineup Comparison

A breakdown of Kentucky's most used lineups, including a breakdown of each lineup's +/- statistics:

| Most Frequent Lineups                                       | <b>Total Minutes</b> | <b>Points For</b> | <b>Points Against</b> | +/- | +/- per 40 min. |
|---|----------------------|-------------------|-----------------------|-----|-----------------|
| Knox, Gilgeous-Alexander, Washington, Gabriel, Green        | 120:07               | 245               | 200                   | +45 | +14.99          |
| Diallo, Richards, Knox, Gilgeous-Alexander, Washington      | 116:48               | 207               | 214                   | -7  | -2.40           |
| Diallo, Knox, Gilgeous-Alexander, Washington, Gabriel       | 95:04                | 208               | 151                   | +57 | +23.98          |
| Diallo, Richards, Knox, Washington, Green                   | 84:58                | 173               | 164                   | +9  | +4.24           |
| Diallo, Richards, Knox, Gilgeous-Alexander, Gabriel         | 74:47                | 145               | 115                   | +30 | +16.05          |
| Diallo, Knox, Gilgeous-Alexander, Washington, Killeya-Jones | 65:27                | 104               | 124                   | -20 | -12.22          |
| Richards, Knox, Gilgeous-Alexander, Washington, Green       | 60:59                | 100               | 114                   | -14 | -9.18           |
| Knox, Gilgeous-Alexander, Gabriel, Green, Killeya-Jones     | 59:24                | 94                | 116                   | -22 | -14.81          |
| Diallo, Knox, Gilgeous-Alexander, Gabriel, Killeya-Jones    | 52:35                | 110               | 77                    | +33 | +25.10          |
| Knox, Gilgeous-Alexander, Washington, Green, Vanderbilt     | 45:20                | 112               | 100                   | +12 | +10.59          |





showcased an intimate portrait of the winningest program in college basketball history. From the executive producers of Showtime's "A Season With," the series went behind the scenes to not only explore the action on the court, but also the lives of student-athletes and the social responsibility that comes from being in the national spotlight.

Replays of the show can be found on the Inside the Madness: Kentucky Basketball show page on Facebook Watch.

#### International Cats

The Wildcats were well represented in international basketball last summer.

Hamidou Diallo, PJ Washington, Tai Wynyard and John Calipari all were part of the 2017 FIBA World Cup in Cairo. Sacha Killeya-Jones and Brad Calipari also traveled abroad to play basketball. Diallo and Washington, coached by John Calipari, captured a bronze medal for Team USA, while Wynyard was the star for the New Zealand Junior Tall Blacks.

Washington led Team USA in scoring at 12.9 points per game and added 5.1 rebounds and 2.2 assists. Diallo contributed 10.9 points, 3.9 rebounds, 2.3 assists and 1.1 steals per game. Wynyard led the Junior Tall Blacks in scoring at 14.3 points per game and rebounding with 9.3 boards per outing.

Kevin Knox made the final 16 cuts for Team USA before the roster was trimmed to 12, but he pulled his name from contention after suffering a minor hamstring injury. Shai Gilgeous-Alexander declined an invite to join the Canadian national team for its training camp.

Meanwhile, Killeya-Jones attended Great Britain's national training camp in August to compete for a spot on Great Britain's FIBA EuroBasket 2017 team, while Brad Calipari went on an international basketball trip with Global Sports Academy to Croatia. He averaged 14.3 points, 6.5 assists and 3.3 rebounds in four games.

#### Calipari Inks Three for 2018 During Fall Signing Period

In what's become somewhat of a fall tradition in college basketball and a celebration of riches in the Big Blue Nation, the Kentucky men's basketball team begun building one of the strongest recruiting classes in the country, signing three of the nation's top players during the early fall signing period.

Highly rated prospects Tyler Herro, Keldon Johnson and Immanuel Quickley all inked national letters of intent with UK in the fall signing period. All three players are consensus four- or five-star prospects and all are ranked in the top 50 by the major national recruiting services.

Kentucky is expected to add to its class by the completion of the spring signing period. UK cannot comment on prospective student-athletes until they've signed official paperwork with the university.

Once all the pieces are complete, national analysts once again believe UK's class will be one of the top hauls for 2018.

In every season in the John Calipari era, the Wildcats have signed a top-three recruiting class according to the Recruiting Services Consensus Index, which tallies major recruiting rankings and plugs them into a formula to calculate a consensus ranking.

- Tyler Herro At 6-foot-5, Herro has length, and now listed at 195 pounds by 247Sports, he's quickly adding muscle to his frame. The shooting guard out of Whitnall High School in Greenfield, Wisconsin, had a spectacular if not overlooked senior season, averaging 32.9 points, 7.8 rebounds, 4.0 assists for Whitnall, shooting 43.5 percent from 3-point range. He scored 40 or more points in eight games this season. The top-ranked player out of Wisconsin, Herro is considered one of the top shooting guards in the 2018 class. A consensus four-star recruit, Herro is ranked as high as No. 28 in ESPN's rankings, No. 34 by Rivals and No. 36 by 247Sports. Herro was one of 54 players selected for the USA Basketball Junior National Team minicamp in October and played in the Jordan Brand Classic and Nike Hoop Summit
- Keldon Johnson A 6-6 shooting guard out of Oak Hill Academy in Mouth of Wilson, Virginia, Johnson is a consensus five-star player and one of the best in the class of 2018. A native of South Hill, Virginia, he previously played for Huntington Prep in Huntington, West Virginia, before transferring to Oak Hill for the 2017-18 season. Johnson is ranked as high as the No. 7 overall prospect by ESPN. 247Sports ranks him as the nation's No. 13 overall player, while Rivals has him at No. 16. Johnson led Oak Hill Academy to a 42-1 overall record and averaged 22.1 points, 7.2 rebounds and 4.5 assists per game during his senior campaign. Like Herro, he was one of 54 players selected for the USA Basketball Junior National Team minicamp in October. He was tabbed to the Naismith Trophy High School All-America Second Team in March and a member of the All-USA Boys Basketball All-America Second Team. He was selected for the McDonald's All American Game, Jordan Brand Classic and the Nike Hoop Summit
- Immanuel Quickley A 6-4 guard out of the John Carroll School in Bel Air, Maryland, Quickley is a consensus five-star prospect. Considered a consensus top-five player at his position, he's ranked as high as No. 17 by 2475ports, No. 20 by Rivals and No. 23 by ESPN. Quickley battled some injuries during his senior season but led his school to a conference championship while averaging 20 points, six rebounds and six assists per game. He scored 30 or more in five games, 20 or more in 14 games and finished with eight double-doubles in his junior season. Quickley was a member of the 2017 USA Men's U19 World Cup Team that competed in Cairo. Playing under Calipari, Quickley averaged 6.7 points and 2.4 assists in 18.3 minutes per game. He was named the Baltimore Sun Metro Player of the Year in 2016. He was selected for the McDonald's All American Game and the Allen Iverson Roundball Classic

#### Wildcats Selected for High School All-America Games

The Kentucky men's basketball team's 2018 recruiting class was well represented during the 2018 all-star games. The McDonald's All American Game, which took place March 28 at the United Center in Chicago, featured UK signees Keldon Johnson and Immanuel Quickley. The Jordan Brand Classic and Nike Hoop Summit had Johnson and Tyler Herro, and Quickley played in the Allen Iverson Roundball Classic.

With the selections of Johnson and Quickley, UK has signed 32 players during the John Calipari era who have been named to the McDonald's All American Game, more than any other school in the country during that time period. Multiple players from each signing class have been tabbed McDonald's All Americans during the Calipari era, including five in the 2013 and 2017 classes. Kentucky cannot comment on prospective student-athletes until they've signed official paperwork with the university.

Kentucky has signed 64 McDonald's All Americans since the team began in 1977, including 2017-18 Wildcats Sacha Killeya-Jones (2016), Quade Green, (2017), Kevin Knox (2017), Nick Richards (2017), Jarred Vanderbilt (2017) and PJ Washington (2017).

Johnson and Herro were among 25 players selected for the Jordan Brand Classic. The annual game, featuring some of the best high school talent in the country, took place April at the Barclays Center in Brooklyn, New York.

UK has had multiple players compete in every Jordan Brand Classic during the Calipari era, including six in 2013. Since Calipari's arrival, 35 total players have been selected for the Jordan Brand Classic game. All told, 40 Wildcats have played in the game.

Kentucky has had multiple players compete in every Nike Hoop Summit during the Cali-

pari era. Since Calipari's arrival, 28 total players have been selected for the Nike Hoop Summit. That game took place April 13 in Portland.

Among the highlights in the games:

- Johnson, tabbed as one of the standout performers in the practices leading up to the game because of his competitiveness, totaled eight points, three rebounds, two blocks and a steal in 20 minutes at the McDonald's All American Game. He also came up with a key charge and key block late
- Quickley won the Three-Point Contest at the McDonald's All American Game
- · Herro posted 13 points, five rebounds, five assists and three steals in 20 minutes at the Jordan Brand Classic

#### UK Tops Nation with 27 Players on NBA Opening-Day Rosters

Kentucky's unprecedented success with helping players reach the NBA has surpassed a new level of extreme. At the start of the 2017-18 NBA season, a whopping 27 players on NBA opening-day rosters played and finished their college basketball careers at the University of Kentucky, the nation's most prolific NBA player-producing program in the country. UK's 27 players are once again far and away the most of any college basketball program. Duke was second with 20 former players and North Carolina and Kansas each had 16 on opening-day rosters.

Of the 489 players in the NBA to start the 2017-18 season, more than 5.5 percent played and

finished their college basketball careers at UK. Seven NBA teams feature multiple Wildcats.
All told, UK's 27 players represented on 15 of the league's 30 teams. Of the 27 Wildcats on an opening-day NBA roster, head coach John Calipari has coached 25 of them. With Tyreke Evans (Memphis Grizzlies) and Derrick Rose (Cleveland Cavaliers), who played for Calipari at Memphis, Calipari has coached 27 players on 2017-18 opening-day rosters, the most of any coach.

The Wildcats also have a handful of players on the doorstep of the league in the NBA G-League, including Aaron Harrison, Mychal Mulder, Marquis Teague, Derek Willis and James Young, and several others playing professionally internationally. Harrison, Teague and Young all recevied call-ups for NBA action this season.

Kentucky has experienced unprecedented success at putting players in the NBA under Calipari. In the eight seasons of the Calipari era, 31 players have been selected in the NBA Draft, more than any other school. Included in the recent run are 24 first-round picks, three No. 1 overall selections (Anthony Davis, Karl-Anthony Towns and John Wall), seven top-five picks and 17 lottery selections.

Using figures compiled by basketball-reference.com and spotrac.com, Calipari-coached players only (which includes Rose and Evans but not Jodie Meeks or Rajon Rondo) have amassed nearly \$1.5 billion in career NBA contracts (\$1.455 billion). In the eight seasons Calipari has been the head coach at Kentucky, his players have totaled more than \$1.09 billion in NBA contracts.

In just the 2017-18 season alone, UK players are slated to make more than \$178 million. Calipari-coached players only (which includes Rose and Evans but not Meeks or Rondo) will make more than \$177 million.

UK's growing NBA contingent enjoyed an historic 2017-18 season:

- According to Basketball Reference, Davis is the only player since 1983-84 to post 95-plus points and 50-plus rebounds in the first three games of a season
- DeMarcus Cousins returned to Sacramento, his former team, for the first time by recording 41 points, 23 rebounds and six assists. It was the first time a player scored at least 40 points, grabbed at least 20 rebounds and dished out at least five assists since Chris Webber did it on Jan. 5, 2001. According to NBA.com/stats, he was the first player with at least 40 points, at least 20 rebounds and at least six assists on 50-percent shooting since Bob McAdoo did it on Jan. 15, 1976
- Malik Monk became the first Charlotte rookie to score 25 or more points in a game since Michael Kidd-Gilchrist in December of 2012 when he netted 25 on Nov. 1
- Towns recorded his 122th double-double of his career in his 175th career game. According to Timberwolves public relations, in the past 35 years, only Shaquille O'Neal, Tim Duncan and David Robinson have recorded more double-doubles in their first 175 games • James Young, then playing in the NBA G-League, recorded back-to-back 40-point games in November
- Cousins (Oct. 30), Towns (Nov. 20) and Davis (Nov. 27) have all won NBA Player of the Week
- Cousins became the first player this season to record 500 points and 250 rebounds
- On Nov. 28, Towns recorded his 27th career game with at least 20 points and 15 rebounds. According to ESPN Stats & Info, only Davis has more since 2015-16
- Booker scored 46 points in a win over the Philadelphia 76ers on Dec. 4 for his 10th 30-point game of the season. Only LeBron James reached 10 30-point games faster than Booker in 2017-18
- On Nov. 6, Booker became the fourth-youngest player to score 3,000 career points,
- behind only James, Kevin Durant and Carmelo Anthony

  Cousins recorded 40 points and 22 rebounds on Dec. 6 vs. Denver. According to NBA. com/stats, he's the first player with multiple 40-point, 20-rebound games in a season since Patrick Ewing had two such games in 1989-90. Add in his four blocks that game and he became the first player to record 40 points, 20 rebounds and four blocks in a game since Hakeem Olajuwon in March 1989
- With Rondo's triple-double on Dec. 11, Rondo and Cousins marked the first time in Pelicans franchise history teammates posted triple-doubles in the same season
- Enes Kanter became the fifth player and first since Bob Lanier in 1971 to have at least 30 points and 20 rebounds in a game on Christmas Day when he had 31 points and 22 boards vs. the 76ers
- Rondo set a Pelicans franchise record with 25 assists on Dec. 27 in a win over the Nets. He became the first player with 25 assists in an NBA game since Jason Kidd (1996), according to NBA.com/stats. He's one of only seven players to ever dish out 25 or more



## NOTES

assists and the only player to do it in 30 minutes or less of action, according to ESPN

- Davis recorded a 48-point, 17-rebound game on Jan. 14 followed by a 45-point, 16-rebound effort on Jan. 16. According to SportsCenter, he's just the third player in NBA history with back-to-back games of at least 45 points and at least 15 rebounds. Davis has done it twice (he did it in 2016-17 as well)
- Cousins posted a monster stat line of 44 points, 24 rebounds and 10 assissts game on Jan. 22 in a win over Chicago. Cousins became just the fifth NBA player and first since Hall of Famer Kareem Abdul-Jabbar in 1972 to have as many as 40 points, 20 rebounds and 10 assists in a game, according to the Elias Sports Bureau
- Cousins suffered a ruptured Achilles tendon on Jan. 26. He was averaging 25.2 points,
   12.9 rebounds and 5.4 assists per game. According to ESPN Stats and Info, over the last 50 seasons, only four players averaged at least 25 points, 10 rebounds, and five assists per game for an entire season. All four of those players won the league's MVP award
- Kanter had 20 points, 20 rebounds, and five assists in a Knicks win on Feb. 1. The last Knicks player with that many points, rebounds and assists in a Knicks win was Jerry Lucas
- Davis scored 43 points on Feb. 2 to become the Pelicans' all-time scoring leader, passing David West. Davis became the all-time leading scorer for New Orleans in 380 regular season games. West, the former all-time leading scorer for the franchise at 8,690 points, did it in 530 regular season games
- On Feb. 10, Davis notched his second career game with 40 points, 15 rebounds and five steals. Over the last 30 seasons, the rest of the NBA has two such games combined
- With another 40-point, 15-rebound game on Feb. 14, Davis has the second-most 40-15 games (11) in the last 35 years, behind only Shaquille O'Neal (19), according to ESPN Stats & Info
- At NBA All-Star weekend, Booker won the Three-Point Contest with a record score of 28 in the championship round, Towns posted a double-double (17 points and 10 rebounds) in the All-Star Game and Jamal Murray scored 21 points in the Rising Stars Challenge
- Towns had an NBA-leading 51 double-doubles heading into the All-Star break. Per EliasSports, that tied Kevin Love (2010-11) for the most before the All-Star break in NBA history. Towns notched his 53rd of the season on Feb. 25 running his career total to 167. That's the most double-doubles of any player since he entered the league in 2015
- $\bullet$  Davis had 45 points, 17 rebounds, five steals and five blocks on Feb. 22. He's the first player with at least 40 points, 15 rebounds, five steals and five blocks in the same game since the NBA began tracking steals and blocks in 1973-74
- Davis followed that performance up with 53 points, 17 rebounds and five blocks on Feb. 26 to join Bob McAdoo as the only players with 50 points and five blocks since blocks were tracked in 1973-74. It was also his fifth 40-point, 10-rebound game in February, the most over a calendar month in the past 35 years
- According to the Pelicans, Davis joined Moses Malone as the only players in 40 seasons to average more than 35 points and 10 rebounds in a calendar month when he did it in February
- Davis was named the Western Conference Player of the Month on March 1 after averaging 35.0 points, 13.0 rebounds, 2.5 steals and 2.2 blocks a game with the Pelicans earning an 8-3 record in that span.
- On March 3, Booker became the third-youngest player to reach 4,000 career points.

  Only LeBron James and Kevin Durant did it faster
- As of March 4, Booker's 22 3-point games this season are the most for a Suns player since Amar'e Stoudemire had 21 in 2007-08
- Towns moved past Tony Campbell (4,888) into seventh place on the Wolves' all-time scoring list March 1 at Portland

#### Wildcats Also Led Nation with 13 Players in NBA Playoffs

They led the pack in the regular season, so it's of no surprise that Kentucky's NBA Cats are leading the charge into the NBA Playoffs.

After leading the regular season with the most representatives, 13 of UK men's basketball's NBA players continued their 2017-18 seasons into the NBA Playoffs. Kentucky's 13 players, spread across seven teams, tied UCLA for the most in the postseason.

UK started the 2017-18 NBA season with 27 players on opening-day rosters and had 30 players appear on NBA rosters this season, more than any other school.

The New Orleans Pelicans highlight Kentucky's dominance with five former UK players – DeMarcus Cousins, Anthony Davis, DeAndre Liggins, Darius Miller and Rajon Rondo – on their postseason's roster. Also appearing in the playoffs: Bam Adebayo (Miami Heat), Eric Bledsoe (Milwaukee Bucks), Dakari Johnson (Oklahoma City Thunder), Jodie Meeks (Washington Wizards), Patrick Patterson (Oklahoma City Thunder), Alex Poythress (Indiana Pacers), Karl-Anthony Towns (Minnesota Timberwolves) and John Wall (Washington Wizards).

Dwane Casey, who won a national championship as a player at UK in 1978, will lead the Toronto Raptors as head coach into the playoffs as the East's No. 1 seed.

#### Cats Impress at NBA All-Star Weekend

Opp. FG%

.400

.412

Result

Wins

Losses

FG%

.495

.417

Another banner NBA All-Star weekend ended with two solid performances by Karl-Anthony Towns and Anthony Davis in the 2018 NBA All-Star Game. Towns (2015) was one of the top performers in the game with 17 points and 10 rebounds – the only player on Team Stephen with a double-double - while Davis (2012) followed up his 2017 MVP performance with 12 points in 17 minutes.

Towns went 7 for 11 from the floor and led Team Stephen at halftime with 13 points. Davis, making his third career start and donning injured teammate and former UK men's basketball player's DeMarcus Cousins' uniform, went 6 of 9 from the field.

Davis' Team LeBron squad came back for a 148-145 win over Towns' Team Stephen at the Staples Center in Los Angeles. LeBron James, with 29 points, 10 rebounds and eight assists, won MVP honors. Team LeBron was coached by UK 1978 national champion and

.404

256

3-Pt. FG%

current head coach of the Toronto Raptors Dwane Casey.

Cousins (2010) and John Wall (2010) were also selected to the game - Cousins as a starter – but the Wildcats were unable to play due to injuries after their all-star selections.

With the four selections, Kentucky joined UCLA as the only program to have four former players picked in a single NBA All-Star game in the event's history. UCLA achieved the feat in 1983 with Kareem Abdul-Jabbar, Marques Johnson, Kiki Vandeweghe and Jamaal Wilkes on that year's roster.

Jamal Murray (2016) and De'Aaron Fox (2017) tipped off NBA All-Star weekend for the Wildcats in the Mtn Dew Kickstart Rising Stars Challenge on Friday. Murray, the 2017 MVP, posted 21 points, seven assists and six rebounds while Fox represented the Sacramento Kings

with four points and two assists. Murray also participated in Saturday's Skills Challenge.
On Saturday night, Devin Booker (2015) won the JBL Three-Point Contest with a record score of 28 in the championship round. He defeated the Golden State Warriors' Klay Thompson, considered one of the NBA's best 3-point shooters and winner of the 2016 competition.

Booker became the first player from Kentucky to win the JBL Three-Point Contest. Wall and Kenny Walker (1983-86) won the Slam Dunk contests in 2014 and 1989, respectively. Towns won the Skills Challenge in 2016.

In the actual All-Star games, the Wildcats have fared just as well. Davis won the Most Valuable Player award at last year's NBA All-Star Game after Murray took home MVP honors in the Rising Stars Challenge. Adrian "Odie" Smith (1957-58) also won the MVP award in the 1966 game.

Former stars Terrence Jones (2011-12) and Aaron Harrison (2014-15) were selected to represent the G-League All-Stars in the NBA G League International Challenge and performed well against the Mexican National Team on Sunday. Harrison scored a team-hightying 13 points with three 3-pointers and Jones recorded eight points and six rebounds.

It wasn't in Los Angeles at the NBA All-Star Game, but former UK men's basketball player Isaiah Briscoe (2016-17) put on a show in the Estonia/Latvia All-Star Game overseas. Briscoe, who averaged 10.9 points, 5.4 rebounds and 3.7 assists in two seasons with the Wildcats, scored 50 points in the all-star game. He's averaging 17.7 points, 4.0 assists and 3.5 rebounds for Kalev-Cramo after helping the Wildcats to the Elite Eight last season.

#### Success Rate

The Wildcats received an NCAA award in the spring of 2017 for placing in the top 10 percent of all men's basketball teams in the country in the NCAA's annual Academic Progress Rate, UK scored a perfect 1,000.

It's the third straight year the men's basketball team received the award and the fourth time since 2009.

The APR provides a real-time look at a team's academic success by the progress of each student-athlete on scholarship. The APR measures academic eligibility, retention and graduation. The scores are a four-year composite, covering the 2012-13 through 2015-16 school years.

Every Division I sports team across the nation calculates its APR each academic year, similar to a report card. Scholarship student-athletes each semester earn one point for remaining eligible and one point for staying in school or graduating.

UK has received a perfect 1,000 mark in each of the last four single-year APR rates. The NCAA cut score to compete in the 2016-17 postseason is a 930 four-year APR. Teams scoring below 930 can face consequences intended to direct additional focus on academics. Those penalties can include practice restrictions and playing-season reductions

#### Wall Inducted into UK Athletics Hall of Fame

John Wall was inducted into the UK Athletics Hall of Fame as a member of the 2017 class in September.

Wall was the first national player of the year in program history as winner of the Adolph Rupp Trophy. He was named 2010 USBWA National Freshman of the Year, a Consensus First Team All-American, 2010 SEC Player of the Year by Associated Press and SEC Coaches, SEC Freshman of the Year by the AP, First Team All-SEC and SEC Tournament MVP.

Wall led UK to a No. 1 national ranking, SEC regular-season championship and the SEC Tournament championship. He set the single-season assists record with 241 assists (broken in 2016 by Tyler Ulis) and averaged 16.6 points and 6.5 assists. He was the first No. 1 overall NBA Draft pick in UK history. A four-time NBA All-Star through his first seven seasons, he has averaged double-figure scoring every season. Wall was tabbed to the All-NBA Third Team in 2017. He is the Washington franchise career leader in assists and steals.

#### Crawford Tabbed UK's 2018 SEC Legend

Former Kentucky men's basketball star Joe Crawford represented the Wildcats as a member of the 2018 Southeastern Conference Legends at the SEC Tournament in St. Louis.

Past greats from all 14 SEC member institutions were honored at the league tournament March 7-11 at the Scottrade Center. Crawford was honored at halftime of UK's game against Georgia.

Crawford, a four-year letterwinner from 2005-08, is one of the leading scorers in Kentucky's storied program history. With 1,438 career points, Crawford finish his career at No. 19 on UK's all-time scoring list.

An All-SEC Second Team pick in 2008 by the league's coaches, Crawford averaged double-figure scoring in three of his four seasons, including 17.9 points per game in his senior year. He made 40 or more 3-pointers in his final three seasons, including 63 in both his , junior and senior seasons.

In 2005, while Crawford was a freshman, the Wildcats won both the SEC regular-season and tournament crowns. Crawford was considered a fan favorite. He was drafted 58th overall in the second round of the 2008 NBA Draft by the Los Angeles Lakers and played professionally until 2015.

It was the 20th year of the SEC Basketball Legends program.

#### Wins vs. Losses Opp 3-Pt. FG% **Opp PPG** FT% **RPG** APG TOPG BPG SPG PPG .718 39.1 14.4 12.3 5.0 5.8 81.7 69.3 .640 37.5 10.4 14.7 4.2 5.1 65.2 72.5



.293

319

# **KENTUCKY BY THE NUMBERS**

| Date   | Opponent   | Result                                 | Points   | Rebounds   | Blocks   | Steals   | Assists  |
|--|--|--|--|--|--|--|--|
| N.10   | [-/-] UTAH VALLEY  | W, 73-63                               | Diallo - 18^   | Gabriel - 13^  | Two with 3   | Two with 4^  | Two with 4   |
| N.12   | [-/-] VERMONT  | W, 73-69                               | Washington - 17^   | Washington - 10 <sup>^</sup>   | Four with 1 <sup>^</sup>   | GAlexander - 2^  | Green - 4  |
| N.14   | [4/3] Kansas <sup>2</sup>  | L, 65-61                               | Knox - 20^   | Two with 9 <sup>^</sup>  | Washington - 4 <sup>^</sup>  | GAlexander - 3^  | Diallo - 4   |
| N.17   | [-/-] ETSU <sup>3</sup>  | W, 78-61                               | Green - 21^  | Knox - 10^   | Killeya-Jones - 3^   | Two with 2   | GAlexander - 6^  |
| N.20   | [-/-] TROY <sup>3</sup>  | W, 70-62                               | Knox - 17^   | Diallo - 10^   | Gabriel - 2  | Three with 1 <sup>^</sup>  | Washington - 4^  |
| N.22   | [-/-] FORT WAYNE <sup>3</sup>  | W, 86-67                               | Richards - 25^   | Richards - 15^   | Richards - 2^  | GAlexander - 4^  | Green - 5  |
| N.26   | [-/-] UIC⁴   | W, 107-73                              | Knox - 25^   | Green - 6  | Richards - 3^  | GAlexander - 2^  | GAlexander - 6^  |
| D.2  | [-/-] HARVARD  | W, 79-70                               | Knox - 20  | Two with 7^  | Richards - 3^  | Gabriel - 3^   | Green - 5^   |
| D.9  | [-/-] Monmouth <sup>4</sup>  | W, 93-76                               | Diallo - 23^   | Richards - 8^  | Washington - 4^  | Two with 2   | GAlexander - 9^  |
| D.16   | [RV/RV] VIRGINIA TECH  | W, 93-86                               | Knox - 21^   | Gabriel - 9  | Richards - 3^  | Diallo - 3^  | Two with 5   |
| D.23   | [-/-] UCLA <sup>5</sup>  | L, 83-75                               | Diallo - 18  | Two with 6   | Three with 1   | Three with 2   | GAlexander - 5   |
| D.29   | [RV/RV] LOUISVILLE   | W, 90-61                               | GAlexander - 24^   | Three with 7   | Two with 2 <sup>^</sup>  | GAlexander - 3^  | Green - 5^   |
| D.31   | [-/-] GEORGIA*   | W, 66-61                               | G Alexander - 21 <sup>^</sup>  | Two with 10^   | Two with 2 <sup>^</sup>  | GAlexander - 3^  | GAlexander - 4^  |
| J.3  | [-/-] at LSU*  | W, 74-71                               | Two with 18  | Knox - 11^   | Washington - 2^  | Gabriel - 3^   | GAlexander - 4^  |
| J.6  | [23/22] at Tennessee*  | L, 76-65                               | Green - 14   | Richards - 8   | Washington - 2 <sup>^</sup>  | Washington - 3   | GAlexander - 6^  |
| J.9  | [RV/RV] TEXAS A&M*   | W, 74-73                               | Diallo - 18  | GAlexander - 7   | GAlexander - 2^  | Washington - 2 <sup>^</sup>  | GAlexander - 5   |
| J.13   | [-/-] at Vanderbilt*   | W, 74-67                               | GAlexander - 22^   | Gabriel - 9^   | Three with 2^  | Three with 1   | GAlexander - 6^  |
| J.16   | [-/-] at South Carolina*   | L, 76-68                               | Knox - 21  | Knox - 8^  | Five with 1 <sup>^</sup>   | Two with 2   | Vanderbilt - 3   |
| J.20   | [RV/RV] FLORIDA*   | L, 66-64                               | Two with 10  | Richards - 9^  | Richards - 2^  | Four with 1  | GAlexander - 6   |
| J.23   | [-/-] MISSISSIPPI STATE*   | W, 78-65                               | Washington - 22 <sup>^</sup>   | Two with 7   | Two with 2   | Washington - 3 <sup>^</sup>  | GAlexander - 6^  |
| J.27   | [7/7] at West Virginia <sup>6</sup>  | W, 83-76                               | Knox - 34^   | Vanderbilt - 11^   | Gabriel - 3  | Green - 1  | GAlexander - 5   |
| J.30   | [-/-] VANDERBILT*  | W, 83-81 <sup>ot</sup>                 | GAlexander - 30^   | Knox - 8^  | Richards - 2 <sup>^</sup>  | Washington - 2 <sup>^</sup>  | Two with 3   |
| F.3  | [-/-] at Missouri*   | L, 69-60                               | GAlexander - 15  | Vanderbilt - 10^   | Two with 1   | Two with 2 <sup>^</sup>  | GAlexander - 6^  |
| F.6  | [15/14] TENNESSEE*   | L, 61-59                               | Two with 15  | Richards - 8^  | Four with 1  | GAlexander - 2^  | GAlexander - 6^  |
| F.10   | [-/-] at Texas A&M*  | L, 85-74                               | GAlexander - 19^   | Washington - 8   | GAlexander - 2   | GAlexander - 2^  | GAlexander - 8^  |
| F.14   | [10/11] at Auburn*   | L, 76-66                               | Knox - 19^   | Vanderbilt - 10  | Vanderbilt - 2^  | Two with 1   | Two with 3   |
| F.17   | [RV/RV] ALABAMA*   | W, 81-71                               | Washington - 16 <sup>^</sup>   | Vanderbilt - 9^  | Vanderbilt - 2^  | GAlexander - 3 <sup>^</sup>  | Two with 4^  |
| F.20   | [RV/RV] at Arkansas*   | W, 87-72                               | Knox - 23  | Washington - 10^   | Two with 2   | Two with 2   | GAlexander - 7 <sup>^</sup>  |
| F.24   | [RV/NR] MISSOURI*  | W, 87-66                               | Knox - 21  | Vanderbilt - 15^   | Vanderbilt - 3^  | Five with 1  | GAlexander - 8^  |
| F.28   | [-/-] OLE MISS*  | W, 96-78                               | Knox - 22  | Vanderbilt - 11  | GAlexander - 3 <sup>^</sup>  | Green - 2^   | GAlexander - 10^   |
| M.3  | [RV/RV] at Florida*  | L, 80-67                               | GAlexander - 17  | Washington - 7 <sup>^</sup>  | Two with 1   | Four with 1  | GAlexander - 4   |
| M.9  | vs. [-/-] vs. Georgia <sup>7</sup>   | W, 62-49                               | Washington -18 <sup>^</sup>  | Knox - 9   | Knox - 1   | GAlexaner - 2^   | GAlexander - 9^  |
| M.10   | vs. [-/-] vs. Alabama <sup>7</sup>   | W, 86-63                               | Gabriel - 23^  | Washington - 8^  | Gabriel - 3^   | Knox - 2^  | Two with 8^  |
| M.11   | vs. [13/12] vs. Tennessee <sup>7</sup>   | W, 77-72                               | GAlexander - 29 <sup>^</sup>   | Two with 7   | Two with 2 <sup>^</sup>  | Gabriel - 3^   | Two with 3   |
| M.15   | vs. [RV/RV] vs. Davidson <sup>8</sup>  | W, 78-73                               | Knox - 25^   | GAlexander - 8 <sup>^</sup>  | Diallo 3^  | GAlexander - 5^  | GAlexander - 7 <sup>^</sup>  |
| M.17   | vs. [RV/RV] vs. Buffalo <sup>8</sup>   | W, 95-75                               | GAlexander - 27 <sup>^</sup>   | Gabriel - 12 <sup>^</sup>  | Two with 2 <sup>^</sup>  | Two with 2   | GAlexander - 6^  |
| M.22   | vs. [RV/RV] vs. Kansas State <sup>9</sup>  | L, 61-58                               | Washington - 18  | Washington - 15 <sup>^</sup>   | Three with 1   | Washington - 3   | GAlexander - 5^  |
| game; /  | es in <b>BOLD CAPS</b> ; Exhibition games in <i>it</i>   | talics; *SEC                           | Times Led  | Times Led  | Times Led  | Times Led  | Times Led  |
| 2 - Char<br>3 - Adol<br>4 - CITI<br>5 - CBS<br>6 - Big 1<br>W.Va.) | nucky Cares Classic (Rupp Arena) mpions Classic (United Center   Chicago ph Rupp Classic (Rupp Arena) Sports Classic (Madison Square Garden Sports Classic (Smoothie King Center   12/SEC Challenge (WVU Coliseum   Mo | New York)<br>New Orleans)<br>rgantown, | GAlexander - 12<br>Knox - 12<br>Washington - 6<br>Diallo - 4<br>Green - 3<br>Gabriel - 2 | Knox - 8<br>Richards - 8<br>Gabriel - 7<br>Vanderbilt - 7<br>Washington - 7<br>Diallo - 3<br>G-Alexander - 3 | Gabriel - 15<br>Richards - 12<br>Washington - 11<br>GAlexander - 8<br>Vanderbilt - 6<br>Diallo - 5 | GAlexander - 19<br>Knox - 11<br>Washington - 10<br>Diallo - 6<br>Gabriel - 5<br>Green - 4<br>Killeya-Jones - 4 | GAlexander - 29<br>Green - 7<br>Washington - 3<br>Diallo - 2<br>Vanderbilt - 2<br>Knox - 1 |
|  | Tournament (Scottrade Center   St. Lou   |  | Richards - 1   | Green - 1<br>Killeva-Jones - 1   | Killeya-Jones - 3  | Vanderbilt - 1<br>Wynyard - 1  |  |

#### **Comparing the Calipari Era**

Killeya-Jones - 1

Knox - 2

A look at the year's final statistics throughout the John Calipari era ... RPG FG% Opp. FG% FT% PPG Year 3-Pt. FG% Assists TOs. **Blocks** Steals **Points** Record 2017-18 .472 .404 .357 .698 38.6 489 481 176 208 2,840 76.8 26-11 2016-17 .473 .424 .353 .703 39.8 585 443 201 229 3,225 84.9 32-6 .366 27-9 512 402 206 2,861 79.5 2015-16 .478 .397 .690 38.8 209 2014-15 .468 .354 .349 .726 38.0 553 408 268 253 2,900 74.4 38-1 2013-14 .453 .411 .332 .682 40.2 446 481 236 189 2,992 74.8 29-11 2012-13 .475 .392 346 .642 37.8 441 430 217 185 2,396 72.6 21-12 2011-12 .488 .374 378 .723 38.9 531 453 344 242 3,095 77.4 38-2 .710 37.4 482 2010-11 .459 .394 .397 406 239 211 2,845 74.9 29-9 2009-10 .378 41.7 573 547 273 3,012 79.3 .478 .331 .668 279 35-3



8 - NCAA Tournament (Taco Bell Arena | Boise, Idaho) 9 - NCAA Regional (Philips Arena | Atlanta) Wynyard - 1

# **MISCELLANEOUS STATS**

|     | Team Leaders                  |           |           |           |         |         |         |         |         |        |         |       |               |
|-----|-------------------------------|-----------|-----------|-----------|---------|---------|---------|---------|---------|--------|---------|-------|---------------|
|     |                               | GAME L    | .EADERS   |           |         | GAMES V | VITH    |         |         |        |         |       |               |
| No. | NAME                          | PTS. RE   | BS. BLK   | S. Assts. | STLS.   | 10+ PTS | 20+ PTS | 10+REBS | 3+Assts | 3+BLKS | 3+STLS  | 3+3s  | DOUBLE-DOUBLE |
| 0   | Quade Green                   | 3 (3) 1   | (1) -     | 7 (7)     | 4 (4)   | 17 (17) | 1 (1)   | -       | 17 (17) | -      | -       | 4 (4) | -             |
| 1   | Sacha Killeya-Jones           | - 1       | (1) 3 (6) | - ' '     | 4 (4)   | - (1)   | -       | -       | 1 (1)   | 2 (2)  | -       | - ' ' | -             |
| 2   | Jarred Vanderbilt             | - 7       | (7) 6 (6) | 2 (2)     | 1(1)    | 3 (3)   | -       | 5 (5)   | 2 (2)   | 1(1)   | -       | -     | 1 (1)         |
| 3   | Hamidou Diallo                | 4 (4) 3   | (3) 5 (5) | 2 (2)     | 6 (6)   | 16 (16) | 3 (3)   | 2 (2)   | 7 (7)   | 1(1)   | 1(1)    | 2 (2) | 1 (1)         |
| 4   | Nick Richards                 | 1(1) 8    | (8) 12 (  | L2) - ` ´ | - ` ′   | 7 (7)   | 1 (1)   | 1 (1)   |         | 4 (4)  | - (-) ´ | - ' ' | 1 (1)         |
| 5   | Kevin Knox                    | 12 (12) 8 | (8) 2 (2) | 1 (1)     | 11 (11) | 30 (30) | 10 (10) | 2 (2)   | 8 (8)   | -      | 1(1)    | 8 (8) | 2 (2)         |
| 10  | Jonny David                   | - ' '     | - ' - ' ' | - ' '     | -       | - '     | -       | -       | -       | -      | - ' '   | - ' ' | - ' '         |
| 12  | Brad Calipari                 | _         | (1)       | -         | -       | -       | -       | -       | -       | -      | -       | -     | -             |
| 13  | Jemarl Baker                  | _         | ' '       | -         | -       | -       | -       | -       | -       | -      | -       | -     | -             |
| 14  | Tai Wynyard                   |           |           | -         | 1(1)    | -       | -       | -       | -       | -      | -       | -     | -             |
| 22  | Shai Gilgeous-Alexander       | 12 (12) 3 | (3) 8 (8) | 29 (29)   | 19 (19) | 27 (27) | 6 (6)   | -       | 34 (34) | 1(1)   | 7 (7)   | -     | 1 (1)         |
| 25  | PJ Washington                 | 6 (6) 7   | (7) 11 (  | 11) 3 (3) | 10 (10) | 23 (23) | 2 (2)   | 3 (3)   | 8 (8)   | 2 (2)  | 3 (3)   | -     | 3 (3)         |
| 30  | Dillon Pulliam                |           |           | - '       | - `     | ] - ` ′ | - '     | - ` ′   | - ` ′   | - ` ′  | - ` ′   | -     | - ` '         |
| 32  | Wenyen Gabriel                | 2(3)7(    | 15) 15 (  | 26) -     | 5 (7)   | 8 (15)  | 1 (2)   | 4 (6)   | 2 (4)   | 4 (7)  | 3 (4)   | 4 (7) | 1 (2)         |
|     | Career Total in (Parentheses) |           |           |           |         |         |         | • •     |         |        |         |       |               |

| Starting Lineups |        |      |            |          |       |      |
|------------------|--------|------|------------|----------|-------|------|
| Guard            | Guard  | G/F  | Forward    | Forward  | Games | W-L  |
| G.Alexander      | Diallo | Knox | Washington | Richards | 17    | 11-6 |
| Green            | Diallo | Knox | Washington | Richards | 13    | 10-3 |
| G.Alexander      | Diallo | Knox | Gabriel    | Richards | 7     | 5-2  |

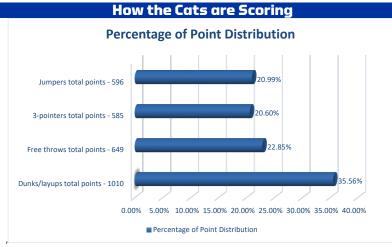
| Starter Diallo Knox Richards Washington Gilgeous-Alexander Green | 37<br>37<br>37<br>37<br>30<br>24<br>13 | Wins<br>26<br>26<br>26<br>21<br>16 | Losses 11 11 11 9 8 3 |  |
|--|--|------------------------------------|-----------------------|--|
| Gabriel  | 7                                      | 5                                  | 2                     |  |

| Gabriel                                | 7               | 5      | 2         |            |
|--|-----------------|--------|-----------|------------|
| Streaks                                |                 | Win    | -l nee l  | Margins    |
|  |                 |        |           |            |
| Overall                                | Lost 1          | Margin | Games Won | Games Lost |
| Unranked AP teams anywhere             | Lost 1          | - 1    | 1         |            |
| Ranked AP teams anywhere               | Won 1           | _      | 1         |            |
| Home                                   | Won 3           | - 2    | 1         | 2          |
| Home AP ranked teams                   | Lost 1          | -  -   | -         | 2          |
| Home AP unranked teams                 | Won 5           | - 3    | 1         | 1          |
| Home SEC                               | Won 3           | -   -  |           |            |
| Home nonconference                     | Won 7           | _ 4    | 1         | 1          |
| Home AP ranked SEC                     | Lost 1          | -      |           |            |
| Home AP unranked SEC                   | Won 5           | _ 5    | 3         |            |
| Home AP ranked nonconference           | Lost 1          |        |           |            |
| Home AP unranked nonconference         | Won 43          | _ 6    |           |            |
| Road                                   | Lost 1          | -   -  | 2         |            |
| Road AP ranked teams                   | Lost 1          | 7      | 3         |            |
| Road AP unranked teams                 | Lost 1          | - 8    | 1         | 2          |
| Road SEC                               | Lost 1          | -      | 1         | 2          |
| Road nonconference                     | Won 1           | - 9    | 1         | 1          |
| Road AP ranked SEC                     | Lost 3          | -  ~   | -         | -          |
| Road AP unranked SEC                   | Lost 1          | 10     | 2         | 1          |
| Road AP ranked nonconference           | Won 1           | -      |           |            |
| Road AP unranked nonconference Neutral | Lost 4          | - 11   |           | 2          |
| Neutral AP ranked teams                | Lost 1<br>Won 1 | -      |           |            |
| Neutral AP unranked teams              | Lost 1          | - 12   |           |            |
| Neutral AP unitalikeu teams            | LOST 1          |        | _         |            |
| Active Consecutive Made Starts         |                 | 13     | 2         | 1          |
| Hamidou Diallo                         | 37              | 14     |           |            |
| Kevin Knox                             | 37              | _ 14   |           |            |
| Nick Richards                          | 37              | 15     | 1         |            |
| Shai Gilgeous-Alexander                | 22              |        | -         |            |
| PJ Washington                          | 6               | 16     |           |            |
|  |                 | -      |           |            |
| Active Consecutive Made Free 1         | hrows           | 17     | 2         |            |
| Kevin Knox                             | 8               | -      |           |            |
| Shai Gilgeous-Alexander                | 7               | 18     | 1         |            |
| Wenyen Gabriel                         | 5               | - 10   |           |            |
| Sacha Killeya-Jones                    | 4               | 19     | 1         |            |
| Jonny David                            | 2               | 20     | 1         |            |
| Hamidou Diallo                         | 2               | - 20   | 1         |            |
| Jarred Vanderbilt                      | 2               | 21     | 1         |            |
| Tai Wynyard                            | 2               |        | •         |            |
| Quade Green                            | 1               | 22     |           |            |
| Nick Richards                          | 1               | -      |           |            |
| PJ Washington                          | 1               | 23     | 1         |            |
|  |                 |        |           |            |
| Active Consecutive Games with          |                 | 24     |           |            |
| Quade Green                            | 2               | 25+    | 2         |            |
| Kevin Knox                             | 1               | 25+    | 4         |            |

|                         | Dunk Tracker     |                 |
|-------------------------|------------------|-----------------|
| Player                  | Dunks in 2017-18 | Dunks in Career |
| PJ Washington           | 40               | 40              |
| Nick Richards           | 28               | 28              |
| Hamidou Diallo          | 18               | 18              |
| Kevin Knox              | 18               | 18              |
| Sacha Killeya-Jones     | 12               | 16              |
| Wenyen Gabriel          | 7                | 12              |
| Shai Gilgeous-Alexander | 11               | 11              |
| Jarred Vanderbilt       | 8                | 8               |
| Tai Wynyard             | 1                | 1               |

|                               | Kentı | ucky's |
|-------------------------------|-------|--------|
| KENTUCKY RECORD               | ALL   | SEC    |
| Leading at halftime:          | 19-3  | 6-3    |
| Tied at the half:             | 1-1   | 1-0    |
| Trailing at halftime:         | 6-7   | 3-5    |
| Shoot > 50%:                  | 14-1  | 6-1    |
| Shoot < 50%:                  | 12-10 | 4-7    |
| Shoot higher % than opp.:     | 21-5  | 7-4    |
| Shoot lower % than opp.:      | 5-6   | 3-4    |
| Opp. shoot worse than 50%:    | 24-11 | 9-8    |
| Opp. shoot 50% or higher:     | 2-0   | 1-0    |
| Score less than 60 points:    | 0-2   | 0-1    |
| Score 60-69 points:           | 2-7   | 1-6    |
| Score 70-79 points:           | 11-2  | 4-1    |
| Score 80-89 points:           | 7-0   | 4-0    |
| Score 90-99 points:           | 5-0   | 1-0    |
| Score 100+ points:            | 1-0   | 0-0    |
| Opp. score less than 60 pts.: | 1-0   | 0-0    |
| Opp. score 60-69 pts.:        | 11-5  | 4-3    |
| Opp. score 70-79 pts.:        | 12-3  | 5-3    |
| Opp. score 80-89 points:      | 2-3   | 1-2    |
| Opp. score 90-99 points:      | 0-0   | 0-0    |
| Opp. score 100+ points:       | 0-0   | 0-0    |
| Outrebounded opponent:        | 21-6  | 9-5    |
| Outrebounded by opponent:     | 5-4   | 1-3    |
| Equal number of rebounds:     | 0-1   | 0-0    |
| Fewer turnovers than opp.:    | 9-1   | 3-1    |
| Same turnovers as opp.:       | 6-1   | 4-0    |
| More turnovers than opp.:     | 11-9  | 3-7    |
| Make 8 or more 3-pointers:    | 7-0   | 3-0    |
| Make 7 or fewer 3-pointers:   | 19-11 | 7-8    |
| Games decided by 5 or fewer:  | 7-4   | 4-2    |
| Overtime games:               | 1-0   | 1-0    |
|                               |       |        |

| Record When                     |      |     |
|---------------------------------|------|-----|
| KENTUCKY RECORD                 | ALL  | SEC |
| On CBS:                         | 4-4  | 1-2 |
| On ESPN/ESPN2/ESPNU:            | 16-6 | 8-5 |
| On Fox Sports1:                 | 0-0  | 0-0 |
| On SEC Network/(+):             | 6-1  | 1-1 |
| On FSN:                         | 0-0  | 0-0 |
| vs. SEC at Home:                | 7-2  | 7-2 |
| vs. SEC on Road:                | 3-6  | 3-6 |
| Games vs. AP ranked opp.:       | 2-4  | 0-3 |
| Games following a loss:         | 6-4  | 3-4 |
| Games following a win:          | 19-7 | 7-4 |
| More points in the paint:       | 20-8 | 8-6 |
| Fewer/Same points in the paint: | 6-3  | 2-2 |
| More bench points than opp.:    | 13-9 | 6-7 |
| Fewer or same bench pts.:       | 13-2 | 4-1 |
| More 2nd-chance points:         | 11-3 | 3-2 |
| Fewer or same 2nd chance pts.:  | 15-8 | 7-6 |
| More or same points off TOs:    | 18-6 | 7-5 |
| Fewer points off TOs:           | 8-5  | 3-3 |
| On Monday:                      | 1-0  | 0-0 |
| On Tuesday:                     | 4-3  | 4-2 |
| On Wednesday                    | 3-1  | 2-1 |
| On Thursday:                    | 1-1  | 0-0 |
| On Friday:                      | 4-0  | 0-0 |
| On Saturday:                    | 9-6  | 3-5 |
| On Sunday:                      | 4-0  | 1-0 |
| In November                     | 6-1  | 0-0 |
| In December                     | 5-1  | 1-0 |
| In January                      | 6-3  | 5-3 |
| In February                     | 4-4  | 4-4 |
| In March                        | 5-2  | 0-1 |
| In April                        | 0-0  | 0-0 |



| Fast Fa                    | cts   |
|----------------------------|-------|
| Points Per Possession      | 1.096 |
| Def. Points Per Possession | 1.005 |
| Points Off Turnovers       | 15.2  |
| Second-Chance Points       | 11.4  |
| Points in the Paint        | 34.2  |
| Fast Break Points          | 8.4   |
| Bench Points               | 22.3  |
| Avg. Time of Possession    | 16.9  |
| Turnover Percent           | 18.6  |

| How UK S             | cored Its  | First P | oint | 5  |
|----------------------|------------|---------|------|----|
| Player               | Dunk/Layup | Jumper  | 3PT  | FT |
| Hamidou Diallo       | 9          | 2       |      |    |
| Quade Green          | 1          |         |      |    |
| 6.Gilgeous-Alexander | 3          |         |      | 1  |
| Kevin Knox           |            | 3       | 4    |    |
| Nick Richards        | 6          | 2       |      | 2  |
| PJ Washingon         | 2          |         |      | 2  |
|                      |            |         |      |    |



## THE LAST TIME ...

#### **INDIVIDUALS**

#### **SCORING**

- Scored 25 points: Shai Gilgeous-Alexander (27) vs. Buffalo, 3/17/18
- Scored 30 points: Shai Gilgeous-Alexander (30) vs. Vanderbilt, 1/30/18
- Scored 35 Points: De'Aaron Fox (39) vs. UCLA, 3/24/17 Scored 40 points: Malik Monk (47) vs. North Carolina.
- Scored 40 points: Malik Monk (47) vs. North Carolina, 12/17/16
- Scored 45 points: Malik Monk (47) vs. North Carolina, 12/17/16
- Scored 50 points: Jodie Meeks (54) at Tennessee, 1/13/09 Two players had 20 points: Shai Gilgeous-Alexander (27), Hamidou Diallo (22), vs. Buffalo, 3/17/18
- Three players had 20 points: DeMarcus Cousins (27)/John Wall (21)/Patrick Patterson (20) vs. Sam Houston State, 11/19/09
- Two players had 30 points: Patrick Patterson (33) and Jodie Meeks (32) vs. Tennessee State, 12/22/08
- Scored 20 points in two straight games: Kevin Knox (3) 2/20/18 2/28/18
- Scored 20 points in three straight games: Kevin Knox (3) 2/20/18 2/28/18
- Scored 20 points in four straight games: Malik Monk (4) 11/23/16 12/3/16
- Scored 20 points in five straight games: Jamal Murray (12) 2/2/16 3/12/16
- Scored 20 points in six straight games: Jamal Murray (12)
- 2/2/16 3/12/16 Scored 20 points in seven straight games: Jamal Murray (12)
- 2/2/16 3/12/16 Scored 20 points in eight straight games: Jamal Murray (12)
- 2/2/16 3/12/16
  Scored 20 points in nine straight games: Jamal Murray (12)
- 2/2/16 3/12/16
  Scored 20 points in 10 straight games: Jamal Murray (12)
- 2/2/16 3/12/16 Scored 20 points in 11 straight games: Jamal Murray (12) 2/2/16 - 3/12/16
- Scored 20 points in 12 straight games: Jamal Murray (12) 2/2/16 3/12/16
- Scored 20 points in 15 straight games: Dan Issel (18) 12/1/69
- Scored 25 points in three straight games: Tayshaun Prince (3) 3/11/01-3/17/01
- Scored 30 points in two straight games: Jodie Meeks vs.
  Appalachian State (46) 12/20/08; vs. Tennessee State (32) 12/22/08
- Scored 30 points in three straight games: Dan Issel (6) 2/14/70 3/2/70
- Scored in double figures in 10 straight games: Shai Gilgeous-Alexander (10) 2/20/18-3/22/18
- Scored in double figures in 15 straight games: Malik Monk (30) 11/11/16-2/28/17
- Scored in double figures in 20 straight games: Malik Monk (30) 11/11/16-2/28/17
- Scored in double figures in 25 straight games: Malik Monk (30) 11/11/16-2/28/17
- Scored in double figures in 30 straight games: Malik Monk (30) 11/11/16-2/28/17
- Scored in double figures in 33 straight games: Jamal Murray (34) 11/17/15 3/19/16
- Scored in double figures in 34 straight games: Jamal Murray (34) 11/17/15 3/19/16
- Scored in double figures in 35 straight games: Kenny Walker (36) 11/14/85 3/22/86
- Five players scored in double figures: Kevin Knox (22), Quade Green (18), Shai Gilgeous-Alexander (17), Wenyen Gabriel (15), PJ Washington (10) vs. Ole Miss, 2/28/18
- Six players scored in double figures: Kevin Knox (21), Shai Gilgeous-Alexander (14), Quade Green (12), PJ Washington (12), Hamidou Diallo (11), Jarred Vanderbilt (11) vs. Missouri, 2/24/18
- Seven players scored in double figures: Randolph Morris (17), Kelenna Azubuike (15), Patrick Sparks (14), Chuck Hayes (12), Rajon Rondo (11), Ravi Moss (10) and Ramel Bradley (10) vs. Mississippi State 2/19/05,
- Four players with 15 or more points: Kevin Knox (22), Quade Green (18), Shai Gilgeous-Alexander (17), Wenyen Gabriel (15) vs. Ole Miss, 2/28/18

#### **DOUBLE-DOUBLES**

Double-double: PJ Washington (18 points, 15 rebounds) vs. Kansas State, 3/22/18

- **Triple-double:** Isaiah Briscoe (19 points, 11 rebounds, 10 assists) at Ole Miss, 12/29/16
- **20-10 (rebs) game:** Nick Richards (25 points, 15 rebounds) vs. Fort Wayne, 11/22/17
- 20-10 (assts) game: De'Aaron Fox (24 points, 10 assists) vs. North Carolina, 12/17/16
- **20-15 game:** Nick Richards (25 points, 15 rebounds) vs. Fort Wayne, 11/22/17
- **30-10 game:** Tayshaun Prince (33 points, 11 rebounds) vs. Tennessee State, 12/22/98
- Back-to-back 20-10 games: Julius Randle (3) 11/8/13 11/10/13
- **Three straight 20-10 games:** Julius Randle (3) 11/8/13 11/12/13
- Double-double in points and rebs.: PJ Washington (18 points, 15 rebounds) vs. Kansas State, 3/22/18
- **Double-double in points and assists:** Isaiah Briscoe (19 points, 10 assists) at Ole Miss, 12/29/16
- Double-double in points and blocks: Never
- Double-double in points and steals: Never
- Double-double in two consecutive games: Bam Adebayo (15 pts, 18 rebs) vs. NKU, (3/17/17), (13 pts, 10 rebs) vs. Wichita State, 3/19/17)
- Double-double in three consecutive games: Julius Randle (19p, 15r) vs. Kansas State, 3/21/14; (13 p, 10 r), vs. Wichita State, 3/23/14; (15 p, 12 r), vs. Louisville, 3/28/14; (16 p, 11 r), vs. Michigan, 3/30/14
- Double-double in four consecutive games: Julius Randle (19p, 15r) vs. Kansas State, 3/21/14; (13 p, 10 r), vs. Wichita State, 3/23/14; (15 p, 12 r), vs. Louisville, 3/28/14; (16 p, 11 r), vs. Michigan, 3/30/14
- Double-double in five consecutive games: Julius Randle (14p, 10r) at Arkansas, (2/27/14); (10p, 15r) at South Carolina (3/1/14); (12 p, 11 r) vs. Alabama, (3/4/14); (16 p, 10 r) at Florida, (3/8/14); (17 p, 16 r) vs. LSU, (3/14/14); (12 p, 11 r) vs. Georgia, (3/15/14)
- Double-double in six consecutive games: Julius Randle (14p, 10r) at Arkansas, (2/27/14); (10p, 15r) at South Carolina (3/1/14); (12 p, 11 r) vs. Alabama, (3/4/14); (16 p, 10 r) at Florida, (3/8/14); (17 p, 16 r) vs. LSU, (3/14/14); (12 p, 11 r) vs. Georgia, (3/15/14)
- **Double-double in seven consecutive games:** Julius Randle (7) 11/18/13-11/27/13
- **Double-double in 10 consecutive games:** Jim Andrews, 1972-73 season
- Two players record double-doubles: De'Aaron Fox (16 points, 11 assists), Wenyen Gabriel (10 points, 10 rebounds) vs. Cleveland State, 11/23/16
- Three players record double-doubles: DeMarcus Cousins (19 pts, 14 rebs)/Patrick Patterson (19 pts, 10 rebs)/John Wall (18 pts, 10 rebs) at Mississippi State, 2/16/10
- Four players record double-doubles: Jack Givens (30 pts, 13 rebs)/Kyle Macy (16 pts, 10 assts)/Mike Phillips (22 pts, 18 rebs)/Rick Robey (23 pts, 13 rebs) vs. Southern Methodist, 11/26/77
- Five players record double-doubles: Never

#### FIELD GOALS

- Made 12 FG in a game: Shai Gilgeous-Alexander (12) vs. Vanderbilt, 1/30/18
- Made 15 FG in a game: Malik Monk (18) vs. North Carolina, 12/17/16
- Made 16 FG in a game: Malik Monk (18) vs. North Carolina, 12/17/16
- Made 17 FG in a game: Malik Monk (18) vs. North Carolina, 12/17/16
- Made 18 FG in a game: Malik Monk (18) vs. North Carolina, 12/17/16
- Made 19 FG in a game: Dan Issel (19) vs. Alabama, 2/23/70 Made 20 FG in a game: Dan Issel (23) vs. Ole Miss, 2/7/70
- Made 21 FG in a game: Dan Issel (23) vs. Ole Miss, 2/7/70 Made 22 FG in a game: Dan Issel (23) vs. Ole Miss, 2/7/70
- Made 23 FG in a game: Dan Issel (23) vs. Ole Miss, 2/7/70 Attempted 17 FG in a game: Kevin Knox (18) at Arkansas, 2/20/18
- Attempted 18 FG in a game: Kevin Knox (18) at Arkansas, 2/20/18
- Attempted 19 FG in a game: Shai Gilgeous-Alexander (19) vs. Vanderbilt, 1/30/18
- Attempted 20 FG in a game: De'Aaron Fox (20) vs. UCLA, 3/24/17
- Attempted 25 FG in a game: Malik Monk (28) vs. North Carolina. 12/17/16

#### 3-POINTERS

- Made 5 3-pointers in a game: Wenyen Gabriel (7) vs. Alabama, 3/10/18
- Made 6 3-pointers in a game: Wenyen Gabriel (7) vs. Alabama, 3/10/18
- Made 7 3-pointers in a game: Wenyen Gabriel (7) vs. Alabama, 3/10/18
- Made 8 3-pointers in a game: Malik Monk (8) vs. North Carolina, 12/17/16
- Made 9 3-pointers in a game: Jodie Meeks (10) at Tennessee, 1/13/09
- Made 10 3-pointers in a game: Jodie Meeks (10) at Tennessee, 1/13/09
- Made 11 3-pointers in a game: Never
- Attempted 10 3-pointers in a game: Malik Monk (11) vs. Georgia, 1/31/17
- Attempted 15 3-pointers in a game: Jodie Meeks (15) at Tennessee, 1/13/09
- Attempted 16 3-pointers in a game: Derrick Miller (16) vs. LSU 2/15/90
- Attempted 17 3-pointers in a game: Derrick Miller (19) vs. Kansas 12/6/89 Attempted 18 3-pointers in a game: Derrick Miller (19) vs.
- Kansas 12/6/89

  Attempted 19 3-pointers in a game: Derrick Miller (19) vs.
- Kansas 12/6/89 Made a 3-pointer in 10 straight games: Kevin Knox (10),
- 2/10/18-3/11/18

  Made a 3-pointer in 15 straight games: Jamal Murray (36),
- 11/13/15 3/19/16, Derek Willis (17), 1/12/16 3/17/16

  Made a 3-pointer in 20 straight games: Jamal Murray (36), 11/13/15 3/19/16
- Made a 3-pointer in 30 straight games: Jamal Murray (36), 11/13/15 - 3/19/16
- Made two 3-pointers in 10 straight games: Kevin Knox (11), 2/10/16 3/11/18
- Made three 3-pointers in 10 straight games: Gerald Fitch (20) 1/14/03 3/23/03
- Made three 3-pointers in 15 straight games: Gerald Fitch (20) 1/14/03 3/23/03
- Made three 3-pointers in 20 straight games: Gerald Fitch (20) 1/14/03 3/23/03
- Made three 3-pointers in 25 straight games: Keith Bogans (29) 3/14/02 2/26/03

#### **FREE THROWS**

- Made 8 FT in a game: Shai Gilgeous-Alexander (11), PJ Washington (8) vs. Kansas State, 3/22/18
- Made 9 FT in a game: Shai Gilgeous-Alexander (11) vs. Kansas State, 3/22/18
- Made 10 FT in a game: Shai Gilgeous-Alexander (11) vs. Kansas State, 3/22/18
- Made 11 FT in a game: Shai Gilgeous-Alexander (11) vs. Kansas State, 3/22/18
- Made 12 FT in a game: Shai Gilgeous-Alexander (12) vs. Georgia, 12/31/17
- Made 13 FT in a game: De'Aaron Fox (13) vs. UCLA, 3/24/17 Made 14 FT in a game: Tyler Ulis (14) at Arkansas, 1/21/16
- Made 15 FT in a game: Rodrick Rhodes (16) vs. Ole Miss 1/18/95
- Made 16 FT in a game: Rodrick Rhodes (16) vs. Ole Miss 1/18/95
- Made 17 FT in a game: Dwight Anderson (18) vs. Mississippi State 2/12/79
- Made 18 FT in a game: Dwight Anderson (18) vs. Mississippi State 2/12/79
- Attempted 10 FT in a game: PJ Washington (20), Shai Gilgeous-Alexander (12) vs. Kansas State, 3/22/18 Attempted 15 FT in a game: PJ Washington (20) vs. Kansas
- State, 3/22/18

  Attempted 20 FT in a game: PJ Washington (20) vs. Kansas State, 3/22/18

#### **REBOUNDS**

- 15 Rebs: PJ Washington (15) vs. Kansas State, 3/22/18
- **16 Rebs:** Bam Adebayo (18) vs. Northern Kentucky, 3/17/17
- 17 Rebs: Bam Adebayo (18) vs. Northern Kentucky, 3/17/17
- 18 Rebs: Bam Adebayo (18) vs. Northern Kentucky, 3/17/17
- 19 Rebs: Michael Kidd-Gilchrist (19) vs. Louisville, 12/31/11
- 20 Rebs: Jared Prickett (20) vs. Arkansas 2/9/94
- 25 Rebs: Mike Phillips (28) vs. Tennessee 1/10/76 30 Rebs: Cotton Nash (30) vs. Ole Miss 2/8/64
- **34 Rebs:** Bob Burrow (34) vs. Temple 12/10/55
- 10+ Rebs in three consecutive games: Julius Randle (4) 3/21/14 3/30/14



# THE LAST TIME ...

10+ Rebs in four consecutive games: Julius Randle (4) 3/21/14 - 3/30/14

**10+ Rebs in five consecutive games:** Julius Randle (10) 2/12/14 - 3/15/14

**10+ Rebs in six consecutive games:** Julius Randle (10) 2/12/14 - 3/15/14

10+ Rebs in seven consecutive games: Julius Randle (10) 2/12/14 - 3/15/14

10+ rebs in eight consecutive games: Julius Randle (10) 2/12/14 - 3/15/14

**10+ rebs in nine consecutive games:** Julius Randle (10) 2/12/14 - 3/15/14

**10+ rebs in 10 consecutive games:** Julius Randle (10) 2/12/14 - 3/15/14

Two players had 10 rebounds: Hamidou Diallo (10) and Wenyen Gabriel (10) vs. Georgia, 12/31/17

Three players had 10 rebounds: Michael Kidd-Gilchrist (19), Terrence Jones (11), Anthony Davis (10) vs. Louisville, 12/31/11

#### **ASSISTS**

6 assists: Shai Gilgeous-Alexander (6), vs. Buffalo, 3/17/18
7 assists: Shai Gilgeous-Alexander (7), vs. Davidson, 3/15/18
8 assists: Shai Gilgeous-Alexander (8), Quade Green (8) vs. Alabama, 3/10/18

9 assists: Shai Gilgeous-Alexander (9) vs. Georgia, 3/9/18 10 assists: Shai Gilgeous-Alexander (10) vs. Ole Miss, 2/28/18

11 assists: Isaiah Briscoe (11) at Ole Miss, 12/29/16

12 assists: De'Aaron Fox (12) vs. Stephen F. Austin, 11/11/16

**13 assists:** Tyler Ulis (14) vs. LSU, 3/5/16 **14 assists:** Tyler Ulis (14) vs. LSU, 3/5/16

**15** assists: John Wall (16) vs. Hartford, 12/29/09 **16** assists: John Wall (16) vs. Hartford, 12/29/09

5+ assists in four consecutive games: De'Aaron Fox (6) 11/15/16 - 12/3/16

8+ assists in two consecutive games: Shai Gilgeous-Alexander (2) 3/9/18 - 3/10/18

#### **BLOCKS**

4 blocks: PJ Washington (4) vs. Monmouth, 12/9/17 5 blocks: Skal Labissiere (6) vs. Stony Brook, 3/17/16 6 blocks: Skal Labissiere (6) vs. Stony Brook, 3/17/16 7 blocks: Karl-Anthony Towns (7) vs. Vanderbilt, 1/20/15 8 blocks: Willie Cauley-Stein (9) vs. Boise State, 12/10/13 9 blocks: Willie Cauley-Stein (9) vs. Boise State, 12/10/13

**10 blocks:** Nerlens Noel (12) at Ole Miss, 1/29/13 **11 blocks:** Nerlens Noel (12) at Ole Miss, 1/29/13 **12 blocks:** Nerlens Noel (12) at Ole Miss, 1/29/13

----

#### STEALS

4 steals: Shai Gilgeous-Alexander (5) vs. Davidson, 3/15/18 5 steals: Shai Gilgeous-Alexander (5) vs. Davidson, 3/15/18 6 steals: Tyler Ulis (6) vs. Ole Miss, 1/2/16

7 steals: Rajon Rondo (8) vs. Mississippi State, 2/19/05 8 steals: Rajon Rondo (8) vs. Mississippi State, 2/19/05

#### **MINUTES**

Played every minute: PJ Washington (40) vs. Kansas State, 3/22/18

Played 40+ minutes: Kevin Knox (40) vs. Vanderbilt, 1/30/18 Played more than 50 minutes: Patrick Patterson (50) vs. Vanderbilt, 1/12/08

#### **FOULS**

Fouled out: PJ Washington vs. Davidson, 3/15/18
Two players fouled out: Jarred Vanderbilt, Wenyen Gabriel, at
Texas A&M, 2/10/18

Three players fouled out: Hamidou Diallo, Wenyen Gabriel, Nick Richards at South Carolina, 1/16/18

Four players fouled out: Skal Labissiere, Marcus Lee, Alex Poythress, Derek Willis at Kansas, 1/30/16

Technical foul: John Calipari, vs. Kansas State, 3/22/18

#### **TEAM**

#### WINS/LOSSES

Won 10 straight games: 14, 2/7/17 - 3/24/17 Won 20 straight games: 38, 11/14/14 - 3/28/15 Won 30 straight games: 38, 11/14/14 - 3/28/15 Lost consecutive games: 4, 2/3/18 - 2/14/18 Lost three straight games: 4, 2/3/18 - 2/14/18 Lost four straight games: 4, 2/3/18 - 2/14/18 Lost five straight games: 5, 12/23/89 - 1/6/90 Lost 10 straight games: Never

#### **STARTS**

Started four freshmen: Hamidou Diallo, Shai Gilgeous-Alexander, Kevin Knox, Nick Richards, PJ Washington vs. Kansas State, 3/22/18

Started five freshmen: Hamidou Diallo, Shai Gilgeous-Alexander, Kevin Knox, Nick Richards, PJ Washington vs. Kansas State, 3/22/18

#### **SCORING**

Scored 90 or more points: 95 vs. Buffalo, 3/17/18 (W, 95-75) Scored 90 or more points (SEC game): 96 vs. Ole Miss, 2/28/18 (W. 96-78)

Scored 100 or more points: 107 vs. UIC, 11/26/17 (W, 107-73) Scored 100 or more points (SEC game): 100 vs. Texas A&M, 1/3/17 (W, 100-58)

**Scored 110 or more points:** 115 vs. Arizona State, 11/28/16 (W. 115-69)

**Scored 110 or more points (SEC game):** 110 vs. Auburn, 2/21/15 (W, 110-75)

**Scored 120 or more points:** 120 vs. Vanderbilt, 2/7/96 (W, 120-81)

Scored 120 or more points (SEC game): 120 vs. Vanderbilt, 2/7/96 (W, 120-81)

Scored 130 or more points: 143 vs. Georgia, 2/27/56 (W, 143-66)

Scored 140 or more points: 143 vs. Georgia, 2/27/56 (W, 143-66)

Scored 150 or more points: Never

**Scored less than 50 points:** 48 vs. Vanderbilt, 3/15/13 (L, 64-48)

Scored 100 points in two consecutive games: vs. Cleveland State (11/23/16), vs. UT Martin (11/25/16), vs. Arizona State (11/28/16)

Scored 100 Points in three consecutive games: vs. Cleveland State (11/23/16), vs. UT Martin (11/25/16), vs. Arizona State (11/28/16)

Scored 100 points in consecutive SEC games: 2/27/56-3/3/56

#### **OPPONENT SCORING**

Allowed 90 or more points: 100 vs. North Carolina, 12/17/16 (W, 103-100)

Allowed 90 or more points (SEC game): 90 by Georgia, 3/4/09 (L, 90-85)

Allowed 100 or more points: 100 vs. North Carolina, 12/17/16 (W, 103-100)

**Allowed 100 or more points (SEC game):** 101 by Arkansas, 2/10/93 (L, 101-94)

Allowed less than 50 points: 49 vs. Georgia, 3/9/18 (W, 62-49) Allowed less than 50 points (SEC game): 48 vs. Georgia, 2/9/16 (W, 82-48)

#### SHOOTING PERCENTAGES

Shot 70% from the field: .722 vs. Mississippi St., 2/15/86 Shot 65% from the field: .667 vs. UIC, 11/26/17 Shot 30% or less from the field: .281 at Texas A&M (1/10/15)

Allowed 50% shooting: .500 vs. Texas A&M, 1/9/18 Allowed 60% shooting: .640 by Florida, 3/4/07

Allowed 30% or less shooting: .283 by Georgia, 3/9/18 (62-49)
Allowed 20% or less shooting: .197 by Montana State,

11/23/14 (12-61) **Held opponent to zero 3-pointers:** at Auburn, 1/19/13 (0-15)

## FREE THROWS

**Shot 90% or better from FT line:** 90.0 (9-10) vs. Wisconsin (4/4/15)

Shot 100% from FT Line: 11-11 vs. Florida, 2/7/12 Shot 50% or less from FT line: .471 (8-17) at Texas A&M, 2/10/18

Attempted 40 FT: vs. Arkansas (40), 1/7/17
Attempted five or less FT: vs. South Carolina (4) 1/21/06
Made 30 FT: 30 vs. Auburn, 3/14/15 (30-35)

#### **3-POINTERS**

Hit 0 3-pointers: 0 vs. Davidson, 3/15/18 (0-6) Hit 10 3-pointers: 12 vs. Alabama, 3/10/18 (12-18) Hit 11 3-pointers: 12 vs. Alabama, 3/10/18 (12-18) Hit 12 3-pointers: 12 vs. Alabama, 3/10/18 (12-18) Hit 13 3-pointers: 13 vs. Texas A&M, 1/3/17 (13-25)

Hit 14 3-pointers: 15 vs. Georgia, 3/1/12 (15-27) Hit 15 3-pointers: 15 vs. Georgia, 3/1/12 (15-27)

Hit 16 3-pointers: 16 vs. UNC-Asheville, 12/23/96 (16-33) Hit 17 3-pointers: 20 vs. LSU, 3/4/95 (20-35) Hit 18 3-pointers: 20 vs. LSU, 3/4/95 (20-35)

Hit 19 3-pointers: 20 vs. LSU, 3/4/95 (20-35) Hit 20 3-pointers: 20 vs. LSU, 3/4/95 (20-35) **Hit 21 3-pointers:** 21 vs. North Carolina, 12/27/89 (21-48) **Hit 22 3-pointers:** Never

#### **SCORING MARGINS**

Won game by 50 points or more: 58 vs. Montana State (W, 86-28) 11/23/14

**Won game by 60 points or more:** 62 vs. Vanderbilt (W, 106-44) 3/5/03

Won game by 70 points or more: 74 vs. Tennessee-Martin (W, 124-50) 11/26/94
Lost game by 30 points or more: 30 at Tennessee (L, 88-58)

2/16/13
Lost game by 40 points or more: 41 at Vanderbilt (L, 93-52)

2/12/08 **Lost game by 50 points or more:** 55 at Kansas (L, 150-95) 12/9/89

Lost game by 60 points or more: 70 vs. Central (L, 87-17) 1/28/1910

Lost game by **70** points or more: 70 vs. Central (L, 87-17) 1/28/1910

Game decided by one point: vs. Texas A&M, 1/9/18 (W, 74-73)

Game decided by two points: vs. Tennessee, 2/3/18 (L, 61-59) Game decided by three points: vs. Kansas State, 3/22/18 (L,

61-58)
Two consecutive games decided by one point: vs. North Caro-

lina (W, 73-72) 12/3/11 and at Indiana (L, 73-72) 12/10/11
Three consecutive games decided by one point: Never
Two consecutive games decided by two points: at Ole Miss
(L, 71-69) 2/1/11 and Florida (L, 70-68) 2/5/11

Came back from 10-point deficit for win: W, 87-72 at Arkansas (2/20/18); Trailed by 11 at 11-0 (17:71 in 1st)

Came back from 11-point deficit for win: W, 87-72 at Arkansas (2/20/18); Trailed by 11 at 11-0 (17:71 in 1st)

Came back from 12-point deficit for win: W, 83-81 (OT) vs. Vanderbilt (1/30/18); Trailed by 14 at 45-31 (15:23 in 2nd) Came back from 13-point deficit for win: W, 83-81 (OT) vs.

Vanderbilt (1/30/18); Trailed by 14 at 45-31 (15:23 in 2nd)

Came back from 14-point deficit for win: W, 83-81 (OT) vs.

Vanderbilt (1/30/18); Trailed by 14 at 45-31 (15:23 in 2nd)

Came back from 15-point deficit for win: W, 83-76 at West

Virginia (1/27/18); Trailed by 17 at 40-23 (18:57 in 2nd)

Came back from 16-point deficit for win: W, 83-76 at West Virginia (1/27/18); Trailed by 17 at 40-23 (18:57 in 2nd)) Came back from 17-point deficit for win: W, 83-76 at West

Virginia (1/27/18); Trailed by 17 at 40-23 (18:57 in 2nd)

Came back from 18-point deficit for win: W, 73-67 vs. Van-

derbilt (2/28/17); Trailed by 19 at 25-6 (8:03 in 1st)

Came back from 19-point deficit for win: W, 73-67 vs. Vanderbilt (2/28/17); Trailed by 19 at 25-6 (8:03 in 1st)

Came back from 20-point deficit for win: W, 82-79 at Vanderbilt (2/22/97); Trailed by 22 at 40-18 (3:51 in 1st) Came back from 30-point deficit for win: W, 99-95 at LSU

(2/15/94); Trailed by 31 at 68-37 (15:34 in 2nd)

Came back from 31-point deficit for win: W, 99-95 at LSU (2/15/94); Trailed by 31 at 68-37 (15:34 in 2nd)

#### **REBOUNDS**

Pulled down 50 rebounds: 53 (15-38) vs. Troy, 11/20/17 Pulled down 55 rebounds: 59 (20-39) vs. Arizona State, 11/28/16

**Pulled down 60 rebounds:** 62 (19-43) vs. Morehead State, 12/16/96

#### **OVERTIME GAMES**

Played an overtime game: vs. Vanderbilt, 1/30/18 (W, 83-81 OT)

Won an overtime game: vs. Vanderbilt, 1/30/18 (W, 83-81 OT)

Played an SEC overtime game: vs. Vanderbilt, 1/30/18 (W, 83-81 OT)

Won an SEC overtime game: vs. Vanderbilt, 1/30/18 (W, 83-81 OT)

Lost an overtime game: at Texas A&M, 2/20/16 (L, 79-77 OT)
Lost an SEC overtime game: at Texas A&M, 2/20/16 (L, 79-77 OT)

Played an overtime game in SEC Tournament: vs. Texas A&M, 3/13/16 (W, 82-77 OT)

Won an overtime game in SEC Tournament: vs. Texas A&M, 3/13/16 (W, 82-77 OT)

Played two overtimes: at Texas A&M, 1/10/15 (W, 70-64 2ot) Played three overtimes: vs. Temple 12/7/57 (W, 85-83) Played four overtimes: Never played four overtime game Played consecutive games that went to overtime: 1/6/15 vs.

Ole Miss (W, 89-86) and 1/10/15 at Texas A&M (70-64)



## RUPP ARENA

#### Year-by-Year Records Season W-L Percetange 2017-18 16-2 .889 2016-17 15-2 .882 2015-16 17-0 1.000 2014-15 19-0 1.000 2013-14 16-2 .889 2012-13 16-2 .889 2011-12 18-0 1.000 2010-11 15-0 1.000 2009-10 18-0 1.000 2008-09 12-6 .667 2007-08 778 14-4 2006-07 14-2 .875 2005-06 10-5 .667 2004-05 14-1 .933 2003-04 11-2 .846 2002-03 12-1 .923 .800 2001-02 12-3 2000-01 11-1 .917 1999-2000 1.000 14-0 1998-99 12-1 .923 1997-98 750 9-3 1996-97 12-1 .923 1995-96 13-0 1.000 1994-95 12-1 .923 1993-94 13-1 .929 1992-93 16-0 1.000 1991-92 15-2 .882 1990-91 13-0 1.000 1989-90 13-2 .867 1988-89 8-6 .571 1987-88 14-2 .875 1986-87 13-2 .867 1985-86 18-0 1.000 1984-85 11-3 .786 1.000 1983-84 16-0 14-1 1982-83 .933 1981-82 15-1 .938 1980-81 15-0 1.000 1979-80 12-3 .800 1978-79 11-4 .733 1977-78 16-0 1.000 1976-77 12-2 .857 577-68 .895 Total

#### Top 10 All-Time Attendances

| No. | Att.   | Орр.        | Date     | Result   |
|-----|--------|-------------|----------|----------|
| 1.  | 24,479 | Louisville  | 1/20/10  | W, 71-62 |
| 2.  | 24,468 | N. Carolina | 12/5/09  | W, 68-66 |
| 3.  | 24,465 | Florida     | 2/10/07  | L, 64-61 |
| 4.  | 24,459 | Florida     | 2/4/03   | W, 70-55 |
| 5.  | 24,432 | Louisville  | 12/17/05 | W, 73-61 |
| 6.  | 24,431 | Florida     | 2/25/17  | W, 76-66 |
| 7.  | 24,428 | Florida     | 3/7/15   | W, 67-50 |
| 8.  | 24,425 | Florida     | 2/15/14  | L, 69-59 |
| 9.  | 24,418 | Kansas      | 1/28/17  | L, 79-73 |
| 10. | 24,416 | Arkansas    | 2/28/15  | W, 84-67 |
|     |        |             |          |          |

#### Top 10 Attendances of 17-18

| No. | Att.   | Орр.          | Date     | Result   |
|-----|--------|---------------|----------|----------|
| 1.  | 24,394 | Florida       | 1/20/18  | L, 66-64 |
| 2.  | 24,228 | Louisville    | 12/29/17 | W, 90-61 |
| 3.  | 23,332 | Tennessee     | 2/6/18   | L, 61-59 |
| 4.  | 23,220 | Alabama       | 2/18/18  | W, 81-71 |
| 5.  | 23,038 | Missouri      | 2/24/18  | W, 87-66 |
| 6.  | 22,922 | Harvard       | 12/2/17  | W, 79-70 |
| 7.  | 22,862 | Georgia       | 12/31/17 | W, 66-61 |
| 8.  | 22,690 | Virginia Tech | 12/16/17 | W, 93-86 |
| 9.  | 22,643 | Texas A&M     | 1/6/18   | W, 74-73 |
| 10. | 21,108 | Ole Miss      | 2/28/18  | W, 96-78 |
|     |        |               |          |          |

#### Cats Rock at Rupp

The Wildcats are 577-68 (.895) in Rupp Arena. Among the most notable marks of dominance as the nation's toughest venue to play include:

- A school record 54-game winning streak to begin the John Calipari
- The Wildcats are 309-42 (.880) in regular-season SEC games in the building
- Kentucky set a new program home record of 19 wins in 2014-15
- The Wildcats have gone undefeated at home in five of John Calipari's nine seasons
- Overall, UK has posted a perfect mark in 13 of Rupp Arena's 42 seasons

#### Cal Owns Longest Win Streaks in Rupp

With UK's 2011-12 season-opening victory over Marist, UK head coach John Calipari recorded his 34th consecutive win in Rupp Arena as UK's head coach. It broke former UK head coach Rick Pitino's longest streak of 33 games in the venue.

The winning streak reached as long as 54 games. Calipari didn't suffer his first loss in Rupp Arena until losing to Baylor in his fourth season. The 54-game run, however, was his longest career winning streak. He also had the second-longest streak in the arena as the Cats won 42 straight from March 4, 2014 to Nov. 25, 2016.

#### **Pack the House**

Kentucky has led the nation in average home attendance in 20 of the last 23 seasons including 2017-18. That number includes a Rupp Arena record of 24,110 in John Calipari's first season (2009-10) as head coach.

- Kentucky averaged 21,875 fans during the 2017-18 season
- UK has averaged 23,000 or more fans in seven of Calipari's nine sea-
- The Wildcats led the nation in average attendance in 2017-18

#### The Top-Ranked Team at Home

Kentucky has lost just three times at home as the Associated Press topranked team in the history of the program and just twice in Rupp Arena. Prior to the loss to UCLA by three on Dec. 3, 2016, the other two losses came by just one point.

The Wildcats are 53-2 all-time as the AP No. 1 team in Rupp Arena since its opening in 1976. The first loss was to Auburn, 53-52, on Jan. 9, 1988

#### Coach Cal in Rupp Arena

It's been downright difficult to beat the Wildcats in Rupp Arena during the John Calipari era. UK is 150-8 (.949) in Rupp Arena under Calipari.

- UK is 17-4 (.810) vs. ranked opponents in Rupp in the Calipari era
- The Wildcats are 133-4 (.971) vs. unranked teams in Rupp under Cal
- UK is 77-3 (.963) at home vs. nonconference foes under Calipari
- Calipari notched his 100th career win in Rupp Arena as UK's coach with the Wildcats' 110-75 rout of Auburn on Feb. 21, 2014. It took Calipari just 104 games to reach the century mark at home, the fastest of any UK coach

#### Cal Passes Hall for Rupp Record

With a 101-70 victory over Cleveland State on Nov. 23, 2016, John Calipari passed former UK head coach Joe B. Hall for wins in Rupp Arena history

Calipari currently has 150 victories inside the historic venue. Hall won 122.

#### Rupp Arena Quick Facts

| rapp Arena Galek races                   |  |  |
|--|--|--|
| 1976<br>Nov. 27, 1976                    |  |  |
| 577-68 (89.4)                            |  |  |
| 150-8 (95.0)                             |  |  |
| 23,000                                   |  |  |
| 24,479 (1/20/10)<br>54 (11/9/10-12/1/12) |  |  |
| 3  |  |  |
|  |  |  |

#### 2017-18 Opponent Breakdown

#### Utah Valley (Nov. 10)

All-time games in Rupp Arena: One UK record in Rupp vs. Utah Valley: 1-0 Last time in Rupp Arena: UK, 73-63 (11/10/17)

#### Vermont (Nov. 12)

All-time games in Rupp Arena: One UK record in Rupp vs. Vermont: 1-0 Last time in Rupp Arena: UK, 73-69 (11/12/17)

#### FTSU (Nov. 17)

All-time games in Rupp Arena: Four UK record in Rupp vs. ETSU: 4-0 Last time in Rupp Arena: UK, 78-61 (11/17/17)

#### Troy (Nov. 20)

All-time games in Rupp Arena: One UK record in Rupp vs. Troy: 1-0 Last time in Rupp Arena: UK, 70-62 (11/20/17)

#### Fort Wayne (Nov. 22)

All-time games in Rupp Arena: One UK record in Rupp vs. Fort Wayne: 1-0 Last time in Rupp Arena: UK, 86-67 (11/22/17)

#### UIC (Nov. 26)

All-time games in Rupp Arena: One UK record in Rupp vs. UIC: 1-0 Last time in Rupp Arena: UK, 107-73 (11/26/17)

#### Harvard (Dec. 2)

All-time games in Rupp Arena: One UK record in Rupp vs. Harvard 1-0 Last time in Rupp Arena: UK, 79-70 (12/26/17)

Virginia Tech (Dec. 16) All-time games in Rupp Arena: One UK record in Rupp vs. Virginia Tech: 1-0 Last time in Rupp Arena: UK, 93-86 (12/16/17)

#### Louisville (Dec. 29)

All-time games in Rupp Arena: 19 UK record in Rupp vs. UofL: 15-4 Last time in Rupp Arena: UK, 90-61 (12/27/17)

#### Georgia (Dec. 31)

UK record in Rupp Arena: 40 UK record in Rupp vs. UGA: 36-4 Last time in Rupp Arena: UK, 66-61 (12/31/17)

#### Texas A&M (Jan. 9)

All-time games in Rupp Arena: Five UK record in Rupp vs. TAMU: 3-2 Last time in Rupp Arena: UK, 74-73 (1/9/18)

#### Florida (Jan. 20)

All-time games in Rupp Arena: 42 UK record in Rupp vs. UF: 34-8 Last time in Rupp Arena: UF, 66-64 (1/20/18)

Mississippi State (Jan. 23) All-time games in Rupp Arena: 29 UK record in Rupp vs. MSU: 27-2 Last time in Rupp Arena: UK, 78-65 (1/23/18)

#### Vanderbilt (Jan. 30)

All-time games in Rupp Arena: 40 UK record in Rupp vs. VU: 38-2 Last time in Rupp Arena: UK, 83-81°t (1/30/18)

#### Tennessee (Feb. 6)

All-time games in Rupp Arena: 42 UK record in Rupp vs. UT: 37-5 Last time in Rupp Arena: UT, 61-59 (2/6/18)

#### Alabama (Feb. 17)

All-time games in Rupp Arena: 31 UK record in Rupp vs. UA: 26-5 Last time in Rupp Arena: UK, 81-71 (2/17/18)

#### Missouri (Feb. 24)

All-time games in Rupp Arena: Four UK record in Rupp vs. Mizzou: 4-0 Last time in Rupp Arena: UK, 87-66 (2/24/18)

Ole Miss (Feb. 28) All-time games in Rupp Arena: 31 UK record in Rupp vs. OM: 30-1 Last time in Rupp Arena: UK, 96-78 (2/28/18)



# COACH CALIPARI

#### UK vs. AP Ranked Foes Under Cal

#### In John Calipari Era (2009-Present)

#### E2-26

| 52-26   |   |  |  |  |
|---|---|--|--|--|
| vs. No. 13 Tennessee (SECT)   | March 11, 2018  | W, 77-72<br>L, 76-66                                     |  |  |
| at No. 10 Auburn  | Feb. 14, 2018   | L, 76-66   |  |  |
| vs. No. 15 Tennessee  | Feb. 6, 2018  | L, 61-59   |  |  |
| at No. 7 West Virginia<br>at No. 23 Tennessee   | Jan. 27, 2018<br>Jan. 6, 2018   | W, 83-76<br>L, 76-65                                     |  |  |
| vs. No. 4 Kansas (Chicago)  | Nov. 14, 2017   | L, 65-61   |  |  |
| vs. No. 5 North Carolina (NCAA)   | March 26, 2017  | L, 75-73   |  |  |
| vs. No. 8 UCLA (NCAA)   | March 24, 2017  | W, 86-75   |  |  |
| vs. No. 19 Wichita St. (NCAA)   | March 19, 2017  | W, 65-62   |  |  |
| vs. No. 13 Florida<br>at No. 24 Florida   | Feb. 25, 2017<br>Feb. 4, 2017   | W, 76-66<br>L, 88-66                                     |  |  |
| vs. No. 2 Kansas  | Jan. 28, 2017   | L, 79-73   |  |  |
| vs. No. 24 South Carolina   | Jan. 21. 2017   | W. 85-69   |  |  |
| at No. 10 Louisville<br>vs. No. 7 North Carolina (Las Vegas)                                  | Dec. 21, 2016<br>Dec. 17, 2016<br>Dec. 3, 2016                                      | W, 85-69<br>L, 73-70                                     |  |  |
|   | Dec. 17, 2016   | W, 103-100   |  |  |
| vs. No. 11 UCLA<br>vs. No. 13 Michigan St. (New York)   | Dec. 3, 2016  | L, 97-92   |  |  |
| vs. No. 13 Michigan St. (New York)  | March 19, 2016  | W, 69-48<br>L, 73-67                                     |  |  |
| vs. No. 14 Indiana (NCAA)<br>vs. No. 17 Texas A&M (SECT)                                      | March 13, 2016  | W, 82-77   |  |  |
| at No. 4 Kansas   | lan 30 2016   | L. 90-84   |  |  |
| vs. No. 16 Louisville   | Dec. 27, 2015<br>Nov. 17, 2015<br>April 4, 2015<br>March 28, 2015                   | W, 75-73<br>W, 74-63<br>L, 71-64                         |  |  |
| vs. No. 5 Duke (Chicago)<br>vs. No. 3 Wisconsin (NCAA)  | Nov. 17, 2015   | W, 74-63   |  |  |
| vs. No. 3 Wisconsin (NCAA)  | April 4, 2015   | L, /1-64   |  |  |
| vs. No. 8 Notre Dame (NCAA)<br>vs. No. 20 West Virginia (NCAA                                 | March 26, 2015  | W, 68-66<br>W 78-39                                      |  |  |
| vs. No. 21 Arkansas (SECT)  | March 15, 2015  | W. 78-63   |  |  |
| vs. No. 18 Arkansas   | Feb. 28, 2015   | W, 78-39<br>W, 78-63<br>W, 84-67                         |  |  |
| at No. 4 Louisville   | Dec. 27, 2014   | W, 58-50   |  |  |
| vs. No. 21 North Carolina   | Dec. 13, 2014   | W, 84-70   |  |  |
| vs. No. 6 Texas<br>vs. No. 5 Kansas (Indianapolis)  | Dec. 5, 2014  | W, 63-51<br>W, 72-40                                     |  |  |
| vs. No. 18 UConn (NCAA)   | April 7, 2014<br>April 5, 2014<br>April 5, 2014<br>March 30, 3014<br>March 23, 2014 | L, 60-54   |  |  |
| vs. No. 12 Wisconsin (NCAA)   | April 5, 2014   | W. 74-73   |  |  |
| vs. No. 7 Michigan (NČAA)<br>vs. No. 5 Louisville (NCAA)                                      | March 30, 3014  | W, 74-73<br>W, 75-72<br>W, 74-69<br>W, 78-76             |  |  |
| vs. No. 5 Louisville (NCAA)   | March 28, 2014  | W, 74-69   |  |  |
| vs. No. 2 Wichita St. (NCAA)  | March 25, 2014  | W, /8-/6   |  |  |
| vs. No. 1 Florida (SECT)  | March 8, 2014   | L, 61-60<br>L, 84-65                                     |  |  |
| at No. 1 Florida<br>vs. No. 3 Florida   | March 8, 2014<br>Feb. 15, 2014  | L, 69-59   |  |  |
| vs. No. 4 Louisville  | Dec. 28, 2013   | W, 73-66   |  |  |
| at No. 18 North Carolina  | Dec. 14, 2013   | L, 82-77   |  |  |
| vs. No. 20 Baylor (Dallas)<br>vs. No. 2 Michigan St. (Chicago)                                | Dec. 6, 2013  | L, 67-62<br>L, 78-74                                     |  |  |
| vs. No. 11 Florida  | March 9, 2013   | W, 61-57   |  |  |
| at No. 7 Florida  | March 9, 2013<br>Feb. 12, 2013<br>Jan. 29, 2013<br>Dec. 29, 2012                    | L, 69-52   |  |  |
| at No. 16 Ole Miss  | Jan. 29, 2013   | W, 87-74<br>L, 80-77                                     |  |  |
| at No. 4 Louisville   | Dec. 29, 2012   | L, 80-//   |  |  |
| vs. No. 9 Duke (Atlanta)<br>vs. No. 6 Kansas (NCAA)   | Nov. 13, 2012<br>April 2, 2012  | L, 75-68<br>W, 67-59                                     |  |  |
| vs. No. 17 Louisville (NCAA)  | April 2, 2012<br>March 31, 2012<br>March 23, 2012                                   | W. 69-61   |  |  |
| vs. No. 17 Louisville (NĆAA)<br>vs. No. 9 Baylor (NCAA)                                       | March 25, 2012  | W, 69-61<br>W, 82-70                                     |  |  |
| vs. No. 16 Indiana (NCAA)   | Marcii 25, 2012   | W, 87-71   |  |  |
| vs. No. 22 Florida (SECT)   | March 10, 2012  | W, 74-71<br>W, 74-59<br>W, 78-58                         |  |  |
| at No. 16 Florida<br>vs. No. 8 Florida  | March 4, 2012<br>Feb. 7, 2012<br>Dec. 31, 2011                                      | W, 74-59<br>W 78-58                                      |  |  |
| vs. No. 4 Louisville  | Dec. 31. 2011   | W, 69-62   |  |  |
| vs. No. 5 North Carolina  | Dec. 3, 2011  | W, 73-72   |  |  |
| vs. No. 12 Kansas (New York)  | Nov. 15, 2011   | W, 73-72<br>W, 75-65<br>L, 56-55                         |  |  |
| vs. No. 9 UConn (NCAA)  | Dec. 3, 2011<br>Nov. 15, 2011<br>April 2, 2011                                      | L, 56-55   |  |  |
| vs. No. 7 North Carolina (NCAA)<br>vs. No. 1 Ohio State (NCAA)                                | March 27, 2011<br>March 25, 2011  | W, 76-69<br>W, 62-60                                     |  |  |
| vs. No. 22 West Virginia (NCAA)   | March 19 2011   | W, 71-63   |  |  |
| vs. No. 12 Florida (SECT)   | March 13, 2011<br>March 1, 2011<br>Feb. 26, 2011<br>Feb. 12, 2011<br>Dec. 31, 2010  | W, 71-63<br>W, 70-54                                     |  |  |
| vs. No. 21 Vanderbilt   | March 1, 2011   | W, 68-66   |  |  |
| vs. No. 13 Florida  | Feb. 26, 2011   | W, 76-68<br>L, 81-77                                     |  |  |
| at No. 21 Vanderbilt<br>at No. 22 Louisville  | Dec. 31, 2010   | W /8-63  |  |  |
| vs. No. 23 Notre Dame (Louisville)  | DEC. O. ZUIU  | W, 72-58   |  |  |
| vs. No. 13 Washington (Maui)  | Nov. 23, 2010   | W, 74-67   |  |  |
| vs. No. 13 Washington (Maui)<br>vs. No. 6 West Virginia (NCAA)<br>vs. No. 15 Tennessee (SECT) | March 12, 2010  | W, 72-58<br>W, 74-67<br>L, 73-66<br>W, 74-45<br>L, 74-65 |  |  |
| at No. 19 Tennessee (SECT)  | rvidicii 13, 2010<br>Feb 27 2010  | νν, 74-45<br>Ι 74-65                                     |  |  |
| at No. 17 Vanderbilt  | Feb. 20, 2010   | W, 58-56   |  |  |
| vs. No. 12 Tennessee<br>vs. No. 25 Ole Miss   | Feb. 27, 2010<br>Feb. 20, 2010<br>Feb. 13, 2010<br>Feb. 2, 2010                     | W, 58-56<br>W, 73-62<br>W, 85-75                         |  |  |
| vs. No. 25 Ole Miss   | Feb. 2, 2010  | W, 85-75   |  |  |
| vs. No. 21 Vanderbilt<br>vs. No. 14 UConn (New York)  | Jan. 30, 2010<br>Dec. 9, 2009<br>Dec. 5, 2009                                       | W, 85-72   |  |  |
| vs. No. 14 Ocoliii (New York)   | Dec. 5, 2009  | W, 64-61<br>W, 68-66                                     |  |  |
|   |   | .,   |  |  |

#### Calipari's Record at UK vs:

| vs. No. 1    | 1-2   |
|--------------|-------|
| vs. Top 3    | 2-6   |
| vs. Top 5    | 9-10  |
| vs. Top 10   | 20-16 |
| vs. Top 15   | 32-19 |
| vs. Top 20   | 42-23 |
| vs. Top 25   | 52-26 |
| Home         | 17-4  |
| Away         | 6-11  |
| Neutral      | 29-11 |
| SEC Tourney  | 5-1   |
| NCAA Tourney | 15-6  |

#### **Calipari in the NCAA Tournament**

John Calipari made his 19th NCAA Tournament in 2018. Kentucky is 28-6 (.824) in NCAA Tournament games under the direction of Calipari. He is 53-17 (.757) as a head coach in NCAA Tournament games.

Calipari-coached teams appeared in four of five Final Fours from 2011 to 2015, the first time that happened since Duke went to five straight Final Fours (1988, 89, 90, 91, 92). Calipari leads the country with five Final Four appearances since 2008. He has advanced teams to six Final Fours in his on-court career, which is tied for the seventh most by a coach all-time. Only three coaches all-time have appeared in four of five Final Fours (Calipari, Mike Krzyzewski and John Wooden).

UK is making its seventh Sweet 16 appearance in nine seasons under Calipari. No other team in the country has more appearances in the Sweet 16 during that span. UK is 6-0 in those previous Sweet 16 games.

Calibari has advanced to the Sweet 16 in 14 of his 19 NCAA Tournament appearances. He is 11-3 in Sweet 16 games in his career. Of Calipari's 17 eliminations in the NCAA Tournament, he has only lost twice to double-digit seeds. He's never lost to a team

#### Calipari Receives NABC Metropolitan Award at Final Four

Already a Naismith Memorial Basketball Hall of Famer, Kentucky men's basketball head coach John Calipari was awarded the National Association of Basketball Coaches' Metropolitan Award at the Final Four in April.

Calipari was selected as the 2018 recipient of the storied award and joined basketball legends John Wooden, Dean Smith and Phog Allen, among others, as winners of the award. Kentucky greats Adolph Rupp and C.M. Newton have won the award as well, in 1966 and

The award was presented to Calipari at the annual NABC Guardians of the Game Awards Show in San Antonio.

#### **Another Milestone Reached: 700 Victories**

With Kentucky's win over UIC on Nov. 26, 2017, John Calipari reached the 700 on-court win plateau. He is one of just 41 coaches, regardless of NCAA level of classification, to reach that barrier. Only 29 coaches have done it with at least 10 seasons at the Division I level.

Calipari became the fourth-fastest coach to 700 on-court wins ever. Only Adolph Rupp (836 games), Jerry Tarkanian (876 games) and Roy Williams (879 games) did it faster.

#### **Moving Up the Kentucky Career Wins List**

With a 78-65 victory vs. Mississippi State on Jan. 23, John Calipari notched his 264th career win at Kentucky, moving him past Tubby Smith, who finished his UK career with a 263-83 mark. Calipari trails only the legendary Adolph Rupp (876 wins) and Joe B. Hall (297) for most wins at Kentucky. Calipari currently has 275 wins at Kentucky.

Although he's still climbing the charts, he's doing it faster than anyone else in school history. With a thrilling 75-73 victory over rival Louisville on Dec. 26, 2015, John Calipari captured his 200th career win at Kentucky faster than any coach in UK history — and nearly faster than anyone has ever done it at any school.

Calipari reached the 200-win plateau in his 240th career game at Kentucky. Rick Pitino, previously the fastest to 200 wins at UK prior to Calipari, didn't capture his 200th Wildcat win until his 249th game. Rupp reached 200 during his 250th game.

Not only did Calipari reach the 200-win mark in record pace at Kentucky, he also nearly set the all-time Division I mark. With the win over U of L, he became the second-fastest Division I men's basketball coach to reach 200 victories at a single school, behind only LIU-Brooklyn's Clair Bee, who achieved the feat in 231 games.

Calipari is only the fifth UK coach to reach the 200-win plateau. He's currently the only coach in NCAA history with at least 189 victories at three different schools.

Calipari reached his 250th career win at Kentucky with a 73-63 come-from-behind victory vs. Utah Valley for the 2017-18 season opener. Calipari reached 250 wins at UK faster than any other Wildcat coach. It took Rupp 312 games to reach 250 wins, whereas it took Calipari just 303.

#### First-Ballot Hall of Famer

Kentucky men's basketball coach John Calipari joined basketball's fraternity of legends in September 2015 after being elected to the Naismith Memorial Basketball Hall of Fame on the first ballot.

Calipari joined an elite group of basketball players and coaches in the Naismith Hall of Fame, considered to be one of the ultimate honors in the sport. The Class of 2015 included Calipari, Dick Bevetta, Wildcat Louie Dampier, Lindsay Gaze, Tom Heinsohn, John Isaacs, Spencer Haywood, Lisa Leslie, Dikembe Mutombo, George Raveling and JoJo White.

#### Calipari in Elite Company with Conference Championships

Kentucky men's basketball coach John Calipari added another first to his Hall of Fame career in 2017. When Kentucky clinched at least a share of the 2017 Southeastern Conference championship by beating Vanderbilt on Feb. 28, 2017, he made history as a head coach. Calipari is the first NCAA Division I coach to lead three different programs (UMass, Memphis, Kentucky) to five on-court regular-season league titles five different times. He won the Atlantic 10 at the helm of UMass in 1992, 93, 94, 95 and 96. Memphis claimed the Conference USA crown in 2004, 06, 07, 08 and 09. Kentucky has captured the SEC five times in 2010, 12, 15, 16 and 17.

Perhaps more impressive is that Calipari has 30 combined regular-season and tournament championships after the 2018 SEC Tournament title. That trails only Mark Few of Gonzaga (32 titles) among all active coaches. All-time, Calipari trails only the great Adolph Rupp (41) and Few.

#### **Calipari Unrivaled in Conference**

John Calipari has won 15 league regular-season championships (including the 2010, 2012, 2015, 2016 and 2017 SEC championships) seven more than the next-closest coach in the SEC (Bruce Pearl has eight conference titles). With a 2018 SEC Tournament championship -- Calipari's fourth straight and sixth at UK -- he owns 15 conference tournament titles, 11 more than his closest competitor (Ben Howland).

He's tallied a 329-101 (.765) all-time record within conference play as a head coach and owns a 121-35 (.776) record since joining the SEC. Although he's been publicly outspoken against conference tournaments -- only because he doesn't favor playing three or more games on consecutive days to win the tournament -- his teams have gotten up for them. Calipari's teams at UMass, Memphis and Kentucky have been to 19 conference championship games in his 26-year career, winning a remarkable 15 of them.

#### There's No Place Like Home

Since the 2000-01 season, John Calipari-coached teams have posted a 303-27 (.918) record at home. At UK, Coach Cal is 150-8 (.949) in Rupp Arena

In five of Calipari's eight full seasons at Kentucky, the Wildcats have posted an undefeated record at home, including a school-record 19-0 mark during the 2014-15 season.

#### AHEAD OF THE BARON OF THE BLUEGRASS

- Legendary coach Adolph Rupp won 876 career games while he was the coach of UK. He also led Kentucky to five NCAA titles during his 41-year tenure.
- John Calipari is ahead of the pace set by the legend as far as victories to begin his career at UK. Calipari (.811) is slightly behind Rupp (.822) in total UK career winning percentage.

| Coach         | Games | Record | Next Game (340th Game)                   |
|---------------|-------|--------|--|
| John Calipari | 339   | 275-64 | 2018-19 season opener                    |
| Adolph Rupp   | 339   | 274-65 | def. Ohio 60-52 (Feb. 19, 1946)          |
| Tubby Smith   | 339   | 260-79 | lost to Vanderbilt 67-65 (Feb. 25, 2007) |
| Joe B. Hall   | 339   | 257-82 | def. Purdue 86-67 (Dec. 28, 1983)        |
| Rick Pitino   | 270   | 220-50 | End of UK coaching career at 270th game  |



# COACH CALIPA

#### UK vs. AP Ranked Foes Under Cal

#### Record as AP Top-Ranked Coach Since 2009-10

| Coach              | Schools    | Records |
|--------------------|------------|---------|
| 1. John Calipari   | Kentucky   | 69-7    |
| 2. Mike Krzyzewski | Duke       | 39-6    |
| 3. Bill Self       | Kansas     | 39-7    |
| 4. Jay Wright      | Villanova  | 28-6    |
| 5. Jim Boeheim     | Syracuse   | 15-4    |
| 6. Tom Crean       | Indiana    | 14-3    |
| 7. Thad Matta      | Ohio State | 13-2    |
| 8. Sean Miller     | Arizona    | 12-1    |
| 9. Billy Donovan   | Florida    | 11-1    |
| 10. Mark Few       | Gonzaga    | 10-2    |
|                    |            |         |

#### Record as AP Top-Ranked Coach **Active**

| Schools            | Records  |
|--------------------|--|
| Duke               | 205-30   |
| UK, Memphis, UMass | 110-12   |
| UNC, Kansas        | 95-18  |
| Kansas             | 41-8   |
| Illinois           | 30-2   |
| Villanova          | 28-6   |
| Syracuse           | 24-5   |
| Ohio State         | 22-3   |
| Cincinnati         | 20-4   |
| Indiana            | 14-3   |
|                    | Duke UK, Memphis, UMass UNC, Kansas Kansas Illinois Villanova Syracuse Ohio State Cincinnati |

through games on April 2, 2018

Calipari owns both of UK's longest winning streaks in the arena. He began his career at UK with a 54-game winning streak at Rupp Arena. It was the longest winning streak since the arena opened in 1976. With a win over Georgia on Feb. 9, 2016, he secured the second-longest streak in the storied building at 34 games (which ended at 42).

|    | Coach         | Streak (Yrs) |
|----|---------------|--------------|
| 1. | John Calipari | 54 (2010-13) |
| 2. | John Calipari | 42 (2014-17) |
| 3. | Rick Pitino   | 33 (1992-94) |
| 4. | Joe B. Hall   | 30 (1981-82) |
| 5. | Rick Pitino   | 27 (1995-97) |

#### Life Away From Home Isn't So Bad Either

As good as John Calipari's team's have been at home, they're pretty good in hostile environments on the road. Dating back to the 2005-06 season, Calipari has recorded a 92-43 (.681) record on the road

At neutral-site venues, Kentucky is 72-16 all-time under Calipari.

#### Calipari at No. 1

John Calipari is one of just two coaches (Frank McGuire) to lead three programs to a No. 1 ranking. Calipari has led six of his nine UK teams to the ranking and seven of his last 11 teams to the No. 1 ranking (he's done it nine times overall).

- When Coach Cal's teams have been at the top, they've been difficult to knock off:

   Calipari is 110-12 (.902) as the top-ranked Associated Press Top 25 coach in the country
- He's 69-7 (.908) when his team is at the top of the AP Top 25 as UK's head coach
- Calipari tallied a 32-4 mark at UMass when the Minutemen were No. 1 and he was 9-1 at Memphis when he had the Tigers at the
- pinnacle of the rankings
- Calipari (110) trails only Duke's Mike Krzyzewski (205) in active coaches with victories at No. 1
- Calipari has coached 122 career games as a No. 1 team, the fourth most in NCAA history, trailing Krzyzewski (235), John Wooden (228) and Adolph Rupp (131)
- Among coaches who have owned a No. 1 ranking in at least 119 games, Calipari's winning percentage of .902 trails only Wooden (.952) and is ahead of active coach Krzyzewski (.872)

#### 30 is the new 20: Calipari Secures Another 20-Win Season

With an 87-66 win over Missouri on Feb. 24, John Calipari achieved another feat in his decorated coaching career. With his 20th victory in 2018, he secured his 24th consecutive on-court 20-win season. He leads all active coaches with that streak, ahead of Mike Krzyzewski (22) and Bill Self (20) who both also claimed a 20-win season in 2017-18.

With a first-round win over Northern Kentucky in the 2017 NCAA Tournament, Calipari and the Cats clinched a 30-win season for the

fourth time in eight seasons as head coach. Calipari has 10 seasons with 30 or more on-court wins. Only Krzyzewski (14) and Roy Williams (12) have more 30-win seasons as an active head coach. Calipari is the first coach in NCAA Division I history to record five straight oncourt 30-win seasons, notching 30 wins in consecutive seasons from 2005-06 to 2009-10.

#### The Success Rate

SN (2), USBWA (2), NABC (2), AP (2)

SEC Player of the Year John Wall Anthony Davis Tyler Ulis Malik Monk

SEC Defensive

Player of the Year Anthony Davis Nerlens Noel

of the Year DeMarcus Cousins John Wall

Terrence Jones Anthony Davis Nerlens Noel Julius Randle Karl-Anthony Towns

lie Cauley-Stein Tyler Ulis

SEC Freshman(Coaches)/Newcomer(AP)

SEC Sixth Man of the Year
Darius Miller 2012 (Coaches)
Kyle Wiltjer 2013 (Coaches)
Devin Booker 2015 (Coaches)

CoSIDA Academic All-America Alex Poythress (2nd) 2016

All-Ar DeMa AP (1)

John \
AP (1)

Antho

Micha Julius NABC Willie Karl-A Tyler I

John Calipari has graduated 100 percent of the players (17 of 17) who have been eligible to receive their diploma by the end of their senior years and exhausted their athletic eligibility. Of that group, Patrick Patterson, Jarrod Polson and Alex Poythress completed their degrees in three years. Redshirt junior Dillon Pulliam is slated to graduate in May of 2018.

#### All-Time Calipari Draft Picks

| Player (School)             | Round  | Year (Overall) |
|-----------------------------|--------|----------------|
| Bam Adebayo (UK)            | First  | 2017 (14)      |
| Eric Bledsoe (UK)           | First  | 2010 (18)      |
| Devin Booker (UK)           | First  | 2015 (13)      |
| Antonio Burks (MEM)         | Second | 2004 (36)      |
| Marcus Camby (UMASS)        | First  | 1996 (2)       |
| Rodney Carney (MEM)         | First  | 2006 (16)      |
| DeMarcus Cousins (UK)       | First  | 2010 (5)       |
| Willie Cauley-Stein (UK)    | First  | 2015 (6)       |
| Anthony Davis (UK)          | First  | 2012 (1)       |
| Joey Dorsey (MEM)           | Second | 2008 (33)      |
| C. Douglas-Roberts (MEM)    | Second | 2008 (40)      |
| Robert Dozier (MEM)         | Second | 2009 (60)      |
| Tyreke Evans (MEM)          | First  | 2009 (4)       |
| De'Aaron Fox (UK)           | First  | 2017 (5)       |
| Archie Goodwin (UK)         | First  | 2013 (29)      |
| Josh Harrellson (UK)        | Second | 2011 (45)      |
| Andrew Harrison (UK)        | Second | 2015 (44)      |
| Dakari Johnson (UK)         | Second | 2015 (48)      |
| Terrence Jones (UK)         | First  | 2012 (18)      |
| Enes Kanter (UK)            | First  | 2011 (3)       |
| Michael Kidd-Gilchrist (UK) | First  | 2012 (2)       |
| Brandon Knight (UK)         | First  | 2011 (8)       |
| Skal Labissiere (UK)        | First  | 2016 (28)      |
| Doron Lamb (UK)             | Second | 2012 (42)      |
| DeAndre Liggins (UK)        | Second | 2011 (53)      |
| Trey Lyles (UK)             | First  | 2015 (12)      |
| Darius Miller (UK)          | Second | 2012 (46)      |
| Malik Monk (UK)             | First  | 2017 (11)      |
| Jamal Murray (UK)           | First  | 2016 (7)       |
| Nerlens Noel (UK)           | First  | 2013 (6)       |
| Daniel Orton (UK)           | First  | 2010 (29)      |
| Patrick Patterson (UK)      | First  | 2010 (14)      |
| Julius Randle (UK)          | First  | 2014 (7)       |
| Lou Roe (UMass)             | Second | 1995 (30)      |
| Derrick Rose (MEM)          | First  | 2008 (1)       |
| Marquis Teague (UK)         | First  | 2012 (29)      |
| Karl-Anthony Towns (UK)     | First  | 2015 (1)       |
| Tyler Ulis (UK)             | Second | 2016 (34)      |
| Dajuan Wagner (MEM)         | First  | 2002 (6)       |
| John Wall (UK)              | First  | 2010 (1)       |
| Shawne Williams (MEM)       | First  | 2006 (17)      |
| James Young (UK)            | First  | 2014 (17)      |
|                             |        |                |

#### **UK Collegiate Awards Under Calipari**

|                                | on collegiate Awai                        | de Cilaci                      |
|--------------------------------|---|--------------------------------|
| merica Honors                  | All-SEC                                   |                                |
| arcus Cousins (2010)           | D. Cousins (2010)                         | 1st (Coaches/AP)               |
| ), NABC (2), USBWA (2), SN (2) | P. Patterson (2010)                       | 1st (Coaches)/2nd (AP)         |
| ,, -(,, (,,- (,,-              | John Wall (2010)                          | 1st (Coaches/AP)               |
| Wall (2010)                    | T. Jones (2011)                           | 1st (Coaches/AP)               |
| ), NABC (2), USBWA (2), SN (2) | B. Knight (2011)                          | 1st (Coaches)/2nd (AP)         |
|                                | Anthony Davis (2012)                      | 1st (Coaches/AP)               |
| ony Davis (2012)               | M. Kidd-Gilchrist (2012)                  |                                |
| ), NABC (2), USBWA (2), SN (2) | T. Jones (2012)                           | 2nd (Coaches/AP)               |
| 110 11 011 1 1 1 (0040)        | Doron Lamb (2012)                         | 2nd (Coaches)                  |
| ael Kidd-Gilchrist (2012)      | Nerlens Noel (2013)                       | 1st (Coaches/AP)               |
| ), USBWA (2), NABC (3), SN (2) | Julius Randle (2014)                      | 1st (Coaches/AP)               |
| Randle (2014)                  | James Young (2014)<br>Devin Booker (2015) | 2nd (Coaches)<br>2nd (Coaches) |
| C(3)                           | W. Cauley-Stein (2015)                    | 1st (Coaches/AP)               |
| - (3)                          | Aa. Harrison (2015)                       | 2nd (Coaches/AP)               |
| Cauley-Stein (2015)            | K. Towns (2015)                           | 1st (Coaches/AP)               |
| C (1), USBWA (1), SN (1)       | Tyler Ulis (2016)                         | 1st (Coaches/AP)               |
| - (-), (-), (-)                | Jamal Murray (2016)                       | 1st (Coaches/AP)               |
| Anthony Towns (2015) SN (3)    | Malik Monk (2017)                         | 1st (Coaches/AP)               |
| , , , , , ,                    | De'Aaron Fox (2017)                       | 1st (Coaches/AP)               |
| Ulis (2016)                    | Bam Adebayo (2017)                        | 2nd (Coaches/AP)               |
| ), SN (1), USBWA (2), NABC (2) | Kevin Knox (2018)                         | 1st (Coaches)                  |
|                                | S. GAlexander (2018)                      | 2nd (Coaches)                  |
| Monk (2017)                    |   |                                |

#### All-SEC Defensive Team Patrick Patterson DeAndre Liggins Anthony Davis Michael Kidd-Gilchrist 2010 2011 2012 2012 2013 2013 2015 Nerlens Noel Willie Cauley-Stein Willie Cauley-Stein Tyler Ulis

2016 Coaches' All-SEC Freshman Team

| DeMarcus Cousins       | 2010 |
|------------------------|------|
| John Wall              | 2010 |
| Brandon Knight         | 2011 |
| Terrence Jones         | 2011 |
| Doron Lamb             | 2011 |
| Anthony Davis          | 2012 |
| Michael Kidd-Gilchrist | 2012 |
| Willie Cauley-Stein    | 2013 |
| Archie Goodwin         | 2013 |
| Nerlens Noel           | 2013 |
| Alex Poythress         | 2013 |
| Julius Randle          | 2014 |
| James Young            | 2014 |
| Devin Booker           | 2015 |
| Trey Lyles             | 2015 |
| Karl-Anthony Towns     | 2015 |
| Tyler Ulis             | 2015 |
| Jámal Murray           | 2016 |
| Malik Monk ´           | 2017 |
| De'Aaron Fox           | 2017 |

Kevin Knox

#### NCAA Final Four Team Anthony Davis (MVP) Michael Kidd-Gilchrist 2012 Doron Lamb Julius Randle 2012 2014 James Young 2014

Shai Gilgeous-Alexander 2018

| NCAA Regional Tourr     |      |
|-------------------------|------|
| DeMarcus Cousins        | 2010 |
| John Wall               | 2010 |
| Josh Harrellson         | 2011 |
| B. Knight (MVP)         | 2011 |
| DeAndre Liggins         | 2011 |
| M. Kidd-Gilchrist (MVP) | 2012 |
| Anthony Davis           | 2012 |
| Doron Lamb              | 2012 |
| Aaron Harrison          | 2014 |
| Marcus Lee              | 2014 |
| Julius Randle (MVP)     | 2014 |
| Willie Cauley-Stein     | 2015 |
| Andrew Harrison         | 2015 |
| K. Towns (MVP)          | 2015 |
| De'Aaron Fox            | 2017 |
| Isaac Humphries         | 2017 |
|                         |      |

| SEC All-Tournament I  | eam  |
|-----------------------|------|
| John Wall             | 2010 |
| Eric Bledsoe          | 2010 |
| DeMarcus Cousins      | 2010 |
| Darius Miller         | 2011 |
| Brandon Knight        | 2011 |
| Josh Harrellson       | 2011 |
| Anthony Davis         | 2012 |
| Terrence Jones        | 2012 |
| Aaron Harrison        | 2014 |
| Julius Randle         | 2014 |
| Willie Cauley-Stein   | 2015 |
| Aaron Harrison        | 2015 |
| Andrew Harrison       | 2015 |
| Jamal Murray          | 2016 |
| Tyler Ulis            | 2016 |
| Bam Adebayo           | 2017 |
| De'Aaron Fox          | 2017 |
| Dominique Hawkins     | 2017 |
| Wenyen Gabriel        | 2018 |
| S. Gilgeous-Alexander | 2018 |
| Kevin Knox            | 2018 |
|                       |      |





2010 (Coaches/AP) 2012 (Coaches/AP) 2016 (Coaches/AP) 2017 (AP)

2012 (Coaches) 2013 (Coaches) 2015 (Coaches)

2016 (Coaches

2010 (Coaches) 2010 (AP) 2011 (Coaches/AP) 2012 (Coaches/AP) 2013 (Coaches/AP) 2014 (Coaches/AP) 2015 (Coaches/AP) 2017 (Coaches/AP) 2018 (Coaches)

## COACH CALIPAR

In the NCAA's Academic Progress Rate, which measures eligibility, retention and graduation. UK has posted a single-year Academic Progress Rate of 977 or higher in every season under Calipari, including a perfect 1,000 in the last four single-year reports. Kentucky's four-year composite score in the most recent report, which was released in May of 2017, was a 1,000, earning the team an NCAA academic award for the third year in a row for finishing in the top 10 percent of Division I men's basketball programs. Under Calipari, the Wildcats routinely post a 3.0 grade-point average or better.

#### **Dream Maker**

As someone who prides himself on helping young men reach their dreams, Coach Cal has helped 42 players earn selection in the NBA Draft during his college coaching career, including 31 over his first eight seasons at Kentucky, which is more than any other coach.

- Four No. 1 overall selections (Derrick Rose, John Wall, Anthony Davis and Karl-Anthony Towns) during the nine drafts from 2008 to 2016. No other coach has more than two No. 1 picks
  • In 2010, five of his UK players were selected in the first round for the first time in NBA history
- His six players in the 2012 and 2015 NBA drafts are the most in the two-round era
- Churned out 31 NBA Draft picks, 24 first-rounders, three No. 1 overall selections, seven top-five picks and 17 lottery picks at Kentucky Of the 49 players who have finished their college careers at Kentucky under Calipari, 31 have been selected in the NBA Draft (63.3 percent)
- Of the 21 players at UK who have declared for the NBA Draft after their freshman seasons, all 21 have been first-round picks. He is 25 for 25 in that regard when including his players from Memphis

  Dating back to the 2008 draft, 36 players under Coach Cal have been taken in the NBA Draft, including 26 first-rounders
- Only coach to produce the top two picks in the same draft (2012 Anthony Davis and Michael Kidd-Gilchrist)
- Produced a top-10 pick in 10 straight drafts since 2008. No other school has had a first-rounder in each of the last nine drafts

#### **Developing Talent**

John Calipari hasn't just signed the best talent in the country while he's been at Kentucky; he's been the best at developing that talent and getting it ready for the next level.

Of the 27 top-25 Rivals.com players Kentucky has signed and have completed their college eligibility, 24 were drafted and 21 were selected in the first round. Those draft numbers don't include anyone from the 2017-18 roster.

But that's only half the story. Calipari's players don't just make it to the pros; they're better prepared than anyone else. The proo is in the numbers

Over the course of his career, Calipari's more than 45 NBA pros have nearly \$1.5 billion in NBA contracts alone, which doesn't include endorsement deals and overseas contracts. Of his UK players in the NBA, they've earned more than \$1 billion in guaranteed contracts.

#### **Double-Digit Win Streaks**

Kentucky's 38-game winning streak in 2014-15 was historic, but it wasn't completely out of the norm for John Calipari. With Kentucky's 14-game winning streak at the end of the 2016-17 season, Calipari has 18 streaks in his career where his teams have won 10 or more consecutive games during the season.

They've won 15 or more straight games nine times, 20 or more six times, 25 or more five times, and 30 or more one time. UK's 14-game winning streak before its season-ending loss last season was its longest since the 38-game winning streak in 2014-15.

| 10. 14 Kentucky, 2016-17 |
|--------------------------|
| 14 UMass, 1991-92        |
| 12. 12 Memphis, 2007-08  |
| 12 Memphis, 2002-03      |
| 12 UMass, 1992-93        |
| 15. 11 Memphis, 2003-04  |
| 16. 10 Memphis, 2001-02  |
| 10 UMass, 1993-94        |
| 10 Kentucky, 2010-11     |
|                          |

#### Calipari Knows Defense

Defense has always been a staple of John Calipari-coached teams. Dating back to complete NCAA records beginning in 2001-02, Calipari's teams have been among national leaders in several critical defensive categories.

| Year         | FG % Def.   | Rebound Margin | Scoring Margin | Blocks     |
|--------------|-------------|----------------|----------------|------------|
| 2001-02 (UM) | 13th (39.5) | 11th (+6.6)    | 15th (+11.2)   | 54th (4.4) |
| 2002-03 (UM) | 28th (40.6) | 44th (+4.1)    | 32nd (+8.0)    | 26th (5.1) |
| 2003-04 (UM) | 34th (40.5) | 58th (+3.4)    | 48th (+7.1)    | 20th (5.0) |
| 2004-05 (UM) | 4th (38.4)  | 75th (+2.9)    | 62nd (+5.9)    | 13th (5.4) |
| 2005-06 (UM) | 2nd (38.0)  | 9th (+6.7)     | 5th (+14.6)    | 8th (6.4)  |
| 2006-07 (UM) | 12th (39.0) | 28th (+5.3)    | 5th (+5.8)     | 12th (5.9) |
| 2007-08 (UM) | 12th (39.1) | 16th (+6.2)    | 2nd (+18.0)    | 8th (6.1)  |
| 2008-09 (UM) | 1st (37.1)  | 19th (+6.1)    | 2nd (+16.3)    | 7th (6.0)  |
| 2009-10 (UK) | 3rd (37.8)  | 4th (+8.1)     | 6th (+14.3)    | 4th (7.2)  |
| 2010-11 (UK) | 15th (39.4) | 60th (+3.6)    | 13th (+11.4)   | 3rd (6.3)  |
| 2011-12 (UK) | 1st (37.4)  | 12th (+6.8)    | 1st (+16.8)    | 1st (8.6)  |
| 2012-13 (UK) | 30th (39.2) | 48th (+4.3)    | 48th (+8.2)    | 3rd (6.6)  |
| 2013-14 (UK) | 59th (41.1) | 2nd (+9.4)     | 43rd (+8.2)    | 13th (5.9) |
| 2014-15 (UK) | 1st (35.4)  | 15th (+6.8)    | 1st (+20.1)    | 2nd (6.9)  |
| 2015-16 (UK) | 24th (39.7) | 39th (+5.2)    | 17th (+11.4)   | 6th (5.8)  |
| 2016-17 (UK) | 98th (42.4) | 39th (+4.7)    | 9th (+13.4)    | 15th (5.3) |
| 2017-18 (UK) | 14th (40.4) | 40th (+5.1)    | 68th (+6.5)    | 31st (4.8) |

rankings through April 2

#### Former Players' NBA Awards

|                            |           | I Office i              | riuye | IS NDA AWAI         | u <sub>3</sub> |                       |        |
|----------------------------|-----------|-------------------------|-------|---------------------|----------------|-----------------------|--------|
| NBA Player of the Yea      | ar        | DeMarcus Cousins (2nd   | 2015  | Anthony Davis (2nd) | 2015           | John Wall             | 2014   |
| Derrick Rose               | 2011      | Derrick Rose (1st)      | 2012  | John Wall (2nd)     | 2015           | Derrick Rose          | 2012   |
|                            |           | Derrick Rose (1st)      | 2011  | Marcus Camby (1st)  | 2008           | Derrick Rose          | 2011   |
| NBA Rookie of the Ye       | ear       |                         |       | Marcus Camby (1st)  | 2007           | Derrick Rose          | 2010   |
| Karl-Anthony Towns         | 2016      | All-NBA Rookie Team     |       | Marcus Camby (2nd)  | 2006           |                       |        |
| Tyreke Evans               | 2010      | Jamal Murray (2nd)      | 2017  | Marcus Camby (2nd)  | 2005           | All-Star Game MVP     |        |
| Derrick Rose               | 2009      | K. Towns (1st)          | 2016  |                     |                | Anthony Davis         | 2017   |
|                            |           | Devin Booker (1st)      | 2016  | NBA All-Star Team   |                |                       |        |
| <b>NBA Defensive Playe</b> | r of      | W.Cauley-Stein (2nd)    | 2016  | DeMarcus Cousins    | 2018           | Rising Stars Challeng | ge MVP |
| the Year                   |           | Nerlens Noel (1st)      | 2015  | Anthony Davis       | 2018           | Jamal Murray          | 2017   |
| Marcus Camby               | 2007      | Anthony Davis (1st)     | 2013  | Karl-Anthony Towns  | 2018           | John Wall             | 2011   |
|                            |           | M. Kidd-Gilchrist (2nd) | 2013  | John Wall           | 2018           | Tyreke Evans          | 2010   |
| <b>NBA Cares Communit</b>  | ty Assist | Brandon Knight (1st)    | 2012  | DeMarcus Cousins    | 2017           |                       |        |
| Award                      |           | D. Cousins (1st)        | 2011  | Anthony Davis       | 2017           | Slam Dunk Contest \   | Winner |
| DeMarcus Cousins           | 2017      | John Wall (1st)         | 2011  | John Wall           | 2017           | John Wall             | 2014   |
| John Wall                  | 2016      | Eric Bledsoe (2nd)      | 2011  | DeMarcus Cousins    | 2016           |                       |        |
|                            |           | Tyreke Evans (1st)      | 2010  | Anthony Davis       | 2016           | Three-Point Contest   | Winner |
| All-NBA Team               |           | Derrick Rose (1st)      | 2010  | John Wall           | 2016           | Devin Booker          | 2018   |
| Anthony Davis (1st)        | 2017      | Marcus Camby (1st)      | 1997  | DeMarcus Cousins    | 2015           |                       |        |
| John Wall (3rd)            | 2017      |                         |       | Anthony Davis       | 2015           | Skills Challenge Win  | ner    |
| DeMarcus Cousins (2n       | d) 2016   | All-NBA Defensive Tea   | m     | John Wall           | 2015           | Karl-Antony Towns     | 2016   |
| Anthony Davis (1st)        | 2015      | Anthony Davis (2nd)     | 2017  | Anthony Davis       | 2014           |                       |        |
|                            |           |                         |       |                     |                |                       |        |

#### **Recruiting Trail**

The Wildcats have signed more top-25 players under John Calipari's leadership than any other school. Nearly a quarter of all Rivals' top-10 prospects nationally over the past nine classes have signed with Coach Cal and the Cats

| nine classes have signed with                 | Coach C   | al and t  | the Ca      | ts.    |        |
|---|-----------|-----------|-------------|--------|--------|
| PLAYER (YEAR)                                 | ESPN      | RIVALS    | 247         | MCD    | JB     |
| Tyler Herro ('18)                             | 28        | 34        | 36          |        | Υ      |
| Keldon Johnson (*18)                          | 7         | 13        | 16          | Y      | Υ      |
| Immanuel Quickley ('18)<br>Jemarl Baker ('17) | 23<br>66  | 20<br>82  | 17<br>90    | Υ      |        |
| Hamidou Diallo ('17)                          | 11~       | 10~       | 11          |        |        |
| Shai Gilgeous-Alexander ('17)                 | 35        | 34        | 20          |        |        |
| Quade Green ('17)                             | 24        | 22        | 33          | Υ      | Υ      |
| Kevin Knox ('17)                              | 10        | 10        | 18          | Υ      | Υ      |
| Nick Richards ('17)                           | 17        | 17        | 15          | Υ      | Υ      |
| Jarred Vanderbilt ('17)                       | 19        | 14        | 12          | Y<br>Y | Y<br>Y |
| PJ Washington ('17)<br>Bam Adebayo ('16)      | 12<br>5   | 15<br>7   | 9<br>12     | Ϋ́     | Ϋ́     |
| Brad Calipari ('16)                           | NR        | NR        | NR          |        | •      |
| De'Aaron Fox ('16)                            | 6         | 6         | 6           | Υ      | Υ      |
| Wenyen Gabriel ('16)                          | 14        | 13        | 14          |        | Υ      |
| Sacha Killeya-Jones ('16)                     | 24        | 24        | 25          | Υ      |        |
| Malik Monk ('16)                              | 9         | 9         | 10          | Υ      | Υ      |
| Tai Wynyard ('16)                             | NR<br>13  | NR<br>10  | NR<br>16    | Υ      | Υ      |
| Isaiah Briscoe ('15)<br>Jonny David ('15)     | NR@       | 10<br>NR@ |             | ı      | ı      |
| Isaac Humphries ('15)                         | 49        | NR^       | 62          |        |        |
| Skal Labissiere ('15)                         | 2         | 1         | 2           |        | Υ      |
| Charles Matthews ('15)                        | 42        | 48        | 74          |        | Υ      |
| Jamal Murray ('15)                            | NA^       | 9         | 10          |        |        |
| Dillon Pulliam ('15)                          | NA#       | NA#       | NA#         | .,     | .,     |
| Devin Booker ('14)                            | 18        | 29<br>13  | 22<br>17    | Y<br>Y | Y<br>Y |
| Trey Lyles ('14)<br>Karl-Anthony Towns ('14)  | 6<br>9    | 5         | 2           | Ϋ́Υ    | Ϋ́Υ    |
| Tyler Ulis ('14)                              | 25        | 21        | 20          | Ý      | Ϋ́     |
| EJ Floreal ('13)                              | NR@       | NR@       | NR@         | -      | -      |
| Aaron Harrison ('13)                          | 9         | 7         | 5           | Υ      | Υ      |
| Andrew Harrison ('13)                         | 5         | 5         | 3           | Υ      | Υ      |
| Dominique Hawkins ('13)                       | NR        | NR        | 151         | .,     | .,     |
| Dakari Johnson ('13)<br>Marcus Lee ('13)      | 7<br>25   | 9<br>19   | 8<br>14     | Y<br>Y | Y<br>Y |
| Julius Randle (*13)                           | 3         | 2         | 2           | Ϋ́     | Ϋ́     |
| Derek Willis ('13)                            | NR        | 115       | 58          | •      | •      |
| James Young ('13)                             | 8         | 11        | 10          | Υ      | Υ      |
| Archie Goodwin ('12)                          | 15        | 14        | 18          | Υ      | Υ      |
| Willie Cauley-Stein ('12)                     | 40        | 40        | 47          |        |        |
| Tod Lanter ('12)                              | NA#@      |           | NA#@        |        |        |
| Julius Mays ('12)<br>Nerlens Noel ('12)       | NA#<br>1  | NA#<br>2  | NA#<br>1    |        | V      |
| Alex Poythress ('12)                          | 13        | 8         | 7           | Υ      | Ý      |
| Twany Beckham ('11)                           | NA#       | NA#       | NA#         | •      | •      |
| Anthony Davis ('11)                           | 1         | 2         | 1           | Υ      | Υ      |
| Ryan Harrow ('11)                             | NA#       | NA#       | NA#         |        |        |
| M. Kidd-Gilchrist ('11)                       | . 4       | 3         | 2           | Υ      | Υ      |
| Sam Malone ('11)                              | NR@       | NR@       | NR@         |        |        |
| Brian Long ('11)<br>Marquis Teague ('11)      | NR@<br>8  | NR@<br>5  | NR@<br>6    | Υ      | Υ      |
| Kyle Wiltjer ('11)                            | 19        | 22        | 21          | Ϋ́     | Ϋ́     |
| Terrence Jones ('10)                          | 9         | 13        | 8*          | Y      | Y      |
| Enes Kanter ('10)                             | 25        | 3         | 3*          |        |        |
| Brandon Knight ('10)                          | 4         | 6         | 6*          | Υ      | Υ      |
| Doron Lamb ('10)                              | 29        | 21        | 28*         | Υ      | Υ      |
| Jarrod Polson ('10)                           | NR@<br>51 | NR@<br>33 | NR*@<br>67* | )      |        |
| Stacey Poole, Jr. ('10)<br>Eloy Vargas ('10)  | NA#       | NA#       | NA*#        |        |        |
| Eric Bledsoe ('09)                            | NR        | 23        | 37*         |        |        |
| DeMarcus Cousins ('09)                        | 4         | 2         | 3*          | Υ      | Υ      |
| Darnell Dodson ('09)                          | NA#       | NA#       | NA*#        |        |        |
| Jon Hood ('09)                                | 92        | 40        | 46*         |        |        |
| Daniel Orton ('09)                            | 13        | 22        | 17*         |        | Y      |
| John Wall ('09)                               | 5         | 1         | 2*          |        | Υ      |
|   |           |           |             |        |        |
| Top-10 Players                                | 21        | 22 2      | 21          |        |        |
| Top-25 Players                                | 38        | 40 3      | 39          |        |        |
| Top-50 Players                                | 44        | 47 4      | 15          |        |        |

\* Scout.com ranking |  $^{\sim}$  final ranking in the 2017 class before early enrollment | ^ reclassified after final rankings were released | # transfer | @ joined team as walk-on

32

McDonald's All-Americans

Jordan Brand Classic All-Americans



## **COACH CALIPARI**

A "players-first" coach with a penchant for helping people reach their dreams, John Calipari, a Naismith Memorial Basketball Hall of Famer, has guided six teams to the Final Four, led one to a national championship and helped 42 players get selected in the NBA Draft during his 26-year college coaching career.

Calipari guided Kentucky to its eighth national championship and his first national title in 2012. In becoming only the second coach in NCAA history to lead three different schools to the Final Four, he has racked up more than 700 on-court victories, 18 NCAA Tournament appearances, six Final Fours and numerous national coach of the year honors.

In 2015, Coach Cal led college basketball's first ever 38-0 team, and became one of just three coaches to make four Final Fours in a five-year span. At the end of the season, Calipari became the 96th coach to join the Naismith Memorial Basketball Hall of Fame.

While building a program out of obscurity at Massachusetts, laying the foundation at Memphis and restoring luster at the sport's greatest program at Kentucky, he has totaled the second-most wins in NCAA history in the first 20 years of a college coaching career.

Quite honestly, though, Calipari's on-court success overshadows a much more significant picture. In his goal to lead a players-first program, he has helped 42 players realize their dreams and guided them to NBA Draft selections, including a record five first-round draft picks in 2010. Two years later, six Wildcats heard their names called at the 2012 draft, the most in the two-round draft era. UK, with Calipari's help, would tie those six picks again in 2015, including a record-tying four lottery selections. His four No. 1 overall picks are twice as many as any other coach, and he's had 31 players drafted during his first eight years at Kentucky, including 24 first-round picks.

Calipari's players have entered the league NBA-ready. He's coached an MVP, four All-NBA players, three Rookie of the Year winners, five NBA All-Stars, an All-Star Game MVP and 11 players from Calipari's first seven teams at Kentucky have made the NBA All-Rookie teams.

Much like he did at UMass, where his players graduated at nearly 80 percent, Calipari has stressed academics. Fifteen of his last 18 seniors at Memphis earned their bachelor's degrees, and all 17 players at UK who were eligible to graduate by the end of their senior years walked away with a diploma in hand, including three players who earned their degree in just three years. Another Wildcat, Dillon Pulliam, is set to graduate in May of 2018. Calipari's teams routinely have posted a combined team grade-point averages of 3.0 or better.

His foundation, The Calipari Foundation, has raised millions of dollars to help the lives of those in need in the Commonwealth and across the country. In 2010, he used a telethon to raise more than \$1 million for victims of the devastating earthquake in Haiti. He organized another one in 2012 for victims of Superstorm Sandy and another one in 2017 for victims of Hurricane Harvey.

In 2013, Calipari developed the idea of hosting an annual alumni weekend around his basketball fantasy experience with the intent to raise money for charity. After generating \$350,000 for selected organizations and charities during the inaugural game, the weekend (the game and the fantasy experience) has generated more than \$1 million for charity every year since, including in 2014 without the funds from an alumni game and 2016 with a celebrity softball game in place of the traditional basketball game.

In 2017, Coach Cal was named the head coach of the 2017 USA Basketball Men's U19 World Cup Team, which finished third at the 2017 FIBA U19 World Cup in Cairo.

Author of five books, including the New York Times Best Seller "Players First: Coaching from the Inside Out," Calipari is a master of communication and maximizing talent. He lives by the motto that "it's never a matter of how far you have fallen, but instead it's about how high you bounce back."



#### **BIOGRAPHICAL INFORMATION**

Date of Birth: Feb. 10, 1959 | Wife: Ellen

Children: Erin, Megan, Brad

#### Education

Clarion State (1982)

#### **Head Coaching Experience**

University of Massachusetts (1989-96) New Jersey Nets (NBA) (1997-99) University of Memphis (2001-09) University of Kentucky (2010-present)

## **COACHING AWARDS**

- 2018 NABC Metropolitan Award
- 2015 Naismith Memorial Basketball Hall of Fame Inductee
- 2015 AP National Coach of the Year
- 2015 Naismith National Coach of the Year
- 2015 NABC National Coach of the Year
- 2015 The Sporting News National Coach of the Year
- 2015 Adolph Rupp National Coach of the Year
- 2015 SEC Coach of the Year (AP/Coaches)
- 2015 USBWA District IV Coach of the Year
- 2012 Nell & John Wooden Coach of the Year Leadership Award
- 2012 Naismith National Coach of the Year Finalist
- 2012 SEC Coach of the Year (AP/Coaches)
- 2010 Adolph Rupp National Coach of the Year
- 2010 Naismith National Coach of the Year Finalist
- 2010 SEC Coach of the Year (AP)
- 2010 Sporting News SEC Coach of the Year
- 2010 Yahoo! Sports SEC Coach of the Year
- 2010 USBWA District IV Coach of the Year
- 2009 NABC National Co-Coach of the Year
- 2009 Sports Illustrated National Coach of the Year
- 2009 Phelan National Coach of the Year
- 2009 Iba National Coach of the Year Finalist
- 2009 C-USA Coach of the Year
- 2008 Naismith National Coach of the Year
- 2008 C-USA Coach of the Year
- 2008 Iba National Coach of the Year Finalist
- 2008 Phelan National Coach of the Year Finalist
- 2007 Phelan National Coach of the Year Finalist
- 2007 USBWA District IV Coach of the Year
- 2007 Basketball Times South Region Coach of the Year
- 2006 C-USA Coach of the Year
- 2004 NABC District 7 Coach of the Year
- 1996 Naismith National Coach of the Year
- 1996 NABC National Coach of the Year
- 1996 *The Sporting News* National Coach of the Year
- 1996 Atlantic 10 Coach of the Year
- 1995 Naismith National Coach of the Year Finalist
- 1994 Naismith National Coach of the Year Finalist
- 1994 Atlantic 10 Coach of the Year
- 1993 USBWA District I Coach of the Year
- 1993 Atlantic 10 Coach of the Year
- 1992 Eastern Basketball Coach of the Year



# **COACH CALIPARI**

## NCAA DIVISION I ACTIVE WINNINGEST COACHES

(On-Court By Percentage - Min. 10 yrs. at Division I level)

| NO. | COACH/TEAM             | YRS. | PCT. |
|-----|------------------------|------|------|
| 1.  | Mark Few/Gonzaga       | 18   | .817 |
| 2.  | Roy Williams/UNC       | 29   | .791 |
| 3.  | John Calipari/Kentucky | 25   | .782 |
| 4.  | Mike Krzyzewski/Duke   | 42   | .764 |
| 5.  | Bill Self/Kansas       | 24   | .763 |
|     |                        |      |      |

\*numbers going into the 2017-18 season

#### **SINCE 2005-06 ...**

Since the 2005-06 season, John Calipari's on-court record ranks him as the winningest coach. Totals through April 2, 2018.

|    | Соасн           | RECORD  |
|----|-----------------|---------|
| 1. | John Calipari   | 412-78  |
| 2. | Bill Self       | 400-79  |
| 3. | Mike Krzyzewski | 379-92  |
| 4. | Mark Few        | 376-81  |
| 5. | Roy Williams    | 372-111 |

## **MISCELLANEOUS ON-COURT RECORDS**

| Overall On-Court Record:          | 720-204 (.779) |
|-----------------------------------|----------------|
| March/April Record:               | 157-44 (.781)  |
| NCAA Record:                      | 53-18 (.746)   |
| Record in Conference Games:       | 329-101 (.765) |
| Record in Conference Tournament:. | 56-12 (.824)   |
|                                   |                |

- Calipari owns the most single-season wins with 38, tying his own record (Memphis in '08 and UK in '12) in 2015 with 38 wins. He owns the most single-season wins at UMass, Memphis and UK
- Calipari is one of two coaches (Roy Williams) in NCAA Division I history to have 400 or more wins in the first 16 years as a head coach. Calipari had 416 wins in his first 16 years
- Calipari is the winningest coach in NCAA Division I history for a five-year span with 173 victories (2008-12)
- Calipari is the first coach in NCAA Division I history to record five straight on-court 30-win seasons. Memphis hit the 30-win plateau from 2006-09
- Calipari is one of only two coaches (Rick Pitino) to lead three different schools to a Final Four
- Calipari is one of only three coaches (John Wooden, Mike Kzryzewski) to go to four Final Fours in five seasons
- Calipari started with a 54-0 record in Rupp Arena as head coach of the Wildcats
- Calipari has 31 players that have been chosen in the NBA Draft (24 first-round picks) over the last eight seasons
- Calipari has more wins (327) in a 10-year period (2006-15) than any other coach in college basketball history
- Calipari is the second-fastest Division I men's basketball coach to reach 200 victories at a single school, behind only LIU-Brooklyn's Claire Bee
- Calipari's 30 combined regular season and tournament league titles trail only Mark Few (32) of Gonzaga for the most among active coaches
- Calipari became the fourth-fastest coach to 700 on-court wins, behind only Adolph Rupp, Jerry Tarkanian and Roy Williams
- Calipari has the third-most wins in school history, behind only Adolph Rupp and Joe B. Hall

## **CAL IN CONFERENCE**

|                                | CONFERENCE    | Tournament    | Conference        |
|--------------------------------|---------------|---------------|-------------------|
| SEC COACHES                    | CHAMPIONSHIPS | Championships | Coach of the Year |
| Avery Johnson, Alabama         | 0             | 0             | 0                 |
| Mike Anderson, Arkansas        | 1             | 1             | 1                 |
| Bruce Pearl, Auburn            | 8             | 2             | 7                 |
| Michael White, Florida         | 3             | 0             | 3                 |
| Mark Fox, Georgia              | 4             | 0             | 3                 |
| John Calipari, Kentucky        | 15            | 15            | 9                 |
| Will Wade, LSU                 | 0             | 0             | 1                 |
| Cuonzo Martin, Missouri        | 1             | 0             | 1                 |
| Andy Kennedy, Ole Miss         | 0             | 1             | 2                 |
| Ben Howland, Mississippi State | 7             | 4             | 3                 |
| Frank Martin, South Carolina   | 0             | 0             | 1                 |
| Rick Barnes, Tennessee         | 4             | 1             | 6                 |
| Billy Kennedy, Texas A&M       | 5             | 2             | 4                 |
| Bryce Drew, Vanderbilt         | 4             | 2             | 3                 |
| TOTALS                         | 52            | 28            | 44                |

#### CALIPARI VS. ALL OPPONENTS

| Alabama              | 15-3  |
|----------------------|-------|
| Albany               | . 1-0 |
| Arizona              |       |
| Arizona State        |       |
| Arkansas             |       |
| Arkansas-Little Rock |       |
| Arkansas-Pine Bluff  |       |
| Arkansas State       |       |
|                      |       |
| Auburn               |       |
| Austin Peay          |       |
| Baylor               |       |
| Belmont              |       |
| Boise State          |       |
| Boston               |       |
| Boston College       |       |
| Bradley              | . 1-0 |
| Bucknell             | . 1-0 |
| Buffalo              |       |
| BYU                  |       |
| Cal State Northridge |       |
| Canisius             |       |
| Central Conn. St     |       |
| Charlotte            |       |
| Chattanooga          |       |
| Christian Brothers   |       |
|                      |       |
| Cincinnati           |       |
| Cleveland State      |       |
| Coastal Carolina     |       |
| Colorado             |       |
| Colorado State       |       |
| Columbia             | . 1-0 |
| Connecticut          | . 2-5 |
| Coppin State         | . 1-0 |
| Cornell              | . 1-0 |
| Dartmouth            |       |
| Davidson             |       |
| Davton               |       |
| DePaul               |       |
| Detroit              | –     |
| Drexel               |       |
| Duke                 |       |
|                      |       |
| Duquesne             |       |
| East Carolina        |       |
| East Tennessee State |       |
| Eastern Kentucky     |       |
| Eastern Michigan     |       |
| Fairfield            |       |
| Florida              |       |
| Florida State        |       |
| Florida Tech         | . 0-1 |
| Fordham              | . 5-0 |
| Fort Wayne           | . 1-0 |

| -urman 1-0                | Monmouth 1-0                   |
|---------------------------|--------------------------------|
| George Mason 1-0          | Montana State 1-0              |
| George Washington 8-9     | Morehead State 2-0             |
| Georgetown 2-1            | Murray State 1-0               |
| Georgia 16-2              | Nevada 1-0                     |
| Georgia Tech 1-1          | New Hampshire 5-0              |
| Gonzaga 4-0               | New Mexico 1-0                 |
| Grand Canyon 1-0          | New Orleans 1-0                |
| Hampton 1-0               | NJIT 1-0                       |
| Hartford2-0               | North Carolina 6-3             |
| Harvard 2-0               | North Carolina State 1-0       |
| Hofstra 1-0               | North Texas 1-0                |
| Holy Cross 4-1            | Northeastern 3-1               |
| Houston16-3               | Northern Kentucky 2-0          |
| Howard1-0                 | Northwestern State 1-0         |
| llinois 1-1               | Notre Dame 2-1                 |
| llinois State 1-0         | Oakland 1-0                    |
| ndiana 3-2                | Ohio State 1-2                 |
| owa 0-1                   | Oklahoma 5-1                   |
| owa State 2-0             | Oklahoma State 0-2             |
| lackson State 2-0         | Old Dominion 2-0               |
| Kansas 3-6                | Ole Miss 14-4                  |
| Kansas State 2-1          | Oral Roberts 1-0               |
| Keene State 1-0           | Oregon State1-0                |
| Kentucky 2-4              | Pennsylvania3-0                |
| La Salle 3-0              | Penn State 4-4                 |
| Lafayette (Pa.) 1-0       | Pepperdine 1-0                 |
| Lamar 4-0                 | Pittsburgh2-1                  |
| LIU-Brooklyn1-0           | Portland3-0                    |
| Lipscomb 1-0              | Princeton 2-0                  |
| Long Beach State 1-0      | Providence3-1                  |
| Louisiana Tech 1-1        | Purdue 2-1                     |
| Louisville 15-7           | Radford 1-0                    |
| Loyola 1-0                | Rhode Island 16-2              |
| Lowell 2-1                | Rice 4-0                       |
| SU 11-2                   | Richmond 1-0                   |
| Manhattan 2-0             | Rider 1-0                      |
| Marist 2-0                | Robert Morris 1-1              |
| Marquette 3-1             | Rutgers 11-4                   |
| Marshall 6-0              | Saint Louis 4-3                |
| Manuland F 2              | Sam Houston State 1-0          |
| Maryland 5-3              |                                |
| Massachusetts 1-0         | Samford 3-0<br>Santa Clara 1-0 |
| Memphis 1-0               | Savannah State 1-0             |
| Miami (Fla.) 0-1          | Seton Hall 1-0                 |
| Miami (Ohio) 2-0          |                                |
| Michigan1-0               | Siena4-0                       |
| Michigan State 2-1        | SMU                            |
| Middle Tennessee 3-0      | South Carolina 13-3            |
| Milwaukee 1-0             | South Connecticut 1-0          |
| Mississippi State 12-0    | S. Louisiana                   |
| Mississippi Valley St 1-0 | Southern Cal 2-0               |
| Missouri 8-3              | Southern Miss 15-4             |
|                           |                                |

| Monmouth 1-0             |  |
|--------------------------|--|
| Montana State 1-0        |  |
| Morehead State 2-0       |  |
| Murray State 1-0         |  |
|                          |  |
| Nevada 1-0               |  |
| New Hampshire5-0         |  |
| New Mexico 1-0           |  |
| New Orleans 1-0          |  |
| NJIT 1-0                 |  |
| North Carolina6-3        |  |
| North Carolina State 1-0 |  |
| North Texas 1-0          |  |
| Northeastern 3-1         |  |
| Northern Kentucky 2-0    |  |
| Northwestern State 1-0   |  |
| Notre Dame2-1            |  |
| Dakland 1-0              |  |
| Ohio State 1-2           |  |
| Oklahoma 5-1             |  |
| Oklahoma State 0-2       |  |
| Old Dominion 2-0         |  |
| Die Miss 14-4            |  |
|                          |  |
| Oral Roberts 1-0         |  |
| Oregon State 1-0         |  |
| Pennsylvania 3-0         |  |
| Penn State 4-4           |  |
| Pepperdine 1-0           |  |
| Pittsburgh 2-1           |  |
| Portland 3-0             |  |
| Princeton 2-0            |  |
| Providence 3-1           |  |
| Purdue 2-1               |  |
| Radford 1-0              |  |
| Rhode Island 16-2        |  |
| Rice 4-0                 |  |
| Richmond 1-0             |  |
| Rider 1-0                |  |
| Robert Morris 1-1        |  |
| Rutgers 11-4             |  |
| Saint Louis 4-3          |  |
| Sam Houston State 1-0    |  |
|                          |  |
|                          |  |
| Santa Clara 1-0          |  |
| Savannah State 1-0       |  |
| Seton Hall 1-0           |  |
| Siena 4-0                |  |
| SMU 7-0                  |  |
| South Carolina 13-3      |  |
| South Connecticut 1-0    |  |
| 6. Louisiana 3-0         |  |
| Southern Cal 2-0         |  |

| Southwest lexas St | T-(  | J |
|--------------------|------|---|
| St. Bonaventure 1  | 17-  | 1 |
| St. John's         | 1-0  | D |
| St. Joseph's 1     | 15-  | 5 |
| St. Mary's         | 1-0  | D |
| St. Peter's        | 1-0  | D |
| Stanford           | 3-2  | 2 |
| Stephen F. Austin  | 1-0  |   |
| Stony Brook        | 1-0  |   |
| Syracuse           |      |   |
| TCU                | 7-:  |   |
| Temple 13          |      |   |
| Tennessee 1        |      |   |
| Tennessee Tech     |      |   |
| Texas              |      |   |
| Texas A&M          |      |   |
| Towson State       |      |   |
| Troy               |      |   |
| Tulane 1           |      |   |
| Tulsa 1            | 10-1 | 1 |
|                    |      |   |
| UAB 1              |      |   |
| UCF                |      |   |
| UCLA               |      |   |
| UNC Asheville      | 2-0  |   |
| UNC Greensboro     | 1-0  |   |
| UNC Wilmington     | 1-0  |   |
| UIC                | 1-0  |   |
| USF 1              |      |   |
| Utah               | 1-:  |   |
| Utah Valley        | 1-0  |   |
| UTEP               | 5-0  | _ |
| UT Arlington       | 3-0  | ) |
| UT Martin          | 5-0  |   |
| Valparaiso         | 1-0  |   |
| Vanderbilt 1       |      | 1 |
| Vermont            | 3-0  | D |
| Villanova          | 2-0  | D |
| Virginia           | 0-3  |   |
| Virginia Tech      | 3-0  | D |
| Wake Forest        | 2-   | 1 |
| Washington         | 1-0  | D |
| West Virginia 1    | 13-  | 7 |
| Western Kentucky   | 2-0  | D |
| Wichita State      | 2-0  | D |
| Winthrop           | 2-0  | D |
| Wisconsin          | 1-:  | 1 |
| Wofford            | 1-0  | o |
| Wright State       | 1-0  |   |
| Xavier             | 2-2  |   |
| Yale               | 1-0  |   |
|                    |      |   |
|                    |      |   |
|                    |      |   |

Southwest Texas St. ..... 1-0



# **INDIVIDUAL GAME RECORDS CAL ERA**

2-2-16 11-25-14

|   | INDIVID                                | UA       |
|---|--|----------|
| MOST P  |  |          |
| Pts.  | Player vs. Opponent                    | Date     |
| 47  | Malik Monk vs. North Carolina          | 12-17-16 |
| 39  | De'Aaron Fox vs. UCLA                  | 3-24-17  |
| 37  | Malik Monk vs. GEORGIA                 | 1-31-17  |
| 35  | Jamal Murray vs. FLORIDA               | 2-6-16   |
| 35  | Terrence Jones vs. AUBURN              | 1-11-11  |
| 34  | Kevin Knox at West Virginia            | 1-27-17  |
| 34  | Malik Monk at Ole Miss                 | 12-29-16 |
| 33  | Malik Monk vs. FLORIDA                 | 2-25-17  |
| 33  | Jamal Murray at Vanderbilt             | 2-27-16  |
| 33  | Jamal Murray vs. Ohio State            | 12-19-15 |
| 32  | Doron Lamb vs. WINTHROP                | 12-22-10 |
| 30  | Shai Gilgeous-Alexander vs. VANDERBILT | 1-30-18  |
| 30  | Tyler Ulis vs. Texas A&M               | 3-13-16  |
| 30  | Brandon Knight vs. West Virginia       | 3-19-11  |
| 29  | Shai Gilgeous-Alexander vs. Tennessee  | 3-11-19  |
| 29  | Julius Randle vs. BELMONT              | 12-21-13 |
| 29  | Terrence Jones vs. Oklahoma            | 11-22-10 |
| 29  | Eric Bledsoe vs. East Tennessee St.    | 3-18-10  |
| SEC: 37, Malik Monk vs. GEORGIA, 1-31-17 Postseason: 39, De'Aaron Fox vs. UCLA, 3-24-17 SEC Tourney: 30, Tyler Ulis vs. Texas A&M, 3-13-16 NCAA Tourney: 39, De'Aaron Fox vs. UCLA, 3-24-17 Rupp Arena: 37, Malik Monk vs. GEORGIA, 1-31-17 On the Road: 34, Kevin Knox at West Virginia, 1-27-17 Neutral: 47, Malik Monk vs. North Carolina, 12-17-16 SEC Road: 34, Malik Monk at Ole Miss, 12-29-16 Ranked Opp.: 47, Malik Monk vs. North Carolina, 12-17-16 Freshman: 47, Malik Monk vs. North Carolina, 12-17-16 Sophomore: 30, Tyler Ulis vs. Texas A&M, 3-13-16 Junior: 25, Derek Willis vs. TENNESSEE, 2-18-16 Senior: 25, Derek Poythress at Alabama, 1-19-16 Opener: 25, Terrence Jones vs. ETSU, 11-12-10 SEC Opener: 34, Malik Monk at Ole Mis, 12-29-16 **In some cases, the most recent occurrence is listed |  |          |
| MOST P  | OINTS IN AN SEC GAME                   |          |
| Pts.  | Player vs. Opponent                    | Date     |
| 37  | Malik Monk vs. GEORGIA                 | 1-31-17  |
| 35  | Jamal Murray vs. FLORIDA               | 2-6-16   |
| 35  | Terrence Jones vs. AUBURN              | 1-11-11  |
| 34  | Malik Monk at Ole Miss                 | 12-29-16 |
| 33  | Malik Monk vs. FLORIDA                 | 2-25-17  |

| MOST POINTS IN AN SEC GAME |  |          |  |
|----------------------------|--|----------|--|
| Pts.                       | Player vs. Opponent                    | Date     |  |
| 37                         | Malik Monk vs. GEORGIA                 | 1-31-17  |  |
| 35                         | Jamal Murray vs. FLORIDA               | 2-6-16   |  |
| 35                         | Terrence Jones vs. AUBURN              | 1-11-11  |  |
| 34                         | Malik Monk at Ole Miss                 | 12-29-16 |  |
| 33                         | Malik Monk vs. FLORIDA                 | 2-25-17  |  |
| 33                         | Jamal Murray at Vanderbilt             | 2-27-16  |  |
| 30                         | Shai Gilgeous-Alexander vs. VANDERBILT | 1-30-18  |  |
| 28                         | Jamal Murray vs. TENNESSEE             | 2-18-16  |  |
| 28                         | Anthony Davis vs. VANDERBILT           | 2-25-12  |  |
| 27                         | Malik Monk vs. VANDERBILT              | 2-28-17  |  |
| 27                         | Malik Monk vs. SOUTH CAROLINA          | 1-21-17  |  |
| 27                         | De'Aaron Fox vs. ARKANSAS              | 1-7-17   |  |
| 27                         | Tyler Ulis at South Carolina           | 2-13-16  |  |
| 27                         | Terrence Jones at LSU                  | 1-28-12  |  |
| 27                         | Anthony Davis vs. ARKANSAS             | 1-17-12  |  |
| 27                         | DeMarcus Cousins at South Carolina     | 1-26-10  |  |
| 26                         | Malik Monk vs. TEXAS A&M               | 1-3-17   |  |
| 26                         | Jamal Murray at South Carolina         | 2-13-16  |  |
| 26                         | Aaron Harrison vs. OLE MISS            | 1-6-15   |  |
| 26                         | Andrew Harrison vs. TENNESSEE          | 1-18-14  |  |
| 26                         | James Young vs. MISSISSIPPI ST.        | 1-8-14   |  |
| 26                         | Kyle Wiltjer at Ole Miss               | 1-29-13  |  |
| 26                         | Brandon Knight at Arkansas             | 2-23-11  |  |
| MAGET                      | DOINTS IN A HALF                       |          |  |

| MOST POINTS IN A HALF |   |          |  |
|-----------------------|---|----------|--|
| Pts.                  | Player vs. Opponent                         | Date     |  |
| 30                    | Malik Monk <sup>2</sup> vs. FLORIDA         | 2-25-17  |  |
| 27                    | Malik Monk <sup>1</sup> vs. North Carolina  | 12-17-16 |  |
| 27                    | Jamal Murray <sup>2</sup> vs. Ohio State    | 12-19-15 |  |
| 24                    | De'Aaron Fox <sup>2</sup> vs. UCLA          | 3-24-17  |  |
| 24                    | Malik Monk <sup>1</sup> at Ole Miss         | 12-29-16 |  |
| 23                    | Malik Monk <sup>2</sup> vs. GEORGIA         | 1-31-17  |  |
| 23                    | Julius Randle <sup>2</sup> vs. Michigan St. | 11-12-13 |  |
| 22                    | Terrence Jones <sup>2</sup> vs. AUBURN      | 1-11-11  |  |
| 22                    | Eric Bledsoe <sup>2</sup> vs. MOREHEAD ST.  | 11-13-09 |  |
|                       | 1 - First Half; 2 - Second Half             |          |  |

| MOST POINTS OFF THE BENCH |  |          |  |
|---------------------------|--|----------|--|
| Pts.                      | Player vs. Opponent                    | Date     |  |
| 35                        | Terrence Jones vs. AUBURN              | 1-11-11  |  |
| 32                        | Doron Lamb vs. WINTHROP                | 12-22-10 |  |
| 27                        | Malik Monk vs. VANDERBILT              | 2-28-17  |  |
| 26                        | Kyle Wiltjer at Ole Miss               | 1-29-13  |  |
| 24                        | Shai Gilgeous-Alexander vs. LOUISVILLE | 12-29-17 |  |
| 24                        | Kyle Wiltjer vs. LOYOLA                | 12-22-11 |  |
| 24                        | Doron Lamb at North Carolina           | 12-4-10  |  |
| 23                        | Wenyen Gabriel vs. Alabama             | 3-10-18  |  |
| 23                        | Kyle Wiltjer vs. LIPSCOMB              | 12-15-12 |  |
| 22                        | Shai Gilgeous-Alexander vs. VANDERBILT | 1-30-18  |  |
| 21                        | Shai Gilgeous-Alexander vs. GEORGIA    | 12-31-17 |  |

| MOST 3-POINTERS MADE |                               |          |  |
|----------------------|-------------------------------|----------|--|
| 3's                  | Player vs. Opponent           | Date     |  |
| 8                    | Malik Monk vs. North Carolina | 12-17-16 |  |
| 8                    | Jamal Murray vs. FLORIDA      | 2-6-16   |  |
| 8                    | Eric Bledsoe vs. ETSU         | 3-18-10  |  |
| MOST FREE THROWS     |                               |          |  |
| FTs                  | Player vs. Opponent           | Date     |  |
| 14                   | Tyler Ulis at Arkansas        | 1-21-16  |  |
| 13                   | De'Aaron Fox vs. UCLA         | 3-24-17  |  |
| 13                   | Julius Randle at Ole Miss     | 2-18-14  |  |

Julius Randle vs. BELMONT

13

| 12<br>12<br>12<br>12 | Dakari Johnson vs. OT ARLINGTON<br>Archie Goodwin at Ole Miss<br>Archie Goodwin vs. MOREHEAD ST.<br>Anthony Davis vs. LOUISVILLE | 11-25-14<br>1-29-13<br>11-21-12<br>12-31-11 |
|----------------------|--|---|
|                      | REBOUNDS   |   |
| Rebs                 | Player vs. Opponent  | Date  |
| 19                   | Michael Kidd-Gilchrist vs. LOUISVILLE  | 12-31-11                                    |
| 18                   | Bam Adebayo vs. Northern Kentucky  | 3-17-17                                     |
| 18                   | Anthony Davis vs. CHATTANOOGA  | 12-17-11                                    |
| 18                   | DeMarcus Cousins vs. LOUISVILLE  | 1-2-10                                      |
| 18                   | Patrick Patterson vs. RIDER  | 11-21-09                                    |
| 18                   | DeMarcus Cousins vs. SAM HOUSTON ST.   | 11-19-09                                    |
| 17                   | Terrence Jones vs. Notre Dame  | 12-8-10                                     |
| 17                   | Terrence Jones at Washington   | 11-23-10                                    |
| 16                   | Wenyen Gabriel vs. AUBURN  | 1-14-17                                     |
| 16                   | Julius Randle vs. LSU  | 3-14-14                                     |
| 16                   | Julius Randle vs. UNC ASHEVILLE  | 11-8-13                                     |
| 16                   | Nerlens Noel vs. BAYLOR  | 12-1-12                                     |
| 16                   | Anthony Davis vs. Kansas   | 4-2-12                                      |
| 16                   | Anthony Davis vs. LITTLE ROCK  | 1-3-12                                      |
|                      |  |   |

Shai Gilgeous-Alexander vs. GEORGIA Tyler Ulis at Tennessee Dakari Johnson vs. UT ARLINGTON

12 12 12

SEC: 16, Wenyen Gabriel, vs. AUBURN, 1-14-17
Postseason: 18, Bam Adebayo, vs. NKU, 3-17-17
SEC Tourney: 16, Julius Randle vs. LSU, 3-14-14
NCAA Tourney: 18, Bam Adebayo, vs. NKU, 3-17-17
Rupp Arena: 19, M. Kidd-Gilchrist vs. LOUISVILLE, 12-31-11
On the Road: 17, Terrence Jones at Wash., 11-23-10
SEC Road: 15, Bam Adebayo at Missouri, 2-21-17
Ranked Opp.: 19, M. Kidd-Gilchrist vs. LOUISVILLE, 12-31-11
Freshman: 19, M. Kidd-Gilchrist vs. LOUISVILLE, 12-31-11
Sophomore: 14, Isaiah Briscoe at Tennessee, 1-24-17
Junior: 18, Patríck Patterson vs. RIDER, 11-21-09
Senior: 14, Josh Harrellson at Arkansas, 2-23-11
Opener: 16, Julius Randle vs. UNC ASHEVILLE, 11-8-13
SEC Opener: 12, W. Cauley-Stein vs. OLE MISS, 1-6-15
\*\*In some cases, the most recent occurrence is listed

| MOST OFFENSIVE REBOUNDS |                                     |          |  |
|-------------------------|-------------------------------------|----------|--|
| Rebs                    | Player vs. Opponent                 | Date     |  |
| 9                       | Willie Cauley-Stein vs. ARKANSAS    | 2-27-14  |  |
| 9                       | DeMarcus Cousins vs. OLE MISS       | 2-2-10   |  |
| 9                       | Patrick Patterson vs. RIDER         | 11-21-09 |  |
| 8                       | Bam Adebayo vs. UT MARTIN           | 11-25-16 |  |
| 8                       | Dakari Johnson vs. GRAND CANYON     | 11-14-14 |  |
| 8                       | DeMarcus Cousins vs. VANDERBILT     | 1-30-10  |  |
| 8                       | Patrick Patterson at Indiana        | 12-12-09 |  |
| 8                       | DeMarcus Cousins vs. S. HOUSTON ST. | 11-19-09 |  |

| MOST DEFENSIVE REBOUNDS |                                       |          |  |
|-------------------------|---------------------------------------|----------|--|
| Rebs                    | Player vs. Opponent                   | Date     |  |
| 15                      | Terrence Jones vs. Notre Dame         | 12-8-10  |  |
| 14                      | DeMarcus Cousins vs. LOUISVILLE       | 1-2-10   |  |
| 13                      | Anthony Davis vs. LSU                 | 3-9-12   |  |
| 13                      | Michael Kidd-Gilchrist vs. LOUISVILLE | 12-31-11 |  |
| 13                      | Anthony Davis vs. CHATTANOOGA         | 12-17-11 |  |
| 13                      | Terrence Jones vs. Washington         | 11-23-10 |  |
| 12                      | Jarred Vanderbilt vs. MISSÖURI        | 2-24-18  |  |
| 12                      | Bam Adebayo vs. Northern Kentucky     | 3-17-17  |  |
| 12                      | Karl-Anthony Towns vs. GEORGIA        | 2-3-15   |  |
| 12                      | Julius Randlé vs. Kansas State        | 3-21-14  |  |
| 12                      | Anthony Davis vs. Kansas              | 4-2-12   |  |
| 12                      | Anthony Davis vs. Louisville          | 3-31-12  |  |
| 12                      | Anthony Davis vs. LITTLE ROCK         | 1-3-12   |  |
|                         |                                       |          |  |

| MOST ASSISTS |                                    |          |  |
|--------------|------------------------------------|----------|--|
| Assts.       | Player vs. Opponent                | Date     |  |
| 16           | John Wall vs. HARTFORD             | 12-29-09 |  |
| 14           | Tyler Ulis vs. LSU                 | 3-5-16   |  |
| 14           | John Wall vs. UNC Asheville        | 11-30-09 |  |
| 12           | De'Aaron Fox vs. STEPHEN F. AUSTIN | 11-11-16 |  |
| 12           | Tyler Ulis at South Carolina       | 2-13-16  |  |
| 11           | Isaiah Briscoe at Ole Miss         | 12-29-16 |  |
| 11           | De'Aaron Fox vs. CLEVELAND ST.     | 11-23-16 |  |
| 11           | Tyler Ulis at Florida              | 3-1-16   |  |
| 11           | Tyler Ulis at Texas A&M            | 2-20-16  |  |
| 11           | Tyler Ulis vs. FLORIDA             | 2-6-16   |  |
| 11           | John Wall vs. East Tennessee State | 3-18-10  |  |
| 11           | John Wall vs. RIDER                | 11-21-09 |  |

Sec: 14, Tyler Ulis vs. LSU, 3-5-16
Postseason: 11, John Wall vs. E. Tennessee State, 3-18-10
SEC Tourney: 9, Shai Gilgeous-Alexander vs. Georgia, 3-9-18
NCAA Tourney: 11, J. Wall vs. E. Tennessee St., 3-18-10
Rupp Arena: 16, John Wall vs. HARTFORD, 12-29-09
On the Road: 12, Tyler Ulis, at South Carolina, 2-13-16
SEC Road: 12, Tyler Ulis, at South Carolina, 2-13-16
SEC Road: 12, Tyler Ulis, at South Carolina, 2-13-16
Freshman: 16, John Wall vs. HARTFORD, 12-29-09
Sophomore: 14, Tyler Ulis vs. LSU, 3-5-16
Junior: 9, DeAndre Liggins vs. WINTHROP, 12-22-10
Senior: 10, Julius Mays vs. LAFAYETTE, 11-16-12
Opener: 12, De'Aaron Fox vs. SFA, 11-11-16
SEC Opener: 11, Isaiah Briscoe at Ole Miss, 12-29-16

| MOST POINTS-REBOUNDS-ASSISTS |                                    |              |  |  |
|------------------------------|------------------------------------|--------------|--|--|
| P-R-A                        | Player vs. Opponent                | Date         |  |  |
| 49 (47-0-2)                  | Malik Monk vs. UNC                 | 12-17-16     |  |  |
| 47 (27-17-3)                 | Terrence Jones vs. Notre Dame      | 12-8-10      |  |  |
| 46 (39-3-4)                  | De'Aaron Fox vs. UCLA              | 3-24-17      |  |  |
| 45 (29-13-3)                 | Terrence Jones vs. Oklahoma        | 11-22-10     |  |  |
| 45 (27-18-0)                 | DeMarcus Cousins vs. S. HOUSTON    | 11-19-09     |  |  |
| 44 (24-19-1)                 | Michael Kidd-Gilchrist vs. LOUISVI | LLE 12-31-11 |  |  |
| 43 (33-9-2)                  | Jamal Murray at Vanderbilt         | 2-27-16      |  |  |
| 43 (35-8-0)                  | Terrence Jones vs. AUBURN          | 1-11-11      |  |  |
| 42 (33-4-5)                  | Malik Monk vs. FLORIDA             | 2-25-17      |  |  |

MOST DOINTS DEPOLINDS ASSISTS

| 42 (23-11-8)<br>42 (35-6-1)<br>41 (34-7-0)<br>41 (25-15-1)<br>41 (37-3-1)<br>41 (34-6-1)<br>41 (27-13-1)<br>41 (27-13-1) | Isaiah Briscoe vs. GEORGIA<br>Jamal Murray vs. FLORIDA<br>Kevin Knox at West Virginia<br>Nick Richards vs. FORT WAYNE<br>Malik Monk vs. GEORGIA<br>Malik Monk at Ole Miss<br>James Young vs. MISSISSIPPI STATE<br>Julius Randle vs. Michigan State | 1-31-17<br>2-6-16<br>1-27-18<br>11-22-17<br>1-31-17<br>12-29-16<br>1-8-14<br>11-12-13 |
|--|--|---|
| 41 (27-14-0)   | Anthony Davis vs. ARKANSAS   | 1-17-12   |
|  |  |   |

| MOST MINUTES WITHOUT A TURNOVER |   |          |  |
|---------------------------------|---|----------|--|
| Mins.                           | Player vs. Opponent                     | Date     |  |
| 44                              | Darius Miller at Arkansas               | 2-23-11  |  |
| 41                              | Aaron Harrison vs. LSU                  | 2-22-14  |  |
| 40                              | Tyler Ulis vs. Duke                     | 11-17-15 |  |
| 40                              | Aaron Harrison vs. OLE MISS             | 1-6-15   |  |
| 40                              | Alex Poythress vs. MISSOURI             | 2-23-13  |  |
| 39                              | Nerlens Noel vs. TEXAS A&M              | 1-12-13  |  |
| 39                              | Ryan Harrow at Louisville               | 12-29-12 |  |
| 39                              | Anthony Davis vs. ALABAMA               | 1-21-12  |  |
| 39                              | M. Kidd-Gilchrist vs. LOUISVILLE        | 12-31-11 |  |
| 38                              | Aaron Harrison at LSU                   | 1-28-14  |  |
| 38                              | Patrick Patterson vs. Mississippi State | 3-14-10  |  |

MOST BLOCKED SHOTS

| MIOST BLOCKED SHOTS |                                     |          |  |
|---------------------|-------------------------------------|----------|--|
| Blks.               | Player vs. Opponent                 | Date     |  |
| 12                  | Nerlens Noel at Ole Miss            | 1-29-13  |  |
| 9                   | Willie Cauley-Stein vs. BOISE STATE | 12-10-13 |  |
| 9                   | Willie Cauley-Stein vs. Providence  | 12-1-13  |  |
| 8                   | Nerlens Noel at Alabama             | 1-22-13  |  |
| 8                   | Anthony Davis at South Carolina     | 2-4-12   |  |
| 8                   | Anthony Davis vs. ST. JOHN'S        | 12-1-11  |  |
| 7                   | Karl-Anthony Towns vs. VANDERBILT   | 1-20-15  |  |
| 7                   | Willie Cauley-Stein vs. E. MICHIGAN | 11-27-13 |  |
| 7                   | Willie Cauley-Stein vs. MISSOURI    | 2-23-13  |  |
| 7                   | Nerlens Noel at Auburn              | 1-19-13  |  |
| 7                   | Nerlens Noel vs. TEXAS A&M          | 1-12-13  |  |
| 7                   | Nerlens Noel vs. LIPSCOMB           | 12-15-12 |  |
| 7                   | Nerlens Noel vs. PORTLAND           | 12-8-12  |  |
| 7                   | Anthony Davis vs. Western Kentucky  | 3-15-12  |  |
| 7                   | Anthony Davis at Vanderbilt         | 2-11-12  |  |
| 7                   | Anthony Davis vs. TENNESSEE         | 1-31-12  |  |
| 7                   | Anthony Davis vs. ARKANSAS          | 1-17-12  |  |
| 7                   | Anthony Davis vs. SOUTH CAROLINA    | 1-7-12   |  |
| 7                   | Anthony Davis vs. Kansas            | 11-15-11 |  |

SEC: 12, Neriens Noel at Ole Miss, 1-29-13
PCAS Tourney: 6, Anthony Davis vs. Western Kentucky, 3-15-12
SEC Tourney: 6, Anthony Davis vs. LSU, 3-11-12
NCAA Tourney: 7, A. Davis vs. Western Kent., 3-15-12
Rupp Arena: 9, W. Cauley-Stein vs. BOISE ST., 12-10-13
On the Road: 12, Nerlens Noel at Ole Miss, 1-29-13
SEC Road: 12, Nerlens Noel at Ole Miss, 1-29-13
Ranked Opp.: 12, Nerlens Noel at Ole Miss, 1-29-13
Freshman: 12, Nerlens Noel at Ole Miss, 1-29-13
Sophomore: 9, W. Cauley-Stein vs. BOISE ST., 12-10-13
Junior: 4, Willie Cauley-Stein vs. ARKANSAS, 2-28-15
Senior: 6, Josh Harrellson vs. PENN, 1-3-11
Opener: 5, Anthony Davis vs. MARIST, 11-11-11
SEC Opener: 7, A. Davis vs. SOUTH CAROLINA, 1-7-12
\*\*In some cases, the most recent occurrence is listed

SEC: 12, Nerlens Noel at Ole Miss, 1-29-13

| MOST STEALS |                                      |          |  |
|-------------|--------------------------------------|----------|--|
| Stls.       | Player vs. Opponent                  | Date     |  |
| 6           | Tyler Ulis vs. OLE MISS              | 1-2-16   |  |
| 6           | Willie Cauley-Stein vs. GEORGIA      | 1-25-14  |  |
| 6           | Nerlens Noel vs. BAYLOR              | 12-1-12  |  |
| 6           | John Wall vs. UConn                  | 12-9-09  |  |
| 6           | John Wall vs. UNC Asheville          | 11-30-09 |  |
| 5           | Shai Gilgeous-Alexander vs. Davidson | 3-15-18  |  |
| 5           | Malik Monk vs. UCLA                  | 12-3-16  |  |
| 5           | Aaron Harrison vs. ARKANSAS          | 2-28-15  |  |
| 5           | Willie Cauley-Stein vs. Texas        | 12-5-14  |  |
| 5           | DeAndre Liggins vs. TENNESSEE        | 2-8-11   |  |
| 5           | Darius Miller at Portland            | 11-19-10 |  |

SEC: 6, Tyler Ulis vs. OLE MISS, 1-2-16
Postseason: 5, S. Gilgeous-Alexander vs. Davidson, 3-15-18
SEC Tourney: 5, John Wall vs. Mississippi State, 3-14-10
NCAA Tourney: 5, S. Gilgeous-Alexander vs. Davidson, 3-15-18
Rupp Arena: 6, Tyler Ulis vs. OLE MISS, 1-2-16
On the Road: 5, Darius Miller at Portland, 11-19-10
SEC Road: 3, Fox/Monk at Ole Miss, 12-29-16
Ranked Opp.: 5, Malik Monk vs. UCLA, 12-3-16
Freshman: 6, Nerlens Noel vs. BAYLOR, 12-1-12
Sophomore: 6, Tyler Ulis vs. OLE MISS, 1-2-16
Junior: 5, Willie Cauley-Stein vs. TEXAS, 12-5-14
Senior: 4, Dominique Hawkins vs. Arkansas, 3-12-17
Opener: 4, Knox/Gilgeous-Alexander vs.UTAH VALLEY, 11-10-17
SEC Opener: 6, Tyler Ulis vs. OLE MISS, 1-2-16
\*\*In some cases, the most recent occurrence is listed



12-21-13

# **TEAM GAME RECORDS CAL ERA**

| MOST POINTS        |  |  |  |  |
|--------------------|--|--|--|--|
| Opp.               | Date   |  |  |  |
| vs. Arizona State  | 11-28-16   |  |  |  |
| UT MARTIN          | 11-25-16   |  |  |  |
| AUBURN             | 2-21-15  |  |  |  |
| MARIST             | 11-11-11   |  |  |  |
| UIC                | 11-26-17   |  |  |  |
| UT ARLINGTON       | 11-19-13   |  |  |  |
| LIU BROOKLYN       | 11-23-12   |  |  |  |
| HARTFORD           | 12-29-09   |  |  |  |
| vs. North Carolina | 12-17-16   |  |  |  |
| vs. Indiana        | 3-23-12  |  |  |  |
| SAM HOUSTON ST.    | 11-19-09   |  |  |  |
|                    | Opp. vs. Arizona State UT MARTIN AUBURN MARIST UIC UT ARLINGTON LIU BROOKLYN HARTFORD vs. North Carolina |  |  |  |

#### **MOST POINTS IN A LOSS**

| Pts.(Score) | Орр.              | Date     |
|-------------|-------------------|----------|
| 92 (97-92)  | UCLA              | 12-3-16  |
| 85 (85-87)  | at Arkansas       | 1-14-14  |
| 84 (90-84)  | at Kansas         | 1-30-16  |
| 82 (87-82)  | at LSU            | 1-28-14  |
| 80 (82-80)  | at Tennessee      | 1-24-17  |
| 77 (79-77)  | at Texas A&M      | 2-20-16  |
| 77 (87-77)  | at UCLA           | 12-3-15  |
| 77 (77-82)  | at North Carolina | 12-14-13 |
| 77 (77-80)  | at Louisville     | 12-19-12 |
| 76 (76-77)  | at Arkansas       | 2-23-11  |

## MOST POINTS IN A WIN OVER AP RANKED TEAM

| MAINED LEAN   |                    |          |  |
|---------------|--------------------|----------|--|
| Pts.(Score)   | Opp.               | Date     |  |
| 103 (103-100) | vs. North Carolina | 12-17-16 |  |
| 102 (102-90)  | vs. Indiana        | 3-23-12  |  |
| 87 (87-74)    | at Ole Miss        | 1-29-13  |  |
| 86 (86-75)    | vs. UCLA           | 3-24-17  |  |
| 85 (85-69)    | SOUTH CAROLINA     | 1-21-17  |  |
| 85 (85-75)    | OLE MISS           | 2-2-10   |  |
| 85 (85-72)    | VANDERBILT         | 1-30-10  |  |
| 84 (84-67)    | ARKANSAS           | 2-28-15  |  |
| 84 (84-70)    | NORTH CAROLINA     | 12-13-14 |  |
| 83 (83-76)    | at West Virginia   | 1-27-18  |  |
|               |                    |          |  |

#### **MOST PTS. AT NEUTRAL SITE**

| Pts.(Score)   | Opp.               | Date     |
|---------------|--------------------|----------|
| 115 (115-69)  | vs. Arizona State  | 11-28-16 |
| 103 (103-100) | vs. North Carolina | 12-17-16 |
| 102 (102-90)  | vs. Indiana        | 3-23-12  |
| 100 (100-71)  | vs. ETSU           | 3-18-10  |
| 96 (96-73)    | vs. Hofstra        | 12-11-16 |
| 95 (95-75)    | vs. Buffalo        | 3-17-18  |
| 94 (94-57)    | vs. UNC Asheville  | 11-30-09 |
| 93 (93-76)    | vs. Monmouth       | 12-9-17  |
| 93 (93-80)    | vs. Georgia        | 3-12-16  |
| 91 (91-67)    | vs. Auburn         | 3-14-15  |

#### **MOST PTS. IN NCAA TOURNEY**

| Pts.(Score)  | Opp.              | Date       |
|--------------|-------------------|------------|
| 102 (102-90) | vs. Indiana       | 3-23-12    |
| 100 (100-71) | vs. ETSU          | 3-18-10    |
| 95 (95-75)   | vs. Buffalo       | 3-17-18    |
| 90 (90-60)   | vs. Wake Forest   | 3-20-10    |
| 87 (87-71)   | vs. Iowa State    | 3-17-12    |
| 86 (86-75)   | vs. UCLA          | 3-24-17    |
| 85 (85-57)   | vs. Stony Brook   | 3-17-16    |
| 82 (82-70)   | vs. Baylor        | 3-25-12    |
| 81 (81-66)   | vs. Western Kentu | cky3-15-12 |
| 79 (79-70)   | vs. NKU           | 3-17-17    |
| 79 (79-56)   | vs. Hampton       | 3-19-15    |
|              |                   |            |

#### MOST PTS. IN SEC TOURNEY

| Pts.(Score) | Орр.          | Date    |
|-------------|---------------|---------|
| 93 (93-80)  | vs. Georgia   | 3-12-16 |
| 91 (91-67)  | vs. Auburn    | 3-14-15 |
| 86 (86-63)  | vs. Alabama   | 3-10-18 |
| 85 (85-59)  | vs. Alabama   | 3-11-16 |
| 85 (85-67)  | vs. LSU       | 3-14-14 |
| 82 (82-65)  | vs. Arkansas  | 3-12-17 |
| 82 (82-77)  | vs. Texas A&M | 3-13-16 |
| 79 (79-74)  | vs. Alabama   | 3-11-17 |
| 78 (78-63)  | vs. Arkansas  | 3-15-15 |
|             |               |         |

#### MOST PTS. IN RUPP ARENA WIN

| Pts.(Score)  | Орр.            | Date     |  |
|--------------|-----------------|----------|--|
| 111 (111-76) | UT MARTIN       | 11-25-16 |  |
| 110 (110-75) | AUBURN          | 2-21-15  |  |
| 108 (108-58) | MARIST          | 11-11-11 |  |
| 107 (107-73) | UIC             | 11-26-17 |  |
| 105 (105-76) | UT ARLINGTON    | 11-19-13 |  |
| 104 (104-75) | LIU BROOKLYN    | 11-23-12 |  |
| 104 (104-61) | HARTFORD        | 12-29-09 |  |
| 102 (102-92) | SAM HOUSTON ST. | 11-19-09 |  |
| 101 (101-70  | CLEVELAND STATE | 11-23-16 |  |
| 101 (101-49) | LAFAYETTE       | 11-16-12 |  |
| 101 (101-70) | ARKANSAS        | 1-23-10  |  |
|              |                 |          |  |

#### MOST PTS. IN ROAD GAME WIN

| Pts.(Score) | Орр.               | Date     |
|-------------|--------------------|----------|
| 99 (99-76)  | at Ole Miss        | 12-29-16 |
| 90 (90-73)  | at Indiana         | 12-12-09 |
| 89 (89-62)  | at South Carolina  | 2-13-16  |
| 89 (89-77)  | at Florida         | 1-12-10  |
| 88 (88-81)  | at Mississippi St. | 1-17-17  |
| 88 (88-79)  | at Florida         | 3-1-16   |
| 87 (87-72)  | at Arkansas        | 2-20-18  |
| 87 (87-81)  | at Vanderbilt      | 1-10-17  |
| 87 (87-74)  | at Ole Miss        | 1-29-13  |
|             |                    |          |

#### MOST POINTS IN A HALF

| Pts.                | Орр.              | Date     |
|---------------------|-------------------|----------|
| 63 <sup>2</sup>     | UT ARLINGTON      | 11-19-13 |
| 63 <sup>2</sup>     | MARIST            | 11-11-11 |
| 60 <sup>1</sup>     | at Ole Miss       | 12-29-16 |
| 58 <sup>1</sup>     | vs. Arizona State | 11-28-16 |
| 58 <sup>2</sup>     | UT MARTIN         | 11-25-16 |
| 58 <sup>2</sup>     | AUBURN            | 2-21-15  |
| 57 <sup>2</sup>     | vs. Alabama       | 3-10-18  |
| 57 <sup>2</sup>     | vs. Arizona State | 11-28-16 |
| 57 <sup>1</sup>     | ARKANSAS          | 1-23-10  |
| 57 <sup>1</sup>     | HARTFORD          | 12-29-09 |
| 1 - First Half: 2 - | Second Half       |          |

#### **FEWEST POINTS**

| I E VV E ST T O I I V I S |                  |          |  |
|---------------------------|------------------|----------|--|
| Pts.(Score)               | Орр.             | Date     |  |
| 48 (48-64)                | vs. Vanderbilt   | 3-15-13  |  |
| 50 (50-64)                | at Notre Dame    | 11-29-12 |  |
| 52 (52-69)                | at Florida       | 2-12-13  |  |
| 54 (54-60)                | vs. UConn        | 4-7-14   |  |
| 55 (55-48)                | ALABAMA          | 3-4-14   |  |
| 55 (55-59)                | at Alabama       | 1-22-13  |  |
| 55 (55-64)                | BAYLOR           | 12-1-12  |  |
| 55 (55-56)                | vs. UConn        | 4-2-11   |  |
| 56 (56-49)                | vs. Kansas State | 3-21-14  |  |
| 56 (56-46)                | COLUMBIA         | 12-10-14 |  |
|                           |                  |          |  |

#### **FEWEST POINTS IN A WIN**

| Pts.(Score) | Орр.              | Date     |
|-------------|-------------------|----------|
| 55 (55-48)  | ALABAMA           | 3-4-14   |
| 56 (56-49)  | vs. Kansas State  | 3-21-14  |
| 56 (56-46)  | COLUMBIA          | 12-10-14 |
| 57 (57-44)  | at Georgia        | 1-24-12  |
| 58 (58-50)  | at Louisville     | 12-27-14 |
| 58 (58-38)  | PROVIDENCE        | 11-30-14 |
| 58 (58-43)  | at South Carolina | 1-24-14  |
| 58 (58-56)  | at Vanderbilt     | 2-20-10  |
| 59 (59-57)  | vs. Princeton     | 3-1-11   |
| 60 (60-58)  | at Vanderbilt     | 1-10-13  |
| 60 (60-51)  | vs. LSU           | 3-9-12   |

#### **FEWEST PTS. AT NEUTRAL SITE**

| Pts.(Score) | Орр.             | Date     |
|-------------|------------------|----------|
| 48 (48-64)  | vs. Vanderbilt   | 3-15-13  |
| 54 (54-60)  | vs. UConn        | 4-7-14   |
| 55 (55-56)  | vs. UConn        | 4-2-11   |
| 56 (56-49)  | vs. Kansas State | 3-21-14  |
| 58 (58-61)  | vs. Kansas State | 3-21-18  |
| 59 (59-57)  | vs. Princeton    | 3-17-11  |
| 60 (60-61)  | vs. Florida      | 3-16-14  |
| 60 (60-51)  | vs. LSU          | 3-9-12   |
| 61 (61-65)  | vs. Kansas       | 11-14-17 |

## FEWEST POINTS IN NCAA TOURNEY

| Pts.(Score) | Орр.              | Date    |
|-------------|-------------------|---------|
| 54 (54-60)  | vs. UConn         | 4-7-14  |
| 55 (55-56)  | vs. UConn         | 4-2-11  |
| 56 (56-49)  | vs. Kansas State  | 3-21-14 |
| 58 (58-61)  | vs. Kansas State  | 3-21-18 |
| 59 (59-57)  | vs. Princeton     | 3-17-11 |
| 62 (62-60)  | vs. Ohio State    | 3-25-11 |
| 62 (62-45)  | vs. Cornell       | 3-25-10 |
| 64 (64-71)  | vs. Wisconsin     | 4-4-15  |
| 64 (64-51)  | vs. Cincinnati    | 3-21-15 |
| 65 (65-62)  | vs. Wichita State | 3-19-17 |

#### FEWEST PTS. IN SEC TOURNEY

| Pts.(Score) | Орр.           | Date    |
|-------------|----------------|---------|
| 48 (48-64)  | vs. Vanderbilt | 3-15-13 |
| 60 (60-61)  | vs. Florida    | 3-16-14 |
| 60 (60-51)  | vs. LSU        | 3-9-12  |
| 62 (62-49)  | vs. Georgia    | 3-9-18  |
| 64 (64-49)  | vs. Florida    | 3-13-15 |
| 64 (64-71)  | vs. Vanderbilt | 3-11-12 |
| 70 (70-58)  | vs. Georgia    | 3-15-14 |
| 70 (70-54)  | vs. Florida    | 3-13-11 |
| 71 (71-60)  | vs. Georgia    | 3-10-17 |
| 72 (72-58)  | vs. Alabama    | 3-12-11 |

#### **FEWEST PTS. IN RUPP ARENA**

| Pts.(Score) | Орр.       | Date     |
|-------------|------------|----------|
| 55 (55-64)  | BAYLOR     | 12-1-12  |
| 56 (56-46)  | COLUMBIA   | 12-10-14 |
| 58 (58-38)  | PROVIDENCE | 11-30-14 |
| 59 (59-61)  | TENNESSEE  | 2-6-18   |
| 61 (61-57)  | FLORIDA    | 3-9-13   |

#### **FEWEST PTS. IN ROAD GAME**

| Pts.(Score) | Орр.              | Date     |
|-------------|-------------------|----------|
| 50 (50-64)  | at Notre Dame     | 11-29-12 |
| 52 (52-69)  | at Florida        | 2-12-13  |
| 55 (55-48)  | at Alabama        | 3-4-14   |
| 55 (55-59)  | at Alabama        | 1-22-13  |
| 57 (57-59)  | at Robert Morris  | 3-19-13  |
| 57 (57-44)  | at Georgia        | 1-24-12  |
| 58 (58-50)  | at Louisville     | 12-27-14 |
| 58 (58-43)  | at South Carolina | 1-24-14  |
| 58 (58-88)  | at Tennessee      | 2-16-13  |
| 58 (58-56)  | at Vanderbilt     | 2-20-10  |

#### **FEWEST POINTS IN A HALF**

| I LWLSI FOINTS IN A HALI |                              |          |  |
|--------------------------|------------------------------|----------|--|
| Pts.                     | Орр.                         | Date     |  |
| 18¹                      | at Missouri                  | 2-3-18   |  |
| 19 <sup>2</sup>          | at Georgia                   | 1-24-12  |  |
| 21 <sup>1</sup>          | vs. UConn                    | 4-2-11   |  |
| 22 <sup>1</sup>          | at Louisville                | 12-27-14 |  |
| 22 <sup>2</sup>          | at Alabama                   | 1-22-13  |  |
| 22 <sup>1</sup>          | at Tennessee                 | 3-6-11   |  |
| 23 <sup>1</sup>          | COLUMBIA                     | 12-10-14 |  |
| 23 <sup>2</sup>          | vs. UConn                    | 4-7-14   |  |
| 23 <sup>1</sup>          | vs. Vanderbilt               | 3-15-13  |  |
| 23 <sup>2</sup>          | vs. Maryland                 | 11-9-12  |  |
| 23 <sup>1</sup>          | vs. UConn                    | 12-9-09  |  |
| 1 - First Half           | ; <sup>2</sup> - Second Half |          |  |

#### MOST FIELD GOALS

| IVIUSI | FIELD GOALS        |          |
|--------|--------------------|----------|
| FGs.   | Орр.               | Date     |
| 46     | MARIST             | 11-11-11 |
| 44     | vs. Arizona State  | 11-28-16 |
| 44     | AUBURN             | 2-21-15  |
| 42     | UIC                | 11-26-17 |
| 42     | LIU-BROOKLYN       | 11-23-12 |
| 41     | UT MARTIN          | 11-25-16 |
| 41     | HARTFORD           | 12-29-09 |
| 40     | vs. North Carolina | 12-17-16 |
| 40     | LAFAYETTE          | 11-16-12 |
| 38     | CLEVELAND STATE    | 11-23-16 |
| 38     | LSU                | 3-5-16   |
| 38     | vs. Wake Forest    | 3-20-10  |
|        |                    |          |

#### **FEWEST FIELD GOALS**

| FGs. | Орр.              | Date     |
|------|-------------------|----------|
| 14   | at South Carolina | 3-1-14   |
| 16   | vs. Kansas State  | 3-21-18  |
| 16   | ALABAMA           | 3-4-14   |
| 17   | GEORGIA           | 12-31-17 |
| 17   | LOUISVILLE        | 12-31-11 |
| 17   | at Auburn         | 2-12-14  |
| 18   | vs. LSU           | 3-9-12   |
| 18   | vs. Vanderbilt    | 3-15-13  |
| 18   | vs. Florida       | 3-16-14  |
| 18   | vs. UConn         | 4-7-14   |
| 18   | at Texas A&M      | 1-10-15  |
| 18   | at South Carolina | 1-24-15  |
|      |                   |          |

#### MOST FIELD-GOAL ATTEMPTS

| FGs. | Орр.               | Date     |
|------|--------------------|----------|
| 84   | vs. Arizona State  | 11-28-16 |
| 80   | UCLA               | 12-3-16  |
| 77   | ARKANSAS           | 1-23-10  |
| 76   | ARKANSAS           | 2-27-14  |
| 75   | MARIST             | 11-11-11 |
| 74   | at Ole Miss        | 12-29-16 |
| 74   | vs. North Carolina | 12-17-16 |
| 74   | UT MARTIN          | 11-25-16 |
|      |                    |          |

#### **FEWEST FIELD-GOAL ATTEMPTS**

| FGs. | Орр.                | Date     |
|------|---------------------|----------|
| 39   | at South Carolina   | 1-24-15  |
| 40   | at Robert Morris    | 3-19-13  |
| 41   | ALABAMA             | 1-31-15  |
| 41   | TENNESSEE           | 1-31-12  |
| 42   | vs. Kansas State    | 3-21-18  |
| 42   | vs. Alabama         | 3-10-18  |
| 42   | FLORIDA             | 2-15-14  |
| 42   | vs. Providence      | 12-1-13  |
| 42   | vs. LSU             | 3-9-12   |
| 42   | vs. Cleveland State | 11-24-09 |
|      |                     |          |

#### MOST FREE THROWS

| FTs. | Opp.              | Date     |
|------|-------------------|----------|
| 35   | vs. Indiana       | 3-23-12  |
| 33   | at South Carolina | 3-1-14   |
| 32   | LOUISVILLE        | 12-31-11 |
| 31   | MOREHEAD STATE    | 11-21-12 |
| 31   | INDIANA           | 12-11-10 |
| 30   | vs. Auburn        | 3-14-15  |
| 30   | UNC ASHEVILLE     | 11-8-13  |
| 30   | vs. Baylor        | 3-25-12  |
| 29   | ILLINOIS STATE    | 11-30-15 |
| 29   | at North Carolina | 12-14-13 |
|      |                   |          |

#### **FEWEST FREE THROWS**

| L VV L ST T I I I L L T T T I I I I I I I I I I |                 |          |  |
|---|-----------------|----------|--|
| FTs.  | Opp.            | Date     |  |
| 3   | ETSU            | 11-17-17 |  |
| 4   | vs. UConn       | 4-2-11   |  |
| 4   | VANDERBILT      | 1-23-16  |  |
| 5   | vs. Georgia     | 3-9-18   |  |
| 6   | vs. Michigan    | 3-30-14  |  |
| 6   | at Florida      | 2-12-13  |  |
| 6   | at Alabama      | 1-22-13  |  |
| 6   | vs. Princeton   | 3-17-11  |  |
| 7   | at LSU          | 1-3-18   |  |
| 7   | at LSU          | 2-10-15  |  |
| 7   | vs. UCLA        | 12-20-14 |  |
| 7   | at Florida      | 3-4-12   |  |
| 7   | at Georgia      | 1-24-12  |  |
| 7   | vs. Wake Forest | 3-20-10  |  |
|   |                 |          |  |

#### **MOST FREE-THROW ATTEMPTS**

| FTs. | Орр.              | Date     |
|------|-------------------|----------|
| 48   | UNC ASHEVILLE     | 11-8-13  |
| 46   | ILLINOIS STATE    | 11-30-15 |
| 44   | vs. Baylor        | 3-25-12  |
| 44   | INDIÁNA           | 12-11-10 |
| 43   | at North Carolina | 12-14-13 |
| 43   | LOUISVILLE        | 12-31-11 |
| 42   | at South Carolina | 3-1-14   |
| 41   | vs. LSU           | 3-14-14  |
| 41   | MOREHEAD STATE    | 11-21-12 |
|      |                   |          |

## FEWEST FREE-THROW

| ALIENIPIS |                   |         |
|-----------|-------------------|---------|
| FTs.      | Opp.              | Date    |
| 6         | VANDERBILT        | 1-23-16 |
| 10        | vs. Georgia       | 3-9-18  |
| 10        | vs. Wisconsin     | 4-4-15  |
| 11        | at LSU            | 2-10-15 |
| 11        | vs. Michigan      | 3-30-14 |
| 11        | MISSISSIPPI STATE | 2-27-13 |
| 11        | at Florida        | 2-12-13 |
| 11        | at Alabama        | 1-22-13 |
| 11        | at Florida        | 3-4-12  |
| 11        | GEORGIA           | 3-1-12  |
| 11        | FLORIDA           | 2-7-12  |
| 11        | vs. Princeton     | 3-17-11 |
|           |                   |         |

#### **MOST 3-POINTERS**

| 3s. | Opp.                   | Date        |
|-----|------------------------|-------------|
| 15  | GEORGIA                | 3-1-12      |
| 15  | vs. East Tennessee Sta | te 3-18-10  |
| 14  | HARTFORD               | 12-29-09    |
| 13  | TEXAS A&M              | 1-3-17      |
| 13  | vs. Alabama            | 3-11-16     |
| 13  | EAST TENNESSEE STAT    | TE 11-12-10 |
| 12  | vs. Alabama            | 3-10-18     |
| 12  | FLORIDA                | 2-6-16      |
| 12  | vs. UCLA               | 12-20-14    |
| 12  | CHATTANOOGA            | 12-17-11    |
| 12  | vs. North Carolina     | 3-27-11     |
| 12  | WINTHROP               | 12-22-10    |
| 12  | VANDERBILT             | 1-30-10     |
|     |                        |             |

#### **FEWEST 3-POINTERS**

| ß. | Opp.              | Date    |
|----|-------------------|---------|
| )  | vs. Davidson      | 3-15-18 |
| L  | at South Carolina | 1-16-18 |
| L  | at Vanderbilt     | 1-10-17 |
| L  | Texas             | 12-5-14 |
| l  | LSU               | 2-22-14 |
| L  | vs. LSU           | 3-9-12  |
| L  | Tennessee         | 1-31-12 |
| L  | vs. Alabama       | 3-12-10 |
|    |                   |         |

#### **MOST 3-POINT ATTEMPTS**

| 3s. | Орр.                   | Date        |
|-----|------------------------|-------------|
| 33  | CHATTANOOGA            | 12-17-11    |
| 33  | vs. East Tennessee Sta | ate 3-18-10 |
| 33  | ARKANSAS               | 1-23-10     |
| 32  | vs. West Virginia      | 3-27-10     |
| 28  | vs. Arizona State      | 11-28-16    |
| 28  | at Texas A&M           | 1-10-15     |
|     |                        |             |



# **TEAM GAME RECORDS CAL ERA**

| 28  | ALABAMA         | 3-4-14   |
|-----|-----------------|----------|
| 28  | vs. Vanderbilt  | 3-11-12  |
| 28  | HARTFORD        | 12-29-09 |
| 27  | GEORGIA         | 3-1-12   |
| 27  | vs. UConn       | 4-2-11   |
| FEW | EST 3-POINT ATT | EMPTS    |
| 3s. | Орр.            | Date     |
| 5   | vs. Wisconsin   | 4-4-15   |
| 5   | vs. Wisconsin   | 4-5-14   |
| 5   | at Tennessee    | 1-14-12  |
| 6   | vs Davdison     | 2-15-19  |

| 3s.  | Орр.           | Date     |
|------|----------------|----------|
| 5    | vs. Wisconsin  | 4-4-15   |
| 5    | vs. Wisconsin  | 4-5-14   |
| 5    | at Tennessee   | 1-14-12  |
| 6    | vs. Davdison   | 3-15-18  |
| 6    | FLORIDA        | 3-7-15   |
| 6    | Vanderbilt     | 1-20-15  |
| 7    | at Missouri    | 1-29-15  |
| 7    | PROVIDENCE     | 11-30-14 |
| 7    | vs. Louisville | 3-31-12  |
| 7    | at Indiana     | 12-10-11 |
| N400 | TREBOUNDS      |          |

| MOST REBOUNDS |                      |          |  |
|---------------|----------------------|----------|--|
| Rebs.         | Opp.                 | Date     |  |
| 59            | vs. Arizona State    | 11-28-16 |  |
| 59            | ARKANSAS             | 1-23-10  |  |
| 57            | LOUISVILLE           | 12-31-11 |  |
| 56            | ROBERT MORRIS        | 11-17-13 |  |
| 54            | NJIT                 | 11-14-15 |  |
| 53            | TROY                 | 11-20-17 |  |
| 53            | at Texas A&M         | 1-10-15  |  |
| 53            | MONTANA STATE        | 11-23-14 |  |
| 53            | at Mississippi State | 2-16-10  |  |
| 53            | at LSU               | 2-6-10   |  |
|               |                      |          |  |

| FEWEST REBOUNDS |                  |          |  |
|-----------------|------------------|----------|--|
| Rebs.           | Opp.             | Date     |  |
| 21              | ALABAMA          | 1-31-15  |  |
| 21              | at Tennessee     | 2-16-13  |  |
| 22              | vs. Wisconsin    | 4-4-15   |  |
| 24              | GEORGIA          | 2-3-15   |  |
| 24              | NORTH CAROLINA   | 12-13-14 |  |
| 24              | TENNESSEE        | 1-18-14  |  |
| 25              | vs. Baylor       | 12-6-13  |  |
| 25              | at Robert Morris | 3-19-13  |  |
|                 |                  |          |  |

| MOST OFFENSIVE REBOUNDS |                   |          |  |
|-------------------------|-------------------|----------|--|
| Rebs.                   | Орр.              | Date     |  |
| 26                      | ARKANSAS          | 2-27-14  |  |
| 24                      | GRAND CANYON      | 11-14-14 |  |
| 24                      | vs. West Virginia | 3-27-10  |  |
| 22                      | NJIT              | 11-14-15 |  |
| 22                      | at Auburn         | 2-2-14   |  |
| 22                      | ARKANSAS          | 1-23-10  |  |
| 21                      | at West Virginia  | 1-27-18  |  |
| 21                      | VALPARAISO        | 12-7-16  |  |
| 21                      | COLUMBIA          | 12-10-14 |  |
| 21                      | at South Carolina | 3-1-14   |  |
| 21                      | BAYLOR            | 12-1-12  |  |
| 21                      | at Indiana        | 12-12-09 |  |
|                         |                   |          |  |

| FEWEST OFFENSIVE REBOUNDS |                   |         |  |
|---------------------------|-------------------|---------|--|
| Rebs.                     | Opp.              | Date    |  |
| 1                         | vs. Alabama       | 3-10-18 |  |
| 3                         | at South Carolina | 1-24-14 |  |
| 5                         | GEORGIA           | 2-3-15  |  |
| 5                         | ALABAMA           | 1-31-15 |  |
| 5                         | MISSISSIPPI STATE | 2-15-11 |  |
| 5                         | GEORGIA           | 1-29-11 |  |
|                           |                   |         |  |

| MOST DEFENSIVE REBOUNDS |                     |          |
|-------------------------|---------------------|----------|
| Rebs.                   | Opp.                | Date     |
| 39                      | vs. Arizona State   | 11-28-16 |
| 39                      | ROBERT MORRIS       | 11-17-13 |
| 39                      | EASTERN MICHIGAN    | 1-2-13   |
| 38                      | TROY                | 11-20-17 |
| 38                      | vs. Hampton         | 3-19-15  |
| 38                      | EASTERN KENTUCKY    | 12-7-14  |
| 38                      | vs. Cleveland State | 11-24-09 |
| 37                      | at Texas A&M        | 1-10-15  |
| 37                      | LOUISVILLE          | 12-31-11 |
| 37                      | ARKANSAS            | 1-23-10  |
| 36                      | vs. FLORIDA         | 2-25-17  |
| 36                      | at Florida          | 3-1-16   |
| 36                      | RADFORD             | 11-23-11 |
| 36                      | MARIST              | 11-11-11 |

| Rebs. | ST DEFENSIVE REB | Date     |
|-------|------------------|----------|
| 9     | at Tennessee     | 2-16-13  |
| 13    | NORTH CAROLINA   | 12-13-14 |
| 15    | vs. Baylor       | 12-6-13  |
| 15    | at Alabama       | 1-18-11  |
| 16    | vs. Wisconsin    | 4-4-15   |
| 16    | ALABAMA          | 1-31-15  |
| 16    | TEXAS A&M        | 1-12-13  |
| 16    | at Auburn        | 1-11-12  |
| 16    | vs. UConn        | 11-24-10 |

| MOST ASSISTS |                   |          |
|--------------|-------------------|----------|
| Assts.       | Орр.              | Date     |
| 33           | vs. Arizona State | 11-28-16 |
| 30           | HARTFORD          | 12-29-09 |
| 28           | LIU-BROOKLYN      | 11-23-12 |
| 28           | vs. UNC Asheville | 11-30-09 |
| 25           | CLEVELAND STATE   | 11-23-16 |
| 25           | AUBURN            | 2-21-15  |
| 25           | vs. UCLA          | 12-20-14 |
| 24           | at Ole Miss       | 12-29-16 |
| 24           | UT MARTIN         | 11-25-16 |
| 24           | BOSTON            | 11-21-14 |

11-11-11

MARIST

| 27     | IVIANIST              | 11 11 11    |  |
|--------|-----------------------|-------------|--|
| 24     | vs. East Tennessee St | ate 3-18-10 |  |
| FEWES  | FEWEST ASSISTS        |             |  |
| Assts. | Орр.                  | Date        |  |
| 5      | LSU                   | 2-22-14     |  |
| 6      | vs. Kansas State      | 3-21-18     |  |
| 6      | at Florida            | 3-3-18      |  |
| 6      | VANDERBILT            | 3-1-11      |  |
| 7      | TENNESSEE             | 2-6-18      |  |
| 7      | VANDERBILT            | 1-30-18     |  |
| 7      | at South Carolina     | 1-16-18     |  |
| 7      | at Florida            | 2-4-17      |  |
| 7      | vs. Wisconsin         | 4-4-15      |  |
| 7      | vs. Florida           | 3-13-15     |  |
| 7      | ARKANSAS              | 2-27-14     |  |
| 7      | at Auburn             | 2-12-14     |  |
| 7      | BOISE STATE           | 12-10-13    |  |
| 7      | vs. Vanderbilt        | 3-15-13     |  |
| 7      | VANDERBILT            | 2-20-13     |  |
| 7      | at Tennessee          | 1-14-12     |  |
| 7      | vs. Washington        | 11-23-10    |  |

| MOST TURNOVERS   |                     |          |  |
|------------------|---------------------|----------|--|
| TOs.             | Opp.                | Date     |  |
| 24               | MOREHEAD STATE      | 11-13-09 |  |
| 23               | SAM HOUSTON STATE   | 11-19-09 |  |
| 22               | ETSU                | 11-17-17 |  |
| 21               | LOUISVILLE          | 12-31-11 |  |
| 21               | vs. Old Dominion    | 11-20-11 |  |
| 21               | NORTH CAROLINA      | 12-5-09  |  |
| 20               | EASTERN MICHIGAN    | 11-27-13 |  |
| 20               | ALBANY              | 11-13-15 |  |
| 20               | vs. Cleveland State | 11-24-09 |  |
| FEWEST TURNOVERS |                     |          |  |

| FEWEST TURNOVERS |                   |          |
|------------------|-------------------|----------|
| TOs.             | Opp.              | Date     |
| 3                | at Georgia        | 3-3-15   |
| 3                | at South Carolina | 2-4-12   |
| 4                | ALABAMA           | 2-23-16  |
| 4                | COLUMBIA          | 12-10-14 |
| 4                | vs. Wisconsin     | 4-5-14   |
| 4                | PORTLAND          | 11-26-11 |
| 5                | vs. Georgia       | 3-9-18   |
| 5                | vs. Georgia       | 3-12-16  |
| 5                | at Vanderbilt     | 2-27-16  |
| 5                | ALABAMA           | 1-31-15  |
|                  |                   |          |

| MOST BLOCKS |                 |          |
|-------------|-----------------|----------|
| Blks.       | Opp.            | Date     |
| 18          | ST. JOHN'S      | 12-1-11  |
| 15          | vs. Stony Brook | 3-17-16  |
| 14          | at Georgia      | 3-3-10   |
| 13          | vs. UCLA        | 12-20-14 |
| 13          | at Ole Miss     | 1-29-13  |
| 13          | ARKANSAS        | 1-17-12  |
| 13          | vs. Kansas      | 11-15-11 |
| 13          | MARIST          | 11-11-11 |

| Blks. | ST BLOCKS Opp. | Date     |
|-------|----------------|----------|
| 1     | vs. Georgia    | 3-9-18   |
| 1     | at Vanderbilt  | 1-10-17  |
| 1     | vs. Alabama    | 3-11-16  |
| 1     | at LSU         | 1-5-16   |
| 1     | WRIGHT STATE   | 11-20-15 |
| 1     | ALABAMA        | 1-31-15  |
| 1     | at Missouri    | 1-29-15  |
| 1     | vs. Wisconsin  | 4-5-14   |
| 1     | at Florida     | 3-8-14   |

| Stls. | Орр.              | Date     |
|-------|-------------------|----------|
| 15    | LAFAYETTE         | 11-16-12 |
| 13    | OLE MISS          | 1-2-16   |
| 13    | vs. UConn         | 12-9-09  |
| 12    | STEPHEN F. AUSTIN | 11-11-16 |
| 12    | BOSTON            | 11-24-15 |
| 12    | NORTH CAROLINA    | 12-13-14 |
| 12    | PROVIDENCE        | 11-30-14 |
| 12    | LIPSCOMB          | 12-15-12 |

| 12 | PORTLAND          | 11-26-11 |
|----|-------------------|----------|
| 12 | vs. Cornell       | 3-25-10  |
| 12 | GEORGIA           | 1-9-10   |
| 12 | vs. UNC Asheville | 11-30-09 |
|    |                   |          |

| FEWEST STEALS |                    |          |
|---------------|--------------------|----------|
| Stls.         | Орр.               | Date     |
| 0             | vs. Baylor         | 12-6-13  |
| 1             | at West Virginia   | 1-27-18  |
| 1             | vs. Michigan State | 11-12-13 |
| 1             | at Robert Morris   | 3-19-13  |
| 1             | vs. West Virginia  | 3-19-11  |
| 1             | FLORIDA            | 2-26-11  |

| MOST PERSONAL FOULS |                   |          |  |
|---------------------|-------------------|----------|--|
| Fls.                | Орр.              | Date     |  |
| 33                  | at Kansas         | 1-30-16  |  |
| 32                  | at South Carolina | 1-16-18  |  |
| 31                  | at Arkansas       | 1-14-14  |  |
| 31                  | at North Carolina | 12-14-13 |  |
| 29                  | at Missouri       | 2-3-18   |  |
| 29                  | at South Carolina | 3-1-14   |  |
| 28                  | VANDERBILT        | 1-30-10  |  |
| 27                  | vs. Hofstra       | 12-11-16 |  |
| 27                  | at Florida        | 3-1-16   |  |
| 27                  | at UCLA           | 12-3-15  |  |
| 27                  | vs. West Virginia | 3-27-10  |  |
|                     |                   |          |  |

| FEWEST PERSONAL FOULS |                   |          |  |  |  |  |  |  |  |
|-----------------------|-------------------|----------|--|--|--|--|--|--|--|
| Fls.                  | Орр.              | Date     |  |  |  |  |  |  |  |
| 7                     | HARTFORD          | 12-29-09 |  |  |  |  |  |  |  |
| 8                     | MONTANA STATE     | 11-23-14 |  |  |  |  |  |  |  |
| 8                     | LAFAYETTE         | 11-16-12 |  |  |  |  |  |  |  |
| 8                     | vs. Florida       | 3-10-12  |  |  |  |  |  |  |  |
| 8                     | vs. Princeton     | 3-17-11  |  |  |  |  |  |  |  |
| 8                     | WINTHROP          | 12-22-10 |  |  |  |  |  |  |  |
| 8                     | DREXEL            | 12-21-09 |  |  |  |  |  |  |  |
| 8                     | vs. UNC Asheville | 11-30-09 |  |  |  |  |  |  |  |

| HIGHEST FIELD-GOAL PCT. |                 |          |  |  |  |  |
|-------------------------|-----------------|----------|--|--|--|--|
| Pct.                    | Орр.            | Date     |  |  |  |  |
| .677                    | LIU-BROOKLYN    | 11-23-12 |  |  |  |  |
| .667                    | UIC             | 11-26-17 |  |  |  |  |
| .647                    | AUBURN          | 2-21-15  |  |  |  |  |
| .645                    | LAFAYETTE       | 11-16-12 |  |  |  |  |
| .643                    | vs. Alabama     | 3-10-18  |  |  |  |  |
| .643                    | vs. Providence  | 12-1-13  |  |  |  |  |
| .614                    | SOUTH CAROLINA  | 2-5-13   |  |  |  |  |
| .613                    | MARIST          | 11-11-11 |  |  |  |  |
| .603                    | vs. Wake Forest | 3-20-10  |  |  |  |  |
| .603                    | HARTFORD        | 12-29-09 |  |  |  |  |
|                         |                 |          |  |  |  |  |

| LOWEST FIELD-GOAL PCT. |                   |          |  |  |  |  |  |  |  |  |
|------------------------|-------------------|----------|--|--|--|--|--|--|--|--|
| Pct.                   | Орр.              | Date     |  |  |  |  |  |  |  |  |
| .269                   | at South Carolina | 3-1-14   |  |  |  |  |  |  |  |  |
| .281                   | at Texas A&M      | 1-10-15  |  |  |  |  |  |  |  |  |
| .296                   | BAYLOR            | 12-1-12  |  |  |  |  |  |  |  |  |
| .298                   | LOUISVILLE        | 12-31-11 |  |  |  |  |  |  |  |  |
| .309                   | at Auburn         | 2-12-14  |  |  |  |  |  |  |  |  |
| .313                   | at Missouri       | 2-3-18   |  |  |  |  |  |  |  |  |
| .315                   | GEORGIA           | 12-31-17 |  |  |  |  |  |  |  |  |
| .327                   | ALABAMA           | 3-4-14   |  |  |  |  |  |  |  |  |
| .339                   | vs. UConn         | 4-2-11   |  |  |  |  |  |  |  |  |
| .342                   | ARKANSAS          | 2-27-14  |  |  |  |  |  |  |  |  |
|                        |                   |          |  |  |  |  |  |  |  |  |

| HIGHEST FREE-THROW PCT. |                      |          |  |  |  |  |  |
|-------------------------|----------------------|----------|--|--|--|--|--|
| Pct.                    | Орр.                 | Date     |  |  |  |  |  |
| 1.000                   | FLORIDA              | 2-7-12   |  |  |  |  |  |
| 1.000                   | AUSTIN PEAY          | 12-19-09 |  |  |  |  |  |
| .958                    | TENNESSEE            | 1-18-14  |  |  |  |  |  |
| .955                    | at Florida           | 2-7-15   |  |  |  |  |  |
| .946                    | vs. Indiana          | 3-23-12  |  |  |  |  |  |
| .923                    | at Mississippi State | 2-25-15  |  |  |  |  |  |
| .900                    | vs. Wisconsin        | 4-4-15   |  |  |  |  |  |
| .900                    | at Ole Miss          | 2-18-14  |  |  |  |  |  |
| .895                    | DREXEL               | 12-21-09 |  |  |  |  |  |
| .889                    | at Alabama           | 1-17-15  |  |  |  |  |  |
| .889                    | TENNESSEE            | 1-31-12  |  |  |  |  |  |
| min 10 att              | empts                |          |  |  |  |  |  |

| LOWEST FREE-THROW PCT. |                 |          |  |  |  |  |
|------------------------|-----------------|----------|--|--|--|--|
| Pct.                   | Орр.            | Date     |  |  |  |  |
| .200                   | ETSU            | 11-17-17 |  |  |  |  |
| .333                   | vs. UConn       | 4-2-11   |  |  |  |  |
| .391                   | ETSU            | 11-12-10 |  |  |  |  |
| .412                   | vs. Wake Forest | 3-20-10  |  |  |  |  |
| .435                   | at Vanderbilt   | 2-27-16  |  |  |  |  |
| .471                   | at Texas A&M    | 2-10-18  |  |  |  |  |
| .471                   | PROVIDENCE      | 11-30-14 |  |  |  |  |
| .478                   | at Louisville   | 12-29-12 |  |  |  |  |
| .500                   | vs. Georgia     | 3-9-18   |  |  |  |  |
| .500                   | OLE MISS        | 1-2-16   |  |  |  |  |
| .500                   | BOSTON          | 11-24-15 |  |  |  |  |
| .500                   | vs. Georgia     | 3-15-14  |  |  |  |  |

| .500   | vs. Vanderbilt | 3-15-13  |
|--------|----------------|----------|
| .500   | vs. Oklahoma   | 11-22-10 |
| min 10 | attemnts       |          |

| HIGHEST 3-POINT PERCENTAGE |              |          |  |  |  |
|----------------------------|--------------|----------|--|--|--|
| Pct.                       | Opp.         | Date     |  |  |  |
| .700                       | at Florida   | 3-1-16   |  |  |  |
| .692                       | DREXEL       | 12-21-09 |  |  |  |
| .667                       | vs. Alabama  | 3-10-18  |  |  |  |
| .667                       | AUSTIN PEAY  | 12-19-09 |  |  |  |
| .636                       | vs. Michigan | 3-30-14  |  |  |  |
| .625                       | MISSOURI     | 2-24-18  |  |  |  |
| .625                       | BOSTON       | 11-30-10 |  |  |  |
| .600                       | FLORIDA      | 2-6-16   |  |  |  |
| .600                       | FLORIDA      | 2-7-12   |  |  |  |
| .591                       | vs. Alabama  | 3-11-16  |  |  |  |
| min 10 att                 | empts        |          |  |  |  |

| LOWEST 3-POINT PERCENTAGE |                   |          |  |  |  |  |  |  |  |  |
|---------------------------|-------------------|----------|--|--|--|--|--|--|--|--|
| Pct. Opp. [               |                   |          |  |  |  |  |  |  |  |  |
| 077                       | vs. Alabama       | 3-12-10  |  |  |  |  |  |  |  |  |
| 083                       | TEXAS             | 12-5-14  |  |  |  |  |  |  |  |  |
| 091                       | at South Carolina | 1-16-18  |  |  |  |  |  |  |  |  |
| 091                       | at Tennessee      | 2-27-10  |  |  |  |  |  |  |  |  |
| 100                       | at Missouri       | 2-3-18   |  |  |  |  |  |  |  |  |
| 100                       | TENNESSEE         | 1-31-12  |  |  |  |  |  |  |  |  |
| 111                       | at Vanderbilt     | 1-10-17  |  |  |  |  |  |  |  |  |
| 118                       | COLUMBIA          | 12-10-14 |  |  |  |  |  |  |  |  |
| 125                       | vs. LSU           | 3-9-12   |  |  |  |  |  |  |  |  |
| 125                       | vs. West Virginia | 3-27-10  |  |  |  |  |  |  |  |  |
| 125                       | vs. Cornell       | 3-25-10  |  |  |  |  |  |  |  |  |
| min 10                    | attempts          |          |  |  |  |  |  |  |  |  |
|                           |                   |          |  |  |  |  |  |  |  |  |

| HIGHEST REBOUND MARGIN |                   |          |  |  |  |  |  |
|------------------------|-------------------|----------|--|--|--|--|--|
| Mg.                    | Орр.              | Date     |  |  |  |  |  |
| +31                    | NJIT              | 11-14-15 |  |  |  |  |  |
| +30                    | GRAND CANYON      | 11-14-14 |  |  |  |  |  |
| +28                    | NORTHERN KY.      | 11-10-13 |  |  |  |  |  |
| +27                    | vs. Little Rock   | 1-3-12   |  |  |  |  |  |
| +26                    | vs. Arizona State | 11-28-16 |  |  |  |  |  |
| +26                    | LOUISVILLE        | 12-31-11 |  |  |  |  |  |
| +25                    | EASTERN KENTUCKY  | 12-9-15  |  |  |  |  |  |
| +25                    | EASTERN MICHIGAN  | 1-2-13   |  |  |  |  |  |
| +25                    | at Indiana        | 12-12-09 |  |  |  |  |  |
| +24                    | SOUTH CAROLINA    | 2-14-15  |  |  |  |  |  |
|                        |                   |          |  |  |  |  |  |

| LOWEST REBOUND MARGIN |                   |         |  |  |  |  |
|-----------------------|-------------------|---------|--|--|--|--|
| Mg.                   | Орр.              | Date    |  |  |  |  |
| -25                   | at Florida        | 2-4-17  |  |  |  |  |
| -18                   | at Tennessee      | 2-16-13 |  |  |  |  |
| -16                   | vs. Baylor        | 12-6-13 |  |  |  |  |
| -16                   | vs. Maryland      | 11-9-12 |  |  |  |  |
| -15                   | TENNESSEE         | 1-18-14 |  |  |  |  |
| -14                   | at LSU            | 1-5-16  |  |  |  |  |
| -12                   | vs. Wisconsin     | 4-4-15  |  |  |  |  |
| -12                   | GEORGIA           | 2-3-15  |  |  |  |  |
| -12                   | at South Carolina | 1-24-14 |  |  |  |  |
| -12                   | vs. Alabama       | 3-12-10 |  |  |  |  |
| -11                   | at Kansas         | 1-30-16 |  |  |  |  |
| -11                   | TEXAS             | 12-5-14 |  |  |  |  |
|                       |                   |         |  |  |  |  |
|                       |                   |         |  |  |  |  |

**Bio Blast** 

Agriculture



## • Pronunciation: KWAH-DAY

• Made two 3s in nine of 11 games from Jan. 27 to March 3

• Scored in double figures in five straight games from Feb. 17 to March 3

Neumann-Goretti • Undeclared/Exploratory Studies in

• Scored 10 or more in 17 games this year

• Hit three 3-pointers in four games this season

• Posted at least three assists in 17 games

• Dished out a career-high eight assists vs. Alabama in the SEC Tournament semifinals

• Wove his way through multiple defenders in an end-to-end drive for the game-winning layup at home vs. Vanderbilt with four seconds remaining in overtime

Quade Green

Freshman • G • 6-0 • 180 lbs • Philadelphia

• Five-star point guard prospect by Rivals, ESPN and Scout

• 2016 and 2017 Pennsylvania Class 3A Player of the Year

- On the USA Basketball 2016 FIBA Americas U18 Championship team that won a gold medal in Chile
- McDonald's High School All-American, Jordan Brand Classic & HoopHall Classic (MVP) participant
- Born 80 percent deaf and didn't speak for years but overcame those challenges with the help of auditory implants and speech therapists
- Enjoyed a prolific high school career that saw him capture four state championships, including a 22-point, eight-assist and two-steal performance in the title game during his senior season

| zz politi, cigii      | . 433131 | un | G 200 | o sicui | PCII | o. ma   | 11    | · ciic  | uicic g | Juille | . uu  | 18  | , , , , , | - 50 | 0  |     |     | <b>U</b> 11 |     |      |
|-----------------------|----------|----|-------|---------|------|---------|-------|---------|---------|--------|-------|-----|-----------|------|----|-----|-----|-------------|-----|------|
|                       |          |    |       |         |      |         |       |         |         |        |       |     | G         | ar   | ne | -E  | y   | -G          | an  | 1e   |
|                       |          |    |       | Total   |      | 3-Poin  | ters  | Free th | rows    |        | Rebou | nds |           |      |    |     |     |             |     |      |
| Opponent              | Date     | gs | min   | fg-fga  | pct  | 3fg-fga | pct   | ft-fta  | pct     | off    | def   | tot | avg       | pf   | а  | t/o | blk | stl         | pts | avg  |
| UTAH VALLEY           | 11/10/17 |    | 21    | 0-4     | .000 | 0-1     | .000  | 4-4     | 1.000   | 0      | 0     | 0   | 0.0       | 1    | 1  | 0   | 0   | 0           | 4   | 4.0  |
| VERMONT               | 11/12/17 | *  | 26    | 6-11    | .545 | 1-2     | .500  | 2-2     | 1.000   | 1      | 3     | 4   | 2.0       | 1    | 4  | 1   | 0   | 0           | 15  | 9.5  |
| vs #4/3 Kansas        | 11/14/17 | *  | 21    | 2-7     | .286 | 0-2     | .000  | 2-2     | 1.000   | 0      | 1     | 1   | 1.7       | 1    | 2  | 0   | 0   | 0           | 6   | 8.3  |
| ETSU                  | 11/17/17 | *  | 26    | 9-13    | .692 | 3-5     | .600  | 0-1     | .000    | 0      | 0     | 0   | 1.3       | 1    | 3  | 3   | 0   | - 1         | 21  | 11.5 |
| TROY                  | 11/20/17 | *  | 26    | 5-10    | .500 | 1-2     | .500  | 2-2     | 1.000   | 0      | 3     | 3   | 1.6       | 2    | 3  | 3   | 0   | 0           | 13  | 11.8 |
| FORT WAYNE            | 11/22/17 | *  | 22    | 5-6     | .833 | 1-1     | 1.000 | 0-0     | .000    | 2      | 2     | 4   | 2.0       | 1    | 5  | 3   | 0   | 0           | 11  | 11.7 |
| UIC                   | 11/26/17 | *  | 21    | 5-7     | .714 | 2-3     | .667  | 0-0     | .000    | 0      | 6     | 6   | 2.6       | 2    | 4  | 4   | 0   | 1           | 12  | 11.7 |
| HARVARD               | 12/2/17  | *  | 30    | 1-5     | .200 | 0-2     | .000  | 0-0     | .000    | 0      | 2     | 2   | 2.5       | 2    | 5  | 2   | 0   | 1           | 2   | 10.5 |
| vs Monmouth           | 12/9/17  | *  | 16    | 4-6     | .667 | 1-2     | .500  | 0-0     | .000    | 1      | 2     | 3   | 2.6       | 2    | 5  | 1   | 0   | 0           | 9   | 10.3 |
| RV/RV VIRGINIA TECH   | 12/16/17 |    | 27    | 6-12    | .500 | 2-5     | .400  | 3-4     | .750    | 1      | 0     | 1   | 2.4       | 1    | 5  | 1   | 0   | 0           | 17  | 11.0 |
| vs UCLA               | 12/23/17 | *  | 20    | 1-7     | .143 | 0-4     | .000  | 0-0     | .000    | 0      | 0     | 0   | 2.2       | 0    | 2  | 3   | 0   | 0           | 2   | 10.2 |
| RV/RV LOUISVILLE      | 12/29/17 | *  | 27    | 4-6     | .667 | 3-4     | .750  | 2-2     | 1.000   | 0      | 0     | 0   | 2.0       | 3    | 5  | 3   | 0   | 0           | 13  | 10.4 |
| GEORGIA               | 12/31/17 | *  | 25    | 4-10    | .400 | 1-4     | .250  | 6-8     | .750    | 1      | 3     | 4   | 2.2       | 2    | 1  | 2   | 0   | 0           | 15  | 10.8 |
| at LSU                | 1/3/18   | *  | 31    | 3-6     | .500 | 0-1     | .000  | 1-2     | .500    | 0      | 3     | 3   | 2.2       | 0    | 2  | 3   | 0   | 0           | 7   | 10.5 |
| at #23/22 Tennessee   | 1/6/18   | *  | 33    | 5-14    | .357 | 3-7     | .429  | 1-2     | .500    | 0      | 0     | 0   | 2.1       | 3    | 4  | 2   | 0   | 1           | 14  | 10.7 |
| RV/RV TEXAS A&M       | 1/9/18   |    | dnp   | -       | -    | -       | -     | -       | -       | -      | -     | -   | -         | -    | -  | -   | -   | -           | -   | -    |
| at Vanderbilt         | 1/13/18  |    | dnp   | -       | -    | -       | -     | -       | -       | -      | -     | -   | -         | -    | -  | -   |     | -           | -   | -    |
| at South Carolina     | 1/16/18  |    | dnp   | -       | -    | -       | -     | -       | -       | -      | -     | -   | -         | -    | -  | -   | -   | -           | -   | -    |
| FLORIDA               | 1/20/18  |    | 17    | 1-8     | .125 | 0-4     | .000  | 0-0     | .000    | 0      | 0     | 0   | 1.9       | 1    | 2  | 0   | 0   | 0           | 2   | 10.2 |
| MISSISSIPPI STATE     | 1/23/18  |    | 20    | 0-2     | .000 | 0-1     | .000  | 4-4     | 1.000   | 0      | 0     | 0   | 1.8       | 1    | 0  | 1   | 0   | 0           | 4   | 9.8  |
| at #7/7 West Virginia | 1/27/18  |    | 27    | 2-5     | .400 | 2-4     | .500  | 2-2     | 1.000   | 0      | 2     | 2   | 1.8       | 1    | 4  | 4   | 0   | 1           | 8   | 9.7  |
| VANDERBILT            | 1/30/18  |    | 31    | 5-11    | .455 | 2-4     | .500  | 0-0     | .000    | 0      | 0     | 0   | 1.7       | 3    | 0  | 1   | 0   | 0           | 12  | 9.8  |
| at Mizzou             | 2/3/18   |    | 23    | 2-11    | .182 | 1-6     | .167  | 0-0     | .000    | 1      | 1     | 2   | 1.8       | 1    | 0  | 1   | 0   | 2           | 5   | 9.6  |
| #15/14 TENNESSEE      | 2/6/18   |    | 29    | 6-10    | .600 | 2-3     | .667  | 1-2     | .500    | 0      | 4     | 4   | 1.9       | 0    | 0  | 2   | 0   | 0           | 15  | 9.9  |
| at Texas A&M          | 02/10/18 |    | 26    | 3-7     | .429 | 2-5     | .400  | 0-0     | .000    | 1      | 3     | 4   | 2.0       | 3    | 1  | 0   | 0   | 0           | 8   | 9.8  |
| at #10/11 Auburn      | 02/14/18 |    | 24    | 2-5     | .400 | 0-2     | .000  | 3-4     | .750    | 0      | 1     | 1   | 1.9       | 1    | 1  | 3   | 0   | 0           | 7   | 9.7  |
| RV/RV ALABAMA         | 2/17/18  |    | 31    | 5-6     | .833 | 2-2     | 1.000 | 0-1     | .000    | 2      | 0     | 2   | 1.9       | 3    | 4  | 0   | 0   | 1           | 12  | 9.8  |
| at RV/RV Arkansas     | 02/20/18 |    | 34    | 4-12    | .333 | 2-7     | .286  | 2-2     | 1.000   | 2      | 4     | 6   | 2.1       | 2    | 4  | 1   | 0   | 0           | 12  | 9.8  |
| RV/NR MIZZOU          | 02/24/18 |    | 29    | 5-6     | .833 | 2-2     | 1.000 | 0-0     | .000    | 0      | 2     | 2   | 2.1       | 2    | 3  | 2   | 0   | 1           | 12  | 9.9  |
| OLE MISS              | 02/28/18 |    | 30    | 7-12    | .583 | 2-6     | .333  | 2-2     | 1.000   | 0      | 1     | 1   | 2.0       | 2    | 4  | 1   | 0   | 2           | 18  | 10.2 |
| at RV/RV Florida      | 3/3/18   |    | 27    | 4-7     | .571 | 3-3     | 1.000 | 0-0     | .000    | 0      | 1     | 1   | 2.0       | 3    | 0  | 1   | 0   | 0           | 11  | 10.3 |
| vs Georgia            | 3/9/18   |    | 26    | 0-5     | .000 | 0-3     | .000  | 0-0     | .000    | 0      | 0     | 0   | 1.9       | 3    | 1  | 0   | 0   | 0           | 0   | 9.9  |
| vs Alabama            | 3/10/18  |    | 31    | 1-4     | .250 | 0-2     | .000  | 0-0     | .000    | 1      | 0     | 1   | 1.9       | 1    | 8  | 0   | 0   | 0           | 2   | 9.6  |
| vs #13/12 Tennessee   | 3/11/18  |    | 28    | 3-5     | .600 | 0-1     | .000  | 4-4     | 1.000   | 0      | 0     | 0   | 1.8       | 0    | 2  | 1   | 0   | 0           | 10  | 9.6  |
| vs RV/RV Davidson     | 03/15/18 |    | 19    | 2-3     | .667 | 0-1     | .000  | 0-0     | .000    | 0      | 1     | 1   | 1.8       | 3    | 2  | 2   | 0   | 0           | 4   | 9.5  |
| vs RV/RV Buffalo      | 03/17/18 |    | 20    | 2-9     | .222 | 1-4     | .250  | 1-2     | .500    | 0      | 0     | 0   | 1.8       | 1    | 3  | 1   | 0   | 0           | 6   | 9.4  |
| vs RV/RV Kansas State | 3/22/18  |    | 25    | 2-5     | .400 | 2-4     | .500  | 0-0     | .000    | 0      | 2     | 2   | 1.8       | 2    | 1  | 3   | 0   | 0           | 6   | 9.3  |
| Totals                |          | 13 | 869   | 116-257 | .451 | 41-109  | .376  | 42-52   | .808    | 13     | 47    | 60  | 1.8       | 55   | 91 | 55  | 0   | 11          | 315 | 9.3  |

|                |         |                | Superlatives |
|----------------|---------|----------------|--------------|
| Seaso          | n Stats | Career Stats   |              |
| 10+ points     | 17      | 10+ points     | 17           |
| 20+ points     | 1       | 20+ points     | 1            |
| 3+ assists     | 17      | 3+ assists     | 17           |
| 3+ steals      | -       | 3+ steals      | -            |
| 10+ rebounds   | -       | 10+ rebounds   | -            |
| Double-doubles | -       | Double-doubles | -            |
| Dunks          | =       | Dunks          | =            |

|         |       |          |              |             | Career  | Stati | stics           |       |     |    |     |     |     |     |
|---------|-------|----------|--------------|-------------|---------|-------|-----------------|-------|-----|----|-----|-----|-----|-----|
| Year    | GP-GS | Min-Avg  | FG-FGA Pct   | 3FG-FGA Pct | FT-FTA  | Pct   | Off-Def-Tot-Avg | PF-FO | Ast | то | Blk | Stl | Pts | Av  |
| 2017-18 | 35-13 | 869-25.6 | 116-257 .451 | 41-109 .37  | 6 42-52 | .808  | 13-47-60-1.8    | 55-0  | 91  | 55 | 0   | 11  | 315 | 9.3 |
| TOTAL   | 35-13 | 869-25.6 | 116-257 .451 | 41-109 .37  | 6 42-52 | .808  | 13-47-60-1.8    | 55-0  | 91  | 55 | 0   | 11  | 315 | 9.3 |

#### Season Averages

| Games played:          | 34   |
|------------------------|------|
| Minutes/game:          | 25.6 |
| Points/game:           | 9.3  |
| FG Pct:                | 45.1 |
| 3FG Pct:               | 37.6 |
| FT Pct:                | 80.8 |
| Rebounds/game:         | 1.8  |
| Assists/game:          | 2.7  |
| Turnovers/game:        | 1.6  |
| Assist/turnover ratio: | 1.7  |
| Steals/game:           | 0.3  |
|                        |      |

#### **Season Highs**

| Points       | 21, vs. ETSU (11/17/17)                |
|--------------|--|
| FG Made      | 9, vs. ETSU (11/17/17)                 |
| FG Attempts  | 14, at Tennessee (01/06/18)            |
| 3FG Made     | 3, 4x, last at Florida (03/03/18)      |
| 3FG Attempts | 7, twice, last at Arkansas (02/20/18)  |
| FT Made      | 6, vs. GEORGIA (12/31/17)              |
| FT Attempts  |  |
| Rebounds     | 6, twice, last at Arkansas (02/20/18)  |
| Assists      | 8, vs. Alabama (03/10/18)              |
| Steals       | 2, twice, last vs. OLE MISS (02/28/18) |
| Blocks       |  |
| Minutes      | 34, at Arkansas (02/20/18)             |
|              |  |

| Points       | 21, vs. ETSU (11/17/17)                 |
|--------------|---|
| FG Made      | 9, vs. ETSU (11/17/17)                  |
| FG Attempts  | 14, at Tennessee (01/06/18)             |
| 3FG Made     | 3, 4x, last at Florida (03/03/18)       |
| 3FG Attempts | 7, twice, last at Arkansas (02/20/18)   |
| FT Made      | 6, vs. GEORGIA (12/31/17)               |
| FT Attempts  |   |
| Rebounds     | 6, twice, last at Arkansas (02/20/18)   |
| Assists      | 8, vs. Alabama (03/10/18)               |
| Steals       | .2, twice, last vs. OLE MISS (02/28/18) |
| Blocks       |   |
| Minutes      | 34, at Arkansas (02/20/18)              |



Games played: ......34

FG Pct: ......58.4

Assists/game: ...... 0.2

Assist/turnover ratio: ...... 0.3

FG Made ......4, twice, last vs. HARVARD (12/02/17)

FG Attempts ......6, twice, last vs. ETSU (11/17/17)

3FG Made .....

FT Made...... 4, twice, last vs. Davidson (03/15/18)

FT Attempts...... 5, vs. Davidson (03/15/18)

Steals ...... 2. twice. last vs. UCLA (12/23/17)

Blocks ......3, twice, last vs. ETSU (11/17/17)

Minutes ......25, vs. ETSU (11/17/17)

Season Averages

Season Highs

**Career Highs** 

# Sacha Killeya-Jones

Sophomore • F • 6-10 • 221 lbs • Chapel Hill, N.C. Virginia Episcopal • Communication



**Bio Blast** 

- Pronunciation: SAH-shuh kuh-LEE-uh
- Granted a full release with no restrictions to transfer elsewhere following the season
- · Notched career highs in every major statistical category
- Posted eight points and grabbed six rebounds in the NCAA first round against Davidson
- His eight points were his most since scoring eight vs. Louisville on Dec. 29
- His six rebounds were his most since grabbing eight vs. ETSU on Nov. 17
- Had one of his best games of the season vs. Alabama in the semifinals of the SEC Tournament, scoring six points, five rebounds and two blocks in 16 minutes
- John Calipari said of his effort vs. Alabama: "Waching him play, both on defense, offense, rebounding the ball, he's fighting. He makes us different."
- Played double-digit minutes in all six postseason games
- Was 4 of 4 from the field and scored a season-high nine points against Harvard. He also had two rebounds and two blocks in 18 minutes of action
- Played well against Kansas, notching career highs in rebounds (nine) and blocks (three)
- Attended Great Britain's national training camp in August for FIBA EuroBasket 2017

#### **Game-By-Game** fg-fga 2-3 1-2 4-6 UTAH VALLEY VERMONT 0-0 0-0 11/10/17 .000 0-2 4-4 1.000 11/12/17 18 .500 3.0 0-0 0-0 0-0 .000 0-3 0-0 0-0 vs #4/3 Kansas ETSU 23 25 17 .667 .333 .000 11/14/17 5.5 4.8 11/20/17 .250 .000 5.4 FORT WAYNE UIC HARVARD 2-4 1-2 4-4 0-0 0-0 1-2 11/22/17 11/26/17 .500 .500 .000 .000 12/2/17 18 1.000 .000 vs Monmouth RV/RV VIRGINIA TECH 12/9/17 12/16/17 vs LICLA 12/23/17 000 1 000 RV/RV LOUISVILLE GEORGIA .000 .000 .000 .000 .000 0-0 0-0 0-1 1-3 1-1 1-2 at LSU 1/3/18 333 0-2 2-2 2-3 0-0 1-3 1-1 0-1 000 at #23/22 Tennessee RV/RV TEXAS A&M 1/9/18 19 .500 .667 3.9 at Vanderbilt at South Carolina 1/13/18 1.000 .000 .000 .000 .000 3-3 1-3 2-2 FLORIDA 1/20/18 1.000 1.000 MISSISSIPPI STATE .333 1/23/18 at #7/7 West Virginia 1/27/18 0-0 0-0 0-0 .000 3 4 2 VANDERBILT 1/30/18 1-1 1.000 0-0 .000 3.4 4.0 at Mizzou #15/14 TENNESSEE 2/6/18 at Texas A&M 02/10/18 at #10/11 Auburr 02/14/18 0-0 0-0 RV/RV ALABAMA .000 .000 .000 .000 .000 .000 2/17/18 at RV/RV Arkansa 02/20/18 500 .000 0-0 .000 RV/NR MIZZOU 0-0 0-0 0-0 0-0 OLE MISS 02/28/18 .000 .500 .000 at RV/RV Florida 3/3/18 1.000 0-0 0-0 0-0 0-0 1-2 0-0 .000 3/9/18 3/10/18 vs Georgia 3-3 vs #13/12 Tennessee vs RV/RV Davidson 3/11/18 03/15/18 0-0 0-0 .000 0-0 4-5 .000 1.000 vs RV/RV Buffalo 03/17/18 .000 0-0 .000 3.0 vs RV/RV Kansas State Totals 3/22/18

| Points   |
|--|
| FG Made 6, vs. UT MARTIN (11/25/16)                |
| FG Attempts 8, vs. UT MARTIN (11/25/16)            |
| 3FG Made   |
| 3FG Attempts1, vs. TEXAS A&M (01/09/18)            |
| FT Made4, twice, last vs. Davidson (03/15/18)      |
| FT Attempts 5, twice, last vs. Davidson (03/15/18) |
| Rebounds   |
| Assists  |
| Steals   |
| Blocks3, twice, last vs. ETSU (11/17/17)           |
| Minutes25, vs. ETSU (11/17/17)                     |
|  |

|                |              |                | Superlatives |
|----------------|--------------|----------------|--------------|
|                | Season Stats |                | Career Stats |
| 10+ points     | -            | 10+ points     | 1            |
| 20+ points     | =            | 20+ points     | -            |
| 3+ blocks      | 2            | 3+ blocks      | 2            |
| 3+ steals      | -            | 3+ steals      | -            |
| 10+ rebounds   | =            | 10+ rebounds   | <del>-</del> |
| Double-doubles | -            | Double-doubles | -            |
| Dunks          | 12           | Dunks          | 16           |

|         | Career Statistics |          |        |      |         |      |        |      |                 |       |     |    |     |     |     |     |
|---------|-------------------|----------|--------|------|---------|------|--------|------|-----------------|-------|-----|----|-----|-----|-----|-----|
| Year    | GP-GS             | Min-Avg  | FG-FGA | Pct  | 3FG-FGA | Pct  | FT-FTA | Pct  | Off-Def-Tot-Avg | PF-FO | Ast | TO | Blk | Stl | Pts | Avg |
| 2016-17 | 15-0              | 96-6.4   | 17-29  | .586 | 0-0     | .000 | 6-15   | .400 | 12-19-31-2.1    | 19-0  | 2   | 7  | 10  | 1   | 40  | 2.7 |
| 2017-18 | 34-0              | 467-13.7 | 45-77  | .584 | 0-1     | .000 | 22-39  | .564 | 43-56-99-2.9    | 72-0  | 8   | 23 | 19  | 7   | 112 | 3.3 |
| TOTAL   | 49-0              | 563-11.5 | 62-106 | .585 | 0-1     | .000 | 28-54  | .519 | 55-75-130-2.7   | 91-0  | 10  | 30 | 29  | 8   | 152 | 3.1 |



# Jarred Vanderbilt

Freshman • F • 6-9 • 214 lbs • Houston Victory Prep Academy • Undeclared/Exploratory Studies in Agriculture



#### **Bio Blast**

- Declared for the NBA Draft but has not signed with an agent, opening up the possibility of a return. He has until May 30 to decide whether to stay in the NBA Draft or return to school
- SEC Freshman of the Week Feb. 26
- Missed the first 17 games of the season with a foot injury. Initially diagnosed to return in January but decided to delay surgery and re-evaluate
- Missed the postseason with a left leg injury
- Appeared in 14 games and averaged a team-best 7.9 rebounds in 17.0 minutes per game
- Averaged 8.8 points on 57.1-percent shooting over the last five games he played
- Grabbed double-digit rebounds in three of the last six games in which he appeared
- Hauled in at least nine rebounds in half the games he played in, including a five-game stretch late in the season as he found his role with team
- Notched his first-career double-double vs. Missouri, a game in which his 15 rebounds tied the most by a Wildcat this season
- Nearly posted three straight double-doubles late in the season vs. Alabama (11 points, nine rebounds), at Arkansas (11 points, nine rebounds) and vs. Missouri (11 points, 15 rebounds)
- Displayed his versatility late in the first half at South Carolina -- his first game -- when he took over "point forward" duties when Shai Gilgeous-Alexander and Hamidou Diallo got into foul trouble
- Averaged 28.5 points, 13.4 rebounds and 8.8 assists a game for Victory Prep Academy as a senior
- High school salutatorian for the Honor Society
- Returned to his hometown of Houston with Coach Calipari after the team raised \$1 million for a telethon for Hurricane Harvey victims

#### Game-By-Game vs #4/3 Kansas 11/14/17 vs Monmouth vs UCLA 12/9/17 12/23/17 dnp RV/RV LOUISVILLE 12/29/17 12/31/17 1/3/18 GEORGIA at LSU at #23/22 Tenness dnp 1/6/18 dnp RV/RV TEXAS A&M at Vanderbilt 1/9/18 at South Carolina 1/16/18 FLORIDA MISSISSIPPI STATE at #7/7 West Virginia 1/20/18 1/23/18 1/27/18 2-5 1-7 0-5 .400 .143 .000 0-0 0-0 0-0 .000 .000 .000 .500 13 11 11 0-0 0-0 1-2 1-2 6-6 0-0 5.5 6.0 7.3 5.0 4.0 3.3 .500 .200 .667 VANDERBILT 1/30/18 1-2 1-5 2-3 0-0 0-0 0-1 .000 .000 .000 .000 .000 at Mizzou #15/14 TENNESSEE 2/6/18 .000 at Texas A&M at #10/11 Auburn RV/RV ALABAMA 24 21 19 3-7 1-1 4-10 .429 1.000 .400 0-0 0-0 0-0 .500 .500 .750 6.3 6.7 6.9 02/10/18 1-2 1-2 3-4 3-4 3-7 1-3 02/14/18 2/17/18 .000 19 27 24 17 at RV/RV Arkansas 02/20/18 667 750 RV/NR MIZZOU OLE MISS 02/24/18 02/28/18 15 11 at RV/RV Florida 3/3/18 vs Georgia vs Alabama 3/9/18 3/10/18 vs #13/12 Tennesse 3/11/18 vs RV/RV Davidson vs RV/RV Buffalo 03/15/18 03/17/18 vs RV/RV Kansas State Totals 3/22/18 .000 24-38 .632 46 64 110 7.9 37 14 15 11 6

|                |         |                | Superlatives |
|----------------|---------|----------------|--------------|
| Seaso          | n Stats | Career Stats   |              |
| 10+ points     | 3       | 10+ points     | 3            |
| 20+ points     | -       | 20+ points     | -            |
| 3+ blocks      | 1       | 3+ blocks      | 1            |
| 3+ assists     | 2       | 3+ assists     | 2            |
| 10+ rebounds   | 5       | 10+ rebounds   | 5            |
| Double-doubles | -       | Double-doubles | -            |
| Dunks          | 8       | Dunks          | 8            |

|         | Career Statistics |          |        |      |         |      |        |      |                 |       |     |    |     |     |     |     |
|---------|-------------------|----------|--------|------|---------|------|--------|------|-----------------|-------|-----|----|-----|-----|-----|-----|
| Year    | GP-GS             | Min-Avg  | FG-FGA | Pct  | 3FG-FGA | Pct  | FT-FTA | Pct  | Off-Def-Tot-Avg | PF-FO | Ast | TO | Blk | Stl | Pts | Avg |
| 2017-18 | 14-0              | 238-17.0 | 29-68  | .426 | 0-1     | .000 | 24-38  | .632 | 46-64-110-7.9   | 37-1  | 14  | 15 | 11  | 6   | 82  | 5.9 |
| TOTAL   | 14-0              | 238-17.0 | 29-68  | .426 | 0-1     | .000 | 24-38  | .632 | 46-64-110-7.9   | 37-1  | 14  | 15 | 11  | 6   | 82  | 5.9 |

#### Season Averages

| Games played:          | 14   |
|------------------------|------|
| Minutes/game:          | 17.0 |
| Points/game:           | 5.9  |
| FG Pct:                | 42.6 |
| 3FG Pct:               | 0.0  |
| FT Pct:                | 63.2 |
| Rebounds/game:         | 7.9  |
| Assists/game:          | 1.0  |
| Turnovers/game:        | 1.1  |
| Assist/turnover ratio: | 0.9  |
| Steals/game:           | 0.4  |
| Blocks/game:           | 0.8  |
|                        |      |

#### **Season Highs**

| Points       | 11, 3x, last vs. MIZZOU (02/24/18)  |
|--------------|-------------------------------------|
| FG Made      | 4, 3x, last vs. MIZZOU (02/24/18)   |
| FG Attempts  | 10, vs. ALABAMA (02/17/18)          |
| 3FG Made     |                                     |
| 3FG Attempts | 1, vs. TENNESSEE (02/06/18)         |
| FT Made      | 6, at Mizzou (02/03/18)             |
| FT Attempts  | 7, vs. MIZZOU (02/24/18)            |
| Rebounds     | 15, vs. MIZZOU (02/24/18)           |
| Assists      | 3, twice, last at Auburn (02/14/18) |
| Steals       | 1, 6x, last at Florida (03/03/18)   |
| Blocks       | 3, vs. MIZZOU (02/24/18)            |
| Minutes      | 27, vs. MIZZOU (02/24/18)           |
|              |                                     |

| Points       | 11, 3x, last vs. MIZZOU (02/24/18)  |
|--------------|-------------------------------------|
| FG Made      | 4, 3x, last vs. MIZZOU (02/24/18)   |
| FG Attempts  | 10, vs. ALABAMA (02/17/18)          |
| 3FG Made     |                                     |
| 3FG Attempts | 1, vs. TENNESSEE (02/06/18)         |
| FT Made      | 6, at Mizzou (02/03/18)             |
| FT Attempts  | 7, vs. MIZZOU (02/24/18)            |
| Rebounds     | 15, vs. MIZZOU (02/24/18)           |
| Assists      | 3, twice, last at Auburn (02/14/18) |
| Steals       | 1, 6x, last at Florida (03/03/18)   |
| Blocks       | 3, vs. MIZZOU (02/24/18)            |
| Minutes      | 27, vs. MIZZOU (02/24/18)           |
|              |                                     |



## Hamidou Diallo

RS-Freshman • G • 6-5 • 198 lbs • Queens, N.Y.
Putnam Science Academy • Undeclared/Exploratory
Studies in Agriculture



#### **Bio Blast**

| <ul><li>Pro</li></ul> | nunciation | HA-muh-dev | v dee-AH-low |
|-----------------------|------------|------------|--------------|
|-----------------------|------------|------------|--------------|

- Entered the 2018 NBA Draft and signed with an agent, ending his career at UK
- Played one of his best games of the season in the NCAA second round against Buffalo with 22 points, one off his career-high 23 vs. Monmouth on Dec. 9
- Scored 10 or more points in 16 games
- Blocked a career-high three shots in the NCAA first round against Davidson and followed it up with two blocks vs. Buffalo
- Scored seven points vs. Georgia in the quarterfinals of the SEC Tournament, including a huge
   3-pointer when the Dawgs cut the lead to 11 in the second half
- Posted his first-career double-double in the SEC opener vs. Georgia
- SEC Freshman of the Week for Dec. 18 following 20-point, three-steal effort vs. Virginia Tech. Also made a career-high four 3-pointers vs. the Hokies
- Made 8 of 16 from behind the arc to close the season
- 2016-17 midyear enrollee. Joined UK in January from Putnam Science Academy in Connecticut
- Participated in the 2017 FIBA U19 World Cup with USA Basketball, averaging 10.9 points and 3.9 rebounds in seven games
- No. 1 shooting guard by both 247 Sports and Scout when he committed to UK

#### Game-By-Game UTAH VALLEY 16 17.0 14 16.0 7 13.8 8 12.6 8 11.8 19 12.9 19 13.6 11/12/17 .462 .364 .429 .250 .727 .438 .615 .438 .455 .375 .375 .286 .200 .375 .500 .000 .375 .000 .375 .000 .333 .000 .400 .500 .600 3.0 30 27 29 28 26 26 30 34 29 4-11 3-7 3-12 3-7 8-11 vs #4/3 Kansas ETSU 11/14/17 .857 11/17/17 .500 FORT WAYNE UIC HARVARD 11/22/17 11/26/17 .000 7-16 12/2/17 .833 .600 .500 14.7 15.2 15.5 vs Monmouth RV/RV VIRGINIA TECH 12/9/17 12/16/17 vs UCLA 12/23/17 RV/RV LOUISVILLE GEORGIA 12/29/17 12/31/17 5-11 3-8 3-8 2-5 6-9 2-7 1-5 3-8 3-8 4-8 0-3 3-8 15.3 14.9 14.4 13.7 14.0 13.8 29 34 22 16 34 39 at LSU 1/3/18 .000 4.9 at #23/22 Tennessee RV/RV TEXAS A&M 1/6/18 1/9/18 at Vanderbilt 1/13/18 .625 at South Carolina FLORIDA MISSISSIPPI STATE 1/16/18 1/20/18 1/23/18 .500 .500 .000 13.3 13.0 12.7 25 31 27 at #7/7 West Virginia VANDERBILT .800 .500 1.000 12.7 12.7 12.2 12.0 25 21 22 13 20 16 15 10 25 20 23 21 19 23 26 4.3 at Mizzou 2/3/18 #15/14 TENNESSEE at Texas A&M 2/6/18 02/10/18 .000 0-3 5-11 1-5 3-9 0-1 3 11.2 at #10/11 Auburn 02/14/18 .333 4.0 RV/RV ALABAMA at RV/RV Arkansa 2/17/18 1.000 11.1 10.8 10.8 10.7 10.4 10.3 .000 .500 .500 RV/NR MIZZOU 4-10 02/24/18 OLE MISS 02/28/18 3/3/18 at RV/RV Florida vs Georgia 3/9/18 3-5 .000 .500 .000 .750 .500 .000 .000 10.3 10.0 9.9 vs Alabama 3/10/18 3-6 .500 0-2 .000 vs #13/12 Tennessee vs RV/RV Davidson 03/15/18 3.5 vs RV/RV Buffalo vs RV/RV Kansas State Totals 35 13 918 1.000 .000 10.3 10.0 10.0 03/17/18 9-12 .750 .500 3.6 3/22/18

|                |              |                | Superlatives |
|----------------|--------------|----------------|--------------|
|                | Season Stats | C              | areer Stats  |
| 10+ points     | 17           | 10+ points     | 17           |
| 20+ points     | 3            | 20+ points     | 3            |
| 3+ assists     | 7            | 3+ assists     | 7            |
| 3+ steals      | 1            | 3+ steals      | 1            |
| 10+ rebounds   | 2            | 10+ rebounds   | 2            |
| Double-doubles | 1            | Double-doubles | 1            |
| Dunks          | 18           | Dunks          | 18           |

#### Season Averages

| Games played:          | 3/   |
|------------------------|------|
| Minutes/game:          | 24.8 |
| Points/game:           | 10.0 |
| FG Pct:                | 42.8 |
| 3FG Pct:               | 33.8 |
| FT Pct:                | 61.6 |
| Rebounds/game:         | 3.6  |
| Assists/game:          | 1.2  |
| Turnovers/game:        | 1.4  |
| Assist/turnover ratio: | 0.9  |
| Steals/game:           | 0.8  |
| Blocks/game:           | 0.4  |
|                        |      |

#### Season Highs

| Points       | 23, vs. Monmouth (12/09/17)        |
|--------------|------------------------------------|
| FG Made      | 9, vs. Buffalo (03/17/18)          |
| FG Attempts  | 18, vs. UCLA (12/23/17)            |
| 3FG Made     | 4, vs. VIRGINIA TECH (12/16/17)    |
| 3FG Attempts | 7, vs. VIRGINIA TECH (12/16/17)    |
| FT Made6,    | 3x, last vs. TEXAS A&M (01/09/18)  |
| FT Attempts  | 10, vs. Monmouth (12/09/17)        |
| Rebounds10,  | twice, last vs. GEORGIA (12/31/17) |
| Assists      | 4, twice, last vs. UIC (11/26/17)  |
| Steals       | 3, vs. VIRGINIA TECH (12/16/17)    |
| Blocks       |                                    |
| Minutes      | 39, at Vanderbilt (01/13/18)       |

| Points       | 23, vs. Monmouth (12/09/17)            |
|--------------|--|
| FG Made      | 9, vs. Buffalo (03/17/18)              |
| FG Attempts  | 18, vs. UCLA (12/23/17)                |
| 3FG Made     | 4, vs. VIRGINIA TECH (12/16/17)        |
| 3FG Attempts |  |
| FT Made      | 6, 3x, last vs. TEXAS A&M (01/09/18)   |
| FT Attempts  | 10, vs. Monmouth (12/09/17)            |
| Rebounds     | 10, twice, last vs. GEORGIA (12/31/17) |
| Assists      | 4, twice, last vs. UIC (11/26/17)      |
| Steals       | 3, vs. VIRGINIA TECH (12/16/17)        |
| Blocks       |  |
| Minutes      | 39, at Vanderbilt (01/13/18)           |
|              |  |

|         | Career Statistics |          |         |      |         |      |        |      |                 |       |     |    |     |     |     |      |
|---------|-------------------|----------|---------|------|---------|------|--------|------|-----------------|-------|-----|----|-----|-----|-----|------|
| Year    | GP-GS             | Min-Avg  | FG-FGA  | Pct  | 3FG-FGA | Pct  | FT-FTA | Pct  | Off-Def-Tot-Avg | PF-FO | Ast | TO | Blk | Stl | Pts | Avg  |
| 2017-18 | 37-37             | 918-24.8 | 134-313 | .428 | 26-77   | .338 | 77-125 | .616 | 33-102-135-3.6  | 96-4  | 46  | 51 | 13  | 28  | 371 | 10.0 |
| TOTAL   | 37-37             | 918-24.8 | 134-313 | .428 | 26-77   | .338 | 77-125 | .616 | 33-102-135-3.6  | 96-4  | 46  | 51 | 13  | 28  | 371 | 10.0 |



## Nick **Richards**

Freshman • F • 6-11 • 240 lbs • Kingston, Jamaica The Patrick School • Undeclared/Exploratory Studies in Agriculture 4

#### **Bio Blast**

- Finished second on the team in blocks with 33 and fourth in total rebounds with 163
- Scored in double figures seven times
- Had a breakout performance with his first double-double (25 points, 15 rebounds) vs. Fort Wayne
- Became the third UK player in the Calipari era with 25 points and 15 rebounds in a game (Terrence Jones vs. Notre Dame, (12/8/10); DeMarcus Cousins vs. Sam Houston State, 11/19/09)
- Going 9 of 10 from the field vs. Fort Wayne, he became the first UK player to shoot at least 90 percent from in a game (min. 10 FG att.) since Alex Poythress vs. Lafayette on Nov. 16, 2012
- Ranked in the top 20 by the major recruiting services, including 247Sports (No. 15), ESPN (No. 17), and Rivals (No. 17)
- Joined UK players Karl-Anthony Towns and Isaiah Briscoe as other future Wildcat high school stars to lead their teams to the New Jersey Tournament of Champions when he led The Patrick School to a 64-45 win as a senior
- Played at the same high school as former Wildcat Michael Kidd-Gilchrist
- 2017 Mr. New Jersey Basketball
- Top wingspan on the team at 7-5

# Games played: 37 Minutes/game: 14.7 Points/game: 5.1 FG Pct: 61.6 FT Pct: 71.8 Rebounds/game: 4.4 Assists/game: 0.2 Turnovers/game: 0.7 Assist/turnover ratio: 0.3 Steals/game: 0.1 Blocks/game: 0.9

Season Averages

| Season Hi     | ghs                                      |
|---------------|--|
| Points        | 25, vs. FORT WAYNE (11/22/17)            |
| FG Made       | 9, vs. FORT WAYNE (11/22/17)             |
| FG Attempts   | 10, vs. FORT WAYNE (11/22/17)            |
| 3FG Made      |  |
| 3FG Attempts. |  |
| FT Made       |  |
| FT Attempts   | 7, twice, last vs. VANDERBILT (01/30/18) |
| Rebounds      | 15, vs. FORT WAYNE (11/22/17)            |
| Assists       | 2, vs. UCLA (12/23/17)                   |
| Steals        | 1, 3x, last vs. OLE MISS (02/28/18)      |
| Blocks        | 3, 4x, last vs. VIRGINIA TECH (12/16/17) |
| Minutes       | 26 3x last vs TENNESSEE (02/06/18)       |

| _                   |                                     |
|---------------------|-------------------------------------|
| Points              | 25, vs. FORT WAYNE (11/22/17)       |
| FG Made             | 9, vs. FORT WAYNE (11/22/17)        |
| FG Attempts         | 10, vs. FORT WAYNE (11/22/17)       |
| 3FG Made            |                                     |
| 3FG Attempts        |                                     |
| FT Made             | 7, vs. FORT WAYNE (11/22/17)        |
| FT Attempts7, twice | e, last vs. VANDERBILT (01/30/18)   |
| Rebounds            | 15, vs. FORT WAYNE (11/22/17)       |
| Assists             | 2, vs. UCLA (12/23/17)              |
| Steals              | 1, 3x, last vs. OLE MISS (02/28/18) |
| Blocks 3, 4x,       | last vs. VIRGINIA TECH (12/16/17)   |
| Minutes26,          | 3x, last vs. TENNESSEE (02/06/18)   |
|                     |                                     |

|  |          |    |     |               |       |         |      |              |       |     |       |     | G   | ar | ne | :-E | 3 <b>y</b> | -G  | an  | ne   |
|--|----------|----|-----|---------------|-------|---------|------|--------------|-------|-----|-------|-----|-----|----|----|-----|------------|-----|-----|------|
|  |          |    |     | Tota          | 1     | 3-Point | ers  | Free th      | rows  |     | Rebou | nds |     |    |    |     |            |     |     |      |
| Opponent                                 | Date     | gs | min | fg-fga        | pct   | 3fg-fga | pct  | ft-fta       | pct   | off | def   | tot | avg | pf | а  | t/o | blk        | stl | pts | avg  |
| UTAH VALLEY                              | 11/10/17 | *  | 24  | 4-7           | .571  | 0-0     | .000 | 2-3          | .667  | 2   | 1     | 3   | 3.0 | 3  | 0  | 2   | 3          | 1   | 10  | 10.0 |
| VERMONT                                  | 11/12/17 | *  | 13  | 1-2           | .500  | 0-0     | .000 | 0-0          | .000  | 2   | 2     | 4   | 3.5 | 2  | 1  | 0   | 0          | 0   | 2   | 6.0  |
| vs #4/3 Kansas                           | 11/14/17 | *  | 13  | 1-4           | .250  | 0-0     | .000 | 0-0          | .000  | 2   | 7     | 9   | 5.3 | 3  | 0  | 3   | -1         | 0   | 2   | 4.7  |
| ETSU                                     | 11/17/17 | *  | 11  | 1-1           | 1.000 | 0-0     | .000 | 0-1          | .000  | 0   | 3     | 3   | 4.8 | 3  | 0  | 0   | 0          | 0   | 2   | 4.0  |
| TROY                                     | 11/20/17 | *  | 12  | 3-5           | .600  | 0-0     | .000 | 2-2          | 1.000 | 4   | 4     | 8   | 5.4 | 2  | 0  | 0   | 0          | 0   | 8   | 4.8  |
| FORT WAYNE                               | 11/22/17 | *  | 26  | 9-10          | .900  | 0-0     | .000 | 7-7          | 1.000 | 5   | 10    | 15  | 7.0 | 4  | 1  | 1   | 2          | 0   | 25  | 8.2  |
| UIC                                      | 11/26/17 | *  | 22  | 4-6           | .667  | 0-0     | .000 | 3-5          | .600  | 1   | 2     | 3   | 6.4 | 1  | 1  | 0   | 3          | 0   | 11  | 8.6  |
| HARVARD                                  | 12/2/17  | *  | 20  | 3-5           | .600  | 0-0     | .000 | 3-4          | .750  | 2   | 5     | 7   | 6.5 | 3  | 1  | 0   | 3          | 0   | 9   | 8.6  |
| vs Monmouth                              | 12/9/17  | *  | 18  | 5-7           | .714  | 0-0     | .000 | 0-0          | .000  | 4   | 4     | 8   | 6.7 | 3  | 0  | 2   | 1          | 0   | 10  | 8.8  |
| RV/RV VIRGINIA TECH                      | 12/16/17 | *  | 22  | 3-5           | .600  | 0-0     | .000 | 2-4          | .500  | 3   | 3     | 6   | 6.6 | 2  | 1  | 1   | 3          | 0   | 8   | 8.7  |
| vs UCLA                                  | 12/23/17 | *  | 26  | 3-5           | .600  | 0-0     | .000 | 1-2          | .500  | 1   | 5     | 6   | 6.5 | 1  | 2  | 2   | 1          | 0   | 7   | 8.5  |
| RV/RV LOUISVILLE                         | 12/29/17 | *  | 17  | 1-4           | .250  | 0-0     | .000 | 2-2          | 1.000 | 2   | 4     | 6   | 6.5 | 2  | 0  | 0   | 2          | 0   | 4   | 8.2  |
| GEORGIA                                  | 12/31/17 | *  | 3   | 0-1           | .000  | 0-0     | .000 | 0-0          | .000  | 0   | 0     | 0   | 6.0 | 2  | 0  | 1   | 0          | 0   | 0   | 7.5  |
| at LSU                                   | 1/3/18   | *  | 10  | 1-2           | .500  | 0-0     | .000 | 0-0          | .000  | 0   | 1     | 1   | 5.6 | 1  | 0  | 0   | 0          | 0   | 2   | 7.1  |
| at #23/22 Tennessee                      | 1/6/18   | *  | 24  | 4-4           | 1.000 | 0-0     | .000 | 1-2          | .500  | 2   | 6     | 8   | 5.8 | 1  | 0  | 0   | 1          | 0   | 9   | 7.3  |
| RV/RV TEXAS A&M                          | 1/9/18   | *  | 16  | 0-0           | .000  | 0-0     | .000 | 2-2          | 1.000 | 0   | 4     | 4   | 5.7 | 2  | 0  | 1   | 0          | 1   | 2   | 6.9  |
| at Vanderbilt                            | 1/13/18  | *  | 12  | 2-2           | 1.000 | 0-0     | .000 | 0-0          | .000  | 0   | 3     | 3   | 5.5 | 3  | 0  | 1   | 2          | 0   | 4   | 6.8  |
| at South Carolina                        | 1/16/18  | *  | 23  | 5-7           | .714  | 0-0     | .000 | 2-2          | 1.000 | 2   | 2     | 4   | 5.4 | 5  | 0  | 1   | 1          | 0   | 12  | 7.1  |
| FLORIDA                                  | 1/20/18  | *  | 20  | 2-3           | .667  | 0-0     | .000 | 4-6          | .667  | 4   | 5     | 9   | 5.6 | 0  | 1  | 2   | 2          | 0   | .2  | 7.1  |
| MISSISSIPPI STATE                        | 1/23/18  | *  | 11  | 0-1           | .000  | 0-0     | .000 | 0-0          | .000  | 0   | 1     | 1   | 5.4 | 0  | 0  | 0   | 0          | 0   | 0   | 6.8  |
| at #7/7 West Virginia                    | 1/27/18  | *  | 20  | 2-4           | .500  | 0-0     | .000 | 5-6          | .833  | 2   | 6     | 8   | 5.5 | 4  | 0  | 2   | 1          | 0   | 9   | 6.9  |
| VANDERBILT                               | 1/30/18  | *  | 12  | 2-5           | 400   | 0-0     | .000 | 6-7          | .857  | 3   | 3     | 6   | 5.5 | 3  | 0  | 0   | 2          | 0   | 10  | 7.0  |
| at Mizzou                                | 2/3/18   | *  | 10  | 1-2           | .500  | 0-0     | .000 | 1-2          | .500  | 0   | 2     | 2   | 5.4 | 2  | 0  | 1   | 0          | 0   | 3   | 6.8  |
| #15/14 TENNESSEE                         | 2/6/18   | *  | 26  | 2-4           | .500  | 0-0     | .000 | 1-2          | .500  | 2   | 6     | 8   | 5.5 | 2  | 0  | 1   | 1          | 0   | 5   | 6.8  |
| at Texas A&M                             | 02/10/18 | *  | 14  | 1-3           | .333  | 0-0     | .000 | 0-0          | .000  | 1   | 1     | 2   | 5.4 | 1  | 0  | 2   | - 1        | 0   | 2   | 6.6  |
| at #10/11 Auburn                         | 02/14/18 | *  | 13  | 2-2           | 1.000 | 0-0     | .000 | 0-0          | .000  | 1   | 4     | 5   | 5.3 | 2  | 0  | 0   | 1          | 0   | 4   | 6.5  |
| RV/RV ALABAMA                            | 2/17/18  | *  | 21  | 3-4           | .750  | 0-0     | .000 | 4-4          | 1.000 | 2   | 2     | 4   | 5.3 | 3  | 0  | 0   | 1          | 0   | 10  | 6.6  |
| at RV/RV Arkansas                        | 02/20/18 | *  | 7   | 0-0           | .000  | 0-0     | .000 | 1-2          | .500  | 1   | 1     | 2   | 5.2 | 4  | 0  | 0   | 0          | 0   | 1   | 6.4  |
| RV/NR MIZZOU                             | 02/24/18 | *  | 9   | 0-0           | .000  | 0-0     | .000 | 0-0          | .000  | 0   | 0     | 0   | 5.0 | 1  | 0  | 0   | 0          | 0   | 0   | 6.2  |
| OLE MISS                                 | 02/24/18 | *  | 7   | 0-0           | .000  | 0-0     | .000 | 0-0          | .000  | 1   | 3     | 4   | 5.0 | 2  | 0  | 0   | 0          | 1   | 0   | 6.0  |
| at RV/RV Florida                         | 3/3/18   | *  | 19  | 1-2           | .500  | 0-0     | .000 | 0-0          | .000  | 1   | 3     | 4   | 4.9 | 2  | 1  | 0   | 0          | 0   | 2   | 5.8  |
| vs Georgia                               | 3/9/18   | *  | 6   | 0-0           | .000  | 0-0     | .000 | 0-2          | .000  | 1   | 1     | 2   | 4.8 | 1  | 0  | 1   | 0          | 0   | 0   | 5.7  |
| vs Georgia<br>vs Alabama                 | 3/10/18  | *  | 8   | 1-1           | 1.000 | 0-0     | .000 | 0-0          | .000  | 0   | 0     | 0   | 4.0 | 0  | 0  | 0   | 0          | 0   | 2   | 5.5  |
| vs #13/12 Tennessee                      | 3/11/18  | *  | 7   | 0-0           | .000  | 0-0     | .000 | 1-2          | .500  | 2   | 1     | 3   | 4.6 | 2  | 0  | 1   | 1          | 0   | 1   | 5.4  |
| vs #13/12 Tennessee<br>vs RV/RV Davidson | 03/15/18 | *  | 5   | 1-1           | 1.000 | 0-0     | .000 | 0-0          | .500  | 1   | 1     | 2   | 4.6 | 2  | 0  | 0   | 0          | 0   | 2   | 5.4  |
| vs RV/RV Davidson<br>vs RV/RV Buffalo    |          | *  | 8   | 1-1           | .500  |         | .000 | 0-0          | .000  | 1   | 1     | 2   | 4.5 | 2  | •  | •   | -          | •   | 2   | 5.2  |
|  | 03/17/18 | *  |     |               |       | 0-0     |      |              |       |     | 1     | 1   |     |    | 0  | 0   | 0          | 0   | 1   |      |
| vs RV/RV Kansas State                    | 3/22/18  | 37 | 543 | 0-0<br>69-112 | .000  | 0-0     | .000 | 1-2<br>51-71 | .500  | 55  | 108   | 163 | 4.4 | 76 | 0  | 26  | 33         | 3   | 189 | 5.1  |
| Totals                                   |          | 3/ | 543 | o9-112        | .616  | 0-0     | .000 | 51-/1        | ./18  | 55  | 108   | 163 | 4.4 | /6 | 9  | 26  | 33         | 3   | 189 | 5.1  |

|                       |              |                | Superlatives |
|-----------------------|--------------|----------------|--------------|
|                       | Season Stats | Career Stats   |              |
| 10+ points            | 7            | 10+ points     | 7            |
| 20+ points            | 1            | 20+ points     | 1            |
| 3+ blocks             | 4            | 3+ blocks      | 4            |
| 3+ steals             | -            | 3+ steals      | -            |
| 10+ rebounds          | 1            | 10+ rebounds   | 1            |
| <b>Double-doubles</b> | 1            | Double-doubles | 1            |
| Dunks                 | 28           | Dunks          | 28           |

|         | Career Statistics  |          |        |      |     |      |       |      |                |      |   |    |    |     |     |     |
|---------|--|----------|--------|------|-----|------|-------|------|----------------|------|---|----|----|-----|-----|-----|
| Year    | ear GP-GS Min-Avg FG-FGA Pct 3FG-FGA Pct FT-FTA Pct Off-Def-Tot-Avg PF-FO Ast TO Blk Stl Pts Avg |          |        |      |     |      |       |      |                |      |   |    |    | Avg |     |     |
| 2017-18 | 37-37  | 543-14.7 | 69-112 | .616 | 0-0 | .000 | 51-71 | .718 | 55-108-163-4.4 | 76-1 | 9 | 26 | 33 | 3   | 189 | 5.1 |
| TOTAL   | 37-37  | 543-14.7 | 69-112 | .616 | 0-0 | .000 | 51-71 | .718 | 55-108-163-4.4 | 76-1 | 9 | 26 | 33 | 3   | 189 | 5.1 |



# Kevin **Knox**

5

Freshman • F • 6-9 • 215 lbs • Tampa, Fla.
Tampa Catholic • Undeclared/Exploratory Studies in
Agriculture

#### **Bio Blast**

- Entered the 2018 NBA Draft and signed with an agent, ending his career at UK
- SEC Co-Freshman of the Year, First Team All-SEC and SEC All-Freshman Team, by the SEC coaches
- SEC All-Tournament Team
- Associated Press All-America honorable mention
- Led the team in scoring (15.8 per game), 3-pointers made (57), and one of only two players on the team (PJ Washington) with 200 or more rebounds
- Recorded the eighth-most points (576) by a freshman in school history in a single season
- Scored in double figures in 13 of the final 14 games. He had been the first Wildcat to score in double figures in 12 straight games since De'Aaron Fox ended last year with a 12-game streak
- Scored in double figures in all but seven games, including team-high 10 games with 20 or more
- Scored 20 or more points in three straight during UK's four-game winning streak to end February
- Scored a career-high 34 points at West Virginia, including sinking a career-high five 3-pointers. It
  was the most points this season for a UK player and tied Malik Monk (at Ole Miss) for the most
  points by a freshman on the road in school history
- Named Citizen Naismith National Player of the Week, Oscar Robertson National Player of the Week (USBWA), Wayman Tisdale Freshman of the Week (USBWA) and SEC Freshman of the Week for the week of Jan. 29 for his performances vs. Mississippi State and West Virginia

|                       |          |    |      |         |       |         |       |          |       |     |       |     | C   | ia | m   | e-  | Ву  | <b>-G</b> | ar  | ne   |
|-----------------------|----------|----|------|---------|-------|---------|-------|----------|-------|-----|-------|-----|-----|----|-----|-----|-----|-----------|-----|------|
|                       |          |    |      | Tota    | l     | 3-Point | ters  | Free thr | ows   |     | Rebou | nds |     |    |     |     |     |           |     |      |
| Opponent              | Date     | gs | min  | fg-fga  | pct   | 3fg-fga | pct   | ft-fta   | pct   | off | def   | tot | avg | pf | а   | t/o | blk | stl       | pts | avg  |
| UTAH VALLEY           | 11/10/17 | *  | 37   | 3-13    | .231  | 1-4     | .250  | 5-6      | .833  | 2   | 4     | 6   | 6.0 | 3  | 4   | 2   | 1   | 4         | 12  | 12.0 |
| VERMONT               | 11/12/17 | *  | 35   | 3-10    | .300  | 1-4     | .250  | 4-4      | 1.000 | 0   | 8     | 8   | 7.0 | 2  | - 1 | 2   | 0   | 0         | 11  | 11.5 |
| vs #4/3 Kansas        | 11/14/17 | *  | 37   | 8-13    | .615  | 3-6     | .500  | 1-2      | .500  | 2   | 5     | 7   | 7.0 | 0  | 0   | - 1 | 1   | 2         | 20  | 14.3 |
| ETSU                  | 11/17/17 | *  | 34   | 6-13    | .462  | 4-7     | .571  | 1-4      | .250  | 0   | 10    | 10  | 7.8 | 3  | 2   | 6   | 1   | 0         | 17  | 15.0 |
| TROY                  | 11/20/17 | *  | 35   | 7-12    | .583  | 1-3     | .333  | 2-5      | .400  | 1   | 4     | 5   | 7.2 | 2  | 1   | 2   | 0   | 1         | 17  | 15.4 |
| FORT WAYNE            | 11/22/17 | *  | 35   | 4-10    | .400  | 1-3     | .333  | 2-2      | 1.000 | 0   | 2     | 2   | 6.3 | 1  | 3   | 1   | 0   | 0         | 11  | 14.7 |
| UIC                   | 11/26/17 | *  | 33   | 9-13    | .692  | 0-4     | .000  | 7-10     | .700  | 0   | 2     | 2   | 5.7 | 1  | 1   | 2   | 1   | 1         | 25  | 16.1 |
| HARVARD               | 12/2/17  | *  | 36   | 7-13    | .538  | 2-7     | .286  | 4-4      | 1.000 | 2   | 5     | 7   | 5.9 | 2  | 1   | 3   | 1   | 1         | 20  | 16.6 |
| vs Monmouth           | 12/9/17  | *  | 31   | 1-9     | .111  | 1-5     | .200  | 1-2      | .500  | 1   | 4     | 5   | 5.8 | 2  | 4   | 7   | 0   | 1         | 4   | 15.2 |
| RV/RV VIRGINIA TECH   | 12/16/17 | *  | 35   | 7-15    | .467  | 2-5     | .400  | 5-6      | .833  | 2   | 3     | 5   | 5.7 | 2  | 4   | 2   | 0   | 1         | 21  | 15.8 |
| vs UCLA               | 12/23/17 | *  | 35   | 6-12    | .500  | 2-5     | .400  | 1-2      | .500  | 0   | 5     | 5   | 5.6 | 4  | 3   | 4   | 0   | 2         | 15  | 15.7 |
| RV/RV LOUISVILLE      | 12/29/17 | *  | 17   | 2-8     | .250  | 0-3     | .000  | 4-5      | .800  | 0   | 7     | 7   | 5.8 | 5  | 0   | 2   | 0   | 0         | 8   | 15.1 |
| GEORGIA               | 12/31/17 | *  | 28   | 2-10    | .200  | 1-4     | .250  | 2-3      | .667  | 1   | 3     | 4   | 5.6 | 3  | 3   | - 1 | 0   | 1         | 7   | 14.5 |
| at LSU                | 1/3/18   | *  | 35   | 7-12    | .583  | 2-3     | .667  | 0-0      | .000  | 2   | 9     | 11  | 6.0 | 1  | 1   | 2   | 0   | 0         | 16  | 14.6 |
| at #23/22 Tennessee   | 1/6/18   | *  | 31   | 1-9     | .111  | 0-5     | .000  | 4-4      | 1.000 | 0   | 5     | 5   | 5.9 | 4  | 0   | 2   | 1   | 0         | 6   | 14.0 |
| RV/RV TEXAS A&M       | 1/9/18   | *  | 25   | 5-5     | 1.000 | 2-2     | 1.000 | 3-4      | .750  | 0   | 2     | 2   | 5.7 | 2  | 0   | 4   | 0   | 0         | 15  | 14.1 |
| at Vanderbilt         | 1/13/18  | *  | 28   | 5-9     | .556  | 0-2     | .000  | 7-7      | 1.000 | 1   | 3     | 4   | 5.6 | 2  | 1   | 1   | 0   | 1         | 17  | 14.2 |
| at South Carolina     | 1/16/18  | *  | 39   | 6-16    | .375  | 1-8     | .125  | 8-10     | .800  | 1   | 7     | 8   | 5.7 | 3  | 2   | 1   | 0   | 2         | 21  | 14.6 |
| FLORIDA               | 1/20/18  | *  | 25   | 4-10    | 400   | 1-4     | .250  | 0-0      | .000  | 0   | 4     | 4   | 5.6 | 3  | 1   | 3   | 0   | 1         | 9   | 14.3 |
| MISSISSIPPI STATE     | 1/23/18  | *  | 36   | 5-6     | .833  | 4-4     | 1.000 | 5-6      | .833  | 1   | 5     | 6   | 5.7 | 1  | 1   | 4   | 0   | 2         | 19  | 14.6 |
| at #7/7 West Virginia | 1/27/18  | *  | 35   | 11-17   | .647  | 5-8     | .625  | 7-8      | .875  | 4   | 3     | 7   | 5.7 | 1  | 0   | 1   | 0   | 0         | 34  | 15.5 |
| VANDERBILT            | 1/30/18  | *  | 40   | 6-15    | .400  | 2-6     | .333  | 4-7      | .571  | 1   | 7     | 8   | 5.8 | 2  | 0   | 1   | 0   | 1         | 18  | 15.6 |
| at Mizzou             | 2/3/18   | *  | 25   | 2-6     | .333  | 0-2     | .000  | 1-3      | .333  | 2   | 1     | 3   | 5.7 | 3  | 1   | 2   | 0   | 0         | 5   | 15.1 |
| #15/14 TENNESSEE      | 2/6/18   | *  | 37   | 3-11    | .273  | 0-3     | .000  | 4-5      | .800  | 0   | 3     | 3   | 5.6 | 0  | 1   | 0   | 0   | 1         | 10  | 14.9 |
| at Texas A&M          | 02/10/18 | *  | 36   | 7-15    | .467  | 3-5     | .600  | 1-1      | 1.000 | 0   | 5     | 5   | 5.6 | 2  | 4   | 1   | 0   | 0         | 18  | 15.0 |
| at #10/11 Auburn      | 02/14/18 | *  | 35   | 7-13    | .538  | 3-7     | 429   | 2-3      | .667  | 0   | 5     | 5   | 5.5 | 2  | 1   | 2   | 0   | 1         | 19  | 15.2 |
| RV/RV ALABAMA         | 2/17/18  | *  | 25   | 4-10    | .400  | 1-3     | .333  | 4-4      | 1.000 | 3   | 2     | 5   | 5.5 | 3  | 1   | 0   | 0   | 0         | 13  | 15.1 |
| at RV/RV Arkansas     | 02/20/18 | *  | 38   | 8-18    | 444   | 3-8     | .375  | 4-5      | .800  | 1   | 6     | 7   | 5.6 | 0  | 1   | 3   | 0   | 2         | 23  | 15.4 |
| RV/NR MIZZOU          | 02/24/18 | *  | 24   | 6-13    | .462  | 1-3     | .333  | 8-8      | 1.000 | 1   | 0     | 1   | 5.4 | 4  | 0   | 2   | 1   | 1         | 21  | 15.6 |
| OLE MISS              | 02/28/18 | *  | 31   | 7-17    | 412   | 2-5     | .400  | 6-8      | .750  | 0   | 4     | 4   | 5.4 | 2  | 1   | 3   | 0   | 1         | 22  | 15.8 |
| at RV/RV Florida      | 3/3/18   | *  | 28   | 3-10    | .300  | 1-5     | .200  | 5-7      | .714  | 1   | 3     | 4   | 5.3 | 2  | 0   | 1   | 0   | 1         | 12  | 15.7 |
| vs Georgia            | 3/9/18   | *  | 37   | 6-18    | .333  | 2-6     | .333  | 1-2      | .500  | 2   | 7     | 9   | 5.4 | 1  | 2   | 0   | 1   | 0         | 15  | 15.7 |
| vs Alabama            | 3/10/18  | *  | 25   | 4-6     | .667  | 1-2     | .500  | 2-2      | 1.000 | 0   | 2     | 2   | 5.3 | 4  | 2   | 4   | 0   | 2         | 11  | 15.5 |
| vs #13/12 Tennessee   | 3/11/18  | *  | 34   | 7-17    | 412   | 3-7     | .429  | 1-2      | .500  | 2   | 5     | 7   | 5.4 | 1  | 1   | 4   | 1   | 0         | 18  | 15.6 |
| vs RV/RV Davidson     | 03/15/18 | *  | 39   | 8-16    | .500  | 0-3     | .000  | 9-11     | .818  | 0   | 6     | 6   | 5.4 | 1  | 1   | 3   | 0   | 0         | 25  | 15.9 |
| vs RV/RV Buffalo      | 03/17/18 | *  | 28   | 4-10    | .400  | 0-3     | .000  | 0-0      | .000  | 0   | 3     | 3   | 5.3 | 4  | 4   | 4   | 0   | 0         | 8   | 15.6 |
| vs RV/RV Kansas State | 3/22/18  | *  | 34   | 5-10    | .500  | 1-3     | .333  | 2-2      | 1.000 | 0   | 8     | 8   | 5.4 | 4  | 0   | 2   | 1   | 1         | 13  | 15.6 |
| Totals                | 0,22,10  | 37 | 1198 | 196-440 | .445  | 57-167  | .341  | 127-164  | .774  | 33  | 167   | 200 | 5.4 | 82 | 53  | 85  | 10  | 31        | 576 | 15.6 |
| . 0.0.0               |          | 91 | 1100 | .00 440 |       | 01 101  | .041  | .27 104  |       | 00  | 101   | 200 | U   | 02 | 00  | 00  | 10  | 01        | 313 | .0.0 |

|                |             |                | Superlatives |
|----------------|-------------|----------------|--------------|
| S              | eason Stats | Career Stats   |              |
| 10+ points     | 30          | 10+ points     | 30           |
| 20+ points     | 10          | 20+ points     | 10           |
| 3+ assists     | 8           | 3+ assists     | 8            |
| 3+ steals      | 1           | 3+ steals      | 1            |
| 10+ rebounds   | 2           | 10+ rebounds   | 2            |
| Double-doubles | 2           | Double-doubles | 2            |
| Dunks          | 18          | Dunks          | 18           |

|         | Career Statistics |           |              |            |            |      |                 |       |     |    |     |     |     |      |
|---------|-------------------|-----------|--------------|------------|------------|------|-----------------|-------|-----|----|-----|-----|-----|------|
| Year    | GP-GS             | Min-Avg   | FG-FGA Pct   | 3FG-FGA Pc | t FT-FTA   | Pct  | Off-Def-Tot-Avg | PF-FO | Ast | TO | Blk | Stl | Pts | Av   |
| 2017-18 | 37-37             | 1198-32.4 | 196-440 .445 | 57-167 .34 | 41 127-164 | .774 | 33-167-200-5.5  | 82-1  | 53  | 85 | 10  | 31  | 576 | 15.0 |
| TOTAL   | 37-37             | 1198-32.4 | 196-440 .445 | 57-167 .34 | 41 127-164 | .774 | 33-167-200-5.5  | 82-1  | 53  | 85 | 10  | 31  | 576 | 15.0 |

#### Season Averages

| Games played:          | 37   |
|------------------------|------|
| Minutes/game:          | 32.4 |
| Points/game:           | 15.6 |
| FG Pct:                | 44.5 |
| 3FG Pct:               | 34.1 |
| FT Pct:                | 77.4 |
| Rebounds/game:         | 5.4  |
| Assists/game:          | 1.4  |
| Turnovers/game:        | 2.3  |
| Assist/turnover ratio: | 0.6  |
| Steals/game:           | 0.8  |
| Blocks/game:           | 0.3  |
|                        |      |

#### **Season Highs**

| Points       | 34, at West Virginia (01/27/18)          |
|--------------|--|
| FG Made      | 11, at West Virginia (01/27/18)          |
| FG Attempts  | 18, 2x, last vs. Georgia (03/09/18)      |
| 3FG Made     | 5, at West Virginia (01/27/18)           |
| 3FG Attempts | 8, 3x, last at Arkansas (02/20/18)       |
| FT Made      |  |
| FT Attempts  | 11, vs. Davidson (03/15/18)              |
| Rebounds     | 11, at LSU (01/03/18)                    |
| Assists      | 4, 5x, last vs. Buffalo (03/17/18)       |
| Steals       | 4, vs. UTAH VALLEY (11/10/17)            |
| Blocks       | 1, 10x, last vs. Kansas State (03/22/18) |
| Minutes      | 40, vs. VANDERBILT (01/30/18)            |
|              |  |



# Jonny **David**

10

Junior • G • 6-2 • 183 lbs • Pittsburgh Mt. Lebanon • Kinesiology

**Bio Blast** 

- Logged his first action of the season against Fort Wayne and UIC
- Played in all three exhibition games, scoring against Thomas More
- Appeared in six games as a junior
- Seen action in 24 career games and scored seven career points
- SEC Academic Honor Roll member the past three seasons
- 1,000-point scorer in high school
- His father was a letterwinner at the University of Pittsburgh while head coach John Calipari was an assistant coach

# Games played 6 Minutes/game 0.7 Points/game 9 FG Pct 9 FT Pct 9 Rebounds/game 1 Assists/game 1 Turnovers/game 0.3 Assist/turnover ratio 3 Steals/game 1 Blocks/game 1

| Season Highs                  |
|-------------------------------|
| Points                        |
| FG Made                       |
| FG Attempts                   |
| 3FG Made                      |
| 3FG Attempts                  |
| FT Made                       |
| FT Attempts                   |
| Rebounds                      |
| Assists                       |
| Steals                        |
| Blocks                        |
| Minutes 2, vs. UIC (11/26/17) |

| Career Highs  |
|---|
| Points  |
| FG Made   |
| FG Attempts1, four times, last vs. TEXAS A&M (1/3/17)   |
| 3FG Made1, vs. TEXAS A&M (1/3/17)                       |
| 3FG Attempts1, three times, last vs. TEXAS A&M (1/3/17) |
| FT Made2, twice, last vs. TEXAS A&M (1/3/17)            |
| FT Attempts 2, three times, last vs. TEXAS A&M (1/3/17) |
| Rebounds  |
| Assists   |
| Steals  |
| Blocks  |
| Minutes3, vs. CLEVELAND ST. (11/23/16)                  |
|   |
|   |

|                       |          |        |          |       |                    |            |         |      |     |               |            | G   | aı  | ne | 2-1 | Ву       | -G  | an  | ne  |
|-----------------------|----------|--------|----------|-------|--------------------|------------|---------|------|-----|---------------|------------|-----|-----|----|-----|----------|-----|-----|-----|
| Opponent              | Date     | as min | Tota     | l pct | 3-Point<br>3fg-fga | ers<br>pct | Free th | rows | off | Rebour<br>def | nds<br>tot | avo | pf  |    | +/0 | blk      | ctl | pts | ava |
| UTAH VALLEY           | 11/10/17 | gs mm  | I Ig-Iga | pcı   | 31g-1ga            | pct        | 11-112  | pct  | OII | dei           | 101        | avy | pi. | а  | t/o | blk<br>- | stl | pis | avg |
| VERMONT               | 11/12/17 | dnp    | -        |       |                    | -          |         | -    |     |               |            |     | -   |    |     | i        | -   |     |     |
| vs #4/3 Kansas        | 11/14/17 | dnp    |          |       |                    |            |         |      |     |               |            |     |     |    |     |          |     |     | ٠.  |
| ETSU                  | 11/17/17 | dnp    | -        |       |                    | -          | -       | -    |     |               |            |     |     | -  | -   | -        |     |     |     |
| TROY                  | 11/20/17 | dnp    |          |       |                    |            |         |      |     |               |            |     | -   |    |     |          |     |     |     |
| FORT WAYNE            | 11/22/17 | 1      | 0-0      | .000  | 0-0                | .000       | 0-0     | .000 | 0   | 0             | 0          | 0.0 | 0   | 0  | 0   | 0        | 0   | 0   | 0.0 |
| UIC                   | 11/26/17 | 2      | 0-0      | .000  | 0-0                | .000       | 0-0     | .000 | 0   | 0             | 0          | 0.0 | 1   | 0  | 2   | 0        | 0   | 0   | 0.0 |
| HARVARD               | 12/2/17  | dnp    | -        | .000  | -                  | .000       | -       | .000 | -   | -             | -          | -   | -   | -  | -   | -        | -   | -   | 0.0 |
| vs Monmouth           | 12/9/17  | 0      | 0-0      | .000  | 0-0                | .000       | 0-0     | .000 | 0   | 0             | 0          | 0.0 | 0   | 0  | 0   | 0        | 0   | 0   | 0.0 |
| RV/RV VIRGINIA TECH   | 12/16/17 | dnp    | -        | -     | -                  | -          | -       | -    | -   | -             | -          | -   | -   |    |     | -        | -   | -   | -   |
| vs UCLA               | 12/23/17 | dnp    |          |       |                    | -          | -       |      |     |               |            |     | -   |    |     |          |     |     |     |
| RV/RV LOUISVILLE      | 12/29/17 | 1      | 0-0      | .000  | 0-0                | .000       | 0-0     | .000 | 0   | 0             | 0          | 0.0 | 0   | 0  | 0   | 0        | 0   | 0   | 0.0 |
| GEORGIA               | 12/31/17 | dnp    | -        | .000  | -                  | .000       | -       | .000 | -   | -             | -          | -   | -   | -  | -   | -        | -   | -   | 0.0 |
| at LSU                | 1/3/18   | dnp    |          |       |                    |            |         |      |     |               |            |     | -   | -  | -   | -        |     |     |     |
| at #23/22 Tennessee   | 1/6/18   | dnp    |          |       |                    |            |         |      |     |               |            |     | -   |    |     |          |     |     |     |
| RV/RV TEXAS A&M       | 1/9/18   | dnp    | -        | -     | -                  | -          | -       | -    | -   |               |            | -   | -   | -  | -   | -        | -   | -   | -   |
| at Vanderbilt         | 1/13/18  | dnp    |          |       |                    |            |         |      |     |               |            |     | -   |    |     |          |     |     |     |
| at South Carolina     | 1/16/18  | dnp    |          |       |                    |            |         |      |     |               |            |     | -   | -  | -   | -        |     |     |     |
| FLORIDA               | 1/20/18  | dnp    |          |       |                    | -          | -       |      |     |               |            |     | -   | -  | -   |          |     |     |     |
| MISSISSIPPI STATE     | 1/23/18  | dnp    | -        | -     | -                  | -          | -       | -    | -   |               |            | -   | -   | -  | -   | -        | -   | -   | -   |
| at #7/7 West Virginia | 1/27/18  | dnp    | -        |       |                    | -          | -       |      | -   |               | -          |     | -   | -  | -   |          |     |     |     |
| VANDERBILT            | 1/30/18  | dnp    |          |       |                    |            |         |      |     |               |            |     | -   | -  | -   | -        |     |     |     |
| at Mizzou             | 2/3/18   | dnp    |          |       |                    | -          | -       |      |     |               |            |     | -   | -  | -   |          |     |     |     |
| #15/14 TENNESSEE      | 2/6/18   | dnp    | -        | -     | -                  | -          | -       | -    | -   |               |            | -   | -   | -  | -   | -        | -   | -   | -   |
| at Texas A&M          | 02/10/18 | dnp    | -        |       |                    | -          | -       |      | -   |               | -          |     | -   | -  | -   |          |     |     |     |
| at #10/11 Auburn      | 02/14/18 | dnp    | -        |       |                    | -          | -       | -    |     | -             |            |     |     | -  | -   | -        |     |     |     |
| RV/RV ALABAMA         | 2/17/18  | dnp    |          |       |                    | -          | -       |      |     |               |            |     | -   | -  | -   |          |     |     |     |
| at RV/RV Arkansas     | 02/20/18 | dnp    | -        | -     | -                  | -          | -       | -    | -   |               |            | -   | -   | -  | -   | -        | -   | -   | -   |
| RV/NR MIZZOU          | 02/24/18 | 0      | 0-0      | .000  | 0-0                | .000       | 0-0     | .000 | 0   | 0             | 0          | 0.0 | 0   | 0  | 0   | 0        | 0   | 0   | 0.0 |
| OLE MISS              | 02/28/18 | dnp    | -        | .000  | -                  | .000       | -       | -    | -   | -             | -          | -   | -   | -  | -   | -        | -   | -   | -   |
| at RV/RV Florida      | 3/3/18   | dnp    |          |       |                    | -          | -       |      |     |               |            |     | -   | -  | -   |          |     |     | -   |
| vs Georgia            | 3/9/18   | dnp    | -        | -     | -                  | -          | -       | -    |     |               | -          | -   | -   |    |     |          | -   |     | -   |
| vs Alabama            | 3/10/18  | dnp    | -        |       |                    | -          | -       | -    |     |               |            |     | -   |    |     |          |     |     |     |
| vs #13/12 Tennessee   | 3/11/18  | dnp    | -        | -     | -                  | -          | -       | -    | -   | -             | -          | -   | -   | -  | -   | -        | -   | -   | -   |
| vs RV/RV Davidson     | 03/15/18 | dnp    |          | -     | -                  | -          | -       |      |     |               |            |     | -   |    |     |          | -   |     |     |
| vs RV/RV Buffalo      | 03/17/18 | 0      | 0-0      | .000  | 0-0                | .000       | 0-0     | .000 | 0   | 0             | 0          | 0.0 | 0   | 0  | 0   | 0        | 0   | 0   | 0.0 |
| vs RV/RV Kansas State | 3/22/18  | dnp    | -        | -     | -                  | -          | -       | -    |     |               | -          | -   |     |    |     |          |     |     | -   |
| Totals                |          | 0 4    | 0-0      | .000  | 0-0                | .000       | 0-0     | .000 | 0   | 0             | 0          | 0.0 | 1   | 0  | 2   | 0        | 0   | 0   | 0.0 |

|                |             |                | Superlatives |  |  |  |  |  |
|----------------|-------------|----------------|--------------|--|--|--|--|--|
| S              | eason Stats | Career Stats   |              |  |  |  |  |  |
| 10+ points     | -           | 10+ points     | -            |  |  |  |  |  |
| 20+ points     | -           | 20+ points     | -            |  |  |  |  |  |
| 3+ assists     | -           | 3+ assists     | -            |  |  |  |  |  |
| 3+ steals      | -           | 3+ steals      | -            |  |  |  |  |  |
| 10+ rebounds   | -           | 10+ rebounds   | -            |  |  |  |  |  |
| Double-doubles | -           | Double-doubles | -            |  |  |  |  |  |
| Dunks          | -           | Dunks          | -            |  |  |  |  |  |

|         | Career Statistics |         |        |      |         |       |        |       |                 |       |     |    |     |     |     |     |
|---------|-------------------|---------|--------|------|---------|-------|--------|-------|-----------------|-------|-----|----|-----|-----|-----|-----|
| Year    | GP-GS             | Min-Avg | FG-FGA | Pct  | 3FG-FGA | Pct   | FT-FTA | Pct   | Off-Def-Tot-Avg | PF-FO | Ast | то | Blk | Stl | Pts | Avg |
| 2015-16 | 11-0              | 11-1.0  | 0-2    | .00  | 0-2     | .000  | 2-2    | 1.000 | 0-0-0-0.0       | 1-0   | 0   | 1  | 0   | 0   | 2   | 0.2 |
| 2016-17 | 7-0               | 11-1.6  | 1-2    | .500 | 1-1     | 1.000 | 2-4    | .500  | 0-0-0-0.0       | 0-0   | 0   | 3  | 0   | 0   | 5   | 0.7 |
| 2017-18 | 6-0               | 4-0.7   | 0-0    | .000 | 0-0     | .000  | 0-0    | .000  | 0-0-0-0.0       | 1-0   | 0   | 2  | 0   | 0   | 0   | 0.0 |
| TOTAL   | 24-0              | 26-1.1  | 1-4    | .250 | 1-3     | .333  | 4-6    | .667  | 0-0-0-0.0       | 2-0   | 0   | 6  | 0   | 0   | 7   | 0.3 |



# Brad Calipari

12

Sophomore • G • 6-0 •176 lbs • Franklin Lakes, N.J.

MacDuffie School • Pre-Marketing

**Bio Blast** 

- Pronunciation: cal-uh-PEAR-ee
- Saw action in 12 games this season, including significant action in both games vs. Texas A&M and at South Caroina
- Hit his first 3-pointer of the season against Missouri in Rupp Arena
- Notched an assist at the end of the game vs. Louisville
- Played in all three exhibtion games, scoring a 3-pointer against Centre College
- Part of an international basketball trip with Global Sports Academy in Croatia
- Averaged 14.3 points, 6.5 assists and 3.3 rebounds a game in four games on the trip
- Made the 2017-18 Winter SEC Academic Honor Roll
- Played in 15 games scoring eight points as a freshman
- Spent two seasons at MacDuffie after starting his high-school career at Lexington Christian Academy
- Developed into a sharpshooter during his final season at MacDuffie, where he shot a team-high 47
  percent from behind the 3-point line
- Averaged 15.3 points, 3.6 assists and 2.6 rebounds per game as a senior
- Finished his career as a 1,000-point scorer
- Aspires to be a coach one day

|                       |          |        |        |      |         |      |         |      |     |        |     | G   | aı | ne | 2-1 | Ву  | -G  | an  | ne  |
|-----------------------|----------|--------|--------|------|---------|------|---------|------|-----|--------|-----|-----|----|----|-----|-----|-----|-----|-----|
|                       |          |        | Total  |      | 3-Point | ers  | Free th | rows |     | Rebour | nds |     |    |    |     |     |     |     |     |
| Opponent              | Date     | gs min | fg-fga | pct  | 3fg-fga | pct  | ft-fta  | pct  | off | def    | tot | avg | pf | а  | t/o | blk | stl | pts | avg |
| UTAH VALLEY           | 11/10/17 | dnp    | -      | -    | -       | -    | -       | -    | -   |        |     | -   | -  | -  | -   | -   | -   | -   | -   |
| VERMONT               | 11/12/17 | dnp    | -      | -    | -       | -    | -       | -    | -   | -      | -   | -   | -  | -  | -   | -   | -   | -   | -   |
| vs #4/3 Kansas        | 11/14/17 | dnp    | -      | -    | -       | -    | -       | -    | -   | -      | -   | -   | -  | -  | -   | -   | -   | -   | -   |
| ETSU                  | 11/17/17 | dnp    | -      | -    | -       | -    | -       | -    | -   | -      | -   | -   | -  | -  | -   | -   | -   | -   | -   |
| TROY                  | 11/20/17 | 2      | 0-0    | .000 | 0-0     | .000 | 0-0     | .000 | 0   | 0      | 0   | 0.0 | 0  | 0  | 0   | 0   | 0   | 0   | 0.0 |
| FORT WAYNE            | 11/22/17 | 3      | 0-1    | .000 | 0-1     | .000 | 0-0     | .000 | 0   | 0      | 0   | 0.0 | 0  | 0  | 1   | 0   | 0   | 0   | 0.0 |
| UIC                   | 11/26/17 | 3      | 0-1    | .000 | 0-1     | .000 | 0-0     | .000 | 0   | 0      | 0   | 0.0 | 0  | 0  | 0   | 0   | 0   | 0   | 0.0 |
| HARVARD               | 12/2/17  | dnp    | -      | -    | -       | -    | -       | -    | -   | -      | -   | -   | -  | -  | -   | -   | -   | -   | -   |
| vs Monmouth           | 12/9/17  | 6      | 0-1    | .000 | 0-1     | .000 | 0-0     | .000 | 0   | 1      | 1   | 0.3 | 0  | 0  | 0   | 0   | 0   | 0   | 0.0 |
| RV/RV VIRGINIA TECH   | 12/16/17 | dnp    | -      | -    | -       | -    | -       | -    | -   | -      | -   | -   | -  | -  | -   | -   | -   | -   | -   |
| vs UCLA               | 12/23/17 | dnp    | -      | -    | -       | -    | -       | -    | -   | -      | -   | -   | -  | -  | -   | -   | -   | -   | -   |
| RV/RV LOUISVILLE      | 12/29/17 | 2      | 0-0    | .000 | 0-0     | .000 | 0-0     | .000 | 0   | 0      | 0   | 0.2 | 0  | 1  | 0   | 0   | 0   | 0   | 0.0 |
| GEORGIA               | 12/31/17 | dnp    | -      | -    | -       | -    | -       | -    | -   | -      | -   | -   | -  | -  | -   | -   | -   | -   | -   |
| at LSU                | 1/3/18   | dnp    | -      | -    | -       | -    | -       | -    | -   | -      | -   | -   | -  | -  | -   | -   | -   | -   | -   |
| at #23/22 Tennessee   | 1/6/18   | dnp    | -      | -    | -       | -    | -       | -    | -   | -      | -   | -   | -  | -  | -   | -   | -   | -   | -   |
| RV/RV TEXAS A&M       | 1/9/18   | 3      | 0-1    | .000 | 0-1     | .000 | 0-0     | .000 | 0   | 0      | 0   | 0.2 | 0  | 0  | 0   | 0   | 0   | 0   | 0.0 |
| at Vanderbilt         | 1/13/18  | dnp    | -      | -    | -       | -    | -       | -    | -   | -      | -   | -   | -  | -  | -   | -   | -   | -   | -   |
| at South Carolina     | 1/16/18  | 4      | 0-1    | .000 | 0-1     | .000 | 0-0     | .000 | 0   | 0      | 0   | 0.1 | 0  | 0  | 0   | 0   | 0   | 0   | 0.0 |
| FLORIDA               | 1/20/18  | dnp    | -      | -    | -       | -    | -       | -    | -   | -      | -   | -   | -  | -  | -   | -   | -   | -   | -   |
| MISSISSIPPI STATE     | 1/23/18  | dnp    | -      | -    | -       | -    | -       | -    | -   | -      | -   | -   | -  | -  | -   | -   | -   | -   | -   |
| at #7/7 West Virginia | 1/27/18  | dnp    | -      | -    | -       | -    | -       | -    | -   | -      | -   | -   | -  | -  | -   | -   | -   | -   | -   |
| VANDERBILT            | 1/30/18  | dnp    | -      | -    | -       | -    | -       | -    | -   | -      | -   | -   | -  | -  | -   | -   | -   | -   | -   |
| at Mizzou             | 2/3/18   | dnp    | -      | -    | -       | -    | -       | -    | -   | -      | -   | -   | -  | -  | -   | -   | -   | -   | -   |
| #15/14 TENNESSEE      | 2/6/18   | dnp    | -      | -    | -       | -    | -       | -    | -   | -      | -   | -   | -  | -  | -   | -   | -   | -   | -   |
| at Texas A&M          | 02/10/18 | 2      | 0-0    | .000 | 0-0     | .000 | 0-0     | .000 | 0   | - 1    | 1   | 0.3 | 0  | 0  | 0   | 0   | 0   | 0   | 0.0 |
| at #10/11 Auburn      | 02/14/18 | dnp    | -      | -    | -       | -    | -       | -    | -   | -      | -   | -   | -  | -  | -   | -   | -   | -   | -   |
| RV/RV ALABAMA         | 2/17/18  | dnp    | -      | -    | -       | -    | -       | -    | -   | -      | -   | -   | -  | -  | -   | -   | -   | -   | -   |
| at RV/RV Arkansas     | 02/20/18 | dnp    | -      | -    | -       | -    | -       | -    | -   | -      | -   | -   | -  | -  | -   | -   | -   | -   | -   |
| RV/NR MIZZOU          | 02/24/18 | 1      | 1-2    | .500 | 1-2     | .500 | 0-0     | .000 | 0   | 0      | 0   | 0.2 | 0  | 0  | 0   | 0   | 0   | 3   | 0.3 |
| OLE MISS              | 02/28/18 | 1      | 0-0    | .000 | 0-0     | .000 | 0-0     | .000 | 0   | 0      | 0   | 0.2 | 0  | 0  | 1   | 0   | 0   | 0   | 0.3 |
| at RV/RV Florida      | 3/3/18   | dnp    | -      | -    | -       | -    | -       | -    | -   | -      | -   | -   | -  | -  | -   | -   | -   | -   | -   |
| vs Georgia            | 3/9/18   | dnp    | -      | -    | -       | -    | -       | -    | -   | -      | -   | -   | -  | -  | -   | -   | -   | -   | -   |
| vs Alabama            | 3/10/18  | 1      | 0-0    | .000 | 0-0     | .000 | 0-0     | .000 | 0   | 0      | 0   | 0.2 | 0  | 0  | 0   | 0   | 0   | 0   | 0.3 |
| vs #13/12 Tennessee   | 3/11/18  | dnp    | -      | -    | -       | -    | -       | -    | -   | -      | -   | -   | -  | -  | -   | -   | -   | -   | -   |
| vs RV/RV Davidson     | 03/15/18 | dnp    | -      | -    | -       | -    | -       | -    | -   | -      | -   | -   | -  | -  | -   | -   | -   | -   | -   |
| vs RV/RV Buffalo      | 03/17/18 | 0      | 0-0    | .000 | 0-0     | .000 | 0-0     | .000 | 0   | 0      | 0   | 0.2 | 0  | 0  | 0   | 0   | 0   | 0   | 0.3 |
| vs RV/RV Kansas State | 3/22/18  | dnp    | -      | -    | -       | -    | -       | -    | -   | -      | -   | -   | -  | -  | -   | -   | -   | -   |     |
| Totals                |          | 0 28   | 1-7    | .143 | 1-7     | .143 | 0-0     | .000 | 0   | 2      | 2   | 0.2 | 0  | 1  | 2   | 0   | 0   | 3   | 0.3 |

|                |              |                | Superlatives |  |  |  |  |  |  |
|----------------|--------------|----------------|--------------|--|--|--|--|--|--|
|                | Season Stats | Career Stats   |              |  |  |  |  |  |  |
| 10+ points     | -            | 10+ points     | -            |  |  |  |  |  |  |
| 20+ points     | -            | 20+ points     | -            |  |  |  |  |  |  |
| 3+ assists     | -            | 3+ assists     | -            |  |  |  |  |  |  |
| 3+ steals      | -            | 3+ steals      | -            |  |  |  |  |  |  |
| 10+ rebounds   | -            | 10+ rebounds   | -            |  |  |  |  |  |  |
| Double-doubles | -            | Double-doubles | -            |  |  |  |  |  |  |
| Dunks          | -            | Dunks          | -            |  |  |  |  |  |  |

## Season Averages

| Games played:          | 12   |
|------------------------|------|
| Minutes/game:          | 2.3  |
| Points/game:           | 0.3  |
| FG Pct:                | 14.3 |
| 3FG Pct:               | 14.3 |
| Rebounds/game:         | 0.2  |
| Assists/game:          | 0.1  |
| Turnovers/game:        | 0.2  |
| Assist/turnover ratio: | 0.5  |
|                        |      |
|                        |      |

#### Season Highs

| Points3, vs. MIZZOU (02/24/18          | 3) |
|--|----|
| FG Made                                | 3) |
| FG Attempts2, vs. MIZZOU (02/24/18     | 3) |
| 3FG Made                               |    |
| 3FG Attempts2, vs. MIZZOU (02/24/18    | 3) |
| FT Made                                |    |
| FT Attempts                            |    |
| Rebounds                               | 3) |
| Assists                                | 7) |
| Steals                                 |    |
| Blocks                                 |    |
| Minutes 6, last vs. Monmouth (12/09/17 | 7) |
|  |    |

| Points       | 3, 3x, last vs. MIZZOU (02/24/18)         |
|--------------|---|
| FG Made      |   |
| FG Attempts  | 3, twice, last vs. Arizona St. (11/28/16) |
| 3FG Made     |   |
| 3FG Attempts | 3, vs. CLEVELAND ST. (11/23/16)           |
| FT Made      | 2, vs. CANISIUS (11/13/16)                |
| FT Attempts  | 3, vs CANISIUS (11/13/16)                 |
| Rebounds     | 1, 5x, last at Texas A&M (02/10/18)       |
| Assists      | 1, twice, last vs. LOUISVILLE (12/29/17)  |
| Steals       |   |
| Blocks       |   |
| Minutes      |   |
|              |   |

| Career Statistics |       |         |        |      |         |       |        |      |                 |       |     |    |     |     |     |     |
|-------------------|-------|---------|--------|------|---------|-------|--------|------|-----------------|-------|-----|----|-----|-----|-----|-----|
| Year              | GP-GS | Min-Avg | FG-FGA | Pct  | 3FG-FG/ | A Pct | FT-FTA | Pct  | Off-Def-Tot-Avg | PF-FO | Ast | то | Blk | Stl | Pts | Avg |
| 2016-17           | 15-0  | 45-3.0  | 2-13   | .154 | 2-12    | .167  | 2-5    | .400 | 1-2-3-0.2       | 3-0   | 1   | 2  | 1   | 0   | 8   | 0.5 |
| 2017-18           | 12-0  | 28-2.3  | 1-7    | .143 | 1-7     | .143  | 0-0    | .000 | 0-2-2-0.2       | 0-0   | 1   | 2  | 0   | 0   | 3   | 0.3 |
| TOTAL             | 27-0  | 73-2.7  | 3-20   | .150 | 3-19    | .158  | 2-5    | .400 | 1-4-5-0.2       | 3-0   | 2   | 4  | 1   | 0   | 11  | 0.4 |



## Jemarl **Baker**

Freshman • G • 6-4 • 182 lbs • Menifee, Calif. Eleanor Roosevelt • Undeclared/Exploratory Studies in Arts and Sciences



**Bio Blast** 

- Pronunciation: like Jamal
- Underwent left knee surgery at the end of October and did not appear in a game in 2017-18. He's expected to be 100 percent for the 2018-19 season
- Considered one of the premier shooters in the country whose range extends well beyond the college 3-point arc
- A consensus four-star prospect ranked among the top 100
- Averaged 17.1 points, 4.1 assists and 3.5 rebounds per game as a senior
- Led Roosevelt to its first-ever state title
- Honor-roll student in high school

**Game-By-Game** 

#### Season Averages

| Games played          |
|-----------------------|
| Minutes/game          |
| Points/game           |
| FG Pct                |
| 3FG Pct               |
| FT Pct                |
| Rebounds/game         |
| Assists/game          |
| Turnovers/game        |
| Assist/turnover ratio |
| Blocks/game:          |
| 5.00.07 80            |
|                       |

#### Season Highs

| Points       |
|--------------|
| FG Made      |
| FG Attempts  |
| 3FG Made     |
| 3FG Attempts |
| FT Made      |
| FT Attempts  |
| Rebounds     |
| Assists      |
| Steals       |
| Blocks       |
| Minutes      |
| Williaces    |

## **Career Highs**

| Points       |
|--------------|
| FG Made      |
| FG Attempts  |
| 3FG Made     |
| 3FG Attempts |
| FT Made      |
| FT Attempts  |
| Rebounds     |
| Assists      |
| Steals       |
| Blocks       |
| Minutes      |
|              |
|              |

|                | Jedson Stats |                | iicci Stats |
|----------------|--------------|----------------|-------------|
| 10+ points     | -            | 10+ points     | -           |
| 20+ points     | -            | 20+ points     | -           |
| 3+ assists     | -            | 3+ assists     | -           |
| 3+ steals      | -            | 3+ steals      | -           |
| 10+ rebounds   | -            | 10+ rebounds   | -           |
| Double-doubles | -            | Double-doubles | -           |
| Dunks          | -            | Dunks          | -           |

#### **Career Statistics**

Year GP-GS Min-Avg FG-FGA Pct 3FG-FGA Pct FT-FTA Pct Off-Def-Tot-Avg PF-FO Ast TO Blk Stl Pts Avg 2017-18

TOTAL



# Tai Wynyard

14

RS-Sophomore • F • 6-10 • 250 lbs • Auckland, New Zealand Rangitoto College • Undergraduate Studies

**Bio Blast** 

tives

- Pronunciation: tie WIN-yard
- Granted a full release with no restrictions to transfer elsewhere following the season
- Appeared in seven games in a row between Nov. 14 and Dec. 9 but didn't play after Dec. 31 because of a back injury
- Played well in a season-high 12 minutes vs. Monmouth, trying his career high with four points
  while grabbing a career-high six boards. After the game, Calipari said of Wynyard: "One guy's
  misery is another guy's opportunity, and Tai was ready for his chance"
- Suited up for New Zealand at the 2017 FIBA U19 World Cup
- Averaged team highs in points (13.8) and rebounds (9.2) in six games for the Junior Tall Blacks
- Made 15 appearances in his redshirt freshman campaign
- Scored 11 points, had 13 rebounds and three blocks, while averaging 3.6 minutes a game
- Redshirted after enrolling midyear during the 2015-16 season
- Played for the New Zealand National Team in the FIBA 3-on-3 World Championships for a secondstraight year this summer
- Was the most valuable player in the 3-on-3 tournament in 2015 when he lead New Zealand to a gold medal
- · Was the youngest player to ever make the New Zealand National Team roster

#### Game-By-Game UTAH VALLEY 11/14/17 vs #4/3 Kansas 11/17/17 11/20/17 .000. 0-0 0-0 0-0 .000 1 3 0 3 FORT WAYNE 0-0 .000 11/22/17 0-0 1.0 0 0.0 .000 .000 1.000 11/26/17 2-2 1.000 0-0 .000 0-0 HARVARD .000 0-0 2-2 2 vs Monmouth 12/9/17 RV/RV VIRGINIA TECH vs UCLA RV/RV LOUISVILLE 12/16/17 12/23/17 dnp dnp 7 dnp 12/29/17 GEORGIA 12/31/17 1/3/18 0 at LSU at #23/22 Tennes dnp dnp 1/6/18 RV/RV TEXAS A&M at Vanderbilt 1/13/18 dnp at South Carolina FLORIDA MISSISSIPPI STATE 1/16/18 dnp dnp 1/23/18 dnp at #7/7 West Virginia VANDERBILT dnp dnp 1/27/18 1/30/18 2/3/18 #15/14 TENNESSEE 2/6/18 02/10/18 02/14/18 at Texas A&M at #10/11 Auburn dnp dnp RV/RV ALABAMA at RV/RV Arkansas RV/NR MIZZOU 2/17/18 02/20/18 dnp 02/24/18 OLE MISS at RV/RV Florida 02/28/18 3/3/18 dnp vs Georgia vs Alabama vs #13/12 Tennessee 3/9/18 dnp 3/10/18 3/11/18 dnp dnp vs RV/RV Davidson vs RV/RV Buffalo 03/15/18 03/17/18 dnp dnp vs RV/RV Kansas State Totals 3/22/18 2-2 1 000 8 14 1.8 8 0 3

|                |              |                | Superlat   |
|----------------|--------------|----------------|------------|
|                | Season Stats | Ca             | reer Stats |
| 10+ points     | -            | 10+ points     | -          |
| 20+ points     | -            | 20+ points     | -          |
| 3+ blocks      | <del>-</del> | 3+ blocks      | =          |
| 3+ steals      | <del>-</del> | 3+ steals      | =          |
| 10+ rebounds   | <del>-</del> | 10+ rebounds   | -          |
| Double-doubles | <del>-</del> | Double-doubles | =          |
| Dunks          | 1            | Dunks          | 1          |
|                |              | •              |            |

## Season Averages

#### Season Highs

| Points4, twice, last vs. N | Monmouth (12/09/17)     |
|----------------------------|-------------------------|
| FG Made                    | . 2, vs. UIC (11/26/17) |
| FG Attempts 2, twice, I    | ast vs. UIC (11/26/17)  |
| 3FG Made                   |                         |
| 3FG Attempts               |                         |
| FT Made2, vs. N            | /lonmouth (12/09/17)    |
| FT Attempts2, vs. N        | /lonmouth (12/09/17)    |
| Rebounds6, vs. N           | /lonmouth (12/09/17)    |
| Assists                    |                         |
| Steals                     | /lonmouth (12/09/17)    |
| Blocks                     | 1, vs. ETSU (11/17/17)  |
| Minutes12, vs. N           | Monmouth (12/09/17)     |

| Points4, 3x, last vs. Monmouth (12/09/17)         |
|---|
| FG Made 2. twice, last. vs. UIC (11/26/17)        |
| FG Attempts 2, 3x, last vs. UIC (11/26/17)        |
| 3FG Made  |
| 3FG Attempts                                      |
| FT Made2, vs. Monmouth (12/09/17)                 |
| FT Attempts2, twice, last vs. Monmouth (12/09/17) |
| Rebounds6, vs. Monmouth (12/09/17)                |
| Assists   |
| Steals  |
| Blocks  |
| Minutes12, twice, last vs. Monmouth (12/09/17)    |
|   |

|         |       |         |        |      |         |      | Career | Statis | tics            |       |     |    |     |     |     |     |
|---------|-------|---------|--------|------|---------|------|--------|--------|-----------------|-------|-----|----|-----|-----|-----|-----|
| Year    | GP-GS | Min-Avg | FG-FGA | Pct  | 3FG-FGA | Pct  | FT-FTA | Pct    | Off-Def-Tot-Avg | PF-FO | Ast | то | Blk | Stl | Pts | Avg |
| 2016-17 | 15-0  | 54-3.6  | 5-6    | .833 | 0-0     | .000 | 1-3    | .333   | 5-8-13-0.9      | 11-0  | 11  | 2  | 3   | 1   | 11  | 0.7 |
| 2017-18 | 8-0   | 43-5.4  | 3-7    | .429 | 0-0     | .000 | 2-2    | 1.000  | 6-8-14-1.8      | 8-0   | 0   | 3  | 1   | 3   | 8   | 1.0 |
| TOTAL   | 23-0  | 97-4.2  | 8-13   | .615 | 0-0     | .000 | 3-5    | .600   | 11-16-27-1.2    | 19-0  | 1   | 5  | 4   | 4   | 19  | 0.8 |



## Shai Gilgeous-Alexander

Freshman • G • 6-6 • 180 lbs • Hamilton, Canada Hamilton Heights • Undeclared/Exploratory Studies in Agriculture



**Bio Blast** 

- Pronunciation: shay GILL-juss
- Entered the 2018 NBA Draft and signed with an agent, ending his career at UK
- Littered the stat sheet in postseason play, averaging 20.7 points, 6.3 rebounds, 5.7 rebounds and 2.0 steals in the SEC Tournament and NCAA Tournament
- SEC Tournament MVP, averaging 21.0 points, 6.7 assists and 5.0 rebounds in three games
- Second Team All-SEC and SEC All-Freshman Team, as voted on by the league's coaches
- Poured in 29 points, one off his career high, with a career-high-tying seven boards in the SEC final
- Started the final 22 games, averaging 16.4 points and 5.7 assists per game in that span
- Played 39 minutes six times and more than 35 21 times, including 11 straight to end the season
   Led the team in assists (189) and steals (61). His assists and steals are both, respectively, the third most by a freshman in school history
- Scored in double figures in 21 of the last 26 games, including 10 in a row
- Tallied at least three assists in all but three games this season
- Notched his first career double-double with 17 points and 10 assists vs. Ole Miss on Feb. 28. The assists along with rebounds (seven) and blocks (three) were all career highs
- Originally from Canada, Gilgeous-Alexander was a member of the 2016 Canadian Men's U18 National Team that captured the silver medal at the 2016 FIBA Americas U18 Championship
- Mom competed in track at Alabama and at the 1992 Summer Olympics for Antigua and Barbuda
- 7-foot wingspan

#### Game-By-Game IITAH VALLEY 11/10/17 1-2 3-7 .500 .429 23 27 0-0 0-1 1-1 0-1 0-0 1-1 0-2 .000 2-2 0-0 1-1 1.000 11/12/17 3 2.5 8.5 7.7 vs #4/3 Kansas 11/14/17 1.000 1.000 1.000 .500 .333 1.000 .667 .400 .625 .600 1.000 .000 .000 ETSU 11/17/17 27 27 26 28 28 4-6 2-5 5-8 6-10 TROY 11/20/17 2-2 1-2 1-3 8-8 5-6 2-2 3.2 FORT WAYNE 11/22/17 1.000 UIC HARVARD 14 12 2-8 9.5 12/2/17 .250 3.5 0 vs Monmouth RV/RV VIRGINIA TECH 12/9/17 12/16/17 4-8 3-5 .500 1.000 32 vs UCLA RV/RV LOUISVILLE GEORGIA .000 .500 1.000 31 33 33 0-2 1-2 1-1 12/23/17 3-7 .429 .563 .444 .438 .167 .600 0-0 .000 12/29/17 12/31/17 9-16 4-9 5-6 12-13 .833 3.5 3.6 .500 .000 .000 3-3 1-2 4-6 1.000 .500 .667 18 3 16 12.1 11.5 11.8 at LSU 1/3/18 7-16 3.5 3.5 32 38 39 39 28 35 1-2 0-0 0-0 1-1 0-1 1-1 at #23/22 Tennessee RV/RV TEXAS A&M 6-10 1/9/18 3.7 7-11 3-9 4-12 .636 .333 .333 1.000 .000 1.000 .700 .000 .500 12.4 12.0 11.9 at Vanderbilt at South Carolina 3.7 3.7 22 6 10 1/13/18 7-10 0-0 1-2 4-4 0-2 5-5 5-5 5-8 FLORIDA 1/20/18 3.7 MISSISSIPPI STATE at #7/7 West Virginia VANDERBILT .400 .429 .632 .313 .000 .000 .000 1.000 .000 1.000 .000 1.000 1/23/18 6-15 0-3 0-1 1-1 0-3 0-3 35 32 38 35 39 3-7 12-19 3.8 1/27/18 1/30/18 36 126 at Mizzou #15/14 TENNESSEE 5-16 5-10 1.000 12.7 12.8 2/3/18 2/6/18 3.7 .750 .364 .200 0-0 0-0 0-1 .000. .333 1.000 1.000 at Texas A&M at #10/11 Auburn RV/RV ALABAMA 02/10/18 02/14/18 38 34 38 9-12 4-11 1-3 1-1 2-2 2/17/18 2-10 3.7 12.7 4-4 4-4 11-13 2-4 1-2 .667 .667 at RV/RV Arkansa: RV/NR MIZZOU 02/20/18 02/24/18 6-12 4-6 .500 .667 2-3 2-3 0-0 1-2 0-3 2-4 1.000 3.8 3.8 39 36 37 37 37 38 18 14 17 17 15 .375 .500 .467 13.0 OLF MISS 02/28/18 3-8 .846 39 3/3/18 3/9/18 7-14 7-15 .500 .500 13.2 13.2 at RV/RV Florida vs Georgia 3.8 4-7 10-16 9-12 7-7 vs Alahama 3/10/18 571 500 750 3.8 13.4 1.000 vs #13/12 Tennessee 3/11/18 37 37 .625 2-3 3.9 4.1 29 19 vs RV/RV Davidson 03/15/18 5-13 .385 .000 9-10 vs RV/RV Buffalo 03/17/18 39 10-12 .833 2-2 1.000 .714 4.1 14.4 vs RV/RV Kansas State 3/22/18

|                |       |                | Superlatives |
|----------------|-------|----------------|--------------|
| Seasor         | stats | Caree          | r Stats      |
| 10+ points     | 27    | 10+ points     | 27           |
| 20+ points     | 6     | 20+ points     | 6            |
| 3+ assists     | 34    | 3+ assists     | 34           |
| 3+ steals      | 7     | 3+ steals      | 7            |
| 10+ rebounds   | -     | 10+ rebounds   | -            |
| Double-doubles | 1     | Double-doubles | 1            |
| Dunks          | 11    | Dunks          | 11           |

## Season Averages

| Games played:          | 37   |
|------------------------|------|
| Minutes/game:          | 33.7 |
| Points/game:           | 14.4 |
| FG Pct:                | 48.5 |
| 3FG Pct:               | 40.4 |
| FT Pct:                | 81.7 |
| Rebounds/game:         | 4.1  |
| Assists/game:          | 5.1  |
| Turnovers/game:        | 2.7  |
| Assist/turnover ratio: | 1.9  |
| Steals/game:           | 1.6  |
| Blocks/game:           | 0.5  |
|                        |      |

#### Season Highs

| Points        | 30, vs. VANDERBILT (01/30/18)         |
|---------------|---------------------------------------|
| FG Made       | 12, vs. VANDERBILT (01/30/18)         |
| FG Attempts   | 19, vs. VANDERBILT (01/30/18)         |
| 3FG Made      | 2, 6x, last vs. Buffalo (03/17/18)    |
| 3FG Attempts  | 4, 2x, last vs. Alabama (03/10/18)    |
| FT Made       | 12, vs. GEORGIA (12/31/17)            |
| FT Attempts13 | , twice, last vs. OLE MISS (02/28/18) |
| Rebounds      |                                       |
| Assists       | 10, vs. OLE MISS (02/28/18)           |
| Steals        | 5, vs. Davidson (03/15/18)            |
| Blocks        | 3, vs. OLE MISS (02/28/18)            |
| Minutes39     | 6x, last vs. Kansas State (03/22/18)  |

#### **Career Highs**

| FG Made12, vs. VANDERBILT (01/30/18)               |
|--|
|  |
| FG Attempts19, vs. VANDERBILT (01/30/18)           |
| 3FG Made   |
| 3FG Attempts4, 2x, last vs. Alabama (03/10/18)     |
| FT Made12, vs. GEORGIA (12/31/17)                  |
| FT Attempts13, twice, last vs. OLE MISS (02/28/18) |
| Rebounds 8, vs. Davidson (03/15/18)                |
| Assists  |
| Steals 5, vs. Davidson (03/15/18)                  |
| Blocks3, vs. OLE MISS (02/28/18)                   |
| Minutes39, 6x, last vs. Kansas State (03/22/18)    |

#### **Career Statistics GP-GS** Min-Avg FG-FGA Pct 3FG-FGA Pct FT-FTA Off-Def-Tot-Avg PF-FO Ast TO Blk Stl Pts Avg Year 33-120-153-4.1 2017-18 37-24 1248-33.7 183-367 .485 23-57 .404 143-175 .817 100 532 14.4 TOTAL 37-24 1248-33.7 183-367 .485 23-57 .404 143-175 .817 33-120-153-4.1 62-0 189 100 61 532 14.4 18



# PJ Washington

Freshman • F • 6-7 • 236 lbs • Dallas Findlay Prep • Undeclared/Exploratory Studies in Communication



#### **Bio Blast**

- Declared for the NBA Draft but has not signed with an agent, opening up the possibility of a return. He has until May 30 to decide whether to stay in the NBA Draft or return to school
- Started 30 of 37 games
- Scored in double figures in 11 of the last 12 games, averaging 12.9 points during that time span
- Led the team in total rebounds with 211 boards
- Also led the Wildcats with three double-doubles, including 18 points and a career-high 15 boards in the season finale
- Finished third on the team in scoring average (10.8) and blocks with 31
- Scored 10 or more in 10 of 14 games from Nov. 26 to Jan. 23
- Scored a career-high 22 points in the win vs. Mississippi State
- Said to have lost 15 pounds in the two and a half weeks leading up to the Monmouth game, in which he had his first career 20-point game in addition to four blocks
- Played in the 2017 McDonald's All American Game and the Jordan Brand Classic
- Won most valuable player honors at the inaugural Allen Iverson Roundball Classic
- Started all five games and averaged 10.0 points and 4.0 rebounds for the gold-medal winning 2016 USA Men's U18 National Team in Chile
- Suited up for Coach Calipari and Team USA at the 2017 FIBA U19 World Cup

|                       |          |    |      |         |       |         |       |          |       |     |       |      | C   | ia  | m  | e-  | В   | /-C | ar  | ne   |
|-----------------------|----------|----|------|---------|-------|---------|-------|----------|-------|-----|-------|------|-----|-----|----|-----|-----|-----|-----|------|
|                       |          |    |      | Tota    |       | 3-Poin  | ters  | Free thi | rows  |     | Rehou | inds |     |     |    |     |     |     |     |      |
| Opponent              | Date     | as | min  | fg-fga  | pct   | 3fg-fga | pct   | ft-fta   | pct   | off | def   | tot  | avo | pf  | а  | t/o | blk | stl | pts | avo  |
| UTAH VALLEY           | 11/10/17 | *  | 19   | 1-1     | 1.000 | 0-0     | .000  | 3-6      | .500  | 1   | 2     | 3    | 3.0 | 2   | 2  | 4   | 0   | 0   | 5   | 5.0  |
| VERMONT               | 11/12/17 | *  | 35   | 7-14    | .500  | 0-0     | .000  | 3-7      | .429  | 2   | 8     | 10   | 6.5 | 2   | 2  | 2   | 1   | 0   | 17  | 11.0 |
| vs #4/3 Kansas        | 11/14/17 | *  | 24   | 0-3     | .000  | 0-0     | .000  | 2-2      | 1.000 | 0   | 2     | 2    | 5.0 | 3   | 3  | 4   | 4   | 0   | 2   | 8.0  |
| ETSU                  | 11/17/17 | *  | 29   | 6-8     | .750  | 0-0     | .000  | 0-5      | .000  | 5   | 3     | 8    | 5.8 | 5   | 4  | 6   | 1   | 0   | 12  | 9.0  |
| TROY                  | 11/20/17 | *  | 22   | 2-4     | .500  | 0-0     | .000  | 0-0      | .000  | 3   | 5     | 8    | 6.2 | 3   | 4  | 4   | 0   | 0   | 4   | 8.0  |
| FORT WAYNE            | 11/22/17 | *  | 25   | 2-5     | .400  | 0-1     | .000  | 3-8      | .375  | 1   | 2     | 3    | 5.7 | 1   | 0  | 0   | 0   | 0   | 7   | 7.8  |
| UIC                   | 11/26/17 | *  | 24   | 6-7     | .857  | 0-0     | .000  | 5-7      | .714  | 1   | 4     | 5    | 5.6 | 3   | 4  | 1   | 1   | 0   | 17  | 9.1  |
| HARVARD               | 12/2/17  | *  | 18   | 1-2     | .500  | 0-0     | .000  | 1-2      | .500  | 1   | 4     | 5    | 5.5 | 5   | 1  | 1   | 0   | 0   | 3   | 8.4  |
| vs Monmouth           | 12/9/17  | *  | 32   | 5-8     | .625  | 1-2     | .500  | 9-9      | 1.000 | 2   | 4     | 6    | 5.6 | 2   | 1  | 3   | 4   | 0   | 20  | 9.7  |
| RV/RV VIRGINIA TECH   | 12/16/17 | *  | 33   | 4-10    | .400  | 1-2     | .500  | 2-4      | .500  | 2   | 3     | 5    | 5.5 | 1   | 5  | 2   | 1   | 1   | 11  | 9.8  |
| vs UCLA               | 12/23/17 | *  | 27   | 3-8     | .375  | 0-1     | .000  | 3-3      | 1.000 | 3   | 1     | 4    | 5.4 | 0   | 1  | 0   | 1   | 1   | 9   | 9.7  |
| RV/RV LOUISVILLE      | 12/29/17 | *  | 31   | 5-10    | .500  | 0-1     | .000  | 6-6      | 1.000 | 2   | 5     | 7    | 5.5 | 1   | 2  | 2   | 1   | 0   | 16  | 10.3 |
| GEORGIA               | 12/31/17 | *  | 15   | 2-5     | .400  | 0-1     | .000  | 3-6      | .500  | 1   | 1     | 2    | 5.2 | 5   | 1  | 0   | 2   | 1   | 7   | 10.0 |
| at LSU                | 1/3/18   | *  | 36   | 8-11    | .727  | 0-1     | .000  | 2-4      | .500  | 3   | 3     | 6    | 5.3 | 3   | 2  | 1   | 2   | 0   | 18  | 10.6 |
| at #23/22 Tennessee   | 1/6/18   | *  | 23   | 6-8     | .750  | 0-1     | .000  | 1-3      | .333  | 0   | 3     | 3    | 5.1 | 1   | 1  | 2   | 2   | 3   | 13  | 10.7 |
| RV/RV TEXAS A&M       | 1/9/18   | *  | 32   | 5-11    | .455  | 1-2     | .500  | 5-10     | .500  | 1   | 3     | 4    | 5.1 | 4   | 3  | 0   | 0   | 2   | 16  | 11.1 |
| at Vanderbilt         | 1/13/18  | *  | 38   | 2-4     | .500  | 1-1     | 1.000 | 5-8      | .625  | 3   | 5     | 8    | 5.2 | 2   | 2  | 4   | 0   | 0   | 10  | 11.0 |
| at South Carolina     | 1/16/18  | *  | 33   | 2-3     | .667  | 0-1     | .000  | 6-10     | .600  | 0   | 2     | 2    | 5.1 | 4   | 2  | 2   | 0   | 2   | 10  | 10.9 |
| FLORIDA               | 1/20/18  | *  | 28   | 3-10    | .300  | 0-1     | .000  | 0-0      | .000  | 3   | 4     | 7    | 5.2 | 1   | 0  | 1   | 1   | 1   | 6   | 10.7 |
| MISSISSIPPI STATE     | 1/23/18  | *  | 31   | 6-10    | .600  | 0-2     | .000  | 10-14    | .714  | 2   | 4     | 6    | 5.2 | 2   | 2  | 2   | 2   | 3   | 22  | 11.3 |
| at #7/7 West Virginia | 1/27/18  | *  | 11   | 1-3     | .333  | 0-0     | .000  | 0-0      | .000  | 1   | 1     | 2    | 5.0 | 3   | 0  | 2   | 1   | 0   | 2   | 10.8 |
| VANDERBILT            | 1/30/18  |    | 33   | 2-6     | .333  | 0-0     | .000  | 2-2      | 1.000 | 1   | 4     | 5    | 5.0 | 2   | 3  | 1   | 0   | 2   | 6   | 10.6 |
| at Mizzou             | 2/3/18   | *  | 30   | 2-8     | .250  | 0-2     | .000  | 0-1      | .000  | 3   | 4     | 7    | 5.1 | 3   | 1  | 1   | 0   | 1   | 4   | 10.3 |
| #15/14 TENNESSEE      | 2/6/18   | *  | 17   | 0-3     | .000  | 0-1     | .000  | 4-4      | 1.000 | 1   | 2     | 3    | 5.0 | 4   | 0  | 2   | 1   | 0   | 4   | 10.0 |
| at Texas A&M          | 02/10/18 | *  | 22   | 1-6     | .167  | 0-0     | .000  | 3-7      | .429  | 2   | 6     | 8    | 5.2 | 1   | 1  | 2   | 1   | 0   | 5   | 9.8  |
| at #10/11 Auburn      | 02/14/18 |    | 27   | 4-9     | .444  | 0-0     | .000  | 5-6      | .833  | 1   | 4     | 5    | 5.2 | 4   | 0  | 1   | 1   | 0   | 13  | 10.0 |
| RV/RV ALABAMA         | 2/17/18  |    | 28   | 5-9     | .556  | 0-0     | .000  | 6-9      | .667  | 2   | 3     | 5    | 5.1 | 2   | 1  | 5   | 0   | 0   | 16  | 10.2 |
| at RV/RV Arkansas     | 02/20/18 |    | 31   | 6-10    | .600  | 0-0     | .000  | 1-1      | 1.000 | 2   | 8     | 10   | 5.3 | 3   | 3  | 3   | 2   | 2   | 13  | 10.3 |
| RV/NR MIZZOU          | 02/24/18 |    | 29   | 3-6     | .500  | 0-0     | .000  | 6-9      | .667  | 2   | 3     | 5    | 5.3 | 3   | 2  | 1   | 0   | 0   | 12  | 10.3 |
| OLE MISS              | 02/28/18 |    | 20   | 4-6     | .667  | 0-0     | .000  | 2-4      | .500  | 2   | 3     | 5    | 5.3 | 2   | 0  | 1   | 1   | 1   | 10  | 10.3 |
| at RV/RV Florida      | 3/3/18   |    | 23   | 5-9     | .556  | 0-0     | .000  | 3-5      | .600  | 3   | 4     | 7    | 5.4 | 4   | 0  | 2   | 0   | 1   | 13  | 10.4 |
| vs Georgia            | 3/9/18   | *  | 35   | 8-12    | .667  | 0-0     | .000  | 2-4      | .500  | 2   | 5     | 7    | 5.4 | 2   | 1  | 2   | 0   | 1   | 18  | 10.7 |
| vs Alabama            | 3/10/18  | *  | 37   | 4-7     | .571  | 1-1     | 1.000 | 5-8      | .625  | 0   | 8     | 8    | 5.5 | 1   | 1  | 0   | 0   | 0   | 14  | 10.8 |
| vs #13/12 Tennessee   | 3/11/18  | *  | 23   | 0-2     | .000  | 0-0     | .000  | 5-7      | .714  | 0   | 5     | 5    | 5.5 | 4   | 0  | 1   | 0   | 1   | 5   | 10.6 |
| vs RV/RV Davidson     | 03/15/18 | *  | 25   | 5-8     | .625  | 0-0     | .000  | 1-2      | .500  | 0   | 3     | 3    | 5.4 | 5   | 0  | 2   | 0   | 0   | 11  | 10.6 |
| vs RV/RV Buffalo      | 03/17/18 | *  | 26   | 4-7     | .571  | 0-0     | .000  | 4-5      | .800  | 3   | 4     | 7    | 5.4 | 3   | 2  | 2   | 0   | 2   | 12  | 10.6 |
| vs RV/RV Kansas State | 3/22/18  | *  | 40   | 5-7     | .714  | 0-0     | .000  | 8-20     | .400  | 6   | 9     | 15   | 5.7 | 4   | 0  | 2   | 1   | 3   | 18  | 10.8 |
| Totals                | ·        | 30 | 1012 | 135-260 | .519  | 5-21    | .238  | 126-208  | .606  | 67  | 144   | 211  | 5.7 | 100 | 57 | 71  | 31  | 28  | 401 | 10.8 |

|                |              |                | Superlatives |
|----------------|--------------|----------------|--------------|
|                | Season Stats | Career         | Stats        |
| 10+ points     | 23           | 10+ points     | 23           |
| 20+ points     | 2            | 20+ points     | 2            |
| 3+ blocks      | 2            | 3+ blocks      | 2            |
| 3+ assists     | 8            | 3+ assists     | 8            |
| 10+ rebounds   | 3            | 10+ rebounds   | 3            |
| Double-doubles | 3            | Double-doubles | 3            |
| Dunks          | 40           | Dunks          | 40           |

|         | Career Statistics |           |         |      |         |      |         |      |                 |       |     |    |     |     |     |      |
|---------|-------------------|-----------|---------|------|---------|------|---------|------|-----------------|-------|-----|----|-----|-----|-----|------|
| Year    | GP-GS             | Min-Avg   | FG-FGA  | Pct  | 3FG-FGA | Pct  | FT-FTA  | Pct  | Off-Def-Tot-Avg | PF-FO | Ast | TO | Blk | Stl | Pts | Avg  |
| 2017-18 | 37-30             | 1012-27.4 | 135-260 | .519 | 5-21    | .238 | 126-208 | .696 | 67-144-211-5.7  | 100-4 | 57  | 71 | 31  | 28  | 401 | 10.8 |
| TOTAL   | 37-30             | 1012-27.4 | 135-260 | .519 | 5-21    | .238 | 126-208 | .696 | 67-144-211-5.7  | 100-4 | 57  | 71 | 31  | 28  | 401 | 10.8 |

#### Season Averages

| Games played:          | 37   |
|------------------------|------|
| Minutes/game:          | 27.4 |
| Points/game:           | 10.8 |
| FG Pct:                | 51.9 |
| 3FG Pct:               | 23.8 |
| FT Pct:                | 60.6 |
| Rebounds/game:         | 5.7  |
| Assists/game:          | 1.5  |
| Turnovers/game:        | 1.9  |
| Assist/turnover ratio: | 0.8  |
| Steals/game:           | 0.8  |
| Blocks/game:           | 0.8  |
|                        |      |

#### **Season Highs**

| Points       | 22, vs. MISSISSIPPI STATE (01/23/18)     |
|--------------|--|
| FG Made      | 8, 2x, last vs. Georgia (03/09/18)       |
| FG Attempts  | 14, vs. VERMONT (11/12/17)               |
| 3FG Made     | 1, 5x, last vs. Alabama (03/10/18)       |
| 3FG Attempts |  |
| FT Made      | 10, vs. MISSISSIPPI STATE (01/23/18)     |
| FT Attempts  | 20, vs. Kansas State (03/22/18)          |
| Rebounds     | 15, vs. Kansas State (03/22/18)          |
| Assists      | 5, vs. VIRGINIA TECH (12/16/17)          |
| Steals       | .3, 3x, last vs. Kansas State (03/22/18) |
| Blocks4      | , twice, last vs. Monmouth (12/09/17)    |
| Minutes      | 40, vs. Kansas State (03/22/18)          |

#### **Career Highs**

| Points       | 22, vs. MISSISSIPPI STATE (01/23/18)    |
|--------------|---|
| FG Made      | 8, 2x, last vs. Georgia (03/09/18)      |
| FG Attempts  | 14, vs. VERMONT (11/12/17)              |
| 3FG Made     | 1, 5x, last vs. Alabama (03/10/18)      |
| 3FG Attempts |   |
| FT Made      | 10, vs. MISSISSIPPI STATE (01/23/18)    |
| FT Attempts  | 20, vs. Kansas State (03/22/18)         |
| Rebounds     | 15, vs. Kansas State (03/22/18)         |
| Assists      | 5, vs. VIRGINIA TECH (12/16/17)         |
| Steals       | 3, 3x, last vs. Kansas State (03/22/18) |
| Blocks       | I, twice, last vs. Monmouth (12/09/17)  |
| Minutes      | 40, vs. Kansas State (03/22/18)         |
|              |   |



## Dillon Pulliam

RS-Junior • G • 6-3 • 195 lbs • Cynthiana, Ky. Transylvania University • Computer Engineering



**Bio Blast** 

- Graduating in May with bachelor's degrees in computer engineering and computer science
- Has been admitted to Carnegie Mellon's master's program. He will begin pursuing a degree in electrical and computer engineering starting in the fall of 2018
- Owns a 4.0 cumulative grade-point average
- Named the male scholar-athlete of the year at the annual CATSPY awards
- Three-time SEC Academic Honor Roll member
- Frequent member on the Dean's List
- Appeared in 11 career games, including five in 2017-18
- Made his first two appearances of the season in consecutive games at the end of November, against Fort Wayne and UIC
- Sat out the 2015-16 season due to NCAA transfer rules
- Played his freshman season at Transylvania University where he averaged 4.8 points and 3.4 rebounds per game
- Took a mission trip to Belize during summer 2016 with Sports Reach

|                       |          |       |        |      | _       |      |         |      |     |        |     |     |    |    |     |     |     |     |     |
|-----------------------|----------|-------|--------|------|---------|------|---------|------|-----|--------|-----|-----|----|----|-----|-----|-----|-----|-----|
|                       |          |       |        |      |         |      |         |      |     |        |     | G   | ar | ne | :-E | 3y  | -G  | an  | ne  |
|                       |          |       | Tota   |      | 3-Poin  | ters | Free th | rows |     | Rebour | nds |     |    |    |     |     |     |     |     |
| Opponent              | Date o   | s min | fg-fga | pct  | 3fg-fga | pct  | ft-fta  | pct  | off | def    | tot | avo | pf | а  | t/o | blk | stl | pts | avo |
| UTAH VALLEY           | 11/10/17 | dnp   |        | -    | -       | -    | -       | -    | -   | -      | -   | -   | -  | -  | -   | -   | -   | -   | -   |
| VERMONT               | 11/12/17 | dnp   | -      | -    | -       | -    | -       |      | -   | -      | -   | -   | -  | -  | -   | -   | -   | -   |     |
| vs #4/3 Kansas        | 11/14/17 | dnp   | -      | -    | -       | -    | -       |      | -   | -      | -   | -   | -  | -  | -   | -   | -   | -   | -   |
| ETSU                  | 11/17/17 | dnp   | -      | -    | -       | -    | -       | -    | -   | -      | -   | -   | -  | -  | -   | -   | -   |     |     |
| TROY                  | 11/20/17 | dnp   | -      | -    | -       | -    | -       | -    | -   |        |     |     | -  | -  | -   | -   | -   |     |     |
| FORT WAYNE            | 11/22/17 | 1     | 0-0    | .000 | 0-0     | .000 | 0-0     | .000 | 0   | 0      | 0   | 0.0 | 0  | 0  | 0   | 0   | 0   | 0   | 0.0 |
| UIC                   | 11/26/17 | 1     | 0-0    | .000 | 0-0     | .000 | 0-0     | .000 | 0   | 0      | 0   | 0.0 | 0  | 0  | 0   | 0   | 0   | 0   | 0.0 |
| HARVARD               | 12/2/17  | dnp   | -      | -    | -       |      | -       |      | -   | -      | -   | -   | -  | -  | -   | -   | -   |     |     |
| vs Monmouth           | 12/9/17  | 0     | 0-0    | .000 | 0-0     | .000 | 0-0     | .000 | 0   | 0      | 0   | 0.0 | 0  | 0  | 0   | 0   | 0   | 0   | 0.0 |
| RV/RV VIRGINIA TECH   | 12/16/17 | dnp   | -      | -    | -       | -    | -       | -    | -   | -      | -   | -   | -  | -  | -   | -   | -   | -   | -   |
| vs UCLA               | 12/23/17 | dnp   | -      | -    | -       | -    | -       | -    |     |        | -   | -   | -  |    |     |     | -   | -   | -   |
| RV/RV LOUISVILLE      | 12/29/17 | 1     | 0-0    | .000 | 0-0     | .000 | 0-0     | .000 | 0   | 0      | 0   | 0.0 | 0  | 0  | 0   | 0   | 0   | 0   | 0.0 |
| GEORGIA               | 12/31/17 | dnp   | -      | -    | -       | -    | -       | -    | -   |        | -   | -   | -  | -  | -   | -   | -   | -   | -   |
| at LSU                | 1/3/18   | dnp   | -      | -    | -       | -    | -       |      | -   | -      | -   | -   | -  | -  | -   | -   | -   | -   |     |
| at #23/22 Tennessee   | 1/6/18   | dnp   | -      | -    | -       | -    | -       | -    | -   |        |     |     | -  | -  | -   | -   | -   |     |     |
| RV/RV TEXAS A&M       | 1/9/18   | dnp   | -      | -    | -       | -    | -       |      | -   | -      | -   | -   | -  | -  | -   | -   | -   | -   |     |
| at Vanderbilt         | 1/13/18  | dnp   | -      | -    | -       | -    | -       | -    | -   |        |     |     | -  | -  | -   | -   | -   |     |     |
| at South Carolina     | 1/16/18  | dnp   | -      | -    | -       | -    | -       |      | -   | -      | -   | -   | -  | -  | -   | -   | -   | -   |     |
| FLORIDA               | 1/20/18  | dnp   | -      | -    | -       | -    | -       |      | -   | -      | -   | -   | -  | -  | -   | -   | -   | -   | -   |
| MISSISSIPPI STATE     | 1/23/18  | dnp   | -      | -    | -       | -    | -       |      | -   | -      | -   | -   | -  | -  | -   | -   | -   | -   |     |
| at #7/7 West Virginia | 1/27/18  | dnp   | -      | -    | -       | -    | -       | -    | -   |        |     |     | -  | -  | -   | -   | -   |     |     |
| VANDERBILT            | 1/30/18  | dnp   | -      | -    | -       | -    | -       |      | -   | -      | -   | -   | -  | -  | -   | -   | -   | -   |     |
| at Mizzou             | 2/3/18   | dnp   | -      | -    | -       | -    | -       | -    | -   |        |     |     | -  | -  | -   | -   | -   |     |     |
| #15/14 TENNESSEE      | 2/6/18   | dnp   | -      | -    | -       | -    | -       | -    | -   | -      | -   | -   | -  | -  | -   | -   | -   |     |     |
| at Texas A&M          | 02/10/18 | dnp   | -      | -    | -       | -    | -       | -    | -   |        |     |     | -  | -  | -   | -   | -   | -   | -   |
| at #10/11 Auburn      | 02/14/18 | dnp   | -      | -    | -       | -    | -       | -    | -   |        | -   | -   | -  | -  | -   | -   | -   | -   | -   |
| RV/RV ALABAMA         | 2/17/18  | dnp   | -      | -    | -       | -    | -       | -    |     | -      | -   |     | -  | -  | -   | -   | -   |     |     |
| at RV/RV Arkansas     | 02/20/18 | dnp   | -      | -    | -       | -    | -       | -    | -   |        | -   | -   | -  | -  | -   | -   | -   | -   | -   |
| RV/NR MIZZOU          | 02/24/18 | dnp   | -      | -    | -       | -    | -       | -    | -   |        |     |     | -  | -  | -   | -   | -   |     |     |
| OLE MISS              | 02/28/18 | dnp   | -      | -    | -       | -    | -       | -    | -   |        | -   | -   | -  | -  | -   | -   | -   | -   | -   |
| at RV/RV Florida      | 3/3/18   | dnp   | -      | -    | -       | -    | -       | -    |     | -      | -   |     | -  | -  | -   | -   | -   |     |     |
| vs Georgia            | 3/9/18   | dnp   | -      | -    | -       | -    | -       | -    | -   |        | -   | -   | -  | -  | -   | -   | -   | -   | -   |
| vs Alabama            | 3/10/18  | dnp   | -      | -    | -       | -    | -       | -    | -   | -      | -   | -   | -  | -  | -   |     | -   | -   | -   |
| vs #13/12 Tennessee   | 3/11/18  | dnp   | -      | -    | -       | -    | -       | -    | -   | -      | -   | -   | -  | -  | -   | -   | -   | -   | -   |
| vs RV/RV Davidson     | 03/15/18 | dnp   | -      | -    | -       | -    | -       | -    | -   | -      | -   | -   | -  | -  | -   |     | -   | -   | -   |
| vs RV/RV Buffalo      | 03/17/18 | 0     | 0-0    | .000 | 0-0     | .000 | 0-0     | .000 | 0   | 0      | 0   | 0.0 | 0  | 0  | 0   | 0   | 0   | 0   | 0.0 |
| vs RV/RV Kansas State | 3/22/18  | dnp   | -      | -    | -       | -    | -       | -    | -   | -      | -   | -   | -  | -  | -   |     | -   | -   | -   |
| Totals                | (        | 3     | 0-0    | .000 | 0-0     | .000 | 0-0     | .000 | 0   | 0      | 0   | 0.0 | 0  | 0  | 0   | 0   | 0   | 0   | 0.0 |

| vs RV/RV Kansas State | 3/22/18 |      | dnp   |     |      |     |      |        |        |       |   |     |      |     |   |     |    |    |     |     |
|-----------------------|---------|------|-------|-----|------|-----|------|--------|--------|-------|---|-----|------|-----|---|-----|----|----|-----|-----|
| Totals                | 3/22/10 | 0    | 3     | 0-0 | .000 | 0-0 | .000 | 0-0    | .000   | 0     | 0 | 0   | 0.0  | -   | 0 | 0   | 0  | 0  | 0   | 0.0 |
| Totals                |         | U    | J     | 0-0 | .000 | 0-0 | .000 | 0-0    | .000   | U     | U | U   | 0.0  | U   | U | U   | U  | U  | U   | 0.0 |
|                       |         |      |       |     |      |     |      |        |        |       |   |     |      |     |   |     |    |    |     |     |
|                       |         |      |       |     |      |     |      |        |        |       |   |     |      |     |   |     |    |    |     |     |
|                       |         |      |       |     |      |     |      |        |        |       |   |     |      | c   |   | ne  | rl | at | ive | 96  |
|                       |         |      |       |     |      |     |      |        |        |       |   |     |      | -   | ш | y e |    | ut | IVE |     |
|                       | Seaso   | on S | Stats |     |      |     |      |        |        |       | С | are | er S | tat | S |     |    |    |     |     |
| 10+ points            |         |      |       | -   |      |     | 1    | L0+ p  | oints  |       |   |     |      |     |   | -   |    |    |     |     |
| 20+ points            |         |      |       | -   |      |     | 2    | 20+ p  | oints  |       |   |     |      |     |   | -   |    |    |     |     |
| 3+ assists            |         |      |       | -   |      |     | 3    | 3+ ass | sists  |       |   |     |      |     |   | -   |    |    |     |     |
| 3+ steals             |         |      |       | -   |      |     | 3    | 3+ ste | als    |       |   |     |      |     |   | -   |    |    |     |     |
| 10+ rebounds          |         |      |       | -   |      |     | :    | 10+ re | eboun  | ds    |   |     |      |     |   | _   |    |    |     |     |
| Double-doubles        |         |      |       | -   |      |     | 1    | Doub   | le-dou | ubles | s |     |      |     |   | -   |    |    |     |     |
| Dunks                 |         |      |       | _   |      |     |      | Dunk   | c      |       |   |     |      |     |   | _   |    |    |     |     |

|         | Career Statistics |         |        |      |         |      |        |      |                 |       |     |    |     |     |     |     |
|---------|-------------------|---------|--------|------|---------|------|--------|------|-----------------|-------|-----|----|-----|-----|-----|-----|
| Year    | GP-GS             | Min-Avg | FG-FGA | Pct  | 3FG-FGA | Pct  | FT-FTA | Pct  | Off-Def-Tot-Avg | PF-FO | Ast | TO | Blk | Stl | Pts | Avg |
| 2016-17 | 6-0               | 8-1.3   | 0-1    | .000 | 0-0     | .000 | 0-0    | .000 | 0-1-1-0.2       | 0-0   | 1   | 1  | 0   | 0   | 0   | 0.0 |
| 2017-18 | 5-0               | 3-0.6   | 0-0    | .000 | 0-0     | .000 | 0-0    | .000 | 0-0-0-0.0       | 0-0   | 0   | 0  | 0   | 0   | 0   | 0.0 |
| TOTAL   | 11-0              | 11-1.0  | 0-1    | .000 | 0-0     | .000 | 0-0    | .000 | 0-1-1-0.1       | 0-0   | 1   | 1  | 0   | 0   | 0   | 0.0 |

#### Season Averages

| Games played          | 5   |
|-----------------------|-----|
| Minutes/game          | 0.6 |
| Points/game           |     |
| FG Pct                |     |
| 3FG Pct               |     |
| FT Pct                |     |
| Rebounds/game         |     |
| Assists/game          |     |
| Turnovers/game        |     |
| Assist/turnover ratio |     |
| Steals/game           |     |
| Blocks/game           |     |
| . •                   |     |

#### **Season Highs**

| Points       |
|--------------|
| FG Made      |
| FG Attempts  |
| 3FG Made     |
| 3FG Attempts |
| FT Made      |
| FT Attempts  |
| Rebounds     |
| Assists      |
| Steals       |
| Blocks       |
| Minutes      |
|              |

#### **Career Highs**

| Points                    |                            |
|---------------------------|----------------------------|
| FG Made                   |                            |
| FG Attempts1,             | vs. Arizona St. (11/28/16) |
| 3FG Made                  |                            |
| 3FG Attempts              |                            |
| FT Made                   |                            |
| FT Attempts               |                            |
| Rebounds1, v              | vs. DUQUESNE (11/20/16)    |
| Assists                   | vs. DUQUESNE (11/20/16)    |
| Steals                    |                            |
| Blocks                    |                            |
| Minutes2, three times, la | st vs. TEXAS A&M (1/3/7)   |
|                           |                            |



## Wenyen Gabriel

Sophomore • F • 6-9 • 205 lbs • Manchester, N.H. Wilbraham & Monson Academy • Pre-Communication



**Bio Blast** 

| <ul> <li>Pronunciation: WHEN-</li> </ul> | yer |
|--|-----|
|--|-----|

- Declared for the NBA Draft but has not signed with an agent, opening up the possibility of a return. He has until May 30 to decide whether to stay in the NBA Draft or return to school
- Posted a double-double with 16 points and 12 rebounds vs. Buffalo in the second round of the NCAA Tournament for his first double-double of the season and the second of his career
- Made 17 of his last 30 3-point field goals (56.7 percent) to end the season
- Made the SEC All-Tournament Team after averaging 13.7 points, 4.7 rebounds and 1.7 blocked shots during the three games. Came up with a key offensive rebound and putback in the title game
- Tied his career high with 23 points (also vs. LSU on Feb. 7, 2017) vs. Alabama in the semifinals of the SEC Tournament after netting a career-high seven 3-pointers on seven attempts
- The 7-of-7 performance set UK school records and SEC Tournament records for most 3-pointers made without a miss
- His 87.5 field-goal percentage tied for the second-best mark in an SEC Tournament game in school history (minimum six attempts)
- Blocked a team-high 40 shots with four games of three swats or more
- Averaged 5.4 rebounds per game, tied for second on the team
- Grabbed a team-high 13 rebounds and tied for the team high with three blocks vs. Utah Valley
- Born in Khartoum, Sudan

|   | -                  |    |          |                |           |                    |             |                   |       |     |              |            |      |     |        |     |     |     |          |      |
|---|--------------------|----|----------|----------------|-----------|--------------------|-------------|-------------------|-------|-----|--------------|------------|------|-----|--------|-----|-----|-----|----------|------|
|   |                    |    |          |                |           |                    |             |                   |       |     |              |            | (    | Ga  | m      | e-  | В۱  | ı-C | iar      | ne   |
|   |                    |    |          | T .            |           | 0.0                |             | - "               |       |     | 0.1          |            |      |     |        | Ξ.  | -   | _   |          |      |
| Opponent                                  | Date               |    | min      | Tota<br>fg-fga | ai<br>pct | 3-Point<br>3fg-fga | iers<br>nct | Free th<br>ft-fta | rows  | off | Rebou<br>def | nas<br>tot | avo  | pf  |        | t/o | blk | stl | nto      | 0.10 |
| UTAH VALLEY                               | 11/10/17           | gs | 23       | 3-13           | .231      | 1-4                | .250        | 0-0               | .000  | 6   | 7            | 13         | 13.0 | 3   | a<br>3 | 0   | 3   | 1   | pts<br>7 | 7.0  |
| VERMONT                                   | 11/12/17           |    | 20       | 1-2            | .500      | 0-1                | .000        | 0-0               | .000  | 0   | 2            | 2          | 7.5  | 3   | 1      | 1   | 1   | 0   | 2        | 4.5  |
| vs #4/3 Kansas                            | 11/14/17           |    | 18       | 1-3            | .333      | 0-1                | .000        | 1-2               | .500  | 0   | 2            | 2          | 5.7  | 3   | ò      | 1   | i.  | 1   | 3        | 4.0  |
| ETSU                                      | 11/17/17           |    | 18       | 2-4            | .500      | 1-2                | .500        | 0-1               | .000  | 1   | 3            | 4          | 5.3  | 1   | 1      | 0   | 1   | 0   | 5        | 4.3  |
| TROY                                      | 11/20/17           |    | 27       | 3-5            | .600      | 1-2                | .500        | 5-6               | .833  | 1   | 5            | 6          | 5.4  | 2   | 1      | 1   | 2   | 0   | 12       | 5.8  |
| FORT WAYNE                                | 11/22/17           |    | 19       | 3-4            | .750      | 1-2                | .500        | 2-5               | .400  | 2   | 8            | 10         | 6.2  | 1   | 1      | 4   | 0   | 1   | 9        | 6.3  |
| UIC                                       | 11/26/17           |    | 23       | 1-4            | .250      | 1-3                | .333        | 0-0               | .000  | 1   | 3            | 4          | 5.9  | 3   | 2      | 0   | 2   | 1   | 3        | 5.9  |
| HARVARD                                   | 12/2/17            |    | 22       | 1-3            | .333      | 0-0                | .000        | 3-4               | .750  | 0   | 2            | 2          | 5.4  | 1   | 0      | 1   | 2   | 3   | 5        | 5.8  |
| vs Monmouth                               | 12/9/17            |    | 23       | 3-5            | .600      | 1-3                | .333        | 1-3               | .333  | 1   | 3            | 4          | 5.2  | 3   | 0      | 0   | 3   | - 1 | 8        | 6.0  |
| RV/RV VIRGINIA TECH                       | 12/16/17           |    | 21       | 3-5            | .600      | 1-2                | .500        | 0-0               | .000  | 3   | 6            | 9          | 5.6  | 3   | 0      | 2   | 0   | - 1 | 7        | 6.1  |
| vs UCLA                                   | 12/23/17           |    | 26       | 6-10           | .600      | 3-4                | .750        | 1-2               | .500  | 6   | 0            | 6          | 5.6  | 3   | 0      | - 1 | - 1 | 2   | 16       | 7.0  |
| RV/RV LOUISVILLE                          | 12/29/17           |    | 23       | 1-2            | .500      | 1-1                | 1.000       | 0-0               | .000  | 2   | 5            | 7          | 5.8  | 2   | - 1    | 2   | 2   | 0   | 3        | 6.7  |
| GEORGIA                                   | 12/31/17           |    | 34       | 2-9            | .222      | 2-5                | .400        | 0-0               | .000  | 3   | 7            | 10         | 6.1  | 4   | 0      | 3   | - 1 | - 1 | 6        | 6.6  |
| at LSU                                    | 1/3/18             |    | 22       | 1-3            | .333      | 1-3                | .333        | 1-2               | .500  | - 1 | 3            | 4          | 5.9  | 3   | 1      | 0   | 0   | 3   | 4        | 6.4  |
| at #23/22 Tennessee                       | 1/6/18             |    | 19       | 4-5            | .800      | 3-4                | .750        | 0-1               | .000  | 0   | 1            | 1          | 5.6  | 5   | 1      | 1   | 0   | - 1 | 11       | 6.7  |
| RV/RV TEXAS A&M                           | 1/9/18             |    | 32       | 1-5            | .200      | 1-4                | .250        | 0-0               | .000  | 0   | 3            | 3          | 5.4  | 4   | 0      | 3   | 0   | - 1 | 3        | 6.5  |
| at Vanderbilt                             | 1/13/18            |    | 29       | 3-8            | .375      | 0-4                | .000        | 1-4               | .250  | 2   | 7            | 9          | 5.6  | 2   | 1      | 1   | 2   | - 1 | 7        | 6.5  |
| at South Carolina                         | 1/16/18            |    | 15       | 1-1            | 1.000     | 0-0                | .000        | 1-1               | 1.000 | 1   | 5            | 6          | 5.7  | 5   | 0      | 1   | - 1 | 0   | 3        | 6.3  |
| FLORIDA                                   | 1/20/18            |    | 19       | 4-6            | .667      | 1-3                | .333        | 1-1               | 1.000 | 1   | 6            | 7          | 5.7  | 3   | 0      | 2   | 0   | 0   | 10       | 6.5  |
| MISSISSIPPI STATE                         | 1/23/18            |    | 19       | 3-6            | .500      | 1-2                | .500        | 0-0               | .000  | 3   | 3            | 6          | 5.8  | 4   | 0      | 0   | 0   | 0   | 7        | 6.6  |
| at #7/7 West Virginia                     | 1/27/18            |    | 28       | 1-7            | .143      | 0-4                | .000        | 4-4               | 1.000 | 5   | 4            | 9          | 5.9  | 3   | 3      | 0   | 3   | 0   | 6        | 6.5  |
| VANDERBILT                                | 1/30/18            | *  | 31       | 0-2            | .000      | 0-2                | .000        | 0-0               | .000  | 2   | 4            | 6          | 5.9  | 3   | 0      | 2   | 0   | 1   | 0        | 6.2  |
| at Mizzou                                 | 2/3/18             |    | 18       | 3-8            | .375      | 1-5                | .200        | 1-2               | .500  | 0   | 1            | 1          | 5.7  | 4   | 0      | 1   | 1   | 1   | 8        | 6.3  |
| #15/14 TENNESSEE                          | 2/6/18             |    | 19       | 1-1            | 1.000     | 1-1                | 1.000       | 1-2               | .500  | 0   | 1            | 1          | 5.5  | 4   | 0      | 2   | - 1 | 0   | 4        | 6.2  |
| at Texas A&M                              | 02/10/18           |    | 18       | 1-5            | .200      | 0-1                | .000        | 0-0               | .000  | 3   | 3            | 6          | 5.5  | 5   | 0      | 0   | 1   | 1   | 2        | 6.0  |
| at #10/11 Auburn                          | 02/14/18           | *  | 30       | 4-8            | .500      | 0-4                | .000        | 0-1               | .000  | 0   | 2            | 2          | 5.4  | 3   | 1      | 1   | 0   | 0   | 8        | 6.1  |
| RV/RV ALABAMA                             | 2/17/18            | *  | 18       | 2-6            | .333      | 1-4                | .250        | 0-2               | .000  | 1   | 6            | 7          | 5.4  | 4   | 0      | 4   | 1   | - 1 | 5        | 6.1  |
| at RV/RV Arkansas                         | 02/20/18           |    | 15       | 2-6            | .333      | 1-2                | .500        | 0-0               | .000  | 2   | 0            | 2          | 5.3  | 3   | 1      | 0   | 2   | 1   | 5        | 6.0  |
| RV/NR MIZZOU                              | 02/24/18           |    | 15       | 1-4            | .250      | 1-3                | .333        | 0-0               | .000  | 3   | 2            | 5          | 5.3  | 2   | 0      | 2   | 1   | 0   | 3        | 5.9  |
| OLE MISS                                  | 02/28/18           | *  | 23       | 5-8            | .625      | 2-4                | .500        | 3-3               | 1.000 | 2   | 4            | 6          | 5.3  | 4   | 2      | 0   | 0   | 1   | 15       | 6.2  |
| at RV/RV Florida                          | 3/3/18             | _  | 22       | 1-4            | .250      | 1-3                | .333        | 0-0               | .000  | 1   | 3            | 4          | 5.3  | 0   | 0      | 2   | 0   | 0   | 3        | 6.1  |
| vs Georgia                                | 3/9/18             |    | 27<br>25 | 2-4<br>7-8     | .500      | 2-4<br>7-7         | .500        | 0-0<br>2-2        | .000  | 2   | 4            | 6          | 5.3  | 4   | 1      | 1   | 0   | 0   | 6<br>23  | 6.1  |
| vs Alabama<br>vs #13/12 Tennessee         | 3/10/18<br>3/11/18 |    | 25       | 7-8<br>4-6     | .875      | 2-4                | 1.000       | 2-2               | 1.000 | 0   | 2            | 6          | 5.2  | 2   | 0      | 0   | 3   | 1   | 12       | 6.8  |
|   |                    |    | 28<br>25 |                |           |                    | .000        | 1-2               | .500  | 0   | 5            | 5          | 5.2  |     | 0      | 1   | 0   | 0   | 12       |      |
| vs RV/RV Davidson<br>vs RV/RV Buffalo     | 03/15/18           |    | 33       | 0-1<br>5-11    | .000      | 0-1<br>3-5         | .600        | 3-3               | 1.000 | 5   | 7            | 12         | 5.2  | 2   | 0      | 0   | 2   | 1   | 16       | 6.6  |
| vs RV/RV Buffalo<br>vs RV/RV Kansas State | 3/22/18            |    | 33<br>27 | 5-11<br>1-5    | .455      | 3-5<br>0-2         | .000        | 3-3<br>1-1        | 1.000 | 2   | 1            | 12         | 5.4  | 4   | 0      | 0   | 1   | 1   | 16       | 6.8  |
| Totals                                    | 3/22/18            | 7  | 854      | 87-197         | .442      | 42-106             | .396        | 35-56             | .625  | 65  | 133          | 198        |      | 113 | 21     | 41  | 40  | 30  | 251      | 6.8  |
| TOTALS                                    |                    | 1  | 004      | 07-197         | .442      | 42-100             | .390        | JJ-50             | .025  | 00  | 133          | 198        | 5.4  | 113 | 21     | 41  | 40  | JU  | 201      | 0.8  |

|                |              |                | Superlatives |
|----------------|--------------|----------------|--------------|
|                |              |                |              |
| ;              | Season Stats | Career Stats   |              |
| 10+ points     | 8            | 10+ points     | 15           |
| 20+ points     | 1            | 20+ points     | 2            |
| 3+ blocks      | 4            | 3+ blocks      | 7            |
| 3+ steals      | 3            | 3+ steals      | 4            |
| 10+ rebounds   | 4            | 10+ rebounds   | 6            |
| Double-doubles | 1            | Double-doubles | 2            |
| Dunks          | 7            | Dunks          | 12           |
|                |              | 1              |              |

|         |       |           |         |      |         |      | Career | Statis | tics            |       |     |    |     |     |     |     |
|---------|-------|-----------|---------|------|---------|------|--------|--------|-----------------|-------|-----|----|-----|-----|-----|-----|
| Year    | GP-GS | Min-Avg   | FG-FGA  | Pct  | 3FG-FGA | Pct  | FT-FTA | Pct    | Off-Def-Tot-Avg | PF-FO | Ast | TO | Blk | Stl | Pts | Avg |
| 2016-17 | 38-23 | 676-17.8  | 60-148  | .405 | 20-63   | .317 | 34-55  | .618   | 61-123-184-4.8  | 91-2  | 26  | 29 | 34  | 11  | 174 | 4.6 |
| 2017-18 | 37-7  | 854-23.1  | 87-197  | .442 | 42-106  | .396 | 35-56  | .625   | 65-133-198-5.4  | 113-4 | 21  | 41 | 40  | 30  | 251 | 6.8 |
| TOTAL   | 75-30 | 1530-20.4 | 147-345 | .426 | 62-169  | .367 | 69-111 | .622   | 126-256-382-5.1 | 204-6 | 47  | 70 | 75  | 41  | 425 | 5.7 |

# Season Averages Games played: 37 Minutes/game: 23.1 Points/game: 6.8 FG Pct: 44.2

| Guilles played:        |      |
|------------------------|------|
| Minutes/game:          | 23.1 |
| Points/game:           | 6.8  |
| FG Pct:                | 44.2 |
| 3FG Pct:               | 39.6 |
| FT Pct:                | 62.5 |
| Rebounds/game:         | 5.4  |
| Assists/game:          | 0.6  |
| Turnovers/game:        | 1.1  |
| Assist/turnover ratio: | 0.5  |
| Steals/game:           | 0.8  |
| Blocks/game:           | 1.1  |
|                        |      |

#### Season Highs

| Points          | 23, vs. Alabama (03/10/18)         |
|-----------------|------------------------------------|
| FG Made         | 7, vs. Alabama (03/10/18))         |
| FG Attempts     | .13, vs. UTAH VALLEY (11/10/17)    |
| 3FG Made        | 7, vs. Alabama (03/10/18)          |
| 3FG Attempts    | 7, vs. Alabama (03/10/18)          |
| FT Made         | 5, vs. TROY (11/20/17)             |
| FT Attempts     | 6, vs. TROY (11/20/17)             |
| Rebounds        | .13, vs. UTAH VALLEY (11/10/17)    |
| Assists3, twice | , last at West Virginia (01/27/18) |
| Steals 3, 3     | 3x, last vs. Tennessee (03/11/18)  |
| Blocks 3        | 3, 4x, last vs. Alabama (03/10/18) |
| Minutes         | 34, vs. GEORGIA (12/31/17)         |

#### Career Highs

| Points       | 23, 2x, last vs. Alabama (03/10/18)  |
|--------------|--------------------------------------|
| FG Made      | 7, 2x, last vs. Alabama (03/10/18)   |
| FG Attempts  | 13, vs. UTAH VALLEY (11/10/17)       |
| 3FG Made     | 7, vs. Alabama (03/10/18)            |
| 3FG Attempts | 8 vs. SOUTH CAROLINA (1/21/17)       |
| FT Made      | 6, twice, last vs. LSU (2/7/17)      |
| FT Attempts  | 7, vs. LSU (2/7/17)                  |
| Rebounds     | 16, vs. AUBURN (1/14/17)             |
| Assists      | 6, vs. CLEVELAND STATE (11/23/16)    |
| Steals       | 3, 4x, last vs. Tennessee (01/11/18) |
| Blocks       | 3, 7x, last vs. Alabama (03/10/18)   |
| Minutes      | 34, vs. GEORGIA (12/31/17)           |
|              |                                      |

#### **GAME ONE #5/4 KENTUCKY 73, UTAH VALLEY 63**

Official Basketball Box Score -- Game Totals -- Final Statistics Utah Valley vs Kentucky 11/10/17 7:00 pm at Rupp Arena - Lexington, KY

|    |                         |     | Total    | 3-Ptr    |        | Re    | boun  | nds  |     |    |    |    |     |     |        |
|----|-------------------------|-----|----------|----------|--------|-------|-------|------|-----|----|----|----|-----|-----|--------|
| •• | Player                  |     | FG-FGA   | FG-FGA   | FT-FTA | Off   | Def   | Tot  | PF  | TP | A  | TO | Blk | Stl | Min    |
| 00 | Manyang, Akolda         | С   | 3-4      | 0-0      | 0-3    | 3     | 4     | 7    | 3   | 6  | 1  | 2  | 5   | 0   | 23     |
| 02 | Toolson, Jake           | q   | 3-9      | 1-1      | 4-4    | 1     | 2     | 3    | 3   | 11 | 2  | 2  | 0   | 2   | 22     |
| 03 | Randolph, Brandon       | g   | 4-7      | 1-2      | 1-2    | 1     | 1     | 2    | 2   | 10 | 7  | 4  | 0   | 2   | 35     |
| 11 | Toolson, Conner         | g   | 3-11     | 2-9      | 2-2    | 0     | 2     | 2    | 4   | 10 | 1  | 2  | 0   | 1   | 34     |
| 25 | Ogbe, Kenneth           | g   | 4-10     | 1-4      | 3-5    | 2     | 5     | 7    | 2   | 12 | 0  | 3  | 1   | 0   | 35     |
| 01 | Calvert, Cory           |     | 0-0      | 0-0      | 0-0    | 0     | 0     | 0    | 0   | 0  | 0  | 1  | 0   | 0   | 1      |
| 10 | Nakwaasah, Ben          |     | 1-5      | 0-1      | 2-2    | 1     | 1     | 2    | 4   | 4  | 1  | 2  | 0   | 1   | 20     |
| 12 | Tahvanainen, Joonas     |     | 0-0      | 0-0      | 0-0    | 0     | 0     | 0    | 0   | 0  | 0  | 0  | 0   | 0   | 5      |
| 22 | Neilson, Isaac          |     | 5-10     | 0-1      | 0-0    | 3     | 5     | 8    | 2   | 10 | 0  | 1  | 2   | 2   | 25     |
|    | Team                    |     |          |          |        | 5     | 3     | 8    |     |    |    | 3  |     |     |        |
|    | Totals                  |     | 23-56    | 5-18     | 12-18  | 16    | 23    | 39   | 20  | 63 | 12 | 20 | 8   | 8   | 200    |
| FC | % 1st Half: 12-30 40.0% | 2nc | half: 11 | -26 42.3 | 1% Gar | ne: : | 23-56 | 5 41 | .1% |    |    |    |     |     | Deadba |

8FG % 1st Half: 2-8 25.0% 2nd half: 3-10 30.0% Game: 5-18 27.8% FT % 1st Half: 8-8 100.0 2nd half: 4-10 40.0% Game: 12-18 66.7%

Total 3-Pr Rebounds | Rebounds | Total 3-Pr | Rebounds | Total 3-Pr | Rebounds | Total 3-Pr | To ee Player 04 Richards, Nick

FG % 1st Half: 7-34 20.6% 2nd half: 19-32 59.4% Game: 26-66 39.4% 3FG % 1st Half: 2-8 25.0% 2nd half: 3-7 42.9% Game: 5-15 33.3% FT% 1st Half: 9-11 81.8% 2nd half: 7-12 58.3% Game: 16-23 69.6%

Score by periods

Last FG - UTVALLEY 2nd-00:18, UK 2nd-01:24. Largest lead - UTVALLEY by 12 2nd-19:26, UK by 14 2nd-06:25. UTVALLEY led for 17:08. UK led for 20:04. Game was tied for 02:48.

| In Off 2nd Fast | Points Paint T/O Chance Break Bench UTVALLE 34 16 8 6 14 UK 34 23 10 20 15

## **GAME FOUR**

ETSU 61 • 1-2

|    |                             |   | Total    | 3-Ptr     |        | Re  | bour | ıds |     |    |    |    |     |     |          |
|----|-----------------------------|---|----------|-----------|--------|-----|------|-----|-----|----|----|----|-----|-----|----------|
|    | Player                      | I | FG-FGA   | FG-FGA    | FT-FTA | Off | Def  | Tot | PF  | TP | A  | то | Blk | Stl | Min      |
| 02 | Burrell, David              |   | 5-15     | 1-6       | 0-0    | 4   | 1    | 5   | 2   | 11 | 1  | 2  | 1   | 0   | 29       |
| 33 | Armus, Mladen               | 1 | 1-2      | 0-0       | 2-4    | 7   | 2    | 9   | 2   | 4  | 1  | 1  | 1   | 1   | 23       |
| 01 | Bradford, Desonta           | d | 2-11     | 0-4       | 2-2    | 2   | 2    | 4   | 1   | 6  | 6  | 5  | 0   | 2   | 38       |
| 11 | Payne, Devontavius          | ì | 2-12     | 2-9       | 0-0    | 1   | 0    | 1   | 3   | 6  | 1  | 3  | 0   | 0   | 20       |
| 12 | McCloud, Jalan              | , | 1-6      | 1-4       | 1-2    | 1   | 1    | 2   | 2   | 4  | 2  | 2  | 0   | 1   | 18       |
| 00 | Obi-Rapu, Kanayo            | 1 | 2-7      | 1-3       | 2-2    | 1   | 0    | 1   | 2   | 7  | 0  | 0  | 0   | 0   | 15       |
| 03 | Hodges, Bo                  | 1 | 0-0      | 0-0       | 0-0    | 0   | 1    | 1   | 1   | 0  | 0  | 1  | 0   | 1   | 5        |
| 04 | Williams, Jason             | 1 | 0-0      | 0-0       | 0-0    | 0   | 0    | 0   | 0   | 0  | 0  | 1  | 0   | 0   |          |
| 05 | Jurkin, Peter               | 1 | 7-8      | 1-1       | 2-2    | 0   | 7    | 7   | 4   | 17 | 0  | 0  | 0   | 0   | 25       |
| 20 | Harrison, James             | 1 | 0-3      | 0-0       | 0-2    | 0   | 0    | 0   | 0   | 0  | 0  | 0  | 0   | 0   | 4        |
| 24 | Long, Jermaine              | 1 | 2-4      | 2-4       | 0-0    | 0   | 3    | 3   | 2   | 6  | 3  | 1  | 0   | 3   | 20       |
|    | Team                        | 1 |          |           |        | 3   | 1    | 4   |     |    |    |    |     |     |          |
|    | Totals                      | 1 | 22-68    | 8-31      | 9-14   | 19  | 18   | 37  | 19  | 61 | 14 | 16 | 2   | 8   | 200      |
| -  | 96 1st Half: 12-32 37 5% 2r |   | half: 10 | :-36 27 8 |        | ne: |      |     | 4%  |    |    |    |     |     | headhall |
|    |                             |   |          | 13 15 4   |        |     | 8-31 |     | 8%  |    |    |    |     |     | sbounds  |
| F  | F % 1st Half: 0-0 0.0% 2r   | × | half: 9  | 14 64.3   | % Gar  | ne: | 9-14 | 64  | .3% |    |    |    |     |     | 2,2      |
|    |                             |   |          |           |        |     |      |     |     |    |    |    |     |     |          |
| Ke | ntucky 78 • 3-1             |   |          |           |        |     |      |     |     |    |    |    |     |     |          |
|    |                             |   | Total    | 3-Ptr     |        |     | bour |     |     |    |    |    |     |     |          |
| ** | Player                      |   |          | FG-FGA    |        |     |      |     |     | TP |    |    | Blk |     |          |
| 04 | Richards, Nick              |   | 1-1      | 0-0       | 0-1    | 0   | 3    | 3   | 3   | 2  | 0  | 0  | 0   | 0   | 11       |
| 05 | Knox, Kevin                 | ı | 6-13     | 4-7       | 1-4    | 0   | 10   | 10  |     | 17 | 2  | 6  | 1   | 0   | 34       |
| 25 | Washington, PJ              | 1 | 6-8      | 0-0       | 0-5    | 5   | 3    | 8   | 5   | 12 | 4  | 6  | 1   | 0   | 29       |
| 00 | Green, Quade                | ı | 9-13     | 3-5       | 0-1    | 0   | 0    | 0   | 1   | 21 | 3  | 3  | 0   | 1   | 26       |
| 03 | Diallo, Hamidou             |   | 3-7      | 0-1       | 1-2    | 0   | 4    | 4   | 2   | 7  | 0  | 2  | 1   | 1   | 27       |
| 01 | Killeya-Jones, Sacha        | 1 | 2-6      | 0-0       | 0-0    | 6   | 2    | 8   | 3   | 4  | 1  | 3  | 3   | 2   | 25       |
|    |                             |   |          |           |        |     |      |     |     |    |    |    |     |     |          |

#7/4 KENTUCKY 78, ETSU 61

Officials: Doug Shows, Don Daily, Gerald Williams
Technical fouls: ETSU-None. Kentucky-None.

Last FG - ETSU 2nd-00:32, UK 2nd-01:15. Largest lead - ETSU by 10 1st-12:18, UK by 22 2nd-01:15. ETSU led for 14:26. UK led for 25:10. Game was tied for 00:24.

#### **GAME SEVEN #8/8 KENTUCKY 107, UIC 73**

Official Basketball Box Score -- Game Totals -- Final Statistics UIC vs Kentucky 11/26/17 6:00 pm at Rupp Arena - Lexington, KY

| UI  | C 73 • 2-3, 0-0        |     |         |                                |        |     |                        |     |                      |    |   |    |     |     |                        |
|-----|------------------------|-----|---------|--------------------------------|--------|-----|------------------------|-----|----------------------|----|---|----|-----|-----|------------------------|
|     |                        |     | Total   | 3-Ptr                          |        | Rel | boun                   | ds  |                      |    |   |    |     |     |                        |
|     | Player                 |     | FG-FGA  | FG-FGA                         | FT-FTA | Off | Def                    | Tot | PF                   | TP | Α | TO | Blk | Sti | Min                    |
| 10  | Dixson, Dikembe        | f   | 4-12    | 0-3                            | 6-10   | 0   | 2                      | 2   | 3                    | 14 | 1 | 3  | 0   | 0   | 31                     |
| 13  | Blount, Jordan         | f   | 0-0     | 0-0                            | 0-0    | 0   | 0                      | 0   | 5                    | 0  | 0 | 5  | 1   | 0   | 13                     |
| 21  | Odiase, Tai            | f   | 6-11    | 0-0                            | 3-5    | 5   | 3                      | 8   | 1                    | 15 | 1 | 1  | 3   | 1   | 34                     |
| 00  | Matthews, Dominique    | 9   | 5-12    | 2-5                            | 0-0    | 2   | 0                      | 2   | 3                    | 12 | 1 | 3  | 0   | 1   | 20                     |
| 04  | Ferguson, Tarkus       | g   | 0-4     | 0-2                            | 0-0    | 1   | 1                      | 2   | 0                    | 0  | 2 | 0  | 0   | 2   | 12                     |
| 01  | Ottey, Marcus          |     | 2-10    | 1-3                            | 0-0    | 1   | 2                      | 3   | 5                    | 5  | 0 | 3  | 1   | 0   | 21                     |
| 02  | Diggins, Michael       |     | 0-2     | 0-1                            | 0-0    | 0   | 1                      | 1   | 1                    | 0  | 1 | 1  | 0   | 1   | 14                     |
| 03  | Wiley, Jacob           |     | 0-0     | 0-0                            | 0-0    | 0   | 1                      | 1   | 0                    | 0  | 0 | 0  | 0   | 0   | 3                      |
| 15  | Boahen, Godwin         |     | 6-9     | 2-4                            | 3-5    | 1   | 3                      | 4   | 0                    | 17 | 1 | 3  | 0   | 2   | 27                     |
| 32  | Robinson, Clint        |     | 3-4     | 0-0                            | 4-4    | 3   | 3                      | 6   | 4                    | 10 | 0 | 0  | 1   | 0   | 25                     |
| _   | Team                   |     |         |                                |        | 2   | 2                      | 4   |                      |    |   | 2  |     |     |                        |
|     | Totals                 |     | 26-64   | 5-18                           | 16-24  | 15  | 18                     | 33  | 22                   | 73 | 7 | 21 | 6   | 7   | 200                    |
| 3FC | % 1st Half: 3-11 27.3% | 2nc | half: 2 | -35 40.0<br>-7 28.6<br>14 57.1 | % Gan  | 161 | 26-64<br>5-18<br>16-24 | 27  | 1.6%<br>1.8%<br>i.7% |    |   |    |     |     | Deadba<br>sebouni<br>4 |

FG % 1st Half: 20-30 66.7% 2nd half: 22-33 66.7% Game: 42-63 66.7% 3FG % 1st Half: 1-5 20.0% 2nd half: 3-7 42.9% Game: 4-12 33.3% FT % 1st Half: 11-14 78.6% 2nd half: 8-14 57.1% Game: 19-28 67.9%

Score by periods
UIC
Kephuri In Off 2nd Fast
Points Paint T/O Chance Break Bench
USC 34 13 14 8 32 Last FG - UIC 2nd-00:14, UK 2nd-00:51. Largest lead - UIC by 1 1st-19:31, UK by 38 2nd-04:10. UIC led for 00:20. UK led for 39:30. Game was tied for 00:10.

#### **GAME TWO #5/4 KENTUCKY 73, VERMONT 69**

Official Basketball Box Score — Game Totals -- Final Statistics Vermont vs Kentucky 11/12/17 3:30 pm at Rupp Arena - Lexington, KY

Vermont 69 • 0-1 Total 3-Ptr Personnel Pers Player
Lamb, Anthony
Henson, Payton
Bell-Haynes, Trae
Duncan, Ernie
Duncan, Ereret
Nash, Skyler
Ward, Gam
Urquhart, Drew
Team
Totals FG % list Half: 10-31 32.3% 2nd half: 16-27 59.3% Game: 26-58 44.8% 3FG % list Half: 3-13 23.1% 2nd half: 7-16 43.8% Game: 10-29 34.5% FT % list Half: 1-2 50.0% 2nd half: 6-11 54.5% Game: 7-13 53.8%

Total 3-Per Rebounds | Total 9 | Tot ## Player 04 Richards, Nick

FG % 1st Half: 14-31 45.2% 2nd half: 12-25 48.0% Game: 26-56 46.4% 3FG % 1st Half: 1-5 20.0% 2nd half: 2-4 50.0% Game: 3-9 33.3% FT % 1st Half: 7-9 77.8% 2nd half: 11-14 78.6% Game: 18-23 78.3%

re by periods 1st 2nd Total mont 24 45 69 tucky 36 37 73 Score by periods

| In Off 2nd Fast | Points | Paint | T/O | Chance Break | Bench | VERMON | 26 | 7 | 4 | 2 | 16 | UK | 32 | 9 | 10 | 10 | 12 | Last FG - VERMONT 2nd-01:42, UK 2nd-03:13. Largest lead - VERMONT by 2 1st-19:13, UK by 14 2nd-19:51. VERMONT led for 01:05. UK led for 37:03. Game, was tied for 01:51.

#### **GAME FIVE #8/8 KENTUCKY 70, TROY 62**

Official Basketball Box Score -- Game Totals -- Final Stat Troy vs Kentucky 11/20/17 8:00 pm at Rupp Arena - Lexington, KY

Trov 62 • 2-3, 0-0

|    | Player             |           | FG-FGA     | FG-FGA   | FT-FTA | Off   | Def ' | Γot | PF  | TP | Α | TO | Blk | Stl | Min     |
|----|--------------------|-----------|------------|----------|--------|-------|-------|-----|-----|----|---|----|-----|-----|---------|
| 23 | Varnado, Jordon    | f         | 7-15       | 0-4      | 1-2    | 1     | 5     | 6   | 3   | 15 | 2 | 0  | 1   | 1   | 32      |
| 24 | Hopkins, Shawn     | f         | 0-2        | 0-1      | 0-0    | 1     | 1     | 2   | 2   | 0  | 0 | 0  | 0   | 0   | 15      |
| 30 | Hicks, Alex        | f         | 2-7        | 0-2      | 1-1    | 1     | 4     | 5   | 4   | 5  | 1 | 1  | 3   | 0   | 27      |
| 00 |                    | 9         | 4-14       | 2-9      | 5-7    | 0     | 2     | 2   | 3   | 15 | 2 | 0  | 0   | 1   | 30      |
| 03 | Person, Wesley     | 9         | 6-16       | 2-8      | 3-3    | 2     | 4     | 6   | 3   | 17 | 2 | 2  | 0   | 1   | 37      |
| 01 | Johnson, Javan     |           | 0-1        | 0-0      | 0-1    | 0     | 2     | 2   | 1   | 0  | 0 | 0  | 0   | 0   | 5       |
| 02 | Adams, Darian      |           | 0-2        | 0-1      | 0-0    | 0     | 1     | 1   | 1   | 0  | 1 | 1  | 0   | 1   | 15      |
| 04 |                    |           | 0-2        | 0-2      | 0-0    | 0     | 2     | 2   | 1   | 0  | 0 | 0  | 0   | 0   | 16      |
| 05 | Burnett, Malik     |           | 0-0        | 0-0      | 0-0    | 0     | 0     | 0   | 0   | 0  | 0 | 0  | 0   | 0   | 0+      |
| 11 | Miller, B.J.       |           | 4-5        | 0-0      | 2-2    | 0     | 2     | 2   | 2   | 10 | 1 | 2  | 1   | 1   | 23      |
|    | Team               |           |            |          |        | 1     | 1     | 2   |     |    |   |    |     |     |         |
| _  | Totals             |           | 23-64      | 4-27     | 12-16  | 6     | 24    | 30  | 20  | 62 | 9 | 6  | 5   | 5   | 200     |
| F  | G % 1st Half: 9-31 | 29.0% 2nd | i half: 14 | -33 42.4 | 1% Gan | ne: 2 | 23-64 | 35  | .9% |    |   |    |     |     | Deadbal |
|    | G % 1st Half: 1-14 |           |            | 13 23.1  |        |       | 4-27  |     | .8% |    |   |    |     | R   | tebound |
| 8  | T % 1st Half: 6-9  | 56.7% 2nd | i half: 6  | -7 85.7  | 1% Gan | ne: 1 | 12-16 | 75  | .0% |    |   |    |     |     | 1       |
| ĸ. | antucky 70 a 4-1   | 0-0       |            |          |        |       |       |     |     |    |   |    |     |     |         |

Total 3-PF Rebounds | From A TO Bik Sel | 7 | 7 | A TO Bik Sel | 7 | 7 | A TO Bik Sel | 7 | 7 | A TO Bik Sel | 7 | 7 | A TO Bik Sel | 7 | 7 | A TO Bik Sel | 7 | 7 | A TO Bik Sel | 7 | 7 | A TO Bik Sel | 7 | 7 | A TO Bik Sel | 7 | 7 | A TO Bik Sel | 7 | 7 | A TO Bik Sel | 7 | 7 | A TO Bik Sel | 7 | 7 | A TO Bik Sel | 7 | 7 | A TO Bik Sel | 7 | 7 | A TO Bik Sel | 7 | 7 | A TO Bik Sel | 7 | 7 | A TO Bik Sel | 7 # Player

or Richards, Nick

Knox, Kevin

S Washington, PJ

Green, Quade

Diallo, Hamidou

IXIIleya-Jones, Sacha

12 Calipari, Brad

14 Wyryard, Tal

15 Gabriel, Wenyen

Teaniel Team 0 1 1 1 1 26-59 3-9 15-23 15 38 53 16 70 13 16 2 3 200 FG % 1st Half: 16-37 43.2% 2nd half: 10-22 45.5% Game: 26-59 44.1% 3FG % 1st Half: 1-4 25.0% 2nd half: 2-5 40.0% Game: 3-9 33.3% FT % 1st Half: 8-13 61.5% 2nd half: 7-10 70.0% Game: 15-23 65.5%

Officials: Terry Oglesby, Garrick Shannon, Nate Green Technical fouls: Troy-None. Kentucky-None.

| In Off 2nd Fast | Points | Paint | T/O Chance Break Bench | TROY | 32 | 17 | 7 | 2 | 10 | UK | 30 | 10 | 11 | 8 | 20 |

#### **GAME EIGHT #7/7 KENTUCKY 79, HARVARD 70**

Official Basketball Box Score -- Game Totals -- Final Statistics Harvard vs Kentucky 12/2/17 3:30 pm at Rupp Arena - Lexington, KY

Total 3-Per | Resounds | Per | Total 3-Per | Resounds | Total 3-Per | Resounds | Total 4-Per | Total Team Totals 23-62 12-28 12-17 12 24 36 21 FG % 1st Half: 14-34 41.2% 2nd half: 9-28 32.1% Game: 23-62 37.1% 3FG % 1st Half: 7-17 41.2% 2nd half: 5-11 45.5% Game: 12-28 42.9% FT % 1st Half: 2-2 100.0 2nd half: 10-15 66.7% Game: 12-7 70.6%

Kentucky 79 • 7-1, 0-0 Total 3-Ptr | Sebounds | Total | Player

Richards, Nick

Knox, Kevin

Green, Quade

Diallo, Hamidou

Killeya-Jones, Sacha

Wynyard, Tai

Gilgous-Alexander

FG % 1st Half: 14-28 50.0% 2nd half: 12-28 42.9% Game: 26-56 46.4% 3FG % 1st Half: 2-9 22.2% 2nd half: 0-5 0.0% Game: 2-14 14.3% FT % 1st Half: 12-13 92.3% 2nd half: 13-17 76.5% Game: 25-30 83.3% Officials: Karl Hess, Todd Austin, Robert Felder Technical fouls: Harvard-None. Kentucky-Richards, Nick; TEAM. Attendance: 23832

Last FG - HARV 2nd-00:22, UK 2nd-02:31. Largest lead - HARV None, UK by 20 2nd-08:19. HARV led for 00:00. UK led for 38:59. Game was tied for 01:01.

In Off 2nd Fast
Points Paint T/O Chance Break Bench
HARV 20 3 8 0 47
UK 42 24 8 15 26 Score tied - 2 times.

#### **GAME THREE** #4/3 KANSAS 65, #7/4 KENTUCKY 61

Official Basketball Box Score -- Game Totals -- Final Statistics Kentucky vs Kansas 11/14/17 8:30 pm at United Center Chicago, IL

|   |   |                             | Total  | 3-Ptr   |  |                                | oun   |   |  |   |                            |                  |                     |               |  |
|---|---|-----------------------------|--|---|--|--------------------------------|---|---|--|---|----------------------------|------------------|---------------------|---------------|--|
| ••  | Player  |                             | FG-FGA   | FG-FGA  | FT-FTA   | Off                            | Def   | Tot   | PF   | TP  | A                          | TO               | Blk                 | Stl           | Min  |
| 25  | Washington, PJ  | f                           | 0-3  | 0-0   | 2-2  | 0                              | 2   | 2   | 3  | 2   | 3                          | 4                | 4                   | 0             | 24   |
| 4   | Richards, Nick  | f                           | 1-4  | 0-0   | 0-0  | 2                              | 7   | 9   | 3  | 2   | 0                          | 3                | 1                   | 0             | 13   |
| 5   | Knox, Kevin   | f                           | 8-13   | 3-6   | 1-2  | 2                              | 1 3   | 7   | 0  | 20  | 0                          | 1                | 1                   | 2             | 37   |
| 0   | Green, Quade  | 9                           | 2-7  | 0-2   | 2-2  | 0                              | 1   | 1   | 1  | 6   | 2                          | 0                | 0                   | 0             | 21   |
| 3   | Diallo, Hamidou   | g                           | 4-11   | 0-3   | 6-7  | 2                              | 3   | 5   | 3  | 14  | 4                          | 3                | 0                   | 1             | 30   |
| 1   | Killeya-Jones, Sacha  |                             | 4-6  | 0-0   | 0-3  | 4                              | 5   | 9   | 3  | 8   | 2                          | 0                | 3                   | 0             | 23   |
| 14  | Wynyard, Tai  |                             | 0-1  | 0-0   | 0-0  | 0                              | 0   | 0   | 1  | 0   | 0                          | 0                | 0                   | 0             | 7  |
| 22  | Gilgeous-Alexander  |                             | 3-7  | 0-1   | 0-0  | 0                              | 4   | 4   | 3  | 6   | 3                          | 6                | 0                   | 3             | 27   |
| 32  | Gabriel, Wenyen   |                             | 1-3  | 0-1   | 1-2  | 0                              | 2   | 2   | 3  | 3   | 0                          | 1                | 1                   | 1             | 18   |
|   | Team  |                             |  |   |  | 0                              | 0   | 0   |  |   |                            |                  |                     |               |  |
|   | Totals  |                             | 23-55  |   |  |                                |   |   |  |   |                            |                  |                     |               |  |
| 3F0   | 6 % 1st Half: 11-25 44.0%<br>6 % 1st Half: 3-7 42.9%  | 2nc                         | i half: 12<br>I half: 0  | -30 40.0  | % Gan  | ne: 2                          | 3-13  | 23  | .8%  | 61  | 14                         | 18               | 10                  |               | 200<br>Deadball<br>ebounds                   |
| 3F0   | 6 % 1st Half: 11-25 44.0%   | 2nc                         | i half: 12<br>i half: 0<br>i half: 4   | -30 40.0<br>-6 0.0<br>-8 50.0                                     | % Gan  | ne: 2<br>ne: 1                 | 3-55<br>3-13<br>2-18  | 41<br>23<br>66                                  | .8%  | 61  | 14                         | 18               | 10                  | - 1           | Deadball                                     |
| F<br>Ka   | 6 % 1st Half: 11-25 44.0%<br>6 % 1st Half: 3-7 42.9%<br>f % 1st Half: 8-10 80.0%<br>nsas 65 • 2-0   | 2nc                         | half: 12<br>half: 0<br>half: 4   | -30 40.0<br>-6 0.0<br>-8 50.0                                     | % Gan<br>% Gan<br>% Gan  | ne: 2<br>ne: 1<br>ne: 1        | 3-55<br>3-13<br>2-18  | 41<br>23<br>66<br>ds                            | .8%<br>.1%<br>.7%  |   |                            |                  |                     | R             | Deadball<br>ebounds<br>4,2                   |
| Ka  | 6 % 1st Half: 11-25 44.0%<br>6 % 1st Half: 3-7 42.9%<br>f % 1st Half: 8-10 80.0%<br>nsas 65 • 2-0   | 2nd<br>2nd                  | half: 12<br>half: 0<br>half: 4<br>Total<br>FG-FGA                                | -30 40.0<br>-6 0.0<br>-8 50.0<br>3-Ptr<br>FG-FGA                  | % Gan<br>% Gan<br>% Gan  | ne: 2<br>ne: 1<br>ne: 1        | 3-55<br>3-13<br>2-18<br>ooun<br>Def                               | 41<br>23<br>66<br>ds<br>Tot                     | .8%<br>.1%<br>.7%  | TP  | A                          | то               | Blk                 | Sti           | Deadball<br>ebounds<br>4,2<br>Min            |
| 3F0<br>F<br>Ka                                  | 5 % 1st Half: 11-25 44.0%<br>5 % 1st Half: 3-7 42.9%<br>6 % 1st Half: 8-10 80.0%<br>nsas 65 • 2-0<br>Player<br>Azubulke, Udoka  | 2nd<br>2nd                  | half: 12<br>half: 0<br>half: 4<br>Total<br>FG-FGA<br>5-5                         | 3-Ptr<br>FG-FGA   | % Gan<br>% Gan<br>% Gan<br>FT-FTA  | ne: 2<br>ne: 1<br>ne: 1        | 3-55<br>3-13<br>2-18<br>boun<br>Def                               | 41<br>23<br>66<br>ds<br>Tot<br>8                | .8%<br>.1%<br>.7%  | TP 13                                     | A 1                        | TO 1             | Blk 2               | Sti 0         | Min<br>34                                    |
| 3F0<br>F<br>Ka<br>35                            | 96 1st Half: 11-25 44.0%<br>96 1st Half: 3-7 42.9%<br>F % 1st Half: 8-10 80.0%<br>nsas 65 • 2-0<br>Player<br>Azubulke, Udoka<br>Mykhaliluk, Svi   | 2nd<br>2nd                  | half: 12<br>half: 0<br>half: 4<br>Total<br>FG-FGA<br>5-5<br>7-18                 | 3-Ptr<br>FG-FGA<br>0-0<br>3-10                                    | % Gan<br>% Gan<br>% Gan<br>FT-FTA<br>3-8<br>0-1  | Ret Off 5                      | 3-55<br>3-13<br>2-18<br>boun<br>Def<br>3                          | 41<br>23<br>66<br>ds<br>Tot<br>8                | .8%<br>.7%<br>PF<br>3<br>2                                   | TP 13 17                                  | A<br>1<br>3                | TO 1 1           | Bik 2 0             | Sti<br>0      | Min<br>34<br>32                              |
| 3F0<br>F<br>35<br>10                            | 96 1st Half: 11-25 44,0% 96 1st Half: 3-7 42,9% 196 1st Half: 8-10 80.0% nsas 65 • 2-0  Player Azubuike, Udoka Mykhalliuk, Svi Newman, Malik  | 2nc<br>2nc<br>2nc           | Total<br>FG-FGA<br>5-5<br>7-18<br>4-14   | 3-Ptr<br>FG-FGA<br>0-0<br>3-10<br>2-6                             | % Gan<br>% Gan<br>% Gan<br>76 Gan<br>76 Gan<br>76 Gan<br>77 Gan<br>78 Gan<br>78 Gan<br>78 Gan<br>78 Gan<br>78 Gan  | Ret<br>Off                     | 3-55<br>3-13<br>2-18<br>coun<br>Def<br>3<br>2                     | 41<br>23<br>66<br>ds<br>Tot<br>8<br>3           | .8%<br>.1%<br>.7%<br>PF<br>3<br>2                            | TP<br>13<br>17<br>12                      | A<br>1<br>3<br>2           | TO 1 1 1 1 1     | Blk 2 0 0           | Sti<br>0<br>1 | Min<br>34<br>32<br>33                        |
| 3F0<br>F<br>35<br>10<br>14<br>2                 | 9% 1st Half: 11-25 44,0% 9% 1st Half: 3-7 42,9% 19% 1st Half: 8-10 80.0%  nsas 65 • 2-0  Player Azubuike, Udoka Mykhalliuk, Svi Newman, Malik Vick, Lagerald  | 2nd<br>2nd<br>c<br>g        | half: 12<br>half: 0<br>half: 4<br>Total<br>FG-FGA<br>5-5<br>7-18<br>4-14<br>4-13 | 3-Ptr<br>FG-FGA<br>0-0<br>3-10<br>2-6<br>1-4                      | % Gan<br>% Gan<br>% Gan<br>% Gan<br>2-2<br>0-0   | Ret<br>Off<br>5<br>1           | 3-55<br>3-13<br>2-18<br>coun<br>Def<br>3<br>2<br>8<br>2           | 41<br>23<br>66<br>ds<br>Tot<br>8<br>3<br>9      | .8%<br>.1%<br>.7%<br>PF<br>3<br>2<br>3<br>2                  | TP<br>13<br>17<br>12<br>9                 | A 1 3 2 5                  | TO 1 1 1 1 1 1 1 | Blk 2 0 0 0 0       | Sti 0 1 3 3 3 | Min 34 32 33 37                              |
| 3F0<br>F<br>Ka<br>35<br>10<br>14<br>2<br>4      | % 1st Half: 11-25 44.0% % 1st Half: 3-7 42.9% (% 1st Half: 8-10 80.0%  nsas 65 • 2-0  Player  Azubuike, Udoka Mykhalliuk, Svi Newman, Malik Vick, Lagerald Graham, Devonte'   | 2nc<br>2nc<br>2nc           | Total FG-FGA 5-5 7-18 4-14 4-13 3-14   | 3-Ptr<br>FG-FGA<br>0-0<br>3-10<br>2-6<br>1-4<br>1-6               | FT-FTA<br>3-8<br>0-1<br>2-2<br>0-0<br>4-5  | Ret<br>Off<br>5<br>1<br>4<br>2 | 3-55<br>3-13<br>2-18<br>0oun<br>Def<br>3<br>2<br>8<br>2           | 41<br>23<br>66<br>ds<br>Tot<br>8<br>3<br>9<br>6 | .8%<br>.1%<br>.7%<br>PF<br>3<br>2<br>3<br>2                  | TP<br>13<br>17<br>12<br>9                 | 1<br>3<br>2<br>5           | TO 1 1 1 1 5     | Blk 2 0 0 0 0 0     | Stl 0 1 3 3 2 | Min 34 32 33 37 39                           |
| 3F0<br>F<br>Ka<br>35<br>10<br>14<br>2<br>4<br>0 | % 1st Half: 11-25 44.0%<br>% 1st Half: 3-7 42.9%<br>% 1st Half: 8-10 80.0%<br>nsas 65 • 2-0<br>Player<br>Azubuike, Udoka<br>Mykhailiuk, Svi<br>Newman, Malik<br>Vick, Lagerald<br>Graham, Devonte'<br>Garrett, Marcus                     | 2nd<br>2nd<br>2nd<br>9<br>9 | Total<br>FG-FGA<br>5-5<br>7-18<br>4-14<br>4-13<br>3-14<br>1-3                    | 3-Ptr<br>FG-FGA<br>0-0<br>3-10<br>2-6<br>1-4<br>1-6<br>1-2        | 6 Gan<br>6 Gan<br>76 Gan<br>76 Gan<br>77 Gan<br>78 G | Ret<br>Off<br>5<br>1<br>4<br>2 | 3-55<br>3-13<br>2-18<br>0oun<br>Def<br>3<br>2<br>8<br>2<br>1      | ds<br>Tot<br>8<br>3<br>9<br>6<br>3              | .8%<br>.1%<br>.7%<br>PF<br>3<br>2<br>3<br>2                  | TP<br>13<br>17<br>12<br>9<br>11<br>3      | A<br>1<br>3<br>2<br>5<br>5 | TO 1 1 1 1 5 2   | Blk 2 0 0 0 0 0 0 0 | Sti 0 1 3 3 3 | Min<br>34<br>32<br>33<br>37<br>39            |
| 3F0<br>F<br>Ka<br>35<br>10<br>14<br>2<br>4      | % 1st Half: 11-25 44.0%<br>% 1st Half: 3-7 42.9%<br>N 1st Half: 8-10 80.0%<br>nsas 65 • 2-0<br>Player<br>Azubuike, Udoka<br>Mykhalliuk, Svi<br>Newman, Malik<br>Vick, Lagerald<br>Graham, Devonte'<br>Garrett, Marcus<br>Lightfoot, Mitch | 2nd<br>2nd<br>2nd<br>9<br>9 | Total FG-FGA 5-5 7-18 4-14 4-13 3-14   | 3-Ptr<br>FG-FGA<br>0-0<br>3-10<br>2-6<br>1-4<br>1-6               | FT-FTA<br>3-8<br>0-1<br>2-2<br>0-0<br>4-5  | Ret Off 5 1 1 4 2 1 0          | 3-55<br>3-13<br>2-18<br>0oun<br>Def<br>3<br>2<br>8<br>2<br>1<br>2 | ds<br>Tot<br>8<br>3<br>9<br>6<br>3<br>3<br>0    | .8%<br>.1%<br>.7%<br>PF<br>3<br>2<br>3<br>2                  | TP<br>13<br>17<br>12<br>9                 | 1<br>3<br>2<br>5           | TO 1 1 1 1 5     | Blk 2 0 0 0 0 0     | Stl 0 1 3 3 2 | Min 34 32 33 37 39                           |
| 3F0<br>F<br>Ka<br>35<br>10<br>14<br>2<br>4<br>0 | % 1st Half: 11-25 44.0%<br>% 1st Half: 3-7 42.9%<br>% 1st Half: 8-10 80.0%<br>nsas 65 • 2-0<br>Player<br>Azubuike, Udoka<br>Mykhailiuk, Svi<br>Newman, Malik<br>Vick, Lagerald<br>Graham, Devonte'<br>Garrett, Marcus                     | 2nd<br>2nd<br>2nd<br>9<br>9 | Total<br>FG-FGA<br>5-5<br>7-18<br>4-14<br>4-13<br>3-14<br>1-3                    | 3-Ptr<br>FG-FGA<br>0-0<br>3-10<br>2-6<br>1-4<br>1-6<br>1-2<br>0-0 | 6 Gan<br>6 Gan<br>76 Gan<br>76 Gan<br>77 Gan<br>78 G | Ret<br>Off<br>5<br>1<br>4<br>2 | 3-55<br>3-13<br>2-18<br>0oun<br>Def<br>3<br>2<br>8<br>2<br>1      | ds<br>Tot<br>8<br>3<br>9<br>6<br>3              | .8%<br>.1%<br>.7%<br>.7%<br>.2<br>.2<br>.2<br>.2<br>.2<br>.1 | TP<br>13<br>17<br>12<br>9<br>11<br>3<br>0 | A<br>1<br>3<br>2<br>5<br>5 | TO 1 1 1 1 5 2   | Blk 2 0 0 0 0 0 0 0 | Stl 0 1 3 3 2 | Min<br>34<br>32<br>33<br>37<br>39<br>19<br>6 |

FG % 1st Half: 13-38 34.2% 2nd half: 11-30 36.7% Game: 24-68 35.3% 3FG % 1st Half: 4-15 26.7% 2nd half: 4-13 30.8% Game: 8-28 28.6% FT % 1st Half: 4-7 57.1% 2nd half: 5-9 55.6% Game: 9-16 56.3%

Score by periods | In Off 2nd Fast | Points | Paint T/O Chance Break Bench | UK 24 12 12 13 17 | KU 30 17 20 9 3 Score tied - 10 times. Lead changed - 12 times.

Last FG - UK 2nd-00:08, KU 2nd-02:10. Largest lead - UK by 2 2nd-17:52, KU by 11 1st-14:08. UK led for 04:10. KU led for 31:00. Game was tied for 04:50.

#### **GAME SIX #8/8 KENTUCKY 86, FORT WAYNE 67**

Official Basketball Box Score -- Game Totals -- Final Statistics Fort Wayne vs Kentucky 11/22/17 8:00 pm at Rupp Arena - Lexington, KY

Fort Wayne 67 • 3-2, 0-0

|  |  | Total  | 3-Ptr  |  |   | ouni  |   |  |  |   |   |  |   |                |
|--|--|--|--|--|---|---|---|--|--|---|---|--|---|----------------|
| ••   | Player   | FG-FGA   | FG-FGA   | FT-FTA   | Off   | Def '   | Tot   | PF   | TP   | Α   | TO  | Blk  | Sti   | Mi             |
| 22   | Taylor, Xzavier  | 1-5  | 0-1  | 3-4  | 2   | 0   | 2   | 3  | 5  | 1   | 2   | 0  | 1   | 2              |
| 01   | Scott, Bryson  | 7-16   | 1-6  | 3-6  | 0   | 2   | 2   | 1  | 18   | 2   | 2   | 0  | 1   | 3              |
| 05   | Levitch, Jax   | 1-4  | 1-4  | 0-0  | 0   | 4   | 4   | 1  | 3  | 0   | 1   | 0  | 0   | 2              |
| 32   | Harrell, Kason   |  | 4-11   | 0-0  | 1   | 0   | 1   | 4  | 12   | 1   | 0   | 0  | 2   | 2              |
| 55   | Konchar, John  | 7-13   | 5-9  | 0-2  | 1   | 5   | 6   | 3  | 19   | 6   | 3   | 0  | 3   | 3              |
| 11   | Carl, Dylan  | 2-3  | 0-0  | 1-2  | 2   | 0   | 2   | 4  | 5  | 0   | 1   | 0  | 0   |                |
| 21   | King, Jordon   | 1-3  | 0-2  | 0-0  | 0   | 1   | 1   | 2  | 2  | 1   | 0   | 0  | 1   | 1              |
| 33   | Weir, Matt   | 1-4  | 1-4  | 0-0  | 0   | 1   | 1   | 1  | 3  | 2   | 1   | 0  | 0   | - 2            |
| 34   | Benford, Cameron   | 0-0  | 0-0  | 0-0  | 0   | 1   | 1   | 1  | 0  | 0   | 0   | 0  | 0   |                |
| 35   | Stevens, Jairus  | 0-0  | 0-0  | 0-0  | 0   | 0   | 0   | 0  | 0  | 0   | 0   | 0  | 0   |                |
|  | Team   |  |  |  | 1   | 0   | 1   |  |  |   |   |  |   |                |
|  | Totals   | 24-60  | 12-37  | 7-14   | 7   | 14  | 21  | 20   | 67   | 13  | 10  | 0  | 8   | 20             |
|  | 「% 1st Half: 5-6 83.3% 2:<br>ntucky 86 • 5-1, 0-0  | id half: 2   | !-8 25.0   | 1% Gan   | ne: :   | 7-14  | 50  | .0%  |  |   |   |  |   | 1,             |
|  |  |  |  |  |   |   |   |  |  |   |   |  |   |                |
|  |  | Total  | 3-Ptr  |  |   | ouni  | ds  |  |  |   |   |  |   |                |
|  | Player   |  | 3-Ptr<br>FG-FGA  | ET-FTA   |   |   |   | PF   | ТР   | А   | то  | Blk  | Sti   | Ьм             |
| ##   | Richards, Nick   | FG-FGA<br>9-10   | FG-FGA<br>0-0  | 7-7  | Off<br>5  | Def   | Tot<br>15   | 4  | 25   | 1   | - 1   | 2  | 0   | -              |
|  |  | FG-FGA<br>9-10   | FG-FGA   |  | Off   | 10<br>2   | Tot<br>15<br>2  |  | 25<br>11   |   |   |  |   | -              |
| 04   | Richards, Nick<br>Knox, Kevin<br>Washington, PJ  | 9-10<br>4-10<br>2-5  | FG-FGA<br>0-0  | 7-7<br>2-2<br>3-8  | 0ff<br>0<br>1   | 10<br>2<br>2  | 15<br>2<br>3  | 1 1  | 25<br>11<br>7  | 3 0   | 1 0   | 0  | 0   | 14 11 14       |
| 04<br>05   | Richards, Nick<br>Knox, Kevin<br>Washington, PJ<br>Green, Quade  | 9-10<br>4-10<br>2-5  | FG-FGA<br>0-0<br>1-3   | 7-7<br>2-2   | 0<br>0<br>1<br>2  | 10<br>2<br>2<br>2   | 15<br>2<br>3<br>4   | 4<br>1<br>1  | 25<br>11<br>7<br>11  | 1<br>3<br>0<br>5                                    | 1 0 3   | 0 0  | 0 0   | Tale I ala     |
| 04<br>05<br>25   | Richards, Nick<br>Knox, Kevin<br>Washington, PJ<br>Green, Quade<br>Diallo, Hamidou   | 9-10<br>4-10<br>2-5<br>5-6<br>3-7  | 0-0<br>1-3<br>0-1<br>1-1<br>2-3  | 7-7<br>2-2<br>3-8<br>0-0<br>0-0  | 0<br>0<br>1<br>2<br>0   | 10<br>2<br>2<br>2<br>2                                    | Tot<br>15<br>2<br>3<br>4  | 4<br>1<br>1<br>1<br>4  | 25<br>11<br>7<br>11<br>8                                     | 1<br>3<br>0<br>5<br>3                               | 1 0 3 2   | 0<br>0<br>0<br>0                               | 0 0 0 1   | 14 17 14 14 14 |
| 04<br>05<br>25<br>00<br>03   | Richards, Nick<br>Knox, Kevin<br>Washington, PJ<br>Green, Quade<br>Diallo, Hamidou<br>Killeya-Jones, Sacha   | 9-10<br>4-10<br>2-5<br>5-6<br>3-7<br>2-4   | 0-0<br>1-3<br>0-1<br>1-1<br>2-3<br>0-0   | 7-7<br>2-2<br>3-8<br>0-0<br>0-0  | Off<br>5<br>0<br>1<br>2<br>0                                    | Def 10 2 2 2 4 4 2  | Tot<br>15<br>2<br>3<br>4<br>4<br>3  | 4<br>1<br>1<br>4<br>2  | 25<br>11<br>7<br>11<br>8<br>4                                | 1<br>3<br>0<br>5<br>3                               | 1<br>0<br>3<br>2                                    | 0<br>0<br>0<br>0                               | 0 0 0 0 1 0   | 14 17 14 14 14 |
| 04<br>05<br>25<br>00<br>03   | Richards, Nick<br>Knox, Kevin<br>Washinqton, P3<br>Green, Quade<br>Diallo, Hamidou<br>Killeya-Jones, Sacha<br>David, Jonny   | FG-FGA<br>9-10<br>4-10<br>2-5<br>5-6<br>3-7<br>2-4<br>0-0                                      | FG-FGA<br>0-0<br>1-3<br>0-1<br>1-1<br>2-3<br>0-0<br>0-0                                    | 7-7<br>2-2<br>3-8<br>0-0<br>0-0<br>0-0   | 0 1 2 0 1 0   | 10<br>2<br>2<br>2<br>2<br>4<br>2                          | Tot<br>15<br>2<br>3<br>4<br>4<br>4<br>3<br>0  | 4<br>1<br>1<br>4<br>2<br>0                                     | 25<br>11<br>7<br>11<br>8<br>4<br>0                           | 1<br>3<br>0<br>5<br>3<br>0<br>0                     | 1<br>0<br>3<br>2<br>1<br>0                          | 0<br>0<br>0<br>0<br>1                          | 0 0 0 1 0 0 0                                       | M              |
| 04<br>05<br>25<br>00<br>03   | Richards, Nick<br>Knox, Kevin<br>Washinqton, PJ<br>Green, Quade<br>Diallo, Hamidou<br>Killeya-Jones, Sacha<br>David, Jonny<br>Calipari, Brad   | FG-FGA<br>9-10<br>4-10<br>2-5<br>5-6<br>3-7<br>2-4<br>0-0<br>0-1                               | FG-FGA<br>0-0<br>1-3<br>0-1<br>1-1<br>2-3<br>0-0<br>0-0<br>0-1                             | 7-7<br>2-2<br>3-8<br>0-0<br>0-0<br>0-0<br>0-0                                    | 0ff<br>0<br>1<br>2<br>0<br>1<br>0<br>0                          | 10<br>2<br>2<br>2<br>2<br>4<br>2<br>0                     | Tot<br>15<br>2<br>3<br>4<br>4<br>4<br>3<br>0  | 4<br>1<br>1<br>4<br>2<br>0                                     | 25<br>11<br>7<br>11<br>8<br>4<br>0                           | 1<br>3<br>0<br>5<br>3<br>0<br>0<br>0                | 1<br>0<br>3<br>2<br>1<br>0                          | 0<br>0<br>0<br>0<br>1<br>0                     | 0<br>0<br>0<br>0<br>1<br>0<br>0                     | 14 17 14 14 14 |
| 04<br>05<br>25<br>00<br>03<br>01<br>10<br>12                         | Richards, Nick<br>Knox, Kevin<br>Washinqton, PJ<br>Green, Quade<br>Diallo, Hamidou<br>Killeya-Jones, Sacha<br>David, Jonny<br>Calipari, Brad<br>Wynyard, Tai   | FG-FGA<br>9-10<br>4-10<br>2-5<br>5-6<br>3-7<br>2-4<br>0-0<br>0-1<br>0-0                        | FG-FGA<br>0-0<br>1-3<br>0-1<br>1-1<br>2-3<br>0-0<br>0-0<br>0-1<br>0-0                      | 7-7<br>2-2<br>3-8<br>0-0<br>0-0<br>0-0<br>0-0<br>0-0                             | 0 1 2 0 1 0 0 0 0   | 10<br>2<br>2<br>2<br>2<br>4<br>2<br>0<br>0                | Tot<br>15<br>2<br>3<br>4<br>4<br>3<br>0<br>0  | 4<br>1<br>1<br>4<br>2<br>0<br>0                                | 25<br>11<br>7<br>11<br>8<br>4<br>0<br>0                      | 1<br>3<br>0<br>5<br>3<br>0<br>0<br>0                | 1<br>0<br>3<br>2<br>1<br>0<br>1                     | 2<br>0<br>0<br>0<br>0<br>1<br>0<br>0           | 0<br>0<br>0<br>0<br>1<br>0<br>0                     | 1              |
| 04<br>05<br>25<br>00<br>03<br>01<br>10<br>12<br>14<br>22             | Richards, Nick<br>Knox, Kevin<br>Washinqton, PJ<br>Green, Quade<br>Diallo, Hamidou<br>Killeya-Jones, Sacha<br>David, Jonny<br>Calipari, Brad<br>Wynyard, Tai<br>Gilgeous-Alexander   | FG-FGA<br>9-10<br>4-10<br>5-5<br>5-6<br>3-7<br>2-4<br>0-0<br>0-1<br>0-0<br>5-8                 | FG-FGA<br>0-0<br>1-3<br>0-1<br>1-1<br>2-3<br>0-0<br>0-0<br>0-1<br>0-0<br>0-0               | 7-7<br>2-2<br>3-8<br>0-0<br>0-0<br>0-0<br>0-0<br>0-0<br>0-0<br>1-2               | 0 1 2 0 1 0 0 0 1 1   | Def 10 2 2 2 4 2 0 0 0 2                                  | 15<br>2<br>3<br>4<br>4<br>3<br>0<br>0<br>0<br>3   | 4<br>1<br>1<br>4<br>2<br>0<br>0<br>1<br>3                      | 25<br>11<br>7<br>11<br>8<br>4<br>0<br>0<br>0                 | 1<br>3<br>0<br>5<br>3<br>0<br>0<br>0<br>0<br>4      | 1<br>0<br>3<br>2<br>1<br>0<br>1<br>1<br>2           | 2<br>0<br>0<br>0<br>0<br>1<br>0<br>0<br>0      | 0<br>0<br>0<br>0<br>1<br>0<br>0<br>0<br>0<br>4      | 1              |
| 04<br>05<br>25<br>00<br>03<br>01<br>10<br>12<br>14<br>22<br>30       | Richards, Nick<br>Knox, Kevin<br>Washinqton, PJ<br>Green, Quade<br>Diallo, Hamidou<br>Killeya-Jones, Sacha<br>David, Jonny<br>Calipari, Brad<br>Wynyard, Tai<br>Gilgeous-Alexander<br>Pulliam, Dillon                            | FG-FGA<br>9-10<br>4-10<br>2-5<br>5-6<br>3-7<br>2-4<br>0-0<br>0-1<br>0-0<br>5-8<br>0-0          | FG-FGA<br>0-0<br>1-3<br>0-1<br>1-1<br>2-3<br>0-0<br>0-0<br>0-1<br>0-0<br>0-0               | 7-7<br>2-2<br>3-8<br>0-0<br>0-0<br>0-0<br>0-0<br>0-0<br>0-0<br>1-2<br>0-0        | 0 1 2 0 1 0 0 1 0 0 1 0 0                                       | Def 10 2 2 2 4 4 2 0 0 0 2 0 0 2 0                        | Tot<br>15<br>2<br>3<br>4<br>4<br>3<br>0<br>0<br>0<br>3  | 4<br>1<br>1<br>4<br>2<br>0<br>0<br>1<br>3                      | 25<br>11<br>7<br>11<br>8<br>4<br>0<br>0<br>0<br>11           | 1<br>3<br>0<br>5<br>3<br>0<br>0<br>0<br>0<br>4<br>0 | 1<br>0<br>3<br>2<br>1<br>0<br>1<br>1<br>2           | 2<br>0<br>0<br>0<br>0<br>1<br>0<br>0<br>0<br>0 | 0<br>0<br>0<br>0<br>1<br>0<br>0<br>0<br>0<br>4      | 1              |
| 04<br>05<br>25<br>00<br>03<br>01<br>10<br>12<br>14<br>22             | Richards, Nick<br>Knox, Kevin<br>Washinqton, PJ<br>Green, Quade<br>Diallo, Hamidou<br>Killeya-Jones, Sacha<br>David, Jonny<br>Calipari, Brad<br>Wynyard, Tai<br>Gilgeous-Alexander<br>Pulliam, Dillon<br>Gabriel, Wenyen         | FG-FGA<br>9-10<br>4-10<br>5-5<br>5-6<br>3-7<br>2-4<br>0-0<br>0-1<br>0-0<br>5-8                 | FG-FGA<br>0-0<br>1-3<br>0-1<br>1-1<br>2-3<br>0-0<br>0-0<br>0-1<br>0-0<br>0-0               | 7-7<br>2-2<br>3-8<br>0-0<br>0-0<br>0-0<br>0-0<br>0-0<br>0-0<br>1-2               | Off<br>5<br>0<br>1<br>2<br>0<br>1<br>0<br>0<br>0<br>1<br>0<br>2 | 10<br>2<br>2<br>2<br>4<br>2<br>0<br>0<br>0<br>2<br>2<br>8 | Tot<br>15<br>2<br>3<br>4<br>4<br>3<br>0<br>0<br>0<br>3<br>0<br>10                               | 4<br>1<br>1<br>4<br>2<br>0<br>0<br>1<br>3                      | 25<br>11<br>7<br>11<br>8<br>4<br>0<br>0<br>0                 | 1<br>3<br>0<br>5<br>3<br>0<br>0<br>0<br>0<br>4      | 1<br>0<br>3<br>2<br>1<br>0<br>1<br>1<br>2           | 2<br>0<br>0<br>0<br>0<br>1<br>0<br>0<br>0      | 0<br>0<br>0<br>0<br>1<br>0<br>0<br>0<br>0<br>4      | 1              |
| 04<br>05<br>25<br>00<br>03<br>01<br>10<br>12<br>14<br>22<br>30       | Richards, Nick<br>Knox, Kevin<br>Washington, PJ<br>Green, Quade<br>Diallo, Hamidou<br>Killeya-Jones, Sacha<br>David, Jonny<br>Calipari, Brad<br>Wynyard, Tai<br>Gilgeous-Alexander<br>Pulliam, Dillon<br>Gabriel, Wenyen<br>Team | 9-10<br>4-10<br>2-5<br>5-6<br>3-7<br>2-4<br>0-0<br>0-1<br>0-0<br>5-8<br>0-0<br>3-4             | FG-FGA<br>0-0<br>1-3<br>0-1<br>1-1<br>2-3<br>0-0<br>0-0<br>0-1<br>0-0<br>0-1<br>0-0<br>1-2 | 7-7<br>2-2<br>3-8<br>0-0<br>0-0<br>0-0<br>0-0<br>0-0<br>0-0<br>1-2<br>0-0<br>2-5 | Off 5 0 1 2 0 0 0 1 0 2 0                                       | Def 10 2 2 2 4 2 0 0 0 2 0 8 0                            | Tot<br>15<br>2<br>3<br>4<br>4<br>4<br>3<br>0<br>0<br>0<br>0<br>3<br>0<br>0<br>0<br>0<br>0<br>0  | 4<br>1<br>1<br>4<br>2<br>0<br>0<br>1<br>3<br>0                 | 25<br>11<br>7<br>11<br>8<br>4<br>0<br>0<br>0<br>11<br>0<br>9 | 1<br>3<br>0<br>5<br>3<br>0<br>0<br>0<br>0<br>4<br>0 | 1<br>0<br>3<br>2<br>1<br>0<br>1<br>1<br>2<br>0<br>4 | 2<br>0<br>0<br>0<br>0<br>1<br>0<br>0<br>0<br>0 | 0<br>0<br>0<br>0<br>1<br>0<br>0<br>0<br>0<br>4<br>0 | 1              |
| 04<br>05<br>25<br>00<br>03<br>01<br>10<br>12<br>14<br>22<br>30       | Richards, Nick<br>Knox, Kevin<br>Washinqton, PJ<br>Green, Quade<br>Diallo, Hamidou<br>Killeya-Jones, Sacha<br>David, Jonny<br>Calipari, Brad<br>Wynyard, Tai<br>Gilgeous-Alexander<br>Pulliam, Dillon<br>Gabriel, Wenyen         | FG-FGA<br>9-10<br>4-10<br>2-5<br>5-6<br>3-7<br>2-4<br>0-0<br>0-1<br>0-0<br>5-8<br>0-0          | FG-FGA<br>0-0<br>1-3<br>0-1<br>1-1<br>2-3<br>0-0<br>0-0<br>0-1<br>0-0<br>0-0               | 7-7<br>2-2<br>3-8<br>0-0<br>0-0<br>0-0<br>0-0<br>0-0<br>0-0<br>1-2<br>0-0        | Off<br>5<br>0<br>1<br>2<br>0<br>1<br>0<br>0<br>0<br>1<br>0<br>2 | Def 10 2 2 2 4 2 0 0 0 2 0 8 0                            | Tot<br>15<br>2<br>3<br>4<br>4<br>3<br>0<br>0<br>0<br>3<br>0<br>10                               | 4<br>1<br>1<br>4<br>2<br>0<br>0<br>1<br>3                      | 25<br>11<br>7<br>11<br>8<br>4<br>0<br>0<br>0<br>11           | 1<br>3<br>0<br>5<br>3<br>0<br>0<br>0<br>0<br>4<br>0 | 1<br>0<br>3<br>2<br>1<br>0<br>1<br>1<br>2           | 2<br>0<br>0<br>0<br>0<br>1<br>0<br>0<br>0<br>0 | 0<br>0<br>0<br>0<br>1<br>0<br>0<br>0<br>0<br>4      | 1              |
| 04<br>05<br>25<br>00<br>03<br>01<br>10<br>12<br>14<br>22<br>30<br>32 | Richards, Nick Knox, Kewin Washington, PJ Green, Quade Diallo, Hamidou Killeya-Jones, Sacha David, Jonny Calipari, Bras Wynyard, Tai Gilgeous-Alexander Pulliam, Dillon Gabriel, Wenyen Totals % 1st Half: 19-27 70.4% 2         | FG-FGA<br>9-10<br>4-10<br>2-5<br>5-6<br>3-7<br>2-4<br>0-0<br>0-1<br>5-8<br>0-0<br>3-4<br>33-55 | FG-FGA<br>0-0<br>1-3<br>0-1<br>1-1<br>2-3<br>0-0<br>0-0<br>0-1<br>0-0<br>0-0<br>1-2        | 7-7<br>2-2<br>3-8<br>0-0<br>0-0<br>0-0<br>0-0<br>0-0<br>1-2<br>0-0<br>2-5        | Off 5 0 1 2 0 0 0 1 0 2 0                                       | Def 10 2 2 2 4 4 2 0 0 0 2 2 0 8 0 32 33-55               | Tot<br>15<br>2<br>3<br>4<br>4<br>3<br>0<br>0<br>0<br>0<br>3<br>0<br>0<br>10<br>0<br>4<br>4<br>4 | 4<br>1<br>1<br>4<br>2<br>0<br>0<br>1<br>3<br>0<br>1<br>1<br>18 | 25<br>11<br>7<br>11<br>8<br>4<br>0<br>0<br>0<br>11<br>0<br>9 | 1<br>3<br>0<br>5<br>3<br>0<br>0<br>0<br>0<br>4<br>0 | 1<br>0<br>3<br>2<br>1<br>0<br>1<br>1<br>2<br>0<br>4 | 2<br>0<br>0<br>0<br>0<br>1<br>0<br>0<br>0<br>0 | 0<br>0<br>0<br>0<br>1<br>0<br>0<br>0<br>0<br>4<br>0 |                |

 Score by periods
 1st
 2nd
 Total

 Fort Wayne
 37
 30
 67

 Kentucky
 45
 41
 86

| In Off 2nd Fast | Points | Points | Point T/O Chance Break | Bench PW | 22 | 23 | 4 | 9 | 10 | UK | 44 | 9 | 16 | 10 | 24 | Last FG - PW 2nd-00:29, UK 2nd-01:58. Largest lead - PW by 4 1st-10:03, UK by 30 2nd-06:50. PW led for 04:14. UK led for 33:16. Game was tied for 02:30.

#### **GAME NINE #8/7 KENTUCKY 93, MONMOUTH 76**



|    |                          | Total    | 3-Ptr      |         | Rei   | bour | ds   |      |    |    |     |      |     |          |
|----|--------------------------|----------|------------|---------|-------|------|------|------|----|----|-----|------|-----|----------|
|    | Player                   | FG-FG    | A FG-FGA   | FT-FTA  | Off   | Def  | Tot  | PF   | TP | A  | TO  | Blik | Stl | Min      |
| 04 | TRAORE, MUSTAPHA         | 1-1      | 0-0        | 1-2     | 0     | 0    | 0    | 2    | 3  | 0  | 1   | 0    | 0   | 10       |
| 32 |                          | 1-4      | 0-0        | 2-3     | 1     | 1    | 2    | 1    | 4  | 0  | 2   | - 1  | 0   | 10       |
| 00 |                          | 2-9      | 0-2        | 3-4     | 0     | 3    | 3    | 3    | 7  | 5  | 2   | 0    | 3   | 19       |
| 10 |                          | 5-14     |            | 4-4     | 2     | 3    | 5    | 1    | 18 | 3  | 3   | 0    | 2   | 32       |
| 23 |                          | 3-8      | 0-2        | 0-0     | 0     | 1    | - 1  | 1    | 6  | 3  | 0   | 0    | 3   | 32       |
| 01 | SARR, PIERRE             | 1-1      | 1-1        | 1-2     | 3     | 1    | 4    | 2    | 4  | 2  | 2   | 0    | 0   | 9        |
| 02 | MARTIN, MELIK            | 0-2      | 0-0        | 0-0     | 3     | 1    | 4    | 2    | 0  | 1  | 0   | - 1  | - 1 | 16       |
| 03 | HAMMOND, DEION           | 7-16     |            | 1-1     | 1     | 2    | 3    | 3    | 19 | 1  | 0   | 0    | 0   | 24       |
| 11 | PAPAS,GEORGE             | 0-2      | 0-2        | 0-0     | 0     | 0    | 0    | 0    | 0  | 1  | 0   | 0    | 0   | 8        |
| 13 | MCCLARY, MARCUS          | 0-2      | 0-0        | 0-0     | 1     | 0    | - 1  | 0    | 0  | 0  | 0   | 0    | 0   | 6        |
| 15 | PILLARI, DAN             | 1-1      | 1-1        | 0-0     | 0     | 0    | 0    | 0    | 3  | 1  | 0   | 0    | 0   | 1        |
| 24 | PILLARI,LOUIE            | 0-0      | 0-0        | 2-2     | 0     | 0    | 0    | 0    | 2  | 0  | 0   | 0    | 0   | 2        |
| 33 | TILLMAN, ZAC             | 1-5      | 0-0        | 0-0     | 1     | 5    | 6    | 3    | 2  | 2  | - 4 | 0    | - 1 | 20       |
| 44 | IBIEZUGBE,SAM            | 4-5      | 0-0        | 0-0     | 2     | 0    | 2    | 3    | 8  | 1  | 1   | 0    | 0   | 11       |
|    | Team                     |          |            |         | 2     | 1    | 3    |      |    |    |     |      |     |          |
|    | Totals                   | 26-70    | 10-29      | 14-18   | 16    | 18   | 34   | 21   | 76 | 20 | 15  | 2    | 10  | 200      |
|    |                          |          | 16-39 41.0 |         | ne: : |      |      | .196 |    |    |     |      |     | Deadball |
|    |                          |          | 6:14 42.5  |         | ne: : |      |      | 1.5% |    |    |     |      |     | lebound  |
| FT | % 1st Half: 7-11 63.6% 2 | nd half: | 7-7 10     | 0.0 Gar | ne: : | 4-18 | 3 77 | 1.8% |    |    |     |      |     | 2        |

Off Def Tot PF TP
2 4 6 2 20
4 4 8 3 10
1 2 3 2 9
1 3 4 2 2 3
1 4 5 2 23
1 4 5 2 3
1 0 0 0 0 0 0
2 4 6 3 4
1 5 6 1 15
0 0 0 0 0
1 3 4 3 8
1 0 1

FG % 1st Half: 17-28 60.7% 2nd half: 14-30 46.7% Game: 31-58 53.4% 3FG % 1st Half: 5-9 55.6% 2nd half: 2-10 20.0% Game: 7-19 36.8% FT % 1st Half: 15-21 71.4% 2nd half: 9-11 81.8% Game: 24-32 75.0% Officials: Tony Henderson, Patrick Evans, Rob Rorke Technical fouls: Monmouth-None. Kentucky-None. Attendance: 10438 2017 Citi Hoops Classic

Last FG - MON 2nd-00:03, UK 2nd-00:09. Largest lead - MON by 1 1st-17:22, UK by 29 2nd-10:39. MON led for 00:18. UK led for 39:28. Game was tied for 00:14. In Off 2nd Fast
Points Paint T/O Chance Break Bench
MON 25 20 13 11 38
UK 38 20 12 15 27



#### GAME 10 **#8/5 KENTUCKY 93, RV/RV VIRGINIA TECH 86**

Virginia Tech 86 • 9-2,0-0 Total 3-Ptr | Februards | Total | 3-Ptr | 3-Pt

FG % 1st Half: 18-29 62.1% 2nd half: 14-26 53.8% Game: 32-55 58.2% 3FG % 1st Half: 7-12 58.3% 2nd half: 3-10 30.0% Game: 10-22 45.5% FT % 1st Half: 4-5 80.0% 2nd half: 8-12 66.7% Game: 12-17 70.6%

FG % 1st Half: 16-35 45.7% 2nd half: 17-33 51.5% Game: 33-68 48.5% 376 % 1st Half: 7-13 53.8% 2nd half: 4-9 44.4% Game: 11-22 50.0% FT % 1st Half: 2-4 50.0% 2nd half: 14-20 70.0% Game: 16-24 66.7%

Last FG - VT 2nd-00:11, UK 2nd-00:50. Largest lead - VT by 8 1st-01:08, UK by 8 2nd-03:06. VT led for 15:32, UK led for 19:43, Game, was tied for 04:45.

| In Off 2nd Fast | Points | Paint T/O Chance Break Bench | VT 44 13 12 8 11 | UK 34 36 18 6 24 Score tied - 8 times. Lead changed - 11 times.

#### **GAME 13** #16/15 KENTUCKY 66, GEORGIA 61

Official Basketball Box Score -- Game 1988 : Georgia vs Kentucky 12/31/17 6:00 pm at Rupp Arena - Lexington, KY

Georgia 61 • 9-3, 0-1 SEC

| •• | Player                  |    | FG-FGA   | FG-FGA   | FT-FTA | Off   | Def   | Tot  | PF  | TP | A  | TO | Blk | Stl | Min    |
|----|-------------------------|----|----------|----------|--------|-------|-------|------|-----|----|----|----|-----|-----|--------|
| 01 | Maten, Yante            | f  | 5-15     | 1-4      | 6-8    | 5     | 7     | 12   | 3   | 17 | 2  | 1  | 1   | 0   | 36     |
| 13 | Wilridge, E'Torrion     | f  | 0-1      | 0-1      | 0-0    | 0     | 0     | 0    | 0   | 0  | 1  | 1  | 0   | 0   | 11     |
| 20 | Hammonds, Rayshaun      | f  | 5-7      | 0-1      | 2-5    | 3     | 2     | 5    | 3   | 12 | 1  | 1  | 0   | 0   | 31     |
| 34 | Ogbeide, Derek          | f  | 6-7      | 0-0      | 1-3    | 3     | 3     | 6    | 4   | 13 | 0  | 4  | 0   | 0   | 28     |
| 00 | Jackson II, William     | g  | 2-6      | 1-5      | 0-0    | 1     | 1     | 2    | 5   | 5  | 1  | 0  | 1   | 0   | 23     |
| 02 | Harris, Jordan          |    | 1-4      | 0-2      | 0-0    | 0     | 3     | 3    | 3   | 2  | 2  | 2  | 0   | 0   | 21     |
| 03 | Parker, Juwan           |    | 2-4      | 0-0      | 1-1    | 0     | 2     | 2    | 2   | 5  | 0  | 1  | 1   | 1   | 17     |
| 04 | Crump, Tyree            |    | 1-9      | 0-6      | 2-2    | 0     | 2     | 2    | 3   | 4  | 3  | 2  | 0   | 0   | 12     |
| 10 | Hightower, Teshaun      |    | 0-2      | 0-2      | 0-0    | 0     | 0     | 0    | 2   | 0  | 0  | 1  | 0   | 1   | 5      |
| 32 | Edwards, Mike           |    | 0-1      | 0-0      | 1-2    | 0     | 3     | 3    | 0   | 1  | 0  | 0  | 0   | 0   | 10     |
| 33 | Claxton, Nicolas        |    | 1-2      | 0-0      | 0-0    | 1     | 0     | 1    | 1   | 2  | 0  | 0  | 0   | 0   | 6      |
|    | Team                    |    |          |          |        | 1     | 1     | 2    |     |    |    | 2  |     |     |        |
|    | Totals                  | _  | 23-58    | 2-21     | 13-21  | 14    | 24    | 38   | 26  | 61 | 10 | 15 | 3   | 2   | 200    |
| FC | % 1st Half: 12-35 34.3% | no | half: 11 | -23 47.8 | % Gar  | ne: : | 23-51 | 3 39 | .7% |    |    |    |     |     | redbet |

FG % 1st Half: 12-35 34.3% 2nd half: 11-23 47.8% Game: 23-58 39.7% 3FG % 1st Half: 0-11 0.0% 2nd half: 2-10 20.0% Game: 2-21 9.5% FT % 1st Half: 3-5 60.0% 2nd half: 10-16 62.5% Game: 13-21 61.9% Kentucky 66 • 11-2, 1-0 SEC

Total J-Per Rebounds | Total J-Per Rebounds |

Officials: Tony Greene, Tony Henderson, Ron Groover Technical fouls: Georgia-TEAM. Kentucky-None.

| In Off 2nd Fast | Points | Paint | T/O Chance Break Bench | UGA 34 13 16 6 14 | UK 22 19 14 8 27 |

## **GAME 16**

## #21/20 KENTUCKY 74, RV/RV TEXAS A&M 73



| ĸ٧ | /RV TEXAS A&M 73 •    | 11 | -5, 0-4 |        |        |     |      |     |    |    |    |    |     |     |     |
|----|-----------------------|----|---------|--------|--------|-----|------|-----|----|----|----|----|-----|-----|-----|
|    |                       |    | Total   | 3-Ptr  |        |     | boun |     |    |    |    |    |     |     |     |
| •• | Player                |    | FG-FGA  | FG-FGA | FT-FTA | Off | Def  | Tot | PF | TP | Α  | TO | Blk | Stl | Min |
| 01 | Hogg, DJ              | f  | 4-12    | 1-7    | 0-1    | 1   | 3    | 4   | 2  | 9  | 3  | 2  | 1   | 1   | 35  |
| 44 | Williams, Robert      | f  | 5-7     | 0-1    | 2-6    | 4   | 4    | 8   | 4  | 12 | 0  | 2  | 0   | 1   | 22  |
| 34 | Davis, Tyler          | c  | 8-10    | 1-1    | 4-4    | 2   | 3    | 5   | 4  | 21 | 2  | 3  | 0   | 0   | 30  |
| 02 | Starks, TJ            | g  | 3-7     | 1-3    | 3-5    | 1   | 1    | 2   | 2  | 10 | 0  | 0  | 1   | 0   | 15  |
| 03 | Gilder, Admon         | 9  | 4-12    | 3-7    | 3-4    | 0   | 1    | 1   | 3  | 14 | 1  | 2  | 0   | 0   | 35  |
| 00 | Chandler, Jay Jay     |    | 0-0     | 0-0    | 0-0    | 0   | 0    | 0   | 2  | 0  | 0  | 0  | 0   | 0   | 2   |
| 04 | Caldwell, JJ          |    | 1-3     | 1-2    | 1-2    | 0   | 1    | 1   | 3  | 4  | 6  | 1  | 1   | 2   | 26  |
| 05 | Flagg, Savion         |    | 1-1     | 0-0    | 0-0    | 0   | 2    | 2   | 1  | 2  | 0  | 1  | 0   | 0   | 15  |
| 10 | Trocha-Morelos, Tonny |    | 0-0     | 0-0    | 1-2    | 0   | 1    | 1   | 4  | 1  | 2  | 1  | 2   | 0   | 17  |
| 15 | Jasey, Isiah          |    | 0-0     | 0-0    | 0-0    | 0   | 0    | 0   | 0  | 0  | 0  | 0  | 0   | 0   | 3   |
|    | Team                  |    |         |        |        | 2   | 1    | 3   |    |    |    |    |     |     |     |
|    | Totals                |    | 26-52   | 7-21   | 14-24  | 10  | 17   | 27  | 25 | 73 | 14 | 12 | 5   | 4   | 200 |
|    |                       |    |         |        |        |     |      |     |    |    |    |    |     |     |     |

Kentucky 74 • 13-3, 3-1 | Total 3-Ptr | Rebounds | Rectands | Rectan

FG % 1st Half: 11-23 47.8% 2nd half: 13-20 65.0% Game: 24-43 55.8% 3FG % 1st Half: 4-10 40.0% 2nd half: 0-2 0.0% Game: 4-12 33.3% FT % 1st Half: 11-14 78.6% 2nd half: 11-05 55.0% Game: 23-34 64.7% Officials: Doug Shows, Chuck Jones, Darron George Technical fouls: RV/RV TEXAS A&M-None. Kentucky-None.

1st 2nd Total 35 38 **73** 37 37 **74** Last FG - TAMU 2nd-00:04, UK 2nd-00:58. Largest lead - TAMU by 6 2nd-08:43, UK by 6 1st-08:46. TAMI I led for 21:16. UK led for 12:57. Game was tied for 05:47.



#### GAME 11 **UCLA 83, #7/6 KENTUCKY 75**

Last FG - UCLA 2nd-00:33, UK 2nd-00:58. Largest lead - UCLA by 12 2nd-07:33, UK by 8 1st-04:32. UCLA led for 28:23. UK led for 08:41. Game was tied for 02:56.

In Off 2nd Fast
Points Paint T/O Chance Break Bench
UCLA 22 17 20 14 16
UK 36 21 10 19 24 Score tied - 3 times.

#### **GAME 14** #17/14 KENTUCKY 74, LSU 71

Official Basketball Box Score -- Game Totals -- Final Statistics Kentucky vs LSU 1/3/18 7:35 PM at Maravich Center (Baton Rouge, La.)

| 258 Washington, PJ         9-11         0-1         2-4         3         3         3         18         2         1         2           00 Green, Quade         8         36         0-1         1-2         0-0         3         3         3         1         2         3         2         1         2         3         1         2         3         0         1         1         2         1         7         0         4         2         3         0         0         0         0         2         3         5         0         3         1         3         1         3         1         1         2         3         5         0         2         2         3         5         0         2         2         3         5         0         2         2         3         5         0         2         2         3         5         0         2         2         3         6         0         0         2         2         3         6         0         0         2         2         3         6         0         0         0         3         4         1         0         0         0                      | 10                     |
|--|------------------------|
| se Richards, Nick  | 10                     |
| oss Knox, Kevin         7-12         2-3         0-0         2         9 11         1         1         1         2         3           25 Washington, P)         68 11         0-1         2-4         3         3         6         3         2         1         2         2         2         2         3         2         2         2         2         3         3         6         3         2         2         2         3         3         0         7         2         3         0         7         2         3         0         7         2         3         0         7         2         3         0         7         2         3         0         7         2         3         0         2         2         3         0         7         2         3         0         2         2         3         0         2         2         3         0         2         2         3         0         2         2         3         0         2         2         1         1         3         3         1         3         1         0         1         3         4         1         0 <td< td=""><td>35</td></td<> | 35                     |
| 255 Washington, PJ     8-11     0-1     2-4     3     3     18     2     1     2       00 Diallo, Hamidou     8     6     0-1     1-2     0-0     1     1     2     3     3     1     2     3     0       00 Illeja-Jones, Sacha     1-3     0-0     0-2     2     3     5     0     3     3     0     0     2     3     5     0     1     0 <td></td>   |                        |
| os Green, Quade s 3-6 0-1 1-2 0 3 3 0 0 7 2 3 0 0 2 Dilla(), Hamidou s 3-8 1-2 0-0 1 1 1 2 1 7 0 4 0 0 1 Killeya-Jones, Salica 1-3 0-0 0-2 2 2 5 0 2 3 1 0 1 0 1 0 1 0 1 0 1 0 1 0 1 0 1 0 1   |                        |
| os Dialo, Hamidou         3-8         1,2         0-0         1         1         2         1         7         0         0         0         1         2         1         7         0         0         0         0         2         3         5         0         3         1         0         0         2         2         3         5         0         2         1         1         3         1         2         1         1         4         3         1         2         3         1         0         0         2         1                            | 36                     |
| 01 Killeya-Jones, Sacha     1-3     0-0     0-2     2     3     5     0     2     3     1     0       22 Gilgeous-Alexander     7-16     1-2     3     0     2     2     1     18     4     1     0     0       32 Gabriel, Wenyen     1-3     1-3     1-2     1     3     4     3     4     1     0     0       Totals     31-61     5-12     7-13     10     25     35     10     74     13     14     3   | 31                     |
| 22 Gilgeous-Alexander     7-16     1-2     3-3     0     2     2     1     18     4     3     1       23 Gabriel, Wenyen     1-3     1-3     1-2     1     3     4     1     0     0       Team     1     0     1     0     1     0     1     0     1     1     1     0     1  | 22                     |
| 32 Gabriel, Wenyen     1-3     1-3     1-2     1     3     4     3     4     1     0     0       Team     Totals     31-61     5-12     7-13     10     25     35     10     74     13     14     3  | 12                     |
| Team 1 0 1 Totals 31-61 5-12 7-13 10 25 35 10 74 13 14 3   | 32                     |
| Totals 31-61 5-12 7-13 10 25 35 10 74 13 14 3  | 22                     |
| 10.000   |                        |
| FG % 1st Half: 14-28 50.0% 2nd half: 17-33 51.5% Game: 31-61 50.8%   | 200                    |
| 3FG % 1st Half: 3-5 60.0% 2nd half: 2-7 28.6% Game: 5-12 41.7% FT % 1st Half: 0-0 0.0% 2nd half: 7-13 53.8% Game: 7-13 53.8%   | Deadb<br>Rebour<br>2,2 |
| LSU 71 • 9-4 (0-1)  Total 3-Ptr Rebounds   |                        |
| ** Player FG-FGA FT-FTA Off Def Tot PF TP A TO BIK S   | d Mir                  |

| Fig. | FG % 1st Half: 15-32 46.9% 2nd half: 14-33 42.4% Game: 29-65 44.6% 3FG % 1st Half: 5-11 45.5% 2nd half: 1-13 7.7% Game: 6-24 25.0% FT % 1st Half: 1-2 6.00% 2nd half: 6-7 85.7% Game: 7-9 77.8%

Officials: Terry Oglesby, Byron Jarrett, Kipp Kissinger Technical fouls: Kentucky-None. LSU-None. Attendance: 11952

| In Off 2nd Fast | Points | Paint T/O Chance Break Bench UK 46 12 8 2 24 | LSU 44 9 12 2 11

Last FG - UK 2nd-01:16, LSU 2nd-00:23. Largest lead - UK by 7 1st-17:47, LSU by 7 2nd-19:39. IIK left for 25:18. LSU led for 12:04. Game was tied for 02:32.

Score tied - 5 times. Lead changed - 12 times.

#### **GAME 17** #21/20 KENTUCKY 74, VANDERBILT 67

Kentucky vs Vanderbilt 01/13/18 3 p.m. at Nashville, Tenn. (Memorial Gym)

|    |                      |   | Total  | 3-Ptr  |        |     | our |     |    |    |    |    |     |     |     |
|----|----------------------|---|--------|--------|--------|-----|-----|-----|----|----|----|----|-----|-----|-----|
|    | Player               |   | FG-FGA | FG-FGA | FT-FTA | Off | Def | Tot | PF | TP | Α  | TO | Blk | Stl | Min |
| 04 | Richards, Nick       | f | 2-2    | 0-0    | 0-0    | 0   | 3   | 3   | 3  | 4  | 0  | 1  | 2   | 0   | 12  |
| 05 | Knox, Kevin          | f | 5-9    | 0-2    | 7-7    | 1   | 3   | 4   | 2  | 17 | 1  | 1  | 0   | 1   | 28  |
| 25 | Washington, PJ       | f | 2-4    | 1-1    | 5-8    | 3   | 5   | 8   | 2  | 10 | 2  | 4  | 0   | 0   | 38  |
| 03 | Diallo, Hamidou      | q | 2-7    | 1-2    | 5-8    | 1   | 2   | 3   | 4  | 10 | 1  | 1  | 2   | 0   | 39  |
| 22 |                      | 9 | 7-11   | 1-1    | 7-10   | 0   | 4   | 4   | 3  | 22 | 6  | 3  | 0   | 0   | 39  |
| 01 | Killeya-Jones, Sacha |   | 2-2    | 0-0    | 0-0    | 1   | 1   | 2   | 3  | 4  | 0  | 0  | 1   | 1   | 15  |
| 32 | Gabriel, Wenyen      |   | 3-8    | 0-4    | 1-4    | 2   | 7   | 9   | 2  | 7  | 1  | 1  | 2   | 1   | 29  |
|    | Team                 |   |        |        |        | 1   | 1   | 2   |    |    |    |    |     |     |     |
|    | Totals               | т | 23-43  | 3-10   | 25-37  | 9   | 26  | 35  | 19 | 74 | 11 | 11 | 7   | 3   | 200 |

Vanderbilt 67 • 6-11, 1-4 SEC

|     |  |     | Total  | 3-Ptr                            |        | Reb                     |     |     |                      |    |    |    |     |     |                          |
|-----|--|-----|--------|----------------------------------|--------|-------------------------|-----|-----|----------------------|----|----|----|-----|-----|--------------------------|
|     | Player   |     | FG-FGA | FG-FGA                           | FT-FTA | Off I                   | Def | Tot | PF                   | TP | Α  | TO | Blk | Stl | Min                      |
| 11  | ROBERSON, Jeff   | f   | 6-12   | 2-7                              | 6-6    | 2                       | 5   | 7   | 4                    | 20 | 1  | 0  | 0   | 0   | 38                       |
| 12  | BAPTISTE, Djery  | c   | 0-2    | 0-0                              | 2-2    | 2                       | 2   | 4   | 4                    | 2  | 0  | 1  | 2   | 0   | 21                       |
| 00  | LEE, Saben   | g   | 4-10   | 1-3                              | 3-4    | 2                       | 1   | 3   | 3                    | 12 | 3  | 3  | 0   | 2   | 31                       |
| 05  | FISHER-DAVIS, Matthe   | g   | 2-6    | 0-3                              | 5-5    | 1                       | 2   | 3   | 2                    | 9  | 0  | 0  | 0   | 1   | 16                       |
| 13  | LaCHANCE, Riley  | 9   | 3-7    | 0-4                              | 0-4    | 0                       | 2   | 2   | 1                    | 6  | 4  | 1  | 0   | 0   | 27                       |
| 01  | WILLIS, Payton   |     | 3-7    | 2-6                              | 0-0    | 0                       | 3   | 3   | 3                    | 8  | 3  | 1  | 0   | 2   | 22                       |
| 02  | TOYE, Joe  |     | 1-6    | 0-1                              | 2-3    | 1                       | 0   | 1   | 3                    | 4  | 0  | 0  | 0   | 0   | 21                       |
| 10  | EVANS, Maxwell   |     | 0-1    | 0-0                              | 0-0    | 0                       | 1   | 1   | 2                    | 0  | 0  | 0  | 0   | 0   | 4                        |
| 15  | BROWN, Clevon  |     | 2-3    | 1-1                              | 0-1    | 2                       | 2   | 4   | 1                    | 5  | 0  | 0  | 2   | 1   | 17                       |
| 50  | OBINNA, Ejike  |     | 0-1    | 0-0                              | 1-2    | 1                       | 0   | 1   | 0                    | 1  | 0  | 0  | 0   | 0   | 3                        |
| _   | Team   |     |        |                                  |        | 1                       | 0   | 1   |                      |    |    | 1  |     |     |                          |
|     | Totals   |     | 21-55  | 6-25                             | 19-27  | 12                      | 18  | 30  | 23                   | 67 | 11 | 7  | 4   | 6   | 200                      |
| 3FC | 6 % 1st Half: 7-27 25.9%<br>6 % 1st Half: 1-11 9.1%<br>7 % 1st Half: 12-13 92.3% | 2nc |        | -28 50.0<br>-14 35.1<br>-14 50.0 | 7% Gar | ne: 2<br>ne: 6<br>ne: 1 | -25 | 24  | 1.2%<br>1.0%<br>1.4% |    |    |    |     |     | Deadball<br>ebounds<br>4 |

Officials: Tony Greene, Byron Jarrett, Garrick Shannon Technical fouls: Kentucky-None. Vanderbilt-None. Attendance: 13389

| Score by periods | 1st | 2nd | Total |              | In          |  |
|------------------|-----|-----|-------|--------------|-------------|--|
| Kentucky         | 36  | 38  | 74    | Points<br>UK | Paint<br>36 |  |
| Vanderbilt       | 27  | 40  | 67    | VU           | 26          |  |

Score tied - 3 times. Lead changed - 3 times.

#### **GAME 12** #16/15 KENTUCKY 90, RV/RV LOUISVILLE 61

Louisville 61 • 10-3, 0-0

| 14   | Mahmoud, Anas f  | 2-3  | 0-0   | 0-0  | 1   | 3  | 4   | 5                                 | 4   | 0  | 2   | 1  | 1  | 16   |
|--|--|--|---|--|---|--|---|-----------------------------------|---|--|---|--|--|--|
| 22   | Adel, Deng f   | 4-12   | 1-6   | 4-4  | 0   | 4  | 4   | 0                                 | 13  | 3  | 3   | 1  | 0  | 36   |
| 34   | Snider, Quentin g  | 3-11   | 0-2   | 1-1  | 0   | 3  | 3   | 1                                 | 7   | 4  | 0   | 0  | 0  | 29   |
| 01   | Thomas, Lance  | 0-1  | 0-1   | 0-0  | 0   | 0  | 0   | 3                                 | 0   | 0  | 0   | 1  | 1  | 5<br>7   |
| 32   | Perry, Darius  | 0-3  | 0-2   |  | 2   | 3  | 5   | 2                                 | 0   | 0  | 1   | 1  | 0  | 15   |
| 35   | Williams, Malik  | 3-8  | 0-1   | 0-0  | 0   | 0  | 0   | 2                                 | 0   | 0  |   | 0  | 0  | 15   |
| 24   | Sutton, Dwayne   | 0-2  | 0-1   | 2-2  | 0   | 1  | 1   | 1                                 | 2   | 2  | 1   | 0  | 0  | 16   |
| 30   | McMahon, Ryan<br>Nwora, Jordan   | 1-4  | 0-3   | 1-2  | 0   | 0  | 0   | 1                                 | 3   | 0  | 0   | 0  | 0  | 19   |
| 33   | Team   | 1-4  | 0-3   | 1-2  | 3   | 2  | 5   | -                                 | 3   | U  | 1   | U  | U  | 19   |
| _  | Totals   | 24-69  | 3-25  | 10-13  |   | 24   | 37  | 25                                | 61  | 10   | 11  | 5  | 3  | 200  |
|  |  |  |   |  |   |  |   |                                   |   |  |   |  |  |  |
|  |  | d half: 13   |   |  | ne: 2   |  |   | .8%                               |   |  |   |  |  | Deadb  |
|  |  |  | -14 14 3  |  |   | -25  |   | .0%                               |   |  |   |  |  | tebour   |
| BFG  |  |  |   |  |   |  |   |                                   |   |  |   |  |  |  |
| BFG  |  |  | -8 75.0   | 1% Gan   | ne: 1   | 0-13   | 76  | .9%                               |   |  |   |  |  | 3  |
| FT   | 1 % 1st Half: 4-5 80.0% 2nd  |  | i-8 75.0  | 1% Gam   | ne: 1   | 0-13   | 76  | .9%                               |   |  |   |  |  | 3  |
| FT   |  | d half: 6  |   | 1% Garr  |   |  |   | .9%                               |   |  |   |  |  | 3  |
| FT<br>Ke   | % 1st Half: 4-5 80.0% 2nd<br>ntucky 90 • 10-2, 0-0   | d half: 6  | 3-Ptr   |  | Reb   | oun  | ds  |                                   | _   |  |   |  |  |  |
| FT<br>Ke   | 1 % 1st Half: 4-5 80.0% 2ni<br>ntucky 90 ◆ 10-2, 0-0<br>Player   | Total  | 3-Ptr<br>FG-FGA   | FT-FTA   | Reb<br>Off I  | oun  | ds<br>Tot   | PF                                | TP  |  | то  |  | Sti  | Min  |
| Ke   | 1% 1st Half: 4-5 80.0% 2nd  ntucky 90 • 10-2, 0-0  Player  Richards, Nick f  | Total<br>FG-FGA  | 3-Ptr<br>FG-FGA<br>0-0  | FT-FTA   | Reb<br>Off I  | oun<br>Def   | ds<br>Tot   | PF 2                              | 4   | 0  | 0   | 2  | 0  | Min<br>17  |
| Ke   | ** 15t Hair: 4-5 80.0% 2nd **  **Trucky 90 * 10-2, 0-0  **Player**  **Richards, Nick   | Total<br>FG-FGA<br>1-4<br>2-8  | 3-Ptr<br>FG-FGA<br>0-0<br>0-3   | FT-FTA<br>2-2<br>4-5   | Reb<br>Off I  | oun<br>Def<br>4<br>7   | ds<br>Tot<br>6<br>7   | PF 2 5                            | 8   | 0  | 2   | 0  | 0  | Min<br>17<br>17  |
| 3FG<br>FT<br><b>Ke</b><br>34<br>35<br>25   | F% 1st Haif: 4-5 80.0% 2nd<br>ntucky 90 • 10-2, 0-0  Player  Richards, Nick r  Knox, Kevin r  Washington, PJ r   | Total<br>FG-FGA<br>1-4<br>2-8<br>5-10                                      | 3-Ptr<br>FG-FGA<br>0-0<br>0-3<br>0-1  | FT-FTA<br>2-2<br>4-5<br>6-6  | Reb<br>Off I  | oun<br>Oef<br>4<br>7   | ds<br>Tot<br>6<br>7   | PF 2 5 1                          | 8<br>16   | 0 0 2  | 2 2   | 0  | 0  | Min<br>17<br>17<br>31  |
| 3FG<br>FT<br><b>Ke</b><br>34<br>35<br>35<br>36                                     | 1  | Total<br>FG-FGA<br>1-4<br>2-8<br>5-10<br>4-6                               | 3-Ptr<br>FG-FGA<br>0-0<br>0-3<br>0-1<br>3-4   | FT-FTA<br>2-2<br>4-5<br>6-6<br>2-2   | Reb<br>Off I  | oun<br>0ef<br>4<br>7<br>5  | ds<br>Tot<br>6<br>7<br>7  | PF 2 5 1 1 3                      | 8<br>16<br>13   | 0 0 2 5  | 2 2 3   | 0<br>1<br>0                                    | 0 0 0  | Min<br>17<br>17<br>31<br>27  |
| 3FG<br>FT<br><b>Ke</b><br>24<br>25<br>25<br>20<br>23                               | Fish List Half: 4-5 80.0% 2nd  ntucky 90 • 10-2, 0-0  Player  Richards, Nick f  Knox, Kevin f  Washington, PJ f  Green, Quade g  Diallo, Hamidou g   | Total<br>FG-FGA<br>1-4<br>2-8<br>5-10<br>4-6<br>5-11                       | 3-Ptr<br>FG-FGA<br>0-0<br>0-3<br>0-1<br>3-4<br>1-2  | FT-FTA<br>2-2<br>4-5<br>6-6<br>2-2<br>3-6                                    | Reb<br>Off I<br>2<br>0<br>2<br>0<br>1   | oun<br>4<br>7<br>5<br>0  | ds<br>Tot<br>6<br>7<br>7<br>0<br>6  | PF 2 5 1 3 2                      | 4<br>8<br>16<br>13<br>14                                | 0<br>0<br>2<br>5<br>0                          | 2 2 3 1   | 0<br>1<br>0<br>0                               | 0 0 0 2  | Min<br>17<br>17<br>31<br>27<br>29  |
| 3FG<br>FT<br>Ke<br>34<br>35<br>33<br>33<br>31                                      | F % 1st Half: 4-5 80.0% 2nd ntucky 90 • 10-2, 0-0  Player  Kichards, Nick f Knox, Kevin f Washinqton, PJ f Green, Quade g Diallo, Hamidou g Killeya-3 nose, Sacha  | Total<br>FG-FGA<br>1-4<br>2-8<br>5-10<br>4-6<br>5-11<br>3-5                | 3-Ptr<br>FG-FGA<br>0-0<br>0-3<br>0-1<br>3-4<br>1-2<br>0-0                                     | FT-FTA<br>2-2<br>4-5<br>6-6<br>2-2<br>3-6<br>2-3                             | Reb<br>Off I<br>2<br>0<br>2<br>0<br>1   | 0 oun<br>4 7 5 0 5 2   | ds<br>Tot<br>6<br>7<br>7<br>0<br>6<br>4   | PF 2 5 1 3 2 4                    | 4<br>8<br>16<br>13<br>14<br>8                           | 0<br>0<br>2<br>5<br>0                          | 0<br>2<br>2<br>3<br>1                               | 0<br>1<br>0<br>0                               | 0 0 0 0 2 0  | Min<br>17<br>17<br>31<br>27<br>29  |
| FT Ke 34 35 35 35 35 35 35 35 35 35 35 35 35 35                                    | 1  | Total<br>FG-FGA<br>1-4<br>2-8<br>5-10<br>4-6<br>5-11<br>3-5<br>0-0         | 3-Ptr<br>FG-FGA<br>0-0<br>0-3<br>0-1<br>3-4<br>1-2<br>0-0<br>0-0                              | FT-FTA<br>2-2<br>4-5<br>6-6<br>2-2<br>3-6<br>2-3<br>0-0                      | Reb<br>Off I<br>2<br>0<br>2<br>0<br>1<br>2  | oun<br>7<br>5<br>0<br>5<br>2   | ds<br>Tot<br>6<br>7<br>7<br>0<br>6<br>4<br>0  | PF 2 5 1 3 2 4 0                  | 4<br>8<br>16<br>13<br>14<br>8<br>0                      | 0<br>0<br>2<br>5<br>0<br>0                     | 0<br>2<br>2<br>3<br>1<br>0<br>0                     | 0<br>1<br>0<br>0<br>0                          | 0 0 0 0 2 0 0  | Min<br>17<br>17<br>31<br>27<br>29<br>19  |
| 3FG<br>FT<br>Ke<br>34<br>35<br>325<br>30<br>31<br>10<br>12                         | r s ist Hair: 4-5 80.0% 2nd ntucky 90 • 10-2, 0-0  Player Richards, Nick f Knox, Kevin Washington, p f Green, Quade 9 Diallo, Hamidou 9 Killeya-Jones, Sacha David, Jonny Calipari, Brad   | Total<br>FG-FGA<br>1-4<br>2-8<br>5-10<br>4-6<br>5-11<br>3-5<br>0-0<br>0-0  | 3-Ptr<br>FG-FGA<br>0-0<br>0-3<br>0-1<br>3-4<br>1-2<br>0-0<br>0-0                              | FT-FTA<br>2-2<br>4-5<br>6-6<br>2-2<br>3-6<br>2-3<br>0-0<br>0-0               | Reb<br>Off I<br>2<br>0<br>2<br>0<br>1<br>2<br>0   | 0 oun<br>4<br>7<br>5<br>0<br>5<br>2<br>0   | ds<br>Tot<br>6<br>7<br>7<br>0<br>6<br>4<br>0  | PF 2 5 1 3 2 4 0 0                | 4<br>8<br>16<br>13<br>14<br>8<br>0                      | 0<br>0<br>2<br>5<br>0<br>0<br>0                | 0<br>2<br>2<br>3<br>1<br>0<br>0                     | 0<br>1<br>0<br>0<br>0<br>0                     | 0 0 0 0 0 0 0 0  | Min<br>17<br>17<br>31<br>27<br>29<br>19  |
| 3FG<br>FT<br>Ke:<br>34<br>35<br>33<br>31<br>10<br>12<br>22                         | rs ist hair: 4-5 80.0% 2nd<br>ntucky 90 • 10-2, 0-0  Player Richards, Nick f Knox, Kevin f Washington, Pl Green, Quade 9 Diallo, Hamidou 9 Killeya-Jones, Sacha David, Jonny, Brad Gilgeous-Alexander  | Total<br>FG-FGA<br>1-4<br>2-8<br>5-10<br>4-6<br>5-11<br>3-5<br>0-0<br>9-16 | 3-Ptr<br>FG-FGA<br>0-0<br>0-3<br>0-1<br>3-4<br>1-2<br>0-0<br>0-0<br>0-0                       | FT-FTA<br>2-2<br>4-5<br>6-6<br>2-2<br>3-6<br>2-3<br>0-0<br>0-0<br>5-6        | Reb<br>Off I<br>2<br>0<br>2<br>0<br>1<br>2<br>0<br>0<br>2   | oun<br>4<br>7<br>5<br>0<br>5<br>2<br>0<br>3  | ds<br>Tot<br>6<br>7<br>0<br>6<br>4<br>0<br>0<br>5   | PF 2 5 1 3 2 4 0 0 0 0            | 4<br>8<br>16<br>13<br>14<br>8<br>0<br>0<br>24           | 0<br>0<br>2<br>5<br>0<br>0<br>0<br>1<br>4      | 0<br>2<br>2<br>3<br>1<br>0<br>0<br>0                | 0<br>1<br>0<br>0<br>0<br>0                     | 0<br>0<br>0<br>0<br>2<br>0<br>0<br>0<br>3                | Min<br>17<br>31<br>27<br>29<br>19<br>1<br>2  |
| 3FG<br>FT<br>Ke<br>24<br>25<br>25<br>20<br>23<br>31<br>10<br>12<br>22<br>23<br>30  | risk ist Hair: 4-5 80.0% Zni<br>mtucky 90 • 10-2, 0-0  Player Richards, Nick Knox, Kevin Washington, P Green, Quaddou Killeya-Jones, Sacha David, Jonny Calipari, Brad Gildeous-Alexander Pulliam, Dillon  | Total FG-FGA 1-4 2-8 5-10 4-6 5-11 3-5 0-0 9-16 0-0                        | 3-Ptr<br>FG-FGA<br>0-0<br>0-3<br>0-1<br>3-4<br>1-2<br>0-0<br>0-0<br>0-0<br>1-2<br>0-0         | FT-FTA<br>2-2<br>4-5<br>6-6<br>2-2<br>3-6<br>2-3<br>0-0<br>0-0<br>5-6<br>0-0 | Reb<br>Off I<br>2<br>0<br>2<br>0<br>1<br>2<br>0<br>0<br>2<br>0<br>1<br>2<br>0<br>0<br>2   | 0 oun<br>7 5 0 5 2 0 0 3 0   | ds<br>Tot<br>6<br>7<br>7<br>0<br>6<br>4<br>0<br>0<br>5  | PF 2 5 1 3 2 4 0 0 0 0 0          | 4<br>8<br>16<br>13<br>14<br>8<br>0<br>0<br>24<br>0      | 0<br>0<br>2<br>5<br>0<br>0<br>0<br>1<br>4      | 0<br>2<br>2<br>3<br>1<br>0<br>0<br>0<br>1           | 2<br>0<br>1<br>0<br>0<br>0<br>0<br>0           | 0<br>0<br>0<br>0<br>2<br>0<br>0<br>0<br>0<br>3           | Min<br>17<br>17<br>31<br>27<br>29<br>19<br>1<br>2<br>33  |
| FT Ke 34 35 35 35 35 35 35 35 35 35 35 35 35 35                                    | r s ist hair: 4-5 80.0% 2nd ntucky 90 • 10-2, 0-0  Player Richards, Nick f Knox, Kevin f Washington, PJ f Green, Quade 9 Diallo, Hamidou 9 Killeya-Jones, Sacha David, Jonny, Brad Gilqeous-Alexander Pulliam, Dillon Gabriel, Wenyen  | Total<br>FG-FGA<br>1-4<br>2-8<br>5-10<br>4-6<br>5-11<br>3-5<br>0-0<br>9-16 | 3-Ptr<br>FG-FGA<br>0-0<br>0-3<br>0-1<br>3-4<br>1-2<br>0-0<br>0-0<br>0-0                       | FT-FTA<br>2-2<br>4-5<br>6-6<br>2-2<br>3-6<br>2-3<br>0-0<br>0-0<br>5-6        | Reb<br>Off I<br>2<br>0<br>2<br>0<br>1<br>2<br>0<br>0<br>2<br>0<br>2<br>0<br>2<br>0<br>2<br>0<br>2<br>0<br>2<br>0  | oun<br>0ef<br>7<br>5<br>0<br>5<br>2<br>0<br>0<br>3<br>0<br>5   | ds<br>Tot<br>6<br>7<br>7<br>0<br>6<br>4<br>0<br>0<br>5<br>0<br>7  | PF 2 5 1 3 2 4 0 0 0 0            | 4<br>8<br>16<br>13<br>14<br>8<br>0<br>0<br>24           | 0<br>0<br>2<br>5<br>0<br>0<br>0<br>1<br>4      | 0<br>2<br>2<br>3<br>1<br>0<br>0<br>0                | 0<br>1<br>0<br>0<br>0<br>0                     | 0<br>0<br>0<br>0<br>2<br>0<br>0<br>0<br>3                | Min<br>17<br>17<br>31<br>27<br>29  |
| 3FG<br>FT<br>Ke<br>24<br>25<br>25<br>20<br>23<br>31<br>10<br>12<br>22<br>23<br>30  | "% izt Mart. 4-5 80.0% 2m<br>htucky 90 • 10-2, 0-0<br>Haver  Richards, Nick / Knox, Kevin / Knox, Kevin / Green, Quade  Olifoy, Johns, Sacha David, Johny, Calipari, Brad Gliocous-Alexander Pulliam, Dillor Gabriel, Wenyen Team  | Total FG-FGA 1-4 2-8 5-10 4-6 5-11 3-5 0-0 0-0 9-16 0-0 1-2                | 3-Ptr<br>FG-FGA<br>0-0<br>0-3<br>0-1<br>3-4<br>1-2<br>0-0<br>0-0<br>0-0<br>1-2<br>0-0         | FT-FTA<br>2-2<br>4-5<br>6-6<br>2-2<br>3-6<br>2-3<br>0-0<br>0-0<br>5-6<br>0-0 | Reb<br>Off I<br>2<br>0<br>2<br>0<br>1<br>2<br>0<br>0<br>2<br>0<br>2<br>0<br>2<br>0<br>2<br>0<br>2<br>0<br>1<br>2<br>0<br>0<br>2<br>0<br>0<br>1<br>0<br>1  | 0 our 7 5 0 5 2 0 0 3 0 5 1  | ds<br>7 7 7 0 6 4 0 0 5 0 7 2   | PF 2 5 1 3 2 4 0 0 0 0 0 2        | 4<br>8<br>16<br>13<br>14<br>8<br>0<br>0<br>24<br>0<br>3 | 0<br>0<br>2<br>5<br>0<br>0<br>0<br>1<br>4<br>0 | 0<br>2<br>2<br>3<br>1<br>0<br>0<br>0<br>1<br>0<br>2 | 2<br>0<br>1<br>0<br>0<br>0<br>0<br>0<br>0<br>0 | 0 0 0 0 0 0 0 0 0 0 0 0                                  | Min<br>17<br>17<br>31<br>27<br>29<br>19<br>1<br>2<br>33<br>1<br>23   |
| 3FG<br>FT<br>Ke<br>24<br>25<br>25<br>20<br>23<br>31<br>10<br>12<br>22<br>23<br>30  | r s ist hair: 4-5 80.0% 2nd ntucky 90 • 10-2, 0-0  Player Richards, Nick f Knox, Kevin f Washington, PJ f Green, Quade 9 Diallo, Hamidou 9 Killeya-Jones, Sacha David, Jonny, Brad Gilqeous-Alexander Pulliam, Dillon Gabriel, Wenyen  | Total FG-FGA 1-4 2-8 5-10 4-6 5-11 3-5 0-0 9-16 0-0                        | 3-Ptr<br>FG-FGA<br>0-0<br>0-3<br>0-1<br>3-4<br>1-2<br>0-0<br>0-0<br>0-0<br>1-2<br>0-0         | FT-FTA<br>2-2<br>4-5<br>6-6<br>2-2<br>3-6<br>2-3<br>0-0<br>0-0<br>5-6<br>0-0 | Reb<br>Off I<br>2<br>0<br>2<br>0<br>1<br>2<br>0<br>0<br>2<br>0<br>2<br>0<br>2<br>0<br>2<br>0<br>2<br>0<br>1<br>2<br>0<br>0<br>2<br>0<br>0<br>1<br>0<br>1  | oun<br>0ef<br>7<br>5<br>0<br>5<br>2<br>0<br>0<br>3<br>0<br>5   | ds<br>Tot<br>6<br>7<br>7<br>0<br>6<br>4<br>0<br>0<br>5<br>0<br>7  | PF 2 5 1 3 2 4 0 0 0 0 0 2        | 4<br>8<br>16<br>13<br>14<br>8<br>0<br>0<br>24<br>0      | 0<br>0<br>2<br>5<br>0<br>0<br>0<br>1<br>4<br>0 | 0<br>2<br>2<br>3<br>1<br>0<br>0<br>0<br>1           | 2<br>0<br>1<br>0<br>0<br>0<br>0<br>0           | 0<br>0<br>0<br>0<br>2<br>0<br>0<br>0<br>0<br>3           | Min<br>17<br>17<br>31<br>27<br>29<br>19<br>1<br>2<br>33<br>1<br>23   |
| 3FG<br>FT<br>Ke:<br>34<br>35<br>30<br>30<br>31<br>10<br>10<br>32<br>32<br>30<br>32 | "% ist Mari. 4-5 80.0% Zm<br>Nucky 90 • 10-2, 0-0  Player Richards, Nick Mr. Knox, Kevin Mr. Washinidon, Player Washinidon, Playe | Total FG-FGA 1-4 2-8 5-10 4-6 5-11 3-5 0-0 9-16 0-0 1-2 30-62 d half: 17   | 3-Ptr<br>FG-FGA<br>0-0<br>0-3<br>0-1<br>3-4<br>1-2<br>0-0<br>0-0<br>1-2<br>0-0<br>1-1<br>6-13 | 2-2<br>4-5<br>6-6<br>2-2<br>3-6<br>2-3<br>0-0<br>0-0<br>5-6<br>0-0<br>0-0    | Reb<br>Off I<br>2<br>0<br>2<br>0<br>1<br>2<br>0<br>0<br>2<br>0<br>2<br>0<br>2<br>0<br>2<br>0<br>2<br>0<br>1<br>2<br>0<br>0<br>2<br>0<br>0<br>0<br>1<br>0<br>0<br>0<br>1<br>0<br>0<br>1<br>0<br>0<br>1<br>0<br>1 | oun<br>2ef<br>4<br>7<br>5<br>0<br>5<br>2<br>0<br>0<br>3<br>0<br>5<br>1   | ds<br>Tot<br>6 7<br>7 0<br>6 4<br>0 0<br>5 0<br>7 2   | PF 2 5 1 3 2 4 0 0 0 0 2 19       | 4<br>8<br>16<br>13<br>14<br>8<br>0<br>0<br>24<br>0<br>3 | 0<br>0<br>2<br>5<br>0<br>0<br>0<br>1<br>4<br>0 | 0<br>2<br>2<br>3<br>1<br>0<br>0<br>0<br>1<br>0<br>2 | 2<br>0<br>1<br>0<br>0<br>0<br>0<br>0<br>0<br>0 | 0<br>0<br>0<br>0<br>0<br>2<br>0<br>0<br>0<br>3<br>0<br>0 | Min 177 177 311 277 299 11 2 2 3 3 3 1 1 2 3 2 2 0 0 0 conductor 1 2 3 3 3 1 2 3 2 0 0 0 conductor 1 2 3 3 3 3 3 3 3 3 3 3 3 3 3 3 3 3 3 3 |
| Ke 19 10 10 10 10 10 10 10 10 10 10 10 10 10                                       | "% ist Mar." 4-5 80.0% 20.00  Player Richards, Svick Richards, Svick Rono, Kevin Washindton, P Washi   | Total FG-FGA 1-4 2-8 5-10 4-6 5-11 3-5 0-0 9-16 0-0 1-2 30-62 d half: 17   | 3-Ptr<br>FG-FGA<br>0-0<br>0-3<br>0-1<br>3-4<br>1-2<br>0-0<br>0-0<br>1-2<br>0-0<br>1-1<br>6-13 | 2-2<br>4-5<br>6-6<br>2-2<br>3-6<br>2-3<br>0-0<br>0-0<br>5-6<br>0-0<br>0-0    | Reb<br>Off 1<br>2<br>0<br>2<br>0<br>1<br>2<br>0<br>0<br>2<br>0<br>2<br>0<br>2<br>0<br>2<br>0<br>2<br>0<br>0<br>2<br>0<br>0<br>2<br>0<br>0<br>0<br>0<br>0<br>0<br>0<br>1<br>0<br>0<br>0<br>0                     | 0un<br>0ef<br>4<br>7<br>5<br>0<br>5<br>2<br>0<br>0<br>3<br>0<br>5<br>1<br>3<br>2<br>0<br>6<br>1<br>1<br>1<br>1<br>1<br>1<br>1<br>1<br>1<br>1<br>1<br>1<br>1<br>1<br>1<br>1<br>1<br>1 | ds<br>Tot<br>6<br>7<br>7<br>0<br>6<br>4<br>0<br>0<br>5<br>0<br>7<br>7<br>2<br>4<br>4<br>4<br>8<br>4<br>4<br>8<br>8<br>8<br>8<br>8<br>8<br>8<br>8<br>8<br>8<br>8<br>8<br>8 | PF 2 5 1 3 2 4 0 0 0 0 2 19 4% 2% | 4<br>8<br>16<br>13<br>14<br>8<br>0<br>0<br>24<br>0<br>3 | 0<br>0<br>2<br>5<br>0<br>0<br>0<br>1<br>4<br>0 | 0<br>2<br>2<br>3<br>1<br>0<br>0<br>0<br>1<br>0<br>2 | 2<br>0<br>1<br>0<br>0<br>0<br>0<br>0<br>0<br>0 | 0<br>0<br>0<br>0<br>0<br>2<br>0<br>0<br>0<br>3<br>0<br>0 | Min<br>17<br>17<br>31<br>27<br>29<br>19<br>1<br>2<br>33<br>1<br>23   |

Louisville 27 34 61 Kentucky 41 49 90 Last FG - LOU 2nd-02:24, UK 2nd-00:13. Largest lead - LOU by 6 1st-15:06, UK by 32 2nd-08:06. LOU led for 06:18. UK led for 30:44. Game was tied for 02:58.

Points Paint T/O Chance Break Bench LOU 30 15 15 4 13 UK 42 16 12 10 35 Score tied - 4 times. Lead changed - 4 times.

GAME 15 #23/22 TENNESSEE 76, #17/14 KENTUCKY 65

Official Basketball Box Score -- Game Totals -- Final Statistics Kentucky vs Tennessee 01/06/18 9:02 p.m. at Knoxville, Tenn. (Thompson-Boling Arena)

| March | Marc

|          | Player                  |     | FG-FGA   | FG-FGA  | FT-FTA | Off   | Def   | Tot | PF  | TP | A  | TO  | Blk | Stl | Mir    |
|----------|-------------------------|-----|----------|---------|--------|-------|-------|-----|-----|----|----|-----|-----|-----|--------|
| 04       | Richards, Nick          | f   | 4-4      | 0-0     | 1-2    | 2     | 6     | 8   | 1   | 9  | 0  | 0   | 1   | 0   | 24     |
| 05       | Knox, Kevin             | f   | 1-9      | 0-5     | 4-4    | 0     | 5     | 5   | 4   | 6  | 0  | 2   | 1   | 0   | 31     |
| 25       | Washington, PJ          | f   | 6-8      | 0-1     | 1-3    | 0     | 3     | 3   | 1   | 13 | 1  | 2   | 2   | 3   | 23     |
| 00       | Green, Quade            | g   | 5-14     | 3-7     | 1-2    | 0     | 0     | 0   | 3   | 14 | 4  | 2   | 0   | 1   | 33     |
| 03       | Diallo, Hamidou         | g   | 2-5      | 1-2     | 0-0    | 0     | - 4   | 4   | 5   | 5  | 2  | 1   | 0   | 0   | 16     |
| 01       | Killeya-Jones, Sacha    |     | 1-1      | 0-0     | 2-2    | 1     | 2     | 3   | 4   | 4  | 0  | 1   | 0   | 0   | 16     |
| 22       | Gilgeous-Alexander      |     | 1-6      | 0-0     | 1-2    | 2     | 1     | 3   | 0   | 3  | 6  | 5   | 0   | 2   | 38     |
| 32       | Gabriel, Wenyen         |     | 4-5      | 3-4     | 0-1    | 0     | 1     | 1   | 5   | 11 | 1  | 1   | 0   | 1   | 19     |
|          | Team                    |     |          |         |        | 3     | 0     | 3   |     |    |    | _ 2 |     |     |        |
|          | Totals                  |     | 24-52    | 7-19    | 10-16  | 8     | 22    | 30  | 23  | 65 | 14 | 16  | 4   | 7   | 200    |
| FG       | % 1st Half: 15-27 55.6% | 2nc | half- 9- | 25 36 0 | 1% Gan | ne: : | 24-52 | 46  | 2%  |    |    |     |     |     | hoarth |
|          |                         | 2no | half: 3  | 11 27.3 | 3% Gan | ne:   | 7-19  | 36  | .8% |    |    |     |     | R   | ebour  |
| FI       | % 1st Half: 3-4 75.0%   | 2nc | half: 7  | 12 58.3 | 3% Gan | ne: : | 10-16 | 62  | .5% |    |    |     |     |     | 1      |
| <b>.</b> | nnessee 76 • 10-4, 1-2  |     |          |         |        |       |       |     |     |    |    |     |     |     |        |
| ıeı      | nnessee /6 • 10-4, 1-2  | . 3 |          | 3-Ptr   |        |       |       |     |     |    |    |     |     |     |        |
|          |                         |     | Total    |         | 1      |       | boun  |     |     |    |    |     |     | - 1 |        |
| **       | Player                  | _   |          |         | FT-FTA |       | Def   |     |     | TP |    |     | Blk | Sti |        |
| 02       | Williams, Grant         | f   | 7-13     | 0-0     | 4-5    | 4     | 4     | 8   | 4   | 18 |    | 3   | 1   | 1   | 35     |
| 05       | Schofield, Admiral      | f   | 8-13     | 3-7     | 1-1    | 3     | 6     | 9   | 3   | 20 | 4  | 2   | 1   | 4   | 33     |
| 11       | Alexander, Kyle         | f   | 3-3      | 0-0     | 3-5    | 2     | 3     | 5   | 4   | 9  | 0  | 0   | 1   | 2   | 24     |
| 00       | Bone, Jordan            | 9   | 2-3      | 1-1     | 0-0    | 0     | 0     | 0   | 0   | 5  | 1  | 1   | 0   | 0   | 9      |
| 23       | Bowden, Jordan          | q   | 1-7      | 1-3     | 4-4    | 0     | 3     | 3   | 0   | 7  | 0  | 1   | 0   | 1   | 21     |
| 01       | Turner, Lamonte         |     | 2-11     | 2-8     | 5-7    | 0     |       | 4   |     | 11 | 5  |     | 0   |     | 30     |
|          |                         |     |          |         |        |       |       |     |     |    |    |     | U   | 0   | 30     |

FG % 1st Half: 8-24 33.3% 2nd half: 17-31 54.8% Game: 25-55 45.5% 3FG % 1st Half: 4-10 40.0% 2nd half: 4-12 33.3% Game: 8-22 36.4% FT% 1st Half: 9-9 100.0 2nd half: 9-15 60.0% Game: 18-24 75.0%

Score by periods 

In Off 2nd Fast
Points Paint T/O Chance Break Bench
UK 32 16 10 9 18
UT 30 16 16 4 17

Last FG - UK 2nd-00:51, UT 2nd-00:23. Largest lead - UK by 9 1st-07:51, UT by 11 2nd-06:18. UK last for 19:17. UT led for 13:58. Game was tied for 06:45.

Score tied - 7 times. Lead changed - 5 times.

#### GAME 18 **SOUTH CAROLINA 76, #18/16 KENTUCKY 68**

|           | ntucky 68 • 14-4, 4-2 SE  | Total                  | 3-Ptr                              |        | Pel   | noune | de  |                      |    |   |     |     |     |                        |
|-----------|---------------------------|------------------------|------------------------------------|--------|-------|-------|-----|----------------------|----|---|-----|-----|-----|------------------------|
|           | Player                    |                        |                                    | FT-FTA |       |       |     | PF                   | TP | Δ | то  | Blk | SH  | Min                    |
| 0.4       | Richards, Nick f          | 5-7                    | 0-0                                | 2-2    | 2     | 2     | 4   | 5                    | 12 | 0 | 1   | 1   | 0   | 23                     |
| 05        | Knox, Kevin f             | 6-16                   | 1-8                                | 8-10   | 1     | 7     | 8   | 3                    | 21 | 2 | 1   | 0   | 2   | 39                     |
| 25        | Washington, PJ f          | 2-3                    | 0-1                                | 6-10   | 0     | 2     | 2   | 4                    | 10 | 2 | 2   | 0   | 2   | 33                     |
| 03        | Diallo, Hamidou g         | 1-5                    | 0-0                                | 3-6    | 1     | 2     | 3   | 5                    | 5  | 0 | 2   | 0   | 1   | 25                     |
| 22        | Gilgeous-Alexander g      | 3-9                    | 0-1                                | 0-0    | 0     | 3     | 3   | 4                    | 6  | 0 | 6   | 1   | 0   | 28                     |
| 01        | Killeva-Jones, Sacha      | 2-2                    | 0-0                                | 1-3    | 0     | 3     | 3   | 4                    | 5  | 0 | 1   | 1   | 0   | 19                     |
| 02        | Vanderbilt, Jarred        | 2-5                    | 0-0                                | 2-4    | 1     | 4     | 5   | 2                    | 6  | 3 | 2   | 1   | 0   | 14                     |
| 12        | Calipari, Brad            | 0-1                    | 0-1                                | 0-0    | 0     | 0     | 0   | 0                    | 0  | 0 | 0   | 0   | 0   | 4                      |
| 32        | Gabriel, Wenyen           | 1-1                    | 0-0                                | 1-1    | 1     | 5     | 6   | 5                    | 3  | 0 | 1   | 1   | 0   | 15                     |
|           | Team                      |                        |                                    |        | 0     | 1     | 1   |                      |    |   |     |     |     |                        |
|           | Totals                    | 22-49                  | 1-11                               | 23-36  | 6     | 29    | 35  | 32                   | 68 | 7 | 16  | 5   | - 5 | 200                    |
| 3FC<br>FT | 5 % 1st Half: 0-4 0.0% 2n | i haif: I<br>i haif: 6 | 1-26 46.1<br>1-7 14.1<br>1-14 42.1 | 3% Gar | ne: 2 | 1-11  | 63  | 1.9%<br>1.1%<br>1.9% |    |   |     |     |     | Deadbal<br>ebound<br>6 |
|           | Player                    | FG-FGA                 | FG-FGA                             | FT-FTA | Off   | Def ' | Tot | PF                   | TP | Α | TO  | Blk | Sti | Min                    |
| 10        | MINAYA, Justin f          | 1-8                    | 1-4                                | 1-2    | 0     | 2     | 2   | 3                    | 4  | 0 | 0   | 0   | 0   | 16                     |
| 21        | KOTSAR, Maik f            | 3-4                    | 0-0                                | 6-9    | 0     | 6     | 6   | 4                    | 12 | 0 | 0   | 0   | 3   | 24                     |
| 30        | SILVA, Chris f            | 9-17                   | 0-0                                | 9-13   | 5     | 3     |     |                      | 27 | 0 | 1   | 1   | 0   | 35                     |
| 15        | MYERS, Wesley g           | 3-9                    | 1-4                                | 2-3    | 2     | 3     | 5   | 3                    | 9  | 1 | 0   | 0   | 1   | 28                     |
| 23        | HINSON, Evan g            | 1-2                    | 1-2                                | 0-0    | 0     | 1     | 1   | 2                    | 3  | 0 | 1   | 0   | 0   | 9                      |
| nn        | REATTY, David             | 0-3                    | 0-2                                | 0-0    | 1     | 0     | - 1 | 0                    | 0  | 0 | - 1 | 0   | 0   | 7                      |

|     |                           |    | Total  | 3-Ptr               |        |       | bour |     |     |    |    |    |     |     |                  |
|-----|---------------------------|----|--------|---------------------|--------|-------|------|-----|-----|----|----|----|-----|-----|------------------|
| ••  | Player                    |    | FG-FGA | FG-FGA              | FT-FTA | Off   | Def  | Tot | PF  | TP | A  | TO | Blk | Stl | Min              |
| 10  | MINAYA, Justin            | f  | 1-8    | 1-4                 | 1-2    | 0     | 2    | 2   | 3   | 4  | 0  | 0  | 0   | 0   | 16               |
| 21  | KOTSAR, Maik              | f  | 3-4    | 0-0                 | 6-9    | 0     | 6    | 6   | 4   | 12 | 0  | 0  | 0   | 3   | 24               |
| 30  | SILVA, Chris              | f  | 9-17   | 0-0                 | 9-13   | 5     | 3    | 8   | 3   | 27 | 0  | 1  | 1   | 0   | 35               |
| 15  |                           | g  | 3-9    | 1-4                 | 2-3    | 2     | 3    | 5   | 3   | 9  | 1  | 0  | 0   | 1   | 28               |
| 23  | HINSON, Evan              | g  | 1-2    | 1-2                 | 0-0    | 0     | 1    | 1   | 2   | 3  | 0  | 1  | 0   | 0   | 9                |
| 00  | BEATTY, David             |    | 0-3    | 0-2                 | 0-0    | 1     | 0    | 1   | 0   | 0  | 0  | 1  | 0   | 0   | 7                |
| 02  | GRAVETT, Hassani          |    | 0-2    | 0-1                 | 0-0    | 0     | 3    | 3   | 2   | 0  | 5  | 3  | 0   | 0   | 26               |
| 05  | BOOKER, Frank             |    | 5-12   | 2-9                 | 6-7    | 1     | 3    | 4   | 3   | 18 | 1  | 2  | 0   | 3   | 29               |
| 12  | GUEYE, Khadim             |    | 0-0    | 0-0                 | 0-2    | 0     | 0    | 0   | 1   | 0  | 0  | 0  | 0   | 0   | 1                |
| 13  | HAASE, Felipe             |    | 1-3    | 0-1                 | 0-0    | 0     | 2    | 2   | 5   | 2  | 4  | 1  | 0   | 0   | 12               |
| 14  | FAMOUKE DOUMBIA, I.       |    | 0-0    | 0-0                 | 1-2    | 0     | 0    | 0   | 1   | 1  | 0  | 0  | 0   | 0   | 4                |
| 33  | CUDD, Jason               |    | 0-1    | 0-0                 | 0-0    | 0     | 0    | 0   | 0   | 0  | 0  | 0  | 0   | 0   | 9                |
|     | Team                      |    |        |                     |        | 5     | 3    | 8   |     |    |    |    |     |     |                  |
|     | Totals                    |    | 23-61  | 5-23                | 25-38  | 14    | 26   | 40  | 27  | 76 | 11 | 9  | 1   | 7   | 200              |
| 3FC | 96 1st Half: 3-14 21.4% 2 | no |        | -31 41.9<br>-9 22.2 | % Gar  | ne: 2 | 5-23 | 21  | .7% |    |    |    |     |     | Deadba<br>ebound |

Officials: Joe Lindsay, Keith Kimble, Jamie Luckie Technical fouls: Kentucky-None. South Carolina-None.

In Off 2nd Fast
Points Paint T/O Chance Break Bench
UK 34 16 11 4 14
SC 32 15 12 13 21 Last FG - UK 2nd-06:12, SC 2nd-03:25. Largest lead - UK by 14 2nd-13:25, SC by 9 1st-11:51. UK led for 19:34. SC led for 16:14. Game was tied for 04:12.

#### **GAME 19** RV/RV FLORIDA 66, #18/16 KENTUCKY 64

Official Basketball Box Score -- Game Totals -- Final Statistics

| rv/rv Florida vs Kentucky              |          |
|--|----------|
| 01/20/18 8:15 pm at Rupp Arena - Lexin | gton, KY |

|  |  |                       | Total   | 3-Ptr   |  | Ret  |  |  |   |   |                                 |   |                                      |  |  |
|--|--|-----------------------|---|---|--|--|--|--|---|---|---------------------------------|---|--------------------------------------|--|--|
| ••   | Player   |                       | FG-FGA  | FG-FGA  | FT-FTA   | Off  | Def '  |  | PF  | TP  | A                               | TO  | Blk                                  |  |  |
| 25   | Stone, Keith   | f                     | 5-9   | 2-4   | 2-3  | 1  | 2  | 3  | 4   | 14  | 1                               | 1   | 0                                    | 2                                      | 2:   |
| 13   | Hayes, Kevarrius   | c                     | 4-6   | 0-0   | 1-6  | 4  | 5  | 9  | 3   | 9   | 0                               | 1   | 1                                    | 2                                      | 3.   |
| 04   | Koulechov, Egor  | q                     | 0-8   | 0-5   | 2-2  | 3  | 6  | 9  | 1   | 2   | 0                               | 0   | 1                                    | 1                                      | 3  |
| )5   |  | q                     | 4-16  | 1-7   | 2-2  | 1  | 0  | 1  | 0   | 11  | 2                               | 2   | 0                                    | 1                                      | 3  |
| 11   |  | 9                     | 5-11  | 1-5   | 2-2  | 0  | 6  | 6  | 1   | 13  | 8                               | 1   | 0                                    | 0                                      | 3  |
| 00   | Okauru, Mike   |                       | 0-0   | 0-0   | 0-0  | 0  | 0  | 0  | 1   | 0   | 0                               | 0   | 0                                    | 0                                      | -  |
| 03   | Hudson, Jalen  |                       | 4-13  | 2-8   | 7-10   | 1  | 4  | 5  | 2   | 17  | - 1                             | 1   | 1                                    | 0                                      | 2  |
| 21   | Bassett, Dontay  |                       | 0-1   | 0-0   | 0-0  | 0  | 0  | 0  | 2   | 0   | 0                               | 0   | 1                                    | 0                                      |  |
| 24   | Ballard, Deaundrae   |                       | 0-2   | 0-1   | 0-0  | 0  | 0  | 0  | 0   | 0   | 0                               | 0   | 0                                    | 0                                      |  |
|  | Team<br>Totals   |                       | 22-66   | 6-30  | 16-25  | 14   | 24   | 5<br>38  | 14  | 66  | 12                              | 1   | 4                                    | 6                                      | 20   |
| F  | 5 % 1st Half: 11-32 34.4% 2  | 2nc                   | half: 11  |   |  | ne: 2  |  |  |   |   |                                 |   |                                      |  | Dead   |
| F  |  |                       |   | 13 61.5   |  | ne: 6  | 6-25   | 64   |   |   |                                 |   |                                      | ,                                      | 5,1  |
| Ke   | T % 1st Half: 8-12 66.7% 2<br>entucky 64 • 14-5, 4-3   |                       | Total   | 13 61.5<br>3-Ptr  | 96 Gan   | ne: 1  | 6-25<br>louni  | 64<br>ds   | .0%   | теІ   |                                 | то  | Rik                                  |  | 5,1  |
| Ke   | T % 1st Half: 8-12 66.7% 2   |                       | Total   | 13 61.5   | 96 Gan   | ne: 1  | 6-25<br>louni  | 64<br>ds   | .0%   | TP 8  | A 1                             | TO 2                                      | Blk<br>2                             |  | 5,1<br>Mi  |
| Ke   | T % 1st Half: 8-12 66.7% 2<br>entucky 64 • 14-5, 4-3<br>Player   | 2nc                   | Total<br>FG-FGA   | 3-Ptr<br>FG-FGA   | % Gar  | Ret  | 6-25<br>ouni   | ds<br>Tot  | PF<br>0<br>3                                    | 8   |                                 | 2   |                                      | Stl                                    | 5,1<br>Mi  |
| F  | T % 1st Half: 8-12 66.7% 2 entucky 64 • 14-5, 4-3  Player  Richards, Nick  | 2nc                   | Total<br>FG-FGA<br>2-3  | 3-Ptr<br>FG-FGA<br>0-0  | % Gar  | Reb<br>Off   | 6-25<br>louni<br>Def<br>5<br>4                                     | ds<br>Tot<br>9<br>4<br>7   | PF 0 3 1  | 8<br>9<br>6                                 | 1<br>1<br>0                     | 3   | 2<br>0<br>1                          | Sti 0 1 1 1                            | 5,1<br>Mi<br>21  |
| Ke<br>04<br>05<br>25   | T % 1st Half: 8-12 66.7% 2 entucky 64 ● 14-5, 4-3  Player Richards, Nick Knox, Kevin Washington, PJ  | f<br>f                | Total<br>FG-FGA<br>2-3<br>4-10  | 3-Ptr<br>FG-FGA<br>0-0<br>1-4   | % Gar<br>FT-FTA<br>4-6<br>0-0  | Ret<br>Off<br>4<br>0<br>3  | 6-25<br>louni<br>Def<br>5<br>4<br>4<br>5                           | 64<br>ds<br>Tot<br>9<br>4<br>7<br>6  | PF 0 3 1 2                                      | 8<br>9<br>6<br>8                            | 1<br>1<br>0<br>3                | 2<br>3<br>1<br>2                          | 2<br>0<br>1                          | Sti 0 1 1 1 1 1                        | 5,1<br>Mi<br>2<br>2<br>2<br>2<br>3                             |
| Ke<br>04<br>05<br>05<br>03                                     | T % 1st Half: 8-12 66.7% 2 entucky 64 • 14-5, 4-3  Player Richards, Nick Knox, Kevin Washington, PJ Diallo, Hamidou Gilgeous-Alexander   | f<br>f                | Total<br>FG-FGA<br>2-3<br>4-10<br>3-10<br>3-8<br>4-12                             | 3-Ptr<br>FG-FGA<br>0-0<br>1-4<br>0-1  | FT-FTA<br>4-6<br>0-0<br>0-0<br>1-2<br>1-2                              | Ret<br>Off<br>4<br>0<br>3<br>1                                     | 6-25<br>louni<br>Def<br>5<br>4<br>4<br>5<br>4                      | 64<br>ds<br>Tot<br>9<br>4<br>7<br>6<br>4   | PF 0 3 1 2 2 2                                  | 8<br>9<br>6<br>8<br>10                      | 1<br>0<br>3<br>6                | 2<br>3<br>1<br>2<br>4                     | 2<br>0<br>1<br>1                     | Sti 0 1 1 1 1 1 1                      | 5,1<br>Mi<br>2,2<br>2,2<br>3,3                                 |
| F Ke   | T % 1st Half: 8-12 66.7% 2 Intucky 64 • 14-5, 4-3 Player Richards, Nick Knox, Kevin Washington, PJ Diallo, Hamildou Gilgeous-Alexander Green, Quade  | f<br>f<br>g           | Total<br>FG-FGA<br>2-3<br>4-10<br>3-10<br>3-8<br>4-12<br>1-8                      | 3-Ptr<br>FG-FGA<br>0-0<br>1-4<br>0-1<br>1-4<br>1-1<br>0-4                       | FT-FTA 4-6 0-0 0-0 1-2 1-2 0-0   | Ret<br>Off<br>4<br>0<br>3<br>1<br>0                                | 6-25<br>louni<br>Def<br>5<br>4<br>4<br>5<br>4                      | 64<br>Tot<br>9<br>4<br>7<br>6<br>4<br>0  | PF 0 3 1 2 2 1                                  | 8<br>9<br>6<br>8<br>10<br>2                 | 1<br>0<br>3<br>6<br>2           | 2<br>3<br>1<br>2<br>4<br>0                | 2<br>0<br>1<br>1<br>0<br>0           | Sti 0 1 1 1 1 1 0                      | 5,1<br>Mi<br>2<br>2<br>2<br>3<br>3<br>1                        |
| F Ke   | T % 1st Half: 8-12 66.7% 2  Intucky 64 • 14-5, 4-3  Player  Richards, Nick  Knox, Kevin  Washington, PJ  Diallo, Hamidou  Gilgeous-Alexander  Green, Quade  Killeya-Jones, Sacha   | f<br>f<br>g           | Total<br>FG-FGA<br>2-3<br>4-10<br>3-10<br>3-8<br>4-12<br>1-8<br>3-3               | 3-Ptr<br>FG-FGA<br>0-0<br>1-4<br>0-1<br>1-4<br>1-1<br>0-4<br>0-0                | FT-FTA<br>4-6<br>0-0<br>0-0<br>1-2<br>1-2<br>0-0<br>1-1                | Ret<br>Off<br>4<br>0<br>3<br>1<br>0<br>0<br>2                      | 6-25<br>louni<br>Def<br>5<br>4<br>4<br>5<br>4<br>0                 | 64<br>Tot<br>9<br>4<br>7<br>6<br>4<br>0<br>3                                     | PF 0 3 1 2 2 1 3                                | 8<br>9<br>6<br>8<br>10<br>2                 | 1<br>0<br>3<br>6<br>2           | 2<br>3<br>1<br>2<br>4<br>0<br>3           | 2<br>0<br>1<br>1<br>0<br>0           | Sti 0 1 1 1 1 1 0 0 0                  | 5,1<br>2,2<br>2,3<br>3,3<br>1,1                                |
| ##<br>04<br>05<br>25<br>03<br>22<br>00<br>01<br>02             | T % Ist Half: 8-12 66.7% 2 Intucky 64 • 14-5, 4-3 Player Richards, Nick Knox, Kevin Washington, PJ Diallo, Hamildou Gilgeous-Alexander Green, Quad. Killeya-Jones, Sacha Vanderbilt, Jarred  | f<br>f<br>g           | Total<br>FG-FGA<br>2-3<br>4-10<br>3-10<br>3-8<br>4-12<br>1-8<br>3-3<br>2-5        | 3-Ptr<br>FG-FGA<br>0-0<br>1-4<br>0-1<br>1-1<br>0-4<br>0-0<br>0-0                | FT-FTA<br>4-6<br>0-0<br>0-0<br>1-2<br>1-2<br>0-0<br>1-1<br>0-0         | Ret<br>Off<br>4<br>0<br>3<br>1<br>0<br>2<br>2                      | 6-25<br>louni<br>Def<br>5<br>4<br>5<br>4<br>0<br>1                 | 64<br>Tot<br>9<br>4<br>7<br>6<br>4<br>0<br>3<br>6                                | PF<br>0<br>3<br>1<br>2<br>2<br>1<br>3           | 8<br>9<br>6<br>8<br>10<br>2<br>7            | 1<br>0<br>3<br>6<br>2<br>0      | 2<br>3<br>1<br>2<br>4<br>0<br>3           | 2<br>0<br>1<br>1<br>0<br>0<br>0      | Sti<br>0<br>1<br>1<br>1<br>1<br>0<br>0 | 5,1<br>20<br>2<br>2<br>3<br>3<br>1<br>1                        |
| Ke   | T % 1z Half: 8-12 66.7% 2  ntucky 64 • 14-5, 4-3  Player Richards, Nick Knox, Kevin Washington, PJ Diallo, Hamidou Gilgeous-Alexander Green, Quade Killeya-Jones, Sacha Vanderbilt, Jarred Gabriel, Wenyen   | f<br>f<br>g           | Total<br>FG-FGA<br>2-3<br>4-10<br>3-10<br>3-8<br>4-12<br>1-8<br>3-3               | 3-Ptr<br>FG-FGA<br>0-0<br>1-4<br>0-1<br>1-4<br>1-1<br>0-4<br>0-0                | FT-FTA<br>4-6<br>0-0<br>0-0<br>1-2<br>1-2<br>0-0<br>1-1                | Ret<br>Off<br>4<br>0<br>3<br>1<br>0<br>2<br>2                      | 6-25<br>louni<br>Def<br>5<br>4<br>4<br>5<br>4<br>0<br>1<br>4<br>6  | 64<br>ds<br>Tot<br>9<br>4<br>7<br>6<br>4<br>0<br>3<br>6<br>7                     | PF 0 3 1 2 2 1 3                                | 8<br>9<br>6<br>8<br>10<br>2                 | 1<br>0<br>3<br>6<br>2           | 2<br>3<br>1<br>2<br>4<br>0<br>3           | 2<br>0<br>1<br>1<br>0<br>0           | Sti 0 1 1 1 1 1 0 0 0                  | 5,1<br>20<br>2<br>2<br>3<br>3<br>1<br>1                        |
| ##<br>04<br>05<br>25<br>03<br>22<br>00<br>01<br>02             | 17 % 1zt Half: 8-12 66.7% 2<br>entucky 64 • 14-5, 4-3<br>Player<br>Richards, Nick<br>Knox, Kevin<br>Washington, PJ<br>Washington, PJ<br>Green, Quade<br>Killeya-Jones, Sacha<br>Vanderbilt, Jarred<br>Gabriel, Wenyen<br>Team  | f<br>f<br>g           | Total<br>FG-FGA<br>2-3<br>4-10<br>3-10<br>3-8<br>4-12<br>1-8<br>3-3<br>2-5<br>4-6 | 3-Ptr<br>FG-FGA<br>0-0<br>1-4<br>0-1<br>1-4<br>1-1<br>0-4<br>0-0<br>0-0<br>1-3  | FT-FTA<br>4-6<br>0-0<br>0-0<br>1-2<br>1-2<br>0-0<br>1-1<br>0-0<br>1-1  | Ret<br>Off<br>4<br>0<br>3<br>1<br>0<br>0<br>2<br>2<br>1<br>3       | 6-25<br>louni<br>Def<br>5<br>4<br>4<br>5<br>4<br>0<br>1<br>4<br>6  | 64<br>ds<br>Tot<br>9<br>4<br>7<br>6<br>4<br>0<br>3<br>6<br>7<br>3                | PF<br>0<br>3<br>1<br>2<br>2<br>1<br>3<br>2<br>3 | 8<br>9<br>6<br>8<br>10<br>2<br>7<br>4<br>10 | 1<br>0<br>3<br>6<br>2<br>0<br>0 | 2<br>3<br>1<br>2<br>4<br>0<br>3<br>0<br>2 | 2<br>0<br>1<br>1<br>0<br>0<br>0<br>0 | Std 0 1 1 1 1 1 1 0 0 0 0 0 0          | 5,1<br>Mi<br>20<br>22<br>23<br>3<br>3<br>1<br>1<br>1           |
| F Ke   | T % 1z Half: 8-12 66.7% 2  ntucky 64 • 14-5, 4-3  Player Richards, Nick Knox, Kevin Washington, PJ Diallo, Hamidou Gilgeous-Alexander Green, Quade Killeya-Jones, Sacha Vanderbilt, Jarred Gabriel, Wenyen   | f<br>f<br>g           | Total<br>FG-FGA<br>2-3<br>4-10<br>3-10<br>3-8<br>4-12<br>1-8<br>3-3<br>2-5        | 3-Ptr<br>FG-FGA<br>0-0<br>1-4<br>0-1<br>1-1<br>0-4<br>0-0<br>0-0                | FT-FTA<br>4-6<br>0-0<br>0-0<br>1-2<br>1-2<br>0-0<br>1-1<br>0-0         | Ret<br>Off<br>4<br>0<br>3<br>1<br>0<br>0<br>2<br>2<br>1<br>3       | 6-25<br>louni<br>Def<br>5<br>4<br>4<br>5<br>4<br>0<br>1<br>4<br>6  | 64<br>ds<br>Tot<br>9<br>4<br>7<br>6<br>4<br>0<br>3<br>6<br>7                     | PF<br>0<br>3<br>1<br>2<br>2<br>1<br>3<br>2<br>3 | 8<br>9<br>6<br>8<br>10<br>2<br>7            | 1<br>0<br>3<br>6<br>2<br>0<br>0 | 2<br>3<br>1<br>2<br>4<br>0<br>3           | 2<br>0<br>1<br>1<br>0<br>0<br>0      | Sti<br>0<br>1<br>1<br>1<br>1<br>0<br>0 | 5,1<br>Mi<br>2<br>2<br>2<br>2<br>3<br>3<br>3<br>1<br>1<br>1    |
| F04<br>05<br>05<br>03<br>02<br>00<br>01<br>02<br>32<br>F0      | Twi ste Haif. 8-12 66.7% 2  Mucky 64 • 14-5, 4-3  Player  Richards, Nick  Knox, Kevin  Diallo, Hamidou  Gilgeous-Alexander  Green, Quade  Killeya-Jones, Sacha  Vanderbilt, Jarred  Gabriel, Wenyen  Team  Totals  Totals  | f<br>f<br>f<br>g<br>g | Total FG-FGA 2-3 4-10 3-10 3-8 4-12 1-8 3-3 2-5 4-6 26-65 half: 13                | 3-Ptr<br>FG-FGA<br>0-0<br>1-4<br>0-1<br>1-4<br>1-1<br>0-4<br>0-0<br>1-3<br>4-17 | FT-FTA 4-6 0-0 0-0 1-2 1-2 0-0 1-1 0-0 1-1 8-12                        | Ret<br>Off<br>4<br>0<br>3<br>1<br>0<br>0<br>2<br>2<br>1<br>3       | 6-25<br>sound<br>Def 5<br>4<br>4<br>5<br>4<br>6<br>0<br>33<br>6-65 | 64<br>ds<br>Tot<br>9<br>4<br>7<br>6<br>4<br>0<br>3<br>6<br>7<br>3<br>4<br>9      | PF 0 3 1 2 2 1 3 2 3 17 .0%                     | 8<br>9<br>6<br>8<br>10<br>2<br>7<br>4<br>10 | 1<br>0<br>3<br>6<br>2<br>0<br>0 | 2<br>3<br>1<br>2<br>4<br>0<br>3<br>0<br>2 | 2<br>0<br>1<br>1<br>0<br>0<br>0<br>0 | Stil 0 1 1 1 1 1 1 1 0 0 0 0 0 0 0 0 4 | 5,1<br>Mi<br>20<br>22<br>23<br>3<br>3<br>1<br>1<br>1<br>1<br>1 |
| F0<br>04<br>05<br>25<br>03<br>22<br>00<br>01<br>02<br>32<br>37 | T% 1zt HAIT. 8-12 66.7% 2  Mucky 64 • 14-5, 4-3  Player  Richards, Nick Knox, Kewin Washington, PJ  Diallo, Hamidou  Gilgeous-Alexander  Green, Quade  Killeya-Jones, Sacha  Vanderbilt, Jarred  Vanderbilt, Jarred  Team  Team  Totals  % 1zt Natir 13-12 40.6% 2  % 1z | f<br>f<br>f<br>g<br>g | Total<br>FG-FGA<br>2-3<br>4-10<br>3-10<br>3-8<br>4-12<br>1-8<br>3-3<br>2-5<br>4-6 | 3-Ptr<br>FG-FGA<br>0-0<br>1-4<br>0-1<br>1-4<br>1-1<br>0-4<br>0-0<br>1-3<br>4-17 | FT-FTA<br>4-6<br>0-0<br>0-0<br>1-2<br>0-0<br>1-1<br>0-0<br>1-1<br>8-12 | Reb<br>Off<br>4<br>0<br>3<br>1<br>0<br>0<br>2<br>2<br>1<br>3<br>16 | 6-25<br>sound<br>Def 5<br>4<br>4<br>5<br>4<br>6<br>0<br>33<br>6-65 | 64<br>ds<br>Tot<br>9<br>4<br>7<br>6<br>4<br>0<br>3<br>6<br>7<br>3<br>6<br>7<br>3 | PF 0 3 1 2 2 1 3 2 3 17                         | 8<br>9<br>6<br>8<br>10<br>2<br>7<br>4<br>10 | 1<br>0<br>3<br>6<br>2<br>0<br>0 | 2<br>3<br>1<br>2<br>4<br>0<br>3<br>0<br>2 | 2<br>0<br>1<br>1<br>0<br>0<br>0<br>0 | Stil 0 1 1 1 1 1 1 1 0 0 0 0 0 0 0 0 4 | 5,1<br>Mi<br>2,2<br>2,3<br>3,3<br>1,1<br>1,1                   |

#### GAME 22 #21/22 KENTUCKY 83, VANDERBILT 81°T

| va           | nderbilt 81 • 8-14, 2-7  |      |                 | 3-Ptr                           |        |                   |       |         |             |                      |        |              |       |          |                           |
|--------------|--|------|-----------------|---------------------------------|--------|-------------------|-------|---------|-------------|----------------------|--------|--------------|-------|----------|---------------------------|
|              | Pi   | 1    | Total           |                                 | FT-FTA |                   | ound  |         | PF          | TP                   |        | то           | DIII. | Stl      |                           |
| **           | Player   |      |                 | 3-6                             | 10-11  | 2                 |       | 8       |             |                      | 2<br>2 |              |       | Sti<br>O |                           |
| 11           |  | 1    | 5-9             |                                 |        |                   | 6     |         | 4           | 23                   |        | 2            | 0     |          | 43                        |
| 50           |  | f    | 3-6             | 0-0                             | 2-3    | 0                 | 1     | 1       | 2           | 8                    | 0      | 0            | 0     | 0        | 8                         |
| 00           | LEE, Saben   | 9    | 3-7             | 0-1                             | 2-4    | 0                 | 4     | 4       | 4           | 8                    | 3      | 3            | 0     | 2        | 33                        |
| 10           |  | 9    | 0-1             | 0-1                             | 0-0    | 0                 | 2     | 2       | 1           | 0                    | 0      | 1            | 0     | 0        | 11                        |
| 13           | LaCHANCE, Riley  | ٥    | 5-15            | 3-8                             | 0-1    | 0                 | 2     | 2       | 4           | 13                   | 6      | 2            | 0     | 0        | 36                        |
| 01           | WILLIS, Payton   | 1    | 3-7             | 2-5                             | 0-0    | 1                 | 3     | 4       | 0           | 8                    | 1      | 2            | 0     | 0        | 19                        |
| 02           | TOYE, Joe  | 4    | 7-11            | 1-3                             | 1-2    | 0                 | 5     | 5       | 4           | 16                   | 1      | 1            | 0     | 1        | 31                        |
| 03           | AUSTIN, JR., Larry   | 1    | 1-1             | 0-0                             | 0-0    | 0                 | 0     | 0       | 1           | 2                    | 1      | 1            | 0     | 0        | 4                         |
| 12           | BAPTISTE, Djery  | 1    | 0-0             | 0-0                             | 0-0    | 0                 | 2     | 2       | 2           | 0                    | 0      | 0            | 1     | 0        | 9                         |
| 15           | BROWN, Clevon  | 1    | 1-2             | 0-1                             | 1-2    | 5                 | 2     | 7       | 1           | 3                    | 0      | 1            | 2     | 0        | 31                        |
|              | Team<br>Totals   | 4    | 28-59           | 9-25                            | 16-23  | 10                | 27    | 2<br>37 | 23          | 81                   | 14     | 15           | 3     | 3        | 225                       |
| 3FC          | i % 1st Half: 4-10 40.0% 2i  | nd   | half: 3-        | -23 52.2<br>10 30.0<br>-14 78.6 | 9% OT: | 4-9<br>2-9<br>0-2 | 40    | .49     | 6 G         | ame:<br>ame:<br>ame: | 9-2    | 5 3          | 6.09  | 6 B      | Deadbal<br>Sebound<br>2,1 |
|              | ntucky 83 • 17-5, 6-3  |      | Total           | 3-Ptr                           | FT-FTA |                   | ounc  |         |             | 1                    |        |              |       |          | ı                         |
| **           | Player   | 4    |                 |                                 |        |                   |       |         |             | TP                   |        | TO           |       |          |                           |
| 04           |  | 1    | 2-5             | 0-0                             | 6-7    | 3                 | 3     | 6       | 3           | 10                   | 0      | 0            | 2     | 0        | 12                        |
| 05           |  | f    | 6-15            | 2-6                             | 4-7    | 1                 | 7     | 8       | 2           | 18                   | 0      | 1            | 0     | 1        | 40                        |
| 32           |  | 1    | 0-2             | 0-2                             | 0-0    | 2                 | 4     | 6       | 3           | 0                    | 0      | 2            | 0     | 1        | 31                        |
| 03           |  | 9    | 0-3             | 0-1                             | 2-4    | 0                 | 1     | 1       | 0           | 30                   | 1      | 3            | 0     | 0        | 21<br>38                  |
| 22           |  | 9    |                 | 2-4                             | 0-0    | 0                 | 0     | 1       | 3           | 12                   | 0      | 1            |       | 0        | 38                        |
| 00           | Green, Quade   | 1    | 5-11            |                                 |        |                   | 2     |         |             |                      | 0      | 0            | 0     | 0        | 12                        |
| 01           | Killeya-Jones, Sacha   | 4    | 1-1             | 0-0                             | 0-0    | 1                 | 2     | 3       | 3           | 2                    | 0      | 1            | 1     | 1        | 7                         |
| 02           | Vanderbilt, Jarred   | 1    | 2-6             | 0-0                             | 2-2    | 1                 | 4     | 5       | 2           | 6                    | 3      | 1            | 0     | 2        | 33                        |
| 25           | Washington, PJ   | 4    | 2-6             | 0-0                             | 2-2    | 1                 | 4     | 2       | 2           | ь                    | - 3    | 1            | U     | - 2      | 33                        |
|              | Team   | 4    |                 |                                 |        |                   |       |         |             |                      | -      | -            | _     | _        | 225                       |
| 3FC          | % 1st Half: 1-5 20.0% 2  | nd   |                 | -8 37.5                         | % OT:  | 10<br>4-7<br>1-1  | 57    | .19     | 6 G         | 83<br>ame:<br>ame:   | 5-3    |              | 5.79  | 6 8      | Deadbal                   |
| F            |  |      |                 |                                 | 5% OT: | 3-3               | 1     | 00.     | 0 G         | ame:                 | 20-    | 27 7         | 4.19  | 6        | 4,1                       |
| Tecl         | cials: Mike Nance, Michael Rober<br>nnical fouls: Vanderbilt-None. Ke<br>ndance: 21143 |      | ucky-Nor        | ie.                             |        |                   |       |         |             |                      |        |              |       |          |                           |
| Tecl         | nnical fouls: Vanderbilt-None. Ke<br>ndance: 21143                                     | inti |                 |                                 | _      |                   |       |         | In          | 0                    | "      | 2nd          | Fi    | ist      |                           |
| Tecl<br>Atte | nnical fouls: Vanderbilt-None. Ke<br>ndance: 21143                                     | nt   | 2nd OT<br>38 10 | Total                           | 9      |                   | Point |         | In<br>Paint | Of<br>T/             | 0 0    | 2nd<br>hance | Br    |          | Bench<br>29               |

GAME 25 TEXAS A&M 85, #24/24 KENTUCKY 74

Last FG - VU OT-00:12, UK OT-00:05. Largest lead - VU by 14 2nd-15:23, UK by 5 1st-15:47. VU led for 30:12. UK led for 12:47. Game was tied for 02:01.

Last FG - UK 2nd-00:27, TAMU 2nd-03:28. Largest lead - UK by 4 1st-07:50, TAMU by 23 2nd-05:56. UK led for 08:02. TAMU led for 26:30. Game was tied for 05:28.

# Official Basketball Box Score -- Game Totals -- Final Statistics **Kentucky vs Texas A&M** 02/10/18 7:15 PM at Reed Arena (College Station, TX) Kentucky 74 • 17-8: 6-6 SEC | Player | Fig-F48 | Fig-F FG % 1st Halft: 12-33 36.4% 2nd halft: 18-33 54.5% Game: 30-66 45.5% 3FG % 1st Halft: 3-7 42.9% 2nd halft: 3-8 37.5% Game: 6-15 40.0% FT % 1st Halft: 3-6 50.0% 2nd halft: 5-11 45.5% Game: 8-17 47.1% Total 3-Propose Total 3-Propos FG % 1st Halft: 11-36 30.6% 2nd halft: 20-30 66.7% Game: 31-66 47.0% 3FG % 1st Halft: 2-14 14.3% 2nd halft: 7-9 77.8% Game: 9-23 39.1% FT % 1st Halft: 2-6 33.3% 2nd halft: 12-17 70.6% Game: 14-23 60.9% | In Off 2nd Fast | Points | Paint T/O Chance Break Bench UK 38 17 11 10 17 | TAMU 36 16 13 18 14

#### **GAME 20 RV/RV KENTUCKY 78, MISSISSIPPI ST. 65**

Official Basketball Box Score -- Game Totals -- Final Statistics Mississippi State vs Kentucky 01/23/18 9:00 pm at Rupp Arena - Lexington, KY Mississippi State 65 • 14-6, 2-5 | Total 3-Ptr | Rebounds | Total 3-Ptr | Rebounds | | Total 3-Ptr | 26-67 5-29 8-10 10 21 31 23 65 16 11 Team Totals FG % 1st Half: 13-33 39.4% 2nd half: 13-34 38.2% Game: 26-67 38.8% 3FG % 1st Half: 3-14 21.4% 2nd half: 2-15 13.3% Game: 5-29 17.2% FT % 1st Half: 7-8 87.5% 2nd half: 1-2 50.0% Game: 8-10 80.0%

| Ke  | ntucky 78 • 15-5, 5-3   |     |         |                                    |        |     |      |     |                      |     |    |    |     |     |                         |
|-----|---|-----|---------|------------------------------------|--------|-----|------|-----|----------------------|-----|----|----|-----|-----|-------------------------|
|     |   |     | Total   | 3-Ptr                              |        |     | boun |     |                      |     |    |    |     |     |                         |
|     | Player  |     | FG-FGA  | FG-FGA                             | FT-FTA | Off | Def  | Tot | PF                   | TP  | A  | TO | Blk | Stl | Min                     |
| 04  | Richards, Nick  | f   | 0-1     | 0-0                                | 0-0    | 0   | 1    | 1   | 0                    | 0   | 0  | 0  | 0   | 0   | 11                      |
| 05  | Knox, Kevin   | f   | 5-6     | 4-4                                | 5-6    | 1   | 5    | 6   | 1                    | 19  |    | 4  | 0   | 2   | 36                      |
| 25  | Washington, PJ  | f   | 6-10    | 0-2                                | 10-14  | 2   | 4    | 6   | 2                    | 22  | 2  | 2  | 2   | 3   | 31                      |
| 03  |   | 9   | 3-8     | 0-2                                | 0-1    | 0   | 7    | 7   | 2                    | 6   | 2  | 3  | 2   | 2   |                         |
| 22  |   | 9   | 6-15    | 0-3                                | 4-4    | 0   | - 4  | 4   | 1                    | 16  | 6  | 0  | 0   | 0   |                         |
| 00  | Green, Quade  |     | 0-2     | 0-1                                | 4-4    | 0   | 0    | 0   | 1                    | - 4 | 0  | 1  | 0   | 0   | 20                      |
| 01  | Killeya-Jones, Sacha  |     | 1-3     | 0-0                                | 0-1    | 2   | 1    | 3   | 0                    | 2   | 0  | 1  | 0   | 0   | 10                      |
| 02  | Vanderbilt, Jarred  |     | 1-7     | 0-0                                | 0-0    | 4   | 3    | 7   | 2                    | 2   | 0  | 0  | 1   | 0   | 11                      |
| 32  | Gabriel, Wenyen   |     | 3-6     | 1-2                                | 0-0    | 3   | 3    | 6   | 4                    | 7   | 0  | 0  | 0   | 0   | 19                      |
|     | Team  |     |         |                                    |        | 1   | 0    | 1   |                      |     |    |    |     |     |                         |
|     | Totals  |     | 25-58   | 5-14                               | 23-30  | 13  | 28   | 41  | 13                   | 78  | 11 | 11 | 5   | 7   | 200                     |
| 3FG | % 1st Half: 3-8 37.5% 2   | inc | half: 2 | !-27 44.4<br>!-6 33.3<br>!-18 77.8 | 1% Gan | ne: | 5-14 | 35  | 1.1%<br>i.7%<br>i.7% |     |    |    |     |     | Deadba<br>teboun<br>5,1 |
| ect | ials: Pat Adams, Karl Hess, Vla<br>Inical fouls: Mississippi State-No<br>Indance: 20609 | one |         | ky-None.                           |        |     |      |     |                      |     |    |    |     |     |                         |

Last FG - MS 2nd-01:09, UK 2nd-01:16. Largest lead - MS by 6 1st-14:04, UK by 13 2nd-00:40. MS led for 10:29. UK led for 24:36. Game was tied for 04:53.

In Off 2nd Fast
Points Paint T/O Chance Break Bench
MS 34 18 13 12 19
UK 36 9 9 6 15 Score tied - 10 times.

#### GAME 23 MISSOURI 69, #21/22 KENTUCKY 60

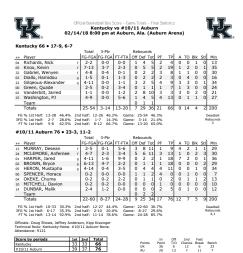
Official Basketball Box Score -- Game Totals -- Final Statistics Kentucky vs Mizzou 02/03/18 1:07 PM at Columbia, Mo. (Mizzou Arena)

|    |                      | Total  | 3-Ptr  |        | Reb | ooun | ds  |    |    |   |    |     |     |     |
|----|----------------------|--------|--------|--------|-----|------|-----|----|----|---|----|-----|-----|-----|
|    | Player               | FG-FGA | FG-FGA | FT-FTA | Off | Def  | Tot | PF | TP | Α | TO | Blk | Stl | Min |
| 03 | Diallo, Hamidou *    | 3-8    | 0-2    | 2-2    | 1   | 2    | 3   | 5  | 8  | 0 | 2  | 0   | 0   | 22  |
| 14 | Richards, Nick *     | 1-2    | 0-0    | 1-2    | 0   | 2    | 2   | 2  | 3  | 0 | 1  | 0   | 0   | 10  |
| )5 | Knox, Kevin *        | 2-6    | 0-2    | 1-3    | 2   | 1    | 3   | 3  | 5  | 1 | 2  | 0   | 0   | 25  |
| 12 | Gilgeous-Alexander * | 5-16   | 0-3    | 5-5    | 2   | 0    | 2   | 3  | 15 | 6 | 2  | 0   | 2   | 35  |
| 25 | Washington, PJ *     | 2-8    | 0-2    | 0-1    | 3   | 4    | 7   | 3  | 4  | 1 | 1  | 0   | 1   | 30  |
| 00 | Green, Quade         | 2-11   | 1-6    | 0-0    | 1   | 1    | 2   | 1  | 5  | 0 | 1  | 0   | 2   | 23  |
| 01 | Killeya-Jones, Sacha | 2-3    | 0-0    | 0-2    | 2   | 2    | 4   | 4  | 4  | 0 | 1  | 0   | 0   | 21  |
| 02 | Vanderbilt, Jarred   | 1-5    | 0-0    | 6-6    | 4   | 6    | 10  | 4  | 8  | 1 | 1  | 1   | 1   | 16  |
| 32 | Gabriel, Wenyen      | 3-8    | 1-5    | 1-2    | 0   | 1    | 1   | 4  | 8  | 0 | 1  | 1   | 1   | 18  |
|    | Team                 |        |        |        | 5   | 1    | 6   |    |    |   |    |     |     |     |
|    | Totals               | 21-67  | 2-20   | 16-23  | 20  | 20   | 40  | 29 | 60 | 9 | 12 | 2   | 7   | 200 |

| Team  |            |                                 |                                   |                | 5     | - 1  | - 6 |                     |    |    |    |     |     |                          |
|---|------------|---------------------------------|-----------------------------------|----------------|-------|------|-----|---------------------|----|----|----|-----|-----|--------------------------|
| Totals  |            | 21-67                           | 2-20                              | 16-23          | 20    | 20   | 40  | 29                  | 60 | 9  | 12 | 2   | 7   | 200                      |
| FG % 1st Half: 6-30 20.0%<br>3FG % 1st Half: 0-10 0.0%<br>FT % 1st Half: 6-11 54.5%                                       | 2nc        | half: 15<br>half: 2<br>half: 10 | -10 20.0                          | 1% Gar         | ne:   | 2-20 | 10  | .3%<br>1.0%<br>1.6% |    |    |    |     |     | Deadbal<br>sebound<br>2  |
| Mizzou 69 • 15-8, 5-5   |            |                                 |                                   |                |       |      |     |                     |    |    |    |     |     |                          |
|   |            | Total                           | 3-Ptr                             |                |       | boun |     |                     |    |    |    |     |     |                          |
| ee Player   |            | FG-FGA                          | FG-FGA                            | FT-FTA         | Off   | Def  | Tot | PF                  | TP | Α  | TO | Blk | Stl | Min                      |
| 03 ROBERTSON, Kassius   |            | 3-8                             | 2-6                               | 8-8            | 0     | 3    | 3   | 2                   | 16 | 4  | 5  | 0   | 0   | 39                       |
| 21 BARNETT, Jordan  | *          | 4-10                            | 2-7                               | 6-7            | 0     | 6    | 6   | 2                   | 16 | 1  | 4  | 1   | 0   | 38                       |
| 23 TILMON, Jeremiah   |            | 4-4                             | 0-0                               | 1-2            | 1     | 4    | 5   | 4                   | 9  | 2  | 1  | 2   | 1   | 22                       |
| 24 PURYEAR, Kevin   | *          | 2-7                             | 0-3                               | 3-4            | 3     | 2    | 5   | 2                   | 7  | 2  | 1  | 1   | 0   | 24                       |
| 33 VANLEER, Cullen  |            | 1-3                             | 1-3                               | 0-0            | 0     | 1    | 1   | 2                   | 3  | 2  | 2  | 0   | 1   | 19                       |
| 11 PORTER, Jontay   |            | 4-7                             | 2-4                               | 3-6            | 2     | 6    | 8   | 4                   | 13 | 2  | 2  | 3   | 1   | 26                       |
| 14 NIKKO, Reed  |            | 1-1                             | 0-0                               | 0-0            | 1     | 4    | 5   | 1                   | 2  | 0  | 1  | 1   | 0   | 9                        |
| 15 GEIST, Jordan  |            | 0-1                             | 0-0                               | 3-6            | 0     | 0    | 0   | 3                   | 3  | 0  | 3  | 0   | 0   | 23                       |
| Team  |            |                                 |                                   |                | 0     | 3    | 3   |                     |    |    | 1  |     |     |                          |
| Totals  |            | 19-41                           | 7-23                              | 24-33          | 7     | 29   | 36  | 20                  | 69 | 13 | 20 | 8   | 3   | 200                      |
| FG % 1st Half: 9-23 39.1%<br>3FG % 1st Half: 2-12 16.7%<br>FT % 1st Half: 8-14 57.1%<br>Officials: Pat Adams, Chuck Janes | 2nd<br>2nd |                                 | -11 45.5<br>-19 84.2<br>rard-Tada | % Gar<br>% Gar | ne: 2 | 7-23 | 30  | .3%<br>1.4%<br>1.7% |    |    |    |     |     | Deadba<br>tebound<br>4,2 |

| Score by periods                                     | 1st             | 2nd    | Total |              | In          | orr | 2nd                     | Fast  |           |
|--|-----------------|--------|-------|--------------|-------------|-----|-------------------------|-------|-----------|
| Kentucky   | 18              | 42     | 60    | Points<br>UK | Paint<br>26 | T/O | Chance<br>11            | Break | Ben<br>25 |
| Mizzou   | 28              | 41     | 69    | MU-M         | 16          | 12  | 12                      | 2     | 11        |
| Last FG - UK 2nd-00:59,<br>Largest lead - UK by 3 is | t-13:54, MU-M t | y 14 2 |       |              |             |     | - 4 times<br>ged - 5 ti |       |           |

#### **GAME 26** #10/11 AUBURN 76, RV/RV KENTUCKY 66



**GAME 21** 

**RV/RV KENTUCKY 83, #7/7 WEST VIRGINIA 76** 

| U  |  |   | Ken   | tball Box t<br>tucky v<br>0 p.m. at \  | s #7/7  | Wes  | st Vi   | irgi   | nia                           |   | s  |  |                                      |  | Ę  |
|--|--|---|---|--|---|--|---|--|-------------------------------|---|--|--|--------------------------------------|--|--|
| Ke   | ntucky 83 • 16-5   |   |   |  |   |  |   |  |                               |   |  |  |                                      |  |  |
|  |  |   | Total   | 3-Ptr  |   |  | ounc  |  |                               |   |  |  |                                      |  |  |
| **   | Player   |   |   | FG-FGA   |   |  | Def '   |  | PF                            | TP  |  | TO   |                                      | Sti  | Mi   |
| 04   | Richards, Nick   | f   | 2-4   | 0-0  | 5-6   | 2  | 6   | 8  | 4                             | 9   | 0  | 2  | 1                                    | 0  | 21   |
| 05   | Knox, Kevin  | f   | 11-17   | 5-8  | 7-8   | 4  | 3   | 7  | 1                             | 34  | 0  | 1  | 0                                    | 0  | 3  |
| 25   | Washington, P3   | f   | 1-3   | 0-0  | 0-0   | 1  | 1   | 2  | 3                             | 2   | 0  | 2  | 1                                    | 0  | 1  |
| 03   | Diallo, Hamidou  | 9   | 4-8   | 1-1  | 4-5   | 1  | 2   | 3  | 3                             | 13  | 2  | 2  | 0                                    | 0  | 2  |
| 22   | Gilgeous-Alexander   | 9   | 3-7   | 0-1<br>2-4   | 0-2<br>2-2  | 0  | 5   | 5  | 2                             | 6   | 5  | 4  | 2                                    | 0  | 3:   |
|  | Green, Quade   |   | 2-5   | 0-0  | 0-0   | 0  | 0   | 0  | 2                             | 4   | 0  | 0  | 0                                    | 1  | 1  |
| 01   | Killeya-Jones, Sacha<br>Vanderbilt, Jarred   |   | 0-5   | 0-0  | 1-2   | 7  |   | 11   | 1                             | 1   | 2  | 1  | 0                                    | 0  | 1  |
|  | Gabriel, Wenven  |   | 1-7   | 0-0  | 4-4   | 5  | 4   | 9  | 3                             | 6   | 3  | 0  | 3                                    | 0  | 2  |
| 32   | Team   |   | 1-/   | 0-4  | 4-4   | 1  | 1   | 2  | 3                             | 0   | 3  | U  | 3                                    | U  | 2  |
| _  | Totals   | _   | 26-58   | 8-18   | 23-29   | 21   |   | 49   | 20                            | 83  | 16   | 16   | 7                                    | 1  | 20   |
|  | 1% 1st Half: 5-11 45.59  |   | i half: 18  | 18 10  | 1.0 Gar   | ne: 2  | 3-29  | 79   | .3%                           |   |  |  |                                      |  | 1  |
| #7   | /7 West Virginia 76  | 6 2nd                                       | -5<br>Total   | 3-Ptr  |   | Ret  | ounc  | ds .   |                               |   |  |  |                                      |  |  |
| #7   | /7 West Virginia 76  | • 16  | -5<br>Total<br>FG-FGA   | 3-Ptr<br>FG-FGA  | FT-FTA  | Ret  | ound  | ds<br>Tot  | PF                            | TP  |  | то   |                                      | Sti  | мі   |
| #7   | /7 West Virginia 76 Player West, Lamont  | • 16  | Total<br>FG-FGA<br>1-3  | 3-Ptr<br>FG-FGA<br>0-1   | FT-FTA  | Ret<br>Off   | ound  | ds<br>Tot  | PF 2                          | 5   | 0  | 1  | 0                                    | 0  | МI<br>1  |
| #7   | /7 West Virginia 76  Player  West, Lamont Harris, Wesley   | • 16  | Total<br>FG-FGA<br>1-3<br>1-4   | 3-Ptr<br>FG-FGA<br>0-1<br>0-1  | FT-FTA<br>3-3<br>0-1  | Ret<br>Off   | Def 2   | ds<br>Tot<br>3   | PF 2                          | 5 2   | 0  | 1  | 0                                    | 0  | Mi 1 1   |
| #7   | /7 West Virginia 76  Player  West, Lamont Harris, Wesley Konate, Sagaba  | • 16  | -5<br>Total<br>FG-FGA<br>1-3<br>1-4<br>6-9  | 3-Ptr<br>FG-FGA<br>0-1<br>0-1<br>0-0   | FT-FTA<br>3-3<br>0-1<br>1-3   | Ret<br>Off<br>1<br>1<br>2  | Def 2   | ds<br>Tot<br>3<br>3<br>6   | PF 2 4 4                      | 5<br>2<br>13                                      | 0 0 1  | 0  | 0 7                                  | 0 0 1  | Mi 1 1 2   |
| #7<br>15<br>21<br>50<br>02                                     | /7 West Virginia 76 Player West, Lamont Harris, Wesley Konate, Sagaba Carter, Jevon  | • 16<br>f<br>f<br>f<br>f                    | Total<br>FG-FGA<br>1-3<br>1-4<br>6-9<br>9-20  | 3-Ptr<br>FG-FGA<br>0-1<br>0-1<br>0-0<br>4-5  | FT-FTA<br>3-3<br>0-1<br>1-3<br>4-4                                    | Ret<br>Off<br>1<br>1<br>2  | Def 2<br>2<br>2<br>4                                    | ds<br>Tot<br>3<br>6<br>3   | PF 2 4 4 2                    | 5<br>2<br>13<br>26                                | 0<br>0<br>1<br>7                               | 1<br>0<br>0<br>2                               | 0 7 0                                | 0 1 2  | Mi<br>1<br>1<br>2<br>3   |
| #7<br>15<br>21<br>50<br>02<br>04                               | /7 West Virginia 76 Player West, Lamont Harris, Wesley Konate, Sagaba Carter, Jevon Miles Jr., Daxter  | • 16  | Total<br>FG-FGA<br>1-3<br>1-4<br>6-9<br>9-20<br>2-8   | 3-Ptr<br>FG-FGA<br>0-1<br>0-1<br>0-0<br>4-5<br>0-4   | 5T-FTA<br>3-3<br>0-1<br>1-3<br>4-4<br>3-4                             | Ret<br>Off<br>1<br>1<br>2<br>1<br>0                                    | Def 2<br>2<br>2<br>4<br>2                               | ds<br>Tot<br>3<br>6<br>3   | PF 2 4 4 2 2 2                | 5<br>2<br>13<br>26<br>7                           | 0<br>0<br>1<br>7<br>3                          | 1<br>0<br>0<br>2<br>1                          | 0<br>7<br>0                          | 0 0 1 2 1  | 1<br>1<br>2<br>3<br>2  |
| #7<br>15<br>21<br>50<br>02<br>04<br>03                         | /7 West Virginia 76  Player West, Lamont Harris, Wesley Konate, Sagaba Carter, Jevon Miles Jr., Daxter Bolden, James   | • 16<br>f<br>f<br>f<br>f                    | Total<br>FG-FGA<br>1-3<br>1-4<br>6-9<br>9-20<br>2-8<br>6-12   | 3-Ptr<br>FG-FGA<br>0-1<br>0-1<br>0-0<br>4-5<br>0-4<br>5-10   | FT-FTA<br>3-3<br>0-1<br>1-3<br>4-4<br>3-4<br>0-0                      | Ret<br>Off<br>1<br>1<br>2<br>1<br>0                                    | 2<br>2<br>4<br>2<br>1                                   | ds<br>3<br>3<br>6<br>3<br>1  | PF 2 4 4 2 2 1                | 5<br>2<br>13<br>26<br>7<br>17                     | 0<br>0<br>1<br>7<br>3                          | 1<br>0<br>0<br>2<br>1                          | 0 0 7 0 0 0                          | 0 0 1 2 1 0  | Mi<br>1:<br>1:<br>2:<br>3:<br>2:<br>1:                                   |
| #7<br>15<br>21<br>50<br>02<br>04                               | /7 West Virginia 76  Player West, Lamont Harris, Wesley Konate, Sagaba Carter, Jevon Miles Jr., Daxter Bolden, James Allen, Teddy  | • 16<br>f<br>f<br>f<br>f                    | Total<br>FG-FGA<br>1-3<br>1-4<br>6-9<br>9-20<br>2-8   | 3-Ptr<br>FG-FGA<br>0-1<br>0-1<br>0-0<br>4-5<br>0-4   | 5T-FTA<br>3-3<br>0-1<br>1-3<br>4-4<br>3-4                             | Ret<br>Off<br>1<br>1<br>2<br>1<br>0                                    | Def 2<br>2<br>2<br>4<br>2                               | ds<br>Tot<br>3<br>6<br>3<br>1  | PF 2 4 4 2 2 2                | 5<br>2<br>13<br>26<br>7<br>17                     | 0<br>0<br>1<br>7<br>3                          | 1<br>0<br>0<br>2<br>1                          | 0<br>7<br>0                          | 0 0 1 2 1  | Mi<br>1:<br>1:<br>2:<br>3:<br>2:<br>1:                                   |
| #7<br>15<br>21<br>50<br>02<br>04<br>03<br>13                   | /7 West Virginia 76  Player West, Lamont Harris, Wesley Konate, Sagaba Carter, Jevon Miles Jr., Daxter Bolden, James   | • 16<br>f<br>f<br>f<br>f                    | Total<br>FG-FGA<br>1-3<br>1-4<br>6-9<br>9-20<br>2-8<br>6-12<br>0-2  | 3-Ptr<br>FG-FGA<br>0-1<br>0-1<br>0-0<br>4-5<br>0-4<br>5-10<br>0-0  | 5T-FTA<br>3-3<br>0-1<br>1-3<br>4-4<br>3-4<br>0-0<br>1-3               | Ret<br>Off<br>1<br>1<br>2<br>1<br>0<br>0                               | Def 2<br>2<br>4<br>2<br>1<br>1                          | ds<br>3<br>3<br>6<br>3<br>1  | PF 2 4 4 2 2 1 1 2            | 5<br>2<br>13<br>26<br>7<br>17                     | 0<br>0<br>1<br>7<br>3<br>0                     | 1<br>0<br>0<br>2<br>1<br>1                     | 0<br>7<br>0<br>0<br>0                | 0<br>0<br>1<br>2<br>1<br>0<br>0                                    | Mi<br>1:<br>1:<br>2:<br>3:<br>2:<br>1:                                   |
| #7<br>15<br>21<br>50<br>02<br>04<br>03<br>13                   | /7 West Virginia 76  Player West, Lamont Harris, Wesley Konate, Sagaba Carter, Jevon Miles Jr., Daxter Bolden, James Allen, Teddy Harler, Chase  | • 16<br>f<br>f<br>f<br>f                    | -5<br>Total<br>FG-FGA<br>1-3<br>1-4<br>6-9<br>9-20<br>2-8<br>6-12<br>0-2<br>1-2   | 3-Ptr<br>FG-FGA<br>0-1<br>0-1<br>0-0<br>4-5<br>0-4<br>5-10<br>0-0<br>1-2   | 5T-FTA<br>3-3<br>0-1<br>1-3<br>4-4<br>3-4<br>0-0<br>1-3<br>0-0        | Ret<br>Off<br>1<br>1<br>2<br>1<br>0<br>0                               | Def 2<br>2<br>4<br>2<br>1<br>1<br>0                     | ds<br>Tot<br>3<br>6<br>3<br>1<br>1<br>1  | PF 2 4 4 2 2 1 1 2 1          | 5<br>2<br>13<br>26<br>7<br>17<br>1<br>3           | 0<br>0<br>1<br>7<br>3<br>0<br>1                | 1<br>0<br>0<br>2<br>1<br>1<br>0<br>0           | 0<br>7<br>0<br>0<br>0<br>0           | 0<br>0<br>1<br>2<br>1<br>0<br>0                                    | Mi<br>1:<br>2:<br>3:<br>2:<br>1:<br>1:<br>2:                             |
| #7<br>15<br>21<br>50<br>02<br>04<br>03<br>13<br>14<br>23       | Player West, Lamont Harris, Wesley Konate, Sagaba Carter, Jevon Miles Jr., Daxter Bolden, James Allen, Teddy Harler, Chase Ahmad, Esa  | • 16<br>f<br>f<br>f<br>f                    | Total FG-FGA 1-3 1-4 6-9 9-20 2-8 6-12 0-2 1-2 0-7  | 3-Ptr<br>FG-FGA<br>0-1<br>0-1<br>0-0<br>4-5<br>0-4<br>5-10<br>0-0<br>1-2<br>0-1  | 87-FTA<br>3-3<br>0-1<br>1-3<br>4-4<br>3-4<br>0-0<br>1-3<br>0-0<br>0-0 | Ret<br>Off<br>1<br>1<br>2<br>1<br>0<br>0<br>1<br>1<br>3<br>2<br>2      | Def 2<br>2<br>4<br>2<br>1<br>1<br>0<br>1<br>1<br>2      | ds<br>Tot<br>3<br>3<br>6<br>3<br>1<br>1<br>1<br>2<br>4<br>4<br>2   | PF 2 4 4 2 2 1 1 1            | 5<br>2<br>13<br>26<br>7<br>17<br>1<br>3<br>0      | 0<br>0<br>1<br>7<br>3<br>0<br>1<br>0           | 1<br>0<br>0<br>2<br>1<br>1<br>0<br>0           | 0<br>0<br>7<br>0<br>0<br>0<br>0      | 0<br>0<br>1<br>2<br>1<br>0<br>0<br>0                               | Mi<br>1:<br>2:<br>3i<br>2:<br>1:<br>1:<br>2:                             |
| #7<br>15<br>21<br>50<br>02<br>04<br>03<br>13<br>14<br>23<br>25 | /7 West Virginia 76 Player West, Lamont Harris, Wesley Konate, Sagaba Carter, Jevon Miles Jr., Doxter Bolden, James Allen, Teddy Harler, Chase Ahmad, Esa Bender, Maciej   | • 16<br>f<br>f<br>f<br>f                    | FG-FGA 1-3 1-4 6-9 9-20 2-8 6-12 0-2 1-2 0-7 1-1 0-0  | 3-Ptr<br>FG-FGA<br>0-1<br>0-1<br>0-0<br>4-5<br>0-4<br>5-10<br>0-0<br>1-2<br>0-1<br>0-0   | FT-FTA 3-3 0-1 1-3 4-4 3-4 0-0 1-3 0-0 0-0 0-0                        | Ret<br>Off<br>1<br>1<br>2<br>1<br>0<br>0<br>1<br>1<br>3<br>2<br>2<br>3 | Def 2<br>2<br>4<br>2<br>1<br>1<br>0<br>1<br>1<br>2<br>0 | 3 3 6 3 1 1 1 2 4 4 2 4  | PF 2 4 4 2 2 1 1 1 1 1        | 5<br>2<br>13<br>26<br>7<br>17<br>1<br>3<br>0<br>2 | 0<br>0<br>1<br>7<br>3<br>0<br>1<br>0<br>0      | 1<br>0<br>0<br>2<br>1<br>1<br>0<br>0<br>1      | 0<br>0<br>7<br>0<br>0<br>0<br>0<br>0 | 0<br>0<br>1<br>2<br>1<br>0<br>0<br>0<br>1                          | Mil 1: 1: 2: 3: 3: 2: 1: 1: 1: 2: 1: 1: 1: 1: 1: 1: 1: 1: 1: 1: 1: 1: 1: |
| #7<br>15<br>21<br>50<br>02<br>04<br>03<br>13<br>14<br>23<br>25 | /7 West Virginia 76  Player West, Lamont Harris, Wesley Konate, Sagaba Carter, Jevon Miles Jr., Daxter Bolden, James Allen, Teddy Harler, Chase Bender, Maciej Routt, Logan  | • 16<br>f<br>f<br>f<br>f                    | Total<br>FG-FGA<br>1-3<br>1-4<br>6-9<br>9-20<br>2-8<br>6-12<br>0-2<br>1-2<br>0-7<br>1-1   | 3-Ptr<br>FG-FGA<br>0-1<br>0-1<br>0-0<br>4-5<br>0-4<br>5-10<br>0-0<br>1-2<br>0-1  | 3-3<br>0-1<br>1-3<br>4-4<br>3-4<br>0-0<br>1-3<br>0-0<br>0-0           | Ret<br>Off<br>1<br>1<br>2<br>1<br>0<br>0<br>1<br>1<br>3<br>2<br>2      | Def 2<br>2<br>4<br>2<br>1<br>1<br>0<br>1<br>1<br>2<br>0 | ds<br>Tot<br>3<br>3<br>6<br>3<br>1<br>1<br>1<br>2<br>4<br>4<br>2   | PF 2 4 4 2 2 1 1 1 1 1        | 5<br>2<br>13<br>26<br>7<br>17<br>1<br>3<br>0<br>2 | 0<br>0<br>1<br>7<br>3<br>0<br>1<br>0<br>0<br>0 | 1<br>0<br>0<br>2<br>1<br>1<br>0<br>0<br>1      | 0<br>0<br>7<br>0<br>0<br>0<br>0<br>0 | 0<br>0<br>1<br>2<br>1<br>0<br>0<br>0<br>1                          | Mi<br>11:<br>12:<br>33:<br>22:<br>11:<br>11:<br>20:                      |
| #7 15 21 50 02 04 03 13 14 23 25 31 FC 3FC F                   | /7 West Virginia 76 Player West, Jamont West, Jamont West, Wosley Konate, Sagaba Carter, Jewon Miles Jr., Daxter Bolden, James Allen, Teddy Harfer, Classe Bender, Maciej Routt, Logan Totals Bender, Macie Allen, Teddy ** Sist Mari 7-12 S-30 ** Sist Sist Miles 7-12 S-30 ** Sist Mari 7-12 S-30 ** Sis | • 16  f f f g g g g g g g g g g g g g g g g | Total FG-FGA 1-3 1-4 6-9 9-20 2-8 6-12 0-2 1-2 0-7 1-1 0-0 27-68 i half: 3 i half: 3 ii half: 3 iii half: 3 iiii half: 3 iiii half: 3 iiiiiii half: 3 iiiiiiiiiiiiiiiiiiiiiiiiiiiiiiiiiii | 3-Ptr<br>FG-FGA<br>0-1<br>0-1<br>0-0<br>4-5<br>0-4<br>5-10<br>0-0<br>1-2<br>0-1<br>0-0<br>10-24<br>13-4<br>32.4<br>14-5<br>16-5<br>10-24 | FT-FTA 3-3 0-1 1-3 4-4 0-0 1-3 0-0 0-0 0-0 12-18 % Gar                | Ret<br>Off<br>1<br>1<br>2<br>1<br>0<br>0<br>1<br>1<br>3<br>2<br>2<br>3 | Def 2 2 4 2 1 1 1 2 0 1 1 7 7 68 0 0 24                 | ds<br>3<br>3<br>6<br>3<br>1<br>1<br>1<br>1<br>2<br>4<br>4<br>4<br>2<br>4<br>3<br>4<br>3<br>4<br>3<br>4<br>3<br>4<br>4<br>3<br>4<br>4<br>4<br>4 | PF 2 4 4 2 2 1 1 1 3 23 7% 7% | 5<br>2<br>13<br>26<br>7<br>17<br>1<br>3<br>0<br>2 | 0<br>0<br>1<br>7<br>3<br>0<br>1<br>0<br>0<br>0 | 1<br>0<br>0<br>2<br>1<br>1<br>0<br>0<br>1<br>0 | 0<br>0<br>7<br>0<br>0<br>0<br>0<br>0 | 0<br>0<br>1<br>2<br>1<br>0<br>0<br>0<br>0<br>1<br>1<br>1<br>0<br>0 | Mil 1: 1: 2: 3: 3: 2: 1: 1: 1: 2: 1: 1: 1: 1: 1: 1: 1: 1: 1: 1: 1: 1: 1: |
| #7 15 21 50 02 04 03 13 14 23 25 31 FC 3FC FT                  | /7 West Virginia 76 Player West, Lamont West, Lamont Harris, Wesley Konate, Sagaba Konate, Sagaba Konate, Sagaba Miles Jr., Douter Bolden, James Allen, Teddy Harfer, Chase Ahmad, Ess Bender, Maciel Routt, Logan Totals 10 Cala 10 C | • 16  f f f g g g g g g g g g g g g g g g g | Total FG-FGA 1-3 1-4 6-9 9-20 2-8 6-12 0-2 1-2 0-7 1-1 0-0 27-68 i half: 3 i half: 3 ii half: 3 iii half: 3 iiii half: 3 iiii half: 3 iiiiiii half: 3 iiiiiiiiiiiiiiiiiiiiiiiiiiiiiiiiiii | 3-Ptr<br>FG-FGA<br>0-1<br>0-1<br>0-0<br>4-5<br>0-4<br>5-10<br>0-0<br>1-2<br>0-1<br>0-0<br>10-24<br>13-4<br>32.4<br>14-5<br>16-5<br>10-24 | FT-FTA 3-3 0-1 1-3 4-4 0-0 1-3 0-0 0-0 0-0 12-18 % Gar                | Reblem   | Def 2 2 4 2 1 1 1 2 0 1 1 7 7 68 0 0 24                 | ds<br>3<br>3<br>6<br>3<br>1<br>1<br>1<br>1<br>2<br>4<br>4<br>4<br>2<br>4<br>3<br>4<br>3<br>4<br>3<br>4<br>3<br>4<br>4<br>3<br>4<br>4<br>4<br>4 | PF 2 4 4 2 2 1 1 1 3 23 7% 7% | 5<br>2<br>13<br>26<br>7<br>17<br>1<br>3<br>0<br>2 | 0<br>0<br>1<br>7<br>3<br>0<br>1<br>0<br>0<br>0 | 1<br>0<br>0<br>2<br>1<br>1<br>0<br>0<br>1<br>0 | 0<br>0<br>7<br>0<br>0<br>0<br>0<br>0 | 0<br>0<br>1<br>2<br>1<br>0<br>0<br>0<br>0<br>1<br>1<br>1<br>0<br>0 | 2<br>Dealers   |

#### GAME 24 #15/14 TENNESSEE 61. #24/24 KENTUCKY 59

Last PG - UK 2nd-00:29, WVU 2nd-01:26. Largest lead - UK by 7 2nd-00:20, WVU by 17 1st-03:50. UK led for 08:16. WVU led for 28:03. Game was bind for 03:34.

Score tied - 6 times. Lead changed - 5 times.

| Williams, Grant r   1-3   0-0   8-10   1   2   3   4   10   2   2   1   0   2    Chrofield, Admins   r   6-16   0-0   2   4   6   2   12   1   1   1   3    Recander, Kyle   3-2   0-0   0-0   0-0   6   1   4   0   2   1   1   1   1    Recander, Kyle   3-2   0-0   0-0   0-0   0   1   0   0    Storden, Jordan   4-8   1-5   0-0   0-0   0-0   0   0   0    Storden, Jordan   4-8   1-5   0-0   0-0   0-0   0-0   0    Turner, Lamonte   6-10   4-7   0-0   0-2   2   3   16   0-3   0-0   3    Walker, Derrick   0-0   0-0   0-0   0-0   0-0   0-0   0-0    Walker, Derrick   0-0   0-0   0-0   0-0   0-0   0-0   0-0    Folial   0-0   0-0   0-0   0-0   0-0   0-0   0-0    State   0-0   0-0   0-0   0-0   0-0   0-0   0-0    Folial   0-0   0-0   0-0   0-0   0-0   0-0    State   0-0   0-0   0-0   0-0   0-0   0-0    State   0-0   0-0   0-0   0-0    State   0-0   0-0   0-0   0-0    State   0-0    State   0-0   0-0    State   0-0   0-0    State   0-0    State  | 200    | *** Piyer         Fixed Prices         Fixed Prices <th>1 0<br/>1 1<br/>2 1<br/>0 2<br/>0 2<br/>0 0<br/>0 1<br/>0 1</th> <th>2 1<br/>1 1<br/>1 2<br/>2 0<br/>1 0<br/>3 0<br/>3 0<br/>0 0<br/>0 0</th> <th>10 2<br/>12 1<br/>6 0<br/>4 4<br/>13 0<br/>16 0<br/>0 3<br/>0 0</th> <th>4 10<br/>2 12<br/>2 6<br/>1 4<br/>5 13<br/>3 16</th> <th>Tot 8<br/>3<br/>6<br/>4<br/>6</th> <th>Def To<br/>2<br/>4</th> <th>Of</th> <th></th> <th></th> <th></th> <th></th>  | 1 0<br>1 1<br>2 1<br>0 2<br>0 2<br>0 0<br>0 1<br>0 1 | 2 1<br>1 1<br>1 2<br>2 0<br>1 0<br>3 0<br>3 0<br>0 0<br>0 0 | 10 2<br>12 1<br>6 0<br>4 4<br>13 0<br>16 0<br>0 3<br>0 0 | 4 10<br>2 12<br>2 6<br>1 4<br>5 13<br>3 16 | Tot 8<br>3<br>6<br>4<br>6 | Def To<br>2<br>4        | Of  |                          |                                     |                                   |  |
|--|--|--|--|---|--|--|---------------------------|-------------------------|-----|--------------------------|-------------------------------------|-----------------------------------|--|
| Williams, Grant   1-3   0-0   6-10   1   2   3   4   10   2   2   1   0   2   Chrofield, Admins   1   6-16   0-0   2   4   6   2   12   1   1   1   3   Recarder, Kyle   2-3   0-0   0-10   0-10   6   2   12   1   1   1   3   Recarder, Kyle   3-2   0-10   0-0   0-0   0-2   2   3   16   Recarder, Kyle   3-2   0-0   0-0   0-0   0-0   0-0   Recarder, Kyle   3-2   Reca | 22 Williams, Grant   | 20 Williams, Grant         f         1.3         0-0         8-10         1         2         3         4         10         2         2         4         10         12         1         1         2         3         4         0-0         0-0         2         4         6         12         1         1         1         3         4         0-0         0-0         2         4         6         2         2         4         6         2         2         4         6         2         6         1         2         4         6         2         2         4         6         2         6         0  | 1 0<br>1 1<br>2 1<br>0 2<br>0 2<br>0 0<br>0 1<br>0 1 | 2 1<br>1 1<br>1 2<br>2 0<br>1 0<br>3 0<br>3 0<br>0 0<br>0 0 | 10 2<br>12 1<br>6 0<br>4 4<br>13 0<br>16 0<br>0 3<br>0 0 | 4 10<br>2 12<br>2 6<br>1 4<br>5 13<br>3 16 | 3<br>6<br>4<br>6          | 2 4                     |     | FG-FGA                   |                                     |                                   |  |
| Schoffeld, Admiral   r   6-16   0-6   0-0   2   4   6   2   12   1   1   1   1   2   12    Mexander, Kip   r   1-34   0-0   0-0   2   4   6   2   12   1   1   1   1   2   12    Store, Jordan   r   r   1-34   0-0   0-0   0   0   6   6   1   4   0   2   12    Store, Jordan   r   r   1-34   0-1   0-0   0   0   6   6   1   4   0   2   12    Mexander, Kip   r   1-34   0-1   0-0   0   0   0   0   0   0    Mexander, Kip   r   1-34   0-1   0-1   0-1    Mexander, Kip   r   1-34   0-1   0-1    Mexander, Kip   r   1-34    Mexander, Kip   r   1-34  | 55 Schoffel, Adminal   6-16   0-6   0-0   2 4 6 6 2 12 1 1 1 1 1 1 1 1 1 1 1 1 1 1 1   | 69 Schoffeld, Admiral         1         6-16         0-6         0-0         2         4         6         2         12         1         3         0         0         0-0         0-0         2         2         4         2         6         0         1         3         0  | 1 1<br>2 1<br>0 2<br>0 2<br>0 0<br>0 1<br>0 1        | 1 1<br>1 2<br>2 0<br>1 0<br>3 0<br>3 0<br>0 0<br>0 0        | 12 1<br>6 0<br>4 4<br>13 0<br>16 0<br>0 3<br>0 0         | 2 12<br>2 6<br>1 4<br>5 13<br>3 16         | 6<br>4<br>6<br>8          | 4                       |     |                          |                                     |                                   |  |
| Mexander, Kyle   | 13   Alexander, Kyle   1   3-4   0-0   0-0   2   2   4   2   6   0   1   2   1   | 11 Mexander, Kyle         1         3-4         0-0         0-0         2         2         4         2         6         0         1         4         0         0         0         2         2         6         0         1         4         4         4         4         4         4         4         4         4         4         4         4         4         4         4         4         6         8         5         13         0         1         0         0         2         2         1         1         6         0         0         2         2         1         1         6         0         0         0         2         2         1         0         0         0         0         2         2         1         0         0         0         0         0         2         2         1         0 <td>2 1<br/>0 2<br/>0 2<br/>0 0<br/>0 1<br/>0 1<br/>0 1</td> <td>1 2<br/>2 0<br/>1 0<br/>3 0<br/>3 0<br/>0 0<br/>0 0</td> <td>6 0<br/>4 4<br/>13 0<br/>16 0<br/>0 3<br/>0 0</td> <td>2 6<br/>1 4<br/>5 13<br/>3 16</td> <td>6 8</td> <td></td> <td></td> <td></td> <td></td> <td></td> <td></td>  | 2 1<br>0 2<br>0 2<br>0 0<br>0 1<br>0 1<br>0 1        | 1 2<br>2 0<br>1 0<br>3 0<br>3 0<br>0 0<br>0 0               | 6 0<br>4 4<br>13 0<br>16 0<br>0 3<br>0 0                 | 2 6<br>1 4<br>5 13<br>3 16                 | 6 8                       |                         |     |                          |                                     |                                   |  |
| Sone, Jordan   | 20 Booke, Jordán v 2-9 0-1 0-0 0 6 6 1 4 4 2 0 2 2 2 2 2 Bowden, Jordán v 4-8 1.5 4-4 2 6 8 5 13 0 1 0 2 2 3 1 Turrier, Lamonte 6-10 4-2 0-0 0 2 2 2 3 1 1 0 0 2 0 0 1 0 1 0 1 0 1 0 1 0 1 0 1   | 08 Done, Jordan         2 -9         0-1         0-0         0         6         6         1         4         2.2         2.3         8.2         9.2         0-1         0-0         0         6         6         1         4         3.2         1.5         4.4         0         0         2.2         2.3         1.3         0         1         3.2         1.3         0         1.3         1.3         0         1.3         0   | 0 2<br>0 2<br>0 0<br>0 1<br>0 1<br>0 1               | 2 0<br>1 0<br>3 0<br>3 0<br>0 0<br>0 0                      | 4 4<br>13 0<br>16 0<br>0 3<br>0 0                        | 1 4<br>5 13<br>3 16                        | 6                         |                         |     |                          |                                     |                                   |  |
| Boorden, Jordan         6         4         8         1         5         4         2         6         8         5         13         0         1         0         2         2         3         16         0         3         0         0         3         0         0         3         0         0         3         0         0         3         0         0         3         0  | 23 Bowden, Jordan  | 23 Bowden, Jordan   4-8   1-5   4-4   2 6   8 5   13   0 1   Turner, Lamonte   6-10   4-7   0-0   0 2   2   3   16   0 3   0 Daniel, James   0-2   0-2   0-2   0-2   0 2   2   3   16   0 3   0 Daniel, James   0-2   0-2   0-2   0-2   0 2   2   1   0   3   0 Fulkerson, John   0-0   0-0   0-0   0 0   1   0   0 0   0 Polin, Polick   0-0   0-0   0-0   0   0   0   0   0 Polin, Political   0-0   0-0   0-0   0   0   0   0   0 Political   0-0   0-0   0-0   0   0   0   0   0 Political   0-0   0-0   0-0   0   0   0   0 Political   0-0   0-0   0-0   0   0   0 Political   0-0   0-0   0-0   0 Political   0-0   0 Political   0-0   0-0   0 Political   0-0   0 Political | 0 2<br>0 0<br>0 1<br>0 1<br>0 1                      | 1 0<br>3 0<br>3 0<br>0 0<br>0 0                             | 13 0<br>16 0<br>0 3<br>0 0                               | 5 13<br>3 16                               | 8                         |                         |     |                          |                                     |                                   |  |
| Turner, Lamonte  | 20 Turner, Lamonte 21 Turner, Lamonte 21 Turner, Lamonte 22 Turner, Lamonte 23 Turner, Lamonte 24 Turner, Lamonte 25 Turner, Lamonte 27 Turner, Lamonte 27 Turner, Lamonte 28 Turner, Lamonte 28 Turner, Lamonte 29 Turner, Lamonte 29 Turner, Lamonte 20 Turner, La | 01 Turner, Jamonte         6-10         6-7         0-0         0         2         2         3         16         0         3         0 </td <td>0 0<br/>0 1<br/>0 1<br/>0 1</td> <td>3 0<br/>3 0<br/>0 0<br/>0 0</td> <td>16 0<br/>0 3<br/>0 0</td> <td>3 16</td> <td>8</td> <td></td> <td></td> <td></td> <td></td> <td></td> <td></td>   | 0 0<br>0 1<br>0 1<br>0 1                             | 3 0<br>3 0<br>0 0<br>0 0                                    | 16 0<br>0 3<br>0 0                                       | 3 16                                       | 8                         |                         |     |                          |                                     |                                   |  |
| Daniel, James 0-2 0-2 0-0 0 2 2 1 1 0 3 3 0 1 1 1 1 1 1 1 1 1 1 1 1 1 1  | 20 Daniel, James   0-2   0-2   0-0   0 2   2   1   0   3   3   0   1     Fulkerson, John   0-0   0-0   0-0   0   0   0   0   0   | 00 Daniel, James         0-2         0-2         0-0         0         2         1         1         0         3         0         0         1         0   | 0 1<br>0 1<br>0 1                                    | 3 0<br>0 0<br>0 0   | 0 3  |  |                           | 6                       |     |                          |                                     |                                   |  |
| Fulkersion, John   0-0   0-0   0-0   0   0   0   0   0   | 10   10   10   10   10   10   10   10  | 19 Fulkerson, John   | 0 1  | 0 0   | 0 0  |  | 2                         | 2                       |     |                          |                                     |                                   |  |
| Walker, Derrick 0-0 0-0 0-0 1 0 1 0 1 0 0 0 0 0 1 0 1 1 0 1 0  | 33 Walker, Derrick   | 15     Walker, Derrick     0-0     0-0     0-0     1     0     1     0     0     0     0       35     Pons, Yves     0-0     0-0     0-0     <   | 0 1  | 0 0   |  |  |                           |                         |     |                          |                                     |                                   |  |
| Profession   | 35 Poiss, Views  | 35 Pons, Yves 0-0 0-0 0-0 0-0 0 0 0 0 0 0 0 0 0 0 0  |  |   |  |  |                           |                         |     |                          |                                     |                                   |  |
| Team 22-52 5-21 12-14 8 24 32 19 51 10 13 4 9 20 10 10 10 10 10 10 10 10 10 10 10 10 10  | Team Totals at: 10-26 33-5% 20-25-25 5-21   12-14   8 3-43 12   19 61   10 13 4 9   2 Totals at: 10-26 33-5% 20-25-25   12-14   8 3-43 12   19 61   10 13 4 9   2 Totals at: 10-26 33-5% 20-25   12-14   8 3-43 12   19 61   10 13 4 9   2 Totals at: 10-26 33-5% 20-25   10-2 | Team 0 0 0 0 Totals 22-52 5-21 12-14 8 24 32 19 61 10 13 FG % 1st Half: 10-26 38.5% 2nd half: 12-26 46.2% Game: 22-52 42.3%  | 0 0  |   |  |  |                           |                         |     |                          |                                     | TTICK                             |  |
| Totals is stated: 10-26 83-59. 22-21 52-14 [8:24 32] 9 54] 10:13 4 9 20 is stated: 10-26 83-59. 22-14 12-14 8:24 32] 19 54] 10:13 4 9 20 is stated: 10-26 83-59. 22-14 12-14               | Totals   10   10   10   10   10   10   10   1  | Totals 22-52 5-21 12-14 8 24 32 19 61 10 13 FG % 1st Half: 10-26 38.5% 2nd half: 12-26 46.2% Game: 22-52 42.3%   |  |   | 0 0  | 0 0  |                           |                         |     | 0-0                      | 0-0                                 |                                   |  |
| % is is left. 10-26 38.5%; 2nd harf: 13-26 46.2%; Garne: 27-52 42.7%; Sank: 13-26 42.7%;  | Fig.   1, 1, 1, 1, 1, 1, 1, 1, 1, 1, 1, 1, 1,  | FG % 1st Half: 10-26 38.5% 2nd half: 12-26 46.2% Game: 22-52 42.3%   | 4 0 3  | 12 4  | 61 10  | 10 61                                      |                           |                         |     | E 21                     | 22 52                               |                                   |  |
| Knox, Kevin r 3-11 0-3 4-5 0 3 3 0 10 1 0 0 1 3  | 20 Dallo, Hamidou         9         0-3         0-2         0-0         0         0         0         2         0         2         0         2         0         2         0         3         -8         0         0         0         0         0         2         0         0         2         0         0         2         0         0         0         0         0         1         1         0         3         1         2         0         0         0         1         1         0 <th>os Knox, Kevin r 3-11 0-3 4-5 0 3 3 0 10 1 0</th> <th>0 1</th> <th>0 0</th> <th>10 1</th> <th>0 10</th> <th>3</th> <th>3</th> <th>1</th> <th>0-3</th> <th>3-11</th> <th>) f</th> <th>Knox, Kevi</th>  | os Knox, Kevin r 3-11 0-3 4-5 0 3 3 0 10 1 0   | 0 1  | 0 0   | 10 1   | 0 10                                       | 3                         | 3                       | 1   | 0-3                      | 3-11                                | ) f                               | Knox, Kevi   |
|  | 22 Gilgeous-Alexander     0     5-10     0-3     5-8     0     6     6     6     1     15     6     3     1     2       05 Green, Quade     6-10     2-3     1-2     0     4     0     15     0     0     0       01 Killeya-Jones, Sacha     0-0     0-0     0-2     2     0     1     1     2     2     0     1     0     0     0     0     0     0     0  |  |  | 2 1   | 4 0  |  |                           |                         | 1   | 0-1                      | 0-3                                 | 1, P3 f                           | Washingto  |
|  | 00 Green, Quade         6-10         2-3         1-2         0         4         4         0         15         0         2         0         1         1         2         0         1         0         0         0         0         0         0         0         1         1         1         2         2         0         1         0         1         1         2         2         0         1         0  |  |  |   |  |  |                           |                         |     |                          |                                     |                                   |  |
|  | 01     Killeya-Jones, Sacha     0-0     0-0     2-2     0     1     1     2     2     0     1     0     0       20     Vanderbilk, Jarred     2-3     0-1     0-0     1     0     1     0     1     0     2     0     1       12     Gobriel, Wenyen     1-1     1-1     1-2     0     1     1     4     4     0     2     1     0       Team     3     0     3     0     3  |  |  |   |  |  |                           |                         |     |                          |                                     |                                   |  |
| Gilgeous-Alexander g 5-10 0-3 5-8 0 6 6 1 15 6 3 1 2 3   | 02 Vanderbilt, Jarred 2-3 0-1 0-0 1 0 1 3 4 0 2 0 1<br>32 Gabriel, Wenyen 1-1 1-1 1-2 0 1 1 4 4 0 2 1 0<br>Team 3 0 3  |  |  |   |  |  |                           |                         |     |                          |                                     |                                   |  |
| Gilgeous-Alexander 9 5-10 0-3 5-8 0 6 6 1 15 6 3 1 2 3<br>Green, Quade 6-10 2-3 1-2 0 4 4 0 15 0 2 0 0 2   | 32 Gabriel, Wenyen 1-1 1-1 1-2 0 1 1 4 4 0 2 1 0<br>Team 3 0 3   |  |  |   |  |  |                           |                         | 1 4 | 0-0                      |                                     |                                   |  |
| Gilgeous-Alexander 9 5-10 0-3 5-8 0 6 6 1 15 6 3 1 2 3<br>Green, Quade 6-10 2-3 1-2 0 4 4 0 15 0 2 0 0 2<br>Killeya-Jones, Sacha 0-0 0-0 2-2 0 1 1 2 2 0 1 0 0   | Team 3 0 3   |  |  |   |  | 2 4  |                           |                         |     |                          |                                     |                                   |  |
| Gilgeous-Alexander     0     5-10     0-3     5-8     0     6     6     1     15     6     3     1     2     3       Green, Quade     6-10     2-3     1-2     0     4     4     0     15     0     2     0     1     1     2     2     0     1     0     0     0     0     0     2     0     1     1     2     2     0     1     0     0       Aunderbilt, Jarred     2-3     0-1     0-0     1     0     1     0     2     0     1     1     3     4     0     2     0     1     1     3     4     0     2     0     1     1     3     4     0     2     0     1     1     3     4     0     2     0     1     1     3     4     0     2     0     1     1     3     4     0     2     0     1     1     3     4     0     1     0     2     0     1     1     3     4     0     2     0     1     1     3     4     0     2     0     1     1     3     4     0     2     <   |  |  |  | 2 0   | 4 0  |  | 1                         |                         |     |                          | 2-3                                 | Jarred                            | Vanderbilt,  |
| Gilgeous-Alexander 9 5-10 0-3 5-8 0 6 6 1 15 6 3 1 2 3 6-10 0 2-3 1-2 0 4 4 0 15 0 2 0 0 2 C Manderbilt, Jarred 2-3 0-1 0-0 1 0 1 3 4 0 2 0 1 1 0 0 1 3 0 0 0 0 0 0 0 0 0 0 0 0 0  | 155 45   5 24   10-25   7 25 30   10 39   7 15 4 4   2   | Team 3 0 3   | 1 0  | 2 0   | 4 0  |  | 1                         | 1                       | 1   |                          | 2-3                                 | Jarred                            | Vanderbilt,<br>Gabriel, W                                  |
| Knox, Kevin r 3-11 0-3 4-5 0 3 3 0 10 1 0 0 Washington, PJ r 0-3 0-1 4-4 1 2 3 4 4 0 2 1 Diallo, Hamidou 0 0-3 0-2 0-0 0 0 0 2 0 0 2 0   | 00 Green, Quade         6-10         2-3         1-2         0         4         4         0         15         0         2         0         1         1         2         2         0         1         1         2         2         0         1         1         2         2         0         1         0         1         1         3         4         0         2         0         1         1         3         4         0         2         0         1         1         1         4         4         0         2         1         1         1         1         1         1         4         4         0         2         1         1         1         4         4         0         2         1         1         1         4         4         0         2         1         1         1         4         4         0         2         1         1         1         4         4         0         2         1         1         4         4         0         2         1         1         2         0         1         1         4         4         0         2         1         1  | es         Player         FG-FGA   FG-FGA   FT-FTA   Off Def Tot         PF   TP   A TO         A TO           04         Richards, Nick         f         2-4         0-0         1-2         2         6         8         2.5         0 I           05         Knox, Kevin         f         3-11         0-3         4-5         0         3         0         1         1           25         Washinqton, PJ         f         0-3         0-1         4-4         1         2         3         4         0         2           20         Dallol, Hamidou         g         0-3         0-2         0-0         0         0         0         0         0         0         0         0  | 1<br>0<br>1<br>0                                     | 1 1<br>0 0<br>2 1<br>2 0                                    | 5 0<br>10 1<br>4 0<br>0 0                                | 2 5<br>0 10<br>4 4<br>2 0                  | Tot 8<br>3<br>3           | Def To<br>6<br>3<br>2   | Of  | 0-0<br>0-3<br>0-1<br>0-2 | FG-FGA<br>2-4<br>3-11<br>0-3<br>0-3 | n f<br>n, P3 f<br>idou g          | Richards, No. 1<br>Knox, Kevi<br>Washingto<br>Diallo, Han  |
| Washington, P3 f 0-3 0-1 4-4 1 2 3 4 4 0 2 1 0 1   | 22 Gilgeous-Alexander     0     5-10     0-3     5-8     0     6     6     6     1     15     6     3     1     2       05 Green, Quade     6-10     2-3     1-2     0     4     0     15     0     0     0       01 Killeya-Jones, Sacha     0-0     0-0     0-2     2     0     1     1     2     2     0     1     0     0     0     0     0     0     0  | 25 Washington, PJ r 0-3 0-1 4-4 1 2 3 4 4 0 2  | 1 0  | 2 1   | 4 0  | 4 4  | 3                         | 2                       | 1   | 0-1                      | 0-3                                 | 1, P3 f                           | Washingto  |
|  | 22 Gilgeous-Alexander     0     5-10     0-3     5-8     0     6     6     6     1     15     6     3     1     2       05 Green, Quade     6-10     2-3     1-2     0     4     0     15     0     0     0       01 Killeya-Jones, Sacha     0-0     0-0     0-2     2     0     1     1     2     2     0     1     0     0     0     0     0     0     0  |  |  | 2 1   |  |  |                           |                         |     |                          |                                     |                                   |  |
|  | 00 Green, Quade         6-10         2-3         1-2         0         4         4         0         15         0         2         0         1         1         2         0         1         0         0         0         0         0         0         0         1         1         1         2         2         0         1         0         1         1         2         2         0         1         0  |  |  |   |  |  |                           |                         |     |                          |                                     |                                   |  |
|  | 00 Green, Quade         6-10         2-3         1-2         0         4         4         0         15         0         2         0         1         1         2         0         1         0         0         0         0         0         0         0         1         1         1         2         2         0         1         0         1         1         2         2         0         1         0  |  |  |   |  |  |                           |                         |     |                          |                                     |                                   |  |
|  | 01     Killeya-Jones, Sacha     0-0     0-0     2-2     0     1     1     2     2     0     1     0     0       20     Vanderbilk, Jarred     2-3     0-1     0-0     1     0     1     0     1     0     2     0     1       12     Gobriel, Wenyen     1-1     1-1     1-2     0     1     1     4     4     0     2     1     0       Team     3     0     3     0     3  |  |  |   |  |  |                           |                         |     |                          |                                     |                                   |  |
|  | 01     Killeya-Jones, Sacha     0-0     0-0     2-2     0     1     1     2     2     0     1     0     0       20     Vanderbilk, Jarred     2-3     0-1     0-0     1     0     1     0     1     0     2     0     1       12     Gobriel, Wenyen     1-1     1-1     1-2     0     1     1     4     4     0     2     1     0       Team     3     0     3     0     3  |  |  |   |  |  |                           |                         |     |                          |                                     |                                   |  |
|  | 01     Killeya-Jones, Sacha     0-0     0-0     2-2     0     1     1     2     2     0     1     0     0       20     Vanderbilk, Jarred     2-3     0-1     0-0     1     0     1     0     1     0     2     0     1       12     Gobriel, Wenyen     1-1     1-1     1-2     0     1     1     4     4     0     2     1     0       Team     3     0     3     0     3  |  |  |   |  |  |                           |                         |     |                          |                                     |                                   |  |
|  | 01     Killeya-Jones, Sacha     0-0     0-0     2-2     0     1     1     2     2     0     1     0     0       20     Vanderbilk, Jarred     2-3     0-1     0-0     1     0     1     0     1     0     2     0     1       12     Gobriel, Wenyen     1-1     1-1     1-2     0     1     1     4     4     0     2     1     0       Team     3     0     3     0     3  |  |  |   |  |  |                           |                         |     |                          |                                     |                                   |  |
|  | 01     Killeya-Jones, Sacha     0-0     0-0     2-2     0     1     1     2     2     0     1     0     0       20     Vanderbilk, Jarred     2-3     0-1     0-0     1     0     1     0     1     0     2     0     1       12     Gobriel, Wenyen     1-1     1-1     1-2     0     1     1     4     4     0     2     1     0       Team     3     0     3     0     3  |  |  |   |  |  |                           |                         |     |                          |                                     |                                   |  |
|  | 01     Killeya-Jones, Sacha     0-0     0-0     2-2     0     1     1     2     2     0     1     0     0       20     Vanderbilk, Jarred     2-3     0-1     0-0     1     0     1     0     1     0     2     0     1       12     Gobriel, Wenyen     1-1     1-1     1-2     0     1     1     4     4     0     2     1     0       Team     3     0     3     0     3  |  |  |   |  |  |                           |                         |     |                          |                                     |                                   |  |
|  | 01     Killeya-Jones, Sacha     0-0     0-0     2-2     0     1     1     2     2     0     1     0     0       20     Vanderbilk, Jarred     2-3     0-1     0-0     1     0     1     0     1     0     2     0     1       12     Gobriel, Wenyen     1-1     1-1     1-2     0     1     1     4     4     0     2     1     0       Team     3     0     3     0     3  |  |  |   |  |  |                           |                         | 1 0 | 0-3                      | 5-10                                | exander g                         | Gilgeous-A   |
|  | 00 Green, Quade         6-10         2-3         1-2         0         4         4         0         15         0         2         0         1         1         2         0         1         0         0         0         0         0         0         0         1         1         1         2         2         0         1         0         1         1         2         2         0         1         0  |  |  |   |  |  |                           |                         |     |                          |                                     |                                   |  |
|  | 00 Green, Quade         6-10         2-3         1-2         0         4         4         0         15         0         2         0         1         1         2         0         1         0         0         0         0         0         0         0         1         1         1         2         2         0         1         0         1         1         2         2         0         1         0  |  |  |   |  |  |                           |                         |     |                          |                                     |                                   |  |
|  | 00 Green, Quade         6-10         2-3         1-2         0         4         4         0         15         0         2         0         1         1         2         0         1         0         0         0         0         0         0         0         1         1         1         2         2         0         1         0         1         1         2         2         0         1         0  |  |  |   |  |  |                           |                         |     |                          |                                     |                                   |  |
|  | 00 Green, Quade         6-10         2-3         1-2         0         4         4         0         15         0         2         0         1         1         2         0         1         0         0         0         0         0         0         0         1         1         1         2         2         0         1         0         1         1         2         2         0         1         0  |  |  |   |  |  |                           |                         |     |                          |                                     |                                   |  |
|  | 01     Killeya-Jones, Sacha     0-0     0-0     2-2     0     1     1     2     2     0     1     0     0       20     Vanderbilk, Jarred     2-3     0-1     0-0     1     0     1     0     1     0     2     0     1       12     Gobriel, Wenyen     1-1     1-1     1-2     0     1     1     4     4     0     2     1     0       Team     3     0     3     0     3  |  |  |   |  |  |                           |                         |     |                          |                                     |                                   |  |
|  | 01     Killeya-Jones, Sacha     0-0     0-0     2-2     0     1     1     2     2     0     1     0     0       20     Vanderbilk, Jarred     2-3     0-1     0-0     1     0     1     0     1     0     2     0     1       12     Gobriel, Wenyen     1-1     1-1     1-2     0     1     1     4     4     0     2     1     0       Team     3     0     3     0     3  |  |  |   |  |  |                           |                         |     |                          |                                     |                                   |  |
| Silvenus-Alexander   5-10   0-3   5-8   0   6   6   1   15   6   3   1   2   3   | 01     Killeya-Jones, Sacha     0-0     0-0     2-2     0     1     1     2     2     0     1     0     0       20     Vanderbilk, Jarred     2-3     0-1     0-0     1     0     1     0     1     0     2     0     1       12     Gobriel, Wenyen     1-1     1-1     1-2     0     1     1     4     4     0     2     1     0       Team     3     0     3     0     3  |  |  |   |  |  |                           |                         |     |                          |                                     |                                   |  |
| Gilgeous-Alexander g 5-10 0-3 5-8 0 6 6 1 15 6 3 1 2 3   | 02 Vanderbilt, Jarred 2-3 0-1 0-0 1 0 1 3 4 0 2 0 1<br>32 Gabriel, Wenyen 1-1 1-1 1-2 0 1 1 4 4 0 2 1 0<br>Team 3 0 3  | oo Green, Quade 6-10 2-3 1-2 0 4 4 0 15 0 2  | 0 0  | 2 0   | 15 0   | 0 15                                       | 4                         | 4 .                     | 1   | 2-3                      | 6-10                                | de                                | Green, Qui   |
| Gilgeous-Alexander g 5-10 0-3 5-8 0 6 6 1 15 6 3 1 2 3   | 02 Vanderbilt, Jarred 2-3 0-1 0-0 1 0 1 3 4 0 2 0 1<br>32 Gabriel, Wenyen 1-1 1-1 1-2 0 1 1 4 4 0 2 1 0<br>Team 3 0 3  |  |  |   |  |  |                           |                         |     |                          |                                     |                                   |  |
| Gilgeous-Alexander 9 5-10 0-3 5-8 0 6 6 1 15 6 3 1 2 3 5-9 Green, Quade 6-10 2-3 1-2 0 4 4 0 15 0 2 0 0 2  | 32 Gabriel, Wenyen 1-1 1-1 1-2 0 1 1 4 4 0 2 1 0<br>Team 3 0 3   |  |  |   |  |  |                           |                         | 1 4 | 0-0                      |                                     |                                   |  |
| Gilgeous-Alexander 9 5-10 0-3 5-8 0 6 6 1 15 6 3 1 2 3 Green, Quade 6-10 2-3 1-2 0 4 4 0 15 0 2 0 0 2 Killeya-Jones, Sacha 0-0 0-0 2-2 0 1 1 2 2 0 1 0 0   | Team 3 0 3   |  |  |   |  | 2 4  |                           |                         |     |                          |                                     |                                   |  |
| Gilgeous-Alexander     0     5-10     0-3     5-8     0     6     6     1     15     6     3     1     2     3       Green, Quade     6-10     2-3     1-2     0     4     4     0     15     0     2     0     1     1     2     2     0     1     0     0     0     0     0     0     0     1     1     2     2     0     1     0     0     0     1     1     0     1     0     2     0     1     1     0     2     0     1     1     0     0     0     1     1     3     4     0     2     0     1     1     3     4     0     2     0     1     1     3     4     0     2     0     1     1     3     4     0     2     0     1     1     3     4     0     2     0     1     1     3     4     0     2     0     1     1     3     4     0     2     0     1     1     3     4     0     2     0     1     1     3     4     0     2     0     1     1     3 <td></td> <td></td> <td></td> <td>2 0</td> <td>4 0</td> <td></td> <td>1</td> <td></td> <td></td> <td></td> <td>2-3</td> <td>Jarred</td> <td>Vanderbilt,</td>   |  |  |  | 2 0   | 4 0  |  | 1                         |                         |     |                          | 2-3                                 | Jarred                            | Vanderbilt,  |
| Gilgeous-Alexander 9 5-10 0-3 5-8 0 6 6 1 15 6 3 1 2 3 6-10 0-3 5-8 0 6 6 1 15 6 3 1 2 3 6-10 0-2 0 1 0-1 0 1 3 4 6 1 0 15 0 0 0 0 0 0 0 0 0 0 0 0 0 0 0 0   | totals   119-45   3-14   18-25   7 23 30   18 59   7 15 4 4   2  |  | 1 0  | 2 0   | 4 0  |  | 1                         | 1                       | 1   |                          | 2-3                                 | Jarred                            | Vanderbilt,<br>Gabriel, W                                  |
| Gilgeous-Alexander   5-10   0-3   5-8   0 6 6 1   15 6 3 1 2 3   12 3    |  |  |  | 2 0 2 1   | 4 0<br>4 0   | 4 4  | 1 1 3                     | 1                       | 3   | 1-1                      | 2-3<br>1-1                          | Jarred                            | Vanderbilt,<br>Gabriel, W<br>Team                          |
| Gilgeous-Alexander         9 1-10         0.3         5-8         0         6         1         15         6         3         1         2           Generic, Quade         6-10         2.3         1.2         0         4         2.3         0 <t< td=""><td></td><td>Totals 19-45 3-14 18-25 7 23 30 18 59 7 15 FG % 1st Half: 8-21 38.1% 2nd half: 11-24 45.8% Game: 19-45 42.2%</td><td>4 4 2<br/>Des</td><td>2 0 2 1</td><td>4 0<br/>4 0</td><td>4 4<br/>18 59</td><td>1<br/>3<br/>30 1<br/>42.2</td><td>1<br/>0<br/>23 3<br/>19-45</td><td>me:</td><td>1-1<br/>3-14<br/>-24 45.8</td><td>2-3<br/>1-1<br/>19-45<br/>half: 11</td><td>Jarred<br/>enyen<br/>8-21 38.1% 2no</td><td>Vanderbilt,<br/>Gabriel, W<br/>Team<br/>Totals<br/>% 1st Half:</td></t<>  |  | Totals 19-45 3-14 18-25 7 23 30 18 59 7 15 FG % 1st Half: 8-21 38.1% 2nd half: 11-24 45.8% Game: 19-45 42.2%   | 4 4 2<br>Des   | 2 0 2 1   | 4 0<br>4 0   | 4 4<br>18 59                               | 1<br>3<br>30 1<br>42.2    | 1<br>0<br>23 3<br>19-45 | me: | 1-1<br>3-14<br>-24 45.8  | 2-3<br>1-1<br>19-45<br>half: 11     | Jarred<br>enyen<br>8-21 38.1% 2no | Vanderbilt,<br>Gabriel, W<br>Team<br>Totals<br>% 1st Half: |

#### **GAME 27 RV/RV KENTUCKY 81, RV/RV ALABAMA 71**

|   |   |                      | Total   | 3-Ptr   |   | Ret   |  |   |   |  |  |                        |                       |   |   |
|---|---|----------------------|---|---|---|---|--|---|---|--|--|------------------------|-----------------------|---|---|
| **  | Player  |                      |   | FG-FGA  |   |   |  |   |   | TP   |  |                        | Blk                   |   |   |
| 00  | Hall, Donata  | - 1                  | 7-8   | 0-0   | 2-5   | 3   | 3  | 6   | 3   | 16   | 0  | 0                      | 2                     | 0   | 31  |
| 04  | Giddens, Daniel   | f                    | 1-1   | 0-0   | 0-1   | 1   | 0  | 1   | 2   | 2  | 0  | 3                      | 0                     | 0   | 1   |
| 02  | Sexton, Collin  | 0                    | 4-11  | 0-4   | 4-4   | 0   | 2  | 2   | 5   | 12   | 3  | 2                      | 0                     | 0   | 2   |
| 12  | Ingram, Dazon   | 9                    | 4-7   | 1-2   | 0-0   | 2   | 1  | 3   | 3   | . 9  | 2  | 1                      | 0                     | 0   | 3:  |
| 23  | Petty, John   | 9                    | 3-11  | 3-10  | 4-4   | 0   | 1  | 1   | 1   | 13   | 3  | 3                      | 0                     | 1   | 2   |
| 03  |   |                      | 3-7   | 2-4   | 2-2   | 0   | 4  | 4   | 3   | 10   | 0  | 2                      | 1                     | 1   | 15  |
|   | Johnson Jr., Avery<br>Jones, Herbert  |                      | 1-2   | 0-0   | 0-0   | 1   | 3  | 4   | 2   | 2  | 0  | 1                      | 0                     | 0   | - 1   |
| 10  | Schaffer, Lawson  |                      | 0-0   | 0-1   | 0-1   | 1 0   | 0  | 4   | 0   | 0  | 0  | 0                      | 0                     | 0   | 0-  |
| 25  | Kev. Braxton  |                      | 2-5   | 0-3   | 1-4   | 2   | 2  | 4   | 3   | 5  | 1  | 1                      | 0                     | 1   | 11  |
| 30  | Smith, Galin  |                      | 0-0   | 0-0   | 0-0   | 0   | 0  | 0   | 0   | 0  | 0  | Ô                      | 0                     | Ô   |   |
|   |   |                      | 0.0   | 0.0   | 0.0   | 0   | 2  | 2   |   |  |  |                        |                       |   |   |
|   | Team  |                      |   |   |   |   |  |   |   |  |  |                        |                       |   |   |
| 3FC   | Totals<br>5 % 1st Half: 12-28 42.9<br>5 % 1st Half: 4-15 26.7<br>7 % 1st Half: 6-10 60.0  | % 2nd                |   | 6-24<br>1-27 51.9<br>1-9 22.2<br>-11 63.6                                       | 2% Gan  | 9<br>ne: 2<br>ne: 1                                     | 5-24   | 25  | .3%   | 71   | 11   | 13                     | 3                     |   | Deadt   |
| 3FC   | Totals<br>5 % 1st Half: 12-28 42.9<br>5 % 1st Half: 4-15 26.7   | % 2nd                | half: 14<br>half: 2<br>half: 7  | 1-27 51.9<br>1-9 22.2<br>-11 63.6   | 9% Gan<br>2% Gan  | ne: 2<br>ne: 1  | 6-55<br>5-24<br>3-21   | 47<br>25<br>61  | .3%   | 71   | 11   | 13                     | 3                     |   | Deadt   |
| SFC<br>FT<br>Ke   | Totals 5 % 1st Half: 12-28 42.9 5 % 1st Half: 4-15 26.7 7 % 1st Half: 6-10 60.0 ntucky 81 • 18-9, 7   | % 2nd                | half: 14<br>half: 2<br>half: 7  | 1-27 51.9<br>1-9 22.2<br>-11 63.6   | 9% Gan<br>2% Gan<br>5% Gan  | ne: 2<br>ne: 1<br>ne: 1                                 | 6-55<br>5-24<br>3-21   | 47<br>25<br>61  | .3%<br>.0%<br>.9%   |  |  |                        |                       |   | Deadt<br>tebou<br>4,1                         |
| SFC<br>FT<br>Ke   | Totals  5 % 1st Half: 12-28 42.9  5 % 1st Half: 4-15 26.7  7 % 1st Half: 6-10 60.0  ntucky 81 • 18-9, 7  Player   | % 2nd<br>% 2nd       | half: 14<br>half: 2<br>half: 7<br>Total<br>FG-FGA   | 3-Ptr<br>FG-FGA   | 9% Gan<br>2% Gan<br>5% Gan  | ne: 2<br>ne: 1<br>ne: 1                                 | 6-55<br>5-24<br>3-21<br>soun<br>Def  | 47<br>25<br>61<br>ds<br>Tot   | .3%<br>.0%<br>.9%   | TP   | A  | то                     | Blk                   | Sti                                       | Deadt<br>tebou<br>4,1                         |
| SFC<br>FT<br>Ke   | Totals 3% ist Half: 12-28 42-99 3% ist Half: 4-15 26.74 5% ist Half: 6-10 60.04 ntucky 81 • 18-9, 7- Player Richards, Nick  | % 2nd                | half: 14<br>half: 2<br>half: 7  | 3-Ptr<br>FG-FGA   | 9% Gan<br>2% Gan<br>5% Gan  | ne: 2<br>ne: 1<br>ne: 1                                 | 6-55<br>5-24<br>3-21   | 47<br>25<br>61<br>ds<br>Tot   | .3%<br>.0%<br>.9%   |  |  |                        |                       |   | Deadt<br>tebou<br>4,1<br>Mir                  |
| 3F0<br>F1<br><b>Ke</b>  | Totals 5 % 1st Half: 12-28 42-9: 9% 1st Half: 4-15 26-7: 9% 1st Half: 6-10 60.0' ntucky 81 • 18-9, 7- Player Richards, Nick Knox, Kevin   | % 2nd<br>% 2nd<br>-7 | thaif: 14<br>thaif: 2<br>thaif: 7<br>Total<br>FG-FGA<br>3-4   | 3-Ptr<br>FG-FGA   | 9% Gan<br>2% Gan<br>5% Gan<br>FT-FTA<br>4-4   | ne: 2<br>ne: 1<br>ne: 1                                 | 6-55<br>6-24<br>3-21<br>soun<br>Def  | 47<br>25<br>61<br>ds<br>Tot<br>4  | .3%<br>.0%<br>.9%<br>PF   | TP<br>10<br>13                                       | A  | TO 0                   | Blk 1                 | Sti                                       | Deadli<br>Min<br>2<br>2:                      |
| 3F0<br>F1<br><b>Ke</b><br>04<br>05                                    | Totals 3% ist Half: 12-28 42-99 3% ist Half: 4-15 26.74 5% ist Half: 6-10 60.04 ntucky 81 • 18-9, 7- Player Richards, Nick  | % 2nd<br>% 2nd<br>-7 | thaif: 14<br>thaif: 7<br>thaif: 7<br>Total<br>FG-FGA<br>3-4<br>4-10   | 3-Ptr<br>FG-FGA<br>0-0<br>1-3   | 9% Gan<br>2% Gan<br>5% Gan<br>FT-FTA<br>4-4<br>4-4  | ne: 2<br>ne: 1<br>ne: 1<br>Ret<br>Off                   | 6-55<br>6-24<br>3-21<br>soun<br>Def<br>2   | 47<br>25<br>61<br>ds<br>Tot   | .3%<br>.0%<br>.9%<br>PF<br>3                                      | TP<br>10   | A<br>0<br>1                                    | TO 0 0                 | Blk<br>1<br>0         | Sti 0                                     | Min 2 2:                                      |
| 3F0<br>F1<br><b>Ke</b><br>04<br>05<br>32                              | Totals 3 % 1st Half: 12-28 42.99 5 % 1st Half: 4-15 26.71 6 1st Half: 6-10 60.01 ntucky 81 • 18-9, 7- Player Richards, Nick Knox, Kevin Gabriel, Wenyen   | % 2nd<br>% 2nd<br>-7 | thaif: 14<br>thaif: 7<br>Total<br>FG-FGA<br>3-4<br>4-10<br>2-6  | 3-Ptr<br>FG-FGA<br>0-0<br>1-3<br>1-4  | 6% Gan<br>5% Gan<br>5% Gan<br>FT-FTA<br>4-4<br>4-4<br>0-2   | ne: 2 ne: 1 Ret Off 2 3 1                               | 6-55<br>5-24<br>3-21<br>soun<br>Def<br>2<br>2  | ds<br>Tot<br>4<br>5<br>7<br>4   | .3%<br>.0%<br>.9%<br>PF<br>3<br>3                                 | TP<br>10<br>13<br>5                                  | A<br>0<br>1                                    | TO 0 0 4               | Blk 1 0 1             | Sti 0 0 1                                 | Min 2 2:                                      |
| 3F0<br>F1<br>Ke<br>04<br>05<br>32<br>03                               | Totals 3 % 1st Half: 12-28 42.9' 3 % 1st Half: 4-15 26.7' 7 % 1st Half: 6-10 60.0' ntucky 81 • 18-9, 7- Player Richards, Nick Knox, Kevin Gabriel, Wenyen Diallo, Hamidou Gilgeous-Alexander  | % 2nd<br>% 2nd<br>-7 | Total<br>FG-FGA<br>3-4<br>4-10<br>2-6<br>3-9  | 3-Ptr<br>FG-FGA<br>0-0<br>1-3<br>1-4<br>0-1                                     | FT-FTA 4-4 4-4 0-2 2-2  | Ret<br>Off<br>2<br>3<br>1                               | 6-55<br>5-24<br>3-21<br>coun<br>Def<br>2<br>2<br>6<br>3  | ds<br>Tot<br>4<br>5<br>7<br>4<br>2  | .3%<br>.0%<br>.9%<br>PF<br>3<br>3<br>4<br>1                       | TP<br>10<br>13<br>5<br>8                             | A<br>0<br>1<br>0                               | TO 0 0 4 1             | Blk 1 0 1 0 0         | Sti 0 0 1 0 3 1                           | Min<br>2<br>2:<br>1:<br>1:<br>3:              |
| 3F0<br>F1<br><b>Ke</b><br>04<br>05<br>32<br>03<br>22<br>00<br>01      | Totals % 1st Half: 12-28 42-9* % 1st Half: 4-15 26.7* % 1st Half: 4-15 26.7* % 1st Half: 6-10 60.0* ntucky 81 • 18-9, 7-Player Richards, Nick Knox, Kevin Gabriel, Wenyen Diallo, Hamidou Green, Quade Killeya-Jones, Sacha Killeya-Jones, Sacha  | % 2nd<br>% 2nd<br>-7 | Total<br>FG-FGA<br>3-4<br>4-10<br>2-6<br>3-9<br>2-10<br>5-6<br>0-0  | 3-Ptr<br>FG-FGA<br>0-0<br>1-3<br>1-4<br>0-1<br>2-2<br>0-0                       | FT-FTA<br>4-4<br>4-4<br>0-2<br>2-2<br>2-2<br>0-1<br>0-0   | Ret Off 2 3 1 1 2 2 1                                   | 00un<br>Def<br>2<br>6<br>3<br>2<br>6<br>3<br>2<br>0  | ds<br>Tot<br>4<br>5<br>7<br>4<br>2<br>2   | .3%<br>.0%<br>.9%<br>PF<br>3<br>3<br>4<br>1<br>0<br>3             | TP<br>10<br>13<br>5<br>8<br>6<br>12<br>0             | A<br>0<br>1<br>0<br>0<br>4<br>4<br>0           | TO 0 0 4 1 1 1 0 1 1   | Blk 1 0 1 0 0 0 0 0 0 | Std 0 0 0 1 0 3 1 0 0                     | Min<br>2<br>2:<br>1:<br>3:<br>3:              |
| 3F0<br>F1<br><b>Ke</b><br>04<br>05<br>32<br>03<br>22<br>00<br>01      | Totals  9, 1st Hair. 12-28, 42-91, 9, 1st Hair. 4-15, 2c,77, 9, 1st Hair. 4-15, 2c,77, 9, 1st Hair. 6-10, 60.01  ntucky 81 • 18-9, 7.  Player  Richards, Nick  Knox, Kevin  Gabriel, Wenyen  Diallo, Hamidou  Gilqeous-Alexander  Green, Quade Silleya-Jones, Sacha  Vanderbilt, Jarred                         | % 2nd<br>% 2nd<br>-7 | Total FG-FGA 3-4 4-10 2-6 3-9 2-10 5-6 0-0 4-10   | 3-Ptr<br>FG-FGA<br>0-0<br>1-3<br>1-4<br>0-1<br>2-2<br>0-0<br>0-0                | FT-FTA 4-4 4-4 0-2 2-2 0-1 0-0 3-4  | Ret Off 2 3 1 1 2 2 1 5                                 | 6-55<br>5-24<br>3-21<br>00un<br>Def<br>2<br>2<br>6<br>3<br>2<br>0<br>1                                     | ds Tot 4 4 2 2 9  | .3%<br>.0%<br>.9%<br>PF<br>3<br>3<br>4<br>1<br>0<br>3<br>1<br>2   | TP<br>10<br>13<br>5<br>8<br>6<br>12<br>0             | A<br>0<br>1<br>0<br>0<br>4<br>4<br>0<br>0      | TO 0 0 4 1 1 1 0 1 1 1 | Blk 1 0 1 0 0 0 0 0 2 | Std 0 0 0 1 1 0 0 0 0 0 0 0 0 0 0 0 0 0 0 | Min 2 2: 11: 3: 3: 3: 1:                      |
| 3F0<br>F1<br><b>Ke</b><br>04<br>05<br>32<br>03<br>22<br>00<br>01      | Totals % 1st Half: 12-28 42-9* % 1st Half: 4-15 26.7* % 1st Half: 4-15 26.7* % 1st Half: 6-10 60.0* ntucky 81 • 18-9, 7-Player Richards, Nick Knox, Kevin Gabriel, Wenyen Diallo, Hamidou Gileous-Alexander Green, Quade Killeya-Jones, Sacha Vanderbilt, Jarred Washington, PJ                                 | % 2nd<br>% 2nd<br>-7 | Total<br>FG-FGA<br>3-4<br>4-10<br>2-6<br>3-9<br>2-10<br>5-6<br>0-0  | 3-Ptr<br>FG-FGA<br>0-0<br>1-3<br>1-4<br>0-1<br>2-2<br>0-0                       | FT-FTA<br>4-4<br>4-4<br>0-2<br>2-2<br>2-2<br>0-1<br>0-0   | Reb<br>Off<br>2<br>3<br>1<br>1<br>2<br>2<br>1<br>5      | 6-55<br>5-24<br>3-21<br>500un<br>Def<br>2<br>2<br>6<br>3<br>2<br>0<br>1<br>4<br>3                          | ds Tot 4 5 7 4 4 2 2 9 5  | .3%<br>.0%<br>.9%<br>PF<br>3<br>3<br>4<br>1<br>0<br>3             | TP<br>10<br>13<br>5<br>8<br>6<br>12<br>0             | A<br>0<br>1<br>0<br>0<br>4<br>4<br>0           | TO 0 0 4 1 1 1 0 1 1   | Blk 1 0 1 0 0 0 0 0 0 | Std 0 0 0 1 0 3 1 0 0                     | Min 2 2: 11: 3: 3: 3: 1:                      |
| 3F0<br>F1<br>Ke<br>04<br>05<br>32<br>03<br>22<br>00<br>01<br>02       | Totals  5% 1st Hst. 12-28 42-9' 5% 1st Hst. 12-28 42-9' 5% 1st Hst. 4-15 2c.7' 5% 1st Hst. 4-15 2c.7' 5% 1st Hst. 6-10 60.0' ntucky 81 • 18-9, 7- Player Richards, Nick Knox, Kevin Gabriel, Wenyen Diallo, Hamidou Gilqeous-Alexander Green, Quade Killeya-Jones, Sacha Wanderbilt, Jarred Washington, PJ Team | % 2nd<br>% 2nd<br>-7 | Total FG-FGA 3-4 4-10 2-6 3-9 2-10 5-6 0-0 4-10 5-9   | 3-Ptr<br>FG-FGA<br>0-0<br>1-3<br>1-4<br>0-1<br>0-1<br>2-2<br>0-0<br>0-0         | 9% Gar<br>2% Gar<br>5% Gar<br>4-4<br>4-4<br>0-2<br>2-2<br>2-2<br>0-1<br>0-0<br>3-4<br>6-9   | Ret Off 2 3 1 1 2 2 1 5 2 1                             | 6-55<br>5-24<br>3-21<br>500un<br>Def<br>2<br>2<br>6<br>3<br>2<br>0<br>1<br>4<br>3                          | ds<br>Tot<br>4<br>5<br>7<br>4<br>4<br>2<br>9<br>5<br>2  | PF 3 3 4 1 0 3 1 2 2  | TP<br>10<br>13<br>5<br>8<br>6<br>12<br>0<br>11<br>16 | A<br>0<br>1<br>0<br>0<br>4<br>4<br>0<br>0<br>1 | TO 0 0 4 1 1 1 1 5 5   | Blk 1 0 1 0 0 0 0 2 0 | Std 0 0 0 1 0 0 0 0 0 0 0 0 0 0           | Mili 2 2: 11: 3: 3: 3: 1: 2:                  |
| 3F0<br>F1<br>Ke<br>04<br>05<br>32<br>03<br>22<br>00<br>01<br>02       | Totals % 1st Half: 12-28 42-9* % 1st Half: 4-15 26.7* % 1st Half: 4-15 26.7* % 1st Half: 6-10 60.0* ntucky 81 • 18-9, 7-Player Richards, Nick Knox, Kevin Gabriel, Wenyen Diallo, Hamidou Gileous-Alexander Green, Quade Killeya-Jones, Sacha Vanderbilt, Jarred Washington, PJ                                 | % 2nd<br>% 2nd<br>-7 | Total FG-FGA 3-4 4-10 2-6 3-9 2-10 5-6 0-0 4-10   | 3-Ptr<br>FG-FGA<br>0-0<br>1-3<br>1-4<br>0-1<br>2-2<br>0-0<br>0-0                | FT-FTA 4-4 4-4 0-2 2-2 0-1 0-0 3-4  | Reb<br>Off<br>2<br>3<br>1<br>1<br>2<br>2<br>1<br>5<br>2 | 6-55<br>5-24<br>3-21<br>500un<br>Def<br>2<br>2<br>6<br>3<br>2<br>0<br>1<br>4<br>3                          | ds Tot 4 5 7 4 4 2 2 9 5  | PF 3 3 4 1 0 3 1 2 2  | TP<br>10<br>13<br>5<br>8<br>6<br>12<br>0<br>11<br>16 | A<br>0<br>1<br>0<br>0<br>4<br>4<br>0<br>0      | TO 0 0 4 1 1 1 0 1 1 1 | Blk 1 0 1 0 0 0 0 0 2 | Std 0 0 0 1 1 0 0 0 0 0 0 0 0 0 0 0 0 0 0 | Mili 2 2: 11: 3: 3: 3: 1: 2:                  |
| 3F0<br>F1<br>Ke<br>04<br>05<br>32<br>03<br>22<br>00<br>01<br>02<br>25 | Totals  % ist Hair: 12-28 42,91 % ist Hair: 4-15 26.7 % ist Hair: 6-10 60.01 ntucky 81 • 18-9, 7- Player Richards, Nick Knox, Kevin Gabriel, Wenyen Diallo, Hamidou Gilecous-Mexander Green, Quade Scha Washington, PJ Team Totals % ist Hair: 14-31 45.21  | % 2nd<br>% 2nd<br>-7 | Total FG-FGA 4-10 2-6 3-9 2-10 5-6 0-0 4-10 5-9 28-64 half: 14  | 3-Ptr<br>FG-FGA<br>0-0<br>1-3<br>1-4<br>0-1<br>0-1<br>2-2<br>0-0<br>0-0<br>4-11 | 9% Gan<br>2% Gan<br>5% Gan<br>FT-FTA<br>4-4<br>4-4<br>0-2<br>2-2<br>2-2<br>0-1<br>0-0<br>3-4<br>6-9<br>21-28                      | Ret 2 3 1 1 2 2 1 5 2 1 20 ne: 2                        | 66-55<br>5-24<br>3-21<br>500un<br>Def<br>2<br>2<br>6<br>3<br>2<br>0<br>1<br>4<br>3<br>1<br>24              | ds<br>Tot<br>4<br>5<br>7<br>4<br>4<br>2<br>2<br>9<br>5<br>2<br>4<br>4<br>4<br>4<br>4<br>4<br>4<br>4<br>4<br>4<br>4<br>4<br>4<br>4<br>4<br>4<br>4<br>4 | 9% PF 3 3 4 1 0 3 1 2 2 19  | TP<br>10<br>13<br>5<br>8<br>6<br>12<br>0<br>11<br>16 | A<br>0<br>1<br>0<br>0<br>4<br>4<br>0<br>0<br>1 | TO 0 0 4 1 1 1 1 5 5   | Blk 1 0 1 0 0 0 0 2 0 | Std 0 0 0 1 1 0 0 0 0 0 5                 | Mil. Mil. 2: 11: 3: 3: 3: 11: 2: 2: 20: Deadt |
| 3F0<br>F1<br>Ke<br>04<br>05<br>32<br>03<br>22<br>00<br>01<br>02<br>25 | Totals  % ist Hair: 12-28 42-91 % ist Hair: 4-15 26-7 % ist Hair: 6-10 60.01 ntucky 81 • 18-9, 7- Player Richards, Nick Gabriel, Wenyen Diallo, Hamidou Galiqueus-Alexander Green, Quade Killeya-Jones, Sacha Vanderbilt, Jarred Washington, PJ Team Totals   | % 2nd<br>% 2nd<br>-7 | Total FG-FGA 3-4 4-10 2-6 3-9 2-10 5-6 0-0 4-10 5-9 28-64 1 half: 14 half: 14 half: 14 half: 14 half: 14 half: 14 half: 15 half: 16 half: 17 half: 17 half: 17 half: 17 half: 17 half: 17 half: 18 half: | 3-Ptr<br>FG-FGA<br>0-0<br>1-3<br>1-4<br>0-1<br>0-1<br>2-2<br>0-0<br>0-0<br>4-11 | 9% Gar<br>25% Gar<br>5% Gar<br>FT-FTA<br>4-4<br>4-4<br>0-2<br>2-2<br>2-2<br>0-1<br>0-0<br>3-4<br>6-9<br>21-28<br>4% Gar<br>3% Gar | Ret Off 2 3 1 1 2 2 1 5 2 2 1 20                        | 26-55-5-24<br>3-21<br>200un<br>Def<br>2<br>2<br>6<br>3<br>2<br>0<br>1<br>4<br>3<br>1<br>24<br>8-64<br>4-11 | ds Tot 4 5 7 4 4 2 2 9 5 2 4 4 3 3 6  | 9%<br>9%<br>9%<br>3<br>3<br>4<br>1<br>0<br>3<br>1<br>2<br>2<br>19 | TP<br>10<br>13<br>5<br>8<br>6<br>12<br>0<br>11<br>16 | A<br>0<br>1<br>0<br>0<br>4<br>4<br>0<br>0<br>1 | TO 0 0 4 1 1 1 1 5 5   | Blk 1 0 1 0 0 0 0 2 0 | Std 0 0 0 1 1 0 0 0 0 0 5                 | Min 2 2 1 1 1 3 3 3 3 2 1 2 2 1 2 1 2 1 2 1   |

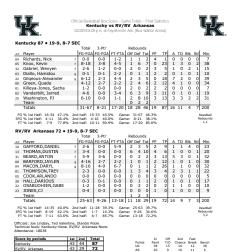


Last FG - UK 2nd-05:01, AU 2nd-01:43. Largest lead - UK by 6 1st-12:40, AU by 10 2nd-00:40. UK led for 13:40. AU led for 24:41. Game was tied for 01:34.

Score tied - 7 times.

Last FG - ALABAMA 2nd-00:32, UK 2nd-01:26. Largest lead - ALABAMA by 3 1st-19:21, UK by 11 2nd-00:44. ALABAMA led for 04:25. UK led for 31:12. Game was tied for 04:23.

#### **GAME 28 RV/RV KENTUCKY 87, RV/RV ARKANSAS 72**



#### GAME 31 RV/RV FLORIDA 80, #23/25 KENTUCKY 67

Last FG - UK 2nd-00:30, AR 2nd-00:20. Largest lead - UK by 17 2nd-00:30, AR by 11 1st-17:01. UK led for 14:41. AR led for 18:39. Game was tied for 06:40.

| F   | 3/3/18   |   | entucky<br>n. at Ex  |   |   |  |   |   | ville                                    | , Fla                                     | a.                               |                              |                       | 4                                       |
|---|--|---|--|---|---|--|---|---|--|---|----------------------------------|------------------------------|-----------------------|---|
| ĸ.  | ntucky 67 • 21-10, 10-8  | SEC   |  |   |   |  |   |   |  |   |                                  |                              |                       |   |
|   |  | Total   | 3-Ptr  |   | Pel   | ooun   | de  |   |  |   |                                  |                              |                       |   |
|   | Player   |   | FG-FGA   | ET ETA  |   |  |   | nc.   | TP                                       |   | то                               | Blk                          | CH                    | Min                                     |
| 04  | Richards, Nick r   | 1-2   | 0-0  | 0-2   | 1   | 3  | 4   | 2   | 2  | 1   | 0                                | 0                            | 0                     | 19                                      |
| 05  | Knox, Kevin r  | 3-10  | 1-5  | 5-7   | 1   | 3  | 4   | 2   | 12                                       | 0   | 1                                | 0                            | 1                     | 28                                      |
| 32  | Gabriel, Wenven  | 1-4   | 1-3  | 0-0   | 1   | 3  | 4   | 0   | 3  | 0   | 2                                | 0                            | 0                     | 22                                      |
| 03  | Diallo, Hamidou o  | 0-7   | 0-3  | 1-2   | 3   | 3  | 4   | 1   | 1  | 1   | 1                                | 0                            | 1                     | 23                                      |
| 22  | Gilgeous-Alexander o   | 7-14  | 1-2  | 2-4   | 0   | 1 2  | 4   | 1   | 17                                       | 4   | 5                                | 1                            | 0                     | 37                                      |
| 00  |  | 4-7   | 3-3  | 0-0   | 0   | 1  | 2   | 3   | 11                                       | 0   | 1                                | 0                            | 0                     | 27                                      |
| 01  | Killeva-Jones, Sacha   | 1-1   | 0-0  | 0-0   | 0   | Ô  | 0   | 0   | 2  | 0   | 0                                | 0                            | 0                     | 4                                       |
| 02  |  | 2-4   | 0-0  | 2-2   | 4   | 2  | 6   | 4   | 6  | 0   | 1                                | 1                            | 1                     | 17                                      |
| 25  | Washington, PJ   | 5-9   | 0-0  | 3-5   | 3   | 4  | 7   | 4   | 13                                       | 0   | 2                                | 0                            | 1                     | 23                                      |
| 25  | Team   | 5-9   | 0-0  | 3-5   | 3   | 1  | 4   | -4  | 13                                       | U   |                                  | U                            | -                     | 23                                      |
| _   | Totals   | 24-58   | 6.16   | 13-22   |   |  | 36  | 17  | 67                                       | 6   | 13                               | 2                            | 4                     | 200                                     |
|   |  | i half: 11<br>i half: 2   | -29 37.9<br>-9 22.2  | 9% Gar<br>2% Gar  | ne: 2   | 4-58<br>6-16   | 41  | .4%   | 0/                                       | 0   | 13                               | -                            | - 1                   | Deadbal                                 |
| 3FG<br>FT   | % 1st Half: 4-7 57.1% 2nd  | half: 10<br>half: 10  | -9 22.2<br>-18 55.6<br>EC  | 9% Gar<br>2% Gar  | ne: 2<br>ne: 1                                | 4-58<br>6-16<br>3-22   | 41<br>37<br>59  | .4%   | 07                                       | 0   | 13                               | _                            | - 1                   | Deadbal                                 |
| 3FG<br>FT   | % 1st Half: 4-7 57.1% 2nd<br>% 1st Half: 3-4 75.0% 2nd<br>/RV Florida 80 • 20-11,  | half: 2<br>half: 10<br>11-7 S<br>Total  | -9 22.2<br>-18 55.6<br>EC<br>3-Ptr   | 9% Gar<br>2% Gar<br>5% Gar  | ne: 2<br>ne: 1<br>ne: 1                       | 4-58<br>6-16<br>3-22   | 41<br>37<br>59  | .4%<br>.5%<br>.1%   |  |   |                                  |                              | 8                     | Deadbal<br>Sebound<br>5                 |
| SFC<br>FT<br>RV   | % 1st Half: 4-7 57.1% 2nd<br>% 1st Half: 3-4 75.0% 2nd<br>/RV Florida 80 • 20-11,<br>Player  | half: 2<br>half: 10<br>11-7 S<br>Total<br>FG-FGA  | -9 22.2<br>-18 55.6<br>EC<br>3-Ptr<br>FG-FGA   | 9% Gar<br>9% Gar<br>5% Gar  | ne: 2<br>ne: 1<br>Rei                         | 4-58<br>6-16<br>3-22<br>soun   | 41<br>37<br>59<br>ds<br>Tot                                 | .4%<br>.5%<br>.1%   | TP                                       | A   | то                               | Blk                          | Sti                   | Deadbal<br>sebound<br>S                 |
| RV  | % 1st Half: 4-7 57.1% 2nd<br>% 1st Half: 3-4 75.0% 2nd<br>/RV Florida 80 • 20-11,<br>Player<br>Hayes, Kevarrius c  | half: 10<br>half: 10<br>11-7 S<br>Total<br>FG-FGA<br>1-2  | -9 22.2<br>-18 55.6<br>EC<br>3-Ptr<br>FG-FGA<br>0-0                                    | 9% Gar<br>2% Gar<br>5% Gar<br>FT-FTA<br>0-2                             | ne: 2<br>ne: 1<br>Rel<br>Off                  | 4-58<br>6-16<br>3-22<br>boun<br>Def  | 41<br>37<br>59<br>ds<br>Tot                                 | .4%<br>.5%<br>.1%   | TP 2                                     | A 0                                       | TO 1                             | Blk 1                        | Sti                   | Min<br>22                               |
| 3FG<br>FT   | 96 1st Half: 4-7 57.196 2ni<br>96 1st Half: 3-4 75.096 2ni<br>/RV Florida 80 • 20-11,<br>Player<br>Hayes, Kevarrius c<br>Hudson, Jalen g   | 11-7 S<br>Total<br>FG-FGA<br>1-2<br>8-15  | -9 22.2<br>-18 55.6<br>EC 3-Ptr<br>FG-FGA<br>0-0<br>3-6                                | 9% Gar<br>2% Gar<br>5% Gar<br>FT-FTA<br>0-2<br>3-3                      | Rel<br>Off                                    | 94-58<br>6-16<br>3-22<br>boun<br>Def<br>4  | 41<br>37<br>59<br>ds<br>Tot                                 | .4%<br>.5%<br>.1%<br>PF<br>4<br>3                               | TP 2 22                                  | A<br>0<br>1                               | TO 1 0                           | Blk<br>1<br>0                | Sti 0                 | Min<br>22<br>33                         |
| 3F0<br>F1<br><b>RV</b>                                    | 96 1st Half: 4-7 57.1% 2nd<br>% 1st Half: 3-4 75.0% 2nd<br>/RV Florida 80 • 20-11,<br>Player<br>Hayes, Kevarrius c<br>Hudson, Jalen g<br>Koulechov, Egor g   | half: 10<br>11-7 S<br>Total<br>FG-FGA<br>1-2<br>8-15<br>5-7   | -9 22.2<br>-18 55.6<br>EC 3-Ptr<br>FG-FGA<br>0-0<br>3-6<br>2-3                         | 9% Gar<br>2% Gar<br>5% Gar<br>4-6                                       | Rei<br>Off<br>2<br>0                          | 24-58<br>6-16<br>3-22<br>bound<br>Def<br>4<br>1<br>3                               | 41<br>37<br>59<br>ds<br>Tot<br>6                            | .4%<br>.5%<br>.1%<br>PF<br>4<br>3<br>3                          | TP<br>2<br>22<br>16                      | A<br>0<br>1<br>0                          | TO 1 0 0                         | Blk 1 0 0                    | Sti<br>0<br>2         | Min<br>22<br>33<br>23                   |
| 3F0<br>F1<br>RV<br>13<br>03                               | 98 1st Half: 4-7 57.1% 2nd<br>96 1st Half: 3-4 75.0% 2nd<br>/RV Florida 80 • 20-11,<br>Player<br>Hayes, Kevarrius c<br>Hudson, Jalen 9<br>Koulechov, Egor 9<br>Allen, KeVaughn 9   | 11-7 S<br>Total<br>FG-FGA<br>1-2<br>8-15<br>5-7<br>4-9  | FG-FGA<br>0-0<br>3-6<br>2-3<br>3-7   | 9% Gar<br>9% Gar<br>9% Gar<br>9% Gar<br>10-2<br>3-3<br>4-6<br>0-0       | Rel<br>Off<br>2<br>0<br>0                     | 24-58<br>6-16<br>3-22<br>bound<br>Def<br>4<br>1<br>3                               | ds<br>Tot<br>6<br>1<br>3<br>7                               | .4%<br>.5%<br>.1%<br>PF<br>4<br>3<br>3                          | TP<br>2<br>22<br>16<br>11                | A<br>0<br>1<br>0<br>7                     | TO 1 0 0 2                       | Blk<br>1<br>0<br>0           | Stl 0 2 0 3           | Min<br>22<br>33<br>23<br>36             |
| 3FG<br>FT<br>RV<br>##<br>13<br>03<br>04                   | % 1st Half: 4-7   \$7.1%   2nd   % 1st Half: 3-4   75.0%   2nd   2nd   75.0%   2nd   | 11-7 S<br>Total<br>FG-FGA<br>1-2<br>8-15<br>5-7<br>4-9<br>2-7   | -9 22.2<br>-18 55.6<br>EC<br>3-Ptr<br>FG-FGA<br>0-0<br>3-6<br>2-3<br>3-7<br>0-3        | 9% Gar<br>2% Gar<br>5% Gar<br>FT-FTA<br>0-2<br>3-3<br>4-6<br>0-0<br>5-6 | Rei<br>Off<br>2<br>0<br>0<br>1                | 94-58<br>6-16<br>3-22<br>sound<br>Def<br>4<br>1<br>3<br>6<br>3                     | ds<br>Tot<br>6<br>1<br>3<br>7                               | .4%<br>.5%<br>.1%<br>PF<br>4<br>3<br>3<br>3                     | TP<br>2<br>22<br>16<br>11                | A<br>0<br>1<br>0<br>7<br>4                | TO 1 0 0 2 3                     | Blk<br>1<br>0<br>0<br>0      | Stl 0 2 0 3 1         | Min<br>22<br>33<br>23<br>36<br>34       |
| 3FG<br>FT<br>RV<br>13<br>03<br>04<br>05                   | % 1st Half: 4-7   57.1% 2nd  | 11-7 S<br>Total<br>FG-FGA<br>1-2<br>8-15<br>5-7<br>4-9<br>2-7<br>2-4  | -9 22.2<br>-18 55.6<br>EC<br>3-Ptr<br>FG-FGA<br>0-0<br>3-6<br>2-3<br>3-7<br>0-3<br>0-1 | FT-FTA<br>0-2<br>3-3<br>4-6<br>0-0<br>5-6<br>0-0                        | Rei Off 2 0 0 1 0 0 0                         | 24-58<br>6-16<br>3-22<br>200un<br>Def<br>4<br>1<br>3<br>6<br>3                     | ds<br>Tot<br>6<br>1<br>3<br>7<br>3<br>7                     | .4%<br>.5%<br>.1%<br>PF<br>4<br>3<br>3<br>0<br>2                | TP<br>2<br>22<br>16<br>11<br>9<br>4      | A<br>0<br>1<br>0<br>7<br>4                | TO<br>1<br>0<br>0<br>2<br>3<br>1 | Blk<br>1<br>0<br>0<br>0<br>0 | Sti 0 2 0 3 1 1       | Min<br>22<br>33<br>23<br>36<br>34       |
| 3FG<br>FT<br>RV<br>13<br>03<br>04<br>05<br>11             | % izt half: 4-7 57.1% 2n.  **In thalf: 4-7 57.1% 2n.  **In thalf: 4-7 57.0% 2n.  **In thalf: 4-7 57.1% | half: 10<br>half: 10<br>half: 10<br>half: 10<br>Total<br>FG-FGA<br>1-2<br>8-15<br>5-7<br>4-9<br>2-7<br>2-4<br>2-3       | -9 22.2<br>-18 55.6<br>EC 3-Ptr<br>FG-FGA 0-0 3-6 2-3 3-7 0-3 0-1 0-0                  | FT-FTA<br>0-2<br>3-3<br>4-6<br>0-0<br>5-6<br>0-0<br>2-3                 | Rei<br>Off<br>2<br>0<br>0<br>1<br>0<br>0<br>3 | 24-58<br>6-16<br>3-22<br>200un<br>Def<br>4<br>1<br>3<br>6<br>3<br>1                | ds<br>Tot<br>6<br>1<br>3<br>7<br>3<br>1<br>4                | .4%<br>.5%<br>.1%<br>PF<br>4<br>3<br>3<br>3<br>0<br>2           | TP<br>2<br>22<br>16<br>11<br>9<br>4<br>6 | A<br>0<br>1<br>0<br>7<br>4<br>1           | TO<br>1<br>0<br>0<br>2<br>3<br>1 | Blk<br>1<br>0<br>0<br>0<br>0 | Sti 0 2 0 3 1 1 1 1   | Min<br>22<br>33<br>23<br>36<br>34<br>10 |
| ## 13<br>03<br>04<br>05<br>11<br>00                       | % iz Half: 4-7 57.1% 2n/<br>/ RV Florida 80 • 20-11,<br>Player<br>Hayes, Kevarrius c<br>Hudson, Jalen 6<br>Koulechov, Egor 9<br>Koulechov, Egor 9<br>Allen, KeVaughn 0<br>Chiozza, Chris 0<br>Okauru, Mike Gak, Gorjok Stone, Keith  | 11-7 S<br>Total<br>FG-FGA<br>1-2<br>8-15<br>5-7<br>4-9<br>2-7<br>2-4  | -9 22.2<br>-18 55.6<br>EC<br>3-Ptr<br>FG-FGA<br>0-0<br>3-6<br>2-3<br>3-7<br>0-3<br>0-1 | FT-FTA<br>0-2<br>3-3<br>4-6<br>0-0<br>5-6<br>0-0                        | Rei Off 2 0 0 1 0 0 0                         | 24-58<br>6-16<br>3-22<br>200un<br>Def<br>4<br>1<br>3<br>6<br>3<br>1<br>1           | ds<br>Tot<br>6<br>1<br>3<br>7<br>3<br>7<br>3<br>1<br>4<br>6 | .4%<br>.5%<br>.1%<br>PF<br>4<br>3<br>3<br>3<br>0<br>2           | TP<br>2<br>22<br>16<br>11<br>9<br>4      | A<br>0<br>1<br>0<br>7<br>4                | TO<br>1<br>0<br>0<br>2<br>3<br>1 | Blk<br>1<br>0<br>0<br>0<br>0 | Sti 0 2 0 3 1 1       | Min<br>22<br>33<br>23<br>36<br>34       |
| 3FG<br>FT<br>RV<br>13<br>03<br>04<br>05<br>11<br>00<br>12 | % izt half: 4-7 57.1% 2n.  **In thalf: 4-7 57.1% 2n.  **In thalf: 4-7 57.0% 2n.  **In thalf: 4-7 57.1% | half: 10<br>half: 10<br>half: 10<br>11-7 S<br>Total<br>FG-FGA<br>1-2<br>8-15<br>5-7<br>4-9<br>2-7<br>2-4<br>2-3<br>4-10 | -9 22.2<br>-18 55.6<br>EC 3-Ptr<br>FG-FGA 0-0 3-6 2-3 3-7 0-3 0-1 0-0                  | FT-FTA<br>0-2<br>3-3<br>4-6<br>0-0<br>5-6<br>0-0<br>2-3<br>0-0          | Rei<br>Off<br>2<br>0<br>0<br>1<br>0<br>3<br>5 | 24-58<br>6-16<br>3-22<br>500un<br>Def<br>4<br>1<br>3<br>6<br>3<br>1<br>1<br>1<br>2 | ds<br>Tot<br>6<br>1<br>3<br>7<br>3<br>1<br>4                | .4%<br>.5%<br>.1%<br>PF<br>4<br>3<br>3<br>3<br>0<br>2<br>1<br>4 | TP<br>2<br>22<br>16<br>11<br>9<br>4<br>6 | A<br>0<br>1<br>0<br>7<br>4<br>1<br>0<br>2 | TO<br>1<br>0<br>0<br>2<br>3<br>1 | Blk<br>1<br>0<br>0<br>0<br>0 | Sti 0 2 0 3 1 1 1 0 0 | Min<br>22<br>33<br>23<br>36<br>34<br>10 |

| 3FG % 1st Half:<br>FT % 1st Half:                             |              |     | d half:<br>d half: |        | 36.4%<br>66.7% | 10-24<br>14-20 |          |          |                         |      | Rebound<br>3 |
|---|--------------|-----|--------------------|--------|----------------|----------------|----------|----------|-------------------------|------|--------------|
| Officials: Doug Sh<br>Technical fouls: Kr<br>Attendance: 1055 | entucky-None |     |                    |        | ne.            |                |          |          |                         |      |              |
| Score by period   | s            | 1st | 2nd                | Total  |                |                | In       | Off      | 2nd                     | Fast |              |
| Kentucky  |              | 33  | 34                 | 67     | 7              | Points         |          | T/O      | Chance                  |      |              |
| RV/RV Florida   |              | 48  | 32                 | 80     |                | UK             | 28<br>30 | 11<br>16 | 9                       | 6    | 32<br>20     |
| Last FG - UK 2nd-01<br>Largest lead - UK by                   |              |     | 23 2nd-            | 16:04. |                |                |          |          | - 2 times<br>ged - 2 ti |      |              |

#### GAME 34 RV/RV KENTUCKY 77, #13/12 TENNESSEE 72

| 05 Knox, Kevin         r         7-7.17         3-7         1-2         2         5         7         1         18         1         4           25 Washington, P1         r         0-2         0-0         5-7         0         5         4         5         0         1         4         5         0         1         4         5         0         1         0         1         2         0         3         0         0         0         1         0         1         0         1         0         1         0         1         0         1         0         1         0         1         0         1         0         1         0         1         0         1         0         1         0         1         0<  | lk Stl Mi<br>1 0 3<br>0 1 2<br>0 0 2<br>0 2 3<br>0 0 2<br>2 0 2 |
|--|---|
| se Richards, Nick   0-0   0-0   1-2   2   1   3   2   1   0   1   1   1   1   1   1   1   1  | 1 0 3<br>0 1 2<br>0 0 2<br>0 2 3<br>0 0 2                       |
| 68 Knox, Kevim         f         7.17         3-7         1.2         2         5         7         1         8         1         6         7         1.7         3-7         1.2         2         5         7         1         8         0         1         0         1         0         1         0         1         0         1         0         1         0         1         0         1         0         1         0         1         0         1         0         1         2         0         3         3         0         1         0         1         0         1         0         1         0         1         0         1         0         1         0         1         0         1         0         1         0         1         0         1         0<   | 1 0 3<br>0 1 2<br>0 0 2<br>0 2 3<br>0 0 2                       |
| 25 Washington, PJ     r     0-2     0-1     0-0     5-7     0     5     5     4     5     0     1     0     1     0     1     2     0     3     0     1     0     1     0     1     2     0     3     0     1     0     0     1     0     1     0     1     0     0     0     0     0     0  | 0 1 2:<br>0 0 2:<br>0 2 3:<br>0 0 2:                            |
| 03     Diallo, Hamidou     0     0-2     0-1     0-0     1     0     1     2     0     3     0       22     Gilgeous-Alexander     0     10-16     2-3     7-7     1     6     7     2     29     3     3       00     Green, Quade     3-5     0-1     4-4     0     0     0     10     2     1       01     Killeya-Jones, Sacha     1-2     0-0     0-0     0     2     1     3     3     2     0       22     Gabriel, Wenyen     4-6     2-4     2-2     3     3     5     12     0   | 0 0 2<br>0 2 3<br>0 0 2   |
| 22 Gilgeous-Alexander 9 10-16 2-3 7-7 1 6 7 2 29 3 3 3 00 Green, Quade 3-5 0-1 4-4 0 0 0 0 10 2 1 0 1 Killeya-Jones, Sacha 1-2 0-0 0-0 2 1 3 3 2 0 0 3 3 Gabriel, Wenyen 4-6 2-4 2-2 3 3 6 5 12 0 0  | 0 2 3   |
| 00 Green, Quade 3-5 0-1 4-4 0 0 0 0 10 2 1 0 1 Killeya-Jones, Sacha 1-2 0-0 0-0 2 1 3 3 2 0 0 2 Gabriel, Wenyen 4-6 2-4 2-2 3 3 6 5 12 0 0   | 0 0 2   |
| 01 Killeya-Jones, Sacha 1-2 0-0 0-0 2 1 3 3 2 0 0 32 Gabriel, Wenyen 4-6 2-4 2-2 3 3 6 5 12 0 0  |   |
| 32 Gabriel, Wenyen 4-6 2-4 2-2 3 3 6 5 12 0 0  |   |
|  | 2 3 2   |
|  | 2 3 2   |
|  | 6 6 20  |
| 13/12 Tennessee 72 • 25-8; 13-5 SEC Total 3-Ptr Rebounds   |   |
| ** Player FG-FGA FG-FGA FT-FTA Off Def Tot PF TP A TO B  |   |
| oz Williams, Grant r 5-9 0-0 5-5 7 2 9 4 15 3 3 os Schofield, Admiral r 7-15 4-9 4-5 4 6 10 3 22 1 4   | 0 3 3   |
| os Schofield, Admiral ( 7-15   4-9   4-5   4 6 10   3 22   1 4   | 1 0 3   |
|  |   |
| 11 Alexander, Kyle   | 2 0 2   |
| 11 Alexander, Kyle ( 2-4 0-0 3-4 3 1 4 3 7 0 1<br>00 Bone, Jordan ( 4-10 3-4 1-2 0 0 0 2 12 4 0  | 0 1 2   |
| 11 Alexander, Kyle   | 0 1 2   |
| 11 Alexander, Kyle   | 0 1 2:<br>0 0 3:<br>0 0 2:                                      |
| 11 Alexander, Kyle     /     2-4     0-0     3-4     3     1     4     3     7     0     1       00 Bone, Jordan     9     4-10     3-4     1-2     0     0     0     0     2     12     4     0       223 Bowden, Jordan     1-9     0-5     1-2     0     1     1     5     3     0     1       01 Turner, Lamonte     3-12     2-7     2-2     0     1     1     1     1     0     4       02 Daniel, James     1-2     1-2     0-0     0     2     2     2     2     2   | 0 1 2:<br>0 0 3:<br>0 0 2:                                      |
| 11. Alexander, Kyle     f     2-4     0-0     3-4     3     1     4     3     7     0     1       02. Bone, Jordan     g     1-0     3-4     1-2     0     0     0     12     2     0     0     2     12     4     0       023 Danker, Jordan     g     1-9     0-5     1-2     0     0     1     1     5     3     0     1       03 Dankel, James     1-2     2-7     2-2     0     1     1     10     4     0       04 Fulkerson, John     -0     0-0     0-0     0     1     2     3     0     0     1  | 0 1 2:<br>0 0 3:<br>0 0 2:<br>0 0 0                             |
| 11 Alexander, Kyle         1         2-4         0-0         3-4         3         1         4         3         7         0         1           20 Bone, Jordan         6         1-10         3-4         1-2         0         0         0         0         1         2         2         2         2         0         0         0         1         2         2         2         0         0         0         0         1         2         2         0         0         0         0         0         1         1         5         3         0         1         1         0         0         0         0         0         0         1         1         0         0         0         0         0         1         1         0 </th <td>0 1 2:<br/>0 0 3:<br/>0 0 2:<br/>0 0 0 1:<br/>0 0 1:</td> | 0 1 2:<br>0 0 3:<br>0 0 2:<br>0 0 0 1:<br>0 0 1:                |
| 11. Alexander, Kyle         1         2-4         0-0         3-4         3         1         4         3         7         0         1           20. Bone, Jordan         6         1-10         3-4         1-2         0         0         0         2         2         2         2         1         2         1         2         1         2         1         2         1         2         1         1         1         3         0         1         1         0         0         0         0         1         1         3         0         1         1         0  | 0 1 2:<br>0 0 3:<br>0 0 2:<br>0 0 0                             |

| Kentucky | 36 | 41 | 77 | 13/12 Tennessee | 31 | 41 | 72 |

Last FG - UK 2nd-00:59, UT 2nd-00:05. Largest lead - UK by 17 1st-04:31, UT by 3 2nd-16:39. UK led for 35:30. UT led for 02:11. Game was tied for 02:19.

In Off 2nd Fast
Points Paint T/O Chance Break Bench
UK 22 14 8 6 24
UT 20 11 22 2 13

#### **GAME 29 RV/RV KENTUCKY 87, RV/NR MISSOURI 66**

| D١   | /RV Missouri 66 • 18   | -11                                     | 8-8  |   |   |  |  |  |  |   |   |   |  |  |   |
|--|--|---|--|---|---|--|--|--|--|---|---|---|--|--|---|
|  | ,  |   | Total  | 3-Ptr   |   | Reb  | ounc   | le.  |  |   |   |   |  |  |   |
|  | Player   |   | FG-FGA   | FG-FGA  | FT-FTA  | Off I  | Def 1  | Tot  | PF   | TP  | Δ   | то  | Blk  | Sti  | Min   |
| 21   | BARNETT, Jordan  | f                                       | 4-11   | 3-7   | 0-0   | 1  | 3  | 4  | 1  | 11  | 0   | 1   | 1  | 1  | 35  |
| 23   | TILMON, Jeremiah   | f                                       | 2-2  | 0-0   | 1-2   | 1  | 0  | 1  | 5  | 5   | 0   | 5   | 0  | 0  | 13  |
| M  | PURYEAR, Kevin   | -                                       | 3-8  | 0-3   | 3-4   | 2  | 1  | 3  | 3  | 9   | 0   | 2   | 0  | 0  | 21  |
| 33   | ROBERTSON, Kassius   | 9                                       | 7-15   | 6-11  | 6-9   | 2  | 6  | 8  | 4  | 26  | 3   | 2   | 0  | 1  | 33  |
| 33   | VANLEER, Cullen  | 9                                       | 0-2  | 0-2   | 0-0   | 0  | 2  | 2  | 1  | 0   | 0   | 0   | 0  | 1  | 20  |
| 10   | RAU, Brett   |   | 0-1  | 0-0   | 0-0   | 1  | 0  | 1  | 0  | 0   | 1   | 0   | 0  | 0  | 4   |
| 11   | PORTER, Jontay   |   | 1-8  | 0-3   | 2-2   | 4  | 3  | 7  | 5  | 4   | 0   | 1   | 0  | 0  | 28  |
| 14   | NIKKO, Reed  |   | 2-3  | 0-0   | 1-2   | 2  | 1  | 3  | 1  | 5   | 0   | 0   | 0  | 0  | 18  |
| 15   | GEIST, Jordan  |   | 2-8  | 1-5   | 1-3   | 1  | 0  | 1  | 4  | 6   | 3   | 1   | 0  | 1  | 28  |
|  | Team   |   |  |   |   | 0  | 2  | 2  |  |   |   |   |  |  |   |
|  | Totals   |   | 21-58  | 10-31   | 14-22   | 14   | 18   | 32   | 24   | 66  | 7   | 12  | 1  | 4  | 200   |
| (e   | ntucky 87 • 20-9, 9-   | 7                                       |  |   |   |  |  |  |  |   |   |   |  |  |   |
|  |  |   | Total  | 3-Ptr   |   | Reb  |  | is   |  |   |   |   |  |  |   |
|  | Player   |   |  |   | FT-FTA  |  |  | is<br>Fot  | PF   | TP  | А   | то  | Blk  | Stl  | Min   |
|  | Richards, Nick   | f                                       | FG-FGA<br>0-0  | FG-FGA<br>0-0   | 0-0   | Off I  | Def 1  | Tot<br>0   | 1  | 0   | 0   | 0   | 0  | 0  | 9   |
| 04   | Richards, Nick<br>Knox, Kevin  | f                                       | FG-FGA<br>0-0<br>6-13  | FG-FGA<br>0-0<br>1-3  | 0-0<br>8-8  | Off I  | 0<br>0   | 0<br>1   | 1 4  | 0<br>21   | 0   | 0   | 0  | 0  | 9<br>24   |
| 04   | Richards, Nick<br>Knox, Kevin<br>Gabriel, Wenyen   | f<br>f                                  | 0-0<br>6-13<br>1-4   | FG-FGA<br>0-0<br>1-3<br>1-3   | 0-0<br>8-8<br>0-0   | Off I<br>0<br>1<br>3   | 0<br>0<br>2  | 0<br>1<br>5  | 4 2  | 0<br>21<br>3  | 0   | 2 2   | 1  | 0 1 0  | 9<br>24<br>15   |
| 04 05 02 03  | Richards, Nick<br>Knox, Kevin<br>Gabriel, Wenyen<br>Diallo, Hamidou  | f<br>f                                  | 0-0<br>6-13<br>1-4<br>4-10   | FG-FGA<br>0-0<br>1-3<br>1-3<br>3-3  | 0-0<br>8-8<br>0-0<br>0-0  | 0<br>1<br>3<br>0   | 0<br>0<br>2<br>2   | 0<br>1<br>5<br>2   | 1<br>4<br>2<br>2   | 0<br>21<br>3<br>11  | 0 0 0 2   | 0<br>2<br>2<br>0                                    | 0<br>1<br>1  | 0<br>1<br>0  | 9<br>24<br>15<br>25   |
| 04<br>05<br>02<br>03<br>03   | Richards, Nick<br>Knox, Kevin<br>Gabriel, Wenyen<br>Diallo, Hamidou<br>Gilgeous-Alexander  | f<br>f                                  | FG-FGA<br>0-0<br>6-13<br>1-4<br>4-10<br>4-6  | FG-FGA<br>0-0<br>1-3<br>1-3<br>3-3<br>2-3   | 0-0<br>8-8<br>0-0<br>0-0<br>4-4   | Off I<br>0<br>1<br>3<br>0  | 0<br>0<br>2<br>2<br>5  | 0<br>1<br>5<br>2   | 1<br>4<br>2<br>2<br>2  | 0<br>21<br>3<br>11<br>14                                  | 0<br>0<br>0<br>2<br>8                                     | 0<br>2<br>2<br>0                                    | 0<br>1<br>1<br>1<br>0                                    | 0<br>1<br>0<br>1   | 9<br>24<br>15<br>25<br>36                                   |
| 04<br>05<br>02<br>03<br>02<br>00                                     | Richards, Nick<br>Knox, Kevin<br>Gabriel, Wenyen<br>Diallo, Hamidou<br>Gilgeous-Alexander<br>Green, Quade  | f<br>f                                  | FG-FGA<br>0-0<br>6-13<br>1-4<br>4-10<br>4-6<br>5-6   | FG-FGA<br>0-0<br>1-3<br>1-3<br>3-3<br>2-3<br>2-2  | 0-0<br>8-8<br>0-0<br>0-0<br>4-4<br>0-0  | Off I<br>0<br>1<br>3<br>0<br>0   | Def 1<br>0<br>0<br>2<br>2<br>2<br>5  | 0<br>1<br>5<br>2<br>5  | 1<br>4<br>2<br>2<br>2<br>2   | 0<br>21<br>3<br>11<br>14<br>12                            | 0<br>0<br>0<br>2<br>8<br>3                                | 0<br>2<br>2<br>0<br>1                               | 0<br>1<br>1<br>1<br>0<br>0                               | 0<br>1<br>0<br>1<br>1                                    | 9<br>24<br>15<br>25<br>36<br>29                             |
| 04 05 03 03 02 00 01   | Richards, Nick<br>Knox, Kevin<br>Gabriel, Wenyen<br>Diallo, Hamidou<br>Gilgeous-Alexander<br>Green, Quade<br>Killeya-Jones, Sacha  | f<br>f                                  | FG-FGA<br>0-0<br>6-13<br>1-4<br>4-10<br>4-6<br>5-6<br>0-0                                      | FG-FGA<br>0-0<br>1-3<br>1-3<br>3-3<br>2-3<br>2-2<br>0-0   | 0-0<br>8-8<br>0-0<br>0-0<br>4-4<br>0-0<br>0-0   | 0<br>1<br>3<br>0<br>0<br>0   | Def 1<br>0<br>0<br>2<br>2<br>2<br>5<br>2   | 0<br>1<br>5<br>2<br>5<br>2   | 1<br>4<br>2<br>2<br>2<br>2<br>2                                    | 0<br>21<br>3<br>11<br>14<br>12<br>0                       | 0<br>0<br>0<br>2<br>8<br>3                                | 0<br>2<br>2<br>0<br>1<br>2                          | 0<br>1<br>1<br>1<br>0<br>0                               | 0<br>1<br>0<br>1<br>1                                    | 9<br>24<br>15<br>25<br>36<br>29<br>5                        |
| 04<br>05<br>03<br>03<br>03<br>02<br>00<br>01                         | Richards, Nick<br>Knox, Kevin<br>Gabriel, Wenyen<br>Diallo, Hamidou<br>Gilgeous-Alexander<br>Green, Quade<br>Killeya-Jones, Sacha<br>Vanderbilt, Jarred  | f<br>f                                  | FG-FGA<br>0-0<br>6-13<br>1-4<br>4-10<br>4-6<br>5-6<br>0-0<br>4-4                               | FG-FGA<br>0-0<br>1-3<br>1-3<br>3-3<br>2-3<br>2-2<br>0-0<br>0-0                                      | 0-0<br>8-8<br>0-0<br>0-0<br>4-4<br>0-0<br>0-0<br>3-7                                  | 0 1 3 0 0 0 0 0 3  | Def 1<br>0<br>0<br>2<br>2<br>5<br>2<br>0<br>12                                   | Tot<br>0<br>1<br>5<br>2<br>5<br>2<br>0<br>15   | 1<br>4<br>2<br>2<br>2<br>2<br>2<br>2<br>2                          | 0<br>21<br>3<br>11<br>14<br>12<br>0                       | 0<br>0<br>0<br>2<br>8<br>3<br>0<br>2                      | 0<br>2<br>2<br>0<br>1<br>2<br>0                     | 0<br>1<br>1<br>1<br>0<br>0<br>0<br>3                     | 0<br>1<br>0<br>1<br>1<br>1                               | 9<br>24<br>15<br>25<br>36<br>29<br>5<br>27                  |
| 04<br>05<br>03<br>03<br>03<br>00<br>01<br>02                         | Richards, Nick<br>Knox, Kevin<br>Gabriel, Wenyen<br>Diallo, Hamidou<br>Gilgeous-Alexander<br>Green, Quade<br>Killeya-Jones, Sacha<br>Vanderbilt, Jarred<br>David, Jonny  | f<br>f                                  | FG-FGA<br>0-0<br>6-13<br>1-4<br>4-10<br>4-6<br>5-6<br>0-0<br>4-4<br>0-0                        | FG-FGA<br>0-0<br>1-3<br>1-3<br>3-3<br>2-3<br>2-2<br>0-0<br>0-0<br>0-0                               | 0-0<br>8-8<br>0-0<br>0-0<br>4-4<br>0-0<br>0-0<br>3-7<br>0-0                           | 0 1 3 0 0 0 0 3 0 0  | Def 1<br>0<br>0<br>2<br>2<br>5<br>2<br>0<br>12                                   | 0<br>1<br>5<br>2<br>5<br>2<br>0<br>15<br>0   | 1<br>4<br>2<br>2<br>2<br>2<br>2<br>2<br>1<br>0                     | 0<br>21<br>3<br>11<br>14<br>12<br>0<br>11                 | 0<br>0<br>0<br>2<br>8<br>3<br>0<br>2                      | 0<br>2<br>2<br>0<br>1<br>2<br>0<br>1<br>0           | 0<br>1<br>1<br>1<br>0<br>0<br>0<br>3                     | 0<br>1<br>0<br>1<br>1<br>1<br>1<br>0<br>0                | 9<br>24<br>15<br>25<br>36<br>29<br>5<br>27<br>0+            |
| 04<br>05<br>32<br>03<br>02<br>00<br>01<br>02<br>10                   | Richards, Nick<br>Knox, Kevin<br>Gabriel, Wenyen<br>Diallo, Hamidou<br>Gilgeous-Alexander<br>Green, Quade<br>Killeya-Jones, Sacha<br>Vanderbilt, Jarred<br>David, Jonny<br>Calipari, Brad  | f<br>f                                  | FG-FGA<br>0-0<br>6-13<br>1-4<br>4-10<br>4-6<br>5-6<br>0-0<br>4-4<br>0-0<br>1-2                 | FG-FGA<br>0-0<br>1-3<br>1-3<br>3-3<br>2-3<br>2-2<br>0-0<br>0-0<br>0-0<br>1-2                        | 0-0<br>8-8<br>0-0<br>0-0<br>4-4<br>0-0<br>0-0<br>3-7<br>0-0                           | 0 1 3 0 0 0 0 3 0 0 0  | 0<br>0<br>2<br>2<br>5<br>2<br>0<br>12<br>0                                       | 0<br>1<br>5<br>2<br>5<br>2<br>0<br>15<br>0   | 1<br>4<br>2<br>2<br>2<br>2<br>2<br>2<br>2<br>1<br>0                | 0<br>21<br>3<br>11<br>14<br>12<br>0<br>11<br>0<br>3       | 0<br>0<br>0<br>2<br>8<br>3<br>0<br>2<br>0                 | 0<br>2<br>2<br>0<br>1<br>2<br>0<br>1<br>0           | 0<br>1<br>1<br>1<br>0<br>0<br>0<br>3<br>0                | 0<br>1<br>0<br>1<br>1<br>1<br>1<br>0<br>0                | 9<br>24<br>15<br>25<br>36<br>29<br>5<br>27<br>0+            |
| 04<br>05<br>32<br>03<br>02<br>00<br>01<br>02<br>10                   | Richards, Nick<br>Knox, Kevin<br>Gabriel, Wenyen<br>Diallo, Hamidou<br>Gilgeous-Alexander<br>Green, Quade<br>Killeya-Jones, Sacha<br>Vanderbilt, Jarred<br>David, Jonny  | f<br>f                                  | FG-FGA<br>0-0<br>6-13<br>1-4<br>4-10<br>4-6<br>5-6<br>0-0<br>4-4<br>0-0                        | FG-FGA<br>0-0<br>1-3<br>1-3<br>3-3<br>2-3<br>2-2<br>0-0<br>0-0<br>0-0                               | 0-0<br>8-8<br>0-0<br>0-0<br>4-4<br>0-0<br>0-0<br>3-7<br>0-0                           | 0 1 3 0 0 0 0 3 0 0  | Def 1<br>0<br>0<br>2<br>2<br>5<br>2<br>0<br>12                                   | 0<br>1<br>5<br>2<br>5<br>2<br>0<br>15<br>0   | 1<br>4<br>2<br>2<br>2<br>2<br>2<br>2<br>1<br>0                     | 0<br>21<br>3<br>11<br>14<br>12<br>0<br>11                 | 0<br>0<br>0<br>2<br>8<br>3<br>0<br>2                      | 0<br>2<br>2<br>0<br>1<br>2<br>0<br>1<br>0           | 0<br>1<br>1<br>1<br>0<br>0<br>0<br>3                     | 0<br>1<br>0<br>1<br>1<br>1<br>1<br>0<br>0                | 9<br>24<br>15<br>25<br>36<br>29<br>5<br>27<br>0+            |
| 04<br>05<br>32<br>03<br>02<br>00<br>01<br>02<br>10                   | Richards, Nick<br>Knox, Kevin<br>Gabriel, Wenyen<br>Diallo, Hamidou<br>Gilgeous-Alexander<br>Green, Quade<br>Killeya-Jones, Sacha<br>Vanderbilt, Jarred<br>David, Jonny<br>Calipari, Brad<br>Washington, PJ  | f<br>f                                  | FG-FGA<br>0-0<br>6-13<br>1-4<br>4-10<br>4-6<br>5-6<br>0-0<br>4-4<br>0-0<br>1-2                 | FG-FGA<br>0-0<br>1-3<br>1-3<br>3-3<br>2-3<br>2-2<br>0-0<br>0-0<br>0-0<br>1-2                        | 0-0<br>8-8<br>0-0<br>0-0<br>4-4<br>0-0<br>0-0<br>3-7<br>0-0                           | Off I<br>0<br>1<br>3<br>0<br>0<br>0<br>0<br>0<br>0<br>2                | 0<br>0<br>2<br>2<br>5<br>2<br>0<br>12<br>0<br>0<br>3                             | 0<br>1<br>5<br>2<br>5<br>2<br>0<br>15<br>0<br>0<br>5   | 1<br>4<br>2<br>2<br>2<br>2<br>2<br>2<br>1<br>0<br>0<br>3           | 0<br>21<br>3<br>11<br>14<br>12<br>0<br>11<br>0<br>3       | 0<br>0<br>0<br>2<br>8<br>3<br>0<br>2<br>0<br>0            | 0<br>2<br>2<br>0<br>1<br>2<br>0<br>1<br>0           | 0<br>1<br>1<br>1<br>0<br>0<br>0<br>3<br>0                | 0<br>1<br>0<br>1<br>1<br>1<br>1<br>0<br>0                | 9<br>24<br>15<br>25<br>36<br>29<br>5<br>27<br>0+            |
| 04<br>05<br>32<br>03<br>32<br>00<br>01<br>02<br>10<br>15<br>FO       | Richards, Nick<br>Knox, Kevin<br>Gabriel, Wenyen<br>Diallo, Hamidou<br>Gilgeous-Alexander<br>Green, Quade<br>Killeya-Jones, Sacha<br>Vanderbilt, Jarred<br>David, Jonny<br>Calipari, Brad<br>Washington, PJ<br>Team  | f f g g g g g g g g g g g g g g g g g g | FG-FGA 0-0 6-13 1-4 4-10 4-6 5-6 0-0 4-4 0-0 1-2 3-6 28-51 i half: 14 i half: 13 iby, Vladin   | FG-FGA 0-0 1-3 1-3 3-3 2-3 2-2 0-0 0-0 1-2 0-0 10-16 1-26 53.8 1-17 76.9                            | 0-0<br>8-8<br>0-0<br>0-0<br>4-4<br>0-0<br>0-0<br>3-7<br>0-0<br>6-9<br>21-28<br>8% Gan | Off I<br>0<br>1<br>3<br>0<br>0<br>0<br>0<br>0<br>0<br>2                | Def 1<br>0<br>0<br>2<br>2<br>5<br>2<br>0<br>12<br>0<br>0<br>3<br>1<br>27<br>8-51 | Tot<br>0<br>1<br>5<br>2<br>5<br>2<br>0<br>15<br>0<br>0<br>5<br>15<br>0<br>0<br>5<br>15<br>0<br>15<br>0 | 1<br>4<br>2<br>2<br>2<br>2<br>2<br>2<br>1<br>0<br>0<br>3           | 0<br>21<br>3<br>11<br>14<br>12<br>0<br>11<br>0<br>3       | 0<br>0<br>0<br>2<br>8<br>3<br>0<br>2<br>0<br>0            | 0<br>2<br>2<br>0<br>1<br>2<br>0<br>1<br>0<br>0<br>1 | 0<br>1<br>1<br>0<br>0<br>0<br>3<br>0<br>0                | 0<br>1<br>0<br>1<br>1<br>1<br>1<br>1<br>0<br>0<br>0<br>0 | 9<br>24<br>15<br>25<br>36<br>29<br>5<br>27<br>0+<br>1<br>29 |
| 04<br>05<br>03<br>03<br>02<br>00<br>01<br>02<br>10<br>12<br>15<br>FO | Richards, Nick Knox, Kewin Gabriel, Wenyen Diallo, Hamidou Gilgeous-Alexander Green, Quade Killeya-Jones, Sacha Vanderbilt, Jarred Vanderbilt, Jar | f f f g g g g s s s s s s s s s s s s s | FG-FGA 0-0 6-13 1-4 4-10 4-6 5-6 0-0 1-2 3-6 28-51 d half: 14 d half: 13 dby, Vladin Kentucko  | FG-FGA 0-0 1-3 1-3 3-3 2-3 2-3 0-0 0-0 1-2 0-0 10-16 1-26 53.8 1-6 33.3 1-7 7-6.5 mir Voyan 1-None. | 0-0<br>8-8<br>0-0<br>0-0<br>4-4<br>0-0<br>0-0<br>3-7<br>0-0<br>6-9<br>21-28<br>8% Gan | Off I<br>0<br>1<br>3<br>0<br>0<br>0<br>0<br>3<br>0<br>0<br>2<br>0<br>9 | Def 1<br>0<br>0<br>2<br>2<br>5<br>2<br>0<br>12<br>0<br>0<br>3<br>1<br>27<br>8-51 | Tot<br>0<br>1<br>5<br>2<br>5<br>2<br>0<br>15<br>0<br>0<br>5<br>15<br>0<br>0<br>5<br>15<br>0<br>15<br>0 | 1<br>4<br>2<br>2<br>2<br>2<br>2<br>2<br>2<br>1<br>0<br>0<br>3<br>3 | 0<br>21<br>3<br>11<br>14<br>12<br>0<br>11<br>0<br>3<br>12 | 0<br>0<br>0<br>2<br>8<br>3<br>0<br>2<br>0<br>0<br>2<br>2  | 0<br>2<br>2<br>0<br>1<br>2<br>0<br>1<br>0<br>0<br>1 | 0<br>1<br>1<br>1<br>0<br>0<br>0<br>3<br>0<br>0<br>0      | 0<br>1<br>0<br>1<br>1<br>1<br>1<br>1<br>0<br>0<br>0<br>0 | 9<br>24<br>15<br>25<br>36<br>29<br>5<br>27<br>0+<br>1<br>29 |
| 04<br>05<br>32<br>03<br>22<br>00<br>01<br>02<br>10<br>12<br>15<br>FO | Richards, Nick Knox, Kewin Gabriel, Wenyen Diallo, Hamidou Gilgeous-Alexander Green, Quade Killeya-Jones, Sacha Vanderbilt, Jarred David, Jonny Calipari, Brad Washington, PJ Team Totals % Ist Half: 14-25 56.0% % Ist Half: 8-10 80.0% % Ist Half: 17-27% ist Half: 8-10 80.0%   | f f g g g g g g g g g g g g g g g g g g | FG-FGA 0-0 6-13 1-4 4-10 4-6 5-6 0-0 4-4 0-0 1-2 3-6 1 half: 14 i half: 13 by, Vladir Kentucko | FG-FGA 0-0 1-3 1-3 3-3 2-3 2-2 0-0 0-0 1-2 0-0 10-16 1-26 53.8 1-17 76.9                            | 0-0<br>8-8<br>0-0<br>0-0<br>4-4<br>0-0<br>0-0<br>3-7<br>0-0<br>6-9<br>21-28<br>8% Gan | Off I 0 1 3 0 0 0 0 2 0 9 9 nee: 2 nee: 2                              | Def 1<br>0<br>0<br>2<br>2<br>5<br>2<br>0<br>12<br>0<br>0<br>3<br>1<br>27<br>8-51 | 0 1 5 2 5 2 0 15 0 0 5 1 36 62 75  | 1<br>4<br>2<br>2<br>2<br>2<br>2<br>2<br>1<br>0<br>0<br>3           | 0<br>21<br>3<br>11<br>14<br>12<br>0<br>11<br>0<br>3       | 0<br>0<br>0<br>2<br>8<br>3<br>0<br>2<br>0<br>0<br>2<br>17 | 0<br>2<br>2<br>0<br>1<br>2<br>0<br>1<br>0<br>0<br>1 | 0<br>1<br>1<br>1<br>1<br>0<br>0<br>0<br>3<br>0<br>0<br>0 | 0<br>1<br>0<br>1<br>1<br>1<br>1<br>1<br>0<br>0<br>0<br>0 | 9<br>24<br>15<br>25<br>36<br>29<br>5<br>27<br>0+<br>1<br>29 |
| 3F0<br>F<br>Offi<br>Tech   | Richards, Nick Knox, Kewin Gabriel, Wenyen Diallo, Hamidou Gilgeous-Alexander Green, Quade Killeya-Jones, Sacha Vanderbilt, Jarred Vanderbilt, Jar | f f f g g g g s s s s s s s s s s s s s | FG-FGA 0-0 6-13 1-4 4-10 4-6 5-6 0-0 1-2 3-6 28-51 d half: 14 d half: 13 dby, Vladin Kentucko  | FG-FGA 0-0 1-3 1-3 3-3 2-3 2-3 0-0 0-0 1-2 0-0 10-16 1-26 53.8 1-6 33.3 1-7 7-6.5 mir Voyan 1-None. | 0-0<br>8-8<br>0-0<br>0-0<br>4-4<br>0-0<br>0-0<br>3-7<br>0-0<br>6-9<br>21-28<br>8% Gan | Off I<br>0<br>1<br>3<br>0<br>0<br>0<br>0<br>3<br>0<br>0<br>2<br>0<br>9 | Def 1<br>0<br>0<br>2<br>2<br>5<br>2<br>0<br>12<br>0<br>0<br>3<br>1<br>27<br>8-51 | Tot<br>0<br>1<br>5<br>2<br>5<br>2<br>0<br>15<br>0<br>0<br>5<br>15<br>0<br>0<br>5<br>15<br>0<br>15<br>0 | 1<br>4<br>2<br>2<br>2<br>2<br>2<br>2<br>2<br>1<br>0<br>0<br>3<br>3 | 0<br>21<br>3<br>11<br>14<br>12<br>0<br>11<br>0<br>3<br>12 | 0<br>0<br>0<br>2<br>8<br>3<br>0<br>2<br>0<br>0<br>2<br>2  | 0<br>2<br>2<br>0<br>1<br>2<br>0<br>1<br>0<br>0<br>1 | 0<br>1<br>1<br>1<br>0<br>0<br>0<br>3<br>0<br>0<br>0      | 0<br>1<br>0<br>1<br>1<br>1<br>1<br>1<br>0<br>0<br>0<br>0 |   |

#### GAME 32 **RV/RV KENTUCKY 62, GEORGIA 49**

| Ge   | orgia 49 • 18-15; 7-11   | LSI                            | Total   | 3-Ptr   |  | 0.1  | noun   |  |  |   |                                      |   |   |   |   |
|--|--|--------------------------------|---|---|--|--|--|--|--|---|--------------------------------------|---|---|---|---|
|  |  |                                |   |   | l I  |  |  |  |  |   |                                      |   |   |   |   |
| **   | Player   | _                              |   |   | FT-FTA   |  |  |  | PF   | TP                                      |                                      | TO  |   | Stl                                       | Min   |
| 01   | Yante Maten  | f                              | 2-10  | 0-1   | 5-8  | 1  | 3  | 4  | 1  | 9                                       | 1                                    | 0   | 2   | 1   | 33  |
| 20   | Rayshaun Hammonds  | f                              | 3-4   | 1-1   | 0-1  | 2  | 1  | 3  | 2  | 7                                       | 1                                    | 1   | 0   | 0   | 17  |
| 34   | Derek Ogbeide  | f                              | 1-3   | 0-0   | 0-0  | 6  | 5  | 11   | 3  | 2                                       | 1                                    | 1   | 0   | 0   | 25  |
| 00   | William Jackson II   | 9                              | 2-12<br>3-6   | 1-3   | 1-2  | 1  | 3  | 3  | 2  | 7                                       | 0                                    | 0   | 0   | 0   | 18  |
| 03   | Tyree Crump  | 9                              | 4-9   | 4-8   | 5-5  | 0  | 3  | 3  | 0  | 17                                      | 0                                    | 3   | 0   | 1   | 28  |
|  | Teshaun Hightower  |                                | 0-6   | 0-3   | 2-4  | 1  | 0  | 1  | 1  | 2                                       | 1                                    | 1   | 0   | 0   | 18  |
| 10   | E'Torrion Wilridge   |                                | 0-6   | 0-3   | 0-0  | 1  | 3  | 4  | 0  | 0                                       | 0                                    | 1   | 1   | 1   | 23  |
| 13   | Mike Edwards   |                                | 0-1   | 0-0   | 0-0  | 1  | 0  | 1  | 1  | 0                                       | 0                                    | 0   | 0   | 0   | 4   |
| 32   | Nicolas Clayton  |                                | 0-1   | 0-0   | 0-0  | 2  | 4  | 6  | 0  | 0                                       | 0                                    | 0   | 1   | 0   | 18  |
| 33   | Team   |                                | 0-1   | 0-0   | 0-1  | 1  | 2  | 3  | U  | U                                       | U                                    | 1   | 1   | U   | 10  |
| _  | Totals   | _                              | 15-53   | 6-23  | 13-21  |  |  |  | 13   | 49                                      | 5                                    | 11  | 6   | 3   | 200   |
|  | r % 1st Half: 4-7 57.1%<br>ntucky 62 • 22-10; 10-  |                                | SEC   | 14 64.3   | one Gall   | ne: 1  |  |  | .9%  |   |                                      |   |   |   | 3   |
| Ke   | ntucky 62 • 22-10; 10  |                                | SEC<br>Total  | 3-Ptr   |  | Reb  | oouni  | is .   |  | 70                                      |                                      | ***                                       |   | au.                                       |   |
| Ke   | ntucky 62 • 22-10; 10  | -8                             | SEC<br>Total<br>FG-FGA  | 3-Ptr<br>FG-FGA   | FT-FTA   | Reb  | oun:   | ds<br>Tot  | PF   | TP                                      |                                      | TO  |   |   | Min   |
| <b>Ke</b>  | Player Nick Richards   | -8<br>f                        | Total<br>FG-FGA<br>0-0  | 3-Ptr<br>FG-FGA<br>0-0  | FT-FTA<br>0-0  | Reb<br>Off   | Def  | ds<br>Tot  | PF 1   | 0                                       | 0                                    | 1   | 0   | 0   | Min 6   |
| ##<br>04<br>05   | ntucky 62 • 22-10; 10-<br>Player<br>Nick Richards<br>Kevin Knox  | 8-8                            | Total<br>FG-FGA<br>0-0<br>6-18  | 3-Ptr<br>FG-FGA<br>0-0<br>2-6   | FT-FTA<br>0-0<br>1-2   | Reb<br>Off<br>1  | Def 1  | is<br>Tot<br>2<br>9  | PF 1 1 1   | 0<br>15                                 | 0                                    | 1   | 0   | 0   | Min 6 37  |
| ##<br>04<br>05<br>25   | Player Nick Richards Kevin Knox P3 Washington  | -8:<br>:                       | Total<br>FG-FGA<br>0-0<br>6-18<br>8-12  | 3-Ptr<br>FG-FGA<br>0-0<br>2-6<br>0-0  | FT-FTA<br>0-0<br>1-2<br>2-4  | Reb<br>Off<br>1<br>2<br>2  | Def 1  | is<br>Tot<br>2<br>9  | PF 1 1 2   | 0<br>15<br>18                           | 2                                    | 0 2                                       | 0<br>1<br>0                               | 0   | Min<br>6<br>37<br>35  |
|  | ntucky 62 • 22-10; 10-<br>Player<br>Nick Richards<br>Kevin Knox  | 8-8                            | Total<br>FG-FGA<br>0-0<br>6-18  | 3-Ptr<br>FG-FGA<br>0-0<br>2-6   | FT-FTA<br>0-0<br>1-2   | Reb<br>Off<br>1  | Def 1  | is<br>Tot<br>2<br>9  | PF 1 1 1   | 0<br>15                                 | 0                                    | 1   | 0   | 0   | Min 6 37  |
| ##<br>04<br>05<br>25<br>03<br>22   | ntucky 62 • 22-10; 10-<br>Player<br>Nick Richards<br>Kevin Knox<br>PJ Washington<br>Hamidou Diallo   | 1 f f g                        | Total<br>FG-FGA<br>0-0<br>6-18<br>8-12<br>3-5   | 3-Ptr<br>FG-FGA<br>0-0<br>2-6<br>0-0<br>1-1   | FT-FTA<br>0-0<br>1-2<br>2-4<br>0-0                                     | Reb<br>Off<br>1<br>2<br>2  | Def 1 7 5 1  | is<br>Tot<br>2<br>9<br>7   | PF 1 1 2 1 1   | 0<br>15<br>18<br>7                      | 0<br>2<br>1<br>0                     | 1<br>0<br>2<br>0                          | 0<br>1<br>0<br>0                          | 0 1 1                                     | Min<br>6<br>37<br>35<br>21  |
| ##<br>04<br>05<br>25<br>03<br>22<br>00   | ntucky 62 • 22-10; 10- Player Nick Richards Kevin Knox PJ Washington Hamidou Diallo Gilgeous-Alexander   | 1 f f g                        | Total<br>FG-FGA<br>0-0<br>6-18<br>8-12<br>3-5<br>7-15   | 3-Ptr<br>FG-FGA<br>0-0<br>2-6<br>0-0<br>1-1<br>0-3  | FT-FTA<br>0-0<br>1-2<br>2-4<br>0-0<br>1-2                              | Reb<br>Off<br>1<br>2<br>2<br>1<br>2  | Def 1 7 5 1 2  | is<br>Tot<br>2<br>9<br>7<br>2<br>4   | PF 1 1 2 1 1 1 1   | 0<br>15<br>18<br>7<br>15                | 0<br>2<br>1<br>0<br>9                | 1<br>0<br>2<br>0<br>1                     | 0 1 0 0 0                                 | 0<br>1<br>1<br>2                          | Min<br>6<br>37<br>35<br>21<br>37  |
| ##<br>04<br>05<br>25<br>03<br>22<br>00   | ntucky 62 • 22-10; 10- Player Nick Richards Kevin Knox PJ Washington Hamidou Diallo Gilgeous-Alexander Quade Green   | 1 f f g                        | Total<br>FG-FGA<br>0-0<br>6-18<br>8-12<br>3-5<br>7-15<br>0-5  | 3-Ptr<br>FG-FGA<br>0-0<br>2-6<br>0-0<br>1-1<br>0-3<br>0-3   | FT-FTA<br>0-0<br>1-2<br>2-4<br>0-0<br>1-2<br>0-0                       | Reb<br>Off<br>1<br>2<br>2<br>1<br>2  | Def 1 7 5 1 2 0  | ds<br>Tot<br>2<br>9<br>7<br>2<br>4<br>0  | PF 1 1 2 1 1 3   | 0<br>15<br>18<br>7<br>15                | 0<br>2<br>1<br>0<br>9                | 1<br>0<br>2<br>0<br>1                     | 0<br>1<br>0<br>0<br>0                     | 0<br>0<br>1<br>1<br>2<br>0                | Min<br>6<br>37<br>35<br>21<br>37<br>26  |
| ##<br>04<br>05<br>25<br>03<br>22<br>00<br>01   | ntucky 62 • 22-10; 10- Player Nick Richards Kevin Knox PJ Washington Hamildou Diallo Gilgeous-Alexander Quade Green Sacha Killeya-Jones Wenyen Gabriel Team  | 1 f f g                        | Total<br>FG-FGA<br>0-0<br>6-18<br>8-12<br>3-5<br>7-15<br>0-5<br>0-2<br>2-4  | 3-Ptr<br>FG-FGA<br>0-0<br>2-6<br>0-0<br>1-1<br>0-3<br>0-3<br>0-0<br>2-4   | 0-0<br>1-2<br>2-4<br>0-0<br>1-2<br>0-0<br>1-2<br>0-0                   | Reb<br>Off<br>1<br>2<br>2<br>1<br>2<br>0<br>0<br>2<br>2  | Def 1 7 5 1 2 0 1 4 6  | ds<br>Tot<br>2<br>9<br>7<br>2<br>4<br>0<br>1<br>6<br>8                         | PF 1 1 2 1 1 3 3 4   | 0<br>15<br>18<br>7<br>15<br>0<br>1<br>6 | 0<br>2<br>1<br>0<br>9<br>1<br>0      | 1<br>0<br>2<br>0<br>1<br>0<br>0           | 0<br>1<br>0<br>0<br>0<br>0                | 0<br>0<br>1<br>1<br>2<br>0<br>0           | Min<br>6<br>37<br>35<br>21<br>37<br>26<br>11<br>27                                |
| ##<br>04<br>05<br>25<br>03<br>22<br>00   | ntucky 62 • 22-10; 10-  Player  Nick Richards  Kevin Knox  PJ Washington  Hamidou Diallo  Gilgeous-Alexander  Quade Green  Sacha Killeya-Jones  Wenyen Gabriel   | 1 f f g                        | Total<br>FG-FGA<br>0-0<br>6-18<br>8-12<br>3-5<br>7-15<br>0-5<br>0-2   | 3-Ptr<br>FG-FGA<br>0-0<br>2-6<br>0-0<br>1-1<br>0-3<br>0-3<br>0-0  | FT-FTA<br>0-0<br>1-2<br>2-4<br>0-0<br>1-2<br>0-0<br>1-2                | Reb<br>Off<br>1<br>2<br>2<br>1<br>2<br>0<br>0<br>2<br>2  | Def 1 7 5 1 2 0 1 4 6  | 1s<br>Tot<br>2<br>9<br>7<br>2<br>4<br>0<br>1<br>6                              | PF 1 1 2 1 1 3 3 4   | 0<br>15<br>18<br>7<br>15<br>0           | 0<br>2<br>1<br>0<br>9<br>1<br>0      | 1<br>0<br>2<br>0<br>1<br>0<br>0           | 0<br>1<br>0<br>0<br>0<br>0                | 0<br>0<br>1<br>1<br>2<br>0                | Min<br>6<br>37<br>35<br>21<br>37<br>26<br>11<br>27                                |
| ##<br>04<br>05<br>25<br>03<br>22<br>00<br>01<br>32                                     | ntucky 62 • 22-10; 10- Player Nick Richards Kevin Knox PJ Washington Hamidou Diallo Gilgeous-Alevander Quade Green Sacha Killeya-Jones Wenyen Gabriel Team Totals  | f<br>f<br>g<br>g               | Total<br>FG-FGA<br>0-0<br>6-18<br>8-12<br>3-5<br>7-15<br>0-5<br>0-2<br>2-4  | 3-Ptr<br>FG-FGA<br>0-0<br>2-6<br>0-0<br>1-1<br>0-3<br>0-3<br>0-0<br>2-4   | FT-FTA<br>0-0<br>1-2<br>2-4<br>0-0<br>1-2<br>0-0<br>1-2<br>0-0<br>5-10 | Reb<br>Off<br>1<br>2<br>2<br>1<br>2<br>0<br>0<br>2<br>2  | Def 1<br>7<br>5<br>1<br>2<br>0<br>1<br>4<br>6                                | 7 7 2 4 0 1 6 8 39   | PF 1 1 2 1 1 3 3 4 16  | 0<br>15<br>18<br>7<br>15<br>0<br>1<br>6 | 0<br>2<br>1<br>0<br>9<br>1<br>0      | 1<br>0<br>2<br>0<br>1<br>0<br>0           | 0<br>1<br>0<br>0<br>0<br>0                | 0<br>0<br>1<br>1<br>2<br>0<br>0<br>0      | Min<br>6<br>37<br>35<br>21<br>37<br>26<br>11<br>27                                |
| ## 04 05 25 03 22 00 01 32 FG 3FG  | ntucky 62 • 22-10; 10  Player Nick Richards Kevin Knox PJ Washington Hamidou Diallo Gilgeous-Alexander Quade Green Sacha Killeya-Jones Wenyen Gabriel Team % 1st Haif: 13-30 43.3% % 1st Haif: 13-20 20.9%   | f f f g g g                    | FG-FGA<br>0-0<br>6-18<br>8-12<br>3-5<br>7-15<br>0-5<br>0-2<br>2-4<br>26-61<br>I half: 13                                    | 3-Ptr<br>FG-FGA<br>0-0<br>2-6<br>0-0<br>1-1<br>0-3<br>0-3<br>0-0<br>2-4<br>5-17   | FT-FTA<br>0-0<br>1-2<br>2-4<br>0-0<br>1-2<br>0-0<br>1-2<br>0-0<br>5-10 | Reb<br>Off<br>1<br>2<br>2<br>1<br>2<br>0<br>0<br>2<br>2<br>2<br>12<br>12<br>12<br>12<br>12<br>12<br>12<br>12<br>12<br>12<br>12   | Def 1 7 5 1 2 0 1 4 6 27 26-615-17   | ds<br>Tot<br>2<br>9<br>7<br>2<br>4<br>0<br>1<br>6<br>8<br>39                   | PF<br>1<br>1<br>2<br>1<br>1<br>3<br>3<br>4                         | 0<br>15<br>18<br>7<br>15<br>0<br>1<br>6 | 0<br>2<br>1<br>0<br>9<br>1<br>0      | 1<br>0<br>2<br>0<br>1<br>0<br>0           | 0<br>1<br>0<br>0<br>0<br>0                | 0<br>0<br>1<br>1<br>2<br>0<br>0<br>0      | Min 6 37 35 21 37 26 11 27 200 Deadball belounds                                  |
| ## 04 05 25 03 22 00 01 32 FG 3FG  | ntucky 62 • 22-10; 10  Player Nick Richards Kevin Knox PJ Washington Hamidou Diallo Gilgeous-Alexander Quade Green Sacha Killeya-Jones Wenyen Gabriel Team % 1st Haif: 13-30 43.3% % 1st Haif: 13-20 20.9%   | f f f g g g                    | FG-FGA<br>0-0<br>6-18<br>8-12<br>3-5<br>7-15<br>0-5<br>0-2<br>2-4<br>26-61<br>I half: 13                                    | 3-Ptr<br>FG-FGA<br>0-0<br>2-6<br>0-0<br>1-1<br>0-3<br>0-3<br>0-0<br>2-4<br>5-17   | FT-FTA<br>0-0<br>1-2<br>2-4<br>0-0<br>1-2<br>0-0<br>1-2<br>0-0<br>5-10 | Reb<br>Off<br>1<br>2<br>2<br>1<br>2<br>0<br>0<br>2<br>2<br>2<br>12<br>12<br>12<br>12<br>12<br>12<br>12<br>12<br>12<br>12<br>12   | Def 1 7 5 1 2 0 1 4 6 27 26-61   | ds<br>Tot<br>2<br>9<br>7<br>2<br>4<br>0<br>1<br>6<br>8<br>39                   | PF 1 1 2 1 1 3 3 4 16 6%   | 0<br>15<br>18<br>7<br>15<br>0<br>1<br>6 | 0<br>2<br>1<br>0<br>9<br>1<br>0      | 1<br>0<br>2<br>0<br>1<br>0<br>0           | 0<br>1<br>0<br>0<br>0<br>0                | 0<br>0<br>1<br>1<br>2<br>0<br>0<br>0      | Min<br>6<br>37<br>35<br>21<br>37<br>26<br>11<br>27<br>200                         |
| ## 04 05 25 03 22 00 01 32 FG 3FG FT   | ntucky 62 • 22-10; 10  Player Nick Richards Kevin Knox PJ Washington Hamidou Diallo Gilgeous-Alexander Quade Green Sacha Killeya-Jones Wenyen Gabriel Team % 1st Haif: 13-30 43.3% % 1st Haif: 13-20 20.9%   | f f f g g g                    | SEC Total FG-FGA 0-0 6-18 8-12 3-5 7-15 0-5 0-2 2-4 26-61 half: 13 half: 3  | 3-Ptr<br>FG-FGA<br>0-0<br>2-6<br>0-0<br>1-1<br>0-3<br>0-3<br>0-0<br>2-4<br>5-17<br>3-31 41.5<br>6-7 42.5<br>5-5 60.0          | FT-FTA<br>0-0<br>1-2<br>2-4<br>0-0<br>1-2<br>0-0<br>1-2<br>0-0<br>5-10 | Reb<br>Off<br>1<br>2<br>2<br>1<br>2<br>0<br>0<br>2<br>2<br>2<br>12<br>12<br>12<br>12<br>12<br>12<br>12<br>12<br>12<br>12<br>12   | Def 1 7 5 1 2 0 1 4 6 27 26-615-17   | ds<br>Tot<br>2<br>9<br>7<br>2<br>4<br>0<br>1<br>6<br>8<br>39                   | PF<br>1<br>1<br>2<br>1<br>1<br>3<br>3<br>4                         | 0<br>15<br>18<br>7<br>15<br>0<br>1<br>6 | 0<br>2<br>1<br>0<br>9<br>1<br>0      | 1<br>0<br>2<br>0<br>1<br>0<br>0           | 0<br>1<br>0<br>0<br>0<br>0                | 0<br>0<br>1<br>1<br>2<br>0<br>0<br>0      | Min 6 37 35 21 37 26 11 27 200 Deadball belounds                                  |
| ## 04<br>05<br>25<br>03<br>22<br>00<br>01<br>32<br>FG<br>3FG<br>FT                     | ntucky 62 • 22-10; 10  Player Nick Richards Kevin Knox P) Washington Hamidou Diallo Gligeous-Alexander Quade Green Guade Green Guade Green Guade Green Totals Wenyen Gabriel Team Totals % 1st Haif: 2:-10 20.0% % 1st Haif: 2:-5 40.0% stak: be Lindsay, Toy Green Lindsay, L | f f f g g g 2nc 2nc 2nc 2nc    | FG-FGA<br>0-0<br>6-18<br>8-12<br>3-5<br>7-15<br>0-5<br>0-2<br>2-4<br>26-61<br>1 half: 13<br>1 half: 3                       | 3-Ptr<br>FG-FGA<br>0-0<br>2-6<br>0-0<br>1-1<br>0-3<br>0-3<br>0-0<br>2-4<br>5-17<br>5-17<br>41.5<br>5-7<br>42.5<br>5-5<br>60.0 | FT-FTA<br>0-0<br>1-2<br>2-4<br>0-0<br>1-2<br>0-0<br>1-2<br>0-0<br>5-10 | Reb<br>Off<br>1<br>2<br>2<br>1<br>2<br>0<br>0<br>2<br>2<br>2<br>12<br>12<br>12<br>12<br>12<br>12<br>12<br>12<br>12<br>12<br>12   | Def 1 7 5 1 2 0 1 4 6 27 26-615-17   | ds<br>Tot<br>2<br>9<br>7<br>2<br>4<br>0<br>1<br>6<br>8<br>39                   | PF<br>1<br>1<br>2<br>1<br>1<br>3<br>3<br>4                         | 0<br>15<br>18<br>7<br>15<br>0<br>1<br>6 | 0<br>2<br>1<br>0<br>9<br>1<br>0      | 1<br>0<br>2<br>0<br>1<br>0<br>0           | 0<br>1<br>0<br>0<br>0<br>0                | 0<br>0<br>1<br>1<br>2<br>0<br>0<br>0      | Min 6 37 35 21 37 26 11 27 200 Deadball belounds                                  |
| ## 04<br>05<br>25<br>03<br>22<br>00<br>01<br>32<br>FG<br>3FG<br>FT                     | ntucky 62 • 22-10; 10  Player  Nick Richards  Kevin Knox  PJ Washington  Hamidou Diallo  Gilgeous-Alexander  Quade Green  Sacha Killeya-Jones  Wenyen Gabriel  Team  Totals  % 1st Haif: 13-30 42.3%  % 1st Haif: 2-10 20.0%  % 1st Haif: 2-5 40.0%  | f f f g g g 2nc 2nc 2nc 2nc    | FG-FGA<br>0-0<br>6-18<br>8-12<br>3-5<br>7-15<br>0-5<br>0-2<br>2-4<br>26-61<br>1 half: 13<br>1 half: 3                       | 3-Ptr<br>FG-FGA<br>0-0<br>2-6<br>0-0<br>1-1<br>0-3<br>0-3<br>0-0<br>2-4<br>5-17<br>5-17<br>41.5<br>5-7<br>42.5<br>5-5<br>60.0 | FT-FTA<br>0-0<br>1-2<br>2-4<br>0-0<br>1-2<br>0-0<br>1-2<br>0-0<br>5-10 | Reb<br>Off<br>1<br>2<br>2<br>1<br>2<br>0<br>0<br>2<br>2<br>2<br>12<br>12<br>12<br>12<br>12<br>12<br>12<br>12<br>12<br>12<br>12   | Def 1 7 5 1 2 0 1 4 6 27 26-615-17   | ds<br>Tot<br>2<br>9<br>7<br>2<br>4<br>0<br>1<br>6<br>8<br>39                   | PF<br>1<br>1<br>2<br>1<br>1<br>3<br>3<br>4                         | 0<br>15<br>18<br>7<br>15<br>0<br>1<br>6 | 0<br>2<br>1<br>0<br>9<br>1<br>0      | 1<br>0<br>2<br>0<br>1<br>0<br>0           | 0<br>1<br>0<br>0<br>0<br>0                | 0<br>0<br>1<br>1<br>2<br>0<br>0<br>0      | Min 6 37 35 21 37 26 11 27 200 Deadball belounds                                  |
| ## 04<br>05<br>25<br>03<br>22<br>00<br>01<br>32<br>FG<br>3FG<br>Tech                   | ntucky 62 * 22-10; 10  Player  Nick Richards Kevin Knox  PJ Washington  Hamidou Diallo  Gligoous-Alexander  Gligoous-Alexander  Gligoous-Alexander  Gligoous-Alexander  Sacha Killeya-Jones  Wenyen Gabriel  Team  % 1ct Haff: 13-30 43-3%  % 1ct Haff: 13-30 42-3%  % 1ct Haff: 13-30 43-3%  saction Linday, Torone  manager 10-10-10-10-10-10-10-10-10-10-10-10-10-1   | f f f g g g                    | Total<br>FG-FGA<br>0-0<br>6-18<br>8-12<br>3-5<br>7-15<br>0-5<br>0-2<br>2-4<br>26-61<br>I half: 13<br>Ihalf: 3<br>Il half: 3 | 3-Ptr<br>FG-FGA<br>0-0<br>2-6<br>0-0<br>1-1<br>0-3<br>0-3<br>0-0<br>2-4<br>5-17<br>5-17<br>41.5<br>5-7<br>42.5<br>5-5<br>60.0 | FT-FTA<br>0-0<br>1-2<br>2-4<br>0-0<br>1-2<br>0-0<br>1-2<br>0-0<br>5-10 | Reb<br>Off<br>1<br>2<br>2<br>1<br>2<br>0<br>0<br>2<br>2<br>2<br>12<br>12<br>12<br>12<br>12<br>12<br>12<br>12<br>12<br>12<br>12   | Def 1<br>7<br>5<br>1<br>2<br>0<br>1<br>4<br>6<br>27<br>26-61<br>5-17<br>5-10 | ds<br>Tot<br>2<br>9<br>7<br>2<br>4<br>0<br>1<br>6<br>8<br>39<br>42<br>29<br>50 | PF<br>1<br>1<br>2<br>1<br>1<br>3<br>3<br>4<br>16<br>6%<br>4%<br>0% | 0<br>15<br>18<br>7<br>15<br>0<br>1<br>6 | 0<br>2<br>1<br>0<br>9<br>1<br>0<br>1 | 1<br>0<br>2<br>0<br>1<br>0<br>0<br>1<br>5 | 0<br>1<br>0<br>0<br>0<br>0<br>0<br>0<br>0 | 0<br>0<br>1<br>1<br>2<br>0<br>0<br>0<br>4 | Min. 6<br>37<br>35<br>21<br>37<br>26<br>11<br>27<br>200<br>Deadball sebounds<br>2 |
| ## 04<br>05<br>25<br>03<br>22<br>00<br>01<br>32<br>FG<br>3FG<br>FT<br>Office<br>Factor | ntucky 62 * 22-10; 10  Player  Nick Richards Kevin Knox  PJ Washington  Hamidou Diallo  Gligoous-Alexander  Gligoous-Alexander  Gligoous-Alexander  Gligoous-Alexander  Sacha Killeya-Jones  Wenyen Gabriel  Team  % 1ct Haff: 13-30 43-3%  % 1ct Haff: 13-30 42-3%  % 1ct Haff: 13-30 43-3%  saction Linday, Torone  manager 10-10-10-10-10-10-10-10-10-10-10-10-10-1   | f f f g g 2nc 2nc 2nc 2nc ntuc | FG-FGA 0-0 6-18 8-12 3-5 7-15 0-5 0-2 2-4  26-61 I half: 3 half: 3 inalf: 3 ill Howard ky-None.                             | 3-Ptr<br>FG-FGA<br>0-0<br>2-6<br>0-0<br>1-1<br>0-3<br>0-3<br>0-0<br>2-4<br>5-17<br>-31 41.5<br>-5 60.0                        | FT-FTA<br>0-0<br>1-2<br>2-4<br>0-0<br>1-2<br>0-0<br>1-2<br>0-0<br>5-10 | Reb<br>Off<br>1<br>2<br>2<br>1<br>2<br>0<br>0<br>2<br>2<br>2<br>12<br>12<br>12<br>12<br>12<br>12<br>12<br>14<br>15<br>16<br>16<br>16<br>16<br>16<br>16<br>16<br>16<br>16<br>16<br>16<br>16<br>16 | Def 1 7 5 1 2 0 1 4 6 27 26-615-17   | ds<br>Tot<br>2<br>9<br>7<br>2<br>4<br>0<br>1<br>6<br>8<br>39<br>42<br>29<br>50 | PF<br>1<br>1<br>2<br>1<br>1<br>3<br>3<br>4<br>16<br>6%<br>4%<br>0% | 0<br>15<br>18<br>7<br>15<br>0<br>1<br>6 | 0<br>2<br>1<br>0<br>9<br>1<br>0<br>1 | 1<br>0<br>2<br>0<br>1<br>0<br>0<br>1      | 0<br>0<br>0<br>0<br>0<br>0<br>0<br>0      | 0<br>0<br>1<br>1<br>2<br>0<br>0<br>0<br>4 | Min 6 37 35 21 37 26 11 27 200 Deadball belounds                                  |

#### GAME 35 **#18/20 KENTUCKY 78, RV/RV DAVIDSON 73**

|   |  |   | Total   | 3-Ptr   |   |   | ooun   |  |   |   |   |   |                                      |   |  |
|---|--|---|---|---|---|---|--|--|---|---|---|---|--------------------------------------|---|--|
|   | Player   |   | FG-FGA  | FG-FGA  | FT-FTA  | Off   | Def  | Tot  | PF  | TP                                      | Α   | TO  | Blk                                  | Stl                                       | Min  |
| 15  | MICHELSEN, Oskar   | f   | 2-4   | 1-3   | 0-0   | 1   | 0  | 1  | 4   | 5                                       | 2   | 1   | 0                                    | 0   | 12   |
| 23  | ALDRIDGE, Peyton   | 1   | 4-17  | 1-9   | 3-3   | 1   | 2  | 3  | 3   | 12                                      | 2   | 1   | 1                                    | 0   | 40   |
| 03  | GUDMUNDSSON, Jon A   | 0   | 6-14  | 6-11  | 3-4   | 0   | 5  | 5  | 2   | 21                                      | 3   | 3   | 0                                    | 0   | 40   |
| 20  | PRITCHETT, KiShawn   | 0   | 2-2   | 2-2   | 0-0   | 0   | 1  | 1  | 1   | 6                                       | 1   | 2   | 0                                    | 0   | 16   |
| 31  | GRADY, Kellan  | 0   | 4-14  | 1-5   | 7-8   | 1   | 3  | 4  | 2   | 16                                      | 2   | 0   | 0                                    | 1   | 39   |
| 05  | WYNTER, Malcolm  | -   | 0-0   | 0-0   | 0-0   | 0   | 0  | 0  | 1   | 0                                       | 0   | 0   | 0                                    | 0   | 0+   |
| 22  | MAGARITY, Will   |   | 5-7   | 0-1   | 1-2   | 2   | 4  | 6  | 4   | 11                                      | 1   | 1   | 1                                    | 0   | 28   |
| 24  | COLLINS, Carter  |   | 0-0   | 0-0   | 0-0   | 0   | 0  | 0  | 0   | 0                                       | 0   | 0   | 0                                    | 0   | 0+   |
| 25  | JONES, Bates   |   | 0-0   | 0-0   | 0-0   | 1   | 0  | 1  | 0   | 0                                       | 0   | 0   | 0                                    | 0   | 0+   |
| 32  |  |   | 1-3   | 0-2   | 0-0   | 1   | 4  | 5  | 5   | 2                                       | 1   | 0   | 0                                    | 1   | 25   |
|   | Team   |   |   |   |   | 1   | 1  | 2  |   |   |   | 1   |                                      | -   |  |
|   | Totals   |   | 24-61   | 11-33   | 14-17   | 8   | 20   | 28   | 22  | 73                                      | 12  | 9   | 2                                    | 2   | 200  |
| Ke  | ntucky 78 • 25-10  |   | Total   | 3-Ptr   |   |   | ooun   |  |   |   |   |   |                                      |   |  |
|   | ,  |   |   | 3-Ptr   | FT-FTA  |   |  |  | PF  | те                                      | A   | то  | Blk                                  | Sti                                       | Min  |
|   | Player Richards, Nick  | ſ   |   |   | FT-FTA  |   | Def<br>1   | Tot<br>2   | PF 2  | 2                                       | A<br>0                                    | 0   | Blk<br>0                             | Stl<br>0                                  |  |
| 04  | Player<br>Richards, Nick   | f   | FG-FGA  | FG-FGA  |   | Off   | Def<br>1   | Tot<br>2   | 2   | 2                                       |   | 0   | 0                                    |   | 5  |
| 04  | Player<br>Richards, Nick<br>Knox, Kevin  |   | FG-FGA<br>1-1   | FG-FGA<br>0-0   | 0-0   | Off<br>1  | Def  | Tot<br>2<br>6                                    |   |   | 0   |   |                                      | 0   | 39   |
| ##<br>04<br>05<br>25  | Player<br>Richards, Nick   | f   | FG-FGA<br>1-1<br>8-16   | FG-FGA<br>0-0<br>0-3  | 0-0<br>9-11   | Off<br>1<br>0   | Def<br>1<br>6<br>3   | Tot<br>2<br>6<br>3                               | 2<br>1<br>5   | 2<br>25                                 | 0   | 0<br>3<br>2<br>0                          | 0 0 0 3                              | 0 0 0 1                                   | 39<br>25   |
| 04<br>05<br>25<br>03  | Player<br>Richards, Nick<br>Knox, Kevin<br>Washington, PJ  | f   | FG-FGA<br>1-1<br>8-16<br>5-8  | 0-0<br>0-3<br>0-0   | 0-0<br>9-11<br>1-2  | Off<br>1<br>0<br>0<br>0<br>2                                    | Def<br>1<br>6<br>3<br>3<br>6   | Tot 2 6 3 3 8                                    | 2<br>1<br>5<br>1<br>3   | 25<br>11                                | 0<br>1<br>0<br>1<br>7                     | 0<br>3<br>2<br>0<br>2                     | 0 0 0 3 0                            | 0   | 39<br>25<br>26   |
| 04<br>05<br>25<br>03<br>22  | Player<br>Richards, Nick<br>Knox, Kevin<br>Washinqton, PJ<br>Diallo, Hamidou<br>Gilgeous-Alexander<br>Green, Quade   | f<br>f<br>g                                       | FG-FGA<br>1-1<br>8-16<br>5-8<br>3-4   | 0-0<br>0-3<br>0-0<br>0-1  | 0-0<br>9-11<br>1-2<br>2-2                                       | Off<br>1<br>0<br>0<br>0<br>2                                    | Def<br>1<br>6<br>3<br>3<br>6   | Tot 2 6 3 3 8 1                                  | 2<br>1<br>5<br>1<br>3   | 2<br>25<br>11<br>8<br>19<br>4           | 0<br>1<br>0<br>1<br>7                     | 0<br>3<br>2<br>0<br>2                     | 0<br>0<br>0<br>3<br>0                | 0 0 0 1 5 0                               | 39<br>25<br>26<br>37<br>19   |
| ##<br>04<br>05<br>25  | Player<br>Richards, Nick<br>Knox, Kevin<br>Washinqton, PJ<br>Diallo, Hamidou<br>Gilgeous-Alexander<br>Green, Quade<br>Killeya-Jones, Sacha   | f<br>f<br>g                                       | FG-FGA<br>1-1<br>8-16<br>5-8<br>3-4<br>5-13   | 0-0<br>0-3<br>0-0<br>0-1<br>0-0   | 0-0<br>9-11<br>1-2<br>2-2<br>9-10                               | 0 0 0 2 0 2   | Def<br>1<br>6<br>3<br>3<br>6<br>1                                      | Tot<br>2<br>6<br>3<br>3<br>8<br>1<br>6           | 2<br>1<br>5<br>1<br>3<br>3  | 2<br>25<br>11<br>8<br>19<br>4<br>8      | 0<br>1<br>0<br>1<br>7<br>2                | 0<br>3<br>2<br>0<br>2<br>2<br>2           | 0<br>0<br>0<br>3<br>0<br>0           | 0<br>0<br>0<br>1<br>5<br>0                | 39<br>25<br>26<br>37<br>19<br>24                                   |
| 04<br>05<br>25<br>03<br>22<br>00  | Player<br>Richards, Nick<br>Knox, Kevin<br>Washington, PJ<br>Diallo, Hamidou<br>Gilgeous-Alexander<br>Green, Quade<br>Killeya-Jones, Sacha<br>Gabriel, Wenyen  | f<br>f<br>g                                       | FG-FGA<br>1-1<br>8-16<br>5-8<br>3-4<br>5-13<br>2-3  | FG-FGA<br>0-0<br>0-3<br>0-0<br>0-1<br>0-0<br>0-1  | 0-0<br>9-11<br>1-2<br>2-2<br>9-10<br>0-0                        | Off<br>1<br>0<br>0<br>0<br>2<br>0<br>2                          | Def<br>1<br>6<br>3<br>3<br>6<br>1<br>4<br>5                            | Tot<br>2<br>6<br>3<br>3<br>8<br>1<br>6<br>5      | 2<br>1<br>5<br>1<br>3   | 2<br>25<br>11<br>8<br>19<br>4           | 0<br>1<br>0<br>1<br>7                     | 0<br>3<br>2<br>0<br>2                     | 0<br>0<br>0<br>3<br>0                | 0 0 0 1 5 0                               | Min<br>5<br>39<br>25<br>26<br>37<br>19<br>24<br>25                 |
| 04<br>05<br>25<br>03<br>22<br>00  | Player<br>Richards, Nick<br>Knox, Kevin<br>Washington, PJ<br>Diallo, Hamidou<br>Gilgeous-Alexander<br>Green, Quade<br>Killeya-Jones, Sacha<br>Gabriel, Wenyen<br>Team  | f<br>f<br>g                                       | FG-FGA<br>1-1<br>8-16<br>5-8<br>3-4<br>5-13<br>2-3<br>2-5<br>0-1  | FG-FGA<br>0-0<br>0-3<br>0-0<br>0-1<br>0-0<br>0-1<br>0-0<br>0-1  | 0-0<br>9-11<br>1-2<br>2-2<br>9-10<br>0-0<br>4-5<br>1-2          | 0 0 0 2 0 2 0 1   | Def<br>1<br>6<br>3<br>3<br>6<br>1<br>4<br>5                            | Tot<br>2<br>6<br>3<br>3<br>8<br>1<br>6<br>5<br>2 | 2<br>1<br>5<br>1<br>3<br>3<br>1<br>3  | 2<br>25<br>11<br>8<br>19<br>4<br>8      | 0<br>1<br>0<br>1<br>7<br>2<br>0           | 0<br>3<br>2<br>0<br>2<br>2<br>2<br>0      | 0<br>0<br>0<br>3<br>0<br>0           | 0<br>0<br>0<br>1<br>5<br>0<br>0           | 39<br>25<br>26<br>37<br>19<br>24<br>25                             |
| 04<br>05<br>25<br>03<br>22<br>00  | Player<br>Richards, Nick<br>Knox, Kevin<br>Washington, PJ<br>Diallo, Hamidou<br>Gilgeous-Alexander<br>Green, Quade<br>Killeya-Jones, Sacha<br>Gabriel, Wenyen  | f<br>f<br>g                                       | FG-FGA<br>1-1<br>8-16<br>5-8<br>3-4<br>5-13<br>2-3<br>2-5   | FG-FGA<br>0-0<br>0-3<br>0-0<br>0-1<br>0-0<br>0-1<br>0-0<br>0-1  | 0-0<br>9-11<br>1-2<br>2-2<br>9-10<br>0-0<br>4-5                 | 0 0 0 2 0 2 0 1   | Def<br>1<br>6<br>3<br>3<br>6<br>1<br>4<br>5                            | Tot<br>2<br>6<br>3<br>3<br>8<br>1<br>6<br>5      | 2<br>1<br>5<br>1<br>3<br>3<br>1<br>3  | 2<br>25<br>11<br>8<br>19<br>4<br>8      | 0<br>1<br>0<br>1<br>7<br>2<br>0           | 0<br>3<br>2<br>0<br>2<br>2<br>2           | 0<br>0<br>0<br>3<br>0<br>0           | 0<br>0<br>0<br>1<br>5<br>0<br>0           | 39<br>25<br>26<br>37<br>19<br>24<br>25                             |
| 04<br>05<br>25<br>03<br>22<br>00<br>01<br>32                            | Player Richards, Nick Knox, Kevin Washinqton, PJ Diallo, Hamidou Gilgeous-Alexander Green, Quade Killeya-Jones, Sacha Gabriel, Wenyen Team Totals  | f<br>f<br>g                                       | FG-FGA<br>1-1<br>8-16<br>5-8<br>3-4<br>5-13<br>2-3<br>2-5<br>0-1  | FG-FGA<br>0-0<br>0-3<br>0-0<br>0-1<br>0-0<br>0-1<br>0-0<br>0-1  | 0-0<br>9-11<br>1-2<br>2-2<br>9-10<br>0-0<br>4-5<br>1-2          | 0 0 0 2 0 2 0 1   | Def<br>1<br>6<br>3<br>3<br>6<br>1<br>4<br>5<br>1                       | Tot<br>2<br>6<br>3<br>8<br>1<br>6<br>5<br>2      | 2<br>1<br>5<br>1<br>3<br>3<br>1<br>3  | 2<br>25<br>11<br>8<br>19<br>4<br>8      | 0<br>1<br>0<br>1<br>7<br>2<br>0           | 0<br>3<br>2<br>0<br>2<br>2<br>2<br>0      | 0<br>0<br>0<br>3<br>0<br>0           | 0<br>0<br>0<br>1<br>5<br>0<br>0           | 25<br>26<br>37<br>19<br>24<br>25<br>200                            |
| 04<br>05<br>25<br>03<br>22<br>00<br>01<br>32                            | Pfayer Richards, Nick Knox, Kevin Washinqton, PJ Diallo, Hamidou Gilgeous-Alexander Green, Quade Killeya-Jones, Sacha Gabniel, Wenyen Team Totals 76 1st Half: 15-28 53.6%   | f<br>f<br>g<br>g                                  | FG-FGA<br>1-1<br>8-16<br>5-8<br>3-4<br>5-13<br>2-3<br>2-5<br>0-1<br>26-51   | FG-FGA<br>0-0<br>0-3<br>0-0<br>0-1<br>0-0<br>0-1<br>0-0<br>0-1  | 0-0<br>9-11<br>1-2<br>2-2<br>9-10<br>0-0<br>4-5<br>1-2<br>26-32 | Off<br>1<br>0<br>0<br>0<br>2<br>0<br>2<br>0<br>1                | Def<br>1<br>6<br>3<br>3<br>6<br>1<br>4<br>5<br>1<br>30                 | Tot<br>2<br>6<br>3<br>8<br>1<br>6<br>5<br>2      | 2<br>1<br>5<br>1<br>3<br>3<br>1<br>3  | 2<br>25<br>11<br>8<br>19<br>4<br>8      | 0<br>1<br>0<br>1<br>7<br>2<br>0           | 0<br>3<br>2<br>0<br>2<br>2<br>2<br>0      | 0<br>0<br>0<br>3<br>0<br>0           | 0<br>0<br>0<br>1<br>5<br>0<br>0<br>0      | 25<br>26<br>37<br>19<br>24<br>25<br>200<br>200<br>200              |
| 04<br>05<br>25<br>03<br>22<br>00<br>01<br>32                            | Player Richards, Nick Knox, Kevin Washinqton, PJ Diallo, Hamidou Gilgeous-Alexander Green, Quade Killeya-Jones, Sacha Gabriel, Wenyen Totals % 1st Half: 15-28 \$3.6% % 1st Half: 0-3 0.0%   | f<br>f<br>g<br>g                                  | FG-FGA<br>1-1<br>8-16<br>5-8<br>3-4<br>5-13<br>2-3<br>2-5<br>0-1<br>26-51<br>half: 11<br>half: 0  | FG-FGA<br>0-0<br>0-3<br>0-0<br>0-1<br>0-0<br>0-1<br>0-0<br>0-1<br>0-6<br>-23 47.8                                   | 0-0<br>9-11<br>1-2<br>2-2<br>9-10<br>0-0<br>4-5<br>1-2<br>26-32 | Off<br>1<br>0<br>0<br>0<br>2<br>0<br>2<br>0<br>1<br>6           | Def<br>1<br>6<br>3<br>3<br>6<br>1<br>4<br>5<br>1<br>30<br>86-51        | Tot 2 6 3 3 8 1 6 5 2 36 51 0                    | 2<br>1<br>5<br>1<br>3<br>3<br>1<br>3<br>1<br>3  | 2<br>25<br>11<br>8<br>19<br>4<br>8      | 0<br>1<br>0<br>1<br>7<br>2<br>0           | 0<br>3<br>2<br>0<br>2<br>2<br>2<br>0      | 0<br>0<br>0<br>3<br>0<br>0           | 0<br>0<br>0<br>1<br>5<br>0<br>0<br>0      | 39<br>25<br>26<br>37<br>19<br>24<br>25<br>200                      |
| 04<br>05<br>25<br>03<br>22<br>00<br>01<br>32<br>FC<br>3FC               | Player Richards, Nick Knox, Kevin Washington, PJ Dallo, Hamildou Gilgeous-Alexander Green, Quade Killeya-Jones, Sacha Gabriel, Wenyen Team Totals % 1st Haif: 15-28 \$3.6% % 1st Haif: 66.7%   | f<br>f<br>g<br>g<br>2nd<br>2nd<br>2nd             | FG-FGA<br>1-1<br>8-16<br>5-8<br>3-4<br>5-13<br>2-3<br>2-5<br>0-1<br>26-51<br>8 half: 11<br>half: 0<br>half: 22                              | FG-FGA<br>0-0<br>0-3<br>0-0<br>0-1<br>0-0<br>0-1<br>0-6<br>-23 47.8<br>-3 0.0                                       | 0-0<br>9-11<br>1-2<br>2-2<br>9-10<br>0-0<br>4-5<br>1-2<br>26-32 | Off<br>1<br>0<br>0<br>0<br>2<br>0<br>2<br>0<br>2<br>0<br>1<br>6 | Def<br>1<br>6<br>3<br>3<br>6<br>1<br>4<br>5<br>1<br>30<br>86-51        | Tot 2 6 3 3 8 1 6 5 2 36 51 0                    | 2<br>1<br>5<br>1<br>3<br>3<br>1<br>3<br>1<br>3  | 2<br>25<br>11<br>8<br>19<br>4<br>8      | 0<br>1<br>0<br>1<br>7<br>2<br>0           | 0<br>3<br>2<br>0<br>2<br>2<br>2<br>0      | 0<br>0<br>0<br>3<br>0<br>0           | 0<br>0<br>0<br>1<br>5<br>0<br>0<br>0      | 25<br>26<br>37<br>19<br>24<br>25<br>200<br>200<br>200              |
| 04<br>05<br>25<br>03<br>22<br>00<br>01<br>32<br>FC<br>3FC<br>F          | Player Richards, Nick Knox, Kevin Washinqton, PJ Diallo, Hamidou Gilgeous-Alexander Green, Quade Killeya-Jones, Sacha Gabriel, Wenyen Totals % 1st Half: 15-28 \$3.6% % 1st Half: 0-3 0.0%   | f f g g 2nd   | FG-FGA<br>1-1<br>8-16<br>5-8<br>3-4<br>5-13<br>2-3<br>2-5<br>0-1<br>26-51<br>I half: 11<br>I half: 0<br>I half: 22<br>Sean Hall             | FG-FGA<br>0-0<br>0-3<br>0-0<br>0-1<br>0-0<br>0-1<br>0-0<br>0-1<br>0-6<br>-23 47.8<br>-3 0.0<br>-26 84.6             | 0-0<br>9-11<br>1-2<br>2-2<br>9-10<br>0-0<br>4-5<br>1-2<br>26-32 | Off<br>1<br>0<br>0<br>0<br>2<br>0<br>2<br>0<br>2<br>0<br>1<br>6 | Def<br>1<br>6<br>3<br>3<br>6<br>1<br>4<br>5<br>1<br>30<br>86-51        | Tot 2 6 3 3 8 1 6 5 2 36 51 0                    | 2<br>1<br>5<br>1<br>3<br>3<br>1<br>3<br>1<br>3  | 2<br>25<br>11<br>8<br>19<br>4<br>8      | 0<br>1<br>0<br>1<br>7<br>2<br>0           | 0<br>3<br>2<br>0<br>2<br>2<br>2<br>0      | 0<br>0<br>0<br>3<br>0<br>0           | 0<br>0<br>0<br>1<br>5<br>0<br>0<br>0      | 25<br>26<br>37<br>19<br>24<br>25<br>200<br>200<br>200              |
| 04<br>05<br>25<br>03<br>22<br>00<br>01<br>32<br>FO                      | Player Richards, Nick Knox, Kevin Washington, PJ Diallo, Hamidou Gilgeous-Alexander Green, Quade Killeya-Jones, Sacha Gabriel, Wenyen Team Totals % 12 Haif: 15-28 \$3.6% % 12 Haif: 3-0 0.0% % 18 Haif: 4-6 66.7%   | f f g g 2nd   | FG-FGA<br>1-1<br>8-16<br>5-8<br>3-4<br>5-13<br>2-3<br>2-5<br>0-1<br>26-51<br>I half: 11<br>I half: 0<br>I half: 22<br>Sean Hall             | FG-FGA<br>0-0<br>0-3<br>0-0<br>0-1<br>0-0<br>0-1<br>0-0<br>0-1<br>0-6<br>-23 47.8<br>-3 0.0<br>-26 84.6             | 0-0<br>9-11<br>1-2<br>2-2<br>9-10<br>0-0<br>4-5<br>1-2<br>26-32 | Off<br>1<br>0<br>0<br>0<br>2<br>0<br>2<br>0<br>2<br>0<br>1<br>6 | Def<br>1<br>6<br>3<br>3<br>6<br>1<br>4<br>5<br>1<br>30<br>86-51        | Tot 2 6 3 3 8 1 6 5 2 36 51 0                    | 2<br>1<br>5<br>1<br>3<br>3<br>1<br>3<br>1<br>3  | 2<br>25<br>11<br>8<br>19<br>4<br>8      | 0<br>1<br>0<br>1<br>7<br>2<br>0           | 0<br>3<br>2<br>0<br>2<br>2<br>2<br>0      | 0<br>0<br>0<br>3<br>0<br>0           | 0<br>0<br>0<br>1<br>5<br>0<br>0<br>0      | 25<br>26<br>37<br>19<br>24<br>25<br>200<br>200<br>200              |
| 04<br>05<br>25<br>03<br>22<br>00<br>01<br>32<br>FO<br>Officed           | Player Richards, Nick Knox, Kevin Washington, PJ Diallo, Hamidou Gilgeous-Alexander Green, Quade Killeya-Jones, Sacha Gabriel, Weryen Teatn Totals % 1ct Half: 15-28 53.6% % 1ct Half: 0-3 0.0% % 1ct Half: 0-3 0.0% inclaid: Erry Olgeby, De Indisc hincial fouis: KV/KV Davidson-N middiner:   | f f g g g 2nd | FG-FGA<br>1-1<br>8-16<br>5-8<br>3-4<br>5-13<br>2-3<br>2-5<br>0-1<br>26-51<br>5 half: 10<br>6 half: 22<br>Sean Hall<br>6. Kentuck            | FG-FGA<br>0-0<br>0-3<br>0-0<br>0-1<br>0-0<br>0-1<br>0-0<br>0-1<br>0-6<br>-23 47.8<br>-3 0.0<br>-26 84.6<br>cy-None. | 0-0<br>9-11<br>1-2<br>2-2<br>9-10<br>0-0<br>4-5<br>1-2<br>26-32 | Off<br>1<br>0<br>0<br>0<br>2<br>0<br>2<br>0<br>2<br>0<br>1<br>6 | Def<br>1<br>6<br>3<br>3<br>6<br>1<br>4<br>5<br>1<br>30<br>86-51        | Tot 2 6 3 3 8 1 6 5 2 36 51 0                    | 2<br>1<br>5<br>1<br>3<br>3<br>1<br>3<br>1<br>3<br>1<br>3<br>.0%                                       | 2<br>25<br>11<br>8<br>19<br>4<br>8<br>1 | 0<br>1<br>0<br>1<br>7<br>2<br>0<br>0      | 0<br>3<br>2<br>0<br>2<br>2<br>2<br>0<br>1 | 0<br>0<br>0<br>3<br>0<br>0<br>0<br>0 | 0<br>0<br>0<br>1<br>5<br>0<br>0<br>0      | 25<br>26<br>37<br>19<br>24<br>25<br>200<br>200<br>200              |
| 04<br>05<br>25<br>03<br>22<br>00<br>01<br>32<br>FO<br>3FO<br>FO<br>Atte | Player Richards, Nick Knox, Kevin Washington, PJ Diallo, Hamidou Gilgeous-Alexander Green, Quade Gabriel, Wenyen Totals % 1st Haif: 13-28 53.6% % 1st Haif: 4-6 66.7% 6.18 Haif: 0-3 0.6% haif: 4-6 66.7% haif: 8-7 0.6% | f f g g g 2nd | FG-FGA<br>1-1<br>8-16<br>5-8<br>3-4<br>5-13<br>2-3<br>2-5<br>0-1<br>26-51<br>8 half: 11<br>half: 0<br>8 half: 22<br>Sean Hall<br>8. Kentuck | FG-FGA 0-0 0-3 0-0 0-1 0-0 0-1 0-6 -23 47.8 -3 0.0 -26 84.6 cy-None.  | 0-0<br>9-11<br>1-2<br>2-2<br>9-10<br>0-0<br>4-5<br>1-2<br>26-32 | Off<br>1<br>0<br>0<br>0<br>2<br>0<br>2<br>0<br>2<br>0<br>1<br>6 | Def<br>1<br>6<br>3<br>3<br>6<br>1<br>4<br>5<br>1<br>30<br>86-51        | Tot 2 6 3 3 8 1 6 5 2 36 51 0 8 1                | 2<br>1<br>5<br>1<br>3<br>3<br>1<br>3<br>1<br>3  | 2<br>25<br>11<br>8<br>19<br>4<br>8<br>1 | 0<br>1<br>0<br>1<br>7<br>2<br>0<br>0      | 0<br>3<br>2<br>0<br>2<br>2<br>2<br>0<br>1 | 0<br>0<br>0<br>3<br>0<br>0           | 0<br>0<br>0<br>1<br>5<br>0<br>0<br>0<br>6 | 25<br>26<br>37<br>19<br>24<br>25<br>200<br>200<br>200              |
| 04<br>05<br>25<br>03<br>22<br>00<br>01<br>32<br>FO<br>FO<br>FO<br>RV/   | Player Richards, Nick Knox, Kevin Washington, PJ Diallo, Hamidou Gilgeous-Alexander Green, Quade Killeya-Jones, Sacha Gabriel, Weryen Teatn Totals % 1ct Half: 15-28 53.6% % 1ct Half: 0-3 0.0% % 1ct Half: 0-3 0.0% inclaid: Erry Olgeby, De Indisc hincial fouis: KV/KV Davidson-N middiner:   | f f g g g 2nd | FG-FGA 1-1 8-16 5-8 3-4 5-13 2-3 2-5 0-1 26-51 8 half: 11 8 half: 12 5 sean Hall 8. Kentuck 2nd Te 49                                       | FG-FGA<br>0-0<br>0-3<br>0-0<br>0-1<br>0-0<br>0-1<br>0-0<br>0-1<br>0-6<br>-23 47.8<br>-3 0.0<br>-26 84.6<br>cy-None. | 0-0<br>9-11<br>1-2<br>2-2<br>9-10<br>0-0<br>4-5<br>1-2<br>26-32 | Off<br>1<br>0<br>0<br>0<br>2<br>0<br>2<br>0<br>2<br>0<br>1<br>6 | Def<br>1<br>6<br>3<br>3<br>6<br>1<br>4<br>5<br>1<br>30<br>86-51<br>0-6 | Tot 2 6 3 3 8 1 6 5 2 36 51 0 8 1                | 2<br>1<br>5<br>1<br>3<br>3<br>1<br>3<br>1<br>3<br>1<br>3<br>1<br>3<br>1<br>3<br>3<br>1<br>3<br>1<br>3 | 2<br>25<br>11<br>8<br>19<br>4<br>8<br>1 | 0<br>1<br>0<br>1<br>7<br>2<br>0<br>0<br>0 | 0<br>3<br>2<br>0<br>2<br>2<br>2<br>0<br>1 | 0<br>0<br>0<br>3<br>0<br>0<br>0<br>0 | 0<br>0<br>0<br>1<br>5<br>0<br>0<br>0<br>6 | 39<br>21<br>26<br>33<br>19<br>24<br>21<br>200<br>200<br>200<br>5,1 |

#### GAME 30 23/25 KENTUCKY 96, OLE MISS 78

|   | Miss 78 • 12-18, 5-12   |   |   |  |  |  |  |  |  |   |   |  |  |                 |
|---|---|---|---|--|--|--|--|--|--|---|---|--|--|-----------------|
|   |   | Total   | 3-Ptr   |  |  | oouno  | ds .   |  |  |   |   |  |  |                 |
|   | Player  | FG-FGA  | FG-FGA  | FT-FTA   | Off  | Def '  | Tot  | PF   | TP   | Α   | TO  | Blk  | StI  | M               |
| 02  | Hymon, Marcanvis  | 0-0   | 0-0   | 0-0  | 0  | 0  | 0  | 2  | n  | 0   | 0   | 0  | 0  | Т               |
| 12  | Stevens, Bruce  |   | 1-1   | 7-7  | 3  | 10   | 13   | 4  | 13   | 1   | 2   | 0  | 1  |                 |
| 03  | Davis, Terence  |   | 4-12  | 2-5  | 1  | 3  | 4  | 4  | 26   | 3   | î   | 0  | î  |                 |
| 04  | Tyree, Breein   |   | 0-2   | 3-6  | 0  | 1  | 1  | 1  | 13   | 7   | 3   | 0  | 1  |                 |
| 05  | Crawford, Markel  |   | 1-4   | 0-0  | 0  | 3  | 3  | ž  | 5  | 2   | 3   | 0  | 5  |                 |
| 00  | Shuler, Devontae  | 3-10  | 2-8   | 0-0  | 0  | 1  | 1  | 3  | 8  | 2   | 0   | 0  | Ô  |                 |
| 01  | Burnett, Devoltae   | 1-5   | 1-3   | 0-0  | 0  | î  | î  | 0  | 3  | 3   | 1   | 0  | 0  |                 |
| 13  | Oleiniczak, Dominik   | 4-8   | 0-0   | 7-7  | 4  | 0  | 4  | 2  | 10   | 1   | 2   | 3  | 0  |                 |
| 50  | Furmanavicius.Justas  | 0-1   | 0-0   | 0-0  | 2  | 0  | 2  | 4  | 10   | 0   | 0   | 0  | 1  | -               |
| 50  |   | 0-1   | 0-0   | 0-0  | 3  | 3  | 6  | -9   | U  | U   | 0   | U  | - 1  |                 |
| _   | Team<br>Totals  | 30-74   | 9-30  | 9-15   | 13   |  | 35   | 22   | 78   | 19  | 12  | 3  | 6  | 2               |
|   | Totals  | 130-74  | 1 2-20  | 3-13   | 13   | 22   | 22   | 22   | 70   | 19  | 12  | 3  | ٩  |                 |
| VE  | ntucky 96 • 21-9, 10-7  | Total   | 3-Ptr   |  | Reb  | oouno  | ds   |  |  |   |   |  |  |                 |
|   | Neves   |   |   | ET ETA   | 06   |  | T-4  | DE   | TO   |   | TO  | DII.   | cul  | ٠.              |
|   | Player  | FG-FGA  | FG-FGA  |  |  | Def '  |  | PF   | TP   |   | то  |  | Stl  | N               |
| 04  | Richards, Nick  | FG-FGA  | FG-FGA<br>0-0   | 0-0  | 1  | 3  | 4  | 2  | 0  | 0   | 0   | 0  | 1  | Г               |
| 04  | Richards, Nick<br>Knox, Kevin   | FG-FG/<br>0-1<br>7-17   | FG-FGA<br>0-0<br>2-5  | 0-0<br>6-8   | 1  | 3  | 4  | 2  | 0 22   | 0   | 0   | 0  | 1  |                 |
| 04<br>05<br>32  | Richards, Nick<br>Knox, Kevin<br>Gabriel, Wenyen  | 0-1<br>7-17<br>5-8  | 0-0<br>2-5<br>2-4   | 0-0<br>6-8<br>3-3  | 1<br>0<br>2  | 3<br>4<br>4  | 4 6  | 2 4  | 0<br>22<br>15  | 0 1 2   | 3 0   | 0  | 1 1 1  |                 |
| 04<br>05<br>32<br>03  | Richards, Nick<br>Knox, Kevin<br>Gabriel, Wenyen<br>Diallo, Hamidou   | 7-17<br>5-8<br>3-6  | FG-FGA<br>0-0<br>2-5<br>2-4<br>2-3  | 0-0<br>6-8<br>3-3<br>1-2   | 1<br>0<br>2  | 3<br>4<br>4<br>0   | 4 6 1  | 2 2 4 2  | 0<br>22<br>15<br>9                                   | 0<br>1<br>2<br>0                                | 0<br>3<br>0<br>0  | 0 0 0  | 1 1 1 1  |                 |
| 04<br>05<br>32<br>03<br>22  | Richards, Nick<br>Knox, Kevin<br>Gabriel, Wenyen<br>Diallo, Hamidou<br>Gilgeous-Alexander   | 7-17<br>5-8<br>3-6<br>3-8   | FG-FGA<br>0-0<br>2-5<br>2-4<br>2-3<br>0-0   | 0-0<br>6-8<br>3-3<br>1-2<br>11-13  | 1<br>0<br>2<br>1   | 3<br>4<br>4<br>0<br>6  | 4<br>4<br>6<br>1<br>7  | 2<br>2<br>4<br>2<br>1  | 0<br>22<br>15<br>9                                   | 0<br>1<br>2<br>0<br>10                          | 0<br>3<br>0<br>0<br>4   | 0 0 0 0 3  | 1<br>1<br>1<br>1   |                 |
| 04<br>05<br>32<br>03<br>22<br>00  | Richards, Nick<br>Knox, Kevin<br>Gabriel, Wenyen<br>Diallo, Hamidou<br>Gilgeous-Alexander<br>Green, Quade   | FG-FG/<br>0-1<br>7-17<br>5-8<br>3-6<br>3-8<br>7-12  | FG-FGA<br>0-0<br>2-5<br>2-4<br>2-3<br>0-0<br>2-6  | 0-0<br>6-8<br>3-3<br>1-2<br>11-13<br>2-2   | 1<br>0<br>2<br>1<br>1  | 3<br>4<br>4<br>0<br>6  | 4<br>4<br>6<br>1<br>7  | 2<br>4<br>2<br>1   | 0<br>22<br>15<br>9<br>17                             | 0<br>1<br>2<br>0<br>10<br>4                     | 0<br>3<br>0<br>0<br>4   | 0 0 0 0 3 0  | 1<br>1<br>1<br>1<br>1<br>2   |                 |
| 04<br>05<br>32<br>03<br>22<br>00<br>01  | Richards, Nick<br>Knox, Kevin<br>Gabriel, Wenyen<br>Diallo, Hamidou<br>Gilgeous-Alexander<br>Green, Quade<br>Killeya-Jones, Sacha   | FG-FG/<br>0-1<br>7-17<br>5-8<br>3-6<br>3-8<br>7-12<br>0-0   | FG-FGA<br>0-0<br>2-5<br>2-4<br>2-3<br>0-0<br>2-6<br>0-0   | 0-0<br>6-8<br>3-3<br>1-2<br>11-13<br>2-2<br>0-0  | 1<br>0<br>2<br>1<br>1<br>0<br>0  | 3<br>4<br>4<br>0<br>6  | 4<br>4<br>6<br>1<br>7<br>1<br>2  | 2<br>2<br>4<br>2<br>1<br>2<br>0  | 0<br>22<br>15<br>9<br>17<br>18<br>0                  | 0<br>1<br>2<br>0<br>10<br>4<br>0                | 0<br>3<br>0<br>0<br>4<br>1                                    | 0<br>0<br>0<br>0<br>3<br>0                               | 1<br>1<br>1<br>1<br>1<br>2<br>0                                    |                 |
| 04<br>05<br>32<br>03<br>22<br>00<br>01<br>02  | Richards, Nick<br>Knox, Kevin<br>Gabriel, Wenyen<br>Diallo, Hamidou<br>Gilgeous-Alexander<br>Green, Quade<br>Killeya-Jones, Sacha<br>Vanderbilt, Jarred   | FG-FG/<br>0-1<br>7-17<br>5-8<br>3-6<br>3-8<br>7-12<br>0-0<br>2-4  | PG-FGA<br>0-0<br>2-5<br>2-4<br>2-3<br>0-0<br>2-6<br>0-0<br>0-0  | 0-0<br>6-8<br>3-3<br>1-2<br>11-13<br>2-2<br>0-0<br>1-3   | 1<br>0<br>2<br>1<br>1<br>0<br>0<br>3   | 3<br>4<br>4<br>0<br>6<br>1<br>2  | 4<br>4<br>6<br>1<br>7<br>1<br>2  | 2<br>2<br>4<br>2<br>1<br>2<br>0<br>2   | 0<br>22<br>15<br>9<br>17<br>18<br>0<br>5             | 0<br>1<br>2<br>0<br>10<br>4<br>0<br>2           | 0<br>3<br>0<br>0<br>4<br>1<br>1                               | 0<br>0<br>0<br>0<br>3<br>0<br>1                          | 1<br>1<br>1<br>1<br>2<br>0   |                 |
| 04<br>05<br>32<br>03<br>22<br>00<br>01<br>02<br>12                                    | Richards, Nick<br>Knox, Kevin<br>Gabriel, Wenyen<br>Diallo, Hamidou<br>Gilgeous-Alexander<br>Green, Quade<br>Killeya-Jones, Sacha<br>Vanderbilt, Jarred<br>Calipari, Brad   | FG-FG/<br>0-1<br>7-17<br>5-8<br>3-6<br>3-8<br>7-12<br>0-0<br>2-4<br>0-0   | FG-FGA<br>0-0<br>2-5<br>2-4<br>2-3<br>0-0<br>2-6<br>0-0<br>0-0<br>0-0   | 0-0<br>6-8<br>3-3<br>1-2<br>11-13<br>2-2<br>0-0<br>1-3<br>0-0                                    | 1<br>0<br>2<br>1<br>1<br>0<br>0<br>3   | 3<br>4<br>4<br>0<br>6<br>1<br>2<br>8   | 4<br>6<br>1<br>7<br>1<br>2<br>11<br>0  | 2<br>2<br>4<br>2<br>1<br>2<br>0<br>2   | 0<br>22<br>15<br>9<br>17<br>18<br>0<br>5             | 0<br>1<br>2<br>0<br>10<br>4<br>0<br>2           | 0<br>3<br>0<br>0<br>4<br>1<br>1                               | 0<br>0<br>0<br>0<br>3<br>0<br>1                          | 1<br>1<br>1<br>1<br>2<br>0<br>1                                    |                 |
| 04<br>05<br>32<br>03<br>22<br>00<br>01<br>02  | Richards, Nick<br>Knox, Kevin<br>Gabriel, Wenyen<br>Diallo, Hamidou<br>Gilgeous-Alexander<br>Green, Quade<br>Killeya-Jones, Sacha<br>Vanderbilt, Jarred<br>Calipari, Brad<br>Washington, PJ   | FG-FG/<br>0-1<br>7-17<br>5-8<br>3-6<br>3-8<br>7-12<br>0-0<br>2-4  | PG-FGA<br>0-0<br>2-5<br>2-4<br>2-3<br>0-0<br>2-6<br>0-0<br>0-0  | 0-0<br>6-8<br>3-3<br>1-2<br>11-13<br>2-2<br>0-0<br>1-3   | 1<br>0<br>2<br>1<br>1<br>0<br>0<br>3<br>0  | 3<br>4<br>4<br>0<br>6<br>1<br>2<br>8<br>0<br>3   | 4<br>4<br>6<br>1<br>7<br>1<br>2<br>11<br>0<br>5                              | 2<br>2<br>4<br>2<br>1<br>2<br>0<br>2   | 0<br>22<br>15<br>9<br>17<br>18<br>0<br>5             | 0<br>1<br>2<br>0<br>10<br>4<br>0<br>2           | 0<br>3<br>0<br>0<br>4<br>1<br>1                               | 0<br>0<br>0<br>0<br>3<br>0<br>1                          | 1<br>1<br>1<br>1<br>2<br>0   |                 |
| 04<br>05<br>32<br>03<br>22<br>00<br>01<br>02<br>12                                    | Richards, Nick<br>Knox, Kevin<br>Gabriel, Wenyen<br>Diallo, Hamidou<br>Gilgeous-Alexander<br>Green, Quade<br>Killeya-Jones, Sacha<br>Vanderbilt, Jarred<br>Calipari, Brad<br>Washington, PJ<br>Team   | FG-FGF<br>0-1<br>7-17<br>5-8<br>3-6<br>3-8<br>7-12<br>0-0<br>2-4<br>0-0<br>4-6  | FG-FGA<br>0-0<br>2-5<br>2-4<br>2-3<br>0-0<br>2-6<br>0-0<br>0-0<br>0-0   | 0-0<br>6-8<br>3-3<br>1-2<br>11-13<br>2-2<br>0-0<br>1-3<br>0-0<br>2-4                             | 1<br>0<br>2<br>1<br>1<br>0<br>0<br>3<br>0<br>2<br>2                                  | 3<br>4<br>4<br>0<br>6<br>1<br>2<br>8<br>0<br>3   | 4<br>4<br>6<br>1<br>7<br>1<br>2<br>11<br>0<br>5<br>2                         | 2<br>4<br>2<br>1<br>2<br>0<br>2<br>0<br>2                                      | 0<br>22<br>15<br>9<br>17<br>18<br>0<br>5<br>0        | 0<br>1<br>2<br>0<br>10<br>4<br>0<br>2<br>0      | 0<br>3<br>0<br>0<br>4<br>1<br>1<br>1                          | 0<br>0<br>0<br>0<br>3<br>0<br>1<br>0<br>0                | 1<br>1<br>1<br>1<br>2<br>0<br>1<br>0<br>1                          |                 |
| 04<br>05<br>32<br>03<br>22<br>00<br>01<br>02<br>12<br>25<br>F0<br>3F0<br>F            | Richards, Nick<br>Knox, Kewin<br>Gabriel, Wenyen<br>Gabriel, Wenyen<br>Diallo, Hamidou<br>Gilgeous-Alexander<br>Green, Quade<br>Killeya-Jones, Sacha<br>Vanderbilt, Jared<br>Calipari, Brad<br>Washington, PJ<br>Team<br>Washington, PJ<br>Team<br>Washi      | FG-FG/<br>0-1<br>7-17<br>5-8<br>3-6<br>3-8<br>7-12<br>0-0<br>2-4<br>0-0<br>4-6<br>31-62   | FG-FGA<br>0-0<br>2-5<br>2-4<br>2-3<br>0-0<br>2-6<br>0-0<br>0-0<br>0-0<br>8-18<br>5-27 55.4  | 0-0<br>6-8<br>3-3<br>1-2<br>11-13<br>2-2<br>0-0<br>1-3<br>0-0<br>2-4<br>26-35                    | 1<br>0<br>2<br>1<br>1<br>0<br>0<br>3<br>0  | 3<br>4<br>4<br>0<br>6<br>1<br>2<br>8<br>0<br>3<br>0<br>31<br>1-62<br>8-18                  | 4<br>4<br>6<br>1<br>7<br>1<br>2<br>11<br>0<br>5<br>2<br>43                   | 2<br>2<br>4<br>2<br>1<br>2<br>0<br>2<br>0<br>2<br>0<br>2                       | 0<br>22<br>15<br>9<br>17<br>18<br>0<br>5             | 0<br>1<br>2<br>0<br>10<br>4<br>0<br>2           | 0<br>3<br>0<br>0<br>4<br>1<br>1                               | 0<br>0<br>0<br>0<br>3<br>0<br>1                          | 1<br>1<br>1<br>1<br>2<br>0<br>1<br>0<br>1                          |                 |
| 04<br>05<br>32<br>03<br>22<br>00<br>01<br>02<br>12<br>25<br>FO<br>3FO<br>FO<br>Tecken | Richards, Nick Knox, Kevin Gabriel, Wenyen Diallo, Hamidou Gilgeous-Alexander Green, Quade Killeya-Jones, Sacha Vanderbilt, Jarred Calipari, Brad Washington, PJ Team 196, 187, 187, 187, 187, 187, 187, 187, 187   | FG-FGA<br>0-1<br>7-17<br>7-17<br>7-18<br>3-6<br>3-8<br>7-12<br>0-0<br>4-6<br>31-62<br>d half: 1<br>id half: 1<br>if Hess<br>lius, Justas<br>, Nick.                   | FG-FGA<br>0-0<br>2-5<br>2-4<br>2-3<br>0-0<br>2-6<br>0-0<br>0-0<br>0-0<br>0-0<br>0-1<br>8-18<br>5-27 55.47<br>5-10 60.1<br>0-16 62.1 | 0-0<br>6-8<br>3-3<br>1-2<br>11-13<br>2-2<br>0-0<br>1-3<br>0-0<br>2-4<br>26-35<br>% Gann<br>% Gan | 1<br>0<br>2<br>1<br>1<br>0<br>0<br>3<br>0<br>2<br>2<br>12<br>ne: 3<br>ne: 8<br>ne: 2 | 3<br>4<br>4<br>0<br>6<br>1<br>2<br>8<br>0<br>3<br>0<br>31<br>1-62<br>8-18                  | 4<br>4<br>6<br>1<br>7<br>1<br>2<br>11<br>0<br>5<br>2<br>43                   | 2<br>2<br>4<br>2<br>1<br>2<br>0<br>2<br>0<br>2<br>0<br>2                       | 0<br>22<br>15<br>9<br>17<br>18<br>0<br>5<br>0<br>10  | 0<br>1<br>2<br>0<br>10<br>4<br>0<br>2<br>0<br>0 | 0<br>3<br>0<br>0<br>4<br>1<br>1<br>1                          | 0<br>0<br>0<br>0<br>3<br>0<br>1<br>0<br>0                | 1<br>1<br>1<br>1<br>2<br>0<br>1<br>0<br>1                          | 2<br>Sea        |
| 04<br>05<br>32<br>03<br>22<br>00<br>01<br>02<br>12<br>25<br>FO<br>Tec<br>Ken<br>Atte  | Richards, Nick Knox, Kewin Gabriel, Wenyen Gabriel, Wenyen Gilgeous-Alexandeu Gilgeous-Al  | FG-FGA<br>1 0-1<br>7-17<br>5-8<br>3-6<br>3-8<br>7-12<br>0-0<br>2-4<br>0-0<br>4-6<br>31-62<br>d half: 1<br>od half: 1<br>of half: 1<br>rf Hess<br>justas, Nick.        | FG-FGA 0-0 2-5 2-4 2-3 0-0 2-6 0-0 0-0 0-0 0-0 8-18 5-27 55.6 60.6 0-16 62.5 6 Hymon,   | 0-0<br>6-8<br>3-3<br>1-2<br>11-13<br>2-2<br>0-0<br>1-3<br>0-0<br>2-4<br>26-35<br>% Gann<br>% Gan | 1<br>0<br>2<br>1<br>1<br>0<br>0<br>0<br>3<br>0<br>2<br>2<br>1<br>12<br>ne: 3         | 3<br>4<br>4<br>0<br>6<br>1<br>2<br>8<br>0<br>3<br>0<br>31<br>31<br>11-62<br>8-18<br>8-6-35 | 4<br>4<br>6<br>1<br>7<br>1<br>2<br>11<br>0<br>5<br>2<br>43<br>50<br>44<br>74 | 2<br>2<br>4<br>2<br>1<br>2<br>0<br>0<br>2<br>0<br>2<br>17<br>0%,4%             | 0<br>222<br>15<br>9<br>17<br>18<br>0<br>5<br>0<br>10 | 0<br>1<br>2<br>0<br>10<br>4<br>0<br>2<br>0<br>0 | 0<br>3<br>0<br>0<br>4<br>1<br>1<br>1<br>1<br>1<br>1<br>1<br>2 | 0<br>0<br>0<br>0<br>0<br>3<br>0<br>1<br>0<br>0<br>0<br>1 | 1<br>1<br>1<br>1<br>1<br>2<br>0<br>1<br>0<br>1<br>1<br>8           | 2<br>Dea<br>ebo |
| 04<br>05<br>32<br>03<br>22<br>00<br>01<br>02<br>12<br>25<br>FO<br>Tecken<br>Atte      | Richards, Nick<br>Knox, Kewin<br>Gabriel, Wenyen<br>Diallo, Hamidou<br>Gilgeous-Alexander<br>Green, Quade<br>Killeya-Jones, Sacha<br>Washington, PJ<br>Team<br>Totals<br>Washington, PJ<br>Team<br>Totals<br>Washington, PJ<br>Team<br>Washington, PJ<br>Team | FG-FG/<br>0-1<br>7-17<br>5-8<br>3-6<br>3-8<br>7-12<br>0-0<br>2-4<br>0-0<br>4-6<br>31-62<br>ad half: 1<br>ad half: 1<br>d half: 1<br>Hess<br>ius, Justas<br>ius, Nick. | FG-FGA<br>0-0<br>2-5<br>2-4<br>2-3<br>0-0<br>2-6<br>0-0<br>0-0<br>0-0<br>0-0<br>0-1<br>8-18<br>5-27 55.47<br>5-10 60.1<br>0-16 62.1 | 0-0<br>6-8<br>3-3<br>1-2<br>11-13<br>2-2<br>0-0<br>1-3<br>0-0<br>2-4<br>26-35<br>% Gann<br>% Gan | 1<br>0<br>2<br>1<br>1<br>0<br>0<br>3<br>0<br>2<br>2<br>1<br>12<br>ne: 3<br>ne: 2     | 3<br>4<br>4<br>0<br>6<br>1<br>2<br>8<br>0<br>3<br>0<br>31<br>1-62<br>8-18                  | 4<br>4<br>6<br>1<br>7<br>1<br>2<br>11<br>0<br>5<br>2<br>43<br>50<br>44<br>74 | 2<br>2<br>4<br>2<br>1<br>2<br>0<br>2<br>0<br>2<br>2<br>17<br>.0%<br>.4%<br>.3% | 0<br>222<br>15<br>9<br>17<br>18<br>0<br>5<br>0<br>10 | 0<br>1<br>2<br>0<br>10<br>4<br>0<br>0<br>0<br>0 | 0<br>3<br>0<br>0<br>4<br>1<br>1<br>1<br>1<br>1<br>1           | 0<br>0<br>0<br>0<br>0<br>3<br>0<br>1<br>0<br>0<br>0<br>1 | 1<br>1<br>1<br>1<br>1<br>2<br>0<br>1<br>0<br>1<br>0<br>1<br>1<br>R | 2<br>Sea        |

#### GAME 33 **RV/RV KENTUCKY 86, ALABAMA 63**

|   | abama 63 • 19-15; 8-1   | 0.5                         |   |   |  |                       |  |  |  |                         |             |                        |                  |                  |
|---|---|-----------------------------|---|---|--|-----------------------|--|--|--|-------------------------|-------------|------------------------|------------------|------------------|
|   |   |                             | Total   | 3-Ptr   |  |                       | ouno   |  |  |                         |             |                        |                  |                  |
| **  | Player  |                             | FG-FGA  | FG-FGA  | FT-FTA   | Off                   |  | Tot                                      |  | TP                      | A           | TO                     | Blk              | Stl              |
| 03  | Alex Reese  | f                           | 2-5   | 1-2   | 0-0  | 1                     | 3  | 4  | 2                                      | 5                       | 0           | 2                      | 0                | 0                |
| 30  | Galin Smith   | f                           | 0-0   | 0-0   | 0-0  | 0                     | 0  | 0  | 4                                      | 0                       | 0           | 1                      | 0                | 0                |
| 02  | Collin Sexton   | 9                           | 6-14  | 1-3   | 8-9  | 2                     | 3  | 5  | 3                                      | 21                      | 3           | 3                      | 0                | 0                |
| 10  | Herbert Jones   | 9                           | 0-2   | 0-0   | 0-0  | 0                     | 1  | 1  | 3                                      | 0                       | 0           | 1                      | 0                | 1                |
| 12  | Dazon Ingram  | 9                           | 2-10  | 0-3   | 0-1  | 1                     | 4  | 5  | 2                                      | 4                       | 0           | 0                      | 0                | 0                |
| 04  | Daniel Giddens  |                             | 2-3   | 0-0   | 1-2  | 5                     | 2  | 7  | 3                                      | 5                       | 1           | 1                      | 3                | 1                |
| 05  | Avery Johnson Jr  |                             | 3-6   | 1-2   | 0-0  | 0                     | 1  | 1  | 0                                      | 7                       | - 1         | 0                      | 0                | 0                |
| 23  | John Petty  |                             | 6-11  | 5-9   | 1-1  | 0                     | 1  | 1  | 2                                      | 18                      | 0           | 0                      | 0                | 1                |
| 24  | Lawson Schaffer   |                             | 0-1   | 0-1   | 0-0  | 0                     | 0  | 0  | 0                                      | 0                       | 0           | 0                      | 0                | 0                |
| 25  |   |                             | 1-6   | 0-4   | 1-2  | 3                     | 2  | 5  | 3                                      | 3                       | 1           | 2                      | 0                | 1                |
|   | Team  |                             |   |   |  | 1                     | 1  | 2  |  |                         |             | 1                      |                  |                  |
|   | Totals  |                             | 22-58   | 8-24  | 11-15  | 13                    | 18   | 31                                       | 22                                     | 63                      | 6           | 11                     | 3                | 4                |
| F   |   | 2no                         | half: 6-<br>half: 8-<br>SEC   |   |  | ne: I                 |  |  |  |                         |             |                        |                  |                  |
|   |   |                             | Total   | 3-Ptr   |  |                       | ouno   |  |  |                         |             |                        |                  |                  |
|   | Player  |                             | FG-FGA  | FG-FGA  | FT-FTA   | Off                   | Def '  | Tot                                      | PF                                     | TP                      | Α           | TO                     | Blk              | Stl              |
| 04  | Richards, Nick  | f                           | 1-1   | 0-0   | 0-0  | 0                     | 0  | 0  | 0                                      | 2                       | 0           | 0                      | 0                | 0                |
| 05  | Knox, Kevin   | f                           | 4-6   | 1-2   | 2-2  | 0                     | 2  | 2  | 4                                      | 11                      | 2           | 4                      | 0                | 2                |
| 25  | Washington, PJ  | f                           | 4-7   | 1-1   | 5-8  | 0                     | 8  | 8  | 1                                      | 14                      | - 1         | 0                      | 0                | 0                |
| 03  | Diallo, Hamidou   | 9                           | 3-6   | 1-2   | 2-4  | 0                     | 1  | 1  | 5                                      | 9                       | 1           | 1                      | 0                | 0                |
| 22  | Gilgeous-Alexander  | 9                           | 4-7   | 2-4   | 9-12   | In                    | 4  | 4  | 3                                      | 19                      | 8           | 1                      | 0                | 1                |
|   |   |                             |   |   |  |                       |  |  |  |                         |             |                        |                  |                  |
| 00  | Green, Quade  |                             | 1-4   | 0-2   | 0-0  | 1                     | 0  | 1  | 1                                      | 2                       | 8           | 0                      | 0                | 0                |
| 00  | Killeya-Jones, Sacha  |                             | 3-3   | 0-0   | 0-0  | 0                     | 5  | 5  | 2                                      | 6                       | 8           | 0                      | 2                | 0                |
| 01  | Killeya-Jones, Sacha<br>Calipari, Brad  |                             | 3-3<br>0-0  | 0-0   | 0-0  | 0                     | 5  | 5  | 2                                      | 2<br>6<br>0             | 8 0         | 3                      | 2                | 0                |
| 01  | Killeya-Jones, Sacha<br>Calipari, Brad<br>Gabriel, Wenyen   |                             | 3-3   | 0-0   | 0-0  | 0                     | 0 2  | 5<br>0<br>2                              | 2                                      | 6                       | 8           | 0                      | 2                | 0                |
| 01  | Killeya-Jones, Sacha<br>Calipari, Brad<br>Gabriel, Wenyen<br>Team   |                             | 3-3<br>0-0<br>7-8   | 0-0<br>0-0<br>7-7   | 0-0<br>0-0<br>2-2                              | 0 0 0                 | 5<br>0<br>2<br>4                               | 5<br>0<br>2<br>4                         | 0 2                                    | 6<br>0<br>23            | 0 0         | 0<br>3<br>0<br>1       | 0 3              | 0 0 1            |
| 01<br>12<br>32<br>FC<br>3FC                               | Killeya-Jones, Sacha<br>Calipari, Brad<br>Gabriel, Wenyen<br>Team<br>Totals<br>5 % 1st Half: 11-23 47.8%<br>5 % 1st Half: 4-9 44.4%<br>6 % 1st Half: 3-7 42.9%  | 2nd<br>2nd                  | 3-3<br>0-0<br>7-8<br>27-42<br>half: 16<br>half: 8<br>half: 17                           | 0-0<br>0-0<br>7-7<br>12-18<br>-19 84.:<br>-9 88.9<br>-21 81.0 | 0-0<br>0-0<br>2-2<br>20-28<br>2% Gar<br>3% Gar | 0                     | 5<br>0<br>2<br>4<br>26<br>7-42<br>2-18         | 5<br>0<br>2<br>4<br>27<br>64<br>66       | 2<br>0<br>2<br>18<br>.3%               | 2<br>6<br>0             | 0 0         | 3                      | 2                | 0                |
| 01<br>12<br>32<br>37<br>Officed<br>Atte                   | Killeya-Jones, Sacha<br>Calipari, Brad<br>Gabriel, Wenyen<br>Team<br>Totals<br>5 % 1st Half: 11-23 47.8%<br>5 % 1st Half: 4-9 44.4%<br>% 1st Half: 3-7 42.9%<br>claik: Doug Shows, Tony Green<br>inical fouls: Albabma-None. Ki<br>indance: 18729 | 2nd<br>2nd<br>ne, '<br>entu | 3-3<br>0-0<br>7-8<br>27-42<br>half: 16<br>half: 8<br>half: 17<br>fodd Aust-<br>cky-None | 0-0<br>0-0<br>7-7<br>12-18<br>-19 84.:<br>-9 88.9<br>-21 81.0 | 0-0<br>0-0<br>2-2<br>20-28<br>2% Gar<br>3% Gar | 0<br>0<br>0<br>0<br>1 | 5<br>0<br>2<br>4<br>26<br>7-42<br>2-18         | 5<br>0<br>2<br>4<br>27<br>64<br>66       | 2<br>0<br>2<br>18<br>3%<br>.7%<br>.4%  | 2<br>6<br>0<br>23<br>86 | 20          | 0<br>3<br>0<br>1       | 2 0 3            | 4                |
| 01<br>12<br>32<br>FC<br>3FC<br>F<br>Offin<br>Tech<br>Atte | Killeya-Jones, Sacha Calipari, Brad Gabriel, Wenyen Team Totals 9% Ist Half: 11-23 47.8% 9% Ist Half: 4-9 44.4% 9% Ist Half: 3-7 42.9% calast: Doug Shows, Tony Greeninical fouls: Alabama-Hone. Mandance: 18729                                  | 2nd<br>2nd<br>ne, 'enti     | 3-3<br>0-0<br>7-8<br>27-42<br>half: 16<br>half: 17<br>rodd Aust<br>cky-None             | 0-0<br>0-0<br>7-7<br>12-18<br>-19 84.:<br>-9 88.9<br>-21 81.0 | 0-0<br>0-0<br>2-2<br>20-28<br>2% Gar<br>3% Gar | 0<br>0<br>0<br>0<br>1 | 5<br>0<br>2<br>4<br>26<br>7-42<br>2-18         | 5<br>0<br>2<br>4<br>27<br>64<br>66<br>71 | 2<br>0<br>2<br>18<br>3%<br>.7%<br>.4%  | 2<br>6<br>0<br>23<br>86 | 20          | 0<br>3<br>0<br>1       | 2<br>0<br>3      | 0<br>0<br>1<br>4 |
| 01<br>12<br>32<br>FC<br>3FC<br>F<br>Office<br>Atte        | Killeya-Jones, Sacha Calipari, Brad Gabriel, Wenyen Team Totals 5, 61 st Half: 4-9 44.4% % list Half: 4-9 44.4% % list Half: 3-7 42.79% colouis: Duos Shows, Tony Green inicial fouts: Alabama-None. Kindance: 1872 see by periods 1              | 2nd<br>2nd<br>ne, 'enti-    | 3-3<br>0-0<br>7-8<br>27-42<br>half: 16<br>half: 8<br>half: 17<br>rodd Aust<br>cky-None  | 0-0<br>0-0<br>7-7<br>12-18<br>-19 84.:<br>-9 88.:<br>-21 81.0 | 0-0<br>0-0<br>2-2<br>20-28<br>2% Gar<br>3% Gar | 0<br>0<br>0<br>0<br>1 | 5<br>0<br>2<br>4<br>26<br>7-42<br>2-18<br>0-28 | 5<br>0<br>2<br>4<br>27<br>64<br>66<br>71 | 2<br>0<br>2<br>18<br>.3%<br>.7%<br>.4% | 2<br>6<br>0<br>23<br>86 | 8 0 0 0 0 0 | 0<br>3<br>0<br>1<br>10 | 2<br>0<br>3<br>5 | 0<br>0<br>1<br>4 |
| 01<br>12<br>32<br>FC<br>3FC<br>F<br>Office<br>Atte        | Killeya-Jones, Sacha Calipari, Brad Gabriel, Wenyen Team Totals 5, 61 st Half: 4-9 44.4% % list Half: 4-9 44.4% % list Half: 3-7 42.79% colouis: Duos Shows, Tony Green inicial fouts: Alabama-None. Kindance: 1872 see by periods 1              | 2nd<br>2nd<br>ne, 'enti     | 3-3<br>0-0<br>7-8<br>27-42<br>half: 16<br>half: 8<br>half: 17<br>rodd Aust<br>cky-None  | 0-0<br>0-0<br>7-7<br>12-18<br>-19 84.:<br>-9 88.9<br>-21 81.0 | 0-0<br>0-0<br>2-2<br>20-28<br>2% Gar<br>3% Gar | 0<br>0<br>0<br>0<br>1 | 5<br>0<br>2<br>4<br>26<br>7-42<br>2-18<br>0-28 | 5<br>0<br>2<br>4<br>27<br>64<br>66<br>71 | 2<br>0<br>2<br>18<br>3%<br>.7%<br>.4%  | 2<br>6<br>0<br>23<br>86 | 8 0 0 0 0 0 | 0<br>3<br>0<br>1<br>10 | 2<br>0<br>3<br>5 | 0<br>0<br>1<br>4 |

| GAME 36                              |
|--------------------------------------|
| #18/20 KENTUCKY 95, RV/RV BUFFALO 75 |

|   | U  | fficial       |  |   |  |   |  |   |   |  |   |   |   |                                     |  |
|---|--|---------------|--|---|--|---|--|---|---|--|---|---|---|-------------------------------------|--|
|   |  |               |  | RV Buff   |  |   |  |   |   |  |   |   |   |                                     |  |
|   |  | 03            | V17/18.3:1   | 5 pm at Bo  | rise, Idaho  | (Tacc   | Bell.  | Ares  | ià)   |  |   |   |   |                                     |  |
| 2 V   | /RV Buffalo 75 • 27-   | . 9           |  |   |  |   |  |   |   |  |   |   |   |                                     |  |
|   | ,  | -             | Total  | 3-Ptr   |  | Rel   | oune   | ds  |   |  |   |   |   |                                     |  |
|   | Player   |               | FG-FGA   | FG-FGA  | FT-FTA   | Off   | Def  | Tot   | PF  | TP   | Α   | то  | Blk                                       | Sti                                 | Min  |
| 00  | REESE, James   |               | 0-0  | 0-0   | 0-0  | 0   | 0  | 0   | 0   | 0  | 0   | 0   | 0   | 0                                   | 1  |
| 11  | MCRAE, Montell   |               | 0-1  | 0-1   | 0-0  | 0   | 0  | 0   | 2   | 0  | 0   | 1   | 0   | 0                                   | 8  |
| 12  | HARRIS, Jeremy   |               | 4-12   | 0-5   | 2-4  | 1   | 2  | 3   | 0   | 10   | 0   | 2   | 0   | 0                                   | 38   |
| 13  | GRAVES, Jayvon   |               | 1-4  | 0-3   | 0-0  | 1   | 2  | 3   | 1   | 2  | 1   | 0   | 0   | 0                                   | 12   |
| 34  | JORDAN, Davonta  |               | 0-2  | 0-1   | 0-0<br>7-9   | 0   | 1  | 1   | 3   | 18   | 0   | 1   | 0   | 0                                   | 12<br>35   |
| 0   | MASSINBURG, CJ<br>CLARK, Wes   |               | 9-19   | 4-10  | 4-4  | 1   | 2  | 3   | 3   | 26   | 6   | 2   | 1   | 0                                   | 35   |
| 0.0   | MOULTRIE, Colby  |               | 0-0  | 0-0   | 0-0  | 1   | 0  | 1   | 0   | 0  | 0   | 0   | 0   | 0                                   | 0+   |
| 21  | JOHNSON, Dominic   |               | 0-0  | 0-0   | 0-0  | n   | 0  | 0   | 0   | 0  | 0   | 0   | 0   | 0                                   | 0+   |
| 22  | CARUTHERS, Dontay  |               | 3-6  | 0-1   | 1-1  | 1   | 2  | 3   | 3   | 7  | 0   | 0   | 0   | 3                                   | 23   |
| 24  | AGORIOGE, Gabe   |               | 0-0  | 0-0   | 0-0  | 0   | 0  | 0   | 0   | 0  | 0   | 0   | 0   | 0                                   | 0+   |
| 33  | PERKINS, Nick  |               | 3-10   | 0-4   | 2-4  | 1   | 2  | 3   | 3   | 8  | 0   | 2   | 0   | 0                                   | 30   |
| 34  | SMART, Ikenna  |               | 2-2  | 0-0   | 0-0  | 1   | 1  | 2   | 4   | 4  | 0   | 1   | 0   | 0                                   | 6  |
| 11  | BERTRAM, Brock   |               | 0-0  | 0-0   | 0-0  | 0   | 0  | 0   | 0   | 0  | 0   | 0   | 0   | 0                                   | 0+   |
|   | Team<br>Totals   |               | 26-67  | 7-31  | 16-22  | 3   | 16   | 30  |   | 75   | 8   | 10  | 1   | _                                   |  |
| FT  | 6 % 1st Half: 13-37 35.1%<br>6 % 1st Half: 5-17 29.4%<br>7 % 1st Half: 11-15 73.3%<br>ntucky 95 • 26-10  | 2no           | i half: 2<br>i half: 9   | 3.30 43.3<br>-14 14.3<br>5-7 71.4   | 8% Gan   | ne: 2<br>ne: 1  | 7-31<br>6-22   | 72  | .6%   | , ,  |   |   |   |                                     | 200<br>Deadball<br>sebounds<br>2,2                                   |
| FI<br>(e  | i % 1st Half: 5-17 29.4%<br>f % 1st Half: 11-15 73.3%<br>ntucky 95 • 26-10   | 2no           | thaif: 2<br>thaif: !   | -14 14.3  | 8% Gan<br>8% Gan   | ne: 1   | 7-31<br>6-22<br>soun   | 72<br>72  | .6%<br>.7%  | те   |   | то  | Rik                                       |                                     | Deadball<br>Sebounds<br>2,2  |
| Ke  | 6 % 1st Half: 5-17 29.4%<br>7 % 1st Half: 11-15 73.3%  | 2no           | thaif: 2<br>thaif: !   | -14 14.3<br>5-7 71.4<br>3-Ptr   | 8% Gan<br>8% Gan   | ne: 1   | 7-31<br>6-22<br>soun   | 72<br>72  | .6%<br>.7%  |  |   | TO 0  | Blk 0                                     |                                     | Deadball<br>Sebounds<br>2,2  |
| Ke  | i % 1st Half: 5-17 29.4%<br>f % 1st Half: 11-15 73.3%<br>ntucky 95 • 26-10<br>Player   | 5 2nd         | half: 2<br>half: 5<br>Total<br>FG-FGA  | -14 14.3<br>-7 71.4<br>3-Ptr<br>FG-FGA  | 6% Gan<br>1% Gan   | ne: 1<br>Rel  | 7-31<br>6-22<br>sound<br>Def   | 72<br>72<br>ds<br>Tot   | .6%<br>.7%<br>PF  | TP   | A   |   |   | Sti                                 | Deadball<br>abounds<br>2,2<br>Min                                    |
| Ke<br>135<br>25   | 3 % 1st Half: 5-17 29,4%<br>7 % 1st Half: 11-15 73.3%<br>ntucky 95 ◆ 26-10<br>Player<br>Richards, Nick<br>Knox, Kevin<br>Washington, PJ  | is 2nd        | Total<br>FG-FGA<br>1-2<br>4-10<br>4-7  | 3-Ptr<br>FG-FGA<br>0-0<br>0-3<br>0-0  | FT-FTA<br>0-0<br>0-0<br>4-5  | Rei<br>Off<br>1<br>0<br>3   | 7-31<br>:6-22<br>:00un<br>Def  | 22<br>72<br>ds<br>Tot<br>2<br>3<br>7  | .6%<br>.7%<br>PF<br>2<br>4<br>3   | TP 2 8 12  | A 0 4 2   | 0<br>4<br>2   | 0   | Sti<br>0<br>0<br>2                  | Min<br>8<br>28<br>28<br>26   |
| Ke<br>135<br>135<br>135<br>135  | 3% ist Half: 5-17 29,4%<br>f% ist Half: 11-15 73.3%<br>ntucky 95 ◆ 26-10<br>Player<br>Richards, Nick<br>Knox, Kevin<br>Washington, PJ<br>Diallo, Hamidou   | f<br>f        | Total<br>FG-FGA<br>1-2<br>4-7<br>9-12  | 3-Ptr<br>FG-FGA<br>0-0<br>0-3<br>0-0<br>1-1   | FT-FTA<br>0-0<br>0-0<br>4-5<br>3-6   | Rei<br>Off<br>1<br>0<br>3<br>2                                    | 7-31<br>6-22<br>50uni<br>Def<br>1<br>3<br>4<br>6   | 22<br>72<br>ds<br>Tot<br>2<br>3<br>7<br>8   | .6%<br>.7%<br>PF<br>2<br>4<br>3<br>2                                    | TP 2 8 12 22                                       | A<br>0<br>4<br>2  | 0 4 2 2   | 0 0 0 2                                   | Sti 0 0 2 1                         | Min<br>8<br>28<br>26<br>35   |
| SFC<br>F1<br>Ke<br>34<br>35<br>325<br>33<br>322   | 3 % 1st Half: 5-17 29.4%<br>7 % 1st Half: 11-15 73.3%<br>ntucky 95 ◆ 26-10<br>Player<br>Richards, Nick<br>Knox, Kevin<br>Washington, PJ<br>Diallo, Hamildou<br>Gilgeous-Alexander  | f f           | Total<br>FG-FGA<br>1-2<br>4-10<br>4-7<br>9-12<br>10-12   | 3-Ptr<br>FG-FGA<br>0-0<br>0-3<br>0-0<br>1-1<br>2-2  | FT-FTA<br>0-0<br>0-0<br>4-5<br>3-6<br>5-7                                    | Rei<br>Off<br>1<br>0<br>3<br>2                                    | 7-31<br>6-22<br>sound<br>Def<br>1<br>3<br>4<br>6<br>5  | 22<br>72<br>ds<br>Tot<br>2<br>3<br>7<br>8<br>6  | .6%<br>.7%<br>PF<br>2<br>4<br>3<br>2<br>2                               | TP 2 8 12 22 27                                    | A<br>0<br>4<br>2<br>1<br>6                                    | 0<br>4<br>2<br>2<br>3                               | 0 0 0 2 0                                 | Sti 0 0 2 1 2                       | Min<br>8<br>28<br>26<br>35<br>39                                     |
| SFC<br>FI<br>Ke<br>98<br>94<br>95<br>95<br>93<br>92<br>93<br>93<br>93<br>93<br>93<br>93<br>93<br>93<br>93<br>93<br>93<br>93<br>93             | 1% ist Half: 5-17 29.4%<br>7% ist Half: 11-15 73.3%<br>ntucky 95 ◆ 26-10<br>Player<br>Richards, Nick<br>Knox, Kevin<br>Washington, PJ<br>Diallo, Hamidou<br>Gilgeous-Alexander<br>Green, Quade   | f f f         | Total<br>FG-FGA<br>1-2<br>4-10<br>4-7<br>9-12<br>10-12<br>2-9  | 3-Ptr<br>FG-FGA<br>0-0<br>0-3<br>0-0<br>1-1<br>2-2<br>1-4                                     | FT-FTA<br>0-0<br>0-0<br>4-5<br>3-6<br>5-7<br>1-2                             | Rei<br>Off<br>1<br>0<br>3<br>2<br>1                               | 7-31<br>6-22<br>50uni<br>Def<br>1<br>3<br>4<br>6<br>5<br>0   | 22<br>72<br>ds<br>Tot<br>2<br>3<br>7<br>8<br>6<br>0   | .6%<br>.7%<br>PF<br>2<br>4<br>3<br>2<br>2<br>1                          | TP 2 8 12 22 27 6                                  | A<br>0<br>4<br>2<br>1<br>6<br>3                               | 0<br>4<br>2<br>2<br>3                               | 0 0 0 2 0 0                               | Sti 0 0 2 1 2 0                     | Min<br>8<br>28<br>26<br>35<br>39<br>20                               |
| 3FC<br>FI<br>Ke<br>34<br>35<br>32<br>32<br>30<br>31   | 3% ist Half: 5-17 29.4%<br>7% ist Half: 11-15 73.3%<br>ntucky 95 ◆ 26-10<br>Player<br>Richards, Nick<br>Knox, Kevin<br>Washinqton, PJ<br>Diallo, Hamidou<br>Gilgeous-Alexander<br>Green, Quade<br>Killeya-Jones, Sacha   | f f f         | Total<br>FG-FGA<br>1-2<br>4-10<br>4-7<br>9-12<br>10-12<br>2-9<br>1-1   | 3-Ptr<br>FG-FGA<br>0-0<br>0-3<br>0-0<br>1-1<br>2-2<br>1-4<br>0-0                              | FT-FTA<br>0-0<br>0-0<br>4-5<br>3-6<br>5-7<br>1-2<br>0-0                      | Ref<br>Off<br>1<br>0<br>3<br>2<br>1<br>0<br>0                     | 7-31<br>6-22<br>50uni<br>Def<br>1<br>3<br>4<br>6<br>5<br>0   | 22<br>72<br>ds<br>Tot<br>2<br>3<br>7<br>8<br>6<br>0   | .6%<br>.7%<br>PF<br>2<br>4<br>3<br>2<br>2<br>1<br>4                     | TP 2 8 12 22 27 6 2                                | A<br>0<br>4<br>2<br>1<br>6<br>3<br>0                          | 0<br>4<br>2<br>2<br>3<br>1                          | 0 0 0 2 0 0 0                             | Sti 0 0 2 1 2 0 0 0                 | Min<br>8<br>2,2<br>Min<br>8<br>26<br>35<br>39<br>20                  |
| SFC<br>FI<br>Ke<br>34<br>35<br>32<br>32<br>33<br>32<br>31<br>31<br>31<br>31<br>31<br>31<br>31<br>31<br>31<br>31<br>31<br>31<br>31             | 1% ist Half: 5-17 29.4%<br>7% ist Half: 11-15 73.3%<br>Intucky 95 ◆ 26-10  Player Richards, Nick Knox, Kewin Washington, PJ Diallo, Hamidou Gilgeous-Alexander Green, Quade Killeya-Jones, Sacha David, Jonnya   | f f f         | Total<br>FG-FGA<br>1-2<br>4-10<br>4-7<br>9-12<br>10-12<br>2-9  | 3-Ptr<br>FG-FGA<br>0-0<br>0-3<br>0-0<br>1-1<br>2-2<br>1-4                                     | FT-FTA<br>0-0<br>0-0<br>4-5<br>3-6<br>5-7<br>1-2                             | Rei<br>Off<br>1<br>0<br>3<br>2<br>1                               | 7-31<br>6-22<br>50uni<br>Def<br>1<br>3<br>4<br>6<br>5<br>0   | 22<br>72<br>ds<br>Tot<br>2<br>3<br>7<br>8<br>6<br>0   | .6%<br>.7%<br>PF<br>2<br>4<br>3<br>2<br>2<br>1                          | TP 2 8 12 22 27 6                                  | A<br>0<br>4<br>2<br>1<br>6<br>3                               | 0<br>4<br>2<br>2<br>3                               | 0 0 0 2 0 0                               | Sti 0 0 2 1 2 0                     | Min<br>8<br>28<br>26<br>35<br>39<br>20                               |
| 3FC<br>FI<br>Ke<br>34<br>35<br>32<br>33<br>32<br>32<br>30<br>31<br>31<br>31<br>31<br>31<br>31<br>31<br>31<br>31<br>31<br>31<br>31<br>31       | 3% ist Half: 5-17 29.4%<br>7% ist Half: 11-15 73.3%<br>ntucky 95 ◆ 26-10<br>Player<br>Richards, Nick<br>Knox, Kevin<br>Washinqton, PJ<br>Diallo, Hamidou<br>Gilgeous-Alexander<br>Green, Quade<br>Killeya-Jones, Sacha   | f f f         | Total FG-FGA 1-2 4-10 4-7 9-12 10-12 2-9 1-1 0-0   | 3-Ptr<br>FG-FGA<br>0-0<br>0-3<br>0-0<br>1-1<br>2-2<br>1-4<br>0-0<br>0-0                       | FT-FTA<br>0-0<br>0-0<br>4-5<br>3-6<br>5-7<br>1-2<br>0-0                      | Rei<br>Off<br>1<br>0<br>3<br>2<br>1<br>0<br>0                     | 7-31<br>6-22<br>50uni<br>Def<br>1<br>3<br>4<br>6<br>5<br>0<br>1  | 22<br>72<br>ds<br>Tot<br>2<br>3<br>7<br>8<br>6<br>0<br>1<br>0   | .6%<br>.7%<br>PF<br>2<br>4<br>3<br>2<br>2<br>1<br>4<br>0                | TP<br>2<br>8<br>12<br>22<br>27<br>6<br>2           | A<br>0<br>4<br>2<br>1<br>6<br>3<br>0<br>0                     | 0<br>4<br>2<br>2<br>3<br>1<br>1                     | 0 0 0 0 0 0 0 0                           | Sti 0 0 0 2 1 2 0 0 0 0 0           | Min<br>8<br>2,2<br>Min<br>8<br>26<br>35<br>39<br>20<br>11<br>0+      |
| 3FC<br>F1<br>Ke<br>34<br>35<br>32<br>30<br>31<br>31<br>31<br>31<br>31<br>31<br>31<br>31<br>31<br>31<br>31<br>31<br>31                         | 1% ist Half: 5-17 29-4% ist Half: 1-15 73.3% intucky 95 • 26-10  Player Richards, Nick Knox, Kevin Washington, PJ Diallo, Hamildou Gilgeous-Alexander Green, Quade Green, Quade David, Jonny Calipari, Brad Pulliam, Dillion   | f f f         | Total FG-FGA 1-2 4-10 4-7 9-12 10-12 2-9 1-0-0 0-0   | 3-Ptr<br>FG-FGA<br>0-0<br>0-3<br>0-0<br>1-1<br>2-2<br>1-4<br>0-0<br>0-0                       | FT-FTA<br>0-0<br>0-0<br>4-5<br>3-6<br>5-7<br>1-2<br>0-0<br>0-0               | Rei<br>Off<br>1<br>0<br>3<br>2<br>1<br>0<br>0<br>0<br>0<br>0<br>5 | 7-31<br>6-22<br>count<br>Def<br>1<br>3<br>4<br>6<br>5<br>0<br>1<br>0<br>0<br>7                             | 22<br>72<br>ds<br>Tot<br>2<br>3<br>7<br>8<br>6<br>0<br>0<br>0<br>0<br>0<br>12   | .6%<br>.7%<br>PF<br>2<br>4<br>3<br>2<br>2<br>1<br>4<br>0                | TP<br>2<br>8<br>12<br>22<br>27<br>6<br>2<br>0<br>0 | A<br>0<br>4<br>2<br>1<br>6<br>3<br>0<br>0<br>0                | 0<br>4<br>2<br>2<br>3<br>1<br>1<br>0<br>0           | 0 0 0 0 0 0 0 0                           | Sti 0 0 0 2 1 2 0 0 0 0 0 0 0       | Min<br>8<br>28<br>26<br>35<br>39<br>20<br>11<br>0+<br>0+             |
| 3FC<br>F7<br>Ke<br>98<br>04<br>05<br>02<br>03<br>22<br>00<br>01<br>110<br>112<br>30   | 1% ist Half: 5-17 29.4% ist Half: 1-15 73.3% intucky 95 ◆ 26-10 Player  Richards, Nick Kevin Washington, PJ Diallo, Hamidou (Gligous-Alexander Green, Quade Killeya Jones, Sacha David, Jonny Pulliam, Dillio Gabriel, Wenyen Team   | f f f         | Total FG-FGA 1-2 4-10 4-7 9-12 10-12 2-9 1-1 0-0 0-0 5-11  | 3-Ptr<br>FG-FGA<br>0-0<br>0-3<br>0-0<br>1-1<br>2-2<br>1-4<br>0-0<br>0-0<br>0-0<br>0-0<br>3-5  | FT-FTA  0-0 0-0 4-5 3-6 5-7 1-2 0-0 0-0 0-0 0-0 3-3                          | Rel<br>Off<br>1<br>0<br>3<br>2<br>1<br>0<br>0<br>0<br>0<br>0<br>5 | 7-31<br>6-22<br>count<br>Def<br>1<br>3<br>4<br>6<br>5<br>0<br>1<br>0<br>0<br>0<br>7<br>2                   | 22<br>72<br>ds<br>Tot<br>2<br>3<br>7<br>8<br>6<br>0<br>0<br>0<br>0<br>0<br>12<br>3  | .6%<br>.7%<br>PF<br>2<br>4<br>3<br>2<br>2<br>1<br>4<br>0<br>0<br>0<br>2 | TP 2 8 12 22 27 6 2 0 0 0 16                       | A<br>0<br>4<br>2<br>1<br>6<br>3<br>0<br>0<br>0<br>0           | 0<br>4<br>2<br>2<br>3<br>1<br>1<br>0<br>0           | 0<br>0<br>0<br>2<br>0<br>0<br>0<br>0<br>0 | Sti 0 0 2 1 2 2 0 0 0 0 0 1 1       | Min 8 28 26 35 39 20 11 0+ 0+ 0+ 33                                  |
| 3FC<br>F1<br>Ke<br>04<br>05<br>05<br>02<br>00<br>01<br>10<br>11<br>12<br>30<br>32   | 1% ist Half: 5-17 29-4% ist Half: 1-15 73.3% ntucky 95 ◆ 26-10  Player Richards, Nick Knox, Kevin Washington, PJ Diallo, Hamildou Green, Quade Killeya -lones, Sacha David, Jonny Calipari, Brad Pulliam, Dillon Gabriel, Wenyen Team  | f f f g g     | Total FG-FGA 1-2 4-10 4-7 9-12 10-12 2-9 1-1 0-0 0-0 5-11 36-64  | 3-Ptr<br>FG-FGA<br>0-0<br>0-3<br>0-0<br>1-1<br>2-2<br>1-4<br>0-0<br>0-0<br>0-3<br>3-5<br>7-15 | FT-FTA<br>0-0<br>0-0<br>4-5<br>3-6<br>5-7<br>1-2<br>0-0<br>0-0<br>0-0<br>3-3 | Rel: 1 0 0 0 0 0 0 5 1 1 13                                       | 7-31<br>6-22<br>500un<br>Def 1<br>3<br>4<br>6<br>5<br>0<br>1<br>0<br>0<br>7<br>2<br>29                     | 22<br>72<br>ds<br>Tot<br>2<br>3<br>7<br>8<br>6<br>0<br>1<br>0<br>0<br>0<br>12<br>3<br>42  | PF 2 4 3 2 2 1 4 0 0 0 2 20   | TP 2 8 12 22 27 6 2 0 0 0                          | A<br>0<br>4<br>2<br>1<br>6<br>3<br>0<br>0<br>0<br>0           | 0<br>4<br>2<br>2<br>3<br>1<br>1<br>0<br>0           | 0 0 0 0 0 0 0 0                           | Sti 0 0 0 2 1 1 2 2 0 0 0 0 1 1 6   | Min. 8 28 26 35 39 20 11 0+ 0+ 33 200                                |
| FC F  | 1% ist Half: 1-17 29.4% ist Half: 1-15 73.3% intucky 95 ◆ 26-10  Player  Richards, Nick Knox, Kevin Washington, PJ  Diallo, Hamidou Gilgeous-Alexander Green, Quade Klleya Jones, Sacha David, Jonesy Dallon, PJ  Pulliam, Dillion Gabriel, Wenyen Team  Totals  Totals  10 19 14 Half: 19-34 55.9% ist Half: 19-34 55.9%  | f f f g g g   | Total FG-FGA 1-2 4-10 4-7 9-12 10-12 2-9 1-1 0-0 0-0 5-11 36-64 half: 1:   | 3-Ptr<br>FG-FGA<br>0-0<br>0-3<br>0-0<br>1-1<br>2-2<br>1-4<br>0-0<br>0-0<br>3-5<br>7-15        | FT-FTA 0-0 0-0 4-5 3-6 5-7 1-2 0-0 0-0 0-0 3-3 16-23                         | Rel Off 1 0 3 2 1 0 0 0 0 5 1 1 13 me: 3                          | 7-31<br>6-22<br>00un<br>Def 1<br>3<br>4<br>6<br>5<br>0<br>0<br>0<br>7<br>2<br>29                           | 22<br>72<br>ds<br>Tot<br>2<br>3<br>7<br>8<br>6<br>0<br>1<br>0<br>0<br>0<br>12<br>3<br>42  | PF 2 4 3 2 2 1 4 0 0 0 2 2 20 3%  | TP 2 8 12 22 27 6 2 0 0 0 16                       | A<br>0<br>4<br>2<br>1<br>6<br>3<br>0<br>0<br>0<br>0           | 0<br>4<br>2<br>2<br>3<br>1<br>1<br>0<br>0           | 0<br>0<br>0<br>2<br>0<br>0<br>0<br>0<br>0 | Stil 0 0 2 1 2 0 0 0 0 0 1 1 6      | Min 8 28 26 35 39 20 11 0+ 0+ 33 200 Coadball                        |
| 3FC<br>F7<br>Ke<br>99<br>34<br>35<br>25<br>33<br>22<br>30<br>31<br>12<br>32<br>37<br>37<br>37<br>37   | 1% ist Half: 5-17 20-4% ist Half: 1-15 73-3% intucky 95 • 26-10  Player Richards, Nick Knox, Kevle Washington, PJ Diallo, Hamidou Gilgeous-Alexander Gilgeous-Alexander Sudd, Jonny Calipari, Brad Puillam, Dillon Gabriel, Wenyen 1% 1st Half: 19-34 55-9% ist Half: 19   | f f f g g     | Total FG-FGA 1-2 4-10 4-7 9-12 10-12 2-9 1-1 0-0 0-0 5-11 36-64 final: 15 half: 15 h | 3-Ptr<br>FG-FGA<br>0-0<br>0-3<br>0-0<br>1-1<br>2-2<br>1-4<br>0-0<br>0-0<br>0-3<br>3-5<br>7-15 | FT-FTA  0-0 0-0 4-5 3-6 5-7 1-2 0-0 0-0 0-0 3-3 16-23 76 Gam                 | Rei 1 0 0 0 0 0 0 5 1 1 13 ne: 3 ne:                              | 7-31<br>6-22<br>count<br>Def<br>1<br>3<br>4<br>6<br>5<br>0<br>1<br>0<br>0<br>7<br>2<br>29<br>16-64<br>7-15 | 22<br>72<br>ds<br>Tot<br>2<br>3<br>7<br>8<br>6<br>0<br>0<br>0<br>0<br>0<br>12<br>3<br>42<br>56<br>46  | PF 2 4 3 2 2 1 1 4 0 0 0 2 2 20 3% 7%                                   | TP 2 8 12 22 27 6 2 0 0 0 16                       | A<br>0<br>4<br>2<br>1<br>6<br>3<br>0<br>0<br>0<br>0           | 0<br>4<br>2<br>2<br>3<br>1<br>1<br>0<br>0           | 0<br>0<br>0<br>2<br>0<br>0<br>0<br>0<br>0 | Stil 0 0 2 1 2 0 0 0 0 0 1 1 6      | Min. 8 28 26 35 39 20 11 0+ 0+ 33 200                                |
| 3FC<br>F1<br>Ke<br>34<br>35<br>32<br>32<br>30<br>31<br>31<br>32<br>37<br>37<br>37<br>37<br>37<br>37<br>37<br>37<br>37<br>37<br>37<br>37<br>37 | 1% ist Half: 5-17 20-4% ist Half: 1-15 73.3% intucky 95 • 26-10 Player Richards, Nick Knox, Kevin Player Richards, Nick Knox, Kevin Player Diallo, Hamflood Gilgeous-Alexander Green, Quade Diallo, Hamflood Gilgeous-Alexander Coren, Quade David, Jonny Coren, Quade Pulliam, Dillon Gabriel, Wenyen Todals Todals Wenyen W   | f f f f g g g | Total FG-FGA 1-2 4-10 4-7 9-12 10-12 2-9 1-1 0-0 0-0 5-11 36-64 1 half: 6 1 half: 6  | 3-Ptr<br>FG-FGA<br>0-0<br>0-3<br>0-0<br>1-1<br>2-2<br>1-4<br>0-0<br>0-0<br>0-0<br>3-5<br>7-15 | FT-FTA  0-0 0-0 4-5 3-6 5-7 1-2 0-0 0-0 0-0 3-3 16-23 76 Gam                 | Rel Off 1 0 3 2 1 0 0 0 0 5 1 1 13 me: 3                          | 7-31<br>6-22<br>count<br>Def<br>1<br>3<br>4<br>6<br>5<br>0<br>1<br>0<br>0<br>7<br>2<br>29<br>16-64<br>7-15 | 22<br>72<br>ds<br>Tot<br>2<br>3<br>7<br>8<br>6<br>0<br>0<br>0<br>0<br>0<br>12<br>3<br>42<br>56<br>46  | PF 2 4 3 2 2 1 1 4 0 0 0 2 2 20 3% 7%                                   | TP 2 8 12 22 27 6 2 0 0 0 16                       | A<br>0<br>4<br>2<br>1<br>6<br>3<br>0<br>0<br>0<br>0           | 0<br>4<br>2<br>2<br>3<br>1<br>1<br>0<br>0           | 0<br>0<br>0<br>2<br>0<br>0<br>0<br>0<br>0 | Stil 0 0 2 1 2 0 0 0 0 0 1 1 6      | Min 8 28 26 35 39 20 11 0+ 0+ 33 200 200 200 200 200 200 200 200 200 |
| 8FC<br>FI<br>Ke<br>98<br>94<br>95<br>93<br>93<br>93<br>93<br>93<br>93<br>93<br>93<br>93<br>93<br>93<br>93<br>93                               | 1% ist Mart. 5-17 20-48<br>"Mis Istaff: 11-17 20-48<br>Michards, Nick<br>Knox, Kevin<br>Washington, PJ<br>Dillol, Hamidou<br>Gliegeou-Alsonder<br>Gliegeou-Alsonder<br>Killeya-Dones, Sacha<br>David, Jonny<br>Calipari, Brad<br>Pallian, Dillon<br>Totalis<br>% ist Mist. 19-34 55-98<br>% ist Mist. 19-34 55-98<br>% ist Mist. 19-34 55-98<br>% ist Mist. 10-13 76-99<br>16st. Mist. 10-13 76-99   | f f f g g g   | Total FG-FGA 1-2 4-10 4-7 9-12 10-12 2-9 1-1 0-0 0-0 5-11 36-64 half: 4 1half: 4 1half: 4 3half: 6 3oe Linds   | 3-Ptr FG-FGA 0-0 0-3 0-0 1-1 2-2 1-4 0-0 0-0 0-0 3-5 7-15 7-30 56.3                           | FT-FTA  0-0 0-0 4-5 3-6 5-7 1-2 0-0 0-0 0-0 3-3 16-23 76 Gam                 | Rei 1 0 0 0 0 0 0 5 1 1 13 ne: 3 ne:                              | 7-31<br>6-22<br>count<br>Def<br>1<br>3<br>4<br>6<br>5<br>0<br>1<br>0<br>0<br>7<br>2<br>29<br>16-64<br>7-15 | 22<br>72<br>ds<br>Tot<br>2<br>3<br>7<br>8<br>6<br>0<br>0<br>0<br>0<br>0<br>12<br>3<br>42<br>56<br>46  | PF 2 4 3 2 2 1 1 4 0 0 0 2 2 20 3% 7%                                   | TP 2 8 12 22 27 6 2 0 0 0 16                       | A<br>0<br>4<br>2<br>1<br>6<br>3<br>0<br>0<br>0<br>0           | 0<br>4<br>2<br>2<br>3<br>1<br>1<br>0<br>0           | 0<br>0<br>0<br>2<br>0<br>0<br>0<br>0<br>0 | Stil 0 0 2 1 2 0 0 0 0 0 1 1 6      | Min 8 28 26 35 39 20 11 0+ 0+ 33 200 200 200 200 200 200 200 200 200 |
| 8F0<br>F0<br>64<br>35<br>32<br>32<br>30<br>31<br>31<br>31<br>32<br>37<br>37<br>37<br>37<br>37<br>37<br>37<br>37<br>37<br>37<br>37<br>37<br>37 | 1% ist Half: 5-17 20-4% ist Half: 1-15 73.3% intucky 95 • 26-10 Player Richards, Nick Knox, Kevin Player Richards, Nick Knox, Kevin Player Diallo, Hamflood Gilgeous-Alexander Green, Quade Diallo, Hamflood Gilgeous-Alexander Coren, Quade David, Jonny Coren, Quade Pulliam, Dillon Gabriel, Wenyen Todals Todals Wenyen W   | f f f g g g   | Total FG-FGA 1-2 4-10 4-7 9-12 10-12 2-9 1-1 0-0 0-0 5-11 36-64 half: 4 1half: 4 1half: 4 3half: 6 3oe Linds   | 3-Ptr FG-FGA 0-0 0-3 0-0 1-1 2-2 1-4 0-0 0-0 0-0 3-5 7-15 7-30 56.3                           | FT-FTA  0-0 0-0 4-5 3-6 5-7 1-2 0-0 0-0 0-0 3-3 16-23 76 Gam                 | Rei 1 0 0 0 0 0 0 5 1 1 13 ne: 3 ne:                              | 7-31<br>6-22<br>count<br>Def<br>1<br>3<br>4<br>6<br>5<br>0<br>1<br>0<br>0<br>7<br>2<br>29<br>16-64<br>7-15 | 22<br>72<br>ds<br>Tot<br>2<br>3<br>7<br>8<br>6<br>0<br>0<br>0<br>0<br>0<br>12<br>3<br>42<br>56<br>46  | PF 2 4 3 2 2 1 1 4 0 0 0 2 2 20 3% 7%                                   | TP 2 8 12 22 27 6 2 0 0 0 16                       | A<br>0<br>4<br>2<br>1<br>6<br>3<br>0<br>0<br>0<br>0           | 0<br>4<br>2<br>2<br>3<br>1<br>1<br>0<br>0           | 0<br>0<br>0<br>2<br>0<br>0<br>0<br>0<br>0 | Stil 0 0 2 1 2 0 0 0 0 0 1 1 6      | Min 8 28 26 35 39 20 11 0+ 0+ 33 200 200 200 200 200 200 200 200 200 |
| SFC FC SFC FC SFC FC F   | 19. is 14 kmf. 5-17 20-34.  **M is 14 kmf. 1-17 20-34.  **Mutucky 95 * 26-10  **Player  Rachards, Nick  Rachar   | f f f f g g g | Total FG-FGA 1-2 4-10 4-7 9-12 10-12 2-9 1-1 1 0-0 0-0 5-11 36-64 4 half: 14 half: 6 Sentucky  | 3-Ptr FG-FGA 0-0 0-3 0-0 1-1 2-2 1-4 0-0 0-0 0-0 3-5 7-15 7-30 56.1 8 50.6 10 60.6 ay         | FT-FTA  0-0 0-0 4-5 3-6 5-7 1-2 0-0 0-0 0-0 3-3 16-23 76 Gam                 | Rei 1 0 0 0 0 0 0 5 1 1 13 ne: 3 ne:                              | 7-31<br>6-22<br>count<br>Def<br>1<br>3<br>4<br>6<br>5<br>0<br>1<br>0<br>0<br>7<br>2<br>29<br>16-64<br>7-15 | 22<br>72<br>ds<br>Tot<br>2<br>3<br>7<br>8<br>6<br>0<br>0<br>0<br>0<br>0<br>12<br>3<br>42<br>56<br>46  | PF 2 4 3 2 2 1 4 4 0 0 0 2 2 20 33% 6% 6%                               | TP 2 8 12 22 22 6 2 0 0 0 16 95                    | A<br>0<br>4<br>2<br>1<br>6<br>3<br>0<br>0<br>0<br>0<br>0<br>0 | 0<br>4<br>2<br>2<br>3<br>1<br>1<br>0<br>0<br>0<br>0 | 0 0 0 0 0 0 0 0 0 2 2 4                   | Std 0 0 0 2 1 1 2 2 0 0 0 0 1 1 6 8 | Min 8 28 26 35 39 20 11 0+ 0+ 33 200 200 200 200 200 200 200 200 200 |
| 3FC<br>F1<br>Ke<br>34<br>35<br>32<br>32<br>30<br>31<br>31<br>31<br>31<br>31<br>31<br>31<br>31<br>31<br>31<br>31<br>31<br>31                   | 19. is 14 km. 5-17 24-34<br>Michael Service Serv | f f f f g g g | Total FG-FGA 1-2 4-10 4-7 9-12 2-9 1-1 0-0 0-0 5-11 36-64 half: 4 half: 6 Joe Linds Kentucky   | 3-Ptr FG-FGA 0-0 0-3 0-0 1-1 2-2 1-4 0-0 0-0 0-0 3-5 7-15 7-30 56.3                           | FT-FTA  0-0 0-0 4-5 3-6 5-7 1-2 0-0 0-0 0-0 3-3 16-23 76 Gam                 | Rei 1 0 0 0 0 0 0 5 1 1 13 ne: 3 ne:                              | 7-31<br>6-22<br>count<br>Def<br>1<br>3<br>4<br>6<br>5<br>0<br>1<br>0<br>0<br>7<br>2<br>29<br>16-64<br>7-15 | 22<br>72<br>ds<br>Tot<br>2<br>3<br>7<br>8<br>6<br>0<br>1<br>0<br>0<br>0<br>1<br>2<br>3<br>42<br>5<br>6<br>6<br>6<br>6<br>6<br>6<br>6<br>6<br>6<br>6<br>6<br>6<br>6<br>6<br>6<br>6<br>6<br>6 | PF 2 4 3 2 2 1 1 4 0 0 0 2 2 20 3% 7%                                   | TP 2 8 12 22 27 6 2 0 0 0 16                       | A<br>0<br>4<br>2<br>1<br>6<br>3<br>0<br>0<br>0<br>0<br>0      | 0<br>4<br>2<br>2<br>3<br>1<br>1<br>0<br>0           | 0 0 0 0 0 0 0 0 0 0 2 4                   | Sti 0 0 0 0 0 0 0 0 0 1 6 6         | Min 8 28 26 35 39 20 11 0+ 0+ 33 200 200 200 200 200 200 200 200 200 |



Score tied - 5 times. Lead changed - 4 times.

Last FG - DAV 2nd-00:02, UK 2nd-00:24. Largest lead - DAV by 2 1st-16:39, UK by 13 1st-02:06. DAV led for 01:06. UK led for 33:47. Game was tied for 05:07.

#### GAME 27 RV/RV KANSAS ST. 61, 18/20 KENTUCKY 58

| Official Basketball Box Score Game Totals Final Statistics |
|--|
| RV/RV Kansas State vs Kentucky                             |
| 3/22/18 9:30 n m at Philine Arena Atlanta Ga               |

3-Ptr Total 3-Ptr Rebounds

| ** | Player             | FG-FGA | FG-FGA | FT-FTA | Off | Def | Tot | PF | TP | Α  | TO | Blk | Stl | Min |
|----|--------------------|--------|--------|--------|-----|-----|-----|----|----|----|----|-----|-----|-----|
| 14 | Mawien, Makol r    | 0-4    | 0-0    | 0-0    | 0   | 0   | 0   | 5  | 0  | 0  | 1  | 2   | 1   | 22  |
| 20 | Sneed, Xavier r    | 7-14   | 5-8    | 3-7    | 2   | 7   | 9   | 5  | 22 | 1  | 0  | 0   | 2   | 30  |
| 02 | Diarra, Cartier g  | 2-6    | 1-2    | 0-1    | 1   | 2   | 3   | 4  | 5  | 2  | 1  | 0   | 2   | 27  |
| 03 | Stokes, Kamau g    | 2-7    | 1-5    | 1-1    | 2   | 3   | 5   | 1  | 6  | 3  | 2  | 0   | 4   | 39  |
| 05 | Brown, Barry g     | 4-15   | 1-4    | 4-5    | 0   | 3   | 3   | 2  | 13 | 3  | 2  | 0   | 0   | 39  |
| 00 | McGuirl, Mike      | 1-3    | 1-2    | 0-0    | 1   | 1   | 2   | 3  | 3  | 2  | 0  | 0   | 1   | 21  |
| 23 | Wainright, Amaad   | 2-3    | 0-1    | 2-4    | 2   | 2   | 4   | 4  | 6  | 0  | 1  | 0   | 0   | 9   |
| 32 | Wade, Dean         | 1-2    | 0-0    | 2-2    | 1   | 0   | 1   | 1  | 4  | 0  | 0  | 0   | 1   | 8   |
| 34 | Stockard III, Levi | 0-0    | 0-0    | 2-2    | 0   | 0   | 0   | 5  | 2  | 1  | 2  | 0   | 0   | 5   |
|    | Team               |        |        |        | 2   | 0   | 2   |    |    |    | 1  |     |     |     |
|    | Totals             | 19-54  | 9-22   | 14-22  | 11  | 18  | 29  | 30 | 61 | 12 | 10 | 2   | 11  | 200 |

|     | Player                |     | FG-FGA | FG-FGA                         | FT-FTA | Off | Def                   | Tot | PF                | TP | Α | TO | Blk | StI | Min                      |
|-----|-----------------------|-----|--------|--------------------------------|--------|-----|-----------------------|-----|-------------------|----|---|----|-----|-----|--------------------------|
| 04  | Richards, Nick        | f   | 0-0    | 0-0                            | 1-2    | 0   | 1                     | 1   | 0                 | 1  | 0 | 1  | 0   | 0   | 8                        |
| 05  | Knox, Kevin           | f   | 5-10   | 1-3                            | 2-2    | 0   | 8                     | 8   | 4                 | 13 | 0 | 2  | 1   | 1   | 34                       |
| 25  | Washington, PJ        | f   | 5-7    | 0-0                            | 8-20   | 6   | 9                     | 15  | 4                 | 18 | 0 | 2  | 1   | 3   | 40-                      |
| 03  | Diallo, Hamidou       | g   | 1-4    | 0-1                            | 0-0    | 1   | 3                     | 4   | 4                 | 2  | 0 | 1  | 0   | 0   | 13                       |
| 22  | Gilgeous-Alexander    | 9   | 2-10   | 0-2                            | 11-12  | 2   | 3                     | 5   | 2                 | 15 | 5 | 5  | 0   | 0   | 39                       |
| 00  | Green, Quade          |     | 2-5    | 2-4                            | 0-0    | 0   | 2                     | 2   | 2                 | 6  | 1 | 3  | 0   | 0   | 25                       |
| 01  | Killeya-Jones, Sacha  |     | 0-1    | 0-0                            | 0-0    | 0   | 0                     | 0   | 1                 | 0  | 0 | 1  | 0   | 0   | 14                       |
| 32  | Gabriel, Wenyen       |     | 1-5    | 0-2                            | 1-1    | 2   | 1                     | 3   | 4                 | 3  | 0 | 0  | 1   | 1   | 27                       |
|     | Team                  |     |        |                                |        | 0   | 0                     | 0   |                   |    |   |    |     |     |                          |
|     | Totals                |     | 16-42  | 3-12                           | 23-37  | 11  | 27                    | 38  | 21                | 58 | 6 | 15 | 3   | 5   | 200                      |
| 3FC | % 1st Half: 1-5 20.0% | 2nc |        | -19 52.6<br>-7 28.6<br>14 50.0 | % Gar  | ne: | 16-42<br>3-12<br>23-3 | 25  | .1%<br>.0%<br>.2% |    |   |    |     |     | Deadball<br>ebound:<br>9 |

Officials: Chris Reactater, James Luckle, Earl Walton Technical fouls: RV/RV Kansas State-None. Kentucky-TEAM. Attendance: 15616 NCAA South Regional Semifinal No. 2

| NCAN Scient Registrate Sentition (NC.) | 1 kg | 2 kg | 7 kg | 1 kg | 2 kg | 1 kg | 2 kg | 2

# KENTUCKY BASKETBALL

## KENTUCKY'S NCAA TOURNAMENT HISTORY

| 1942 | New Orleans  | Illinois (RS)                           | 46-44          | W      |
|------|--------------|---|----------------|--------|
|      |              | Dartmouth (RF)                          | 28-47          | L      |
| 1945 | New York     | Ohio State (RS)                         | 37-45          | L      |
|      |              | Tufts (Cons.)                           | 66-56          | W      |
| 1948 | New York     | Columbia (RS)                           | 76-53          | W      |
|      |              | Holy Cross (RF)                         | 60-52          | W      |
|      |              | Baylor (NF)                             | 58-42          | W      |
| 1949 | New York     | Villanova (RS)                          | 85-72          | W      |
|      |              | Illinois (RF)                           | 76-47          | W      |
|      | Seattle      | Oklahoma State (NF)                     | 46-36          | W      |
| 1951 | Raleigh      | Louisville (1st)                        | 79-68          | W      |
|      | New York     | St. John's (RS)                         | 59-43          | W      |
|      |              | Illinois (RF)                           | 76-74          | W      |
|      | Minneapolis  | Kansas State (NF)                       | 68-58          | W      |
| 1952 | Raleigh      | Penn State (RS)                         | 82-54          | W      |
|      |              | St. John's (RF)                         | 57-64          | L      |
| 1955 | Evanston     | Marquette (RS)                          | 71-79          | L      |
|      |              | Penn State (Cons.)                      | 84-59          | W      |
| 1956 | Iowa City    | Wayne State (RS)                        | 84-64          | W      |
|      |              | Iowa (RF)                               | 77-89          | L      |
| 1957 | Lexington    | Pittsburgh (RS)                         | 98-92          | W      |
|      |              | Michigan State (RF)                     | 68-80          | L      |
| 1958 | Lexington    | Miami, Ohio (RS)                        | 94-70          | W      |
|      |              | Notre Dame (RF)                         | 89-56          | W      |
|      | Louisville   | Tempe (NS)                              | 61-60          | W      |
|      |              | Seattle (NF)                            | 84-72          | W      |
| 1959 | Evanston     | Louisville (RS)                         | 61-76          | L      |
|      |              | Marquette (Cons.)                       | 98-69          | W      |
| 1961 | Louisville   | Morehead State (RS)                     | 71-64          | W      |
|      |              | Ohio State (RF)                         | 74-87          | L      |
| 1962 | Iowa City    | Butler (RS)                             | 81-60          | W      |
|      |              | Ohio State (RF)                         | 64-74          | L      |
| 1964 | Minneapolis  | Ohio (RS)                               | 69-85          | L      |
|      |              | Loyola, Chi. (Cons.)                    | 91-100         | L      |
| 1966 | Iowa City    | Dayton (RS)                             | 86-79          | W      |
|      |              | Michigan (RF)                           | 84-77          | W      |
|      | College Park | Duke (NS)                               | 83-79          | W      |
|      |              | UTEP (NF)                               | 65-72          | L      |
| 1968 | Lexington    | Marquette (RS)                          | 107-89         |        |
| 4060 |              | Ohio State (RF)                         | 81-82          | L      |
| 1969 | Madison      | Marquette (RS)                          | 74-81          | L      |
| 1070 | Calumahura   | Miami, Ohio (Cons.)                     | 72-71          | W      |
| 1970 | Columbus     | Notre Dame (RS)                         | 109-99         | W      |
| 1071 | Athons       | Jacksonville (RF)                       | 100-106        | L      |
| 1971 | Athens       | Western Kentucky (RS) Marquette (Cons.) |                | L      |
| 1972 | Dayton       | Marquette (RS)                          | 74-91<br>85-69 | W      |
| 13/2 | Dayton       | Florida State (RF)                      | 54-73          | L      |
| 1973 | Nashville    | Austin Peay (RS) [OT]                   | 106-100        | W      |
| 13/3 | 14031141116  | Indiana (RF)                            | 65-72          | vv<br> |
| 1975 | Tuscaloosa   | Marquette (1st)                         | 76-54          | W      |
| 13/3 | Dayton       | Central Michigan (RS)                   | 90-73          | W      |
|      | Dayton       | Indiana (RF)                            | 92-90          | W      |
|      | San Diego    | Syracuse (NS)                           | 95-79          | W      |
|      | Juli Diego   | UCLA (NF)                               | 85-92          | L      |
|      |              | J J L L L L L L L L L L L L L L L L L L | 33 JZ          |        |

| 1977               | Philadelphia            | adelphia Princeton (1st)             |         | W |
|--------------------|-------------------------|--------------------------------------|---------|---|
|                    | College Park            | VMI (RS)                             | 93-78   | W |
|                    |                         | North Carolina (RF)                  | 72-79   | L |
| 1978               | Knoxville               | Florida State (1st)                  | 85-76   | W |
|                    | Dayton                  | Miami, Ohio (RS)                     | 91-69   | W |
|                    |                         | Michigan State (RF)                  | 52-49   | W |
|                    | St. Louis               | Arkansas (NS)                        | 64-59   | W |
|                    |                         | Duke (NF)                            | 94-88   | W |
| 1980¹              | <b>Bowling Green</b>    | Florida State <sup>8</sup> (2nd)     | 97-78   | W |
|                    | Lexington               | Duke⁴ (RS)                           | 54-55   | L |
| 1981 <sup>2</sup>  | Tuscaloosa              | UAB <sup>7</sup> (2nd)               | 62-69   | L |
| 1982 <sup>6</sup>  | Nashville               | Middle Tennessee <sup>11</sup> (1st) | 44-50   | L |
| 1983 <sup>3</sup>  | Tampa                   | Ohio¹¹ (2nd)                         | 57-40   | W |
|                    | Knoxville               | Indiana² (RS)                        | 64-59   | W |
|                    |                         | Louisville <sup>1</sup> (RF) [OT]    | 68-80   | L |
| 1984 <sup>1</sup>  | Birmingham              | BYU <sup>®</sup> (2nd)               | 93-68   | W |
|                    | Lexington               | Louisville <sup>5</sup> (RS)         | 72-67   | W |
|                    |                         | Illinois² (RF)                       | 54-51   | W |
|                    | Seattle                 | Georgetown¹ (NS)                     | 40-53   | L |
| 1985 <sup>12</sup> | Salt Lake City          | Washington⁵ (1st)                    | 66-58   | W |
|                    |                         | UNLV⁴ (2nd)                          | 64-61   | W |
|                    | Denver                  | St. John's¹ (RS)                     | 70-86   | L |
| 1986 <sup>1</sup>  | Charlotte               | Davidson¹6 (1st)                     | 75-55   | W |
|                    |                         | Western Ky.8 (2nd)                   | 71-64   | W |
|                    | Atlanta                 | Alabama⁵ (RS)                        | 68-63   | W |
|                    |                         | LSU <sup>11</sup> (RF)               | 57-59   | L |
| 1987 <sup>8</sup>  | Atlanta                 | Ohio State <sup>9</sup> (1st)        | 77-91   | L |
| *1988              | <sup>2</sup> Cincinnati | Southern¹5 (1st)                     | 99-84   | W |
|                    |                         | Maryland <sup>7</sup> (2nd)          | 90-81   | W |
|                    | Birmingham              | Villanova <sup>6</sup> (RS)          | 74-80   | L |
| 1992 <sup>2</sup>  | Worcester               | Old Dominion¹⁵ (1st)                 | 88-69   | W |
|                    |                         | Iowa State¹⁰ (2nd)                   | 106-98  | W |
|                    | Philadelphia            | Massachusetts <sup>3</sup> (RS)      | 87-77   | W |
|                    |                         | Duke¹ (RF) [OT]                      | 103-104 | L |
| 1993¹              | Nashville               | Rider16 (1st)                        | 96-52   | W |
|                    |                         | Utah <sup>®</sup> (2nd)              | 83-62   | W |
|                    | Charlotte               | Wake Forest⁵ (RS)                    | 103-69  | W |
|                    |                         | Florida State <sup>3</sup> (RF)      | 106-81  | W |
|                    | New Orleans             | Michigan¹ (NS) [OT]                  | 78-81   | L |
| 1994³              | St. Petersburg          | Tennessee State <sup>14</sup> (1st)  | 83-70   | W |
|                    |                         | Marquette <sup>6</sup> (2nd)         | 63-75   | L |
| 1995¹              | Memphis                 | Mt. St. Mary's <sup>16</sup> (1st)   | 113-67  | W |
|                    |                         | Tulane <sup>9</sup> (2nd)            | 82-60   |   |
|                    | Birmingham              | Arizona State⁵ (RS)                  | 97-73   | W |
| 15.                | - "                     | North Carolina <sup>2</sup> (RF)     | 61-74   | L |
| 1996 <sup>1</sup>  | Dallas                  | San Jose State <sup>16</sup> (1st)   | 110-72  | W |
|                    |                         | Virginia Tech <sup>9</sup> (2nd)     | 84-60   | W |
|                    | Minneapolis             | Utah⁴ (RS)                           | 101-70  | W |
|                    |                         | Wake Forest <sup>2</sup> (RF)        | 83-63   | W |
|                    | E. Rutherford           | Massachusetts¹ (NS)                  | 81-74   | W |
|                    |                         | Syracuse⁴ (NF)                       | 76-67   | W |

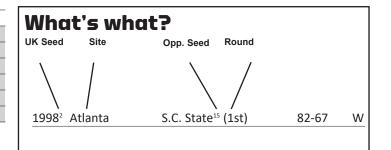
# KENTUCKY BASKETBALL

## KENTUCKY'S NCAA TOURNAMENT HISTORY

| 1997¹             | Salt Lake City | Montana <sup>16</sup> (1st)               | 92-54          | W      |
|-------------------|----------------|---|----------------|--------|
|                   | •              | lowa <sup>8</sup> (2nd)                   | 75-69          | W      |
|                   | San Jose       | St. Joseph's⁴ (RS)                        | 83-68          | W      |
|                   |                | Utah² (RF)                                | 72-59          | W      |
|                   | Indianapolis   | Minnesota¹ (NS)                           | 78-69          | W      |
|                   |                | Arizona⁴ (NF) [OT]                        | 79-84          | L      |
| 1998²             | Atlanta        | S.C. State <sup>15</sup> (1st)            | 82-67          | W      |
|                   |                | Saint Louis¹0 (2nd)                       | 88-61          | W      |
|                   | St. Petersburg | UCLA <sup>6</sup> (RS)                    | 94-68          | W      |
|                   |                | Duke¹ (RF)                                | 86-84          | W      |
|                   | San Antonio    | Stanford³ (NS) [OT]                       | 86-85          | W      |
|                   |                | Utah³ (NF)                                | 78-69          | W      |
| 1999³             | New Orleans    | New Mexico State <sup>14</sup> (1st)      | 82-60          | W      |
|                   |                | Kansas (2nd) [OT]                         | 92-88          | W      |
|                   | St. Louis      | Miami, Ohio¹⁰ (RS)                        | 58-43          | W      |
|                   |                | Michigan State¹ (RF)                      | 66-73          | L      |
| <b>2000</b> ⁵     | Cleveland      | St. Bonaventure <sup>12</sup> (1st) [2OT] | 85-80          | W      |
|                   |                | Syracuse⁴                                 | 50-52          | L      |
| 2001 <sup>2</sup> | Long Island    | Holy Cross <sup>15</sup> (1st)            | 72-68          | W      |
|                   |                | Iowa <sup>7</sup> (2nd)                   | 92-79          | W      |
|                   | Philadelphia   | Southern Cal <sup>6</sup> (RS)            | 76-80          | L      |
| 20024             | St. Louis      | Valparaiso <sup>13</sup> (1st)            | 83-68          | W      |
|                   |                | Tulsa <sup>12</sup> (2nd)                 | 87-82          |        |
| 20021             | Syracuse       | Maryland¹ (RS)                            | 68-78          | L      |
| 2003              | Nashville      | IUPUI <sup>16</sup> (1st)                 | 95-64          | W      |
|                   | Ndiamanadia    | Utah <sup>9</sup> (2nd)                   | 74-54          | W      |
|                   | Minneapolis    | Wisconsin <sup>5</sup> (RS)               | 63-57          | W      |
| 20041             | Columbus       | Marquette <sup>3</sup> (RF)               | 69-83          | W      |
| 2004              | Columbus       | Florida A&M¹6 (1st) UAB9 (2nd)            | 96-76<br>75-76 | vv<br> |
| 20052             | Indianapolis   | Eastern Kentucky <sup>15</sup> (1st)      |                | W      |
| 2003              | Illulaliapolis | Cincinnati <sup>7</sup> (2nd)             | 69-60          | W      |
|                   | Austin         | Utah <sup>6</sup> (RS)                    | 62-52          | W      |
|                   | Austin         | Michigan State⁵ (RF) [2o                  |                | L      |
| 20068             | Philadelphia   | UAB <sup>o</sup> (1st)                    | 69-64          | W      |
|                   | · ············ | UConn¹ (2nd)                              | 83-87          | L      |
| 2007 <sup>8</sup> | Chicago        | Villanova <sup>9</sup> (1st)              | 67-58          | W      |
|                   |                | Kansas¹ (2nd)                             | 76-88          | L      |
| 200811            | Anaheim        | Marquette <sup>6</sup> (1st)              | 66-74          | L      |
|                   | New Orleans    | East Tennessee St. 16 (1st                |                | W      |
|                   |                | Wake Forest <sup>9</sup> (2nd)            | 90-60          | W      |
|                   | SYRACUSE       | CORNELL <sup>12</sup> (RS)                | 62-45          | W      |
|                   |                | West Virginia <sup>2</sup> (RF)           | 66-73          | L      |
| 20114             | Tampa          | Princeton 13 (2nd)                        | 59-57          | W      |
|                   |                | Wake Forest⁵ (3rd)                        | 71-63          | W      |
|                   | Newark         | Ohio State¹ (RS)                          | 62-60          | W      |
|                   |                | North Carolina <sup>2</sup> (RF)          | 76-69          | W      |
|                   | Houston        | Connecticut 3 (NS)                        | 56-55          | L      |
| 2012 <sup>1</sup> | Louisville     | Western Kentucky <sup>16</sup> (2nd       | d)81-66        | W      |
|                   |                | Iowa State <sup>9</sup> (3rd)             | 87-71          | W      |
|                   | Atlanta        |   | 102-90         | W      |
|                   |                | Baylor <sup>3</sup> (RF)                  | 82-70          | W      |
|                   | New Orleans    | Louisville 4 (NS)                         | 69-61          | W      |
|                   |                | Kansas <sup>2</sup> (NF)                  | 67-59          | W      |
|                   |                |   |                |        |

| 2014 <sup>8</sup>        | St. Louis         | Kansas State 9 (2nd)             | 56-49 | W |
|--------------------------|-------------------|----------------------------------|-------|---|
|                          |                   | 78-76                            | W     |   |
|                          | Indianapolis      | Louisville 4 (RS)                | 74-69 | W |
|                          |                   | Michigan <sup>2</sup> (RF)       | 75-72 | W |
|                          | Dallas            | Wisconsin <sup>2</sup> (NS)      | 74-73 | W |
|                          |                   | UConn 7 (NF)                     | 60-54 | L |
| 2015 <sup>1</sup>        | Louisville        | Hampton 16 (2nd)                 | 79-56 | W |
|                          |                   | Cincinnati 8 (3rd)               | 64-51 | W |
|                          | Cleveland         | West Virginia ⁵ (RS)             | 78-39 | W |
|                          |                   | Notre Dame <sup>3</sup> (RF)     | 68-66 | W |
|                          | Indianapolis      | Wisconsin 1 (NS)                 | 71-64 | L |
| <b>2016</b> <sup>4</sup> | <b>Des Moines</b> | Stony Brook 13 (1st)             | 85-57 | W |
|                          |                   | Indiana ⁵ (2nd)                  | 73-67 | L |
| 2017 <sup>2</sup>        | Indianapolis      | N. Kentucky 15 (1st)             | 79-70 | W |
|                          |                   | Wichita State ¹⁰ (2nd)           | 65-62 | W |
|                          | Memphis           | UCLA <sup>3</sup> (RS)           | 86-75 | W |
|                          |                   | North Carolina <sup>1</sup> (RF) | 75-73 | L |
| <b>2018</b> <sup>5</sup> | Boise             | Davidson 12 (1st)                | 78-73 | W |
|                          |                   | Buffalo 13 (2nd)                 | 95-75 | W |
|                          | Atlanta           | Kansas State 9 (RS)              | 61-58 | L |
|                          |                   | ,                                |       |   |

<sup>\*1988</sup> NCAA Tournament games were vacated by NCAA



## **KENTUCKY BASKETBALL**

## KENTUCKY'S NCAA TOURNAMENT HISTORY

| UK VS. THE 2018 NCAA TOURNAMENT FIELD |               |  |  |  |
|---------------------------------------|---------------|--|--|--|
| Opponent                              | UK in Series: | NCAA Tournament Last Meetin                                      |  |  |
| EAST REGION                           |               |  |  |  |
| Villanova                             | 6-0           | 2-0 3-16-2007 (UK 67, Nova 58                                    |  |  |
| LIU-Brooklyn                          | 3-1           | 0-0 11-23-2012 (UK 104, LIU 75                                   |  |  |
| Radford                               | 1-0           | 0-0 11-23-2011 (UK 88, RU 40                                     |  |  |
| Virginia Tech                         | 4-1           | 1-0 12-16-2017 (UK 93, VT 86                                     |  |  |
| Alabama                               | 112-37        | 1-0 3-10-2018 (UK 86, UA 63                                      |  |  |
| West Virginia                         | 16-5          | 2-1 1-27-2015 (UK 83, WVU 76                                     |  |  |
| Murray State                          | 0-0           | 0-0 Never me   |  |  |
| Wichita State                         | 3-0           | 3-0 3-19-2017 (UK 65, WSU 62                                     |  |  |
| Marshall                              | 12-0          | 0-0 12-22-2012 (UK 82, MU 54                                     |  |  |
| Florida                               | 100-40        | 0-0 3-3-2018 (UF 80, UK 67                                       |  |  |
| St. Bonaventure                       | 1-0           | 1-0 3-16-2000 (UK 85, SBU 80 <sup>20</sup>                       |  |  |
| UCLA                                  | 9-6           | 3-1 3-24-2017 (UK 86, UCLA 75                                    |  |  |
| Texas Tech                            | 4-0           | 0-0 12-17-1994 (UK 83, TT 68                                     |  |  |
| Stephen F. Austin<br>Arkansas         | 1-0<br>31-11  | 0-0 11-11-2016 (UK 87, SFA 64<br>1-0 2-20-2018 (UK 87, Ark 7     |  |  |
| Butler                                | 4-0           | 1-0 2-20-2018 (UK 87, Ark 77<br>1-0 11-27-1982 (UK 90, Butler 53 |  |  |
| Purdue                                | 6-2           | 0-0 12-3-1997 (UK 89, Purdue 75                                  |  |  |
| CS Fullerton                          | 0-0           | 0-0 12-3-1337 (OK 83, Pullule 73                                 |  |  |
| CS Fullerton                          | 0-0           | 0-0 Never me   |  |  |
| MIDWEST REGION                        |               |  |  |  |
| Kansas                                | 22-9          | 2-1 11-14-2017 (KU 65, UK 63                                     |  |  |
| Penn                                  | 5-0           | 0-0 1-3-2011 (UK 86, PU 62                                       |  |  |
| Seton Hall                            | 1-1           | 0-0 11-26-1988 (UK 63, SH 60                                     |  |  |
| NC State                              | 3-1           | 0-0 2-2-1986 (NC 54, UK 53                                       |  |  |
| Clemson                               | 12-4          | 0-0 11-29-1997 (UK 76, CU 6:                                     |  |  |
| New Mexico State                      | 1-0           | 1-0 3-12-1999 (UK 82, NMSU 60                                    |  |  |
| Auburn                                | 92-19         | 0-0 2-14-2018 (AU 76, UK 66                                      |  |  |
| Charleston                            | 2-0           | 0-0 11-28-2006 (UK 77, CC 6:                                     |  |  |
| TCU                                   | 2-0           | 0-0 1-20-1996 (UK 124, TCU 80                                    |  |  |
| Arizona State                         | 5-0           | 1-0 11-28-2016 (UK 115, ASU 69                                   |  |  |
| Syracuse                              | 8-3           | 2-1 3-18-2000 (SU 52, UK 50                                      |  |  |
| Michigan State                        | 13-11         | 1-3 11-15-2016 (UK 69, MSU 48                                    |  |  |
| Bucknell                              | 0-0           | 0-0 Never me   |  |  |
| Rhode Island                          | 1-0           | 0-0 3-20-1946 (UK 46, URI 49                                     |  |  |
| Oklahoma                              | 3-0           | 0-0 11-22-2010 (UK 76, OU 64                                     |  |  |
| Duke<br>Iona                          | 12-9<br>6-0   | 3-2 11-17-2015 (UK 74, Duke 63<br>0-0 12-23-2005 (UK 73, Iona 63 |  |  |
|                                       |               |  |  |  |
| SOUTH REGION                          |               |  |  |  |
| Virginia                              | 6-3           | 0-0 11-26-2002 (UK 61, UVA 75                                    |  |  |
| UMBC                                  | 0-0           | 0-0 Never me   |  |  |
| Creighton                             | 8-4           | 0-0 3-13-2009 (UK 65, Creighton 63                               |  |  |
| Kansas State                          | 9-1           | 2-1 3-22-2018 (KSU 61, UK 58                                     |  |  |
| Davidson                              | 2-0           | 2-0 3-15-2018 (UK 78, DC 73                                      |  |  |
| Arizona                               | 2-3           | 0-1 11-26-1999 (UK 51, Zona 63                                   |  |  |
| Buffalo                               | 2-0           | 1-0 3-17-2018 (UK 95, BU 75                                      |  |  |
| Miami (Fla.)                          | 3-1           | 0-0 12-6-2008 (UK 67, Miami 73                                   |  |  |
| Loyola (Chicago)                      | 4-3           | 0-1 3-14-1964 (LUC 100, UK 9                                     |  |  |
| Tennessee                             | 154-71        | 0-0 3-11-2018 (UK 77, UT 72                                      |  |  |
| Wright State                          | 4-0           | 0-0 11-20-2015 (UK 78, WSU 62                                    |  |  |
| Nevada                                | 0-0           | 0-0 Never me   |  |  |
| Texas                                 | 2-0           | 0-0 12-5-2014 (UK 63, UT 5:                                      |  |  |
| Cincinnati<br>Georgia State           | 28-10<br>2-0  | 2-0 3-21-2015 (UK 64, UC 52<br>0-0 12-6-2005 (UK 73, GSU 46      |  |  |
| ocorgia otate                         | 2.0           | 12 0 2000 (01.75) 000 1.   |  |  |
| WEST REGION                           |               |  |  |  |
| Xavier                                | 37-2          | 0-0 11-30-1968 (UK 115, XU 7                                     |  |  |
| North Carolina Central                |               | 0-0 Never me   |  |  |
| Texas Southern                        | 1-0           | 0-0 11-24-2007 (UK 83, TSU 3                                     |  |  |
| Missouri                              | 11-1          | 0-0 2-24-2018 (UK 87, MIZZ 66                                    |  |  |
| Florida State Ohio State              | 6-2           | 3-1 3-27-1993 (UK 106, FSU 8:                                    |  |  |
| South Dakota State                    | 11-9<br>1-0   | 1-5 12-19-2015 (OSU 74, UK 67<br>0-0 11-13-2005 (UK 71. SDSU 54  |  |  |
|                                       |               | ,                          |  |  |
| Gonzaga<br>UNC Greenshore             | 1-0           | 0-0 11-27-2002 (UK 80, Zaga 72                                   |  |  |
| UNC Greensboro                        | 0-0           | 0-0 Never me<br>0-0 12-18-2007 (HU 83, UK 69                     |  |  |
| Houston                               | 3-1           |  |  |  |
| San Diego State<br>Michigan           | 0-0<br>5-2    | 0-0 Never me<br>2-1 3-30-2014 (UK 75, UM 72                      |  |  |
| Montana                               | 1-0           | 1-0 3-13-1997 (UK 81, MU 69                                      |  |  |
| Texas A&M                             | 9-4           | 0-0 2-10-2018 (TAMU 85, UK 74                                    |  |  |
| Providence                            | 3-0           | 0-0 2-10-2018 (TAINIO 85, OR 74                                  |  |  |
| N. I. C. "                            | 3.0           | 0 0 11 30-2014 (UK 30, P10V 30                                   |  |  |

15-27

3-26-2017 (UNC 75, UK 73) 12-15-2012 (UK 88, LU 50)

North Carolina

Lipscomb

|        | UK SEEDING HISTORY IN NCAA TOURNAMENT               |     |     |     |     |     |     |      |       |     |     |     |     |     |     |      |       |
|--------|---|-----|-----|-----|-----|-----|-----|------|-------|-----|-----|-----|-----|-----|-----|------|-------|
|        | UK NCAA TOURNAMENT SEED GRID                        |     |     |     |     |     |     |      |       |     |     |     |     |     |     |      |       |
| UK     | I-  |     |     |     |     |     | Ор  | pone | nt Se | ed— |     |     |     |     |     |      | I     |
| Seed   | 1   | 2   | 3   | 4   | 5   | 6   | 7   | 8    | 9     | 10  | 11  | 12  | 13  | 14  | 15  | 16   | Total |
| 1(12)  | 2-3   | 4-2 | 3-1 | 5-2 | 6-0 | _   | _   | 6-0  | 5-1   | _   | 0-1 | 1-0 | _   | _   | _   | 10-0 | 42-10 |
| 2(7)   | 1-2   | _   | 4-0 | _   | 0-2 | 3-2 | 4-1 | _    | _     | 3-0 | _   | _   | _   | _   | 7-0 | _    | 22-7  |
| 3(3)   | 0-2   | 1-0 | _   | _   | _   | 1-1 | _   | _    | _     | 1-0 | 1-0 | _   | _   | 2-0 | _   | _    | 6-3   |
| 4(3)   | 1-1   | 1-0 | 0-1 | _   | 1-1 | _   | _   | _    | _     | _   | _   | 1-0 | 3-0 | _   | _   | _    | 7-2   |
| 5(1)   | _   | _   | _   | 0-1 | _   | _   | _   | _    | 0-1   | _   | _   | 2-0 | 1-0 | _   | _   | _    | 3-2   |
| 6(1)   | _   | _   | _   | _   | _   | _   | _   | _    | _     | _   | 0-1 | _   | _   | _   | _   | _    | 0-1   |
| 7(0)   | _   | _   | _   | _   | _   | _   | _   | _    | _     | _   | _   | _   | _   | _   | _   | _    | 0-0   |
| 8(4)   | 1-2   | 2-0 | _   | 1-0 | _   | _   | 0-1 | _    | 3-1   | _   | _   | _   | _   | _   | _   | _    | 7-4   |
| 9(0)   | _   | _   | _   | _   | _   | _   | _   | _    | _     | _   | _   | _   | _   | _   | _   | _    | 0-0   |
| 10(0)  | _   | _   | _   | _   | _   | _   | _   | _    | _     | _   | _   | _   | _   | _   | _   | _    | 0-0   |
| 11(1)  | _   | _   | _   | _   | _   | 0-1 | _   | _    | _     | _   | _   | _   | _   | _   | _   | _    | 0-1   |
| 12(1)  | 0-1   | _   | -   | 1-0 | 1-0 | _   | -   | _    | _     | -   | _   | _   | _   | -   | _   | -    | 2-1   |
| Total  | 5-11  | 8-2 | 7-2 | 7-3 | 8-3 | 4-4 | 4-2 | 6-0  | 8-3   | 4-0 | 1-2 | 4-0 | 4-0 | 2-0 | 7-0 | 10-0 |       |
| *The I | *The NCAA began seeding at the 1979 NCAA Tournament |     |     |     |     |     |     |      |       |     |     |     |     |     |     |      |       |

#### **March Madness Numbers**

As of April 2, the nation's winningest team, Kentucky, holds many distinctions in NCAA Tournament play, including:

| Appearances       |    |  |  |  |  |  |
|-------------------|----|--|--|--|--|--|
| 1. KENTUCKY       | 57 |  |  |  |  |  |
| 2. North Carolina | 49 |  |  |  |  |  |
| 3. UCLA           | 47 |  |  |  |  |  |
| Kansas            | 47 |  |  |  |  |  |
| 5. Louisville     | 42 |  |  |  |  |  |
|                   |    |  |  |  |  |  |

| Tournament Games  |     |  |  |  |  |
|-------------------|-----|--|--|--|--|
| 1. KENTUCKY       | 177 |  |  |  |  |
| 2. North Carolina | 170 |  |  |  |  |
| 3. Kansas         | 153 |  |  |  |  |
| 4. Duke           | 148 |  |  |  |  |
| 5 LICLA           | 141 |  |  |  |  |

| Tournament Wins   |     |  |  |  |  |
|-------------------|-----|--|--|--|--|
| 1. KENTUCKY       | 126 |  |  |  |  |
| 2. North Carolina | 124 |  |  |  |  |
| 3. Duke           | 111 |  |  |  |  |
| 4. Kansas         | 107 |  |  |  |  |
| 5. UCLA           | 101 |  |  |  |  |
|                   |     |  |  |  |  |

| NCAA Championships |    |  |  |  |  |  |
|--------------------|----|--|--|--|--|--|
| 1. UCLA            | 11 |  |  |  |  |  |
| 2. KENTUCKY        | 8  |  |  |  |  |  |
| 3. North Carolina  | 6  |  |  |  |  |  |
| 4. Duke            | 5  |  |  |  |  |  |
| Indiana            | 5  |  |  |  |  |  |

| NCAA Final Fours  |    |  |  |  |
|-------------------|----|--|--|--|
| 1. North Carolina | 20 |  |  |  |
| 2. KENTUCKY       | 17 |  |  |  |
| UCLA              | 17 |  |  |  |
| 4. Duke           | 16 |  |  |  |
| 5. Kansas         | 15 |  |  |  |

| NCAA Final Four Wins |    |  |  |  |  |
|----------------------|----|--|--|--|--|
| 1. UCLA              | 25 |  |  |  |  |
| 2. KENTUCKY          | 20 |  |  |  |  |
| 3. North Carolina    | 18 |  |  |  |  |
| 4. Duke              | 17 |  |  |  |  |
| 5. Kansas            | 12 |  |  |  |  |
| Indiana              | 12 |  |  |  |  |

#### **UK NCAA TEAM SINGLE-GAME RECORDS**

#### **MOST POINTS**

113, Mount Saint Mary's (1995, 1st Round)

110, San Jose State (1996, 1st Round)

109, Notre Dame (1970, Sweet 16)

106, Florida State (1993, Elite 8)

106, Iowa State (1992, 2nd Round)

106, Austin Peay (1973, Sweet 16) [OT]

#### by Opponent

107 by Western Kentucky (1971, Sweet 16)

106 by Jacksonville (1970, Elite 8)

104 by Duke (1992, Elite 8) [OT]

#### **FEWEST POINTS**

28, Dartmouth (1942 (Elite 8)

37, Ohio State (1945, Sweet 16)

40, Georgetown (1984, Final Four)

44, Middle Tennessee (1982, 1st Round)

#### by Opponent

36, Oklahoma State (1949, Championship)

39, West Virginia (2015, Sweet 16)

40, Miami, Ohio (1999, Sweet 16)

42, Baylor (1948, Championship)

#### FIELD GOALS

50, Austin Peay (1973, Sweet 16)

43, Notre Dame (1970, Sweet 16)

43, Marquette (1968, Sweet 16)

43, Marquette (1959, Reg. Cons.)

42, San Jose State (1996, 1st Round)

#### by Opponent

46 by Austin Peay (1973, Sweet 16)

42 by Western Kentucky (1971, Sweet 16)

#### **FIELD GOALS ATTEMPTED**

99, Miami, Ohio (1958, Sweet 16)

97, Austin Peay (1973, Sweet 16)

89, Jacksonville (1970, Elite 8)

86, UCLA (1975, Championship)

84, Loyola (1964, Reg. Cons.)

#### by Opponent

99 by Austin Peay (1973, Sweet 16)

87 by Michigan State (1957, Elite 8)

85 by Michigan (1966, Elite 8)

#### HIGHEST FIELD-GOAL PERCENTAGE

.667, Southern (1988, 1st Round) [38-of-57]

.621, Miami, Ohio (1978, Sweet 16) [41-of-66]

.619, Wake Forest (1993, Sweet 16) [39-of-63]

.615, Utah (2005, Sweet 16) [24-of-39]

.615, IUPUI (2003, 1st Round) [40-of-65]

#### by Opponent

.660 by Ohio State (1987, 1st Round) [33-of-50]

.654 by Duke (1992, Elite 8) [34-of-52]

.605 by North Carolina (1977, Elite 8) [23-of-38]

#### **LOWEST FIELD-GOAL PERCENTAGE**

.245, Georgetown (1984, Final Four) [13-of-53]

.280, North Carolina (1995, Elite 8) [21-of-75]

.302, Temple (1958, Final Four) [19-of-63]

.311, UAB (2006, 1st Round) [19-of-61]

.316, Marquette (1994, 2nd Round) [24-of-76]

#### by Opponent

.241 by West Virginia (2015, Sweet 16) [13-of54] .263 by Stony Brook (2016, First Round) [20-76]

.282 by Notre Dame (1958, Elite 8) [22-of-78]

.288 by Hampton (2015, 2nd Round) [17of-59]

#### **3-POINT FIELD GOALS**

16, Wake Forest (1993, Sweet 16)

15, East Tennessee State (2010, 1st Round)

13, Iowa (2001, 2nd Round)

13, Mount Saint Mary's (1995, 1st Round)

12, North Carolina (2011, Elite 8)

12, Syracuse (1996, Championship)

#### by Opponent

13 by Arizona State (1995, Sweet 16)

12 by Kansas (1999, 2nd Round)

#### **3-POINT FIELD GOALS ATTEMPTED**

38, Marquette (1994, 2nd Round)

36, North Carolina (1995, Elite 8)

33, East Tennessee State (2010, 1st Round)

32, West Virginia (2010, Regional Final)

30, Arizona (1997, Championship)

#### by Opponent

#### 33 by Davidson (2018, 1st Round)

32 by Northern Kentucky (2017, 1st Round)

32 by St. Bonaventure (2000, 1st Round)

## 3-POINT FIELD-GOAL PERCENTAGE (MIN. 10 ATTEMPTS)

.667, Wake Forest (1993, Sweet 16) [16-of-24]

.636, Wake Forest (1996, Elite 8) [7-of-11]

.583, Cincinnati (2005, 2nd Round) [7-of-12]

.571, New Mexico State (1999, 1st Round) [8-of-14]

.545, North Carolina (2011, Elite 8) [12-of-22]

.545, Duke (1992, Elite 8) [12-of-22]

#### by Opponent

.625 by Kansas (2007, 2nd Round) [10-of-16]

.571 by USC (2001, Sweet 16) [8-of-14]

.556 by Holy Cross (2001, Sweet 16) [10-of-18]

#### FREE THROWS

35, Indiana (2012, Sweet 16)

33, Tennessee State (1994, 1st Round)

30, Washington (1985, 1st Round)

30, Ohio State (1961, Elite 8)

30, Pittsburgh (1957, Sweet 16)

#### by Opponent

38 by Loyola (1964, Reg. Cons.)

34 by Arizona (1997, Championship)

34 by Iowa State (1992, 2nd Round)

#### FREE THROWS ATTEMPTED

48, Tennessee State (1994, 1st Round)

41, Pittsburgh (1957, Sweet 16)

40, Washington (1985, 1st Round)

39, Ohio State (1961, Elite 8)

38, Syracuse (1975, Final Four)

#### by Opponent

44 by Loyola (1964, Reg. Cons.)

41 by Arizona (1997, Championship)

40 by UAB (1981, 2nd Round)

## FREE-THROW PERCENTAGE (MIN. 10 ATTEMPTS)

1.000, Utah (2003, Sweet 16) [18-of-18]

.946, Indiana (2012, Sweet 16) [35-of-37]

.944, Connecticut (2006, 2nd Round) [17-of-18]

.900, Dayton (1966, Sweet 16) [18-of-20]

.900, Wisconsin (2015, Final Four) [9-of-10]

#### by Opponent

1.000 by Villanova (1988, Sweet 16) [17-of-17] .950 by Wisconsin (2014, Final Four) [19-of-20]

.917 by Utah (1997, Elite 8) [11-of-12]

.917 by North Carolina (1977, Elite 8) [33-of-36]

#### REBOUND MARGIN

+26, Florida State (1993, Sweet 16)

+23, Florida State (1980, 2nd Round)

+20, Hampton (2105, 2nd Round)

+20, Davidson (1986, 1st Round)

+19, Miami, Ohio (1999, Sweet 16) +19, Notre Dame (1958, Elite 8)

#### by Opponent

+25 by Marquette (1971, Reg. Cons.)

+24 by Ohio State (1961, Elite 8)

+15 by Utah (1998, Championship)

#### Assists

35, San Jose State (1996, 1st Round)

33, Mount St. Mary's (1995, 1st Round)

27, East Tennessee State (2010, 1st Round)

27, Arizona State (1995, Sweet 16)

26, Iowa State (1992, 2nd Round)

#### by Opponent

23 by Duke (1992, Elite 8)

23 by UCLA (1975, Championship)

21 by Marquette (2003, Elite 8)

#### Most Turnovers

25, Southern (1988, 1st Round)

23, Florida State (1978, 1st Round)

21, Syracuse (2000, 2nd Round)

20, Florida State (1993, Elite 8)

20, Louisville (1984, Sweet 16)

#### by Opponent

30 by Old Dominion (1992, 1st Round)

28 by Tennessee State (1994, 1st Round)

26 by Minnesota (1997, Final Four)

26 by San Jose State (1996, 1st Round)

#### FEWEST TURNOVERS

4, Wisconsin (2014, Final Four)

6, UCLA (2017, Sweet 16)

6, Wisconsin (2015, Final Four)

6, Indiana (2012, Sweet 16)

6, Stanford (1998, Final Four) 6, Utah (1996, Sweet 16)

#### by Opponent

4 by Florida State (1978, 1st Round) 5 by St. John's (1995, Sweet 16)

6 by Duke (1998, Elite 8)

#### \_

**BLOCKS**15, Stony Brook (2016, First Round)

14, UCLA (1998, Sweet 16)

11, Kansas (2012, National Championship)

11, Ohio State (2011, Sweet 16)
11, East Tennessee State (2010, 1st Round)

11, South Carolina State (1998, 1st Round)

#### 11, Montana (1997, 1st Round)

by Opponent

9 by North Carolina (2017, Elite Eight)

9 by Florida State (1978, 1st Round) 8 by Massachusetts (1996, Final Four) 8 by Middle Tennessee (1982, 1st Round)

STEALS

17, San Jose State (1996, 1st Round) 17. Tennessee State (1994, 1st Round)

16, Marquette (1994, 2nd Round)

16, Old Dominion (1992, 1st Round) 14, Minnesota (1997, Final Four)

#### 14, Montana (1997, 1st Round)

**by Opponent** 13 by Florida A&M (2004, 1st Round)

11 by Kansas State (2018, Sweet 16)

11 by East Tennessee State (2010, 1st Round) 11 by USC (2001, Sweet 16) 11 by Louisville (1983, Elite 8)

**WINNING MARGIN** +46, Mount St. Mary's, 1995 (1st Round) [113-67]

+44, Rider, 1993 (1st Round) [96-52]

+39, West Virginia, 2015 (Sweet 16) [78-39]

+38, Montana, 1997 (1st Round) [92-54] +38, San Jose State, 1996 (1st Round) [110-72]

#### **UK NCAA INDIVIDUAL SINGLE-GAME RECORDS**

#### **POINTS**

- 44, Dan Issel vs. Notre Dame (1970, Sweet 16)
- 41, Tayshaun Prince vs. Tulsa (2002, 2nd Round)
- 41, Jack Givens vs. Duke (1978, Finals)
- 39, De'Aaron Fox vs. UCLA (2017, Sweet 16)
- 36, Dan Issel vs. Miami, Ohio (1969, Reg. Cons.)
- 36, Dan Issel vs. Marquette (1968, Sweet 16)

#### by Opponent

- 52 by Austin Carr, Notre Dame (1970, Sweet 16)
- 36 by Henry Finkel, Dayton (1966, Sweet 16)
- 35 by Jim McDaniels, Western Kentucky (1971, Sweet 16)
- 34 by Carl Cain, Iowa (1956, Elite 8)
- 33 by Kent Benson, Indiana (1975, Elite 8)
- 33 by Jerry Lucas, Ohio State (1962, Elite 8)
- 33 by Jerry Lucas, Ohio State (1961, Elite 8)

#### FIELD GOALS

- 18, Jack Givens vs. Duke (1978 Championship) [27 att.]
- 17, Dan Issel vs. Notre Dame (1970 Sweet 16) [28 att.]
- 15, Jim Andrews vs. Austin Peay (1973 Sweet 16) [19 att.]
- 14, Tayshaun Prince vs. Tulsa (2002 2nd Round) [21
- 14, Dan Issel vs. Marquette (1968 Sweet 16) [18 att.]
- 14, Louie Dampier vs. Dayton (1966 Sweet 16) [23 att.]
- 14, Bob Burrow vs. Wayne State (1956 Sweet 16)

#### by Opponent

- 22 by Austin Carr, Notre Dame (1970, 1st Round) [35 att.]
- 15 by Henry Finkel, Dayton (1966, Sweet 16) [26 att.1

#### **FIELD GOALS ATTEMPTED**

- 30, Kevin Grevey vs. UCLA (1975 Championship)
- 29, Bill Spivey vs. Kansas State (1951 Championship)
- 28, Dan Issel vs. Notre Dame (1970 Sweet 16)
- 27, Jack Givens vs. Duke (1978 Championship)
- 27, Pat Riley vs. Michigan (1966 Elite 8)
- 27, Cotton Nash vs. Loyola (1964 Reg. Cons.)

#### by Opponent

- 35 by Austin Carr, Notre Dame (1970, 1st Round) 32 by Elgin Baylor, Seattle (1958, National
- Championship)
- 31 by James Williams, Austin Peay (1973, Sweet 16) 29 by Don Hennon, Pittsburgh (1957, Sweet 16)
- 26 by Ron Carter, VMI (1977, Sweet 16)
- 26 by Henry Finkel, Dayton (1966, Sweet 16)
- 26 by Bob Brown, Louisville (1951, 1st Round)

#### FIELD-GOAL PERCENTAGE (MIN. 8 ATTEMPTS)

- 1.000, Kenny Walker vs. Western Kentucky (1986, 2nd Round) [11-for-11]
- .909, Travis Ford vs. Wake Forest (1993, Sweet 16) [10-of-11]
- .900, DeMarcus Cousins vs. Wake Forest (2010, 2nd Round) [9-10]
- .900, Patrick Patterson vs. East Tennessee State (2010, 1st Round) [9-10]
- .875, Anthony Davis vs. Louisville (2012, Final Four) [7-8]
- .875, Josh Harrellson vs. Princeton (2011, 2nd Rd) [7-8]

#### by Opponent

- 1.000 by Christian Laettner, Duke (1992, Elite 8) [10-of-10]
- .900 by Ben Caton, Utah (1996, Sweet 16) [9-of-10] .875 by Ric Cobb, Marqutte (1969, Sweet 16) [7-of-
- .818 by Randy Ayers, Miami, Ohio (1978, Sweet 16) [9-of-11]
- .800 by Rayshard Allen, Tulane (1995, 2nd Round) [12-of-15]
- .800 by Mickey Dillard, Florida State (1978, 1st Round) [8-of-10]

#### 3-POINT FIELD GOALS

- 8, Eric Bledsoe vs. East Tennessee St. (2010, 1st Round)
- 7, Tony Delk vs. Syracuse (1996 Championship)
- 6, Tayshaun Prince vs. Tulsa (2002 2nd Round)
- 6, Tayshaun Prince vs. Iowa (2001 2nd Round) 5, 12 players

#### by Opponent

6 five times, last John Axel Gudmundsson, Davidson, (2018, 1st Round)

#### 3-POINT FIELD GOALS ATTEMPTED

- 14, Tony Delk vs. North Carolina (1995 Elite 8)
- 12, Scott Padgett vs. Arizona (1997 Championship)
- 12, Tony Delk vs. Syracuse (1996 Championship)
- 12, Tony Delk vs. Marquette (1994 2nd Round)
- 11, Brandon Knight vs. UConn (2011, Final Four)
- 11, Brandon Knight vs. North Carolina (2011, Elite 8) by Opponent

- 18 by Jeff Boschee, Kansas (1999, 2nd Round) 11 by John Axel Gudmundsson, Davidson (2018, 1st
- Round)
- 5 players with 9

#### 3-POINT FIELD-GOAL PERCENTAGE (MIN. 5 ATTEMPTS)

- 1.000, Jamal Mashburn vs. Wake Forest (1993, Sweet 16) [5-of-5]
- .889, Eric Bledsoe vs. East Tennessee State (2010, 1st Round) [8-of-9]
- .833, Cameron Mills vs. St. Joseph's (1997, Sweet 16)
- [5-of-6]
- .833, Travis Ford vs. Wake Forest (1993, Sweet 16) [5-of-6]
- .800, John Pelphrey vs. Iowa State (1992, 2nd Round)
- [4-of-5]

#### by Opponent

- .857 by Brandon Rush, Kansas (2007, 2nd Round) [6-of-7]
- .800 by Isaac Hamilton, UCLA (2017, Sweet 16) [4-of-5]
- .714 by Kirk Penney, Wisconsin (2003, Sweet 16) [5-of-7]
- .667 by seven players

#### FREE THROWS

- 17, Roger Newman vs. Ohio State (1961 Elite 8)
- 14, Randolph Morris vs. Kansas (2007, 2nd Round)
- 13, De'Aaron Fox vs. UCLA (2017, Sweet 16)
- 13, Scott Padgett vs. Kansas (1999 2nd Round)
- 13, Rodrick Rhodes vs. Tennessee St. (1994 1st Round)
- 13, Ed Davender vs. Maryland (1988 2nd Round) 13, Kenny Walker vs. Washington (1985 1st Round)

#### by Opponent

- 16 by John Riser, Pittsburgh (1957, Sweet 16) 15 by Ron Bayless, Iowa State (1992, 2nd Round)
- 14 by Miles Simon, Arizona (1997 Championship) 14 by Dean Meminger, Marquette (1971, Regional
- 14 by Jim Coleman, Loyola (1964, Elite 8)

#### FREE THROWS ATTEMPTED

- 22, Roger Newman vs. Ohio State (1961 Elite 8) 20, PJ Washington vs. Kansas St. (2018 Sweet 16) 19, Rodrick Rhodes vs. Tennessee St. (1994 1st Round)
- 17, Scott Padgett vs. Kansas (1999 2nd Round)
- 16, Randolph Morris vs. Kansas (2007, 2nd Round)

#### by Opponent

- 18 by Robert Kendrick, Wayne State (1956 Sweet 16)
- 17 by Miles Simon, Arizona (1997 Championship) 17 by Dean Meminger, Marquette (1971, Regional Consl.)
- 17 by Jim Coleman, Loyola (1964, Elite 8)
- 17 by John Riser, Pittsburgh (1957, Sweet 16)

#### FREE-THROW PERCENTAGE (MIN. 10 ATTEMPTS)

- 1.000, Michael Kidd-Gilchrist vs. Indiana (2012,
- Sweet 16) [10-of-10]
- 1.000, Dan Issel vs. Miami, Ohio (1969, Reg. Cons.) [12-of-12]
- 1.000, Bobby Perry vs. UAB (2006, 1st Round) [10of-101
- 1.000, Mike Casey vs. Marquette (1969, Sweet 16) [10-of-10]

#### by Opponent

- 1.000 by Jim McDaniels, Western Kentucky (1971 Sweet 16) [11-of-11]
- 1.000 by Christian Laettner, Duke (1992 Elite 8) [10of-101

#### REBOUNDS

- 24, Jerry Bird vs. Iowa (1956, Elite Eight)
- 21, Bill Spivey vs. Kansas State (1951, Finals)
- 18, Bam Adebayo vs. NKU (2017, 1st Round)
- 16, six times, last Anthony Davis vs. Kansas (2012, Championship)

#### by Opponent

- 30 by Jerry Lucas, Ohio State (1961, Elite 8)
- 23 by Kent Benson, Indiana (1975, Elite 8)
- 20 by Artis Gilmore, Jacksonville (1970, Elite 8)
- 19 by Elgin Baylor, Seattle (1958, National Championship)
- 18 by Five guys

#### **ASSISTS**

- 14, Dicky Beal vs. BYU (1984, 2nd Round) 11, John Wall vs. E. Tennessee State (2010, 1st
- Round)
- 9, seven players by Opponent
- 14 by Andre McCarter, UCLA (1975, National
- Championship) 12 by Edgar Padilla, Massachusetts (1996, Final
- Four)
- 11 by Dwayne Wade, Marquette (2003, Elite 8) 11 by Mateen Cleaves, Michigan State (1999, Elite 8)
- 11 by Bruce Douglass, Illinois (1984, Elite 8)

- **BLOCKS**
- 7, Anthony Davis vs. WKU (2012, 2nd Round) 6, Skal Labissiere vs. Stony Brook (2016, 1st Round) 6, Anthony Davis vs. Kansas (2012, National
- Championship)
- 6, Anthony Davis vs. Baylor (2012, Elite 8)
- 6, Jamaal Magloire vs. UCLA (1998, Sweet 16) 6, Nazr Mohammed vs. UCLA (1998, Sweet 16)

- **STEALS** 6, Anthony Epps vs. San Jose State (1996, 1st
- Round) 6, Antoine Walker vs. San Jose State (1996, 1st
- Round)
- 6, Dicky Beal vs. Louisville (1984, Sweet 16) 5, nine tied, last Shai Gilgeous-Alexander (2018, 1st Round)



#### 2017-18 Kentucky Men's Basketball Kentucky Combined Team Statistics (as of Mar 23, 2018) All games



Overall record: 26-11 Conf: 10-8 Home: 16-2 Away: 4-6 Neutral: 6-3

| Total  | 2 Doint F Thro                     | Debounds                             |           |              |                     |
|--|------------------------------------|--------------------------------------|-----------|--------------|---------------------|
| Total ## Player gp-gs min avg fg-fga fg% 3fg     | 3-Point F-Thro<br>-fga 3fg% ft-fta | v Rebounds<br>ft% off def tot avg pf | dq a t    | to blk stl   | pts avg             |
|  | 167 .341 127-164                   | .774 33 167 200 5.4 82               |           |              | pts avg<br>576 15.6 |
| ·  | -57 .404 143-175                   | .817 33 120 153 4.1 62               | 0 189 10  |              | 532 14.4            |
|  | 21 .238 126-208                    | .606 67 144 211 5.7 100              |           |              | 401 10.8            |
| <b>3</b> ·                                       | -77 .338 77-125                    | .616 33 102 135 3.6 96               |           |              | 371 10.0            |
| 00 Green, Quade 34-13 869 25.6 116-257 .451 41-  |                                    | .808 13 47 60 1.8 55                 |           |              | 315 9.3             |
| 32 Gabriel, Wenyen 37-7 854 23.1 87-197 .442 42- |                                    | .625 65 133 198 5.4 113              |           |              | 251 6.8             |
| • •  | -1 .000 24-38                      | .632 46 64 110 7.9 37                |           | 5 11 6       | 82 5.9              |
|  | -0 .000 51-71                      | .718 55 108 163 4.4 76               |           |              | 189 5.1             |
| ·  | -1 .000 22-39                      | .564 43 56 99 2.9 72                 |           |              | 112 3.3             |
| •  | -0 .000 2-2                        | 1.000 6 8 14 1.8 8                   |           | 3 1 3        | 8 1.0               |
| <b>3 3</b> ·                                     | -7 .143 0-0                        | .000 0 2 2 0.2 0                     |           | 2 0 0        | 3 0.3               |
| •  | -0 .000 0-0                        | .000 0 0 0 0.0 1                     |           | 2 0 0        | 0.0                 |
| •  | -0 .000 0-0                        | .000 0 0 0 0.0 0                     |           | 0 0 0        | 0.0                 |
| Team   |                                    | 47 36 83                             |           | 7            |                     |
| Total 37 7425 998-2115 .472 195                  | -546 .357 649-930                  | .698 441 987 1428 38.6 702           | 15 489 48 | 31 176 208 2 | 2840 76.8           |
| Opponents 37 7425 905-2242 .404 287              |                                    | .692 443 796 1239 33.5 761           |           | 36 134 212 2 | 2599 70.2           |
| - FF   |                                    |                                      |           |              |                     |
| TEAM STATISTICS UK OPP                           | Date                               | Opponent                             |           | Score        | Att.                |
| SCORING 2840 2599                                | 11/10/17                           | UTAH VALLEY                          | W         | 73-63        | 19807               |
| Points per game 76.8 70.2                        | 11/12/17                           | VERMONT                              | W         | 73-69        | 20174               |
| Scoring margin +6.5 -                            | 1 11/14/17                         | vs #4/3 Kansas                       | L         | 61-65        | 21684               |
| FIELD GOALS-ATT 998-2115 905-2242                | 2 11/17/17                         | ETSU                                 | W         | 78-61        | 20168               |
| Field goal pct .472 .404                         | 2 11/20/17                         | TROY                                 | W         | 70-62        | 19548               |
| 3 POINT FG-ATT 195-546 287-955                   | 2 11/22/17                         | FORT WAYNE                           | W         | 86-67        | 20645               |
| 3-point FG pct .357 .301                         | 2 11/26/17                         | UIC                                  | W         | 107-73       | 20212               |
| 3-pt FG made per game 5.3 7.8                    | 12/2/17                            | HARVARD                              | W         | 79-70        | 22922               |
| FREE THROWS-ATT 649-930 502-725                  | 3 12/9/17                          | vs Monmouth                          | W         | 93-76        | 10438               |
| Free throw pct .698 .692                         | 12/16/17                           | RV/RV VIRGINIA TECH                  | W         | 93-86        | 22690               |
| F-Throws made per game 17.5 13.6                 | 4 12/23/17                         | vs UCLA                              | L         | 75-83        | 8119                |
| REBOUNDS 1428 1239                               | 12/29/17                           | RV/RV LOUISVILLE                     | W         | 90-61        | 24228               |
| Rebounds per game 38.6 33.5                      | * 12/31/17                         | GEORGIA                              | W         | 66-61        | 22862               |
| Rebounding margin +5.1 -                         | * 1/3/18                           | at LSU                               | W         | 74-71        | 11952               |
| ASSISTS 489 472                                  | * 1/6/18                           | at #23/22 Tennessee                  | L         | 65-76        | 21678               |
| Assists per game 13.2 12.8                       | * 1/9/18                           | RV/RV TEXAS A&M                      | W         | 74-73        | 22643               |
| TURNOVERS 481 436                                | * 1/13/18                          | at Vanderbilt                        | W         | 74-67        | 13389               |
| Turnovers per game 13.0 11.8                     | * 1/16/18                          | at South Carolina                    | L         | 68-76        | 16210               |
| Turnover margin -1.2 -                           | * 1/20/18                          | FLORIDA                              | L         | 64-66        | 24394               |
| Assist/turnover ratio 1.0 1.1                    | * 1/23/18                          | MISSISSIPPI STATE                    | W         | 78-65        | 20609               |
| STEALS 208 212                                   | 5 1/27/18                          | at #7/7 West Virginia                | W         | 83-76        | 15835               |
| Steals per game 5.6 5.7                          | * 1/30/18                          | VANDERBILT                           | Wot       | 83-81        | 21143               |
| BLOCKS 176 134                                   | * 2/3/18                           | at Mizzou                            | L         | 60-69        | 15061               |
| Blocks per game 4.8 3.6                          | * 2/6/18                           | #15/14 TENNESSEE                     | L         | 59-61        | 23332               |
| ATTENDANCE 393743 278387                         | * 02/10/18                         | at Texas A&M                         | L         | 74-85        | 13263               |
| Home games-Avg/Game 18-21875 10-14510            | * 02/14/18                         | at #10/11 Auburn                     | L         | 66-76        | 9121                |
| Neutral site-Avg/Game - 9-14809                  | * 2/17/18                          | RV/RV ALABAMA                        | W         | 81-71        | 23220               |
|  | * 02/20/18                         | at RV/RV Arkansas                    | W         | 87-72        | 18038               |
| Score by Periods 1st 2nd OT Totals               | * 02/24/18                         | RV/NR MIZZOU                         | W         | 87-66        | 23038               |
| Kentucky 1343 1485 12 2840                       | * 02/28/18                         | OLE MISS                             | W         | 96-78        | 22108               |
| Opponents 1229 1360 10 2599                      | * 3/3/18                           | at RV/RV Florida                     | L         | 67-80        | 10558               |
|  | 6 3/9/18                           | vs Georgia                           | W         | 62-49        | 16364               |
|  | 6 3/10/18                          | vs Alabama                           | W         | 86-63        | 18729               |
|  | 6 3/11/18                          | vs #13/12 Tennessee                  | W         | 77-72        | 18973               |
|  | 7 03/15/18                         | vs RV/RV Davidson                    | W         | 78-73        | 11673               |
|  | 7 03/17/18                         | vs RV/RV Buffalo                     | W         | 95-75        | 11686               |
|  | 2/22/10                            | us DMDM Managa Ctata                 |           | FO /1        | 15/1/               |

<sup>\* =</sup> Conference game

8 3/22/18

vs RV/RV Kansas State

58-61

15616

<sup>1 =</sup> Champions Classic | United Center (Chicago)

<sup>2 =</sup> Adolph Rupp Classic | Gunted Center (Chicago)
3 = Citi Hoops Classic | Madison Square Garden (New York)
4 = CBS Sports Classic | Smoothie King Center (New Orleans)
5 = Big 12/SEC Challenge | WVU Coliseum (Morgantown, W.Va.)

<sup>6 =</sup> SEC Tournament | Scottrade Center (St. Louis)

<sup>7 =</sup> NCAA Tournament | Taco Bell Arena (Boise, Idaho) 8 = NCAA Tournament | Philips Arena (Atlanta)



## 2017-18 Kentucky Men's Basketball Kentucky Combined Team Statistics (as of Mar 23, 2018) Postseason



| RECORD:        | OVERALL | HOME | AWAY | NEUTRAL |
|----------------|---------|------|------|---------|
| ALL GAMES      | 5-1     | 0-0  | 0-0  | 5-1     |
| CONFERENCE     | 0-0     | 0-0  | 0-0  | 0-0     |
| NON-CONFERENCE | 5-1     | 0-0  | 0-0  | 5-1     |

|    |                      |       |      |      | Total   |      | 3-Poir  | nt    | F-Thro  | W    |     | Rebou | nds |      |     |    |    |    |     |     |     |      |
|----|----------------------|-------|------|------|---------|------|---------|-------|---------|------|-----|-------|-----|------|-----|----|----|----|-----|-----|-----|------|
| ## | Player               | gp-gs | min  | avg  | fg-fga  | fg%  | 3fg-fga | 3fg%  | ft-fta  | ft%  | off | def   | tot | avg  | pf  | dq | а  | to | blk | stl | pts | avg  |
| 22 | Gilgeous-Alexander   | 6-6   | 227  | 37.8 | 38-73   | .521 | 6-14    | .429  | 42-50   | .840 | 8   | 26    | 34  | 5.7  | 13  | 0  | 38 | 15 | 0   | 12  | 124 | 20.7 |
| 05 | Knox, Kevin          | 6-6   | 197  | 32.8 | 34-77   | .442 | 7-24    | .292  | 15-19   | .789 | 4   | 31    | 35  | 5.8  | 15  | 0  | 10 | 17 | 3   | 3   | 90  | 15.0 |
| 25 | Washington, PJ       | 6-6   | 186  | 31.0 | 26-43   | .605 | 1-1     | 1.000 | 25-46   | .543 | 11  | 34    | 45  | 7.5  | 19  | 1  | 4  | 9  | 1   | 7   | 78  | 13.0 |
| 32 | Gabriel, Wenyen      | 6-0   | 165  | 27.5 | 19-35   | .543 | 14-23   | .609  | 9-10    | .900 | 12  | 22    | 34  | 5.7  | 20  | 1  | 1  | 3  | 8   | 6   | 61  | 10.2 |
| 03 | Diallo, Hamidou      | 6-6   | 137  | 22.8 | 19-33   | .576 | 3-7     | .429  | 7-12    | .583 | 5   | 14    | 19  | 3.2  | 15  | 1  | 6  | 4  | 5   | 3   | 48  | 8.0  |
| 00 | Green, Quade         | 6-0   | 149  | 24.8 | 10-31   | .323 | 3-15    | .200  | 5-6     | .833 | 1   | 3     | 4   | 0.7  | 10  | 0  | 17 | 7  | 0   | 0   | 28  | 4.7  |
| 01 | Killeya-Jones, Sacha | 6-0   | 96   | 16.0 | 7-14    | .500 | 0-0     | .000  | 5-7     | .714 | 4   | 12    | 16  | 2.7  | 14  | 0  | 0  | 5  | 4   | 0   | 19  | 3.2  |
| 04 | Richards, Nick       | 6-6   | 42   | 7.0  | 3-4     | .750 | 0-0     | .000  | 2-4     | .500 | 5   | 5     | 10  | 1.7  | 7   | 0  | 0  | 3  | 1   | 0   | 8   | 1.3  |
| 10 | David, Jonny         | 1-0   | 0    | 0.0  | 0-0     | .000 | 0-0     | .000  | 0-0     | .000 | 0   | 0     | 0   | 0.0  | 0   | 0  | 0  | 0  | 0   | 0   | 0   | 0.0  |
| 30 | Pulliam, Dillon      | 1-0   | 0    | 0.0  | 0-0     | .000 | 0-0     | .000  | 0-0     | .000 | 0   | 0     | 0   | 0.0  | 0   | 0  | 0  | 0  | 0   | 0   | 0   | 0.0  |
| 12 | Calipari, Brad       | 2-0   | 1    | 0.5  | 0-0     | .000 | 0-0     | .000  | 0-0     | .000 | 0   | 0     | 0   | 0.0  | 0   | 0  | 0  | 0  | 0   | 0   | 0   | 0.0  |
|    | Team                 |       |      |      |         |      |         |       |         |      | 4   | 13    | 17  |      |     |    |    |    |     |     |     |      |
|    | Total                | 6     | 1200 |      | 156-310 | .503 | 34-84   | .405  | 110-154 | .714 | 54  | 160   | 214 | 35.7 | 113 | 3  | 76 | 63 | 22  | 31  | 456 | 76.0 |
|    | Opponents            | 6     | 1200 |      | 129-355 | .363 | 51-160  | .319  | 84-117  | .718 | 80  | 114   | 194 | 32.3 | 129 | -  | 57 | 61 | 17  | 28  | 393 | 65.5 |

| TEAM STATISTICS        | UK      | OPP     |
|------------------------|---------|---------|
| SCORING                | 456     | 393     |
| Points per game        | 76.0    | 65.5    |
| Scoring margin         | +10.5   | -       |
| FIELD ĞOALŠ-ATT        | 156-310 | 129-355 |
| Field goal pct         | .503    | .363    |
| 3 POINT FG-ATT         | 34-84   | 51-160  |
| 3-point FG pct         | .405    | .319    |
| 3-pt FG made per game  | 5.7     | 8.5     |
| FREE THROWS-ATT        | 110-154 | 84-117  |
| Free throw pct         | .714    | .718    |
| F-Throws made per game | 18.3    | 14.0    |
| REBOUNDS               | 214     | 194     |
| Rebounds per game      | 35.7    | 32.3    |
| Rebounding margin      | +3.3    | -       |
| ASSISTS                | 76      | 57      |
| Assists per game       | 12.7    | 9.5     |
| TURNOVERS              | 63      | 61      |
| Turnovers per game     | 10.5    | 10.2    |
| Turnover margin        | -0.3    | -       |
| Assist/turnover ratio  | 1.2     | 0.9     |
| STEALS                 | 31      | 28      |
| Steals per game        | 5.2     | 4.7     |
| BLOCKS                 | 22      | 17      |
| Blocks per game        | 3.7     | 2.8     |
| ATTENDANCE             | 0       | 93041   |
| Home games-Avg/Game    | 0-0     | 0-0     |
| Neutral site-Avg/Game  | -       | 6-15507 |

| Score by Periods | 1st | 2nd | Totals |
|------------------|-----|-----|--------|
| Kentucky         | 209 | 247 | 456    |
| Opponents        | 172 | 221 | 393    |

|   | Date     | Opponent              |   | Score | Att.  |
|---|----------|-----------------------|---|-------|-------|
| 6 | 3/9/18   | vs Georgia            | W | 62-49 | 16364 |
| 6 | 3/10/18  | vs Alabama            | W | 86-63 | 18729 |
| 6 | 3/11/18  | vs #13/12 Tennessee   | W | 77-72 | 18973 |
| 7 | 03/15/18 | vs RV/RV Davidson     | W | 78-73 | 11673 |
| 7 | 03/17/18 | vs RV/RV Buffalo      | W | 95-75 | 11686 |
| 8 | 3/22/18  | vs RV/RV Kansas State | L | 58-61 | 15616 |

<sup>\* =</sup> Conference game

<sup>\* =</sup> Conference game

1 = Champions Classic | United Center (Chicago)

2 = Adolph Rupp Classic | Rupp Arena (Lexington, Ky.)

3 = Citi Hoops Classic | Madison Square Garden (New York)

4 = CBS Sports Classic | Smoothie King Center (New Orleans)

5 = Big 12/SEC Challenge | WVU Coliseum (Morgantown, W.Va.)

6 = SEC Tournament | Scottrade Center (St. Louis)

7 = NCAA Tournament | Philips Arena (Atlanta)

<sup>8 =</sup> NCAA Tournament | Philips Arena (Atlanta)



## 2017-18 Kentucky Men's Basketball Kentucky Combined Team Statistics (as of Mar 23, 2018) NCAA Tournament



| RECORD:        | OVERALL | HOME | AWAY | NEUTRAL |
|----------------|---------|------|------|---------|
| ALL GAMES      | 2-1     | 0-0  | 0-0  | 2-1     |
| CONFERENCE     | 0-0     | 0-0  | 0-0  | 0-0     |
| NON-CONFERENCE | 2-1     | 0-0  | 0-0  | 2-1     |

|    |                      |       |     |      | Total  |      | 3-Poi   | nt   | F-Thro | WC   |     | Rebou | nds |      |    |    |    |    |     |     |     |      |
|----|----------------------|-------|-----|------|--------|------|---------|------|--------|------|-----|-------|-----|------|----|----|----|----|-----|-----|-----|------|
| ## | Player               | gp-gs | min | avg  | fg-fga | fg%  | 3fg-fga | 3fg% | ft-fta | ft%  | off | def   | tot | avg  | pf | dq | а  | to | blk | stl | pts | avg  |
| 22 | Gilgeous-Alexander   | 3-3   | 115 | 38.3 | 17-35  | .486 | 2-4     | .500 | 25-29  | .862 | 5   | 14    | 19  | 6.3  | 7  | 0  | 18 | 10 | 0   | 7   | 61  | 20.3 |
| 05 | Knox, Kevin          | 3-3   | 101 | 33.7 | 17-36  | .472 | 1-9     | .111 | 11-13  | .846 | 0   | 17    | 17  | 5.7  | 9  | 0  | 5  | 9  | 1   | 1   | 46  | 15.3 |
| 25 | Washington, PJ       | 3-3   | 91  | 30.3 | 14-22  | .636 | 0-0     | .000 | 13-27  | .481 | 9   | 16    | 25  | 8.3  | 12 | 1  | 2  | 6  | 1   | 5   | 41  | 13.7 |
| 03 | Diallo, Hamidou      | 3-3   | 74  | 24.7 | 13-20  | .650 | 1-3     | .333 | 5-8    | .625 | 3   | 12    | 15  | 5.0  | 7  | 0  | 2  | 3  | 5   | 2   | 32  | 10.7 |
| 32 | Gabriel, Wenyen      | 3-0   | 85  | 28.3 | 6-17   | .353 | 3-8     | .375 | 5-6    | .833 | 7   | 13    | 20  | 6.7  | 9  | 0  | 0  | 1  | 3   | 2   | 20  | 6.7  |
| 00 | Green, Quade         | 3-0   | 64  | 21.3 | 6-17   | .353 | 3-9     | .333 | 1-2    | .500 | 0   | 3     | 3   | 1.0  | 6  | 0  | 6  | 6  | 0   | 0   | 16  | 5.3  |
| 01 | Killeya-Jones, Sacha | 3-0   | 49  | 16.3 | 3-7    | .429 | 0-0     | .000 | 4-5    | .800 | 2   | 5     | 7   | 2.3  | 6  | 0  | 0  | 2  | 0   | 0   | 10  | 3.3  |
| 04 | Richards, Nick       | 3-3   | 21  | 7.0  | 2-3    | .667 | 0-0     | .000 | 1-2    | .500 | 2   | 3     | 5   | 1.7  | 4  | 0  | 0  | 1  | 0   | 0   | 5   | 1.7  |
| 12 | Calipari, Brad       | 1-0   | 0   | 0.0  | 0-0    | .000 | 0-0     | .000 | 0-0    | .000 | 0   | 0     | 0   | 0.0  | 0  | 0  | 0  | 0  | 0   | 0   | 0   | 0.0  |
| 30 | Pulliam, Dillon      | 1-0   | 0   | 0.0  | 0-0    | .000 | 0-0     | .000 | 0-0    | .000 | 0   | 0     | 0   | 0.0  | 0  | 0  | 0  | 0  | 0   | 0   | 0   | 0.0  |
| 10 | David, Jonny         | 1-0   | 0   | 0.0  | 0-0    | .000 | 0-0     | .000 | 0-0    | .000 | 0   | 0     | 0   | 0.0  | 0  | 0  | 0  | 0  | 0   | 0   | 0   | 0.0  |
|    | Team                 |       |     |      |        |      |         |      |        |      | 2   | 3     | 5   |      |    |    |    |    |     |     |     |      |
|    | Total                | 3     | 600 |      | 78-157 | .497 | 10-33   | .303 | 65-92  | .707 | 30  | 86    | 116 | 38.7 | 60 | 1  | 33 | 38 | 10  | 17  | 231 | 77.0 |
|    | Opponents            | 3     | 600 |      | 69-182 | .379 | 27-86   | .314 | 44-61  | .721 | 33  | 54    | 87  | 29.0 | 73 | -  | 32 | 29 | 5   | 17  | 209 | 69.7 |

| TEAM STATISTICS        | UK     | OPP     |
|------------------------|--------|---------|
| SCORING                | 231    | 209     |
| Points per game        | 77.0   | 69.7    |
| Scoring margin         | +7.3   | -       |
| FIELD ĞOALŠ-ATT        | 78-157 | 69-182  |
| Field goal pct         | .497   | .379    |
| 3 POINT FG-ATT         | 10-33  | 27-86   |
| 3-point FG pct         | .303   | .314    |
| 3-pt FG made per game  | 3.3    | 9.0     |
| FREE THROWS-ATT        | 65-92  | 44-61   |
| Free throw pct         | .707   | .721    |
| F-Throws made per game | 21.7   | 14.7    |
| REBOUNDS               | 116    | 87      |
| Rebounds per game      | 38.7   | 29.0    |
| Rebounding margin      | +9.7   | -       |
| ASSISTS                | 33     | 32      |
| Assists per game       | 11.0   | 10.7    |
| TURNOVERS              | 38     | 29      |
| Turnovers per game     | 12.7   | 9.7     |
| Turnover margin        | -3.0   | -       |
| Assist/turnover ratio  | 0.9    | 1.1     |
| STEALS                 | 17     | 17      |
| Steals per game        | 5.7    | 5.7     |
| BLOCKS                 | 10     | 5       |
| Blocks per game        | 3.3    | 1.7     |
| ATTENDANCE             | 0      | 38975   |
| Home games-Avg/Game    | 0-0    | 0-0     |
| Neutral site-Avg/Game  | -      | 3-12992 |

| Score by Periods | 1st | 2nd | Totals |
|------------------|-----|-----|--------|
| Kentucky         | 114 | 117 | 231    |
| Opponents        | 99  | 110 | 209    |

|   | Date     | Opponent              |   | Score | Att.  |
|---|----------|-----------------------|---|-------|-------|
| 7 | 03/15/18 | vs RV/RV Davidson     | W | 78-73 | 11673 |
| 7 | 03/17/18 | vs RV/RV Buffalo      | W | 95-75 | 11686 |
| 8 | 3/22/18  | vs RV/RV Kansas State | L | 58-61 | 15616 |

<sup>\* =</sup> Conference game

1 = Champions Classic | United Center (Chicago)

2 = Adolph Rupp Classic | Rupp Arena (Lexington, Ky.)

3 = Citi Hoops Classic | Madison Square Garden (New York)

4 = CBS Sports Classic | Smoothie King Center (New Orleans)

5 = Big 12/SEC Challenge | WVU Coliseum (Morgantown, W.Va.)

6 = SEC Tournament | Scottrade Center (St. Louis)

7 = NCAA Tournament | Taco Bell Arena (Boise, Idaho)

8 = NCAA Tournament | Philips Arena (Atlanta)



## 2017-18 Kentucky Men's Basketball Kentucky Combined Team Statistics (as of Mar 17, 2018) SEC Tournament



| RECORD:        | OVERALL | HOME | AWAY | NEUTRAL |
|----------------|---------|------|------|---------|
| ALL GAMES      | 3-0     | 0-0  | 0-0  | 3-0     |
| CONFERENCE     | 0-0     | 0-0  | 0-0  | 0-0     |
| NON-CONFERENCE | 3-0     | 0-0  | 0-0  | 3-0     |

|    |                      |       |     |      | Tota   | l     | 3-Poi   | nt    | F-Thr  | OW    | ı   | Rebou | nds |      |    |    |    |    |     |     |     |      |
|----|----------------------|-------|-----|------|--------|-------|---------|-------|--------|-------|-----|-------|-----|------|----|----|----|----|-----|-----|-----|------|
| ## | Player               | gp-gs | min | avg  | fg-fga | fg%   | 3fg-fga | 3fg%  | ft-fta | ft%   | off | def   | tot | avg  | pf | dq | a  | to | blk | stl | pts | avg  |
| 22 | Gilgeous-Alexander   | 3-3   | 112 | 37.3 | 21-38  | .553  | 4-10    | .400  | 17-21  | .810  | 3   | 12    | 15  | 5.0  | 6  | 0  | 20 | 5  | 0   | 5   | 63  | 21.0 |
| 05 | Knox, Kevin          | 3-3   | 96  | 32.0 | 17-41  | .415  | 6-15    | .400  | 4-6    | .667  | 4   | 14    | 18  | 6.0  | 6  | 0  | 5  | 8  | 2   | 2   | 44  | 14.7 |
| 32 | Gabriel, Wenyen      | 3-0   | 80  | 26.7 | 13-18  | .722  | 11-15   | .733  | 4-4    | 1.000 | 5   | 9     | 14  | 4.7  | 11 | 1  | 1  | 2  | 5   | 4   | 41  | 13.7 |
| 25 | Washington, PJ       | 3-3   | 95  | 31.7 | 12-21  | .571  | 1-1     | 1.000 | 12-19  | .632  | 2   | 18    | 20  | 6.7  | 7  | 0  | 2  | 3  | 0   | 2   | 37  | 12.3 |
| 03 | Diallo, Hamidou      | 3-3   | 63  | 21.0 | 6-13   | .462  | 2-4     | .500  | 2-4    | .500  | 2   | 2     | 4   | 1.3  | 8  | 1  | 4  | 1  | 0   | 1   | 16  | 5.3  |
| 00 | Green, Quade         | 3-0   | 85  | 28.3 | 4-14   | .286  | 0-6     | .000  | 4-4    | 1.000 | 1   | 0     | 1   | 0.3  | 4  | 0  | 11 | 1  | 0   | 0   | 12  | 4.0  |
| 01 | Killeya-Jones, Sacha | 3-0   | 47  | 15.7 | 4-7    | .571  | 0-0     | .000  | 1-2    | .500  | 2   | 7     | 9   | 3.0  | 8  | 0  | 0  | 3  | 4   | 0   | 9   | 3.0  |
| 04 | Richards, Nick       | 3-3   | 21  | 7.0  | 1-1    | 1.000 | 0-0     | .000  | 1-2    | .500  | 3   | 2     | 5   | 1.7  | 3  | 0  | 0  | 2  | 1   | 0   | 3   | 1.0  |
| 12 | Calipari, Brad       | 1-0   | 1   | 1.0  | 0-0    | .000  | 0-0     | .000  | 0-0    | .000  | 0   | 0     | 0   | 0.0  | 0  | 0  | 0  | 0  | 0   | 0   | 0   | 0.0  |
|    | Team                 |       |     |      |        |       |         |       |        |       | 2   | 10    | 12  |      |    |    |    |    |     |     |     |      |
|    | Total                | 3     | 600 |      | 78-153 | .510  | 24-51   | .471  | 45-62  | .726  | 24  | 74    | 98  | 32.7 | 53 | 2  | 43 | 25 | 12  | 14  | 225 | 75.0 |
|    | Opponents            | 3     | 600 |      | 60-173 | .347  | 24-74   | .324  | 40-56  | .714  | 47  | 60    | 107 | 35.7 | 56 | -  | 25 | 32 | 12  | 11  | 184 | 61.3 |

| TEAM STATISTICS        | UK     | OPP     |
|------------------------|--------|---------|
| SCORING                | 225    | 184     |
| Points per game        | 75.0   | 61.3    |
| Scoring margin         | +13.7  | -       |
| FIELD ĞOALŠ-ATT        | 78-153 | 60-173  |
| Field goal pct         | .510   | .347    |
| 3 POINT FG-ATT         | 24-51  | 24-74   |
| 3-point FG pct         | .471   | .324    |
| 3-pt FG made per game  | 8.0    | 8.0     |
| FREE THROWS-ATT        | 45-62  | 40-56   |
| Free throw pct         | .726   | .714    |
| F-Throws made per game | 15.0   | 13.3    |
| REBOUNDS               | 98     | 107     |
| Rebounds per game      | 32.7   | 35.7    |
| Rebounding margin      | -3.0   | -       |
| ASSISTS                | 43     | 25      |
| Assists per game       | 14.3   | 8.3     |
| TURNOVERS              | 25     | 32      |
| Turnovers per game     | 8.3    | 10.7    |
| Turnover margin        | +2.3   | -       |
| Assist/turnover ratio  | 1.7    | 0.8     |
| STEALS                 | 14     | 11      |
| Steals per game        | 4.7    | 3.7     |
| BLOCKS                 | 12     | 12      |
| Blocks per game        | 4.0    | 4.0     |
| ATTENDANČE             | 0      | 54066   |
| Home games-Avg/Game    | 0-0    | 0-0     |
| Neutral site-Avg/Game  | -      | 3-18022 |

| Score by Periods | 1st | 2nd | Totals |
|------------------|-----|-----|--------|
| Kentucky         | 95  | 130 | 225    |
| Opponents        | 73  | 111 | 184    |

|   | Date    | Opponent            |   | Score | Att.  |
|---|---------|---------------------|---|-------|-------|
| 6 | 3/9/18  | vs Georgia          | W | 62-49 | 16364 |
| 6 | 3/10/18 | vs Alabama          | W | 86-63 | 18729 |
| 6 | 3/11/18 | vs #13/12 Tennessee | W | 77-72 | 18973 |

<sup>\* =</sup> Conference game

1 = Champions Classic | United Center (Chicago)

2 = Adolph Rupp Classic | Rupp Arena (Lexington, Ky.)

3 = Citi Hoops Classic | Madison Square Garden (New York)

4 = CBS Sports Classic | Smoothie King Center (New Orleans)

5 = Big 12/SEC Challenge | WVU Coliseum (Morgantown, W.Va.)

6 = SEC Tournament | Scottrade Center (St. Louis)

7 = NCAA Tournament | Taco Bell Arena (Boise, Idaho)



## 2017-18 Kentucky Men's Basketball Kentucky Combined Team Statistics (as of Mar 15, 2018) Conference games



| RECORD:        | OVERALL | HOME | AWAY | NEUTRAL |
|----------------|---------|------|------|---------|
| ALL GAMES      | 10-8    | 7-2  | 3-6  | 0-0     |
| CONFERENCE     | 10-8    | 7-2  | 3-6  | 0-0     |
| NON-CONFERENCE | 0-0     | 0-0  | 0-0  | 0-0     |

|    |                      |       |      |      | Total    |      | 3-Poir  | nt   | F-Thro  | W    |     | Rebou | ınds |      |     |    |     |     |     |     |      |      |
|----|----------------------|-------|------|------|----------|------|---------|------|---------|------|-----|-------|------|------|-----|----|-----|-----|-----|-----|------|------|
| ## | Player               | gp-gs | min  | avg  | fg-fga   | fg%  | 3fg-fga | 3fg% | ft-fta  | ft%  | off | def   | tot  | avg  | pf  | dq | а   | to  | blk | stl | pts  | avg  |
| 22 | Gilgeous-Alexander   | 18-15 | 650  | 36.1 | 95-206   | .461 | 10-25   | .400 | 72-89   | .809 | 16  | 56    | 72   | 4.0  | 27  | 0  | 96  | 53  | 14  | 22  | 272  | 15.1 |
| 05 | Knox, Kevin          | 18-18 | 566  | 31.4 | 88-205   | .429 | 27-79   | .342 | 68-85   | .800 | 15  | 74    | 89   | 4.9  | 39  | 0  | 19  | 33  | 2   | 15  | 271  | 15.1 |
| 25 | Washington, PJ       | 18-11 | 496  | 27.6 | 66-134   | .493 | 2-13    | .154 | 64-103  | .621 | 32  | 66    | 98   | 5.4  | 50  | 1  | 24  | 31  | 15  | 19  | 198  | 11.0 |
| 00 | Green, Quade         | 15-3  | 410  | 27.3 | 56-127   | .441 | 22-57   | .386 | 20-27   | .741 | 7   | 23    | 30   | 2.0  | 27  | 0  | 26  | 20  | 0   | 7   | 154  | 10.3 |
| 03 | Diallo, Hamidou      | 18-18 | 413  | 22.9 | 42-121   | .347 | 10-36   | .278 | 32-55   | .582 | 14  | 42    | 56   | 3.1  | 46  | 3  | 14  | 24  | 6   | 10  | 126  | 7.0  |
| 02 | Vanderbilt, Jarred   | 13-0  | 227  | 17.5 | 29-63    | .460 | 0-1     | .000 | 23-36   | .639 | 39  | 60    | 99   | 7.6  | 36  | 1  | 12  | 14  | 11  | 6   | 81   | 6.2  |
| 32 | Gabriel, Wenyen      | 18-7  | 398  | 22.1 | 39-95    | .411 | 17-54   | .315 | 9-19    | .474 | 25  | 61    | 86   | 4.8  | 62  | 3  | 7   | 25  | 11  | 13  | 104  | 5.8  |
| 04 | Richards, Nick       | 18-18 | 257  | 14.3 | 26-43    | .605 | 0-0     | .000 | 22-31   | .710 | 20  | 47    | 67   | 3.7  | 36  | 1  | 2   | 10  | 12  | 2   | 74   | 4.1  |
| 01 | Killeya-Jones, Sacha | 16-0  | 190  | 11.9 | 16-24    | .667 | 0-1     | .000 | 8-16    | .500 | 18  | 22    | 40   | 2.5  | 33  | 0  | 4   | 12  | 5   | 2   | 40   | 2.5  |
| 12 | Calipari, Brad       | 5-0   | 11   | 2.2  | 1-4      | .250 | 1-4     | .250 | 0-0     | .000 | 0   | 1     | 1    | 0.2  | 0   | 0  | 0   | 1   | 0   | 0   | 3    | 0.6  |
| 14 | Wynyard, Tai         | 1-0   | 7    | 7.0  | 0-1      | .000 | 0-0     | .000 | 0-0     | .000 | 1   | 0     | 1    | 1.0  | 1   | 0  | 0   | 0   | 0   | 1   | 0    | 0.0  |
| 10 | David, Jonny         | 1-0   | 0    | 0.0  | 0-0      | .000 | 0-0     | .000 | 0-0     | .000 | 0   | 0     | 0    | 0.0  | 0   | 0  | 0   | 0   | 0   | 0   | 0    | 0.0  |
|    | Team                 |       |      |      |          |      |         |      |         |      | 29  | 16    | 45   |      |     |    |     | 3   |     |     |      |      |
|    | Total                | 18    | 3625 |      | 458-1023 | .448 | 89-270  | .330 | 318-461 | .690 | 216 | 468   | 684  | 38.0 | 357 | 9  | 204 | 226 | 76  | 97  | 1323 | 73.5 |
|    | Opponents            | 18    | 3625 |      | 447-1064 | .420 | 127-449 | .283 | 273-395 | .691 | 201 | 410   | 611  | 33.9 | 372 | -  | 242 | 204 | 73  | 97  | 1294 | 71.9 |

| TEAM STATISTICS        | UK       | OPP      |
|------------------------|----------|----------|
| SCORING                | 1323     | 1294     |
| Points per game        | 73.5     | 71.9     |
| Scoring margin         | +1.6     | -        |
| FIELD GOALS-ATT        | 458-1023 | 447-1064 |
| Field goal pct         | .448     | .420     |
| 3 POINT FG-ATT         | 89-270   | 127-449  |
| 3-point FG pct         | .330     | .283     |
| 3-pt FG made per game  | 4.9      | 7.1      |
| FREE THROWS-ATT        | 318-461  | 273-395  |
| Free throw pct         | .690     | .691     |
| F-Throws made per game | 17.7     | 15.2     |
| REBOUNDS               | 684      | 611      |
| Rebounds per game      | 38.0     | 33.9     |
| Rebounding margin      | +4.1     | -        |
| ASSISTS                | 204      | 242      |
| Assists per game       | 11.3     | 13.4     |
| TURNOVERS              | 226      | 204      |
| Turnovers per game     | 12.6     | 11.3     |
| Turnover margin        | -1.2     | -        |
| Assist/turnover ratio  | 0.9      | 1.2      |
| STEALS                 | 97       | 97       |
| Steals per game        | 5.4      | 5.4      |
| BLOCKS                 | 76       | 73       |
| Blocks per game        | 4.2      | 4.1      |
| ATTENDANCE             | 203349   | 129270   |
| Home games-Avg/Game    | 9-22594  | 9-14363  |
| Neutral site-Avg/Game  | -        | 0-0      |
|                        |          |          |

| Score by Periods | 1st | 2nd | OT | Totals |
|------------------|-----|-----|----|--------|
| Kentucky         | 616 | 695 | 12 | 1323   |
| Opponents        | 609 | 675 | 10 | 1294   |

|   | Date     | Opponent            |     | Score | Att.  |
|---|----------|---------------------|-----|-------|-------|
| × | 12/31/17 | GEORGIA             | W   | 66-61 | 22862 |
| * | 1/3/18   | at LSU              | W   | 74-71 | 11952 |
| * | 1/6/18   | at #23/22 Tennessee | L   | 65-76 | 21678 |
| * | 1/9/18   | RV/RV TEXAS A&M     | W   | 74-73 | 22643 |
| * | 1/13/18  | at Vanderbilt       | W   | 74-67 | 13389 |
| * | 1/16/18  | at South Carolina   | L   | 68-76 | 16210 |
| * | 1/20/18  | FLORIDA             | L   | 64-66 | 24394 |
| * | 1/23/18  | MISSISSIPPI STATE   | W   | 78-65 | 20609 |
| * | 1/30/18  | VANDERBILT          | Wot | 83-81 | 21143 |
| * | 2/3/18   | at Mizzou           | L   | 60-69 | 15061 |
| * | 2/6/18   | #15/14 TENNESSEE    | L   | 59-61 | 23332 |
| * | 02/10/18 | at Texas A&M        | L   | 74-85 | 13263 |
| * | 02/14/18 | at #10/11 Auburn    | L   | 66-76 | 9121  |
| * | 2/17/18  | RV/RV ALABAMA       | W   | 81-71 | 23220 |
| * | 02/20/18 | at RV/RV Arkansas   | W   | 87-72 | 18038 |
| * | 02/24/18 | RV/NR MIZZOU        | W   | 87-66 | 23038 |
| * | 02/28/18 | OLE MISS            | W   | 96-78 | 22108 |
| * | 3/3/18   | at RV/RV Florida    | L   | 67-80 | 10558 |

<sup>\* =</sup> Conference game

<sup>1 =</sup> Conference game
1 = Champions Classic | United Center (Chicago)
2 = Adolph Rupp Classic | Rupp Arena (Lexington, Ky.)
3 = Citi Hoops Classic | Madison Square Garden (New York)
4 = CBS Sports Classic | Smoothie King Center (New Orleans)
5 = Big 12/SEC Challenge | WVU Coliseum (Morgantown, W.Va.)
6 = SEC Tournament | Scottrade Center (St. Louis)
7 = NCAA Tournament | Taco Ball Arena (Roise Idaho)

<sup>7 =</sup> NCAA Tournament | Taco Bell Arena (Boise, Idaho)



## 2017-18 Kentucky Men's Basketball Kentucky Category Leaders (as of Mar 23, 2018) All games



| Points                 | G        | Pts | Pts/G        | Scoring Average      | G        | Pts  | Avg/G  |
|------------------------|----------|-----|--------------|----------------------|----------|------|--------|
| Knox, Kevin            | 37       | 576 | 15.6         | Knox, Kevin          | 37       | 576  | 15.6   |
| Gilgeous-Alexander     | 37       | 532 | 14.4         | Gilgeous-Alexander   | 37       | 532  | 14.4   |
| Washington, PJ         | 37       | 401 | 10.8         | Washington, PJ       | 37       | 401  | 10.8   |
| Diallo, Hamidou        | 37       | 371 | 10.0         | Diallo, Hamidou      | 37       | 371  | 10.0   |
| Green, Quade           | 34       | 315 | 9.3          | Green, Quade         | 34       | 315  | 9.3    |
| Gabriel, Wenyen        | 37       | 251 | 6.8          | Gabriel, Wenyen      | 37       | 251  | 6.8    |
| Richards, Nick         | 37       | 189 | 5.1          | Vanderbilt, Jarred   | 14       | 82   | 5.9    |
| Killeya-Jones, Sacha   | 34       | 112 | 3.3          | Richards, Nick       | 37       | 189  | 5.1    |
| Vanderbilt, Jarred     | 14       | 82  | 5.9          | Killeya-Jones, Sacha | 34       | 112  | 3.3    |
| Wynyard, Tai           | 8        | 8   | 1.0          | Wynyard, Tai         | 8        | 8    | 1.0    |
| Calipari, Brad         | 12       | 3   | 0.3          | Calipari, Brad       | 12       | 3    | 0.3    |
| '                      |          |     |              | Pulliam, Dillon      | 5        | 0    | 0.0    |
|                        |          |     |              | David, Jonny         | 6        | 0    | 0.0    |
| FG Percentage          | FG       | Att | Pct          | Field Goal Attempts  | G        | Att  | Att/G  |
| Richards, Nick         | 69       | 112 | .616         | Knox, Kevin          | 37       | 440  | 11.9   |
| Killeya-Jones, Sacha   | 45       | 77  | .584         | Gilgeous-Alexander   | 37       | 377  | 10.2   |
| Washington, PJ         | 135      | 260 | .519         | Diallo, Hamidou      | 37       | 313  | 8.5    |
| Gilgeous-Alexander     | 183      | 377 | .485         | Washington, PJ       | 37       | 260  | 7.0    |
| Green, Quade           | 116      | 257 | .451         | Green, Quade         | 34       | 257  | 7.6    |
| Knox, Kevin            | 196      | 440 | .445         | 2.23, 2.22.3         |          |      |        |
| Gabriel, Wenyen        | 87       | 197 | .442         | Field Goals Made     | G        | Made | Made/G |
| Wynyard, Tai           | 3        | 7   | .429         | Knox, Kevin          | 37       | 196  | 5.3    |
| Diallo, Hamidou        | 134      | 313 | .428         | Gilgeous-Alexander   | 37       | 183  | 4.9    |
| Vanderbilt, Jarred     | 29       | 68  | .426         | Washington, PJ       | 37       | 135  | 3.6    |
| Calipari, Brad         | 1        | 7   | .143         | Diallo, Hamidou      | 37       | 134  | 3.6    |
| Calipan, Diau          | '        | ,   | .143         | Green, Quade         | 34       | 116  | 3.4    |
| 3-Point Percentage     | 3FG      | Att | Pct          | 3-Point FG Attempts  | G        | Att  | Att/G  |
| Gilgeous-Alexander     | 23       | 57  | .404         | Knox, Kevin          | 37       | 167  | 4.5    |
| Gabriel, Wenyen        | 42       | 106 | .396         | Green, Quade         | 34       | 109  | 3.2    |
| Green, Quade           | 41       | 109 | .376         | Gabriel, Wenyen      | 37       | 106  | 2.9    |
| Knox, Kevin            | 57       | 167 | .341         | Diallo, Hamidou      | 37       | 77   | 2.1    |
| Diallo, Hamidou        | 26       | 77  | .338         | Gilgeous-Alexander   | 37       | 57   | 1.5    |
| Washington, PJ         | 5        | 21  | .238         | g                    | •        | -    |        |
| Calipari, Brad         | 1        | 7   | .143         | 3-Point FG Made      | G        | Made | Made/G |
| Vanderbilt, Jarred     | 0        | 1   | .000         | Knox, Kevin          | 37       | 57   | 1.5    |
| Killeya-Jones, Sacha   | 0        | 1   | .000         | Gabriel, Wenyen      | 37       | 42   | 1.1    |
| Kilicya-Jorics, Jacila | O        | '   | .000         | Green, Quade         | 34       | 41   | 1.2    |
|                        |          |     |              | Diallo, Hamidou      | 37       | 26   | 0.7    |
|                        |          |     |              | Gilgeous-Alexander   | 37       | 23   | 0.6    |
| Free Throw Percent     | FG       | Att | Pct          | Free Throw Attempts  | G        | Att  | Att/G  |
| Wynyard, Tai           | 2        | 2   | 1.000        | Washington, PJ       | 37       | 208  | 5.6    |
| Gilgeous-Alexander     | 143      | 175 | .817         | Gilgeous-Alexander   | 37       | 175  | 4.7    |
| Green, Quade           | 42       | 52  | .808         | Knox, Kevin          | 37       | 164  | 4.4    |
| Knox, Kevin            | 127      | 164 | .774         | Diallo, Hamidou      | 37       | 125  | 3.4    |
| Richards, Nick         | 51       | 71  | .718         | Richards, Nick       | 37       | 71   | 1.9    |
| Vanderbilt, Jarred     | 24       | 38  | .632         | radial do, I viola   | 37       | , ,  | 1.7    |
| Gabriel, Wenyen        | 35       | 56  | .625         | Free Throws Made     | G        | Made | Made/G |
| Diallo, Hamidou        | 33<br>77 | 125 | .625<br>.616 | Gilgeous-Alexander   | 37       | 143  | 3.9    |
| Washington, PJ         |          | 208 | .606         | •                    |          | 143  |        |
| •                      | 126      |     |              | Knox, Kevin          | 37<br>27 |      | 3.4    |
| Killeya-Jones, Sacha   | 22       | 39  | .564         | Washington, PJ       | 37       | 126  | 3.4    |
|                        |          |     |              | Diallo, Hamidou      | 37       | 77   | 2.1    |
|                        |          |     |              | Richards, Nick       | 37       | 51   | 1.4    |



## 2017-18 Kentucky Men's Basketball Kentucky Category Leaders (as of Mar 23, 2018) All games



| Rebounds             | G  | Reb | Reb/G | Assists              | G  | No.  | Ast/G |
|----------------------|----|-----|-------|----------------------|----|------|-------|
| Washington, PJ       | 37 | 211 | 5.7   | Gilgeous-Alexander   | 37 | 189  | 5.1   |
| Knox, Kevin          | 37 | 200 | 5.4   | Green, Quade         | 34 | 91   | 2.7   |
| Gabriel, Wenyen      | 37 | 198 | 5.4   | Washington, PJ       | 37 | 57   | 1.5   |
| Richards, Nick       | 37 | 163 | 4.4   | Knox, Kevin          | 37 | 53   | 1.4   |
| Gilgeous-Alexander   | 37 | 153 | 4.1   | Diallo, Hamidou      | 37 | 46   | 1.2   |
| Rebound Average      | G  | Reb | Avg/G | Steals               | G  | No.  | StI/G |
| Vanderbilt, Jarred   | 14 | 110 | 7.9   | Gilgeous-Alexander   | 37 | 61   | 1.6   |
| Washington, PJ       | 37 | 211 | 5.7   | Knox, Kevin          | 37 | 31   | 8.0   |
| Knox, Kevin          | 37 | 200 | 5.4   | Gabriel, Wenyen      | 37 | 30   | 8.0   |
| Gabriel, Wenyen      | 37 | 198 | 5.4   | Washington, PJ       | 37 | 28   | 0.8   |
| Richards, Nick       | 37 | 163 | 4.4   | Diallo, Hamidou      | 37 | 28   | 0.8   |
| Offensive Rebounds   | G  | No. | Avg/G | Blocked Shots        | G  | No.  | Blk/G |
| Washington, PJ       | 37 | 67  | 1.8   | Gabriel, Wenyen      | 37 | 40   | 1.1   |
| Gabriel, Wenyen      | 37 | 65  | 1.8   | Richards, Nick       | 37 | 33   | 0.9   |
| Richards, Nick       | 37 | 55  | 1.5   | Washington, PJ       | 37 | 31   | 0.8   |
| Vanderbilt, Jarred   | 14 | 46  | 3.3   | Killeya-Jones, Sacha | 34 | 19   | 0.6   |
| Killeya-Jones, Sacha | 34 | 43  | 1.3   | Gilgeous-Alexander   | 37 | 18   | 0.5   |
| Defensive Rebounds   | G  | No. | Avg/G | Minutes              | G  | No.  | Min/G |
| Knox, Kevin          | 37 | 167 | 4.5   | Gilgeous-Alexander   | 37 | 1248 | 33.7  |
| Washington, PJ       | 37 | 144 | 3.9   | Knox, Kevin          | 37 | 1198 | 32.4  |
| Gabriel, Wenyen      | 37 | 133 | 3.6   | Washington, PJ       | 37 | 1012 | 27.4  |
| Gilgeous-Alexander   | 37 | 120 | 3.2   | Diallo, Hamidou      | 37 | 918  | 24.8  |
| Richards, Nick       | 37 | 108 | 2.9   | Green, Quade         | 34 | 869  | 25.6  |
| Fouls                | G  | No. | Per/G | Turnovers            | G  | No.  | TO/G  |
| Gabriel, Wenyen      | 37 | 113 | 3.1   | Gilgeous-Alexander   | 37 | 100  | 2.7   |
| Washington, PJ       | 37 | 100 | 2.7   | Knox, Kevin          | 37 | 85   | 2.3   |
| Diallo, Hamidou      | 37 | 96  | 2.6   | Washington, PJ       | 37 | 71   | 1.9   |
| Knox, Kevin          | 37 | 82  | 2.2   | Green, Quade         | 34 | 55   | 1.6   |
| Richards, Nick       | 37 | 76  | 2.1   | Diallo, Hamidou      | 37 | 51   | 1.4   |
| Foulouts             | G  | No. |       |                      |    |      |       |
| Diallo, Hamidou      | 37 | 4   |       |                      |    |      |       |
| Washington, PJ       | 37 | 4   |       |                      |    |      |       |
| Gabriel, Wenyen      | 37 | 4   |       |                      |    |      |       |
| Vanderbilt, Jarred   | 14 | 1   |       |                      |    |      |       |
| Knox, Kevin          | 37 | 1   |       |                      |    |      |       |
| Richards, Nick       | 37 | 1   |       |                      |    |      |       |



## 2017-18 Kentucky Men's Basketball Kentucky Overall/Conference Statistics (as of Mar 23, 2018) All games



| Г                      |           |               |                | Overall             | Statistics |                   |     |      |              |                       |       |      | Confo   | ronco   | Statistics |        |     |     |        |
|------------------------|-----------|---------------|----------------|---------------------|------------|-------------------|-----|------|--------------|-----------------------|-------|------|---------|---------|------------|--------|-----|-----|--------|
| SUMMARY                | gp-gs n   | nin/a         | fg% 3fc        |                     |            | a/q               | stl | blk  | pts/q        | qp-qs                 | min/a | fg%  | 3fg%    | ft%     | r/g        | a/q    | stl | blk | pts/g  |
|                        |           |               | .445 .3        |                     |            | 1.4               | 31  | 10   | 15.6         | <u>9p-gs</u><br>18-18 | 31.4  | .429 | .342    | .800    | 4.9        | 1.1    | 15  | 2   | 15.1   |
|                        | 37-24     |               |                | 04 .81              |            | 5.1               | 61  | 18   | 14.4         | 18-15                 | 36.1  | .461 | .400    | .809    | 4.0        | 5.3    | 22  | 14  | 15.1   |
| 3                      |           |               |                | 38 .60              |            | 1.5               | 28  | 31   | 10.8         | 18-11                 | 27.6  | .493 | .154    | .621    | 5.4        | 1.3    | 19  | 15  | 11.0   |
| J ,                    |           |               |                | 38 .61              |            | 1.2               | 28  | 13   | 10.0         | 18-18                 | 22.9  | .347 | .278    | .582    | 3.1        | 0.8    | 10  | 6   | 7.0    |
| •                      |           |               |                | 76 .80              |            | 2.7               | 11  | 0    | 9.3          | 15-3                  | 27.3  | .441 | .386    | .741    | 2.0        | 1.7    | 7   | 0   | 10.3   |
| Gabriel, Wenyen        |           |               |                | 96 .62              |            | 0.6               | 30  | 40   | 6.8          | 18-7                  | 22.1  | .411 | .315    | .474    | 4.8        | 0.4    | 13  | 11  | 5.8    |
| Vanderbilt, Jarred     | 14-0      |               |                | 00 .62<br>00 .63    |            | 1.0               | 6   | 11   | 5.9          | 13-0                  | 17.5  | .460 | .000    | .639    | 7.6        | 0.4    | 6   | 11  | 6.2    |
| ·                      | 37-37     |               |                | 00 .71              |            | 0.2               | 3   | 33   | 5.1          | 18-18                 | 14.3  | .605 | .000    | .710    | 3.7        | 0.7    | 2   | 12  | 4.1    |
| Killeya-Jones, Sacha   | 34-0      |               |                | 00 .71              |            | 0.2               | 7   | 19   | 3.3          | 16-10                 | 11.9  | .667 | .000    | .500    | 2.5        | 0.1    | 2   | 5   | 2.5    |
| Wynyard, Tai           | 8-0       |               |                | 00 1.00             |            | 0.2               | 3   | 17   | 1.0          | 1-0                   | 7.0   | .000 | .000    | .000    | 1.0        | 0.0    | 1   | 0   | 0.0    |
| Calipari, Brad         | 12-0      |               |                | 43 .00              |            | 0.0               | 0   | 0    | 0.3          | 5-0                   | 2.2   | .250 | .250    | .000    | 0.2        | 0.0    | 0   | 0   | 0.6    |
| Pulliam, Dillon        | 5-0       |               | .000 .0        |                     |            | 0.1               | 0   | 0    | 0.0          | 3-0                   | 2.2   | .230 | .230    | .000    | 0.2        | 0.0    | U   | U   | 0.0    |
|                        |           |               |                |                     |            |                   | 0   | 0    | 0.0          | 1.0                   | 0.0   | 000  | .000    | .000    | 0.0        | 0.0    | 0   | 0   | 0.0    |
| David, Jonny<br>Totals | 6-0<br>37 |               |                |                     |            | 0.0               | 208 | 176  |              | 1-0<br>18             | 0.0   | .000 | .330    |         | 38.0       | 0.0    | 97  | 76  | 73.5   |
| Totals                 |           |               |                |                     |            | 13.2              |     |      | 76.8<br>70.2 |                       |       |      |         | .690    | 33.9       | 13.4   |     | 73  | 71.9   |
| Opponent               | 37        |               | .404 .3        | 01 .69              | 2 33.5     | 12.8              | 212 | 134  | 70.2         | 18                    |       | .420 | .283    | .691    | 33.9       | 13.4   | 97  | /3  | /1.9   |
|                        |           |               |                | Overall             | Statistics |                   |     |      |              |                       |       |      | Confe   | rence S | Statistics |        |     |     |        |
| SCORING                | fg-fga    | fg%           | 6 3fg-f        | ga 3fg <sup>o</sup> | 6 ft-f     | a ft <sup>o</sup> | %   | pts  | pts/g        | fg-fga                | f     | g% : | 3fg-fga | 3fg%    | ft-fta     | a ft%  | р   | ts  | pts/g  |
| Knox, Kevin            | 196-440   | .445          | 5 57-1         |                     |            | 4 .77             | '4  | 576  | 15.6         | 88-205                |       | 129  | 27-79   | .342    | 68-8       | .800   | 2   | 71  | 15.1   |
| Gilgeous-Alexander     | 183-377   | .485          | 5 23-          | 57 .40              | 4 143-17   | 5 .81             | 7   | 532  | 14.4         | 95-206                | 4. (  | 161  | 10-25   | .400    | 72-89      | .809   | 2   | 72  | 15.1   |
| Washington, PJ         | 135-260   | .519          | 9 5-           | 21 .23              | 8 126-20   | .60               | 16  | 401  | 10.8         | 66-134                | ٠. ا  | 193  | 2-13    | .154    | 64-103     | .621   | 10  | 98  | 11.0   |
| Diallo, Hamidou        | 134-313   | .428          | 3 26-          | 77 .33              | 8 77-12    | .61               | 6   | 371  | 10.0         | 42-121                | .,    | 347  | 10-36   | .278    | 32-5       | .582   | 1.  | 26  | 7.0    |
| Green, Quade           | 116-257   | .451          | 1 41-1         | 09 .37              | 6 42-5     | 2 .80             | 18  | 315  | 9.3          | 56-127                | ٠     | 141  | 22-57   | .386    | 20-2       | 7 .741 | 1!  | 54  | 10.3   |
| Gabriel, Wenyen        | 87-197    | .442          | 2 42-1         | 06 .39              | 6 35-5     | 6 .62             | .5  | 251  | 6.8          | 39-95                 | .4    | 111  | 17-54   | .315    | 9-19       | .474   | 10  | 04  | 5.8    |
| Vanderbilt, Jarred     | 29-68     | .426          | 5 (            | -1 .00              | 0 24-3     | 8 .63             | 2   | 82   | 5.9          | 29-63                 | .4    | 160  | 0-1     | .000    | 23-36      | .639   |     | 81  | 6.2    |
| Richards, Nick         | 69-112    | .616          | 5 (            | -0 .00              | 0 51-7     | 1 .71             | 8   | 189  | 5.1          | 26-43                 | .(    | 505  | 0-0     | .000    | 22-3       | .710   |     | 74  | 4.1    |
| Killeya-Jones, Sacha   | 45-77     | .584          | 1 (            | -1 .00              | 0 22-3     | 9 .56             | 4   | 112  | 3.3          | 16-24                 | .(    | 667  | 0-1     | .000    | 8-16       |        |     | 40  | 2.5    |
| Wynyard, Tai           | 3-7       | .429          | 9 (            | -0 .00              | 0 2        | 2 1.00            |     | 8    | 1.0          | 0-1                   | .(    | 000  | 0-0     | .000    | 0-0        | .000   |     | 0   | 0.0    |
| Calipari, Brad         | 1-7       | .143          | 3 1            | -7 .14              | 3 0        | .00               | 0   | 3    | 0.3          | 1-4                   |       | 250  | 1-4     | .250    | 0-0        | .000   |     | 3   | 0.6    |
| Pulliam, Dillon        | 0-0       | .000          | ) (            | -0 .00              | 0 0        | .00               | 0   | 0    | 0.0          |                       |       |      |         |         |            |        |     |     |        |
| David, Jonny           | 0-0       | .000          |                | -0 .00              |            |                   |     | 0    | 0.0          | 0-0                   | .(    | 000  | 0-0     | .000    | 0-0        | .000   |     | 0   | 0.0    |
|                        | 998-2115  |               |                |                     |            |                   |     | 840  | 76.8         | 458-102               |       |      | 89-270  | .330    | 318-46     |        |     | 23  | 73.5   |
|                        | 905-2242  |               |                |                     |            |                   |     | 599  | 70.2         | 447-106               |       |      | 27-449  | .283    | 273-39     |        | 129 |     | 71.9   |
|                        |           |               |                |                     |            |                   |     |      |              |                       |       |      |         |         |            |        |     |     |        |
|                        |           |               |                | Overall             | Statistics |                   |     |      |              |                       |       |      | Confe   | rence S | Statistics |        |     |     |        |
| TOTALS                 | o-reb     | d-reb         | total          | pf                  | fo a       |                   |     | a/to | hi pts       | o-reb                 | d-reb | tota |         |         | a          | to     | a/  | to  | hi pts |
| Knox, Kevin            | 33        | 167           | 200            | 82                  | 1 53       |                   |     | 0.6  | 34           | 15                    | 74    | 89   |         | C       |            | 33     |     | ).6 | 23     |
| Gilgeous-Alexander     | 33        | 120           | 153            | 62                  | 0 189      | 100               |     | 1.9  | 30           | 16                    | 56    | 72   |         | C       |            | 53     | 1   | .8  | 30     |
| Washington, PJ         | 67        | 144           |                | 100                 | 4 57       | 71                |     | 8.0  | 22           | 32                    | 66    |      |         |         |            | 31     | 0   | 8.0 | 22     |
| Diallo, Hamidou        | 33        | 102           | 135            | 96                  | 4 46       | 51                |     | 0.9  | 23           | 14                    | 42    | 56   | 46      | 3       |            | 24     | 0   | ).6 | 18     |
| Green, Quade           | 13        | 47            | 60             | 55                  | 0 91       | 55                |     | 1.7  | 21           | 7                     | 23    | 30   |         | C       |            | 20     |     | .3  | 18     |
| Gabriel, Wenyen        | 65        | 133           |                | 113                 | 4 21       |                   |     | 0.5  | 23           | 25                    | 61    | 86   |         |         |            | 25     |     | ).3 | 15     |
| Vanderbilt, Jarred     | 46        | 64            | 110            | 37                  | 1 14       | 15                |     | 0.9  | 11           | 39                    | 60    | 99   | 36      | 1       | 12         | 14     | 0   | ).9 | 11     |
| Richards, Nick         | 55        | 108           | 163            | 76                  | 1 9        | 26                |     | 0.3  | 25           | 20                    | 47    | 67   | 36      | 1       | 2          | 10     | 0   | ).2 | 12     |
| Killeya-Jones, Sacha   | 43        | 56            | 99             | 72                  | 0 8        | 23                |     | 0.3  | 9            | 18                    | 22    | 40   | 33      | C       | ) 4        | 12     | 0   | ).3 | 7      |
| Wynyard, Tai           | 6         | 8             | 14             | 8                   | 0 0        | 3                 |     | 0.0  | 4            | 1                     | 0     | 1    | 1       | C       | 0          | 0      | 0   | 0.0 | 0      |
| Colinari Drad          |           |               |                | _                   |            | 2                 |     | 0.5  | 3            | 0                     | 1     | 1    | 0       | C       | 0          | 1      | 0   | 0.0 | 3      |
| Calipari, Brad         | 0         | 2             | 2              | 0                   | 0 1        |                   |     | 0.5  | J            | U                     |       |      |         | U       | , ,        | - 1    | U   | 1.0 | -      |
| Pulliam, Dillon        | 0         | 2             | 2<br>0         | 0                   | 0 0        |                   |     | 0.0  | 0            | U                     |       |      | · · ·   | C       | 0          | 1      | U   | 1.0 | -      |
|                        |           | 0             | 0<br>0         |                     | 0 0        | 0                 |     |      |              | 0                     | 0     | (    | ) 0     | C       | 0          | 0      |     | ).0 | 0      |
| Pulliam, Dillon        | 0         | 0<br>0<br>987 | 0<br>0<br>1428 | 0                   | 0 0        | 0<br>2<br>481     |     | 0.0  | 0            |                       |       | (    | 0 0     | 9       | 0          |        | 0   |     |        |



#### 2017-18 Kentucky Men's Basketball Kentucky Team Game-by-Game (as of Mar 23, 2018) All games



#### TEAM STATISTICS

|                       |          |        |     | Total    |      | 3-Point | ers  | Free thre | ows  |     | Rebou | ınds |      |     |     |     |     |     |      |      |
|-----------------------|----------|--------|-----|----------|------|---------|------|-----------|------|-----|-------|------|------|-----|-----|-----|-----|-----|------|------|
| Opponent              | Date     | Score  |     | fg-fga   | pct  | 3fg-fga | pct  | ft-fta    | pct  | off | def   | tot  | avg  | pf  | а   | t/o | blk | stl | pts  | avg  |
| UTAH VALLEY           | 11/10/17 | 73-63  | W   | 26-66    | .394 | 5-15    | .333 | 16-23     | .696 | 18  | 20    | 38   | 38.0 | 18  | 17  | 14  | 8   | 11  | 73   | 73.0 |
| VERMONT               | 11/12/17 | 73-69  | W   | 26-56    | .464 | 3-9     | .333 | 18-23     | .783 | 8   | 28    | 36   | 37.0 | 17  | 15  | 10  | 4   | 3   | 73   | 73.0 |
| vs #4/3 Kansas        | 11/14/17 | 61-65  | L   | 23-55    | .418 | 3-13    | .231 | 12-18     | .667 | 10  | 29    | 39   | 37.7 | 20  | 14  | 18  | 10  | 7   | 61   | 69.0 |
| ETSU                  | 11/17/17 | 78-61  | W   | 33-58    | .569 | 9-16    | .563 | 3-15      | .200 | 13  | 27    | 40   | 38.2 | 20  | 17  | 22  | 8   | 6   | 78   | 71.2 |
| TROY                  | 11/20/17 | 70-62  | W   | 26-59    | .441 | 3-9     | .333 | 15-23     | .652 | 15  | 38    | 53   | 41.2 | 16  | 13  | 16  | 2   | 3   | 70   | 71.0 |
| FORT WAYNE            | 11/22/17 | 86-67  | W   | 33-55    | .600 | 5-11    | .455 | 15-24     | .625 | 12  | 32    | 44   | 41.7 | 18  | 17  | 16  | 3   | 6   | 86   | 73.5 |
| UIC                   | 11/26/17 | 107-73 | W   | 42-63    | .667 | 4-12    | .333 | 19-28     | .679 | 10  | 27    | 37   | 41.0 | 19  | 22  | 15  | 7   | 6   | 107  | 78.3 |
| HARVARD               | 12/2/17  | 79-70  | W   | 26-56    | .464 | 2-14    | .143 | 25-30     | .833 | 8   | 29    | 37   | 40.5 | 15  | 13  | 10  | 9   | 9   | 79   | 78.4 |
| vs Monmouth           | 12/9/17  | 93-76  | W   | 31-58    | .534 | 7-19    | .368 | 24-32     | .750 | 14  | 30    | 44   | 40.9 | 18  | 20  | 19  | 8   | 7   | 93   | 80.0 |
| RV/RV VIRGINIA TECH   | 12/16/17 | 93-86  | W   | 33-68    | .485 | 11-22   | .500 | 16-24     | .667 | 14  | 19    | 33   | 40.1 | 16  | 18  | 11  | 4   | 8   | 93   | 81.3 |
| vs UCLA               | 12/23/17 | 75-83  | L   | 29-68    | .426 | 6-21    | .286 | 11-16     | .688 | 16  | 20    | 36   | 39.7 | 16  | 14  | 14  | 3   | 8   | 75   | 80.7 |
| RV/RV LOUISVILLE      | 12/29/17 | 90-61  | W   | 30-62    | .484 | 6-13    | .462 | 24-30     | .800 | 12  | 32    | 44   | 40.1 | 19  | 13  | 11  | 5   | 5   | 90   | 81.5 |
| GEORGIA               | 12/31/17 | 66-61  | W   | 17-54    | .315 | 5-16    | .313 | 27-38     | .711 | 15  | 27    | 42   | 40.2 | 23  | 10  | 9   | 6   | 8   | 66   | 80.3 |
| at LSU                | 1/3/18   | 74-71  | W   | 31-61    | .508 | 5-12    | .417 | 7-13      | .538 | 10  | 25    | 35   | 39.9 | 10  | 13  | 14  | 3   | 6   | 74   | 79.9 |
| at #23/22 Tennessee   | 1/6/18   | 65-76  | L   | 24-52    | .462 | 7-19    | .368 | 10-16     | .625 | 8   | 22    | 30   | 39.2 | 23  | 14  | 16  | 4   | 7   | 65   | 78.9 |
| RV/RV TEXAS A&M       | 1/9/18   | 74-73  | W   | 24-43    | .558 | 4-12    | .333 | 22-34     | .647 | 7   | 21    | 28   | 38.5 | 18  | 10  | 12  | 2   | 5   | 74   | 78.6 |
| at Vanderbilt         | 1/13/18  | 74-67  | W   | 23-43    | .535 | 3-10    | .300 | 25-37     | .676 | 9   | 26    | 35   | 38.3 | 19  | 11  | 11  | 7   | 3   | 74   | 78.3 |
| at South Carolina     | 1/16/18  | 68-76  | L   | 22-49    | .449 | 1-11    | .091 | 23-36     | .639 | 6   | 29    | 35   | 38.1 | 32  | 7   | 16  | 5   | 5   | 68   | 77.7 |
| FLORIDA               | 1/20/18  | 64-66  | L   | 26-65    | .400 | 4-17    | .235 | 8-12      | .667 | 16  | 33    | 49   | 38.7 | 17  | 13  | 17  | 4   | 4   | 64   | 77.0 |
| MISSISSIPPI STATE     | 1/23/18  | 78-65  | W   | 25-58    | .431 | 5-14    | .357 | 23-30     | .767 | 13  | 28    | 41   | 38.8 | 13  | 11  | 11  | 5   | 7   | 78   | 77.1 |
| at #7/7 West Virginia | 1/27/18  | 83-76  | W   | 26-58    | .448 | 8-18    | .444 | 23-29     | .793 | 21  | 28    | 49   | 39.3 | 20  | 16  | 16  | 7   | 1   | 83   | 77.3 |
| VANDERBILT            | 1/30/18  | 83-81  | Wot | 29-64    | .453 | 5-14    | .357 | 20-27     | .741 | 10  | 25    | 35   | 39.1 | 22  | 7   | 9   | 4   | 6   | 83   | 77.6 |
| at Mizzou             | 2/3/18   | 60-69  | L   | 21-67    | .313 | 2-20    | .100 | 16-23     | .696 | 20  | 20    | 40   | 39.1 | 29  | 9   | 12  | 2   | 7   | 60   | 76.8 |
| #15/14 TENNESSEE      | 2/6/18   | 59-61  | L   | 19-45    | .422 | 3-14    | .214 | 18-25     | .720 | 7   | 23    | 30   | 38.8 | 18  | 7   | 15  | 4   | 4   | 59   | 76.1 |
| at Texas A&M          | 02/10/18 | 74-85  | L   | 30-66    | .455 | 6-15    | .400 | 8-17      | .471 | 13  | 30    | 43   | 38.9 | 21  | 15  | 12  | 5   | 3   | 74   | 76.0 |
| at #10/11 Auburn      | 02/14/18 | 66-76  | L   | 25-54    | .463 | 3-14    | .214 | 13-20     | .650 | 7   | 29    | 36   | 38.8 | 21  | 9   | 14  | 4   | 2   | 66   | 75.6 |
| RV/RV ALABAMA         | 2/17/18  | 81-71  | W   | 28-64    | .438 | 4-11    | .364 | 21-28     | .750 | 20  | 24    | 44   | 39.0 | 19  | 10  | 13  | 4   | 5   | 81   | 75.8 |
| at RV/RV Arkansas     | 02/20/18 | 87-72  | W   | 31-67    | .463 | 8-21    | .381 | 17-20     | .850 | 18  | 28    | 46   | 39.2 | 19  | 16  | 11  | 4   | 7   | 87   | 76.2 |
| RV/NR MIZZOU          | 02/24/18 | 87-66  | W   | 28-51    | .549 | 10-16   | .625 | 21-28     | .750 | 9   | 27    | 36   | 39.1 | 19  | 17  | 9   | 6   | 5   | 87   | 76.6 |
| OLE MISS              | 02/28/18 | 96-78  | W   | 31-62    | .500 | 8-18    | .444 | 26-35     | .743 | 12  | 31    | 43   | 39.3 | 17  | 19  | 12  | 5   | 9   | 96   | 77.2 |
| at RV/RV Florida      | 3/3/18   | 67-80  | L   | 24-58    | .414 | 6-16    | .375 | 13-22     | .591 | 16  | 20    | 36   | 39.2 | 17  | 6   | 13  | 2   | 4   | 67   | 76.9 |
| vs Georgia            | 3/9/18   | 62-49  | W   | 26-61    | .426 | 5-17    | .294 | 5-10      | .500 | 12  | 27    | 39   | 39.2 | 16  | 14  | 5   | 1   | 4   | 62   | 76.4 |
| vs Alabama            | 3/10/18  | 86-63  | W   | 27-42    | .643 | 12-18   | .667 | 20-28     | .714 | 1   | 26    | 27   | 38.8 | 18  | 20  | 10  | 5   | 4   | 86   | 76.7 |
| vs #13/12 Tennessee   | 3/11/18  | 77-72  | W   | 25-50    | .500 | 7-16    | .438 | 20-24     | .833 | 11  | 21    | 32   | 38.6 | 19  | 9   | 10  | 6   | 6   | 77   | 76.7 |
| vs RV/RV Davidson     | 03/15/18 | 78-73  | W   | 26-51    | .510 | 0-6     | .000 | 26-32     | .813 | 6   | 30    | 36   | 38.5 | 19  | 11  | 10  | 3   | 6   | 78   | 76.8 |
| vs RV/RV Buffalo      | 03/17/18 | 95-75  | W   | 36-64    | .563 | 7-15    | .467 | 16-23     | .696 | 13  | 29    | 42   | 38.6 | 20  | 16  | 13  | 4   | 6   | 95   | 77.3 |
| vs RV/RV Kansas State | 3/22/18  | 58-61  | L   | 16-42    | .381 | 3-12    | .250 | 23-37     | .622 | 11  | 27    | 38   | 38.6 | 21  | 6   | 15  | 3   | 5   | 58   | 76.8 |
| Kentucky              |          | 2840   |     | 998-2115 | .472 | 195-546 | .357 | 649-930   | .698 | 441 | 987   | 1428 | 38.6 | 702 | 489 | 481 | 176 | 208 | 2840 | 76.8 |
| Opponents             |          | 2599   |     | 905-2242 | .404 | 287-955 | .301 | 502-725   | .692 | 443 | 796   | 1239 | 33.5 | 761 | 472 | 436 | 134 | 212 | 2599 | 70.2 |

Games played: 37 Points/game: 76.8 FG Pct: 47.2 3FG Pct: 35.7 FT Pct: 69.8 Rebounds/game: 38.6 Assists/game: 13.2 Turnovers/game: 13.0 Assist/turnover ratio: 1.0 Steals/game: 5.6 Blocks/game: 4.8



#### 2017-18 Kentucky Men's Basketball Kentucky Opponent Game-by-Game (as of Mar 23, 2018) All games



#### OPPONENT STATISTICS

|                       |          |        |     | Total    |      | 3-Point | ers  | Free thr | ows  |     | Rebou | ınds |      |     |     |     |     |     |      |      |
|-----------------------|----------|--------|-----|----------|------|---------|------|----------|------|-----|-------|------|------|-----|-----|-----|-----|-----|------|------|
| Opponent              | Date     | Score  |     | fg-fga   | pct  | 3fg-fga | pct  | ft-fta   | pct  | off | def   | tot  | avg  | pf  | а   | t/o | blk | stl | pts  | avg  |
| UTAH VALLEY           | 11/10/17 | 73-63  | W   | 23-56    | .411 | 5-18    | .278 | 12-18    | .667 | 16  | 23    | 39   | 39.0 | 20  | 12  | 20  | 8   | 8   | 63   | 63.0 |
| VERMONT               | 11/12/17 | 73-69  | W   | 26-58    | .448 | 10-29   | .345 | 7-13     | .538 | 6   | 21    | 27   | 33.0 | 18  | 14  | 7   | 1   | 1   | 69   | 66.0 |
| vs #4/3 Kansas        | 11/14/17 | 61-65  | L   | 24-68    | .353 | 8-28    | .286 | 9-16     | .563 | 18  | 21    | 39   | 35.0 | 15  | 17  | 11  | 2   | 12  | 65   | 65.7 |
| ETSU                  | 11/17/17 | 78-61  | W   | 22-68    | .324 | 8-31    | .258 | 9-14     | .643 | 19  | 18    | 37   | 35.5 | 19  | 14  | 16  | 2   | 8   | 61   | 64.5 |
| TROY                  | 11/20/17 | 70-62  | W   | 23-64    | .359 | 4-27    | .148 | 12-16    | .750 | 6   | 24    | 30   | 34.4 | 20  | 9   | 6   | 5   | 5   | 62   | 64.0 |
| FORT WAYNE            | 11/22/17 | 86-67  | W   | 24-60    | .400 | 12-37   | .324 | 7-14     | .500 | 7   | 14    | 21   | 32.2 | 20  | 13  | 10  | 0   | 8   | 67   | 64.5 |
| UIC                   | 11/26/17 | 107-73 | W   | 26-64    | .406 | 5-18    | .278 | 16-24    | .667 | 15  | 18    | 33   | 32.3 | 22  | 7   | 21  | 6   | 7   | 73   | 65.7 |
| HARVARD               | 12/2/17  | 79-70  | W   | 23-62    | .371 | 12-28   | .429 | 12-17    | .706 | 12  | 24    | 36   | 32.8 | 21  | 13  | 15  | 3   | 4   | 70   | 66.2 |
| vs Monmouth           | 12/9/17  | 93-76  | W   | 26-70    | .371 | 10-29   | .345 | 14-18    | .778 | 16  | 18    | 34   | 32.9 | 21  | 20  | 15  | 2   | 10  | 76   | 67.3 |
| RV/RV VIRGINIA TECH   | 12/16/17 | 93-86  | W   | 32-55    | .582 | 10-22   | .455 | 12-17    | .706 | 6   | 24    | 30   | 32.6 | 22  | 18  | 19  | 1   | 3   | 86   | 69.2 |
| vs UCLA               | 12/23/17 | 75-83  | L   | 29-61    | .475 | 12-30   | .400 | 13-15    | .867 | 11  | 26    | 37   | 33.0 | 14  | 14  | 14  | 2   | 12  | 83   | 70.5 |
| RV/RV LOUISVILLE      | 12/29/17 | 90-61  | W   | 24-69    | .348 | 3-25    | .120 | 10-13    | .769 | 13  | 24    | 37   | 33.3 | 25  | 10  | 11  | 5   | 3   | 61   | 69.7 |
| GEORGIA               | 12/31/17 | 66-61  | W   | 23-58    | .397 | 2-21    | .095 | 13-21    | .619 | 14  | 24    | 38   | 33.7 | 26  | 10  | 15  | 3   | 2   | 61   | 69.0 |
| at LSU                | 1/3/18   | 74-71  | W   | 29-65    | .446 | 6-24    | .250 | 7-9      | .778 | 10  | 24    | 34   | 33.7 | 14  | 14  | 11  | 5   | 6   | 71   | 69.1 |
| at #23/22 Tennessee   | 1/6/18   | 65-76  | L   | 25-55    | .455 | 8-22    | .364 | 18-24    | .750 | 12  | 25    | 37   | 33.9 | 16  | 23  | 12  | 4   | 8   | 76   | 69.6 |
| RV/RV TEXAS A&M       | 1/9/18   | 74-73  | W   | 26-52    | .500 | 7-21    | .333 | 14-24    | .583 | 10  | 17    | 27   | 33.5 | 25  | 14  | 12  | 5   | 4   | 73   | 69.8 |
| at Vanderbilt         | 1/13/18  | 74-67  | W   | 21-55    | .382 | 6-25    | .240 | 19-27    | .704 | 12  | 18    | 30   | 33.3 | 23  | 11  | 7   | 4   | 6   | 67   | 69.6 |
| at South Carolina     | 1/16/18  | 68-76  | L   | 23-61    | .377 | 5-23    | .217 | 25-38    | .658 | 14  | 26    | 40   | 33.7 | 27  | 11  | 9   | 1   | 7   | 76   | 70.0 |
| FLORIDA               | 1/20/18  | 64-66  | L   | 22-66    | .333 | 6-30    | .200 | 16-25    | .640 | 14  | 24    | 38   | 33.9 | 14  | 12  | 7   | 4   | 6   | 66   | 69.8 |
| MISSISSIPPI STATE     | 1/23/18  | 78-65  | W   | 26-67    | .388 | 5-29    | .172 | 8-10     | .800 | 10  | 21    | 31   | 33.8 | 23  | 16  | 11  | 4   | 5   | 65   | 69.6 |
| at #7/7 West Virginia | 1/27/18  | 83-76  | W   | 27-68    | .397 | 10-24   | .417 | 12-18    | .667 | 17  | 17    | 34   | 33.8 | 23  | 12  | 6   | 7   | 6   | 76   | 69.9 |
| VANDERBILT            | 1/30/18  | 83-81  | Wot | 28-59    | .475 | 9-25    | .360 | 16-23    | .696 | 10  | 27    | 37   | 33.9 | 23  | 14  | 15  | 3   | 3   | 81   | 70.4 |
| at Mizzou             | 2/3/18   | 60-69  | L   | 19-41    | .463 | 7-23    | .304 | 24-33    | .727 | 7   | 29    | 36   | 34.0 | 20  | 13  | 20  | 8   | 3   | 69   | 70.3 |
| #15/14 TENNESSEE      | 2/6/18   | 59-61  | L   | 22-52    | .423 | 5-21    | .238 | 12-14    | .857 | 8   | 24    | 32   | 33.9 | 19  | 10  | 13  | 4   | 9   | 61   | 69.9 |
| at Texas A&M          | 02/10/18 | 74-85  | L   | 31-66    | .470 | 9-23    | .391 | 14-23    | .609 | 12  | 28    | 40   | 34.2 | 18  | 16  | 9   | 6   | 5   | 85   | 70.5 |
| at #10/11 Auburn      | 02/14/18 | 66-76  | L   | 22-60    | .367 | 8-27    | .296 | 24-28    | .857 | 9   | 25    | 34   | 34.2 | 17  | 12  | 7   | 5   | 9   | 76   | 70.7 |
| RV/RV ALABAMA         | 2/17/18  | 81-71  | W   | 26-55    | .473 | 6-24    | .250 | 13-21    | .619 | 9   | 18    | 27   | 33.9 | 22  | 11  | 13  | 3   | 3   | 71   | 70.7 |
| at RV/RV Arkansas     | 02/20/18 | 87-72  | W   | 25-63    | .397 | 9-26    | .346 | 13-18    | .722 | 11  | 18    | 29   | 33.7 | 19  | 14  | 9   | 7   | 3   | 72   | 70.8 |
| RV/NR MIZZOU          | 02/24/18 | 87-66  | W   | 21-58    | .362 | 10-31   | .323 | 14-22    | .636 | 14  | 18    | 32   | 33.7 | 24  | 7   | 12  | 1   | 4   | 66   | 70.6 |
| OLE MISS              | 02/28/18 | 96-78  | W   | 30-74    | .405 | 9-30    | .300 | 9-15     | .600 | 13  | 22    | 35   | 33.7 | 22  | 19  | 12  | 3   | 6   | 78   | 70.9 |
| at RV/RV Florida      | 3/3/18   | 67-80  | L   | 28-57    | .491 | 10-24   | .417 | 14-20    | .700 | 12  | 22    | 34   | 33.7 | 20  | 15  | 10  | 3   | 8   | 80   | 71.2 |
| vs Georgia            | 3/9/18   | 62-49  | W   | 15-53    | .283 | 6-23    | .261 | 13-21    | .619 | 16  | 26    | 42   | 34.0 | 13  | 5   | 11  | 6   | 3   | 49   | 70.5 |
| vs Alabama            | 3/10/18  | 86-63  | W   | 22-58    | .379 | 8-24    | .333 | 11-15    | .733 | 13  | 18    | 31   | 33.9 | 22  | 6   | 11  | 3   | 4   | 63   | 70.2 |
| vs #13/12 Tennessee   | 3/11/18  | 77-72  | W   | 23-62    | .371 | 10-27   | .370 | 16-20    | .800 | 18  | 16    | 34   | 33.9 | 21  | 14  | 10  | 3   | 4   | 72   | 70.3 |
| vs RV/RV Davidson     | 03/15/18 | 78-73  | W   | 24-61    | .393 | 11-33   | .333 | 14-17    | .824 | 8   | 20    | 28   | 33.7 | 22  | 12  | 9   | 2   | 2   | 73   | 70.4 |
| vs RV/RV Buffalo      | 03/17/18 | 95-75  | W   | 26-67    | .388 | 7-31    | .226 | 16-22    | .727 | 14  | 16    | 30   | 33.6 | 21  | 8   | 10  | 1   | 4   | 75   | 70.5 |
| vs RV/RV Kansas State | 3/22/18  | 58-61  | L   | 19-54    | .352 | 9-22    | .409 | 14-22    | .636 | 11  | 18    | 29   | 33.5 | 30  | 12  | 10  | 2   | 11  | 61   | 70.2 |
| Opponents             |          | 2599   |     | 905-2242 | .404 | 287-955 | .301 | 502-725  | .692 | 443 | 796   | 1239 | 33.5 | 761 | 472 | 436 | 134 | 212 | 2599 | 70.2 |
| Kentucky              |          | 2840   |     | 998-2115 | .472 | 195-546 | .357 | 649-930  | .698 | 441 | 987   | 1428 | 38.6 | 702 | 489 | 481 | 176 | 208 | 2840 | 76.8 |

Games played: 37 Points/game: 70.2 FG Pct: 40.4 3FG Pct: 30.1 FT Pct: 69.2 Rebounds/game: 33.5 Assists/game: 12.8 Turnovers/game: 11.8 Assist/turnover ratio: 1.1 Steals/game: 5.7 Blocks/game: 3.6



## 2017-18 Kentucky Men's Basketball Kentucky Team High/Low Analysis (as of Mar 23, 2018) All games



## Kentucky - TEAM GAME HIGHS

| 96 OLE MISS (02/28/18) 95 vs RV/RV Buffalo (03/17/18) 93 RV/RV VIRGINIA TECH (12/16/17) 93 vs Monmouth (12/9/17) FIELD GOALS MADE 42 UIC (11/26/17) 94 vs RV/RV Buffalo (03/17/18) FIELD GOAL ATTEMPTS 68 vs UCLA (12/23/17)  FIELD GOAL ATTEMPTS 68 PV/RV ATTEMPT TECH (12/16/17) |  |
|--|--|
| 95 vs RV/RV Buffalo (03/17/18) 93 RV/RV VIRGINIA TECH (12/16/17) 93 vs Monmouth (12/9/17) FIELD GOALS MADE 42 UIC (11/26/17) 36 vs RV/RV Buffalo (03/17/18) FIELD GOAL ATTEMPTS 68 vs UCLA (12/23/17)  |  |
| 93 RV/RV VIRGINIA TECH (12/16/17) 93 vs Monmouth (12/9/17) FIELD GOALS MADE 42 UIC (11/26/17) 36 vs RV/RV Buffalo (03/17/18) FIELD GOAL ATTEMPTS 68 vs UCLA (12/23/17)   |  |
| FIELD GOALS MADE       42       UIC (11/26/17)         36       vs RV/RV Buffalo (03/17/18)         FIELD GOAL ATTEMPTS       68       vs UCLA (12/23/17)  |  |
| FIELD GOALS MADE       42       UIC (11/26/17)         36       vs RV/RV Buffalo (03/17/18)         FIELD GOAL ATTEMPTS       68       vs UCLA (12/23/17)  |  |
| 36 vs RV/RV Buffalo (03/17/18) FIELD GOAL ATTEMPTS 68 vs UCLA (12/23/17)   |  |
| <b>\</b>   |  |
| 40 DMDU MDCINIA TECH (10/4) (17)   |  |
| 68 RV/RV VIRGINIA TECH (12/16/17)  |  |
| FIELD GOAL PERCENTAGE .667 (42-63) UIC (11/26/17)  |  |
| .643 (27-42) vs Alabama (3/10/18)  |  |
| 3 PT FIELD GOALS MADE 12 vs Alabama (3/10/18)  |  |
| 11 RV/RV VIRGINIA TECH (12/16/17)  |  |
| 3 PT FG ATTEMPTS 22 RV/RV VIRGINIA TECH (12/16/17)   |  |
| 21 at RV/RV Arkansas (02/20/18)  |  |
| 21 vs UCLA (12/23/17)  |  |
| 3 PT FG PERCENTAGE .667 (12-18) vs Alabama (3/10/18)   |  |
| .625 (10-16) RV/NR MIZZOU (02/24/18)   |  |
| FREE THROWS MADE 27 GEORGIA (12/31/17)   |  |
| 26 vs RV/RV Davidson (03/15/18)  |  |
| 26 OLE MISS (02/28/18)   |  |
| FREE THROW ATTEMPTS 38 GEORGIA (12/31/17)  |  |
| 37 vs RV/RV Kansas State (3/22/18)   |  |
| 37 at Vanderbilt (1/13/18)   |  |
| FREE THROW PERCENTAGE .850 (17-20) at RV/RV Arkansas (02/20/18)  |  |
| .833 (25-30) HARVARD (12/2/17)   |  |
| .833 (20-24) vs #13/12 Tennessee (3/11/18)   |  |
| REBOUNDS 53 TROY (11/20/17)  |  |
| 49 at #7/7 West Virginia (1/27/18)   |  |
| 49 FLORIDA (1/20/18)   |  |
| ASSISTS 22 UIC (11/26/17)  |  |
| 20 vs Alabama (3/10/18)  |  |
| 20 vs Monmouth (12/9/17)   |  |
| STEALS 11 UTAH VALLEY (11/10/17)   |  |
| 9 OLE MISS (02/28/18)  |  |
| 9 HARVARD (12/2/17)  |  |
| BLOCKED SHOTS 10 vs #4/3 Kansas (11/14/17)   |  |
| 9 HARVARD (12/2/17)  |  |
| TURNOVERS 22 ETSU (11/17/17)   |  |
| 19 vs Monmouth (12/9/17)   |  |
| FOULS 32 at South Carolina (1/16/18)   |  |
| 29 at Mizzou (2/3/18)  |  |



## 2017-18 Kentucky Men's Basketball Kentucky High/Low Analysis (as of Mar 23, 2018) All games



#### Opponent - GAME HIGHS

| POINTS                | 86   |         | RV/RV VIRGINIA TECH (12/16/17)  |
|-----------------------|------|---------|---------------------------------|
|                       | 85   |         | at Texas A&M (02/10/18)         |
|                       | 83   |         | vs UCLA (12/23/17)              |
|                       | 81   |         | VANDERBILT (1/30/18)            |
|                       | 80   |         | at RV/RV Florida (3/3/18)       |
| FIELD GOALS MADE      | 32   |         | RV/RV_VIRGINIA TECH (12/16/17)  |
|                       | 31   |         | at Texas A&M (02/10/18)         |
| FIELD GOAL ATTEMPTS   | 74   |         | OLE MISS (02/28/18)             |
|                       | 70   |         | vs Monmouth (12/9/17)           |
| FIELD GOAL PERCENTAGE | .582 | (32-55) | RV/RV VIRGINIA TECH (12/16/17)  |
|                       | .500 | (26-52) | RV/RV TEXAS A&M (1/9/18)        |
| 3 PT FIELD GOALS MADE | 12   |         | vs UCLA (12/23/17)              |
|                       | 12   |         | HARVARD (12/2/17)               |
|                       | 12   |         | FORT WAYNE (11/22/17)           |
| 3 PT FG ATTEMPTS      | 37   |         | FORT WAYNE (11/22/17)           |
|                       | 33   |         | vs RV/RV Davidson (03/15/18)    |
| 3 PT FG PERCENTAGE    | .455 | (10-22) | RV/RV VIRGINIA TECH (12/16/17)  |
|                       | .429 | (12-28) | HARVARD (12/2/17)               |
| FREE THROWS MADE      | 25   |         | at South Carolina (1/16/18)     |
|                       | 24   |         | at #10/11 Auburn (02/14/18)     |
|                       | 24   |         | at Mizzou (2/3/18)              |
| FREE THROW ATTEMPTS   | 38   |         | at South Carolina (1/16/18)     |
|                       | 33   |         | at Mizzou (2/3/18)              |
| FREE THROW PERCENTAGE | .867 | (13-15) | vs UCLA (12/23/17)              |
|                       | .857 | (24-28) | at #10/11 Auburn (02/14/18)     |
|                       | .857 | (12-14) | #15/14 TENNESSEE (2/6/18)       |
| REBOUNDS              | 42   |         | vs Georgia (3/9/18)             |
|                       | 40   |         | at Texas A&M (02/10/18)         |
|                       | 40   |         | at South Carolina (1/16/18)     |
| ASSISTS               | 23   |         | at #23/22 Tennessee (1/6/18)    |
|                       | 20   |         | vs Monmouth (12/9/17)           |
| STEALS                | 12   |         | vs UCLA (12/23/17)              |
|                       | 12   |         | vs #4/3 Kansas (11/14/17)       |
| BLOCKED SHOTS         | 8    |         | at Mizzou (2/3/18)              |
|                       | 8    |         | UTAH VALLEY (11/10/17)          |
| TURNOVERS             | 21   |         | UIC (11/26/17)                  |
|                       | 20   |         | at Mizzou (2/3/18)              |
|                       | 20   |         | UTAH VALLEY (11/10/17)          |
| FOULS                 | 30   |         | vs RV/RV Kansas State (3/22/18) |
|                       | 27   |         | at South Carolina (1/16/18)     |
|                       |      |         |                                 |



## 2017-18 Kentucky Men's Basketball Kentucky High/Low Analysis (as of Mar 23, 2018) All games



## Kentucky - GAME LOWS

| POINTS                | 58   |         | vs RV/RV Kansas State (3/22/18) |
|-----------------------|------|---------|---------------------------------|
|                       | 59   |         | #15/14 TENNESSEE (2/6/18)       |
|                       | 60   |         | at Mizzou (2/3/18)              |
|                       | 61   |         | vs #4/3 Kansas (11/14/17)       |
|                       | 62   |         | vs Georgia (3/9/18)             |
| FIELD GOALS MADE      | 16   |         | vs RV/RV Kansas State (3/22/18) |
|                       | 17   |         | GEORGIA (12/31/17)              |
| FIELD GOAL ATTEMPTS   | 42   |         | vs Alabama (3/10/18)            |
|                       | 42   |         | vs RV/RV Kansas State (3/22/18) |
| FIELD GOAL PERCENTAGE | .313 | (21-67) | at Mizzou (2/3/18)              |
|                       | .315 | (17-54) | GEORGIA (12/31/17)              |
| 3 PT FIELD GOALS MADE | 0    |         | vs RV/RV Davidson (03/15/18)    |
|                       | 1    |         | at South Carolina (1/16/18)     |
| 3 PT FG ATTEMPTS      | 6    |         | vs RV/RV Davidson (03/15/18)    |
|                       | 9    |         | VERMONT (11/12/17)              |
|                       | 9    |         | TROY (11/20/17)                 |
| 3 PT FG PERCENTAGE    | .000 | (0-6)   | vs RV/RV Davidson (03/15/18)    |
|                       | .091 | (1-11)  | at South Carolina (1/16/18)     |
| FREE THROWS MADE      | 3    |         | ETSU (11/17/17)                 |
|                       | 5    |         | vs Georgia (3/9/18)             |
| FREE THROW ATTEMPTS   | 10   |         | vs Georgia (3/9/18)             |
|                       | 12   |         | FLORIDA (1/20/18)               |
| FREE THROW PERCENTAGE | .200 | (3-15)  | ETSU (11/17/17)                 |
|                       | .471 | (8-17)  | at Texas A&M (02/10/18)         |
| REBOUNDS              | 27   |         | vs Alabama (3/10/18)            |
|                       | 28   |         | RV/RV TEXAS A&M (1/9/18)        |
| ASSISTS               | 6    |         | at RV/RV Florida (3/3/18)       |
|                       | 6    |         | vs RV/RV Kansas State (3/22/18) |
| STEALS                | 1    |         | at #7/7 West Virginia (1/27/18) |
|                       | 2    |         | at #10/11 Auburn (02/14/18)     |
| BLOCKED SHOTS         | 1    |         | vs Georgia (3/9/18)             |
|                       | 2    |         | TROY (11/20/17)                 |
|                       | 2    |         | RV/RV TEXAS A&M (1/9/18)        |
|                       | 2    |         | at Mizzou (2/3/18)              |
|                       | 2    |         | at RV/RV Florida (3/3/18)       |
| TURNOVERS             | 5    |         | vs Georgia (3/9/18)             |
|                       | 9    |         | GEORGIA (12/31/17)              |
|                       | 9    |         | VANDERBILT (1/30/18)            |
|                       | 9    |         | RV/NR MIZZOU (02/24/18)         |
| FOULS                 | 10   |         | at LSU (1/3/18)                 |
|                       | 13   |         | MISSISSIPPI STATE (1/23/18)     |



## 2017-18 Kentucky Men's Basketball Kentucky High/Low Analysis (as of Mar 23, 2018) All games



#### Opponent - GAME LOWS

| POINTS                | 49   |         | vs Georgia (3/9/18)             |
|-----------------------|------|---------|---------------------------------|
| 1 Olivi 3             | 61   |         | ETSU (11/17/17)                 |
|                       | 61   |         | RV/RV LOUISVILLE (12/29/17)     |
|                       | 61   |         | GEORGIA (12/31/17)              |
|                       | 61   |         | #15/14 TENNESSEE (2/6/18)       |
|                       | 61   |         | vs RV/RV Kansas State (3/22/18) |
| FIELD GOALS MADE      | 15   |         | vs Georgia (3/9/18)             |
| TIEED COMEO WINDE     | 19   |         | at Mizzou (2/3/18)              |
|                       | 19   |         | vs RV/RV Kansas State (3/22/18) |
| FIELD GOAL ATTEMPTS   | 41   |         | at Mizzou (2/3/18)              |
| TILLE CONE / TITLE TO | 52   |         | RV/RV TEXAS A&M (1/9/18)        |
|                       | 52   |         | #15/14 TENNESSEE (2/6/18)       |
| FIELD GOAL PERCENTAGE | .283 | (15-53) | vs Georgia (3/9/18)             |
| TILLE CONET ENGLITHEE | .324 | (22-68) | ETSU (11/17/17)                 |
| 3 PT FIELD GOALS MADE | 2    | (22 00) | GEORGIA (12/31/17)              |
| OTTITLES CONECUMENT   | 3    |         | RV/RV LOUISVILLE (12/29/17)     |
| 3 PT FG ATTEMPTS      | 18   |         | UTAH VALLEY (11/10/17)          |
| 0111071112IIII 10     | 18   |         | UIC (11/26/17)                  |
| 3 PT FG PERCENTAGE    | .095 | (2-21)  | GEORGIA (12/31/17)              |
| 0.1.0.2.1.02.102      | .120 | (3-25)  | RV/RV LOUISVILLE (12/29/17)     |
| FREE THROWS MADE      | 7    | (0 20)  | VERMONT (11/12/17)              |
|                       | 7    |         | FORT WAYNE (11/22/17)           |
|                       | 7    |         | at LSU (1/3/18)                 |
| FREE THROW ATTEMPTS   | 9    |         | at LSU (1/3/18)                 |
|                       | 10   |         | MISSISSIPPI STATE (1/23/18)     |
| FREE THROW PERCENTAGE | .500 | (7-14)  | FORT WAYNE (11/22/17)           |
|                       | .538 | (7-13)  | VERMONT (11/12/17)              |
| REBOUNDS              | 21   |         | FORT WAYNE (11/22/17)           |
|                       | 27   |         | VERMONT (11/12/17)              |
|                       | 27   |         | RV/RV TEXAS A&M (1/9/18)        |
|                       | 27   |         | RV/RV ALABAMA (2/17/18)         |
| ASSISTS               | 5    |         | vs Georgia (3/9/18)             |
|                       | 6    |         | vs Alabama (3/10/18)            |
| STEALS                | 1    |         | VERMONT (11/12/17)              |
|                       | 2    |         | GEORGIA (12/31/17)              |
|                       | 2    |         | vs RV/RV Davidson (03/15/18)    |
| BLOCKED SHOTS         | 0    |         | FORT WAYNE (11/22/17)           |
|                       | 1    |         | VERMONT (11/12/17)              |
|                       | 1    |         | RV/RV VIRGINIA TECH (12/16/17)  |
|                       | 1    |         | at South Carolina (1/16/18)     |
|                       | 1    |         | RV/NR MIZZOU (02/24/18)         |
|                       | 1    |         | vs RV/RV Buffalo (03/17/18)     |
| TURNOVERS             | 6    |         | TROY (11/20/17)                 |
|                       | 6    |         | at #7/7 West Virginia (1/27/18) |
| FOULS                 | 13   |         | vs Georgia (3/9/18)             |
|                       | 14   |         | vs UCLA (12/23/17)              |
|                       | 14   |         | at LSU (1/3/18)                 |
|                       | 14   |         | FLORIDA (1/20/18)               |
|                       |      |         |                                 |



## 2017-18 Kentucky Men's Basketball Kentucky Player High/Low Analysis (as of Mar 23, 2018) All games



## Kentucky - INDIVIDUAL GAME HIGHS

| Points                   | 34    |        | Knox, Kevin at #7/7 West Virginia (1/27/18)        |
|--------------------------|-------|--------|--|
|                          | 30    |        | Gilgeous-Alexander vs Vanderbilt (1/30/18)         |
|                          | 29    |        | Gilgeous-Alexander vs #13/12 Tennessee (3/11/18)   |
|                          | 27    |        | Gilgeous-Alexander vs RV/RV Buffalo (03/17/18)     |
|                          | 25    |        | Knox, Kevin vs RV/RV Davidson (03/15/18)           |
|                          | 25    |        | Knox, Kevin vs UIC (11/26/17)                      |
|                          | 25    |        | Richards, Nick vs Fort Wayne (11/22/17)            |
| Field Goals Made         | 12    |        | Gilgeous-Alexander vs Vanderbilt (1/30/18)         |
|                          | 11    |        | Knox, Kevin at #7/7 West Virginia (1/27/18)        |
| Field Goal Att.          | 19    |        | Gilgeous-Alexander vs Vanderbilt (1/30/18)         |
|                          | 18    |        | Knox, Kevin vs Georgia (3/9/18)                    |
|                          | 18    |        | Knox, Kevin at RV/RV Arkansas (02/20/18)           |
|                          | 18    |        | Diallo, Hamidou vs UCLA (12/23/17)                 |
| FG Pct (min 5 made)      | 1.000 | (5-5)  | Knox, Kevin vs RV/RV TEXAS A&M (1/9/18)            |
| ,                        | .900  | (9-10) | Richards, Nick vs Fort Wayne (11/22/17)            |
| 3-Point FG Made          | 7     | ` ′    | Gabriel, Wenyen vs Alabama (3/10/18)               |
|                          | 5     |        | Knox, Kevin at #7/7 West Virginia (1/27/18)        |
| 3-Point FG Att.          | 8     |        | Knox, Kevin at RV/RV Arkansas (02/20/18)           |
|                          | 8     |        | Knox, Kevin at #7/7 West Virginia (1/27/18)        |
|                          | 8     |        | Knox, Kevin at South Carolina (1/16/18)            |
| 3-Pt FG Pct (min 2 made) | 1.000 | (7-7)  | Gabriel, Wenyen vs Alabama (3/10/18)               |
| ,                        | 1.000 | (4-4)  | Knox, Kevin vs Mississippi State (1/23/18)         |
|                          | 1.000 | (3-3)  | Green, Quade at RV/RV Florida (3/3/18)             |
|                          | 1.000 | (3-3)  | Diallo, Hamidou vs RV/NR MIZZOU (02/24/18)         |
|                          | 1.000 | (2-2)  | Gilgeous-Alexander vs RV/RV Buffalo (03/17/18)     |
|                          | 1.000 | (2-2)  | Green, Quade vs RV/NR MIZZOU (02/24/18)            |
|                          | 1.000 | (2-2)  | Green, Quade vs RV/RV ALABAMA (2/17/18)            |
|                          | 1.000 | (2-2)  | Knox, Kevin vs RV/RV TEXAS A&M (1/9/18)            |
| Free Throws Made         | 12    | ` '    | Gilgeous-Alexander vs Georgia (12/31/17)           |
|                          | 11    |        | Gilgeous-Alexander vs RV/RV Kansas State (3/22/18) |
|                          | 11    |        | Gilgeous-Alexander vs Ole Miss (02/28/18)          |
| Free Throw Att.          | 20    |        | Washington, PJ vs RV/RV Kansas State (3/22/18)     |
|                          | 14    |        | Washington, PJ vs Mississippi State (1/23/18)      |
| FT Pct (min 3 made)      | 1.000 | (9-9)  | Washington, PJ vs Monmouth (12/9/17)               |
| , ,                      | 1.000 | (8-8)  | Knox, Kevin vs RV/NR MIZZOU (02/24/18)             |
|                          | 1.000 | (8-8)  | Gilgeous-Alexander vs Harvard (12/2/17)            |
|                          | 1.000 | (7-7)  | Gilgeous-Alexander vs #13/12 Tennessee (3/11/18)   |
|                          | 1.000 | (7-7)  | Knox, Kevin at Vanderbilt (1/13/18)                |
|                          | 1.000 | (7-7)  | Richards, Nick vs Fort Wayne (11/22/17)            |
|                          | 1.000 | (6-6)  | Vanderbilt, Jarred at Mizzou (2/3/18)              |
|                          | 1.000 | (6-6)  | Washington, PJ vs RV/RV LOUISVILLE (12/29/17)      |
|                          | 1.000 | (5-5)  | Gilgeous-Alexander at Mizzou (2/3/18)              |
|                          | 1.000 | (5-5)  | Gilgeous-Alexander vs Vanderbilt (1/30/18)         |
|                          | 1.000 | (4-4)  | Green, Quade vs #13/12 Tennessee (3/11/18)         |
|                          | 1.000 | (4-4)  | Gilgeous-Alexander vs RV/NR MIZZOU (02/24/18)      |
|                          | 1.000 | (4-4)  | Gilgeous-Alexander at RV/RV Arkansas (02/20/18)    |
|                          | 1.000 | (4-4)  | Knox, Kevin vs RV/RV ALABAMA (2/17/18)             |
|                          | 1.000 | (4-4)  | Richards, Nick vs RV/RV ALABAMA (2/17/18)          |
|                          | 1.000 | (4-4)  | Washington, PJ vs #15/14 Tennessee (2/6/18)        |
|                          | 1.000 | (4-4)  | Gabriel, Wenyen at #7/7 West Virginia (1/27/18)    |
|                          | 1.000 | (4-4)  | Green, Quade vs Mississippi State (1/23/18)        |
|                          | 1.000 | (4-4)  | Gilgeous-Alexander vs Mississippi State (1/23/18)  |
|                          | 1.000 | (4-4)  | Knox, Kevin at #23/22 Tennessee (1/6/18)           |
|                          |       | ,      |  |

|               | 1.000 | (4-4) | Knox, Kevin vs Harvard (12/2/17)                   |
|---------------|-------|-------|--|
|               | 1.000 | (4-4) | Killeya-Jones, Sacha vs Vermont (11/12/17)         |
|               | 1.000 | (4-4) | Knox, Kevin vs Vermont (11/12/17)                  |
|               | 1.000 | (4-4) | Green, Quade vs Utah Valley (11/10/17)             |
|               | 1.000 | (3-3) | Gabriel, Wenyen vs RV/RV Buffalo (03/17/18)        |
|               | 1.000 | (3-3) | Gabriel, Wenyen vs Ole Miss (02/28/18)             |
|               | 1.000 | (3-3) | Gilgeous-Alexander at LSU (1/3/18)                 |
|               | 1.000 | (3-3) | Washington, PJ vs UCLA (12/23/17)                  |
|               | 1.000 | (3-3) | Diallo, Hamidou vs UIC (11/26/17)                  |
| Rebounds      | 15    |       | Washington, PJ vs RV/RV Kansas State (3/22/18)     |
|               | 15    |       | Vanderbilt, Jarred vs RV/NR MIZZOU (02/24/18)      |
|               | 15    |       | Richards, Nick vs Fort Wayne (11/22/17)            |
| Assists       | 10    |       | Gilgeous-Alexander vs Ole Miss (02/28/18)          |
|               | 9     |       | Gilgeous-Alexander vs Georgia (3/9/18)             |
|               | 9     |       | Gilgeous-Alexander vs Monmouth (12/9/17)           |
| Steals        | 5     |       | Gilgeous-Alexander vs RV/RV Davidson (03/15/18)    |
|               | 4     |       | Gilgeous-Alexander vs Fort Wayne (11/22/17)        |
|               | 4     |       | Gilgeous-Alexander vs Utah Valley (11/10/17)       |
|               | 4     |       | Knox, Kevin vs Utah Valley (11/10/17)              |
| Blocked Shots | 4     |       | Washington, PJ vs Monmouth (12/9/17)               |
|               | 4     |       | Washington, PJ vs #4/3 Kansas (11/14/17)           |
| Turnovers     | 7     |       | Knox, Kevin vs Monmouth (12/9/17)                  |
|               | 6     |       | Gilgeous-Alexander at South Carolina (1/16/18)     |
|               | 6     |       | Knox, Kevin vs ETSU (11/17/17)                     |
|               | 6     |       | Washington, PJ vs ETSU (11/17/17)                  |
|               | 6     |       | Gilgeous-Alexander vs #4/3 Kansas (11/14/17)       |
| Fouls         | 5     |       | Washington, PJ vs RV/RV Davidson (03/15/18)        |
|               | 5     |       | Gabriel, Wenyen vs #13/12 Tennessee (3/11/18)      |
|               | 5     |       | Diallo, Hamidou vs Alabama (3/10/18)               |
|               | 5     |       | Vanderbilt, Jarred at Texas A&M (02/10/18)         |
|               | 5     |       | Gabriel, Wenyen at Texas A&M (02/10/18)            |
|               | 5     |       | Diallo, Hamidou at Mizzou (2/3/18)                 |
|               | 5     |       | Diallo, Hamidou at South Carolina (1/16/18)        |
|               | 5     |       | Gabriel, Wenyen at South Carolina (1/16/18)        |
|               | 5     |       | Richards, Nick at South Carolina (1/16/18)         |
|               | 5     |       | Diallo, Hamidou at #23/22 Tennessee (1/6/18)       |
|               | 5     |       | Gabriel, Wenyen at #23/22 Tennessee (1/6/18)       |
|               | 5     |       | Washington, PJ vs Georgia (12/31/17)               |
|               | 5     |       | Knox, Kevin vs RV/RV LOUISVILLE (12/29/17)         |
|               | 5     |       | Washington, PJ vs Harvard (12/2/17)                |
|               | 5     |       | Washington, PJ vs ETSU (11/17/17)                  |
| Minutes       | 40    |       | Washington, PJ vs RV/RV Kansas State (3/22/18)     |
|               | 40    |       | Knox, Kevin vs Vanderbilt (1/30/18)                |
|               | 39    |       | Gilgeous-Alexander vs RV/RV Kansas State (3/22/18) |
|               | 39    |       | Gilgeous-Alexander vs RV/RV Buffalo (03/17/18)     |
|               | 39    |       | Knox, Kevin vs RV/RV Davidson (03/15/18)           |
|               | 39    |       | Gilgeous-Alexander at RV/RV Arkansas (02/20/18)    |
|               | 39    |       | Gilgeous-Alexander vs #15/14 Tennessee (2/6/18)    |
|               | 39    |       | Knox, Kevin at South Carolina (1/16/18)            |
|               | 39    |       | Diallo, Hamidou at Vanderbilt (1/13/18)            |
|               | 39    |       | Gilgeous-Alexander at Vanderbilt (1/13/18)         |
|               | 39    |       | Gilgeous-Alexander vs RV/RV TEXAS A&M (1/9/18)     |
|               |       |       |  |



## 2017-18 Kentucky Men's Basketball Kentucky Opponent High/Low Analysis (as of Mar 23, 2018) All games



## OPPONENT INDIVIDUAL GAME HIGHS

| Points                    | 27    |       | SILVA, Chris at South Carolina (1/16/18)          |
|---------------------------|-------|-------|---|
|                           | 26    |       | CLARK, Wes vs RV/RV Buffalo (03/17/18)            |
|                           | 26    |       | Davis, Terence vs Ole Miss (02/28/18)             |
|                           | 26    |       | ROBERTSON, Kassius vs RV/NR MIZZOU (02/24/18)     |
|                           | 26    |       | MACON, DARYL at RV/RV Arkansas (02/20/18)         |
|                           | 26    |       | Carter, Jevon at #7/7 West Virginia (1/27/18)     |
| Field Goals Made          | 11    |       | Duop Reath at LSU (1/3/18)                        |
|                           | 10    |       | Davis, Terence vs Ole Miss (02/28/18)             |
| Field Goal Att.           | 23    |       | Davis, Terence vs Ole Miss (02/28/18)             |
|                           | 20    |       | Carter, Jevon at #7/7 West Virginia (1/27/18)     |
| FG Pct (min 5 made)       | 1.000 | (5-5) | Azubuike, Udoka vs #4/3 Kansas (11/14/17)         |
| ,                         | .875  | (7-8) | Hall, Donata vs RV/RV ALABAMA (2/17/18)           |
|                           | .875  | (7-8) | Jurkin, Peter vs ETSU (11/17/17)                  |
| 3-Point FG Made           | 6     | (/    | GUDMUNDSSON, Jon Ax. vs RV/RV Davidson (03/15/18) |
| o r omer o mado           | 6     |       | ROBERTSON, Kassius vs RV/NR MIZZOU (02/24/18)     |
|                           | 6     |       | Towns, Seth vs Harvard (12/2/17)                  |
| 3-Point FG Att.           | 12    |       | Davis, Terence vs Ole Miss (02/28/18)             |
| o i ome i o i ii.         | 11    |       | GUDMUNDSSON, Jon Ax. vs RV/RV Davidson (03/15/18) |
|                           | 11    |       | ROBERTSON, Kassius vs RV/NR MIZZOU (02/24/18)     |
|                           | 11    |       | HAMMOND, DEION vs Monmouth (12/9/17)              |
|                           | 11    |       | Harrell, Kason vs Fort Wayne (11/22/17)           |
| 3-Pt FG Pct (min 2 made)  | 1.000 | (2-2) | PRITCHETT, KiShawn vs RV/RV Davidson (03/15/18)   |
| or troret (min 2 made)    | 1.000 | (2-2) | Ali, Prince vs UCLA (12/23/17)                    |
| Free Throws Made          | 10    | (2 2) | ROBERSON, Jeff vs Vanderbilt (1/30/18)            |
| Tree Throws Made          | 9     |       | HARPER, Jared at #10/11 Auburn (02/14/18)         |
|                           | 9     |       | SILVA, Chris at South Carolina (1/16/18)          |
| Free Throw Att.           | 13    |       | SILVA, Chris at South Carolina (1/16/18)          |
| Tree Thow Att.            | 11    |       | ROBERSON, Jeff vs Vanderbilt (1/30/18)            |
| FT Pct (min 3 made)       | 1.000 | (9-9) | HARPER, Jared at #10/11 Auburn (02/14/18)         |
| i i i ci (iiiii 3 iiiaac) | 1.000 | (8-8) | ROBERTSON, Kassius at Mizzou (2/3/18)             |
|                           | 1.000 | (6-6) | ROBERSON, Jeff at Vanderbilt (1/13/18)            |
|                           | 1.000 | (5-5) | Williams, Grant vs #13/12 Tennessee (3/11/18)     |
|                           | 1.000 | (5-5) | Tyree Crump vs Georgia (3/9/18)                   |
|                           | 1.000 | (5-5) | FISHER-DAVIS, Matthew at Vanderbilt (1/13/18)     |
|                           | 1.000 | (4-4) | CLARK, Wes vs RV/RV Buffalo (03/17/18)            |
|                           | 1.000 | (4-4) | Petty, John vs RV/RV ALABAMA (2/17/18)            |
|                           | 1.000 | (4-4) | Sexton, Collin vs RV/RV ALABAMA (2/17/18)         |
|                           | 1.000 | (4-4) | Walker, Derrick vs #15/14 Tennessee (2/6/18)      |
|                           | 1.000 | (4-4) | Carter, Jevon at #7/7 West Virginia (1/27/18)     |
|                           | 1.000 | (4-4) | Davis, Tyler vs RV/RV TEXAS A&M (1/9/18)          |
|                           | 1.000 | (4-4) | Bowden, Jordan at #23/22 Tennessee (1/6/18)       |
|                           | 1.000 | (4-4) | Tremont Waters at LSU (1/3/18)                    |
|                           | 1.000 | (4-4) | Adel, Deng vs RV/RV LOUISVILLE (12/29/17)         |
|                           | 1.000 | (4-4) | Holiday, Aaron vs UCLA (12/23/17)                 |
|                           | 1.000 | (4-4) | SEABORN,MICAH vs Monmouth (12/9/17)               |
|                           | 1.000 | (4-4) | Robinson, Clint vs UIC (11/26/17)                 |
|                           | 1.000 | (4-4) | Toolson, Jake vs Utah Valley (11/10/17)           |
|                           | 1.000 | (3-3) | ALDRIDGE, Peyton vs RV/RV Davidson (03/15/18)     |
|                           | 1.000 | (3-3) | Hudson, Jalen at RV/RV Florida (3/3/18)           |
|                           | 1.000 | (3-3) | West, Lamont at #7/7 West Virginia (1/27/18)      |
|                           | 1.000 | (3-3) | Person, Wesley vs Troy (11/20/17)                 |
| Rebounds                  | 1.000 | (3-3) | Stevens, Bruce vs Ole Miss (02/28/18)             |
| NUDUUIUS                  | 13    |       |   |
|                           | IZ    |       | Maten, Yante vs Georgia (12/31/17)                |

| Assists       | 9 | Robinson, Justin vs RV/RV Virginia Tech (12/16/17)  |
|---------------|---|---|
|               | 8 | Chiozza, Chris vs Florida (1/20/18)                 |
|               | 8 | Holiday, Aaron vs UCLA (12/23/17)                   |
| Steals        | 4 | Stokes, Kamau vs RV/RV Kansas State (3/22/18)       |
|               | 4 | Schofield, Admiral at #23/22 Tennessee (1/6/18)     |
| Blocked Shots | 7 | Konate, Sagaba at #7/7 West Virginia (1/27/18)      |
|               | 5 | Manyang, Akolda vs Utah Valley (11/10/17)           |
| Turnovers     | 7 | Holiday, Aaron vs UCLA (12/23/17)                   |
|               | 5 | PURYEAR, Kevin vs RV/NR MIZZOU (02/24/18)           |
|               | 5 | ROBERTSON, Kassius at Mizzou (2/3/18)               |
|               | 5 | Blount, Jordan vs UIC (11/26/17)                    |
|               | 5 | Bradford, Desonta vs ETSU (11/17/17)                |
|               | 5 | Graham, Devonte' vs #4/3 Kansas (11/14/17)          |
| Fouls         | 5 | Stockard III, Levi vs RV/RV Kansas State (3/22/18)  |
|               | 5 | Sneed, Xavier vs RV/RV Kansas State (3/22/18)       |
|               | 5 | Mawien, Makol vs RV/RV Kansas State (3/22/18)       |
|               | 5 | REIGEL, Rusty vs RV/RV Davidson (03/15/18)          |
|               | 5 | Bowden, Jordan vs #13/12 Tennessee (3/11/18)        |
|               | 5 | PORTER, Jontay vs RV/NR MIZZOU (02/24/18)           |
|               | 5 | PURYEAR, Kevin vs RV/NR MIZZOU (02/24/18)           |
|               | 5 | Sexton, Collin vs RV/RV ALABAMA (2/17/18)           |
|               | 5 | Walker, Derrick vs #15/14 Tennessee (2/6/18)        |
|               | 5 | Stapleton, Xavian vs Mississippi State (1/23/18)    |
|               | 5 | HAASE, Felipe at South Carolina (1/16/18)           |
|               | 5 | Jackson II, William vs Georgia (12/31/17)           |
|               | 5 | Mahmoud, Anas vs RV/RV LOUISVILLE (12/29/17)        |
|               | 5 | Blackshear, Kerry vs RV/RV Virginia Tech (12/16/17) |
|               | 5 | Blount, Jordan vs UIC (11/26/17)                    |
|               | 5 | Ottey, Marcus vs UIC (11/26/17)                     |
|               |   |   |



#### 2017-18 Kentucky Men's Basketball Kentucky Team Game-by-Game Comparison (as of Mar 23, 2018) All games



| Opponent            | 1st   | 2nd   | Score  | Mar  | Total FG    | FG Pct    | 3-Pointers  | 3FG Pct   | Free Throws | FT Pct    | Rebo  | unds | Assist | T/Over | Block | Steal | Fouls |
|---------------------|-------|-------|--------|------|-------------|-----------|-------------|-----------|-------------|-----------|-------|------|--------|--------|-------|-------|-------|
| UTAH VALLEY         | 25/34 | 48/29 | 73-63  | +10  | 26-66/23-56 | .394/.411 | 5-15/5-18   | .333/.278 | 16-23/12-18 | .696/.667 | 38/39 | (1)  | 17/12  | 14/20  | 8/8   | 11/8  | 18/20 |
| VERMONT             | 36/24 | 37/45 | 73-69  | +4   | 26-56/26-58 | .464/.448 | 3-9/10-29   | .333/.345 | 18-23/7-13  | .783/.538 | 36/27 | +9   | 15/14  | 10/7   | 4/1   | 3/1   | 17/18 |
| #4/3 Kansas         | 33/34 | 28/31 | 61-65  | (4)  | 23-55/24-68 | .418/.353 | 3-13/8-28   | .231/.286 | 12-18/9-16  | .667/.563 | 39/39 | -    | 14/17  | 18/11  | 10/2  | 7/12  | 20/15 |
| ETSU                | 36/30 | 42/31 | 78-61  | +17  | 33-58/22-68 | .569/.324 | 9-16/8-31   | .563/.258 | 3-15/9-14   | .200/.643 | 40/37 | +3   | 17/14  | 22/16  | 8/2   | 6/8   | 20/19 |
| TROY                | 41/25 | 29/37 | 70-62  | +8   | 26-59/23-64 | .441/.359 | 3-9/4-27    | .333/.148 | 15-23/12-16 | .652/.750 | 53/30 | +23  | 13/9   | 16/6   | 2/5   | 3/5   | 16/20 |
| FORT WAYNE          | 45/37 | 41/30 | 86-67  | +19  | 33-55/24-60 | .600/.400 | 5-11/12-37  | .455/.324 | 15-24/7-14  | .625/.500 | 44/21 | +23  | 17/13  | 16/10  | 3/0   | 6/8   | 18/20 |
| UIC                 | 52/35 | 55/38 | 107-73 | +34  | 42-63/26-64 | .667/.406 | 4-12/5-18   | .333/.278 | 19-28/16-24 | .679/.667 | 37/33 | +4   | 22/7   | 15/21  | 7/6   | 6/7   | 19/22 |
| HARVARD             | 42/37 | 37/33 | 79-70  | +9   | 26-56/23-62 | .464/.371 | 2-14/12-28  | .143/.429 | 25-30/12-17 | .833/.706 | 37/36 | +1   | 13/13  | 10/15  | 9/3   | 9/4   | 15/21 |
| Monmouth            | 54/31 | 39/45 | 93-76  | +17  | 31-58/26-70 | .534/.371 | 7-19/10-29  | .368/.345 | 24-32/14-18 | .750/.778 | 44/34 | +10  | 20/20  | 19/15  | 8/2   | 7/10  | 18/21 |
| RV/RV VIRGINIA TECH | 41/47 | 52/39 | 93-86  | +7   | 33-68/32-55 | .485/.582 | 11-22/10-22 | .500/.455 | 16-24/12-17 | .667/.706 | 33/30 | +3   | 18/18  | 11/19  | 4/1   | 8/3   | 16/22 |
| UCLA                | 39/39 | 36/44 | 75-83  | (8)  | 29-68/29-61 | .426/.475 | 6-21/12-30  | .286/.400 | 11-16/13-15 | .688/.867 | 36/37 | (1)  | 14/14  | 14/14  | 3/2   | 8/12  | 16/14 |
| RV/RV LOUISVILLE    | 41/27 | 49/34 | 90-61  | +29  | 30-62/24-69 | .484/.348 | 6-13/3-25   | .462/.120 | 24-30/10-13 | .800/.769 | 44/37 | +7   | 13/10  | 11/11  | 5/5   | 5/3   | 19/25 |
| GEORGIA             | 26/27 | 40/34 | 66-61  | +5   | 17-54/23-58 | .315/.397 | 5-16/2-21   | .313/.095 | 27-38/13-21 | .711/.619 | 42/38 | +4   | 10/10  | 9/15   | 6/3   | 8/2   | 23/26 |
| LSU                 | 31/36 | 43/35 | 74-71  | +3   | 31-61/29-65 | .508/.446 | 5-12/6-24   | .417/.250 | 7-13/7-9    | .538/.778 | 35/34 | +1   | 13/14  | 14/11  | 3/5   | 6/6   | 10/14 |
| #23/22 Tennessee    | 37/29 | 28/47 | 65-76  | (11) | 24-52/25-55 | .462/.455 | 7-19/8-22   | .368/.364 | 10-16/18-24 | .625/.750 | 30/37 | (7)  | 14/23  | 16/12  | 4/4   | 7/8   | 23/16 |
| RV/RV TEXAS A&M     | 37/35 | 37/38 | 74-73  | +1   | 24-43/26-52 | .558/.500 | 4-12/7-21   | .333/.333 | 22-34/14-24 | .647/.583 | 28/27 | +1   | 10/14  | 12/12  | 2/5   | 5/4   | 18/25 |
| Vanderbilt          | 36/27 | 38/40 | 74-67  | +7   | 23-43/21-55 | .535/.382 | 3-10/6-25   | .300/.240 | 25-37/19-27 | .676/.704 | 35/30 | +5   | 11/11  | 11/7   | 7/4   | 3/6   | 19/23 |
| South Carolina      | 37/34 | 31/42 | 68-76  | (8)  | 22-49/23-61 | .449/.377 | 1-11/5-23   | .091/.217 | 23-36/25-38 | .639/.658 | 35/40 | (5)  | 7/11   | 16/9   | 5/1   | 5/7   | 32/27 |
| FLORIDA             | 31/33 | 33/33 | 64-66  | (2)  | 26-65/22-66 | .400/.333 | 4-17/6-30   | .235/.200 | 8-12/16-25  | .667/.640 | 49/38 | +11  | 13/12  | 17/7   | 4/4   | 4/6   | 17/14 |
| MISSISSIPPI STATE   | 38/36 | 40/29 | 78-65  | +13  | 25-58/26-67 | .431/.388 | 5-14/5-29   | .357/.172 | 23-30/8-10  | .767/.800 | 41/31 | +10  | 11/16  | 11/11  | 5/4   | 7/5   | 13/23 |
| #7/7 West Virginia  | 33/48 | 50/28 | 83-76  | +7   | 26-58/27-68 | .448/.397 | 8-18/10-24  | .444/.417 | 23-29/12-18 | .793/.667 | 49/34 | +15  | 16/12  | 16/6   | 7/7   | 1/6   | 20/23 |
| VANDERBILT          | 27/33 | 44/38 | 83-81  | +2   | 29-64/28-59 | .453/.475 | 5-14/9-25   | .357/.360 | 20-27/16-23 | .741/.696 | 35/37 | (2)  | 7/14   | 9/15   | 4/3   | 6/3   | 22/23 |
| Mizzou              | 18/28 | 42/41 | 60-69  | (9)  | 21-67/19-41 | .313/.463 | 2-20/7-23   | .100/.304 | 16-23/24-33 | .696/.727 | 40/36 | +4   | 9/13   | 12/20  | 2/8   | 7/3   | 29/20 |
| #15/14 TENNESSEE    | 26/27 | 33/34 | 59-61  | (2)  | 19-45/22-52 | .422/.423 | 3-14/5-21   | .214/.238 | 18-25/12-14 | .720/.857 | 30/32 | (2)  | 7/10   | 15/13  | 4/4   | 4/9   | 18/19 |
| Texas A&M           | 30/26 | 44/59 | 74-85  | (11) | 30-66/31-66 | .455/.470 | 6-15/9-23   | .400/.391 | 8-17/14-23  | .471/.609 | 43/40 | +3   | 15/16  | 12/9   | 5/6   | 3/5   | 21/18 |
| #10/11 Auburn       | 33/39 | 33/37 | 66-76  | (10) | 25-54/22-60 | .463/.367 | 3-14/8-27   | .214/.296 | 13-20/24-28 | .650/.857 | 36/34 | +2   | 9/12   | 14/7   | 4/5   | 2/9   | 21/17 |
| RV/RV ALABAMA       | 39/34 | 42/37 | 81-71  | +10  | 28-64/26-55 | .438/.473 | 4-11/6-24   | .364/.250 | 21-28/13-21 | .750/.619 | 44/27 | +17  | 10/11  | 13/13  | 4/3   | 5/3   | 19/22 |
| RV/RV Arkansas      | 43/43 | 44/29 | 87-72  | +15  | 31-67/25-63 | .463/.397 | 8-21/9-26   | .381/.346 | 17-20/13-18 | .850/.722 | 46/29 | +17  | 16/14  | 11/9   | 4/7   | 7/3   | 19/19 |
| RV/NR MIZZOU        | 44/32 | 43/34 | 87-66  | +21  | 28-51/21-58 | .549/.362 | 10-16/10-31 | .625/.323 | 21-28/14-22 | .750/.636 | 36/32 | +4   | 17/7   | 9/12   | 6/1   | 5/4   | 19/24 |
| OLE MISS            | 50/42 | 46/36 | 96-78  | +18  | 31-62/30-74 | .500/.405 | 8-18/9-30   | .444/.300 | 26-35/9-15  | .743/.600 | 43/35 | +8   | 19/19  | 12/12  | 5/3   | 9/6   | 17/22 |
| RV/RV Florida       | 33/48 | 34/32 | 67-80  | (13) | 24-58/28-57 | .414/.491 | 6-16/10-24  | .375/.417 | 13-22/14-20 | .591/.700 | 36/34 | +2   | 6/15   | 13/10  | 2/3   | 4/8   | 17/20 |
| Georgia             | 30/23 | 32/26 | 62-49  | +13  | 26-61/15-53 | .426/.283 | 5-17/6-23   | .294/.261 | 5-10/13-21  | .500/.619 | 39/42 | (3)  | 14/5   | 5/11   | 1/6   | 4/3   | 16/13 |
| Alabama             | 29/19 | 57/44 | 86-63  | +23  | 27-42/22-58 | .643/.379 | 12-18/8-24  | .667/.333 | 20-28/11-15 | .714/.733 | 27/31 | (4)  | 20/6   | 10/11  | 5/3   | 4/4   | 18/22 |
| #13/12 Tennessee    | 36/31 | 41/41 | 77-72  | +5   | 25-50/23-62 | .500/.371 | 7-16/10-27  | .438/.370 | 20-24/16-20 | .833/.800 | 32/34 | (2)  | 9/14   | 10/10  | 6/3   | 6/4   | 19/21 |
| RV/RV Davidson      | 34/24 | 44/49 | 78-73  | +5   | 26-51/24-61 | .510/.393 | 0-6/11-33   | .000/.333 | 26-32/14-17 | .813/.824 | 36/28 | +8   | 11/12  | 10/9   | 3/2   | 6/2   | 19/22 |
| RV/RV Buffalo       | 51/42 | 44/33 | 95-75  | +20  | 36-64/26-67 | .563/.388 | 7-15/7-31   | .467/.226 | 16-23/16-22 | .696/.727 | 42/30 | +12  | 16/8   | 13/10  | 4/1   | 6/4   | 20/21 |
| RV/RV Kansas State  | 29/33 | 29/28 | 58-61  | (3)  | 16-42/19-54 | .381/.352 | 3-12/9-22   | .250/.409 | 23-37/14-22 | .622/.636 | 38/29 | +9   | 6/12   | 15/10  | 3/2   | 5/11  | 21/30 |

Note: Game totals are displayed in the format TEAM/OPPONENT for each category