



VS



KENTUCKY WILDCATS (2-0, 1-0 SEC)

| 9/1 | CENTRAL MICHIGAN [ESPNU] | W, 35-20 |
|-------|--------------------------|----------|
| 9/8 | at #25 Florida* [SECN] | W, 27-16 |
| 9/15 | MURRAY STATE [SECN-A] | Noon |
| 9/22 | MISSISSIPPI STATE* [TBA] | 7 p.m. |
| 9/29 | SOUTH CAROLINA* | TBA |
| 10/6 | at Texas A&M* | TBA |
| 10/20 | VANDERBILT* | TBA |
| 10/27 | at Missouri* | TBA |
| 11/3 | GEORGIA* | TBA |
| 11/10 | at Tennessee* | TBA |
| 11/17 | MIDDLE TENNESSEE | TBA |
| 11/24 | at Louisville | TBA |

All times ET; *SEC game; Home games in bold

MURRAY STATE RACERS (0-2, 0-0 OVC)

| 8/30 | vs. Southern Illinois | L, 10-49 |
|-------|-------------------------|-----------|
| 9/8 | at Central Arkansas | L, 13-26 |
| 9/15 | at Kentucky [SECN-A] | Noon |
| 9/29 | vs. UT-Martin* | 7 p.m. |
| 10/6 | at Eastern Illinois* | 7 p.m. |
| 10/13 | vs. Tennessee State* | 2 p.m. |
| 10/20 | at Eastern Kentucky* | 3 p.m. |
| 10/27 | vs. Jacksonville State* | 4 p.m. |
| 11/3 | at Tennessee Tech* | 2:30 p.m. |
| 11/10 | vs. Southeast Missouri* | Noon |
| 11/17 | at Austin Peay* | 5 p.m. |
| | | |

All times ET; *SEC game; Home games in bold

ABOUT THE GAME

TV • SEC NETWORK - ALTERNATE

Play-by-Play Mike Morgan Analyst John Congemi Sideline Taylor Davis

RADIO • UK SPORTS NETWORK

Play-by-Play Tom Leach Analyst Jeff Piecoro Sideline Dick Gabriel

SATELLITE RADIO

Channel 191 - XM Channel 103 - Sirius

INTERNET RADIO • www.UKathletics.com

Live Audio - free; Live Stats

TICKETS • UKathletics.com

HASHTAG • #MSUvsUK

SATURDAY, SEPT. 15 • NOON ET • SEC NETWORK ALT LEXINGTON, KY. • KROGER FIELD (61,000)

RIDING HIGH: CATS RETURN HOME WITH PERFECT RECORD IN TACT

Coming off a cathartic win over Florida in The Swamp that soothed 31 years of frustration, Kentucky returns home to face in-state FCS foe Murray State on Saturday. Kickoff is set for noon ET and the game will air on the SEC Network Alternate channel.

Junior running back Benny Snell Jr. has continued his assault on the record books this season, piling up 300 yards on 47 carries with a pair of scores. He has moved into fifth place on the school's career rushing list and now is second with 14 career 100-yard games. He hasn't been a one-man show either, as sophomore running back A.J. Rose and sophomore quarterback Terry Wilson each have added a 100-yard rushing game through the first two weeks.

The UK defense showed out in Gainesville, holding the Gators to 16 points, the second-lowest point total for the Gators in the series during the 31-game streak (14 in 2015). The Cats held the Gators to just six points in the second half, had two sacks and forced two turnovers.

GAME CENTER - #MSUvsUK

KENTUCKY WILDCATS MURRAY STATE RACERS

Record: 2-0 (1-0 SEC) Record: 0-2 (0-0 OVC)

Ranking: AP - RV; Coaches - RV Ranking: N/A

Coach: Mark Stoops (Iowa, '89) Coach: Mitch Stewart (Valdosta St., '05)
Record: 28-36 (6th season) Record: 10-25 (4th season)

at UK: 28-36 (6th season) at MSU: same vs. MSU: 0-0 vs. UK: 0-0

Last Game: W, 27-16, at Florida (9/8) Last Game: L, 13-26, at Central Arkansas

(9/8)

Series: Kentucky leads 1-0 Last Meeting: UK won 37-6 in Lex. (9/6/2003)

QUICK NOTES

- Kentucky ended a 31-game drought against Florida with last week's 27-16 win in Gainesville. UK's last win in Gainesville had been in 1979.
- Kentucky football earned the Reveal Suits National Team of the Week as selected by the Football Writers Association of America for the win over Florida.
- UK moves to 2-0 for the second straight season and fourth time in the past five years.
- UK won its SEC opener for the second year in a row, first time that has been accomplished since 2006-07.
- UK won its SEC road opener for the second year in a row, first time that has been accomplished since 1983-84.
- The Cats have rushed for an average of 301 yards per game through two weeks (303 vs. Florida, 299 vs. Central Michigan).
- Senior LB Josh Allen and senior OG were named SEC Defensive Player of the Week and Offensive Lineman of the Week, respectively, for their stellar play against Florida.
- Sophomore QB Terry Wilson was one of eight quarterbacks who earned a "Stars of the Week" honor by The Manning Award, sponsored by the Allstate Sugar Bowl. He also was named to the Davey O'Brien Award Great 8 list. The The winner of the Davey O'Brien National Quarterback of the Week Award, which will be one of the week's "Great 8" quarterbacks, will be announced Thursday on the Punt & Pass Podcast. Wilson completed 11 of 16 passes for 151 yards and two touchdowns vs. the Gators. He also ran for 105 yards on 10 carries, including a 24-yard TD scamper, averaging 10.5 yards per rush.
- The one-two punch of Benny Snell Jr., and Asim Rose Jr., provided 229 rushing yards vs. Central Michigan. It marked the first time UK had two players rush for 100 yards since Snell and Boom Williams did it in 2016 at Missouri.
- With Snell going for 175 rushing yards and quarterback Terry Wilson adding 105 vs. Florida, the Cats now have back-to-back games with two players rushing for over 100 yards.
- It's the first time UK has had back-to-back games with two players rushing for 100 yards in each
 contest since 1979, Shawn Donigan and Chris Jones vs. Ole Miss on Oct. 13 and Donigan and Terry
 Henry on Oct. 20.
- The Cats' 7.17 yards per rush ranks seventh nationally.
- The Cats' 303.0 rushing yards per game ranks 11th in FBS.
- Benny Snell Jr. ranks fourth nationally in rushing per game (150.0 yards) and fifth nationally with 300 total rushing yards.
- Snell ranks ninth among active FBS players in career rushing yards.





ALPHABETICAL ROSTER

- 94* Abule Abadi-Fitzgerald, DT, Fr-RS, Lakeland, Fla.
- 84 B.J. Alexander, WR, Fr-HS, Miami Gardens, Fla.
- 23* Tyrell Ajian, S, Fr-RS, Mansfield, Ohio
- 82 Josh Ali, WR, So-1L, Hollywood, Fla.
- 41 Josh Allen, OLB, Sr-3L, Montclair, N.J.
- 64 George Asafo-Adjei, OT, Sr-3L, West Chester, Ohio
- 8* Derrick Baity Jr., CB, Sr-3L, Tampa, Fla.
- 2 Dorian Baker, WR, Sr-3L, Cleveland Heights, Ohio
- 39 Elijah Barnett, OLB, Jr-Sq, Lexington, Ky.
- 80 Brenden Bates, TE, Fr-HS, Cincinnati, Ohio
- 37* Tyler Beisner, WR, Fr-HS, Goshen, Ky.
- 23* Brayden Berezowitz, WR, Jr-Sq, Lexington, Ky.
- 27* Bryan Berezowitz, WR, Jr-Sq, Lexington, Ky.
- 29* Zac Berezowitz, WR, Fr-HS Lexington, Ky.
- 53 Blake Best, LS, Jr-2L, Duluth, Ga.
- 95* Quinton Bohanna, NG, So-1L, Cordova, Tenn.
- 33 David Bouvier, WR, Sr-Sq, Lexington, Ky.
- 1 Lynn Bowden Jr., WR, So-1L, Youngstown, Ohio
- 35* Immanuel Bowie, DB, Fr-HS, Lexington, Ky.
- 32* Jamari Brown, DB, 6-1, Sunrise, Fla.
- 95* Miles Butler, K, Sr-1L, Paducah, Ky.
- 90 T.J. Carter, DE, Jr-2L, Mableton, Ga.
- 8* Danny Clark, QB, Fr-RS, Columbus, Ohio
- 87 C.J. Conrad, TE, Sr-3L, LaGrange, Ohio
- 29* Yusuf Corker, S, Fr-RS, McDonough, Ga.
- Tyler Couch, OL, Fr-HS, Paintsville, Ky.Will Crum, WR, Fr-HS, Louisville, Kv.
- 48 Will Crum, WR, Fr-HS, Louisville, Ky. 35* John Daido, WR, So-Sq, Vienna, Va.
- 89 Allen Dailey Jr., WR, Fr-HS, Pinson, Ala.
- 56 Kash Daniel, LB, Jr-2L, Paintsville, Ky.
- 20* Kengera Daniel, DE, Sr-3L, Raleigh, N.C.
- 44 Jamin Davis, LB, Fr-RS, Ludowici, Ga.
- 76 Sebastien Dolcine, OT, Fr-RS, Hollywood, Fla.
- 27* Cedrick Dort Jr., DB, So-1L, Palm Beach Gardens, Fla.
- 61 Austin Dotson, OT, Fr-RS, Belfry, Ky. (Belfry)
- 98 Tymere Dubose DT, Sr-3L, Youngstown, Ohio
- 93* Max Duffy, P, So-TR, Perth, Australia
- 31* Darren Edmond, WR, Fr-HS, Norman, Okla.
- 7 Mike Edwards, S, Sr-3L, Cincinnati, Ohio
- 81 Isaiah Epps, WR, So-1L, Jenks, Okla.79 Luke Fortner, OT. So-1L, Svlvania. O
- 79 Luke Fortner, OT, So-1L, Sylvania, Ohio 86* Brandon Frazier, DE. 6-2, New Orleans, La.
- oo Biailuuli Fiaziei, DE. 0-2, New Ollealis, La
- 37* Stanley Garner, CB, Fr-HS, Parkway, Fla.
- 94* Colin Goodfellow, P, So-Sq, Cleveland, Ohio 3* Jordan Griffin, S, Jr-2L, Riverdale, Ga.
- 69 Collin Hartmann, DE, Fr-HS, Somerset, Ky.
- 55 Committatinianii, DE, F1-115, Somerset, Ry.
- 55 Davoan Hawkins, DL, Fr-HS, Lauderhill, Fla.
- 19 Akeem Hayes, WR, Fr-HS, Hollywood, Fla.
- 36* Patrick Henschen, TE, So-Sq, Newport, Ky.
- 40 Jackson High, LB, So-Sq, Union, Ky.12* Gunnar Hoak, QB, So-Sq, Dublin, Ohio
- 68 Kenneth Horsey, OL, Fr-HS, Sanford, Fla.
- 92 Phil Hoskins, DL, Jr-1L, Toledo, Ohio
- 13 Zy'Aire Hughes, WR, So-1L, Paducah, Ky.
- 52 Drake Jackson, C, So-1L, Versailles, Ky.
- 6 Lonnie Johnson Jr., CB, Sr-1L, Gary, Ind.
- 28 Zach Johnson, RB, Jr-1L, Cincinnati, Ohio
- 34 Jordan Jones, LB, Sr-3L, Youngstown, Ohio
- 58 Alex King, OLB, Fr-RS, Mason, Ohio
- 5 Sihiem King, RB, Sr-3L, Colquitt, Ga.
- 70 Darian King, KB, 31-3E, Colquitt, Ga.

NUMERICAL ROSTER

| | | | NOI | VIER | ICAL | RUSTER |
|------------|--------------------------------|----------|------------|------------|----------------|---|
| 1 | Lynn Bowden Jr. | WR | 6-1 | 195 | So-1L | Youngstown, Ohio (Warren Harding) |
| 2 | Dorian Baker | WR | 6-3 | 205 | Sr-3L | Cleveland Heights, Ohio (Cleveland Heights) |
| 3* | Terry Wilson | QB | 6-3 | 205 | So-JC | Oklahoma City, Okla. (Garden City CC/Oregon/Del City) |
| 3* | Jordan Griffin | S | 6-0 | 194 | Jr-2L | Riverdale, Ga. (Jonesboro) |
| 4 | Joshua Paschal | DL | 6-3 | 278 | So-1L | Olney, Md. (Our Lady of Good Counsel) |
| 5 | Sihiem King | RB | 5-9 | 172 | Sr-3L | Colquitt, Ga. (Colquitt County) |
| 6 | Lonnie Johnson Jr. | CB | 6-3 | 206 | Sr-1L | Gary, Ind. (Garden City CC/Gary West Side) |
| 7 | Mike Edwards | S | 6-0 | 201 | Sr-3L | Cincinnati, Ohio (Winton Woods) |
| 8* | Derrick Baity Jr. | CB | 6-3 | 188 | Sr-3L | Tampa, Fla. (H.B. Plant) |
| 8* | Danny Clark | QB | 6-2 | 232 | Fr-RS | Columbus, Ohio (Archbishop Hoban) |
| 9 | Davonte Robinson | S | 6-2 | 200 | So-1L | Lexington, Ky. (Henry Clay) |
| 10 | Asim "A.J." Rose | RB | 6-1 | 208 | So-1L | Cleveland, Ohio (Garfield Heights) |
| 11 | Tavin Richardson | WR | 6-3 | 207 | Jr-2L | Greer, S.C. (Byrnes) |
| 12* | Gunnar Hoak | QB | 6-4 | 206 | So-Sq | Dublin, Ohio (Dublin Coffman) |
| 12* | Chance Poore | K | 6-2 | 210 | Fr-HS | Anderson, S.C. (Westside) |
| 13 | Zy'Aire Hughes | WR | 6-1 | 182 | So-1L | Paducah, Ky. (McCracken County) |
| 14 | Ahmad Wagner | WR | 6-5 | 238 | Jr-TR | Huber Heights, Ohio (Iowa/Wayne) |
| 15* | Kolbe Langhi | QB | 6-4 | 209 | Fr-HS | Hopkinsville, Ky. (Christian County) |
| 15* | Jordan Wright | OLB | 6-5 | 236 | Fr-RS | Fort Lauderdale, Fla. (Dillard) |
| 17 | Walker Wood | QB | 6-0 | 190 | Fr-RS | Lexington, Ky. (Lafayette) |
| 18 | Clevan Thomas Jr. | WR | 5-11 | 207 | So-1L | Miami, Fla. (Charles W. Flanagan) |
| 19 | Akeem Hayes | WR | 5-8 | 153 | Fr-HS | Hollywood, Fla. (Chaminade-Madonna) |
| 20* | Kengera Daniel | DE | 6-5 | 235 | Sr-3L | Raleigh, N.C. (Millbrook) |
| 20* | Kavosiey Smoke | RB | 5-9 | 219 | Fr-HS | Wetumpka, Ala. (Wetumpka) |
| 21 | Chris Westry | CB | 6-4 | 197 | Sr-3L | Orange Park, Fla. (Oakleaf) |
| 22 | Chris Oats | LB | 6-3 | 228 | Fr-HS | Cincinnati, Ohio (Winton Woods) |
| 23* | Brayden Berezowitz | WR | 5-9 | 180 | Jr-Sq | Lexington, Ky. (Henry Clay) |
| 23* | Tyrell Ajian | S | 6-0 | 187 | Fr-RS | Mansfield, Ohio (Madison Comprehensive) |
| 24 | Christopher Rodriguez Jr. | | 5-11 | 218 | Fr-HS | McDonough, Ga. (Ola) |
| 25* | Brett Slusher | WR | 6-2 | 193 | Jr-Sq | Fort Mitchell, Ky. (Beechwood) |
| 25* | Darius West | S | 6-0 | 210 | Sr-3L | Lima, Ohio (Central Catholic) |
| 26* | Benny Snell Jr. | RB | 5-11 | 223 | Jr-2L | Westerville, Ohio (Westerville Central) |
| 26* | Michael Nesbitt | DB | 6-0 | 196 | Fr-RS | Fort Lauderdale, Fla. (Boyd Anderson) |
| 27* | Cedrick Dort Jr. | DB | 5-11 | 176 | So-1L | Palm Beach Gardens, Fla. (Dwyer) |
| 27* | Bryan Berezowitz | WR | 5-9 | 180 | Jr-Sq | Lexington, Ky. (Henry Clay) |
| 28 | Zach Johnson | RB | 5-10 | 185 | Jr-1L | Cincinnati, Ohio (Colerain) |
| 29* | Zac Berezowitz | WR | 5-11 | 180 | Fr-HS | Lexington, Ky. (Henry Clay) |
| 29* | Yusuf Corker | S | 6-0 | 185 | Fr-RS | McDonough, Ga. (Woodland) |
| 30* | Domonique Williams | СВ | 5-10 | 184 | Jr-JC | Knoxville, Tenn. (Highland CC/Fulton) |
| 30* | Donald Smith | RB | 5-6 | 170 | So-Sq | Harrodsburg, Ky. (Mercer County) |
| 31* | Darren Edmond | WR | 5-11 | 184 | Fr-HS | Norman, Okla. (Paul Laurence Dunbar - KY) |
| 31* | Jamar Watson | OLB | 6-3 | 234 | So-1L | Forestville, Md. (Bishop McNamara) |
| 32* 32* | Jamari Brown | DB | 6-1 | 187 | Fr-HS | Sunrise, Fla. (Blanche Ely) |
| | Tyler Markray | RB | | 214 | | West Bloomfield, Mich. (Walled Lake Central) |
| 33 | David Bouvier | WR | 5-9 6-2 | 168 218 | Sr-Sq | Lexington, Ky. (Lexington Catholic) |
| 34 35* | Jordan Jones | LB DB | 6-2 5-9 | | Sr-3L | Youngstown, Ohio (Cardinal Mooney) |
| 35* 35* | Immanuel Bowie John Daido | DB WR | 5-9 6-5 | 167 213 | Fr-HS So-Sq | Lexington, Ky. (Tatescreek) Vienna, Va. (Oakton) |
| 36* | Patrick Henschen | TE | 6-6 | 213 | So-Sq | Newport, Ky. (Newport Central Catholic) |
| 36* | | | 6-2 | | 50-5q Fr-HS | Pompano Beach, Fla. (Deerfield Beach) |
| 37* | Ashtan Pierre Tyler Beisner | LB WR | 5-9 | 200 142 | Fr-HS | Goshen, Ky. (North Oldham) |
| 37* | Stanley Garner | CB | 5-9 6-1 | 171 | Fr-HS | Parkway, Fla. (Dillard) |
| 38 | William Nalty | LB | 6-0 | 228 | So-Sq | Metairie, La. (Metairie Park Country Day) |
| 38 39 | Elijah Barnett | LB | 6-3 | 238 | Jr-Sq | Lexington, Ky. (Henry Clay) |
| 39 40 | Jackson High | LB | 5-11 | 238 | So-Sq | Union, Ky. (Ryle) |
| 41 | Josh Allen | OLB | 6-5 | 260 | Sr-3L | Montclair, N.J. (Montclair) |
| 42 | Tristan Yeomans | LS | 6-2 | 208 | Sr-2L | Waycross, Ga. (Ware County/New Mexico Military) |
| 43 | DeAndre Square | LB | 6-1 | 208 | Fr-HS | Detroit, Mich. (Cass Tech) |
| 43 44 | Jamin Davis | LB | 6-4 | 208 | Fr-RS | Ludowici, Ga. (Long County) |
| 45 | Jaylen Scott | DB | 5-10 | 200 | | Clarksville, Tenn. (Kenwood/ASA College Miami) |
| 46 | Drew Schlegel | | 35-10 | 218 | Jr-Sq | Parker, Colo. (Regis Jesuit) |
| 47 | Harold Lacy | LB | 6-2 | 225 | So-TR | Memphis, Tenn. (Middle Tennessee/Cordova) |
| 47 | Will Crum | WR | 6-6 | 195 | Fr-HS | Louisville, Ky. (St. Xavier) |
| 49 | Shawn Lawson | DE | 6-3 | 220 | Fr-HS | Jonesboro, Ga. (Jonesboro) |
| 50 | Marquan McCall | DL | 6-3 | 368 | Fr-HS | Detroit, Mich. (Oak Park) |
| | qualititicali | | | 200 | | Decidit, When (Out Falk) |





Versailles, Ky. (Woodford County)

| 47 | Harold Lacy, LB, So-TR, Memphis, Tenn. |
|-----------|---|
| 15* | Kolbe Langhi, QB, Fr-HS, Hopkinsville, Ky. |
| 49 | Shawn Lawson, DE, Fr-HS, Jonesboro, Ga. |
| 78 | Nick Lewis, OT, Fr-HS, Jacksonville, Fla. |
| 59 | Kordell Looney, DT, So-1L, Springfield, Ohio |
| 93* | Jerquavion Mahone, DL, Fr-HS, Jordan City, Ga. |
| 32* | Tyler Markray, RB, Fr-HS, West Bloomfield, Mich. |
| 50 | Marquan McCall DL, 6-3, Detroit, Mich. |
| 86* | Grant McKinniss, P, Jr-1L, Findlay, Ohio |
| 99 | Adrian Middleton, DT, Sr-3L, Bowling Green, Ky. |
| 38 | William Nalty, LB, So-Sq, Metairie, La. |
| 73 | Matthew Napier, OT, Fr-HS, Nicholasville, Ky. |
| 26* | Michael Nesbitt, DB, Fr-RS, Fort Lauderdale, Fla. |
| 22 | Chris Oats, LB, Fr-HS, Cincinnati, Ohio |
| 85 | Bryce Oliver, WR, Fr-HS, Fort Lauderdale, Fla. |
| 4 | Joshua Paschal, DL, So-1L, Olney, Md. |
| 36* | Ashtan Pierre, LB, Fr-HS, Pompano Beach, Fla. |
| 12* | Chance Poore, K, Fr-HS, Anderson, S.C. |
| 72 | E.J. Price, OL, So-TR, Lawrenceville, Ga. |
| 11 | Tavin Richardson, WR, Jr-2L Greer, S.C. |
| 83 | Justin Rigg, TE, Jr-2L, Springboro, Ohio |
| 9 | Davonte Robinson, S, So-1L, Lexington, Ky. |
| 24 | Christopher Rodriguez Jr., RB, Fr-HS,McDonough, Ga. |
| 10 | Asim "A.J." Rose, RB, So-1L, Cleveland, Ohio |
| 96 | Matt Ruffolo, K, So-Sq, Centerville, Ohio |
| 46 | Drew Schlegel, TE/FB, Jr-Sq, Parker, Colo. |
| 45 | Jaylen Scott, DB, So-TR, Clarksville, Tenn. |
| 25* | Brett Slusher, WR, Jr-Sq, Fort Mitchell, Ky. |
| 30* | Donald Smith, RB, So-Sq, Harrodsburg, Ky. |
| 20* | Kavosiey Smoke, RB, Fr-HS, Wetumpka, Ala. |
| 26* | Benny Snell Jr., RB, Jr-2L, Westerville, Ohio |
| 43 | DeAndre Square, LB, Fr-HS, Detroit, Mich. |
| 65 | "Bunchy" Stallings, OG, Sr-2L, McComb, Miss. |
| 71 | Logan Stenberg, OG, Jr-2L, Madison, Ala. |
| 91 | Calvin Taylor Jr., DE, Jr-1L, Augusta, Ga |
| 18 | Clevan Thomas Jr., WR, So-1L, Miami, Fla. |
| 63 | Sam Turner, OT, Fr-HS, Hazard, Ky. |
| 88 | Keaton Upshaw, TE, Fr-HS, Lima, Ohio |
| 14 | Ahmad Wagner, WR, Jr-TR, Huber Heights, Ohio |
| 66 | Naasir Watkins, OL, Fr-RS, Laurel, Md. |
| 31* | Jamar Watson, OLB, So-1L, Forestville, Md. |
| 25* | Darius West, S, Sr-3L, Lima, Ohio |
| 21 | Chris Westry, CB, Sr-3L, Orange Park, Fla. |
| 97 | Chris Whittaker, OLB, Fr-RS, Hollywood, Fla. |
| 30* | Domonique Williams, CB, Jr-JC, Knoxville, Tenn. |
| 3* | Terry Wilson, QB, So-JC, Oklahoma City, Okla. |
| 60 | Quintin Wilson, C, Fr-HS, Cincinnati, Ohio |
| | Mason Wolfe, OT, Jr-1L, Henderson, Ky. |
| 77 17 | Walker Wood, QB, Fr-RS, Lexington, Ky. |
| 17 15* | Jordan Wright, OLB, Fr-RS, Fort Lauderdale, Fla. |
| | Tristan Yeomans, LS, Sr-2L, Waycross, Ga |
| 42 67 | Landon Young, OT, Jr-2L, Lexington, Ky. |
| 67 | Landon foung, O1, 11-2L, Lexington, Ky. |

| 52 | Drake Jackson | С | 6-2 | 303 | So-1L |
|-----|------------------------|-----|------|-----|-------|
| 53 | Blake Best | LS | 6-1 | 220 | Jr-2L |
| 55 | Davoan Hawkins | DL | 6-2 | 271 | Fr-HS |
| 56 | Kash Daniel | LB | 6-1 | 242 | Jr-2L |
| 58 | Alex King | OLB | 6-3 | 236 | Fr-RS |
| 59 | Kordell Looney | DT | 6-3 | 297 | So-1L |
| 60 | Quintin Wilson | С | 6-1 | 311 | Fr-HS |
| 61 | Austin Dotson | OT | 6-6 | 322 | Fr-RS |
| 62 | Tyler Couch | OL | 6-1 | 243 | Fr-HS |
| 63 | Sam Turner | OL | 6-10 | 310 | Fr-HS |
| 64 | George Asafo-Adjei | OT | 6-5 | 315 | Sr-3L |
| 65 | "Bunchy" Stallings | OG | 6-3 | 305 | Sr-2L |
| 66 | Naasir Watkins | OL | 6-5 | 318 | Fr-RS |
| 67 | Landon Young | OT | 6-7 | 305 | Jr-2L |
| 68 | Kenneth Horsey | OL | 6-3 | 332 | Fr-HS |
| 69 | Collin Hartmann | DL | 6-4 | 265 | Fr-HS |
| 70 | Darian Kinnard | OL | 6-5 | 357 | Fr-HS |
| 71 | Logan Stenberg | OG | 6-6 | 320 | Jr-2L |
| 72 | E.J. Price | OL | 6-6 | 305 | So-TR |
| 73 | Matthew Napier | OL | 6-6 | 329 | Fr-HS |
| 76 | Sebastien Dolcine | OT | 6-4 | 318 | Fr-RS |
| 77 | Mason Wolfe | OT | 6-6 | 315 | Jr-1L |
| 78 | Nick Lewis | OT | 6-9 | 350 | Fr-HS |
| 79 | Luke Fortner | OT | 6-6 | 293 | So-1L |
| 80 | Brenden Bates | TE | 6-4 | 240 | Fr-HS |
| 81 | Isaiah Epps | WR | 6-2 | 181 | So-1L |
| 82 | Josh Ali | WR | 6-0 | 181 | So-1L |
| 83 | Justin Rigg | TE | 6-6 | 257 | Jr-2L |
| 84 | B.J. Alexander | WR | 6-3 | 178 | Fr-HS |
| 85 | Bryce Oliver | WR | 6-1 | 209 | Fr-HS |
| 86* | Brandon Frazier | DE | 6-2 | 243 | Fr-RS |
| 86* | Grant McKinniss | Р | 6-1 | 200 | Jr-1L |
| 87 | C.J. Conrad | TE | 6-5 | 252 | Sr-3L |
| 88 | Keaton Upshaw | TE | 6-5 | 234 | Fr-HS |
| 89 | Allen Dailey Jr. | WR | 6-2 | 202 | Fr-HS |
| 90 | T.J. Carter | DE | 6-4 | 265 | Jr-2L |
| 91 | Calvin Taylor Jr. | DE | 6-9 | 300 | Jr-1L |
| 92 | Phil Hoskins | DL | 6-5 | 306 | Jr-1L |
| 93* | Max Duffy | Р | 6-1 | 194 | So-TR |
| 93* | Jerquavion Mahone | DL | 6-3 | 308 | Fr-HS |
| 94* | Colin Goodfellow | Р | 6-2 | 218 | So-Sq |
| 94* | Abule Abadi-Fitzgerald | DT | 6-6 | 281 | Fr-RS |
| 95* | Quinton Bohanna | NG | 6-4 | 340 | So-1L |
| 95* | Miles Butler | K | 5-9 | 165 | Sr-1L |
| 96 | Matt Ruffolo | K | 5-11 | 215 | So-Sq |
| 97 | Chris Whittaker | OLB | 6-3 | 227 | Fr-RS |
| 98 | Tymere Dubose | DT | 6-5 | 315 | Sr-3L |
| 99 | Adrian Middleton | DT | 6-3 | 298 | Sr-3L |
| | | | | | |

Duluth, Ga. (Peachtree Ridge) Lauderhill, Fla. (Chaminade-Madonna) Paintsville, Ky. (Paintsville) Mason, Ohio (William Mason) Springfield, Ohio (Springfield) Cincinnati, Ohio (Turpin) Belfry, Ky. (Belfry) Paintsville, Ky. (Paintsville) Hazard, Ky. (Perry County Central) West Chester, Ohio (Lakota West) McComb, Miss. (Spain Park) Laurel, Md. (Our Lady of Good Counsel) Lexington, Ky. (Lafayette) Sanford, Fla. (Sanford Seminole) Somerset, Ky. (Somerset) Knoxville, Tenn. (St. Ignatius - Ohio) Madison, Ala. (James Clemens) Lawrenceville, Ga. (USC/Archer) Nicholasville, Ky. (East Jessamine) Hollywood, Fla. (Miramar) Henderson, Ky. (Henderson County) Jacksonville, Fla. (The Bolles School) Sylvania, Ohio (Sylvania Northview) Cincinnati, Ohio (Archbishop Moeller) Jenks, Okla. (Jenks) Hollywood, Fla. (Chaminade-Madonna) Springboro, Ohio (Springboro) Miami Gardens, Fla. (Chaminade-Madonna) Fort Lauderdale, Fla. (Dillard) New Orleans, La. (Jackson State/John Ehret) Findlay, Ohio (Findlay) LaGrange, Ohio (Keystone) Lima, Ohio (Lima Senior) Pinson, Ala. (Pinson Valley) Mableton, Ga. (Whitefield Academy) Augusta, Ga. (Augusta Christian) Toledo, Ohio (Highland CC/Whitmer) Perth, Australia (Curtin Univ./Kent Street) Jordan City, Ga. (Manchester) Cleveland, Ohio (St. Ignatius) Lakeland, Fla. (Victory Christian Academy) Cordova, Tenn. (Cordova) Paducah, Ky. (Tilghman) Centerville, Ohio (Archbishop Alter) Hollywood, Fla. (Chaminade-Madonna) Youngstown, Ohio (Youngstown Christian) Bowling Green, Ky. (South Warren)

PRONOUNCIATION GUIDE

Abule (ah-BOO-lay) Abadi (ah-BODY) Fitzgerald George Asafo (ah-SAH-fo)-Adjei (ad-JAY)

Tyrell Ajian (a-jun)

Derrick Baity (same as "batey")

David Bouvier (Boo-VEE-ay)

Lynn Bowden (BO-den - long "o sound)

Bryan, Brayden and Zac Berezowitz: Berezowitz

(BREZ-o-wits)

Yusuf (YOU-suf) Corker John Daido (DAY-doe) Kengera (ken-JAIR-uh) Daniel Jamin (JAY-min) Davis

Tymere Dobose (du-BOSE)

Sebastien Dolcine (dole-SEEN) Davoan (day-VEE-on) Hawkins Patrick Henschen (HEN-chen)

Zy'Aire (ZY-air) Hughes

Sihiem (sah-HEEM) King

Jerquavion (jer-QUAY-vee-on) Mahone

Tavin (TAY-vin) Richardson Drew Schlegel (SHLAY-gul)

Kavosiey (kah-VAH-see-ay) Smoke

Clevan (clee-VAN - like the van you drive) Thomas

Naasir (nah-SEER) Watkins Tristan Yeomans (YO-mans)



UK Media Relations Susan Lax

WEEKLY MEDIA SCHEDULE - WEEK 3 - MURRAY STATE GAME

859.608.5019 slax0@uky.edu

| Monday - 10 | Tuesday - 11 | Wednesday - 12 | Thursday - 13 | Friday - 14 | Saturday - 15 | Sunday - 16 |
|--|---|---|---|-----------------|---|-----------------|
| Weekly news conference/ luncheon. Lunch 11:15 a.m.; Stoops at Noon | Interview request deadline 5:30 p.m., offensive players/ coaches | Interview request deadline 5:30 p.m., defensive players/ coaches | Coach Stoops media availability after practice, 5:20 p.m. | No availability | Murray State at UK Noon ET Kroger Field SEC Network-Alt. | No availability |

QUICK FACTS

Location: Lexington, Ky. Founded: 1865 Enrollment: 30,000 Nickname: Wildcats

Colors: Blue (PMS 286) and White Conference: Southeastern (Eastern Division)

Stadium: Kroger Field (61,000) President: Dr. Eli Capilouto Athletics Director: Mitch Barnhart Faculty Representative: Joseph L. Fink III

COACHING STAFF

Assistant Coaches: Steve Clinkscale, defensive backs

Eddie Gran, assistant head coach offense/

running backs

Darin Hinshaw, co-offensive coordinator,

Dean Hood, special teams coordinator, defensive

backs Matt House, defensive coordinator/inside

linebackers Derrick LeBlanc, defensive line

Vince Marrow, tight ends, recruiting coord. John Schlarman, offensive line

Michael Smith, wide receivers Brad White, outside linebackers

Graduate Assistant Coaches:

Michael Colosimo, offense Evan McKissack, offense Courtney Love, defense Maxwell Smith, defense

Quality Control:

Josh Estes-Waugh, quality control Tommy Mangino, quality control Louie Matsakis, quality control Josh Pruitt, quality control Dillon Sanders, quality control

FOOTBALL ATHLETICS COMMUNICATIONS AND PUBLIC RELATIONS STAFF DIRECTORY

Assistant AD/Athletics Communications and PR/ Stoops Contact

Tony Neely - 859-576-9943 (cell) tneely@uky.edu

Associate Athletics Communications and PR **Director/Football Contact**

Susan Lax - 859-608-5019 (cell) slax0@uky.edu

Assistant Athletics Communications and PR **Director/Secondary Football Contact** Matt May - 859-806-7463 (cell) matt.may@uky.edu

Associate Athletics Communications and PR Director/Credentials and Press Box Coordinator Evan Crane - 859-257-8431 wesley.crane@uky.edu

Office Coordinator

Stephanie Guy - 859-257-3838 stephanie.guy@uky.edu

MEDIA INFORMATION

CREDENTIAL REQUESTS

Media credentials for the 2018 University of Kentucky football home schedule should be

requested online at www.sportssystems.com/kentucky.

Credentials should be requested by the sports editor/director of the media entity. All of the credential requests from a media outlet should go on one credential form. If you have any questions, please contact Evan Crane at 859-257-3838.

Credentials for away games should be requested through the home team media relations director.

UK WEBSITE -- UKATHLETICS.COM

Visit the official University of Kentucky Athletics web site at UKathletics.com. The official Southeastern Conference web site is secsports.com.

UK MEDIA CONFERENCE

Every Monday - excluding bye weeks - head coach Mark Stoops will host a news conference/ luncheon in the Kroger Field Media Room inside Gate 1. Lunch will be served at 11:15 a.m. in the recruiting room by Gate 14 with Coach Stoops talking at Noon in the media room.

UK NEWS CONFERENCE VIDEO

The Mark Stoops news conferences held on Mondays during the season will be available to the media for video download through XOS Video. E-mail Susan Lax for access information.

SEC HEAD COACHES' TELECONFERENCE

The SEC head coaches' teleconference is on Wednesdays from 11 a.m. to 1 p.m. ET. Coach Mark Stoops' time slot is 12:40 p.m. The call-in number is 877-381-5694. A passcode will be issued each week by the SEC office.

INTERVIEWS AT PRACTICE

Interviews will be conducted at the Joe Craft Football Training Center or by telephone at the conclusion of each practice on Tuesdays and Wednesdays.

COLLEGEPRESSBOX.COM

Collegepressbox.com is the official media website for Division I football. Access and download weekly game notes, quotes, statistics, media guides, headshots, logos and more for each conference and its member schools. Login information will be distributed to accredited media or you can apply for a password at collegepressbox.com/password.

FOLLOW KENTUCKY FOOTBALL ON SOCIAL MEDIA



@UKFootball @UKCoachStoops @CoachMHouse @CoachDeanHood @CoachMichaelSmi @CoachWhiteFB

@DLTough @CoachHinshaw @vincemarrow @CoachSchlarman @CoachGran @coachclink



Kentucky Football

Kentucky Wildcats



@UKFootball



UKStoopsTroops







| SEC STANDINGS | | | | | | | |
|------------------|------|-------|-----|-------|--|--|--|
| EASTERN DIVISION | | | | | | | |
| Team | SEC | Pct. | All | Pct. | | | |
| KENTUCKY | 1-0 | 1.000 | 2-0 | 1.000 | | | |
| Georgia | 1-0 | 1.000 | 2-0 | 1.000 | | | |
| Missouri | 0-0 | | 2-0 | 1.000 | | | |
| Vanderbilt | 0-0 | | 2-0 | 1.000 | | | |
| Tennessee | 0-0 | | 1-1 | 1.000 | | | |
| Florida | 0-1 | .000 | 1-1 | .500 | | | |
| South Carolina | 0-1 | .000 | 1-1 | .500 | | | |
| | | | | | | | |
| WESTERN DIVI | SION | | | | | | |
| Team | SEC | Pct. | All | Pct. | | | |
| Alabama | 0-0 | | 2-0 | 1.000 | | | |
| Auburn | 0-0 | | 2-0 | 1.000 | | | |
| LSU | 0-0 | | 2-0 | 1.000 | | | |
| Miss. State | 0-0 | | 2-0 | 1.000 | | | |
| Ole Miss | 0-0 | | 2-0 | 1.000 | | | |
| Arkansas | 0-0 | | 1-1 | .500 | | | |
| Texas A&M | 0-0 | | 1-1 | .500 | | | |

WEEK ONE IN SEC

September 15
MURRAY STATE AT KENTUCKY
NOON; SEC NETWORK - ALT.

UTEP at Tennessee Noon; SEC Network

Vanderbilt at Notre Dame 2:30 p.m.; NBC

LSU at Auburn 3:30 p.m.; CBS

Colorado State at Florida 4 p.m.; SEC Network

North Texas at Arkansas 4 p.m.; SEC Network

Alabama at Ole Miss 7 p.m.; ESPN

Middle Tennessee at Georgia 7:15 p.m.; ESPN2

Louisiana at Mississippi State 7:30 p.m.; SEC Network

Marshall at South Carolina 7:30 p.m.; ESPNU

Louisiana-Monroe at Texas A&M 7:30 p.m.; SEC Network

Missouri at Purdue 7:30 p.m.; Big Ten Network All times ET

- Linebacker Kash Daniel leads the SEC in tackles per game at 11.0
- This is coach Mark Stoops' sixth season in Lexington and the Wildcats have either matched or exceeded the previous season's win total in each of the past five seasons.
- UK is one of only two schools in the nation that has tied or improved its win total in each of the last five seasons. The other is New Mexico State.
- Last season, the Wildcats finished 7-6, overall 4-4 in the SEC. It marked the first time in 40 years that UK has won at least seven games and finished at least .500 in the SEC in back-to-back seasons
- It was UK's second consecutive 4-4 league mark, the first time the Wildcats have achieved that since 1998-99.
- UK finished third in the SEC Eastern Division in 2017 and second in 2016, marking UK's highest finishes since the league split into division in 1992.
- The Cats have appeared in back-to-back bowl games for the first time since 2009 and 2010.
- Five Wildcats have received preseason all-conference recognition, led by the sturdy legs of junior running back Benny Snell Jr. and the explosive playmaking of senior tight end C.J. Conrad on offense as well as the dynamic pass rushing of senior linebacker Josh Allen and Mr. Consistency senior saftey Mike Edwards on defense. Sophomore all-purpose player Lynn Bowden Jr., has also been recognized as a receiver and return specialist.
- Five Wildcats are on national award watch lists. <u>Josh Allen</u> Bednarik Award and Butkus Award; <u>Lynn Bowden Jr.</u> Paul Hornung Award; <u>C.J. Conrad</u> Allstate FCA Good Works Team, Mackey Award; Wuerffel Trophy; <u>Mike Edwards</u> Bednarik Award, Thorpe Award, Bronko Nagurski Trophy; <u>Benny Snell Jr.</u> Doak Walker Award, Maxwell Award, Walter Camp Player of the Year.
- The Wildcats are scheduled to face a challenging schedule as they will play two opponents ranked in the AP Preseason Top 25, including No. 3 Georgia, and No. 18 Mississippi State and three more who are receiving votes (South Carolina, Florida and Texas A&M).
- UK had a new starting quarterback in the opener for the fourth consecutive season (2015 Patrick Towles, 2016 Drew Barker, 2017 Stephen Johnson, 2018 Terry Wilson) and eighth time in the past nine years (2010 Mike Hartline, 2011 Morgan Newton, 2012 Maxwell Smith, 2013 Jalen Whitlow.
- Kentucky entered the 2018 season without a quarterback who had thrown a pass in an FBS game.
- The UK defense is a deep and experienced unit, returning 14 of its top 19 tacklers from last season. Those returnees totaled 573 tackles, 40.5 tackles for loss and 19.5 sacks. The unit held six opponents under 100 yards rushing last season, the most in a given year since 1949.

NEWS AND NOTES FROM THE WIN OVER FLORIDA...

- The win ended a 31-game drought against the Gators.
- Was UK's first win in Gainesville since 1979 and first time UK has defeated a ranked UF team in Gainesville.
- Was UK's first win over a ranked Florida team since 1976, when UF was ranked No. 15.
- Moved the Cats to 2-0 for the second straight season and fourth time in the past five years.
- Won SEC opener for the second year in a row, first time that has been accomplished since 2006-07.
- Won SEC road opener for the second year in a row, first time that has been accomplished since
- Was Kentucky's first win over a ranked opponent since winning at No. 11 Louisville in 2016.
- Was UK's first win over a ranked SEC opponent since No. 25 Missouri in 2015.
- Was UK's first road win over a ranked SEC opponent since 1998 at No. 21 LSU.
- Was UK's largest margin of victory in a road win vs. a ranked SEC opponent (11 points) since October 15th, 1977 at LSU (20 points)
- The 16 points scored by Florida was the second-lowest total for the Gators in the series since 1986. The Gators scored 14 in 2015 in a 14-9 win in Lexington.
- Kentucky is the first school to rush for at least 300 yards against Florida since 2002 (Miami (FL), September 7, 2002).
- Benny Snell is the fourth SEC player since 2000 to rush for 175+ yards at Florida (Travis Stephens, Marcus Lattimore, Trent Richardson).
- Terry Wilson is the only player since 2000 to have at least 150 passing yards and 100 rushing yards in a single game against Florida.
- Game balls were awarded to offensive line coach John Schlarman, who is battling serious illness, and sophomore defensive end Josh Paschal, who is currently out of action while receiving treatment for a malignant melanoma on his foot. The team is wearing bracelets that read "JPon3" and "#SchlarmanStrong", as well as helmet stickers honoring the two.



KENTUCKY IN THE POLLS

| П | | | | |
|---|--|---------------------|---------------------------|------------|
| | DATE Preseason Week 2 Week 3 Week 4 Week 5 Week 6 Week 7 Week 8 Week 9 Week 10 Week 11 Week 12 Week 13 | AP RV - RV | COACHES RV RV RV | <u>BCS</u> |
| | Week 14 Week 15 | | | |
| | | | | |

2018 OPPONENTS IN THE POLLS

WEEK 3 (SEPT. 10)

| OPPONENT | AP | COACHES |
|-------------------|----|---------|
| Central Michigan | - | - |
| Florida | - | - |
| Murray State | - | - |
| Mississippi State | 16 | 16 |
| South Carolina | RV | RV |
| Texas A&M | RV | RV |
| Vanderbilt | - | RV |
| Missouri | - | RV |
| Georgia | 3 | 3 |
| Tennessee | - | - |
| Middle Tennessee | - | - |
| Louisville | - | - |

HONORING THE CATS IN 2018

KENTUCKY

Reveal Suits National Team of the Week (9/10)

JOSH ALLEN

SEC Defensive Player of the Week (9/10) First-Team Preseason All-SEC (Coaches) First-Team Preseason All-SEC (Street and Smith's) Second-Team Preseason All-SEC (Media, Phil Steele, Lindv's) Third-Team Defense Preseason All-SEC (Athlon Sports)

DERRICK BAITY

Preseason Third-Team All-SEC (Lindy's)

LYNN BOWDEN JR.

Third-Team All-Purpose and Return Specialist Preseason All-SEC (Coaches)

Third-Team All-Purpose Preseason All-SEC (Athlon Sports)

C.J. CONRAD

Third-Team Preseason All-SEC (Coaches) Third-Team Preseason All-SEC (Media) Second-Team Preseason All-SEC (Athlon Sports, Phil Steele, Lindy's)

MIKE EDWARDS

First-Team Preseason All-SEC (Coaches, Athlon Sports, Street and Smith's, Lindy's Second-Team Preseason All-SEC (Media)

BENNY SNELL JR.

First-Team Preseason All-SEC (Coaches, Media, Athlon Sports, Phil Steele, Street and Smith's, Lindy's)

BUNCHY STALLINGS

SEC Offensive Lineman of the Week (9/10) Third-Team Preseason All-SEC (Athlon Sports)

TERRY WILSON

Manning Award "Stars of the Week" (9/10) Davey O'Brien Award's Great 8 List (9/10)

KENTUCKY MURRAY STATE 2-0 Record 31.0......Scoring/game.......11.5

COMPARISON STATS

KENTUCKY NAMED REVEAL SUITS NATIONAL TEAM OF THE WEEK

Kentucky's streak-busting 27-16 win at No. 25 Florida on Saturday night earned recognition as the Reveal Suits National Team of the Week as selected by the Football Writers Association of America.

The Wildcats scored a cathartic victory at Ben Hill Griffin Stadium, ending the Gators' 31-game winning streak in the series. It was the Cats' first win over Florida since 1986, first win in Gainesville since 1979 and first-ever win in The Swamp over a ranked Florida squad.

This is the second time UK has been selected as the national team of the week by the FWAA. also receiving the honor in September 2007 after knocking off Arkansas 42-29 in Fayetteville one week after upsetting No. 9 Louisville in Lexington.

On Saturday, the Cats erased a 10-7 halftime deficit with a pair of touchdowns that gave them a 21-10 lead deep into the fourth quarter. Florida cut the deficit to 21-16 with 3:34 remaining but the Cats ran the clock to under a minute before pinning the Gators deep in their own territory with a final shot at scoring. UK linebacker Josh Allen's strip sack that was returned for a touchdown by safety Davonte Robinson sealed the victory.

The 16 points scored by Florida was the second-lowest total for the Gators in the series since 1986. The Gators scored 14 in 2015 in a 14-9 win in Lexington.

HANGING WITH THE HOME-IES

- When Kentucky broke through under former coach Rich Brooks from 2006-08 it was done in large part because of a home-grown nucleus led by quarterback Andre' Woodson (Radcliff), wide receiver Keenan Burton (Louisville), tight end Jacob Tamme (Danville), defensive tackle Corey Peters (Louisville) and others.
- Coming off the win over Florida, arguably the program's most significant win since the 2007 triple-overtime victory over No. 1 LSU, it's notable that the team once again has a strong group of young men from the Commonwealth.
- The offensive line that has paved the way for 303 rushing yards in The Swamp is coached by home-grown John Schlarman and piloted by center Drake Jackson (Versailles). The team's leader in touchdown receptions in Lexington's David Bouvier, the leading tackler is Kash Daniel (Paintsville) and the game-clinching defensive score vs. Florida came from Davonte Robinson (Lexington).

IN THE OPENER

- The win over Central Michigan marked the eighth time under Stoops that UK has trailed by at least 10 points but rallied to win. That ties the school record and is the most in the SEC since 2014. Coach Rich Brooks also had eight such games.
- UK had two players rush for touchdowns of at least 50 yards against CMU, the first time since Randall Cobb and Derrick Locke did so vs. Vanderbilt in 2010.
- Benny Snell Jr. (125 yards) and A.J. Rose (104) both went over 100 rushing yards, the first time two UK backs have done that since Snell (192 yards) and Stanley "Boom" Williams (182) did so at Missouri on Oct. 29, 2016.
- UK allowed 255 yards, fewest in a season opener since WKU in 2011 (234 yards).
- 255 yards allowed is the fewest vs. an FBS opponent since Florida in 2015 (245 yards).







KENTUCKY BY THE NUMBERS

| KENTUCKYBY | Ц | = | NOI | MREK2 |
|--|---|---|------|--------|
| | | | 2018 | Stoops |
| Record | | | | |
| SEC | | | | |
| East | | | | |
| Non-Conference | | | 1-0 | 15-8 |
| Home | | | | |
| Road | | | | |
| Neutral site | | | | |
| Day | | | | |
| TV Games | | | | |
| CBS | | | | |
| ESPN | | | | |
| ESPN2 | | | | |
| ESPNews | | | | |
| SEC Network | | | | |
| Fox Sports South | | | | |
| CBS Sports Network | | | 0-0 | 1-0 |
| UK scores on 1st possession | | | 0-0 | 9-12 |
| Opp scores on 1st possession. | | | | |
| UK scores first | | | 1-0 | 16-14 |
| Opponent scores first | | | | |
| UK leads after 1st quarter | | | | |
| Opponent leads after 1stQ Teams are tied after 1stQ | | | | |
| UK leads at halftime | | | | |
| Opponent leads at halftime | | | | |
| Teams are tied at halftime | | | | |
| UK leads after 3rd quarter | | | | |
| Opponent leads after 3rdQ Teams are tied after 3rdQ | | | | |
| Game goes to overtime | | | | |
| danie goes to overtime | | | 0 0 | |
| Scoring less than 20 pts | | | 0-0 | 2-20 |
| Scoring 20+ points | | | | |
| Scoring 30+ points | | | | |
| Allowing less than 20 pts Allowing 20+ points | | | | |
| Allowing 30+ points | | | | |
| / wowing 50 · points · · · · · · · | | | 0 0 | 23 |
| UK has more total yards | | | 2-0 | 20-3 |
| Opp. has more total yds | | | | |
| UK has more rushing yards Opp. has more rushing yards. | | | | |
| UK has more passing yards | | | | |
| Opp. has more passing yards . | | | | |
| Rushing for < 100 yds | | | | |
| Rushing for over 100 yards | | | | |
| Rushing for 200+ yards | | | | |
| Passing for 200+ yards Passing for 300+ yards | | | | |
| russing for soor yards | | | 0 0 | |
| UK has 100-yard rusher | | | 2-0 | 19-10 |
| Opp. has 100-yard rusher | | | 0-0 | 9-25 |
| | | | | 6.7 |
| No turnovers | | | | |
| 3 or more turnovers | | | | |
| No takeaways | | | | |
| 3 or more takeaways | | | | |
| UK has more penalties | | | | |
| Opp. has more penalties Teams have equal penalties | | | | |
| reallis flave equal perfaities | | | 0-0 | 3-3 |
| UK has more TOP | | | | |
| Opp. has more TOP | | | | |
| 111/2 1 6 | | | | |
| UK defense scores | | | | |
| Opponent defense scores UK returns KO/Punt for TD | | | | |
| Opp. returns KO/Punt for TD | | | | |
| | | | | |
| Playing on natural grass | | | | |
| Playing on artificial surface | | | | |
| In blue uniforms | | | | |
| In white uniforms | | | | |
| In blue unis/white pants | | | | |
| In black uniforms | | | 0-0 | 1-3 |
| In blue uniforms/grey pants | | | 0-0 | 1-3 |
| In grey uniforms | | | | |
| In grey uniforms/blue pants | | | 0-0 | 3-3 |
| | | | | |

MILESTONES TO WATCH

- Junior RB <u>Benny Snell Jr.</u> has 2,724 career rushing yards and is fifth all-time on Kentucky's career rushing list. He needs 168 yards to tie Mark Higgs (2,892 from 1984-87) for fourth.
- Snell has 14 career 100-yard rushing games which is second on UK's career chart. He needs four more to tie Sonny Collins (1972-75).
- Snell had 1,333 rushing yards last season, which ranks third at UK for a single-season.
- Snell had seven 100-yard rushing games last season, which ranks tied for second at UK. The school record is eight set by Artose Pinner in 2002.
- Senior WR <u>Dorian Baker</u> has 89 career receptions and needs just 11 more to become the 16th player to reach 100 for his UK career. He needs 40 to crack UK's career top 10 list.
- Baker has 1,036 career receiving yards, ranking 27th in school history. He needs 16 yards to tie Derek Homer (1,052 from 1997-2000) for 26th.
- Senior TE <u>C.J. Conrad</u> counts nine touchdowns among his 55 career receptions, giving him a scoring grab once in every 6.1 catches.
- Senior S <u>Mike Edwards</u> has eight career interceptions. With two more he'd move into a tie for fourth with Larry Carter (1977-79), Buzz Burnam (1970-72) and Marcus McClinton (2004-08).
- Edwards has 244 career tackles and needs 56 to join the UK 300-tackle club. He would be the 19th member of that exclusive club.
- Senior LB <u>Josh Allen</u> has 16.5 career sacks. He needs one to tie Jeremy Jarmon (2006-08) for fourth on UK's all-time list. Allen needs 10 sacks in 2018 to overtake Oliver Barnett (1986-89) for the most in school history.
- Senior CB <u>Derrick Baity Jr.</u> has 20 career pass breakups and needs five more to match Leonard Burress (2000-03), Eric Kelly (1997-2000) and Van Hiles (1993-96) for third on UK's career list.
- UK allowed only 3.9 yards per play, fewest vs. an FBS opponent since 2014 vs. Louisiana-Monroe (3.3 yards per play in that game).
- 299 rushing yards is most in a season opener since 1993 vs. Kent State (309 that game).

GAME PROMOTIONS / MURRAY STATE - "HEROES' DAY"

- Saturday will be Heroes' Day at Kroger Field as UK Athletics is proud to honor all active and
 reserve members of the armed forces along with police, firefighters and first responders.
 Members of the groups may receive two complimentary tickets by presenting a valid service
 ID, while supplies last.
- Along with complimentary tickets for heroes, UK Athletics is proud to offer specially priced tickets for the Murray State game that will benefit Homes For Our Troops (HFOT). Fans can order tickets directly through a special website, UKathletics.com/HeroesDay, and \$5 of every \$31 ticket sold through this site will go directly to HFOT. HFOT builds and donates specially adapted custom homes nationwide for severely injured post 9/11 veterans, to enable them to rebuild their lives.
- After the Cat Walk, Mojo Tones, will headline the concert outside Gate 12 in the plaza between Kroger Field and the Joe Craft Football Training Facility.
- The Mojo Tones are a four-piece electric blues unit from Lexington, showcasing traditional blues rock since 2008. A Mojo Tones show represents a musical journey from the swampy Mississippi Delta, to the tangy smooth soul of Memphis, further on up the road to the grit of Chicago's post war Southside, with a dip down to Texas for some swing and swag, and then a final hop across the pond for the psychedelic buzz of the British Invasion. The band members are: Mike Joyner, Billy Compton, Joe Conkwright and Gerald Evans a member of the Lexington Fire Department.
- The concert will begin after the Cat Walk presented by Chevy, which is slated for 9:45 a.m. ET
 and will last until 30 minutes prior to the game's noon kickoff. During the concert, the members
 of the team will make their way from the JCTF through Gate 12 and into the stadium. Fans are
 welcome to cheer the Wildcats as they enter Kroger Field.

SCOUTING MURRAY STATE

- Murray State is 0-2 on the season.
- Playing football since 1924, Murray owns an all-time winning percentage of .524 and has won
 eight Ohio Valley Conference championships. The most recent title came in 2002.
- Quarterback Shuler Bentley was named to the 2017 OVC All-Newcomer Team.
- Kicker Gabriel Vicente was a 2017 All-OVC Second Team honoree after making 14-of-18 field goals.
- The Racers have 56 lettermen returning and 17 starters (8 offense, 5 defense, 4 specialists).
- Defensive lineman Kenney Wooten rang up 10 sacks as part of his 11 tackles for loss in 2017.





| TRACKING KENTUCKY'S OPPONENTS | | | | | | | | |
|-------------------------------|------------|-------------|-------------------------------|---------------------------------|--|--|--|--|
| Opponent | UK vs. Opp | Opp. Record | Last Game | Next Game | | | | |
| Central Michigan | Sept. 1 | 0-2 | L, 7-31, vs. Kansas | at Northern Illinois - Sept. 8 | | | | |
| at Florida | Sept. 8 | 1-1 | L, 16-27, vs. Kentucky | vs. Colorado State - Sept. 15 | | | | |
| Murray State | Sept. 15 | 0-2 | L, 13-26, at Central Arkansas | at Kentucky - Sept. 8 | | | | |
| Mississippi State | Sept. 22 | 2-0 | W, 31-10, at Kansas State | vs. Alabama - Sept. 15 | | | | |
| South Carolina | Sept. 29 | 1-1 | L, 17-41, vs. Georgia | vs. Marshall - Sept. 15 | | | | |
| at Texas A&M | Oct. 6 | 1-1 | L, 26-28, vs. Clemson | vs. Louisiana-Monroe - Sept. 15 | | | | |
| Vanderbilt | Oct. 20 | 2-0 | W, 41-10, vs. Nevada | at Notre Dame - Sept. 15 | | | | |
| at Missouri | Oct. 27 | 2-0 | W, 40-13, vs. Wyoming | at Purdue - Sept. 15 | | | | |
| Georgia | Nov. 3 | 2-0 | W, 41-17, at South Carolina | vs. Middle Tennessee - Sept. 15 | | | | |
| at Tennessee | Nov. 10 | 1-1 | W, 59-3, vs. ETSU | vs. UTEP - Sept. 15 | | | | |
| Middle Tennessee | Nov. 17 | 1-1 | W, 61-37, vs. UT Martin | at Georgia - Sept. 15 | | | | |
| at Louisville | Nov. 24 | 1-1 | W, 31-7, vs. Indiana State | vs. Western Kentucky - Sept. 15 | | | | |

- Murray has six new coaches on its staff this season, including offensive coordiantor Nick Coleman.
- Head coach Mitch Stewart played quarterback at Valdosta State and was a member of the 2004 National Championship team and 2002 national runner-up squad.

SERIES VS. MURRAY STATE

- Kentucky leads the all-time series 1-0, a 37-6 victory in Lexington in 2003.
- Despite residing in the Commonwealth, the campuses are 270 miles apart.
- The Cats have a history of playing teams from the Ohio Valley Conference, mostly nearby Eastern Kentucky, and are 10-0 all-time vs. the conference. Five of those wins have come against EKU.
- In UK's 37-6 win in 2003, Jared Lorenzen passed for 197 yards and four touchdowns, including a 60-yarder to Chris Bernard. Bernard, WR Derek Abney, WR Glenn Holt, RB Alexis Bwenge and QB Shane Boyd all scored touchdowns.

KENTUCKY-MURRAY STATE CONNECTIONS

- Outside linebackers coach Brad White spent the 2009 season as the safeties coach at Murray State.
- Murray State has one player on its roster from Lexington in Chase Boling of Lexington Catholic.
 Boling played high school football with UK senior WR David Bouvier.
- Junior defensive lineman Phil Hoskins was coached at Highland Community College by MSU
 defensive line coach Walter Vaughn in 2016. Vaughn was the defensive coordinator at Highland
 during the 2016 and 2017 seasons.
- MSU defensive coordinator Jake Johnson spent 12 seasons at Eastern Kentucky, coaching with then-head coach Dean Hood. Hood is currently the defensive backs/special teams coach at UK.

A UK WIN WOULD...

- Keep UK's perfect record against OVC teams intact at 11-0.
- Move UK to 3-0 for the second straight season and third time in last eight seasons.
- Make the Cats 8-1 in their past nine regular-season non-conference games and give them wins in 10 of the past 14 such games.
- Make UK 11-3 in its past 14 games at Kroger Field.
- Move the Cats halfway to bowl eligibility with two games still remaining in the month of September.
- Push UK's record to 20-5 in games in September over the past five seasons.
- Make Terry Wilson the first quarterback to begin his UK career 3-0 as the starting quarterback since Mike Hartline in the first three games of the 2008 season.

HELLO, I'M NEW HERE

Although Kentucky is one of the more experienced teams in the country this season a new wave of talent is on the way, with 16 players making their Wildcat debut in the 2018 opener vs. Central Michigan.

- Offense: WR Allen Dailey Jr., OL Austin Dotson, QB Gunnar Hoak, OL Darian Kinnard, OT E.J. Price, TE/FB Drew Schlegel, WR Brett Slusher, OT Naasir Watkins and QB Terry Wilson.
- Defense: S Tyrell Ajian, S Yusuf Corker, LB Jamin Davis, CB Michael Nesbitt, LB Chris Oats and LB DeAndre Square
- Special Teams: P Max Duffy

| 100-YARD RUSHERS | | | | | |
|------------------|------|--------|------------------------|--|--|
| Player | 2018 | Career | '18 Opponent | | |
| Benny Snell Jr. | 2 | 14 | C. Michigan Florida | | |
| A.J. Rose | 1 | 1 | C. Michigan | | |
| Terry Wilson | 1 | 1 | Florida | | |

| 100- | YARD F | RECEIN | /ERS |
|-------------|--------|--------|--------------|
| Player | 2018 | Career | '18 Opponent |
| C.J. Conrad | | 1 | |
| | | | |
| | | | |

| INTER | EPTION | IS |
|-------------------|--------|--------|
| Player | 2018 | Career |
| Darius West | 1 | 2 |
| Mike Edwards | | 8 |
| Derrick Baity Jr. | | 5 |
| Chris Westry | | 3 |
| Josh Allen | | 2 |
| Jordan Griffin | | 1 |
| | | |
| | | |
| | | |

| TRACKING | SACK I | LEADERS | |
|-------------------|--------|---------|--|
| Player | 2018 | Career | |
| Josh Allen | 2.0 | 16.5 | |
| Phil Hoskins | 1.0 | 1.0 | |
| Jordan Jones | 0.5 | 6.5 | |
| Tymere Dubose | 0.5 | 0.5 | |
| Josh Paschal | | 4.5 | |
| T.J. Carter | | 3.0 | |
| Boogie Watson | | 2.0 | |
| Mike Edwards | | 1.5 | |
| Chris Westry | | 1.5 | |
| Kengera Daniel | | 1.0 | |
| Lonnie Johnson | | 1.0 | |
| Adrian Middleton | | 1.0 | |
| Calvin Taylor Jr. | | 1.0 | |

| DOUBLE-F | IGURE 1 | ACKLERS | |
|--------------|---------|----------------|--|
| Player | 2018 | Career | |
| Kash Daniel | 2 | 2 | |
| Josh Allen | 1 | 1 | |
| Mike Edwards | | 9 | |
| Jordan Jones | | 5 | |
| Darius West | | 2 | |





2018 STAT LEADERS

| EOIO SINI LLADERS | | |
|-------------------|---------------------|--|
| P/ | ASSING | |
| UK | COMP-ATT-INT-YDS-TD | |
| Terry Wilson | 22-34-3-229-2 | |
| RI | JSHING | |
| UK | ATT-YDS-TD | |
| Benny Snell Jr. | 47-300-2 | |
| Terry Wilson | 19-143-1 | |
| A.J. Rose | 12-127-2 | |
| RE | CEIVING | |
| UK | REC-YDS-TD | |
| Lynn Bowden Jr. | 9-96-1 | |
| David Bouvier | 5-91-2 | |
| T | ACKLES | |
| UK | TACKLES | |
| Kash Daniel | 22-0.5 TFL | |
| Darius West | 15-1 INT | |

STAT SUPERLATIVES

15-4.5 TFL-2 Sack-1 FF

14-1.5 TFL-1 Sack

Most Games Played (min. 30): Josh Allen (40), Derrick Baity (40), Mike Edwards (40), Sihiem King (40), Chris Westry (40), C.J. Conrad (38), Dorian Baker (34), Jordan Jones (32), Adrian Middleton (32)

Most Games Started (min. 20): Chris Westry (33), Mike Edwards (33), C.J. Conrad (32), Derrick Baity (31), Adrian Middleton (27), Dorian Baker (26), Jordan Jones (24), Josh Allen (23)

Consecutive Games Started (min. 12): Mike Edwards (33), Adrian Middleton (27), Josh Allen (16), Logan Stenberg (15), Benny Snell (15), Bunchy Stallings (13), Darius West (13)

<u>Consecutive Games with a Tackle (min. 12):</u> Mike Edwards (36), Jordan Jones (25), Darius West (17), Derrick Baity (16)

Consecutive Games with a Reception (min. 5): N/A

WHERE ARE THE COACHES?

SIDELINE

Josh Allen

Jordan Jones

Mark Stoops, Head Coach
Eddie Gran, HC Offense/RBs
Matt House, Defensive Coordinator, ILBs
Vince Marrow, Tight Ends
John Schlarman, Offensive Line
Michael Smith, Wide Receivers
Steve Clinkscale, Defensive Backs
Derrick LeBlanc, Defensive Line
Brad White, OLBs

PRESS BOX

Darin Hinshaw, Co-OC/Quarterbacks **Dean Hood**, DBs, Special Teams

2018 TEAM CAPTAINS

Six players were voted team captains by their peers on Friday, Aug. 31. They are Josh Allen, George Asafo-Adjei, C.J. Conrad, Kash Daniel, Mike Edwards and Benny Snell Jr. The four game captains for each game will be decided on a week-by-week basis. They are listed below.

| <u> </u> | Josh Allen, George Asafo-Adjei, C.J. Conrad, Mike Edwards Josh Allen, Kash Daniel, Mike Edwards, Benny Snell |
|--------------|---|
| Murray State | TBD |
| Miss. State | TBD |
| | TBD |
| | TBD |
| | TBD |
| | |
| | |
| | TBD |
| | TBD |
| Louisville | TBD |

COMEBACK CATS

The Cats' never-say-die attitude and dedication to mental toughness has shined in recent seasons, including the 2018 season opener vs. Central Michigan when they erased a 17-7 deficit on the way to a 35-20 victory. Since 2014, UK has more wins than any SEC program when trailing by at least 10 points at some point during the game.

8 - KENTUCKY

- 7 Tennessee
- 5 South Carolina, Vanderbilt

OFFENSIVE PREVIEW

- "Balance" has been the hallmark of the Kentucky offense the last two seasons under Eddie Gran, UK assistant head coach for offense.
- The Wildcats have rushed for more than 2,000 yards and passed for more than 2,000 yards in each of the previous two campaigns, the first time in school history that UK has done so in back-to-back seasons.
- UK has a solid base for repeating that achievement for a third consecutive season in 2018. Five players return in the offensive line who have been full- or part-time starters during their careers. A deep set of running backs is led by Benny Snell, a two-time 1,000-yard rusher.
- There will be some re-tooling in the passing game following the departure of the starting quarterback and four senior receivers.

Quarterbacks

2017 Starters Returning/Lost: 0/1 2017 Letterwinners Returning/Lost: 0/1

- Quarterbacks coach Darin Hinshaw had a big challenge this season, as no quarterback on the roster had thrown a pass in a major-college game.
- Junior-college transfer Terry Wilson (sophomore eligibility) has started both games, completing 64.7 percent of his passes for 229 yards and two touchdowns. He's also dangerous as a runner with 143 yards and a TD. Wilson, who redshirted as a freshman at Oregon, threw for 2,133 yards and 26 touchdowns last season in juco.
- Sophomore Gunnar Hoak saw his first UK action vs. Central Michigan, entering the game in the second quarter and directing a touchdown drive just before halftime, capped by his own 24-yard TD toss to David Bouvier.
- Redshirt freshman Danny Clark displayed a strong arm in practice last season. Another redshirt
 freshman, Walker Wood, missed most of last year with an injury, but has displayed a penchant
 for making plays with his arm and his legs throughout his career.
- The quarterbacks are replacing Stephen Johnson, a tenacious leader who posted a 14-10 record as the primary QB and led UK to two bowl games in the last two seasons.

Running Backs

2017 Starters Returning/Lost: 1/0 2017 Letterwinners Returning/Lost: 4/0

• The UK backfield is headlined by Benny Snell Jr., but goes much deeper than UK's All-SEC ballcarrier.



- Snell (125 yards) and sophomore A.J. Rose (104) each surpassed the century mark and scored two touchdowns vs. Central Michigan. It was a career-high performance for Rose, who scored from 55 yards away on his first carry of the season.
- Snell (175) and QB Terry Wilson (105) each surpassed the century mark at Florida, giving UK back -to-back games with 100-yard rushers for the first time since 1979.
- Snell rushed for 1,333 yards and a school-record 19 touchdowns a year ago. Combined with a 1,000+ frosh campaign - the first player in school history to reach the millennium mark in consecutive seasons – he is already seventh in school history with 2,549 career yards and owns the school record for rushing TDs with 34. Snell has a remarkable combination of bullish strength, determination, endurance and underrated speed packed into his powerful frame.
- Senior Sihiem King is a more-than-capable backup, with 604 yards, four touchdowns and a 5.6yard average during his career. He has the speed to go the distance from anywhere on the field.
- Coaches also are eager to get a look at a pair of freshman signees, Chris Rodriguez and Kavosiey Smoke.

Tight Ends

2017 Starters Returning/Lost: 1/0 2017 Letterwinners Returning/Lost: 2/1

- · Kentucky returns a mixture of talent at the tight end spot in 2018, highlighted by All-SEC tight end C.J. Conrad. The 6-5, 252-pound senior returns in full force after suffering a season-ending foot injury vs. Georgia on Nov. 18. The valuable run blocker and pass catcher was second on the team in receiving yards with 16 catches and four TDs prior to his injury. He has now totaled 55 receptions for 709 yards and nine TDs in his three-year career.
- Conrad is joined by junior Justin Rigg (6-6, 257), who saw action in all 13 games last season in a backup role. Despite battling nagging injuries throughout his career, Rigg has shown he has the size and speed to compete at this position. Newcomers Brenden Bates (6-4, 240, Fr.-HS) and Keaton Upshaw (6-5, 234, Fr.-HS) add to the tight end talent pool in 2018.

Wide Receivers

2017 Starters Returning/Lost: 1/2 2017 Letterwinners Returning/Lost: 7/5

- The Kentucky wide receivers are somewhat younger this season after the departure of four key contributors, but a pair of veterans and several gifted youngsters give UK the ability to have a capable receiving corps.
- It was bad news at the time, of course, but senior Dorian Baker's season-ending injury in August, 2017, has enabled him to return for a fifth year. Baker has caught 89 passes for 1,036 yards and six touchdowns during his career.
- Junior Tavin Richardson played his best ball at the end of last season with 11 of his 27 catches coming in the last three games. Appropriately, he had his career-best showing in the Franklin American Mortgage Music City Bowl, with five catches for 88 yards.
- · A set of sophomores, Josh Ali, Lynn Bowden Jr., Isaiah Epps, Zy'Aire Hughes and Clevan Thomas Jr., all have seen game action. Bowden saw the most action last season, catching 17 balls for 210 yards. Four freshman signees could work their way into playing time. The "X" factor is Ahmad Wagner, a 6-5 transfer who played three years of basketball at the University of Iowa before deciding to return to football, where he displayed eye-popping ability in high school.

CATS SCRATCHES

RS FRESH. • DT • ABULE ABADI-FITZGERALD

- Born in Yenagoa, Nigeria
- Moved to United States at age 12

SENIOR • OL • GEORGE ASAFO-ADJEI

- Nickname is "Big George"
- Speaks English and Ghanaian

SENIOR • LB • JOSH ALLEN

- Played first three years of high school in Alabama before moving back to his hometown in N.J. his senior season
- First-team all-state wide receiver for Abbeville (Ala.) High School as a junior
- Moved to LB his senior year of high school Was just a two-star prospect at Montclair High School with the only offers coming from Monmouth and Hawaii
- Increased his size and body weight from 220 when he arrived on campus to 260
 - Has a fraternal twin brother, Isaiah
- Josh's sister, Myisha Hines-Allen, played collegiate basketball at Louisville and currently is a forward for the WNBA's Washington Mystics
- He and the "other" Josh Allen (Wyoming QB) have become friends through social media . there is a third Josh Allen who plays at Miami

FRESHMAN • TE • BRENDEN BATES

- · Parents, Doug and Kelly, and brother, Doug, all played/play Division I-A sports
- · Grandfather is former UK Basketball player Gene Neff

SENIOR • TE • C.J. CONRAD

- Comes from a family of athletes
- Brother, Austin, is currently a redshirt freshman defensive end at Ohio
- There will be at least one parent at each of their games during the season
- Sister, Mackenzie, played collegiate softball at Akron and Coastal Carolina
- Both parents (Lois and Mike) played collegiate basketball at Tiffin University
- Grew up working on his grandfather's dairy farm, helping milk over 600 Holstein cows during the summers

IUNIOR • I B • KASH DANIFI

 Father, Scott, was a former professional bass fisherman

SOPHOMORE • P • MAX DUFFY

- Currently 25 years old, the oldest player on the team ... Turns 26 in April
- · Second straight punter from Australia, fol**lowing Matt Panton**
- Has never played collegiate football

SENIOR • S • MIKE EDWARDS

- Wears a pink mouthpiece in memory of his aunt, Angie Evans, who passed away from breast cancer in 2013
- Wears No. 7 because he's a huge John Elway and Denver Broncos fan
- Nickname is the "Badger" because he is a fan of Tyrann Mathieu and has a blonde-dyed mohawk

continued on next page







CATS SCRATCHES CONTINUED

FRESHMAN • OL • KENNETH HORSEY

- Had open-heart surgery in April of 2018
- Competed in martial arts for 14 years

SOPHOMORE • C • DRAKE JACKSON

 Family owns and operates a popular barbeque business in Kentucky

FRESHMAN • RB • CHRIS RODRIGUEZ JR.

 Does not turn 18 until September and is the youngest player on the team

SOPHOMORE • RB • A.J. ROSE

- Earned an Eagle Scout, the highest achievement or rank attainable in the Boy Scouting program of the Boy Scouts of America
- Only four percent of Boy Scouts are granted this rank after a lengthy review process

JUNIOR • RB • BENNY SNELL JR.

- · Snell family has a legacy of running backs
- His dad, Ben Snell Sr., starred as a running back at Ohio Northern and was drafted by the Baltimore Ravens then played in NFL Europe and the XFL
- · His great uncle, Matt Snell, was a running back for the New York Jets from 1964-72
- · Matt Snell rushed for 121 yards and a touchdown in the Jets' stunning 16-7 upset of the Baltimore Colts in Super Bowl III

JUNIOR • OT • LANDON YOUNG

- · Runner-up in both shotput and discus at 2013 USATF National Junior Olympics Track and Field Championships
- Won the 2016 state wrestling title
- Is teaching himself how to play the banjo

ON THE WATCH LISTS

- Bednarik Award
- **Butkus Award**
- Reece's Senior Bowl

Derrick Baity

Reece's Senior Bowl

Lynn Bowden Jr.

Paul Hornung Award

C.J. Conrad

- 2018 Allstate AFCA Good Works Team
- Mackey Award Wuerffel Trophy
- Reece's Senior Bowl

Mike Edwards

- Bednarik Award
- Thorpe Award
- Bronko Nagurski Trophy
- Reece's Senior Bowl

Lonnie Johnson Jr.

Reece's Senior Bowl


Jordan Jones

Reece's Senior Bowl


Benny Snell Jr.

- Doak Walker Award
- Maxwell Award
- Walter Camp Player of the Year
- 2018 CFPA National Performer of the Year









Offensive Line

2017 Starters Returning/Lost: 4/1 2017 Letterwinners Returning/Lost: 7/3

- Offensive line coach John Schlarman enters his sixth season at Kentucky and once again his line is ready and able as they combine for 46 career starts among them, including 45 from 2017. The line boasts four returning starters who helped Benny Snell Jr., become the first player in school history with 1,000 rushing yards in back-to-back seasons.
- After the loss of All-SEC center Jon Toth to graduation in 2016, Jervontius "Bunchy" Stallings (6-3, 305, Sr.-2L) was asked to take over the job for the first four games of the 2017 season. Stallings was moved back to right guard for the final eight games and that opened the door for sophomore Drake Jackson out of Woodford County High School to take over. The 6-2, 303-pounder had patiently waited his turn and he finally got the call to start at center the last seven games of the season, showing consistency and a competitive spirit. Looking to back him up in 2018 are junior Mason Wolfe and true freshman Quintin Wilson.
- Backing up Stallings at right guard are redshirt freshmen Sebastien Dolcine (6-4, 318) and Austin Dotson (6-6, 322).
- Senior George Asafo-Adjei (6-5, 315) has seven consecutive starts at right tackle. Behind him is true freshman Darian Kinnard (6-5, 357).
- The Wildcats got a bad break during August practice when junior Landon Young, a returning starter at left tackle, sustained a knee injury and is out for the season. Redshirt freshman Naasir Watkins started vs. Central Michigan, splitting time with E.J. Price. It was Price's first game at UK after sitting out a year via transfer from Southern California.
- Junior Logan Stenberg (6-6, 320) was a staple at left guard in all 13 games last season, while



sophomore Luke Fortner (6-6, 293) provides depth in the rotation.

SPECIAL TEAMS PREVIEW

- Special teams coordinator Dean Hood brings a wealth of knowledge to the program as he is in his 31st year of college coaching.
- Senior kicker Miles Butler has yet to attempt a field goal this season but has made all eight of his extra point attempts. He is succeeding four-year starter Austin MacGinnis (2014-17), UK's all-time scoring leader with 359 points.
- True freshman Chance Poore as shown a long-distance leg and could be called upon for long field goals. He was the No. 1 punter/ kicker in the 2018 class by ProKicker.com.
- For the second-consecutive season, UK has an Australian transplant handling the punting duties. Max Duffy as done very well, averaging 44.6 yards this season with four punts inside the 20-yard line. He arrived in the United States as an early enrollee in January and used the off-season to learn American football rules, how to say "ya'll" and how to put on his pads correctly. Another Aussie, Matt Panton, was UK's punter in 2017. Duffy is currently on the watch list for the Ray Guy Award given annually to the nation's top punter.
- Hood's special teams blocked three kicks in 2017, two of which were crucial plays in Wildcat wins. UK special teams did not allow any blocked kicks nor allow a punt or kickoff return for a touchdown.
- Junior Grant McKinniss, the starting punter in 2016, is handling the kickoff duties this season.
- Senior Tristan Yeomans returns to handle the long snapping for punts, while junior Blake Best is the snapper for field goals and PATs.
- The kickoff return specialist, Lynn Bowden
 Jr., set UK records last season for most
 kickoff returns in a season (37), game (7 vs.
 Louisville) and most kickoff yards in a season
 (869). His 869 kickoff return yards ranked
 eighth most in SEC history. He is averaging
 19.3 yards per return this season.
- Senior David Bouvier has been handling punt returns and is averaging 10.2 per return.

DEFENSIVE PREVIEW


 The Kentucky defense will be one of the most experienced in the Southeastern Conference and the nation this season, with depth and size at each level of the unit. Seniors Josh Allen, Derrick Baity Jr., Mike Edwards, Jordan Jones, Adrian Middleton, Darius West and Chris Westry all have extensive resumes of quality play and give UK a chance to continue building on last season's successes.



Linebackers

2017 Starters Returning/Lost: 2/2 2017 Letterwinners Returning/Lost: 5/3

- First-year outside linebackers coach Brad
 White inherited one of the nation's top pass
 rushers, Josh Allen, when he came on board
 in the spring, as well the energizer bunny,
 Jordan Jones. Both seniors have earned their
 stripes in the SEC by combining to make 343
 total tackles, 47.5 tackles for loss and 23
 sacks but will need to help bring along the
 next generation of Wildcats this season.
- Rush end/linebacker Josh Allen has been a
 force on the outside, improving his numbers
 each season even as he sees more and more
 attention from opponents. The senior could
 have left for the NFL Draft but decided to
 come back for his final year, giving the Cats
 one of scariest pass rushers in the country.
 Allen has begun his senior year with a bang,
 totaling 15 tackles, 4.5 for loss, two sacks, and
 he caused a fumble that UK returned for a
 touchdown to clinch the win over Florida.
- Weakside linebacker Jordan Jones has 14 tackles, incluing 1.5 for loss. He missed four games last season due to injury but is looking to return to his 2016 form when he totaled 109 tackles and earned All-SEC honors.
- Sophomore Jamar "Boogie" Watson started the opener at strongside linebacker and had a career-high six tackles, along with a pass breakup.
- Junior middle linebacker Kash Daniel is the successor to the graduated Courtney Love after a two-year apprenticeship. Daniel led the Wildcats in tackles against Central Michigan with a career-high 11 stops, then matched it with 11 more at Florida. He currently leads the SEC in tackles.
- Senior Kengera Daniel has shown the versatility to play both defensive end and outside linebacker but is slated to be mostly



used as a linebacker in 2018. He logged his first career sack vs. Eastern Michigan last season and has 11 career tackles.

 Redshirt freshmen who could make an impact include Chris Whittaker and Jordan Wright outside, and Jamin Davis and Alex King inside. Also, keep an eye on true freshman inside linebackers Chris Oats and DeAndre Square.

Secondary

2017 Starters Returning/Lost: 4/0 2017 Letterwinners Returning/Lost: 9/2

- Coach Steve Clinkscale is in his third season as the secondary coach and is joined by Dean Hood, who is sliding from linebackers to work with the defensive backs. The pair has nine experienced players to utilize, which gives UK one of the deepest units in the SEC at cornerback and safety.
- Senior safety Mike Edwards has earned a reputation as one of the league's top defensive backs, proving strong in run support while being an adept pass defender. He has totaled 197 tackles the past two seasons (100 in 2016, 97 in 2017) with 9.5 tackles for loss and 8 career interceptions, including a teamhigh four last season. Edwards flirted with declaring for the NFL Draft a year early but returned and will be a stabilizing force on the back end of the defense.
- Senior Darius West is third on the team in tackles with 15 and he grabbed an interception at Florida. He returned in full form last season after suffering a season-ending knee injury during fall camp of 2016. West ranked third on the team in total tackles with 86 and had a knack for producing turnovers and big plays in important moments. He twice had doubledigit tackles, caused two fumbles and picked off a pass.
- Sophomore Davonte Robinson is a backup safety. He has four tackles this season and, on the final play of the game, returned a fumble








- 30 yards for a touchdown at Florida.
- Seniors Derrick Baity Jr. and Chris Westry are back together for a final season as two of the most experienced players in the SEC. The two have played in 78 combined games with 63 starts and snatched eight interceptions. Both players have more than 100 career tackles and at least 13 pass breakups. Baity was named SEC co-Defensive Player of the Week after having a hand in three turnovers in the second half of the Cats' 23-13 road win at South Carolina last season.
- Junior Jordan Griffin has been a luxury for the Cats the past two seasons, a player capable of starting who gave the defense three legitimate SEC cornerbacks against offenses increasingly deploying more receivers. Griffin picked off his first pass in a win over Vanderbilt and made 22 tackles in 13 games last season.
- Junior college transfer Lonnie Johnson
 Jr. showed big-time playmaking ability at
 cornerback in his first season at UK with 41
 total tackles, 3.0 tackles for loss, 1.0 sack and
 five pass breakups. He also blocked an extra
 point against Eastern Kentucky and started
 the final five games of the season. With a year
 of experience he is considered an important
 piece of the defensive puzzle in 2018.
- The Wildcats have a great deal of talented youth in the defensive backfield, including sophomore Cedrick Dort Jr. and redshirt freshmen Tyrell Ajian and Yusuf Corker. Ajian and Corker made their career debuts vs. Central Michigan in the 2018 opener. Dort has has been hampered with injury.

Defensive Line


2017 Starters Returning/Lost: 3/0 2017 Letterwinners Returning/Lost: 7/3

- In his second season on the UK staff defensive line, coach Derrick LeBlanc likes what he sees this season. Despite not having a senior starter in 2017 the Cats held six opponents to less than 100 yards rushing, the first time a UK defense had done that since 1949.
- Senior Adrian Middleton is in his third season as the starting defensive tackle. He has 70 tackles, including 9.5 for loss, during his career.
- Junior T.J. Carter really came on the second half of the 2017 season with three tackles for loss and three sacks over the final five games of the regular season. The defensive end started 12 games and recorded 18.0 tackles to go along with the tackles for loss and sacks. He also had two quarterback hurries and a pass breakup.
- UK was hit with heartbreaking news in fall camp when sophomore defensive end Josh Paschal was diagnosed with melanoma in his right foot. Paschal is undergoing treatment and his return is uncertain. Last season, he

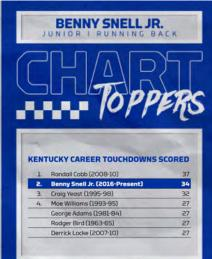


















showed flashes of brilliance with 4.5 tackles for loss and 3.5 sacks and had bulked up to 278 pounds in the offseason. He had a critical blocked punt in the win over Eastern Michigan and was named SEC Special Teams Player of the Week.

- The towering presence on the UK defensive line is Calvin Taylor Jr., who stands 6-foot-9. The junior earned his first start against Northwestern in the Music City Bowl and finished the 2017 season with 22 tackles, 1.0 tackle for loss and 1.0 sack.
- Senior Tymere Dubose is part of the Youngstown-Lexington pipeline and should see significant time at tackle this season. In 23 career games he has 14 tackles and 2.5 tackles for loss and a sack.
- Sophomore nose guard Quinton Bohanna opened some eyes in 2017 as a true freshman, stepping in and playing very well without having any collegiate experience. The 340-pounder started the final five games of the season and was credited with 14 tackles on the year.
- Junior Phil Hoskins and sophomore Kordell Looney showed flashes in 2017 and will provide much-needed depth on the interior of the line. Hoskins recorded his first career sack in the win over Florida.

BENNY IN THE RECORD BOOKS

Throughout his career, Benny Snell Jr. has continued to etch his name into the Kentucky record books:

- Finished the 2017 regular season leading the SEC in rushing before ultimately finishing third in total rushing yards and rushing yards per game (102.5)
- Led the SEC in rushing touchdowns with 19
- Rushed for 1,333 yards, school record for most rushing yards by a sophomore
- First player in school history over 1,000 yards

in consecutive seasons

- · Already ranks fifth on the UK career rushing list (2,724 yards); only the fifth player in SEC history to reach 2,400 career yards prior to his junior season
- · Set school record for career rushing touchdowns (34)
- Set school record for most total touchdowns in a season (19) and most rushing touchdowns in a season (19)
- Set school record for most points in a season
- Already ranks seventh on the UK career scoring list (206 points)
- Has 2,724 rushing yards as a Wildcat, becoming just the ninth player in school history to reach 2,000 in his career
- Had 1,333 rushing yards last season and is the first player in school history to rush for 1,000 yards in consecutive seasons. He ran for 1,091 last year
- Has 34 rushing touchdowns as a Wildcat, breaking the career record of 26 by Sonny Collins and Moe Williams
- His 19 rushing touchdowns last season are a new school-record, surpassing Moe Williams' school record of 17 in 1995
- Had seven 100-yard games last season (tied for second in school history) and 14 in his career (second in school history)
- · Rushed for over 100 yards in three consecutive games (Tennessee, Ole Miss, Vanderbilt) ... A feat he has accomplished in each of his first two seasons
- The past two seasons, Kentucky is 11-3 when Snell rushes for at least 100 yards
- He is just the third player in SEC history to have at least 1,000 rushing yards and at least 13 rushing touchdowns in both his freshman and sophomore seasons, joining Herschel Walker (Georgia, 1980-1981) and Knowshon Moreno (Georgia, 2007-2008)

Most 100-yard games in a season

| 1. | 8 | Artose Pinner | 2002 |
|----|---|----------------------|------|
| 2. | 7 | Benny Snell Jr. | 2017 |
| | 7 | Moe Williams | 1995 |
| | 6 | Rafael Little | 2007 |
| | 6 | Mark Higgs | 1987 |
| | 6 | George Adams | 1984 |
| | 6 | Sonny Collins | 1975 |
| 7. | 5 | Benny Snell Jr. | 2016 |
| | 5 | Boom Williams | 2015 |

Most Rushing TDs in a season

| 1. | 19 | Benny Snell Jr. | 2017 |
|----|----|-----------------|------|
| 2. | 17 | Moe Williams | 1995 |

BENNY AS A FRESHMAN:

In 2016, Snell earned All-SEC Freshman honors last season after rushing a team-high 186 times for 1,091 yards and 13 touchdowns, averaging 5.9 yards per carry.

- The 1,091 rushing yards is a school record for most ever by a freshman in a season for UK. Moe Williams had 928 rushing yards as a freshman in 1993.
- With 13 rushing touchdowns last season, he broke Randall Cobb (2008)'s record for most rushing TDs by a UK freshman (7) and most total touchdowns (9).
- Snell had the most rushing TDs in a single season (13) since Artose Pinner had 13 in 2002.
- With 152 yards against Austin Peay, he eclipsed 100 yards on the ground for the fifth time in 2016, setting the school's freshman record for most 100-yard rushing games in a
- Snell is the first UK player with a rushing touchdown in three consecutive games since Derrick Locke in 2010 and first freshman with a rushing touchdown in three consecutive games since Randall Cobb in 2008.
- · Snell was the first freshman in school history to have 100 rushing yards and a rushing touchdown in three consecutive games.
- His career-high 192 yards rushing vs. Mizzou set a school record for most rushing yards by a freshman in a single game. The previous high was Derick Logan's 186 yards against Mississippi State on Nov. 9, 1996.
- The 192 rushing yards tie for the ninth most in a single game in school history and the most since Rafael Little rushed for 198 vards vs. Vanderbilt on Nov. 12, 2005.
- His 38 carries vs. Mizzou were the most since Derick Logan had 41 attempts vs. Mississippi State in 1996.
- · His five rushing TDs in the first four games of 2016 were the most by a UK player in his first four games of his freshman season in school history.
- Snell had one of the best rushing touchdownto-carry ratios by any Kentucky player since rushing TDs were tracked at UK beginning in 1949 (min. 100 career carries):







BENNY THE BULLDOZER

- Benny Snell Jr., has earned a reputation as one of the nation's fiercest runners, flashing the speed to take it the house but also an ability and willingness to run through defenders for the touch yardage that moves the chains. The proof is in the YAC (yards after contact):
- Snell accumulated 897 rushing yards after contact in his his first two seasons, which includes yardage lost on negative rush plays.
- The total ranked eighth nationally in 2017 according to Pro Football Focus.
- Snell leads all returning SEC running backs with 44 missed tackles forced on his rushing attempts, 14 more than Alabama's Damien Harris and Mississippi State's Aeris Williams.

CONRAD AMONG TOP UK TIGHT ENDS

Senior tight end C.J. Conrad has proven to be one of the most dangerous players at his position in the country and continues to move up the UK career charts in his final season.

Career Receptions-to-TD Radio

| 1. | Aaron Boone (2001-02) | 3.69:1 |
|----|----------------------------------|--------|
| 2. | Howard Schnellenberger (1952-55) | 4:1 |
| 3. | Steve Meilinger (1951-53) | 4.41:1 |
| 4. | Al Bruno (1948-50) | 4.73:1 |
| 5. | Stevie Johnson (2006-07) | 5.14:1 |
| 6. | Lance Mickelson (1997-98) | 5.33:1 |
| | C.J. Conrad (2015-present) | 6.11:1 |

Most Career Receiving TD's by Tight End

| 1. | James Whalen (1997-99) | 13 |
|----|----------------------------|----|
| 2. | Jacob Tamme (2004-07) | 11 |
| 3. | C.J. Conrad (2015-present) | 9 |
| | Derek Smith (1999-2001) | 9 |

Most Career Receiving Yards by Tight End

| 6. | C.J. Conrad (2015-present) | 709 |
|----|----------------------------|-------|
| 5. | Mark Wheeler (1983-86) | 735 |
| 4. | Jim Campbell (1978-81) | 793 |
| 3. | Derek Smith (1999-2001) | 1,224 |
| 2. | James Whalen (1997-99) | 1,324 |
| 1. | Jacob Tamme (2004-07) | 1,417 |

LIVING ON THE EDGE

- Kentucky pass rushing aficionado Josh Allen has taken up residence in opposing quarterbacks' minds for several years but now has a young protege who is looking to be the Cats' next great edge rusher.
- Allen has 16.5 sacks and 23.0 tackles for loss in 40 career games. He also has forced seven fumbles, picked off a pass and registered 10 quarterback hurries.
- Josh Paschal, from Olney, Maryland, was promoted to full "Blitz Bro" status after a strong freshman campaign. Paschal finished with 17 tackles, 4.5 tackles for loss this season, including 3.5 sacks, and blocked a punt. He is currently out due to a melanoma in his foot.

CATS IN THE PROS

A total of nine former Kentucky Wildcats are currently on National Football League rosters, with two additional players in the CFL. Here is the list, along with their years at UK:

<u>Arizona Cardinals</u> #98 Corey Peters, DT (2006-09)

<u>Baltimore Ravens</u> #90 Za'Darius Smith, OLB (2013-14)

Chicago Bears

#59 Danny Trevathan, LB (2008-11)

<u>Green Bay Packers</u> #18 Randall Cobb, WR (2008-10)

New Orleans Saints #75 Larry Warford, G (2009-12)

<u>New York Jets</u> #54 Avery Williamson, LB (2010-13)

<u>Pittsburgh Steelers</u> #48 Bud Dupree, OLB (2011-14) #41 Farrington Huguenin, LB (2012-15)

<u>Tennessee Titans</u> #59 Wesley Woodyard, LB (2004-07)



CATS IN THE CFL

Cory "C.J." Johnson, DT (2014-15) Winnipeg Blue Bombers

Micah Johnson, LB (2006-09)

Calgary Stampeders

DOUBLE DIPPING

• Heading into the 2018 season there are only seven schools in FBS/Division I that maintain at least two straight seasons of playing in a bowl game and the basketball program earning a bid to the NCAA men's basketball tournament. Kentucky has done so in consecutive years after making the TaxSlayer Bowl and Franklin American Mortgage Music City Bowl:

West Virginia - 4

Miami (Fla.) - 3

Michigan - 3

KENTUCKY - 2

Florida State - 2

Kansas State - 2

Virginia Tech - 2

SNAP TO IT

- Kentucky entered the season without any quarterback on its roster having ever stepped on the playing field during a game, as none of the Cats' top four projected quarterbacks have taken an FBS snap. Furthermore, this as the first time since 2000 that the Cats open a season without a quarterback having thrown a single pass.
- The Cats are one of the few programs in the country in that position this season, with Minnesota and Nebraska also opening the year without any experience. For Kentucky,

returnees Danny Clark, Gunnar Hoak and Walker Wood all watched the 2017 season, while signee Terry Wilson came from junior college after a redshirt season at Oregon. Nebraska will have a transfer with FBS experience on its roster but he is sitting out as a transfer, while Minnesota has only freshmen and redshirt freshmen.

START ME UP

 Although Kentucky had to replace quarterback Stephen Johnson, linebacker Courtney Love and kicker Austin MacGinnis, amongst others, the Cats still rank among the leaders in most starters returning for the 2018 season. The Cats are tied for 11th in overall starters back, ninth in positional starters, second in defensive starters and 14th in offensive starters:

Overall (including specialists: PK, P, LS)

Baylor: 22 (9 offense, 9 defense, 4 specialists [2 snappers])

Michigan State: 22 (10 offense, 9 defense, 3 specialists)

Florida: 20 (10 offense, 9 defense, 1 specialist) Michigan: 20 (8 offense, 9 defense, 3 specialists) UAB: 20 (10 offense, 7 defense, 3 specialists) Utah State: 20 (9 offense, 9 defense, 2 specialists)

Arizona: 19 (7 offense, 9 defense, 3 specialists) Ball State: 19 (9 offense, 7 defense, 3 specialists)



Kansas: 19 (8 offense, 9 defense, 2 specialists) North Texas: 19 (9 offense, 8 defense, 2

specialists)

Boise State: 18 (6 offense, 10 defense, 2

specialists)

KENTUCKY: 18 (7 OFFENSE, 9 DEFENSE, 2

SPECIALISTS)

Mississippi State: 18 (9 offense, 8 defense, 1

specialist)

Position Starters (Offense and Defense):

Florida: 19 (10 offense, 9 defense) Michigan State: 19 (10 offense, 9 defense) Utah State: 18 (9 offense, 9 defense) Kansas: 17 (8 offense, 9 defense) Michigan: 17 (8 offense, 9 defense) Mississippi State: 17 (9 offense, 8 defense) North Texas: 17 (9 offense, 8 defense) UAB: 17 (10 offense, 7 defense) Arizona: 16 (7 offense, 9 defense) Boise State: 16 (6 offense, 10 defense) Ball State: 16 (9 offense, 7 defense)

KENTUCKY: 16 (7 OFFENSE, 9 DEFENSE)

Offense

Florida: 10

Michigan State: 10

UAB: 10 Ball State: 9 Baylor: 9

Northern Illinois: 9 Mississippi State: 9

Missouri: 9 North Texas: 9 Old Dominion: 9 Purdue: 9 Utah State: 9 Wisconsin: 9 Fresno State: 8

Kansas: 8 **KENTUCKY: 8**

Maryland: 8 Michigan: 8 South Carolina: 8 Svracuse: 8

Wake Forest: 8

Defense

Boise State: 10 Akron: 9 Arizona: 9 Baylor: 9 Boston College: 9

Florida: 9 Kansas: 9 **KENTUCKY: 9** Michigan: 9

Michigan State: 9 Utah State: 9

BRING THE WHOLE CREW

• The UK defense will have arguably its most experienced and deepest unit yet since coach Mark Stoops took over, returning 14 of its top 19 tackles from 2017, including five of the top six. Led by senior safeties Mike Edwards and Darius West, the returning Cats totaled 573 tackles, 40.5 tackles for loss and 19.5 sacks a year ago. Edwards (97.0/4.0/1.0) and West (86.0/4.0 TFL) give the defense consistent playmaking and a presence at the back end of the unit.

- In addition to those two, All-SEC linebacker Josh Allen opted against entering the National Football League Draft early and is back, bringing his 65 total tackles, 9.5 tackles for loss and 7.0 sacks with him. Add senior linebacker Jordan Jones (64 tackles, 7.5 TFL, 2.0 sacks) and you've got an intimidating linebacker corps.
- Returnees who started at least one game in 2017 (total tackles):

S Mike Edwards (97)

S Darius West (86)

LB Josh Allen (65)

LB Jordan Jones (64)

CB Derrick Baity Jr. (49)

CB/S Lonnie Johnson Jr. (41)

CB Chris Westry (34)

DL Adrian Middleton (25)

DL Calvin Taylor (22)

CB Jordan Griffin (22)

DB Davonte Robinson (19)

DL T.J. Carter (18)

LB Josh Paschal (17)

DL Quinton Bohanna (14)

EARNED NOT GIVEN

A trio of Wildcats earned the ultimate sign of respect from the coaching staff, being rewarded with full scholarships after arriving in Lexington as walk-ons. Senior wide receiver David Bouvier, senior kicker Miles Butler and junior running back Zach Johnson all were placed on scholarship in a team meeting during training camp, sending teammates into a frenzy of happiness.

- Bouvier (Lexington, Ky.) is a local product who has shown an aptitude for special teams and caught a nine-yard pass in the 2016 TaxSlayerBowl. The 5-foot-9, 168-pounder is a three-time member of the SEC Academic Honor Roll and three-time Dean's List honoree. He caught a scoring pass in each of the Cats' first two games of 2018.
- Butler (Paducah, Ky.) has the most playing experience of the three, having handled punt duties during the Vanderbilt game last season, when he averaged 38.7 yards on three kicks, with all three punts being placed within the 20-vard line. In 2015, he made all four of his field goal attempts and 11 of 12 PATs. His career long field goal is 46 yards. The 5-foot-9, 165-pounder has been named to the Dean's List for seven semesters and earned SEC Academic Honor Roll for 2015-17.
- Johnson (Cincinnati, Ohio) is in his third season with the program after opting to walk on out of Colerain High School. The 5-foot-10, 185-pound back saw action in eight games last season on special teams and returned a pair of kickoffs for 35 yards.

HERE, THERE, EVERYWHERE

- While most college football programs recruit regionally, Kentucky has expanded its reach as far west as Colorado, east to New Jersey, north to Michigan and south to Florida. Furthermore, the Cats have a second punter/ kicker in as many years from Australia, tapping into the ranks of young men who have a history with Australian rules football.
- The Cats' geographic roster breaks down in 17 different states and Australia: Ohio (28), Kentucky (27), Florida (19), Georgia (11), Maryland (3), Oklahoma (3), Tennessee (3), Alabama (3), Louisiana (2), Michigan (2), Colorado (1), Indiana (1), Mississippi (1), New Jersey (1), North Carolina (1), Virginia (1), South Carolina (1) and Australia (1).

WHAT'S IN A NAME?

- UK's uniform preparers have a little extra work to do this season and a little less space with which to do it. The Cats have 10 players whose names have "Jr." in it, two that are hyphenated and three that could stump even the top finishers in the National Spelling Bee.
- The 10 players who are a "Jr." include: Derrick Baity Jr., Lynn Bowden Jr., Allen Dailey Jr., Christopher Rodriguez Jr., Cedrick Dort Jr., Lonnie Johnson Jr., E.J. Price (Edward Junior), Benny Snell Jr., Calvin Taylor Jr., and Clevan Thomas Jr.
- The Cats also have Abule Abadi-Fitzgerald, who has 16 characters in his last name, as well as George Asafo-Adjei and three Berezowitz brothers (Brayden, Bryan and Zac).

CATS TIE/IMPROVE WIN TOTAL

UK is one of only two schools in the nation (New Mexico State is the other) that has tied or improved its win total in each of the last five seasons:

- 2012: two wins
- 2013: two wins (first season under Coach Mark Stoops)
- 2014: five wins
- 2015: five wins
- 2016: seven wins

• 2017: seven wins

CATS ON NATIONAL AWARD WATCH LISTS


Six UK football players have earned a spot on a national award watch lists. They are: Josh Allen (Bednarik Award Watch List and Butkus Award Watch List); Lynn Bowden Jr. (Paul Hornung Award Watch List); C.J. Conrad (2018 Allstate AFCA Good Works Team, Mackey Award Watch List, Wuerffel Trophy Watch List); Mike Edwards (Bednarik Award Watch List, Thorpe Award Watch List, Bronko Nagurski Trophy Watch List; Benny Snell Jr. (Doak Walker Award Watch List, Maxwell Award Watch List, Walter Camp Player of the Year Watch List) and Max Duffy (Ray Guy Award).











UK ADEPT AT HOLDING THIRD-QUARTER LEADS

- Kentucky has won 39 of its past 41 games when staked to a lead at the end of the third quarter, dating back to a 2008 loss vs. South Carolina.
- UK is 22-2 in the Mark Stoops era when holding a third-quarter lead. The only losses were in 2016 vs. Georgia and 2017 vs. Florida. The Cats avenged the 2017 Florida defeat in 2018 by ending a 31-game losing streak to the Gators.

ACADEMIC SUCCESS

- Kentucky currently has two players on its roster who have already earned their undergraduate degrees in David Bouvier and Adrian Middleton.
- Twelve Wildcats (George Asafo-Adjei, Dorian Baker, Blake Best, Miles Butler, C.J. Conrad, Tymere Dubose, Mike Edwards, Lonnie Johnson, Bunchy Stallings, Calvin Taylor, Darius West and Tristan Yeomans) are all expected to graduate in December with their undergraduate degrees
- Last season, Kentucky had 20 total graduates, including three who earned a master's degree (Dylan Greenberg, Jacob Hyde, Austin MacGinnis).
- Last season, UK had 27 players on the 2017 SEC Fall Academic Honor Roll.
- Several players have strong cume GPAs over their academic careers, including Miles Butler (4.0), Brayden Berezowitz (4.0), Bryan Berezowitz (4.0), Luke Fortner (3.965), Brett Slusher (3.881), Donald Smith (3.690) and David Bouvier (3.564).



THREE WILDCATS DO SERVICE WORK IN ETHIOPIA

- In May of 2018, three Wildcats, offensive tackle George Asafo-Adjei, offensive guard Bunchy Stallings and long snapper Tristan Yeomans, were chosen by the athletic department to participate in a service/educational trip to the Ethiopia. During the week-long trip, they interacted with residents of impoverished communities, visited and helped paint a preschool, constructed wooden shoe-shining boxes, delivered blankets to widows.
- UK has taken football student-athletes to Ethiopia on a service trip since 2011. Due to the state department's travel ban to Ethiopia in 2017, the Cats visited the Dominican Republic.
 - 2011: Stuart Hines, Danny Trevathan
 - 2012: Mikie Benton, Matt Smith, Larry Warford
 - 2013: Kevin Mitchell, Jonathan George, Avery Williamson
 - 2014: Alvin "Bud" Dupree, Landon Foster, Braylon Heard
 - 2015: Austin MacGinnis, Marcus McWilson, Alex Montgomery
 - 2016: Greg Hart, De'Niro Laster, Courtney Love
 - *2017: Jordan Bonner, C.J. Conrad, Denzil Ware (Dominican Republic)

2018: George Asafo-Adjei, Bunchy Stallings, Tristan Yeomans

ELEVEN-YEAR OLD LUKE KLAUSING SIGNS WITH UK FOOTBALL

- Head coach Mark Stoops announced the signing of 11-year-old wide receiver Luke Klausing of St. Agnes Catholic School in Louisville, Kentucky to a national letter of intent on Aug. 1.
- Klausing was named the newest member the Kentucky football team during an inspirational Team IMPACT Signing Day celebration at Kroger Field. The event was sponsored by Vertex Pharmaceuticals.
- Klausing is one of 30,000 patients in the United States living courageously with cystic fibrosis (CF), a disease predominantly diagnosed in children by the age of 2. He was diagnosed at five days old. By sponsoring Signing Days of children with CF, Vertex Pharmaceuticals helps spread awareness for the disease—and the life-long, positive effects Team IMPACT has on these children.
- Team IMPACT is a national nonprofit that connects children facing serious and chronic illnesses with local college athletic teams, forming lifelong bonds and life-changing outcomes. Through the support of Vertex Pharmaceuticals, children who have CF, like Luke sign with local college athletic teams and become an official member of the team to support the child's physical, social and emotional needs. By being a part of the Kentucky Football program, Luke will attend Wildcats practices, games, team dinners, events and more.
- His bio is located in the Player Bio section of the game notes.

COACHING CHANGES

- Dean Hood switched responsibilities from outside linebackers to defensive backs. He remains the special teams coordinator.
- Michael Smith, a 25-year coaching veteran, was hired as wide receivers coach, replacing Lamar Thomas. Smith had spent much of his career at Kansas State before the past five years at Arkansas as the receivers coach.
- Brad White, who spent the past six seasons as an assistant coach with the NFL's Indianapolis Colts, is the new outside linebackers coach. White spent time on the Wake Forest, Murray State and Air Force staffs before moving to the NFL.

MID-YEAR ENROLLEES

 Kentucky welcomed six mid-year enrollees to the program in January of 2018. Two are junior college transfers, one is a sophomore and three are true freshmen:

Max Duffy, Punter

6-1, 194, So.-TR.

Perth, Australia (Curtin/Kent Street)

Stanley Garner, Cornerback

6-2, 180, Fr.-HS



Parkway, Fla. (Dillard)

Tyler Markray, Running Back

5-10, 214, Fr.-HS

West Bloomfield, Mich.

(Walled Lake Central)

DeAndre Square, Linebacker

6-1, 205, Fr.-HS

Detroit, Mich. (Cass Tech)

Domonique Williams, Cornerback

5-10, 184, Jr.-JC

Knoxville, Tenn. Highland CC/Fulton)

Terry Wilson, Quarterback

6-3, 205, So.-JC

Oklahoma City, Okla.

(Garden City CC/Oregon/Del City)

KENTUCKY'S YOUNGSTOWN BOYS

• As a neighbor of Pittsburgh, a.k.a. Steel City USA, Youngstown, Ohio has a reputation as a blue collar community defined by hard work and relationships forged over generations that are stronger than steel. Kentucky's football program is, in many ways, defined by that bond as it creates a southern alumni club from Youngstown, the hometown of head coach Mark Stoops and several other key members of the program. Below is a list of staffers and players from Youngstown, Ohio:

Mark Stoops - Head Coach (Cardinal Mooney)

Vince Marrow - Recruiting Coord./Tight Ends (Cardinal Mooney)

Steve Clinkscale - Defensive Backs (Chaney)

Frank Buffano - Director of Operations (Cardinal Mooney)

Lynn Bowden Jr. - Wide Receiver (Warren Harding)

Jordan Jones - Linebacker (Cardinal Mooney)

Tymere Dubose - Defensive Tackle (Youngstown Christian)

DID YOU KNOW?

- This is the 128th season of intercollegiate football for Kentucky.
- · Kentucky is in its sixth season under head coach Mark Stoops, who has energized the UK fan base with record-setting recruiting classes, facility upgrades and an influx in talent.
- A picture of longevity, UK Equipment Manager Tom Kalinowski is in his 41st season in that role. A group of former players, staff members and current UK coaches pitched in during the summer of 2017 to surprise him with a new Ford Escape.
- The Kentucky cheerleaders have won an unprecedented 23 national cheerleading championships, including 19 of the last 23, at the annual Universal Cheerleaders Association championships.
- Kentucky is one of only 10 schools that have won an NCAA men's basketball championship

- while also having a claim on a national championship in football.
- UK is one of only seven universities in the U.S. that have programs in agriculture, engineering, law, medicine and pharmacy on a single campus.





18





COUCH NAMED TO COLLEGE FOOTBALL HOF BALLOT

Former Kentucky quarterback Tim Couch has been named to the 2019 ballot for induction into the College Football Hall of Fame, the National Football Foundation (NFF) & College Hall of Fame announced. Couch is one of 76 players and six coaches from the Football Bowl Subdivision and 100 players and 32 coaches from the divisional ranks.

- A storied name of the Kentucky program, Couch, was the team's quarterback from 1996-98. After giving up his senior season of eligibility, he was drafted as the No. 1 pick by Cleveland in the 1999 NFL Draft. In 1998, the junior quarterback was named a first-team All-American and consensus Southeastern Conference Player of the Year. Couch completed 400 of 553 passes for 4,275 yards and 36 touchdowns and led the nation in pass completions while ranked second in completion percentage, passing yardage and touchdown passes, and fourth in total offense. After guiding the Wildcats to the Outback Bowl, UK's first New Year's Day bowl appearance in 47 years, Couch finished fourth in Heisman Trophy balloting. He was also a finalist for the Davey O'Brien National Quarterback Award as a junior and sophomore. His breakout sophomore campaign featured 363 of 547 passes completed for 3,884 yards and 37 touchdowns while leading the nation in pass attempts, completions, yardage, and completion percentage. Also during his sophomore year, Couch earned second-team All-SEC honors and finished ninth in Heisman voting. He played in seven games as a true freshman, with two starts. Career wise, Couch completed 795 passes on 1,184 attempts for 8,435 yards and 74 touchdowns. The legend ended his career with seven NCAA records, 14 SEC records, and 26 school records.
- The announcement of the 2019 Class will be made Monday, Jan. 7, 2019, in Santa Clara, Calif. The city is serving as the host for the CFP National Championship, which will be played later that day at Levi's Stadium.



TAMME ELECTED TO UK ATHLETICS HOF

The University of Kentucky Athletics Hall of Fame Class of 2018 was announced, with Russ Cochran (men's golf), Anthony Davis (men's basketball), Victoria Dunlap (women's basketball), Dennis Emery (men's tennis coach), Eric Quigley (men's tennis) and Jacob Tamme (football) set to be inducted during Hall of Fame Weekend, Sept. 21-22, in conjunction with the football home game vs. Mississippi State.


JACOB TAMME, Football (2004-07)

Consensus first-team All-SEC as a junior and senior ... Career totals featured 133 catches for 1,417 yards, most ever by a UK tight end, along with 11 TD receptions ... Helped UK to Music City Bowl wins in 2006 and '07 ... Outstanding senior season featured 56 catches for 619 yards and six TDs, earning fourth-team All-America honors ... Won a National Scholar-Athlete Award from the National Football Foundation ... First-team Academic All-America ... SEC Scholar-Athlete of the Year in football ... Named to the National Good Works Team for community service ... Received Bobby Bowden Award as FCA National Player of the Year ... Played nine NFL seasons with Indianapolis, Denver and Atlanta.



KROGER FIELD

On game day, Kroger Field often becomes the third-largest city in Kentucky.



- Since its opening in 1973, Kentucky has played 293 games within the friendly confines of newly-named Kroger Field. UK has a 157-132-4 record (.543), 21-16 under Mark Stoops.
- UK announced its first sellout since 2015 when 62,945 fans attended the Florida game on Sept. 23, 2017.
- Since the 1999 expansion, UK has averaged 62,382 fans per game and ranked in the nation's top 30 teams in attendance in 14 of the last 16 season. Both the single game and season attendance record has been broken in recent years.
- The playing surface is named C.M. Newton Grounds at Kroger Field in honor of the former UK Director of Athletics.

KROGER FIELD

Commonwealth Stadium was renamed to Kroger Field in May of 2017. The agreement-which is between Kroger and JMI Sports, UK's multimedia rights partner-- begins at approximately \$1.85 million annually with a term of up to 12 years. With the partnership, Kroger becomes the Official Fuel Partner of the University of Kentucky and the Official Grocery Partner of Move-In at UK while also providing additional engagement opportunities with UK students. Per the agreement, Kroger is also the Official Nutrition and

Pharmacy Partner of UK Athletics. Kroger Field was transformed into a state-ofthe-art facility after a \$126-million reinvention which was completed prior to the 2015 season. The project was handled by HNTB. The outside of the stadium underwent a dramatic external facelift, receiving a modern look, but one that remained uniquely Kentucky. Inside, the capacity of Kroger Field was reduced over the course of the two-year project to approximately 61,000, but the value of all remaining seats were increased, from the top of the upper deck to front-row seats at midfield. Concourses were revamped and widened throughout the stadium with improved concessions, restrooms and security. Players and coaches reaped the benefits of the new Kroger Field as well, as home-team facilities were built, and a multi-purpose recruiting room hosts future Wildcats on their on-campus visits.

FACTS AND FIGURES

<u>Seating Capacity:</u> 61,000, including the Commonwealth Suites. New bench-back seating has been installed in the South upper level of Kroger Field.

<u>Playing Field:</u> UK switched from natural grass to synthetic turf for the 2015 season. Other SEC schools with a turf surface are: Arkansas, Mississippi State, Missouri and Vanderbilt.

<u>Video Boards:</u> Video boards by Daktronics measuring at 39 by 79 feet, each, bring a total of 6,162 square feet of video capability. The video boards put UK among the nation's leaders in video square footage. The interior seating bowl also has LED ribbon boards.

Sound System: Sportsound system delivers pounding bass energy, smooth mid- and high-range frequencies, and high-impact entertainment. Components of the sound system include a main speaker cluster behind the end zone, under-balcony speakers and concourse speakers.

GAME DAY EXPERIENCES

The "Cat Walk" on Talbott Todd Way: With the unveiling of the new \$45 million Kentucky Football Training Facility in August of 2016, the headquarters of the program moved next door to Kroger Field. That means the Cat Walk presented by Chevy will still begin outside Gate 1 two hours and 15 minutes prior to kickoff, but the team roceeds past Gate 1 and between Kroger Field and Nutter Field House which has been dedicated to former Wildcat Talbott Todd (1963-65). Todd, who passed away from ALS in August of 2017, was an avid supporter of the program. From Talbott Todd Way the team will walk to the locker room in the Joe Craft Kentucky Football Training Facility.

Pregame concerts: The Kentucky Football Pregame Concert Series has returned for the 2018 season. Concerts will begin on the stage outside Gate 12 immediately following the Cat Walk and last until 30 minutes prior to kickoff. The Cat Walk takes place two hours and 15 minutes prior to kickoff.

<u>Coca Cola Fan Zone</u>: Fans of all ages, but especially the younger Wildcats, will enjoy playing at the Fan Zone located in Nutter Field House. It will have inflatable games, free posters, face tattoos and more, available two hours before kickoff.

TOP ATTENDANCES FOR KROGER FIELD

- 1. 63,407 Auburn, 2015
- 2. 63,380 EKU, 2015
- 3. 63,040 Florida, 2015
- 4. 62,965 Florida, 2017
- 5. 62,933 UL Lafayette, 2015







WHEN WAS THE LAST TIME ...

KENTUCKY

Scored 40 points: 44 vs. Vanderbilt, Nov. 11, 2017

Scored 50 points: 62 vs. New Mexico State, Sept. 17, 2016

Scored 60 points: 62 vs. New Mexico State, Sept. 17, 2016

Scored 70 points: 77 vs. Texas El-Paso, Sept. 7, 2002

Scored 80 points: 83 vs. North Dakota, Nov. 18, 1950

Shut Out an Opponent: vs. Miami (42-0), Sept. 5, 2009

SHUT OUT AN OPPONENT IN THE 2ND HALF: VS. CENTRAL MICHIGAN, SEPT. 1, 2018

Scored on first series: TD, vs. Northwestern, Dec. 29, 2017

Scored on first play from scrimmage of game: at Louisville, Nov. 26, 2016

Scored a TD on first series: vs. Northwestern, Dec. 29, 2017

HAD 25 FIRST DOWNS: 27 VS. CENTRAL MICHIGAN, SEPT. 1, 2018

Had 30 First Downs: 30 vs. Mississippi State, Oct. 25, 2015 HAD 250 YARDS RUSHING: 303 AT FLORIDA, SEPT. 8, 2018

HAD 300 YARDS RUSHING: 303 AT FLORIDA, SEPT. 8, 2018

Had 400 yards rushing: 443 vs. Tennessee, Nov. 13, 2016

Had below 50 yards rushing: 48 vs. Florida, Sept. 28, 2013

Had 300 yards passing: 352 at Louisville, Nov. 26, 2016 Had 400 yards passing: 401 vs. Mississippi State, Oct. 25, 2014

Had below 50 yards passing: 49 vs. Vanderbilt, Oct. 8, 2016

Had 300 yards rushing and passing: (381/311) vs. New Mexico State, Sept. 17, 2016

Had 500 yards total offense: 581 at Louisville, Nov. 26, 2016

Had 600 yards total offense: 635 vs. Tennessee, Nov. 13, 2016

Had below 200 yards total offense: 161 at Alabama, Oct. 1, 2016

Held opp. below 100 yards rushing: 60 vs. Vanderbilt, Nov. 11, 2017

Held opp. below 50 yards rushing: 13 vs Eastern Michigan, Sept. 30, 2017

Held opp. below 100 yards passing: 27 vs. Austin Peay, Nov. 19, 2016

Held opp. below 50 yards passing: 27 vs. Austin Peay, Nov. 19, 2016

Held opponent below 200 yards total offense: 139 vs. Vanderbilt, Sept. 27, 2014

Held opp. below 100 yards total offense: 91 vs. Vanderbilt, Nov. 16, 1996

Recorded a safety: at Mississippi State, Nov. 24, 2013

Recorded zero penalties: vs. Auburn, Oct. 17, 2009

Had a player with 30 rush attempts: 32 by Benny Snell at South Carolina, Sept. 16, 2017

HAD A PLAYER RUSH FOR 100 YARDS: BENNY SNELL (175) AND TERRY WILSON (105) AT FLORIDA, SEPT. 8, 2018

HAD 2 PLAYERS RUSH FOR 100 YARDS: BENNY SNELL (175) AND TERRY WILSON (105) AT FLORIDA, SEPT. 8, 2018

Had 2 players rush for 175 yards or more: Benny Snell (192) and Boom Williams (182) vs. Missouri, Oct. 29, 2016

HAD 2 PLAYERS RUSH FOR 100 YARDS OR MORE IN CONSECUTIVE GAMES: BENNY SNELL AND A.J. ROSE VS. CENTRAL MICHIGAN (SEPT. 1, 2018); SNELL AND TERRY WILSON AT FLORIDA (SEPT. 8, 2018).

HAD A PLAYER RUSH FOR 100 YARDS IN CONSECUTIVE GAMES: BENNY SNELL (VS. CENTRAL MICHIGAN, 9/1/18, AND AT FLORIDA, 9/8/18)

Had a player rush for 100 yards in four consecutive games: Derrick Locke, 2010

Had a true freshman rush for 100 yards: 152 by Benny Snell vs. Austin Peay, Nov. 19, 2016 Had a player rush for 200 yards: 211, Benny Snell vs. Louisville, Nov. 25, 2017

Had 4 players with 50+ yards rushing in the same game: 5 vs. Tennessee, Nov. 12, 2016 Had a player with 3 rushing touchdowns: 3 by Benny Snell vs. Vanderbilt, Nov. 11, 2017

Had a player with 4 rushing touchdowns: 4 by Benny Snell vs. NM State, Sept. 17, 2016

Had a player with 50 pass attempts: 60 by Maxwell Smith, vs. WKU, Sept. 15, 2012 Had a player with 60 pass attempts: 60 by Maxwell Smith, vs. WKU, Sept. 15, 2012

Had a player with 30 pass completions: 37 by Maxwell Smith, vs. WKU, Sept. 15, 2012

Had a player with 300 passing yards: 338 by Stephen Johnson at Louisville, Nov. 26, 2016

Had 2 players pass for 100 yards: Maxwell Smith (109), Jalen Whitlow (105)

vs. Louisville, Sept. 14, 2013

Had a player with 3 or more touchdowns passes: 3 by Stephen Johnson vs. Florida, Sept. 23, 2017

Had a player with 2 passing touchdowns and 2 rushing touchdowns: Patrick Towles, vs. Mississippi State, Oct. 25, 2014

Had a player with 10 pass receptions: 10 by Ryan Timmons vs. Ohio, Sept. 6, 2014 Had a player with 100 yards receiving: 111 by Garrett Johnson, vs. Missouri, Oct. 7, 2017 Had a player with consecutive 100-yard receiving games: Jeff Badet, 2 (10/22-10/29/16) Had 2 players with 100 yards receiving: 116 by Matt Roark and 102 by La'Rod King, vs. Ole Miss, Nov. 5, 2011

Had a player with 3 touchdown receptions: 3 by C.J. Conrad vs. New Mexico State, Sept. 17, 2016

Had a player with 100 rushing and 100 receiving yards in the same game: Rafael Little (132 rushing, 114 receiving) vs. Vanderbilt, Nov. 11, 2006

HAD A 100-YARD PASSER AND A 100-YARD RUSHER IN THE SAME GAME:

TERRY WILSON (151 PASSING YARDS, 105 RUSHING) VS. FLORIDA, SEPT. 8, 2018

Had a 100-yard rusher and a 100-yard receiver in the same game: Benny Snell (117

rush), Garrett Johnson (111 receiving), vs. Missouri, Oct. 7, 2017

Had a player score a TD by rushing and receiving in the same game: Boom Williams vs. Missouri, Oct. 29, 2016

Had a player throw a TD pass and score a rushing and receiving TD in the same game: Randall Cobb vs. Auburn, Oct. 9, 2010

Had a player throw at least two TD passes and score a rushing TD in consecutive games: Patrick Towles in 2015

Had a player throw a TD pass, score a receiving TD and score on a punt return for a TD in the same game: Randall Cobb vs. WKU, Sept. 11, 2010

Had a player return a kickoff for a TD: Derrick Locke (100 yards) vs. Louisville, Sept. 19, 2009 Had a player return a punt for a TD: Charles Walker (65 yards) vs. New Mexico State, Sept. 17, 2016

Had a player return an interception for a TD: Marcus McWilson, 45 yards, vs. Mississippi State, Oct. 22, 2016

HAD A PLAYER RECOVER/RETURN A FUMBLE FOR A TD: DAVONTE ROBINSON, AT FLORIDA (30 YARDS), SEPT. 8, 2018

Had two defensive TDs in the same game: Mike Douglas (fumble) and Fred Tiller (interception) vs. Louisville, Nov. 29, 2014

Had a player block a punt: Josh Paschal vs. Eastern Michigan, Sept. 30, 2017

Had a player block a field goal: Lonnie Johnson Jr. vs. Missouri, Oct. 7, 2017

Had a player block a PAT: Lonnie Johnson Jr. vs. E. Kentucky, Sept. 9, 2017

Had a player return a blocked FG for a TD: David Jones (57 yards) vs. Vanderbilt, Nov. 15, 2008

Had a player return a blocked punt for a TD: Andrew Hopewell (6 yards), vs. Arkansas, Nov. 1, 2006

Had a player score a TD on a fake field goal: Joe Mansour (25 yards), vs. Florida, Sept. 28, 2013

Had a field goal of 50 yards or more: Austin MacGinnis (53 yards) vs. Missouri, Oct. 7,

Played an overtime game: vs. EKU, Oct. 3, 2015 - (W, 34-27)

Won an overtime game: vs. EKU, Oct. 3, 2015 - (W, 34-27)

Won a game on the last play of regulation as time expired: vs. Mississippi State, Oct. 22, 2016 (51-yard FG)

OPPONENT

Scored 40 points: 44 by Louisville, Nov. 25, 2017

Scored 50 points: 52 by Tennessee, Oct. 31, 2015

Scored 10 or less points: 10 by South Carolina, Sept 24, 2016

Shut Out Kentucky: 0-40 by Vanderbilt, Nov. 3, 2012

Shut Out Kentucky in 2nd half: by Mississippi State, Oct. 21, 2017

Rushed for 300 yards: 333 by Northwestern, Dec. 29, 2017

Passed for 300 yards: 308 by Vanderbilt, Nov. 11, 2017

Had 500 yards of total offense: 562 by Louisville, Nov. 25, 2017

Recorded a safety: Louisville, Aug. 31, 2008

Blocked a Kentucky punt: Southern Miss, Sept. 3, 2016

Blocked a Kentucky field goal: Florida, Sept. 25, 2010

Blocked a Kentucky PAT: at Vanderbilt, Nov. 16, 2013

Had a player with 30 rush attempts: 32, Justin Jackson (Northwestern), Dec. 29, 2017 Had a player with 100 yards rushing: 157, Justin Jackson (Northwestern), Dec. 29, 2017 Had a player with 200 yards rushing: 252 by Anthony Dixon (MSU), Oct. 31, 2009

Had two players with 100 yards rushing: 157, Justin Jackson, 112, Jeremy Larkin (Northwestern), Dec. 29, 2017

Had a player with 40 pass attempts: 43 by Kyle Shurmur (Vanderbilt, Nov. 11, 2017) Had a player with 25 pass completions: 30 by Kyle Shurmur (Vanderbilt, Nov. 11, 2017) Had a player with 300 yards passing: 308 by Kyle Shurmur (Vanderbilt, Nov. 11, 2017) Had two players with 100 yards passing: 183 by Aaron Murray and 189 by Hutson

Mason (Georgia), Nov. 23, 2013 Had a player with 10 pass receptions: 10, Ryan Markush (EKU), Sept. 9, 2017 Had a player with 100 yards receiving: 129, Emanuel Hall (Missouri), Oct. 7, 2017 Had a player with 200 yards receiving: 216 by Demarcus Robinson (Florida), Sept. 13, 2014

Had two players with 100 yards receiving: 111, Korey Robertson and 103, Quez Watkins (Southern Miss), Sept. 2, 2017

Had a player return a kickoff for a TD: Evan Berry (UT), 100 yards, Oct. 31, 2015 Had a player return a punt for a TD: Cameron Sutton (UT), 84 yards, Oct. 31, 2015 Had a player return a blocked FG for a TD: Neiko Thorpe (69 yards) vs. Auburn, Oct. 17, 2009 Had a player return a blocked punt for a TD: Chris Rainey (23 yards) vs. Florida, Sept. 26, 2009

Had a player return an interception for a TD: Kyle Queiro (Northwestern), 26 yards, Dec. 29, 2017

HAD A PLAYER RETURN A FUMBLE FOR A TD: DEVONNI REED (CENTRAL MICHIGAN), 20 YARDS, SEPT. 1, 2018

KENTUCKY 35, CENTRAL MICHIGAN 20

SEPT. 1. 2018 • LEXINGTON, KY KROGER FIELD (49.138)



Looking ripe for an upset because it kept coughing up the football, Kentucky eventually tightened its grip on it as well as Central Michigan.

The Wildcats' depth on both sides of the ball also helped them avoid a potential disaster.

A.J. Rose and Benny Snell, Jr. each rushed for two touchdowns, Gunnar Hoak came off the bench to throw the go-ahead TD pass and Kentucky overcame four first-half turnovers to beat Central Michigan 35-20 in its season opener.

For a while the upset-minded Chippewas seemed poised to make the Wildcats their third Power Five victim in as many

seasons by building a 17-7, second-quarter lead and scoring all their points off two interceptions and two fumbles. Kentucky rallied with two TDs over the final four minutes of the half, including Hoak's 24-yard scoring pass to David Bouvier for a 21-20 edge with 14 seconds remaining.

Kentucky shut out CMU from there, limiting the Mid-American Conference team to 97 second-half yards while outgaining them 427-255 overall to improve to 7-0 in the series.

The Wildcats' offense in particular used strength in numbers to overcome those self-inflicted setbacks.

Snell had TD runs of 52 and 11 yards to finish with 125 yards rushing on 20 attempts. Rose, a sophomore, rushed for TDs of 55 and 4 yards on the way to 104 on eight carries and his first career 100-yard game as Kentucky dominated the ground game 299-118.

Hoak meanwhile demonstrated why it's good to have an able backup with a gutsy bailout after starter Terry Wilson left the game with a shoulder injury sustained while throwing his second interception. The sophomore led Kentucky 71 yards in 41 seconds and hit Bouvier down the middle for his first career TD that shifted momentum for good.

Stoops sidestepped a question about using both QBs next week at Florida but stressed the importance of having them ready after seeing it pay off when Kentucky needed it.

SCORING SUMMARY

Central Michigan 17 20 35 Kentucky 14

03:16 CMU - ARMSTRONG, M. 26 yd field goal, 7-41 2:57 3 - 0 1st

01:20 UK - Asim Rose 55 yd run (Miles Butler kick), 4-76 1:49 3 - 7

05:51 CMU - GWILLY, K. 4 yd run (ARMSTRONG, M. kick), 14-80 7:03 10 - 7 05:33 CMU - REED, Devonni 20 yd fumble rec (ARMSTRONG, M. kick) 17 - 7

04:00 UK - Benny Snell 52 yd run (Miles Butler kick), 6-76 1:24 17 - 14 01:01 CMU - ARMSTRONG, M. 22 yd field goal, 4-6 0:28 20 - 14

00:14 UK - David Bouvier 24 yd pass from Gunnar Hoak (Miles Butler kick), 6-71 0:41 20 - 21

3rd 04:01 UK - Benny Snell 11 yd run (Miles Butler kick), 3-40 1:16 20 - 28

14:53 UK - Asim Rose 4 yd run (Miles Butler kick), 6-58 2:10 20 - 35

| TEAM STATISTICS | СМИ | UK |
|--------------------|---------|---------|
| First Downs | 11 | 27 |
| Rush Att./Net Rush | 39/118 | 43/299 |
| Passing C/A/I | 17/27/0 | 15/27/2 |
| Offensive Plays | 66 | 70 |
| Total Offense | 255 | 427 |
| Fumbles/Lost | 1/0 | 5/2 |
| Penalties/Yards | 12/106 | 3/40 |
| Punts/Average | 9/46.7 | 4/50.0 |
| Third-Down Conv. | 6 of 18 | 7 of 13 |
| Time of Possession | 31:52 | 28:08 |

INDIVIDUAL STATISTICS

RUSHING (ATT.-YD.-TD)

CMU - Poljan 16-47, Ward 11-36, Gwilly 10-26-1

UK - Snell 20-125-2, Rose 8-104-2

PASSING (COMP-ATT-INT-YARDS-TD)

CMU - 17-27-0-137-0

UK - Wilson 11-18-2-78-0. Hoak 4-9-0-50-1

RECEIVING (REC-YARDS-TD)

CMU - Cole 4-51, Childress 2-23, Gwilly 2-16, Sabbagh 2-11, Raimann 2-11, Cossou 2-10 UK - Bowden 5-17, Bouvier 3-48, Conrad 3-9

TACKLES

CMU - Reed 14. Apsev 7 UK - Daniel 11, Allen 10

KENTUCKY 27, #25 FLORIDA 16



SEPT. 8. 2018 • LEXINGTON, KY BHG STADIUM (80.651)



Benny Snell, Jr. rushed for 175 yards as Kentucky ended a 31-year losing streak against Florida, topping the Gators 27-16 in Gainesville.

Quarterback Terry Wilson completed 11 of 16 passes for 151 yards and a pair of touchdowns, while also rushing for 105 vards and a score.

The win was Kentucky's first over Florida since 1986, and the Cats' first win in Gainesville since 1979.

After the Kentucky defense forced Florida to punt on the opening possession of the game, the Wildcats got on the board. The Cats covered 91 yards in nine plays, capped by a

29-vard touchdown pass from Wilson to David Bouvier, Miles Butler nailed the point after and Kentucky led 7-0 with 5:07 left in the first quarter.

Florida answered with a scoring drive of its own, but the UK defense kept the Gators out of the end zone. Florida was on the UK three-yard line, but a sack by Phil Hoskins and a third-down stop forced the Gators to attempt a 29-yard field goal, which Evan McPherson converted, cutting the UK lead to 7-3.

After Kentucky was forced to punt, Florida went 63 yards in just four plays, scoring on an 18-yard pass from Feleipe Franks to Moral Stephens, giving the Gators a 10-7 lead.

Kentucky would get into Florida territory twice more in the first half, but both drives ended in turnovers. The Cats defense would hold on both occasions, and the Gators held a 10-7 halftime lead.

The Cats took the second-half kickoff and put together an impressive scoring drive. Leaning on Snell, Kentucky drove 90 yards in 10 plays, with Snell covering 36 of those yards. Wilson had a pair of big plays in the drive, with a 19-yard run on third down, and the drive capper, a 24-yard designed run for a touchdown. Butler's PAT was good and Kentucky led 14-10 with 9:49 left in the third quarter.

After a Florida punt, Kentucky struck again. This time, the Cats went 78 yards in just five plays, with Wilson connecting with Lynn Bowden, Jr. for a 54-yard touchdown. The PAT was good and Kentucky led 21-10 with 4:11 left in the third quarter.

Late in the fourth quarter, Franks hit Freddie Swain with a touchdown pass to cut Kentucky's lead to 21-16, after a two-point conversion failed.

The scoring ended when Davonte Robinson recovered a fumble and returned it 30 yards for a score on the game's final play.

| SCORING SUMMARY | | | | | | | |
|-----------------|---|----|----|---|---|----|--|
| Kentucky | 7 | 0 | 14 | 6 | - | 27 | |
| Florida | 0 | 10 | 0 | 6 | - | 16 | |

05:07 UK - David Bouvier 29 yd pass from Terry Wilson (Miles Butler kick), 9-91 4:33 7 - 0 2nd

14:03 UF - McPherson,E. 29 yd field goal, 11-69 6:00 7 - 3 08:27 UF - Stephens, M. 18 yd pass from Franks, F. (McPherson, E. kick), 4-63 2:08 7 - 10

09:49 UK - Terry Wilson 24 yd run (Miles Butler kick), 10-90 5:06 14 - 10

04:11 UK - Lynn Bowden 54 yd pass from Terry Wilson (Miles Butler kick), 5-78 2:24 21 - 10 4th 03:34 UF - Swain, F. 4 vd pass from Franks, F. (Franks, F. pass failed), 15-99 5:22 21 - 16

00:00 UK - D. Robinson 30 yd fumble recovery 27 - 16

| TEAM STATISTICS | UK | UF |
|--------------------|---------|---------|
| First Downs | 20 | 24 |
| Rush Att./Net Rush | 41/303 | 29/128 |
| Passing C/A/I | 11/16/1 | 17/38/1 |
| Offensive Plays | 57 | 67 |
| Total Offense | 454 | 360 |
| Fumbles/Lost | 1/1 | 2/1 |
| Penalties/Yards | 12/114 | 6/55 |
| Punts/Average | 4/39.2 | 3/36.3 |
| Third-Down Conv. | 9 of 13 | 7 of 13 |
| Time of Possession | 31:10 | 28:50 |

INDIVIDUAL STATISTICS

RUSHING (ATT.-YD.-TD)

UK - Snell 27-175, Wilson 10-105-1, Rose 4-23

UF - Franks 11-44, Perine 4-34, Scarlett 7-25, Davis 4-15, Toney 2-10

PASSING (COMP-ATT-INT-YARDS-TD)

UK - Wilson 11-16-1-151-2 UF - Franks 17-38-1-232-2

RECEIVING (REC-YARDS-TD)

UK - Bowden 4-79-1, Bouvier 2-43-1, Snell 2-8, Conrad 2-3, Richardson 1-18

UF - Swain 3-30-1, Toney 2-35, Scarlett 2-34, Jefferson 2-31, Davis 2-25, Cleveland 2-21

TACKLES

UK - Daniel 11, West 8, Edwards 6, Jones 6

UF - Jackson 9, Joseph 8, Stiner 8, Gardner 8







2018 GAME-BY-GAME STARTERS

OFFENSIVE STARTERS

| | TE/WR | LT | LG | С | RG | RT | WR | WR/TE | WR | RB | QB |
|--------------------|--------|---------|----------|---------|-----------|-------------|-------|--------|------------|-------|--------|
| vs. Central Mich. | Conrad | Watkins | Stenberg | Jackson | Stallings | Asafo-Adjei | Baker | Bowden | Richardson | Snell | Wilson |
| at Florida | Conrad | Price | Stenberg | Jackson | Stallings | Asafo-Adjei | Baker | Bowden | Richardson | Snell | Wilson |
| vs. Murray State | | | | | | | | | | | |
| vs. Miss. State | | | | | | | | | | | |
| vs. South Carolina | | | | | | | | | | | |
| at Texas A&M | | | | | | | | | | | |
| vs. Vanderbilt | | | | | | | | | | | |
| at Missouri | | | | | | | | | | | |
| vs. Georgia | | | | | | | | | | | |
| at Tennessee | | | | | | | | | | | |
| vs. Middle Tenn. | | | | | | | | | | | |
| at Louisville | | | | | | | | | | | |

DEFENSIVE STARTERS

| | DE | DE | NG/NICK | DT | SLB/NICK | WLB | MLB | СВ | SS | FS | СВ |
|--------------------|-------|--------|---------|-----------|----------|----------|--------|-------|---------|------|------------|
| vs. Central Mich. | Allen | Carter | Griffin | Middleton | Watson | J. Jones | Daniel | Baity | Edwards | West | L. Johnson |
| at Florida | Allen | Carter | Bohanna | Middleton | Griffin | J. Jones | Daniel | Baity | Edwards | West | L. Johnson |
| vs. Murray State | | | | | | | | | | | |
| vs. Miss. State | | | | | | | | | | | |
| vs. South Carolina | | | | | | | | | | | |
| at Texas A&M | | | | | | | | | | | |
| vs. Vanderbilt | | | | | | | | | | | |
| at Missouri | | | | | | | | | | | |
| vs. Georgia | | | | | | | | | | | |
| at Tennessee | | | | | | | | | | | |
| vs. Middle Tenn. | | | | | | | | | | | |
| at Louisville | | | | | | | | | | | |

2018 GAME-BY-GAME STATISTICS

| Game | Score | First Downs | Time of Possession | Rushing (No-Yds-TD) | Passing (Cmp-Att-Int-Yds-TD) | Total Offense (Plays-Yds-TD) | 3rd Down Conversions | Fumbles- Lost |
|----------------------|-------|-------------|-----------------------|------------------------|---------------------------------|---------------------------------|-------------------------|------------------|
| KENTUCKY | 35 | 27 | 28:08 | 43-299-4 | 15-27-2-128-1 | 70-427-5 | 7-of-13 | 5-2 |
| vs. Central Michigan | 20 | 11 | 31:52 | 39-118-1 | 17-27-0-137-0 | 66-255-1 | 6-of-18 | 1-0 |
| KENTUCKY | 27 | 20 | 31:10 | 41-303-1 | 11-16-1-151-2 | 57-454-3 | 9-of-13 | 1-1 |
| at Florida | 16 | 24 | 28:50 | 29-128-0 | 17-38-1-232-2 | 67-360-2 | 7of-13 | 2-1 |

KENTUCKY

vs. Murray State

KENTUCKY

vs. Mississippi State

KENTUCKY

vs. South Carolina

KENTUCKY

at Texas A&M

KENTUCKY

vs. Vanderbilt

KENTUCKY

at Missouri

KENTUCKY

vs. Georgia

KENTUCKY

at Tennessee

KENTUCKY

vs. Middle Tennessee

KENTUCKY

at Louisville

GAME-BY GAME RUSHING

| (No-Yds-TD) | Hoak | King | Rose | Snell | Wilson |
|-----------------------|-------|--------|---------|----------|----------|
| vs. Central Michigan | 0-0-0 | 6-32-0 | 8-104-2 | 20-125-2 | 9-38-0 |
| at Florida | DNP | DNP | 4-23-0 | 27-175-0 | 10-105-1 |
| vs. Murray State | | | | | |
| vs. Mississippi State | | | | | |

vs. iviississippi stat

vs. South Carolina

at Texas A&M

vs. Vanderbilt

at Missouri

vs. Georgia

at Tennessee

vs. Middle Tennessee

at Louisville

GAME-BY GAME RECEIVING

| (Rec-Yds-TD) | Ali | Baker | Bouvier | Bowden | Conrad | Snell | Richardson | Thomas |
|----------------------|--------|--------|---------|--------|--------|-------|------------|--------|
| vs. Central Michigan | 1-14-0 | 1-21-0 | 3-48-1 | 5-17-0 | 3-9-0 | 1-7-0 | 10-102-00 | 1-12-0 |
| at Florida | 0-0-0 | 0-0-0 | 2-43-1 | 4-79-1 | 2-3-0 | 2-8-0 | 1-18-0 | 0-0-0 |
| vs. Murray State | | | | | | | | |
| va Mississiani Ctota | | | | | | | | |

vs. Mississippi State

vs. South Carolina

at Texas A&M

vs. Vanderbilt

at Missouri

vs. Georgia

at Tennessee vs. Middle Tennessee

at Louisville







GAME-BY-GAME PASSING

| (Cmp-Att-Int-Yds-TD) | Hoak | Wilson |
|-----------------------|------------|---------------|
| vs. Central Michigan | 4-9-0-50-1 | 11-18-2-78-0 |
| at Florida | DNP | 11-16-1-151-2 |
| vs. Murray State | | |
| vs. Mississippi State | | |
| vs. South Carolina | | |
| at Texas A&M | | |
| vs. Vanderbilt | | |
| at Missouri | | |
| vs. Georgia | | |
| at Tennessee | | |
| vs. Middle Tennessee | | |
| at Louisville | | |
| | | |

GAME-BY-GAME PUNTING

| (No-Yds-Avg-LG-In20) | Duffy |
|-----------------------|-----------------|
| vs. Central Michigan | 4-200-50.0-54-2 |
| at Florida | 4-157-39.2-43-2 |
| vs. Murray State | |
| vs. Mississippi State | |
| vs. South Carolina | |
| at Texas A&M | |
| vs. Vanderbilt | |
| at Missouri | |
| vs. Georgia | |
| at Tennessee | |
| vs. Middle Tennessee | |
| at Louisville | |
| | |

GAME-BY-GAME FIELD GOALS

| FG Made (Miss) | Butler |
|-----------------------|--------|
| vs. Central Michigan | - |
| at Florida | - |
| vs. Murray State | |
| vs. Mississippi State | |
| vs. South Carolina | |
| at Texas A&M | |
| vs. Vanderbilt | |
| at Missouri | |
| vs. Georgia | |
| at Tennessee | |
| vs. Middle Tennessee | |
| at Louisville | |

GAME-BY GAME DEFENSIVE LINE (Tackles-Tackles-For-Loss-Sacks)

| Game | Allen | Bonanna | Carter | Ke. Daniei | Dubose | Hoskins | Looney | Middleton | laylor | |
|--------------------|-----------|---------|--------|------------|--------|-----------|--------|-----------|--------|--|
| vs. Central Mich. | 10-3.0-1 | 2-0-0 | 2-0-0 | 1-0-0 | 3-1-1 | 3-0-0 | 3-0-0 | 1-0-0 | 3-0-0 | |
| at Florida | 5-0.5-1.0 | 0-0-0 | 2-0-0 | 0-0-0 | 0-0-0 | 2-1.0-1.0 | 1-0-0 | 1-1.0-0 | 0-0-0 | |
| vs. Murray State | | | | | | | | | | |
| vs. Miss. State | | | | | | | | | | |
| vs. South Carolina | | | | | | | | | | |
| at Texas A&M | | | | | | | | | | |
| vs. Vanderbilt | | | | | | | | | | |
| at Missouri | | | | | | | | | | |
| vs. Georgia | | | | | | | | | | |
| at Tennessee | | | | | | | | | | |
| vs. Middle Tenn. | | | | | | | | | | |
| at Louisville | | | | | | | | | | |

GAME-BY GAME LINEBACKERS (Tackles-Tackles-For-Loss-Sacks-Pass Breakups)

| Game | Ka. Daniel | Davis | Jones | Square | Watson |
|--------------------|------------|---------|-----------|---------|---------|
| vs. Central Mich. | 11-0-0-0 | 1-0-0-0 | 8-1.5-1-0 | 3-0-0-0 | 6-0-0-1 |
| at Florida | 11-0.5-0-0 | 0-0-0-0 | 6-0-0-0 | 2-0-0-0 | 1-0-0-0 |
| vs. Murray State | | | | | |
| vs. Miss. State | | | | | |
| vs. South Carolina | | | | | |
| at Texas A&M | | | | | |
| vs. Vanderbilt | | | | | |
| at Missouri | | | | | |
| vs. Georgia | | | | | |
| at Tennessee | | | | | |
| vs. Middle Tenn. | | | | | |
| at Louisville | | | | | |

GAME-BY GAME DEFENSIVE BACKS (Tackles-Pass Breakups-Int.)

| Game | Baity | Corker | Edwards | Griffin | L. Johnson | Z. Johnson | Robinson | West | Westry |
|--------------------|-------|--------|---------|---------|------------|------------|----------|-------|--------|
| vs. Central Mich. | 2-0-0 | 2-0-0 | 2-0-0 | 0-0-0 | 1-0-0 | 2-0-0 | 3-0-0 | 7-0-0 | 1-0-0 |
| at Florida | 3-2-0 | 0-0-0 | 6-1-0 | 4-0-0 | 3-1-0 | 1-0-0 | 1-0-0 | 8-0-1 | 1-0-0 |
| vs. Murray State | | | | | | | | | |
| vs. Miss. State | | | | | | | | | |
| vs. South Carolina | | | | | | | | | |
| at Texas A&M | | | | | | | | | |
| vs. Vanderbilt | | | | | | | | | |
| at Missouri | | | | | | | | | |
| vs. Georgia | | | | | | | | | |
| at Tennessee | | | | | | | | | |
| vs. Middle Tenn. | | | | | | | | | |
| at Louisville | | | | | | | | | |

2018 MISCELLANEOUS STATISTICS

TURNOVERS

| | FORCED BY KENTUCKY | | | | | FORCED BY OPPONENT | | | |
|-----------------------|--------------------|-----|-----|--------|------------|--------------------|-----|-----|-------------|
| Opponent | Fum | Int | Tot | Margin | UK Pts Off | Fum | Int | Tot | Opp Pts Off |
| vs. Central Michigan | 0 | 0 | 0 | -4 | 0 | 2 | 2 | 4 | 20 |
| at Florida | 1 | 1 | 2 | 0 | 6 | 1 | 1 | 2 | 0 |
| vs. Murray State | | | | | | | | | |
| vs. Mississippi State | | | | | | | | | |
| vs. South Carolina | | | | | | | | | |
| at Texas A&M | | | | | | | | | |
| vs. Vanderbilt | | | | | | | | | |
| at Missouri | | | | | | | | | |
| vs. Georgia | | | | | | | | | |
| at Tennessee | | | | | | | | | |
| vs. Middle Tennessee | | | | | | | | | |
| at Louisville | | | | | | | | | |
| TOTALS | 1 | 1 | 2 | -4 | 6 | 3 | 3 | 6 | 20 |

KENTUCKY BIG PLAYS

| | | | RUSHING | | | PASSING | | | | SPEC | IAL TEAMS |
|-----------------------|-----|-----|---------|-----|-----|---------|-----|-----|-----|-------|---------------|
| Opponent | 15+ | 20+ | 30+ | 40+ | 50+ | 20+ | 30+ | 40+ | 50+ | Block | Return for TD |
| vs. Central Michigan | 2 | 2 | 2 | 2 | 2 | 2 | 0 | 0 | 0 | 0 | 0 |
| at Florida | 5 | 4 | 1 | 1 | 0 | 2 | 1 | 1 | 1 | 0 | 1 |
| vs. Murray State | | | | | | | | | | | |
| vs. Mississippi State | | | | | | | | | | | |
| vs. South Carolina | | | | | | | | | | | |
| at Texas A&M | | | | | | | | | | | |
| vs. Vanderbilt | | | | | | | | | | | |
| at Missouri | | | | | | | | | | | |
| vs. Georgia | | | | | | | | | | | |
| at Tennessee | | | | | | | | | | | |
| vs. Middle Tennessee | | | | | | | | | | | |
| at Louisville | | | | | | | | | | | |
| TOTALS | 2 | 2 | 2 | 2 | 2 | 2 | 0 | 0 | 0 | 0 | 0 |

OPPONENT BIG PLAYS

| | | | RUSHING | | | PASSING | | | | SPEC | IAL TEAMS |
|-----------------------|-----|-----|---------|-----|-----|---------|-----|-----|-----|-------|---------------|
| Opponent | 15+ | 20+ | 30+ | 40+ | 50+ | 20+ | 30+ | 40+ | 50+ | Block | Return for TD |
| vs. Central Michigan | 1 | 0 | 0 | 0 | 0 | 2 | 2 | 0 | 0 | 0 | 1 |
| at Florida | 2 | 1 | 0 | 0 | 0 | 1 | 1 | 0 | 0 | 0 | 0 |
| vs. Murray State | | | | | | | | | | | |
| vs. Mississippi State | | | | | | | | | | | |
| vs. South Carolina | | | | | | | | | | | |
| at Texas A&M | | | | | | | | | | | |
| vs. Vanderbilt | | | | | | | | | | | |
| at Missouri | | | | | | | | | | | |
| vs. Georgia | | | | | | | | | | | |
| at Tennessee | | | | | | | | | | | |
| vs. Middle Tennessee | | | | | | | | | | | |
| at Louisville | | | | | | | | | | | |
| TOTALS | 1 | 0 | 0 | 0 | 0 | 2 | 2 | 0 | 0 | 0 | 1 |

DRIVE CHART STATISTICS

| Opponent | No. | Avg Plays | Avg Yds | Avg Time | For TD | Avg Plays | Avg Yds | Avg Time |
|-----------------------|-----|-----------|---------|----------|--------|-----------|---------|----------|
| vs. Central Michigan | 15 | 4.6 | 28.4 | 1:52 | 5 | 5.0 | 64.2 | 1:28 |
| at Florida | 9 | 6.3 | 50.4 | 3:28 | 3 | 8.0 | 86.3 | 4:01 |
| vs. Murray State | | | | | | | | |
| vs. Mississippi State | | | | | | | | |
| vs. South Carolina | | | | | | | | |
| at Texas A&M | | | | | | | | |
| vs. Vanderbilt | | | | | | | | |
| at Missouri | | | | | | | | |
| vs. Georgia | | | | | | | | |
| at Tennessee | | | | | | | | |
| vs. Middle Tennessee | | | | | | | | |
| at Louisville | | | | | | | | |



2018 STATISTICS



2018 EXPLOSIVE PLAYS

| RUNS 15+ |
|--|
| Rose, 55 yards* |
| (1 rush for 55 yards, 55.0 avg., 1 TD) |
| Snell, 52 yards* |

Snell, 44 yards Snell, 20 yards

(3 rush for 116 yards, 38.6 avg., 1 TD)

Wilson, 31 yards Wilson, 19 yards Wilson, 24 yards*

(3 rush for 74 yards, 24.6 avg., 1 TD)

Total: 7 rush for 245 yards, 35.0 avg, 3 TD

RECEIVING 20+

Baker, 21 yards (1 rec. for 21 yards, 21.0 avg., 0 TD) Bouvier, 24 yards*

Bouvier, 29 yards* (2 rec. for 53 yards, 26.5 avg., 2 TD)

Bowden, 54 yards* (1 rec. for 54 yards, 54.0 avg., 1 TD)

Total: 4 rec. for 128 yards, 32.0 avg., 3 TD)

KICK RETURNS 30+

n/a

(0 return for 0 yards, 0.0 avg.)

Total: 0 returns for 0 yards, 0.0 avg, 0 TD

PUNT RETURNS 20+

Bouvier, 21 yards

(1 return for 21 yards, 21.0 avg.)

Total: 1 return for 21 yards, 21.0 avg.

DEFENSIVE RETURNS 20+

D. Robinson, 30 yards*

(1 return for 30 yards, 30.0 avg.)

Total: (1 returns for 30 yards, 30.0 avg.)

Total: 13 plays for 424 yards, 32.6 avg.

* denotes a touchdown scoring play

OPPONENT BIG PLAYS

Total:

Run (15+) 3 for 53 yds
Receiving (20+) 3 for 98 yds
Kick Returns (30+) 0 for 0 yds
Punt Returns (20+) 1 for 25 yds
Defensive Returns (20+) 2 for 56 yds

TOTAL: 9 for 232 yards (25.7 avg.)

UK LONG PLAYS (20+) BY THE NUMBERS

| 20+ Plays By Yards | No. | TD | |
|--------------------|-----|----|--|
| 100+ | 0 | 0 | |
| 90-99 | 0 | 0 | |
| 80-89 | 0 | 0 | |
| 70-79 | 0 | 0 | |
| 60-69 | 0 | 0 | |
| 50-59 | 2 | 2 | |
| 40-49 | 1 | 0 | |
| 30-39 | 2 | 1 | |
| 20-29 | 6 | 3 | |
| TOTAL | 11 | 6 | |

| 20+ Plays By Type | No. | TD | |
|--------------------|-----|----|--|
| Rushing | 6 | 3 | |
| Passing | 3 | 2 | |
| Punt returns | 1 | 0 | |
| Kick returns (30+) | 0 | 0 | |
| Interceptions | 0 | 0 | |
| Fumble returns | 1 | 1 | |
| TOTAL | 11 | 6 | |



2018 SCORING DRIVE ANALYSIS

GAME-BY-GAME SCORING DRIVES

| Game | Plays/Yards | Time (Poss.) | Qtr./Clock | Res. | Scoring Play |
|------|-------------|--------------|------------|------|-----------------------------------|
| CMU | 4/76 | 1:49 | 1/1:20 | TD | Rose 55 yd rush |
| CMU | 6/76 | 1:24 | 2/4:00 | TD | Snell 52 yd rush |
| CMU | 6/71 | 0:41 | 2/0:14 | TD | Bouvier 24 yd pass from Hoak |
| CMU | 3/40 | 1:16 | 3/4:01 | TD | Snell 11 yd rush |
| CMU | 6/58 | 2:10 | 4/14:53 | TD | Rose 4 yd rush |
| UF | 9/91 | 4:33 | 1/5:07 | TD | Bouvier 29 yd pass from T. Wilson |
| UK | 4/63 | 2:08 | 2/8:27 | TD | T. Wilson 24 yd rush |
| UF | 5/78 | 2:24 | 3/4:11 | TD | Bowden 54 yd pass from T. Wilson |
| UF | 0/0 | 0:00 | 4/0:00 | TD | D. Robinson 30 vd fumble recovery |

GAME OPENING DRIVES

| | KENTUCKY | | ОРРО | NENT |
|-----------------------|----------|---------|---------|---------|
| Game | Res/Pts | Yds | Res/Pts | Yds |
| vs. Central Michigan | Punt/0 | 5 | Punt/0 | 6 |
| at Florida | TD/7 | 91 | Punt/0 | 41 |
| vs. Murray State | | | | |
| vs. Mississippi State | | | | |
| vs. South Carolina | | | | |
| at Texas A&M | | | | |
| vs. Vanderbilt | | | | |
| at Missouri | | | | |
| vs. Georgia | | | | |
| at Tennessee | | | | |
| vs. Middle Tennessee | | | | |
| at Louisville | | | | |
| Total/Avg | 7/3.5 | 96/48.0 | 0/0 | 47/23.5 |

2ND HALF OPENING DRIVES

| | KENTUCKY | | OPPO | NENT |
|-----------------------|----------|---------|---------|---------|
| Game | Res/Pts | Yds | Res/Pts | Yds |
| vs. Central Michigan | Punt/0 | 4 | Punt/0 | 22 |
| at Florida | TD/7 | 90 | Punt/0 | 25 |
| vs. Murray State | | | | |
| vs. Mississippi State | | | | |
| vs. South Carolina | | | | |
| at Texas A&M | | | | |
| vs. Vanderbilt | | | | |
| at Missouri | | | | |
| vs. Georgia | | | | |
| at Tennessee | | | | |
| vs. Middle Tennessee | | | | |
| at Louisville | | | | |
| Total/Avg | 7/3.5 | 94/47.0 | 0/0 | 47/23.5 |

GAME-BY-GAME TD DRIVES

| Yds | TD | Drive | Poss. Time | TDs | Plays | TDs |
|-------|----|-------|-------------|-----|-------|-----|
| 0-9 | 1 | 0 | 00:00-00:59 | 1 | 1 | - |
| 10-19 | 1 | 0 | 01:00-01:59 | 3 | 2 | - |
| 20-29 | 3 | 0 | 02:00-02:59 | 2 | 3 | 1 |
| 30-39 | 0 | 0 | 03:00-03:59 | - | 4 | 1 |
| 40-49 | 0 | 1 | 04:00-04:59 | 1 | 5 | 1 |
| 50-59 | 3 | 1 | 05:00-05:59 | 1 | 6 | 3 |
| 60-69 | 0 | 0 | 06:00-06:59 | - | 7 | - |
| 70-79 | 0 | 4 | 07:00-07:59 | - | 8 | - |
| 80-89 | 0 | 0 | 08:00-08:59 | - | 9 | 1 |
| 90-99 | 0 | 2 | 09:00-09:59 | - | 10 | 1 |
| Total | 8 | 8 | 10:00-10:59 | - | 11 | - |
| | | | 11:00-11:59 | - | 12 | - |
| | | | 12:00-12:59 | - | 13 | - |
| | | | 13:00-13:59 | - | 14 | - |
| | | | 14:00-14:59 | - | 15 | - |
| | | | 15:00 - + | - | 16 | - |

DRIVE ANALYSIS

| Game | Total Drive | TD | FG | MFG | Р | то | 4DN | | | | | |
|-----------------------|-------------|----|----|-----|---|----|-----|--|--|--|--|--|
| vs. Central Michigan | 15 | 5 | 0 | 0 | 4 | 4 | 0-1 | | | | | |
| at Florida | 9 | 3 | 0 | 0 | 4 | 2 | 0-0 | | | | | |
| vs. Murray State | | | | | | | | | | | | |
| vs. Mississippi State | | | | | | | | | | | | |
| vs. South Carolina | | | | | | | | | | | | |
| at Texas A&M | | | | | | | | | | | | |
| vs. Vanderbilt | | | | | | | | | | | | |
| at Missouri | | | | | | | | | | | | |
| vs. Georgia | | | | | | | | | | | | |
| at Tennessee | | | | | | | | | | | | |
| vs. Middle Tennessee | | | | | | | | | | | | |
| at Louisville | | | | | | | | | | | | |
| Totals | 24 | 8 | 0 | 0 | 8 | 6 | 0-1 | | | | | |



2018 STATISTICS



KENTUCKY RECORDS

| CAR | EER RECEIVING YA | RDAGE LEADERS | | | | |
|-----|------------------|-----------------|-----|-------|------|----|
| # | Player | Years | Rec | Yards | Avg | TD |
| 1. | Craig Yeast | 1995-98 | 208 | 2,899 | 13.9 | 28 |
| 2. | Keenan Burton | 2003-07 | 189 | 2,376 | 12.6 | 25 |
| 3. | Derek Abney | 2000-03 | 197 | 2,339 | 11.9 | 18 |
| 4. | Garrett Johnson | 2014-17 | 155 | 2,089 | 13.5 | 11 |
| 5. | Dicky Lyons Jr. | 2004, 2006-08 | 141 | 1,752 | 12.4 | 18 |
| 6. | Quentin McCord | 1996, 1998-2000 | 112 | 1,743 | 15.6 | 15 |
| 7. | La'Rod King | 2009-12 | 134 | 1,706 | 12.7 | 17 |
| 8. | Randall Cobb | 2008-10 | 144 | 1,661 | 11.5 | 13 |
| 9. | Anthony White | 1996-99 | 194 | 1,520 | 7.8 | 8 |
| 10. | Felix Wilson | 1977-79 | 90 | 1,508 | 16.8 | 10 |
| 11. | Tom Hutchinson | 1960-62 | 94 | 1,483 | 15.7 | 9 |
| 12. | Kevin Coleman | 1995-98 | 107 | 1,428 | 13.3 | 13 |
| 13. | Larry Seiple | 1964-66 | 72 | 1,422 | 19.8 | 10 |
| 14. | Jacob Tamme | 2004-07 | 133 | 1,417 | 10.6 | 11 |
| 15. | Jeff Badet | 2013, 2015-16 | 82 | 1,385 | 16.9 | 7 |
| 16. | Rafael Little | 2004-07 | 131 | 1,324 | 10.1 | 5 |
| 17. | James Whalen | 1997-99 | 120 | 1,324 | 11.0 | 13 |
| 18. | Rick Kestner | 1963-65 | 82 | 1,280 | 15.6 | 10 |
| 19. | Chris Matthews | 2009-10 | 93 | 1,279 | 13.9 | 12 |
| 20. | Ryan Timmons | 2013-16 | 112 | 1,254 | 11.2 | 5 |
| 21. | Derek Smith | 1999-2001 | 89 | 1,224 | 13.8 | 9 |
| 22. | Phil Logan | 1987-90 | 83 | 1,219 | 14.7 | 7 |
| 23. | Steve Meilinger | 1951-53 | 75 | 1,210 | 16.1 | 17 |
| 24. | Steve Johnson | 2006-07 | 72 | 1,200 | 16.6 | 14 |
| 25. | Javess Blue | 2013-14 | 72 | 1,111 | 15.4 | 9 |
| 26. | Derek Homer | 1997-2000 | 129 | 1,052 | 8.2 | 2 |
| 27. | Demarco Robinson | 2011-14 | 86 | 1,028 | 12.0 | 3 |
| 28. | Dorian Baker | 2014-present | 89 | 1,036 | 11.6 | 6 |

CAREER RUSHING LEADERS

CAREER TOUCHDOWNS SCORED

Years

2008-10

1995-98

1993-95

1981-84

1963-65

2007-10

2016-present

Player

2.

3.

3.

Randall Cobb

Craig Yeast

Moe Williams

Rodger Bird Derrick Locke

George Adams

Benny Snell Jr.

| # | Player | Years | Att | Yards | Avg. | TD |
|-----|--------------------|---------------|-----|-------|------|----|
| 1. | Sonny Collins | 1972-75 | 777 | 3,835 | 4.9 | 26 |
| 2. | Moe Williams | 1993-95 | 618 | 3,333 | 5.4 | 26 |
| 3. | Rafael Little | 2004-07 | 580 | 2,996 | 5.2 | 16 |
| 4. | Mark Higgs | 1984-87 | 532 | 2,892 | 5.4 | 25 |
| 5. | Benny Snell Jr. | 2016-present | 495 | 2,727 | 5.5 | 34 |
| 6. | George Adams | 1981-84 | 638 | 2,648 | 4.2 | 25 |
| 7. | Derrick Locke | 2007-10 | 518 | 2,618 | 5.1 | 22 |
| 8. | S. "Boom" Williams | 2014-16 | 366 | 2,511 | 6.9 | 18 |
| 9. | Artose Pinner | 1999-2002 | 438 | 2,105 | 4.8 | 17 |
| 10. | Marc Logan | 1983-86 | 389 | 1,769 | 4.5 | 11 |
| 11. | Derrick Ramsey | 1975-77 | 446 | 1,764 | 3.9 | 25 |
| 12. | Anthony White | 1996-99 | 364 | 1,758 | 4.8 | 11 |
| 13. | Jojo Kemp | 2013-16 | 338 | 1,709 | 5.1 | 19 |
| 14. | Rodger Bird | 1963-65 | 397 | 1,699 | 4.2 | 21 |
| 15. | Derek Homer | 1997-2000 | 353 | 1,689 | 4.8 | 11 |
| 16. | Ivy Joe Hunter | 1985-88 | 361 | 1,687 | 4.7 | 19 |
| 17. | Bill Leskovar | 1949-51 | 324 | 1,664 | 5.1 | 9 |
| 18. | Steve Campassi | 1972-75 | 370 | 1,609 | 4.3 | 8 |
| 19. | Raymond Sanders | 2010-13 | 340 | 1,542 | 4.5 | 11 |
| 20. | Al Baker | 1986-90 | 378 | 1,534 | 4.1 | 15 |
| 21. | Mike Fanuzzi | 1971-74 | 344 | 1,484 | 4.3 | 16 |
| 22. | Bobby Cravens | 1956-58 | 323 | 1,448 | 4.5 | 6 |
| 23. | Tony Dixon | 2004, 2006-08 | 345 | 1,388 | 4.0 | 16 |
| 24. | Alfred Rawls | 1988-89 | 286 | 1,370 | 4.8 | 16 |
| 25. | Randy Brooks | 1976-80 | 358 | 1,314 | 3.7 | 6 |
| 26. | Randall Cobb | 2008-10 | 228 | 1,313 | 5.8 | 22 |
| 27. | Don Phelps | 1946-49 | 295 | 1,297 | 4.4 | 15 |
| 28. | Chris Hill | 1975-78 | 260 | 1,264 | 4.9 | 4 |
| 29. | Rod Stewart | 1975-78 | 268 | 1,250 | 4.7 | 9 |
| 30. | Doug Kotar | 1971-73 | 293 | 1,167 | 3.9 | 5 |
| 31. | Damon Hood | 1991-94 | 281 | 1,144 | 4.1 | 9 |
| | | | | | | |

TDs

37

34

32

27

CAREER RUSHING TOUCHDOWNS LEADERS

| # | Player | Years | TDs |
|-----|------------------|--------------|-----|
| 1. | Benny Snell Jr. | 2016-present | 34 |
| 2. | Sonny Collins | 1972-1975 | 26 |
| | Moe Williams | 1993-1995 | 26 |
| 4. | Derrick Ramsey | 1975-1977 | 25 |
| | George Adams | 1981-1984 | 25 |
| | Mark Higgs | 1984-1987 | 25 |
| 7. | Derrick Locke | 2007-2010 | 22 |
| | Randall Cobb | 2008-2010 | 22 |
| 9. | Rodger Bird | 1963-1965 | 21 |
| 10. | Ivy Joe Hunter | 1985-1988 | 19 |
| | Jojo Kemp | 2013-16 | 19 |
| 12. | Dicky Lyons, Sr. | 1966-1968 | 18 |
| | Boom Williams | 2014-16 | 18 |
| 14. | Artose Pinner | 1999-2002 | 17 |

CAREER SCORING LEADERS

| l | # | Player | Years | TD/FG | PAT | Pts |
|---|-----|------------------|------------------|-------|-----|-----|
| | 1. | Austin MacGinnis | 2014-17 | 072 | 143 | 359 |
| l | 2. | Lones Seiber | 2006-09 | 049 | 158 | 305 |
| l | 3. | Joey Worley | 1984-87 | 057 | 75 | 246 |
| l | 4. | Seth Hanson | 1997-98, 2000-01 | 035 | 127 | 232 |
| l | 5. | Taylor Begley | 2002-05 | 036 | 118 | 226 |
| l | | Randall Cobb | 2008-10 | 37 0 | 2 | 226 |
| l | 7. | Benny Snell Jr. | 2016-present | 34 0 | 1 | 206 |
| l | 8. | Craig Yeast | 1995-98 | 32 0 | 0 | 192 |
| l | 9. | Craig McIntosh | 2009-12 | 031 | 81 | 174 |
| | 10. | Doug Pelfrey | 1990-92 | 034 | 65 | 167 |
| | | | | | | |

CAREER 100-YARD RUSHING GAMES

| # | Player | Years | Games | |
|----|-----------------|--------------|-------|--|
| 1. | Sonny Collins | 1972-75 | 18 | |
| 2. | Benny Snell Jr. | 2016-present | 14 | |
| 3. | Rafael Little | 2004-07 | 13 | |
| | Moe Williams | 1993-95 | 13 | |
| 5. | "Boom" Williams | 2014-16 | 11 | |
| | Artose Pinner | 1999-2002 | 11 | |

CAREER QB SACKS

| Player | Years | Sacks |
|--------------------|---|--|
| Oliver Barnett | 1986-89 | 62 |
| Alvin "Bud" Dupree | 2011-14 | 23.5 |
| Dennis Johnson | 1998-2001 | 19 |
| Jeremy Jarmon | 2006-08 | 17.5 |
| Josh Allen | 2015-present | 16.5 |
| | Oliver Barnett Alvin "Bud" Dupree Dennis Johnson Jeremy Jarmon | Oliver Barnett 1986-89 Alvin "Bud" Dupree 2011-14 Dennis Johnson 1998-2001 Jeremy Jarmon 2006-08 |



2018 DEPTH CHART

OFFENSE

Left Tackle

66 Naasir Watkins, 6-5, 318, Fr-RS or 72 E.J. Price, 6-6, 305, So-TR

Left Guard

71 Logan Stenberg, 6-6, 320, Jr-2L

9 Luke Fortner, 6-6, 293, So-1L

Center

52 Drake Jackson, 6-2, 290, So-1L

77 Mason Wolfe, 6-6, 315, Jr-1L

Right Guard

65 Bunchy Stallings, 6-3, 305, Sr-2L

61 Austin Dotson, 6-6, 322, Fr-RS

Right Tackle

64 George Asafo-Adjei, 6-5, 315, Sr-3L

'0 Darian Kinnard, 6-5, 357, Fr-HS

Tight End

87 C.J. Conrad, 6-5, 252, Sr-3L

83 Justin Rigg, 6-6, 257, Jr-2L

88 Keaton Upshaw, 6-5, 234, Fr-HS

or 80 Brenden Bates, 6-4, 240, Fr-HS

Wide Receiver (X)

11 Tavin Richardson, 6-3, 207, Jr-2L

82 Josh Ali, 6-0, 181, So-1L

or 13 Zy'Aire Hughes, 6-1, 182, So-1L

Wide Receiver (Y)

33 David Bouvier, 5-9, 168, Sr-Sq

18 Clevan Thomas Jr., 5-11, 207, So-1L

Wide Receiver (F)

1 Lynn Bowden Jr., 6-1, 195, So-1L

19 Akeem Hayes, 5-8, 153, Fr-HS

Wide Receiver (Z)

2 Dorian Baker, 6-3, 205, Sr-3L

81 Isaiah Epps, 6-2, 181, So-1L

or 89 Allen Dailey Jr., 6-3, 195, Fr-HS

Quarterback

3 Terry Wilson, 6-3, 205, So-JC

12 Gunnar Hoak, 6-4, 206, So-Sq

8 Danny Clark, 6-2, 232, Fr-RS

Running Back

26 Benny Snell Jr., 5-11, 223, Jr-2L

5 Sihiem King, 5-9, 172, Sr-3L

or 10 A.J. Rose, 6-1, 208, So-1L

SPECIALISTS

Kicker

95 Miles Butler, 5-9, 165, Sr-1L

12 Chance Poore, 6-2, 210, Fr-HS

Punter

93 Max Duffy, 6-1, 194, So-TR

Grant McKinniss, 6-1, 200, Jr-1L

Long Snapper

42 Tristan Yeomans, PS, 6-2, 208, Sr-2L

53 Blake Best, FG, PAT, 6-1, 220, Jr-2L

Punt Return

3 David Bouvier, 5-9, 168, Sr-Sq

Mike Edwards, 6-0, 201, Sr-3L

Lynn Bowden Jr., 6-1, 195, So-1L

Kickoff Return

Lynn Bowden Jr., 6-1, 195, So-1L

Sihiem King, 5-9, 172, Sr-3L

Holdei

12 Tristan Yeomans, PS, 6-2, 208, Sr-2L

86 Grant McKinniss, 6-1, 200, Jr-1L

DEFENSE

Strongside Linebacker

31 Jamar "Boogie" Watson, 6-3, 234, So-1L

15 Jordan Wright, 6-5, 236, Fr-RS

Defensive Tackle

99 Adrian Middleton, 6-3, 298, Sr-3L

2 Phil Hoskins, 6-5, 306, Jr-1L

Nose Guard

95 Quinton Bohanna, 6-4, 340, So-1L

98 Tymere Dubose, 6-5, 315, Sr-3L

Marquan McCall, 6-3, 368, Fr-HS

Defensive End

90 T.J. Carter, 6-4, 265, Jr-2L

91 Calvin Taylor Jr., 6-9, 300, Jr-1L

59 Kordell Looney, 6-3, 297, So-1L

Defensive End/Outside Linebacker

41 Josh Allen, 6-5, 230, Sr-3L

20 Kengera Daniel, 6-5, 235, Sr-3L

58 Alex King, 6-3, 236, Fr-RS

Middle Linebacker

56 Kash Daniel, 6-1, 242, Jr-2L

Jamin Davis, 6-4, 224, Fr-RS

Weakside Linebacker

34 Jordan Jones, 6-2, 218, Sr-3L

43 DeAndre Square, 6-1, 208, Fr-HS

or 22 Chris Oats, 6-3, 228, Fr-HS

Nickelback

Mike Edwards, 6-0, 201, Sr-3L

Davonte Robinson, 6-2, 200, So-1L

3 Jordan Griffin, 6-0, 194, Jr-2L

Cornerback

8 Derrick Baity, 6-3, 188, Sr-3L

Michael Nesbitt, 6-0, 196, Fr-RS

Cornerback

6 Lonnie Johnson, 6-3, 206, Sr-1L

or 21 Chris Westry, 6-4, 197, Sr-3L

Strong Safety

Mike Edwards, 6-0, 201, Sr-3L

3 Jordan Griffin, 6-0, 194, Jr-2L

23 Tyrell Ajian, 6-0, 187, Fr-RS

Free Safety

25 Darius West, 6-0, 210, Sr-3L

9 Davonte Robinson, 6-2, 200, So-1L

29 Yusuf Corker, 6-0, 185, Fr-RS

The Automated ScoreBook Kentucky Game Results (as of Sep 10, 2018) All games

| Date | Opponent | | Score | Overall | Conference | Time | Attend |
|--------------|------------------|---|-------|---------|------------|------|--------|
| Sep 01, 2018 | CENTRAL MICHIGAN | W | 35-20 | 1-0 | 0-0 | 3:25 | 49138 |
| * 9/8/18 | at #25 Florida | W | 27-16 | 2-0 | 1-0 | 3:41 | 80651 |

The Automated ScoreBook Kentucky Overall Team Statistics (as of Sep 10, 2018) All games

| Team Statistics | UK | ОРР |
|--|------------|----------------|
| SCORING | 62 | 36 |
| Points Per Game | 31.0 | 18.0 |
| Points Off Turnovers | 6 | 20 |
| FIRST DOWNS | 47 | 35 |
| Rushing | 30 | 12 |
| Passing | 13 | 17 |
| Penalty | 4 | 6 |
| RUSHING YARDAGE | 602 | 236 |
| Yards gained rushing | 607 | 284 |
| Yards lost rushing | 5 | 48 |
| Rushing Attempts | 84 | 68 |
| Average Per Rush | 7.2 | 3.5 |
| Average Per Game | 301.0 | 118.0 |
| TDs Rushing | 5 | 1 |
| PASSING YARDAGE | 279 | 369 |
| Comp-Att-Int | 26-43-3 | 34-65-1 |
| Average Per Pass | 6.5 | 5.7 |
| Average Per Catch | 10.7 | 10.9 |
| Average Per Game | 139.5 | 184.5 |
| TDs Passing | 3 | 2 |
| TOTAL OFFENSE | 881 | 605 |
| Total Plays | 127 | 133 |
| Average Per Play | 6.9 | 4.5 |
| Average Per Game | 440.5 | 302.5 |
| KICK RETURNS: #-Yards | 7-135 | 7-144 |
| PUNT RETURNS: #-Yards | 4-41 | 3-26 |
| INT RETURNS: #-Yards | 1-15 | 3-36 |
| KICK RETURN AVERAGE | 19.3 | 20.6 |
| PUNT RETURN AVERAGE | 10.2 | 8.7 |
| INT RETURN AVERAGE | 15.0 | 12.0 |
| FUMBLES-LOST | 6-3 | 3-1 |
| PENALTIES-Yards | 15-154 | 18-161 |
| Average Per Game | 77.0 | 80.5 |
| PUNTS-Yards | 8-357 | 12-529 |
| Average Per Punt | 44.6 | 44.1 |
| Net punt average | 41.4 | 37.3 |
| KICKOFFS-Yards | 10-643 | 9-560 |
| Average Per Kick | 64.3 | 62.2 |
| Net kick average | 42.4 | 41.7 |
| TIME OF POSSESSION/Game | 29:39 | 30:21 |
| 3RD-DOWN Conversions | 16/26 | 13/31 |
| 3rd-Down Pct | 62% | 42% |
| 4TH-DOWN Conversions | 0/1 | 1/2 |
| 4th-Down Pct | 0% | 50% |
| SACKS BY-Yards | 4-30 | 0-0 |
| MISC YARDS | 0 | 0 |
| TOUCHDOWNS SCORED | 9 | 4 |
| FIELD GOALS-ATTEMPTS | 0-0 | 3-4 |
| ON-SIDE KICKS | 0-0 | 0-0 |
| RED-ZONE SCORES | (2-2) 100% | (6-7) 86% |
| RED-ZONE TOUCHDOWNS | (2-2) 100% | (3-7) 43% |
| PAT-ATTEMPTS | (8-8) 100% | (3-3) 100% |
| ATTENDANCE | 49138 | 80651 |
| Games/Avg Per Game Neutral Site Games | 1/49138 | 1/80651 0/0 |

| Score by Quarters | 1st | 2nd | 3rd | 4th | ОТ | Total |
|-------------------|-----|-----|-----|-----|----|-------|
| Kentucky | 14 | 14 | 21 | 13 | 0 | 62 |
| Opponents | 3 | 27 | 0 | 6 | 0 | 36 |

The Automated ScoreBook Kentucky Overall Individual Statistics (as of Sep 10, 2018) All games

| Rushing | gp-gs | att | gain | loss | net | avg | td | lg | avg/ | g | Punt Returns | no. | yds a | avg | td | lg |
|-------------------|-------|--------|------|----------|------|------|-----|-----------|------|-------|------------------|-----|-------|-----|----|------------|
| Benny Snell Jr. | 2-2 | 47 | 303 | 3 | 300 | 6.4 | 2 | 52 | 150. | 0 | David Bouvier | 4 | 41 1 | 0.2 | 0 | 21 |
| Terry Wilson | 2-2 | 19 | 145 | 2 | 143 | 7.5 | 1 | 31 | 71. | 5 | Total | 4 | 41 1 | 0.2 | 0 | 21 |
| Asim Rose | 2-0 | 12 | 127 | 0 | 127 | 10.6 | 2 | 55 | 63. | 5 | Opponents | 3 | 26 | 8.7 | 0 | 25 |
| Sihiem King | 1-0 | 6 | 32 | 0 | 32 | 5.3 | 0 | 10 | 32. | 0 | | | | | | |
| Total | 2 | 84 | 607 | 5 | 602 | 7.2 | 5 | 55 | 301. | 0 | Interceptions | no. | yds a | avg | td | <u>Ig</u> |
| Opponents | 2 | 68 | 284 | 48 | 236 | 3.5 | 1 | 21 | 118. | 0 | Darius West | 1 | 15 1 | 5.0 | 0 | <u> 15</u> |
| | | | | | | | | | | | Total | 1 | 15 1 | 5.0 | 0 | 15 |
| Passing | gp-gs | effic | com | p-att-in | nt p | ct | yds | td | lg | avg/g | Opponents | 3 | 36 1 | 2.0 | 0 | 36 |
| Terry Wilson | 2-2 | 123.05 | 5 22 | 2-34-3 | 64 | .7 | 229 | 2 | 54 | 114.5 | | | | | | |
| Gunnar Hoak | 1-0 | 127.78 | 3 4 | 1-9-0 | 44 | .4 | 50 | 1 | 24 | 50.0 | Kick Returns | no. | yds a | avg | td | <u>Ig</u> |
| Total | 2 | 124.04 | 1 26 | 5-43-3 | 60 | .5 | 279 | 3 | 54 | 139.5 | Lynn Bowden Jr. | 7 | 135 1 | 9.3 | 0 | 23 |
| Opponents | 2 | 107.07 | 7 34 | 1-65-1 | 52 | 3 | 369 | 2 | 34 | 184.5 | Total | 7 | 135 1 | 9.3 | 0 | 23 |
| | | | | | | | | | | | Opponents | 7 | 144 2 | 0.6 | 0 | 30 |
| Receiving | gp-gs | no. | yds | avg | td | lg | avg | <u>/g</u> | | | | | | | | |
| Lynn Bowden Jr. | 2-2 | 9 | 96 | 10.7 | 1 | 54 | 48 | .0 | | | Fumble Returns | no. | yds a | avg | td | <u>Ig</u> |
| David Bouvier | 2-0 | 5 | 91 | 18.2 | 2 | 29 | 45 | .5 | | | Davonte Robinson | 1 | 20 2 | 0.0 | 1 | 20 |
| C.J. Conrad | 2-2 | 5 | 12 | 2.4 | 0 | 5 | 6 | .0 | | | Total | 1 | 20 2 | 0.0 | 1 | 20 |
| Benny Snell Jr. | 2-2 | 3 | 15 | 5.0 | 0 | 7 | 7. | .5 | | | Opponents | 1 | 20 2 | 0.0 | 1 | 20 |
| Dorian Baker | 2-2 | 1 | 21 | 21.0 | 0 | 21 | 10 | .5 | | | | | | | | |
| Tavin Richardson | 2-2 | 1 | 18 | 18.0 | 0 | 18 | 9 | .0 | | | | | | | | |
| Josh Ali | 2-0 | 1 | 14 | 14.0 | 0 | 14 | 7. | .0 | | | | | | | | |
| Clevan Thomas Jr. | 2-0 | 1 | 12 | 12.0 | 0 | 12 | 6 | .0 | | | | | | | | |
| Total | 2 | 26 | 279 | 10.7 | 3 | 54 | 139 | .5 | | | | | | | | |
| Opponents | 2 | 34 | 369 | 10.9 | 2 | 34 | 184 | .5 | | | | | | | | |

The Automated ScoreBook Kentucky Overall Individual Statistics (as of Sep 10, 2018) All games

| | | | | PAT | • | | | |
|------------------|----|-----|------|------|----------|-----|-----|-----|
| Scoring | td | fg | kick | rush | rcv pass | dxp | saf | pts |
| Benny Snell Jr. | 2 | - | - | - | | - | - | 12 |
| David Bouvier | 2 | - | - | - | | - | - | 12 |
| Asim Rose | 2 | - | - | - | | - | - | 12 |
| Miles Butler | - | - | 8-8 | - | | - | - | 8 |
| Lynn Bowden Jr. | 1 | - | - | - | | - | - | 6 |
| Terry Wilson | 1 | - | - | - | | - | - | 6 |
| Davonte Robinson | 1 | - | - | - | | - | - | 6 |
| Total | 9 | - | 8-8 | - | | - | - | 62 |
| Opponents | 4 | 3-4 | 3-3 | - | - 0-1 | - | - | 36 |

| Total Offense | g | plays | rush | pass | total | avg/g |
|-----------------|---|-------|------|------|-------|-------|
| Terry Wilson | 2 | 53 | 143 | 229 | 372 | 186.0 |
| Benny Snell Jr. | 2 | 47 | 300 | 0 | 300 | 150.0 |
| Asim Rose | 2 | 12 | 127 | 0 | 127 | 63.5 |
| Gunnar Hoak | 1 | 9 | 0 | 50 | 50 | 50.0 |
| Sihiem King | 1 | 6 | 32 | 0 | 32 | 32.0 |
| Total | 2 | 127 | 602 | 279 | 881 | 440.5 |
| Opponents | 2 | 133 | 236 | 369 | 605 | 302.5 |
| | | | | | | |

|--|

| FG Sequence | Kentucky | Opponents |
|------------------|----------|-----------|
| Central Michigan | - | (26),(22) |
| Florida | - | (29),36 |

Numbers in (parentheses) indicate field goal was made.

| Punting | no. | yds | avg | lg | tb | fc | i20 | 50+ | blk |
|-----------|-----|-----|------|----|----|------|-----|-------|------|
| Max Duffy | 8 | 357 | 44.6 | 54 | 0 | 1 | 4 | 3 | 0 |
| Total | 8 | 357 | 44.6 | 54 | 0 | 1 | 4 | 3 | 0 |
| Opponents | 12 | 529 | 44.1 | 64 | 2 | 1 | 4 | 3 | 0 |
| Kickoffs | no | vds | ava | th | oh | retr | ı r | net v | vdln |

| Kickoffs | no. | yds | avg | tb | ob | retn | net | ydln |
|-----------------|-----|-----|------|----|----|------|------|------|
| Grant McKinniss | 10 | 643 | 64.3 | 3 | 0 | | | |
| Total | 10 | 643 | 64.3 | 3 | 0 | 20.6 | 42.4 | 22 |
| Opponents | 9 | 560 | 62.2 | 2 | 0 | 19.3 | 41.7 | 23 |

The Automated ScoreBook Kentucky Overall Individual Statistics (as of Sep 10, 2018) All games

| All Purpose | g | rush | rcv | pr | kr | ir | total | avg/g |
|-----------------|---|------|-----|----|-----|----|-------|-------|
| Benny Snell Jr. | 2 | 300 | 15 | 0 | 0 | 0 | 315 | 157.5 |
| Lynn Bowden Jr. | 2 | 0 | 96 | 0 | 135 | 0 | 231 | 115.5 |
| Terry Wilson | 2 | 143 | 0 | 0 | 0 | 0 | 143 | 71.5 |
| David Bouvier | 2 | 0 | 91 | 41 | 0 | 0 | 132 | 66.0 |
| Asim Rose | 2 | 127 | 0 | 0 | 0 | 0 | 127 | 63.5 |
| Sihiem King | 1 | 32 | 0 | 0 | 0 | 0 | 32 | 32.0 |
| Dorian Baker | 2 | 0 | 21 | 0 | 0 | 0 | 21 | 10.5 |
| Tavin Richardso | 2 | 0 | 18 | 0 | 0 | 0 | 18 | 9.0 |
| Darius West | 2 | 0 | 0 | 0 | 0 | 15 | 15 | 7.5 |
| Josh Ali | 2 | 0 | 14 | 0 | 0 | 0 | 14 | 7.0 |
| C.J. Conrad | 2 | 0 | 12 | 0 | 0 | 0 | 12 | 6.0 |
| Clevan Thomas | 2 | 0 | 12 | 0 | 0 | 0 | 12 | 6.0 |
| Total | 2 | 602 | 279 | 41 | 135 | 15 | 1072 | 536.0 |
| Opponents | 2 | 236 | 369 | 26 | 144 | 36 | 811 | 405.5 |

The Automated ScoreBook Kentucky Overall Defensive Statistics (as of Sep 10, 2018) All games

| | | | | Tackles | | | Sacks | Pass o | lefense | | Fumbles | | blkd | |
|----|--------------------------|-------|----|---------|-----|---------|--------|---------|---------|-----|---------|----|------|-----|
| ## | Defensive Leaders | gp-gs | ua | а | tot | tfl/yds | no-yds | int-yds | brup | qbh | rcv-yds | ff | kick | saf |
| 56 | Kash Daniel | 2-2 | 9 | 13 | 22 | 0.5-1 | | | | 3 | | | | |
| 41 | Josh Allen | 2-2 | 7 | 8 | 15 | 4.5-17 | 2.0-12 | | 1 | 2 | | 1 | | |
| 25 | Darius West | 2-2 | 9 | 6 | 15 | | | 1-15 | | | | | | |
| 34 | Jordan Jones | 2-2 | 3 | 11 | 14 | 1.5-8 | 0.5-5 | | | | | | | |
| 7 | Mike Edwards | 2-2 | 5 | 3 | 8 | 0.5-1 | | | 1 | | | | | |
| 31 | Jamar Watson | 2-1 | 6 | 1 | 7 | | | | 1 | | | | | |
| 43 | DeAndre Square | 2-0 | 1 | 4 | 5 | | | | | 1 | | | | |
| 92 | Phil Hoskins | 2-0 | 3 | 2 | 5 | 1.0-9 | 1.0-9 | | | | | | | |
| 8 | Derrick Baity | 2-2 | 1 | 4 | 5 | | | | 2 | | | | | |
| 90 | T.J. Carter | 2-2 | 2 | 2 | 4 | | | | 1 | 1 | | | | |
| 6 | Lonnie Johnson Jr. | 2-2 | 1 | 3 | 4 | | | | 1 | | | | | |
| 59 | Kordell Looney | 2-0 | 1 | 3 | 4 | | | | | 1 | | | | |
| 9 | Davonte Robinson | 2-0 | 3 | 1 | 4 | | | | | | 1-20 | | | |
| 3G | Jordan Griffin | 2-2 | 2 | 2 | 4 | | | | | | | | | |
| 28 | Zach Johnson | 2-0 | 3 | | 3 | | | | | | | | | |
| 98 | Tymere Dubose | 2-0 | | 3 | 3 | 1.0-4 | 0.5-4 | | | | | | | |
| 91 | Calvin Taylor Jr. | 2-0 | 2 | 1 | 3 | | | | | | | | | |
| 29 | Yusuf Corker | 2-0 | 1 | 1 | 2 | | | | | | | | | |
| 9Q | Quinton Bohanna | 2-1 | 1 | 1 | 2 | | | | | | | | | |
| 99 | Adrian Middleton | 2-2 | 1 | 1 | 2 | 1.0-3 | | | | | | | | |
| 21 | Chris Westry | 2-0 | 2 | | 2 | | | | | | | | | |
| 46 | Drew Schlegel | 2-0 | 1 | | 1 | | | | | | | | | |
| 82 | Josh Ali | 2-0 | 1 | | 1 | | | | | | | | | |
| 20 | Kengera Daniel | 2-0 | 1 | | 1 | | | | | | | | | |
| 86 | Grant McKinniss | 2-0 | 1 | | 1 | | | | | | | | | |
| 44 | Jamin Davis | 2-0 | 1 | | 1 | | | | | | | | | |
| 1 | Lynn Bowden Jr. | 2-2 | 1 | | 1 | | | | | | | | | |
| | Total | 2 | 69 | 70 | 139 | 10-43 | 4-30 | 1-15 | 7 | 8 | 1-20 | 1 | | |
| | Opponents | 2 | 64 | 82 | 146 | 5-10 | 0-0 | 3-36 | 6 | 3 | 3-20 | 3 | | |

The Automated ScoreBook Kentucky Individual Season/Career Statistics (as of Sep 10, 2018) All games

| | SEASON | CAREER | |
|----------------------|--|--|-----|
| Rushing | gp att gain loss net avg td lg avg/g | gp att gain loss net avg td lg avg/g | |
| Benny Snell Jr. | gp att gain loss net avg td lg avg/g 2 47 303 3 300 6.4 2 52 150.0 | gp att gain loss net avg td lg avg/g 28 495 2787 63 2724 5.5 34 71 97.3 | |
| Terry Wilson | 2 19 145 2 143 7.5 1 31 71.5 | 2 19 145 2 143 7.5 1 31 71.5 | |
| Asim Rose | 2 12 127 0 127 10.6 2 55 63.5 | 9 27 170 6 164 6.1 2 55 18.2 | |
| | 1 6 32 0 32 5.3 0 10 32.0 | 39 107 632 28 604 5.6 4 62 15.5 | |
| Sihiem King Total | 2 84 607 5 602 7.2 5 55 301.0 | 39 107 032 20 004 5.0 4 02 15.5 | |
| | 2 68 284 48 236 3.5 1 21 118.0 | | |
| Opponents | 2 00 204 40 230 3.3 1 21 110.0 | | |
| Passing | gp effic comp-att-int pct yds td lg avg/g | gp effic comp-att-int pct yds td lg av | |
| Terry Wilson | 2 123.05 22-34-3 64.7 229 2 54 114.5 | 2 123.05 22-34-3 64.7 229 2 54 114 | |
| Gunnar Hoak | 1 127.78 4-9-0 44.4 50 1 24 50.0 | 1 127.78 4-9-0 44.4 50 1 24 50 | 0.0 |
| Total | 2 124.04 26-43-3 60.5 279 3 54 139.5 | | |
| Opponents | 2 107.07 34-65-1 52.3 369 2 34 184.5 | | |
| Receiving | gp no. yds avg td lg avg/g | gp no. yds avg td lg avg/g | |
| Lynn Bowden Jr. | 2 9 96 10.7 1 54 48.0 | 15 26 306 11.8 1 54 20.4 | |
| David Bouvier | 2 5 91 18.2 2 29 45.5 | 9 6 100 16.7 2 29 11.1 | |
| C.J. Conrad | 2 5 12 2.4 0 5 6.0 | 38 55 709 12.9 9 72 18.7 | |
| Benny Snell Jr. | 2 3 15 5.0 0 7 7.5 | 28 15 126 8.4 0 28 4.5 | |
| Dorian Baker | 2 1 21 21.0 0 21 10.5 | 34 89 1036 11.6 6 53 30.5 | |
| Tavin Richardson | 2 1 18 18.0 0 18 9.0 | 28 37 549 14.8 1 41 19.6 | |
| Josh Ali | 2 1 14 14.0 0 14 7.0 | 11 4 39 9.8 0 14 3.5 | |
| Clevan Thomas Jr. | 2 1 12 12.0 0 12 6.0 | 10 2 16 8.0 0 12 1.6 | |
| Total | 2 26 279 10.7 3 54 139.5 | | |
| Opponents | 2 34 369 10.9 2 34 184.5 | | |
| Total Offense | g plays rush pass total avg/g | g plays rush pass total avg/g | |
| Terry Wilson | 2 53 143 229 372 186.0 | 2 53 143 229 372 186.0 | |
| Benny Snell Jr. | 2 47 300 0 300 150.0 | 28 501 2724 16 2740 97.9 | |
| Asim Rose | 2 12 127 0 127 63.5 | 9 27 164 0 164 18.2 | |
| Gunnar Hoak | 1 9 0 50 50 50.0 | 1 9 0 50 50 50.0 | |
| Sihiem King | 1 6 32 0 32 32.0 | 39 107 604 0 604 15.5 | |
| Total | 2 127 602 279 881 440.5 | | |
| Opponents | 2 133 236 369 605 302.5 | | |
| | PAT | PAT | |
| Scoring | td fg kick rush rcv pass dxp saf pts | td fg kick rush rcv pass dxp saf pts | |
| Asim Rose | 2 12 | 2 12 | |
| David Bouvier | 2 12 | 2 12 | |
| Benny Snell Jr. | 2 12 | 34 0-1 1 206 | |
| Miles Butler | 8-8 8 | - 4-4 19-20 31 | |
| Lynn Bowden Jr. | 1 6 | 1 6 | |
| Davonte Robinson | 1 - 6 | 1 6 | |
| Terry Wilson | 1 - 6 | 1 6 | |
| Total | 9 - 8-8 62 | | |
| Opponents | 4 3-4 3-3 0-1 36 | | |
| Punt Returns | no. yds avg td lg | no. yds avg td lg | |
| David Bouvier | 4 41 10.2 0 21 | no. yds avg td lg 4 41 10.2 0 21 | |
| Total | 4 41 10.2 0 21 | | |
| Opponents | 3 26 8.7 0 25 | | |
| Kick Returns | no. yds avg td lg | no. yds avg td lg | |
| Lynn Bowden Jr. | 7 135 19.3 0 23 | no. yds avg td lg 44 1004 22.8 0 93 | |
| Total | 7 135 19.3 0 23 | | |
| Opponents | 7 144 20.6 0 30 | | |
| Interceptions | no. yds avg td lg | no. yds avg td lg | |
| Darius West | 1 15 15.0 0 15 | no. yds avg td lg 2 36 18.0 0 21 | |
| Total | 1 15 15.0 0 15 | • | |
| Opponents | 3 36 12.0 0 36 | | |
| 11 *** | | | |

The Automated ScoreBook Kentucky Individual Season/Career Statistics (as of Sep 10, 2018) All games

| | | | SEAS | ON | | | | | | | CAREE | ? | | | | |
|------------------|---|------|--------|--------|---------|--------|-------|-------|-----|------|-------|--------|-----------------|----|-------|----------------|
| Fumble Returns | | no. | yds | avg | td lo | g | | | no. | yds | avg | td | lg | | | |
| Davonte Robinson | | 1 | 20 | 20.0 | 1 20 | 0 | | | 1 | 30 | 30.0 | 1 | <u>lg</u> 30 | | | |
| Total | | 1 | 20 | 20.0 | 1 20 | | | | | | | | | | | |
| Opponents | | 1 | 20 | | 1 20 | | | | | | | | | | | |
| All Purpose | g | rush | rcv | pr | kr | ir | total | avg/g | g | rush | rcv | pr | kr | ir | total | avg/g 106.2 |
| Benny Snell Jr. | 2 | 300 | 15 | 0 | 0 | 0 | 315 | 157.5 | 28 | 2724 | 126 | 0 | 125 | 0 | 2975 | 106.2 |
| Lynn Bowden Jr. | 2 | 0 | 96 | 0 | 135 | 0 | 231 | 115.5 | 15 | 37 | 306 | 0 | 1004 | 0 | 1347 | 89.8 |
| Terry Wilson | 2 | 143 | 0 | 0 | 0 | 0 | 143 | 71.5 | 2 | 143 | 0 | 0 | 0 | 0 | 143 | 71.5 |
| David Bouvier | 2 | 0 | 91 | 41 | 0 | 0 | 132 | 66.0 | 9 | 0 | 100 | 41 | 0 | 0 | 141 | 15.7 |
| Asim Rose | 2 | 127 | 0 | 0 | 0 | 0 | 127 | 63.5 | 9 | 164 | 1 | 0 | 9 | 0 | 174 | 19.3 |
| Sihiem King | 1 | 32 | 0 | 0 | 0 | 0 | 32 | 32.0 | 39 | 604 | 106 | 0 | 818 | 0 | 1528 | 39.2 |
| Dorian Baker | 2 | 0 | 21 | 0 | 0 | 0 | 21 | 10.5 | 34 | 3 | 1036 | 0 | 0 | 0 | 1039 | 30.6 |
| Tavin Richardson | 2 | 0 | 18 | 0 | 0 | 0 | 18 | 9.0 | 28 | 0 | 549 | 0 | 0 | 0 | 549 | 19.6 |
| Darius West | 2 | 0 | 0 | 0 | 0 | 15 | 15 | 7.5 | 25 | 0 | 0 | 0 | 0 | 36 | 36 | 1.4 |
| Josh Ali | 2 | 0 | 14 | 0 | 0 | 0 | 14 | 7.0 | 11 | 0 | 39 | 0 | 0 | 0 | 39 | 3.5 |
| Clevan Thomas J | 2 | 0 | 12 | 0 | 0 | 0 | 12 | 6.0 | 10 | 0 | 16 | 0 | 0 | 0 | 16 | 1.6 |
| C.J. Conrad | 2 | 0 | 12 | 0 | 0 | 0 | 12 | 6.0 | 38 | 0 | 709 | 0 | 0 | 0 | 709 | 18.7 |
| Total | 2 | 602 | 279 | 41 | 135 | 15 | 1072 | 536.0 | | | | | | | | |
| Opponents | 2 | 236 | 369 | 26 | 144 | 36 | 811 | 405.5 | | | | | | | | |
| Field Goals | | at | t goo | d lor | ng blko | d | | | att | good | long | blkd | | | | |
| Total | | (| 0 | 0 | 0 (| 0 | | | | | | | | | | |
| Opponents | | | 4 | 3 2 | 29 (| 0 | | | | | | | | | | |
| Punting | | | | no. | | vg Ig | | | no. | yds | | lg blk | | | | |
| Max Duffy | | | | 8 | | 1.6 54 | | | 8 | 357 | 44.6 | 54 0 | | | | |
| Total | | | | 8 | 357 44 | 1.6 54 | 0 | | | | | | | | | |
| Opponents | | | | 12 | 529 44 | 1.1 64 | 0 | | | | | | | | | |
| Kickoffs | | | | ıvg tb | | | | | no. | yds | | tb ob | | | | |
| Grant McKinniss | | 10 | 643 64 | 4.3 3 | 0 | | | | 10 | 643 | 64.3 | 3 0 | | | | |

Total Opponents 10 643 64.3 3 0 9 560 62.2 2 0

The Automated ScoreBook Kentucky Individual Season/Career Statistics (as of Sep 10, 2018) All games

SEASON CAREER

| ## | Defensive Leaders | gp | ua | | total | | sack | int p | bu | fr | ff | blk | gp | ua | a | total | tfl | sack | int _l | bu | fr | ff I | blk |
|----|--------------------|----|----|----|-------|-----|------|-------|----|----|----|----------|----|-----|-----|-------|------|------|------------------|----|----|------|-----|
| 56 | Kash Daniel | 2 | 9 | 13 | 22 | 0.5 | | | | | | | 28 | 25 | 23 | 48 | 0.5 | | | | | | |
| 41 | Josh Allen | 2 | 7 | 8 | 15 | 4.5 | 2.0 | | 1 | | 1 | | 40 | 71 | 75 | 146 | 23.0 | 16.5 | 1 | 5 | | 7 | |
| 25 | Darius West | 2 | 9 | 6 | 15 | 0.0 | | 1 | | | | | 25 | 78 | 40 | 118 | 4.0 | | 2 | 1 | | 2 | |
| 34 | Jordan Jones | 2 | 3 | 11 | 14 | 1.5 | 0.5 | | | | | | 32 | 116 | 81 | 197 | 24.5 | 6.5 | | 5 | 1 | 2 | |
| 7 | Mike Edwards | 2 | 5 | 3 | 8 | 0.5 | | | 1 | | | | 40 | 139 | 105 | 244 | 12.0 | 1.5 | 8 | 18 | | 1 | |
| 31 | Jamar Watson | 2 | 6 | 1 | 7 | 0.0 | | | 1 | | | | 15 | 11 | 3 | 14 | 2.0 | 2.0 | | 2 | | 1 | |
| 43 | DeAndre Square | 2 | 1 | 4 | 5 | 0.0 | | | | | | | 2 | 1 | 4 | 5 | 0.0 | | | | | | |
| 92 | Phil Hoskins | 2 | 3 | 2 | 5 | 1.0 | 1.0 | | | | | | 9 | 4 | 3 | 7 | 1.0 | 1.0 | | | 1 | | |
| 8 | Derrick Baity | 2 | 1 | 4 | 5 | 0.0 | | | 2 | | | | 40 | 86 | 29 | 115 | 3.5 | | 5 | 20 | 1 | 1 | |
| 59 | Kordell Looney | 2 | 1 | 3 | 4 | 0.0 | | | | | | | 13 | 4 | 10 | 14 | 1.0 | | | | | | |
| 90 | T.J. Carter | 2 | 2 | 2 | 4 | 0.0 | | | 1 | | | | 26 | 18 | 15 | 33 | 3.5 | 3.0 | | 3 | | | |
| 9 | Davonte Robinson | 2 | 3 | 1 | 4 | 0.0 | | | | 1 | | | 15 | 17 | 6 | 23 | 0.0 | | | | 1 | | |
| 6 | Lonnie Johnson Jr. | 2 | 1 | 3 | 4 | 0.0 | | | 1 | | | | 15 | 36 | 9 | 45 | 3.0 | 1.0 | | 6 | | | 2 |
| 3G | | 2 | 2 | 2 | 4 | 0.0 | | | | | | | 23 | 20 | 12 | 32 | 0.0 | | 1 | 3 | | | |
| 91 | Calvin Taylor Jr. | 2 | 2 | 1 | 3 | 0.0 | | | | | | | 16 | 11 | 15 | 26 | 1.0 | 1.0 | | | | | |
| 98 | Tymere Dubose | 2 | | 3 | 3 | 1.0 | 0.5 | | | | | | 23 | 8 | 6 | 14 | 2.5 | 0.5 | | | | | |
| 28 | Zach Johnson | 2 | 3 | | 3 | 0.0 | | | | | | | 10 | 5 | 1 | 6 | 0.0 | | | | | | |
| 21 | Chris Westry | 2 | 2 | | 2 | 0.0 | | | | | | | 40 | 80 | 35 | 115 | 2.5 | 1.0 | 3 | 13 | 1 | 1 | |
| 99 | Adrian Middleton | 2 | 1 | 1 | 2 | 1.0 | | | | | | | 32 | 36 | 34 | 70 | 9.5 | 1.0 | | 1 | | | |
| 29 | Yusuf Corker | 2 | 1 | 1 | 2 | 0.0 | | | | | | | 2 | 1 | 1 | 2 | 0.0 | | | | | | |
| 9Q | | 2 | 1 | 1 | 2 | 0.0 | | | | | | | 14 | 6 | 10 | 16 | 0.0 | | | 1 | | | |
| 46 | Drew Schlegel | 2 | 1 | | 1 | 0.0 | | | | | | | 2 | 1 | | 1 | 0.0 | | | | | | |
| 44 | Jamin Davis | 2 | 1 | | 1 | 0.0 | | | | | | | 2 | 1 | | 1 | 0.0 | | | | | | |
| 82 | Josh Ali | 2 | 1 | | 1 | 0.0 | | | | | | | 11 | 1 | | 1 | 0.0 | | | | | | |
| 20 | Kengera Daniel | 2 | 1 | | 1 | 0.0 | | | | | | | 25 | 9 | 2 | 11 | 1.0 | 1.0 | | | | | |
| 1 | Lynn Bowden Jr. | 2 | 1 | | 1 | 0.0 | | | | | | | 15 | 1 | | 1 | 0.0 | | | | | | |
| 86 | Grant McKinniss | 2 | 1 | | 1 | 0.0 | | | | | | <u>.</u> | 15 | 1 | | 1 | 0.0 | | | | | | |
| | Total | 2 | 69 | 70 | 139 | 10 | 4 | 1 | 7 | 1 | 1 | | | | | | | | | | | | |
| | Opponents | 2 | 64 | 82 | 146 | 5 | 0 | 3 | 6 | 3 | 3 | | | | | | | | | | | | |

INDIVIDUAL GAME HIGHS

| Rushes | 27 | Benny Snell Jr. at Florida (9/8/18) |
|---------------------|------|--|
| Yards Rushing | 175 | Benny Snell Jr. at Florida (9/8/18) |
| TD Rushes | 2 | Asim Rose vs Central Michigan (Sep 01, 2018) |
| | 2 | Benny Snell Jr. vs Central Michigan (Sep 01, 2018) |
| Long Rush | 55 | Asim Rose vs Central Michigan (Sep 01, 2018) |
| Pass attempts | 18 | Terry Wilson vs Central Michigan (Sep 01, 2018) |
| Pass completions | 11 | Terry Wilson vs Central Michigan (Sep 01, 2018) |
| | 11 | Terry Wilson at Florida (9/8/18) |
| Yards Passing | 151 | Terry Wilson at Florida (9/8/18) |
| TD Passes | 2 | Terry Wilson at Florida (9/8/18) |
| Long Pass | 54 | Terry Wilson at Florida (9/8/18) |
| Receptions | 5 | Lynn Bowden Jr. vs Central Michigan (Sep 01, 2018) |
| Yards Receiving | 79 | Lynn Bowden Jr. at Florida (9/8/18) |
| TD Receptions | 1 | David Bouvier vs Central Michigan (Sep 01, 2018) |
| | 1 | Lynn Bowden Jr. at Florida (9/8/18) |
| | 1 | David Bouvier at Florida (9/8/18) |
| Long Reception | 54 | Lynn Bowden Jr. at Florida (9/8/18) |
| Punts | 4 | Max Duffy vs Central Michigan (Sep 01, 2018) |
| | 4 | Max Duffy at Florida (9/8/18) |
| Punting Avg | 50.0 | Max Duffy vs Central Michigan (Sep 01, 2018) |
| Long Punt | 54 | Max Duffy vs Central Michigan (Sep 01, 2018) |
| Punts inside 20 | 2 | Max Duffy vs Central Michigan (Sep 01, 2018) |
| | 2 | Max Duffy at Florida (9/8/18) |
| Long Punt Return | 21 | David Bouvier vs Central Michigan (Sep 01, 2018) |
| Long Kickoff Return | 23 | Lynn Bowden Jr. vs Central Michigan (Sep 01, 2018) |
| Tackles | 11 | Kash Daniel vs Central Michigan (Sep 01, 2018) |
| | 11 | Kash Daniel at Florida (9/8/18) |
| Sacks | 1.0 | Josh Allen vs Central Michigan (Sep 01, 2018) |
| | 1.0 | Josh Allen at Florida (9/8/18) |
| | 1.0 | Phil Hoskins at Florida (9/8/18) |
| Tackles For Loss | 3.0 | Josh Allen vs Central Michigan (Sep 01, 2018) |
| Interceptions | 1 | Darius West at Florida (9/8/18) |
| | | |

TEAM GAME HIGHS

| Rushes | 43 | vs Central Michigan (Sep 01, 2018) |
|------------------|------|------------------------------------|
| Yards Rushing | 303 | at Florida (9/8/18) |
| Yards Per Rush | 7.4 | at Florida (9/8/18) |
| TD Rushes | 4 | vs Central Michigan (Sep 01, 2018) |
| Pass attempts | 27 | vs Central Michigan (Sep 01, 2018) |
| Pass completions | 15 | vs Central Michigan (Sep 01, 2018) |
| Yards Passing | 151 | at Florida (9/8/18) |
| Yards Per Pass | 9.4 | at Florida (9/8/18) |
| TD Passes | 2 | at Florida (9/8/18) |
| Total Plays | 70 | vs Central Michigan (Sep 01, 2018) |
| Total Offense | 454 | at Florida (9/8/18) |
| Yards Per Play | 8.0 | at Florida (9/8/18) |
| Points | 35 | vs Central Michigan (Sep 01, 2018) |
| Sacks By | 2 | vs Central Michigan (Sep 01, 2018) |
| | 2 | at Florida (9/8/18) |
| First Downs | 27 | vs Central Michigan (Sep 01, 2018) |
| Penalties | 12 | at Florida (9/8/18) |
| Penalty Yards | 114 | at Florida (9/8/18) |
| Turnovers | 4 | vs Central Michigan (Sep 01, 2018) |
| Interceptions By | 1 | at Florida (9/8/18) |
| Punts | 4 | vs Central Michigan (Sep 01, 2018) |
| | 4 | at Florida (9/8/18) |
| Punting Avg | 50.0 | vs Central Michigan (Sep 01, 2018) |
| Long Punt | 54 | vs Central Michigan (Sep 01, 2018) |
| Punts inside 20 | 2 | vs Central Michigan (Sep 01, 2018) |
| | 2 | at Florida (9/8/18) |
| Long Punt Return | 21 | vs Central Michigan (Sep 01, 2018) |

OPPONENT INDIVIDUAL GAME HIGHS

| Rushes | 16 | POLJAN, Tony, vs Central Michigan (Sep 01, 2018) |
|---------------------|------|---|
| Yards Rushing | 47 | POLJAN, Tony, vs Central Michigan (Sep 01, 2018) |
| TD Rushes | 1 | GWILLY, K., vs Central Michigan (Sep 01, 2018) |
| Long Rush | 21 | Franks,F., at Florida (9/8/18) |
| Pass attempts | 38 | Franks,F., at Florida (9/8/18) |
| Pass completions | 17 | POLJAN, Tony, vs Central Michigan (Sep 01, 2018) |
| | 17 | Franks,F., at Florida (9/8/18) |
| Yards Passing | 232 | Franks,F., at Florida (9/8/18) |
| TD Passes | 2 | Franks,F., at Florida (9/8/18) |
| Long Pass | 34 | POLJAN, Tony, vs Central Michigan (Sep 01, 2018) |
| Receptions | 4 | COLE, Cameron, vs Central Michigan (Sep 01, 2018) |
| Yards Receiving | 51 | COLE, Cameron, vs Central Michigan (Sep 01, 2018) |
| TD Receptions | 1 | Swain,F., at Florida (9/8/18) |
| | 1 | Stephens,M., at Florida (9/8/18) |
| Long Reception | 34 | COLE, Cameron, vs Central Michigan (Sep 01, 2018) |
| Field Goals | 2 | ARMSTRONG, M., vs Central Michigan (Sep 01, 2018) |
| Long Field Goal | 29 | McPherson, E., at Florida (9/8/18) |
| Punts | 9 | SHELDON, Jack, vs Central Michigan (Sep 01, 2018) |
| Punting Avg | 46.7 | SHELDON, Jack, vs Central Michigan (Sep 01, 2018) |
| Long Punt | 64 | SHELDON, Jack, vs Central Michigan (Sep 01, 2018) |
| Punts inside 20 | 3 | SHELDON, Jack, vs Central Michigan (Sep 01, 2018) |
| Long Punt Return | 25 | Swain,F., at Florida (9/8/18) |
| Long Kickoff Return | 30 | LEWIS, Kobe, vs Central Michigan (Sep 01, 2018) |
| Tackles | 14 | REED, Devonni, vs Central Michigan (Sep 01, 2018) |
| Tackles For Loss | 1.0 | BRISSON-FAST, N, vs Central Michigan (Sep 01, 2018) |
| | 1.0 | KRESKI, Gage, vs Central Michigan (Sep 01, 2018) |
| | 1.0 | Zuniga,J., at Florida (9/8/18) |
| | 1.0 | Polite,J., at Florida (9/8/18) |
| Interceptions | 1 | KRESKI, Gage, vs Central Michigan (Sep 01, 2018) |
| | 1 | CRAWFORD, X., vs Central Michigan (Sep 01, 2018) |
| | 1 | Henderson,C., at Florida (9/8/18) |

OPPONENT TEAM GAME HIGHS

| Rushes | 39 | vs Central Michigan (Sep 01, 2018) |
|------------------|------|------------------------------------|
| Yards Rushing | 118 | vs Central Michigan (Sep 01, 2018) |
| | 118 | at Florida (9/8/18) |
| Yards Per Rush | 4.1 | at Florida (9/8/18) |
| TD Rushes | 1 | vs Central Michigan (Sep 01, 2018) |
| Pass attempts | 38 | at Florida (9/8/18) |
| Pass completions | 17 | vs Central Michigan (Sep 01, 2018) |
| | 17 | at Florida (9/8/18) |
| Yards Passing | 232 | at Florida (9/8/18) |
| Yards Per Pass | 6.1 | at Florida (9/8/18) |
| TD Passes | 2 | at Florida (9/8/18) |
| Total Plays | 67 | at Florida (9/8/18) |
| Total Offense | 350 | at Florida (9/8/18) |
| Yards Per Play | 5.2 | at Florida (9/8/18) |
| Points | 20 | vs Central Michigan (Sep 01, 2018) |
| First Downs | 24 | at Florida (9/8/18) |
| Penalties | 12 | vs Central Michigan (Sep 01, 2018) |
| Penalty Yards | 106 | vs Central Michigan (Sep 01, 2018) |
| Turnovers | 2 | at Florida (9/8/18) |
| Interceptions By | 2 | vs Central Michigan (Sep 01, 2018) |
| Punts | 9 | vs Central Michigan (Sep 01, 2018) |
| Punting Avg | 46.7 | vs Central Michigan (Sep 01, 2018) |
| Long Punt | 64 | vs Central Michigan (Sep 01, 2018) |
| Punts inside 20 | 3 | vs Central Michigan (Sep 01, 2018) |
| Long Punt Return | 25 | at Florida (9/8/18) |

The Automated ScoreBook Kentucky Team Game-by-Game (as of Sep 10, 2018) All games

TEAM STATISTICS

| | | | Rushin | g | | F | Receivir | ng | | Pas | sing | | | Kid | k Retu | ırns | | Pur | nt Reti | urns | | tot |
|----------|------------------|-----|--------|----|----|-----|----------|----|----|-------------|------|-----|----|-----|--------|------|----|-----|---------|------|----|-----|
| Date | Opponent | no. | yds | td | lg | no. | yds | td | lg | cmp-att-int | yds | td | lg | no. | yds | td | Ig | no. | yds | td | Ig | off |
| Sep 01 | CENTRAL MICHIGAN | 43 | 299 | 4 | 55 | 15 | 128 | 1 | 24 | 15-27-2 | 128 | 1 2 | 24 | 5 | 102 | 0 | 23 | 4 | 41 | 0 | 21 | 427 |
| 9/8/18 | at Florida | 41 | 303 | 1 | 44 | 11 | 151 | 2 | 54 | 11-16-1 | 151 | 2 ! | 54 | 2 | 33 | 0 | 19 | 0 | 0 | 0 | 0 | 454 |
| Kentucky | | 84 | 602 | 5 | 55 | 26 | 279 | 3 | 54 | 26-43-3 | 279 | 3 ! | 54 | 7 | 135 | 0 | 23 | 4 | 41 | 0 | 21 | 881 |
| _ | | 68 | 236 | 1 | 21 | 34 | 369 | 2 | 34 | 34-65-1 | 369 | 2 3 | 34 | 7 | 144 | 0 | 30 | 3 | 26 | 0 | 25 | 605 |

Games: 2 • Avg/rush: 7.2 • Avg/catch: 10.7 • Pass effic: 124.04 • KR avg: 19.3 • PR avg: 10.2 • All purpose avg/game: 536.0 • Total offense avg/gm: 440.5

| | | | Ta | ckles | | Sacks | Fun | nble | Pass I | Defens | е | blkd | PAT A | Attempt | S | | off | |
|----------|------------------|----|----|-------|---------|--------|-----|--------|---------|--------|------|------|-------|---------|-----|-----|-----|-----|
| Date (| Opponent | ua | a | total | tfl-yds | no-yds | ff | fr-yds | int-yds | qbh | brup | kick | kick | rush | rcv | saf | t/o | pts |
| Sep 01 (| CENTRAL MICHIGAN | 40 | 40 | 80 | 6.0-24 | 2.0-16 | 0 | 0-0 | 0-0 | 4 | 1 | 0 | 5-5 | 0 | 0 | 0 | 0 | 35 |
| 9/8/18 a | at Florida | 29 | 30 | 59 | 4.0-19 | 2.0-14 | 1 | 1-20 | 1-15 | 4 | 6 | 0 | 3-3 | 0 | 0 | 0 | 6 | 27 |
| Kentucky | ' | 69 | 70 | 139 | 10.0-43 | 4.0-30 | 1 | 1-20 | 1-15 | 8 | 7 | 0 | 8-8 | 0 | 0 | 0 | 6 | 62 |
| · | | 64 | 82 | 146 | 5.0-10 | 0.0-0 | 3 | 3-20 | 3-36 | 3 | 6 | 0 | 3-3 | 0 | 0 | 0 | 20 | 36 |

| | | | | | Pun | ting | | | | 1 | Field | Goals | | | Ki | ckoffs | | |
|---------------------|-------|-----|-----|------|------|------|----|----|-----|-----|--------|--------|-----|-----|-----|--------|----|----|
| Date Opponent | | no. | yds | avg | long | blkd | tb | fc | 50+ | i20 | md-att | long b | lkd | no. | yds | avg | tb | ob |
| Sep 01 CENTRAL MICH | IIGAN | 4 | 200 | 50.0 | 54 | 0 | 0 | 0 | 3 | 2 | 0-0 | 0 | 0 | 6 | 383 | 63.8 | 1 | 0 |
| 9/8/18 at Florida | | 4 | 157 | 39.2 | 43 | 0 | 0 | 1 | 0 | 2 | 0-0 | 0 | 0 | 4 | 260 | 65.0 | 2 | 0 |
| Kentucky | | 8 | 357 | 44.6 | 54 | 0 | 0 | 1 | 3 | 4 | 0-0 | 0 | 0 | 10 | 643 | 64.3 | 3 | 0 |
| | | 12 | 529 | 44.1 | 64 | 0 | 2 | 1 | 3 | 4 | 3-4 | 29 | 0 | 9 | 560 | 62.2 | 2 | 0 |

The Automated ScoreBook Kentucky Opponent Game-by-Game (as of Sep 10, 2018) All games

OPPONENT STATISTICS

| | | | Rushin | g | F | Receivir | ng | Pas | sing | | Ki | ck Ret | urns | | Pur | nt Reti | urns | | tot |
|----------|------------------|-----|--------|-------|-----|----------|-------|-------------|------|-------|-----|--------|------|----|-----|---------|------|----|-----|
| Date | Opponent | no. | yds | td Ig | no. | yds | td lo | cmp-att-int | yds | td Ig | no. | yds | td | Ig | no. | yds | td | Ig | off |
| Sep 01 | CENTRAL MICHIGAN | 39 | 118 | 1 17 | 17 | 137 | 0 34 | 17-27-0 | 137 | 0 34 | 5 | 97 | 0 | 30 | 2 | 1 | 0 | 1 | 255 |
| 9/8/18 | at Florida | 29 | 118 | 0 21 | 17 | 232 | 2 30 | 17-38-1 | 232 | 2 30 | 2 | 47 | 0 | 28 | 1 | 25 | 0 | 25 | 350 |
| Opponent | S | 68 | 236 | 1 21 | 34 | 369 | 2 34 | 34-65-1 | 369 | 2 34 | . 7 | 144 | 0 | 30 | 3 | 26 | 0 | 25 | 605 |
| | | 84 | 602 | 5 55 | 26 | 279 | 3 54 | 26-43-3 | 279 | 3 54 | . 7 | 135 | 0 | 23 | 4 | 41 | 0 | 21 | 881 |

Games: 2 • Avg/rush: 3.5 • Avg/catch: 10.9 • Pass effic: 107.07 • KR avg: 20.6 • PR avg: 8.7 • All purpose avg/game: 405.5 • Total offense avg/gm: 302.5

| | | | Ta | ckles | | Sacks | Fun | nble | Pass I | Defens | e | blkd | PAT A | Attempt | S | | off | |
|--------|------------------|----|----|-------|---------|--------|-----|--------|---------|--------|------|------|-------|---------|-----|-----|-----|-----|
| Date | Opponent | ua | a | total | tfl-yds | no-yds | ff | fr-yds | int-yds | qbh | brup | kick | kick | rush | rcv | saf | t/o | pts |
| Sep 01 | CENTRAL MICHIGAN | 47 | 18 | 65 | 2.0-5 | 0.0-0 | 2 | 2-20 | 2-36 | 3 | 4 | 0 | 2-2 | 0 | 0 | 0 | 20 | 20 |
| 9/8/18 | at Florida | 17 | 64 | 81 | 3.0-5 | 0.0-0 | 1 | 1-0 | 1-0 | 0 | 2 | 0 | 1-1 | 0 | 0 | 0 | 0 | 16 |
| Oppone | ents | 64 | 82 | 146 | 5.0-10 | 0.0-0 | 3 | 3-20 | 3-36 | 3 | 6 | 0 | 3-3 | 0 | 0 | 0 | 20 | 36 |
| | | 69 | 70 | 139 | 10.0-43 | 4.0-30 | 1 | 1-20 | 1-15 | 8 | 7 | 0 | 8-8 | 0 | 0 | 0 | 6 | 62 |

| | [| | | Pur | iting | | | | 1 | Field | Goals | | | Ki | ckoffs | | |
|-------------------------|-----|-----|------|------|-------|----|----|-----|-----|--------|-------|------|-----|-----|--------|----|----|
| Date Opponent | no. | yds | avg | long | blkd | tb | fc | 50+ | i20 | md-att | long | blkd | no. | yds | avg | tb | ob |
| Sep 01 CENTRAL MICHIGAN | 9 | 420 | 46.7 | 64 | 0 | 1 | 0 | 3 | 3 | 2-2 | 26 | 0 | 5 | 298 | 59.6 | 0 | 0 |
| 9/8/18 at Florida | 3 | 109 | 36.3 | 49 | 0 | 1 | 1 | 0 | 1 | 1-2 | 29 | 0 | 4 | 262 | 65.5 | 2 | 0 |
| Opponents | 12 | 529 | 44.1 | 64 | 0 | 2 | 1 | 3 | 4 | 3-4 | 29 | 0 | 9 | 560 | 62.2 | 2 | 0 |
| | 8 | 357 | 44.6 | 54 | 0 | 0 | 1 | 3 | 4 | 0-0 | 0 | 0 | 10 | 643 | 64.3 | 3 | 0 |

The Automated ScoreBook Kentucky Team Game-by-Game Comparison (as of Sep 10, 2018) All games

| | | | First D | Oowns | | Rushing | Passing | | Total Offense | Return | Turn- |
|------------------|---------|---------|---------|---------|-------|-----------------|-------------------|-----------|-------------------|-----------|-------|
| Opponent | Score | Total | Rush | Pass | Pen | Number-Yards | Comp-Att-Int | Yards | Plays-Yards | Yards | Overs |
| CENTRAL MICHIGAN | 35 - 20 | 27 / 11 | 15 / 7 | 8 / 3 | 4 / 1 | 43-299 / 39-118 | 15-27-2 / 17-27-0 | 128 / 137 | 70-427 / 66-255 | 143 / 154 | 4 / 0 |
| Florida | 27 - 16 | 20 / 24 | 15 / 5 | 5 / 14 | 0 / 5 | 41-303 / 29-118 | 11-16-1 / 17-38-1 | 151 / 232 | 57-454 / 67-350 | 68 / 72 | 2 / 2 |
| Totals | 62 - 36 | 47 / 35 | 30 / 12 | 13 / 17 | 4 / 6 | 84-602 / 68-236 | 26-43-3 / 34-65-1 | 279 / 369 | 127-881 / 133-605 | 211 / 226 | 6 / 2 |

| | 3rd Down | 4th Down | Time of | ТОР | Avg | Avg | Avg | Punting | Penalties | |
|------------------|---------------|-------------|---------------|--------|-----------|-----------|-----------|------------------|-----------------|-------|
| Opponent | Conversions | Conversions | Possession | Margin | Yds/Rush | Yds/Pass | Yds/Play | Number-Avg | Number-Yards | Sacks |
| CENTRAL MICHIGAN | 7-13 / 6-18 | 0-1 / 0-1 | 28:08 / 31:52 | -3:44 | 7.0 / 3.0 | 4.7 / 5.1 | 6.1 / 3.9 | 4-50.0 / 9-46.7 | 3-40 / 12-106 | 2 / 0 |
| Florida | 9-13 / 7-13 | 0-0 / 1-1 | 31:10 / 28:50 | 2:20 | 7.4 / 4.1 | 9.4 / 6.1 | 8.0 / 5.2 | 4-39.2 / 3-36.3 | 12-114 / 6-55 | 2 / 0 |
| Totals | 16-26 / 13-31 | 0-1 / 1-2 | 59:18 / 60:42 | -1:24 | 7.2 / 3.5 | 6.5 / 5.7 | 6.9 / 4.5 | 8-44.6 / 12-44.1 | 15-154 / 18-161 | 4 / 0 |

Note: Game totals are displayed in the format TEAM/OPPONENT for each category

The Automated ScoreBook Kentucky By-Quarter Statistics (as of Sep 10, 2018) All games

3rd-Down Conversions

| Date | Opponent | | Score | Overa | all | 1st C | Ωtr | 2nd C | Ωtr | 3rd (| Ωtr | 4th Q | tr | Overtir | ne |
|--------------|------------------|---|-------|-------|------|-------|-------|-------|------|-------|-------|-------|------|---------|-----|
| Sep 01, 2018 | CENTRAL MICHIGAN | W | 35-20 | 7-13 | 53.8 | 2-4 | 50.0 | 1-2 | 50.0 | 1-3 | 33.3 | 3-4 | 75.0 | | |
| 9/8/18 | at Florida | W | 27-16 | 9-13 | 69.2 | 2-2 | 100.0 | 3-4 | 75.0 | 3-3 | 100.0 | 1-4 | 25.0 | | |
| | Kentucky | | | 16-26 | 61.5 | 4-6 | 66.7 | 4-6 | 66.7 | 4-6 | 66.7 | 4-8 | 50.0 | 0-0 | 0.0 |
| | Opponents | | | 13-31 | 41.9 | 5-9 | 55.6 | 2-7 | 28.6 | 3-9 | 33.3 | 3-6 | 50.0 | 0-0 | 0.0 |

4th-Down Conversions

| Date | Opponent | | Score | Overa | all | 1st Q | tr | 2nd Q | tr | 3rd Q | tr | 4th C |)tr | Overtir | me |
|--------------|------------------|---|-------|-------|------|-------|-----|-------|-----|-------|-----|-------|------|---------|-----|
| Sep 01, 2018 | CENTRAL MICHIGAN | W | 35-20 | 0-1 | 0.0 | 0-0 | 0.0 | 0-0 | 0.0 | 0-0 | 0.0 | 0-1 | 0.0 | | · |
| 9/8/18 | at Florida | W | 27-16 | 0-0 | 0.0 | 0-0 | 0.0 | 0-0 | 0.0 | 0-0 | 0.0 | 0-0 | 0.0 | | |
| | Kentucky | | | 0-1 | 0.0 | 0-0 | 0.0 | 0-0 | 0.0 | 0-0 | 0.0 | 0-1 | 0.0 | 0-0 | 0.0 |
| | Opponents | | | 1-2 | 50.0 | 0-0 | 0.0 | 0-0 | 0.0 | 0-0 | 0.0 | 1-2 | 50.0 | 0-0 | 0.0 |

Time of Possession

| Date | Opponent | | Score | Overall | 1st Qtr | 2nd Qtr | 3rd Qtr | 4th Qtr | Overtime |
|--------------|------------------|---|-------|---------|---------|---------|---------|---------|----------|
| Sep 01, 2018 | CENTRAL MICHIGAN | W | 35-20 | 28:08 | 7:31 | 4:47 | 7:02 | 8:48 | |
| 9/8/18 | at Florida | W | 27-16 | 31:10 | 4:33 | 9:25 | 8:48 | 8:24 | |
| | Kentucky | | Total | 59:18 | 12:04 | 14:12 | 15:50 | 17:12 | 0:00 |
| | | | Avg. | 29:39 | 6:02 | 7:06 | 7:55 | 8:36 | 0:00 |
| | Opponents | | Total | 60:42 | 17:56 | 15:48 | 14:10 | 12:48 | 0:00 |
| | | | Avg. | 30:21 | 8:58 | 7:54 | 7:05 | 6:24 | 0:00 |

The Automated ScoreBook Kentucky Passing Game-by-Game (as of Sep 10, 2018) All games

| #3 Terry Wilson | Comp | Att | Int | Pct | Yards | TD | Long | Sacked | Effic |
|------------------|------|-----|-----|------|-------|----|------|--------|--------|
| Central Michigan | 11 | 18 | 2 | 61.1 | 78 | 0 | 21 | 0-0 | 75.29 |
| Florida | 11 | 16 | 1 | 68.8 | 151 | 2 | 54 | 0-0 | 176.77 |
| TOTALS | 22 | 34 | 3 | 64.7 | 229 | 2 | 54 | 0-0 | 123.05 |
| | _ | | | | | | | | _** |
| #12 Gunnar Hoak | Comp | Att | Int | Pct | Yards | TD | Long | Sacked | Effic |
| Central Michigan | 4 | 9 | 0 | 44.4 | 50 | 1 | 24 | 0-0 | 127.78 |
| TOTALS | 4 | 9 | 0 | 44.4 | 50 | 1 | 24 | 0-0 | 127.78 |

The Automated ScoreBook Kentucky Red-Zone Results (as of Sep 10, 2018) All games

Kentucky Inside Opponent Red-Zone

| | | | | Times | Times | Total | | Rush | Pass | FGs | | Failed | to sco | re inside | · RZ | |
|--------------|------------------|---|-------|-------|--------|-------|-----|------|------|------|-----|--------|--------|-----------|------|------|
| Date | Opponent | | Score | In RZ | Scored | Pts | TDs | TDs | TDs | Made | FGA | Down | Int | Fumb | Half | Game |
| Sep 01, 2018 | CENTRAL MICHIGAN | W | 35-20 | 2 | 2 | 14 | 2 | 2 | 0 | 0 | 0 | 0 | 0 | 0 | 0 | 0 |
| 9/8/18 | at Florida | W | 27-16 | 0 | 0 | 0 | 0 | 0 | 0 | 0 | 0 | 0 | 0 | 0 | 0 | 0 |
| | Totals | | | 2 | 2 | 14 | 2 | 2 | 0 | 0 | 0 | 0 | 0 | 0 | 0 | 0 |
| | 2 of 2 (100.0%) | | · | | | | | | | | | | | | | |

Opponents Inside Kentucky Red-Zone

| | | | | Times | Times | Total | | Rush | Pass | FGs | | Failed | to sco | re inside | : RZ | |
|--------------|------------------|---|-------|-------|--------|-------|-----|------|------|------|-----|--------|--------|-----------|------|------|
| Date | Opponent | | Score | In RZ | Scored | Pts | TDs | TDs | TDs | Made | FGA | Down | Int | Fumb | Half | Game |
| Sep 01, 2018 | CENTRAL MICHIGAN | W | 35-20 | 3 | 3 | 13 | 1 | 1 | 0 | 2 | 0 | 0 | 0 | 0 | 0 | 0 |
| 9/8/18 | at Florida | W | 27-16 | 4 | 3 | 16 | 2 | 0 | 2 | 1 | 1 | 0 | 0 | 0 | 0 | 0 |
| | Totals | | | 7 | 6 | 29 | 3 | 1 | 2 | 3 | 1 | 0 | 0 | 0 | 0 | 0 |
| | 6 of 7 (85.7%) | | · | | | | | | | · | | | | | | |

The Automated ScoreBook Kentucky Rushing/Receiving Game-by-Game (as of Sep 10, 2018) All games

| RUSHING | No-Yds/TD | CMU | UF |
|-----------------|-----------|----------|----------|
| Benny Snell RB | 47-300/2 | 20-125/2 | 27-175/0 |
| Terry Wilson QB | 19-143/1 | 9-38/0 | 10-105/1 |
| Asim Rose RB | 12-127/2 | 8-104/2 | 4-23/0 |
| Sihiem King RB | 6-32/0 | 6-32/0 | DNP |

| RECEIVING | No-Yds/TD | CMU | UF |
|--------------------|-----------|--------|--------|
| Lynn Bowden Jr. WR | 9-96/1 | 5-17/0 | 4-79/1 |
| David Bouvier WR | 5-91/2 | 3-48/1 | 2-43/1 |
| Dorian Baker WR | 1-21/0 | 1-21/0 | - |
| T. Richardson WR | 1-18/0 | - | 1-18/0 |
| Benny Snell RB | 3-15/0 | 1-7/0 | 2-8/0 |
| Josh Ali WR | 1-14/0 | 1-14/0 | - |
| Clevan Thomas WR | 1-12/0 | 1-12/0 | - |
| C.J. Conrad TE | 5-12/0 | 3-9/0 | 2-3/0 |

The Automated ScoreBook Kentucky All-Purpose Yards Game-by-Game (as of Sep 10, 2018) All games

| ALL-PURPOSE YARDS | Total | CMU | UF |
|-------------------|-------|-----|-----|
| Benny Snell | 315 | 132 | 183 |
| Lynn Bowden Jr. | 231 | 119 | 112 |
| Terry Wilson | 143 | 38 | 105 |
| David Bouvier | 132 | 89 | 43 |
| Asim Rose | 127 | 104 | 23 |
| Sihiem King | 32 | 32 | DNP |
| Dorian Baker | 21 | 21 | - |
| T. Richardson | 18 | - | 18 |
| Darius West | 15 | - | 15 |
| Josh Ali | 14 | 14 | - |
| C.J. Conrad | 12 | 9 | 3 |
| Clevan Thomas | 12 | 12 | - |

The Automated ScoreBook Kentucky Return Stats Game-by-Game (as of Sep 10, 2018) All games

| PUNT RETURNS | No-Yds | CMU | UF |
|-----------------|---------|-------|------|
| David Bouvier | 4-41 | 4-41 | - |
| | | | |
| KICK RETURNS | No-Yds | CMU | UF |
| RICK KLIOKIIS | 110-103 | CIVIO | |
| Lynn Bowden Jr. | 7-135 | 5-102 | 2-33 |
| | | | |
| INT. RETURNS | No-Yds | CMU | UF |
| 5 1 111 1 | 4.45 | | |
| Darius West | 1-15 | - | 1-15 |
| | | | |
| FUMBLE RETURNS | No-Yds | CMU | UF |
| TOMBLE RETORNO | 110 100 | 0.710 | |
| D. Robinson | 1-20 | - | 1-20 |

The Automated ScoreBook Kentucky Total Tackles Game-by-Game (as of Sep 10, 2018) All games

| Total Tackles | UA-A | Total | CMU | UF |
|--------------------|------|-------|-----|-----|
| Kash Daniel LB | 9-13 | 22 | 5-6 | 4-7 |
| Darius West S | 9-6 | 15 | 4-3 | 5-3 |
| Josh Allen LB | 7-8 | 15 | 6-4 | 1-4 |
| Jordan Jones LB | 3-11 | 14 | 2-6 | 1-5 |
| Mike Edwards S | 5-3 | 8 | 1-1 | 4-2 |
| Jamar Watson LB | 6-1 | 7 | 5-1 | 1-0 |
| Derrick Baity CB | 1-4 | 5 | 0-2 | 1-2 |
| DeAndre Square LB | 1-4 | 5 | 1-2 | 0-2 |
| Phil Hoskins DL | 3-2 | 5 | 1-2 | 2-0 |
| Lonnie Johnson CB | 1-3 | 4 | 1-0 | 0-3 |
| Kordell Looney DT | 1-3 | 4 | 0-3 | 1-0 |
| Jordan Griffin S | 2-2 | 4 | - | 2-2 |
| D. Robinson S | 3-1 | 4 | 2-1 | 1-0 |
| T.J. Carter DE | 2-2 | 4 | 0-2 | 2-0 |
| Tymere Dubose DT | 0-3 | 3 | 0-3 | - |
| Calvin Taylor DE | 2-1 | 3 | 2-1 | - |
| Zach Johnson | 3-0 | 3 | 2-0 | 1-0 |
| Chris Westry CB | 2-0 | 2 | 1-0 | 1-0 |
| Quinton Bohanna NG | 1-1 | 2 | 1-1 | - |
| Yusuf Corker S | 1-1 | 2 | 1-1 | - |
| A. Middleton DT | 1-1 | 2 | 0-1 | 1-0 |
| Jamin Davis LB | 1-0 | 1 | 1-0 | - |
| Drew Schlegel | 1-0 | 1 | 1-0 | - |
| Kengera Daniel DE | 1-0 | 1 | 1-0 | - |
| Josh Ali | 1-0 | 1 | - | 1-0 |
| Grant McKinniss | 1-0 | 1 | 1-0 | - |
| Lynn Bowden Jr. | 1-0 | 1 | 1-0 | - |

The Automated ScoreBook Kentucky Sacks Game-by-Game (as of Sep 10, 2018) All games

| SACKS | UA-A | Total | CMU | UF |
|------------------|------|-------|-------|-------|
| Josh Allen LB | 2-0 | 2.0 | 1.0-7 | 1.0-5 |
| Phil Hoskins DL | 1-0 | 1.0 | - | 1.0-9 |
| Jordan Jones LB | 0-1 | 0.5 | 0.5-5 | - |
| Tymere Dubose DT | 0-1 | 0.5 | 0.5-4 | - |

The Automated ScoreBook Kentucky Fumbles Game-by-Game (as of Sep 10, 2018) All games

| FUMBLES | No-Lost | CMU | UF |
|--------------------|---------|-----|-----|
| Lynn Bowden Jr. WR | 2-1 | 2-1 | - |
| Terry Wilson QB | 2-2 | 1-1 | 1-1 |
| David Bouvier WR | 1-0 | 1-0 | - |
| Benny Snell RB | 1-0 | 1-0 | - |

| FUMBLES FORCED | Number | CMU | UF |
|----------------|--------|-----|----|
| Josh Allen | 1 | _ | 1 |

| FUMBLES RECOVERED | Number | CMU | UF |
|-------------------|--------|-----|----|
| D. Robinson | 1 | - | 1 |

| 1 Lynn Bowden Jr. 2/2 START START 23 Tyrell Ajian 2/- XXX XXX 82 Josh Allen 2/- XXX XXX 41 Josh Allen 2/2 START START 64 G. Asafo-Adjei 2/2 START START 8 Derrick Baity 2/2 START START 53 Blake Best 2/- XXX XXX 50 Quinton Bohanna 2/1 XXX XXX 33 David Bouvier 2/- XXX XXX 95 Miles Butler 2/- XXX XXX 95 Miles Butler 2/- XXX XXX 90 T.J. Carter 2/2 START START 87 C.J. Conrad 2/2 START START 87 Yusuf Corker 2/- XXX XXX 89 Allen Dailey 2/- XXX XXX 20 <td< th=""><th>##</th><th>PLAYER</th><th>GP-GS</th><th>CMU</th><th>UF</th></td<> | ## | PLAYER | GP-GS | CMU | UF |
|---|----|-----------------|-------|-------|-------|
| 82 Jósh Alí 2/- XXX XXX 41 Josh Allen 2/2 START START 64 G. Asafo-Adjei 2/2 START START 8 Derrick Baity 2/2 START START 8 Derrick Baity 2/2 START START 8 Derrick Baity 2/2 START START 5 Blake Best 2/- XXX XXX 90 Quinton Bohanna 2/1 XXX XXX 33 David Bouvier 2/- XXX XXX 95 Miles Butler 2/- XXX XXX 96 Miles Butler 2/- XXX XXX 97 Miles Butler 2/- XXX XXX 90 T.J. Carter 2/2 START START 70 C.J. Conrad 2/2 START START 71 XXX XXX XXX XXX 84 Allen Dai | | Lynn Bowden Jr. | | | |
| 41 Josh Allen 2/2 START START 64 G. Asafo-Adjei 2/2 START START 8 Derrick Baity 2/2 START START 8 Derrick Baity 2/2 START START 8 David Bouner 2/2 XXX XXX 90 Quinton Bohanna 2/1 XXX XXX 33 David Bouvier 2/- XXX XXX 90 Quinton Bohanna 2/1 XXX XXX 33 David Bouvier 2/- XXX XXX 94 Miles Butler 2/- XXX XXX 90 T.J. Carter 2/2 START START 87 C.J. Conrad 2/2 START START 97 Yusuf Corker 2/- XXX XXX 98 Allen Dailey 2/- XXX XXX 94 Allen Dailey 2/- XXX XXX 44 | 23 | Tyrell Ajian | 2/- | XXX | XXX |
| 64 G. Asafo-Adjei 2/2 START START 8 Derrick Baity 2/2 START START 2 Dorian Baker 2/2 START START 53 Blake Best 2/- XXX XXX 90 Quinton Bohanna 2/1 XXX XXX 33 David Bouvier 2/- XXX XXX 94 Miles Butler 2/- XXX XXX 95 Miles Butler 2/- XXX XXX 96 T.J. Carter 2/2 START START 87 C.J. Conrad 2/2 START START 99 Allen Dailey 2/- XXX XXX 90 Allen Dailey 2/- XXX XXX 91 Allen Dailey 2/- XXX XXX 92 Allen Dailey 2/- XXX XXX 93 Manin Davis 2/- XXX XXX 94 Jay | 82 | Josh Ali | 2/- | XXX | XXX |
| 8 Derrick Baity 2/2 START START 2 Dorian Baker 2/2 START START 53 Blake Best 2/- XXX XXX 90 Quinton Bohanna 2/1 XXX XXX 33 David Bouvier 2/- XXX XXX 95 Miles Butler 2/- XXX XXX 90 T.J. Carter 2/2 START START 87 C.J. Conrad 2/2 START START 87 C.J. Conrad 2/2 START START 89 Allen Dailey 2/- XXX XXX 94 Allen Dailey 2/- XXX XXX 95 Kengera Daniel 2/2 START START 20 Kengera Daniel 2/2 XXX XXX 21 Austin Dotson 1/- XXX XXX 21 Auxin XXX XXX XXX 23 Max | 41 | Josh Allen | 2/2 | START | START |
| 8 Derrick Baity 2/2 START START 2 Dorian Baker 2/2 START START 53 Blake Best 2/- XXX XXX 90 Quinton Bohanna 2/1 XXX XXX 33 David Bouvier 2/- XXX XXX 95 Miles Butler 2/- XXX XXX 90 T.J. Carter 2/2 START START 87 C.J. Conrad 2/2 START START 87 C.J. Conrad 2/2 START START 89 Allen Dailey 2/- XXX XXX 94 Allen Dailey 2/- XXX XXX 95 Kengera Daniel 2/2 START START 20 Kengera Daniel 2/2 XXX XXX 21 Austin Dotson 1/- XXX XXX 21 Auxin XXX XXX XXX 23 Max | 64 | G. Asafo-Adjei | 2/2 | START | START |
| 53 Blake Best 2/- XXX XXX 9Q Quinton Bohanna 2/1 XXX START 33 David Bouvier 2/- XXX XXX 95 Miles Butler 2/- XXX XXX 96 T.J. Carter 2/- XXX XXX 97 Yusuf Corker 2/- XXX XXX 89 Allen Dailey 2/- XXX XXX 89 Allen Dailey 2/- XXX XXX 56 Kash Daniel 2/- XXX XXX 44 Jamin Davis 2/- XXX XXX 51 Austin Dotson 1/- XXX XXX 7 Mike Edwards | 8 | Derrick Baity | 2/2 | START | |
| 9Q Quinton Bohanna 2/1 XXX START 33 David Bouvier 2/- XXX XXX 95 Miles Butler 2/- XXX XXX 90 T.J. Carter 2/2 START START 87 C.J. Conrad 2/2 START START 29 Yusuf Corker 2/- XXX XXX 29 Allen Dailey 2/- XXX XXX 39 Allen Dailey 2/- XXX XXX 40 Jamin Davis 2/- XXX XXX 44 Jamin Davis 2/- XXX XXX 70 Mike Edwards 2/2 START START START 81 | 2 | Dorian Baker | 2/2 | START | START |
| 33 David Bouvier 2/- XXX XXX 95 Miles Butler 2/- XXX XXX 90 T.J. Carter 2/2 START START 87 C.J. Conrad 2/2 START START 29 Yusuf Corker 2/- XXX XXX 89 Allen Dailey 2/- XXX XXX 96 Kash Daniel 2/2 START START 20 Kengera Daniel 2/- XXX XXX 20 Kengera Daniel 2/- XXX XXX 44 Jamin Davis 2/- XXX XXX 41 Jamin Davis 2/- XXX XXX 41 Jamin Davis 2/- XXX XXX 43 Jamin Davis 2/- XXX XXX 44 Jamin Davis 2/- XXX XXX 45 Tymere Dubose 2/- XXX XXX XXX 41 | 53 | Blake Best | 2/- | XXX | XXX |
| 95 Miles Butler 2/- XXX XXX 90 T.J. Carter 2/2 START START 87 C.J. Conrad 2/2 START START 29 Yusuf Corker 2/- XXX XXX 89 Allen Dailey 2/- XXX XXX 56 Kash Daniel 2/2 START START 20 Kengera Daniel 2/- XXX XXX 44 Jamin Davis 2/- XXX XXX 50 Tymere Dubose 2/- XXX XXX 93 Max Duffy 2/- XXX XXX 93 Max Duffy 2/- XXX XXX 93 Max Duffy 2/- XXX XXX 81 Isaiah Epps | 9Q | Quinton Bohanna | | XXX | START |
| 90 T.J. Carter 2/2 START START 87 C.J. Conrad 2/2 START START 29 Yusuf Corker 2/- XXX XXX 89 Allen Dailey 2/- XXX XXX 56 Kash Daniel 2/- XXX XXX 20 Kengera Daniel 2/- XXX XXX 44 Jamin Davis 2/- XXX XXX 44 Jamin Davis 2/- XXX XXX 43 Mustin Dotson 1/- XXX XXX 44 Jamin Davis 2/- XXX XXX 41 Austin Dotson 1/- XXX XXX 42 Tymere Dubose 2/- XXX XXX 43 Max Duffy 2/- XXX XXX 43 Mike Edwards 2/2 START START 41 Isaiah Epps 2/- XXX XXX 42 START | 33 | David Bouvier | 2/- | XXX | XXX |
| 87 C.J. Conrad 2/2 START START 29 Yusuf Corker 2/- XXX XXX 89 Allen Dailey 2/- XXX XXX 56 Kash Daniel 2/- XXX XXX 20 Kengera Daniel 2/- XXX XXX 44 Jamin Davis 2/- XXX XXX 44 Jamin Davis 2/- XXX XXX 61 Austin Dotson 1/- XXX XXX 61 Austin Dotson 1/- XXX XXX 78 Tymere Dubose 2/- XXX XXX 93 Max Duffy 2/- XXX XXX 94 Luke Fortner 1/- | 95 | Miles Butler | 2/- | XXX | XXX |
| 87 C.J. Conrad 2/2 START START 29 Yusuf Corker 2/- XXX XXX 89 Allen Dailey 2/- XXX XXX 56 Kash Daniel 2/- XXX XXX 20 Kengera Daniel 2/- XXX XXX 44 Jamin Davis 2/- XXX XXX 44 Jamin Davis 2/- XXX XXX 61 Austin Dotson 1/- XXX XXX 61 Austin Dotson 1/- XXX XXX 78 Tymere Dubose 2/- XXX XXX 93 Max Duffy 2/- XXX XXX 94 Luke Fortner 1/- | 90 | T.J. Carter | 2/2 | START | START |
| 89 Allen Dailey 2/- XXX XXX 56 Kash Daniel 2/2 START START 20 Kengera Daniel 2/- XXX XXX 44 Jamin Davis 2/- XXX XXX 51 Austin Dotson 1/- XXX XXX 98 Tymere Dubose 2/- XXX XXX 98 Tymere Dubose 2/- XXX XXX 98 Tymere Dubose 2/- XXX XXX 90 Max Duffy 2/- XXX XXX 18 Isaiah Epps 2/- XXX XXX 19 Luke Fortner 1/- XXX XXX 10 Jordan Griffin 2/2 START START 11 Lawar Start 1/- XXX XXX 12 Drake Jackson 2/2 START START 12 Drake Jackson 2/2 START START 12 Drake Jackson 2/2 START S | 87 | | 2/2 | START | START |
| 89 Allen Dailey 2/- XXX XXX 56 Kash Daniel 2/2 START START 20 Kengera Daniel 2/- XXX XXX 44 Jamin Davis 2/- XXX XXX 51 Austin Dotson 1/- XXX XXX 98 Tymere Dubose 2/- XXX XXX 98 Tymere Dubose 2/- XXX XXX 98 Tymere Dubose 2/- XXX XXX 90 Max Duffy 2/- XXX XXX 18 Isaiah Epps 2/- XXX XXX 19 Luke Fortner 1/- XXX XXX 10 Jordan Griffin 2/2 START START 11 Lawar Start 1/- XXX XXX 12 Drake Jackson 2/2 START START 12 Drake Jackson 2/2 START START 12 Drake Jackson 2/2 START S | 29 | Yusuf Corker | 2/- | XXX | XXX |
| 56 Kash Daniel 2/2 START START 20 Kengera Daniel 2/- XXX XXX 44 Jamin Davis 2/- XXX XXX 61 Austin Dotson 1/- XXX XXX 98 Tymere Dubose 2/- XXX XXX 98 Tymere Dubose 2/- XXX XXX 93 Max Duffy 2/- XXX XXX 93 Max Duffy 2/- XXX XXX 94 Lake Edwards 2/2 START START 81 Isaiah Epps 2/- XXX XXX 92 Luke Fortner 1/- XXX XXX 92 Luke Fortner 1/- XXX XXX 12 Gunnar Hoak 1/- XXX XXX 12 Gunnar Hoak 1/- XXX XXX 12 Drake Jackson 2/2 START START 12 START | | Allen Dailey | 2/- | XXX | XXX |
| 44 Jamin Davis 2/- XXX XXX 61 Austin Dotson 1/- XXX 98 Tymere Dubose 2/- XXX XXX 93 Max Duffy 2/- XXX XXX 93 Max Duffy 2/- XXX XXX 94 Mike Edwards 2/2 START START 81 Isaiah Epps 2/- XXX XXX 91 Luke Fortner 1/- XXX XXX 92 Luke Fortner 1/- XXX XXX 93 Jordan Griffin 2/2 START START 94 Luke Fortner 1/- XXX XXX 95 Luke Fortner 1/- XXX XXX 96 Jordan Griffin 2/2 START START 97 Pake Jackson 2/2 START START 98 Zach Johnson 2/2 START START 99 Kordall Jones 2/2 START START 90 Kordell Looney | 56 | Kash Daniel | 2/2 | START | START |
| 44Jamin Davis2/-XXXXXX61Austin Dotson1/-XXX98Tymere Dubose2/-XXXXXX93Max Duffy2/-XXXXXX93Max Duffy2/-XXXXXX7Mike Edwards2/2STARTSTART81Isaiah Epps2/-XXXXXX79Luke Fortner1/-XXX3GJordan Griffin2/2STARTSTART12Gunnar Hoak1/-XXX92Phil Hoskins2/-XXXXXX52Drake Jackson2/2STARTSTART6Lonnie Johnson2/2STARTSTART28Zach Johnson2/-XXXXXX34Jordan Jones2/2STARTSTART5Sihiem King1/-XXX70Darian Kinnard1/-XXX5Kordell Looney2/-XXXXXX86Grant McKinniss2/-XXXXXX9A. Middleton2/2STARTSTART2NMichael Nesbitt1/-XXXXXX22Chris Oats2/-XXXXXX72E.J. Price2/1XXXXXX9D. Robinson2/-XXXXXX10Asim Rose2/-XXXXXX20Benny Snell2/2STARTSTART | | Kengera Daniel | | XXX | XXX |
| 98 Tymere Dubose 2/- XXX XXX 93 Max Duffy 2/- XXX XXX 7 Mike Edwards 2/2 START START 81 Isaiah Epps 2/- XXX XXX 79 Luke Fortner 1/- XXX 3G Jordan Griffin 2/2 START START 12 Gunnar Hoak 1/- XXX 92 Phil Hoskins 2/- XXX XXX 52 Drake Jackson 2/2 START START 52 Drake Jackson 2/2 START START 54 Lonnie Johnson 2/2 START START 54 Lonnie Johnson 2/2 START START 54 Lonnie Johnson 2/2 START START 55 Sihiem King 1/- XXX XXX 34 Jordan Jones 2/2 START START 5 | 44 | | 2/- | XXX | XXX |
| 98 Tymere Dubose 2/- XXX XXX 93 Max Duffy 2/- XXX XXX 7 Mike Edwards 2/2 START START 81 Isaiah Epps 2/- XXX XXX 79 Luke Fortner 1/- XXX 3G Jordan Griffin 2/2 START START 12 Gunnar Hoak 1/- XXX 92 Phil Hoskins 2/- XXX XXX 52 Drake Jackson 2/2 START START 52 Drake Jackson 2/2 START START 54 Lonnie Johnson 2/2 START START 54 Lonnie Johnson 2/2 START START 54 Lonnie Johnson 2/2 START START 55 Sihiem King 1/- XXX XXX 34 Jordan Jones 2/2 START START 5 | 61 | Austin Dotson | 1/- | XXX | |
| 93 Max Duffy 2/- XXX XXX 7 Mike Edwards 2/2 START START 81 Isaiah Epps 2/- XXX XXX 79 Luke Fortner 1/- XXX 3G Jordan Griffin 2/2 START START 12 Gunnar Hoak 1/- XXX XXX 92 Phil Hoskins 2/- XXX XXX 52 Drake Jackson 2/2 START START 52 Drake Jackson 2/2 START START 6 Lonnie Johnson 2/2 START START 28 Zach Johnson 2/- XXX XXX 34 Jordan Jones 2/2 START START 5 Sihiem King 1/- XXX XXX 70 Darian Kinnard 1/- XXX XXX 86 Grant McKinniss 2/- XXX XXX 9 <t< td=""><td></td><td>Tymere Dubose</td><td></td><td>XXX</td><td></td></t<> | | Tymere Dubose | | XXX | |
| 7 Mike Edwards 2/2 START START 81 Isaiah Epps 2/- XXX XXX 79 Luke Fortner 1/- XXX 3G Jordan Griffin 2/2 START START 12 Gunnar Hoak 1/- XXX 92 Phil Hoskins 2/- XXX XXX 52 Drake Jackson 2/2 START START 6 Lonnie Johnson 2/2 START START 28 Zach Johnson 2/- XXX XXX 34 Jordan Jones 2/2 START START 5 Sihiem King 1/- XXX 70 Darian Kinnard 1/- XXX XXX 8 Grant McKinniss 2/- XXX XXX 9 A. Middleton 2/2 START START 20 Michael Nesbitt 1/- XXX XXX 21 | | • | 2/- | XXX | |
| 81 Isaiah Epps 2/- XXX XXX 79 Luke Fortner 1/- XXX 3G Jordan Griffin 2/2 START START 12 Gunnar Hoak 1/- XXX 92 Phil Hoskins 2/- XXX XXX 52 Drake Jackson 2/2 START START 6 Lonnie Johnson 2/2 START START 28 Zach Johnson 2/- XXX XXX 34 Jordan Jones 2/2 START START 5 Sihiem King 1/- XXX 70 Darian Kinnard 1/- XXX 59 Kordell Looney 2/- XXX XXX 86 Grant McKinniss 2/- XXX XXX 99 A. Middleton 2/2 START START 20 Chris Oats 2/- XXX XXX 22 Chris Oats 2/- XXX XXX 23 Justin Rigg | | , | | START | START |
| 79 Luke Fortner 1/- XXX 3G Jordan Griffin 2/2 START START 12 Gunnar Hoak 1/- XXX 92 Phil Hoskins 2/- XXX XXX 52 Drake Jackson 2/2 START START 6 Lonnie Johnson 2/2 START START 28 Zach Johnson 2/- XXX XXX 34 Jordan Jones 2/2 START START 5 Sihiem King 1/- XXX 70 Darian Kinnard 1/- XXX XXX 86 Grant McKinniss 2/- XXX XXX 99 A. Middleton 2/2 START START 2N Michael Nesbitt 1/- XXX XXX 22 Chris Oats 2/- XXX XXX 22 Chris Oats 2/- XXX XXX 23 <t< td=""><td></td><td>Isaiah Epps</td><td>2/-</td><td>XXX</td><td></td></t<> | | Isaiah Epps | 2/- | XXX | |
| 3G Jordan Griffin 2/2 START START 12 Gunnar Hoak 1/- XXX 92 Phil Hoskins 2/- XXX XXX 52 Drake Jackson 2/2 START START 6 Lonnie Johnson 2/2 START START 28 Zach Johnson 2/- XXX XXX 34 Jordan Jones 2/2 START START 5 Sihiem King 1/- XXX 70 Darian Kinnard 1/- XXX XXX 86 Grant McKinniss 2/- XXX XXX 99 A. Middleton 2/2 START START 2N Michael Nesbitt 1/- XXX XXX 22 Chris Oats 2/- XXX XXX 22 Chris Oats 2/- XXX XXX 23 Justin Rigg 2/- XXX XXX 24 <td< td=""><td></td><td></td><td>1/-</td><td>XXX</td><td></td></td<> | | | 1/- | XXX | |
| 12 Gunnar Hoak 1/- XXX 92 Phil Hoskins 2/- XXX XXX 52 Drake Jackson 2/2 START START 6 Lonnie Johnson 2/2 START START 28 Zach Johnson 2/- XXX XXX 34 Jordan Jones 2/2 START START 5 Sihiem King 1/- XXX 70 Darian Kinnard 1/- XXX XXX 8 Grant McKinniss 2/- XXX XXX 9 A. Middleton 2/2 START START 2N Michael Nesbitt 1/- XXX XXX 2 Chris Oats 2/- XXX XXX 2 Chris Oats 2/- XXX XXX 2 E.J. Price 2/1 XXX START 3 Justin Rigg 2/- XXX XXX 9 D. Robinson< | | | | START | |
| 92 Phil Hoskins 2/- XXX XXX 52 Drake Jackson 2/2 START START 6 Lonnie Johnson 2/2 START START 28 Zach Johnson 2/- XXX XXX 34 Jordan Jones 2/2 START START 5 Sihiem King 1/- XXX 70 Darian Kinnard 1/- XXX XXX 86 Grant McKinniss 2/- XXX XXX 99 A. Middleton 2/2 START START 2N Michael Nesbitt 1/- XXX XXX 21 KIXA XXX XXX XXX 22 Chris Oats 2/- XXX XXX 23 Justin Rigg 2/- XXX XXX 24 XXX XXX XXX 25 TART START START 27 XXX XXX XXX | 12 | Gunnar Hoak | 1/- | XXX | |
| 52 Drake Jackson 2/2 START START 6 Lonnie Johnson 2/2 START START 28 Zach Johnson 2/- XXX XXX 34 Jordan Jones 2/2 START START 5 Sihiem King 1/- XXX 70 Darian Kinnard 1/- XXX XXX 86 Grant McKinniss 2/- XXX XXX 99 A. Middleton 2/2 START START 2N Michael Nesbitt 1/- XXX XXX 22 Chris Oats 2/- XXX XXX 22 Chris Oats 2/- XXX XXX 22 E.J. Price 2/1 XXX START START 11 T. Richardson 2/2 START START START 83 Justin Rigg 2/- XXX XXX 9 D. Robinson 2/- XXX XXX </td <td>92</td> <td>Phil Hoskins</td> <td>2/-</td> <td>XXX</td> <td></td> | 92 | Phil Hoskins | 2/- | XXX | |
| 6 Lonnie Johnson 2/2 START START 28 Zach Johnson 2/- XXX XXX 34 Jordan Jones 2/2 START START 5 Sihiem King 1/- XXX 70 Darian Kinnard 1/- XXX XXX 59 Kordell Looney 2/- XXX XXX 86 Grant McKinniss 2/- XXX XXX 99 A. Middleton 2/2 START START 2N Michael Nesbitt 1/- XXX XXX 22 Chris Oats 2/- XXX XXX 22 Chris Oats 2/- XXX XXX 22 E.J. Price 2/1 XXX START START 11 T. Richardson 2/2 START START START 83 Justin Rigg 2/- XXX XXX 9 D. Robinson 2/- XXX XXX | 52 | Drake Jackson | 2/2 | START | START |
| 34 Jordan Jones 2/2 START START 5 Sihiem King 1/- XXX 70 Darian Kinnard 1/- XXX 59 Kordell Looney 2/- XXX XXX 86 Grant McKinniss 2/- XXX XXX 99 A. Middleton 2/2 START START 2N Michael Nesbitt 1/- XXX 22 Chris Oats 2/- XXX XXX 22 Chris Oats 2/- XXX XXX 22 E.J. Price 2/1 XXX START 11 T. Richardson 2/2 START START 83 Justin Rigg 2/- XXX XXX 9 D. Robinson 2/- XXX XXX 10 Asim Rose 2/- XXX XXX 24 Brett Slusher 1/- XXX 25 Benny Snell 2/2 START START | 6 | | | | |
| 5 Sihiem King 1/- XXX 70 Darian Kinnard 1/- XXX 59 Kordell Looney 2/- XXX XXX 86 Grant McKinniss 2/- XXX XXX 99 A. Middleton 2/2 START START 2N Michael Nesbitt 1/- XXX 22 Chris Oats 2/- XXX XXX 22 E.J. Price 2/1 XXX START 11 T. Richardson 2/2 START START 83 Justin Rigg 2/- XXX XXX 9 D. Robinson 2/- XXX XXX 10 Asim Rose 2/- XXX XXX 46 Drew Schlegel 2/- XXX XXX 2A Brett Slusher 1/- XXX 26 Benny Snell 2/2 START START | 28 | Zach Johnson | 2/- | XXX | XXX |
| 70 Darian Kinnard 1/- XXX 59 Kordell Looney 2/- XXX XXX 86 Grant McKinniss 2/- XXX XXX 99 A. Middleton 2/2 START START 2N Michael Nesbitt 1/- XXX 22 Chris Oats 2/- XXX XXX 72 E.J. Price 2/1 XXX START 11 T. Richardson 2/2 START START 83 Justin Rigg 2/- XXX XXX 9 D. Robinson 2/- XXX XXX 10 Asim Rose 2/- XXX XXX 46 Drew Schlegel 2/- XXX XXX 2A Brett Slusher 1/- XXX 26 Benny Snell 2/2 START START | 34 | Jordan Jones | 2/2 | START | START |
| 59 Kordell Looney 2/- XXX XXX 86 Grant McKinniss 2/- XXX XXX 99 A. Middleton 2/2 START START 2N Michael Nesbitt 1/- XXX 22 Chris Oats 2/- XXX XXX 72 E.J. Price 2/1 XXX START 11 T. Richardson 2/2 START START 83 Justin Rigg 2/- XXX XXX 9 D. Robinson 2/- XXX XXX 10 Asim Rose 2/- XXX XXX 46 Drew Schlegel 2/- XXX XXX 2A Brett Slusher 1/- XXX 26 Benny Snell 2/2 START START | 5 | Sihiem King | 1/- | XXX | |
| 86 Grant McKinniss 2/- XXX XXX 99 A. Middleton 2/2 START START 2N Michael Nesbitt 1/- XXX 22 Chris Oats 2/- XXX XXX 72 E.J. Price 2/1 XXX START 11 T. Richardson 2/2 START START 83 Justin Rigg 2/- XXX XXX 9 D. Robinson 2/- XXX XXX 10 Asim Rose 2/- XXX XXX 46 Drew Schlegel 2/- XXX XXX 2A Brett Slusher 1/- XXX 26 Benny Snell 2/2 START START | 70 | Darian Kinnard | 1/- | XXX | |
| 99 A. Middleton 2/2 START START 2N Michael Nesbitt 1/- XXX 22 Chris Oats 2/- XXX XXX 72 E.J. Price 2/1 XXX START 11 T. Richardson 2/2 START START 83 Justin Rigg 2/- XXX XXX 9 D. Robinson 2/- XXX XXX 10 Asim Rose 2/- XXX XXX 46 Drew Schlegel 2/- XXX XXX 2A Brett Slusher 1/- XXX 26 Benny Snell 2/2 START START | 59 | Kordell Looney | 2/- | XXX | XXX |
| 99 A. Middleton 2/2 START START 2N Michael Nesbitt 1/- XXX 22 Chris Oats 2/- XXX XXX 72 E.J. Price 2/1 XXX START 11 T. Richardson 2/2 START START 83 Justin Rigg 2/- XXX XXX 9 D. Robinson 2/- XXX XXX 10 Asim Rose 2/- XXX XXX 46 Drew Schlegel 2/- XXX XXX 2A Brett Slusher 1/- XXX 26 Benny Snell 2/2 START START | 86 | Grant McKinniss | 2/- | XXX | XXX |
| 22 Chris Oats 2/- XXX XXX 72 E.J. Price 2/1 XXX START 11 T. Richardson 2/2 START START 83 Justin Rigg 2/- XXX XXX 9 D. Robinson 2/- XXX XXX 10 Asim Rose 2/- XXX XXX 46 Drew Schlegel 2/- XXX XXX 2A Brett Slusher 1/- XXX 26 Benny Snell 2/2 START START | 99 | A. Middleton | | START | START |
| 72 E.J. Price 2/1 XXX START 11 T. Richardson 2/2 START START 83 Justin Rigg 2/- XXX XXX 9 D. Robinson 2/- XXX XXX 10 Asim Rose 2/- XXX XXX 46 Drew Schlegel 2/- XXX XXX 2A Brett Slusher 1/- XXX 26 Benny Snell 2/2 START START | 2N | Michael Nesbitt | 1/- | XXX | |
| 72 E.J. Price 2/1 XXX START 11 T. Richardson 2/2 START START 83 Justin Rigg 2/- XXX XXX 9 D. Robinson 2/- XXX XXX 10 Asim Rose 2/- XXX XXX 46 Drew Schlegel 2/- XXX XXX 2A Brett Slusher 1/- XXX 26 Benny Snell 2/2 START START | 22 | Chris Oats | 2/- | XXX | XXX |
| 83 Justin Rigg 2/- XXX XXX 9 D. Robinson 2/- XXX XXX 10 Asim Rose 2/- XXX XXX 46 Drew Schlegel 2/- XXX XXX 2A Brett Slusher 1/- XXX 26 Benny Snell 2/2 START START | 72 | E.J. Price | 2/1 | XXX | |
| 83 Justin Rigg 2/- XXX XXX 9 D. Robinson 2/- XXX XXX 10 Asim Rose 2/- XXX XXX 46 Drew Schlegel 2/- XXX XXX 2A Brett Slusher 1/- XXX 26 Benny Snell 2/2 START START | | T. Richardson | | START | START |
| 9 D. Robinson 2/- XXX XXX 10 Asim Rose 2/- XXX XXX 46 Drew Schlegel 2/- XXX XXX 2A Brett Slusher 1/- XXX 26 Benny Snell 2/2 START START | 83 | Justin Rigg | 2/- | XXX | |
| 10 Asim Rose 2/- XXX XXX 46 Drew Schlegel 2/- XXX XXX 2A Brett Slusher 1/- XXX 26 Benny Snell 2/2 START START | | 00 | | XXX | XXX |
| 46Drew Schlegel2/-XXXXXX2ABrett Slusher1/-XXX26Benny Snell2/2STARTSTART | | Asim Rose | | XXX | XXX |
| 2A Brett Slusher 1/- XXX 26 Benny Snell 2/2 START START | 46 | Drew Schlegel | | | |
| 26 Benny Snell 2/2 START START | 2A | | 1/- | XXX | |
| | | Benny Snell | 2/2 | START | |
| | 43 | DeAndre Square | 2/- | XXX | XXX |

| ## | PLAYER | GP-GS | CMU | UF |
|----|-----------------|-------|-------|-------|
| 65 | J. Stallings | 2/2 | START | START |
| 71 | Logan Stenberg | 2/2 | START | START |
| 91 | Calvin Taylor | 2/- | XXX | XXX |
| 18 | Clevan Thomas | 2/- | XXX | XXX |
| 14 | Ahmad Wagner | 1/- | | XXX |
| 66 | Naasir Watkins | 2/1 | START | XXX |
| 31 | Jamar Watson | 2/1 | START | XXX |
| 25 | Darius West | 2/2 | START | START |
| 21 | Chris Westry | 2/- | XXX | XXX |
| 3 | Terry Wilson | 2/2 | START | START |
| 77 | Mason Wolfe | 1/- | XXX | |
| 42 | Tristan Yeomans | 2/- | XXX | XXX |