

# **KENTUCKY WILDCATS** (3-0, 1-0 SEC)

9/1	CENTRAL MICHIGAN [ESPNU]	W, 35-20
9/8	at #25 Florida* [SECN]	W, 27-16
9/15	MURRAY STATE [SECN-A]	W, 48-10
9/22	# 14 MISS. STATE* [ESPN2]	7 p.m.
9/29	SOUTH CAROLINA* [SECN]	7:30 p.m.
10/6	at Texas A&M*	TBA
10/20	VANDERBILT*	TBA
10/27	at Missouri*	TBA
11/3	GEORGIA*	TBA
11/10	at Tennessee*	TBA
11/17	MIDDLE TENNESSEE	TBA
11/24	at Louisville	TBA

All times ET; \*SEC game; Home games in bold

# **MISSISSIPPI STATE BULLDOGSS** (3-0, 0-0 SEC)

9/1	STEPHEN F. AUSTIN	W, 63-6
9/8	at Kansas State	W, 31-10
9/15	LOUISIANA	W, 56-10
9/22	at Kentucky* [ESPN2]	7 p.m.
9/29	FLORIDA*	TBA
10/6	AUBURN*	TBA
10/20	at LSU*	TBA
10/27	TEXAS A&M*	TBA
11/3	LOUISIANA TECH	TBA
11/10	at Alabama*	TBA
11/17	ARKANSAS*	TBA
11/22	at Ole Miss*	TBA

All times ET; \*SEC game; Home games in bold

# **ABOUT THE GAME**

#### TV • ESPN2

Play-by-Play	Beth Mowins
Analyst	Anthony Becht
Sideline	Rocky Boiman

#### **RADIO • UK SPORTS NETWORK**

Play-by-Play	Tom Leach
Analyst	Jeff Piecoro
Sideline	Dick Gabriel

# SATELLITE RADIO

Channel 192 - XM Channel 113 - Sirius

INTERNET RADIO • www.UKathletics.com Live Audio - free; Live Stats

TICKETS • UKathletics.com

HASHTAG • #MSSTvsUK

# SATURDAY, SEPT. 22 • 7 PM ET • ESPN2 LEXINGTON, KY. • KROGER FIELD (61,000)

# UNDEFEATED CATS, BULLDOGS SQUARE OFF IN PRIMETIME

Kroger Field promises to be at full volume on Saturday night as Kentucky has a chance to move to 4-0 for the first time in 10 years while also starting Southeastern Conference play 2-0 for the first time since the 1977 team finished league play undefeated. The Cats host No. 14 Mississippi State in a matchup of undefeated teams. Kickoff is 7 p.m. ET and the game will air on ESPN2.

Junior running back Benny Snell Jr. has continued his assault on the record books this season, piling up 375 yards on 63 carries with three scores. He has moved into fifth place on the school's career rushing list and now is second with 14 career 100-yard games. He hasn't been a one-man show either, as sophomore running back A.J. Rose and sophomore quarterback Terry Wilson each have added a 100-yard rushing game through the first two weeks, with Wilson averaging 74.3 yards per game.

The last time UK and Miss. State met in Lexington (2016), the Cats scored a 40-38 win on Austin McGinniss' 51-yard field goal as time expired.

CAME CENTED - #MCCT.

	GAME LENTER - #MSSTV50K							
Record: Ranking: Coach: Record: at UK: vs. MSST: Last Game:	KENTUCKY WILDCATS 3-0 (1-0 SEC) AP - RV; Coaches - RV Mark Stoops (Iowa, '89) 29-36 (6th season) 29-36 (6th season) 1-4 W, 48-10, vs. Murray State (9/15)	Record: Ranking: Coach: Record: at MSST: vs. UK: Last Game:	MISS. STATE BULLDOGS 3-0 (0-0 SEC) AP - 14; Coaches - 14 Joe Moorhead (Fordham, '96) 41-13 (5th season) 3-0 (1st season) 0-0 W, 56-10, vs. Louisiana (9/15)					
Series:	Miss. State leads 23-22	Last Meetin	g: State won 45-7 in Starkville (10/21/2017)					

#### **QUICK NOTES**

- UK Athletics will honor its 2018 Hall of Fame class during halftime on Saturday. Former tight end Jacob Tamme is one of the six members who will be honored. More information is located on page 5.
- UK moves to 3-0 for the second straight season. That is the first time that has been accomplished since the 2007-08 seasons.
- UK is 11-3 in its last 14 home games.

- UK is 12-5 in its last 17 regular season games.
- UK is 20-5 in September over the last five seasons.
- With UK scoring 48 points vs. Murray State, the Wildcats have scored at least 38 points in one game for 22 consecutive seasons, since 1997. It is the second-longest such streak in the SEC. LSU has a longer streak, since 1993, but has not scored 38 in a game so far this season.
- Kentucky ended a 31-game drought against Florida with its 27-16 win in Gainesville on Sept. 8. UK's last win in Gainesville had been in 1979.
- Sophomore QB Terry Wilson is the first quarterback to begin his UK career 3-0 as the starting quarterback since Mike Hartline in the first three games of the 2008 season.
- With 245 rushing yards vs. Murray State, UK has 847 for the season. That's the most for the Wildcats through three games since 1987 (892 that year).
- The Cats have rushed for an average of 282.3 yards per game, third in the SEC and 12th in the nation in that category.
- Junior RB Benny Snell Jr. ranks 11th nationally in rushing yards per game (125.0) and total rushing yards (375) this season.
- Snell ranks ninth among active FBS players in career rushing yards with 2,799. He currently ranks fifth all-time at UK and needs just 93 more to move up to No. 4 with Mark Higgs (2,892/1984-87). To become UK's all-time leading rusher, Snell needs 1,036 yards to tie and 1,037 yards to break Saturday's Honorary Captain, Sonny Collins (3,835/1972-75).
- UK has allowed only 917 total yards this season, the fewest in the first three games since 2010 (773 that year).
- UK has allowed zero points in the third quarter this season, first time to do that in the first three games since 1991.
- Junior linebacker Kash Daniel ranks third in the SEC in tackles per game at 8.3.
- Through three games the defense ranks 23rd nationally in scoring defense (15.3) and 28th in total defense (305.7).

2018 FOOTBALL GAME NOTES



# **ALPHABETICAL ROSTER**

	ALPHABETICAL ROSTER	
94*	Abule Abadi-Fitzgerald, DT, Fr-RS, Lakeland, Fla.	1
84	B.J. Alexander, WR, Fr-HS, Miami Gardens, Fla.	2
23*	Tyrell Ajian, S, Fr-RS, Mansfield, Ohio	3*
82	Josh Ali, WR, So-1L, Hollywood, Fla.	3*
41	Josh Allen, OLB, Sr-3L, Montclair, N.J.	4
64	George Asafo-Adjei, OT, Sr-3L, West Chester, Ohio	5
8*	Derrick Baity Jr., CB, Sr-3L, Tampa, Fla.	6
2	Dorian Baker, WR, Sr-3L, Cleveland Heights, Ohio	7 8*
39	Elijah Barnett, OLB, Jr-Sq, Lexington, Ky.	8*
80	Brenden Bates, TE, Fr-HS, Cincinnati, Ohio	9
37*	Tyler Beisner, WR, Fr-HS, Goshen, Ky.	10
23*	Brayden Berezowitz, WR, Jr-Sq, Lexington, Ky.	11
27*	Bryan Berezowitz, WR, Jr-Sq, Lexington, Ky.	12*
29*	Zac Berezowitz, WR, Fr-HS Lexington, Ky.	12*
53	Blake Best, LS, Jr-2L, Duluth, Ga.	13
95*	Quinton Bohanna, NG, So-1L, Cordova, Tenn.	14
33	David Bouvier, WR, Sr-Sq, Lexington, Ky.	15*
1	Lynn Bowden Jr., WR, So-1L, Youngstown, Ohio	15*
35*	Immanuel Bowie, DB, Fr-HS, Lexington, Ky.	17
32*	Jamari Brown, DB, 6-1, Sunrise, Fla.	18 19
95*	Miles Butler, K, Sr-1L, Paducah, Ky.	20*
90 0*	T.J. Carter, DE, Jr-2L, Mableton, Ga.	20*
8* 07	Danny Clark, QB, Fr-RS, Columbus, Ohio	21
87 29*	C.J. Conrad, TE, Sr-3L, LaGrange, Ohio	22
	Yusuf Corker, S, Fr-RS, McDonough, Ga.	23*
62 48	Tyler Couch, OL, Fr-HS, Paintsville, Ky. Will Crum, WR, Fr-HS, Louisville, Ky.	23*
40 35*	John Daido, WR, So-Sq, Vienna, Va.	24
89	Allen Dailey Jr., WR, Fr-HS, Pinson, Ala.	25*
56	Kash Daniel, LB, Jr-2L, Paintsville, Ky.	25*
20*	Kengera Daniel, DE, Sr-3L, Raleigh, N.C.	26*
44	Jamin Davis, LB, Fr-RS, Ludowici, Ga.	27*
76	Sebastien Dolcine, OT, Fr-RS, Hollywood, Fla.	27*
27*	Cedrick Dort Jr., DB, So-1L, Palm Beach Gardens, Fla.	28
61	Austin Dotson, OT, Fr-RS, Belfry, Ky. (Belfry)	29*
98	Tymere Dubose DT, Sr-3L, Youngstown, Ohio	29*
93*	Max Duffy, P, So-TR, Perth, Australia	30*
31*	Darren Edmond, WR, Fr-HS, Norman, Okla.	30*
7	Mike Edwards, S, Sr-3L, Cincinnati, Ohio	31*
81	Isaiah Epps, WR, So-1L, Jenks, Okla.	31*
79	Luke Fortner, OT , So-1L, Sylvania, Ohio	32*
86*	Brandon Frazier, DE. 6-2, New Orleans, La.	32*
37*	Stanley Garner, CB, Fr-HS, Parkway, Fla.	34
94*	Colin Goodfellow, P, So-Sq, Cleveland, Ohio	35*
3*	Jordan Griffin, S, Jr-2L, Riverdale, Ga.	35*
69	Collin Hartmann, DE, Fr-HS, Somerset, Ky.	36*
55	Davoan Hawkins, DL, Fr-HS, Lauderhill, Fla.	36*
19	Akeem Hayes, WR, Fr-HS, Hollywood, Fla.	37*
36*	Patrick Henschen, TE, So-Sq, Newport, Ky.	37*
40	Jackson High, LB, So-Sq, Union, Ky.	38
12*	Gunnar Hoak, QB, So-Sq, Dublin, Ohio	39
68	Kenneth Horsey, OL, Fr-HS, Sanford, Fla.	40
92 12	Phil Hoskins, DL, Jr-1L, Toledo, Ohio	41
13 52	Zy'Aire Hughes, WR, So-1L, Paducah, Ky.	42
52 6	Drake Jackson, C, So-1L, Versailles, Ky.	44
6 28	Lonnie Johnson Jr., CB, Sr-1L, Gary, Ind. Zach Johnson, RB, Jr-1L, Cincinnati, Ohio	45
28 34	Jordan Jones, LB, Sr-3L, Youngstown, Ohio	46
54 58	Alex King, OLB, Fr-RS, Mason, Ohio	47
20	AICA AINS, OLD, HEAS, MIASON, OHIO	48

- 58 Alex King, OLB, Fr-RS, Mason, Ohio
- 5 Sihiem King, RB, Sr-3L, Colquitt, Ga.
- 70 Darian Kinnard, OL, Fr-HS, Knoxville, Tenn.

**KENTUCKY**<sub>®</sub>

NUMERICAL ROSTER						
1	Lynn Bowden Jr.	WR	6-1	195	So-1L	Youngstown, Ohio (Warren Hardir
2	Dorian Baker	WR	6-3	205	Sr-3L	Cleveland Heights, Ohio (Cleveland Height
*	Terry Wilson	QB	6-3	205	So-JC	Oklahoma City, Okla. (Garden City CC/Oregon/Del Ci
*	Jordan Griffin	S	6-0	194	Jr-2L	Riverdale, Ga. (Jonesbor
	Joshua Paschal	DL	6-3	278	So-1L	Olney, Md. (Our Lady of Good Couns
	Sihiem King	RB	5-9	172	Sr-3L	Colquitt, Ga. (Colquitt Count
	Lonnie Johnson Jr.	CB	6-3	206	Sr-1L	Gary, Ind. (Garden City CC/Gary West Sid
	Mike Edwards	S	6-0	201	Sr-3L	Cincinnati, Ohio (Winton Wood
*	Derrick Baity Jr.	CB	6-3	188	Sr-3L	Tampa, Fla. (H.B. Pla
*	Danny Clark	QB	6-2	232	Fr-RS	Columbus, Ohio (Archbishop Hoba
	Davonte Robinson	S	6-2	200	So-1L	Lexington, Ky. (Henry Cla
0	Asim "A.J." Rose	RB	6-1	208	So-1L	Cleveland, Ohio (Garfield Heigh
1	Tavin Richardson	WR	6-3	207	Jr-2L	Greer, S.C. (Byrn
2*	Gunnar Hoak	QB	6-4	206	So-Sq	Dublin, Ohio (Dublin Coffma
.2*	Chance Poore	К	6-2	210	Fr-HS	Anderson, S.C. (Westsig
.3	Zy'Aire Hughes	WR	6-1	182	So-1L	Paducah, Ky. (McCracken Coun
.4	Ahmad Wagner	WR	6-5	238	Jr-TR	Huber Heights, Ohio (Iowa/Wayı
.5*	Kolbe Langhi	QB	6-4	209	Fr-HS	Hopkinsville, Ky. (Christian Coun
.5*	Jordan Wright	OLB	6-5	236	Fr-RS	Fort Lauderdale, Fla. (Dilla
.7	Walker Wood	QB	6-0	190	Fr-RS	Lexington, Ky. (Lafayet
18	Clevan Thomas Jr.	WR	5-11	207	So-1L	Miami, Fla. (Charles W. Flanaga
19	Akeem Hayes	WR	5-8	153	Fr-HS	Hollywood, Fla. (Chaminade-Madon
20*	Kengera Daniel	DE	6-5	235	Sr-3L	Raleigh, N.C. (Millbro
20*	Kavosiey Smoke	RB	5-9	219	Fr-HS	Wetumpka, Ala. (Wetump
21	Chris Westry	CB	6-4	197	Sr-3L	Orange Park, Fla. (Oakle
22	Chris Oats	LB	6-3	228	Fr-HS	Cincinnati, Ohio (Winton Woo
3*	Brayden Berezowitz	WR	5-9	180	Jr-Sq	Lexington, Ky. (Henry Cl
3*	Tyrell Ajian	S	6-0	187	Fr-RS	Mansfield, Ohio (Madison Comprehensi
4	Christopher Rodriguez Jr.	RB	5-11	218	Fr-HS	McDonough, Ga. (C
5*	Brett Slusher	WR	6-2	193	Jr-Sq	Fort Mitchell, Ky. (Beechwo
5*	Darius West	S	6-0	210	Sr-3L	Lima, Ohio (Central Catho
6*	Benny Snell Jr.	RB	5-11	223	Jr-2L	Westerville, Ohio (Westerville Cent
6*	Michael Nesbitt	DB	6-0	196	Fr-RS	Fort Lauderdale, Fla. (Boyd Anders
7*	Cedrick Dort Jr.	DB	5-11	176	So-1L	Palm Beach Gardens, Fla. (Dwy
7*	Bryan Berezowitz	WR	5-9	180	Jr-Sq	Lexington, Ky. (Henry Cl
8	Zach Johnson	RB	5-10	185	Jr-1L	Cincinnati, Ohio (Colera
9*	Zac Berezowitz	WR	5-11	180	Fr-HS	Lexington, Ky. (Henry Cl
9*	Yusuf Corker	S	6-0	185	Fr-RS	McDonough, Ga. (Woodla
0*	Domonique Williams	CB	5-10	184	Jr-JC	Knoxville, Tenn. (Highland CC/Fult
80*	Donald Smith	RB	5-6	170	So-Sq	Harrodsburg, Ky. (Mercer Cour
81*	Darren Edmond	WR	5-11	184	Fr-HS	Norman, Okla. (Paul Laurence Dunbar -
31*	Jamar Watson	OLB	6-3	234	So-1L	Forestville, Md. (Bishop McNama
32*	Jamari Brown	DB	6-1	187	Fr-HS	Sunrise, Fla. (Blanche B
32*	Tyler Markray	RB	5-10	214	Fr-HS	West Bloomfield, Mich. (Walled Lake Centre
33	David Bouvier	WR	5-9	168	Sr-Sq	Lexington, Ky. (Lexington Catho
84	Jordan Jones	LB	6-2	218	Sr-3L	
5*	Immanuel Bowie	DB	5-9	167	Fr-HS	Lexington, Ky. (Tatescre
5*	John Daido	WR	6-5	213	So-Sq	Vienna, Va. (Oakt
6*	Patrick Henschen	TE	6-6	228	So-Sq	Newport, Ky. (Newport Central Catho
86*	Ashtan Pierre	LB	6-2	200	Fr-HS	Pompano Beach, Fla. (Deerfield Bea
87*	Tyler Beisner	WR	5-9	142	Fr-HS	Goshen, Ky. (North Oldha
7*	Stanley Garner	CB	6-1	171	Fr-HS	Parkway, Fla. (Dilla
88	William Nalty	LB	6-0	228	So-Sq	Metairie, La. (Metairie Park Country D
39	Elijah Barnett	LB	6-3	238	Jr-Sq	Lexington, Ky. (Henry Cl
10	Jackson High	LB	5-11	238	So-Sq	Union, Ky. (Ry
11	Josh Allen	OLB	6-5	260	Sr-3L	Montclair, N.J. (Montcla
12	Tristan Yeomans	LS	6-2	208	Sr-2L	Waycross, Ga. (Ware County/New Mexico Milita
13	DeAndre Square	LB	6-1	208	Fr-HS	Detroit, Mich. (Cass Te
14	Jamin Davis	LB	6-4	224	Fr-RS	Ludowici, Ga. (Long Coun
15	Jaylen Scott	DB	5-10	200	So-TR	Clarksville, Tenn. (Kenwood/ASA College Mia
16	Drew Schlegel	TE/FE	B5-11		Jr-Sq	Parker, Colo. (Regis Jesu
17	Harold Lacy	IB	62	225	SO-TR	Memphis Tenn (Middle Tennessee/Cordo

2018 FOOTBALL GAME NOTES

6-2

6-3

6-3

WR 6-6

LB

DE

DL

225 So-TR

368 Fr-HS

Fr-HS

Fr-HS

195

220

Memphis, Tenn. (Middle Tennessee/Cordova)

Louisville, Ky. (St. Xavier)

Detroit, Mich. (Oak Park)

Jonesboro, Ga. (Jonesboro)

Harold Lacy

Shawn Lawson

Marquan McCall

Will Crum

48

49

50

Ŧ.



47	Harold Lacy, LB, So-TR, Memphis, Tenn.
15*	Kolbe Langhi, QB, Fr-HS, Hopkinsville, Ky.
49	Shawn Lawson, DE, Fr-HS, Jonesboro, Ga.
78	Nick Lewis, OT, Fr-HS, Jacksonville, Fla.
59	Kordell Looney, DT, So-1L, Springfield, Ohio
93*	Jerquavion Mahone, DL, Fr-HS, Jordan City, Ga.
32*	Tyler Markray, RB, Fr-HS, West Bloomfield, Mich.
50	Marquan McCallDL, 6-3, Detroit, Mich.
86*	Grant McKinniss, P, Jr-1L, Findlay, Ohio
99	Adrian Middleton, DT, Sr-3L, Bowling Green, Ky.
38	William Nalty, LB, So-Sq, Metairie, La.
73	Matthew Napier, OT, Fr-HS, Nicholasville, Ky.
26*	Michael Nesbitt, DB, Fr-RS, Fort Lauderdale, Fla.
22	Chris Oats, LB, Fr-HS, Cincinnati, Ohio
85	Bryce Oliver, WR, Fr-HS, Fort Lauderdale, Fla.
4	Joshua Paschal, DL, So-1L, Olney, Md.
36*	Ashtan Pierre, LB, Fr-HS, Pompano Beach, Fla.
12*	Chance Poore, K, Fr-HS, Anderson, S.C.
72	E.J. Price, OL, So-TR, Lawrenceville, Ga.
11	Tavin Richardson, WR, Jr-2L Greer, S.C.
83	Justin Rigg, TE, Jr-2L, Springboro, Ohio
9	Davonte Robinson, S, So-1L, Lexington, Ky.
24	Christopher Rodriguez Jr., RB, Fr-HS,McDonough, Ga.
10	Asim "A.J." Rose, RB, So-1L, Cleveland, Ohio
96	Matt Ruffolo, K, So-Sq, Centerville, Ohio
46	Drew Schlegel, TE/FB, Jr-Sq, Parker, Colo.
45	Jaylen Scott, DB, So-TR, Clarksville, Tenn.
25*	Brett Slusher, WR, Jr-Sq, Fort Mitchell, Ky.
30*	Donald Smith, RB, So-Sq, Harrodsburg, Ky.
20*	Kavosiey Smoke, RB, Fr-HS, Wetumpka, Ala.
26*	Benny Snell Jr., RB, Jr-2L, Westerville, Ohio
43	DeAndre Square, LB, Fr-HS, Detroit, Mich.
65	"Bunchy" Stallings, OG, Sr-2L, McComb, Miss.
71	Logan Stenberg, OG, Jr-2L, Madison, Ala.
91	Calvin Taylor Jr., DE, Jr-1L, Augusta, Ga
18	Clevan Thomas Jr., WR, So-1L, Miami, Fla.
63	Sam Turner, OT, Fr-HS, Hazard, Ky.
88	Keaton Upshaw, TE, Fr-HS, Lima, Ohio
14	Ahmad Wagner, WR, Jr-TR, Huber Heights, Ohio
66	Naasir Watkins, OL, Fr-RS, Laurel, Md.
31*	Jamar Watson, OLB, So-1L, Forestville, Md.
25*	Darius West, S, Sr-3L, Lima, Ohio
21	Chris Westry, CB, Sr-3L, Orange Park, Fla.
97	Chris Whittaker, OLB, Fr-RS, Hollywood, Fla.
30*	Domonique Williams, CB, Jr-JC, Knoxville, Tenn.
3*	Terry Wilson, QB, So-JC, Oklahoma City, Okla.
60	Quintin Wilson, C, Fr-HS, Cincinnati, Ohio
77	Mason Wolfe, OT, Jr-1L, Henderson, Ky.
17	Walker Wood, QB, Fr-RS, Lexington, Ky.
- <i>1</i> 5*	Jordan Wright, OLB, Fr-RS, Fort Lauderdale, Fla.

- 15\* Jordan Wright, OLB, Fr-RS, Fort Lauderdale, Fla.
- Tristan Yeomans, LS, Sr-2L, Waycross, Ga 42
- 67 Landon Young, OT, Jr-2L, Lexington, Ky.

52	Drake Jackson	С	6-2	303	So-1L
53	Blake Best	LS	6-1	220	Jr-2L
55	Davoan Hawkins	DL	6-2	271	Fr-HS
56	Kash Daniel	LB	6-1	242	Jr-2L
58	Alex King	OLB	6-3	236	Fr-RS
59	Kordell Looney	DT	6-3	297	So-1L
60	Quintin Wilson	С	6-1	311	Fr-HS
61	Austin Dotson	OT	6-6	322	Fr-RS
62	Tyler Couch	OL	6-1	243	Fr-HS
63	Sam Turner	OL	6-10	310	Fr-HS
64	George Asafo-Adjei	OT	6-5	315	Sr-3L
65	"Bunchy" Stallings	OG	6-3	305	Sr-2L
66	Naasir Watkins	OL	6-5	318	Fr-RS
60 67			6-5 6-7		
	Landon Young	OT		305	Jr-2L
68	Kenneth Horsey	OL	6-3	332	Fr-HS
69	Collin Hartmann	DL	6-4	265	Fr-HS
70	Darian Kinnard	OL	6-5	357	Fr-HS
71	Logan Stenberg	OG	6-6	320	Jr-2L
72	E.J. Price	OL	6-6	305	So-TR
73	Matthew Napier	OL	6-6	329	Fr-HS
76	Sebastien Dolcine	OT	6-4	318	Fr-RS
77	Mason Wolfe	OT	6-6	315	Jr-1L
78	Nick Lewis	OT	6-9	350	Fr-HS
79	Luke Fortner	OT	6-6	293	So-1L
80	Brenden Bates	TE	6-4	240	Fr-HS
81	Isaiah Epps	WR	6-2	181	So-1L
82	Josh Ali	WR	6-0	181	So-1L
83	Justin Rigg	TE	6-6	257	Jr-2L
84	B.J. Alexander	WR	6-3	178	Fr-HS
85	Bryce Oliver	WR	6-1	209	Fr-HS
86*	Brandon Frazier	DE	6-2	243	Fr-RS
86*	Grant McKinniss	P	6-1	200	Jr-1L
87	C.J. Conrad	TE	6-5	252	Sr-3L
88	Keaton Upshaw	TE	6-5	234	Fr-HS
89	Allen Dailey Jr.	WR	6-2	202	Fr-HS
90	T.J. Carter	DE	6-4	265	Jr-2L
91	Calvin Taylor Jr.	DE	6-9	300	Jr-1L
91 92		DL	6-9 6-5	306	
	Phil Hoskins	DL P			Jr-1L
93*	Max Duffy		6-1	194	So-TR
93*	Jerquavion Mahone	DL	6-3	308	Fr-HS
94*	Colin Goodfellow	Ρ	6-2	218	So-Sq
94*	Abule Abadi-Fitzgerald	DT	6-6	281	Fr-RS
95*	Quinton Bohanna	NG	6-4	340	So-1L
95*	Miles Butler	К	5-9	165	Sr-1L
96	Matt Ruffolo	К	5-11	215	So-Sq
97	Chris Whittaker	OLB	6-3	227	Fr-RS
98	Tymere Dubose	DT	6-5	315	Sr-3L
99	Adrian Middleton	DT	6-3	298	Sr-3L

Versailles, Ky. (Woodford County) Duluth, Ga. (Peachtree Ridge) Lauderhill, Fla. (Chaminade-Madonna) Paintsville, Ky. (Paintsville) Mason, Ohio (William Mason) Springfield, Ohio (Springfield) Cincinnati, Ohio (Turpin)
Belfry, Ky. (Belfry)
Paintsville, Ky. (Paintsville)
Hazard, Ky. (Perry County Central) West Chester, Ohio (Lakota West)
McComb, Miss. (Spain Park)
Laurel, Md. (Our Lady of Good Counsel)
Lexington, Ky. (Lafayette)
Sanford, Fla. (Sanford Seminole)
Somerset, Ky. (Somerset)
Knoxville, Tenn. (St. Ignatius - Ohio) Madison, Ala. (James Clemens)
Lawrenceville, Ga. (USC/Archer)
Nicholasville, Ky. (East Jessamine)
Hollywood, Fla. (Miramar)
Henderson, Ky. (Henderson County)
Jacksonville, Fla. (The Bolles School)
Sylvania, Ohio (Sylvania Northview) Cincinnati, Ohio (Archbishop Moeller)
Jenks, Okla. (Jenks)
Hollywood, Fla. (Chaminade-Madonna)
Springboro, Ohio (Springboro)
Miami Gardens, Fla. (Chaminade-Madonna)
Fort Lauderdale, Fla. (Dillard) New Orleans, La. (Jackson State/John Ehret)
Findlay, Ohio (Findlay)
LaGrange, Ohio (Keystone)
Lima, Ohio (Lima Senior)
Pinson, Ala. (Pinson Valley)
Mableton, Ga. (Whitefield Academy)
Augusta, Ga. (Augusta Christian) Toledo, Ohio (Highland CC/Whitmer)
Perth, Australia (Curtin Univ./Kent Street)
Jordan City, Ga. (Manchester)
Cleveland, Ohio (St. Ignatius)
Lakeland, Fla. (Victory Christian Academy)
Cordova, Tenn. (Cordova)
Paducah, Ky. (Tilghman) Centerville, Ohio (Archbishop Alter)
Hollywood, Fla. (Chaminade-Madonna)
Youngstown, Ohio (Youngstown Christian)
Bowling Green, Ky. (South Warren)

# **PRONOUNCIATION GUIDE**

HK.

Abule (ah-BOO-lay) Abadi (ah-BODY) Fitzgerald George Asafo (ah-SAH-fo)-Adjei (ad-JAY) Tyrell Ajian (a-jun) Derrick Baity (same as "batey") David Bouvier (Boo-VEE-ay) Lynn Bowden (BO-den – long "o sound) Bryan, Brayden and Zac Berezowitz: Berezowitz (BREZ-o-wits) Yusuf (YOU-suf) Corker John Daido (DAY-doe) Kengera (ken-JAIR-uh) Daniel Jamin (JAY-min) Davis Tymere Dobose (du-BOSE)

Sebastien Dolcine (dole-SEEN) Davoan (day-VEE-on) Hawkins Patrick Henschen (HEN-chen) Zy'Aire (ZY-air) Hughes Sihiem (sah-HEEM) King Jerquavion (jer-QUAY-vee-on) Mahone Tavin (TAY-vin) Richardson Drew Schlegel (SHLAY-gul) Kavosiey (kah-VAH-see-ay) Smoke Clevan (clee-VAN – like the van you drive) Thomas Naasir (nah-SEER) Watkins Tristan Yeomans (YO-mans)

KENTUCKY.

З



**UK Media Relations** 

Susan Lax

# 2018 GAME NOTES

# WEEKLY MEDIA SCHEDULE - WEEK 4 - MISSISSIPPI STATE GAME

859.608.5019 slax0@uky.edu

Monday - 17	Tuesday - 18	Wednesday - 19	Thursday - 20	Friday - 21	Saturday - 22	Sunday - 23
Weekly news conference/ luncheon. Lunch 11:15 a.m.; Stoops at Noon	Interview request deadline 5:30 p.m., offensive players/ coaches	Interview request deadline 5:30 p.m., defensive players/ coaches	Coach Stoops media availability after practice, 5 p.m.	No availability	Miss. State at UK 7 p.m. ET Kroger Field ESPN2	No availability

#### QUICK FACTS

Location: Lexington, Ky. Founded: 1865 Enrollment: 30,000 Nickname: Wildcats Colors: Blue (PMS 286) and White Conference: Southeastern (Eastern Division) Stadium: Kroger Field (61,000) President: Dr. Eli Capilouto Athletics Director: Mitch Barnhart Faculty Representative: Joseph L. Fink III

### COACHING STAFF

Assistant Coaches: Steve Clinkscale, defensive backs Eddie Gran, assistant head coach offense/ running backs Darin Hinshaw, co-offensive coordinator, OBs

Dean Hood, special teams coordinator, defensive backs

Matt House, defensive coordinator/inside linebackers Derrick LeBlanc, defensive line

Vince Marrow, tight ends, recruiting coord. John Schlarman, offensive line Michael Smith, wide receivers Brad White, outside linebackers

# Graduate Assistant Coaches:

Michael Colosimo, offense Evan McKissack, offense Courtney Love, defense Maxwell Smith, defense

#### **Quality Control:**

Josh Estes-Waugh, quality control Tommy Mangino, quality control Louie Matsakis, quality control Josh Pruitt, quality control Dillon Sanders, quality control

#### FOOTBALL ATHLETICS COMMUNICATIONS AND PUBLIC RELATIONS STAFF DIRECTORY Assistant AD/Athletics Communications and PR/

Stoops Contact Tony Neely - 859-576-9943 (cell) tneely@uky.edu

Associate Athletics Communications and PR Director/Football Contact Susan Lax - 859-608-5019 (cell) slax0@uky.edu

Assistant Athletics Communications and PR Director/Secondary Football Contact Matt May - 859-806-7463 (cell) matt.may@uky.edu

Associate Athletics Communications and PR Director/Credentials and Press Box Coordinator Evan Crane - 859-257-8431 wesley.crane@uky.edu

**KENTUCKY** 

Office Coordinator Stephanie Guy - 859-257-3838 stephanie.guy@uky.edu

4

# **MEDIA INFORMATION**

#### CREDENTIAL REQUESTS

Media credentials for the 2018 University of Kentucky football home schedule should be requested online at www.sportssystems.com/kentucky. Credentials should be requested by the sports editor/director of the media entity. All of the

Credentials should be requested by the sports editor/director of the media entity. All of the credential requests from a media outlet should go on one credential form. If you have any questions, please contact Evan Crane at 859-257-3838.

Credentials for away games should be requested through the home team media relations director.

#### **UK WEBSITE -- UKATHLETICS.COM**

Visit the official University of Kentucky Athletics web site at UKathletics.com. The official Southeastern Conference web site is secsports.com.

#### **UK MEDIA CONFERENCE**

Every Monday - excluding bye weeks - head coach Mark Stoops will host a news conference/ luncheon in the Kroger Field Media Room inside Gate 1. Lunch will be served at 11:15 a.m. in the recruiting room by Gate 14 with Coach Stoops talking at Noon in the media room.

#### **UK NEWS CONFERENCE VIDEO**

The Mark Stoops news conferences held on Mondays during the season will be available to the media for video download through XOS Video. E-mail Susan Lax for access information.

#### SEC HEAD COACHES' TELECONFERENCE

The SEC head coaches' teleconference is on Wednesdays from 11 a.m. to 1 p.m. ET. Coach Mark Stoops' time slot is 12:40 p.m. The call-in number is 877-381-5694. A passcode will be issued each week by the SEC office.

#### **INTERVIEWS AT PRACTICE**

Interviews will be conducted at the Joe Craft Football Training Center or by telephone at the conclusion of each practice on Tuesdays and Wednesdays.

#### COLLEGEPRESSBOX.COM

Collegepressbox.com is the official media website for Division I football. Access and download weekly game notes, quotes, statistics, media guides, headshots, logos and more for each conference and its member schools. Login information will be distributed to accredited media or you can apply for a password at collegepressbox.com/password.

# FOLLOW KENTUCKY FOOTBALL ON SOCIAL MEDIA



@UKFootball @UKCoachStoops @CoachMHouse @CoachDeanHood @CoachMichaelSmi @CoachWhiteFB @DLTough @CoachHinshaw @vincemarrow @CoachSchlarman @CoachGran @coachclink



Kentucky Football

Kentucky Wildcats



ŦŁ

@UKFootball



UKStoopsTroops



# SEC STANDINGS

EASTERN DIVISION							
Team	SEC	Pct.	All	Pct.			
KENTUCKY	1-0	1.000	3-0	1.000			
Georgia	1-0	1.000	3-0	1.000			
Missouri	0-0		3-0	1.000			
Vanderbilt	0-0		2-1	.667			
Tennessee	0-0		2-1	.667			
Florida	0-1	.000	2-1	.667			
South Carolina	0-1	.000	1-1	.500			
WESTERN DIVI							
Team	SEC	Pct.	All	Pct.			
Alabama	1-0	1.000	3-0	1.000			
LSU	1-0	1.000	3-0	1.000			
Miss. State	0-0		3-0	1.000			
Texas A&M	0-0		2-1	.667			
Arkansas	0-0		1-2	.333			
Auburn	0-1	.000	2-1	.667			
Ole Miss	0-1	.000	2-1	.667			

# **WEEK FOUR IN SEC**

# SEPTEMBER 22

MISSISSIPPI STATE AT KENTUCKY 7 p.m.; ESPN2

Georgia at Missouri Noon; ESPN

Kent State at Ole Miss Noon; SEC Network

Texas A&M at Alabama 3:30 p.m.; CBS

South Carolina at Vanderbilt 4 p.m.; SEC Network

Louisiana Tech at LSU 7 p.m.; ESPNU

Arkansas at Auburn 7:30 p.m.; SEC Network

Florida at Tennessee 7 p.m.; ESPN

All times ET

- This is coach Mark Stoops' sixth season in Lexington and the Wildcats have either matched or exceeded the previous season's win total in each of the past five seasons.
- UK is one of only two schools in the nation that has tied or improved its win total in each of the last five seasons. The other is New Mexico State.
- Last season, the Wildcats finished 7-6, overall 4-4 in the SEC. It marked the first time in 40 years that UK has won at least seven games and finished at least .500 in the SEC in back-to-back seasons.
- It was UK's second consecutive 4-4 league mark, the first time the Wildcats have achieved that since 1998-99.
- UK finished third in the SEC Eastern Division in 2017 and second in 2016, marking UK's highest finishes since the league split into division in 1992.
- The Cats have appeared in back-to-back bowl games for the first time since 2009 and 2010.
- Five Wildcats have received preseason all-conference recognition, led by the sturdy legs of junior running back Benny Snell Jr. and the explosive playmaking of senior tight end C.J. Conrad on offense as well as the dynamic pass rushing of senior linebacker Josh Allen and Mr. Consistency senior saftey Mike Edwards on defense. Sophomore all-purpose player Lynn Bowden Jr., has also been recognized as a receiver and return specialist.
- Six Wildcats are on national award watch lists. Josh Allen Bednarik Award and Butkus Award; Lynn Bowden Jr. - Paul Hornung Award; C.J. Conrad - Allstate FCA Good Works Team, Mackey Award; Wuerffel Trophy; Mike Edwards - Bednarik Award, Thorpe Award, Bronko Nagurski Trophy; Benny Snell Jr. - Doak Walker Award, Maxwell Award, Walter Camp Player of the Year; Max Duffy - Ray Guy Award
- The Wildcats are scheduled to face a challenging schedule as all eight SEC opponents are either in the Top 25 or receiving votes.
- UK had a new starting quarterback in the opener for the fourth consecutive season (2015 -Patrick Towles, 2016 - Drew Barker, 2017 - Stephen Johnson, 2018 - Terry Wilson) and eighth time in the past nine years (2010 - Mike Hartline, 2011 - Morgan Newton, 2012 Maxwell Smith, 2013 Jalen Whitlow.
- Kentucky entered the 2018 season without a quarterback who had thrown a pass in an FBS game.
- The UK defense is a deep and experienced unit, returning 14 of its top 19 tacklers from last season. Those returnees totaled 573 tackles, 40.5 tackles for loss and 19.5 sacks. The unit held six opponents under 100 yards rushing last season, the most in a given year since 1949.

### HANGING WITH THE HOME-IES

- When Kentucky broke through under former coach Rich Brooks from 2006-08 it was done in large part because of a home-grown nucleus led by quarterback Andre' Woodson (Radcliff), wide receiver Keenan Burton (Louisville), tight end Jacob Tamme (Danville), defensive tackle Corey Peters (Louisville) and others.
- It's notable that the team once again has a strong group of young men from the Commonwealth.
- The offensive line that has paved the way for 282.3 rushing yards per game is coached by homegrown John Schlarman and piloted by center Drake Jackson (Versailles). The team's leader in touchdown receptions in Lexington's David Bouvier, the leading tackler is Kash Daniel (Paintsville) and the game-clinching defensive score vs. Florida came from Davonte Robinson (Lexington).

### **GAME PROMOTIONS / MISSISSIPPI STATE**

- The University of Kentucky Athletics Hall of Fame Class of 2018 will be announced at halftime. The class includes Russ Cochran (men's golf), Anthony Davis (men's basketball), Victoria Dunlap (women's basketball), Dennis Emery (men's tennis coach), Eric Quigley (men's tennis) and Jacob Tamme (football).
- About Jacob Tamme (2004-07) >> Consensus first-team All-SEC as a junior and senior ... Career totals featured 133 catches for 1,417 yards, most ever by a UK tight end, along with 11 TD receptions ... Helped UK to Music City Bowl wins in 2006 and '07 ... Outstanding senior season featured 56 catches for 619 yards and six TDs, earning fourth-team All-America honors ... Won a National Scholar-Athlete Award from the National Football Foundation ... First-team Academic All-America ... SEC Scholar-Athlete of the Year in football ... Named to the National Good Works Team for community service ... Received Bobby Bowden Award as FCA National Player of the Year ... Played nine NFL seasons with Indianapolis, Denver and Atlanta
- After the Cat Walk, Walker Montgomery, will headline the concert outside Gate 12 in the plaza between Kroger Field and the Joe Craft Football Training Facility.
- The concert will begin after the Cat Walk presented by Chevy, which is slated for 4:45 a.m. ET and will last until 30 minutes prior to the game's noon kickoff. During the concert, the members

🕵 KENTUCKY.

5



# **KENTUCKY IN THE POLLS**

# **2018 OPPONENTS IN THE POLLS**

# **WEEK 4 (SEPT. 17)**

OPPONENT	AP	COACHES
Central Michigan	-	-
Florida	-	RV
Murray State	-	-
Mississippi State	14	14
South Carolina	RV	RV
Texas A&M	22	22
Vanderbilt	-	RV
Missouri	RV	RV
Georgia	2	3
Tennessee	-	RV
Middle Tennessee	-	-
Louisville	-	-

# HONORING THE CATS IN 2018

#### KENTUCKY

Reveal Suits National Team of the Week (9/10)

#### JOSH ALLEN

SEC Defensive Player of the Week for Florida game First-Team Preseason All-SEC (Coaches) First-Team Preseason All-SEC (Street and Smith's) Second-Team Preseason All-SEC (Media, Phil Steele,

Lindv's) Third-Team Defense Preseason All-SEC (Athlon Sports)

DERRICK BAITY Preseason Third-Team All-SEC (Lindy's)

#### LYNN BOWDEN JR.

Third-Team All-Purpose and Return Specialist Preseason All-SEC (Coaches)

Third-Team All-Purpose Preseason All-SEC (Athlon Sports)

C.J. CONRAD Third-Team Preseason All-SEC (Coaches) Third-Team Preseason All-SEC (Media) Second-Team Preseason All-SEC (Athlon Sports, Phil Steele, Lindy's)

#### MIKE EDWARDS

First-Team Preseason All-SEC (Coaches, Athlon Sports, Street and Smith's, Lindy's Second-Team Preseason All-SEC (Media)

#### BENNY SNELL JR.

First-Team Preseason All-SEC (Coaches, Media, Athlon Sports, Phil Steele, Street and Smith's, Lindy's)

#### **BUNCHY STALLINGS**

SEC Offensive Lineman of the Week for Fla. game Third-Team Preseason All-SEC (Athlon Sports)

#### TERRY WILSON

6

Manning Award Quarterback of the Week (9/13) Manning Award "Stars of the Week" (9/10) Davey O'Brien Award's Great 8 List (9/10)

**KENTUCKY** 

뜏

# **COMPARISON STATS**

KENTUCKY		MISSISSIPPI STATE
3-0	Record	3-0
1-0	Conference Record	0-0
36.7	Scoring/game	
469.7	Total Offense/game	
282.3	Rushing/game	
187.3	Passing/game	
	Kickoff Returns (avg.)	
8.6	Punt Returns (avg.)	
45.7	Punting (avg)	
	Time of Possession	
57.9	Third-Down Conv. (pct)	61.1
75.0	Fourth-Down Conv. (pct)	
	Points Allowed/game	
	Total Defense/game	
	Passing Defense/game	

of the team will make their way from the JCTF through Gate 12 and into the stadium. Fans are welcome to cheer the Wildcats as they enter Kroger Field.

# **SCOUTING MISSISSIPPI STATE**

- Mississippi State is 3-0 on the season, all non-conference affairs.
- The Bulldogs traveled to Kansas State in week two and pounded the Wildcats, 31-10, on their home turf, a historically difficult proposition.
- Although Dan Mullen left for Florida, new head coach Joe Moorhead has been involved with winning programs at every stop of his coaching journey, most recently as the offensive coordinator and quarterbacks coach at Penn State.
- Moorhead won 38 games in four seasons as a head coach at Fordham, leading the Rams to their first winning season in five years and FCS playoff berths each of his final three seasons with the program.
- The Bulldogs have 48 lettermen returning and 17 starters (9 offense, 8 defense).
- Quarterback Nick Fitzgerald is in his third season as the starter and continues to be a dual-threat ٠ weapon. He accounted for 350 total yards in last week's win over Louisiana and ranks tied for SEC lead in rushing at 133.0 yards per game.
- In two games against UK, Fitzgerald has accounted for six touchdowns (two passing, four rushing). He has rushed for 115 (2017) and 107 (2016) yards with two scores on the ground in each game.
- Running back Kylin Hill has been dominant over the first three weeks of the season, rushing for 293 yards and three touchdowns while averaging 9.2 yards per carry. He also has two receiving touchdowns in as many catches.
- The State defense has been stout and disruptive, dialing up 33 tackles for loss in the first two weeks of the season, including 10 sacks.

# **SERIES VS. MISSISSIPPI STATE**

- Mississippi State leads the all-time series 23-22, but UK holds a 13-9 advantage in games played in Lexington.
- Mississippi State won last year's meeting, 45-7, in Starkville.
- The Cats won the 2016 meeting, 40-38, in Lexington when Austin MacGinnis drilled a gamewinning 51-yard field goal as time expired.
- UK scored 34 points in the second half of that game to erase a 14-6 halftime deficit and overcame a 10-point fourth guarter one to win the game.
- The Bulldogs have rushed for 563 yards the past two seasons, with 282 last year and 281 in 2016.
- State outgained UK 441-260 last season, as Benny Snell Jr. was held to a career-low 18 yards (not counting the Music City Bowl).
- State has won nine of the past 11 meetings dating to 2007.
- The winning team has scored at least 40 points in each of the past four meetings.
- The teams met for the first time in 1914 and have squared off each of the past 28 seasons. Mississippi State is UK's permanent crossover foe from the SEC West.
- The Wildcats won eight straight matchups from 1958 to 1990.



# **KENTUCKY BY THE NUMBERS**

KENTULKY	DY		-	NU	MBERS
				2018	Stoops
Record				3-0	
SEC					
West					
East					
Non-Conference					
Road					
Neutral site					
Night					
Day				2-0	
TV Games					
CBS					
ESPN					
ESPNU					
ESPN2					
SEC Network					
Fox Sports South					
CBS Sports Network					
UK scores on 1st posse	ession			2-0	11-12
Opp scores on 1st pos	session.			0-0	9-16
UK scores first					
Opponent scores first					
UK leads after 1st qua					
Opponent leads after Teams are tied after 1					
UK leads at halftime .					
Opponent leads at hal	ftime	• • • •	••••	1-0	) 5-30
Teams are tied at half					
UK leads after 3rd qua					
Opponent leads after					
Teams are tied after 3					
Game goes to overtim					
Scoring less than 20 pt					
Scoring 20+ points					
Scoring 30+ points					
Allowing less than 20					
Allowing 20+ points Allowing 30+ points	• • • • • • • •		• • •	0-0	1
Allowing 30+ points			• • •	0-0	
UK has more total yar	de			3-0	0 21-3
Opp. has more total y					
UK has more rushing y					
Opp. has more rushing					
UK has more passing y					
Opp. has more passing					
Rushing for < 100 yds					
Rushing for over 100 y					
Rushing for 200+ yard					
Passing for 200+ yards					
Passing for 300+ yards			• • •	0-0	J D-4
UK has 100-yard rushe	r			2-0	19-10
Opp. has 100-yard rus					
No turnovers				1-0	)7-7
One or two turnovers				1-0	18-24
3 or more turnovers .					
No takeaways					
3 or more takeaways.					
UK has more penalties					
Opp. has more penalti					
Teams have equal pen	alties	• • • •	• • •	0-0	
UK has more TOP				2-0	10-12
Opp. has more TOP					
					10 24
UK defense scores				1-0	6-4
Opponent defense sco	ores			1-0	)5-7
UK returns KO/Punt fo	r TD			0-0	1-0
Opp. returns KO/Punt					
Playing on natural gras	SS		• • •	1-0	10-23
Playing on artificial su					
In blue uniforms					
In white uniforms					
In white unis/blue pan In blue unis/white pan					
In black uniforms					
In blue uniforms/grey					
In grey uniforms					
In grey uniforms/blue					

# **MILESTONES TO WATCH**

- Junior RB <u>Benny Snell Jr.</u> has 2,799 career rushing yards and is fifth all-time on Kentucky's career rushing list. He needs 93 yards to tie Mark Higgs (2,892 from 1984-87) for fourth.
- Snell has 14 career 100-yard rushing games, which is second on UK's career chart. He needs four more to tie Sonny Collins (1972-75).
- Snell now has 35 career rushing touchdowns, second on the Cats' career list. He needs two more to tie Randall Cobb (2008-10) as the program's all-time leader.
- Snell had 1,333 rushing yards last season, which ranks third at UK for a single-season.
- Snell had seven 100-yard rushing games last season, which ranks tied for second at UK. The school record is eight set by Artose Pinner in 2002.
- Senior WR **Dorian Baker** has 93 career receptions and needs just seven more to become the 16th player to reach 100 for his UK career. He needs 36 to crack UK's career top 10 list.
- Baker has 1,061 career receiving yards, ranking 26th in school history. He needs 50 yards to tie Javess Blue (1,111 from 2013-14) for 25th.
- Senior TE <u>C.J. Conrad</u> counts nine touchdowns among his 58 career receptions, giving him a scoring grab once in every 6.4 catches.
- Senior S <u>Mike Edwards</u> has eight career interceptions. With two more he'd move into a tie for fourth with Larry Carter (1977-79), Buzz Burnam (1970-72) and Marcus McClinton (2004-08).
- Edwards has 249 career tackles and needs 51 to join the UK 300-tackle club. He would be the 19th member of that exclusive club.
- Senior LB Josh Allen has 16.5 career sacks. He needs one to tie Jeremy Jarmon (2006-08) for fourth on UK's all-time list. Allen needs 10 sacks in 2018 to overtake Oliver Barnett (1986-89) for the most in school history.

### **KENTUCKY-MISSISSIPPI STATE CONNECTIONS**

- UK has one player from the state of Mississippi: Senior OL Bunchy Stallings (McComb).
- Mississippi State cornerbacks coach Terrell Buckley was on the Florida State staff at the same time as Mark Stoops, serving a role with the weight room staff in 2010 and 2011.
- Mississippi State does not have a player from the Commonwealth on its roster.
- Miss. State athletics director John Cohen was the head baseball coach at Kentucky from 2004-08.

### CATS VS. THE RANKED

- Kentucky has played 247 ranked teams in the Associated Press Poll in its history. The Cats are 42-200-5 in those games.
- UK's last win over a ranked team was two weeks ago on the road at No. 25 Florida, 27-16.
- The Cats are 3-4 against ranked teams since 2015. The wins were over No. 25 Florida (2018), No. 11 Louisville (2016) and No. 25 Missouri (2015).
- UK is 1-6 vs. a ranked Mississippi State team. The lone win came in 1953, a 32-13 win vs. the 20th-ranked Bulldogs in Lexington.
- A win would give the Cats consecutive wins over ranked foes for the first time since 1976-77 (five).
- UK's last win over a ranked team at home was in 2015 vs. No. 25 Missouri, 21-13.

# A UK WIN WOULD...

- Move UK to 4-0 for the first time since 2008.
- Give the Cats their first 2-0 start in SEC play since the 1977 team went undefeated in league play.
- Give UK its first win over a ranked team at home since 2015.
- Give UK its first win over a ranked Mississippi State team since 1953.
- Give UK its first win over a top-15 team since upsetting No. 11 Louisville, 41-38, in 2016 on the road.
- Give UK its first win over a top-15 team at home since upsetting top-ranked LSU in three overtimes, 43-37, in 2007.
- Mark UK's second-straight win over a ranked team, which has not happened since the Cats won five straight during the 1976 and 1977 seasons.
- Make UK 13-5 over the last 18 regular-season games, the best 18-game regular-season stretch since Nov. 20, 1976 to Oct. 21, 1978 (13-4-1).
- Make UK 9-6 in their last 15 SEC games, the best 15-game SEC stretch since going 9-6 from Oct. 22, 1977 to Nov. 17, 1979.
- Improve UK to 12-3 in its past 15 games at Kroger Field.
- Move the Cats within two victories of bowl eligibility with one game still remaining in the month of September.

🕵 KENTUCKY.

7

• Push UK's record to 21-5 in games in September over the past five seasons.



# **TRACKING KENTUCKY'S OPPONENTS**

Opponent	UK vs. Opp	Opp. Record	Last Game	Next Game
Central Michigan	Sept. 1	0-3	L, 16-24, at Northern Illinois	vs. Maine - Sept. 22
at Florida	Sept. 8	2-1	W, 48-10, vs. Colorado State	at Tennessee - Sept. 22
Murray State	Sept. 15	0-3	L, 10-48, at Kentucky	vs. UT-Martin - Sept. 22
Mississippi State	Sept. 22	3-0	W, 56-10, vs. Louisiana	at Kentucky - Sept. 22
South Carolina	Sept. 29	1-1	PPD, vs. Marshall	at Vanderbilt- Sept. 22
at Texas A&M	Oct. 6	2-1	W, 48-10, vs. Louisiana-Monroe	at Alabama - Sept. 22
Vanderbilt	Oct. 20	2-1	L, 17-22, at Notre Dame	vs. South Carolina - Sept. 22
at Missouri	Oct. 27	3-0	W, 40-37, at Purdue	vs. Georgia - Sept. 22
Georgia	Nov. 3	3-0	W, 49-7, vs. Middle Tennessee	at Missouri - Sept. 22
at Tennessee	Nov. 10	2-1	W, 24-0, vs. UTEP	Florida - Sept. 22
Middle Tennessee	Nov. 17	1-2	L, 7-49, at Georgia	vs. Florida Atlantic - Sept. 29
at Louisville	Nov. 24	2-1	W, 20-17, vs. Western Kentucky	at Virginia - Sept. 22

• Make Terry Wilson the first quarterback to begin his UK career 4-0 as the starting quarterback since Mike Hartline in the first four games of the 2008 season.

## **HELLO, I'M NEW HERE**

Although Kentucky is one of the more experienced teams in the country this season a new wave of talent is on the way, with 28 players making their Wildcat debut in the 2018.

- Offense: TE Brendan Bates, WR Brayden Berezowitz, QB Danny Clark, WR Allen Dailey Jr., OL Sebastien Dolcine, OL Austin Dotson, WR Akeem Hayes, QB Gunnar Hoak, OL Darian Kinnard, OT E.J. Price, RB Christopher Rodriguez Jr., TE/FB Drew Schlegel, WR Brett Slusher, WR Ahmad Wagner OT Naasir Watkins and QB Terry Wilson.
- Defense: S Tyrell Ajian, DB Jamari Brown, S Yusuf Corker, LB Jamin Davis, CB Stanley Garner, DL Davoan Hawkins, DL Marquan McCall, CB Michael Nesbitt, LB Chris Oats, LB DeAndre Square, LB Jordan Wright
- Special Teams: P Max Duffy

# THE STREAK IS BROKEN ...

On Sept. 8, Kentucky ended a 31-game drought against the Florida Gators.

- Was UK's first win in Gainesville since 1979 and first time UK has defeated a ranked UF team in Gainesville.
- Was UK's first win over a ranked Florida team since 1976, when UF was ranked No. 15.
- Moved the Cats to 2-0 for the second straight season and fourth time in the past five years.
- Won SEC opener for the second year in a row, first time that has been accomplished since 2006-07.
- Won SEC road opener for the second year in a row, first time that has been accomplished since 1983-84.
- Was Kentucky's first win over a ranked opponent since winning at No. 11 Louisville in 2016.
- Was UK's first win over a ranked SEC opponent since No. 25 Missouri in 2015.
- Was UK's first road win over a ranked SEC opponent since 1998 at No. 21 LSU.
- Was UK's largest margin of victory in a road win vs. a ranked SEC opponent (11 points) since October 15th, 1977 at LSU (20 points)
- The 16 points scored by Florida was the second-lowest total for the Gators in the series since 1986. The Gators scored 14 in 2015 in a 14-9 win in Lexington.
- Kentucky was the first school to rush for at least 300 yards against Florida since 2002 (Miami (FL), September 7, 2002).
- Benny Snell was the fourth SEC player since 2000 to rush for 175+ yards at Florida (Travis Stephens, Marcus Lattimore, Trent Richardson).
- Terry Wilson is the only player since 2000 to have at least 150 passing yards and 100 rushing yards in a single game against Florida.
- Game balls were awarded to offensive line coach John Schlarman, who is battling serious illness, and sophomore defensive end Josh Paschal, who is currently out of action while receiving treatment for a malignant melanoma on his foot.
- Kentucky earned Reveal Suits National Team of the Week as selected by the Football Writers Association of America.

# **OFFENSIVE PREVIEW**

8

KENTUCKY.

- "Balance" has been the hallmark of the Kentucky offense the last two seasons under Eddie Gran, UK assistant head coach for offense.
- The Wildcats have rushed for more than 2,000 yards and passed for more than 2,000 yards in each of the previous two campaigns, the first time in school history that UK has done so in

10	<b>O-</b> Y	'AR	DR	USH	ERS
	<u> </u>	_			

Player	2018	Career	'18 Opponent
Benny Snell Jr.	2	14	C. Michigan Florida
A.J. Rose	1	1	C. Michigan
Terry Wilson	1	1	Florida

# **100-YARD RECEIVERS**

Player	2018	Career	'18 Opponent
C.J. Conrad		1	

# INTERCEPTIONS

2018	Career
1	2
1	1
	8
	5
	3
	2
	1
	2018 1 1

# **TRACKING SACK LEADERS**

Player	2018	Career	
Josh Allen	2.0	16.5	
Phil Hoskins	1.0	1.0	
Marquan McCall	1.0	1.0	
Jordan Jones	0.5	6.5	
Tymere Dubose	0.5	0.5	
Josh Paschal		4.5	
T.J. Carter		3.0	
Boogie Watson		2.0	
Mike Edwards		1.5	
Chris Westry		1.5	
Kengera Daniel		1.0	
Lonnie Johnson		1.0	
Adrian Middleton		1.0	
Calvin Taylor Jr.		1.0	

DOUBLE-FIC	URE	TACKLERS
Player	2018	Career
Kash Daniel	2	2
Josh Allen	1	1
Mike Edwards		9
Jordan Jones		5
Darius West		2



# **2018 STAT LEADERS**

	PASSING
UK	COMP-ATT-INT-YDS-TD
Terry Wilson	41-59-3-392-2
,	
	RUSHING
UK	ATT-YDS-TD
Benny Snell Jr.	62-375-3
Terry Wilson	32-223-2
A.J. Rose	17-146-3
	RECEIVING
UK	REC-YDS-TD
Lynn Bowden Jr.	17-185-1
David Bouvier	5-91-2
	TACKLES
UK	TACKLES
Kash Daniel	25-1.5 TFL
Darius West	19.0-1 INT
Josh Allen	19.0-4.5 TFL-2 Sack-1 FF
Jordan Jones	16.0-1.5 TFL-1 Sack-4 PBU

# **STAT SUPERLATIVES**

Most Games Played (min. 30): Josh Allen (41), Derrick Baity (41), Mike Edwards (41), Sihiem King (41), Chris Westry (41), C.J. Conrad (39), Dorian Baker (35), Jordan Jones (33), Adrian Middleton (33)

Most Games Started (min. 20): Mike Edwards (34), Chris Westry (33), C.J. Conrad (33), Derrick Baity (32), Adrian Middleton (28), Dorian Baker (27), Jordan Jones (25), Josh Allen (24)

Consecutive Games Started (min. 12): Mike Edwards (34), Adrian Middleton (28), Josh Allen (17), Logan Stenberg (16), Benny Snell (16), Bunchy Stallings (14), Darius West (14)

Consecutive Games with a Tackle (min. 12): Mike Edwards (38), Jordan Jones (27), Darius West (18), Derrick Baity (17)

Consecutive Games with a Reception (min. 5): N/A

# WHERE ARE THE COACHES?

#### **SIDELINE**

Mark Stoops, Head Coach Eddie Gran, HC Offense/RBs Matt House, Defensive Coordinator, ILBs Vince Marrow, Tight Ends John Schlarman, Offensive Line Michael Smith, Wide Receivers Steve Clinkscale, Defensive Backs Derrick LeBlanc, Defensive Line Brad White, OLBs

#### PRESS BOX

Darin Hinshaw, Co-OC/Quarterbacks Dean Hood, DBs, Special Teams

# 2018 TEAM CAPTAINS

Six players were voted team captains by their peers on Friday, Aug. 31. They are Josh Allen, George Asafo-Adjei, C.J. Conrad, Kash Daniel, Mike Edwards and Benny Snell Jr. The four game captains for each game will be decided on a week-by-week basis. They are listed below.

0	. Josh Allen, George Asafo-Adjei, C.J. Conrad, Mike Edwards Josh Allen, Kash Daniel, Mike Edwards, Benny Snell
Murray State	George Asafo-Adjei, C.J. Conrad, Kash Daniel, Benny Snell
	TBD
Georgia	ТВD
	TBD
	TBD
Louisville	TBD

### back-to-back seasons.

- UK has a solid base for repeating that achievement for a third consecutive season in 2018. Five players return in the offensive line who have been full- or part-time starters during their careers. A deep set of running backs is led by Benny Snell, a two-time 1,000-yard rusher.
- There has been some re-tooling in the passing game following the departure of the starting quarterback and four senior receivers.

# Quarterbacks

- Quarterbacks coach Darin Hinshaw had a big challenge this season, as no quarterback on the roster had thrown a pass in a major-college game.
- Junior-college transfer Terry Wilson (sophomore eligibility) has started every game this season, completing 69.5 percent of his passes for 392 yards and two touchdowns. He's also dangerous as a runner with 223 yards and two TDs. Wilson, who redshirted as a freshman at Oregon, threw for 2,133 yards and 26 touchdowns last season in juco.
- Sophomore Gunnar Hoak saw his first UK action vs. Central Michigan, entering the game in the second quarter and directing a touchdown drive just before halftime, capped by his own 24-yard TD toss to David Bouvier. He also threw a touchdown pass in the win over Murray State.
- Redshirt freshman Danny Clark displayed a strong arm in practice last season and scored a twoyard rushing touchdown on his first career rushing attempt in the Murray State game. Another redshirt freshman, Walker Wood, missed most of last year with an injury, but has displayed a penchant for making plays with his arm and his legs throughout his career.
- The quarterbacks are replacing Stephen Johnson, a tenacious leader who posted a 14-10 record as the primary QB and led UK to two bowl games in the last two seasons.
- Terry Wilson is on pace to have 1,568 passing yards, 892 rushing yards, eight passing touchdowns, and eight rushing touchdowns this season. Only one quarterback in school history has had at least seven passing and rushing touchdowns in the same season (Derrick Ramsey, 1976). No quarterback in school history has had at least 1,000 passing yards and 500 rushing yards in the same season.

# Most Rushing Yards By Quarterback, Single Season, School History

- 909 Mike Fanuzzi (1974)
- 771 Derrick Ramsey (1976)
- 618 Derrick Ramsey (1977)

### Most Rushing Touchdowns By Quarterback, Single Season, School History

- 13 Derrick Ramsey (1977)
- 11 Mike Fanuzzi (1974)
- 10 Derrick Ramsey (1976)

# PART OF THE GRAN-D DESIGN

 Since taking over the Kentucky running game upon his arrival in 2016, Eddie Gran has fashioned the Cats into one of the more physical and prolific rushing attacks not only in the SEC, but in the country. The Cats averaged 234.2 rushing yards per game in 2016, Gran's first in Lexington and then 161.7 yards per game last season. Those numbers are significant in that only twice in the previous 20 seasons had a UK offense rushed for more than 162 yards per game (2015 and 2009) and not for more than 200 per game since 1993 (210.5).

- Gran has mentored the likes of Benny Snell Jr. and Stanley "Boom" Williams at Kentucky, Chris Thompson, Devonta Freeman and James Wilder Jr. (Florida State), Montario Hardesty (Tennessee), Carnell Williams, Ronnie Brown, Kenny Irons and Rudi Johnson (Auburn) and Deuce McAllister (Ole Miss). During his 23 seasons as a running backs coach he's spent 20 of those against top shelf competition in the SEC and Atlantic Coast Conference, making the numbers even more impressive.
- Some of the more compelling stats from Gran's 23 seasons at Ole Miss (1995-98), Auburn (1999-2008), Tennessee (2009), Florida State (2010-12), Cincinnati (2013-15) and Kentucky:
- 17 seasons averaging at least 150.0 rushing yards per game
- 10 seasons averaging at least 172.0 rushing yards per game
- 10 individual 1,000-yard rushers
- Eight seasons with a running back who scored at least 10 rushing touchdowns
- Three seasons averaging at least 200.0 rushing yards per game
- Only once has his running attack averaged less than 100.0 yards per game
- Only twice has his running attack averaged less than 125.0 yards per game

		EDDIE GRAN RUSH	HING HISTORY
SEASON	SCHOOL	TEAM RUSHING YDS/GM	1000-YARD RUSHER
2017	Kentucky	161.7	Benny Snell Jr. (1,333)
2016	Kentucky	234.2	Boom Williams (1,170); Benny Snell (1,1091)
2015	Cincinnati	177.8	
2014	Cincinnati	156.5	
2013	Cincinnati	168.5	
2012	Florida State	205.9	
2011	Florida State	149.5	
2010	Florida State	171.4	
2009	Tennessee	157.2	Montario Hardesty (1,345)
2008	Auburn	137.5	
2007	Auburn	156.9	
2006	Auburn	172.7	
2005	Auburn	194.1	Kenny Irons (1,293)
2004	Auburn	183.3	Carnell Williams (1,165)
2003	Auburn	184.6	Carnell Williams (1,307)
2002	Auburn	203.7	Ronnie Brown (1,008)
2001	Auburn	151.4	
2000	Auburn	163.3	Rudi Johnson (1,567)
1999	Auburn	68	
1998	Ole Miss	173.1	Deuce McAllister (1,161)
1997	Ole Miss	133.8	
1996	Ole Miss	102.2	
1995	Ole Miss	125.4	

### **Running Backs**

10

- The UK backfield is headlined by Benny Snell Jr., but goes much deeper than UK's All-SEC ballcarrier.
- Snell is averaging 125 yards per game, third in the SEC and 11th in the nation.

KENTUCKY.

- Snell (125 yards) and sophomore A.J. Rose (104) each surpassed the century mark and scored two touchdowns vs. Central Michigan. It was a career-high performance for Rose, who scored from 55 yards away on his first carry of the season. Rose has run for 146 yards this season with three touchdowns and is averaging 8.6 yards per carry.
- Snell (175) and QB Terry Wilson (105) each surpassed the century mark at Florida, giving UK back -to-back games with 100-yard rushers for the first time since 1979.
- Snell is the first player in school history to rush for 1,000 yards in consecutive seasons. He is already fifth in school history with 2,799 career yards and owns the school record for rushing TDs with 35. He is only two TDs away from Randall Cobb's career record of 37 total touchdowns.
- Senior Sihiem King is a more-than-capable backup, with 630 yards, four touchdowns and a 5.6yard average during his career. He has the speed to go the distance from anywhere on the field.
- Coaches also are eager to get extended looks at a pair of freshman signees, Chris Rodriguez and Kavosiey Smoke. Rodriguez made his debut against Murray State and showed burst and vision in two carries for 43 yards, including a 27-yard long.

2018 FOOTBALL GAME NOTES

ŦŁ

# **CATS SCRATCHES**

RS FRESH. • DT • ABULE ABADI-FITZGERALD

- Born in Yenagoa, Nigeria
- Moved to United States at age 12

# SENIOR • OL • GEORGE ASAFO-ADJEI

- Nickname is "Big George"
- Speaks English and Ghanaian

#### SENIOR • LB • JOSH ALLEN

• Played first three years of high school in Alabama before moving back to his hometown in N.J. his senior season

• First-team all-state wide receiver for Abbeville (Ala.) High School as a junior

Moved to LB his senior year of high school
 Was just a two-star prospect at Montclair
 High School with the only offers coming from
 Monmouth and Hawaii

• Increased his size and body weight from 220 when he arrived on campus to 260

Has a fraternal twin brother, Isaiah

Josh's sister, Myisha Hines-Allen, played collegiate basketball at Louisville and currently is a forward for the WNBA's Washington Mystics
He and the "other" Josh Allen (Wyoming QB) have become friends through social media ... there is a third Josh Allen who plays at Miami Ohio

#### FRESHMAN • TE • BRENDEN BATES

 Parents, Doug and Kelly, and brother, Doug, all played/play Division I-A sports

 Grandfather is former UK Basketball player Gene Neff

#### SENIOR • TE • C.J. CONRAD

• Comes from a family of athletes

 Brother, Austin, is currently a redshirt freshman defensive end at Ohio

• There will be at least one parent at each of their games during the season

- Sister, Mackenzie, played collegiate softball at Akron and Coastal Carolina
- Both parents (Lois and Mike) played collegiate basketball at Tiffin University

 Grew up working on his grandfather's dairy farm, helping milk over 600 Holstein cows during the summers

#### JUNIOR • LB • KASH DANIEL

• Father, Scott, was a former professional bass fisherman

#### SOPHOMORE • P • MAX DUFFY

• Currently 25 years old, the oldest player on the team ... Turns 26 in April

 Second straight punter from Australia, following Matt Panton

Has never played collegiate football

#### SENIOR • S • MIKE EDWARDS

• Wears a pink mouthpiece in memory of his aunt, Angie Evans, who passed away from breast cancer in 2013

 Wears No. 7 because he's a huge John Elway and Denver Broncos fan

 Nickname is the "Badger" because he is a fan of Tyrann Mathieu and has a blonde-dyed mohawk

continued on next page

1,279

1.254

1.224

1,219

1,210

1.200

1.111

1,061

1.028

# CATS SCRATCHES CONTINUED

#### FRESHMAN • OL • KENNETH HORSEY

- Had open-heart surgery in April of 2018
- Competed in martial arts for 14 years

# SOPHOMORE • C • DRAKE JACKSON

 Family owns and operates a popular barbeque business in Kentucky

# FRESHMAN • RB • CHRIS RODRIGUEZ JR.

 Does not turn 18 until September and is the youngest player on the team

#### SOPHOMORE • RB • A.J. ROSE

 Earned an Eagle Scout, the highest achievement or rank attainable in the Boy Scouting program of the Boy Scouts of America Only four percent of Boy Scouts are grant-

ed this rank after a lengthy review process

#### JUNIOR • RB • BENNY SNELL JR.

• Snell family has a legacy of running backs His dad, Ben Snell Sr., starred as a running back at Ohio Northern and was drafted by the Baltimore Ravens then played in NFL Europe and the XFL

 His great uncle, Matt Snell, was a running back for the New York Jets from 1964-72 Matt Snell rushed for 121 yards and a touchdown in the Jets' stunning 16-7 upset of

the Baltimore Colts in Super Bowl III

# JUNIOR • OT • LANDON YOUNG

· Runner-up in both shotput and discus at 2013 USATF National Junior Olympics Track and Field Championships

Won the 2016 state wrestling title

Is teaching himself how to play the banjo

# **ON THE WATCH LISTS**

#### Josh Allen

- Bednarik Award **Butkus Award**
- Reese's Senior Bowl .

Derrick Baity
Reese's Senior Bowl

# Lynn Bowden Jr.

Paul Hornung Award

#### C.J. Conrad

- 2018 Allstate AFCA Good Works Team
- Mackey Award Wuerffel Trophy
- Reese's Senior Bowl

Max Duffy • Ray Guy Award

#### Mike Edwards

- Bednarik Award
- Thorpe Award Bronko Nagurski Trophy
- Reese's Senior Bowl
- Lonnie Johnson Jr.

# **Reese's Senior Bowl**

#### Jordan Jones Reese's Senior Bowl

# Benny Snell Jr.

- Doak Walker Award
- Maxwell Award
- Walter Camp Player of the Year 2018 CFPA National Performer of the Year





### **Tight Ends**

- Kentucky returns a mixture of talent at the tight end spot in 2018, highlighted by All-SEC tight end C.J. Conrad. The 6-5, 252-pound senior returns in full force after suffering a season-ending foot injury vs. Georgia on Nov. 18. The valuable run blocker and pass catcher was second on the team in receiving yards with 16 catches and four TDs prior to his injury. He has now totaled 58 receptions for 733 yards and nine TDs in his three-year career.
- Conrad is joined by junior Justin Rigg (6-6, 257), who saw action in all 13 games last season in a backup role. Despite battling nagging injuries throughout his career, Rigg has shown he has the size and speed to compete at this position. Newcomers Brenden Bates (6-4, 240, Fr.-HS) and Keaton Upshaw (6-5, 234, Fr.-HS) add to the tight end talent pool in 2018.

# Wide Receivers

- The Kentucky wide receivers are somewhat younger this season after the departure of four key contributors, but a pair of veterans and several gifted youngsters give UK the ability to have a capable receiving corps.
- It was bad news at the time, of course, but senior Dorian Baker's season-ending injury in August, 2017, has enabled him to return for a fifth year. Baker has caught 93 passes for 1,061 yards and six touchdowns during his career.
- Junior Tavin Richardson played his best ball at the end of last season with 11 of his 27 catches coming in the last three games. Appropriately, he had his career-best showing in the Franklin American Mortgage Music City Bowl, with five catches for 88 yards.
- A set of sophomores, Josh Ali, Lynn Bowden Jr., Isaiah Epps, Zy'Aire Hughes and Clevan Thomas

H.

**KENTUCKY** 

11

Jr., all have seen game action. Bowden saw the most action last season, catching 17 balls for 210 yards. Four freshman signees could work their way into playing time. The "X" factor is Ahmad Wagner, a 6-5 transfer who played three years of basketball at the University of Iowa before deciding to return to football, where he displayed eye-popping ability in high school.

- Bowden posted career highs in both receptions (8) and yards (89) in the win over Murray State and is UK's leading receiver this season with 17 catches.
- Hughes scored a 49-yard touchdown on his first career offensive touch, ironically not being credited with a catch on the play after Benny Snell Jr. took the direct snap, passed to quarterback Terry Wilson, who latereled to Hughes.
- Freshman Allen Dailey Jr. (2 catches, 38 yards) scored his first career touchdown on an impressive 23-yard run and catch vs. Murray State.
- Freshman Akeem Hayes made his debut and recorded his first career catch vs. Murray State.

# **Offensive Line**

- Offensive line coach John Schlarman enters his sixth season at Kentucky and once again his line is ready and able as they combine for 46 career starts among them, including 45 from 2017. The line boasts four returning starters who helped Benny Snell Jr., become the first player in school history with 1,000 rushing yards in back-to-back seasons.
- Sophomore Drake Jackson, out of Woodford County High School, took over the center position midway in the 2017 season and has been a fixture ever since. Backing him is junior Mason Wolfe.
- Stallings is a two-year starter in the offensive line, is currently stationed at right guard. He was named SEC Offensive Lineman of the Week after the win at Florida. Behind him is redshirt freshman Austin Dotson.
- Senior George Asafo-Adjei (6-5, 315) has seven consecutive starts at right tackle. Behind him is true freshman Darian Kinnard (6-5, 357).
- The Wildcats got a bad break during August practice when junior Landon Young, a returning starter at left tackle, sustained a knee injury and is out for the season. Redshirt freshman Naasir Watkins and sophomore E.J. Price are sharing the position. It is Price's first action at UK after sitting out a year via transfer from Southern California.
- Junior Logan Stenberg (6-6, 320) was a staple at left guard in all 13 games last season, while sophomore Luke Fortner (6-6, 293) provides depth in the rotation.

**KENTUCKY** 

12

### **SPECIAL TEAMS PREVIEW**

- Special teams coordinator Dean Hood brings a wealth of knowledge to the program as he is in his 31st year of college coaching.
- Senior kicker Miles Butler made his first two field goal attempts of the season vs. Murray State. He is succeeding four-year starter Austin MacGinnis (2014-17), UK's all-time scoring leader with 359 points.
- True freshman Chance Poore as shown a long-distance leg and could be called upon for long field goals. He was the No. 1 punter/ kicker in the 2018 class by ProKicker.com.
- For the second-consecutive season, UK has an Australian transplant handling the punting duties. Max Duffy as done very well, averaging 45.7 yards this season on nine punts with five punts inside the 20-yard line. He arrived in the United States as an early enrollee in January and used the off-season to learn American football rules, how to say "ya'll" and how to put on his pads correctly. Another Aussie, Matt Panton, was UK's punter in 2017. Duffy is currently on the watch list for the Ray Guy Award given annually to the nation's top punter.
- Hood's special teams blocked three kicks in 2017, two of which were crucial plays in Wildcat wins. UK special teams did not allow any blocked kicks nor allow a punt or kickoff return for a touchdown.
- Junior Grant McKinniss, the starting punter in 2016, is handling the kickoff duties this season.
- Senior Tristan Yeomans returns to handle the long snapping for punts, while junior Blake Best is the snapper for field goals and PATs.
- The kickoff return specialist, Lynn Bowden Jr., set UK records last season for most kickoff returns in a season (37), game (7 vs. Louisville) and most kickoff yards in a season (869). His 869 kickoff return yards ranked eighth most in SEC history. He is averaging 19.3 yards per return this season.
- Senior David Bouvier has been handling punt returns and is averaging 8.6 per return.

### **DEFENSIVE PREVIEW**

 The Kentucky defense will be one of the most experienced in the Southeastern Conference and the nation this season, with depth and size at each level of the unit. Seniors Josh Allen, Derrick Baity Jr., Mike Edwards, Jordan Jones, Adrian Middleton, Darius West and Chris Westry all have extensive resumes of quality play and give UK a chance to continue building on last season's successes.

# Linebackers

Ŧ

• First-year outside linebackers coach Brad White inherited one of the nation's top pass rushers, Josh Allen, when he came on board in the spring.


- Rush end/linebacker Josh Allen has been a force on the outside, improving his numbers each season even as he sees more and more attention from opponents. The senior could have left for the NFL Draft but decided to come back for his final year, giving the Cats one of scariest pass rushers in the country. Allen has begun his senior year with a bang, totaling 19 tackles, 4.5 for loss, two sacks, and he caused a fumble that UK returned for a touchdown to clinch the win over Florida.
- Weakside linebacker Jordan Jones has 16 tackles, including 1.5 for loss, and had four pass breakups vs. Murray State. He missed four games last season due to injury but is looking to return to his 2016 form when he totaled 109 tackles and earned All-SEC honors.
- Sophomore Jamar "Boogie" Watson started the opener at strongside linebacker and had a career-high six tackles, along with a pass breakup.
- Junior middle linebacker Kash Daniel is the successor to the graduated Courtney Love after a two-year apprenticeship. Daniel leads the team and is third in the SEC in tackles with 25 stops.
- Senior Kengera Daniel has shown the versatility to play both defensive end and outside linebacker but is slated to be mostly used as a linebacker in 2018. He logged his first career sack vs. Eastern Michigan last season and has 11 career tackles.
- Redshirt freshmen who could make an impact include Chris Whittaker and Jordan Wright outside, and Jamin Davis and Alex King inside. Also, keep an eye on true freshman inside linebackers Chris Oats and DeAndre Square.
- Davis recorded his first career interception in the Murray State game.

### Secondary

2017 Starters Returning/Lost: 4/0 2017 Letterwinners Returning/Lost: 9/2

- Coach Steve Clinkscale is in his third season as the secondary coach and is joined by Dean Hood, who is sliding from linebackers to work with the defensive backs. The pair has nine experienced players to utilize, which gives UK one of the deepest units in the SEC at cornerback and safety.
- Senior safety Mike Edwards has earned a reputation as one of the league's top defensive backs, proving strong in run support while being an adept pass defender. He totaled 197 tackles the past two seasons (100 in 2016, 97 in 2017) with 9.5 tackles for loss and 8 career interceptions, including a team-high four last season. Edwards flirted with declaring for the NFL Draft a year early but returned and will be a stabilizing force on the back end of the defense.





JOSH ALLEN

KENTUCKY CAREER OUARTERBACK SACKS

56

19

17.5

16.5

23.5

Oliver Barnett (1986-89)

Alvin "Bud" Dupree (2011-14)

Dennis Johnson (1998-2001)

Jeremy Jarmon (2006-08)

Josh Allen (2015-Present)



### Most Career INTs Among Active SEC Players

- 8 Mike Edwards, Kentucky
- 8 Mark McLaurin, Mississippi State
- 8 Greedy Williams, LSU

# Most Career Passes Defended Among Active SEC Players

- 26 Mike Edwards, Kentucky
- 25 Derrick Baity, Kentucky
- Senior Darius West is second on the team in tackles with 19 and he grabbed an interception at Florida. He returned in full form last season after suffering a season-ending knee injury during fall camp of 2016. West ranked third on the team in total tackles with 86 and had a knack for producing turnovers and big plays in important moments. He twice had doubledigit tackles, caused two fumbles and picked off a pass.
- Sophomore Davonte Robinson is a backup safety. He has five tackles this season and, on the final play of the game, returned a fumble

30 yards for a touchdown at Florida.

- Seniors Derrick Baity Jr. and Chris Westry are back together for a final season as two of the most experienced players in the SEC. The two have played in 80 combined games with 64 starts and snatched eight interceptions. Both players have more than 100 career tackles and at least 13 pass breakups. Baity was named SEC co-Defensive Player of the Week after having a hand in three turnovers in the second half of the Cats' 23-13 road win at South Carolina last season.
- Junior Jordan Griffin has been a luxury for the Cats the past two seasons, a player capable of starting who gave the defense three legitimate SEC cornerbacks against offenses increasingly deploying more receivers. Griffin picked off his first pass in a win over Vanderbilt and made 22 tackles in 13 games last season.
- Junior college transfer Lonnie Johnson Jr. showed big-time playmaking ability at cornerback in his first season at UK with 41 total tackles, 3.0 tackles for loss, 1.0 sack and

# 2018 GAME NOTES



five pass breakups. He also blocked an extra point against Eastern Kentucky and started the final five games of the season. With a year of experience he is considered an important piece of the defensive puzzle in 2018.

- The Wildcats have a great deal of talented youth in the defensive backfield, including sophomore Cedrick Dort Jr. and redshirt freshmen Tyrell Ajian and Yusuf Corker. Ajian and Corker made their career debuts vs. Central Michigan in the 2018 opener. Dort has has been hampered with injury.
- Freshmen Stanley Garner and Jamari Brown each made their debut vs. Murray State.

# **Defensive Line**

- In his second season on the UK staff defensive line, coach Derrick LeBlanc likes what he sees this season. Despite not having a senior starter in 2017 the Cats held six opponents to less than 100 yards rushing, the first time a UK defense had done that since 1949.
- UK has played eight down linemen so far this season, the best depth the Wildcats have had on the front line in many years.
- Senior Adrian Middleton is in his third season as the starting defensive tackle. He has 70 tackles, including 9.5 for loss, during his career.
- Junior T.J. Carter really came on the second half of the 2017 season with three tackles for loss and three sacks over the final five games of the regular season. The defensive end started 12 games and recorded 18.0 tackles to go along with the tackles for loss and sacks. He also had two quarterback hurries and a pass breakup.
- UK was hit with heartbreaking news in fall camp when sophomore defensive end Josh Paschal was diagnosed with melanoma in his right foot. Paschal is undergoing treatment and his return is uncertain. Last season, he showed flashes of brilliance with 4.5 tackles for loss and 3.5 sacks and had bulked up to 278 pounds in the offseason. He had a critical blocked punt in the win over Eastern Michigan and was named SEC Special Teams Player of the Week.
- The towering presence on the UK defensive line is Calvin Taylor Jr., who stands 6-foot-9. The junior earned his first start against Northwestern in the Music City Bowl and finished the 2017 season with 22 tackles, 1.0 tackle for loss and 1.0 sack.
- Senior Tymere Dubose is part of the Youngstown-Lexington pipeline and should see significant time at tackle this season. In 23 career games he has 16 tackles and 2.5 tackles for loss and a sack.
- Sophomore nose guard Quinton Bohanna opened some eyes in 2017 as a true freshman, stepping in and playing very well without having any collegiate experience. The

**KENTUCKY** 

13

340-pounder started the final five games of the season and was credited with 14 tackles on the year.

• Junior Phil Hoskins and sophomore Kordell Looney showed flashes in 2017 and will provide much-needed depth on the interior of the line. Hoskins recorded his first career sack in the win over Florida.

# LIVING ON THE EDGE

- Kentucky pass rushing aficionado Josh Allen has taken up residence in opposing quarterbacks' minds for several years but now has a young protege who is looking to be the Cats' next great edge rusher.
- Allen has 16.5 sacks and 23.0 tackles for loss in 41 career games. He also has forced seven fumbles, picked off a pass and registered 11 quarterback hurries.

# Most Career Sacks Among All Active FBS Players

- 28.5 Jaylon Ferguson, Louisiana Tech
- 24 Oshane Ximines, Old Dominion
- 20.5 Clelin Ferrell, Clemson
- 18 Sutton Smith, Northern Illinois
- 17.5 Nick Bosa, Ohio State
- 17.5 Brian Burns, Florida State
- 17.5 Porter Gustin, USC
- 16.5 Josh Allen, Kentucky
- Josh Paschal, from Olney, Maryland, was promoted to full "Blitz Bro" status after a strong freshman campaign. Paschal finished with 17 tackles, 4.5 tackles for loss this season, including 3.5 sacks, and blocked a punt. He is currently out due to a melanoma in his foot.

#### **BENNY IN THE RECORD BOOKS**

Throughout his career, Benny Snell Jr. has continued to etch his name into the Kentucky record books. Here's a snapshot of his records in each of his three seasons:

#### FRESHMAN:

14

- In 2016, earned All-SEC Freshman honors after rushing a team-high 186 times for 1,091 yards and 13 touchdowns, averaging 5.9 yards per carry
- The 1,091 rushing yards is a school record for most rushing yards by a freshman, besting Moe Williams who had 928 rushing yards as a freshman in 1993
- Had 13 rushing touchdowns, breaking Randall Cobb (2008)'s record for most rushing TDs by a UK freshman (7) and most total touchdowns (9)
- Had the most rushing TDs in a single season (13) since Artose Pinner had 13 in 2002
- With 152 yards against Austin Peay, he eclipsed 100 yards on the ground for the fifth time, setting the school's freshman record for most 100-yard rushing games in a season
- First UK player with a rushing touchdown in three consecutive games since Derrick Locke in 2010 and first freshman with a rushing

**KENTUCKY** 

ŦŁ



	BENNY SNELL JR	
	HAP	
(EN	TUCKY CAREER RUSHING LE	ADERS
(EN		ADERS 3.835
	TUCKY CAREER RUSHING LE Sonny Collins (1972-75) Moe Williams (1993-95)	
1.	Sonny Collins (1972-75)	3.835
1. 2.	Sonny Collins (1972-75) Mae Williams (1993-95)	3.835 3,333
1. 2. 3.	Sonny Collins (1972-75) Moe Williams (1993-95) Rafael Little (2004-07)	3.835 3,333 2,996
1. 2. 3. 4.	Sonny Callins (1972-75) Mae Williams (1993-95) Rafael Little (2004-07) Mark Higgs (1984-87)	3.835 3.333 2.996 2.892
1. 2. 3. 4. 5.	Sonny Collins (1972-75) Mae Williams (1993-95) Rafael Little (2004-07) Mark Higgs (1984-87) Benny Snell Jr. (2016-Present)	3.835 3,333 2,996 2.892 2,799

Artose Pinner (1999-2002)


Marc Logan (1983-86)

2.105

1.769

9







touchdown in three consecutive games since Randall Cobb in 2008

- First freshman in school history to have 100 rushing yards and a rushing touchdown in three consecutive games
- His career-high 192 yards rushing vs. Mizzou set a school record for most rushing yards by a freshman in a single game ... Previous high was Derick Logan's 186 yards against Mississippi State on Nov. 9, 1996
- The 192 rushing yards tied for the ninth most in a single game in school history and the most since Rafael Little rushed for 198 yards vs. Vanderbilt on Nov. 12, 2005
- His 38 carries vs. Mizzou were the most since Derick Logan had 41 attempts vs. Mississippi State in 1996
- His five rushing TDs in the first four games of 2016 were the most by a UK player in his first four games of his freshman season in school history
- Had one of the best rushing touchdownto-carry ratios by any Kentucky player since rushing TDs were tracked at UK beginning in 1949 (min. 100 career carries)
- Finished ninth in the SEC in total rushing yards per game (83.9)

#### **SOPHOMORE:**


- In 2017, earned All-SEC First Team honors after totaling 1,333 total rushing yards and 19 TDs
- Set the UK career record for rushing TDs (32)
- Became the first player in school history to rush for 1,000 yards in consecutive seasons
- Set the school record for most rushing yards by a sophomore
- Became just the third player in SEC history to have at least 1,000 rushing yards and at least 13 rushing touchdowns in both his freshman and sophomore seasons, joining Herschel Walker (Georgia, 1980-1981) and Knowshon Moreno (Georgia, 2007-2008)
- Set school record for most total touchdowns in a season in 2017 (19), most rushing touchdowns in a season (19) and most points in a season (116)
- Had seven 100-yard games (tied for second in school history)
- Finished third in the SEC in total rushing yards and rushing yards per game (102.5)

# JUNIOR (Career charts on page 31):

- Currently ranks second in the SEC in rushing and 11th natioanlly in total rushing yards with 375
- Ranks fifth on UK's career rushing list with 2,799 yards
- Only the fifth player in SEC history to reach 2,400 career yards prior to his junior season
- Just the ninth player in school history to reach 2,000 in his career
- School record for career rushing touchdowns is now 35

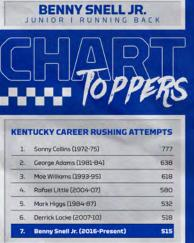


# **BENNY SNELL JR.** LUNIOR I RUNNING KENTUCKY CAREER TOUCHDOWNS SCORED Randall Cobb (2008-10) ny Snell Jr. (2016-Present) 35 Rer Craig Yeast (1995-98) 35 27 Moe Williams (1993-95) 27 George Adams (1981-84) Rodger Bird (1963-65) Derrick Locke (2007-10) 27



H.





**KENTUCKY** 



- Second on UK's career list for total TDs scored (35), behind Randall Cobb's 37
- Ranks seventh on UK's career scoring list with 212 points
- Ranks seventh on UK's career rushing attempts list with 510
- Has 14 100-yard games in his career which ranks second in school history ... Two already this season
- Kentucky is 11-3 when Snell rushes for at least 100 yards

# Most Career Rushing TDs Among All Active FBS

#### Players

- 51 Devin Singletary, Florida Atlantic
- 47 Myles Gaskin, Washington
- 37 Nick Fitzgerald, Mississippi State
- 35 Benny Snell, Kentucky

# Most Career Rushing Yards Among Active FBS Juniors

# 3151

- Devin Singletary, Florida Atlantic 2886 Justice Hill, Oklahoma State
- 2799 Benny Snell, Kentucky

# Most Career Rushing Touchdowns Among All **Active FBS Players**

- Devin Singletary, Florida Atlantic 51
- 47 Myles Gaskin, Washington
- 37 Nick Fitzgerald, Mississippi State
- 35 Benny Snell, Kentucky

#### Most Career Points Per Game Among All Active **FBS Non-Kickers**

- 10.8 Devin Singletary, Florida Atlantic
- 9.6 Zach Abey, Navy
- 7.3 Benny Snell, Kentucky

# **BENNY THE BULLDOZER**

- Benny Snell Jr., has earned a reputation as one of the nation's fiercest runners, flashing the speed to take it the house but also an ability and willingness to run through defenders for the touch yardage that moves the chains. The proof is in the YAC (yards after contact):
- Snell accumulated 897 rushing yards after contact in his his first two seasons, which includes yardage lost on negative rush plays.
- The total ranked eighth nationally in 2017 according to Pro Football Focus.
- Snell leads all returning SEC running backs with 44 missed tackles forced on his rushing attempts. 14 more than Alabama's Damien Harris and Mississippi State's Aeris Williams.

# QUICKEST TO 3,000

• Benny Snell Jr., has 2,799 career rushing yards through 27 career games with at least one rushing attempt. He's on pace to be the quickest player in school history to reach 3,000 career rushing yards. Moe Williams reached 3,000 career rushing yards in his 32nd game with a rushing attempt and Sonny

KENTUCKY

Collins reached 3,000 career rushing yards in his 33rd game with a rushing attempt.

• If Benny has at least 201 rushing yards within his next three games with a rushing attempt he would be the fifth SEC player since 2000 to reach 3,000 career rushing yards within their first 30 career games with a rushing attempt.

# Fewest Career Games With A Rushing Attempt To Reach 3,000 Career Rushing Yards, SEC Players (Since 2000)

- 1. 26 Leonard Fournette, LSU (2014-2016)
- 2. 27 Darren McFadden, Arkansas (2005-2007)
- 3. 29 Nick Chubb, Georgia (2014-2016)
- 4. 29 Todd Gurley, Georgia (2012-2014)

# CONRAD AMONG TOP UK TIGHT ENDS

Senior tight end C.J. Conrad has proven to be one of the most dangerous players at his position in the country and continues to move up the UK career charts in his final season.

# Career Receptions-to-TD Radio

- Aaron Boone (2001-02) 3.69:1 1.
- 2. Howard Schnellenberger (1952-55) 4:1
- 3. Steve Meilinger (1951-53) 4.41:1 4.73:1
- 4. Al Bruno (1948-50)
- 5. Stevie Johnson (2006-07) 5.14:1
- 6. Lance Mickelson (1997-98) 5.33:1 C.J. Conrad (2015-present) 6.44:1

# Most Career Receiving TD's by Tight End

- 1. James Whalen (1997-99) 13 11
- 2. Jacob Tamme (2004-07) 3. C.J. Conrad (2015-present)
- Derek Smith (1999-2001)
- Most Career Receiving Yards by Tight End

9

9

1,224

793

735

733

- Jacob Tamme (2004-07) 1.417 1. 1,324
- 2. James Whalen (1997-99)
- 3. Derek Smith (1999-2001)
- 4. Jim Campbell (1978-81)
- 5. Mark Wheeler (1983-86)
- 6. C.J. Conrad (2015-present)

# COMEBACK CATS

- The Cats' never-say-die attitude and dedication to mental toughness has shined in recent seasons, including the 2018 season opener vs. Central Michigan when they erased a 17-7 deficit on the way to a 35-20 victory. Since 2014. UK has more wins than any SEC program when trailing by at least 10 points at some point during the game.
  - 8 KENTUCKY
  - 7 Tennessee
  - 5 South Carolina, Vanderbilt

# **DOUBLE DIPPING**

Ŧ

• Heading into the 2018 season there are only seven schools in FBS/Division I that maintain at least two straight seasons of playing in a bowl game and the basketball program earning a bid to the NCAA men's basketball tournament. Kentucky has done so in consecutive years after making the TaxSlayer Bowl and Franklin American Mortgage Music City Bowl:

- West Virginia 4
- Miami (Fla.) 3
- Michigan 3
- **KENTUCKY 2**
- Florida State 2 Kansas State - 2
- Virginia Tech 2

# **SNAP TO IT**

- · Kentucky entered the season without any quarterback on its roster having ever stepped on the playing field during a game, as none of the Cats' top four projected quarterbacks have taken an FBS snap. Furthermore, this as the first time since 2000 that the Cats open a season without a quarterback having thrown a single pass.
- The Cats are one of the few programs in the country in that position this season, with Minnesota and Nebraska also opening the year without any experience. For Kentucky, returnees Danny Clark, Gunnar Hoak and Walker Wood all watched the 2017 season, while signee Terry Wilson came from junior college after a redshirt season at Oregon. Nebraska will have a transfer with FBS experience on its roster but he is sitting out as a transfer, while Minnesota has only freshmen and redshirt freshmen.

# **START ME UP**

 Although Kentucky had to replace quarterback Stephen Johnson, linebacker Courtney Love and kicker Austin MacGinnis, amongst others, the Cats still rank among the leaders in most starters returning for the 2018 season. The Cats are tied for 11th in overall starters back, ninth in positional starters, second in defensive starters and 14th in offensive starters:

# **Overall (including specialists: PK, P, LS)**

- Baylor: 22 (9 offense, 9 defense, 4 specialists [2 snappers])
- Michigan State: 22 (10 offense, 9 defense, 3 specialists)

Florida: 20 (10 offense, 9 defense, 1 specialist)

- Michigan: 20 (8 offense, 9 defense, 3 specialists) UAB: 20 (10 offense, 7 defense, 3 specialists)
- Utah State: 20 (9 offense, 9 defense, 2 specialists)

Arizona: 19 (7 offense, 9 defense, 3 specialists) Ball State: 19 (9 offense, 7 defense, 3 specialists) Kansas: 19 (8 offense, 9 defense, 2 specialists)

- North Texas: 19 (9 offense, 8 defense, 2 specialists)
- Boise State: 18 (6 offense, 10 defense, 2 specialists)



KENTUCKY: 18 (7 OFFENSE, 9 DEFENSE, 2 SPECIALISTS)

Mississippi State: 18 (9 offense, 8 defense, 1 specialist)

#### Position Starters (Offense and Defense):

Florida: 19 (10 offense, 9 defense) Michigan State: 19 (10 offense, 9 defense) Utah State: 18 (9 offense, 9 defense) Kansas: 17 (8 offense, 9 defense) Michigan: 17 (8 offense, 9 defense) Mississippi State: 17 (9 offense, 8 defense) North Texas: 17 (9 offense, 8 defense) UAB: 17 (10 offense, 7 defense) Arizona: 16 (7 offense, 9 defense) Boise State: 16 (6 offense, 10 defense) Ball State: 16 (9 offense, 7 defense) **KENTUCKY: 16 (7 OFFENSE, 9 DEFENSE)** 

#### Offense

Florida: 10 Michigan State: 10 UAB: 10 Ball State: 9 Baylor: 9 Northern Illinois: 9 Mississippi State: 9 Missouri: 9 North Texas: 9 Old Dominion: 9 Purdue: 9 Utah State: 9 Wisconsin: 9 Fresno State: 8 Kansas: 8 **KENTUCKY: 8** Maryland: 8 Michigan: 8 South Carolina: 8 Syracuse: 8 Wake Forest: 8

#### Defense

Boise State: 10 Akron: 9 Arizona: 9 Baylor: 9 Boston College: 9 Florida: 9 Kansas: 9 **KENTUCKY: 9** Michigan: 9 Michigan State: 9 Utah State: 9

# **BRING THE WHOLE CREW**

- The UK defense will have arguably its most experienced and deepest unit yet since coach Mark Stoops took over, returning 14 of its top 19 tackles from 2017, including five of the top six. Led by senior safeties Mike Edwards and Darius West, the returning Cats totaled 573 tackles, 40.5 tackles for loss and 19.5 sacks a year ago. Edwards (97.0/4.0/1.0) and West (86.0/4.0 TFL) give the defense consistent playmaking and a presence at the back end of the unit.
- In addition to those two, All-SEC linebacker Josh Allen opted against entering the

# **CATS IN THE PROS**

A total of nine former Kentucky Wildcats are currently on National Football League rosters, with two additional players in the CFL. Here is the list, along with their years at UK:

Arizona Cardinals #98 Corey Peters, DT (2006-09)

<u>Baltimore Ravens</u> #90 Za'Darius Smith, OLB (2013-14)

<u>Chicago Bears</u> #59 Danny Trevathan, LB (2008-11)

<u>Green Bay Packers</u> #18 Randall Cobb, WR (2008-10)

<u>New Orleans Saints</u> #75 Larry Warford, G (2009-12)

New York Jets #54 Avery Williamson, LB (2010-13)

Pittsburgh Steelers #48 Bud Dupree, OLB (2011-14) #41 Farrington Huguenin, LB (2012-15)

Tennessee Titans #59 Wesley Woodyard, LB (2004-07)



# CATS IN THE CFL

Cory "C.J." Johnson, DT (2014-15) Winnipeg Blue Bombers

Micah Johnson, LB (2006-09) Calgary Stampeders

National Football League Draft early and is back, bringing his 65 total tackles, 9.5 tackles for loss and 7.0 sacks with him. Add senior linebacker Jordan Jones (64 tackles, 7.5 TFL, 2.0 sacks) and you've got an intimidating linebacker corps.

- Returnees who started at least one game in 2017 (total tackles):
  - S Mike Edwards (97) S Darius West (86) LB Josh Allen (65) LB Jordan Jones (64) CB Derrick Baity Jr. (49) CB/S Lonnie Johnson Jr. (41) CB Chris Westry (34) DL Adrian Middleton (25) DL Calvin Taylor (22) CB Jordan Griffin (22) DB Davonte Robinson (19) DL T.J. Carter (18) LB Josh Paschal (17) DL Quinton Bohanna (14)

# **EARNED NOT GIVEN**

A trio of Wildcats earned the ultimate sign of respect from the coaching staff, being rewarded with full scholarships after arriving in Lexington as walk-ons. Senior wide receiver David Bouvier, senior kicker Miles Butler and junior running back Zach Johnson all were placed on scholarship in a team meeting during training camp, sending teammates into a frenzy of happiness.

- Bouvier (Lexington, Ky.) is a local product who has shown an aptitude for special teams and caught a nine-yard pass in the 2016 TaxSlayerBowl. The 5-foot-9, 168-pounder is a three-time member of the SEC Academic Honor Roll and three-time Dean's List honoree. He caught a scoring pass in each of the Cats' first two games of 2018.
- Butler (Paducah, Ky.) has the most playing experience of the three, having handled punt duties during the Vanderbilt game last season, when he averaged 38.7 yards on three kicks, with all three punts being placed within the 20-yard line. In 2015, he made all four of his field goal attempts and 11 of 12 PATs. His career long field goal is 46 yards. The 5-foot-9, 165-pounder has been named to the Dean's List for seven semesters and earned SEC Academic Honor Roll for 2015-17.
- Johnson (Cincinnati, Ohio) is in his third season with the program after opting to walk on out of Colerain High School. The 5-foot-10, 185-pound back saw action in eight games last season on special teams and returned a pair of kickoffs for 35 yards.

#### HERE, THERE, EVERYWHERE

 While most college football programs recruit regionally, Kentucky has expanded its reach as far west as Colorado, east to New Jersey,

**KENTUCKY** 

17

north to Michigan and south to Florida. Furthermore, the Cats have a second punter/ kicker in as many years from Australia, tapping into the ranks of young men who have a history with Australian rules football.

 The Cats' geographic roster breaks down in 17 different states and Australia: Ohio (28), Kentucky (27), Florida (19), Georgia (11), Maryland (3), Oklahoma (3), Tennessee (3), Alabama (3), Louisiana (2), Michigan (2), Colorado (1), Indiana (1), Mississippi (1), New Jersey (1), North Carolina (1), Virginia (1), South Carolina (1) and Australia (1).

# WHAT'S IN A NAME?

- UK's uniform preparers have a little extra work to do this season and a little less space with which to do it. The Cats have 10 players whose names have "Jr." in it, two that are hyphenated and three that could stump even the top finishers in the National Spelling Bee.
- The 10 players who are a "Jr." include: Derrick Baity Jr., Lynn Bowden Jr., Allen Dailey Jr., Christopher Rodriguez Jr., Cedrick Dort Jr., Lonnie Johnson Jr., E.J. Price (Edward Junior), Benny Snell Jr., Calvin Taylor Jr., and Clevan Thomas Jr.
- The Cats also have Abule Abadi-Fitzgerald, who has 16 characters in his last name, as well as George Asafo-Adjei and three Berezowitz brothers (Brayden, Bryan and Zac).



#### **ROSE IS AN EAGLE**

- Junior RB A.J. Rose earned an Eagle Scout, the highest achievement or rank attainable in the Boy Scouting program of the Boy Scouts of America
- Only four percent of Boy Scouts are granted this rank after a lengthy review process
- Other Notable Eagle Scouts
- >> Neil Armstrong Astronaunt

>> Gerald R. Ford - first Eagle Scout to serve as President

KENTUCKY



# COUCH NAMED TO COLLEGE FOOTBALL HOF BALLOT

Former Kentucky quarterback Tim Couch has been named to the 2019 ballot for induction into the College Football Hall of Fame, the National Football Foundation (NFF) & College Hall of Fame announced. Couch is one of 76 players and six coaches from the Football Bowl Subdivision and 100 players and 32 coaches from the divisional ranks.

- A storied name of the Kentucky program, Couch, was the team's quarterback from 1996-98. After giving up his senior season of eligibility, he was drafted as the No. 1 pick by Cleveland in the 1999 NFL Draft. In 1998, the junior quarterback was named a first-team All-American and consensus Southeastern Conference Player of the Year. Couch completed 400 of 553 passes for 4,275 yards and 36 touchdowns and led the nation in pass completions while ranked second in completion percentage, passing yardage and touchdown passes, and fourth in total offense. After guiding the Wildcats to the Outback Bowl, UK's first New Year's Day bowl appearance in 47 years, Couch finished fourth in Heisman Trophy balloting. He was also a finalist for the Davey O'Brien National Quarterback Award as a junior and sophomore. His breakout sophomore campaign featured 363 of 547 passes completed for 3,884 yards and 37 touchdowns while leading the nation in pass attempts, completions, yardage, and completion percentage. Also during his sophomore year, Couch earned second-team All-SEC honors and finished ninth in Heisman voting. He played in seven games as a true freshman, with two starts. Career wise, Couch completed 795 passes on 1,184 attempts for 8,435 yards and 74 touchdowns. The legend ended his career with seven NCAA records, 14 SEC records, and 26 school records
- The announcement of the 2019 Class will be made Monday, Jan. 7, 2019, in Santa Clara, Calif. The city is serving as the host for the CFP National Championship, which will be played later that day at Levi's Stadium.

>> Peter McLoughlin - President of the Seattle Seahawks

- >> Steven Spielberg Filmmaker
- >> Sam Walton- Founder of Wal-Mart
- >> Reed Timmer Famous storm chaser

# CATS TIE/IMPROVE WIN TOTAL

UK is one of only two schools in the nation (New Mexico State is the other) that has tied or improved its win total in each of the last five seasons:

- 2012: two wins
- 2013: two wins (first season under Coach Mark Stoops)
- 2014: five wins
- 2015: five wins

Ŧ

- 2016: seven wins
- 2017: seven wins

#### CATS ON NATIONAL AWARD WATCH LISTS

- Six UK football players have earned a spot on a national award watch lists.
- They are: Josh Allen (Bednarik Award Watch List and Butkus Award Watch List); Lynn Bowden Jr. (Paul Hornung Award Watch List); C.J. Conrad (2018 Allstate AFCA Good Works Team, Mackey Award Watch List, Wuerffel Trophy Watch List); Mike Edwards (Bednarik Award Watch List); Mike Edwards (Bednarik Award Watch List); Thorpe Award Watch List, Bronko Nagurski Trophy Watch List; Benny Snell Jr. (Doak Walker Award Watch List, Maxwell Award Watch List, Walter Camp Player of the Year Watch List) and Max Duffy (Ray Guy Award).

# UK ADEPT AT HOLDING THIRD-QUARTER LEADS

• Kentucky has won 40 of its past 42 games when staked to a lead at the end of the third



quarter, dating back to a 2008 loss vs. South Carolina.

• UK is 23-2 in the Mark Stoops era when holding a third-quarter lead. The only losses were in 2016 vs. Georgia and 2017 vs. Florida. The Cats avenged the 2017 Florida defeat in 2018 by ending a 31-game losing streak to the Gators.

# ACADEMIC SUCCESS

- Kentucky currently has two players on its roster who have already earned their undergraduate degrees in David Bouvier and Adrian Middleton.
- Twelve Wildcats (George Asafo-Adjei, Dorian Baker, Blake Best, Miles Butler, C.J. Conrad, Tymere Dubose, Mike Edwards, Lonnie Johnson, Bunchy Stallings, Calvin Taylor, Darius West and Tristan Yeomans) are all expected to graduate in December with their undergraduate degrees
- Last season, Kentucky had 20 total graduates, including three who earned a master's degree (Dylan Greenberg, Jacob Hyde, Austin MacGinnis).
- Last season, UK had 27 players on the 2017 SEC Fall Academic Honor Roll.
- Several players have strong cume GPAs over their academic careers, including Miles Butler (4.0), Brayden Berezowitz (4.0), Bryan Berezowitz (4.0), Luke Fortner (3.965), Brett Slusher (3.881), Donald Smith (3.690) and David Bouvier (3.564).



# THREE WILDCATS DO SERVICE WORK IN ETHIOPIA

- In May of 2018, three Wildcats, offensive tackle George Asafo-Adjei, offensive guard Bunchy Stallings and long snapper Tristan Yeomans, were chosen by the athletic department to participate in a service/educational trip to the Ethiopia. During the week-long trip, they interacted with residents of impoverished communities, visited and helped paint a preschool, constructed wooden shoe-shining boxes, delivered blankets to widows.
- UK has taken football student-athletes to Ethiopia on a service trip since 2011. Due to the state department's travel ban to Ethiopia in 2017, the Cats visited the Dominican Republic.

2011: Stuart Hines, Danny Trevathan

- 2012: Mikie Benton, Matt Smith, Larry Warford
- 2013: Kevin Mitchell, Jonathan George, Avery Williamson
- 2014: Alvin "Bud" Dupree, Landon Foster, Braylon Heard
- 2015: Austin MacGinnis, Marcus McWilson, Alex Montgomery
- 2016: Greg Hart, De'Niro Laster, Courtney Love
- \*2017: Jordan Bonner, C.J. Conrad, Denzil Ware (Dominican Republic)
- 2018: George Asafo-Adjei, Bunchy Stallings, Tristan Yeomans

# ELEVEN-YEAR OLD LUKE KLAUSING SIGNS WITH UK FOOTBALL

- Head coach Mark Stoops announced the signing of 11-year-old wide receiver Luke Klausing of St. Agnes Catholic School in Louisville, Kentucky to a national letter of intent on Aug. 1.
- Klausing was named the newest member the Kentucky football team during an inspirational Team IMPACT Signing Day celebration at Kroger Field. The event was sponsored by Vertex Pharmaceuticals.
- Klausing is one of 30,000 patients in the United States living courageously with cystic fibrosis (CF), a disease predominantly diagnosed in children by the age of 2. He was diagnosed at five days old. By sponsoring Signing Days of children with CF, Vertex Pharmaceuticals helps spread awareness for the disease—and the life-long, positive effects Team IMPACT has on these children.
- Team IMPACT is a national nonprofit that connects children facing serious and chronic illnesses with local college athletic teams, forming lifelong bonds and life-changing outcomes. Through the support of Vertex Pharmaceuticals, children who have CF, like Luke sign with local college athletic teams and become an official member of the team to support the child's physical, social and emotional needs. By being a part of the Kentucky Football program, Luke will attend Wildcats practices, games, team dinners, events and more.
- His bio is located in the Player Bio section of the game notes.

#### **COACHING CHANGES**

- Dean Hood switched responsibilities from outside linebackers to defensive backs. He remains the special teams coordinator.
- Michael Smith, a 25-year coaching veteran, was hired as wide receivers coach, replacing Lamar Thomas. Smith had spent much of his career at Kansas State before the past five years at Arkansas as the receivers coach.
- Brad White, who spent the past six seasons as an assistant coach with the NFL's Indianapolis Colts, is the new outside linebackers coach. White

spent time on the Wake Forest, Murray State and Air Force staffs before moving to the NFL.

### MID-YEAR ENROLLEES

- Kentucky welcomed six mid-year enrollees to the program in January of 2018. Two are junior college transfers, one is a sophomore and three are true freshmen:
- Max Duffy, Punter 6-1, 194, So.-TR. Perth, Australia (Curtin/Kent Street) Stanley Garner, Cornerback 6-2, 180, Fr.-HS Parkway, Fla. (Dillard) Tyler Markray, Running Back 5-10, 214, Fr.-HS West Bloomfield, Mich. (Walled Lake Central) DeAndre Square, Linebacker 6-1, 205, Fr.-HS Detroit, Mich. (Cass Tech) Domonique Williams, Cornerback 5-10, 184, Jr.-JC Knoxville, Tenn. Highland CC/Fulton) Terry Wilson, Quarterback 6-3, 205, So.-JC

Oklahoma City, Okla.

(Garden City CC/Oregon/Del City)

#### **KENTUCKY'S YOUNGSTOWN BOYS**

 As a neighbor of Pittsburgh, a.k.a. Steel City USA, Youngstown, Ohio has a reputation as a blue collar community defined by hard work and relationships forged over generations that are stronger than steel. Kentucky's football program is, in many ways, defined by that bond as it creates a southern alumni club from Youngstown, the hometown of head coach Mark Stoops and several other key members of the program. Below is a list of staffers and players from Youngstown, Ohio:

Mark Stoops - Head Coach (Cardinal Mooney)

Vince Marrow - Recruiting Coord./Tight Ends (Cardinal Mooney)

Steve Clinkscale - Defensive Backs (Chaney)

- Frank Buffano Director of Operations (Cardinal Mooney)
- Lynn Bowden Jr. Wide Receiver (Warren Harding)
- Jordan Jones Linebacker (Cardinal Mooney)
- Tymere Dubose Defensive Tackle (Youngstown Christian)

#### **DID YOU KNOW?**

H.

- This is the 128th season of intercollegiate football for Kentucky.
- A picture of longevity, UK Equipment Manager Tom Kalinowski is in his 41st season in that role. A group of former players, staff

**KENTUCKY** 

19

members and current UK coaches pitched in during the summer of 2017 to surprise him with a new Ford Escape.

- The Kentucky cheerleaders have won an unprecedented 23 national cheerleading championships, including 19 of the last 23, at the annual Universal Cheerleaders Association championships.
- Kentucky is one of only 10 schools that have won an NCAA men's basketball championship while also having a claim on a national championship in football.
- UK is one of only seven universities in the U.S. that have programs in agriculture, engineering, law, medicine and pharmacy on a single campus.



# **KROGER FIELD**

On game day, Kroger Field often becomes the third-largest city in Kentucky.



- Since its opening in 1973, Kentucky has played 294 games within the friendly confines of newly-named Kroger Field. UK has a 158-132-4 record (.544), 22-16 under Mark Stoops.
- UK announced its first sellout since 2015 when 62,945 fans attended the Florida game on Sept. 23, 2017.
- Since the 1999 expansion, UK has averaged 62,382 fans per game and ranked in the nation's top 30 teams in attendance in 14 of the last 16 season. Both the single game and season attendance record has been broken in recent years.
- The playing surface is named C.M. Newton Grounds at Kroger Field in honor of the former UK Director of Athletics.

# **KROGER FIELD**

Commonwealth Stadium was renamed to Kroger Field in May of 2017. The agreement--which is between Kroger and JMI Sports, UK's multimedia rights partner-- begins at approximately \$1.85 million annually with a term of up to 12 years. With the partnership, Kroger becomes the Official Fuel Partner of the University of Kentucky and the Official Grocery Partner of Move-In at UK while also providing additional engagement opportunities with UK students. Per the agreement, Kroger is also the Official Nutrition and

Pharmacy Partner of UK Athletics. Kroger Field was transformed into a state-ofthe-art facility after a \$126-million reinvention which was completed prior to the 2015 season. The project was handled by HNTB. The outside of the stadium underwent a dramatic external facelift, receiving a modern look, but one that remained uniquely Kentucky. Inside, the capacity of Kroger Field was reduced over the course of the two-year project to approximately 61,000, but the value of all remaining seats were increased, from the top of the upper deck to front-row seats at midfield. Concourses were revamped and widened throughout the stadium with improved concessions, restrooms and security. Players and coaches reaped the benefits of the new Kroger Field as well, as home-team facilities were built, and a multi-purpose recruiting room hosts future Wildcats on their on-campus visits.

# FACTS AND FIGURES

Seating Capacity: 61,000, including the Commonwealth Suites. New bench-back seating has been installed in the South upper level of Kroger Field.

<u>Playing Field:</u> UK switched from natural grass to synthetic turf for the 2015 season. Other SEC schools with a turf surface are: Arkansas, Mississippi State, Missouri and Vanderbilt. <u>Video Boards</u>: Video boards by Daktronics measuring at 39 by 79 feet, each, bring a total of 6,162 square feet of video capability. The video boards put UK among the nation's leaders in video square footage. The interior seating bowl also has LED ribbon boards.

Sound System: Sportsound system delivers pounding bass energy, smooth mid- and highrange frequencies, and high-impact entertainment. Components of the sound system include a main speaker cluster behind the end zone, under-balcony speakers and concourse speakers.

# GAME DAY EXPERIENCES

The "Cat Walk" on Talbott Todd Way: With the unveiling of the new \$45 million Kentucky Football Training Facility in August of 2016, the headquarters of the program moved next door to Kroger Field. That means the Cat Walk presented by Chevy will still begin outside Gate 1 two hours and 15 minutes prior to kickoff, but the team roceeds past Gate 1 and between Kroger Field and Nutter Field House which has been dedicated to former Wildcat Talbott Todd (1963-65). Todd, who passed away from ALS in August of 2017, was an avid supporter of the program. From Talbott Todd Way the team will walk to the locker room in the Joe Craft Kentucky Football Training Facility.

Pregame concerts: The Kentucky Football Pregame Concert Series has returned for the 2018 season. Concerts will begin on the stage outside Gate 12 immediately following the Cat Walk and last until 30 minutes prior to kickoff. The Cat Walk takes place two hours and 15 minutes prior to kickoff.

<u>Coca Cola Fan Zone:</u> Fans of all ages, but especially the younger Wildcats, will enjoy playing at the Fan Zone located in Nutter Field House. It will have inflatable games, free posters, face tattoos and more, available two hours before kickoff.

# TOP ATTENDANCES FOR KROGER FIELD

**KENTUCKY** 

21

- 1. 63,407 Auburn, 2015
- 2. 63,380 EKU, 2015

H.

- 3. 63,040 Florida, 2015
- 4. 62,965 Florida, 2017
- 5. 62,933 UL Lafayette, 2015



# WHEN WAS THE LAST TIME ...

# KENTUCKY

CORED 40 POINTS: 48 VS. MURRAY STATE, SEPT. 15, 2018 Cored 50 points: 62 vs. New Mexico State, Sept. 17, 2016	
cored 60 points: 62 vs. New Mexico State, Sept. 17, 2016	
cored 70 points: 77 vs. Texas El-Paso, Sept. 7, 2002	
cored 80 points: 83 vs. North Dakota, Nov. 18, 1950	
nut Out an Opponent: vs. Miami (42-0), Sept. 5, 2009	
HUT OUT AN OPPONENT IN THE 2ND HALF: VS. CENTRAL MICHIGAN, SEPT. 1, 2018	
cored on first series: TD, vs. Murray State, Sept. 15, 2018 cored on first play from scrimmage of game: at Louisville, Nov. 26, 2016	
CORED A TD ON FIRST SERIES: VS. MURRAY STATE, SEPT. 15, 2018	
AD 25 FIRST DOWNS: 28 VS. MURRAY STATE, SEPT. 15, 2018	
ad 30 First Downs: 30 vs. Mississippi State, Oct. 25, 2015	
AD 250 YARDS RUSHING: 303 AT FLORIDA, SEPT. 8, 2018	
AD 300 YARDS RUSHING: 303 AT FLORIDA, SEPT. 8, 2018 ad 400 yards rushing: 443 vs. Tennessee, Nov. 13, 2016	
ad below 50 yards rushing: 48 vs. Florida, Sept. 28, 2013	
ad 300 yards passing: 352 at Louisville, Nov. 26, 2016	
ad 400 yards passing: 401 vs. Mississippi State, Oct. 25, 2014	
ad below 50 yards passing: 49 vs. Vanderbilt, Oct. 8, 2016	10
ad 300 yards rushing and passing: (381/311) vs. New Mexico State, Sept. 17, 20 AD 500 YARDS TOTAL OFFENSE: 528 vs. MURRAY STATE, SEPT. 15, 2018	16
ad 600 yards total offense: 635 vs. Tennessee, Nov. 13, 2016	
ad below 200 yards total offense: 161 at Alabama, Oct. 1, 2016	
eld opp. below 100 yards rushing: 60 vs. Vanderbilt, Nov. 11, 2017	
eld opp. below 50 yards rushing: 13 vs Eastern Michigan, Sept. 30, 2017	
eld opp. below 100 yards passing: 27 vs. Austin Peay, Nov. 19, 2016 eld opp. below 50 yards passing: 27 vs. Austin Peay, Nov. 19, 2016	
eld opponent below 200 yards total offense: 139 vs. Vanderbilt, Sept. 27, 2014	
eld opp. below 100 yards total offense: 91 vs. Vanderbilt, Nov. 16, 1996	
ecorded a safety: at Mississippi State, Nov. 24, 2013	
ecorded zero penalties: vs. Auburn, Oct. 17, 2009	2017
ad a player with 30 rush attempts: 32 by Benny Snell at South Carolina, Sept. 16 AD A PLAYER RUSH FOR 100 YARDS: BENNY SNELL (175) AND TERRY WILSON (105)	
FLORIDA, SEPT. 8, 2018	
ad 2 players rush for 100 yards: Benny Snell (175) and Terry Wilson (105)	) AT
FLORIDA, SEPT. 8, 2018	
ad 2 players rush for 175 yards or more: Benny Snell (192) and Boom Williams	
(182) vs. Missouri, Oct. 29, 2016	ELL AND
(182) vs. Missouri, Oct. 29, 2016 ad 2 players rush for 100 yards or more in consecutive games: Benny Sne A.J. Rose vs. Central Michigan (Sept. 1, 2018); Snell and Terry Wilson at F (Sept. 8, 2018). ad a player rush for 100 yards in consecutive games: Benny Snell (vs. Cen	LORIDA
(182) vs. Missouri, Oct. 29, 2016 AD 2 PLAYERS RUSH FOR 100 YARDS OR MORE IN CONSECUTIVE GAMES: BENNY SNE A.J. ROSE vs. Central Michigan (Sept. 1, 2018); Snell and Terry Wilson at F (Sept. 8, 2018). AD A PLAYER RUSH FOR 100 YARDS IN CONSECUTIVE GAMES: BENNY SNELL (vs. CEN MICHIGAN, 9/1/18, AND AT FLORIDA, 9/8/18)	LORIDA
(182) vs. Missouri, Oct. 29, 2016 AD 2 PLAYERS RUSH FOR 100 YARDS OR MORE IN CONSECUTIVE GAMES: BENNY SNE A.J. ROSE vs. CENTRAL MICHIGAN (SEPT. 1, 2018); SNELL AND TERRY WILSON AT F (SEPT. 8, 2018). AD A PLAYER RUSH FOR 100 YARDS IN CONSECUTIVE GAMES: BENNY SNELL (vs. CEN MICHIGAN, 9/1/18, AND AT FLORIDA, 9/8/18) ad a player rush for 100 yards in four consecutive games: Derrick Locke, 2010	ELORIDA
(182) vs. Missouri, Oct. 29, 2016 AD 2 PLAYERS RUSH FOR 100 YARDS OR MORE IN CONSECUTIVE GAMES: BENNY SNE A.J. ROSE vs. CENTRAL MICHIGAN (SEPT. 1, 2018); SNELL AND TERRY WILSON AT F (SEPT. 8, 2018). AD A PLAYER RUSH FOR 100 YARDS IN CONSECUTIVE GAMES: BENNY SNELL (vs. CEN MICHIGAN, 9/1/18, AND AT FLORIDA, 9/8/18) ad a player rush for 100 yards in four consecutive games: Derrick Locke, 2010 ad a true freshman rush for 100 yards: 152 by Benny Snell vs. Austin Peay, Nov. 19	ELORIDA
(182) vs. Missouri, Oct. 29, 2016 AD 2 PLAYERS RUSH FOR 100 YARDS OR MORE IN CONSECUTIVE GAMES: BENNY SNE A.J. ROSE vs. CENTRAL MICHIGAN (SEPT. 1, 2018); SNELL AND TERRY WILSON AT F (SEPT. 8, 2018). AD A PLAYER RUSH FOR 100 YARDS IN CONSECUTIVE GAMES: BENNY SNELL (vs. CEN MICHIGAN, 9/1/18, AND AT FLORIDA, 9/8/18) ad a player rush for 100 yards in four consecutive games: Derrick Locke, 2010	FLORIDA ITRAL 9, 2016
(182) vs. Missouri, Oct. 29, 2016 AD 2 PLAYERS RUSH FOR 100 YARDS OR MORE IN CONSECUTIVE GAMES: BENNY SNE A.J. ROSE vs. CENTRAL MICHIGAN (SEPT. 1, 2018); SNELL AND TERRY WILSON AT F (SEPT. 8, 2018). AD A PLAYER RUSH FOR 100 YARDS IN CONSECUTIVE GAMES: BENNY SNELL (vs. CEN MICHIGAN, 9/1/18, AND AT FLORIDA, 9/8/18) ad a player rush for 100 yards in four consecutive games: Derrick Locke, 2010 ad a true freshman rush for 100 yards: 152 by Benny Snell vs. Austin Peay, Nov. 19 ad a player rush for 200 yards: 211, Benny Snell vs. Louisville, Nov. 25, 2017 ad 4 players with 50+ yards rushing in the same game: 5 vs. Tennessee, Nov. 12 ad a player with 3 rushing touchdowns: 3 by Benny Snell vs. Vanderbilt, Nov. 11	ELORIDA NTRAL 9, 2016 , 2016 ., 2017
(182) vs. Missouri, Oct. 29, 2016 AD 2 PLAYERS RUSH FOR 100 YARDS OR MORE IN CONSECUTIVE GAMES: BENNY SNE A.J. ROSE vs. CENTRAL MICHIGAN (SEPT. 1, 2018); SNELL AND TERRY WILSON AT F (SEPT. 8, 2018). AD A PLAYER RUSH FOR 100 YARDS IN CONSECUTIVE GAMES: BENNY SNELL (vs. CEN MICHIGAN, 9/1/18, AND AT FLORIDA, 9/8/18) ad a player rush for 100 yards in four consecutive games: Derrick Locke, 2010 ad a true freshman rush for 100 yards: 152 by Benny Snell vs. Austin Peay, Nov. 19 ad a player rush for 200 yards: 211, Benny Snell vs. Louisville, Nov. 25, 2017 ad 4 players with 50+ yards rushing in the same game: 5 vs. Tennessee, Nov. 12 ad a player with 3 rushing touchdowns: 3 by Benny Snell vs. Vanderbilt, Nov. 11 ad a player with 4 rushing touchdowns: 4 by Benny Snell vs. NM State, Sept. 17	ELORIDA NTRAL 9, 2016 , 2016 , 2017 , 2016
(182) vs. Missouri, Oct. 29, 2016 AD 2 PLAYERS RUSH FOR 100 YARDS OR MORE IN CONSECUTIVE GAMES: BENNY SNEL A.J. ROSE vs. CENTRAL MICHIGAN (SEPT. 1, 2018); SNELL AND TERRY WILSON AT F (SEPT. 8, 2018). AD A PLAYER RUSH FOR 100 YARDS IN CONSECUTIVE GAMES: BENNY SNELL (vs. CEN MICHIGAN, 9/1/18, AND AT FLORIDA, 9/8/18) ad a player rush for 100 yards in four consecutive games: Derrick Locke, 2010 ad a true freshman rush for 100 yards: 152 by Benny Snell vs. Austin Peay, Nov. 19 ad a player rush for 200 yards: 211, Benny Snell vs. Louisville, Nov. 25, 2017 ad 4 players with 50+ yards rushing in the same game: 5 vs. Tennessee, Nov. 12 ad a player with 37 rushing touchdowns: 3 by Benny Snell vs. Vanderbilt, Nov. 11 ad a player with 4 rushing touchdowns: 4 by Benny Snell vs. NM State, Sept. 17 ad a player with 50 pass attempts: 60 by Maxwell Smith, vs. WKU, Sept. 15, 201	-LORIDA ITRAL 9, 2016 , 2017 , 2017 , 2016 .2
(182) vs. Missouri, Oct. 29, 2016 AD 2 PLAYERS RUSH FOR 100 YARDS OR MORE IN CONSECUTIVE GAMES: BENNY SNE A.J. ROSE vs. CENTRAL MICHIGAN (SEPT. 1, 2018); SNELL AND TERRY WILSON AT F (SEPT. 8, 2018). AD A PLAYER RUSH FOR 100 YARDS IN CONSECUTIVE GAMES: BENNY SNELL (vs. CEN MICHIGAN, 9/1/18, AND AT FLORIDA, 9/8/18) ad a player rush for 100 yards in four consecutive games: Derrick Locke, 2010 ad a true freshman rush for 100 yards: 152 by Benny Snell vs. Austin Peay, Nov. 19 ad a player rush for 200 yards: 211, Benny Snell vs. Louisville, Nov. 25, 2017 ad 4 players with 50+ yards rushing in the same game: 5 vs. Tennessee, Nov. 12 ad a player with 50+ yards rushing in the same game: 5 vs. Tennessee, Nov. 12 ad a player with 50+ yards rushing to by Benny Snell vs. Vanderbilt, Nov. 11 ad a player with 50 pass attempts: 60 by Maxwell Smith, vs. WKU, Sept. 15, 201 ad a player with 60 pass attempts: 60 by Maxwell Smith, vs. WKU, Sept. 15, 201	-LORIDA NTRAL 9, 2016 , 2016 , 2017 , 2016 .2 .2
(182) vs. Missouri, Oct. 29, 2016 AD 2 PLAYERS RUSH FOR 100 YARDS OR MORE IN CONSECUTIVE GAMES: BENNY SNE A.J. ROSE vs. CENTRAL MICHIGAN (SEPT. 1, 2018); SNELL AND TERRY WILSON AT F (SEPT. 8, 2018). AD A PLAYER RUSH FOR 100 YARDS IN CONSECUTIVE GAMES: BENNY SNELL (vs. CEN MICHIGAN, 9/1/18, AND AT FLORIDA, 9/8/18) ad a player rush for 100 yards in four consecutive games: Derrick Locke, 2010 ad a true freshman rush for 100 yards: 152 by Benny Snell vs. Austin Peay, Nov. 19 ad a player rush for 200 yards: 211, Benny Snell vs. Louisville, Nov. 25, 2017 ad 4 players with 50+ yards rushing in the same game: 5 vs. Tennessee, Nov. 12 ad a player with 50+ yards rushing in the same game: 5 vs. Tennessee, Nov. 12 ad a player with 50+ yards rushing in the same game: 5 vs. MM State, Sept. 17 ad a player with 50 pass attempts: 60 by Maxwell Smith, vs. WKU, Sept. 15, 201 ad a player with 50 pass attempts: 60 by Maxwell Smith, vs. WKU, Sept. 15, 201 ad a player with 30 pass completions: 37 by Maxwell Smith, vs. WKU, Sept. 15, ad a player with 30 passing yards: 338 by Stephen Johnson at Louisville, Nov. 2	-LORIDA NTRAL 9, 2016 , 2016 , 2017 , 2016 12 12 2012
(182) vs. Missouri, Oct. 29, 2016 AD 2 PLAYERS RUSH FOR 100 YARDS OR MORE IN CONSECUTIVE GAMES: BENNY SNE A.J. ROSE vs. CENTRAL MICHIGAN (SEPT. 1, 2018); SNELL AND TERRY WILSON AT F (SEPT. 8, 2018). AD A PLAYER RUSH FOR 100 YARDS IN CONSECUTIVE GAMES: BENNY SNELL (vs. CEN MICHIGAN, 9/1/18, AND AT FLORIDA, 9/8/18) ad a player rush for 100 yards in four consecutive games: Derrick Locke, 2010 ad a true freshman rush for 100 yards: 152 by Benny Snell vs. Austin Peay, Nov. 19 ad a player rush for 200 yards: 211, Benny Snell vs. Louisville, Nov. 25, 2017 ad 4 players with 50+ yards rushing in the same game: 5 vs. Tennessee, Nov. 12 ad a player with 50+ yards rushing in the same game: 5 vs. Tennessee, Nov. 12 ad a player with 50 pass attempts: 60 by Maxwell Smith, vs. WKU, Sept. 15, 201 ad a player with 30 pass completions: 37 by Maxwell Smith, vs. WKU, Sept. 15, 201	-LORIDA NTRAL 9, 2016 , 2016 , 2017 , 2016 12 12 2012
(182) vs. Missouri, Oct. 29, 2016 AD 2 PLAYERS RUSH FOR 100 YARDS OR MORE IN CONSECUTIVE GAMES: BENNY SNEL A.J. ROSE vs. CENTRAL MICHIGAN (SEPT. 1, 2018); SNELL AND TERRY WILSON AT F (SEPT. 8, 2018). AD A PLAYER RUSH FOR 100 YARDS IN CONSECUTIVE GAMES: BENNY SNELL (vs. CEN MICHIGAN, 9/1/18, AND AT FLORIDA, 9/8/18) ad a player rush for 100 yards in four consecutive games: Derrick Locke, 2010 ad a true freshman rush for 100 yards: 152 by Benny Snell vs. Austin Peay, Nov. 19 ad a player rush for 200 yards: 211, Benny Snell vs. Louisville, Nov. 25, 2017 ad 4 players with 50+ yards rushing in the same game: 5 vs. Tennessee, Nov. 12 ad a player with 30 rushing touchdowns: 3 by Benny Snell vs. Vanderbilt, Nov. 11 ad a player with 50 pass attempts: 60 by Maxwell Smith, vs. WKU, Sept. 15, 201 ad a player with 30 pass completions: 37 by Maxwell Smith, vs. WKU, Sept. 15, ad a player with 300 passing yards: 338 by Stephen Johnson at Louisville, Nov. 2 ad 2 players pass for 100 yards: Maxwell Smith (109), Jalen Whitlow (105) vs. Louisville, Sept. 14, 2013	ELORIDA ITRAL 9, 2016 , 2016 , 2017 , 2016 12 2012 26, 2016
(182) vs. Missouri, Oct. 29, 2016 AD 2 PLAYERS RUSH FOR 100 YARDS OR MORE IN CONSECUTIVE GAMES: BENNY SNEL A.J. ROSE vs. CENTRAL MICHIGAN (SEPT. 1, 2018); SNELL AND TERRY WILSON AT F (SEPT. 8, 2018). AD A PLAYER RUSH FOR 100 YARDS IN CONSECUTIVE GAMES: BENNY SNELL (vs. CEN MICHIGAN, 9/1/18, AND AT FLORIDA, 9/8/18) ad a player rush for 100 yards in four consecutive games: Derrick Locke, 2010 ad a true freshman rush for 100 yards: 152 by Benny Snell vs. Austin Peay, Nov. 19 ad a player rush for 200 yards: 211, Benny Snell vs. Louisville, Nov. 25, 2017 ad 4 players with 50+ yards rushing in the same game: 5 vs. Tennessee, Nov. 12 ad a player with 50+ yards rushing in the same game: 5 vs. Tennessee, Nov. 12 ad a player with 50+ yards rushing touchdowns: 3 by Benny Snell vs. Vanderbilt, Nov. 11 ad a player with 50 pass attempts: 60 by Maxwell Smith, vs. WKU, Sept. 15, 201 ad a player with 30 pass completions: 37 by Maxwell Smith, vs. WKU, Sept. 15, 201 ad a player with 300 passing yards: 338 by Stephen Johnson at Louisville, Nov. 2 ad 2 players pass for 100 yards: Maxwell Smith (109), Jalen Whitlow (105) vs. Louisville, Sept. 14, 2013 ad a player with 3 or more touchdowns passes: 3 by Stephen Johnson vs. Florid	ELORIDA ITRAL 9, 2016 , 2016 , 2017 , 2016 12 2012 26, 2016
(182) vs. Missouri, Oct. 29, 2016 AD 2 PLAYERS RUSH FOR 100 YARDS OR MORE IN CONSECUTIVE GAMES: BENNY SNEL A.J. ROSE vs. CENTRAL MICHIGAN (SEPT. 1, 2018); SNELL AND TERRY WILSON AT F (SEPT. 8, 2018). AD A PLAYER RUSH FOR 100 YARDS IN CONSECUTIVE GAMES: BENNY SNELL (vs. CEN MICHIGAN, 9/1/18, AND AT FLORIDA, 9/8/18) ad a player rush for 100 yards in four consecutive games: Derrick Locke, 2010 ad a true freshman rush for 100 yards: 152 by Benny Snell vs. Austin Peay, Nov. 19 ad a player rush for 200 yards: 211, Benny Snell vs. Louisville, Nov. 25, 2017 ad 4 players with 50+ yards rushing in the same game: 5 vs. Tennessee, Nov. 12 ad a player with 50+ yards rushing in the same game: 5 vs. Tennessee, Nov. 12 ad a player with 50 pass attempts: 60 by Maxwell Smith, vs. WKU, Sept. 15, 201 ad a player with 60 pass attempts: 60 by Maxwell Smith, vs. WKU, Sept. 15, 201 ad a player with 30 pass completions: 37 by Maxwell Smith, vs. WKU, Sept. 15, 201 ad a player with 300 passing yards: 338 by Stephen Johnson at Louisville, Nov. 2 ad 2 players pass for 100 yards: Maxwell Smith (109), Jalen Whitlow (105) vs. Louisville, Sept. 14, 2013 ad a player with 3 or more touchdowns passes: 3 by Stephen Johnson vs. Florid Sept. 23, 2017	<ul> <li>JTRAL</li> <li>J, 2016</li> <li>J, 2016</li> <li>J, 2017</li> <li>J, 2016</li> <li>J, 2017</li> <li>J, 2016</li> <li>L2</li> <li></li></ul>
(182) vs. Missouri, Oct. 29, 2016 AD 2 PLAYERS RUSH FOR 100 YARDS OR MORE IN CONSECUTIVE GAMES: BENNY SNE A.J. ROSE vs. CENTRAL MICHIGAN (SEPT. 1, 2018); SNELL AND TERRY WILSON AT F (SEPT. 8, 2018). AD A PLAYER RUSH FOR 100 YARDS IN CONSECUTIVE GAMES: BENNY SNELL (vs. CEN MICHIGAN, 9/1/18, AND AT FLORIDA, 9/8/18) ad a player rush for 100 yards in four consecutive games: Derrick Locke, 2010 ad a true freshman rush for 100 yards: 152 by Benny Snell vs. Austin Peay, Nov. 19 ad a player rush for 200 yards: 211, Benny Snell vs. Louisville, Nov. 25, 2017 ad 4 players with 50+ yards rushing in the same game: 5 vs. Tennessee, Nov. 12 ad a player with 50+ yards rushing in the same game: 5 vs. Tennessee, Nov. 12 ad a player with 50+ yards rushing in the same game: 5 vs. Tennessee, Nov. 12 ad a player with 50 pass attempts: 60 by Maxwell Smith, vs. WKU, Sept. 17, ad a player with 30 pass completions: 37 by Maxwell Smith, vs. WKU, Sept. 15, 201 ad a player with 30 passing yards: 338 by Stephen Johnson at Louisville, Nov. 2 ad a player with 30 pass for 100 yards: Maxwell Smith (109), Jalen Whitlow (105) vs. Louisville, Sept. 14, 2013 ad a player with 3 or more touchdowns passes: 3 by Stephen Johnson vs. Florid Sept. 23, 2017 ad a player with 2 passing touchdowns and 2 rushing touchdowns: Patrick Towl	<ul> <li>JTRAL</li> <li>J, 2016</li> <li>J, 2016</li> <li>J, 2017</li> <li>J, 2016</li> <li>J, 2017</li> <li>J, 2016</li> <li>L2</li> <li></li></ul>
(182) vs. Missouri, Oct. 29, 2016 AD 2 PLAYERS RUSH FOR 100 YARDS OR MORE IN CONSECUTIVE GAMES: BENNY SNEL A.J. ROSE vs. CENTRAL MICHIGAN (SEPT. 1, 2018); SNELL AND TERRY WILSON AT F (SEPT. 8, 2018). AD A PLAYER RUSH FOR 100 YARDS IN CONSECUTIVE GAMES: BENNY SNELL (vs. CEN MICHIGAN, 9/1/18, AND AT FLORIDA, 9/8/18) ad a player rush for 100 yards in four consecutive games: Derrick Locke, 2010 ad a true freshman rush for 100 yards: 152 by Benny Snell vs. Austin Peay, Nov. 19 ad a player rush for 200 yards: 211, Benny Snell vs. Louisville, Nov. 25, 2017 ad 4 players with 50+ yards rushing in the same game: 5 vs. Tennessee, Nov. 12 ad a player with 50+ yards rushing in the same game: 5 vs. Tennessee, Nov. 12 ad a player with 50 pass attempts: 60 by Maxwell Smith, vs. WKU, Sept. 15, 201 ad a player with 60 pass attempts: 60 by Maxwell Smith, vs. WKU, Sept. 15, 201 ad a player with 30 pass completions: 37 by Maxwell Smith, vs. WKU, Sept. 15, 201 ad a player with 300 passing yards: 338 by Stephen Johnson at Louisville, Nov. 2 ad 2 players pass for 100 yards: Maxwell Smith (109), Jalen Whitlow (105) vs. Louisville, Sept. 14, 2013 ad a player with 3 or more touchdowns passes: 3 by Stephen Johnson vs. Florid Sept. 23, 2017	2016 , 2016 , 2017 , 2017 , 2017 2012 2012 26, 2016 22 26, 2016 20 20 20 20 20 20 20 20 20 20 20 20 20
(182) vs. Missouri, Oct. 29, 2016 AD 2 PLAYERS RUSH FOR 100 YARDS OR MORE IN CONSECUTIVE GAMES: BENNY SNE A.J. ROSE vs. CENTRAL MICHIGAN (SEPT. 1, 2018); SNELL AND TERRY WILSON AT F (SEPT. 8, 2018). AD A PLAYER RUSH FOR 100 YARDS IN CONSECUTIVE GAMES: BENNY SNELL (vs. CEN MICHIGAN, 9/1/18, AND AT FLORIDA, 9/8/18) ad a player rush for 100 yards in four consecutive games: Derrick Locke, 2010 ad a true freshman rush for 100 yards: 152 by Benny Snell vs. Austin Peay, Nov. 19 ad a player rush for 200 yards: 211, Benny Snell vs. Louisville, Nov. 25, 2017 ad 4 players with 50+ yards rushing in the same game: 5 vs. Tennessee, Nov. 12 ad a player with 3 rushing touchdowns: 3 by Benny Snell vs. Vanderbilt, Nov. 11 ad a player with 50 pass attempts: 60 by Maxwell Smith, vs. WKU, Sept. 15, 201 ad a player with 30 pass completions: 37 by Maxwell Smith, vs. WKU, Sept. 15, 201 ad a player with 30 pass completions: 37 by Maxwell Smith, vs. WKU, Sept. 15, ad a player with 30 pass of 100 yards: Maxwell Smith, vs. WKU, Sept. 15, ad a player with 3 or more touchdowns passes: 3 by Stephen Johnson vs. Florid Sept. 23, 2017 ad a player with 2 opassing touchdowns and 2 rushing touchdowns: Patrick Towl Mississippi State, Oct. 25, 2014 ad a player with 100 pass receptions: 10 by Ryan Timmons vs. Ohio, Sept. 6, 201- ad a player with 100 yards receiving: 111 by Garrett Johnson, vs. Missouri, Oct. 7, ad a player with 100 yards receiving: 111 by Garrett Johnson, vs. Missouri, Oct. 7, ad a player with 100 yards receiving: 111 by Garrett Johnson, vs. Missouri, Oct. 7, ad a player with 100 yards receiving: 111 by Garrett Johnson, vs. Missouri, Oct. 7, ad a player with 100 yards receiving: 111 by Garrett Johnson, vs. Missouri, Oct. 7, ad a player with 100 yards receiving: 111 by Garrett Johnson, vs. Missouri, Oct. 7, ad a player with 100 yards receiving: 111 by Garrett Johnson, vs. Missouri, Oct. 7, ad a player with 100 yards receiving: 111 by Garrett Johnson, vs. Missouri, Oct. 7, ad a player with 100 yards receivin	ELORIDA MTRAL 9, 2016 , 2017 , 2016 , 2017 , 2016 12 2012 2012 26, 2016 13 4 , 2017 4 , 2017
(182) vs. Missouri, Oct. 29, 2016 AD 2 PLAYERS RUSH FOR 100 YARDS OR MORE IN CONSECUTIVE GAMES: BENNY SNEL A.J. ROSE vs. CENTRAL MICHIGAN (SEPT. 1, 2018); SNELL AND TERRY WILSON AT F (SEPT. 8, 2018). AD A PLAYER RUSH FOR 100 YARDS IN CONSECUTIVE GAMES: BENNY SNELL (vs. CEN MICHIGAN, 9/1/18, AND AT FLORIDA, 9/8/18) ad a player rush for 100 yards in four consecutive games: Derrick Locke, 2010 ad a true freshman rush for 100 yards: 152 by Benny Snell vs. Austin Peay, Nov. 19 ad a player rush for 200 yards: 211, Benny Snell vs. Louisville, Nov. 25, 2017 ad 4 players with 50+ yards rushing in the same game: 5 vs. Tennessee, Nov. 12 ad a player with 50+ yards rushing in the same game: 5 vs. Tennessee, Nov. 12 ad a player with 50+ yards rushing touchdowns: 3 by Benny Snell vs. Vanderbilt, Nov. 11 ad a player with 50 pass attempts: 60 by Maxwell Smith, vs. WKU, Sept. 15, 201 ad a player with 30 pass completions: 37 by Maxwell Smith, vs. WKU, Sept. 15, 201 ad a player with 300 passing yards: 338 by Stephen Johnson at Louisville, Nov. 2 ad a player with 3 or more touchdowns passes: 3 by Stephen Johnson vs. Florid Sept. 23, 2017 ad a player with 1 passing touchdowns and 2 rushing touchdowns: Patrick Towl Mississippi State, Oct. 25, 2014 ad a player with 10 pass receptions: 10 by Ryan Timmons vs. Ohio, Sept. 6, 201- ad a player with 10 past receiving: 111 by Garrett Johnson, vs. Missouri, Oct. 7, ad a player with 100 yards receiving tou-serving games: Jeff Badet, 2 (10/22-10/	ELORIDA MTRAL 9, 2016 , 2017 , 2016 , 2017 , 2016 12 2012 26, 2016 la, es, vs. 4 .2017 /29/16)
(182) vs. Missouri, Oct. 29, 2016 AD 2 PLAYERS RUSH FOR 100 YARDS OR MORE IN CONSECUTIVE GAMES: BENNY SNEL A.J. ROSE vs. CENTRAL MICHIGAN (SEPT. 1, 2018); SNELL AND TERRY WILSON AT F (SEPT. 8, 2018). AD A PLAYER RUSH FOR 100 YARDS IN CONSECUTIVE GAMES: BENNY SNELL (vs. CEN MICHIGAN, 9/1/18, AND AT FLORIDA, 9/8/18) ad a player rush for 100 yards in four consecutive games: Derrick Locke, 2010 ad a true freshman rush for 100 yards: 152 by Benny Snell vs. Austin Peay, Nov. 19 ad a player rush for 200 yards: 211, Benny Snell vs. Louisville, Nov. 25, 2017 ad 4 players with 50+ yards rushing in the same game: 5 vs. Tennessee, Nov. 12 ad a player with 50+ yards rushing in the same game: 5 vs. Tennessee, Nov. 12 ad a player with 50+ yards rushing touchdowns: 3 by Benny Snell vs. NM State, Sept. 17 ad a player with 50 pass attempts: 60 by Maxwell Smith, vs. WKU, Sept. 15, 201 ad a player with 30 pass completions: 37 by Maxwell Smith, vs. WKU, Sept. 15, 201 ad a player with 300 passing yards: 338 by Stephen Johnson at Louisville, Nov. 2 ad 2 players pass for 100 yards: Maxwell Smith, vs. WKU, Sept. 15, 201 ad a player with 300 passing vards: 338 by Stephen Johnson at Louisville, Nov. 2 ad 2 players pass for 100 yards: Maxwell Smith (109), Jalen Whitlow (105) vs. Louisville, Sept. 14, 2013 ad a player with 100 pass receptions: 10 by Ryan Timmons vs. Ohio, Sept. 6, 2014 ad a player with 10 pass receptions: 10 by Ryan Timmons vs. Ohio, Sept. 6, 2014 ad a player with 100 yards receiving: 111 by Garrett Johnson, vs. Missouri, Oct. 7, ad a player with 100 yards receiving: 116 by Matt Roark and 102 by La'Rod Kin	ELORIDA MTRAL 9, 2016 , 2017 , 2016 , 2017 , 2016 12 2012 26, 2016 la, es, vs. 4 .2017 /29/16)
(182) vs. Missouri, Oct. 29, 2016 AD 2 PLAYERS RUSH FOR 100 YARDS OR MORE IN CONSECUTIVE GAMES: BENNY SNEL A.J. ROSE vs. CENTRAL MICHIGAN (SEPT. 1, 2018); SNELL AND TERRY WILSON AT F (SEPT. 8, 2018). AD A PLAYER RUSH FOR 100 YARDS IN CONSECUTIVE GAMES: BENNY SNELL (vs. CEN MICHIGAN, 9/1/18, AND AT FLORIDA, 9/8/18) ad a player rush for 100 yards in four consecutive games: Derrick Locke, 2010 ad a true freshman rush for 100 yards: 152 by Benny Snell vs. Austin Peay, Nov. 19 ad a player rush for 200 yards: 211, Benny Snell vs. Louisville, Nov. 25, 2017 ad 4 players with 50+ yards rushing in the same game: 5 vs. Tennessee, Nov. 12 ad a player with 50+ yards rushing in the same game: 5 vs. Tennessee, Nov. 12 ad a player with 50+ yards rushing in the same game: 5 vs. Tennessee, Nov. 12 ad a player with 50 pass attempts: 60 by Maxwell Smith, vs. WKU, Sept. 17, ad a player with 30 pass attempts: 60 by Maxwell Smith, vs. WKU, Sept. 15, 201 ad a player with 30 pass completions: 37 by Maxwell Smith, vs. WKU, Sept. 15, 201 ad a player with 30 passing yards: 338 by Stephen Johnson at Louisville, Nov. 2 ad a player with 30 passing yards: 338 by Stephen Johnson vs. Florid Sept. 23, 2017 ad a player with 1 0 pass receptions: 10 by Ryan Timmons vs. Ohio, Sept. 6, 2014 ad a player with 10 pass receptions: 10 by Ryan Timmons vs. Ohio, Sept. 6, 2014 ad a player with 100 yards receiving: 111 by Garrett Johnson, vs. Missouri, Oct. 7, ad a player with 100 yards receiving: 116 by Matt Roark and 102 by La'Rod Kin Ole Miss, Nov. 5, 2011	ELORIDA JTRAL 9, 2016 , 2017 , 2017 , 2017 2012 2012 2012 26, 2016 la, es, vs. 4 . 2017 /29/16) g, vs.
(182) vs. Missouri, Oct. 29, 2016 AD 2 PLAYERS RUSH FOR 100 YARDS OR MORE IN CONSECUTIVE GAMES: BENNY SNEL A.J. ROSE vs. CENTRAL MICHIGAN (SEPT. 1, 2018); SNELL AND TERRY WILSON AT F (SEPT. 8, 2018). AD A PLAYER RUSH FOR 100 YARDS IN CONSECUTIVE GAMES: BENNY SNELL (vs. CEN MICHIGAN, 9/1/18, AND AT FLORIDA, 9/8/18) ad a player rush for 100 yards in four consecutive games: Derrick Locke, 2010 ad a true freshman rush for 100 yards: 152 by Benny Snell vs. Austin Peay, Nov. 19 ad a player rush for 200 yards: 211, Benny Snell vs. Louisville, Nov. 25, 2017 ad 4 players with 50+ yards rushing in the same game: 5 vs. Tennessee, Nov. 12 ad a player with 50+ yards rushing in the same game: 5 vs. Tennessee, Nov. 12 ad a player with 50+ yards rushing touchdowns: 3 by Benny Snell vs. NM State, Sept. 17 ad a player with 50 pass attempts: 60 by Maxwell Smith, vs. WKU, Sept. 15, 201 ad a player with 30 pass completions: 37 by Maxwell Smith, vs. WKU, Sept. 15, 201 ad a player with 300 passing yards: 338 by Stephen Johnson at Louisville, Nov. 2 ad 2 players pass for 100 yards: Maxwell Smith, vs. WKU, Sept. 15, 201 ad a player with 300 passing vards: 338 by Stephen Johnson at Louisville, Nov. 2 ad 2 players pass for 100 yards: Maxwell Smith (109), Jalen Whitlow (105) vs. Louisville, Sept. 14, 2013 ad a player with 100 pass receptions: 10 by Ryan Timmons vs. Ohio, Sept. 6, 2014 ad a player with 10 pass receptions: 10 by Ryan Timmons vs. Ohio, Sept. 6, 2014 ad a player with 100 yards receiving: 111 by Garrett Johnson, vs. Missouri, Oct. 7, ad a player with 100 yards receiving: 116 by Matt Roark and 102 by La'Rod Kin	ELORIDA JTRAL 9, 2016 , 2017 , 2017 , 2017 2012 2012 2012 26, 2016 la, es, vs. 4 . 2017 /29/16) g, vs.
(182) vs. Missouri, Oct. 29, 2016 AD 2 PLAYERS RUSH FOR 100 YARDS OR MORE IN CONSECUTIVE GAMES: BENNY SNE A.J. ROSE vs. CENTRAL MICHIGAN (SEPT. 1, 2018); SNELL AND TERRY WILSON AT F (SEPT. 8, 2018). AD A PLAYER RUSH FOR 100 YARDS IN CONSECUTIVE GAMES: BENNY SNELL (vs. CEN MICHIGAN, 9/1/18, AND AT FLORIDA, 9/8/18) ad a player rush for 100 yards in four consecutive games: Derrick Locke, 2010 ad a true freshman rush for 100 yards: 152 by Benny Snell vs. Austin Peay, Nov. 19 ad a player rush for 200 yards: 211, Benny Snell vs. Louisville, Nov. 25, 2017 ad 4 players with 50+ yards rushing in the same game: 5 vs. Tennessee, Nov. 12 ad a player with 50+ yards rushing in the same game: 5 vs. Tennessee, Nov. 12 ad a player with 50 pass attempts: 60 by Maxwell Smith, vs. WKU, Sept. 17, ad a player with 30 pass attempts: 60 by Maxwell Smith, vs. WKU, Sept. 15, 201 ad a player with 30 pass completions: 37 by Maxwell Smith, vs. WKU, Sept. 15, 201 ad a player with 30 pass gatempts: 60 by Maxwell Smith, vs. WKU, Sept. 15, 201 ad a player with 30 pass on pletions: 37 by Maxwell Smith, vs. WKU, Sept. 15, 201 ad a player with 30 pass on pletions: 37 by Maxwell Smith, vs. WKU, Sept. 15, 201 ad a player with 30 passing yards: 338 by Stephen Johnson at Louisville, Nov. 2 ad 2 players pass for 100 yards: Maxwell Smith (109), Jalen Whitlow (105) vs. Louisville, Sept. 14, 2013 ad a player with 10 pass receptions: 10 by Ryan Timmons vs. Ohio, Sept. 6, 2014 ad a player with 10 pass receptions: 11 by Garrett Johnson, vs. Missouri, Oct. 7, ad a player with 100 yards receiving: 111 by Garrett Johnson, vs. Missouri, Oct. 7, ad a player with 100 yards receiving: 116 by Matt Roark and 102 by La'Rod Kin Ole Miss, Nov. 5, 2011 ad a player with 3 touchdown receptions: 3 by C.J. Conrad vs. New Mexico State	ELORIDA ITRAL 9, 2016 , 2017 , 2017 , 2017 2012 2012 2012 2012 2012 2012 2012 2012 2017 (29/16) 1g, VS. e,
(182) vs. Missouri, Oct. 29, 2016 AD 2 PLAYERS RUSH FOR 100 YARDS OR MORE IN CONSECUTIVE GAMES: BENNY SNEL A.J. ROSE vs. CENTRAL MICHIGAN (SEPT. 1, 2018); SNELL AND TERRY WILSON AT F (SEPT. 8, 2018). AD A PLAYER RUSH FOR 100 YARDS IN CONSECUTIVE GAMES: BENNY SNELL (vs. CEN MICHIGAN, 9/1/18, AND AT FLORIDA, 9/8/18) ad a player rush for 100 yards in four consecutive games: Derrick Locke, 2010 ad a true freshman rush for 100 yards: 152 by Benny Snell vs. Austin Peay, Nov. 19 ad a player rush for 200 yards: 211, Benny Snell vs. Louisville, Nov. 25, 2017 ad 4 players with 50+ yards rushing in the same game: 5 vs. Tennessee, Nov. 12 ad a player with 3 rushing touchdowns: 3 by Benny Snell vs. Vanderbilt, Nov. 11 ad a player with 3 rushing touchdowns: 4 by Benny Snell vs. Vanderbilt, Nov. 15, 201 ad a player with 30 pass attempts: 60 by Maxwell Smith, vs. WKU, Sept. 15, 201 ad a player with 30 pass completions: 37 by Maxwell Smith, vs. WKU, Sept. 15, 201 ad a player with 30 pass completions: 37 by Maxwell Smith, vs. WKU, Sept. 15, 201 ad a player with 30 passing yards: 338 by Stephen Johnson at Louisville, Nov. 2 ad 2 players pass for 100 yards: Maxwell Smith (109), Jalen Whitlow (105) vs. Louisville, Sept. 14, 2013 ad a player with 3 or more touchdowns passes: 3 by Stephen Johnson vs. Florid Sept. 23, 2017 ad a player with 10 pass receptions: 10 by Ryan Timmons vs. Ohio, Sept. 6, 201- ad a player with 100 yards receiving: 111 by Garrett Johnson, vs. Missouri, Oct. 7, ad a player with 100 yards receiving: 116 by Matt Roark and 102 by La'Rod Kin Ole Miss, Nov. 5, 2011 ad a player with 100 yards receiving: 116 by Matt Roark and 102 by La'Rod Kin Ole Miss, Nov. 5, 2011 ad a player with 100 past receptions: 3 by C.J. Conrad vs. New Mexico Statt Sept. 17, 2016	ELORIDA ITRAL 9, 2016 , 2017 , 2017 , 2017 2012 2012 2012 2012 2012 2012 2012 2012 2017 (29/16) 1g, VS. e,

<del>K</del>.

KENTUCKY.

22

rush), Garrett Johnson (111 receiving), vs. Missouri, Oct. 7, 2017
Had a player score a TD by rushing and receiving in the same game: Boom Williams vs. Missouri, Oct. 29, 2016
Had a player throw a TD pass and score a rushing and receiving TD in the same game: Randall Cobb vs. Auburn, Oct. 9, 2010
Had a player throw at least two TD passes and score a rushing TD in consecutive games: Patrick Towles in 2015
Had a player throw a TD pass, score a receiving TD and score on a punt return for a TD in the same game: Randall Cobb vs. WKU, Sept. 11, 2010
Had a player return a kickoff for a TD: Derrick Locke (100 yards) vs. Louisville, Sept. 19, 2009 Had a player return a punt for a TD: Charles Walker (65 yards) vs. New Mexico State, Sept. 17, 2016
Had a player return an interception for a TD: Marcus McWilson, 45 yards, vs. Mississippi State, Oct. 22, 2016
Had a player recover/return a fumble for a TD: Davonte Robinson, at Florida (30 yards), Sept. 8, 2018
Had two defensive TDs in the same game: Mike Douglas (fumble) and Fred Tiller (interception) vs. Louisville, Nov. 29, 2014
Had a player block a punt: Josh Paschal vs. Eastern Michigan, Sept. 30, 2017
Had a player block a field goal: Lonnie Johnson Jr. vs. Missouri, Oct. 7, 2017
Had a player block a PAT: Lonnie Johnson Jr. vs. E. Kentucky, Sept. 9, 2017
Had a player return a blocked FG for a TD: David Jones (57 yards) vs. Vanderbilt, Nov. 15, 2008
Had a player return a blocked punt for a TD: Andrew Hopewell (6 yards), vs. Arkansas, Nov. 1, 2006
Had a player score a TD on a fake field goal: Joe Mansour (25 yards), vs. Florida, Sept. 28, 2013
Had a field goal of 50 yards or more: Austin MacGinnis (53 yards) vs. Missouri, Oct. 7, 2017
Played an overtime game: vs. EKU, Oct. 3, 2015 - (W, 34-27)
Won an overtime game: vs. EKU, Oct. 3, 2015 - (W, 34-27)
Won a game on the last play of regulation as time expired: vs. Mississippi State, Oct. 22, 2016 (51-yard FG)
OPPONENT
Scored 40 points: 44 by Louisville Nov 25, 2017
Scored 40 points: 44 by Louisville, Nov. 25, 2017 Scored 50 points: 52 by Tennessee, Oct. 31, 2015
Scored 50 points: 52 by Tennessee, Oct. 31, 2015 Scored 10 or less points: 10 by Murray State, Sept. 15, 2018
Scored 50 points: 52 by Tennessee, Oct. 31, 2015 Scored 10 or LESS POINTS: 10 BY MURRAY STATE, SEPT. 15, 2018 Shut Out Kentucky: 0-40 by Vanderbilt, Nov. 3, 2012
Scored 50 points: 52 by Tennessee, Oct. 31, 2015 SCORED 10 OR LESS POINTS: 10 BY MURRAY STATE, SEPT. 15, 2018 Shut Out Kentucky: 0-40 by Vanderbilt, Nov. 3, 2012 Shut Out Kentucky in 2nd half: by Mississippi State, Oct. 21, 2017
Scored 50 points: 52 by Tennessee, Oct. 31, 2015 SCORED 10 OR LESS POINTS: 10 BY MURRAY STATE, SEPT. 15, 2018 Shut Out Kentucky: 0-40 by Vanderbilt, Nov. 3, 2012 Shut Out Kentucky in 2nd half: by Mississippi State, Oct. 21, 2017 Rushed for 300 yards: 333 by Northwestern, Dec. 29, 2017
Scored 50 points: 52 by Tennessee, Oct. 31, 2015 SCORED 10 OR LESS POINTS: 10 BY MURRAY STATE, SEPT. 15, 2018 Shut Out Kentucky: 0-40 by Vanderbilt, Nov. 3, 2012 Shut Out Kentucky in 2nd half: by Mississippi State, Oct. 21, 2017 Rushed for 300 yards: 333 by Northwestern, Dec. 29, 2017 Passed for 300 yards: 308 by Vanderbilt, Nov. 11, 2017
Scored 50 points: 52 by Tennessee, Oct. 31, 2015 ScoreD 10 OR LESS POINTS: 10 BY MURRAY STATE, SEPT. 15, 2018 Shut Out Kentucky: 0-40 by Vanderbilt, Nov. 3, 2012 Shut Out Kentucky in 2nd half: by Mississippi State, Oct. 21, 2017 Rushed for 300 yards: 333 by Northwestern, Dec. 29, 2017 Passed for 300 yards: 308 by Vanderbilt, Nov. 11, 2017 Had 500 yards of total offense: 562 by Louisville, Nov. 25, 2017
Scored 50 points: 52 by Tennessee, Oct. 31, 2015 SCORED 10 OR LESS POINTS: 10 BY MURRAY STATE, SEPT. 15, 2018 Shut Out Kentucky: 0-40 by Vanderbilt, Nov. 3, 2012 Shut Out Kentucky in 2nd half: by Mississippi State, Oct. 21, 2017 Rushed for 300 yards: 333 by Northwestern, Dec. 29, 2017 Passed for 300 yards: 308 by Vanderbilt, Nov. 11, 2017 Had 500 yards of total offense: 562 by Louisville, Nov. 25, 2017 Recorded a safety: Louisville, Aug. 31, 2008
Scored 50 points: 52 by Tennessee, Oct. 31, 2015 SCORED 10 OR LESS POINTS: 10 BY MURRAY STATE, SEPT. 15, 2018 Shut Out Kentucky: 0-40 by Vanderbilt, Nov. 3, 2012 Shut Out Kentucky in 2nd half: by Mississippi State, Oct. 21, 2017 Rushed for 300 yards: 333 by Northwestern, Dec. 29, 2017 Passed for 300 yards: 308 by Vanderbilt, Nov. 11, 2017 Had 500 yards of total offense: 562 by Louisville, Nov. 25, 2017 Recorded a safety: Louisville, Aug. 31, 2008 Blocked a Kentucky punt: Southern Miss, Sept. 3, 2016
Scored 50 points: 52 by Tennessee, Oct. 31, 2015 SCORED 10 OR LESS POINTS: 10 BY MURRAY STATE, SEPT. 15, 2018 Shut Out Kentucky: 0-40 by Vanderbilt, Nov. 3, 2012 Shut Out Kentucky in 2nd half: by Mississippi State, Oct. 21, 2017 Rushed for 300 yards: 333 by Northwestern, Dec. 29, 2017 Passed for 300 yards: 308 by Vanderbilt, Nov. 11, 2017 Had 500 yards of total offense: 562 by Louisville, Nov. 25, 2017 Recorded a safety: Louisville, Aug. 31, 2008 Blocked a Kentucky punt: Southern Miss, Sept. 3, 2016 Blocked a Kentucky field goal: Florida, Sept. 25, 2010
Scored 50 points: 52 by Tennessee, Oct. 31, 2015 SCORED 10 OR LESS POINTS: 10 BY MURRAY STATE, SEPT. 15, 2018 Shut Out Kentucky: 0-40 by Vanderbilt, Nov. 3, 2012 Shut Out Kentucky in 2nd half: by Mississippi State, Oct. 21, 2017 Rushed for 300 yards: 333 by Northwestern, Dec. 29, 2017 Passed for 300 yards: 308 by Vanderbilt, Nov. 11, 2017 Had 500 yards of total offense: 562 by Louisville, Nov. 25, 2017 Recorded a safety: Louisville, Aug. 31, 2008 Blocked a Kentucky field goal: Florida, Sept. 25, 2010 Blocked a Kentucky PAT: at Vanderbilt, Nov. 16, 2013
Scored 50 points: 52 by Tennessee, Oct. 31, 2015 SCORED 10 OR LESS POINTS: 10 BY MURRAY STATE, SEPT. 15, 2018 Shut Out Kentucky: 0-40 by Vanderbilt, Nov. 3, 2012 Shut Out Kentucky in 2nd half: by Mississippi State, Oct. 21, 2017 Rushed for 300 yards: 338 by Northwestern, Dec. 29, 2017 Passed for 300 yards: 308 by Vanderbilt, Nov. 11, 2017 Had 500 yards of total offense: 562 by Louisville, Nov. 25, 2017 Recorded a safety: Louisville, Aug. 31, 2008 Blocked a Kentucky field goal: Florida, Sept. 25, 2010 Blocked a Kentucky PAT: at Vanderbilt, Nov. 16, 2013 Had a player with 30 rush attempts: 32, Justin Jackson (Northwestern), Dec. 29, 2017
Scored 50 points: 52 by Tennessee, Oct. 31, 2015 ScoreD 10 OR LESS POINTS: 10 BY MURRAY STATE, SEPT. 15, 2018 Shut Out Kentucky: 0-40 by Vanderbilt, Nov. 3, 2012 Shut Out Kentucky in 2nd half: by Mississippi State, Oct. 21, 2017 Rushed for 300 yards: 333 by Northwestern, Dec. 29, 2017 Passed for 300 yards: 308 by Vanderbilt, Nov. 1, 2017 Had 500 yards of total offense: 562 by Louisville, Nov. 25, 2017 Recorded a safety: Louisville, Aug. 31, 2008 Blocked a Kentucky field goal: Florida, Sept. 3, 2016 Blocked a Kentucky Field goal: Florida, Sept. 25, 2010 Blocked a kentucky Tat Vanderbilt, Nov. 16, 2013 Had a player with 30 rush attempts: 32, Justin Jackson (Northwestern), Dec. 29, 2017 Had a player with 100 yards rushing: 157, Justin Jackson (Northwestern), Dec. 29, 2017
Scored 50 points: 52 by Tennessee, Oct. 31, 2015 SCORED 10 OR LESS POINTS: 10 BY MURRAY STATE, SEPT. 15, 2018 Shut Out Kentucky: 0-40 by Vanderbilt, Nov. 3, 2012 Shut Out Kentucky in 2nd half: by Mississippi State, Oct. 21, 2017 Rushed for 300 yards: 333 by Northwestern, Dec. 29, 2017 Passed for 300 yards: 308 by Vanderbilt, Nov. 11, 2017 Had 500 yards of total offense: 562 by Louisville, Nov. 25, 2017 Recorded a safety: Louisville, Aug. 31, 2008 Blocked a Kentucky field goal: Florida, Sept. 25, 2010 Blocked a Kentucky PAT: at Vanderbilt, Nov. 16, 2013 Had a player with 30 rush attempts: 32, Justin Jackson (Northwestern), Dec. 29, 2017 Had a player with 100 yards rushing: 157, Justin Jackson (Morthwestern), Dec. 29, 2017 Had a player with 200 yards rushing: 252 by Anthony Dixon (MSU), Oct. 31, 2009
Scored 50 points: 52 by Tennessee, Oct. 31, 2015 SCORED 10 OR LESS POINTS: 10 BY MURRAY STATE, SEPT. 15, 2018 Shut Out Kentucky: 0-40 by Vanderbilt, Nov. 3, 2012 Shut Out Kentucky in 2nd half: by Mississippi State, Oct. 21, 2017 Rushed for 300 yards: 333 by Northwestern, Dec. 29, 2017 Passed for 300 yards: 308 by Vanderbilt, Nov. 11, 2017 Had 500 yards of total offense: 562 by Louisville, Nov. 25, 2017 Recorded a safety: Louisville, Aug. 31, 2008 Blocked a Kentucky field goal: Florida, Sept. 25, 2010 Blocked a Kentucky PAT: at Vanderbilt, Nov. 16, 2013 Had a player with 30 rush attempts: 32, Justin Jackson (Northwestern), Dec. 29, 2017 Had a player with 100 yards rushing: 157, Justin Jackson, 112, Jeremy Larkin
Scored 50 points: 52 by Tennessee, Oct. 31, 2015 SCORED 10 OR LESS POINTS: 10 BY MURRAY STATE, SEPT. 15, 2018 Shut Out Kentucky: 0-40 by Vanderbilt, Nov. 3, 2012 Shut Out Kentucky in 2nd half: by Mississippi State, Oct. 21, 2017 Rushed for 300 yards: 333 by Northwestern, Dec. 29, 2017 Passed for 300 yards: 308 by Vanderbilt, Nov. 11, 2017 Had 500 yards of total offense: 562 by Louisville, Nov. 25, 2017 Recorded a safety: Louisville, Aug. 31, 2008 Blocked a Kentucky field goal: Florida, Sept. 25, 2010 Blocked a Kentucky PAT: at Vanderbilt, Nov. 16, 2013 Had a player with 30 rush attempts: 32, Justin Jackson (Northwestern), Dec. 29, 2017 Had a player with 100 yards rushing: 157, Justin Jackson (Morthwestern), Dec. 29, 2017 Had a player with 200 yards rushing: 252 by Anthony Dixon (MSU), Oct. 31, 2009
Scored 50 points: 52 by Tennessee, Oct. 31, 2015 SCORED 10 OR LESS POINTS: 10 BY MURRAY STATE, SEPT. 15, 2018 Shut Out Kentucky: 0-40 by Vanderbilt, Nov. 3, 2012 Shut Out Kentucky in 2nd half: by Mississippi State, Oct. 21, 2017 Rushed for 300 yards: 333 by Northwestern, Dec. 29, 2017 Passed for 300 yards: 308 by Vanderbilt, Nov. 11, 2017 Had 500 yards of total offense: 562 by Louisville, Nov. 25, 2017 Recorded a safety: Louisville, Aug. 31, 2008 Blocked a Kentucky field goal: Florida, Sept. 3, 2016 Blocked a Kentucky field goal: Florida, Sept. 25, 2010 Blocked a Kentucky PAT: at Vanderbilt, Nov. 16, 2013 Had a player with 30 rush attempts: 32, Justin Jackson (Northwestern), Dec. 29, 2017 Had a player with 100 yards rushing: 157, Justin Jackson, 112, Jeremy Larkin (Northwestern), Dec. 29, 2017
Scored 50 points: 52 by Tennessee, Oct. 31, 2015 SCORED 10 OR LESS POINTS: 10 BY MURRAY STATE, SEPT. 15, 2018 Shut Out Kentucky: 0-40 by Vanderbilt, Nov. 3, 2012 Shut Out Kentucky in 2nd half: by Mississippi State, Oct. 21, 2017 Rushed for 300 yards: 333 by Northwestern, Dec. 29, 2017 Passed for 300 yards: 308 by Vanderbilt, Nov. 11, 2017 Had 500 yards of total offense: 562 by Louisville, Nov. 25, 2017 Recorded a safety: Louisville, Aug. 31, 2008 Blocked a Kentucky field goal: Florida, Sept. 3, 2016 Blocked a Kentucky PAT: at Vanderbilt, Nov. 16, 2013 Had a player with 30 rush attempts: 32, Justin Jackson (Northwestern), Dec. 29, 2017 Had a player with 100 yards rushing: 157, Justin Jackson, 112, Jeremy Larkin (Northwestern), Dec. 29, 2017 Had a player with 40 pass attempts: 43 by Kyle Shurmur (Vanderbilt, Nov. 11, 2017)
Scored 50 points: 52 by Tennessee, Oct. 31, 2015 SCORED 10 OR LESS POINTS: 10 BY MURRAY STATE, SEPT. 15, 2018 Shut Out Kentucky: 0-40 by Vanderbilt, Nov. 3, 2012 Shut Out Kentucky in 2nd half: by Mississippi State, Oct. 21, 2017 Rushed for 300 yards: 333 by Northwestern, Dec. 29, 2017 Passed for 300 yards: 308 by Vanderbilt, Nov. 11, 2017 Had 500 yards of total offense: 562 by Louisville, Nov. 25, 2017 Recorded a safety: Louisville, Aug. 31, 2008 Blocked a Kentucky field goal: Florida, Sept. 3, 2016 Blocked a Kentucky field goal: Florida, Sept. 25, 2010 Blocked a Kentucky PAT: at Vanderbilt, Nov. 16, 2013 Had a player with 30 rush attempts: 32, Justin Jackson (Northwestern), Dec. 29, 2017 Had a player with 100 yards rushing: 157, Justin Jackson (MSU), Oct. 31, 2009 Had two players with 100 yards rushing: 157, Justin Jackson, 112, Jeremy Larkin (Northwestern), Dec. 29, 2017 Had a player with 40 pass attempts: 43 by Kyle Shurmur (Vanderbilt, Nov. 11, 2017) Had a player with 25 pass completions: 30 by Kyle Shurmur (Vanderbilt, Nov. 11, 2017)
Scored 50 points: 52 by Tennessee, Oct. 31, 2015 ScoreD 10 OR LESS POINTS: 10 BY MURRAY STATE, SEPT. 15, 2018 Shut Out Kentucky: 0-40 by Vanderbilt, Nov. 3, 2012 Shut Out Kentucky in 2nd half: by Mississippi State, Oct. 21, 2017 Rushed for 300 yards: 338 by Vonthwestern, Dec. 29, 2017 Passed for 300 yards: 338 by Vanderbilt, Nov. 11, 2017 Had 500 yards of total offense: 562 by Louisville, Nov. 25, 2017 Recorded a safety: Louisville, Aug. 31, 2008 Blocked a Kentucky punt: Southern Miss, Sept. 3, 2016 Blocked a Kentucky FAT: at Vanderbilt, Nov. 16, 2013 Had a player with 30 rush attempts: 32, Justin Jackson (Northwestern), Dec. 29, 2017 Had a player with 100 yards rushing: 157, Justin Jackson (Northwestern), Dec. 29, 2017 Had a players with 100 yards rushing: 157, Justin Jackson, 112, Jeremy Larkin (Northwestern), Dec. 29, 2017 Had a player with 42 pass attempts: 43 by Kyle Shurmur (Vanderbilt, Nov. 11, 2017) Had a player with 30 oyards passing: 308 by Kyle Shurmur (Vanderbilt, Nov. 11, 2017)
Scored 50 points: 52 by Tennessee, Oct. 31, 2015 SCORED 10 OR LESS POINTS: 10 BY MURRAY STATE, SEPT. 15, 2018 Shut Out Kentucky: 0-40 by Vanderbilt, Nov. 3, 2012 Shut Out Kentucky in 2nd half: by Mississippi State, Oct. 21, 2017 Rushed for 300 yards: 333 by Northwestern, Dec. 29, 2017 Passed for 300 yards: 338 by Vanderbilt, Nov. 11, 2017 Had 500 yards of total offense: 562 by Louisville, Nov. 25, 2017 Recorded a safety: Louisville, Aug. 31, 2008 Blocked a Kentucky punt: Southern Miss, Sept. 3, 2016 Blocked a Kentucky Field goal: Florida, Sept. 25, 2010 Blocked a Kentucky Field goal: Florida, Sept. 25, 2010 Had a player with 100 yards rushing: 157, Justin Jackson (Northwestern), Dec. 29, 2017 Had a player with 100 yards rushing: 157, Justin Jackson, (MSU), Oct. 31, 2009 Had two players with 100 yards rushing: 157, Justin Jackson, 112, Jeremy Larkin (Northwestern), Dec. 29, 2017 Had a player with 40 pass attempts: 43 by Kyle Shurmur (Vanderbilt, Nov. 11, 2017) Had a player with 300 yards passing: 308 by Kyle Shurmur (Vanderbilt, Nov. 11, 2017) Had a player with 300 yards passing: 183 by Aaron Murray and 189 by Hutson
Scored 50 points: 52 by Tennessee, Oct. 31, 2015 SCORED 10 OR LESS POINTS: 10 BY MURRAY STATE, SEPT. 15, 2018 Shut Out Kentucky: 0-40 by Vanderbilt, Nov. 3, 2012 Shut Out Kentucky in 2nd half: by Mississippi State, Oct. 21, 2017 Rushed for 300 yards: 333 by Northwestern, Dec. 29, 2017 Passed for 300 yards: 308 by Vanderbilt, Nov. 11, 2017 Had 500 yards of total offense: 562 by Louisville, Nov. 25, 2017 Recorded a safety: Louisville, Aug. 31, 2008 Blocked a Kentucky field goal: Florida, Sept. 3, 2016 Blocked a Kentucky Falt a Vanderbilt, Nov. 16, 2013 Had a player with 30 rush attempts: 32, Justin Jackson (Northwestern), Dec. 29, 2017 Had a player with 100 yards rushing: 157, Justin Jackson (Northwestern), Dec. 29, 2017 Had a player with 100 yards rushing: 157, Justin Jackson, 112, Jeremy Larkin (Northwestern), Dec. 29, 2017 Had a player with 40 pass attempts: 43 by Kyle Shurmur (Vanderbilt, Nov. 11, 2017) Had a player with 300 yards passing: 308 by Kyle Shurmur (Vanderbilt, Nov. 11, 2017) Had a player with 300 yards passing: 183 by Aaron Murray and 189 by Hutson Mason (Georgia), Nov. 23, 2013
Scored 50 points: 52 by Tennessee, Oct. 31, 2015 SCORED 10 OR LESS POINTS: 10 BY MURRAY STATE, SEPT. 15, 2018 Shut Out Kentucky: 0-40 by Vanderbilt, Nov. 3, 2012 Shut Out Kentucky in 2nd half: by Mississippi State, Oct. 21, 2017 Rushed for 300 yards: 333 by Northwestern, Dec. 29, 2017 Passed for 300 yards: 308 by Vanderbilt, Nov. 11, 2017 Had 500 yards of total offense: 562 by Louisville, Nov. 25, 2017 Recorded a safety: Louisville, Aug. 31, 2008 Blocked a Kentucky field goal: Florida, Sept. 25, 2010 Blocked a Kentucky field goal: Florida, Sept. 25, 2010 Blocked a Kentucky PAT: at Vanderbilt, Nov. 16, 2013 Had a player with 30 vush attempts: 32, Justin Jackson (Northwestern), Dec. 29, 2017 Had a player with 100 yards rushing: 157, Justin Jackson (Northwestern), Dec. 29, 2017 Had a player with 100 yards rushing: 157, Justin Jackson, 112, Jeremy Larkin (Northwestern), Dec. 29, 2017 Had a player with 40 pass attempts: 43 by Kyle Shurmur (Vanderbilt, Nov. 11, 2017) Had a player with 300 yards passing: 308 by Kyle Shurmur (Vanderbilt, Nov. 11, 2017) Had a player with 100 yards passing: 183 by Aaron Murray and 189 by Hutson Mason (Georgia), Nov. 23, 2013
Scored 50 points: 52 by Tennessee, Oct. 31, 2015 SCORED 10 OR LESS POINTS: 10 BY MURRAY STATE, SEPT. 15, 2018 Shut Out Kentucky: 0-40 by Vanderbilt, Nov. 3, 2012 Shut Out Kentucky in 2nd half: by Mississippi State, Oct. 21, 2017 Rushed for 300 yards: 338 by Northwestern, Dec. 29, 2017 Passed for 300 yards: 338 by Vanderbilt, Nov. 1, 2017 Had 500 yards of total offense: 562 by Louisville, Nov. 25, 2017 Recorded a safety: Louisville, Aug. 31, 2008 Blocked a Kentucky punt: Southern Miss, Sept. 3, 2016 Blocked a Kentucky Field goal: Florida, Sept. 25, 2010 Blocked a Kentucky PAT: at Vanderbilt, Nov. 16, 2013 Had a player with 30 rush attempts: 32, Justin Jackson (Northwestern), Dec. 29, 2017 Had a player with 100 yards rushing: 157, Justin Jackson (Northwestern), Dec. 29, 2017 Had a player with 100 yards rushing: 157, Justin Jackson, 112, Jeremy Larkin (Northwestern), Dec. 29, 2017 Had a player with 40 pass attempts: 43 by Kyle Shurmur (Vanderbilt, Nov. 11, 2017) Had a player with 30 vards passing: 308 by Kyle Shurmur (Vanderbilt, Nov. 11, 2017) Had a player with 100 yards passing: 183 by Aaron Murray and 189 by Hutson Mason (Georgia), Nov. 23, 2013 Had a player with 100 yards receiving: 129, Emanuel Hall (Missouri), Oct. 7, 2017 Had a player with 200 yards receiving: 129, Emanuel Hall (Missouri), Oct. 7, 2017 Had a player with 200 yards receiving: 111, Korey Robertson and 103, Quez Watkins
Scored 50 points: 52 by Tennessee, Oct. 31, 2015 SCORED 10 OR LESS POINTS: 10 BY MURRAY STATE, SEPT. 15, 2018 Shut Out Kentucky: 0-40 by Vanderbilt, Nov. 3, 2012 Shut Out Kentucky in 2nd half: by Mississippi State, Oct. 21, 2017 Rushed for 300 yards: 333 by Northwestern, Dec. 29, 2017 Passed for 300 yards: 308 by Vanderbilt, Nov. 11, 2017 Had 500 yards of total offense: 562 by Louisville, Nov. 25, 2017 Recorded a safety: Louisville, Aug. 31, 2008 Blocked a Kentucky field goal: Florida, Sept. 25, 2010 Blocked a Kentucky PAT: at Vanderbilt, Nov. 16, 2013 Had a player with 30 rush attempts: 32, Justin Jackson (Northwestern), Dec. 29, 2017 Had a player with 100 yards rushing: 157, Justin Jackson (Northwestern), Dec. 29, 2017 Had a player with 40 pass attempts: 43 by Kyle Shurmur (Vanderbilt, Nov. 11, 2017) Had a player with 300 yards passing: 308 by Kyle Shurmur (Vanderbilt, Nov. 11, 2017) Had a player with 100 yards passing: 183 by Aaron Murray and 189 by Hutson Mason (Georgia), Nov. 23, 2013 Had a player with 10 pass receptions: 10, Ryan Markush (EKU), Sept. 9, 2017 Had a player with 100 yards receiving: 129, Emanuel Hall (Missouri), Oct. 7, 2017 Had a player with 100 yards receiving: 216 by Demarcus Robinson (Florida), Sept. 13, 2014 Had two players with 100 yards receiving: 111, Korey Robertson and 103, Quez Watkins (Southern Miss), Sept. 2, 2017
Scored 50 points: 52 by Tennessee, Oct. 31, 2015 SCORED 10 OR LESS POINTS: 10 BY MURRAY STATE, SEPT. 15, 2018 Shut Out Kentucky: 0-40 by Vanderbilt, Nov. 3, 2012 Shut Out Kentucky in 2nd half: by Mississippi State, Oct. 21, 2017 Rushed for 300 yards: 333 by Northwestern, Dec. 29, 2017 Passed for 300 yards: 308 by Vanderbilt, Nov. 11, 2017 Had 500 yards of total offense: 562 by Louisville, Nov. 25, 2017 Recorded a safety: Louisville, Aug. 31, 2008 Blocked a Kentucky field goal: Florida, Sept. 25, 2010 Blocked a Kentucky PAT: at Vanderbilt, Nov. 16, 2013 Had a player with 30 vush attempts: 32, Justin Jackson (Northwestern), Dec. 29, 2017 Had a player with 100 yards rushing: 157, Justin Jackson (Northwestern), Dec. 29, 2017 Had a player with 400 pass attempts: 43 by Kyle Shurmur (Vanderbilt, Nov. 11, 2017) Had a player with 300 yards passing: 308 by Kyle Shurmur (Vanderbilt, Nov. 11, 2017) Had a player with 300 yards passing: 183 by Aaron Murray and 189 by Hutson Mason (Georgia), Nov. 23, 2013 Had a player with 100 yards receiving: 129, Emanuel Hall (Missouri), Oct. 7, 2017 Had a player with 100 yards receiving: 129, Emanuel Hall (Missouri), Oct. 7, 2017 Had a player with 100 yards receiving: 111, Korey Robertson and 103, Quez Watkins (Southern Miss), Sept. 2, 2017 Had a player return a kickoff for a TD: Evan Berry (UT), 100 yards, Oct. 31, 2015
Scored 50 points: 52 by Tennessee, Oct. 31, 2015 SCORED 10 OR LESS POINTS: 10 BY MURRAY STATE, SEPT. 15, 2018 Shut Out Kentucky: 0-40 by Vanderbilt, Nov. 3, 2012 Shut Out Kentucky in 2nd half: by Mississippi State, Oct. 21, 2017 Rushed for 300 yards: 333 by Northwestern, Dec. 29, 2017 Passed for 300 yards: 308 by Vanderbilt, Nov. 11, 2017 Had 500 yards of total offense: 562 by Louisville, Nov. 25, 2017 Recorded a safety: Louisville, Aug. 31, 2008 Blocked a Kentucky field goal: Florida, Sept. 25, 2010 Blocked a Kentucky field goal: Florida, Sept. 25, 2010 Blocked a Kentucky PAT: at Vanderbilt, Nov. 16, 2013 Had a player with 30 vush attempts: 32, Justin Jackson (Northwestern), Dec. 29, 2017 Had a player with 100 yards rushing: 157, Justin Jackson (Northwestern), Dec. 29, 2017 Had a player with 100 yards rushing: 157, Justin Jackson, 112, Jeremy Larkin (Northwestern), Dec. 29, 2017 Had a player with 40 pass attempts: 43 by Kyle Shurmur (Vanderbilt, Nov. 11, 2017) Had a player with 300 yards passing: 308 by Kyle Shurmur (Vanderbilt, Nov. 11, 2017) Had a player with 100 yards passing: 183 by Aaron Murray and 189 by Hutson Mason (Georgia), Nov. 23, 2013 Had a player with 100 yards receiving: 129, Emanuel Hall (Missouri), Oct. 7, 2017 Had a player with 100 yards receiving: 129, Emanuel Hall (Missouri), Oct. 7, 2017 Had a player with 100 yards receiving: 111, Korey Robertson and 103, Quez Watkins (Southern Miss), Sept. 2, 2017 Had a player return a punt for a TD: Cameron Sutton (UT), 84 yards, Oct. 31, 2015
Scored 50 points: 52 by Tennessee, Oct. 31, 2015 SCORED 10 OR LESS POINTS: 10 BY MURRAY STATE, SEPT. 15, 2018 Shut Out Kentucky: 0-40 by Vanderbilt, Nov. 3, 2012 Shut Out Kentucky in 2nd half: by Mississippi State, Oct. 21, 2017 Rushed for 300 yards: 333 by Northwestern, Dec. 29, 2017 Passed for 300 yards: 308 by Vanderbilt, Nov. 11, 2017 Had 500 yards of total offense: 562 by Louisville, Nov. 25, 2017 Recorded a safety: Louisville, Aug. 31, 2008 Blocked a Kentucky field goal: Florida, Sept. 25, 2010 Blocked a Kentucky PAT: at Vanderbilt, Nov. 16, 2013 Had a player with 30 vush attempts: 32, Justin Jackson (Northwestern), Dec. 29, 2017 Had a player with 100 yards rushing: 157, Justin Jackson (Northwestern), Dec. 29, 2017 Had a player with 400 pass attempts: 43 by Kyle Shurmur (Vanderbilt, Nov. 11, 2017) Had a player with 300 yards passing: 308 by Kyle Shurmur (Vanderbilt, Nov. 11, 2017) Had a player with 300 yards passing: 183 by Aaron Murray and 189 by Hutson Mason (Georgia), Nov. 23, 2013 Had a player with 100 yards receiving: 129, Emanuel Hall (Missouri), Oct. 7, 2017 Had a player with 100 yards receiving: 129, Emanuel Hall (Missouri), Oct. 7, 2017 Had a player with 100 yards receiving: 111, Korey Robertson and 103, Quez Watkins (Southern Miss), Sept. 2, 2017 Had a player return a kickoff for a TD: Evan Berry (UT), 100 yards, Oct. 31, 2015

Had a player return an interception for a TD: Kyle Queiro (Northwestern), 26 yards, Dec. 29, 2017

HAD A PLAYER RETURN A FUMBLE FOR A TD: DEVONNI REED (CENTRAL MICHIGAN), 20 YARDS, SEPT. 1, 2018





# KENTUCKY 35, CENTRAL MICHIGAN 20

# SEPT. 1, 2018 • LEXINGTON, KY KROGER FIELD (49,138)



Looking ripe for an upset because it kept coughing up the football, Kentucky eventually tightened its grip on it as well as Central Michigan.

The Wildcats' depth on both sides of the ball also helped them avoid a potential disaster.

A.J. Rose and Benny Snell, Jr. each rushed for two touchdowns, Gunnar Hoak came off the bench to throw the go-ahead TD pass and Kentucky overcame four first-half turnovers to beat Central Michigan 35-20 in its season opener. For a while the upset-minded Chippewas seemed poised

to make the Wildcats their third Power Five victim in as many

seasons by building a 17-7, second-quarter lead and scoring all their points off two interceptions and two fumbles. Kentucky rallied with two TDs over the final four minutes of the half, including Hoak's 24-yard scoring pass to David Bouvier for a 21-20 edge with 14 seconds remaining.

Kentucky shut out CMU from there, limiting the Mid-American Conference team to 97 second-half yards while outgaining them 427-255 overall to improve to 7-0 in the series.

The Wildcats' offense in particular used strength in numbers to overcome those self-inflicted setbacks.

Snell had TD runs of 52 and 11 yards to finish with 125 yards rushing on 20 attempts. Rose, a sophomore, rushed for TDs of 55 and 4 yards on the way to 104 on eight carries and his first career 100-yard game as Kentucky dominated the ground game 299-118.

Hoak meanwhile demonstrated why it's good to have an able backup with a gutsy bailout after starter Terry Wilson left the game with a shoulder injury sustained while throwing his second interception. The sophomore led Kentucky 71 yards in 41 seconds and hit Bouvier down the middle for his first career TD that shifted momentum for good. Stoops sidestepped a question about using both QBs next week at Florida but stressed

the importance of having them ready after seeing it pay off when Kentucky needed it.

### SCORING SUMMARY

Central Michigan	3	17	0	0	-	20
Kentucky	7	14	7	7	-	35

1st 03:16 CMU - ARMSTRONG, M. 26 yd field goal, 7-41 2:57 3 - 0 01:20 UK - Asim Rose 55 yd run (Miles Butler kick), 4-76 1:49 3 - 7

- O1:20 KF ASIM ROSE 35 VI full (Wiles butter Nick), 4-70 1:43 5 7
   O5:51 CMU GWILLY, K. 4 yd run (ARMSTRONG, M. kick), 14-80 7:03 10 7
   O5:33 CMU REED, Devonni 20 yd fumble rec (ARMSTRONG, M. kick) 17 7
   O4:00 UK Benny Snell 52 yd run (Miles Butler kick), 6-76 1:24 17 14
   O1:01 CMU ARMSTRONG, M. 22 yd field goal, 4-6 0:28 20 14
- 00:14 UK David Bouvier 24 yd pass from Gunnar Hoak (Miles Butler kick), 6-71 0:41 20 21 3rd 04:01 UK - Benny Snell 11 yd run (Miles Butler kick), 3-40 1:16 20 - 28
- 4th 14:53 UK Asim Rose 4 yd run (Miles Butler kick), 6-58 2:10 20 35

# TEAM STATISTICS CMU

1	First Downs	11	27
	Rush Att./Net Rush	39/118	43/299
	Passing C/A/I	17/27/0	15/27/2
	Offensive Plays	66	70
	Total Offense	255	427
	Fumbles/Lost	1/0	5/2
	Penalties/Yards	12/106	3/40
	Punts/Average	9/46.7	4/50.0
	Third-Down Conv.	6 of 18	7 of 13
	Time of Possession	31:52	28:08

#### INDIVIDUAL STATISTICS

RUSHING (ATT.-YD.-TD)

CMU – Poljan 16-47, Ward 11-36, Gwilly 10-26-1 UK – Snell 20-125-2, Rose 8-104-2

#### PASSING (COMP-ATT-INT-YARDS-TD)

CMU - 17-27-0-137-0 UK – Wilson 11-18-2-78-0. Hoak 4-9-0-50-1

#### RECEIVING (REC-YARDS-TD)

CMU - Cole 4-51, Childress 2-23, Gwilly 2-16, Sabbagh 2-11, Raimann 2-11, Cossou 2-10 UK – Bowden 5-17, Bouvier 3-48, Conrad 3-9

#### TACKLES

CMU - Reed 14, Apsey 7

UK - Daniel 11, Allen 10



KENTUCKY 27, #25 FLORIDA 16

# SEPT. 8, 2018 • GAINESVILLE, FLA. BEN HILL GRIFFIN STADIUM (80,651)

Benny Snell, Jr. rushed for 175 yards as Kentucky ended a 31-year losing streak against Florida, topping the Gators 27-16 in Gainesville.

Quarterback Terry Wilson completed 11 of 16 passes for 151 yards and a pair of touchdowns, while also rushing for 105 yards and a score.

The win was Kentucky's first over Florida since 1986, and the Cats' first win in Gainesville since 1979.

After the Kentucky defense forced Florida to punt on the opening possession of the game, the Wildcats got on the board. The Cats covered 91 yards in nine plays, capped by a

29-yard touchdown pass from Wilson to David Bouvier. Miles Butler nailed the point after and Kentucky led 7-0 with 5:07 left in the first quarter.

Florida answered with a scoring drive of its own, but the UK defense kept the Gators out of the end zone. Florida was on the UK three-yard line, but a sack by Phil Hoskins and a third-down stop forced the Gators to attempt a 29-yard field goal, which Evan McPherson converted, cutting the UK lead to 7-3.

After Kentucky was forced to punt, Florida went 63 yards in just four plays, scoring on an 18-yard pass from Feleipe Franks to Moral Stephens, giving the Gators a 10-7 lead.

Kentucky would get into Florida territory twice more in the first half, but both drives ended in turnovers. The Cats defense would hold on both occasions, and the Gators held a 10-7 halftime lead.

The Cats took the second-half kickoff and put together an impressive scoring drive. Leaning on Snell, Kentucky drove 90 yards in 10 plays, with Snell covering 36 of those yards. Wilson had a pair of big plays in the drive, with a 19-yard run on third down, and the drive capper, a 24-yard designed run for a touchdown. Butler's PAT was good and Kentucky led 14-10 with 9:49 left in the third quarter.

After a Florida punt, Kentucky struck again. This time, the Cats went 78 yards in just five plays, with Wilson connecting with Lynn Bowden, Jr. for a 54-yard touchdown. The PAT was good and Kentucky led 21-10 with 4:11 left in the third quarter.

Late in the fourth quarter, Franks hit Freddie Swain with a touchdown pass to cut Kentucky's lead to 21-16, after a two-point conversion failed.

The scoring ended when Davonte Robinson recovered a fumble and returned it 30 yards for a score on the game's final play.

#### SCORING SUMMARY

SLU	IRING SUMMARY							
Kent	ucky	7	0	14	6	-	27	
Florid	da	0	10	0	6	-	16	
1st 2nd	05:07 UK - David Bouvier 29 14:03 UF - McPherson,E. 29 08:27 UF - Stephens,M. 18	yd field	goal, 11	-69 6:00	7 - 3			
3rd	09:49 UK - Terry Wilson 24							
	04:11 UK - Lynn Bowden 54	yd pass	s from Te	rry Wilso	n (Miles	Butle	r kick), 5-78 2:24 21 - 10	

4th 03:34 UF - Swain,F. 4 yd pass from Franks,F. (franks,F. pass failed), 15-99 5:22 21 - 16 00:00 UK - D. Robinson 30 yd fumble recovery 27 - 16

TEAM STATISTICS	UK	UF
First Downs	20	24
Rush Att./Net Rush	41/303	29/128
Passing C/A/I	11/16/1	17/38/1
Offensive Plays	57	67
Total Offense	454	360
Fumbles/Lost	1/1	2/1
Penalties/Yards	12/114	6/55
Punts/Average	4/39.2	3/36.3
Third-Down Conv.	9 of 13	7 of 13
Time of Possession	31:10	28:50

**KENTUCKY** 

23

# INDIVIDUAL STATISTICS

RUSHING (ATT.-YD.-TD) UK – Snell 27-175, Wilson 10-105-1, Rose 4-23

UF - Franks 11-44, Perine 4-34, Scarlett 7-25, Davis 4-15, Toney 2-10

#### PASSING (COMP-ATT-INT-YARDS-TD)

UK - Wilson 11-16-1-151-2

UF - Franks 17-38-1-232-2

#### RECEIVING (REC-YARDS-TD)

UK - Bowden 4-79-1, Bouvier 2-43-1, Snell 2-8, Conrad 2-3, Richardson 1-18 UF - Swain 3-30-1, Toney 2-35, Scarlett 2-34, Jefferson 2-31, Davis 2-25, Cleveland 2-21

H.

#### TACKLES

- UK Daniel 11, West 8, Edwards 6, Jones 6 UF - Jackson 9, Joseph 8, Stiner 8, Gardner 8
- JF Jackson 9, Joseph 8, Stiner 8, Gardner 8



# KENTUCKY 48, MURRAY STATE 10

2018 **RECAPS** 

# 3

# SEPT. 15, 2018 • LEXINGTON, KY KROGER FIELD (48,217)



Kentucky football coach Mark Stoops wasn't worried about his team overlooking Murray State following a 27-16 win at Florida.

Despite a slow start, the Wildcats (3-0) outscored the Racers 31-7 in the second half and rolled to a 48-10 victory Saturday. Murray had trouble stopping Kentucky quarterback Terry Wilson, who threw for 163 yards and rushed for 80 more to keep the Wildcats perfect on the season.

Coming off an 11-point victory over the Gators that ended a 31-game losing streak in their Southeastern Conference

opener, the Wildcats (3-0) showed no signs of a letdown and overwhelmed the Racers from start to finish. Leading 17-3 at the break, Kentucky pulled

way in the second half. Traditionally the Wildcats have struggled against FCS opponents and needed overtime to fend off Ohio Valley Conference member Eastern Kentucky in a 34-27 win in

2015. The task was much easier this time for Kentucky. Paced by Wilson, the Wildcats used a balanced offense to defeat the Racers, amassing 528 yards of offense, including 245 on the ground. Wilson targeted nine different receivers, mainly Lynn Bowden, Jr., who caught eight passes for 89 yards. Wilson and backup Gunnar Hoak threw for 240 yards and one touchdown.

Benny Snell, Jr. collected 75 yards on 15 carries and added a score. In limited action in the second half, Snell had just four carries as A.J. Rose and Sihiem King collected a bulk of the carries in the second half.

In a surprise trick play, Snell completed a shovel pass to Wilson, who then handed the ball off to Zy'Aire Hughes for a 49-yard score to end the third quarter. Snell's block downfield created a wide-open path to the end zone for Hughes in his first career touchdown.

Murray avoided the shutout on Gabrie Vicente's 29-yard field goal at the end of the first half. Racers quarterback Drew Anderson competed 15-of-32 passes for 118 yards. Backup signal caller Preston Rice scored Murray's lone touchdown with a 21-yard run with 30 seconds remaining.

Overall, Stoops was pleased with the win and likes the where his team stands following the first three weeks of the regular season.

uri	ray State	0	3	0	7	-	10	
Cent	ucky	7	10	17	14	-	48	
t	11:09 UK - Terry Wilsor	n 42 yd run (N	∕liles But	ler kick),	8-91 3:5	510-	7	
nd	11:29 UK - Miles Butler	40 yd field g	oal, 7-16	3:22 0 -	10			
	01:43 UK - Benny Snell	7 yd run (Mil	es Butler	<sup>r</sup> kick), 14	1-64 6:4	70-1	7	
	00:00 MUR - VICENTE,	Gabrie 29 yd	field goa	l, 8-64 1	:43 3 - 1	7		
rd	07:19 UK - Miles Butler	38 yd field g	oal, 16-5	6 6:42 3	- 20			
	03:07 UK - Asim Rose 3	, ,						
00:05 UK - Zy'Aire Hughes 49 yd pass from Benny Snell (Miles Butler kick), 3-56 1:26 3 - 34								
	th 10:16 UK - Allen Dailey 23 yd pass from Gunnar Hoak (Miles Butler kick), 4-80 1:53 3 - 41							
th								
th	03:38 UK - Danny Clark	2 yd run (Mi	les Butle	r kick), 8	-55 3:59	3 - 48		
th		2 yd run (Mi	les Butle	r kick), 8	-55 3:59	3 - 48		
th TEA	03:38 UK - Danny Clark	2 yd run (Mil ton 21 yd rur	les Butle	r kick), 8	-55 3:59	3 - 48		
TEA	03:38 UK - Danny Clark 00:30 MUR - RICE, Pres	2 yd run (Mil ton 21 yd rur M	les Butle n (VICENT	r kick), 8	-55 3:59 e kick), !	3 - 48		
TEA Firs	03:38 UK - Danny Clark 00:30 MUR - RICE, Pres	2 yd run (Mil ton 21 yd rur M	les Butle n (VICENT <b>UR</b>	r kick), 8∙ ΓE, Gabri	-55 3:59 e kick), ! UK	3 - 48		
TEA Firs	03:38 UK - Danny Clark 00:30 MUR - RICE, Pres M STATISTICS st Downs	2 yd run (Mil ton 21 yd rur M 21	les Butlei n (VICENT <b>UR</b> 17	r kick), 8 FE, Gabri	-55 3:59 e kick), 9 <b>UK</b> 28	3 - 48		
TEA Firs Rus Pas	03:38 UK - Danny Clark 00:30 MUR - RICE, Pres M STATISTICS st Downs sh Att./Net Rush	2 yd run (Mil ton 21 yd rur M 21 20,	les Butlen (VICENT UR 17 /122	r kick), 8 FE, Gabri	-55 3:59 e kick), 9 UK 28 43/245	3 - 48		
TEA Firs Rus Pas Off	03:38 UK - Danny Clark 00:30 MUR - RICE, Pres M STATISTICS st Downs sh Att./Net Rush ssing C/A/I	2 yd run (Mil ton 21 yd rur M 21 20,	les Butlen (VICENT UR 17 /122 /41/1	r kick), 8 FE, Gabri	-55 3:59 e kick), 9 UK 28 43/245 24/31/0	3 - 48		
TEA Firs Rus Pas Off Tot	03:38 UK - Danny Clark 00:30 MUR - RICE, Pres M STATISTICS st Downs sh Att./Net Rush ssing C/A/I ensive Plays	2 yd run (Mil ton 21 yd rur M 21 20	les Butlen (VICENT UR 17 /122 /41/1 62	r kick), 8 FE, Gabri	-55 3:59 e kick), 9 UK 28 43/245 24/31/0 74	3 - 48		
TEA Firs Rus Pas Off Tot Fur	03:38 UK - Danny Clark 00:30 MUR - RICE, Pres M STATISTICS at Downs sh Att./Net Rush sising C/A/I iensive Plays tal Offense	2 yd run (Mil ton 21 yd run M 21 20,	les Butler (VICENT UR /17 /122 /41/1 62 802	r kick), 8 FE, Gabri	-55 3:59 e kick), 9 28 43/245 24/31/0 74 528	3 - 48		
TEA Firs Rus Pas Off Tot Fur Per	03:38 UK - Danny Clark 00:30 MUR - RICE, Pres M STATISTICS the Downs sh Att./Net Rush sising C/A/I ensive Plays tal Offense mbles/Lost	2 yd run (Mil ton 21 yd run M 21 20, 3 3 8	les Butler (VICENT UR 17 /122 /41/1 62 302 1/0	r kick), 8- FE, Gabri 2	-55 3:59 e kick), 9 28 43/245 24/31/0 74 528 2/0	3 - 48		
TEA Firs Rus Pas Off Tot Fur Per Pur	03:38 UK - Danny Clark 00:30 MUR - RICE, Pres M STATISTICS the Downs sh Att./Net Rush ssing C/A/I eensive Plays ald Offense mbles/Lost nalties/Yards	2 yd run (Mil ton 21 yd run 21 20, 3 3 8 5/	les Butler (VICENT 17 /122 /41/1 62 302 1/0 \$/60	r kick), 8 ГЕ, Gabri 2	-55 3:59 e kick), 9 28 43/245 24/31/0 74 528 2/0 7/67	3 - 48		

#### INDIVIDUAL STATIST

RUSHING (ATT.-YD.-TD) UK – Wilson 13-80, Snell 15-75, Rodriguez 2-43, King 6-26, Rose 5-19, Clark 1-2 MUR - Castille 8-58, Penick 7-27, Rice 2-25, Nichols 3-7, Anderson 1-1, Feggins 0-4

#### PASSING (COMP-ATT-INT-YARDS-TD)

UK - Wilson 19-25-0-163-0, Hoak 4-5-0-77-1, Snell 1-1-0-43-1 MUR - Anderson 15-32-0-118-0, Bentley 4-6-1-25-0, Rice 1-3-0-37-0

#### RECEIVING (REC-YARDS-TD)

UK - Bowden 8-89, Baker 4-25, Conrad 3-24, Thomas 2-51, Dailey 2-38 MUR - Honeycutt 4-76, Hayes 4-35, Gray 3-14

KENTUCKY.

ŦŁ

#### TACKLES

24

UK - Edwards 5, Baity 4, West 4, Davis 4, Allen 4 MUR - Sanford 7, Koclanakis 7, Catis 7

# 2018 GAME-BY-GAME STARTERS

# **OFFENSIVE STARTERS**

	TE/WR	LT	LG	С	RG	RT	WR	WR/TE	WR	RB	QB
vs. Central Mich.	Conrad	Watkins	Stenberg	Jackson	Stallings	Asafo-Adjei	Baker	Bowden	Richardson	Snell	Wilson
at Florida	Conrad	Price	Stenberg	Jackson	Stallings	Asafo-Adjei	Baker	Bowden	Richardson	Snell	Wilson
vs. Murray State	Conrad	Price	Stenberg	Jackson	Stallings	Asafo-Adjeu	Baker	Bowden	Richardson	Snell	Wilson
vs. Miss. State											
vs. South Carolina											
at Texas A&M											
vs. Vanderbilt											
at Missouri											
vs. Georgia											
at Tennessee											
vs. Middle Tenn.											
at Louisville											

# **DEFENSIVE STARTERS**

	DE	DE	NG/NICK	DT	SLB/NICK	WLB	MLB	СВ	SS	FS	СВ
vs. Central Mich.	Allen	Carter	Griffin	Middleton	Watson	J. Jones	Daniel	Baity	Edwards	West	L. Johnson
at Florida	Allen	Carter	Bohanna	Middleton	Griffin	J. Jones	Daniel	Baity	Edwards	West	L. Johnson
vs. Murray State	Allen	Carter	Dubose	Middleton	Griffin	J. Jones	Daniel	Baity	Edwards	West	L. Johnson
vs. Miss. State											
vs. South Carolina											
at Texas A&M											
vs. Vanderbilt											
at Missouri											
vs. Georgia											
at Tennessee											
vs. Middle Tenn.											
at Louisville											



# 2018 STATISTICS

# 2018 GAME-BY-GAME STATISTICS

Game	Score	First Downs	Time of Possession	Rushing (No-Yds-TD)	Passing (Cmp-Att-Int-Yds-TD)	Total Offense (Plays-Yds-TD)	3rd Down Conversions	Fumbles- Lost
KENTUCKY	35	27	28:08	43-299-4	15-27-2-128-1	70-427-5	7-of-13	5-2
vs. Central Michigan	20	11	31:52	39-118-1	17-27-0-137-0	66-255-1	6-of-18	1-0
KENTUCKY	27	20	31:10	41-303-1	11-16-1-151-2	57-454-3	9-of-13	1-1
at Florida	16	24	28:50	29-128-0	17-38-1-232-2	67-360-2	7of-13	2-1
KENTUCKY	48	28	35:55	43-245-4	24-31-0-283-2	74-528-6	6-of-12	2-0
vs. Murray State	10	17	24:05	21-122-1	20-41-1-180-0	62-302-1	9-of-16	1-0
KENTUCKY vs. Mississippi State								
KENTUCKY vs. South Carolina								
KENTUCKY at Texas A&M								
KENTUCKY vs. Vanderbilt								
KENTUCKY at Missouri								
KENTUCKY vs. Georgia								
KENTUCKY at Tennessee								
KENTUCKY vs. Middle Tennessee								
KENTUCKY at Louisville								

# **GAME-BY GAME RUSHING**

(No-Yds-TD)	Clark	Hoak	King	Rose	Rodriguez	Snell	Wilson
vs. Central Michigan	DNP	0-0-0	6-32-0	8-104-2	0-0-0	20-125-2	9-38-0
at Florida	DNP	DNP	0-0-0	4-23-0	0-0-0	27-175-0	10-105-1
vs. Murray State	1-2-1	0-0-0	6-26-0	5-19-1	2-43-0	15-75-1	13-80-1
vs. Mississippi State							
vs. South Carolina							
at Texas A&M							
vs. Vanderbilt							
at Missouri							
vs. Georgia							
at Tennessee							
vs. Middle Tennessee							
at Louisville							

# **GAME-BY GAME RECEIVING**

(Rec-Yds-TD)	Ali	Baker	Bouvier	Bowden	Conrad	Dailey	Epps	Hayes	Hughes	Richardson	Rigg	Thomas
vs. Central Michigan	1-14-0	1-21-0	3-48-1	5-17-0	3-9-0	0-0-0	0-0-0	0-0-0	0-0-0	0-0-0	0-0-0	1-12-0
at Florida	0-0-0	0-0-0	2-43-1	4-79-1	2-3-0	0-0-0	0-0-0	0-0-0	0-0-0	1-18-0	0-0-0	0-0-0
vs. Murray State	1-1-0	4-25-0	0-0-0	8-89-0	3-24-0	2-38-1	0-0-0	0-0-0	0-49-1	0-0-0	1-5-0	2-51-0
vs. Mississippi State												
vs. South Carolina												
at Texas A&M												
vs. Vanderbilt												
at Missouri												
vs. Georgia												
at Tennessee												
vs. Middle Tennessee												
at Louisville												



# **GAME-BY-GAME PASSING**

(Cmp-Att-Int-Yds-TD)	Hoak	Wilson
vs. Central Michigan	4-9-0-50-1	11-18-2-78-0
at Florida	DNP	11-16-1-151-2
vs. Murray State	4-5-0-77-1	19-25-0-163-0
vs. Mississippi St.		
vs. South Carolina		
at Texas A&M		
vs. Vanderbilt		
at Missouri		
vs. Georgia		
at Tennessee		
vs. Middle Tenn.		
at Louisville		

# **GAME-BY-GAME PUNTING**

(No-Yds-Avg-LG-In20)	Duffy
vs. Central Michigan	4-200-50.0-54-2
at Florida	4-157-39.2-43-2
vs. Murray State	1-54-54.0-54-1
vs. Mississippi State	
vs. South Carolina	
at Texas A&M	
vs. Vanderbilt	
at Missouri	
vs. Georgia	
at Tennessee	
vs. Middle Tennessee	
at Louisville	

# **GAME-BY-GAME FIELD GOALS**

**KENTUCKY** 

27

FG Made (Miss)	Butler
vs. Central Michigan	-
at Florida	-
vs. Murray State	40, 38
vs. Mississippi State	
vs. South Carolina	
at Texas A&M	
vs. Vanderbilt	
at Missouri	
vs. Georgia	
at Tennessee	
vs. Middle Tennessee	
at Louisville	

# GAME-BY GAME DEFENSIVE LINE (Tackles-Tackles-For-Loss-Sacks)

Game	Allen	Bohanna	Carter	Ke. Daniel	Dubose	Hoskins	Looney	McCall	Middleton	Taylor
vs. Central Mich.	10-3.0-1	2-0-0	2-0-0	1-0-0	3-1-1	3-0-0	3-0-0	0-0-0	1-0-0	3-0-0
at Florida	5-0.5-1.0	0-0-0	2-0-0	0-0-0	0-0-0	2-1.0-1.0	1-0-0	0-0-0	1-1.0-0	0-0-0
vs. Murray State	4-0-0	0-0-0	0-0-0	3-0-0	2-0-0	2-0-0	0-0-0	3-1.5-1	0-0-0	1-0-0
vs. Miss. State										
vs. South Carolina										
at Texas A&M										
vs. Vanderbilt										
at Missouri										
vs. Georgia										
at Tennessee										
vs. Middle Tenn.										
at Louisville										

# **GAME-BY GAME LINEBACKERS** (Tackles-Tackles-For-Loss-Sacks-Pass Breakups)

Game	Ka. Daniel	Davis	Jones	Oats	Square	Watson	Wright
vs. Central Mich.	11-0-0-0	1-0-0-0	8-1.5-1-0	0-0-0-0	3-0-0-0	6-0-0-1	0-0-0-0
at Florida	11-0.5-0-0	0-0-0-0	6-0-0-0	0-0-0-0	2-0-0-0	1-0-0-0	0-0-0-0
vs. Murray State	3-1.0-0-0	4-0-0-1	2-0-0-4	1-0-0-0	2-0.5-1-0	0-0-0-0	3-0-0-1
vs. Miss. State							
vs. South Carolina							
at Texas A&M							
vs. Vanderbilt							
at Missouri							
vs. Georgia							
at Tennessee							
vs. Middle Tenn.							
at Louisville							

# **GAME-BY GAME DEFENSIVE BACKS** (Tackles-Pass Breakups-Int.)

Game	Ajian	Baity	Corker	Edwards	Griffin	L. Johnson	Z. Johnson	Nesbitt	Robinson	West	Westry
vs. Central Mich.	0-0-0	2-0-0	2-0-0	2-0-0	0-0-0	1-0-0	2-0-0	0-0-0	3-0-0	7-0-0	1-0-0
at Florida	0-0-0	3-2-0	0-0-0	6-1-0	4-0-0	3-1-0	1-0-0	0-0-0	1-0-0	8-0-1	1-0-0
vs. Murray State	2-0-0	4-0-0	1-0-0	5-0-0	1-1-0	0-0-0-	0-0-0	1-0-0	1-1-0	4-1-0	2-0-0
vs. Miss. State											
vs. South Carolina											
at Texas A&M											
vs. Vanderbilt											
at Missouri											
vs. Georgia											
at Tennessee											
vs. Middle Tenn.											
at Louisville											



# 2018 MISCELLANEOUS STATISTICS

# TURNOVERS

		FO	RCED BY KENTU	СКҮ			FORCED BY	OPPONENT	
Opponent	Fum	Int	Tot	Margin	UK Pts Off	Fum	Int	Tot	Opp Pts Off
vs. Central Michigan	0	0	0	-4	0	2	2	4	20
at Florida	1	1	2	0	6	1	1	2	0
vs. Murray State	0	1	1	+1	7	0	0	0	0
vs. Mississippi State									
vs. South Carolina									
at Texas A&M									
vs. Vanderbilt									
at Missouri									
vs. Georgia									
at Tennessee									
vs. Middle Tennessee									
at Louisville									
TOTALS	1	2	3	-3	13	3	3	6	20

# **KENTUCKY BIG PLAYS**

			RUSHING				PAS	SING		SPEC	IAL TEAMS
Opponent	15+	20+	30+	40+	50+	20+	30+	40+	50+	Block	Return for TD
vs. Central Michigan	2	2	2	2	2	2	0	0	0	0	0
at Florida	5	4	1	1	0	2	1	1	1	0	1
vs. Murray State	5	3	1	1	0	6	2	2	0	0	0
vs. Mississippi State											
vs. South Carolina											
at Texas A&M											
vs. Vanderbilt											
at Missouri											
vs. Georgia											
at Tennessee											
vs. Middle Tennessee											
at Louisville											
TOTALS	2	2	2	2	2	2	0	0	0	0	0

# **OPPONENT BIG PLAYS**

			RUSHING				PAS	SING		SPEC	AL TEAMS
Opponent	15+	20+	30+	40+	50+	20+	30+	40+	50+	Block	Return for TD
vs. Central Michigan	1	0	0	0	0	2	2	0	0	0	1
at Florida	2	1	0	0	0	1	1	0	0	0	0
vs. Murray State	3	2	1	0	0	3	2	0	0	0	0
vs. Mississippi State											
vs. South Carolina											
at Texas A&M											
vs. Vanderbilt											
at Missouri											
vs. Georgia											
at Tennessee											
vs. Middle Tennessee											
at Louisville											
TOTALS	1	0	0	0	0	2	2	0	0	0	1

# **DRIVE CHART STATISTICS**

Opponent	No.	Avg Plays	Avg Yds	Avg Time	For TD	Avg Plays	Avg Yds	Avg Time
vs. Central Michigan	15	4.6	28.4	1:52	5	5.0	64.2	1:28
at Florida	9	6.3	50.4	3:28	3	8.0	86.3	4:01
vs. Murray State	10	7.4	52.8	3:25.5	6	7.3	69.6	3:27
vs. Mississippi State								
vs. South Carolina								
at Texas A&M								
vs. Vanderbilt								
at Missouri								
vs. Georgia								
at Tennessee								
vs. Middle Tennessee								
at Louisville								

KENTUCKY.

29

HK.



# 2018 EXPLOSIVE PLAYS

# **RUNS 15+**

Rodriguez, 16 yards
Rodriguez, 27 yards
(2 rush for 43 yards, 21.5 avg., 0 TD)
Rose, 55 yards*
<u>(1 rush for 55 yards, 55.0 avg., 1 TD)</u>
Snell, 52 yards*
Snell, 44 yards
Snell, 20 yards
Snell, 17 yards
(4 rush for 133 yards, 33.2 avg., 1 TD)
Wilson, 31 yards
Wilson, 19 yards
Wilson, 24 yards*
Wilson, 42 yards*
Wilson, 21 yards
<u>(5 rush for 137 yards, 27.4 avg., 2 TD)</u>
Total: 12 rush for 368 yards, 30.6 avg, 4 TD

#### RECEIVING 20+

Baker, 21 yards
(1 rec. for 21 yards, 21.0 avg., 0 TD)
Bouvier, 24 yards*
Bouvier, 29 yards*
(2 rec. for 53 yards, 26.5 avg., 2 TD)
Bowden, 54 yards*
Bowden, 25 yards
Bowden, 24 yards
Bowden, 20 yards
(4 rec. for 123 yards, 30.7 avg., 1 TD)
Dailey, 23 yards*
(1 rec. for 23 yards, 23.0 avg., 1 TD)
Hughes, 49 yards*
(1 rec. for 49 yards, 49.0 avg., 1 TD)
Thomas, 40 yards
(1 rec. for 40 yards, 40.0 avg., 0 TD)
Total: 10 rec. for 309 yards, 30.9 avg., 5 TD)

# KICK RETURNS 30+

n/a (<u>0 return for 0 yards, 0.0 avg.</u>) Total: 0 returns for 0 yards, 0.0 avg, 0 TD

#### PUNT RETURNS 20+

Bouvier, 21 yards (<u>1 return for 21 yards, 21.0 avg.</u>) Total: 1 return for 21 yards, 21.0 avg.

### DEFENSIVE RETURNS 20+

D. Robinson, 20 yards\* (<u>1 return for 20 yards, 20.0 avg.</u>) Total: (1 returns for 20 yards, 20.0 avg.)

**Total: 24 plays for 718 yards, 29.9 avg.** *\* denotes a touchdown scoring play* 

#### OPPONENT BIG PLAYS

OPPONENT BIG PLATS						
Total:						
Run (15+)	6 for 2	124 yds				
Receiving (20+)	6 for 2	191 yds				
Kick Returns (30+)	0 for (	) yds				
Punt Returns (20+)	1 for 2	25 yds				
Defensive Returns (20+)	2 for S	56 yds				
TOTAL: 15 for 396 yards (2	6.4 avg.)					
UK LONG PLAYS (20+) BY THE NUMBERS						
20+ Plays By Yards	No.	TD				
100+	0	0				
90-99	0	0				
80-89	0	0				
70-79	0	0				
60-69	0	0				
50-59	2	3				
40-49	4	2				
30-39	2	1				
20-29	12	4				
TOTAL	20	10				
20+ Plays By Type	No.	TD				
Rushing	9	4				
Passing	9	5				
Punt returns	1	0				
Kick returns (30+)	0	0				
Interceptions	0	0				
Fumble returns	1	1				
TOTAL	20	10				

# 2018 STATISTICS

# 2018 SCORING DRIVE ANALYSIS

# **GAME-BY-GAME SCORING DRIVES**

Game	Plays/Yards	Time (Poss.)	Qtr./Clock	Res.	Scoring Play
CMU	4/76	1:49	1/1:20	TD	Rose 55 yd rush
CMU	6/76	1:24	2/4:00	TD	Snell 52 yd rush
CMU	6/71	0:41	2/0:14	TD	Bouvier 24 yd pass from Hoak
CMU	3/40	1:16	3/4:01	TD	Snell 11 yd rush
CMU	6/58	2:10	4/14:53	TD	Rose 4 yd rush
UF	9/91	4:33	1/5:07	TD	Bouvier 29 yd pass from T. Wilson
UF	10/90	2:08	2/8:27	TD	T. Wilson 24 yd rush
UF	5/78	2:24	3/4:11	TD	Bowden 54 yd pass from T. Wilson
UF	0/0	0:00	4/0:00	TD	D. Robinson 20 yd fumble recovery
MSU	8/91	3:51	1/11:09	TD	T. Wilson 42 yd rush
MSU	7/16	3:22	2/11:29	FG	Butler 40 yd FG
MSU	14/64	6:47	2/1:43	TD	Snell 7 yd rush
MSU	16/56	6:42	3/7:19	FG	Butler 38 yd FG
MSU	7/72	2:46	3/3:07	TD	Rose 3 yd rush
MSU	3/56	1:26	3/0:05	TD	Hughes 49 yd TD rush
MSU	4/80	1:53	4/10:16	TD	Dailey 23 yd TD pass from Hoak
MSU	8/55	3:59	4/3:38	TD	Clark 2 yd rush

# GAME OPENING DRIVES

	KENTUCKY		ОРРО	NENT
Game	Res/Pts	Yds	Res/Pts	Yds
vs. Central Michigan	Punt/0	5	Punt/0	6
at Florida	TD/7	91	Punt/0	41
vs. Murray State	TD/7	91	Punt/0	28
vs. Mississippi State				
vs. South Carolina				
at Texas A&M				
vs. Vanderbilt				
at Missouri				
vs. Georgia				
at Tennessee				
vs. Middle Tennessee				
at Louisville				
Total/Avg	14/4.6	187/62.3	0/0	75/25.0

# **2ND HALF OPENING DRIVES**

	KENTUCKY		ОРРО	NENT
Game	Res/Pts	Yds	Res/Pts	Yds
vs. Central Michigan	Punt/0	4	Punt/0	22
at Florida	TD/7	90	Punt/0	25
vs. Murray State	FG/3	56	Punt/0	-2
vs. Mississippi State				
vs. South Carolina				
at Texas A&M				
vs. Vanderbilt				
at Missouri				
vs. Georgia				
at Tennessee				
vs. Middle Tennessee				
at Louisville				
Total/Avg	10/3.3	150/50.0	0/0	45/15.0

# **DRIVE ANALYSIS**

Game	Total Drive	TD	FG	MFG	Р	TO	4DN
vs. Central Michigan	15	5	0	0	4	4	0-1
at Florida	9	3	0	0	4	2	0-0
vs. Murray State	10	6	2	0	1	0	3-3
vs. Mississippi State							
vs. South Carolina							
at Texas A&M							
vs. Vanderbilt							
at Missouri							
vs. Georgia							
at Tennessee							
vs. Middle Tennessee							
at Louisville							
Totals	34	14	2	0	9	6	3-4

# **GAME-BY-GAME TD DRIVES**

Yds	TD	Drive	Poss. Time	TDs	Plays	TDs
0-9	4	0	00:00-00:59	1	1	-
10-19	1	0	01:00-01:59	5	2	-
20-29	4	0	02:00-02:59	3	3	2
30-39	0	0	03:00-03:59	2	4	2
40-49	2	1	04:00-04:59	1	5	1
50-59	3	3	05:00-05:59	1	6	3
60-69	0	1	06:00-06:59	1	7	1
70-79	0	5	07:00-07:59	-	8	2
80-89	0	1	08:00-08:59	-	9	1
90-99	0	3	09:00-09:59	-	10	1
Total	14	14	10:00-10:59	-	11	-
			11:00-11:59	-	12	-
			12:00-12:59	-	13	-
			13:00-13:59	-	14	1
			14:00-14:59	-	15	-
			15:00 - +	-	16	-

KENTUCKY, **K** 



# **KENTUCKY RECORDS**

# CAREER RECEIVING YARDAGE LEADERS

CAN	REER RECEIVING YA	RDAGE LEADERS				
#	Player	Years	Rec	Yards	Avg	TD
1.	Craig Yeast	1995-98	208	2,899	13.9	28
2.	Keenan Burton	2003-07	189	2,376	12.6	25
3.	Derek Abney	2000-03	197	2,339	11.9	18
4.	Garrett Johnson	2014-17	155	2,089	13.5	11
5.	Dicky Lyons Jr.	2004, 2006-08	141	1,752	12.4	18
6.	Quentin McCord	1996, 1998-2000	112	1,743	15.6	15
7.	La'Rod King	2009-12	134	1,706	12.7	17
8.	Randall Cobb	2008-10	144	1,661	11.5	13
9.	Anthony White	1996-99	194	1,520	7.8	8
10.	Felix Wilson	1977-79	90	1,508	16.8	10
11.	Tom Hutchinson Kevin Coleman	1960-62	94 107	1,483	15.7 13.3	9 12
12. 13.	Larry Seiple	1995-98 1964-66	107 72	1,428 1,422	13.3 19.8	13 10
15. 14.	Jacob Tamme	2004-07	133	1,422	19.8	10
14. 15.	Jeff Badet	2013, 2015-16	82	1,385	16.9	7
16.	Rafael Little	2004-07	131	1,324	10.1	5
17.	James Whalen	1997-99	120	1,324	11.0	13
18.	Rick Kestner	1963-65	82	1,280	15.6	10
19.	Chris Matthews	2009-10	93	1,279	13.9	12
20.	Ryan Timmons	2013-16	112	1,254	11.2	5
21.	Derek Smith	1999-2001	89	1,224	13.8	9
22.	Phil Logan	1987-90	83	1,219	14.7	7
23.	Steve Meilinger	1951-53	75	1,210	16.1	17
24.	Steve Johnson	2006-07	72	1,200	16.6	14
25.	Javess Blue	2013-14	72	1,111	15.4	9
26.	Dorian Baker	2014-present	93	1,061	11.4	6
26.	Derek Homer	1997-2000	129	1,052	8.2	2
27.	Demarco Robinson	2011-14	86	1,028	12.0	3
				Vordo	A	TD
<u>#</u> 1.	Player Sonny Collins	Years 1972-75	Att 777	Yards 3,835	Avg. 4.9	<b>TD</b> 26
1. 2.	Moe Williams	1972-75	618	3,333	4.9 5.4	26
2. 3.	Rafael Little	2004-07	580	2,996	5.2	16
4.	Mark Higgs	1984-87	532	2,892	5.4	25
5.	Benny Snell Jr.	2016-present	510	2,799	5.5	35
6.	George Adams	1981-84	638	2,648	4.2	25
7.	Derrick Locke	2007-10	518	2,618	5.1	22
8.	S. "Boom" Williams	2014-16	366	2,511	6.9	18
9.	Artose Pinner	1000 2002			4.0	
	Altose i milei	1999-2002	438	2,105	4.8	17
10.	Marc Logan	1999-2002 1983-86	438 389	2,105 1,769	4.8 4.5	17 11
10. 11.						
	Marc Logan	1983-86	389	1,769	4.5	11
11. 12. 13.	Marc Logan Derrick Ramsey Anthony White Jojo Kemp	1983-86 1975-77 1996-99 2013-16	389 446 364 338	1,769 1,764 1,758 1,709	4.5 3.9 4.8 5.1	11 25 11 19
11. 12. 13. 14.	Marc Logan Derrick Ramsey Anthony White Jojo Kemp Rodger Bird	1983-86 1975-77 1996-99 2013-16 1963-65	389 446 364 338 397	1,769 1,764 1,758 1,709 1,699	4.5 3.9 4.8 5.1 4.2	11 25 11 19 21
11. 12. 13. 14. 15.	Marc Logan Derrick Ramsey Anthony White Jojo Kemp Rodger Bird Derek Homer	1983-86 1975-77 1996-99 2013-16 1963-65 1997-2000	389 446 364 338 397 353	1,769 1,764 1,758 1,709 1,699 1,689	4.5 3.9 4.8 5.1 4.2 4.8	11 25 11 19 21 11
11. 12. 13. 14. 15. 16.	Marc Logan Derrick Ramsey Anthony White Jojo Kemp Rodger Bird Derek Homer Ivy Joe Hunter	1983-86 1975-77 1996-99 2013-16 1963-65 1997-2000 1985-88	389 446 364 338 397 353 361	1,769 1,764 1,758 1,709 1,699 1,689 1,687	4.5 3.9 4.8 5.1 4.2 4.8 4.7	11 25 11 19 21 11 19
<ol> <li>11.</li> <li>12.</li> <li>13.</li> <li>14.</li> <li>15.</li> <li>16.</li> <li>17.</li> </ol>	Marc Logan Derrick Ramsey Anthony White Jojo Kemp Rodger Bird Derek Homer Ivy Joe Hunter Bill Leskovar	1983-86 1975-77 1996-99 2013-16 1963-65 1997-2000 1985-88 1949-51	389 446 364 338 397 353 361 324	1,769 1,764 1,758 1,709 1,699 1,689 1,687 1,664	4.5 3.9 4.8 5.1 4.2 4.8 4.7 5.1	11 25 11 19 21 11 19 9
<ol> <li>11.</li> <li>12.</li> <li>13.</li> <li>14.</li> <li>15.</li> <li>16.</li> <li>17.</li> <li>18.</li> </ol>	Marc Logan Derrick Ramsey Anthony White Jojo Kemp Rodger Bird Derek Homer Ivy Joe Hunter Bill Leskovar Steve Campassi	1983-86 1975-77 1996-99 2013-16 1963-65 1997-2000 1985-88 1949-51 1949-51	389 446 364 338 397 353 361 324 370	1,769 1,764 1,758 1,709 1,699 1,689 1,687 1,664 1,609	4.5 3.9 4.8 5.1 4.2 4.8 4.7 5.1 4.3	11 25 11 19 21 11 19 9 8
<ol> <li>11.</li> <li>12.</li> <li>13.</li> <li>14.</li> <li>15.</li> <li>16.</li> <li>17.</li> <li>18.</li> <li>19.</li> </ol>	Marc Logan Derrick Ramsey Anthony White Jojo Kemp Rodger Bird Derek Homer Ivy Joe Hunter Bill Leskovar Steve Campassi Raymond Sanders	1983-86 1975-77 1996-99 2013-16 1963-65 1997-2000 1985-88 1949-51 1972-75 2010-13	389 446 364 338 397 353 361 324 370 340	1,769 1,764 1,758 1,709 1,699 1,689 1,687 1,664 1,609 1,542	4.5 3.9 4.8 5.1 4.2 4.8 4.7 5.1 4.3 4.5	11 25 11 19 21 11 19 9 8 11
<ol> <li>11.</li> <li>12.</li> <li>13.</li> <li>14.</li> <li>15.</li> <li>16.</li> <li>17.</li> <li>18.</li> <li>19.</li> <li>20.</li> </ol>	Marc Logan Derrick Ramsey Anthony White Jojo Kemp Rodger Bird Derek Homer Ivy Joe Hunter Bill Leskovar Steve Campassi Raymond Sanders Al Baker	1983-86 1975-77 1996-99 2013-16 1963-65 1997-2000 1985-88 1949-51 1972-75 2010-13 1986-90	389 446 364 338 397 353 361 324 370 340 378	1,769 1,764 1,758 1,709 1,699 1,689 1,687 1,664 1,609 1,542 1,534	4.5 3.9 4.8 5.1 4.2 4.8 4.7 5.1 4.3 4.5 4.1	11 25 11 19 21 11 19 9 8 11 15
<ol> <li>11.</li> <li>12.</li> <li>13.</li> <li>14.</li> <li>15.</li> <li>16.</li> <li>17.</li> <li>18.</li> <li>19.</li> <li>20.</li> <li>21.</li> </ol>	Marc Logan Derrick Ramsey Anthony White Jojo Kemp Rodger Bird Derek Homer Ivy Joe Hunter Bill Leskovar Steve Campassi Raymond Sanders Al Baker Mike Fanuzzi	1983-86 1975-77 1996-99 2013-16 1963-65 1997-2000 1985-88 1949-51 1972-75 2010-13 1986-90 1971-74	389 446 364 338 397 353 361 324 370 340 378 344	1,769 1,764 1,758 1,709 1,699 1,689 1,687 1,664 1,609 1,542 1,534 1,484	<ul> <li>4.5</li> <li>3.9</li> <li>4.8</li> <li>5.1</li> <li>4.2</li> <li>4.8</li> <li>4.7</li> <li>5.1</li> <li>4.3</li> <li>4.5</li> <li>4.1</li> <li>4.3</li> </ul>	11 25 11 19 21 11 19 9 8 11 15 16
<ol> <li>11.</li> <li>12.</li> <li>13.</li> <li>14.</li> <li>15.</li> <li>16.</li> <li>17.</li> <li>18.</li> <li>19.</li> <li>20.</li> <li>21.</li> <li>22.</li> </ol>	Marc Logan Derrick Ramsey Anthony White Jojo Kemp Rodger Bird Derek Homer Ivy Joe Hunter Bill Leskovar Steve Campassi Raymond Sanders Al Baker Mike Fanuzzi Bobby Cravens	1983-86 1975-77 1996-99 2013-16 1963-65 1997-2000 1985-88 1949-51 1972-75 2010-13 1986-90 1971-74 1956-58	389 446 364 338 397 353 361 324 370 340 378 344 323	1,769 1,764 1,758 1,709 1,699 1,689 1,687 1,664 1,609 1,542 1,534 1,484 1,448	4.5 3.9 4.8 5.1 4.2 4.8 4.7 5.1 4.3 4.5 4.1 4.3 4.5	11 25 11 19 21 11 19 9 8 11 15 16 6
<ol> <li>11.</li> <li>12.</li> <li>13.</li> <li>14.</li> <li>15.</li> <li>16.</li> <li>17.</li> <li>18.</li> <li>19.</li> <li>20.</li> <li>21.</li> <li>22.</li> <li>23.</li> </ol>	Marc Logan Derrick Ramsey Anthony White Jojo Kemp Rodger Bird Derek Homer Ivy Joe Hunter Bill Leskovar Steve Campassi Raymond Sanders Al Baker Mike Fanuzzi Bobby Cravens Tony Dixon	1983-86 1975-77 1996-99 2013-16 1963-65 1997-2000 1985-88 1949-51 1972-75 2010-13 1986-90 1971-74 1956-58 2004, 2006-08	389 446 364 338 397 353 361 324 370 340 378 344 323 345	1,769 1,764 1,758 1,709 1,699 1,689 1,687 1,667 1,667 1,542 1,534 1,534 1,484 1,488	4.5 3.9 4.8 5.1 4.2 4.8 4.7 5.1 4.3 4.5 4.1 4.3 4.5 4.0	11 25 11 19 21 11 19 9 8 11 15 16 6 16
<ol> <li>11.</li> <li>12.</li> <li>13.</li> <li>14.</li> <li>15.</li> <li>16.</li> <li>17.</li> <li>18.</li> <li>19.</li> <li>20.</li> <li>21.</li> <li>22.</li> <li>23.</li> <li>24.</li> </ol>	Marc Logan Derrick Ramsey Anthony White Jojo Kemp Rodger Bird Derek Homer Ivy Joe Hunter Bill Leskovar Steve Campassi Raymond Sanders Al Baker Mike Fanuzzi Bobby Cravens Tony Dixon Alfred Rawls	1983-86 1975-77 1996-99 2013-16 1963-65 1997-2000 1985-88 1949-51 1972-75 2010-13 1986-90 1971-74 1956-58 2004, 2006-08 1988-89	389 446 364 338 397 353 361 324 370 340 378 344 323 345 286	1,769 1,764 1,758 1,709 1,699 1,689 1,687 1,664 1,609 1,542 1,534 1,484 1,488 1,370	4.5 3.9 4.8 5.1 4.2 4.8 4.7 5.1 4.3 4.5 4.1 4.3 4.5 4.0 4.8	11 25 11 19 21 11 19 9 8 11 15 16 6 16 16
<ol> <li>11.</li> <li>12.</li> <li>13.</li> <li>14.</li> <li>15.</li> <li>16.</li> <li>17.</li> <li>18.</li> <li>19.</li> <li>20.</li> <li>21.</li> <li>22.</li> <li>23.</li> <li>24.</li> <li>25.</li> </ol>	Marc Logan Derrick Ramsey Anthony White Jojo Kemp Rodger Bird Derek Homer Ivy Joe Hunter Bill Leskovar Steve Campassi Raymond Sanders Al Baker Mike Fanuzzi Bobby Cravens Tony Dixon Alfred Rawls Randy Brooks	1983-86 1975-77 1996-99 2013-16 1963-65 1997-2000 1985-88 1949-51 1972-75 2010-13 1986-90 1971-74 1956-58 2004, 2006-08 1988-89 1976-80	389 446 364 338 397 353 361 324 370 340 378 344 323 345 286 358	1,769 1,764 1,758 1,709 1,689 1,687 1,664 1,609 1,542 1,544 1,484 1,484 1,388 1,370 1,314	4.5 3.9 4.8 5.1 4.2 4.8 4.7 5.1 4.3 4.5 4.1 4.3 4.5 4.0 4.8 3.7	11 25 11 19 21 11 19 9 8 11 15 16 6 16 16 16 6
<ol> <li>11.</li> <li>12.</li> <li>13.</li> <li>14.</li> <li>15.</li> <li>16.</li> <li>17.</li> <li>18.</li> <li>19.</li> <li>20.</li> <li>21.</li> <li>22.</li> <li>23.</li> <li>24.</li> <li>25.</li> <li>26.</li> </ol>	Marc Logan Derrick Ramsey Anthony White Jojo Kemp Rodger Bird Derek Homer Ivy Joe Hunter Bill Leskovar Steve Campassi Raymond Sanders Al Baker Mike Fanuzzi Bobby Cravens Tony Dixon Alfred Rawls Randy Brooks Randall Cobb	1983-86 1975-77 1996-99 2013-16 1963-65 1997-2000 1985-88 1949-51 1972-75 2010-13 1986-90 1971-74 1956-58 2004, 2006-08 1988-89 1976-80 2008-10	389 446 364 338 397 353 361 324 370 340 378 344 323 345 286 358 228	1,769 1,764 1,758 1,709 1,699 1,687 1,664 1,609 1,542 1,534 1,484 1,348 1,370 1,314 1,313	4.5 3.9 4.8 5.1 4.2 4.8 4.7 5.1 4.3 4.5 4.1 4.3 4.5 4.0 4.8 3.7 5.8	11 25 11 19 21 11 19 9 8 11 15 16 6 16 16 6 22
11. 12. 13. 14. 15. 16. 17. 18. 19. 20. 21. 22. 23. 24. 25. 26. 27.	Marc Logan Derrick Ramsey Anthony White Jojo Kemp Rodger Bird Derek Homer Ivy Joe Hunter Bill Leskovar Steve Campassi Raymond Sanders Al Baker Mike Fanuzzi Bobby Cravens Tony Dixon Alfred Rawls Randy Brooks Randy Brooks Randy Brooks	1983-86 1975-77 1996-99 2013-16 1963-65 1997-2000 1985-88 1949-51 1972-75 2010-13 1986-90 1971-74 1956-58 2004, 2006-08 1988-89 1976-80 2008-10 1946-49	389 446 364 338 397 353 361 324 370 340 378 344 323 345 286 358 228 228 295	1,769 1,764 1,758 1,709 1,699 1,687 1,664 1,609 1,542 1,534 1,484 1,348 1,370 1,314 1,313 1,297	4.5 3.9 4.8 5.1 4.2 4.8 4.7 5.1 4.3 4.5 4.1 4.3 4.5 4.0 4.8 3.7 5.8 4.4	$ \begin{array}{c} 11\\ 25\\ 11\\ 19\\ 21\\ 11\\ 19\\ 9\\ 8\\ 11\\ 15\\ 16\\ 6\\ 16\\ 16\\ 6\\ 22\\ 15\\ \end{array} $
<ol> <li>11.</li> <li>12.</li> <li>13.</li> <li>14.</li> <li>15.</li> <li>16.</li> <li>17.</li> <li>18.</li> <li>19.</li> <li>20.</li> <li>21.</li> <li>22.</li> <li>23.</li> <li>24.</li> <li>25.</li> <li>26.</li> <li>27.</li> <li>28.</li> </ol>	Marc Logan Derrick Ramsey Anthony White Jojo Kemp Rodger Bird Derek Homer Ivy Joe Hunter Bill Leskovar Steve Campassi Raymond Sanders Al Baker Mike Fanuzzi Bobby Cravens Tony Dixon Alfred Rawls Randall Cobb Don Phelps Chris Hill	1983-86 1975-77 1996-99 2013-16 1963-65 1997-2000 1985-88 1949-51 1972-75 2010-13 1986-90 1971-74 1956-58 2004, 2006-08 1988-89 1976-80 2008-10 1946-49 1975-78	389 446 364 397 353 361 324 370 340 378 344 323 345 286 358 228 228 2295 260	1,769 1,764 1,758 1,709 1,689 1,687 1,664 1,664 1,542 1,534 1,484 1,488 1,370 1,313 1,297 1,264	4.5 3.9 4.8 5.1 4.2 4.8 4.7 5.1 4.3 4.5 4.1 4.3 4.5 4.0 4.8 3.7 5.8 4.4 4.9	$11 \\ 25 \\ 11 \\ 19 \\ 21 \\ 11 \\ 19 \\ 9 \\ 8 \\ 11 \\ 15 \\ 16 \\ 6 \\ 16 \\ 16 \\ 6 \\ 22 \\ 15 \\ 4$
11. 12. 13. 14. 15. 16. 17. 18. 19. 20. 21. 22. 23. 24. 25. 26. 27. 28. 29.	Marc Logan Derrick Ramsey Anthony White Jojo Kemp Rodger Bird Derek Homer Ivy Joe Hunter Bill Leskovar Steve Campassi Raymond Sanders Al Baker Mike Fanuzzi Bobby Cravens Tony Dixon Alfred Rawls Randy Brooks Randall Cobb Don Phelps Chris Hill Rod Stewart	1983-86 1975-77 1996-99 2013-16 1963-65 1997-2000 1985-88 1949-51 1972-75 2010-13 1986-90 1971-74 1956-58 2004, 2006-08 1988-89 1976-80 2008-10 1946-49 1975-78 1975-78	389 446 364 397 353 361 324 370 340 378 344 323 345 286 358 228 286 358 228 295 260 268	1,769 1,764 1,758 1,709 1,699 1,689 1,687 1,664 1,609 1,542 1,534 1,484 1,448 1,448 1,370 1,314 1,314 1,314 1,297 1,264 1,250	4.5 3.9 4.8 5.1 4.2 4.8 4.7 5.1 4.3 4.5 4.1 4.3 4.5 4.0 4.8 3.7 5.8 4.4 4.9 4.7	$11 \\ 25 \\ 11 \\ 19 \\ 21 \\ 11 \\ 19 \\ 9 \\ 8 \\ 11 \\ 15 \\ 16 \\ 6 \\ 16 \\ 16 \\ 6 \\ 22 \\ 15 \\ 4 \\ 9 \\ 10 \\ 10 \\ 10 \\ 10 \\ 10 \\ 10 \\ 10 $
11. 12. 13. 14. 15. 16. 17. 18. 19. 20. 21. 22. 23. 24. 25. 26. 27. 28. 29. 30.	Marc Logan Derrick Ramsey Anthony White Jojo Kemp Rodger Bird Derek Homer Ivy Joe Hunter Bill Leskovar Steve Campassi Raymond Sanders Al Baker Mike Fanuzzi Bobby Cravens Tony Dixon Alfred Rawls Randall Cobb Don Phelps Chris Hill	1983-86 1975-77 1996-99 2013-16 1963-65 1997-2000 1985-88 1949-51 1972-75 2010-13 1986-90 1971-74 1956-58 2004, 2006-08 1988-89 1976-80 2008-10 1946-49 1975-78 1975-78 1975-78	389 446 364 337 353 361 324 370 340 370 340 378 344 323 345 286 358 228 286 358 228 295 260 268 293	1,769 1,764 1,758 1,709 1,689 1,687 1,664 1,609 1,542 1,534 1,484 1,448 1,388 1,370 1,314 1,314 1,297 1,264 1,250 1,167	4.5 3.9 4.8 5.1 4.2 4.8 4.7 5.1 4.3 4.5 4.1 4.3 4.5 4.0 4.8 3.7 5.8 4.4 9 4.7 3.9	$11 \\ 25 \\ 11 \\ 19 \\ 21 \\ 11 \\ 19 \\ 9 \\ 8 \\ 11 \\ 15 \\ 16 \\ 6 \\ 16 \\ 16 \\ 6 \\ 22 \\ 15 \\ 4$
11. 12. 13. 14. 15. 16. 17. 18. 19. 20. 21. 22. 23. 24. 25. 26. 27. 28. 29.	Marc Logan Derrick Ramsey Anthony White Jojo Kemp Rodger Bird Derek Homer Ivy Joe Hunter Bill Leskovar Steve Campassi Raymond Sanders Al Baker Mike Fanuzzi Bobby Cravens Tony Dixon Alfred Rawls Randy Brooks Randall Cobb Don Phelps Chris Hill Rod Stewart Doug Kotar	1983-86 1975-77 1996-99 2013-16 1963-65 1997-2000 1985-88 1949-51 1972-75 2010-13 1986-90 1971-74 1956-58 2004, 2006-08 1988-89 1976-80 2008-10 1946-49 1975-78 1975-78	389 446 364 397 353 361 324 370 340 378 344 323 345 286 358 228 286 358 228 295 260 268	1,769 1,764 1,758 1,709 1,699 1,689 1,687 1,664 1,609 1,542 1,534 1,484 1,448 1,448 1,370 1,314 1,314 1,314 1,297 1,264 1,250	4.5 3.9 4.8 5.1 4.2 4.8 4.7 5.1 4.3 4.5 4.1 4.3 4.5 4.0 4.8 3.7 5.8 4.4 4.9 4.7	$\begin{array}{c} 11\\ 25\\ 11\\ 19\\ 21\\ 11\\ 19\\ 9\\ 8\\ 11\\ 15\\ 16\\ 6\\ 16\\ 16\\ 6\\ 22\\ 15\\ 4\\ 9\\ 5\end{array}$
11. 12. 13. 14. 15. 16. 17. 18. 19. 20. 21. 22. 23. 24. 25. 26. 27. 28. 29. 30. 31.	Marc Logan Derrick Ramsey Anthony White Jojo Kemp Rodger Bird Derek Homer Ivy Joe Hunter Bill Leskovar Steve Campassi Raymond Sanders Al Baker Mike Fanuzzi Bobby Cravens Tony Dixon Alfred Rawls Randy Brooks Randall Cobb Don Phelps Chris Hill Rod Stewart Doug Kotar	1983-86 1975-77 1996-99 2013-16 1963-65 1997-2000 1985-88 1949-51 1972-75 2010-13 1986-90 1971-74 1956-58 2004, 2006-08 1988-89 1976-80 2008-10 1946-49 1975-78 1975-78 1971-73 1991-94	389 446 364 337 353 361 324 370 340 370 340 378 344 323 345 286 358 228 286 358 228 295 260 268 293	1,769 1,764 1,758 1,709 1,689 1,687 1,664 1,609 1,542 1,534 1,484 1,448 1,388 1,370 1,314 1,314 1,297 1,264 1,250 1,167	4.5 3.9 4.8 5.1 4.2 4.8 4.7 5.1 4.3 4.5 4.1 4.3 4.5 4.0 4.8 3.7 5.8 4.4 9 4.7 3.9	$\begin{array}{c} 11\\ 25\\ 11\\ 19\\ 21\\ 11\\ 19\\ 9\\ 8\\ 11\\ 15\\ 16\\ 6\\ 16\\ 16\\ 6\\ 22\\ 15\\ 4\\ 9\\ 5\end{array}$
11. 12. 13. 14. 15. 16. 17. 18. 19. 20. 21. 22. 23. 24. 25. 26. 27. 28. 29. 30. 31. <b>CAR</b> #	Marc Logan Derrick Ramsey Anthony White Jojo Kemp Rodger Bird Derek Homer Ivy Joe Hunter Bill Leskovar Steve Campassi Raymond Sanders Al Baker Mike Fanuzzi Bobby Cravens Tony Dixon Alfred Rawls Randall Cobb Don Phelps Chris Hill Rod Stewart Doug Kotar Damon Hood	1983-86 1975-77 1996-99 2013-16 1963-65 1997-2000 1985-88 1949-51 1972-75 2010-13 1986-90 1971-74 1956-58 2004, 2006-08 1988-89 1976-80 2008-10 1946-49 1975-78 1975-78 1971-73 1991-94 <b>EMPTS</b> Years	389 446 364 397 353 361 324 370 340 378 344 323 345 286 358 228 295 260 268 295 260 268 293 281	1,769 1,764 1,758 1,709 1,699 1,687 1,664 1,664 1,664 1,542 1,534 1,484 1,348 1,370 1,313 1,297 1,264 1,250 1,167 1,144 <b>Att</b>	4.5 3.9 4.8 5.1 4.2 4.8 4.7 5.1 4.3 4.5 4.1 4.3 4.5 4.0 4.8 3.7 5.8 4.4 9 4.7 3.9	$\begin{array}{c} 11\\ 25\\ 11\\ 19\\ 21\\ 11\\ 19\\ 9\\ 8\\ 11\\ 15\\ 16\\ 6\\ 16\\ 16\\ 6\\ 22\\ 15\\ 4\\ 9\\ 5\end{array}$
11. 12. 13. 14. 15. 16. 17. 18. 20. 21. 22. 23. 24. 25. 26. 27. 28. 30. 31. <b>CAR</b> # 1.	Marc Logan Derrick Ramsey Anthony White Jojo Kemp Rodger Bird Derek Homer Ivy Joe Hunter Bill Leskovar Steve Campassi Raymond Sanders Al Baker Mike Fanuzzi Bobby Cravens Tony Dixon Alfred Rawls Randy Brooks Randy Brooks Randall Cobb Don Phelps Chris Hill Rod Stewart Doug Kotar Damon Hood <b>EER RUSHING ATT</b> Player Sonny Collins	1983-86 1975-77 1996-99 2013-16 1963-65 1997-2000 1985-88 1949-51 1972-75 2010-13 1986-90 1971-74 1956-58 2004, 2006-08 1988-89 1976-80 2008-10 1946-49 1975-78 1975-78 1975-78 1975-78 1971-73 1991-94 <b>EMPTS</b> Years 1972-75	389 446 364 397 353 361 324 370 378 344 323 345 286 358 228 285 260 268 293 281 <b>Yards</b> 3,835	1,769 1,764 1,758 1,709 1,689 1,687 1,664 1,609 1,542 1,534 1,484 1,448 1,348 1,370 1,314 1,313 1,297 1,264 1,250 1,167 1,144 <b>Att</b> 777	4.5 3.9 4.8 5.1 4.2 4.8 4.7 5.1 4.3 4.5 4.1 4.3 4.5 4.0 4.8 3.7 5.8 4.4 9 4.7 3.9	$\begin{array}{c} 11\\ 25\\ 11\\ 19\\ 21\\ 11\\ 19\\ 9\\ 8\\ 11\\ 15\\ 16\\ 6\\ 16\\ 16\\ 6\\ 22\\ 15\\ 4\\ 9\\ 5\end{array}$
11. 12. 13. 14. 15. 16. 17. 18. 19. 20. 21. 22. 23. 24. 25. 26. 27. 28. 29. 30. 31. <b>CAR</b> # 1. 2.	Marc Logan Derrick Ramsey Anthony White Jojo Kemp Rodger Bird Derek Homer Ivy Joe Hunter Bill Leskovar Steve Campassi Raymond Sanders Al Baker Mike Fanuzzi Bobby Cravens Tony Dixon Alfred Rawls Randy Brooks Randall Cobb Don Phelps Chris Hill Rod Stewart Doug Kotar Damon Hood <b>EEER RUSHING ATT</b> Player Sonny Collins George Adams	1983-86 1975-77 1996-99 2013-16 1963-65 1997-2000 1985-88 1949-51 1972-75 2010-13 1986-90 1971-74 1956-58 2004, 2006-08 1988-89 1976-80 2008-10 1946-49 1975-78 1975-78 1975-78 1975-78 1971-73 1991-94 <b>EMPTS</b> Years 1972-75 1981-84	389 446 364 338 397 353 361 324 370 340 370 340 378 344 323 345 286 358 228 285 260 268 293 281 <b>Yards</b> 3,835 2,648	1,769 1,764 1,758 1,709 1,689 1,687 1,664 1,609 1,542 1,534 1,484 1,488 1,370 1,314 1,318 1,297 1,264 1,250 1,167 1,144 <b>Att</b>	4.5 3.9 4.8 5.1 4.2 4.8 4.7 5.1 4.3 4.5 4.1 4.3 4.5 4.0 4.8 3.7 5.8 4.4 9 4.7 3.9	$\begin{array}{c} 11\\ 25\\ 11\\ 19\\ 21\\ 11\\ 19\\ 9\\ 8\\ 11\\ 15\\ 16\\ 6\\ 16\\ 16\\ 6\\ 22\\ 15\\ 4\\ 9\\ 5\end{array}$
11. 12. 13. 14. 15. 16. 17. 18. 19. 20. 21. 22. 23. 24. 25. 26. 27. 28. 29. 30. 31. <b>CAR</b> # 1. 2. 2. 2. 2. 2. 2. 2. 2. 2. 2	Marc Logan Derrick Ramsey Anthony White Jojo Kemp Rodger Bird Derek Homer Ivy Joe Hunter Bill Leskovar Steve Campassi Raymond Sanders Al Baker Mike Fanuzzi Bobby Cravens Tony Dixon Alfred Rawls Randy Brooks Randall Cobb Don Phelps Chris Hill Rod Stewart Doug Kotar Damon Hood EEER RUSHING ATT Player Sonny Collins George Adams Moe Williams	1983-86 1975-77 1996-99 2013-16 1963-65 1997-2000 1985-88 1949-51 1972-75 2010-13 1986-90 1971-74 1956-58 2004, 2006-08 1988-89 1976-80 2008-10 1946-49 1975-78 1975-78 1975-78 1975-78 1971-73 1991-94 <b>EMPTS</b> Years 1972-75 1981-84 1993-95	389 446 364 338 397 353 361 324 370 340 370 340 378 344 323 345 286 358 228 286 260 268 293 281 <b>Yards</b> 3,835 2,648 3,333	1,769 1,764 1,758 1,709 1,689 1,687 1,664 1,609 1,542 1,542 1,544 1,484 1,388 1,370 1,314 1,313 1,297 1,264 1,250 1,167 1,144 <b>Att</b> 777 638 618	4.5 3.9 4.8 5.1 4.2 4.8 4.7 5.1 4.3 4.5 4.1 4.3 4.5 4.0 4.8 3.7 5.8 4.4 9 4.7 3.9	$\begin{array}{c} 11\\ 25\\ 11\\ 19\\ 21\\ 11\\ 19\\ 9\\ 8\\ 11\\ 15\\ 16\\ 6\\ 16\\ 16\\ 6\\ 22\\ 15\\ 4\\ 9\\ 5\end{array}$
11. 12. 13. 14. 15. 16. 17. 18. 19. 20. 21. 22. 23. 24. 25. 26. 27. 28. 29. 30. 31. <b>CARR</b> <b>#</b> 1. 2. 2. 2. 2. 2. 2. 2. 2. 2. 2	Marc Logan Derrick Ramsey Anthony White Jojo Kemp Rodger Bird Derek Homer Ivy Joe Hunter Bill Leskovar Steve Campassi Raymond Sanders Al Baker Mike Fanuzzi Bobby Cravens Tony Dixon Alfred Rawls Randy Brooks Randall Cobb Don Phelps Chris Hill Rod Stewart Doug Kotar Damon Hood REER RUSHING ATT Player Sonny Collins George Adams Moe Williams Rafael Little	1983-86 1975-77 1996-99 2013-16 1963-65 1997-2000 1985-88 1949-51 1972-75 2010-13 1986-90 1971-74 1956-58 2004, 2006-08 1988-89 1976-80 2008-10 1946-49 1975-78 1975-78 1975-78 1971-73 1991-94 <b>EMPTS</b> Years 1972-75 1981-84 1993-95 2004-07	389 446 364 338 397 353 361 324 370 340 370 340 378 345 286 358 228 286 285 260 268 293 281 <b>Yards</b> 3,835 2,648 3,333 2,996	1,769 1,764 1,758 1,709 1,689 1,687 1,664 1,609 1,542 1,544 1,484 1,388 1,370 1,314 1,313 1,297 1,264 1,544 1,448 1,370 1,314 1,250 1,167 1,144 <b>Att</b> 777 638 618 580	4.5 3.9 4.8 5.1 4.2 4.8 4.7 5.1 4.3 4.5 4.1 4.3 4.5 4.0 4.8 3.7 5.8 4.4 9 4.7 3.9	$\begin{array}{c} 11\\ 25\\ 11\\ 19\\ 21\\ 11\\ 19\\ 9\\ 8\\ 11\\ 15\\ 16\\ 6\\ 16\\ 16\\ 6\\ 22\\ 15\\ 4\\ 9\\ 5\end{array}$
11. 12. 13. 14. 15. 16. 17. 18. 19. 20. 21. 22. 23. 24. 25. 26. 27. 28. 29. 30. 31. <b>CARF</b> <b>#</b> 1. 2. 3. 4. 5.	Marc Logan Derrick Ramsey Anthony White Jojo Kemp Rodger Bird Derek Homer Ivy Joe Hunter Bill Leskovar Steve Campassi Raymond Sanders Al Baker Mike Fanuzzi Bobby Cravens Tony Dixon Alfred Rawls Randy Brooks Randall Cobb Don Phelps Chris Hill Rod Stewart Doug Kotar Dony Kotar Damon Hood <b>EEER RUSHING ATT</b> <b>Player</b> Sonny Collins George Adams Moe Williams Rafael Little Mark Higgs	1983-86 1975-77 1996-99 2013-16 1963-65 1997-2000 1985-88 1949-51 1972-75 2010-13 1986-90 1971-74 1956-58 2004, 2006-08 1988-89 1976-80 2008-10 1946-49 1975-78 1975-78 1975-78 1971-73 1991-94 <b>EMPTS</b> Years 1972-75 1981-84 1993-95 2004-07 1984-97	389 446 364 338 397 353 361 324 370 340 378 345 286 358 228 285 266 268 295 260 268 293 281 <b>Yards</b> 3,835 2,835 2,833 3,2,996 2,892	1,769 1,764 1,758 1,709 1,689 1,687 1,664 1,664 1,664 1,542 1,534 1,448 1,348 1,370 1,544 1,448 1,313 1,297 1,264 1,250 1,167 1,144 <b>Att</b> 777 638 618 580 532	4.5 3.9 4.8 5.1 4.2 4.8 4.7 5.1 4.3 4.5 4.1 4.3 4.5 4.0 4.8 3.7 5.8 4.4 9 4.7 3.9	$\begin{array}{c} 11\\ 25\\ 11\\ 19\\ 21\\ 11\\ 19\\ 9\\ 8\\ 11\\ 15\\ 16\\ 6\\ 16\\ 16\\ 6\\ 22\\ 15\\ 4\\ 9\\ 5\end{array}$
11. 12. 13. 14. 15. 16. 17. 18. 19. 20. 21. 22. 23. 24. 25. 26. 27. 28. 29. 30. 31. <b>CARR</b> # 1. 2. 3. 4.	Marc Logan Derrick Ramsey Anthony White Jojo Kemp Rodger Bird Derek Homer Ivy Joe Hunter Bill Leskovar Steve Campassi Raymond Sanders Al Baker Mike Fanuzzi Bobby Cravens Tony Dixon Alfred Rawls Randy Brooks Randall Cobb Don Phelps Chris Hill Rod Stewart Doug Kotar Damon Hood REER RUSHING ATT Player Sonny Collins George Adams Moe Williams Rafael Little	1983-86 1975-77 1996-99 2013-16 1963-65 1997-2000 1985-88 1949-51 1972-75 2010-13 1986-90 1971-74 1956-58 2004, 2006-08 1988-89 1976-80 2008-10 1946-49 1975-78 1975-78 1975-78 1971-73 1991-94 <b>EMPTS</b> Years 1972-75 1981-84 1993-95 2004-07	389 446 364 338 397 353 361 324 370 340 370 340 378 345 286 358 228 286 285 260 268 293 281 <b>Yards</b> 3,835 2,648 3,333 2,996	1,769 1,764 1,758 1,709 1,689 1,687 1,664 1,609 1,542 1,544 1,484 1,388 1,370 1,314 1,313 1,297 1,264 1,544 1,448 1,370 1,314 1,250 1,167 1,144 <b>Att</b> 777 638 618 580	4.5 3.9 4.8 5.1 4.2 4.8 4.7 5.1 4.3 4.5 4.1 4.3 4.5 4.0 4.8 3.7 5.8 4.4 9 4.7 3.9	$\begin{array}{c} 11\\ 25\\ 11\\ 19\\ 21\\ 11\\ 19\\ 9\\ 8\\ 11\\ 15\\ 16\\ 6\\ 16\\ 16\\ 6\\ 22\\ 15\\ 4\\ 9\\ 5\end{array}$

CAD	EER TOUCHDOWN					
САП #	Player	Years	TDs			
<del>"</del> 1.	Randall Cobb	2008-10	37			
1. 2.	Benny Snell Jr.	2008-10 2016-present	37 35			
<b>2.</b> 3.	Craig Yeast	1995-98	32			
	0					
3.	Moe Williams	1993-95	27			
	George Adams	1981-84				
	Rodger Bird	1963-65				
	Derrick Locke	2007-10				
CAD		CHDOWNS LEADERS				
#	Player	Years	TDs			
1.	Benny Snell Jr.	2016-present	35			
2.	Sonny Collins	1972-1975	26			
	Moe Williams	1993-1995	26			
4.	Derrick Ramsey	1975-1977	25			
	George Adams	1981-1984	25			
	Mark Higgs	1984-1987	25			
7.	Derrick Locke	2007-2010	22			
~	Randall Cobb	2008-2010	22			
9.	Rodger Bird	1963-1965	21			
10.	Ivy Joe Hunter	1985-1988 2013-16	19 19			
12.	Jojo Kemp Dicky Lyons Sr	1966-1968	19			
12.	Dicky Lyons, Sr. Boom Williams	2014-16	18			
14.	Artose Pinner	1999-2002	18			
±- <b>†</b> .		1999 2002	17			
CAR	EER SCORING LEA	DERS				
#	Player	Years	TD/FG	PAT	Pts	
1.	Austin MacGinnis	2014-17	0/72	143	359	
2.	Lones Seiber	2006-09	0/49	158	305	
3.	Joey Worley	1984-87	0/57	75	246	
4.	Seth Hanson	1997-98, 2000-01	0/35	127	232	
5.	Taylor Begley	2002-05	0/36	118	226	
-	Randall Cobb	2008-10	37/0	2	226	
<b>7.</b> 8.	Benny Snell Jr. Craig Yeast	2016-present 1995-98	35/0	1 0	<b>212</b> 192	
ō.	Craig reast	1992-98	32/0			
0	Craig Melatoch	2000-12	0/21	Q1	17/	
9. 10	Craig McIntosh	2009-12	0/31 0/34	81 65	174 167	
9. 10.	Craig McIntosh Doug Pelfrey	2009-12 1990-92	0/31 0/34	81 65	174 167	
10.	0	1990-92				
10. CAR #	Doug Pelfrey EER 100-YARD RU Player	1990-92 SHING GAMES Years	0/34 Games			
10. CAR # 1.	Doug Pelfrey EER 100-YARD RU Player Sonny Collins	1990-92 SHING GAMES Years 1972-75	0/34 Games 18			
10. CAR <u>#</u> 1. 2.	Doug Pelfrey EER 100-YARD RU Player Sonny Collins Benny Snell Jr.	1990-92 <b>SHING GAMES</b> Years 1972-75 <b>2016-present</b>	0/34 Games 18 14			
10. CAR # 1.	Doug Pelfrey EER 100-YARD RU Player Sonny Collins Benny Snell Jr. Rafael Little	1990-92 <b>SHING GAMES</b> Years 1972-75 <b>2016-present</b> 2004-07	0/34 Games 18 14 13			
10. <b>CAR</b> <u>#</u> 1. <b>2.</b> 3.	Doug Pelfrey EER 100-YARD RU Player Sonny Collins Benny Snell Jr. Rafael Little Moe Williams	1990-92 SHING GAMES Years 1972-75 2016-present 2004-07 1993-95	0/34 Games 18 14 13 13			
10. CAR <u>#</u> 1. 2.	Doug Pelfrey <b>EER 100-YARD RU</b> Player Sonny Collins <b>Benny Snell Jr.</b> Rafael Little Moe Williams "Boom" Williams	1990-92 <b>SHING GAMES</b> Years 1972-75 <b>2016-present</b> 2004-07 1993-95 2014-16	0/34 <b>Games</b> 18 <b>14</b> 13 13 11			
10. <b>CAR</b> <u>#</u> 1. <b>2.</b> 3.	Doug Pelfrey EER 100-YARD RU Player Sonny Collins Benny Snell Jr. Rafael Little Moe Williams	1990-92 SHING GAMES Years 1972-75 2016-present 2004-07 1993-95	0/34 Games 18 14 13 13			
10. <b>CAR</b> <u>#</u> 1. <b>2.</b> 3. 5.	Doug Pelfrey <b>EER 100-YARD RU</b> <b>Player</b> Sonny Collins <b>Benny Snell Jr.</b> Rafael Little Moe Williams "Boom" Williams Artose Pinner	1990-92 <b>SHING GAMES</b> Years 1972-75 <b>2016-present</b> 2004-07 1993-95 2014-16	0/34 <b>Games</b> 18 <b>14</b> 13 13 11			
10. <b>CAR</b> <u>#</u> 1. <b>2.</b> 3. 5.	Doug Pelfrey <b>EER 100-YARD RU</b> Player Sonny Collins <b>Benny Snell Jr.</b> Rafael Little Moe Williams "Boom" Williams	1990-92 <b>SHING GAMES</b> Years 1972-75 <b>2016-present</b> 2004-07 1993-95 2014-16	0/34 <b>Games</b> 18 <b>14</b> 13 13 11			
10. <b>CAR</b> # 1. 2. 3. 5. <b>CAR</b>	Doug Pelfrey EER 100-YARD RU Player Sonny Collins Benny Snell Jr. Rafael Little Moe Williams "Boom" Williams Artose Pinner EER QB SACKS	1990-92 <b>SHING GAMES</b> Years 1972-75 <b>2016-present</b> 2004-07 1993-95 2014-16 1999-2002	0/34 <b>Games</b> 18 <b>14</b> 13 13 11 11			
10. <b>CAR</b> <u>#</u> 1. <b>2.</b> 3. 5. <b>CAR</b> <u>#</u>	Doug Pelfrey EER 100-YARD RU Player Sonny Collins Benny Snell Jr. Rafael Little Moe Williams "Boom" Williams Artose Pinner EER QB SACKS Player	1990-92 SHING GAMES Years 1972-75 2016-present 2004-07 1993-95 2014-16 1999-2002 Years	0/34 <b>Games</b> 18 <b>14</b> 13 13 11 11 <b>Sacks</b>			
10. <b>CAR</b> <u>#</u> 1. <b>2.</b> 3. 5. <b>CAR</b> <u>#</u> 1.	Doug Pelfrey EER 100-YARD RU Player Sonny Collins Benny Snell Jr. Rafael Little Moe Williams "Boom" Williams Artose Pinner EER QB SACKS Player Oliver Barnett	1990-92 <b>SHING GAMES</b> Years 1972-75 <b>2016-present</b> 2004-07 1993-95 2014-16 1999-2002 <b>Years</b> 1986-89	0/34 <b>Games</b> 18 14 13 11 11 <b>Sacks</b> 62			
10. <b>CAR</b> <b>#</b> 1. <b>2.</b> 3. 5. <b>CAR</b> <b>#</b> 1. 2. <b>CAR</b>	Doug Pelfrey EER 100-YARD RU Player Sonny Collins Benny Snell Jr. Rafael Little Moe Williams "Boom" Williams Artose Pinner EER QB SACKS Player Oliver Barnett Alvin "Bud" Dupree	1990-92 SHING GAMES Years 1972-75 2016-present 2004-07 1993-95 2014-16 1999-2002 Years 1986-89 2011-14	0/34 <b>Games</b> 18 <b>14</b> 13 11 11 <b>Sacks</b> 62 23.5			
10. <b>CAR</b> <b>#</b> 1. <b>2.</b> 3. <b>5.</b> <b>CAR</b> <b>#</b> 1. 2. 3. 3. <b>CAR</b>	Doug Pelfrey EER 100-YARD RU Player Sonny Collins Benny Snell Jr. Rafael Little Moe Williams "Boom" Williams Artose Pinner EER QB SACKS Player Oliver Barnett Alvin "Bud" Dupree Dennis Johnson	1990-92 SHING GAMES Years 1972-75 2016-present 2004-07 1993-95 2014-16 1999-2002 Years 1986-89 2011-14 1998-2001	0/34 <b>Games</b> 18 <b>14</b> 13 11 11 <b>Sacks</b> 62 23.5 19			
10. <b>CAR</b> <b>#</b> 1. <b>2.</b> 3. <b>5.</b> <b>CAR</b> <b>#</b> 1. 2. 3. 4.	Doug Pelfrey EER 100-YARD RU Player Sonny Collins Benny Snell Jr. Rafael Little Moe Williams "Boom" Williams Artose Pinner EER QB SACKS Player Oliver Barnett Alvin "Bud" Dupree Dennis Johnson Jeremy Jarmon	1990-92 SHING GAMES Years 1972-75 2016-present 2004-07 1993-95 2014-16 1999-2002 Years 1986-89 2011-14 1998-2001 2006-08	0/34 <b>Games</b> 18 <b>14</b> 13 11 11 <b>Sacks</b> 62 23.5 19 17.5			
10. <b>CAR</b> <u>1</u> . <b>2</b> . 3. 5. <b>CAR</b> <u>4</u> . <b>5</b> . <b>1</b> . 2. 3. 4. <b>5</b> .	Doug Pelfrey EER 100-YARD RU Player Sonny Collins Benny Snell Jr. Rafael Little Moe Williams "Boom" Williams Artose Pinner EER QB SACKS Player Oliver Barnett Alvin "Bud" Dupree Dennis Johnson Jeremy Jarmon	1990-92 SHING GAMES Years 1972-75 2016-present 2004-07 1993-95 2014-16 1999-2002 Years 1986-89 2011-14 1998-2001 2006-08 2015-present	0/34 <b>Games</b> 18 <b>14</b> 13 11 11 <b>Sacks</b> 62 23.5 19 17.5			
10. <b>CAR</b> <b>#</b> 1. 2. 3. 5. <b>CAR</b> <b>#</b> 1. 2. 3. 4. 5. <b>Tac</b>	Doug Pelfrey EER 100-YARD RUE Player Sonny Collins Benny Snell Jr. Rafael Little Moe Williams "Boom" Williams Artose Pinner EER QB SACKS Player Oliver Barnett Alvin "Bud" Dupree Dennis Johnson Jeremy Jarmon Josh Allen	1990-92 SHING GAMES Years 1972-75 2016-present 2004-07 1993-95 2014-16 1999-2002 Years 1986-89 2011-14 1998-2001 2006-08 2015-present 1977)	0/34 <b>Games</b> 18 <b>14</b> 13 11 11 <b>Sacks</b> 62 23.5 19 17.5			
10. <b>CAR</b> <b>#</b> 1. 2. 3. 5. <b>CAR</b> <b>#</b> 1. 2. 3. 4. 5. <b>Tac</b>	Doug Pelfrey EER 100-YARD RUE Player Sonny Collins Benny Snell Jr. Rafael Little Moe Williams "Boom" Williams Artose Pinner EER QB SACKS Player Oliver Barnett Alvin "Bud" Dupree Dennis Johnson Jeremy Jarmon Josh Allen kles For Loss (Since t Tackles For Loss, Cat Bud Dupree (2011-	1990-92 SHING GAMES Years 1972-75 2016-present 2004-07 1993-95 2014-16 1999-2002 Years 1986-89 2011-14 1998-2001 2006-08 2015-present 1977) reer 14)	0/34 <b>Games</b> 18 <b>14</b> 13 11 11 <b>Sacks</b> 62 23.5 19 17.5			
10. <b>CAR</b> <b>#</b> 1. <b>2.</b> 3. 5. <b>CAR</b> <b>#</b> 1. 2. 3. 4. 5. <b>Tacl</b> Mos	Doug Pelfrey EER 100-YARD RUE Player Sonny Collins Benny Snell Jr. Rafael Little Moe Williams "Boom" Williams Artose Pinner EER QB SACKS Player Oliver Barnett Alvin "Bud" Dupree Dennis Johnson Jeremy Jarmon Josh Allen kles For Loss (Since t Tackles For Loss, Car Bud Dupree (2011- Vincent Burns (200	1990-92 SHING GAMES Years 1972-75 2016-present 2004-07 1993-95 2014-16 1999-2002 Years 1986-89 2011-14 1998-2001 2006-08 2015-present 1977) reer 14) 2-04)	0/34 <b>Games</b> 18 <b>14</b> 13 11 11 <b>Sacks</b> 62 23.5 19 17.5 <b>16.5</b>			
10. <b>CAR</b> <b>#</b> 1. <b>2.</b> 3. 5. <b>CAR</b> <b>#</b> 1. 2. 3. 4. 5. <b>Tacl</b> Mos	Doug Pelfrey EER 100-YARD RUE Player Sonny Collins Benny Snell Jr. Rafael Little Moe Williams "Boom" Williams Artose Pinner EER QB SACKS Player Oliver Barnett Alvin "Bud" Dupree Dennis Johnson Jeremy Jarmon Josh Allen kles For Loss (Since t Tackles For Loss, Car Bud Dupree (2011- Vincent Burns (200 Marlon McCree (15)	1990-92 SHING GAMES Years 1972-75 2016-present 2004-07 1993-95 2014-16 1999-2002 Years 1986-89 2011-14 1998-2001 2006-08 2015-present 1977) reer 14) 12-04) 997-20002)	0/34 <b>Games</b> 18 <b>14</b> 13 11 11 <b>Sacks</b> 62 23.5 19 17.5 <b>16.5</b>			
10. <b>CAR</b> <b>#</b> 1. <b>2.</b> 3. 5. <b>CAR</b> <b>#</b> 1. 2. 3. 4. 5. <b>Tacl</b> Mos	Doug Pelfrey EER 100-YARD RUE Player Sonny Collins Benny Snell Jr. Rafael Little Moe Williams "Boom" Williams Artose Pinner EER QB SACKS Player Oliver Barnett Alvin "Bud" Dupree Dennis Johnson Jeremy Jarmon Josh Allen kles For Loss (Since t Tackles For Loss, Car Bud Dupree (2011- Vincent Burns (200	1990-92 SHING GAMES Years 1972-75 2016-present 2004-07 1993-95 2014-16 1999-2002 Years 1986-89 2011-14 1998-2001 2006-08 2015-present 1977) reer 14) 12-04) 997-20002)	0/34 <b>Games</b> 18 <b>14</b> 13 11 11 <b>Sacks</b> 62 23.5 19 17.5 <b>16.5</b>			
10. <b>CAR</b> <b>#</b> 1. 2. 3. 5. <b>CAR</b> <b>#</b> 1. 2. 3. 4. 5. <b>Tacl</b> Mos 1.	Doug Pelfrey EER 100-YARD RUE Player Sonny Collins Benny Snell Jr. Rafael Little Moe Williams "Boom" Williams Artose Pinner EER QB SACKS Player Oliver Barnett Alvin "Bud" Dupree Dennis Johnson Jeremy Jarmon Josh Allen kles For Loss (Since t Tackles For Loss, Car Bud Dupree (2011- Vincent Burns (200 Marlon McCree (15)	1990-92 SHING GAMES Years 1972-75 2016-present 2004-07 1993-95 2014-16 1999-2002 Years 1986-89 2011-14 1998-2001 2006-08 2015-present 1977) reer 14) 12-04) 297-20002) 2008-11)	0/34 <b>Games</b> 18 14 13 11 11 <b>Sacks</b> 62 23.5 19 17.5 <b>16.5</b> 37			
10. <b>CAR</b> <b>#</b> 1. <b>2.</b> 3. 5. <b>CAR</b> <b>#</b> 1. 2. 3. 4. 5. <b>Tacl</b> Mos 1. 4.	Doug Pelfrey EER 100-YARD RU Player Sonny Collins Benny Snell Jr. Rafael Little Moe Williams "Boom" Williams Artose Pinner EER QB SACKS Player Oliver Barnett Alvin "Bud" Dupree Dennis Johnson Jeremy Jarmon Josh Allen Kles For Loss (Since t Tackles For Loss, Cai Bud Dupree (2011- Vincent Burns (200 Marlon McCree (15 Danny Trevathan (2	1990-92 SHING GAMES Years 1972-75 2016-present 2004-07 1993-95 2014-16 1999-2002 Years 1986-89 2011-14 1998-2001 2006-08 2015-present 1977) reer 14) 22-04) 997-20002) 2008-11) 06-08)	0/34 <b>Games</b> 18 14 13 11 11 <b>Sacks</b> 62 23.5 19 17.5 16.5 37 32.5			
10. <b>CAR</b> <b>#</b> 1. <b>2.</b> 3. 5. <b>CAR</b> <b>#</b> 1. 2. 3. 4. 5. <b>Tacl</b> Mos 1. 4. 5.	Doug Pelfrey EER 100-YARD RU Player Sonny Collins Benny Snell Jr. Rafael Little Moe Williams "Boom" Williams Artose Pinner EER QB SACKS Player Oliver Barnett Alvin "Bud" Dupree Dennis Johnson Jeremy Jarmon Josh Allen kles For Loss (Since t Tackles For Loss, Cai Bud Dupree (2011- Vincent Burns (200 Marlon McCree (15 Danny Trevathan (2 Jeremy Jarmon (20)	1990-92 SHING GAMES Years 1972-75 2016-present 2004-07 1993-95 2014-16 1999-2002 Years 1986-89 2011-14 1998-2001 2006-08 2015-present 1977) reer 14) 12-04) 397-20002) 2008-11) 06-08) -79)	0/34 <b>Games</b> 18 <b>14</b> 13 11 11 <b>Sacks</b> 62 23.5 19 17.5 <b>16.5</b> 37 32.5 30			
10. <b>CAR</b> <b>#</b> 1. 2. 3. 5. <b>CAR</b> <b>#</b> 1. 2. 3. 4. 5. <b>Tack</b> <b>Mos</b> 1. 4. 5. 6.	Doug Pelfrey EER 100-YARD RU Player Sonny Collins Benny Snell Jr. Rafael Little Moe Williams "Boom" Williams Artose Pinner EER QB SACKS Player Oliver Barnett Alvin "Bud" Dupree Dennis Johnson Jeremy Jarmon Josh Allen kles For Loss (Since t Tackles For Loss, Cai Bud Dupree (2011- Vincent Burns (200 Marlon McCree (15 Danny Trevathan (2 Jeremy Jarmon (20 Richard Jaffe (1976	1990-92 SHING GAMES Years 1972-75 2016-present 2004-07 1993-95 2014-16 1999-2002 Years 1986-89 2011-14 1998-2001 2006-08 2015-present 1977) reer 14) 12-04) 397-20002) 2008-11) 06-08) -79) -09)	0/34 <b>Games</b> 18 14 13 11 11 <b>Sacks</b> 62 23.5 19 17.5 <b>16.5</b> 37 32.5 30 29			
10. <b>CAR</b> <b>#</b> 1. 2. 3. 5. <b>CAR</b> <b>#</b> 1. 2. 3. 4. 5. <b>Tack</b> <b>Mos</b> 1. 4. 5. 6.	Doug Pelfrey EER 100-YARD RUE Player Sonny Collins Benny Snell Jr. Rafael Little Moe Williams "Boom" Williams Artose Pinner EER QB SACKS Player Oliver Barnett Alvin "Bud" Dupree Dennis Johnson Jeremy Jarmon Josh Allen kles For Loss (Since t Tackles For Loss, Cat Bud Dupree (2011- Vincent Burns (200 Marlon McCree (15 Danny Trevathan (2 Jeremy Jarmon (20 Richard Jaffe (1976 Corey Peters (2006	1990-92 SHING GAMES Years 1972-75 2016-present 2004-07 1993-95 2014-16 1999-2002 Years 1986-89 2011-14 1998-2001 2006-08 2015-present 1977) reer 14) 12-04) 397-20002) 2008-11) 06-08) 5-79) -09) 398-99, 2001)	0/34 <b>Games</b> 18 14 13 11 11 <b>Sacks</b> 62 23.5 19 17.5 <b>16.5</b> 37 32.5 30 29			
10. <b>CAR</b> <b>#</b> 1. <b>2.</b> 3. 5. <b>CAR</b> <b>#</b> 1. 2. 3. 4. <b>5.</b> <b>Tacl</b> <b>Mos</b> 1. 4. 5. 6. 7.	Doug Pelfrey EER 100-YARD RUX Player Sonny Collins Benny Snell Jr. Rafael Little Moe Williams "Boom" Williams Artose Pinner EER QB SACKS Player Oliver Barnett Alvin "Bud" Dupree Dennis Johnson Jeremy Jarmon Josh Allen kles For Loss (Since t Tackles For Loss, Car Bud Dupree (2011- Vincent Burns (200 Marlon McCree (19 Danny Trevathan (2 Jeremy Jarmon (20 Richard Jaffe (1976 Corey Peters (2006 Dennis Johnson (19	1990-92 SHING GAMES Years 1972-75 2016-present 2004-07 1993-95 2014-16 1999-2002 Years 1986-89 2011-14 1998-2001 2006-08 2015-present 1977) reer 14) 12-04) 397-20002) 2008-11) 06-08) 5-79) -09) 398-99, 2001) -17)	0/34 <b>Games</b> 18 14 13 11 11 <b>Sacks</b> 62 23.5 19 17.5 <b>16.5</b> 37 32.5 30 29 28			
10. <b>CAR</b> <b>#</b> 1. <b>2.</b> 3. 5. <b>CAR</b> <b>#</b> 1. 2. 3. 4. <b>5.</b> <b>Tacl</b> <b>Mos</b> 1. 4. 5. 6. 7.	Doug Pelfrey EER 100-YARD RUE Player Sonny Collins Benny Snell Jr. Rafael Little Moe Williams "Boom" Williams Artose Pinner EER QB SACKS Player Oliver Barnett Alvin "Bud" Dupree Dennis Johnson Jeremy Jarmon Josh Allen kles For Loss (Since t Tackles For Loss, Car Bud Dupree (2011- Vincent Burns (200 Marlon McCree (19 Danny Trevathan (2 Jeremy Jarmon (20 Richard Jaffe (1976 Corey Peters (2006 Dennis Johnson (19 Denzil Ware (2015-	1990-92 SHING GAMES Years 1972-75 2016-present 2004-07 1993-95 2014-16 1999-2002 Years 1986-89 2011-14 1998-2001 2006-08 2015-present 1977) reer 14) 12-04) 397-20002) 2008-11) 06-08) 5-79) -09) 398-99, 2001) -17) n (2000-02)	0/34 <b>Games</b> 18 14 13 11 11 <b>Sacks</b> 62 23.5 19 17.5 <b>16.5</b> 37 32.5 30 29 28			
10. <b>CAR</b> <b>#</b> 1. <b>2.</b> 3. <b>5.</b> <b>CAR</b> <b>#</b> 1. 2. 3. 4. <b>5.</b> <b>Tacl</b> <b>Mos</b> 1. 4. <b>5.</b> <b>6.</b> 7. 9.	Doug Pelfrey EER 100-YARD RU Player Sonny Collins Benny Snell Jr. Rafael Little Moe Williams "Boom" Williams Artose Pinner EER QB SACKS Player Oliver Barnett Alvin "Bud" Dupree Dennis Johnson Jeremy Jarmon Josh Allen kles For Loss (Since t Tackles For Loss, Car Bud Dupree (2011- Vincent Burns (200 Marlon McCree (19 Danny Trevathan (2 Jeremy Jarmon (2) Richard Jaffe (1976 Corey Peters (2006 Dennis Johnson (19 Denzil Ware (2015- Dewayne Robertso	1990-92 SHING GAMES Years 1972-75 2016-present 2004-07 1993-95 2014-16 1999-2002 Years 1986-89 2011-14 1998-2001 2006-08 2015-present 1977) reer 14) 20-04) 397-20002) 2008-11) 06-08) 5-79) -09) 398-99, 2001) -17) n (2000-02)	0/34 <b>Games</b> 18 <b>14</b> 13 11 11 <b>Sacks</b> 62 23.5 19 17.5 <b>16.5</b> <b>37</b> <b>32</b> .5 30 29 28 26.5			

**KENTUCKY**.



# 2018 DEPTH CHART (9/17)

# OFFENSE

#### Left Tackle

66 Naasir Watkins, 6-5, 318, Fr-RS or 72 E.J. Price, 6-6, 305, So-TR

#### Left Guard

71 Logan Stenberg, 6-6, 320, Jr-2L 79 Luke Fortner, 6-6, 293, So-1L

#### Center

Drake Jackson, 6-2, 290, So-1L 52 77 Mason Wolfe, 6-6, 315, Jr-1L

# **Right Guard**

Bunchy Stallings, 6-3, 305, Sr-2L 65 Austin Dotson, 6-6, 322, Fr-RS 61

# <u>Right</u> Tackle

64 George Asafo-Adjei, 6-5, 315, Sr-3L 70 Darian Kinnard, 6-5, 357, Fr-HS

# **Tight End**

87 C.J. Conrad, 6-5, 252, Sr-3L 83 Justin Rigg, 6-6, 257, Jr-2L 80 Brenden Bates, 6-4, 240, Fr-HS

#### Wide Receiver (X)

11 Tavin Richardson, 6-3, 207, Jr-2L 82 Josh Ali, 6-0, 181, So-1L 13 Zy'Aire Hughes, 6-1, 182, So-1L

# Wide Receiver (Y)

- 33 David Bouvier, 5-9, 168, Sr-Sq
- 18 Clevan Thomas Jr., 5-11, 207, So-1L

# Wide Receiver (F)

Lynn Bowden Jr., 6-1, 195, So-1L 1 Akeem Hayes, 5-8, 153, Fr-HS 19

#### Wide Receiver (Z)

2	Dorian Baker, 6-3, 205, Sr-3L	
89	Allen Dailey Jr., 6-3, 195, Fr-HS	
81	Isaiah Epps, 6-2, 181, So-1L	

### Ouarterback

3	Terry Wilson, 6-3, 205, So-JC
12	Gunnar Hoak, 6-4, 206, So-Sq
8	Danny Clark, 6-2, 232, Fr-RS

#### **Running Back**

26	Benny Snell Jr., 5-11, 223, Jr-2L	
10	A.J. Rose, 6-1, 208, So-1L	
5	Sihiem King, 5-9, 172, Sr-3L	

# SPECIALISTS

# Kicker

95	Miles Butler, 5-9, 165, Sr-1L
12	Chance Poore, 6-2, 210, Fr-HS

#### Punter

- 93 Max Duffy, 6-1, 194, So-TR
- 86 Grant McKinniss, 6-1, 200, Jr-1L

# Long Snapper

- Tristan Yeomans, PS, 6-2, 208, Sr-2L 42
- Blake Best, FG, PAT, 6-1, 220, Jr-2L 53

# **Punt Return**

Kickoff Return		
1	Lynn Bowden Jr., 6-1, 195, So-1L	
7	Mike Edwards, 6-0, 201, Sr-3L	
33	David Bouvier, 5-9, 168, Sr-Sq	

# Lynn Bowden Jr., 6-1, 195, So-1L

±	Lynn Bewach 31., 6 1, 199, 96 11
5	Sihiem King, 5-9, 172, Sr-3L

#### Holder

42	Tristan Yeomans, PS, 6-2, 208, Sr-2L
86	Grant McKinniss. 6-1. 200. Jr-1L

# DEFENSE

#### Strongside Linebacker

- 31 Jamar "Boogie" Watson, 6-3, 234, So-1L
- Jordan Wright, 6-5, 236, Fr-RS 15

# **Defensive Tackle**

- 99 Adrian Middleton, 6-3, 298, Sr-3L
- 92 Phil Hoskins, 6-5, 306, Jr-1L

#### **Nose Guard**

95	Quinton Bohanna, 6-4, 340, So-1L	
98	Tymere Dubose, 6-5, 315, Sr-3L	
50	Marquan McCall, 6-3, 368, Fr-HS	

#### **Defensive End**

90 T.J. Carter, 6-4, 265, Jr-2L		
91	Calvin Taylor Jr., 6-9, 300, Jr-1L	
59	Kordell Looney, 6-3, 297, So-1L	

# **Defensive End/Outside Linebacker**

41	Josh Allen, 6-5, 230, Sr-3L
20	Kengera Daniel, 6-5, 235, Sr-3L
58	Alex King, 6-3, 236, Fr-RS

#### **Middle Linebacker**

56	Kash Daniel, 6-1, 242, Jr-2L
44	Jamin Davis, 6-4, 224, Fr-RS

#### Weakside Linebacker

34	Jordan Jones, 6-2, 218, Sr-3L
43	DeAndre Square, 6-1, 208, Fr-HS
or 22	Chris Oats, 6-3, 228, Fr-HS

#### Nickelback

- Mike Edwards, 6-0, 201, Sr-3L
- 9 Davonte Robinson, 6-2, 200, So-1L 3 Jordan Griffin, 6-0, 194, Jr-2L

# Cornerback

Derrick Baity, 6-3, 188, Sr-3L 8 26 Michael Nesbitt, 6-0, 196, Fr-RS

#### Cornerhack

6	Lonnie Johnson, 6-3, 206, Sr-1L
or 21	Chris Westry, 6-4, 197, Sr-3L

#### Strong Safety

- Mike Edwards, 6-0, 201, Sr-3L
- 3 Jordan Griffin, 6-0, 194, Jr-2L
- 23 Tyrell Ajian, 6-0, 187, Fr-RS

# Free Safety

25	Darius West, 6-0, 210, Sr-3L
9	Davonte Robinson, 6-2, 200, So-1L
29	Yusuf Corker, 6-0, 185, Fr-RS

# The Automated ScoreBook Kentucky Game Results (as of Sep 16, 2018) All games

Date	Opponent		Score	Overall	Conference	Time	Attend
Sep 01, 2018	CENTRAL MICHIGAN	W	35-20	1-0	0-0	3:25	49138
* 9/8/18	at #25 Florida	W	27-16	2-0	1-0	3:41	80651
Sep 15, 2018	MURRAY STATE	W	48-10	3-0	1-0	3:11	48217

# The Automated ScoreBook Kentucky Overall Team Statistics (as of Sep 16, 2018) All games

Team Statistics							UK	OPP
SCORING							110	46
Points Per Game							36.7	15.3
Points Off Turnovers							13	20
FIRST DOWNS							75	52
Rushing							44	19
Passing							26	25
Penalty							5	8
RUSHING YARDAGE							847	358
Yards gained rushing							868	409
Yards lost rushing							21	51
Rushing Attempts							127	89
Average Per Rush							6.7	4.0
Average Per Game							282.3	119.3
TDs Rushing							9	2
PASSING YARDAGE							562	549
Comp-Att-Int							50-74-3	54-106-2
Average Per Pass							7.6	5.2
Average Per Catch							11.2	10.2
Average Per Game							187.3	183.0
TDs Passing							5	2
TOTAL OFFENSE							1409	907
Total Plays							201	195
Average Per Play							7.0	4.7
Average Per Game							469.7	302.3
KICK RETURNS: #-Yards							9-144	8-166
PUNT RETURNS: #-Yards							5-43	4-26
INT RETURNS: #-Yards							2-33	3-36
KICK RETURN AVERAGE							16.0	20.8
PUNT RETURN AVERAGE							8.6	6.5
INT RETURN AVERAGE							16.5	12.0
FUMBLES-LOST							8-3	4-1
PENALTIES-Yards							22-221	26-221
Average Per Game							73.7	73.7
PUNTS-Yards							9-411	17-728
Average Per Punt							45.7	42.8
Net punt average							42.8	37.9
KICKOFFS-Yards							19-1225	11-655
Average Per Kick							64.5	59.5
Net kick average							41.3	41.9
TIME OF POSSESSION/Gam	ie						31:44	28:16
3RD-DOWN Conversions							22/38	22/47
3rd-Down Pct							58%	47%
4TH-DOWN Conversions							3/4	1/4
4th-Down Pct							75%	
SACKS BY-Yards							5-31	
MISC YARDS							0	
TOUCHDOWNS SCORED							15	
FIELD GOALS-ATTEMPTS							2-2	4-5
ON-SIDE KICKS							0-0	0-0
RED-ZONE SCORES							(7-7) 100%	(7-9) 78%
RED-ZONE TOUCHDOWNS							(5-7) 71%	
PAT-ATTEMPTS							(14-14) 100%	(4-4) 100%
ATTENDANCE							97355	
Games/Avg Per Game							2/48678	1/80651
Neutral Site Games								0/0
Score by Quarters	1st	2nd	3rd	4th	ОТ	Total		
Kentucky	21	24	38	27	0	110		
Opponents	3	30	0	13	0	46		

# The Automated ScoreBook Kentucky Overall Individual Statistics (as of Sep 16, 2018) All games

Rushing	gp-gs	att	gain	loss	net	avg	td	lg	avg/g
Benny Snell Jr.	3-3	62	378	3	375	6.0	3	52	125.0
Terry Wilson	3-3	32	237	14	223	7.0	2	42	74.3
Asim Rose	3-0	17	150	4	146	8.6	3	55	48.7
Sihiem King	2-0	12	58	0	58	4.8	0	11	29.0
Chris Rodriguez Jr.	1-0	2	43	0	43	21.5	0	27	43.0
Danny Clark	1-0	1	2	0	2	2.0	1	2	2.0
Team	1-0	1	0	0	0	0.0	0	0	0.0
Total	3	127	868	21	847	6.7	9	55	282.3
Opponents	3	89	409	51	358	4.0	2	34	119.3

Passing	gp-gs	effic	comp-att-int	pct	yds	td	lg avg/g
Terry Wilson	3-3	126.32	41-59-3	69.5	392	2	54 130.7
Gunnar Hoak	2-0	180.49	8-14-0	57.1	127	2	40 63.5
Benny Snell Jr.	3-3	791.20	1-1-0	100.0	43	1	0 14.3
Total	3	145.55	50-74-3	67.6	562	5	54 187.3
Opponents	3	96.90	54-106-2	50.9	549	2	37 183.0

Receiving	gp-gs	no.	yds	avg	td	lg	avg/g
Lynn Bowden Jr.	3-3	17	185	10.9	1	54	61.7
C.J. Conrad	3-3	8	36	4.5	0	13	12.0
David Bouvier	3-0	5	91	18.2	2	29	30.3
Dorian Baker	3-3	5	46	9.2	0	21	15.3
Clevan Thomas Jr.	3-0	3	63	21.0	0	40	21.0
Benny Snell Jr.	3-3	3	15	5.0	0	7	5.0
Allen Dailey Jr.	3-0	2	38	19.0	1	23	12.7
Josh Ali	3-0	2	15	7.5	0	14	5.0
Tavin Richardson	3-3	1	18	18.0	0	18	6.0
Isaiah Epps	3-0	1	8	8.0	0	8	2.7
Justin Rigg	3-0	1	5	5.0	0	5	1.7
Akeem Hayes	1-0	1	-1	-1.0	0	0	-1.0
Terry Wilson	3-3	1	-6	-6.0	0	0	-2.0
Zy'Aire Hughes	1-0	0	49	0.0	1	0	49.0
Total	3	50	562	11.2	5	54	187.3
Opponents	3	54	549	10.2	2	37	183.0

Punt Returns	no.	yds	avg	td	lg
David Bouvier	5	43	8.6	0	21
Total	5	43	8.6	0	21
Opponents	4	26	6.5	0	25
Interceptions	no.	yds	avg	td	lg
Jamin Davis	1	18	18.0	0	18
Darius West	1	15	15.0	0	15
Total	2	33	16.5	0	18
Opponents	3	36	12.0	0	36
Kick Returns	no.	yds	avg	td	lg
Lynn Bowden Jr.	8	144	18.0	0	23
Brenden Bates	1	0	0.0	0	0
Total	9	144	16.0	0	23
Opponents	8	166	20.8	0	30
Fumble Returns	no.	yds	avg	td	lg
Davonte Robinson	1	20	20.0	1	20
Total	1	20	20.0	1	20
Opponents	1	20	20.0	1	20

# The Automated ScoreBook Kentucky Overall Individual Statistics (as of Sep 16, 2018) All games

				PAT				
Scoring	td	fg	kick	rush	rcv pass	dxp s	saf	pts
Miles Butler	-	2-2	14-14	-		-	-	20
Benny Snell Jr.	3	-	-	-		-	-	18
Asim Rose	3	-	-	-		-	-	18
David Bouvier	2	-	-	-		-	-	12
Terry Wilson	2	-	-	-		-	-	12
Zy'Aire Hughes	1	-	-	-		-	-	6
Allen Dailey Jr.	1	-	-	-		-	-	6
Danny Clark	1	-	-	-		-	-	6
Lynn Bowden Jr.	1	-	-	-		-	-	6
Davonte Robinson	1	-	-	-		-	-	6
Total	15	2-2	14-14	-		-	-	110
Opponents	5	4-5	4-4	-	- 0-1	-	-	46

Total Offense	g	plays	rush	pass	total	avg/g
Terry Wilson	3	91	223	392	615	205.0
Benny Snell Jr.	3	63	375	43	418	139.3
Asim Rose	3	17	146	0	146	48.7
Gunnar Hoak	2	14	0	127	127	63.5
Sihiem King	2	12	58	0	58	29.0
Chris Rodriguez Jr.	1	2	43	0	43	43.0
Danny Clark	1	1	2	0	2	2.0
Total	3	201	847	562	1409	469.7
Opponents	3	195	358	549	907	302.3

Field Goals	fg	pct. (	01-19	20-29	30-39	40-49	50-99	lg	blk
Miles Butler	2-2	100.0	0-0	0-0	1-1	1-1	0-0	40	0
FG Sequence Kentucky				Opponents					
Central Michigan	-				(26),(2	22)			
Florida	-				(29),3	6			
Murray State	(40),(3	38)			(29)				

Numbers in (parentheses) indicate field goal was made.

Punting	no.	yds	avg	lg	tb	fc	i20 50+	- blk
Max Duffy	9	411	45.7	54	0	1	54	0
Total	9	411	45.7	54	0	1	54	0
Opponents	17	728	42.8	64	2	1	54	0
Kickoffs	no.	yds	avg	tb	ob	retn	net	ydln
Grant McKinniss	19	1225	64.5	11	0			
Total	19	1225	64.5	11	0	20.8	41.3	23
Opponents	11	655	59.5	2	0	16.0	41.9	23

# The Automated ScoreBook Kentucky Overall Individual Statistics (as of Sep 16, 2018) All games

All Purpose	g	rush	rcv	pr	kr	ir	total	avg/g
Benny Snell Jr.	3	375	15	0	0	0	390	130.0
Lynn Bowden Jr.	3	0	185	0	144	0	329	109.7
Terry Wilson	3	223	-6	0	0	0	217	72.3
Asim Rose	3	146	0	0	0	0	146	48.7
David Bouvier	3	0	91	43	0	0	134	44.7
Clevan Thomas	3	0	63	0	0	0	63	21.0
Sihiem King	2	58	0	0	0	0	58	29.0
Zy'Aire Hughes	1	0	49	0	0	0	49	49.0
Dorian Baker	3	0	46	0	0	0	46	15.3
Chris Rodriguez	1	43	0	0	0	0	43	43.0
Allen Dailey Jr.	3	0	38	0	0	0	38	12.7
C.J. Conrad	3	0	36	0	0	0	36	12.0
Tavin Richardso	3	0	18	0	0	0	18	6.0
Jamin Davis	3	0	0	0	0	18	18	6.0
Darius West	3	0	0	0	0	15	15	5.0
Josh Ali	3	0	15	0	0	0	15	5.0
Isaiah Epps	3	0	8	0	0	0	8	2.7
Justin Rigg	3	0	5	0	0	0	5	1.7
Danny Clark	1	2	0	0	0	0	2	2.0
Akeem Hayes	1	0	-1	0	0	0	-1	-1.0
Total	3	847	562	43	144	33	1629	543.0
Opponents	3	358	549	26	166	36	1135	378.3

## The Automated ScoreBook Kentucky Overall Defensive Statistics (as of Sep 16, 2018) All games

			Tackles				Sacks	Pass d	efense		Fumbles	blkd		
##	Defensive Leaders	gp-gs	ua	а	tot	tfl/yds	no-yds	int-yds	brup	qbh	rcv-yds	ff	kick	saf
56	Kash Daniel	3-3	10	15	25	1.5-3				4				
25	Darius West	3-3	12	7	19			1-15	1					
41	Josh Allen	3-3	8	11	19	4.5-17	2.0-12		1	3		1		
34	Jordan Jones	3-3	4	12	16	1.5-8	0.5-5		4	1				
7	Mike Edwards	3-3	8	5	13	1.5-6			1	1				
8	Derrick Baity	3-3	4	5	9				2					
43	DeAndre Square	3-0	1	6	7	0.5-0			1	1				
92	Phil Hoskins	3-0	3	4	7	1.0-9	1.0-9							
31	Jamar Watson	2-1	6	1	7				1					
3G	Jordan Griffin	3-3	3	2	5				1					
98	Tymere Dubose	3-1	1	4	5	1.0-4	0.5-4			1				
9	Davonte Robinson	3-0	3	2	5				1		1-20			
44	Jamin Davis	3-0	3	2	5			1-18	1					
59	Kordell Looney	3-0	1	3	4				1	1				
6	Lonnie Johnson Jr.	3-3	1	3	4				1					
21	Chris Westry	3-0	4		4									
91	Calvin Taylor Jr.	3-0	3	1	4									
90	T.J. Carter	3-3	2	2	4				1	1				
20	Kengera Daniel	3-0	3	1	4									
50	Marquan Mccall	1-0	2	1	3	1.5-2	1.0-1					1		
15	Jordan Wright	1-0	2	1	3				1	1				
29	Yusuf Corker	3-0	1	2	3									
28	Zach Johnson	3-0	3		3									
23	Tyrell Ajian	3-0	2		2									
99	Adrian Middleton	3-3	1	1	2	1.0-3								
9Q	Quinton Bohanna	2-1	1	1	2									
46	Drew Schlegel	3-0	2		2									
2N	Michael Nesbitt	2-0		1	1									
1	Lynn Bowden Jr.	3-3	1		1									
86	Grant McKinniss	3-0	1		1									
22	Chris Oats	3-0		1	1									
82	Josh Ali	3-0	1		1									
	Total	3	97	94	191	14-52	5-31	2-33	18	14	1-20	2		
	Opponents	3	114	104	218	11-32	1-6	3-36	7	3	3-20	5		

## The Automated ScoreBook Kentucky Individual Season/Career Statistics (as of Sep 16, 2018) All games

	SEA	SON			CA	REER			
Rushing	gp att	gain loss net	avg td lg avg/g		ip att	gain loss	net av	vg td lo	g avg/g
Benny Snell Jr.	<u>gp</u> att 3 62	378 3 375	6.0 3 52 125.0		<b>jp att</b> 29 510	2862 63		.5 35 71	
				2					
Terry Wilson			7.0 2 42 74.3	1	3 32	237 14			
Asim Rose	3 17	150 4 146	8.6 3 55 48.7		0 32	193 10		.7 3 55	
Sihiem King	2 12	58 0 58	4.8 0 11 29.0		10 113	658 28		.6 4 62	
Chris Rodriguez Jr.	1 2	43 0 43			1 2	43 0	43 21		
Danny Clark	1 1	2 0 2	2.0 1 2 2.0		2 1	2 0	2 2	.0 1 2	2 1.0
Team	1 1	0 0 0	0.0 0 0 0.0						
Total	3 127	868 21 847	6.7 9 55 282.3						
Opponents	3 89	409 51 358	4.0 2 34 119.3						
Passing		fic comp-att-int po		ç	jp effi		pct	yds td	lg avg/g
Terry Wilson	3 126.				3 126.3		69.5	392 2	54 130.7
Gunnar Hoak	2 180.	49 8-14-0 57.	1 127 2 40 63.5		2 180.4	9 8-14-0	57.1	127 2	40 63.5
Benny Snell Jr.	3 791.	20 1-1-0 100.	0 43 1 0 14.3	2	160.8	0 3-7-0	42.9	59 1	0 2.0
Total	3 145.	55 50-74-3 67.	6 562 5 54 187.3						
Opponents	3 96.	90 54-106-2 50.	9 549 2 37 183.0						
Receiving	gp no.	yds avg td	lg avg/g	ç	jp no.	yds avg		lg avg/g	
Lynn Bowden Jr.	3 17	185 10.9 1	54 61.7	1	6 34	395 11.6	) 1 !	54 24.7	
C.J. Conrad	3 8	36 4.5 0	13 12.0	3	39 58	733 12.6	9	72 18.8	
David Bouvier	3 5	91 18.2 2	29 30.3		0 6	100 16.7		29 10.0	
Dorian Baker	3 5	46 9.2 0	21 15.3		35 93	1061 11.4		53 30.3	
Clevan Thomas Jr.	3 3	63 21.0 0	40 21.0	1	1 4	67 16.8	3 0 4	40 6.1	
Benny Snell Jr.	3 3	15 5.0 0	7 5.0		9 15	126 8.4		28 4.3	
Allen Dailey Jr.	3 2	38 19.0 1	23 12.7		3 2	38 19.0		23 12.7	
Josh Ali	3 2	15 7.5 0	14 5.0		2 5	40 8.0		14 3.3	
Tavin Richardson	3 1	18 18.0 0	18 6.0		29 37	549 14.8		41 18.9	
Isaiah Epps	3 1	8 8.0 0	8 2.7		6 5	63 12.6		28 3.9	
Justin Rigg	3 1	5 5.0 0	5 1.7		8 4	45 11.2		18 2.5	
Akeem Hayes	1 1	-1 -1.0 0	0 -1.0		1 1	-1 -1.0		0 -1.0	
Terry Wilson	3 1	-6 -6.0 0	0 -2.0		3 1	-6 -6.0		0 -2.0	
Zy'Aire Hughes	1 0	49 0.0 1	0 49.0		8 0	49 0.0		0 6.1	
Total	3 50	562 11.2 5	54 187.3		0 0	47 0.0	/ 1	0 0.1	
Opponents	3 54	549 10.2 2	37 183.0						
Total Offense	g plays	rush pass total	avg/g	g	plays	rush pass	total	avg/g	
Terry Wilson	<u>3</u> 91	223 392 615	205.0	3	91	223 392		205.0	
Benny Snell Jr.	3 63	375 43 418	139.3	29		2799 59	2858	98.6	
Asim Rose	3 17	146 0 146	48.7	10	32	183 0	183	18.3	
Gunnar Hoak	2 14	0 127 127	63.5	2	14	0 127	127	63.5	
Sihiem King	2 12	58 0 58	29.0	40	113	630 0	630	15.8	
Chris Rodriguez Jr.	1 2	43 0 43		1	2	43 0	43	43.0	
Danny Clark	1 1	2 0 2		2	1	2 0	2	1.0	
Total	3 201	847 562 1409		2	1	2 0	2	1.0	
Opponents	3 195		302.3						
		PAT	1			PAT			
Scoring	td fg		pass dxp saf pts	td	fg		rcv pass d	xp saf pts	
Miles Butler	td fg - 2-2	14-14	pass dxp saf pts	-		25-26 -		xp saf pts 43	
Asim Rose	3 -		18	3		.J-20 -		18	
	3 -		18	35	-	- 0-1	1 -	212	
Benny Snell Jr.			10	35			•		
David Bouvier	2 -				-			12	
Terry Wilson	2 -		12	2	-			12	
Zy'Aire Hughes	1 -		6	1	-			6	
Danny Clark	1 -		6	1	-			6	
Davonte Robinson	1 -		6	1	-			6	
Allen Dailey Jr.	1 -		6	1	-			6	
Lynn Bowden Jr.	1 -		0	1	-			6	
Total	15 2-2		110						
Opponents	5 4-5	4-4	0-1 - 46						

### The Automated ScoreBook Kentucky Individual Season/Career Statistics (as of Sep 16, 2018) All games

			SEAS	ON							CAREER					
Punt Returns		no.	yds	avg	td l	n			no.	yds	avg	td lo	1			
David Bouvier		5		8.6	0 2				5	43	8.6	td lo	2			
Total		5		8.6	0 2											
Opponents		4		6.5	0 2											
Kick Returns		no.	yds	avg	td l				no.	yds	avg	td lo	1			
Lynn Bowden Jr.		8	144	18.0	0 2				45	1013	22.5					
Brenden Bates		1	0	0.0	0	0			1	0	0.0	0 0	)			
Total		9		16.0	0 2											
Opponents		8	166	20.8	0 3	0										
Interceptions		no.	yds	avg	td l				no.	yds	avg	td lo 0 21	1			
Darius West		1	15		0 1				2	36	18.0					
Jamin Davis		1		18.0 16.5	0 1	8			1	18	18.0	0 18	5			
Total Opponents		2		10.5	0 3											
Opponents		5	30	12.0	0 5	U										
Fumble Returns		no.	yds		td l				no.	yds	avg	td lç	1			
Davonte Robinson		1			1 2	<u>0</u>			1	20	20.0	1 20	)			
Total		1		20.0	1 2											
Opponents		1	20	20.0	1 2	0										
All Purpose	g	rush	rcv	pr	kr	ir	total	avg/g	J g	rush	rcv	pr	kr	ir	total	avg/g
Benny Snell Jr.	3	375	15	0	0	0	390	130.0		2799	126	0	125	0	3050	105.2
Lynn Bowden Jr.	3	0	185	0	144	0	329			37	395	0	1013	0	1445	90.3
Terry Wilson	3	223	-6	0	0	0	217	72.3		223	-6	0	0	0	217	72.3
Asim Rose	3	146	0	0	0	0	146	48.7		183	1	0	9	0	193	19.3
David Bouvier	3	0	91	43	0	0	134	44.7		0	100	43	0	0	143	14.3
Clevan Thomas J	3	0	63	0	0	0	63	21.0		0	67	0	0	0	67	6.1
Sihiem King	2	58	0	0	0	0	58	29.0		630	106	0	818	0	1554	38.8
Zy'Aire Hughes Dorian Baker	1 3	0 0	49 46	0 0	0 0	0 0	49 46	49.0 15.3		0	49 1061	0 0	0 0	0 0	49 1064	6.1 30.4
Chris Rodriguez	1	43	40	0	0	0	40	43.0		43	0	0	0	0	43	43.0
Allen Dailey Jr.	3	40	38	0	0	0	38	12.7		43	38	0	0	0	38	12.7
C.J. Conrad	3	0	36	0	0	0	36	12.0		0	733	0	Ő	0	733	18.8
Jamin Davis	3	0	0	0	0	18	18	6.0		0	0	0	0	18	18	6.0
Tavin Richardson	3	0	18	0	0	0	18	6.0	) 29	0	549	0	0	0	549	18.9
Darius West	3	0	0	0	0	15	15	5.0		0	0	0	0	36	36	1.4
Josh Ali	3	0	15	0	0	0	15	5.0		0	40	0	0	0	40	3.3
Isaiah Epps	3	0	8	0	0	0	8	2.7		0	63	0	0	0	63	3.9
Justin Rigg	3	0	5	0	0	0	5	1.7		0	45	0	0	0	45	2.5
Danny Clark	1	2	0	0	0	0	2	2.0		2	0 -1	0	0	0	2 -1	1.0
Akeem Hayes Total	1 3	0 847	-1 562	0 43	0	0 33	-1 1629	-1.0 543.0	· · ·	0	-1	0	0	0	- 1	-1.0
Opponents	3	358	549	26	166	36		378.3								
Field Goals			tt goo						att	good	long	blkd				
Miles Butler Total				24 24	0	00			6	6	46	0				
Opponents						0										
Opponents			J .	+ Z	7	0										
Punting				no.			blk		no.	yds		g blk				
Max Duffy					411 45				9	411	45.7 5	4 0				
Total					411 45											
Opponents				17	728 42	2.8 64	0									
Kickoffs		no.		vg tb	ob				no.	yds		b ob				
Grant McKinniss		19 1	1225 64	1.5 11	0				19		64.5 1	1 0				
Total			1225 64													
Opponents		11	655 59	9.5 2	0											

# The Automated ScoreBook Kentucky Individual Season/Career Statistics (as of Sep 16, 2018) All games

CAREER

SEASON

|                   | JLA  | 3011   |  |  |  |  |   |  
   
  |  
   |  |   |  
  | ,   |  | .1  |   |   |  |  
   |  |  
   |  |  |
|-------------------|--|--|--|--|--|--|---
--
---
--
--	--	---	---	---
--
--|--|--
--|
| Defensive Leaders | qp   | ua   | а  | total  | tfl  | sack   | int p   | bu   
   
  | fr   
   | ff   | blk   |  
  | qp  | ua   | а   | total   | tfl   | sack   | int p  
   | obu  | fr   
   | ff I   | blk  |
| Kash Daniel       | 3  | 10   | 15   | 25   | 1.5  |  |   |  
   
  |  
   |  |   |  
  | 29  | 26   | 25  | 51  | 1.5   |  |  
   |  |  
   |  |  |
| Josh Allen        | 3  | 8  | 11   | 19   | 4.5  | 2.0  |   | 1  
   
  |  
   | 1  |   |  
  | 41  | 72   | 78  | 150   | 24.0  | 16.5   | 1  
   | 5  |  
   | 7  |  |
| Darius West       | 3  | 12   | 7  |  |  |  | 1   | 1  
   
  |  
   |  |   |  
  |   |  | 41  |   | 4.0   |  | 2  
   | 2  |  
   | 2  |  |
| Jordan Jones      |  | 4  |  |  |  | 0.5  |   | 4  
   
  |  
   |  |   |  
  |   |  |   |   |   |  |  
   |  | 1  
   | 2  |  |
|                   |  |  |  |  |  |  |   | 1  
   
  |  
   |  |   |  
  |   |  |   |   |   | 1.5  |  
   |  |  
   | 1  |  |
|                   |  |  |  |  |  |  |   | 2  
   
  |  
   |  |   |  
  |   |  |   |   |   |  | 5  
   |  | 1  
   | 1  |  |
|                   |  |  |  |  |  |  |   | 1  
   
  |  
   |  |   |  
  |   |  |   |   |   |  |  
   | 2  |  
   | 1  |  |
|                   |  | 3  |  | -  |  | 1.0  |   |  
   
  |  
   |  |   |  
  |   |  |   |   |   | 1.0  |  
   |  | 1  
   |  |  |
|                   |  | 1  |  |  |  |  |   | 1  
   
  |  
   |  |   |  
  |   |  |   |   |   |  |  
   | 1  |  
   |  |  |
|                   |  | 3  |  |  |  |  | 1   | 1  
   
  |  
   |  |   |  
  |   |  |   |   |   |  | 1  
   | 1  |  
   |  |  |
|                   |  | 1  |  |  |  | 0.5  |   |  
   
  |  
   |  |   |  
  |   |  |   |   |   | 0.5  |  
   |  |  
   |  |  |
|                   |  |  |  | 5  |  |  |   | 1  
   
  | 1  
   |  |   |  
  |   |  |   |   |   |  |  
   | 1  | 1  
   |  |  |
|                   |  |  |  |  |  |  |   | 1  
   
  |  
   |  |   |  
  |   |  |   |   |   |  | 1  
   | 4  |  
   |  |  |
|                   |  |  | 2  | -  |  |  |   | 1  
   
  |  
   |  |   |  
  |   |  |   |   |   |  |  
   | 3  |  
   |  |  |
|                   | -  | 3  | 1  | •  |  |  |   | •  
   
  |  
   |  |   |  
  |   |  |   |   |   |  |  
   |  |  
   |  |  |
|                   |  | 1  |  | •  |  |  |   | 1  
   
  |  
   |  |   |  
  |   |  |   |   |   | 1.0  |  
   | 6  |  
   |  | 2  |
|                   |  | 1  |  | •  |  |  |   | 1  
   
  | •  
   |  | •   |  
  |   |  |   |   |   |  |  
   | 1  |  
   |  |  |
|                   |  |  | 1  |  |  |  |   |  
   
  |  
   |  | •   |  
  |   |  |   |   |   |  |  
   |  |  
   |  |  |
|                   | 3  |  |  | •  |  |  |   |  
   
  |  
   |  |   |  
  | 41  |  |   |   |   |  | 3  
   | 13   | 1  
   | 1  |  |
|                   | 1  |  | 1  |  |  | 1.0  |   |  
   
  |  
   | 1  | •   |  
  | 1   |  | -   |   |   | 1.0  |  
   |  |  
   | 1  |  |
|                   |  | 3  |  |  |  |  |   |  
   
  |  
   |  |   |  
  |   | -  | •   |   |   |  |  
   |  |  
   |  |  |
|                   |  | 1  | 2  |  |  |  |   | ÷  
   
  |  
   | •  | •   |  
  | 3   |  |   |   |   |  | •  
   | ÷  |  
   |  |  |
|                   |  | 2  | 1  |  |  |  |   | 1  
   
  |  
   |  |   |  
  | 1   |  |   |   |   |  |  
   | 1  |  
   |  |  |
|                   |  | 1  | 1  |  |  |  |   |  
   
  |  
   |  | •   |  
  |   |  | 10  |   |   |  |  
   | 1  |  
   |  |  |
|                   |  |  |  |  |  |  |   |  
   
  |  
   |  |   |  
  |   |  |   |   |   |  |  
   |  |  
   |  |  |
|                   |  | 2  |  |  |  |  |   |  
   
  |  
   |  | •   |  
  |   |  |   |   |   |  |  
   | ÷  |  
   |  |  |
|                   |  | 1  | 1  | 2  |  |  |   |  
   
  |  
   |  |   |  
  |   | 36   |   |   |   | 1.0  |  
   | 1  |  
   |  |  |
|                   |  |  | 1  | 1  |  |  |   |  
   
  |  
   |  |   |  
  |   |  |   | -   |   |  |  
   |  |  
   |  |  |
|                   |  |  | 1  | 1  |  |  |   |  
   
  |  
   |  |   |  
  |   |  | 1   |   |   |  |  
   |  |  
   |  |  |
|                   |  | 1  |  | 1  |  |  |   |  
   
  |  
   |  |   |  
  |   | 1  |   |   |   |  |  
   |  |  
   |  |  |
|                   |  | 1  |  | 1  |  |  |   |  
   
  |  
   |  |   |  
  |   | 1  |   |   |   |  |  
   |  |  
   |  |  |
|                   | 3  | 1  |  | 1  |  |  |   |  
   
  |  
   |  |   |  
  | 16  | 1  |   | 1   | 0.0   |  |  
   |  |  
   |  |  |
|                   |  |  |  |  |  | -  |   |  
   
  | 1  
   |  |   |  
  |   |  |   |   |   |  |  
   |  |  
   |  |  |
| Opponents         | 3  | 114  | 104  | 218  | 11   | 1  | 3   | /  
   
  | 3  
   | 5  |   |  
  |   |  |   |   |   |  |  
   |  |  
   |  |  |
|                   | Kash Daniel<br>Josh Allen<br>Darius West<br>Jordan Jones<br>Mike Edwards<br>Derrick Baity<br>Jamar Watson<br>Phil Hoskins<br>DeAndre Square<br>Jamin Davis<br>Tymere Dubose<br>Davonte Robinson<br>Jordan Griffin<br>T.J. Carter<br>Calvin Taylor Jr.<br>Lonnie Johnson Jr.<br>Kordell Looney<br>Kengera Daniel<br>Chris Westry<br>Marquan Mccall<br>Zach Johnson<br>Yusuf Corker<br>Jordan Wright<br>Quinton Bohanna<br>Drew Schlegel<br>Tyrell Ajian<br>Adrian Middleton<br>Chris Oats<br>Michael Nesbitt<br>Josh Ali<br>Lynn Bowden Jr. | Defensive LeadersgpKash Daniel3Josh Allen3Darius West3Jordan Jones3Mike Edwards3Derrick Baity3Jamar Watson2Phil Hoskins3DeAndre Square3Jamin Davis3Tymere Dubose3Jordan Griffin3T.J. Carter3Calvin Taylor Jr.3Kordell Looney3Kengera Daniel3Chris Westry3Marquan Mccall1Zach Johnson3Yusuf Corker3Jordan Wright1Quinton Bohanna2Drew Schlegel3Tyrell Ajian3Adrian Middleton3Chris Oats3Michael Nesbitt2Josh Ali3Lynn Bowden Jr.3Grant McKinniss3Total3 | Defensive LeadersgpuaKash Daniel310Josh Allen38Darius West312Jordan Jones34Mike Edwards38Derrick Baity34Jamar Watson26Phil Hoskins33DeAndre Square31Jamin Davis33Tymere Dubose31Davonte Robinson33Jordan Griffin33T.J. Carter32Calvin Taylor Jr.31Kordell Looney31Kengera Daniel33Chris Westry34Marquan Mccall12Zach Johnson33Yusuf Corker31Jordan Wright12Quinton Bohanna21Drew Schlegel32Tyrell Ajian32Adrian Middleton31Chris Oats31Lynn Bowden Jr.31Lynn Bowden Jr.31Lynn Bowden Jr.31Total397 | Kash Daniel       3       10       15         Josh Allen       3       8       11         Darius West       3       12       7         Jordan Jones       3       4       12         Mike Edwards       3       8       5         Derrick Baity       3       4       5         Jamar Watson       2       6       1         Phil Hoskins       3       3       4         DeAndre Square       3       1       6         Jamin Davis       3       3       2         Tymere Dubose       3       1       4         Davonte Robinson       3       3       2         Jordan Griffin       3       3       2         T.J. Carter       3       2       2         Calvin Taylor Jr.       3       1       3         Lonnie Johnson Jr.       3       1       3         Kengera Daniel       3       3       1         Zach Johnson       3       3       1         Marquan Mccall       1       2       1         Drew Schlegel       3       2       .         Jordan Wright       1 | Defensive Leaders         gp         ua         a         total           Kash Daniel         3         10         15         25           Josh Allen         3         8         11         19           Darius West         3         12         7         19           Jordan Jones         3         4         12         16           Mike Edwards         3         8         5         13           Derrick Baity         3         4         5         9           Jamar Watson         2         6         1         7           Phil Hoskins         3         3         4         7           DeAndre Square         3         1         6         7           Jamin Davis         3         3         2         5           Tymere Dubose         3         1         4         5           Davonte Robinson         3         3         2         5           Jordan Griffin         3         3         1         4           Calvin Taylor Jr.         3         1         3         4           Kordell Looney         3         1         3         4 | Defensive Leaders         gp         ua         a         total         tfl           Kash Daniel         3         10         15         25         1.5           Josh Allen         3         8         11         19         4.5           Darius West         3         12         7         19         0.0           Jordan Jones         3         4         12         16         1.5           Mike Edwards         3         8         5         13         1.5           Derrick Baity         3         4         5         9         0.0           Jamar Watson         2         6         1         7         0.0           Phil Hoskins         3         3         4         7         1.0           DeAndre Square         3         1         6         7         0.5           Jamin Davis         3         3         2         5         0.0           Tymere Dubose         3         1         4         5         1.0           Davonte Robinson         3         3         2         5         0.0           T.J. Carter         3         2         2         4 | Defensive Leaders         gp         ua         a         total         tfl         sack           Kash Daniel         3         10         15         25         1.5         .           Josh Allen         3         8         11         19         4.5         2.0           Darius West         3         12         7         19         0.0         .           Jordan Jones         3         4         12         16         1.5         0.5           Mike Edwards         3         8         5         13         1.5         .           Derrick Baity         3         4         5         9         0.0         .           Jamar Watson         2         6         1         7         0.0         .           Jamin Davis         3         3         2         5         0.0         .           Jamin Davis         3         3         2         5         0.0         .           Jamin Davis         3         3         2         5         0.0         .           Tymere Dubose         3         1         4         5         1.0         0.5           Davonte Robinson J | Defensive Leaders         gp         ua         a         total         tfl         sack         int p           Kash Daniel         3         10         15         25         1.5         .         .           Josh Allen         3         8         11         19         4.5         2.0         .           Darius West         3         12         7         19         0.0         .         1           Jordan Jones         3         4         12         16         1.5         0.5         .           Mike Edwards         3         8         5         13         1.5         .         .           Derrick Baity         3         4         5         9         0.0         .         .           Jamar Watson         2         6         1         7         0.0         .         .           Jamin Davis         3         3         2         5         0.0         .         1           Tymere Dubose         3         1         4         5         1.0         0.5         .           Jordan Griffin         3         3         2         5         0.0         .         . <td>Defensive Leaders         gp         ua         a         total         tfl         sack         int pbu           Kash Daniel         3         10         15         25         1.5         .         .           Josh Allen         3         8         11         19         4.5         2.0         .         1           Darius West         3         12         7         19         0.0         .         1         1           Jordan Jones         3         4         12         16         1.5         0.5         .         4           Mike Edwards         3         8         5         13         1.5         .         .         1           Derrick Baity         3         4         5         9         0.0         .         .         1           Derrick Baity         3         4         7         1.0         .         .         1           Define Square         3         3         2         5         0.0         .         1         1           Jamin Davis         3         3         2         5         0.0         .         1         1         1           <td< td=""><td>Defensive Leaders         gp         ua         a         total         tfl         sack         int pbu         fr           Kash Daniel         3         10         15         25         1.5         .         .         .           Josh Allen         3         8         11         19         4.5         2.0         .         1         .           Darius West         3         12         7         19         0.0         .         1         1         .           Jordan Jones         3         4         12         16         1.5         0.5         .         4         .           Derrick Baity         3         4         5         9         0.0         .         .         1         .           Derrick Baity         3         4         5         9         0.0         .         .         1         .           Jaman Watson         2         6         1         7         1.0         1.0         .         .         .           Jamar Watson         3         3         2         5         0.0         .         1         .           Jamin Davis         3</td><td>Defensive Leaders         gp         ua         a         total         tfl         sack         int pbu         fr         ff           Kash Daniel         3         10         15         25         1.5  </td><td>Defensive Leaders         gp         ua         a         total         tfl         sack         int pbu         fr         ff         blk           Kash Daniel         3         10         15         25         1.5         .    
    .         .         .         .         .         .         .         .         .         .         .         .         .         .         .         .         .</td><td>Defensive Leaders         gp         ua         a         total         tfl         sack         int pbu         fr         ff         blk           Kash Daniel         3         10         15         25         1.5         .         .         .         .           Josh Allen         3         8         11         19         4.5         2.0         .         1         .         .         .           Jordan Jones         3         4         12         16         1.5         0.5         .         4         .         .         .           Jordan Jones         3         4         5         9         0.0         .         .         .         .         .           Jamar Watson         2         6         1         7         0.0         .         1         .</td><td>Defensive Leaders         gp         ua         a         total         tfl         sack         int pbu         fr         ff         blk         gp           Kash Daniel         3         10         15         25         1.5         .</td><td>Defensive Leaders         gp         ua         a total         tfl sack         int pbu         fr         ff         blk         gp         ua           Kash Daniel         3         10         15         25         1.5         .</td><td>Defensive Leaders         gp         ua         a total         tfl         sack         int pbu         fr         ff         blk         gp         ua         a           Kash Daniel         3         10         15         25         .</td><td>Defensive Leaders         gp         ua         a total         tfl         sack         int pbu         fr         ff         blk         gp         ua         a         total           Kash Daniel         3         10         15         25         1.5         .</td><td>Defensive Leaders         gp         ua         a         total         tfl         sack         int pbu         fr         ff         blk         gp         ua         a         total         tfl           Kash Daniel         3         10         15         25         1.5           29         26         25         51         1.5           Josh Allen         3         8         11         19         4.5         2.0         1         1          29         26         25         51         1.5           Jordan Jones         3         4         12         16         1.5         0.5         .4           31         17         72         19         24.9         30         119         3.5         31           41         142         107         249         13.0         1.0           15         11           1.4         2.0           1.0            1.0                1.0</td><td>Defensive Leaders         gp         ua         a         total         tfl         sack         int pbu         fr         ff         blk         gp         ua         a         total         tfl         sack           Josh Allen         3         10         15         25         1.5         .<td>Defensive Leaders         gp         ua         a         total         tfl<sack< th="">         int pbu         fr         ff         blk         gp         ua         a         total         tfl         sack         int pbu         fr         ff         blk         gp         ua         a         total         tfl         sack         int pbu         ff         ff         blk         gp         ua         a         total         tfl         sack         int pbu         ff         ff         blk         gp         ua         a         total         tfl         sack         int pbu         ff         ff         blk         gp         ua         a         total         tfl         sack         int pbu         ff         ff         blk         gp         ua         a         total         tfl         sack         int pbu         ff         ff         blk         gp         ua         a         total         tfl         sack         int pbu         ff         ff         blk         gp         ua         total         tfl         sack         int pbu         ff         ff         blk         sack         int pbu         sack         int pbu         sack         int pbu<!--</td--><td>Defensive Leaders         gp         ua         a         total         tfl         sack         int pbu         fr         ff         blk         gp         ua         a         total         tfl         sack         int pbu           Assh Daniel         3         10         15         25         1.5         .         .         .         .         .         29         26         25         51         1.5         .         .         .         .         .         .         29         26         25         51         1.5         .         .         .         .         .         .         11         .<!--</td--><td>Defensive Leaders         gp         ua         a total         tfl         sack         int pbu         fr       
 ff         bk         gp         ua         a         total         tfl         sack         int pbu         fr         ff         bk         gp         ua         a         total         tfl         sack         int pbu         fr         fk         sack         int pbu         fr         fk         sack         int pbu         fr         sack         int pbu         fr         fk         sack         int pbu         ft         ft         sack         int pbu         ft         sack         int pbu</td><td>Defensive Leaders         gp         ua         a         total         tfl         sack         int pbu         fr         ff         bit         gp         ua         a         total         tfl         sack         int pbu         ff         ff         bit         bit         bit         bit         ff         bit         bit         bit         ff         bit         bi</td></td></sack<></td></td></td<></td> | Defensive Leaders         gp         ua         a         total         tfl         sack         int pbu           Kash Daniel         3         10         15         25         1.5         .         .           Josh Allen         3         8         11         19         4.5         2.0         .         1           Darius West         3         12         7         19         0.0         .         1         1           Jordan Jones         3         4         12         16         1.5         0.5         .         4           Mike Edwards         3         8         5         13         1.5         .         .         1           Derrick Baity         3         4         5         9         0.0         .         .         1           Derrick Baity         3         4         7         1.0         .         .         1           Define Square         3         3         2         5         0.0         .         1         1           Jamin Davis         3         3         2         5         0.0         .         1         1         1 <td< td=""><td>Defensive Leaders         gp         ua         a         total         tfl         sack         int pbu         fr           Kash Daniel         3         10         15         25         1.5         .         .         .           Josh Allen         3         8         11         19         4.5         2.0         .         1         .           Darius West         3         12         7         19         0.0         .         1         1         .           Jordan Jones         3         4         12         16         1.5         0.5         .         4         .           Derrick Baity         3         4         5         9         0.0         .         .         1         .           Derrick Baity         3         4         5         9         0.0         .         .         1         .           Jaman Watson         2         6         1         7         1.0         1.0         .         .         .           Jamar Watson         3         3         2         5         0.0         .         1         .           Jamin Davis         3</td><td>Defensive Leaders         gp         ua         a         total         tfl         sack         int pbu         fr         ff           Kash Daniel         3         10         15         25         1.5  </td><td>Defensive Leaders         gp         ua         a         total         tfl         sack         int pbu         fr         ff         blk           Kash Daniel         3         10         15         25         1.5         .</td><td>Defensive Leaders         gp         ua         a         total         tfl         sack         int pbu         fr         ff         blk           Kash Daniel         3         10         15         25         1.5         .         .         .         .           Josh Allen         3         8         11         19         4.5         2.0         .         1         .         .         .           Jordan Jones         3         4         12         16         1.5         0.5         .         4         .         .         .           Jordan Jones         3         4         5         9         0.0         .         .         .         .         .           Jamar Watson         2         6         1         7         0.0         .         1         .</td><td>Defensive Leaders         gp         ua         a         total         tfl         sack         int pbu         fr         ff         blk         gp           Kash Daniel         3         10         15         25         1.5         .</td><td>Defensive Leaders         gp         ua         a total         tfl sack         int pbu         fr         ff         blk         gp         ua           Kash Daniel         3         10         15         25         1.5         .</td><td>Defensive Leaders         gp         ua         a total         tfl         sack         int pbu         fr         ff         blk         gp         ua         a           Kash Daniel         3         10         15         25         .</td><td>Defensive Leaders         gp         ua         a total         tfl         sack         int pbu         fr         ff         blk         gp         ua         a         total           Kash Daniel         3         10         15         25         1.5         .</td><td>Defensive Leaders         gp         ua         a         total         tfl         sack         int pbu         fr 
       ff         blk         gp         ua         a         total         tfl           Kash Daniel         3         10         15         25         1.5           29         26         25         51         1.5           Josh Allen         3         8         11         19         4.5         2.0         1         1          29         26         25         51         1.5           Jordan Jones         3         4         12         16         1.5         0.5         .4           31         17         72         19         24.9         30         119         3.5         31           41         142         107         249         13.0         1.0           15         11           1.4         2.0           1.0            1.0                1.0</td><td>Defensive Leaders         gp         ua         a         total         tfl         sack         int pbu         fr         ff         blk         gp         ua         a         total         tfl         sack           Josh Allen         3         10         15         25         1.5         .<td>Defensive Leaders         gp         ua         a         total         tfl<sack< th="">         int pbu         fr         ff         blk         gp         ua         a         total         tfl         sack         int pbu         fr         ff         blk         gp         ua         a         total         tfl         sack         int pbu         ff         ff         blk         gp         ua         a         total         tfl         sack         int pbu         ff         ff         blk         gp         ua         a         total         tfl         sack         int pbu         ff         ff         blk         gp         ua         a         total         tfl         sack         int pbu         ff         ff         blk         gp         ua         a         total         tfl         sack         int pbu         ff         ff         blk         gp         ua         a         total         tfl         sack         int pbu         ff         ff         blk         gp         ua         total         tfl         sack         int pbu         ff         ff         blk         sack         int pbu         sack         int pbu         sack         int pbu<!--</td--><td>Defensive Leaders         gp         ua         a         total         tfl         sack         int pbu         fr         ff         blk         gp         ua         a         total         tfl         sack         int pbu           Assh Daniel         3         10         15         25         1.5         .         .         .         .         .         29         26         25         51         1.5         .         .         .         .         .         .         29         26         25         51         1.5         .         .         .         .         .         .         11         .<!--</td--><td>Defensive Leaders         gp         ua         a total         tfl         sack         int pbu         fr         ff         bk         gp         ua         a         total         tfl         sack         int pbu         fr         ff         bk         gp         ua         a         total         tfl         sack         int pbu         fr         fk         sack         int pbu         fr         fk         sack         int pbu         fr         sack         int pbu         fr         fk         sack         int pbu         ft         ft         sack         int pbu         ft         sack         int pbu</td><td>Defensive Leaders         gp         ua         a         total         tfl         sack         int pbu         fr         ff         bit         gp         ua         a         total         tfl         sack         int pbu         ff         ff         bit         bit         bit         bit         ff         bit         bit         bit         ff         bit         bi</td></td></sack<></td></td></td<> | Defensive Leaders         gp         ua         a         total         tfl         sack         int pbu         fr           Kash Daniel         3         10         15         25         1.5         .         .         .           Josh Allen         3         8         11         19         4.5         2.0         .         1         .           Darius West         3         12         7         19         0.0         .         1         1         .           Jordan Jones         3         4         12         16         1.5         0.5         .         4         .           Derrick Baity         3         4         5         9         0.0         .         .         1         .           Derrick Baity         3         4         5         9         0.0         .         .         1         .           Jaman Watson         2         6         1         7         1.0         1.0         .         .         .           Jamar Watson         3         3         2         5         0.0         .         1         .           Jamin Davis         3 | Defensive Leaders         gp         ua         a         total         tfl         sack         int pbu         fr         ff           Kash Daniel         3         10         15         25         1.5 | Defensive Leaders         gp         ua         a         total         tfl         sack         int pbu         fr         ff         blk           Kash Daniel         3         10         15         25         1.5         . | Defensive Leaders         gp         ua         a         total         tfl         sack         int pbu         fr         ff         blk           Kash Daniel         3         10         15         25         1.5         .         .         .         .           Josh Allen         3         8         11         19         4.5         2.0         .         1         .         .         .           Jordan Jones         3         4         12         16         1.5         0.5         .         4         .         .         .           Jordan Jones         3         4         5         9         0.0         .         .         .         .         .           Jamar Watson         2         6         1         7         0.0         .         1         . | Defensive Leaders         gp         ua         a         total         tfl         sack         int pbu         fr         ff         blk         gp           Kash Daniel         3         10         15         25         1.5         . | Defensive Leaders         gp         ua         a total         tfl sack         int pbu         fr         ff         blk         gp         ua           Kash Daniel         3         10         15         25         1.5         .         .         .         .         .         .         .     
   .         . | Defensive Leaders         gp         ua         a total         tfl         sack         int pbu         fr         ff         blk         gp         ua         a           Kash Daniel         3         10         15         25         . | Defensive Leaders         gp         ua         a total         tfl         sack         int pbu         fr         ff         blk         gp         ua         a         total           Kash Daniel         3         10         15         25         1.5         . | Defensive Leaders         gp         ua         a         total         tfl         sack         int pbu         fr         ff         blk         gp         ua         a         total         tfl           Kash Daniel         3         10         15         25         1.5           29         26         25         51         1.5           Josh Allen         3         8         11         19         4.5         2.0         1         1          29         26         25         51         1.5           Jordan Jones         3         4         12         16         1.5         0.5         .4           31         17         72         19         24.9         30         119         3.5         31           41         142         107         249         13.0         1.0           15         11           1.4         2.0           1.0            1.0                1.0 | Defensive Leaders         gp         ua         a         total         tfl         sack         int pbu         fr         ff         blk         gp         ua         a         total         tfl         sack           Josh Allen         3         10         15         25         1.5         . <td>Defensive Leaders         gp         ua         a         total         tfl<sack< th="">         int pbu         fr         ff         blk         gp         ua         a         total         tfl         sack         int pbu         fr         ff         blk         gp         ua         a         total         tfl         sack         int pbu         ff         ff         blk         gp         ua         a         total         tfl         sack         int pbu         ff         ff         blk         gp         ua         a         total         tfl         sack         int pbu         ff         ff         blk         gp         ua         a         total         tfl         sack         int pbu         ff         ff         blk         gp         ua         a         total         tfl         sack         int pbu         ff         ff         blk         gp         ua         a         total         tfl         sack         int pbu         ff         ff         blk         gp         ua         total         tfl         sack         int pbu         ff         ff         blk         sack         int pbu         sack         int pbu         sack         int pbu<!--</td--><td>Defensive Leaders         gp         ua         a         total         tfl         sack         int pbu         fr         ff         blk         gp         ua         a         total         tfl         sack         int pbu           Assh Daniel         3         10         15         25         1.5         .         .         .         .         .         29         26         25         51         1.5         .         .         .         .         .         .         29         26         25         51         1.5         .         .         .         .         .         .         11         .<!--</td--><td>Defensive Leaders         gp         ua         a total         tfl         sack         int pbu         fr         ff         bk         gp         ua         a         total         tfl         sack         int pbu         fr         ff         bk         gp         ua         a         total         tfl         sack         int pbu         fr         fk         sack         int pbu         fr         fk         sack         int pbu         fr         sack         int pbu         fr         fk         sack         int pbu         ft         ft         sack         int pbu         ft         sack         int pbu</td><td>Defensive Leaders         gp         ua         a         total         tfl         sack         int pbu         fr         ff         bit         gp         ua         a         total         tfl         sack         int pbu         ff         ff         bit         bit         bit         bit         ff         bit         bit         bit         ff         bit         bi</td></td></sack<></td> | Defensive Leaders         gp         ua         a         total         tfl <sack< th="">         int pbu         fr         ff         blk         gp         ua         a         total         tfl         sack         int pbu         fr         ff         blk         gp         ua         a         total         tfl         sack         int pbu         ff         ff         blk         gp         ua         a         total         tfl         sack         int pbu         ff         ff         blk         gp         ua         a         total         tfl         sack         int pbu         ff         ff         blk         gp         ua         a         total         tfl         sack         int pbu         ff         ff         blk         gp         ua         a         total         tfl         sack         int pbu         ff         ff         blk         gp         ua         a         total         tfl         sack         int pbu         ff         ff         blk         gp         ua         total         tfl         sack         int pbu         ff         ff         blk         sack         int pbu         sack         int pbu         sack         int pbu<!--</td--><td>Defensive Leaders         gp         ua         a         total         tfl         sack         int pbu         fr         ff         blk         gp         ua         a         total         tfl         sack         int pbu           Assh Daniel         3         10         15         25         1.5         .         .         .         .         .         29         26         25         51         1.5         .         .         .         .         .         .         29         26         25         51         1.5         .        
.         .         .         .         .         11         .<!--</td--><td>Defensive Leaders         gp         ua         a total         tfl         sack         int pbu         fr         ff         bk         gp         ua         a         total         tfl         sack         int pbu         fr         ff         bk         gp         ua         a         total         tfl         sack         int pbu         fr         fk         sack         int pbu         fr         fk         sack         int pbu         fr         sack         int pbu         fr         fk         sack         int pbu         ft         ft         sack         int pbu         ft         sack         int pbu</td><td>Defensive Leaders         gp         ua         a         total         tfl         sack         int pbu         fr         ff         bit         gp         ua         a         total         tfl         sack         int pbu         ff         ff         bit         bit         bit         bit         ff         bit         bit         bit         ff         bit         bi</td></td></sack<> | Defensive Leaders         gp         ua         a         total         tfl         sack         int pbu         fr         ff         blk         gp         ua         a         total         tfl         sack         int pbu           Assh Daniel         3         10         15         25         1.5         .         .         .         .         .         29         26         25         51         1.5         .         .         .         .         .         .         29         26         25         51         1.5         .         .         .         .         .         .         11         . </td <td>Defensive Leaders         gp         ua         a total         tfl         sack         int pbu         fr         ff         bk         gp         ua         a         total         tfl         sack         int pbu         fr         ff         bk         gp         ua         a         total         tfl         sack         int pbu         fr         fk         sack         int pbu         fr         fk         sack         int pbu         fr         sack         int pbu         fr         fk         sack         int pbu         ft         ft         sack         int pbu         ft         sack         int pbu</td> <td>Defensive Leaders         gp         ua         a         total         tfl         sack         int pbu         fr         ff         bit         gp         ua         a         total         tfl         sack         int pbu         ff         ff         bit         bit         bit         bit         ff         bit         bit         bit         ff         bit         bi</td> | Defensive Leaders         gp         ua         a total         tfl         sack         int pbu         fr         ff         bk         gp         ua         a         total         tfl         sack         int pbu         fr         ff         bk         gp         ua         a         total         tfl         sack         int pbu         fr         fk         sack         int pbu         fr         fk         sack         int pbu         fr         sack         int pbu         fr         fk         sack         int pbu         ft         ft         sack         int pbu         ft         sack         int pbu | Defensive Leaders         gp         ua         a         total         tfl         sack         int pbu         fr         ff         bit         gp         ua         a         total         tfl         sack         int pbu         ff         ff         bit         bit         bit         bit         ff         bit         bit         bit         ff         bit         bi |

#### INDIVIDUAL GAME HIGHS

Rushes	27	Benny Snell Jr. at Florida (9/8/18)
Yards Rushing	175	Benny Snell Jr. at Florida (9/8/18)
TD Rushes	2	Asim Rose vs Central Michigan (Sep 01, 2018)
	2	Benny Snell Jr. vs Central Michigan (Sep 01, 2018)
Long Rush	55	Asim Rose vs Central Michigan (Sep 01, 2018)
Pass attempts	25	Terry Wilson vs Murray State (Sep 15, 2018)
Pass completions	19	Terry Wilson vs Murray State (Sep 15, 2018)
Yards Passing	163	Terry Wilson vs Murray State (Sep 15, 2018)
TD Passes	2	Terry Wilson at Florida (9/8/18)
Long Pass	54	Terry Wilson at Florida (9/8/18)
Receptions	8	Lynn Bowden Jr. vs Murray State (Sep 15, 2018)
Yards Receiving	89	Lynn Bowden Jr. vs Murray State (Sep 15, 2018)
TD Receptions	1	David Bouvier vs Central Michigan (Sep 01, 2018)
	1	Lynn Bowden Jr. at Florida (9/8/18)
	1	David Bouvier at Florida (9/8/18)
	1	Zy'Aire Hughes vs Murray State (Sep 15, 2018)
	1	Allen Dailey Jr. vs Murray State (Sep 15, 2018)
Long Reception	54	Lynn Bowden Jr. at Florida (9/8/18)
Field Goals	2	Miles Butler vs Murray State (Sep 15, 2018)
Long Field Goal	40	Miles Butler vs Murray State (Sep 15, 2018)
Punts	4	Max Duffy vs Central Michigan (Sep 01, 2018)
	4	Max Duffy at Florida (9/8/18)
Punting Avg	54.0	Max Duffy vs Murray State (Sep 15, 2018)
Long Punt	54	Max Duffy vs Central Michigan (Sep 01, 2018)
	54	Max Duffy vs Murray State (Sep 15, 2018)
Punts inside 20	2	Max Duffy vs Central Michigan (Sep 01, 2018)
	2	Max Duffy at Florida (9/8/18)
Long Punt Return	21	David Bouvier vs Central Michigan (Sep 01, 2018)
Long Kickoff Return	23	Lynn Bowden Jr. vs Central Michigan (Sep 01, 2018)
Tackles	11	Kash Daniel vs Central Michigan (Sep 01, 2018)
	11	Kash Daniel at Florida (9/8/18)
Sacks	1.0	Josh Allen vs Central Michigan (Sep 01, 2018)
	1.0	Josh Allen at Florida (9/8/18)
	1.0	Phil Hoskins at Florida (9/8/18)
	1.0	Marquan Mccall vs Murray State (Sep 15, 2018)
Tackles For Loss	3.0	Josh Allen vs Central Michigan (Sep 01, 2018)
Interceptions	1	Darius West at Florida (9/8/18)
	1	Jamin Davis vs Murray State (Sep 15, 2018)

#### TEAM GAME HIGHS

Rushes	43	vs Central Michigan (Sep 01, 2018)
	43	vs Murray State (Sep 15, 2018)
Yards Rushing	303	at Florida (9/8/18)
Yards Per Rush	7.4	at Florida (9/8/18)
TD Rushes	4	vs Central Michigan (Sep 01, 2018)
	4	vs Murray State (Sep 15, 2018)
Pass attempts	31	vs Murray State (Sep 15, 2018)
Pass completions	24	vs Murray State (Sep 15, 2018)
Yards Passing	283	vs Murray State (Sep 15, 2018)
Yards Per Pass	9.4	at Florida (9/8/18)
TD Passes	2	at Florida (9/8/18)
	2	vs Murray State (Sep 15, 2018)
Total Plays	74	vs Murray State (Sep 15, 2018)
Total Offense	528	vs Murray State (Sep 15, 2018)
Yards Per Play	8.0	at Florida (9/8/18)
Points	48	vs Murray State (Sep 15, 2018)
Sacks By	2	vs Central Michigan (Sep 01, 2018)
	2	at Florida (9/8/18)
First Downs	28	vs Murray State (Sep 15, 2018)
Penalties	12	at Florida (9/8/18)
Penalty Yards	114	at Florida (9/8/18)
Turnovers	4	vs Central Michigan (Sep 01, 2018)
Interceptions By	1	at Florida (9/8/18)
	1	vs Murray State (Sep 15, 2018)
Punts	4	vs Central Michigan (Sep 01, 2018)
	4	at Florida (9/8/18)
Punting Avg	54.0	vs Murray State (Sep 15, 2018)
Long Punt	54	vs Central Michigan (Sep 01, 2018)
	54	vs Murray State (Sep 15, 2018)
Punts inside 20	2	vs Central Michigan (Sep 01, 2018)
	2	at Florida (9/8/18)
Long Punt Return	21	vs Central Michigan (Sep 01, 2018)
-		

#### OPPONENT INDIVIDUAL GAME HIGHS

Rushes	16	POLJAN, Tony, vs Central Michigan (Sep 01, 2018)
Yards Rushing	58	CASTILLE, Rodne, vs Murray State (Sep 15, 2018)
TD Rushes	1	GWILLY, K., vs Central Michigan (Sep 01, 2018)
	1	RICE, Preston, vs Murray State (Sep 15, 2018)
Long Rush	34	CASTILLE, Rodne, vs Murray State (Sep 15, 2018)
Pass attempts	38	Franks, F., at Florida (9/8/18)
Pass completions	17	POLJAN, Tony, vs Central Michigan (Sep 01, 2018)
·	17	Franks, F., at Florida (9/8/18)
Yards Passing	232	Franks, F., at Florida (9/8/18)
TD Passes	2	Franks, F., at Florida (9/8/18)
Long Pass	37	RICE, Preston, vs Murray State (Sep 15, 2018)
Receptions	4	COLE, Cameron, vs Central Michigan (Sep 01, 2018)
	4	HONEYCUTT, M., vs Murray State (Sep 15, 2018)
	4	HAYES, Armani, vs Murray State (Sep 15, 2018)
Yards Receiving	76	HONEYCUTT, M., vs Murray State (Sep 15, 2018)
TD Receptions	1	Swain,F., at Florida (9/8/18)
	1	Stephens,M., at Florida (9/8/18)
Long Reception	37	HONEYCUTT, M., vs Murray State (Sep 15, 2018)
Field Goals	2	ARMSTRONG, M., vs Central Michigan (Sep 01, 2018)
Long Field Goal	29	McPherson,E., at Florida (9/8/18)
	29	VICENTE, Gabrie, vs Murray State (Sep 15, 2018)
Punts	9	SHELDON, Jack, vs Central Michigan (Sep 01, 2018)
Punting Avg	46.7	SHELDON, Jack, vs Central Michigan (Sep 01, 2018)
Long Punt	64	SHELDON, Jack, vs Central Michigan (Sep 01, 2018)
Punts inside 20	3	SHELDON, Jack, vs Central Michigan (Sep 01, 2018)
Long Punt Return	25	Swain,F., at Florida (9/8/18)
Long Kickoff Return	30	LEWIS, Kobe, vs Central Michigan (Sep 01, 2018)
Tackles	14	REED, Devonni, vs Central Michigan (Sep 01, 2018)
Sacks	1.0	WOOTEN, Kenney, vs Murray State (Sep 15, 2018)
Tackles For Loss	1.0	BRISSON-FAST, N, vs Central Michigan (Sep 01, 2018)
	1.0	KRESKI, Gage, vs Central Michigan (Sep 01, 2018)
	1.0	Zuniga,J., at Florida (9/8/18)
	1.0	Polite,J., at Florida (9/8/18)
	1.0	WOOTEN, Kenney, vs Murray State (Sep 15, 2018)
	1.0	STEPNEY, Tyler, vs Murray State (Sep 15, 2018)
	1.0	TURNER, Quinaz, vs Murray State (Sep 15, 2018)
	1.0	STAHL, Chris, vs Murray State (Sep 15, 2018)
Interceptions	1	KRESKI, Gage, vs Central Michigan (Sep 01, 2018)
	1	CRAWFORD, X., vs Central Michigan (Sep 01, 2018)
	1	Henderson,C., at Florida (9/8/18)

#### **OPPONENT TEAM GAME HIGHS**

Rushes	39	vs Central Michigan (Sep 01, 2018)
Yards Rushing	122	vs Murray State (Sep 15, 2018)
Yards Per Rush	5.8	vs Murray State (Sep 15, 2018)
TD Rushes	1	vs Central Michigan (Sep 01, 2018)
	1	vs Murray State (Sep 15, 2018)
Pass attempts	41	vs Murray State (Sep 15, 2018)
Pass completions	20	vs Murray State (Sep 15, 2018)
Yards Passing	232	at Florida (9/8/18)
Yards Per Pass	6.1	at Florida (9/8/18)
TD Passes	2	at Florida (9/8/18)
Total Plays	67	at Florida (9/8/18)
Total Offense	350	at Florida (9/8/18)
Yards Per Play	5.2	at Florida (9/8/18)
Points	20	vs Central Michigan (Sep 01, 2018)
Sacks By	1	vs Murray State (Sep 15, 2018)
First Downs	24	at Florida (9/8/18)
Penalties	12	vs Central Michigan (Sep 01, 2018)
Penalty Yards	106	vs Central Michigan (Sep 01, 2018)
Turnovers	2	at Florida (9/8/18)
Interceptions By	2	vs Central Michigan (Sep 01, 2018)
Punts	9	vs Central Michigan (Sep 01, 2018)
Punting Avg	46.7	vs Central Michigan (Sep 01, 2018)
Long Punt	64	vs Central Michigan (Sep 01, 2018)
Punts inside 20	3	vs Central Michigan (Sep 01, 2018)
Long Punt Return	25	at Florida (9/8/18)

## The Automated ScoreBook Kentucky Team Game-by-Game (as of Sep 16, 2018) All games

#### TEAM STATISTICS

			Rushing	g	F	Receivir	ng		Passing				Kick Returns					nt Retu	ırns		tot
Date	Opponent	no.	yds	td Ig	no.	yds	td	lg	cmp-att-int	yds	td	g r	0.	yds	td	lg	no.	yds	td	lg	off
Sep 01	CENTRAL MICHIGAN	43	299	4 55	15	128	1 2	24	15-27-2	128	1 2	4	5	102	0	23	4	41	0	21	427
9/8/18	at Florida	41	303	1 44	11	151	25	54	11-16-1	151	2 5	4	2	33	0	19	0	0	0	0	454
Sep 15	MURRAY STATE	43	245	4 42	24	283	24	40	24-31-0	283	2 4	0	2	9	0	9	1	2	0	2	528
		127	847	9 55	50	562	55	54	50-74-3	562	5 5	4	9	144	0	23	5	43	0	21	1409
Opponents		89	358	2 34	54	549	23	37	54-106-2	549	2 3	7	8	166	0	30	4	26	0	25	907

Games: 3 • Avg/rush: 6.7 • Avg/catch: 11.2 • Pass effic: 145.55 • KR avg: 16.0 • PR avg: 8.6 • All purpose avg/game: 543.0 • Total offense avg/gm: 469.7

	Tackles			Sacks	Fun	nble	Pass Defense				PAT A	Attempt	s		off		
Date Opponent	ua	а	total	tfl-yds	no-yds	ff	fr-yds	int-yds	qbh	brup	kick	kick	rush	rcv	saf	t/o	pts
Sep 01 CENTRAL MICHIGAN	40	40	80	6.0-24	2.0-16	0	0-0	0-0	4	1	0	5-5	0	0	0	0	35
9/8/18 at Florida	29	30	59	4.0-19	2.0-14	1	1-20	1-15	4	6	0	3-3	0	0	0	6	27
Sep 15 MURRAY STATE	28	24	52	4.0-9	1.0-1	1	0-0	1-18	6	11	0	6-6	0	0	0	7	48
	97	94	191	14.0-52	5.0-31	2	1-20	2-33	14	18	0	14-14	0	0	0	13	110
Opponents	114	104	218	11.0-32	1.0-6	5	3-20	3-36	3	7	0	4-4	0	0	0	20	46

				Pun	iting				- 1	Field	Goals			Ki	ckoffs		
Date Opponent	no.	yds	avg	long	blkd	tb	fc	50+	i20	md-att	long bll	٢d	no.	yds	avg	tb	ob
Sep 01 CENTRAL MICHIGAN	4	200	50.0	54	0	0	0	3	2	0-0	0	0	6	383	63.8	1	0
9/8/18 at Florida	4	157	39.2	43	0	0	1	0	2	0-0	0	0	4	260	65.0	2	0
Sep 15 MURRAY STATE	1	54	54.0	54	0	0	0	1	1	2-2	40	0	9	582	64.7	8	0
	9	411	45.7	54	0	0	1	4	5	2-2	40	0	19	1225	64.5	11	0
Opponents	17	728	42.8	64	0	2	1	4	5	4-5	29	0	11	655	59.5	2	0

### The Automated ScoreBook Kentucky Opponent Game-by-Game (as of Sep 16, 2018) All games

#### **OPPONENT STATISTICS**

			Rushing	g	F	Receivir	Ig	Pas	sing		Ki	ck Retu	urns		Pur	nt Retu	urns		tot
Date	Opponent	no.	yds	td Ig	no.	yds	td Ig	cmp-att-int	yds	td Ig	no.	yds	td	lg	no.	yds	td	lg	off
Sep 01	CENTRAL MICHIGAN	39	118	1 17	17	137	0 34	17-27-0	137	0 34	5	97	0	30	2	1	0	1	255
9/8/18	at Florida	29	118	0 21	17	232	2 30	17-38-1	232	2 30	2	47	0	28	1	25	0	25	350
Sep 15	MURRAY STATE	21	122	1 34	20	180	0 37	20-41-1	180	0 37	1	22	0	22	1	0	0	0	302
		89	358	2 34	54	549	2 37	54-106-2	549	2 37	8	166	0	30	4	26	0	25	907
Kentucky		127	847	9 55	50	562	5 54	50-74-3	562	5 54	9	144	0	23	5	43	0	21	1409

Games: 3 • Avg/rush: 4.0 • Avg/catch: 10.2 • Pass effic: 96.90 • KR avg: 20.8 • PR avg: 6.5 • All purpose avg/game: 378.3 • Total offense avg/gm: 302.3

		Та	ckles		Sacks	Fun	nble	Pass I	Defens	e	blkd	PAT A	Attempt	s		off	
Date Opponent	ua	а	total	tfl-yds	no-yds	ff	fr-yds	int-yds	qbh	brup	kick	kick	rush	rcv	saf	t/o	pts
Sep 01 CENTRAL MICHIGAN	47	18	65	2.0-5	0.0-0	2	2-20	2-36	3	4	0	2-2	0	0	0	20	20
9/8/18 at Florida	17	64	81	3.0-5	0.0-0	1	1-0	1-0	0	2	0	1-1	0	0	0	0	16
Sep 15 MURRAY STATE	50	22	72	6.0-22	1.0-6	2	0-0	0-0	0	1	0	1-1	0	0	0	0	10
	114	104	218	11.0-32	1.0-6	5	3-20	3-36	3	7	0	4-4	0	0	0	20	46
Kentucky	97	94	191	14.0-52	5.0-31	2	1-20	2-33	14	18	0	14-14	0	0	0	13	110

				Pun	iting				1	Field	Goals	1		Ki	ckoffs		
Date Opponent	no.	yds	avg	long	blkd	tb	fc	50+	i20	md-att	long blk	d	no.	yds	avg	tb	ob
Sep 01 CENTRAL MICHIGAN	9	420	46.7	64	0	1	0	3	3	2-2	26	0	5	298	59.6	0	0
9/8/18 at Florida	3	109	36.3	49	0	1	1	0	1	1-2	29	0	4	262	65.5	2	0
Sep 15 MURRAY STATE	5	199	39.8	55	0	0	0	1	1	1-1	29	0	2	95	47.5	0	0
	17	728	42.8	64	0	2	1	4	5	4-5	29	0	11	655	59.5	2	0
Kentucky	9	411	45.7	54	0	0	1	4	5	2-2	40	0	19	1225	64.5	11	0

### The Automated ScoreBook Kentucky Team Game-by-Game Comparison (as of Sep 16, 2018) All games

			First [	Downs			Rushing			Passing		Total Offense	Return	Turn-
Opponent	Score	Total	Rush	Pass	Pen	Nu	umber-Yards	s	Co	mp-Att-Int	Yards	Plays-Yards	Yards	Overs
CENTRAL MICHIGAN	35 - 20	27 / 11	15 / 7	8/3	8 4/1	43-2	299 / 39-1	18	15-27-	-2 / 17-27-0	128 / 137	70-427 / 66-255	143 / 154	4 / 0
Florida	27 - 16	20 / 24	15 / 5	5/1	4 0/5	41-3	303 / 29-1	18	11-16-	-1 / 17-38-1	151 / 232	57-454 / 67-350	68 / 72	2/2
MURRAY STATE	48 - 10	28 / 17	14 / 7	13 / 8	8 1/2	43-2	245 / 21-1	22	24-31-	-0 / 20-41-1	283 / 180	74-528 / 62-302	29 / 22	0 / 1
Totals	110 - 46	75 / 52	44 / 19	26 / 2	25 5/8	127-8	847 / 89-3	58	50-74-	-3 / 54-106-2	562 / 549	201-1409 / 195-907	240 / 248	6/3
	3rd [	Down	4th Dow	vn	Time of		ТОР	A	vg	Avg	Avg	Punting	Penalties	
Opponent	Conve	rsions	Conversi	ons	Possessio	n	Margin	Yds/	Rush	Yds/Pass	Yds/Play	Number-Avg	Number-Yards	Sacks
CENTRAL MICHIGAN	7-13	6-18	0-1 / 0	-1	28:08 / 31	:52	-3:44	7.0	) / 3.0	4.7 / 5.1	6.1 / 3.9	4-50.0 / 9-46.7	3-40 / 12-106	2/0
Florida	9-13	/ 7-13	0-0 / 1	-1	31:10 / 28	:50	2:20	7.4	/ 4.1	9.4 / 6.1	8.0 / 5.2	4-39.2 / 3-36.3	12-114 / 6-55	2/0
MURRAY STATE	6-12	/ 9-16	3-3 / 0	-2	35:55 / 24	:05	11:50	5.7	/ 5.8	9.1 / 4.4	7.1 / 4.9	1-54.0 / 5-39.8	7-67 / 8-60	1/1
Totals	22-38	/ 22-47	3-4 / 1	-4	95:13 / 84	:47	10:26	6.7	/ 4.0	7.6 / 5.2	7.0 / 4.7	9-45.7 / 17-42.8	22-221 / 26-221	5/1

Note: Game totals are displayed in the format TEAM/OPPONENT for each category

## The Automated ScoreBook Kentucky By-Quarter Statistics (as of Sep 16, 2018) All games

#### 3rd-Down Conversions

Date	Opponent		Score	Overa	all	1st C	2tr	2nd C	2tr	3rd (	2tr	4th Q	tr	Overtir	ne
Sep 01, 2018	CENTRAL MICHIGAN	W	35-20	7-13	53.8	2-4	50.0	1-2	50.0	1-3	33.3	3-4	75.0		
9/8/18	at Florida	W	27-16	9-13	69.2	2-2	100.0	3-4	75.0	3-3	100.0	1-4	25.0		
Sep 15, 2018	MURRAY STATE	W	48-10	6-12	50.0	1-2	50.0	3-5	60.0	2-4	50.0	0-1	0.0		
	Kentucky			22-38	57.9	5-8	62.5	7-11	63.6	6-10	60.0	4-9	44.4	0-0	0.0
	Opponents			22-47	46.8	7-13	53.8	4-10	40.0	3-12	25.0	8-12	66.7	0-0	0.0

#### 4th-Down Conversions

Date	Opponent		Score	Over	all	1st Q	tr	2nd (	Qtr	3rd (	Ωtr	4th C	2tr	Overtin	ne
Sep 01, 2018	CENTRAL MICHIGAN	W	35-20	0-1	0.0	0-0	0.0	0-0	0.0	0-0	0.0	0-1	0.0		
9/8/18	at Florida	W	27-16	0-0	0.0	0-0	0.0	0-0	0.0	0-0	0.0	0-0	0.0		
Sep 15, 2018	MURRAY STATE	W	48-10	3-3	100.0	0-0	0.0	1-1	100.0	1-1	100.0	1-1	100.0		
	Kentucky			3-4	75.0	0-0	0.0	1-1	100.0	1-1	100.0	1-2	50.0	0-0	0.0
	Opponents			1-4	25.0	0-0	0.0	0-1	0.0	0-0	0.0	1-3	33.3	0-0	0.0

#### Time of Possession

Date	Opponent		Score	Overall	1st Qtr	2nd Qtr	3rd Qtr	4th Qtr	Overtime
Sep 01, 2018	CENTRAL MICHIGAN	W	35-20	28:08	7:31	4:47	7:02	8:48	
9/8/18	at Florida	W	27-16	31:10	4:33	9:25	8:48	8:24	
Sep 15, 2018	MURRAY STATE	W	48-10	35:55	8:30	10:09	10:54	6:22	
	Kentucky		Total	95:13	20:34	24:21	26:44	23:34	0:00
			Avg.	31:44	6:51	8:07	8:54	7:51	0:00
	Opponents		Total	84:47	24:26	20:39	18:16	21:26	0:00
			Avg.	28:15	8:08	6:53	6:05	7:08	0:00

# The Automated ScoreBook Kentucky Passing Game-by-Game (as of Sep 16, 2018) All games

#3 Terry Wilson	Comp	Att	Int	Pct	Yards	TD	Long	Sacked	Effic
Central Michigan	11	18	2	61.1	78	0	21	0-0	75.29
Florida	11	16	1	68.8	151	2	54	0-0	176.77
Murray State	19	25	0	76.0	163	0	25	1-6	130.77
TOTALS	41	59	3	69.5	392	2	54	1-6	126.32
#12 Gunnar Hoak	Comp	Att	Int	Pct	Yards	TD	Long	Sacked	Effic
Central Michigan	4	9	0	44.4	50	1	24	0-0	127.78
Murray State	4	5	0	80.0	77	1	40	0-0	275.36
TOTALS	8	14	0	57.1	127	2	40	0-0	180.49
#26 Benny Snell	Comp	Att	Int	Pct	Yards	TD	Long	Sacked	Effic
Murray State	1	1	0	100.0	43	1	0	0-0	791.20
TOTALS	1	1	0	100.0	43	1	0	0-0	791.20

### The Automated ScoreBook Kentucky Red-Zone Results (as of Sep 16, 2018) All games

#### Kentucky Inside Opponent Red-Zone

				Times	Times	Total		Rush	Pass	FGs		Failed	to sco	re inside	RZ	
Date	Opponent		Score	In RZ	Scored	Pts	TDs	TDs	TDs	Made	FGA	Down	Int	Fumb	Half	Game
Sep 01, 2018	CENTRAL MICHIGAN	W	35-20	2	2	14	2	2	0	0	0	0	0	0	0	0
9/8/18	at Florida	W	27-16	0	0	0	0	0	0	0	0	0	0	0	0	0
Sep 15, 2018	MURRAY STATE	W	48-10	5	5	27	3	3	0	2	0	0	0	0	0	0
	Totals			7	7	41	5	5	0	2	0	0	0	0	0	0

7 of 7 (100.0%)

# Opponents Inside Kentucky Red-Zone

				Times	Times	Total		Rush	Pass	FGs		Failed	to sco	re inside	e RZ	
Date	Opponent		Score	In RZ	Scored	Pts	TDs	TDs	TDs	Made	FGA	Down	Int	Fumb	Half	Game
Sep 01, 2018	CENTRAL MICHIGAN	W	35-20	3	3	13	1	1	0	2	0	0	0	0	0	0
9/8/18	at Florida	W	27-16	4	3	16	2	0	2	1	1	0	0	0	0	0
Sep 15, 2018	MURRAY STATE	W	48-10	2	1	3	0	0	0	1	0	1	0	0	0	0
	Totals			9	7	32	3	1	2	4	1	1	0	0	0	0

7 of 9 (77.8%)

# The Automated ScoreBook Kentucky Rushing/Receiving Game-by-Game (as of Sep 16, 2018) All games

RUSHING	No-Yds/TD	CMU	UF	MUR
Benny Snell RB	62-375/3	20-125/2	27-175/0	15-75/1
Terry Wilson QB	32-223/2	9-38/0	10-105/1	13-80/1
Asim Rose RB	17-146/3	8-104/2	4-23/0	5-19/1
Sihiem King RB	12-58/0	6-32/0	DNP	6-26/0
Chris Rodriguez	2-43/0	DNP	DNP	2-43/0
Danny Clark QB	1-2/1	DNP	DNP	1-2/1
Team WR	1-0/0	DNP	DNP	1-0/0
RECEIVING	No-Yds/TD	CMU	UF	MUR
Lynn Bowden Jr. WR	17-185/1	5-17/0	4-79/1	8-89/0
David Bouvier WR	5-91/2	3-48/1	2-43/1	-
Clevan Thomas WR	3-63/0	1-12/0	-	2-51/0
Dorian Baker WR	5-46/0	1-21/0	-	4-25/0
Allen Dailey WR	2-38/1	-	-	2-38/1
C.J. Conrad TE	8-36/0	3-9/0	2-3/0	3-24/0
T. Richardson WR	1-18/0	-	1-18/0	-
Josh Ali WR	2-15/0	1-14/0	-	1-1/0
Benny Snell RB	3-15/0	1-7/0	2-8/0	-
Isaiah Epps WR	1-8/0	-	-	1-8/0
Justin Rigg TE	1-5/0	-	-	1-5/0
Akeem Hayes WR	11/0	DNP	DNP	11/0

# The Automated ScoreBook Kentucky All-Purpose Yards Game-by-Game (as of Sep 16, 2018) All games

90 132 29 119	183 112	75
29 119	112	
	112	98
17 38	105	74
46 104	23	19
84 89	43	2
3 12	-	51
8 32	DNP	26
9 DNP	DNP	49
6 21	-	25
3 DNP	DNP	43
8 -	-	38
6 9	3	24
8 -	-	18
8 -	18	-
5 -	15	-
5 14	-	1
3 -	-	8
5 -	-	5
2 DNP	DNP	2
1 DNP	DNP	-1
	46       104         84       89         3       12         8       32         9       DNP         6       21         3       DNP         8       -         6       9         8       -         5       14         3       -         5       -         2       DNP	46       104       23         34       89       43         33       12       -         8       32       DNP         9       DNP       DNP         6       21       -         3       DNP       DNP         6       9       3         8       -       -         6       9       3         8       -       15         5       14       -         5       -       -         5       -       -         6       P       DNP

## The Automated ScoreBook Kentucky Return Stats Game-by-Game (as of Sep 16, 2018) All games

PUNT RETURNS	No-Yds	CMU	UF	MUR
David Bouvier	5-43	4-41	-	1-2
KICK RETURNS	No-Yds	CMU	UF	MUR
Lynn Bowden Jr.	8-144	5-102	2-33	1-9
Brenden Bates	1-0	DNP	DNP	1-0
INT. RETURNS	No-Yds	CMU	UF	MUR
Jamin Davis	1-18	-	-	1-18
Darius West	1-15	-	1-15	-
FUMBLE RETURNS	No-Yds	CMU	UF	MUR
	100-103	CIVIO	01	MOR

# The Automated ScoreBook Kentucky Total Tackles Game-by-Game (as of Sep 16, 2018) All games

Total Tackles	UA-A	Total	CMU	UF	MUR
Kash Daniel LB	10-15	25	5-6	4-7	1-2
Josh Allen LB	8-11	19	6-4	1-4	1-3
Darius West S	12-7	19	4-3	5-3	3-1
Jordan Jones LB	4-12	16	2-6	1-5	1-1
Mike Edwards S	8-5	13	1-1	4-2	3-2
Derrick Baity CB	4-5	9	0-2	1-2	3-1
Jamar Watson LB	6-1	7	5-1	1-0	DNP
DeAndre Square LB	1-6	7	1-2	0-2	0-2
Phil Hoskins DL	3-4	7	1-2	2-0	0-2
Jordan Griffin S	3-2	5	-	2-2	1-0
D. Robinson S	3-2	5	2-1	1-0	0-1
Jamin Davis LB	3-2	5	1-0	-	2-2
Tymere Dubose DT	1-4	5	0-3	-	1-1
Calvin Taylor DE	3-1	4	2-1	-	1-0
T.J. Carter DE	2-2	4	0-2	2-0	-
Kordell Looney DT	1-3	4	0-3	1-0	-
Chris Westry ČB	4-0	4	1-0	1-0	2-0
Lonnie Johnson CB	1-3	4	1-0	0-3	-
Kengera Daniel DE	3-1	4	1-0	-	2-1
Zach Johnson	3-0	3	2-0	1-0	-
Yusuf Corker S	1-2	3	1-1	-	0-1
Jordan Wright LB	2-1	3	DNP	DNP	2-1
Marquan Mccall DL	2-1	3	DNP	DNP	2-1
Tyrell Ajian S	2-0	2	-	-	2-0
Drew Schlegel	2-0	2	1-0	-	1-0
A. Middleton DT	1-1	2	0-1	1-0	-
Quinton Bohanna NG	1-1	2	1-1	-	DNP
Lynn Bowden Jr.	1-0	1	1-0	-	-
Chris Oats LB	0-1	1	-	-	0-1
Michael Nesbitt DB	0-1	1	-	DNP	0-1
Grant McKinniss	1-0	1	1-0	-	-
Josh Ali	1-0	1	-	1-0	-

## The Automated ScoreBook Kentucky Sacks Game-by-Game (as of Sep 16, 2018) All games

SACKS	UA-A	Total	CMU	UF	MUR
Josh Allen LB	2-0	2.0	1.0-7	1.0-5	-
Phil Hoskins DL	1-0	1.0	-	1.0-9	-
Marquan Mccall DL	1-0	1.0	DNP	DNP	1.0-1
Jordan Jones LB	0-1	0.5	0.5-5	-	-
Tymere Dubose DT	0-1	0.5	0.5-4	-	-

## The Automated ScoreBook Kentucky Fumbles Game-by-Game (as of Sep 16, 2018) All games

FUMBLES	No-Lost	CMU	UF	MUR
Terry Wilson QB	3-2	1-1	1-1	1-0
Lynn Bowden Jr. WR	2-1	2-1	-	-
David Bouvier WR	1-0	1-0	-	-
Dorian Baker WR	1-0	-	-	1-0
Benny Snell RB	1-0	1-0	-	-

FUMBLES FORCED	Number	CMU	UF	MUR
Marquan Mccall	1	DNP	DNP	1
Josh Allen	1	-	1	-

FUMBLES RECOVERED	Number	CMU	UF	MUR	
D. Robinson	1	-	1	-	

##	PLAYER	GP-GS	CMU	UF	MUR
1	Lynn Bowden Jr.	3/3	START	START	START
23	Tyrell Ajian	3/-	XXX	XXX	XXX
82	Josh Ali	3/-	XXX	XXX	XXX
41	Josh Allen	3/3	START	START	START
64	G. Asafo-Adjei	3/3	START	START	START
8	Derrick Baity	3/3	START	START	START
2	Dorian Baker	3/3	START	START	START
80	Brenden Bates	1/-			XXX
2B	Bra. Berezowitz	1/-			XXX
53	Blake Best	3/-	XXX	XXX	XXX
9Q	Quinton Bohanna	2/1	XXX	START	
33	David Bouvier	3/-	XXX	XXX	XXX
32	Jamari Brown	1/-			XXX
95	Miles Butler	3/-	XXX	XXX	XXX
90	T.J. Carter	3/3	START	START	START
8C	Danny Clark	1/-			XXX
87	C.J. Conrad	3/3	START	START	START
29	Yusuf Corker	3/-	XXX	XXX	XXX
89	Allen Dailey	3/-	XXX	XXX	XXX
56	Kash Daniel	3/3	START	START	START
20	Kengera Daniel	3/-	XXX	XXX	XXX
44	Jamin Davis	3/-	XXX	XXX	XXX
76	S. Dolcine	1/-			XXX
61	Austin Dotson	2/-	XXX		XXX
98	Tymere Dubose	3/1	XXX	XXX	START
93	Max Duffy	3/-	XXX	XXX	XXX
7	Mike Edwards	3/3	START	START	START
, 81	Isaiah Epps	3/-	XXX	XXX	XXX
79	Luke Fortner	2/-	XXX		XXX
37	Stanley Garner	1/-			XXX
3G	Jordan Griffin	3/3	START	START	START
55	Davoan Hawkins	1/-			XXX
19	Akeem Hayes	1/-			XXX
12	Gunnar Hoak	2/-	XXX		XXX
92	Phil Hoskins	3/-	XXX	XXX	XXX
13	Zy'Aire Hughes	1/-			XXX
52	Drake Jackson	3/3	START	START	START
6	Lonnie Johnson	3/3	START	START	START
28	Zach Johnson	3/-	XXX	XXX	XXX
34	Jordan Jones	3/3	START	START	START
54 58	Alex King	1/-			XXX
5	Sihiem King	2/-	XXX		XXX
70	Darian Kinnard	2/-	XXX		XXX
59	Kordell Looney	3/-	XXX	XXX	XXX
50	Marquan Mccall	2/-		XXX	XXX
86	Grant McKinniss	3/-	XXX	XXX	XXX
99	A. Middleton	3/3	START	START	START
17		515	JIANI	JIANI	JIANI

##	PLAYER	GP-GS	CMU	UF	MUR
2N	Michael Nesbitt	2/-	XXX		XXX
22	Chris Oats	3/-	XXX	XXX	XXX
72	E.J. Price	3/2	XXX	START	START
11	T. Richardson	3/3	START	START	START
83	Justin Rigg	3/-	XXX	XXX	XXX
9	D. Robinson	3/-	XXX	XXX	XXX
24	Chris Rodriguez	1/-			XXX
10	Asim Rose	3/-	XXX	XXX	XXX
46	Drew Schlegel	3/-	XXX	XXX	XXX
2A	Brett Slusher	2/-	XXX		XXX
26	Benny Snell	3/3	START	START	START
43	DeAndre Square	3/-	XXX	XXX	XXX
65	J. Stallings	3/3	START	START	START
71	Logan Stenberg	3/3	START	START	START
91	Calvin Taylor	3/-	XXX	XXX	XXX
18	Clevan Thomas	3/-	XXX	XXX	XXX
14	Ahmad Wagner	2/-		XXX	XXX
66	Naasir Watkins	3/1	START	XXX	XXX
31	Jamar Watson	2/1	START	XXX	
25	Darius West	3/3	START	START	START
21	Chris Westry	3/-	XXX	XXX	XXX
3	Terry Wilson	3/3	START	START	START
77	Mason Wolfe	2/-	XXX		XXX
15	Jordan Wright	1/-			XXX
42	Tristan Yeomans	3/-	XXX	XXX	XXX